



The Buffalo Bills head back out to the West coast once again this week to take on the Oakland Raiders with kickoff at 4:05 p.m. on Sunday. Sunday's game will mark the 38th regular season meeting between Buffalo and Oakland.

BILLS-RAIDERS REGULAR SEASON SERIES

- Overall regular season record: 17-20
- Bills at Raiders: 5-13
- Last meeting at Oakland: 12/21/2014, L 24-26
- First regular season meeting: 10/23/1960, W 38-9 at War Memorial Stadium
- Last regular season meeting: 12/21/2014, L 24-26 at O.co Coliseum

2016 **SCHEDULE (6-5)**

WEEK	DATE	OPPONENT	TIME/RESULT
1	9/11/16	at Baltimore Ravens	L, 7-13
2	9/15/16	NEW YORK JETS	L, 31-37
3	9/25/16	ARIZONA CARDINALS	W, 33-18
4	10/2/16	at New England Patriots	W, 16-0
5	10/9/16	at Los Angeles Rams	W, 30-19
6	10/16/16	SAN FRANCISCO 49ers	W, 45-16
7	10/23/16	at Miami Dolphins	L, 25-28
8	10/30/16	NEW ENGLAND PATRIOTS	L, 25-41
9	11/7/16	at Seattle Seahawks	L, 25-31
10		BYE WEEK	
11	11/20/16	at Cincinnati Bengals	W, 16-12
12	11/27/16	JACKSONVILLE JAGUARS	W, 28-21
13	12/4/16	at Oakland Raiders	4:05 p.m.
14	12/11/16	PITTSBURGH STEELERS	1:00 p.m.
15	12/18/16	CLEVELAND BROWNS	1:00 p.m.
16	12/24/16	MIAMI DOLPHINS	1:00 p.m.
17	1/1/17	at New York Jets	1:00 p.m.

Scott Berchtold - Senior Vice President/Communications

scott.berchtold@bills.nfl.net :: 716-312-8701

Chris Jenkins - Executive Director of Media Relations chris.jenkins@bills.nfl.net :: 716-312-8702

Kevin Kearns - Manager of Media Relations

kevin.kearns@bills.nfl.net :: 716-312-8704

Chris Fanelli - Coordinator of Media Relations

chris.fanelli@bills.nfl.net :: 716-312-8717

TELEVISION: CBS-TV PRODUCER: Mark Wolff **DIRECTOR:** Bob Fishman PLAY-BY-PLAY: Ian Eagle **COLOR ANALYST:** Dan Fouts SIDELINE: Evan Washburn



BILLS RADIO NETWORK

PLAY-BY-PLAY: John Murphy (29th year, 13th

as plav-bv-plav)

COLOR ANALYST: Mark Kelso (11th year) **SIDELINE:** Sal Capaccio (3rd year)

SPORTS USA RADIO NETWORK PLAY-BY-PLAY: Bob Fitzgerald **COLOR ANALYST:** John Robinson

MEDIA SCHEDULE

TUESDAY, NOV. 29 No Media Availability

WEDNESDAY, NOV. 30 Coach Ryan Available: 12:05 PM Practice: 12:30 PM (Stretch & Individual only) Player Availability: Post-Practice Raiders HC Jack Del Rio Conference Call: 1:30 p.m. Raiders Player TBD Conference Call: 2:35 p.m.

THURSDAY, DEC. 1Practice: 11:45 AM (Stretch & Individual only)
Coach Ryan Available: Post-Practice
Player Availability: Post-Practice Assistant Coachés Available Upon Request (Please submit requests to a member of the Bills media relations department by Wednesday at

FRIDAY, DEC. 2 Practice: 10:40 AM (Stretch & Individual only) Coach Ryan Available: Post-Practice Player Availability: Post-Practice

SATURDAY, DEC. 3 No Media Availability

SUNDAY, DEC. 4 4:05 p.m. Bills vs. Raiders at O.Co Coliseum

Kristy Boncal - Alumni & Media Coordinator

kristy.boncal@bills.nfl.net :: 716-312-8620



BILLS 2016 REGULAR SEASON STATISTICS

```
BUFFALO BILLS / WEEK 12 / THROUGH SUNDAY, NOVEMBER 27, 2016
WON 6, LOST 5
                                                                           * RUSHING
                                                                                                                        No. Yds
                                                                                                                                         Avg Long TD
                                                               71,104 McCoy
09/11 L 7-13
                           at Baltimore
                                                                                                                      157
                                                                                                                              819
                                                                                                                                         5.2
                                                                                                                                                 75t
                                                                                                                                                         9
                                                               70,256 Taylor
09/15 L 31-37
                            New York Jets
                                                                                                                        70
                                                                                                                               439
                                                                                                                                         6.3
                                                                                                                                                 49
                                                                                                                                                          5
09/25 W 33-18
                                                               68,647 Gillislee
                            Arizona
                                                                                                                        56
                                                                                                                               326
                                                                                                                                         5.8
                                                                                                                                                 44t
                                                                                                                                                          4
                                                               66,829 J. Williams
10/02 W 16- 0
                            at New England
                                                                                                                        2.0
                                                                                                                                73
                                                                                                                                         3.7
                                                                                                                                                   9
                                                                                                                                                          1
                                                                                                                       2
10/09 W 30-19
                            at Los Angeles
                                                               83,679 Tate
                                                                                                                               18
                                                                                                                                         9.0
                                                                                                                                                14
                                                                                                                                                          0
10/16 W 45-16
                            San Francisco
                                                                70,003 Schmidt
                                                                                                                                       16.0
                                                                                                                                                          0
                                                                                                                                16
                                                                                                                                                 16
10/23 L 25-28
                            at Miami
                                                                65,658 Manuel
                                                                                                                         5
                                                                                                                               13
                                                                                                                                         2.6
                                                                                                                                                          0
                            New England
10/30 L 25-41
                                                                70,442 Felton
                                                                                                                         5
                                                                                                                                12
                                                                                                                                         2.4
                                                                                                                                                   6
                                                                                                                                                          0
11/07 L 25-31
                            at Seattle
                                                               69,084 Harvin
                                                                                                                                       11.0
                                                                                                                                                          0
                                                       61,356 Woods
67,849 Bush
11/20 W 16-12
                            at Cincinnati
                                                               61,356 Woods
                                                                                                                         1
                                                                                                                                         6.0
                                                                                                                                                          0
                                                                                                                                -2
11/27 W 28-21
                            Jacksonville
                                                                                                                        9
                                                                                                                                         -.2
                            at Oakland
                                                                                                                      327 1731
12/04
                                                                            TEAM
                                                                                                                                         5.3
                                                                                                                                                 75t.
12/11
                            Pittsburgh
                                                                            OPPONENTS
                                                                                                                     305 1256
                                                                                                                                         4.1 53
                                                                            * RECEIVING
12/18
                            Cleveland
                                                                                                                      No. Yds
                                                                                                                                         Avg Long
                                                                            Woods
                                                                                                                      42
                                                                                                                                       11.7
12/24
                            Miami
                                                                                                                               493
                                                                                                                                                29
                            at New York Jets
                                                                            Clay
                                                                                                                       36
                                                                                                                               323
                                                                                                                                         9.0
                                                                                                                                                          0
                                   Buff. Opp.
                                                                            McCoy
                                                                                                                      28
                                                                                                                              175
                                                                                                                                         6.3
                                                                                                                                                 25
                                                       234
                                      217
TOTAL FIRST DOWNS
                                                                            Goodwin
                                                                                                                        20
                                                                                                                               329
                                                                                                                                                 84t
                                                                                                                                                          3
                                                                                                                                       16.5
  Rushing
                                             94
                                                                75
                                                                            W. Powell
                                                                                                                              142
                                                                                                                                       10.1
                                                                                                                                                35
                                                                                                                                                          0
                                          100
                                                        132
                                                                                                                         9
                                                                                                                                                62
                                                                                                                                                          0
   Passing
                                                                            Watkins
                                                                                                                              143
                                                                                                                                       15.9
                                                                2.7
                                                                            Gillislee
                                                                                                                         8
                                                                                                                                40
                                                                                                                                         5.0
                                                                                                                                                18t.
   Penalty
                                                                                                                                                          1
                                             143 59/142
39.2 41.1
/11 2/10
   3rd Down: Made/Att 56/143
                                                                                                                              104
                                                                                                                                       14.9
                                                                                                                                                          0
                                                                            Tate
                                                                                                                                                 34
                                                                            0'Leary
   3rd Down Pct.
                                                              41.5
                                                                                                                               94
                                                                                                                                       13.4
                                                                                                                                                 2.8
                                                                                                                                                          0
                                                                          Bush
Hunter LG
   4th Down: Made/Att
                                          7/11
                                                                                                                                90
                                                                                                                                       12.9
                                                                                                                                                 25
                                                                                                                                                          0
4th Down Pct.
POSSESSION AVG.
                                            63.6
                                                              20.0
                                                                                                                                87
                                                                                                                                       12.4
                                                                                                                                                 30t
                                                                                                                                                          4
                                        29:15 30:45
                                                                            Hunter
                                                                                                тм
                                                                                                                                87
                                                                                                                                       12.4
                                                                                                                                                 30±
                                                                                                                                                          4
                                                        3761
341.9
695
                                        3739
TOTAL NET YARDS
                                                                            Salas
                                                                                                                                89
                                                                                                                                                 71t.
                                                                                                                         4
                                                                                                                                       22.3
                                                                                                                                                          1
                                                              341.9
                                                                                                                                                          0
   Avg. Per Game
                                           339.9
                                                                            Felton
                                                                                                                         3
                                                                                                                                       10.3 22
                                                                                                                                31
                                       677 695
5.5 5.4
1731 1256
157.4 114.2
 Total Plays
                                                                           Harvin
                                                                                                                         2.
                                                                                                                                 6
                                                                                                                                        3.0
                                                                                                                                                          0
                                                                595
5.4
                                   5.5
1731
                                                                            J. Williams
   Avg. Per Play
                                                                                                                                  Λ
                                                                                                                                         0.0
                                                                                                                                                   Λ
                                                                                                                                                          Λ
NET YARDS RUSHING
                                                                                                                      195 2146
                                                                                                                                       11.0 84+ 11
                                                                            TEAM
                                                                          TEAM
OPPONENTS
   Avg. Per Game
                                                                                                                      217 2716 12.5 66t 13
                                        327 305 * INTERCEPTION 2008 2505 Gilmore 182.5 227.7 Robey-Coleman
                                                                           * INTERCEPTIONS
   Total Rushes
                                                                                                                     No. Yds
                                                                                                                                       Avg Long
NET YARDS PASSING
Avg. Per Game
                                                                                                                                     26.0
                                                                                                                      4 104
                                                                                                                                                49
                                                                                                                                                          0
                                                                                                                        2
                                                                                                                             44
                                                                                                                                     22.0
                                                                                                                                                41t
                                                                                                                                                          1
   Avg. 1cd Salite

Avg. 1cd Salite

Sacked/Yards Lost 31/138 33/211

Gross Yards 2146 2716

Att./Completions 319/195 357/217

Completion Pct. 61.1 60.8

Had Intercepted 4 8
                                                                                                                      1
                                                                            Graham
                                                                                                                                                   ()
                                                                                                                                0
                                                                                                                                       0.0
                                                                                                                                                          0
                                                                           White
                                                                                                                        1
                                                                                                                                Λ
                                                                                                                                       0.0
                                                                                                                                                   Λ
                                                                                                                                                          0
                                                                            TEAM
                                                                                                                      8 148 18.5
                                                                                                                                                 49
                                                                                                                                                          1
                                                                            OPPONENTS
                                                                                                                        4
                                                                                                                             31
                                                                                                                                     7.8
                                                                                                                                                 31
                                                                                                                                                          0
PUNTS/AVERAGE 52/42.3 48/42.5 Schmidt NET PUNTING AVG. 52/38.8 48/36.3 TEAM PENALTIES/YARDS 87/764 85/693 CERTIFICATION STATE OF 
                                                                            * PUNTING
                                                                                                          No. Yds Avg Net TB In Lg B
                                                                            Schmidt
                                                                                                           52 2201 42.3 38.8 2 17 58
                                                                                                           52 2201 42.3 38.8 2 17 58 0
48 2042 42.5 36.3 4 11 62 1
                                                                           OPPONENTS
                                                         85/693
20/6
                                                        20/6
                                                                                                            Ret FC Yds Avg Long TD 18 10 208 11.6 43 0
                                    11/2
FUMBLES/BALL LOST
                                          1/2
34
                                                                            * PUNT RETURNS
                                                          26
13
TOUCHDOWNS
                                                                            Tate
                                                                                                                                       11.6 43
                                                                                                                    2 2 0 1
   Rushing
                                             20
                                                                            Bush
                                                                                                                               13
                                                                                                                                        6.5 13
                                           11
                                                          13
   Passing
                                                                            W. Powell
                                                                                                                                   0
                                                                                                                    20 13 221 11.1 43
24 6 145 6.0 22
                                               3
                                                                 0
                                                                            TEAM
   Returns
* SCORE BY PERIODS Q1 Q2 Q3 Q4 OT PTS OPPONENTS

TEAM 65 68 75 73 0 281 * KICKOFF RETURNS

OPPONENTS 52 88 45 51 0 236 Tate

* SCORING TD-Ru-Pa-Rt K-PAT FG S PTS Bush
                                                                                                                                          6.0
                                                                                                                  No. Yds Avg Long
                                                                                                                                                   22
                                                                                                                                                          0
                                                                                                                     15 367
5 103
                                                                                                                                      24.5
                                                                                                                                                          0
                                                                                                                                     20.6
Carpenter
                           0 0 0 0 27/30 14/18 0
                                                                       69 Felton
                                                                                                                      2 18
                                                                                                                                       9.0
                                                                                                                                               11
13
                                                                                                                                                          0
                                                                      62 O'Leary
McCov
                         10 9
                                          0
                                                                  Λ
                                                                                                                               13
                                                                                                                                     13.0
                                                                                                                                                          0
                                     1
                                                                                                                        1
                          5 5
5 4
                                                                                                                      23 501
35 731
                                     0
                                          0
                                                                  0
                                                                       32 TEAM
                                                                                                                                     21.8
                                                                                                                                              4.
73
                                                                                                                                                          0
Taylor
                                                                0 30 OPPONENTS
Gillislee
                                     1
                                          Ω
                                                                                                                                     20.9
                                                                                                                                                          0
                       4 0 4 0
Hunter LG
Hunter TM
                                     4
                                                                       24 * FIELD GOALS
                                                                                                               1-19 20-29 30-39 40-49 50+
                                          0
                                                               0
                                                                       24 Carpenter
                                                                                                              1/1 5/5 3/3 4/7 1/2
1/1 5/5 3/3 4/7 1/2
0/0 3/3 8/8 3/4 4/4
                                          0
                                     4
                                                               0 18 TEAM
0 12 OPPONENTS
                          3 0 3
                                          Ω
Goodwin
Robey-Coleman 2 0
                                     0
                                          2
                                                               0 8 Carpenter: (49N)(39G)(19G,45G)(34G,43G,47N,44G)
0 6 (23G)(40G)(29G)(23G,49N)(31G,54N)(26G,54G,20G)()
0 6 OPP: (50G,37G)(28G,29G,36G)(60G)(48N)(37G,32G,
                          1 1 0
1 0 1
                                          0
Bush
                         1
                                          0
Salas
A. Williams 1 0 0 1
J. Williams 1 1 0 0
                                                                        6 54G, 22G) (33G, 48G, 47G) (36G, 33G) (51G, 32G) (49G) () ()
                                                                  Ω
                          1 0 1 0
0 0 0 0
Woods
                                                                  Ω
                                                                        6
0'Leary
                                     0 0
                        34 20 11 3 27/30 14/18 0 281
26 13 13 0 22/24 18/19 1 236
TEAM
OPPONENTS
2-Pt Conv: Bush, McCoy, O'Leary, Taylor, TM 4-4, OPP 1-2
SACKS: Alexander 10, Hughes 5, Dareus 3.5, K. Williams 3.5, Z. Brown 3, A. Washington 2.5,
Lawson 2, Douzable 1.5, P. Brown 1, Graham 1, TM 33, OPP 31
FUM/LOST: McCoy 3/0, Taylor 3/1, Bush 1/0, Manuel 1/0, Schmidt 1/0, J. Williams 1/1, Wood 1/0
                                            Att Cmp Yds Cmp% Yds/Att TD 313 193 2101 61.7 6.71 11
* PASSING
                                                                                                  TD% Int Int% Long Sack/Lost Rating
Taylor
                                                                                                  3.5
                                                                                                         4
                                                                                                                 1.3
                                                                                                                        84t
                                                                                                                                  30/ 136
                                                                                                                                                   87.8
                                                                               9.00 0
0.00 0
6.73 11
                                                    2 45 40.0 9.00
                                                                                                  0.0
                                                                                                          0
                                                                                                                 0.0
                                                                                                                                  1/ 2
0/ 0
                                                                                                                                                   72.9
Manuel
                                                                                                                        35
                                                        0
                                                              0
J. Williams
                                                                      0.0 0.00
                                                                                                  0.0
                                                                                                                 0.0
                                                                                                                                                   39.6
                                            319 195 2146 61.1
                                                                                                  3.4 4
                                                                                                                1.3 84t 31/ 138
                                                                                                                                                   87.3
                                                                   60.8 7.61 13
                                                                                                         8
OPPONENTS
                                                    217 2716
                                                                                                  3.6
                                                                                                                 2.2
                                                                                                                         66t
                                                                                                                                  33/ 211
```

BUFFALOBILLS.COM/MEDIA
@BuffaloBillsPR



2016 **DEFENSIVE STATS**

DEFENSIVE TAC	CKLES			
PLAYER	Solo	Assist	TFL	TOTAL
Z. Brown	70	37	10	107
P.Brown	49	37	3	86
C. Graham	35	13	2	48
R. Darby	41	5	1	46
K. Williams	30	16	8	46
L. Alexander	30	10	8	40
S. Gilmore	32	5	0	37
J. Hughes	24	11	6	35
L. Douzable	14	14	3	28
R. Blanton	18	8 7	0	26
A. Williams	13	7	1	20
N. Robey-Colemar		3 8 5 2 6 6	1	18
 A. Washington 	9	8	3	17
M. Dareus	11	5	5	16
C. White	13	2	0	15
C. Bryant	5	6	0	11
L. McCray	4	6	0	10
J. Worthy	4	6	1	10
K. Seymour	7	0	0	7
B. Spikes	3	3	0	6
S, Lawson	4	3 2 3 0	3	6
J. Meeks	2 4 3	3	0	5
D. Williams	4		0	4
J. Ihedigbo	3	1	0	4
R. Humber	2 442	O	0_	2
TOTAL	442	208	55	650

FUMBLE RECOVERIES

P. Brown 2 N. Robey-Coleman 1 A. Williams 1 C. Graham 1

PASSES DEFENSED

R.Darby 10 S. Gilmore 10 C. Graham N. Robey-Coleman 6 A. Williams 5 J. Hughes L. Alexander C. White K. Seymour D. Williams A. Washington 1 J. Meeks P. Brown M. Dareus TOTAL 53

SACKS

TOTAL

L. Alexander 10.0 5.0 J. Hughes K. Williams 3.5 M. Dareus 3.5 Z. Brown A. Washington 2.5 2.0 S. Lawson L. Douzable 1.5 C. Graham 1.0 P. Brown 1.0

INTERCEPTIONS

33.0

S. Gilmore 4 N. Robey-Coleman 2 C. Graham 1 C. White 1

FUMBLES FORCED

L. Alexander 3
Z. Brown 2
P. Brown 1
J. Hughes 1
L. McCray 1
TOTAL 8

DEFENSIVE TOUCHDOWNS

N. Robey-Coleman 2 A. Williams 1 TOTAL 3

SPECIAL TEA	MS TAC Solo	KLES Assist	TOTAL
J. Meeks	9		
		O	9
R. Blanton	9	0	9
R. Humber	7	2	9
K. Seymour	6 3 3	0	6
L. Alexander	3	3	6
L. McCray	3	2	6 5
N. Robey-Colen		0	4
M. Gillislee	4	0	4
C. Graham	3	0	3
S. Brown	1	2	3
P. Brown	2	0	2
C. Anderson	2	0	2 2 2 2
C. White	1	1	2
W. Powell	1	1	2
G. Sanborn	0	2	2
J. Williams	0	1	1
TOTAL	55	14	69

2016 AFC EAST STANDINGS

TEAM	w	L	HOME	ROAD	PF	PA
New England	9	2	3-2	6-0	293	197
Miami	7	4	5-1	2-3	249	240
Buffalo	6	5	3-2	3-3	281	236
New York	3	8	1-4	2-4	196	266

BILLS 2016 RANKINGS

OFFENSE

Category	Total	AFC Rank	NFL Rank
Total Yards/Game	339.9	8th	18th
Points Per Game	25.5	5th	8th
Passing Yards/Game	182.5	16th	32nd
Passing Yards/Attempt	6.7	12th	27th
Interceptions	4	T-2nd	T-4th
Rushing Yards/Game	157.4	1st	1st
Rushing Yards/Play	5.3	1st	1st
Times Sacked	31	T-13th	T-28th
1st Downs/Game	19.7	9th	T-18th
3rd Down Efficiency	39.2%	9th	18th
4th Down Efficiency	63.6%	5th	7th
Time of Possession	29:15	12th	23rd
Punt Return Average	11.1	3rd	6th
Kick Return Average	21.8	10th	18th
Net Punt Average	38.8	13th	27th
Field Goal Percentage	78%	13th	26th

DEFENSE

DEI EINOE			
Category	Total	AFC Rank	NFL Rank
Total Yards/Game	341.9	5th	10th
Points Per Game	21.4	T-6th	T-12th
Passing Yards/Game	227.7	5th	8th
Passing Yards/Attempt	7.6	7th	13th
Interceptions	8	T-9th	T-16th
Rushing Yards/Game	114.2	8th	21st
Rushing Yards/Play	4.1	7th	14th
Sacks	33	2nd	2nd
1st Downs/Game	21.3	14th	T-25th
3rd Down Efficiency	41.5%	12th	21st
4th Down Efficiency	20%	2nd	3rd
Time of Possession	30:45	12th	23rd
Punt Return Average	6.0	4th	7th
Kick Return Average	20.9	5th	9th
Net Punt Average	36.3	2nd	3rd
Field Goal Percentage	95%	16th	31st

>>> THE BILLS ARE
FIRST IN THE NFL
IN RUSHING YARDS PER GAME
AND PLAY THIS SEASON



LAST GAME: BILLS-JAGUARS

REGULAR SEASON WEEK 12 - Bills 28, Jaguars 21 November 27, 2016 - New Era Field - 67,849

The Buffalo Bills used a strong second-half performance to defeat the Jacksonville Jaguars, 28-21, at New Era Field Sunday. The win propels Buffalo to 6-5 and leaves them in the thick of the playoff hunt with five games remaining.

LeSean McCoy took his first carry of the third quarter for a career-long 75-yard touchdown run to spark the Buffalo offense. Shady finished the game with 103 yards and two scores on the ground, his 30th career 100-yard rushing game and seventh as a Bill, while adding 31 receiving yards for 134 total yards of offense.

Bills QB Tyrod Taylor added a score in the air and on the ground for the third time this season and WR Sammy Watkins returned from the IR list to have a game-high 80 receiving yards, including a 62-yard reception in the third quarter. Justin Hunter caught his fourth touchdown pass of the season in the fourth quarter, which served as the eventual game-winner.

Marcell Dareus added a pair of sacks for the Bills to push his sack-streak to three games this season. Linebacker Preston Brown had a game-high 12 tackles and the Bills recorded four passes defensed while allowing a season-low 118 net passing

Jacksonville QB Blake Bortles rushed for a career-high 81 yards and tossed two touchdowns to lead the Jacksonville offense, which rushed for a total of 183 yards. Wide receiver Marqise Lee caught four passes for a team-high 37 yards and a touchdown and Malik Jackson led the Jaguars' five-sack performance with two of his own

BILLS JAGUAR	!S	1 0 7	2 6 0	3 14 7	4 8 7	28 21	
TEAM Jags	QTR.	TIME 8:15	SCORING P		DRIVE		SCORE
Jays	ı	0.15	C.IVOI y Z yC	i. rum (5.141y	11-75, 6:4	! 5	7-0
Bills	2	0:20	L.McCoy 7	/d. run (kic	k failed, wl) 5-22. 1:0		7-6
Bills	3	14:47	L.McCoy 75	yd. run (D			
Jags	3	9:26	M.Lee 20 yo	nass fron	1-75, 0:13 n B Bortles		7-13
5495	9	3.20	11.LCC 20 yC	a. pass 11011	11-65, 5:2	, ,	14-13
Bills	3	3:00	T.Taylor 7 yo	d. run (D.Ca			
Jags	4	14:52	A.Hurns 12	yd. pass fro		es (J.Myers	14-20 kick)
Bills	4	10:46	J.Hunter 16	yd. pass fro	7-65, 3:C om T.Taylor		21-20 run)

8-76, 4:06

21-28

	BUF	JAX
First Downs	15	20
Rushes-Yards	29-153	37-183
Net Passing Yards	151	118
Total Net Yards	304	301
Passing (A-C-I)	18-12-0	26-13-0
Sacked by Opp.	5-15	2-18
Punts-Average	6-44.0	6-45.5
Fumbles-Lost	0-0	2-0
Penalties	6-31	6-60
Time of Poss.	26:25	33:35

WHAT TO LOOK FOR

TEAM

- Next win will be the 400th regular season win in franchise history
- With two rushing touchdowns, the Bills would reach 22 on the season which would be the third highest total in franchise history.

OFFENSE

QB Tyrod Taylor

- Needs 43 rushing yards to reach 1,050 as a Bill and pass Jim Kelly (1,049) for the second most rushing yards by a QB in franchise history.
- Needs one rushing touchdown to reach 10 with the Bills and tie Joe Ferguson (10) for the second-most in team history.
- Needs two touchdown passes to tie JP Losman (33) for eighth place in team history

TE Charles Clay

- Needs two receptions to reach 250 for his career.
- Needs two touchdowns to reach 20 for his career.

RB LeSean McCov

- Needs one touchdown to reach 70 for his career. Would be the fourth active running back with over 70 touchdowns.
- Needs six yards from scrimmage to reach 1,000 on the season. Would be his seventh straight season with over 1,000 vards from scrimmage
- Needs one rushing touchdown to reach 10 for the season. It would be the second time in his career that McCoy has at least 10 rushing touchdowns in a season (17, 2011 w/PHI)

WR Robert Woods

Needs six receptions to reach 200 for his career. Will be the fourth player in franchise history with 200 catches in his first four seasons.

WR Percy Harvin

Needs 47 yards to reach 5,000 from scrimmage for his career

WR Sammy Watkins

Needs five receptions to pass Peerless Price (138) for the fifth most catches by a Bill in their first three pro seasons

DEFENSE

DT Kyle Williams

Needs one sack to reach 40.0 for his career

LB Shaq Lawson

Needs one sack to become the 14th rookie in franchise history with 3.0 sacks in his first season and two sacks to become the 8th rookie with 4.0 sacks in his first season.

DE Adolphus Washington

Needs half a sack to become the 14th rookie in franchise history with 3.0 sacks in his first season and 1.5 sacks to become the 8th rookie with 4.0 sacks in his first season.

LB Lorenzo Alexander

Needs five QB hits to reach 50 for his career

SPECIAL TEAMS

K Dan Carpenter

- Needs 14 points to reach 450 as a Bill
- Needs 39 points to reach 1,000 for his career.
- Needs one point to extend his consecutive game scoring streak to tie Steve Christie (60) for the second-longest streak in team history.



QUOTE OF THE WEEK

Bills QB Tyrod Taylor on the win over the Jaguars:

"I mean it's always big to win in front of the home crowd. Definitely big to win here. But as far as the playoff picture, we know that every game matters for us and we just have to take it one game at a time."

BILLS-RAIDERS SERIES HIGHS

RUSHING YARDS

Bills: 144, O.J. Simpson 10/15/1972 @OAK **Raiders:** 143, Mark van Eeghen 11/28/1977 @OAK

RECEIVING YARDS

Bills: 163, Paul Costa 12/24/1967 @OAK **Raiders:** 183, Tim Brown 12/5/1993 @BUF

PASSING YARDS

Bills: 417, Drew Bledsoe 10/6/2002 @ BUF **Raiders:** 357, Rich Gannon 10/6/2002 @ BUF

TALE OF THE TAPE - 2016 STATS

Bills	Category	Raiders
6-5	Record	9-2
281	Points Scored	307
236	Points Allowed	275
34	Touchdowns Scored	35
26	Touchdowns Allowed	32
20	Rushing TDs	12
11	Passing TDs	22
3	Return TDs	1
13	Rushing TDs Allowed	12
13	Passing TDs Allowed	20
0	Return TDs Allowed	0
33/211	Sacked/Yards Lost	17/104
11/2	Fumbles/Lost	10/4
4	Had Intercepted	5
14/18	Field Goals Made/Attempted	20/26
339.9	Average Yards Per Game	390.9
341.9	Opp. Average Yards Per Game	390.4
157.4	Average Rushing Yards Per Game	112.3
114.2	Opp. Avg. Rushing Yards Per Game	116.9
182.5	Average Passing Yards Per Game	278.6
227.7	Opp. Avg. Passing Yards Per Game	273.5
+8	Turnover Ratio	+10
29:15	Average Time of Possession	31:29
18th/1st/32nd	NFL Rank-Total Offense/Run/Pass	5th/10th/4th
10th/21st/8th	Rank-Total Defense/Run/Pass	29th/26th/28th
vs PIT	Next Week	at KC

2016 BILLS/RAIDERS LEADERS

BILLS PASSING

Tyrod Taylor - 2,101 yards EJ Manuel - 45 yards

RUSHING

LeSean McCoy - 819 yards Tyrod Taylor - 439 yards Mike Gillislee - 326 yards Jonathan Williams - 73 yards Brandon Tate - 18 yards

RECEIVING

Robert Woods - 493 yards Marquise Goodwin - 329 yards Charles Clay - 323 yards LeSean McCoy - 175 yards Sammy Watkins - 143 yards Walter Powell - 142 yards Brandon Tate - 104 yards Nick O'Leary -94 yards

POINTS

Dan Carpenter - 69 points LeSean McCoy - 62 points Tyrod Taylor - 32 points Mike Gillislee- 30 points Justin Hunter - 24 points Marquise Goodwin - 18 points

INTERCEPTIONS

Stephon Gilmore - 4 Nickell Robey-Coleman - 2 Corey Graham - 1 Corey White - 1

SACKSLorenzo Alexander - 10.0

Jerry Hughes - 5.0 Kyle Williams - 3.5 Marcell Dareus - 3.5 Zach Brown - 3.0 Adolphus Washington - 2.5

TACKLES

Zach Brown - 107 Preston Brown - 86 Corey Graham - 48 Ronald Darby - 46 Kyle Williams - 46 Lorenzo Alexander - 40

RAIDERS

Derek Carr - 3,115 yards

Latavius Murray - 471 yards Jalen Richard - 304 yards DeAndre Washington - 302 yards Derek Carr - 49 yards Jamize Olawale - 47 yards

Amari Cooper - 922 yards Michael Crabtree - 711 yards Seth Roberts - 314 yards Clive Walford - 270 yards Latavius Murray - 205 yards Jamize Olawale - 197 yards Jalen Richard - 173 yards Mychal Rivera - 85 yards

Sebastian Janikowski - 89 points Latavius Murray - 54 points Michael Crabtree - 38 points Seth Roberts - 32 points Amari Cooper - 22 points Jamize Olawale - 18 points

Reggie Nelson - 3 David Amerson - 2 Sean Smith - 2 Malcolm Smith - 1 Karl Joseph - 1 Khalil Mack - 1

Khalil Mack - 9.0 Bruce Irvin - 4.0 Stacy McGee - 2.5 Denico Autry - 0.5 Dan Williams - 0.5 Shilique Calhoun - 0.5

Malcolm Smith -66 Karl Joseph - 56 Khalil Mack - 51 Reggie Nelson - 50 David Amerson - 46 Cory James - 39

FORMER BILLS / RAIDERS

- Raiders Quarterbacks Coach Todd Downing and Wide Receivers Coach Rob Moore held the same positions in Buffalo during the 2014 season.
- Raiders Tight Ends Coach Bobby Johnson served as an assistant offensive line coach for the Bills from 2010-11.
- Bills LB **Lorenzo Alexander** spent the 2015 season with the Raiders. Alexander compiled 13 tackles whie appearing primarily on special teams.
- Bills Assistant Head Coach/Defense Rob Ryan (2004-08)
 was the Raiders defensive coordinator from 2004-08. In
 his final season, Outside Linebackers Coach Jeff Weeks
 served as a defensive assistant.
- Bills Wide Receivers Coach **Sanjay Lal** started his NFL coaching career with the Raiders, serving on Oakland's staff from 2007-11. Lal spent the first two seasons as an an offensive quality control coach before being promoted to wide receivers coach.
- Bills Offensive Line Coach **Aaron Kromer's** first NFL stint came with the Raiders from 2001-04. Kromer was the assistant offensive line coach in 2001, before being promoted to offensive line coach in 2002.

HOMETOWN CONNECTIONS

- Bills LB **Lorenzo Alexander** is from Oakland and attended St. Mary's College High School in nearby Berkely, Calif.
- Bills QB Cardale Jones and Raiders QB Connor Cook are both from Cleveland, both attended Big Ten conference schools, worked out together prior to the 2016 NFL Draft and were both selected in the fourth round of the draft.
- Bills G **John Miller** and Raiders WR Amari Cooper both grew up in Miami and were rivals in high school, with Miller attending Central High School and Cooper attending Northwestern.
- Bills CB **Kevon Seymour** and Raiders CB Sean Smith both hail from Pasadena, CA.
- Bills WR Coach Sanjay Lal and Raiders T Menelik Watson were both born in the UK.
- Raiders RB Latavius Murray attended high school in Onondaga, NY, winning the 2007 Gatorade State Player of the Year.

PRO CONNECTIONS

- Bills Head Coach Rex Ryan and Raiders Head Coach Jack Del Rio were on the Ravens staff together from 1999-2001. Ryan was the defensive coordinator while Del Rio was the linebackers coach.
- Bills Offensive Coordinator Anthony Lynn (95-96) and Defensive Backs Coach Tim McDonald (1993-99) were teammates with Raiders Defensive Coordinator Ken Norton (1994-00) in San Francisco.

- Bills Offensive Coordinator Anthony Lynn served on Raiders Head Coach Jack Del Rio's coaching staff as the running backs coach in Jacksonville from 2003-04. Raiders Offensive Coordinator Bill Musgrave was the Jaguars offensive coordinator throughout the span.
- Bills LB Lorenzo Alexander played with Raiders DT Dan Williams in Arizona from 2013-14. The two were teammate last season in Oakland as well.
- Raiders SS Nate Allen (2010-14), OT Austin Howard (2010), Offensive Coordinator Bill Musgrove (2014) and Bills RB **LeSean McCoy** (2009-14) were members of the Philadelphia Eagles organization.
- Raiders OT Austin Howard played under Bills Head Coach Rex Ryan with the Jets from 2011-13.
- Bills WR Brandon Tate and FS Reggie Nelson were teammates in Cincinnati from 2011-15.
- Bills DE Leger Douzable played under Raiders Head Coach Jack Del Rio in Jacksonville from 2010-2011.
- Bills FS Corey Graham and Raiders CB Brynden Tradwick shared the defensive backfield together in Chicago during the 2013 season.
- Bills Offensive Line Coach Aaron Kromer served as Raiders T Donald Penn offensive line coach in Tampa Bay from 2006-07.
- Raiders Offensive Coordinator Bill Musgrave was Bills FB Jerome Felton's offensive coordinator in Minnesota from 2012-13.
- Bills LB Lerentee McCray played under Raiders Head Coach Jack Del Rio's system in Denver from 2013-14. Del Rio was the Broncos defensive coordinator and had a stint as interim head coach during the span.
- Bills Assistant Head Coach/Defense Rob Ryan's and Raiders Special Teams Coordinator Brad Seely's careers crossed paths in New England (2000-03) and again in Cleveland (2009-10).

COLLEGE CONNECTIONS

- Raiders LB Khalil Mack attended SUNY Buffalo from 2010-13. Mack holds the NCAA record for most forced fumbles (16) and tackles for loss (75) throughout a career.
- Bills T **Cyrus Kouandjio** (2011-13) was teammates with Raiders WR Amari Cooper (2012-14) at Alabama.
- Bills RB Jonathan Williams and Raiders OG Denver Kirkland attended Arkansas together from 2013-15.
- Bills LB **Brandon Spikes** and WR **Percy Harvin** was teammates with FS Reggie Nelson at Florida during the 2006 season, winning the BCS Championship together
- Bills QB **EJ Manuel** (2008-12) and LS **Garrison Sanborn** (2003-07) were teammates with Raiders C Rodney Hudson (2007-10) at Florida State.
- Bills T **Jordan Mills** attended Louisiana Tech with Raiders DT Justin Ellis from 2009-2012.
- Bills DE **Jerel Worthy** was teammates with Raiders QB Connor Cook and LB Shilique Calhoun at Michigan State during the 2011 season.
- Bills CB **Nickell Robey-Coleman** and Raiders LB Malcolm Smith played together at USC during the 2010 season.
- Bills WR **Justin Hunter** and Raiders TE Mychal Rivera were teammates at Tennessee from 2010-12.
- Bills Assistant Defensive Assistant D'Anton Lynn played at Penn State with Raiders QB Connor Cook from 2009-11.

OFFENSE

WR **ROBERT WOODS** - Leads the team with 42 catches for 493 yards and one touchdown on the season. Missed the last game with an injury.

LT **CORDY GLENN** - Has started 70 games in his first five seasons.

LG **RICHIE INCOGNITO** - Was elected to the Pro Bowl in 2015 and has started in all 129 games he's appeared in during his NFL career.

C **RYAN GROY** - Has appeared in 19 games in his career, starting in five games.

RG **JOHN MILLER** - Has started in all 23 games he's appeared in so far in Buffalo.

RT **JORDAN MILLS** - Has played in 50 games with 45 starts during his NFL career.

TE **CHARLES CLAY** - Has 36 receptions for 323 yards this season.

WR **SAMMY WATKINS** - Has nine receptions for 143 yards this season. Made his return from Injured Reserve against the Jaguars.

QB **TYROD TAYLOR** - Has completed 193 of his 313 passes for 2,101 yards, 11 touchdowns and four interceptions this season. Also has added 439 yards and five touchdowns on the ground. Threw for 3,035 yards, 20 touchdowns and 6 interceptions, added another 568 yards rushing and four touchdowns in 2015 on the way to his first Pro Bowl appearance.

RB **LESEAN MCCOY** - Has totaled 819 yards and nine touchdowns on 157 carries this season. He also has 28 catches for 175 yards and a touchdown. A four-time Pro Bowler who rushed for 895 yards and three touchdowns, adding 292 yards receiving and two touchdowns in 2015.

FB **JEROME FELTON** - Has played in 26 games for the Bills and has helped block for the number one rushing offense in the NFL in the past two seasons.

KEY RESERVES

RB **MIKE GILLISLEE** - Has 56 rush attempts for 326 yards and four touchdowns on the season and has eight receptions for 40 yards and a touchdown. Missed the last game with an injury.

WR **MARQUISE GOODWIN** - Has 20 catches for 329 yards and three touchdowns this season.

WR **BRANDON TATE** - Has totaled 367 yards on 15 kick returns and 208 yards on 18 punt returns this year.

WR **JUSTIN HUNTER** - Has seven catches for 87 yards and four touchdowns this season.

TE **NICK O'LEARY** - Has seven catches for 94 yards this season.

DEFENSE

DT **KYLE WILLIAMS** - Has 46 tackles, 3.5 sacks, eight tackles for a loss and 11 QB hits this season. Has started 142-of-147 games and earned four-time Pro Bowl honors (2010, 2012, 2013, and 2014).

NT **MARCELL DAREUS** - Has 16 tackles, 3.5 sacks, one pass defensed, four QB hits and five tackles for a loss in his three games this season.

DE **CORBIN BRYANT** - Has recorded 11 tackles so far this season. Missed the last three games with an injury.

LB **JERRY HUGHES** - Has totaled 35 tackles, five sacks, one forced fumble and three passes defensed on the season. Also has six tackles for a loss and nine QB hits.

LB **ZACH BROWN** - Leads the team and ranks third in the league with 107 tackles on the season. He also has three sacks, two forced fumbles, seven QB hits and 10 tackles for a loss.

LB **PRESTON BROWN** - Has totaled 86 tackles, one sack, three tackles for a loss, two quarterback hits, one pass defensed, one forced fumble and two fumble recoveries so far this season.

LB **LORENZO ALEXANDER** - Has totaled 40 tackles, a teamhigh 10.0 sacks, eight tackles for a loss, 15 QB hits, three passes defensed and three forced fumbles on the year.

CB **RONALD DARBY** - Has recorded 46 tackles, one QB hit, one tackle for a loss and 10 passes defensed this season.

CB **STEPHON GILMORE** - Has totaled 37 tackles, four interceptions and 10 passes defensed this season.

S **COREY GRAHAM** - Has 48 tackles, one sack, two tackles for a loss, one QB hit, one interception and seven passes defensed.

S JAMES IHEDIGBO - Has four tackles so far this season.

KEY RESERVES

CB **NICKELL ROBEY-COLEMAN** - Has 18 tackles, one fumble recovery, six passes defensed, two interceptions, one tackle for a loss, one forced fumble and two touchdowns this season.

DE **ADOLPHUS WASHINGTON** - Has totaled 17 tackles, 2.5 sacks, one pass defensed, three QB hits and three tackles for a loss so far in his rookie season.

 $\ensuremath{\mathsf{DT}}$ $\ensuremath{\mathsf{JEREL}}$ $\ensuremath{\mathsf{WORTHY}}$ - Has 10 tackles and one tackle for a loss this season.

DT **LEGER DOUZABLE**- Has totaled 28 tackles, 1.5 sacks, three tackles for a loss and seven QB hits this season.

DT **SHAQ LAWSON**- Has six tackles, two sacks, three QB hits and three tackles for a loss in his five games this season.

 $\ensuremath{\mathsf{CB}}$ $\ensuremath{\mathsf{KEVON}}$ $\ensuremath{\mathsf{SEYMOUR}}$ - Has seven tackles and two passes defensed this year.

CB **COREY WHITE** - Has 15 tackles. two passes defensed and one interception this year.

BUFFALOBILLS.COM/MEDIA
@BuffaloBillsPR



QUARTERBACKS (3)

No	Name	Pos	нт	WT	Exp	College
3	EJ Manuel	QB	6'4	237	4	Florida State
5	Tyrod Taylor	QB	6'1	215	6	Virginia Tech
7	Cardale Jones	QB	6'5	250	R	Ohio State

EJ MANUEL has played in 25 career games with 16 starts and has totaled 310 completions on 526 pass attempts for 3,416 yards, 19 touchdowns and 15 interceptions...**TYROD TAYLOR** has completed 193 of his 313 passes for 2,101 yards, 11 touchdowns and four interceptions this season. Also has added 439 yards and five touchdowns on the ground.Threw for 3,035 yards, 20 touchdowns and 6 interceptions, added another 568 yards rushing and four touchdowns in 2015 on the way to his first Pro Bowl appearance...**CARDALE JONES** was drafted by the Bills in the fourth round (139th overall) in the 2016 NFL Draft. He played three years at Ohio State appearing in 23 games and went 11-0 as a starter.



RUNNING BACKS (5)

No	Name	Pos	HT	WT	Exp	College
22	Reggie Bush	RB	6'0	201	11	Southern California
25	LeSean McCoy	RB	5'11	208	8	Pittsburgh
31	Jonathan Williams	RB	6'0	223	R	Arkansas
35	Mike Gillislee	RB	5'11	219	3	Florida
42	Jerome Felton	FB	6'0	248	9	Furman

REGGIE BUSH has seven receptions for 90 yards, nine rushes for -2 yards and a touchdown and five punt returns for 103 yards...LESEAN MCCOY has totaled 819 yards and nine touchdowns on 157 carries this season. He also has 28 catches for 175 yards and a touchdown. A four-time Pro Bowler who rushed for 895 yards and three touchdowns, adding 292 yards receiving and two touchdowns in 2015... JONATHAN WILLIAMS has 20 carries for 73 yards and one touchdown this season. He was drafted by the Bills in the fifth round (156th overall) in the 2016 NFL Draft. The former Arkansas Razorback missed his senior season with a foot injury. In his three years in colege, he managed to rush for 2,321 yards and 16 touchdowns, while adding another 345 yards and six touchdowns receiving... MIKE GILLISLEE has 56 rush attempts for 326 yards and four touchdowns on the season and has eight receptions for 40 yards and a touchdown...JEROME FELTON has played in 26 games for the Bills and has helped block for the number one rushing offense in the NFL in the past two seasons.





WIDE RECEIVERS (7)

No	Name	Pos	нт	WT	Ехр	College
10	Robert Woods	WR	6'0	190	4	Southern California
11	Percy Harvin	WR	5'11	184	8	Florida
14	Sammy Waktins	WR	6'1	211	3	Clemson
15	Brandon Tate	WR	6'1	195	8	North Carolina
17	Justin Hunter	WR	6'4	203	4	Tennessee
19	Walt Powell	WR	6′0	189	2	Murray State
88	Marquise Goodwin	WR	5'9	179	4	Texas

ROBERT WOODS leads the team with 42 catches for 493 yards and one touchdown on the season...PERCY HARVIN has two catches for six yards and one rush for 11 yards on the season...SAMMY WATKINS has nine receptions for 143 yards this season...BRANDON TATE has caught seven passes for 104 yards and totaled 367 yards on 15 kick returns and 208 yards on 18 punt returns...JUSTIN HUNTER has seven catches for 87 yards and four touchdowns this season...WALT POWELL has 14 receptions for 142 yards this season...MARQUISE GOODWIN has 20 catches for 329 yards and three touchdowns this season.



TIGHT ENDS (2)

No	Name	Pos	нт	WT	Ехр	College
84	Nick O'Leary	TE	6′3	252	1	Florida State
85	Charles Clay	TE	6′3	255	6	Tulsa

NICK O'LEARY has seven catches for 94 yards this season... **CHARLES CLAY** has 36 receptions for 323 yards this season.





OFFENSIVE LINE (8)

No	Name	Pos	HT	WT	Exp	College
64	Richie Incognito	G	6′3	319	10	Nebraska
66	Seantrel Henderson	Т	6'7	331	3	Miami
67	Patrick Lewis	С	6'1	311	4	Texas A&M
71	Cyrus Kouandjio	Т	6′7	332	3	Alabama
72	Ryan Groy	C/G	6′5	320	3	Wisconsin
76	John Miller	G	6′2	312	2	Louisville
77	Cordy Glenn	Т	6′6	345	5	Georgia
79	Jordan Mills	Т	6′5	316	4	Louisiana Tech

RICHIE INCOGNITO was elected to the Pro Bowl in 2015 and has started in all 129 games he's appeared in during his career....

SEANTREL HENDERSON has played in 27 games with 26 starts in his career...PATRICK LEWIS has played in 16 games with 13 career starts...CYRUS KOUANDJIO has played in 20 games in his career with the Bills...RYAN GROY has appeared in 19 games in his career, starting in five games...JOHN MILLER has started in all 23 games he's appeared in so far in Buffalo....


CORDY GLENN has started 70 games in his first five seasons. Helped pave the way for the number one rushing offense in the NFL during the 2015 season...JORDAN MILLS has played in 50 games with 45 starts during his NFL career.



DEFENSIVE LINE (6)

No	Name	Pos	нт	WT	Ехр	College
91	Leger Douzable	DE	6′4	284	7	Central Florida
92	Adolphus Washington	DT	6′4	295	R	Ohio State
94	Jerel Worthy	DE	6′2	308	3	Michigan State
95	Kyle Williams	DT	6′1	303	11	LSU
97	Corbin Bryant	DT	6′4	300	4	Northwestern
99	Marcell Dareus	NT	6'3	331	6	Alabama

LEGER DOUZABLE has totaled 28 tackles, 1.5 sacks, three tackles for a loss and seven QB hits this season...**ADOLPHUS WASHINGTON** has totaled 17 tackles, 2.5 sacks, one pass defensed, three QB hits and three tackles for a loss so far in his rookie season...**JEREL WORTHY** has 10 tackles and one tackle for a loss this season...**KYLE WILLIAMS** has 46 tackles, 3.5 sacks, eight tackles for a loss and 11 QB hits this season. Has started 142-of-147 games and earned four-time Pro Bowl honors (2010, 2012, 2013, and 2014)...**CORBIN BRYANT** has recorded 11 tackles so far this season...**MARCELL DAREUS** has 16 tackles, 3.5 sacks, one pass defensed, four QB hits and five tackles for a loss in his three games this season.





LINEBACKERS (8)

No	Name	Pos	нт	WT	Ехр	College
50	Ramon Humber	LB	5'11	235	8	North Dakota State
51	Brandon Spikes	LB	6'2	255	6	Florida
52	Preston Brown	LB	6′1	251	3	Louisville
53	Zach Brown	LB	6′1	248	5	UNC
55	Jerry Hughes	LB	6′2	254	7	TCU
56	Lerentee McCray	LB	6'3	249	4	Florida
57	Lorenzo Alexander	LB	6′1	245	10	California
90	Shaq Lawson	LB	6'3	270	R	Clemson

RAMON HUMBER has two tackles on defense and nine tackles on special teams....BRANDON SPIKES has totaled six tackles this season...PRESTON BROWN has totaled 86 tackles, one sack, three tackles for a loss, two quarterback hits, one pass defensed, one forced fumble and two fumble recoveries so far this season...**ZACH BROWN** leads the team and ranks third in the league with 107 tackles on the season. He also has three sacks, two forced fumbles, seven QB hits and 10 tackles for a loss....JERRY HUGHES has totaled 35 tackles, five sacks, one forced fumble and three passes defensed on the season. Also has six tackles for a loss and nine QB hits...LERENTEE MCCRAY has 10 tackles and one forced fumble this season....LORENZO **ALEXANDER** has totaled 40 tackles, a team-high 10.0 sacks, eight tackles for a loss, 15 QB hits, three passes defensed and three forced fumbles on the year....SHAQ LAWSON has six tackles, two sacks, three QB hits and three tackles for a loss in his five games this season.

SPECIALISTS (4)

No	Name	Pos	HT	WT	Exp	College
2	Dan Carpenter	K	6′2	228	9	Montana
4	Jordan Gay	K	6'0	200	3	Centre
6	Colton Schmidt	Р	5′11	224	3	California- Davis
65	Garrison Sanborn	LS	6′1	240	8	Florida State

DAN CARPENTER has hit 14 of his 18 field goal attempts this season and 27 of his 30 PATs...**JORDAN GAY** has kicked off 14 times and has seven touchbacks on the year...**COLTON SCHMIDT** has punted 52 times this season for an average of 42.3 yards per punt and has placed 17 punts inside the 20... **GARRISON SANBORN** has appeared in each of the team's 123 regular season games in his eight years with the Bills.

DEFENSIVE BACKS (10)

No	Name	Pos	нт	WT	Ехр	College
20	Corey Graham	S	6′0	196	10	New Hampshire
21	Nickell Robey- Coleman	СВ	5′8	165	4	Southern California
24	Stephon Gilmore	СВ	6′1	190	5	South Carolina
27	James Ihedigbo	S	6'1	214	9	Massachusetts
28	Ronald Darby	СВ	5′11	195	2	Florida State
29	Kevon Seymour	СВ	6′0	185	R	Southern California
30	Corey White	СВ	6′1	210	5	Samford
36	Jonathan Meeks	S	6′0	209	4	Clemson
38	Sergio Brown	S	6'2	210	7	Notre Dame
39	Marcus Roberson	СВ	6'0	194	3	Florida

COREY GRAHAM has 48 tackles, one sack, two tackles for a loss, one QB hit, one interception and seven passes defensed... NICKELL ROBEY-COLEMAN has 18 tackles, one fumble recovery, six passes defensed, two interceptions, one tackle for a loss, one forced fumble and two touchdowns this season... **STEPHON GILMORE** has totaled 37 tackles, four interceptions and 10 passes defensed this season...JAMES IHEDIGBO has four tackles so far this season....RONALD DARBY has recorded 46 tackles, one QB hit, one tackle for a loss and 10 passes defensed this season...KEVON SEYMOUR has seven tackles and two passes defensed this year... **COREY WHITE** has 15 tackles, one interception and two passes defensed this season...JONATHAN **MEEKS** has five tackles on defense and one fumble recovery on special teams...SERGIO BROWN has three tackles on special teams this season for the Bills...MARCUS ROBERSON has appeared in two games so far this season with the Bills.

OFFENSE NOTES

WIN WITH THE RUN

The Bills picked up where they left off last season and are pounding the rock at a high level. After leading the NFL in rushing last season, the Bills are again at the top of the league in rushing yards per game:

NFL RUSHING LEADERS - 2016

RK.	TEAM	RUSHING YARDS PER GAME
1.	Buffalo	157.4
2.	Dallas	157.3
3.	Tennessee	141.5
4.	San Francisco	126.5
5.	Houston	121.0

The Bills also lead the NFL in yards per carry at 5.29 yards per carry:

NFL RUSHING LEADERS - 2016

RK.	TEAM	RUSHING YARDS PER CARRY
1.	Buffalo	5.29
2.	Tennessee	4.77
3.	Dallas	4.77
4.	Miami	4.73
5.	Chicago	4.49

The Bills also have the most rushing touchdowns this year:

NFL RUSHING LEADERS - 2016

RK.	TEAM	RUSHING TOUCHDOWNS
1.	Buffalo	20
2.	Dallas	19
3.	Carolina	14
4.	New England	13
5t.	Four teams tied	12

The Bills are tied for the league lead with 51 rushes over 10 yards and lead the way with 16 rushes over 20 yards:

NFL RUSHING LEADERS - 2016

RK.	TEAM	10+ YARD RUNS	10+ YARD TDS
1t.	Buffalo	51	8
1t.	Dallas	51	5
3t.	Miami	44	4
3t.	Tennessee	44	4
5.	San Francisco	41	1
RK.	TEAM	20+ YARD RUNS	20+ YARD TDS
1.	Buffalo	16	5
2.	Dallas	12	2
3.	Oakland	11	2
4.	Miami	10	2

OFFENSE NOTES

PUTTING UP POINTS

The Bills have been consistently putting up points this season and rank fifth in the AFC with 25.5 points per game. Buffalo has 281 points this season, which is the most by the Bills through their first 11 games since 2002:

AFC SCORING LEADERS - 2016

RK.	TEAM	POINTS PER GAME
1.	San Diego	28.5
2.	Oakland	27.9
3.	New England	26.6
4.	Tennessee	25.7
5.	Buffalo	25.5

PRODUCING IN THE RED ZONE

The Bills have taken better advantage of their opportunities in the red zone this season, as they have scored touchdowns on 22 of their 33 trips inside this season. That touchdown efficiency currently ranks fifth in the NFL:

NFL RED ZONE LEADERS - 2016

RK.	TEAM	RED ZONE TD %
1.	Tennessee	29/40, 72.5%
2.	Carolina	24/34, 70.6%
3.	New Orleans	33/47, 70.2%
4.	Indianapolis	24/35, 68.6%
5.	Buffalo	22/33, 66,7%

HISTORIC RUSHING PRODUCTION

The Bills have been dominating on the ground this year and have been putting up historic numbers. The current average of 5.29 yards per carry is the highest in franchise history:

BILLS RUSHING LEADERS - FRANCHISE HISTORY

RK.	YEAR	RUSHING YARDS PER CARRY
1.	2016	5.29
2.	1973	5.10
3.	1975	5.06
4.	2012	5.02
5	1962	4 95

PROTECT THE BALL

Buffalo has been able to stay in the positives when it comes to turnover differential because they have the fewest giveaways in the league with 6, which is a record for fewest through the first 11 games of a season:

NFL TURNOVER LEADERS - 2016

RK.	TEAM	GIVEAWAYS
1.	Buffalo	6
2.	Dallas	7
3t.	Detroit	8
3t.	Minnesota	8
3t.	New England	8

DEFENSE NOTES

GET AFTER THE QB

The Bills have been effective so far this season in regards to putting pressure on the opposing quarterback. Their 33 sacks are second in the NFL lead this season:

NFL SACK LEADERS - 2016

RK.	TEAM	SACKS	
1.	Denver	35.0	
2.	Buffalo	33.0	
3.	Carolina	32.0	
4.	Seattle	31.0	
5.	Tennessee	30.0	

HALFTIME ADJUSTMENTS

The Bills have been one of the best in the league this year at making changes in the second half and shutting down their opponents. Buffalo is allowing 8.7 points per game in the second half, which is the sixth fewest in the NFL:

NFL SCORING DEFENSE LEADERS - 2016

RK.	TEAM	POINTS PER GAME (Second Half Only)
1.	Minnesota	7.4
2.	Philadelphia	7.6
3.	Kansas City	8.0
4.	NY Giants	8.4
5.	Seattle	8.5
6.	Buffalo	8.7

FORCING FOURTH DOWN IN THE RED ZONE

Buffalo has been able to limit the production of their opponents in the red zone once they get them to third down this season as they have only allowed four 3rd down conversions in that area of the field:

NFL RED ZONE LEADERS - 2016

RK.	TEAM	RED ZONE 3RD DOWN %
1.	Philadelphia	2/16, 12.5%
2.	Pittsburgh	3/21, 14.3%
3.	Oakland	4/20, 20.0%
4.	Buffalo	4/16, 25.0%
5.	New Orleans	6/23. 26.1%



TEAM NOTES

KEYS TO SUCCESS

Buffalo has used the turnover battle to stay in games this season. Their differential of +8 is fourth in the NFL:

NFL TURNOVER LEADERS - 2016

RK.	TEAM	TURNOVER DIFFERENTIAL
1.	Kansas City	+14
2.	Minnesota	+12
3.	Oakland	+10
4.	Buffalo	+8
5.	Seattle	+5

Buffalo has also been able to consistently put up points this season and has used that ability to have the fifth biggest scoring differential in the NFL:

NFL SCORING DIFFERENTIAL LEADERS - 2016

RK.	TEAM	SCORING DIFFERENTIAL
1.	Dallas	+103
2.	New England	+96
3.	Atlanta	+56
4.	Denver	+47
5.	Buffalo	+45

SPECIAL TEAMS NOTES

PUNT RETURN PROVIDING A SPARK

The Bills punt return unit has been performing at a top level so far this season. Buffalo is averaging 11.1 yards per punt return which is the sixth highest average in the NFL:

NFL PUNT RETURN LEADERS- 2016

RK.	TEAM	PUNT RETURN AVG	
1.	Washington	15.3	
2.	Kansas City	15.0	
3.	Detroit	14.6	
4.	Philadelphia	13.3	
5.	Houston	12.0	
6.	Buffalo	11.1	

The Bills have built that high average through big returns. Buffalo currently ranks second in the NFL with five returns over 20 yards:

NFL PUNT RETURN LEADERS-2016

RK.	TEAM	PUNT RETURNS OVER 20 YARDS
1.	Kansas City	6
2.	Buffalo	5
3.	Washington	4
4t.	Five Teams Tied	3

2016 BY THE NUMBERS

0	The Bills allowed zero points in their Week Four matchup with the Patriots. It was the first shutout by the Bills since 2013.	20	Tyrod Taylor reached 4,000 passing yards with the Bills in his 20th game, the fourth quickest in franchise history.
1ST	Lorenzo Alexander is the first Bill to participate in a sack in each of the team's first seven games of the season since sacks became an official stat in 1982.	25	The Bills scored 25 points or more in five consecutive games, which was the longest streak by the team since 2004.
1ST	Lorenzo Alexander is the first linebacker in Bills history with a sack in seven consecutive games.	33.0	The Bills currently have 33.0 sacks which is the second most in the NFL.
2	Nickell Robey-Coleman has two defensive touchdowns on the season. He has scored on a fumble recovery and on an interception.	33-18	The Bills defeated the Cardinals 33-18 in Week Three. It was the first NFL game to finish with a score of 33-18 since 2000. (Giants 33, Eagles 18)
3	LeSean McCoy is one of three active players with 65+ career touchdowns, 8,000 rushing yards and 2,500 receiving yards.	49	Tyrod Taylor set a career-high with a 49-yard run in Week Three against Arizona. It is the longest run by a quarterback in Bills history.
4	The Bills won four straight games (Week 3-6) for the first time since the 2008 season.	50TH	LeSean McCoy recorded the 50th rushing touchdown of his career against the Cardinals in Week Three. He is one of six active running
4	The Bills rushed for four touchdowns against the 49ers in Week 6, which marked the first time since 1995 that Buffalo had four rushing touchdowns in one game at home.	75	backs with over 50 rushing touchdowns. LeSean McCoy's 75-yard touchdown run against the Jaguars was a career-long for the
5	The Bills have had five different players score a rushing touchdown this season, which is tied for the most in the NFL.	100	running back. Dan Carpenter made his 100th field goal as a Bill against the Patriots.
6	The Bills have only committed six turnovers so far this season, which is the fewest in NFL history.	100+	LeSean McCoy has gone over 100 yards from scrimmage in 13 of his last 18 games.
+8	The Bills have been able to capitalize on turnovers this season and Buffalo currently are fourth in the NFL with a turnover differential of +8.	107	Zach Brown's 107 tackles are third in the NFL and are a career-high.
8TH	The Bills were the eighth team since 1991 to record four interceptions in the 4th quarter after their performance against the Cardinals in Week	150	LeSean McCoy rushed for 150 yards against the Rams, which is the most McCoy has rushed for as a Bill.
10.0	Three. Lorenzo Alexander is currently tied for second in the NFL with 10.0 sacks	200+	After turning in a 312 yard rushing performance against the 49ers. the Bills have gone over 200 yards on the ground four times in the last two seasons.
12	The Bills converted 12 of their 17 third downs against the Seahawks, which tied a franchise record.	312	The Bills rushed for 312 yards against the 49ers in Week 6. which is the fifth highest rushing total in team history and the most since 1992.
17	Zach Brown had a career-high 17 tackles against the Patriots in Week Four.	491	Buffalo piled up 491 yards of total offense against the 49ers which was the 10th highest total in team history and the most at home
18	The Bills recorded points in 18 consecutive quarters in games 5-9, which tied a team record set in games 1-5 of 1992.	1990	since 1991. The Bills victory against the Patriots in Week Four was the first shutout by the Bills on the

road since 1990.

TAYLOR RUNNING THE SHOW

QB Tyrod Taylor has completed 193 of his 313 passes for 2,101 yards, 11 touchdowns and four interceptions this season. He also has added 439 yards and five touchdowns on the ground.

Taylor has utilized the big play passing game quite often as the starter in Buffalo. He is tied for the NFL lead for the most passing touchdowns that traveled over 20 yards in the air over the past two seasons:

NFL PASSING STATS - 2015-2016 season

RK.	PLAYER, TEAM	TDs (20+ Air Yards)
1t.	Tyrod Taylor, BUF	16
1t.	Derek Carr, OAK	16
1t.	Ben Roethlisberger, PIT	16
4t.	Eli Manning, NYĞ	15
4t.	Cam Newton, CAR	15

Taylor has also showed an exceptional ability to protect the football. His career interception rate is the lowest in franchise history:

BILLS PASSING STATS - FRANCHISE HISTORY

RK.	PLAYER	INT PERCENTAGE
1.	Tyrod Taylor	1.4%
2.	Rob Johnson	2.6%
3.	Drew Bledsoe	2.8%
4.	Doug Flutie	2.8%
5.	Trent Edwards	3.1%

Taylor's 439 rushing yards currently leads the NFL amongst quarterbacks as he continues to provide a dynamic threat on the ground and in the air:

NFL RUSHING STATS - QBs 2016 season

RK.	PLAYER, TEAM	RUSHING YARDS
1.	Tyrod Taylor, BUF	439
2.	Colin Kaepernick, SF	373
3.	Marcus Mariota, TEN	310
4.	Blake Bortles, JAX	294
5.	Aaron Rodgers, GB	285

Taylor also leads the NFL this season in regards to rushing average amongst all players. Taylor's average of 6.27 yards per carry is tops in the NFL by almost a full yard:

NFL RUSHING STATS - 2016 season

RK.	PLAYER, TEAM	RUSHING AVG.
1.	Tyrod Taylor, BUF	6.27
2.	Mark Ingram, NO	5.30
3.	Jay Ajayi, MIA	5.26
4.	LeSean McCoy, BUF	5.22
5.	Jordan Howard, CHI	5.14

Taylor's current rushing average of 6.27 is the fourth highest by a quarterback in the past decade:

NFL RUSHING STATS - QBs SINCE 2007

RK.	PLAYER, TEAM/YEAR	RUSHING AVG.
1.	Russell Wilson, SEA 2014	7.19
2.	Robert Griffin III, WAS 2012	6.79
3.	Mike Vick, PHI 2010	6.76
4.	Tyrod Taylor, BUF 2016	6.27
5.	Colin Kaepernick, SF 2014	6.14

TAYLOR MAKING HIS MARK

Taylor completed 242 of 380 pass attempts for 3,035 yards, 20 touchdowns and six interceptions last season. He also added a franchise quarterback record 568 rushing yards and four touchdowns on 104 attempts.

Taylor became just the third QB in NFL history to finish a season with a passer rating over 99 and over 40 yards rushing per game:

NFL PASSER RATING AND RUSHING YARDS - NFL HISTORY

RK.	PLAYER, TEAM (YEAR)	PASSER RATING	RUSH YPG
1.	Robert Griffin, WAS (2012)	102.4	54.3
2.	Michael Vick, PHI (2010)	100.2	56.3
3.	Tyrod Taylor, BUF (2015)	99.4	40.6

Taylor put together one of the best seasons by a quarterback in franchise history in his debut year. His QB rating of 99.4 ranks as the second best for a season in franchise history and was the best ever by a Bill in his first season as the starter:

BILLS PASSER RATING - First Season as Starter (Min. 10 games)

ŘK.	PLAYER, YEAR	YARDS	TD	RATING
1.	Tyrod Taylor, 2015	3,035	20	99.4
2.	Kyle Orton, 2014	3,018	18	87.8
3.	Doug Flutie, 1998	2,711	20	87.4
4.	Drew Bledsoe, 2002	4,359	24	86.0
5.	Jim Kelly, 1986	3,593	22	83.3

Taylor also flashed his athletic ability by rushing for 568 yards, which was second in the NFL by a quarterback. His 568 yards are also a franchise record for rushing yards by a quarterback:

BILLS QB RUSHING - FRANCHISE HISTORY

RK.	PLAYER, YEAR	YARDS
1.	Tyrod Taylor, 2015	568
2.	Doug Flutie, 1999	476
3.	Rob Johnson, 2000	307
4.	Daryle Lamonica, 1964	289
5.	Joe Ferguson, 1977	279

Taylor became the third QB in Bills history to rush for over 1,000 yards in his Bills career when he picked up 38 yards against Jacksonville in Week 12:

BILLS RUSHING YARDS - QBs in FRANCHISE HISTORY

RK.	PLAYER	RUSHING YARDS
1.	Joe Ferguson	1,174
2.	Jim Kelly	1,049
3.	Tyrod Taylor	1,007

Taylor raised his passing total with the Bills over 4,000 yards against the 49ers in his 20th game as a Bill. He was the fourth fastest to 4,000 passing yards in franchise history:

BILLS PASSING YARDS - FRANCHISE HISTORY

RK.	PLAYER	GAMES TO 4,000
1.	Drew Bledsoe	15
2.	Jim Kelly	18
3.	Doug Flutie	19
4.	Tyrod Taylor	20



SHADY THE STAR

RB LeSean McCoy has totaled 819 yards and nine touchdowns on 157 carries this season. He also has 28 catches for 175 yards and a touchdown.

McCoy is third in yards per carry this season amongst all running backs in the NFL:

NFL RUSHING LEADERS - 2016 SEASON

RK.	PLAYER, TEAM	RUSHING AVG.
1.	Mark Ingram, NO	5.30
2.	Jay Ajayi, MIA	5.26
3.	LeSean McCoy, BUF	5.22
4.	Jordan Howard, CHI	5.14
5.	Eddie Lacy, GB	5.07

McCoy has also been a threat in the passing game this season and has used his dynamic skillset to average 99.4 yards from scrimmage per game, which is the fourth best in the AFC:

AFC YARDS FROM SCRIMMAGE LEADERS - 2016 SEASON

RK.	PLAYER, TEAM	YARDS PER GAME
1.	Melvin Gordon, SD	115.7
2.	DeMarco Murray, TEN	112.7
3.	Spencer Ware, KC	107.7
4.	LeSean McCoy, BUF	99.4
5.	A.J. Green, CIN	96.4

Since arriving in Buffalo last season, McCoy has been one of the top producers on the ground in the league. Among all players that have appeared in at least 12 games over the past two seasons, McCoy's average of 77.9 yards per game ranks fourth in the NFL:

PER GAME

NFL RUSHING LEADERS - 2015-16 SEASONS

RK.	PLAYER, TEAM	YARDS
1.	Le'Veon Bell, PIT	89.6
2.	Adrian Peterson, MIN	85.3
3.	Doug Martin, TB	79.5
4.	LeSean McCoy, BUF	77.9
5.	Todd Gurley, STL	72.8

A four-time Pro Bowler, McCoy rushed for 895 yards and three touchdowns, adding 292 yards receiving and two touchdowns in 2015.

McCoy recorded over 100 yards from scrimmage in seven straight games from week seven to 14 in 2015, which made him the third Bill in team history to accomplish the feat. His average of 98.9 yards from scrimmage per game was the second best in the AFC last season:

AFC YARDS FROM SCRIMMAGE LEADERS - 2015 SEASON

RK.	PLAYER, TEAM	YARDS PER GAME
1.	Antonio Brown, PIT	116.4
2.	LeSean McCoy, BUF	98.9
3.	DeAndre Hopkins, HOU	95.1
4.	Brandon Marshall, NYJ	93.9
5.	Allen Robinson, JAX	87.5

DOMINATING SINCE 2010

Since the beginning of the 2010 NFL season, McCoy leads the league in total rushing yards:

NFL RUSHING LEADERS - SINCE 2010 SEASON

RK.	PLAYER, CURRENT TEAM	YARDS
1.	LeSean McCoy, BUF	7,869
2.	Adrian Peterson, MIN	7,241
3.	Matt Forte, NYJ	7,194
4.	Frank Gore, IND	7,149
5.	Chris Johnson, ARZ	6,303

McCoy also is one of the top players in the NFL since 2010 when it comes to all-purpose yards, ranking second with 10,310 yards:

MOST ALL-PURPOSE YARDS - SINCE 2010 SEASON

RK.	PLAYER, CURRENT TEAM	TOTAL	RUSH	REC.
1.	Matt Forte, NYJ	10,614	7,194	3,370
2.	LeSean McCoy, BUF	10,310	7,869	2,441
3.	Frank Gore, IND	8,672	7,149	1,523
4.	Adrian Peterson, MIN	8,356	7,241	1,115
5.	Antonio Brown, PIT	8,210	119	8,091

McCoy leads the NFL in games with over 100 yards from scrimmage since the beginning of the 2010 season. After recording 134 total yards against the Jaguars in Week 12, McCoy is up to 59 games going over 100 yards:

100-YARDS FROM SCRIMMAGE GAMES - Active players since 2010

RK.	PLAYER, CURRENT TEAM	GAMES
1.	LeSean McCoy, BUF	59
2.	Matt Forte, NYJ	54
3.	Jamaal Charles, KC	45
4.	Adrian Peterson, MIN	42
5.	DeMarco Murray, TEN	39

McCoy has also been one of the best in finding the end zone since becoming a full-time starter in 2010. His 65 touchdowns are third among all active players since the beginning of the 2010 season:

NFL TOUCHDOWN LEADERS - SINCE 2010 SEASON

RK.	PLAYER, CURRENT TEAM	TD
1.	Rob Gronkowski, NE	69
2.	Dez Bryant, DAL	66
3.	LeSean McCoy, BUF	65
4.	Adrian Peterson, MIN	61
5t.	Jimmy Graham, SEA	57
5t.	Brandon Marshall, NYJ	57

McCoy went over 100 yards for the 30th time in his career against Jacksonville. In games where McCoy rushes for 100 yards or more, his team is 27-3. His 30 100-yard games ranks fifth among active players:

100-YARD RUSHING GAMES - Active NFL RBs

RK.	PLAYER, CURRENT TEAM	GAMES
1.	Adrian Peterson, MIN	49
2t.	Chris Johnson, ARZ	40
2t.	Frank Gore, IND	40
4.	LeSean McCoy, BUF	30
5.	Matt Forte, NYJ	26



SAMMY MAKES HIS RETURN

WR Sammy Watkins made his return from injury in Week 12 against the Jaguars and he recorded three catches for 80 yards. For the season, Watkins has totaled nine receptions for 143 yards.

Watkins totaled a team-high 60 catches, 1,047 yards and nine touchdowns in the 13 games he appeared in last season.

For the year, Watkins led the NFL in average yards at the point of the catch and was tied for second in receiving average, averaging 17.5 yards per reception:

NFL RECEIVING LEADERS- 2015 SEASON (at least 50 receptions)

RK.	PLAYER, TEAM	YARDS AT CATCH
1.	Sammy Watkins, BUF	14.7
2.	Allen Robinson, JAX	13.5
3.	Mike Evans, TB	13.0
4.	James Jones, GB	12.5
5.	Michael Floyd, ARI	12.3

NFL RECEIVING LEADERS - 2015 SEASON (at least 50 receptions)

RK.	PLAYER, TEAM	YARDS PER CATCH
1.	James Jones, GB	17.8
2t.	Sammy Watkins, BUF	17.5
2t.	Allen Robinson, JAX	17.5
4t.	Rob Gronkowski, NE	16.3
4t.	Michael Floyd, ARI	16.3

After returning from injury following the Bills bye week in week eight in 2015, Watkins was a dominant force. He finished third in the NFL in receiving yards, first in the NFL in yards per catch and tied for fifth in touchdowns among all players with at least 30 receptions:

NFL RECEIVING LEADERS - 2015 SEASON, WEEK 9-17

RK.	PLAYER, TEAM	REC. YARDS
1.	Antonio Brown, PIT	1,116
2.	Julio Jones, ATL	979
3.	Sammy Watkins, BUF	900
4.	Mike Evans, TB	820
5.	Brandon Marshall, NYJ	816

NFL RECEIVING LEADERS - 2015 SEASON, WEEK 9-17

RK.	PLAYER, TEAM	REC. AVG.
1.	Sammy Watkins, BUF	18.4
2.	Allen Robinson, JAX	17.7
3.	Desean Jackson, WAS	17.6
4.	Odell Beckham Jr., NYG	17.3
5t.	Michael Floyd, ARI	16.6
5t.	Rob Gronkowski, NE	16.6

NFL RECEIVING LEADERS - 2015 SEASON, WEEK 9-17

RK.	PLAYER, TEAM	TOUCHDOWNS
1.	Doug Baldwin, SEA	12
2.	Brandon Marshall, NYJ	10
3t.	Jordan Reed, WAS	8
3t.	Allen Robinson, JAX	8
5t.	Sammy Watkins, BUF	7
5t.	Five others tied	7

WATKINS IN HIS FIRST TWO YEARS

Watkins continued living up to his high draft status by following up his stellar rookie season with even better numbers last season.

His 65 receptions and 982 receiving yards as a rookie were both the most ever by a Bill in his rookie season and when combined with his numbers last season, Watkins has set the franchise mark for receiving yards and receptions in his first two seasons:

BILLS RECEIVING LEADERS - FIRST TWO PRO SEASONS

RK.	PLAYER, YEARS	YARDS	REC
1.	Sammy Watkins, 2014-15	2,029	125
2.	Jerry Butler, 1979-80	1,666	105
3.	Lee Evans, 2004-05	1,586	96
4.	Haven Moses, 1968-69	1,385	81
5.	Andre Reed, 1985-86	1,376	101

Watkins went over 150 yards three times in his first two seasons. Only seven players in NFL history have recorded more than three:

NFL GAMES OVER 150 YARDS RECEIVING - FIRST TWO SEASONS

00140		
RK.	PLAYER, TEAM	GAMES
1t.	Bill Groman, HOU	5
1t.	Randy Moss, MIN	5
1t.	Jerry Rice, SFO	5
4t.	Isaac Bruce, STL	4
4t.	Victor Cruz, NYG	4
4t.	Ben Hawkins, PHI	4
4t.	Mike Evans, TB	4
8t.	Sammy Watkins, BUF	3



NEW ERA AT TIGHT END

TE Charles Clay has 36 receptions for 323 yards this season.

Clay put together a solid first season as a Bill in 2015 by totaling 51 catches for 528 yards and three touchdowns in the first 13 games of the season before being sidelined with an injury.

Clay not only compared favorably to tight ends around the league, but he put together one of the best seasons by a tight end in franchise history. His 51 catches for 528 yards are both near the top in franchise history for a single season:

BILLS TE RECEIVING - SINGLE SEASON

RK.	PLAYER, YEAR	REC	YARDS	TDS
1.	Pete Metzelaars, 1993	68	609	4
2t.	Scott Chandler, 2013	53	655	2
2t.	Jay Riemersma, 2001	53	590	3
4.	Charles Clay, 2015	51	528	3
5t.	Lonnie Johnson, 1995	49	504	1
5t.	Pete Metzelaars, 1994	49	428	5
5t.	Pete Metzelaars, 1986	49	485	3

MR. BIG STUFF BREAKING THROUGH

DT Marcell Dareus has 16 tackles, 3.5 sacks, one pass defensed, four QB hits and five tackles for a loss in his three games this season.

Last season, he started in 15 games and recorded 51 tackles, two sacks, five tackles for a loss and five QB hits on the season as he controlled the middle of the line of scrimmage.

DAREUS AMONG DT POSITION LEADERS SINCE 2011

Since entering the NFL as the team's first-round (third overall) draft choice in 2011, Dareus has registered 34.0 sacks and 189 solo tackles - the fifth most sacks and solo tackles among active NFL defensive tackles:

NFL DEFENSIVE TACKLE SACK LEADERS -SINCE 2011

RK.	. PLAYER/TEAM	POS	SACKS
1.	Geno Atkins, CIN	DT	44.5
2t.	Calais Campbell, ARZ	DT	38.5
2t.	Gerald McCoy, TB	DT	38.5
4.	Ndamukong Suh, MIA	DT	37.0
5.	Marcell Dareus, BUF	DT	34.0

NFL DEFENSIVE TACKLE SOLO TACKLE LEADERS - SINCE 2011

RK.	PLAYER/TEAM	POS S	OLO TACKLES
1.	Calais Campbell, ARZ	DT	264
2.	Jurrell Casey, TEN	DT	215
3.	Linval Joseph, MIN	DT	198
4.	Ndamukong Suh, MIA	DT	198
5.	Marcell Dareus, BUF	DT	189

ZACH ATTACK

LB Zach Brown leads the team and ranks third in the league with 107 tackles on the season. He also has three sacks, two forced fumbles, seven QB hits and 10 tackles for a loss

NFL TACKLE LEADERS - 2016 REGULAR SEASON

RK.	PLAYER/TEAM	TACKLES	SOLO	ASST
1.	Bobby Wagner, SEA	118	64	54
2.	Christian Kirksey, CLE	111	68	43
3.	Zach Brown, BUF	107	70	37
4.	Sean Lee, DAL	105	66	39
5.	Luke Kuechly, CAR	102	71	31

Brown's 107 tackles are a new career-high and are the fourth most ever through the first 12 weeks of a season in franchise history, only trailing Sam Cowart in 2000 (123), Kiko Alonso in 2013 (112) and London Fletcher in 2005 (108). He won Defensive Player of the Week in Week Four.

PRESTON MANS THE MIDDLE

LB Preston Brown has totaled 86 tackles, one sack, three tackles for a loss, two quarterback hits, one pass defensed, one forced fumble and two fumble recoveries so far this season. His 86 tackles are ninth in the AFC this season and his two fumble recoveries are tied for third in the NFL.

AFC TACKLE LEADERS - 2014-16 Seasons

RK.	PLAYER/TEAM TA	CKLES	SOLO	ASST
1.	D'Qwell Jackson, IND	362	220	142
2.	Lawrence Timmons, PIT	333	221	112
3.	Telvin Smith, JAX	315	239	76
4.	Preston Brown, BUF	311	177	134
5.	Johnathan Cyprien, JAX	299	217	82

WILLIAMS LEADS THE WAY

DT Kyle Williams has 46 tackles, 3.5 sacks, eight tackles for a loss and 11 QB hits this season. Has started 142-of-147 games and earned four-time Pro Bowl honors (2010, 2012, 2013, and 2014).

Since entering the NFL in 2006, Williams has recorded 515 total tackles (328 solo) to lead the NFL among active defensive tackles over the last 10 years:

NFL DEFENSIVE TACKLE TACKLE LEADERS - SINCE 2006

<u>RK.</u>	PLAYER/TEAM	POS	TACKLES
1.	Kyle Williams, BUF	DT	515
2.	Domata Peko, CIN	DT	506
3.	Haloti Ngata, DET	DT	484
4.	Calais Campbell, ARZ	DT	475
5.	Ahtyba Rubin, SEA	DT	400

DARBY STEPS UP

CB Ronald Darby has recorded 46 tackles, one QB hit, one tackle for a loss and 10 passes defensed this season.

NFL PASSES DEFENSED - 2015-16 SEASONS

RK.	PLAYER/TEAM	POS	PD
1.	Marcus Peters, KC	CB	41
2.	David Amerson, OAK	CB	40
3t.	Ronald Darby, BUF	CB	31
3t.	Johnathan Joseph, HOU	CB	31
5t.	Josh Norman, WAS	CB	29
5t.	Brent Grimes, TB	CB	29
5t.	Janoris Jenkins, NYG	CB	29

Darby totaled 68 tackles, two interceptions and 21 passes defensed in his rookie season. His 21 passes defensed were the fifth most in the NFL and were a franchise record for a rookie:

His play in the first four weeks earned him the NFL Defensive Rookie of the Month award for September.

His 21 passes defensed were the second most in franchise history:

BILLS PASSES DEFENSED - SINGLE SEASON

RK.	PLAYER/YEAR	POS	PD
1.	Nate Odomes, 1991	CB	24
2.	Ronald Darby, 2015	CB	21
3t.	Terrence McGee, 2007	CB	19
3t.	Nate Clements, 2006	S	19



HUGHES OFF THE EDGE

DE Jerry Hughes has totaled 35 tackles, five sacks, one forced fumble and three passes defensed on the season. He also has six tackles for a loss and nine QB hits.

He is currently tied for 15th in the AFC with his five sacks.

Since the start of the 2013 season, Hughes is tied for sixth amongst all AFC defensive ends in sacks:

AFC DE SACK LEADERS - SINCE 2013

RK.	PLAYER/TEAM	SACKS
1.	J.J. Watt, HOU	50.0
2t.	Carlos Dunlap, CIN	34.5
2t.	Cameron Wake, MIA	34.5
4.	Mario Williams, MIA	34.0
5.	Muhammad Wilkerson, N	IYJ 31.0
6.	Jerry Hughes, BUF	30.0

THE LO-DOWN

LB Lorenzo Alexander has proven to be a revelation at linebacker this season. He has totaled 40 tackles, a team-high 10.0 sacks, eight tackles for a loss, 15 QB hits, three passes defensed and three forced fumbles on the year

His 10 sacks are tied for second in the NFL, his 15 QB hits are the 15th most and his three forced fumbles are tied for sixth:

NFL SACK LEADERS - 2016 REGULAR SEASON

RK.	PLAYER/TEAM	SACK
1.	Von Miller, DEN	12.5
2t.	Lorenzo Alexander, BUF	10.0
2t.	Dee Ford, KC	10.0
2t.	Cliff Avril, SEA	10.0
5.	Vic Beasley Jr. ATL	9.5

Alexander's 10.0 sacks are tied for the third most sacks by a Bill in the first 12 weeks of a season since 2000.

BILLS SACK LEADERS - FIRST 12 WEEKS OF SEASON SINCE 2000 RK. PLAYER/YEAR SACKS

RK.	PLAYER/YEAR	SACK
1.	Mario Williams, 2014	12.0
2.	Mario Williams, 2013	11.0
3t.	Lorenzo Alexander, 20	16 10.0
3t.	Marcell Dareus, 2014	10.0
5.	Jerry Hughes, 2014	9.5

For his outstanding play in October, Alexander was named the AFC Defensive Player of the Month. He was the first Bills LB to win the honor since Sam Cowart in 2000.

Alexander is the first linebacker in team history to record a sack in seven or more consecutive games. He is the second Bill ever, joining Bruce Smith in 1986-87, to participate in a sack in seven straight games.

Alexander is the seventh NFL player since 1982 to participate in a sack in the first seven games of a season. His seven game streak was the longest to start a season since Jared Allen recorded a sack in his first nine games with Minnesota in 2011.

GRAHAM THE VETERAN LEADER

Buffalo native CB Corey Graham has 48 tackles, one sack, two tackles for a loss, one QB hit, one interception and seven passes defensed.

Graham recorded a career-high 127 tackles, one sack, eight QB hits, four tackles for a loss, two interceptions, one touchdown and recovered one fumble last season. His 127 tackles was second among all defensive backs in the NFL:

NFL DEFENSIVE BACKS - 2015 SEASON

RK.	PLAYER/TEAM	TACKL	ES SOLO	ASST
1.	Reshad Jones, MIA	135	106	29
2.	Corey Graham, BUF	127	96	31
3t.	Mark Barron, STL	113	76	37
3t.	Barry Church, DAL	113	75	38
5.	Deone Bucannon, ARI	109	90	19

Graham continued his success from 2014 when he was a consistent contributor no matter where he lined up in the secondary. In 2014, Graham had 77 tackles, two interceptions, a career-high 16 passes defensed and one fumble recovery.

THE LOCKDOWN CORNER

CB Stephon Gilmore has totaled 37 tackles, four interceptions and 10 passes defensed this season. His four interceptions are tied for fourth in the NFL:

NFL INTERCEPTIONS - 2016 SEASON

RK.	PLAYER/TEAM	INT
1.	Casey Hayward, SD	6
2t.	Landon Collins, NYG	5
2t.	Marcus Peters, KC	5
4t.	Stephon Gilmore, BUF	4
4t.	Xavier Rhodes, MIN	4
4t.	Richard Sherman, SEA	4

Gilmore is tied for the sixth most passes defensed in the NFL over the past two seasons:

NFL PASSES DEFENSED - 2015-16 SEASONS

PLAYER/TEAM	POS	PD
Marcus Peters, KC	CB	41
David Amerson, OAK	CB	40
Ronald Darby, BUF	CB	31
Johnathan Joseph, HOU	CB	31
Josh Norman, WAS	CB	29
Brent Grimes, TB	CB	29
Janoris Jenkins, NYG	CB	29
Stephon Gilmore, BUF	CB	28
	Marcus Peters, KC David Amerson, OAK Ronald Darby, BUF Johnathan Joseph, HOU Josh Norman, WAS Brent Grimes, TB Janoris Jenkins, NYG	Marcus Peters, KC CB David Amerson, OAK CB Ronald Darby, BUF CB Johnathan Joseph, HOU CB Josh Norman, WAS CB Brent Grimes, TB CB Janoris Jenkins, NYG CB

Gilmore appeared in 12 games and totaled 36 tackles, 18 passes defensed and three interceptions last season. His 18 passes defensed were tied for the seventh most in the NFL.

2016 ROSTER FACTS

OLDEST BILLS PLAYER: LB Lorenzo Alexander, 33, Born 5/31/1983

YOUNGEST BILLS PLAYER: RB Jonathan Williams, 22, Born 2/2/1994

HEAVIEST BILLS PLAYER: T Cordy Glenn, 345 lbs.

LIGHTEST BILLS PLAYER: DB Nickell Robey-Coleman, 165 lbs.

TALLEST BILLS PLAYER: T Seantrel Henderson and T Cyrus Kouandjio, 6-7

SHORTEST BILLS PLAYER: DB Nickell Robey-Coleman, 5-8

COACHES WHO PLAYED IN THE NFL: 6 - Dennis Thurman (Defensive Coordinator), Anthony Lynn (Offensive Coordinator), Tim McDonald (Defensive Backs), Ed Reed (Assistant Defensive Backs). Eric Smith (Special Teams Assistant), Pat Meyer (Offensive Assistant)

MOST SEASONS WITH THE BILLS: DT Kyle Williams, 11th season

MOST NFL SEASONS: RB Reggie Bush and DT Kyle Williams, 11th season

CLOSEST TO HOME: CB Corey Graham - Buffalo, NY (O Miles)

FURTHEST FROM HOME: FB Jerome Felton - Duren, Germany - 3,846 miles

STATE PRODUCING THE MOST BILLS: Florida, 8 - DT Leger Douzable, RB Mike Gillislee, LB Lerentee McCray, G John Miller, TE Nick O'Leary, CB Nickell Robey-Coleman, LS Garrison Sanborn, WR Sammy Watkins,

COLLEGE WITH THE MOST BILLS: Florida, 5 - RB Mike Gillislee, WR Percy Harvin, LB Lerentee McCray, CB Marcus Roberson, LB Brandon Spikes

FORMER 1ST ROUND PICKS: 9- RB Reggie Bush (2006-Saints). DT Marcell Dareus (2011 - Bills). CB Stephon Gilmore (2012 - Bills). WR Percy Harvin (2008 - Vikings). DE Jerry Hughes (2010 - Colts), LB Shaq Lawson (2016 - Bliis). QB EJ Manuel (2013 - Bills), WR Sammy Watkins (2014 - Bills), and C Eric Wood (2009 - Bills)

PRO BOWLERS: 11 - LB Lorenzo Alexander (2012 w/ Redskins), K Dan Carpenter (2009 w/ Dolphins). DT Marcell Dareus (2013. 2014 w/ Bills). FB Jerome Felton (2012 w/ Vikings). CB Corey Graham (2011 w/ Bears). WR Percy Harvin (2009 w. Vikings). G Richie Incognito (2012 w/ Dolphins and 2015 w/Bills). RB LeSean McCoy (2011.2013.2014 w/ Eagles and 2015 w'Bills). QB Tyrod Taylor (2015 w/Bills). OT Kyle Williams (2010, 2012, 13, 14 w/Bills) and C Eric Wood (2015 w/Bills)

CARPENTER KEEPING IT CONSISTENT

K Dan Carpenter has hit 14 of his 18 field goal attempts this season and 27 of his 30 PATs. He now has over 400 points a a Bill and has made over 100 field goals in Buffalo. Carpenter currently ranks sixth in team history with his 436 points.

With his 54-yard field goal against Cincinnati, Carpenter passed Steve Christie (13) for the most 50+ yard field goals in franchise history.

Carpenter hit 23 of his 27 field goal attempts and was 34 of 40 on PATs last season. Carpenter finished with 103 points on the season and eclipsed the 900-point mark for his career.

Carpenter became the first Bill with three straight 100-point seasons since Rian Lindell in 2004-06.

MOST EFFICIENT IN BILLS HISTORY

Carpenter has converted 87.39 percent of his field goal attempts with the Bills - the best in team history:

FIELD GOAL PERCENTAGE MARK - BILLS HISTORY

RK.	PLAYER, YEARS	FGM-FGA	FG %
1.	Dan Carpenter, 2013-16	104-119	87.39
2.	Rian Lindell, 2003-12	225-270	83.33
3.	Steve Christie. 1992-2000	234-299	78.26

RECORD HOLDER

Carpenter holds both of the top spots in franchise history when it comes to field goals made in a season. He hit 33 in 2013 and 34 in 2014:

FIELD GOALS MADE - BILLS HISTORY SINGLE SEASON

RK.	PLAYER, YEAR	FIELD GOALS MADE
1.	Dan Carpenter, 2014	34
2t.	Dan Carpenter, 2013	33
2t.	Steve Christie, 1998	33
4.	Scott Norwood, 1988	32

SECOND-MOST FIELD GOALS MADE SINCE 2008

Since entering the NFL in 2008. Carpenter has converted 231-of-274 field goals along with 278-of-289 point after tries in 135 games.

His 231 field goals made are the second-most in the NFL among active kickers since 2008:

FIELD GOALS MADE - SINCE 2008

RK.	PLAYER, TEAM	FIELD GOALS MADE
1.	Stephen Gostkowski, NE	251
2.	Dan Carpenter, BUF	231
3.	Sebastian Janikowski, OAK	226
4.	Mason Crosby, GB	225
5.	Phil Dawson, SF	219

SCHMIDT PINS THEM DEEP

P Colton Schmidt has punted 52 times this season for an average of 42.3 yards per punt and has placed 17 punts inside the 20.


Schmidt totaled 82 punts for 3,797 yards and a 46.3 average last season. His net average of 41.3 yards per punt ranked seventh in the NFL and was a franchise record for a single season:

NFL PUNTING LEADERS - 2015 SEASON

RK.	PLAYER, TEAM	NET AVG
1.	Johnny Hekker, STL	43.7
2.	Sam Koch, BAL	42.9
3.	Chris Jones, DAL	42.5
4.	Sam Martin, DET	42.0
5.	Pat McAfee, IND	41.7
6.	Donnie Jones, PHI	41.6
7.	Colton Schmidt, BUI	- 41.3

BILLS PUNTING LEADERS - FRANCHISE HISTORY

RK.	PLAYER, YEAR	NET AVG
1.	Colton Schmidt, 2015	41.3
2.	Brian Moorman, 2009	40.2
3.	Brian Moorman, 2006	39.2
4.	Brian Moorman, 2008	39.1
5.	Brian Moorman, 2005	39.0





BUFFALO BILLS COACHING STAFF



REX RYAN HEAD COACH

COLLEGE: Southwestern Oklahoma State

NFL: 20th Season
BILLS: Second Season

PRO CAREER:

Rvan was named Buffalo's 18th head coach on January 12, 2015. He enters his second season as Buffalo's head coach and his 20th season in the NFL coaching ranks. Ryan led Buffalo to an 8-8 record in his first season as head coach. Ryan spent 2009-14 as the head coach of the New York Jets, where he led the Jets to the AFC Championship game in 2009 and 2010. Prior to his Jets tenure. Rvan spent 10 seasons with the Baltimore Ravens from 1999-2008. From 2005-08, he was the defensive coordinator for the Ravens. From 1999-2004, Ryan served as the defensive line coach and helped Baltimore win Super Bowl XXXV in 2000. Before arriving in Baltimore, Ryan spent three years as a defensive coordinator in the college ranks. In 1998, he directed the defense at Oklahoma. In 1996 and 1997 he served as the defensive coordinator at the University of Cincinnati. Before coaching at Cincinnati, Ryan coached uner his father, Buddy Ryan, for two years with the Arizona Cardinals. In 1995 he coached the linebackers and in 1994 he coached the defensive line. From 1990-93, Ryan served as the defensive coordinator for Morehead State. In 1989, he was the assistant head coach/defensive coordinator for New Mexico Highlands. He got his coaching start in 1987 and 1988 as the defensive ends coach for Eastern Kentucky. Career record: 60-63

BACKGROUND:

Ryan played football at SW Oklahoma State (1983-86), where he earned his bachelor's degree in physical education. He earned his master's in physical education at Eastern Kentucky in 1988.

PERSONAL:

Born December 13, 1962, Ardmore, OK. He and his wife, Michelle, have two sons, Payton and Seth.

OFFENSIVE COACHES



ANTHONY LYNN
OFFENSIVE COORDINATOR

Born December 21, 1968, McKinney, Texas. Running back Texas Tech 1987-1991. Pro running back Denver Broncos 1993, 1997- 99, San Francisco 49ers 1995-96. Pro coach: Denver Broncos 2000-02, Jacksonville Jaguars 2003-04, Dallas Cowboys 2005-06, Cleveland Browns 2007-08, New York Jets 2009-14, joined Buffalo in 2015.



AARON KROMER OFFENSIVE LINE

Born April 30, 1967, Sandusky, Ohio. Tackle Miami (Ohio) 1986-89. No pro playing experience. College coach: Miami (Ohio) 1990-98, Northwestern 1998-2000. Pro coach: Oakland Raiders 2001-04, Tampa Bay Buccaneers 2005-07, New Orleans Saints 2008-12 (interim head coach first six games 2012), Chicago Bears 2013-14, joined Bills in 2015.



SANJAY LAL
WIDE RECEIVERS

Born July 23, 1969, London, England. Wide receiver UCLA 1989, Washington 1990-93. Pro receiver St. Louis Rams 1998, Scottish Claymores (NFLE) 1999. College coach: Los Medanos (Calif.) college 2003, St. Mary's College 2004, California 2005-06. Pro coach: Oakland Raiders 2007-11, New York Jets 2012-14, joined the Bills in 2015.



DAVID LEE QUARTERBACKS

Born July 2, 1953, Cape Girardeau, Mo. Quarterback Vanderbilt 1971-74. No pro playing experience. College coach: Tennessee-Martin 1975-76, Vanderbilt 1977, Mississippi 1978-1982, 2011, New Mexico 1983, Arkansas 1984-88, 2001-02, 2007, Texas-El Paso 1989-1993 (head coach), Rice 1994-2000. Pro coach: Dallas Cowboys 2003-06, Miami Dolphins 2008-2010, Buffalo Bills 2012, New York Jets 2013-14, joined Buffalo in 2015.



PAT MEYER
OFFENSIVE ASSISTANT

Born April 5, 1972, Youngstown, Ohio. Offensive line Colorado State 1991-94. Pro offensive lineman Arizona Cardinals 1995, St. Louis Stampede (Arena Football League) 1996. College coach: Memphis 1997-99, North Carolina State 2000-06, Florida State 2007, Colorado State 2008-2011. Pro coach: Montreal Alouttes (CFL) 2012., Chicago Bears 2013-14, joined Buffalo in 2015.

BUFFALO BILLS COACHING STAFF

OFFENSIVE COACHES



CHRIS PALMER
ASSISTANT HEAD COACH/OFFENSE

Born September 23, 1949, Brewster, NY. Quarterback Southern Connecticut State 1969-71. No pro playing experience. College coach: Connecticut 1972-74, Lehigh 1975, Colgate 1976-82, University of New Haven 1986-87, Boston University 1988-89. Pro Coach: Montreal Concordes 1983, New Jersey Generals 1984-85, Houston Oilers 1990-92, New England Patriots 1993-96, Jacksonville Jaguars 1997-98, Cleveland Browns 1999-2000, Houston Texans 2002-05, Dallas Cowboys 2006, New York Giants 2007-09, Hartford Colonials 2010, Tennessee Titans 2011-12, San Francisco 49ers 2013-14, joined Buffalo in 2015.



TONY SPARANO
TIGHT ENDS

Born October 22 1986, Colleyville, Texas. Defensive end Albany 2006-08. No pro playing experience. Pro coach: Hartford Colonials (UFL) 2010, Miami Dolphins 2011, Jets 2011-14, joined the Bills in 2015.



JASON VRABLE
ASSISTANT QUARTERBACKS

Born January 23, 1985, South Park, PA. Quarterback Marietta College 2004-06. No pro playing experience. College coach: Marietta 2007, Robert Morris 2008, Syracuse 2009-2010, Charleston 2011-12. Pro coach: Joined Bills in 2013.

COACHING ASSISTANTS



MIKE GIULIANI COACHING ASSISTANT

Born August 30, 1989, Oceanside, NY. No pro or college playing experience. Pro coach: New York Jets 2013-14, joined the Bills in 2015.



ZAK KROMER COACHING ASSISTANT

Born May 1, 1994, New Orleans, LA. No pro or college playing experience. Pro coach: Joined Bills in 2016.

DEFENSIVE COACHES



DENNIS THURMAN

DEFENSIVE COORDINATOR

Born April 13, 1956, Los Angeles, Calif. Defensive back Southern California 1974-77. Pro defensive back Dallas Cowboys 1978-1985, St. Louis Cardinals 1986. College coach: Southern California 1993-2000. Pro coach: Phoenix Cardinals 1988-89, Ohio Glory (WLAF) 1992, Baltimore Ravens 2002-07, New York Jets 2009-14, joined the Bills in 2015.



BOBBY APRIL III LINEBACKERS

Born August 15, 1981, Tucson, Ariz. Attended Loisiana-Lafayette. No college or pro playing experience. College coach: Tulane 2005-06, Portland State 2007-09, Nicholls State 2010. Pro coach: Philadelphia Eagles 2011-12, New York Jets 2013-14, joined Bills in 2015.



JOHN BLAKE
DEFENSIVE LINE

Born March 6, 1961, Rockford III. Nose guard Oklahoma 1979-1982. No pro playing experience. College coach: Oklahoma 1985-86, Tulsa 1987-88, Oklahoma 1989-92, 1996-98 (head coach 1996-98), Mississippi State 2003, Nebraska 2004-06, North Carolina 2007- 2010. Pro coach: Dallas Cowboys 1993-95, joined Bills in 2016.



D'ANTON LYNN
DEFENSIVE ASSISTANT

Born October 24, 1989, Plano, TX. Defensive back Penn State 2008-11. Pro defensive back New York Jets 2012, Hamilton Tiger-Cats 2013. Pro Coach: Joined Bills in 2015.



TIM MCDONALD
DEFENSIVE BACKS

Born January 6, 1965, Fresno, Calif. Defensive back Southern California 1983-86. Pro defensive back St. Louis/Phoenix Cardinals 1987- 1992, San Francisco 49ers 1993-99. College coach: Fresno State 2012. Pro coach: New York Jets 2013-14, Joined the Bills in 2015.



JASON REBROVICH DEFENSIVE LINE

Born March 15, 1978, Clarence, N.Y. Defensive line Alfred State 1996-97, Cortland 1998-99. No pro playing experience. College coach: Cortland 2001-04, 2008-2010, Ferris State 2005-07, Syracuse 2011-12. Pro coach: Joined the Bills in 2013.

BUFFALO BILLS COACHING STAFF

DEFENSIVE COACHES



ED REED
ASSISTANT DEFENSIVE BACKS

born September 11, 1978, St. Rose, Louisiana. Defensive back Miami 1997-2001. Defensive back Baltimore Ravens 2002- 2012, Houston Texans 2013, New York Jets 2013. Pro coach: Joined Bills in 2016.



ROB RYAN
ASSISTANT HEAD COACH/DEFENSE

Born December 13, 1962, Ardmore, Okla. Defensive end Southwestern Oklahoma State University. No pro playing experience. College coach: Western Kentucky 1987, Ohio State 1988, Tennessee State 1989-93, Hutchinson (Kan.) C.C. 1996, Oklahoma State 1997-99. Pro coach: Arizona Cardinals 1994-95, New England Patriots 2000-03, Oakland Raiders 2004-08, Cleveland Browns 2009-2010, Dallas Cowboys 2011-12, New Orleans Saints 2013-2015, joined Bills in 2016.



JEFF WEEKS
OUTSIDE LINEBACKERS

Born May 30, 1962, Denver, Colo. Wide receiver Southwest Oklahoma State 1982-84, Northwest Oklahoma State 1985. Pro Wide Receiver Philadelphia Eagles 1986. College coach: Western Kentucky 1987-88, Morehead State 1990-91, Phoenix (Ariz.) C.C. 1996, Oklahoma 1999, Fort Scott (Kan.) C.C. 2001-04, Southeast Oklahoma State 2005, Texas A&M-Kingsville 2006. Pro coach: Oakland Raiders 2008, New York Jets 2009-2014, joined the Bills in 2015.

SPECIAL TEAMS COACHES



DANNY CROSSMAN
SPECIAL TEAMS COORDINATOR

Born January 17, 1967, El Paso, Texas. Defensive back Kansas 1985, Pittsburgh 1987-89. Pro defensive back Washington Redskins 1990, Detroit Lions 1991-92. College coach: U.S. Coast Guard Academy 1993, Western Kentucky 1994-96, Central Florida 1997-98, Georgia Tech 1999-2001, Michigan State 2002. Pro coach: Carolina Panthers 2003-09, Detroit Lions 2010-12, joined Bills in 2013.



ERIC SMITH
SPECIAL TEAMS ASSISTANT

Born March 17, 1983, Columbus, OH. Defensive back Michigan State 2002-05. Pro defensive back New York Jets 2006-12. Pro Coach: New York Jets 2014, joined Buffalo in 2015.

SPECIAL TEAMS COACHES



KATHRYN SMITH
QUALITY CONTROL - SPECIAL TEAMS

Born February 8, 1985, DeWitt, N.Y.

Attended St. John's. No college or pro playing experience. Pro experience: New York Jets 2003-2014, joined Bills in 2015, Pro coach: Buffalo Bills 2016.

STRENGTH AND CONDITIONING



ERIC CIANO

HEAD STRENGTH AND CONDITIONING

Born August 8, 1973, Waltham, Mass. Offensive line Springfield (Mass.) College 1993-97. No pro playing experience. College coach: Tennessee 1997-99, Louisiana Tech 2000-02, Tennessee 2002-04, Georgia Tech 2005-09. Pro coach: Joined Bills in 2010.



DAN LIBURD

STRENGTH AND CONDITIONING ASSISTANT

Born August 19, 1984, Rockville Centre, NY. Attended Springfield College. No college or pro playing experience. Pro coach: Joined the Bills in 2009.



MARK LOECHER

STRENGTH AND CONDITIONING ASSISTANT

Born February 21, 1990, Buffalo, NY. Attended Mercyhurst University. No college or pro playing experience. Pro coach: Joined the Bills in 2015.



HAL LUTHER

ASSISTANT STRENGTH AND CONDITIONING

Born March 24, 1974, Dolgeville, N.Y. Quarterback Springfield (Mass.) College 1992-95. No pro playing experience. College coach: Western Michigan 1996, Wisconsin-LaCrosse 1996-97, North Carolina State 1998-2000, Syracuse 2000-2012. Pro coach: Joined Bills in 2013.



JASON OSZVART
STRENGTH AND CONDITIONING ASSISTANT

Born December 24, 1988, Robinsville, N.J. Attended East Stroudsburg. No college or pro playing experience. Pro coach: New York Jets 2013-14, joined the Bills in 2015.



BILLS 2015 RANKINGS

OFFENSE

Category	Total	AFC Rank	NFL Rank
Total Yards/Game	360.9	5th	13th
Points Per Game	23.7	6th	12th
Passing Yards/Game	208.9	15th	28th
Passing Yards/Attempt	7.2	4th	12th
Interceptions	9	T-3rd	T-5th
Rushing Yards/Game	152.0	1st	1st
Rushing Yards/Play	4.8	1st	1st
Times Sacked	42	11th	22nd
1st Downs/Game	18.6	15th	T-28th
3rd Down Efficiency	38%	11th	21st
4th Down Efficiency	44%	9th	24th
Time of Possession	31:18	2nd	7th
Punt Return Average	7.5	12th	23rd
Kick Return Average	18.8	15th	30th
Net Punt Average	41.3	3rd	7th
Field Goal Percentage	85%	T-7th	T-16th

DEFENSE

Category	Total	AFC Rank	NFL Rank
Total Yards/Game	356.4	9th	19th
Points Per Game	22.4	8th	15th
Passing Yards/Game	248.3	9th	19th
Passing Yards/Attempt	6.6	8th	14th
Interceptions	17	T-4th	T-6th
Rushing Yards/Game	108.1	11th	16th
Rushing Yards/Play	4.4	14th	25th
Sacks	21.0	16th	31st
1st Downs/Game	20.1	T-10th	T-19th
3rd Down Efficiency	40%	13th	23rd
4th Down Efficiency	23%	1st	2nd
Time of Possession	28:42	2nd	7th
Punt Return Average	8.8	7th	19th
Kick Return Average	17.2	1st	1st
Net Punt Average	39.8	8th	16th
Field Goal Percentage	81%	7th	T-10th

ADDITIONAL POSTSEASON HONORS

PRO BOWL

LeSean McCov

PRO BOWL ALTERNATES

Richie Incognito Eric Wood Tyrod Taylor

PFWA ALL-ROOKIE TEAM

Ronald Darby

PRO FOOTBALL FOCUS ALL-PRO TEAM

Richie Incognito - 1st Team

PRO FOOTBALL FOCUS DEFENSIVE R.O.Y.

Ronald Darby

BILLS FINISH 8-8 IN 2015

The Bills finished the 2015 season with an 8-8 record, marking the second season in a row that Buffalo had a record of .500 or better.

Buffalo's offense was carried by the rushing game this season as the Bills finished first overall in the league in rushing and rushing average. First year Bills RB LeSean McCoy, RB Karlos Williams and QB Tyrod Taylor all rushed over 500 yards, the first time the franchise has had three 500-yard rushers since 1962. McCoy earned the fourth Pro Bowl selection of his career with his efforts this season. Standout second year receiver Sammy Watkins went over 1,000 yards receiving and added nine touchdowns. Taylor started in 14 games at quarterback and finished the season with a 99.4 passer rating, which is the second highest ever by a Bill.

The Bills defense was led by the standout play of their cornerbacks, Ronald Darby and Stephon Gilmore. Darby finished fifth in the NFL in passes defensed and Gilmore tied for seventh. They combined for five interceptions. S Corey Graham led the team in tackles with 122, while DE Mario Williams and DE Jerry Hughes each finished the season with 5.0 sacks.

BILLS FINISH 8-8 IN 2015

CATEGORY	Bills
Record	8-8
Points Scored	379
Points Allowed	359
Touchdowns Scored	45
Touchdowns Allowed	42
Rushing TDs	19
Passing TDs	23
Return TDs	3
Rushing TDs Allowed	10
Passing TDs Allowed	30
Return TDs Allowed	2
Sacked/Yards Lost	42/257
Fumbles/Lost	28/10
Had Intercepted	9
Field Goals Made/Attempted	23/27
Average Yards Per Game	360.9
Opp. Average Yards Per Game	356.4
Average Rushing Yards Per Game	152.0
Opp. Avg. Rushing Yards Per Game	108.1
Average Passing Yards Per Game	208.9
Opp. Avg. Passing Yards Per Game	248.3
Turnover Ratio	+6
Average Time of Possession	31:18
NFL Rank-Total Offense/Run/Pass	13th/1st/28th
NFL Rank-Total Defense/Run/Pass	19th/16th/19th

BUFFALO BILLS ROSTERS



Alphabetical

Numerical

Depth Chart

Transactions

How the Bills Were Built

By Experience

By Position

			E	BUFFA	LO BILLS 20	16 ALP	HABETICAL ROSTER		
NO	NAME	POS	HT	WT	DOB	EXP	COLLEGE	HOMETOWN	HOW ACQ.
57	Alexander, Lorenzo	LB	6-1	245	5/31/1983	10	California	Berkeley, Calif.	FA-16
52	Brown, Preston	LB	6-1	251	10/27/1992	3	Louisville	Cincinnati, Ohio	D3-14
38	Brown, Sergio	S	6-2	210	5/22/1988	7	Notre Dame	Maywood, III.	FA-16
	Brown, Zach	LB	6-1	248	10/23/1989	5	North Carolina	Columbia, Md.	FA-16
	Bryant, Corbin	DT	6-4	300	1/4/1988	4	Northwestern	Chicago, III.	FA-12
	Bush, Reggie	RB	6-0	205	3/2/1985	11	Southern California	Spring Valley, Calif.	FA-16
2	Carpenter, Dan	K	6-2	228	11/25/1985	9	Montana	Helena, Mont.	FA-13
	Clay, Charles	TE	6-3	255	2/13/1989	6	Tulsa	Little Rock, Ark.	FA-15
28	Darby, Ronald	CB	5-11	193	1/2/1994	2	Florida State	Oxon Hill, Md.	D2-15
99	Dareus, Marcell	DT	6-3	331	3/13/1990	6	Alabama	Huffman, Ala.	D1-11
91	Douzable, Leger	DE	6-4	284	5/31/1986	7	Central Florida	Tampa, Fla.	FA-16
42	Felton, Jerome	FB	6-0	248	7/3/1986	9	Furman	Duren, Germany	FA-16
4	Gay, Jordan	K	6-0	200	3/29/1990	3	Centre	Danville, Ky.	FA-16
35	Gillislee, Mike	RB	5-11	219	11/1/1990	3	Florida	DeLand, Fla.	FA-15
24	Gilmore, Stephon	CB	6-1	190	9/19/1990	5	South Carolina	Rock Hill, S.C.	D1-12
77	Glenn, Cordy	T	6-6	345	9/18/1989	5	Georgia	Riverdale, Ga.	D2-12
88	Goodwin, Marquise	WR	5-9	179	11/19/1990	3	Texas	Garland, Texas	D3-13
20	Graham, Corey	S	6-0	196	7/25/1985	10	New Hampshire	Buffalo, N.Y.	FA-14
72	Groy, Ryan	G	6-5	320	9/30/1990	3	Wisconsin	Middleton, Wis.	FA-15
11	Harvin, Percy	WR	5-11	184	5/28/1988	8	Florida	Chesapeake, VA	FA-16
66	Henderson, Seantrel	Т	6-7	331	1/21/1992	3	Miami	St. Paul, Minn.	D7b-14
	Hughes, Jerry	LB	6-2	254	8/13/1988	7	Texas Christian	Sugar Land, Texas	TR-13 (IND)
	Humber, Ramon	LB	5-11	232	8/10/1987	8	North Dakota State	Minneapolis, Minn.	FA-16
	Hunter, Justin	WR	6-4	203	5/20/1991	4	Tennessee	Virginia Beach, Va.	FA-16
	Ihedigbo, James	S	6-1	214	12/3/1983	9	Massachusetts	Northampton, Mass.	FA-16
	Incognito, Richie	G	6-3	319	7/5/1983	10	Nebraska	Englewood, N.J.	FA-10
7	Jones, Cardale	QB	6-5	250	9/29/1992	R	Ohio State	Cleveland, Ohio	D4-16
	Kouandjio, Cyrus	T	6-7	322	7/21/1993	3	Alabama	Hyattsville, Md.	D2-14
	Lawson, Shaq	LB	6-3	267	6/17/1994	R	Clemson	Central, S.C.	D1-16
	Lewis, Patrick	С	6-1	311	1/30/1991	4	Texas A&M	Reserve. La.	FA-16
	Manuel, EJ	QB	6-4	237	3/19/1990	4	Florida State	Virginia Beach, Va.	D1-13
	McCoy, LeSean	RB	5-11	208	7/12/1988	8	Pittsburgh	Harrisburg, Pa.	TR-15 (PHI)
	McCray, Lerentee	LB	6-3	249	8/26/1990	4	Florida	Ocala, Fla.	TR-16 (GB)
	Meeks, Jonathan	S	6-0	209	11/8/1989	3	Clemson	Rock Hill, S.C.	D5-13
	Miller, John	G	6-2	303	8/12/1993	2	Louisville	Miami, Fla.	D3-15
79	Mills, Jordan	T	6-5	316	12/24/1990	4	Louisiana Tech	Thibodaux, La.	FA-15
		TE	6-3	252	8/31/1992	1	Florida State	Palm Beach, Fla.	D6b-15
	O'Leary, Nick Powell, Walter	WR	6-0	189	11/23/1991		Murray State	,	FA-15
		CB	6-0	194		2		St. Louis, Mo.	
	Roberson, Marcus			165	10/4/1992	3	Florida	Lauderdale Lakes, Fla.	FA-16
21	Robey-Coleman, Nickell	CB	5-8		1/17/1992	4	Southern California	Frostproof, Fla.	UFA-13
65 6	Sanborn, Garrison Schmidt, Colton	LS P	6-1	240	7/31/1985 10/27/1990	8	Florida State	Tampa, Fla.	FA-09
29	,,	CB	5-11 6-0	224 185	11/30/1993	3 R	California-Davis Southern California	Bakersfield, Calif. Pasadena, Calif.	FA-14 D6b-16
51	Seymour, Kevon Spikes, Brandon	LB	6-2	255	9/3/1987	6	Florida	Shelby, N.C.	FA-16
						8	North Carolina		
15	Tate, Brandon	WR	6-1 6-1	195	10/5/1987			Burlington, N.C.	FA-16
5 92	Taylor, Tyrod	QB DT	6-4	215 295	8/3/1989 11/24/1992	6 R	Virginia Tech Ohio State	Hampton, Va. Cincinnati, Ohio	FA-15 D3-16
	Washington, Adolphus		6-1		6/14/1993			,	
	Watkins, Sammy	WR CB		211	5/9/1990	<u>3</u>	Clemson Samford	Fort Myers, Fla. Dunwoody, Ga.	D1-14 FA-16
	White, Corey Williams, Jonathan		6-1	210			Arkansas		
		RB	6-0	223	2/2/1994	R		Allen, Texas	D5-16
	Williams, Kyle	DT	6-1	303	6/10/1983	11	LSU	Ruston, La.	D5a-06
	Woods, Robert	WR	6-0	190	4/10/1992	4	Southern California	Carson, Calif.	D2a-13
94	Worthy, Jerel	DE	6-2	308	4/26/1990	3	Michigan State	Huber Heights, Ohio	FA-15
10	PRACTICE SQUAD	1.5	6.5	005	0/45/4004		Mi: (OLI)	Olmatica ett. Old	1154 40
	Albright, Bryson	LB	6-5	225	3/15/1994	R	Miami (OH)	Cincinnati, Ohio	UFA-16
	Coleman, Deandre	DT	6-5	341	1/27/1991	1	California	Seattle, Wash.	FA-16
	Eagan, Ed	WR	5-10	193	6/19/1993	R	Northwestern State	New Orleans, La.	FA-16
	Ferguson, Reid	LS	6-2	244	3/24/1994	R	LSU	Buford, Ga.	FA-16
	Freeman, Dalton	C	6-5	291	6/18/1990	3	Clemson	Pelion, S.C	FA-16
	Garner, Manasseh	TE	6-2	229	3/11/1992	1	Pittsburgh	Pittsburgh, PA Mesquite, Texas	FA-16
	Lewis, Dezmin	WR	6-4	214	12/5/1992	1	Central Arkansas		D7-15
	Ola, Michael	T	6-5	312	4/19/1988	3	Hampton	Riverdale, Ga.	FA-16
	Powell, Joe	DB	6-2	205	2/25/1994	R	Globe	Portsmouth, Va.	FA-16
54	Valles, Max RESERVE/PHYSICALLY	DE	6-4	250	8/5/1994 PM	1	Virginia	Sicklerville, N.J.	FA-15
81	Easley, Marcus	WR	6-2	217	11/2/1987	5	Connecticut	Stratford, Conn.	D4-10
01	RESERVE/NON-FOOTBA			<u> </u>	11/2/1907	J	OOHITECTICAL	onanora, com.	D4-10
10	Listenbee, Kolby	WR	6-1	183	1/25/1994	R	Texas Christian	Arlington, Texas	D6a-16
10	RESERVE/INJURED	4417	U-1	103	1123/1334	- 13	i chao Omiolian	Annyton, 16xas	D0a-10
33	Anderson, Colt	S	5-10	195	10/25/1985	7	Montana	Butte, Mont.	FA-16
	Annen, Blake	TE	6-4	247	5/28/1991		Cincinnati	Upper Arlington, Ohio	FA-16 FA-15
	Blanton, Robert	S	6-4	200	9/7/1989	2 5	Notre Dame	Clackamas, Ore.	
	Dowling, Jonathan				12/8/1991		Western Kentucky		FA-16
	Enemkpali, IK	DB DE	6-3	190	7/3/1991	3	Louisiana Tech	Bradenton, Fla. Pflugerville, Texas	FA-15 W-15 (NYJ)
	Gragg, Chris	TE	6-1	261	6/30/1991		Arkansas	Warren, Ark.	
			6-3	244		4 D			D7-13
	Ragland, Reggie	LB	6-2	252	9/23/1993	R	Alabama France State	Madison, Ala.	D2-16
	Thomas, Phillip	S	6-0	223	3/1/1989	3	Fresno State	Bakersfield, Calif.	FA-15
	Williams, Aaron Wood, Eric	S	6-0	199	4/23/1990	6	Texas	Round Rock, Texas	D2-11
70		C	6-4	310	3/18/1986	8	Louisville	Cincinnati, Ohio	D1b-09
4.4	PRACTIVE SQUAD/INJU		6.0	200	10/00/1000	4	Florido Atlantia	Miami FI-	EA 40
41	Parms, Damian	S	6-2	209	10/28/1992	1	Florida Atlantic	Miami, Fla.	FA-16
	RESERVE/DID NOT REP		F ^	470	0/0/4004		IV. 1011	1. 15	14/45/45/5
L	Archer, Dri	RB	5-8	173	8/9/1991	3	Kent State	Laurel, Fla.	W-15 (NYJ)

2							JMERICAL ROSTER		
	NAME	POS	HT	WT	AGE	EXP	COLLEGE	HOMETOWN	HOW ACQ.
3 1	Dan Carpenter	K	6-2	228	30	9	Montana	Helena, Mont.	FA-13
	EJ Manuel	QB	6-4	237	26	4	Florida State	Virginia Beach, Va.	D1-13
	Jordan Gay Tyrod Taylor	K QB	6-0 6-1	200 215	26 27	3 6	Centre Virginia Tech	Danville, Ky. Hampton, Va.	FA-16 FA-15
	Colton Schmidt	P	5-11	224	26	3	California-Davis	Bakersfield, Calif.	FA-15
	Cardale Jones	QB	6-5	250	24	R	Ohio State	Cleveland, Ohio	D4-16
	Robert Woods	WR	6-0	190	24	4	Southern California	Carson, Calif.	D2a-13
11	Percy Harvin	WR	5-11	184	28	8	Florida	Chesapeake, VA	FA-16
14	Sammy Watkins	WR	6-1	211	23	3	Clemson	Fort Myers, Fla.	D1-14
	Brandon Tate	WR	6-1	195	29	8	North Carolina	Burlington, N.C.	FA-16
	Justin Hunter	WR	6-4	203	25	4	Tennessee	Virginia Beach, Va.	FA-16
	Walter Powell	WR	6-0	189	24	2	Murray State	St. Louis, Mo.	FA-15
	Corey Graham	S	6-0	196	31	10	New Hampshire	Buffalo, N.Y.	FA-14
	Nickell Robey-Coleman	CB	5-8	165	24	4	Southern California	Frostproof, Fla.	UFA-13
	Reggie Bush	RB CB	6-0	205 190	31 26	11 5	Southern California	Spring Valley, Calif.	FA-16 D1-12
	Stephon Gilmore LeSean McCoy	RB	6-1 5-11	208	28	8	South Carolina Pittsburgh	Rock Hill, S.C. Harrisburg, Pa.	TR-15 (PHI)
	James Ihedigbo	S	6-1	214	32	9	Massachusetts	Northampton, Mass.	FA-16
	Ronald Darby	CB	5-11	193	22	2	Florida State	Oxon Hill, Md.	D2-15
	Kevon Seymour	CB	6-0	185	22	R	Southern California	Pasadena, Calif.	D6b-16
	Corev White	CB	6-1	210	26	5	Samford	Dunwoody, Ga.	FA-16
	Jonathan Williams	RB	6-0	223	22	R	Arkansas	Allen, Texas	D5-16
35	Mike Gillislee	RB	5-11	219	26	3	Florida	DeLand, Fla.	FA-15
	Jonathan Meeks	S	6-0	209	27	4	Clemson	Rock Hill, S.C.	D5-13
	Sergio Brown	S	6-2	210	28	7	Notre Dame	Maywood, III.	FA-16
	Marcus Roberson	CB	6-0	194	24	3	Florida	Lauderdale Lakes, Fla.	FA-16
	Jerome Felton	FB	6-0	248	30	9	Furman	Duren, Germany	FA-16
	Ramon Humber	LB	5-11	232	29	8	North Dakota State	Minneapolis, Minn.	FA-16
	Brandon Spikes Preston Brown	LB LB	6-2 6-1	255 251	29 24	6	Florida Louisville	Shelby, N.C. Cincinnati, Ohio	FA-16 D3-14
	Zach Brown	LB	6-1	248	27	5 5	North Carolina	Columbia, Md.	FA-16
	Jerry Hughes	LB	6-2	254	28	7	Texas Christian	Sugar Land, Texas	TR-13 (IND)
	Lerentee McCray	LB	6-3	249	26	4	Florida	Ocala, Fla.	TR-16 (GB)
	Lorenzo Alexander	LB	6-1	245	33	10	California	Berkeley, Calif.	FA-16
64	Richie Incognito	G	6-3	319	33	10	Nebraska	Englewood, N.J.	FA-15
65	Garrison Sanborn	LS	6-1	240	31	8	Florida State	Tampa, Fla.	FA-09
	Seantrel Henderson	Т	6-7	331	24	3	Miami	St. Paul, Minn.	D7b-14
	Patrick Lewis	С	6-1	311	25	4	Texas A&M	Reserve, La.	FA-16
	Cyrus Kouandjio	T	6-7	322	23	3	Alabama	Hyattsville, Md.	D2-14
	Ryan Groy	G	6-5	320	26	3	Wisconsin	Middleton, Wis.	FA-15
	John Miller	G T	6-2 6-6	303 345	23 27	2 5	Louisville Georgia	Miami, Fla. Riverdale, Ga.	D3-15
	Cordy Glenn Jordan Mills	T	6-5	316	25	4	Louisiana Tech	Thibodaux, La.	D2-12 FA-15
	Nick O'Leary	TE	6-3	252	24	1	Florida State	Palm Beach, Fla.	D6b-15
	Charles Clay	TE	6-3	255	27	6	Tulsa	Little Rock, Ark.	FA-15
	Marquise Goodwin	WR	5-9	179	25	4	Texas	Garland, Texas	D3-13
90	Shaq Lawson	LB	6-3	267	22	R	Clemson	Central, S.C.	D1-16
	Leger Douzable	DE	6-4	284	30	7	Central Florida	Tampa, Fla.	FA-16
	Adolphus Washington	DT	6-4	295	22	R	Ohio State	Cincinnati, Ohio	D3-16
	Jerel Worthy	DE	6-2	308	26	3	Michigan State	Huber Heights, Ohio	FA-15
	Kyle Williams	DT	6-1	303	33	11	LSU	Ruston, La.	D5a-06
	Corbin Bryant	DT	6-4	300	28	4	Northwestern	Chicago, III.	FA-12
_	Marcell Dareus	DT	6-3	331	26	6	Alabama	Huffman, Ala.	D1-11
	PRACTICE SQUAD Dezmin Lewis	WR	6.4	214	23	1	Central Arkansas	Mesquite, Texas	D7-15
	Ed Eagan	WR	6-4 5-10	214 193	23	1 R	Northwestern State	New Orleans, La.	D7-15 FA-16
	Joe Powell	DB	6-2	205	23	R	Globe	Portsmouth, Va.	FA-16 FA-16
	Manasseh Garner	TE	6-2	229	24	1	Pittsburgh	Pittsburgh, PA	FA-16
	Bryson Albright	LB	6-5	225	22	R	Miami (OH)	Cincinnati, Ohio	UFA-16
	Max Valles	DE	6-4	250	22	1	Virginia	Sicklerville, N.J.	FA-15
63	Dalton Freeman	С	6-5	291	26	3	Clemson	Pelion, S.C.	FA-16
	Reid Ferguson	LS	6-2	244	22	R	LSU	Buford, Ga.	FA-16
	Michael Ola	Т	6-5	312	28	3	Hampton	Riverdale, Ga.	FA-16
	Deandre Coleman	DT	6-5	341	25	1	California	Seattle, Wash.	FA-16
	RESERVE/PHYSICALLY								
	Marcus Easley	WR	6-2	217	28	6	Connecticut	Stratford, Conn.	D4-10
	RESERVE/NON-FOOTBA			400			T 01 1 "	A II	D2 12
	Kolby Listenbee	WR	6-1	183	22	R	Texas Christian	Arlington, Texas	D6a-16
	RESERVE/INJURED Aaron Williams		6-0	100	26	6	Toyon	Round Rock, Texas	D2-11
	Robert Blanton	S	6-0	199 200	26	6 5	Texas Notre Dame	Clackamas, Ore.	FA-16
/h	Jonathan Dowling	DB	6-3	190	24	2	Western Kentucky	Bradenton, Fla.	FA-16 FA-15
	Colt Anderson	S	5-10	195	31	7	Montana	Butte, Mont.	FA-16
31		S	6-0	223	27	3	Fresno State	Bakersfield, Calif.	FA-15
31 33	Phillip Thomas		6-2	252	23	R	Alabama	Madison, Ala.	D2-16
31 33 43	Phillip Thomas Reggie Ragland	LB	0-2			8	Louisville	Cincinnati, Ohio	
31 33 43 59			6-4	310	30			Ciricilliali, Offic	D1b-09
31 33 43 59 70 75	Reggie Ragland Eric Wood IK Enemkpali	LB C DE	6-4 6-1	261	25	3	Louisiana Tech	Pflugerville, Texas	W-15 (NYJ)
31 33 43 59 70 75 86	Reggie Ragland Eric Wood IK Enemkpali Blake Annen	LB C DE TE	6-4 6-1 6-4	261 247	25 25	3	Cincinnati	Pflugerville, Texas Upper Arlington, Ohio	W-15 (NYJ) FA-15
31 33 43 59 70 75 86 89	Reggie Ragland Eric Wood IK Enemkpali Blake Annen Chris Gragg	LB C DE TE TE	6-4 6-1 6-4 6-3	261	25	3		Pflugerville, Texas	W-15 (NYJ)
31 33 43 59 70 75 86 89	Reggie Ragland Eric Wood IK Enemkpali Blake Annen Chris Gragg PRACTICE SQUAD/INJU	LB C DE TE TE	6-4 6-1 6-4 6-3 ST	261 247 244	25 25 26	3 3 4	Cincinnati Arkansas	Pflugerville, Texas Upper Arlington, Ohio Warren, Ark.	W-15 (NYJ) FA-15 D7-13
31 33 43 59 70 75 86 89	Reggie Ragland Eric Wood IK Enemkpali Blake Annen Chris Gragg PRACTICE SQUAD/INJU Damian Parms	LB C DE TE TE IRED LI	6-4 6-1 6-4 6-3	261 247	25 25	3	Cincinnati	Pflugerville, Texas Upper Arlington, Ohio	W-15 (NYJ) FA-15
31 33 43 59 70 75 86 89	Reggie Ragland Eric Wood IK Enemkpali Blake Annen Chris Gragg PRACTICE SQUAD/INJU	LB C DE TE TE IRED LI	6-4 6-1 6-4 6-3 ST	261 247 244	25 25 26	3 3 4	Cincinnati Arkansas	Pflugerville, Texas Upper Arlington, Ohio Warren, Ark.	W-15 (NYJ) FA-15 D7-13

BUFFALO BILLS UNOFFICIAL 2016 DEPTH CHART

OFFENSE

WR	14 Sammy Watkins	88 Marquise Goodwin	17 Justin Hunter	19 Walter Powell
LT	77 Cordy Glenn	71 Cyrus Kouandjio		
LG	64 Richie Incognito			
С	72 Ryan Groy	67 Patrick Lewis		
RG	76 John Miller			
RT	79 Jordan Mills	66 Seantrel Henderson		
TE	85 Charles Clay	84 Nick O'Leary		
QB	5 Tyrod Taylor	3 EJ Manuel	7 Cardale Jones	
FB	42 Jerome Felton			
RB	25 LeSean McCoy	35 Mike Gillislee	22 Reggie Bush	31 Jonathan Williams
WR	10 Robert Woods	11 Percy Harvin	15 Brandon Tate	

DEFENSE

DT	95 Kyle Williams	91 Leger Douzable	
NT	99 Marcell Dareus	94 Jerel Worthy	
DE	97 Corbin Bryant	92 Adolphus Washington	
OLB	55 Jerry Hughes	56 Lerentee McCray	
WILL	53 Zach Brown	50 Ramon Humber	
MIKE	52 Preston Brown	51 Brandon Spikes	
OLB	57 Lorenzo Alexander	90 Shaq Lawson	
СВ	28 Ronald Darby	21 Nickell Robey-Coleman	30 Corey White
S	27 James Ihedigbo	38 Sergio Brown	•
S	20 Corey Graham	36 Jonathan Meeks	
СВ	24 Stephon Gilmore	29 Kevon Seymour	39 Marcus Roberson

SPECIALISTS

K	2 Dan Carpenter	4 Jordan Gay	
KO	4 Jordan Ġay	2 Dan Carpenter	
P	6 Colton Schmidt		
KOR	15 Brandon Tate	22 Reggie Bush	19 Walter Powell
PR	15 Brandon Tate	22 Reggie Bush	19 Walter Powell
LS	65 Garrison Sanborn		

ROOKIES UNDERLINED EXEMPT IN ITALICS

6 Colton Schmidt

Н

2016 TRANSACTIONS

```
Signed CB Mario Butler, RB Mike Gillislee, WR Greg Salas and P Colton Schmidt to contract extensions. Signed TE Blake Annen, DB Jonathan Dowling, TE Jacob Maxwell, C Ronald Patrick, DE Cedric Reed, G Cyril Richardson and S Phillip Thomas to reserve/future contract. Rob Ryan named assistant head coach/defense
January 4
                      Signed WR Jarrett Boykin and WR Greg Little to reserve/future contract
January 12
January 13
                      Ed Reed named assistant defensive backs coach
                     Eigned RB James Wilder Jr. to a reserve/future contract. Kathryn Smith named quality control-special teams coach. 
Signed CB Javier Arenas to a reserve/future contract.

Designated T Cordy Glenn as franchise player. Released RB Boobie Dixon, G Kralg Urbik and DE Mario Williams. 
Released CB Leodis McKelvin.
February 3
March 1
March 4
                      Tendered offers to Restricted Free Agents DT Corbin Bryant, WR Chris Hogan and T Jordan Mills
March 8
                      Re-signed G Richie Incognito
                     Signed TE Jim Dray
Signed S Robert Blanton
Signed T Jordan Mills
March 16
March 18
March 30
                      Signed LB Zach Brown, WR Leonard Hankerson and CB Corey White
April 4
April 5
April 6
April 7
                     Signed CB Sterling Moore
LB AJ Tarpley announced retirement
Signed C Fernando Velasco
April 11
                     Signed LB Lorenzo Alexander and S Colt Anderson
                     Released T Tyson Chandler
Signed DT Corbin Bryant. Released DB Cam Thomas
Released LB Tony Steward.
April 15
April 18
April 19
April 28
                     Drafted DE Shag Lawson
                     Dratted DE Shaq Lawson
Dratted LB Reggie Ragland and DT Adolphus Washington. Released TE Jacob Maxwell and LB A.J. Tarpley
Dratted QB Cardale Jones, RB Jonathan Williams, WR Kolby Listenbee and CB Kevon Seymour.
Signed LB Bryson Albright, WR Davonte Allen, WR Gary Chambers, LS Reid Ferguson, FB Glenn Gronkowski, C Robert Kugler, G Jamison Lalk,
DE Claudell Louis, T Marquis Lucas, T Keith Lumpkin, K Marshall Morgan, LB Eric Striker, CB Julian Whigham, DT Justin Zimmer. Released
CB Bud Noel, C Ronald Patrick and LB Jarius Wynn.
Claimed RB Dri Archer
Signed CB Keyer Seymour.
April 29
April 30
May 2
May 10
May 11
May 12
May 13
                      Signed CB Kevon Sevmour.
                     Signed WR Kolby Listenbee
Signed RB Jonathan Williams
Signed DT Adolphus Washington
May 17
May 18
                     Placed RB Dri Archer on the Reserve/Did Not Report List
May 24
May 31
                     Signed LB Reggie Ragland
Signed LB Jamari Lattimore
                      Signed DE Shag Lawson
June 6
                      Signed QB Cardale Jones
June 7
                     Signed B Lagrane Jones
Signed BE Lager Douzable and T Chris Martin. Released DE Claudell Louis and T Keith Lumpkin.
Signed T Justin Renfrow. Designated S Phillip Thomas as Waived/Injured.
June 14
June 17
                     Placed LB Manny Lawson and WR Kolby Listenbee on the Active/Non-Football Injury list. Placed WR Marcus Easley, DE Shaq Lawson, WR Sammy Watkins and DT Kyle Williams on the Active/Physically Unable to Perform list. Placed DT Marcell Dareus, DB Jonathan Dowling, T Seantrel Henderson and RB Karlos Williams on the Active/Non-Football Illness list.
July 29
                     Signed DT Casey Walker. Waiwed DE Cedric Reed.

DB Jonathan Dowling is moved to the active roster. Signed RB Reggie Bush and WR Kain Colter. Released WR Davonte Allen and K Marshall Morgan.

Signed LB David Hawthorne, LB Brandon Spikes and TE Jimmay Mundine. Released WR Gary Chambers and CB Javier Arenas. Designated LB Kevin Reddick as Waived/Injured DT Marcell Dareus, WR Sammy Watkins and DT Kyle Williams are moved to the active roster.

RB Karlos Williams is moved to the active roster. Signed LB Kroy Biermann, DT Brandon Deaderick and DT Alameda Ta'amu.

Waived/Blyired LB IK Enemkpali. Released DT T.J. Barnes and WR Leonard Hankerson.

LB Manny Lawson is moved to the active roster.
July 30
August 1
August 7
August 8
August 15
August 16
August 20
August 22
                      Waived RB Karlos Williams.
                      T Seantrel Henderson is moved to the active roster.
August 28
                      Togather refuderson is invoked to the addresser.

Signed QB Austin Trainor.

Traded for LB Larentee McCray from the Green Bay Packers in return for an undisclosed 2018 draft pick. Released LB David Hawthorne,
August 30
                     LS Reid Ferguson, C Robert Kugler, WR Greg Little, TE Jimmay Mundine, LB Eric Striker, DT Alameda Ta'amu, QB Austin Trainor, DT Justin Zimmer
                     Designated CB Jonathan Dowling, TE Chris Gragg and T Justin Renfrow as Waived/Injured. Designated WR Marcus Easley and LB Shaq Lawson
                     as Reserve/Physically Unable to Perform. Designated WR Kolby Listenbee as Reserve/Non-Football Injury. Designated LB Reggie Ragland as Reserve/Injured
                      Signed LB Ramon Humber. Waived K Jordan Gay. Claimed C Patrick Lewis off waivers from Seattle. Released G Jamison Lalk.
September 2
                     Released LB Krov Biermann, WR Jarrett Boykin, CB Mario Butler, WR Kain Colter, DL Brandon Deaderick, DL Lavar Edwards, FB Jerome Felton,
                     RB Boom Herron, LB Manny Lawson, WR Dez Lewis, T Chris Martin, CB Sterling Moore, G Cyril Richardson,
                     CB Sammy Seamster, LB Max Valles, C Fernando Velasco, DL Casey Walker Placed TE Blake Annen, LB Randell Johnson,
                       T Marquis Lucas and RB James Wilder Jr. on Injured Reserve
September 4
                     Claimed FB/TE Dan Vitale off of waivers. Released LB Jamari Lattimore. Signed WR Dezmin Lewis and K Jordan Gay to practice squad.
September 5
                     Signed CB Doran Grant, WR Matt Hazel, G Gabe lkard and LB Max Valles to the practice squad, Released FB/TE Dan Vitale due to failed physical.
                     Signed WR Brandon Tate to the active roster. LB Carlos Fields, CB Damian Parms and CB Marcus Roberson added to the practice squad.
September 6
                     Signed K Jordan Gay to the actice roster. Placed T Seantrel Henderson on the Reserve/Suspended list.
September 9
                     Signed FB Jerome Felton. Released FB Glenn Gronkowski.
                     Signed T Chris Martin to the practice squad. Released CB Doran Grant from practice squad
September 13
September 15 Promoted G Gabe Ikard to the active roster from the practice squad, Released LB Bryson Albright.
September 16 Signed LB Bryson Albright to the practice squad.
                     Signed T William Poehls to the practice squad. Released T Chris Martin from practice squad.
September 27
                     Signed WR Ed Eagan and G Terran Vaughn to the practice squad. Released Jordan Gay. Released LB Carlos Fields and DB Damian Parms from the practice squad
                     Released RB James Wilder from Injured Reserve with an injury settlement.
                     Signed T Michael Ola from the Giants practice squad.
September 28
September 30
                     Placed WR Sammy Watkins on the reserve/injured list. Claimed WR Justin Hunter off waivers from Miami
                     Placed DT Marcell Dareus and T Seantrel Henderson on Exempt list
October 3
October 4
                     Released TE Jim Dray and promoted TE Gerald Christian to the active roster. Signed WR Corey Washington to practice squad
October 5
                     Signed TE Manasseh Garner to practice squad
                      Activated DT Marcell Dareus and placed WR Greg Salas on Reserve/Injured list. Released OL Terran Vaughn from the practice squad.
October 7
October 10
                     Activated T Seantrel Henderson and placed S Colt Anderson on Reserve/Injured list
October 11
                     Signed K Marshall Morgan to the practice squad
October 21
                      Activated LB Shaq Lawson from PUP to active roster. Signed TE Manasseh Garner from practice squad to active roster. Released TE Gerald Christian and G Gabe Ikard.
October 25
                     Promoted WR Ed Eagan to the active roster. Released T Michael Ola. Signed TE Gerald Christian, WR Mose Frazier and S Joe Powell to the practice squad.
                     Released WR Corey Washington from practice squad.
                      Signed T Michael Ola to the practice squad. Released T William Poehls from practice squad.
October 27
                     Released TE Manasseh Garner and WR Ed Eagan, Promoted TE Gerald Christian from the practice squad.
October 28
October 29
                     Promoted CB Marcus Roberson from the practice squad.

Signed WR Ed Eagan and TE Manasseh Garner to the practice squad.

Signed WR Percy Harvin and placed S Aaron Williams on the reserve/injured list.
October 31
November 1
                     Signed S Sergio Brown. Signed LS Reid Ferguson to the practice squad. Released CB Marcus Roberson. Released K Marshall Morgan from the practice squad. Signed CB Marcus Roberson to the practice squad. Released WR Mose Frazier from the practice squad. Released WR Greg Salas from Injured Reserve. Placed C Eric Wood on Injured Reserve. Promoted CB Marcus Roberson to the active roster and signed C Dalton Freeman to the practice squad.
November 3
 November 4
November 14
November 15
                     Signed S James Ihedigbo and released S Duke Williams
```

lovember 22 Designated WR Sammy Watkins for Return from Reserve/Injured lovember 26 Activated WR Sammy Watkins from IR;Designated to Return. Signed K Jordan Gay. Placed S Robert Blanton on Reserve/Injured. Released TE Gerald Christian.

HOW THE BILLS WERE BUILT

YEAR	DRAFTEES	VETERAN FREE AGENTS	TRADES	FREE AGENTS
2006	Kyle Williams (5)			
2009				Garrison Sanborn (UFA)
2011	Marcell Dareus (1)			_
2012	Stephon Gilmore (1) Cordy Glenn (2)	Corbin Bryant (Steelers)		
2013	EJ Manuel (1) Robert Woods (2) Marquise Goodwin (3) Jonathan Meeks (5)	Dan Carpenter (Miami)	Jerry Hughes (Indianapolis)	Nickell Robey-Coleman (UFA)
2014	Sammy Watkins (1) Cyrus Kouandjio (2) Preston Brown (3) Seantrel Henderson (7)	Corey Graham (Baltimore) Colton Schmidt (San Francisco)		
2015	Ronald Darby (2) John Miller (3) Nick O'Leary (6)	Charles Clay (Miami) Jerome Felton (Minnesota) Mike Gillislee (Arizona) Ryan Groy (Tampa Bay) Richie Incognito (Miami) Jordan Mills (Detroit) Walter Powell (NY Jets) Tyrod Taylor (Baltimore) Jerel Worthy (Green Bay)	LeSean McCoy (from Philadelph	nia)
2016	Shaq Lawson (1) Adolphus Washington (3 Cardale Jones (4) Jonathan Williams (5) Kevon Syemour (6)	Lorenzo Alexander (Oakland) Sergio Brown (Atlanta) Zach Brown (Tennessee) Reggie Bush (Detroit) Leger Douzable (NY Jets) Jordan Gay (Buffalo) Percy Harvin (Retired) Justin Hunter (Miami) Ramon Humber (New England) James Ihedigbo (Detroit) Patrick Lewis (Seattle) Marcus Roberson (Los Angeles) Brandon Spikes (New England) Brandon Tate (Cincinnati) Corey White (Arizona)	Lerentee McCray (from Green B	eay)

(ufa) indicates undrafted rookie free agent (team) denotes team last played with

BY EXPERIENCE

11 YEARS (2)

Reggie Bush Kyle Williams

10 YEARS (3)

Lorenzo Alexander Corev Graham Richie Incognito

9 YEARS (3)

Dan Carpenter Ierome Felton James Ihedigbo

8 YEARS (5)

Percy Harvin Ramon Humber LeSean McCoy Garrison Sanborn **Brandon Tate**

7 YEARS (3)

Sergio Brown Leger Douzable Jerry Hughes

6 YEARS (4)

Charles Clay Marcell Dareus Brandon Spikes Tyrod Taylor

Walter Powell

5 YEARS (4)

Zach Brown Stephon Gilmore Cordy Glenn Corey White

4 YEARS (8)

Corbin Bryant Patrick Lewis EJ Manuel Lerentee McCray Jordan Mills Nickell Robey-Coleman Robert Woods

3 YEARS (12)

Preston Brown Jordan Gay Mike Gillislee Marquise Goodwin Ryan Groy Seantrel Henderson Cyrus Kouandjio Jonathan Meeks Marcus Roberson Colton Schmidt Sammy Watkins Jerel Worthy

2 YEARS (3) 1 YEAR (1)

Nick O'Leary Ronald Darby John Miller

ROOKIE (5)

Shaq Lawson Cardale Jones Kevon Sevmour Adolphus Washington Jonathan Williams

BUFFALO BILLS PRONOUNCIATION

Dareus, Marcell Douzable, Leger Gillislee, Mike Gilmore, Stephon Goodwin, Marquise Mar-keese Ihedigbo, James Henderson, Seantre SHAWN-trel Kouandjio, Cyrus McCray, Lerentee Seymour, Kevon Worthy, Jerel

DAR-e-us (like 'jar') Leh-je' DOO-zah-bull gil-is-LEE steph-AHN ee-HEAD-ee-bo

KWAN-jo Luh-RENT-tay KEY-von juh-RELL



2016 BUFFALO BILLS ROSTER BY POSITION **HEAD COACH REX RYAN**



Offense: 25

Coordinator: Anthony Lynn

Assistant HC/Offense: Chris Palmer

QUARTERBACKS (3) Coach: David Lee Assistant: Jason Vrable

No Name Pos HT WT Exp College 3 EJ Manuel QB 6'4 237 4 Florida State 5 Tyrod Taylor QB 6'1 215 6 Virginia Tech 7 Cardale Jones QB 6'5 250 R Ohio State

RUNNING BACKS (5)

Coach: Anthony Lynn

No Name Pos HT WT Exp College 22 Reggie Bush RB 6'0 205 11 Southern California 25 LeSean McCoy RB 5'11 208 8 Pittsburgh 31 Jonathan Williams RB 6'0 223 R Arkansas

35 Mike Gillislee RB 5'11 219 3 Florida 42 Jerome Felton FB 6'0 248 9 Furman

WIDE RECEIVERS (7)

Coach: Sanjay Lal

No Name Pos HT WT Exp College

10 Robert Woods WR 6'0 190 4 Southern California 8 Florida 11 Percy Harvin WR 5'11 184

14 Sammy Watkins WR 6'1 211 3 Clemson 15 Brandon Tate WR 6'1 195 8 North Carolina WR 6'4 203 4 Tennessee 17 Justin Hunter WR 6'0 189 2 Murray State 19 Walter Powell

88 Marquise Goodwin WR 5'9 179 4 Texas

TIGHT ENDS (2)

Coach: Tony Sparano

No Name Pos HT WT Exp College 84 Nick O'Leary TE 6'3 252 1 Florida State 85 Charles Clay TE 6'3 255 6 Tulsa

OFFENSIVE LINE (8)

Coach: Aaron Kromer **Assistant: Pay Meyer**

No Name Pos HT WT Exp College 64 Richie Incognito G 6'3 319 10 Nebraska 66 Seantrel Hendersor T 6'7 331 3 Miami 67 Patrick Lewis С Texas A&M 6'1 311 4 71 Cyrus Kouandjio Т 6'7 332 3 Alabama 72 Ryan Groy G 6'5 320 3 Wisconsin 76 John Miller 2 Louisville G 6'2 312 77 Cordy Glenn T 6'6 345 5 Georgia 79 Jordan Mills T 6'5 316 4 Louisiana Tech Defense: 25

Coordinator: Dennis Thurman Assistant HC/Defense: Rob Ryan

Assistant: D'Anton Lynn Assistant: Mike Giuliani

DEFENSIVE LINE (6)

Coach: John Blake Coach: Jason Rebrovich

No Name Pos HT WT Exp College 91 Leger Douzable DE 6'4 284 7 Central Florida R Ohio State 92 Adolphus Washingtor DT 6'4 295 6'2 94 Jerel Worthy DE 308 3 Michigan State

95 Kyle Williams 303 DT 6'1 11 I SU

97 Corbin Bryant DT 6'4 300 4 Northwestern 99 Marcell Dareus DT 6'3 331 Alabama

LINEBACKERS (8)

Coach: Bobby April III

Coach: Jeff Weeks (Outside)

No Name	Pos	HI	VV I	⊢xp	College
50 Ramon Humber	LB	5'11	235	8	North Dakota State
51 Brandon Spikes	LB	6'2	255	6	Florida
52 Preston Brown	LB	6'1	251	3	Louisville
53 Zach Brown	LB	6'1	248	5	North Carolina
55 Jerry Hughes	LB	6'2	254	7	Texas Christian
56 Lerentee McCray	LB	6'3	249	4	Florida
57 Lorenzo Alexander	LB	6'1	245	10	California

LB 6'3 267 R Clemson

3

Florida

DEFENSIVE BACKS (10)

Coach: Tim McDonald

Assistant: Ed Reed

90 Shaq Lawson

INO	name	Pos	НΙ	VVI	⊏xp	College
20	Corey Graham	S	6'0	196	10	New Hampshire
21	Nickell Robey-Coleman	CB	5'8	165	4	Southern California
24	Stephon Gilmore	CB	6'1	190	5	South Carolina
27	James Ihedigbo	S	6'1	214	9	Massachusetts
28	Ronald Darby	CB	5'11	195	2	Florida State
29	Kevon Seymour	CB	6'0	185	R	Southern California
30	Corey White	CB	6'1	210	5	Samford
36	Jonathan Meeks	S	6'0	209	4	Clemson
38	Sergio Brown	S	6'2	210	7	Notre Dame

SPECIAL TEAMS (3)

39 Marcus Roberson

Coordinator: Danny Crossman

Assistants: Eric Smith, Kathryn Smith

No Name	Pos	HT	WT	Exp	College	
2 Dan Carpenter	K	6'2	228	9	Montana	
4 Jordan Gay	K	6'0	200	3	Centre	
	_		~~ .	_	a	


CB 6'0 191

6 Colton Schmidt P 5'11 224 3 California-Davis 65 Garrison Sanborn LS 6'1 240 8 Florida State

COACHING STAFF

Assistant Head Coach/Defense: Rob Ryan

Assistant Head Coach/Defense: Rob Ryan
Assistant Head Coach/Offense: Chris Palmer
Coordinators: Danny Crossman (Special Teams), Anthony Lynn (Offense), Dennis Thurman (Defense)
Assistants: Bobby April III (Linebackers), John Blake (Defensive Line), Eric Ciano (Head Strength and Conditioning), Mike Giuliani (Coaching Assistant), Aaron
Kromer (Offensive Line), Zak Kromer (Coaching Assistant), Sanjay Lal (Wide Receivers), David Lee (Quarterbacks), Dan Liburd (Strength and Conditioning
Assistant), Mark Loecher (Strength and Conditioning Assistant), Hal Luther (Assistant Strength and Conditioning), D'Anton Lynn (Defensive Assistant), Tim
McDonald (Defensive Backs), Pat Meyer (Offensive Assistant), Jason Oszvart (Strength and Conditioning), Branch (Defensive Backs), Deuce Schwartz (Coaching Assistant), Esmith (Special Teams Assistant), Kathryn Smith (Quality Control-Special
Teams), Deurs Scelar (Coaching Assistant), Timy Special Coaching (Assistant), Deurs Scelar), Leff Meker (Outside Linebackers) Teams), Doug Socha (Coaching Assistant), Tony Sparano (Tight Ends), Jason Vrable (Assistant Quarterbacks), Jeff Weeks (Outside Linebackers)



HERD OF STATS

REGULAR SEASON GAME #12 Buffalo Bills at Oakland Raiders Sunday, December 4, 2016

2016 HERD OF STATS

Game-By-Game Starters Offensive Highs & Lows **Defensive Highs & Lows Bills Superlatives Opponent Superlatives Defensive Summaries Defensive Statistics Scoring Drives** Game-by-Game Team Game-by-Game Rushing Game-by-Game Passing **Game-by-Game Receiving Game-by-Game Punting/Kicking Game-by-Game Punt Returns Game-by-Game Kickoff Returns Game-by-Game Defensive Stats**

Big Plays

Goal-to-Go

Inside the 20

The Last Time

Turnover Analysis

ETCs

Game Summaries

Player Participation

NFL Stats

2016 BUFFALO BILLS GAME-BY-GAME STARTERS

						OFFENSE					
OPP	WR	WR	LT	LG	С	RG	RT	TE	TE-WR-FB	RB	QB
at BAL	Watkins	Woods	Glenn	Incognito	Wood	Miller	Mills	Clay	Dray	McCoy	Taylor
vs NYJ	Watkins	Woods	Kouandjio	Incognito	Wood	Miller	Mills	Clay	Salas	McCoy	Taylor
vs ARZ	Goodwin	Woods	Kouandjio	Incognito	Wood	Miller	Mills	Clay	O'Leary	McCoy	Taylor
at NE	Goodwin	Woods	Glenn	Incognito	Wood	Miller	Mills	Clay	O'Leary	McCoy	Taylor
at LA	Goodwin	Woods	Glenn	Incognito	Wood	Miller	Mills	Clay	Felton	McCoy	Taylor
vs SF	Goodwin	Woods	Glenn	Incognito	Wood	Miller	Mills	Clay	Hunter	McCoy	Taylor
at MIA	Goodwin	Hunter	Glenn	Incognito	Wood	Miller	Mills	Clay	Powell	McCoy	Taylor
vs NE	Hunter	Tate	Glenn	Incognito	Wood	Miller	Mills	Clay	Powell	Gillislee	Taylor
at SEA	Goodwin	Hunter	Glenn	Incognito	Wood	Miller	Mills	Clay	Felton	McCoy	Taylor
at CIN	Goodwin	Woods	Glenn	Incognito	Groy	Miller	Mills	Clay	Harvin	McCoy	Taylor

Groy

Miller

Mills

Clay

Felton

McCoy

Taylor

Incognito

Glenn

vs JAX

Goodwin

Watkins

						DEFENSE					
OPP	DT	NT	DE/CB/DB	OLB	WILL	MIKE	OLB	СВ	S	S	СВ
at BAL	K. Williams	Bryant	Washington	Hughes	Z. Brown	P. Brown	Alexander	Darby	D. Williams	Graham	Gilmore
vs NYJ	K. Williams	Bryant	Washington	Hughes	Z. Brown	P. Brown	Alexander	Darby	D. Williams	Graham	Gilmore
vs ARZ	K. Williams	Bryant	Washington	Hughes	Z. Brown	P. Brown	Alexander	White	A. Williams	Graham	Gilmore
at NE	K. Williams	Bryant	Washington	Hughes	Z. Brown	P. Brown	Alexander	Darby	A. Williams	Graham	Gilmore
at LA	K. Williams	Bryant	Washington	Hughes	Z. Brown	P. Brown	Alexander	Darby	A. Williams	Graham	Gilmore
vs SF	K. Williams	Douzable	Robey-Coleman	Hughes	Z. Brown	P. Brown	Alexander	Darby	A. Williams	Graham	Gilmore
at MIA	K. Williams	Bryant	Washington	Hughes	Z. Brown	P. Brown	Alexander	Darby	A. Williams	Graham	Gilmore
vs NE	K. Williams	Douzable	Robey-Coleman	Hughes	Z. Brown	P. Brown	Alexander	Darby	Blanton	Graham	Gilmore
at SEA	K. Williams	Douzable	Seymour	Hughes	Z. Brown	P. Brown	Alexander	Darby	Blanton	Graham	Gilmore
at CIN	K. Williams	Dareus	Washington	Hughes	Z. Brown	P. Brown	Alexander	Darby	Ihedigbo	Graham	Gilmore
vs JAX	K. Williams	Dareus	Washington	Hughes	Z. Brown	P. Brown	Alexander	Darby	Ihedigbo	Graham	Gilmore

2016 OFFENSIVE HIGHS & LOWS

BEST		WORST
45 vs SF 10/16	POINTS	7 at BAL 9/11
30 at SEA 11/7	FIRST DOWNS	11 at BAL 9/11
16 vs SF 10/16	RUSHING FIRST DOWNS	4 at MIA 10/23
16 at SEA 11/7	PASSING FIRST DOWNS	5 at BAL 9/11, vs ARZ 9/25
71% at SEA 11/7	THIRD DOWN EFFICIENCY	23% at BAL 9/11, at MIA 10/23
491 vs SF 10/16	TOTAL NET YARDS	160 at BAL 9/11
7.9 vs NYJ 9/15	AVERAGE PER PLAY	3.3 at BAL 9/11
312 vs SF 10/16	NET YARDS RUSHING	65 at BAL 9/11
307 vs NYJ 9/15	NET YARDS PASSING	88 vs ARZ 9/25
0 vs NYJ 9/15	QB SACKS	5 at SEA 11/7, vs JAX 11/27
307 vs NYJ 9/15	GROSS YARDS PASSING	111 at BAL 9/11
39 at NE 10/2, at SEA 11/7	PASS ATTEMPTS	18 vs JAX 11/27
27 at NE 10/2, at SEA 11/7	PASS COMPLETIONS	12 at LA 10/9, vs JAX 11/27
0, seven times: most recently vs JAX 11/	27 INTERCEPTED	1, four times: most recently at CIN 11/20
9.9 vs NYJ 9/15	YARDS PER PASS	4.0 at BAL 9/11
50.7 vs SF 10/16	PUNTING AVERAGE	32.7 at SEA 11/7
3 at NE 10/2, at CIN 11/20	PUNT RETURNS	1, three times; most recently vs NE 10/30
43 vs JAX 11/27	PUNT RETURN YARDS	Minus-2 at LA 10/9
5 vs NYJ 9/15	KICKOFF RETURNS	0 vs SF 10/16
125 vs NYJ 9/15	KICKOFF RETURN YARDS	0 vs SF 10/16
6 vs SF 10/16	TOUCHDOWNS	1 at BAL 9/11, at NE 10/2, at CIN 11/20
4 vs SF 10/16	RUSHING TOUCHDOWNS	0 vs NYJ 9/15, at NE 10/2
3 vs NYJ 9/15	PASSING TOUCHDOWNS	0, four times; most recently at CIN 11/20
40:17 at SEA 11/7	TIME OF POSSESSION	20:48 vs NYJ 9/15

2016 DEFENSIVE HIGHS & LOWS

BEST		WORST
0 at NE 10/2	POINTS	41 vs NE 10/30
13 at NE 10/2	FIRST DOWNS	28 vs NYJ 9/15
2 vs NE 10/30	RUSHING FIRST DOWNS	15 at MIA 10/23
7 vs SF 10/16	PASSING FIRST DOWNS	18 vs NYJ 9/15
8% at NE 10/2	THIRD DOWN EFFICIENCY	69% vs NE 10/30
277 at NE 10/2	TOTAL NET YARDS	493 vs NYJ 9/15
4.2 at CIN 11/20	AVERAGE PER PLAY	6.9 vs NYJ 9/15
33 at SEA 11/7	NET YARDS RUSHING	256 at MIA 10/23
118 vs JAX 11/27	NET YARDS PASSING	370 vs NYJ 9/15
5.0 vs ARZ 9/25, vs NE 10/30	QB SACKS	1.0 vs NYJ 9/15, at MIA 10/23
126 vs JAX 11/27	GROSS YARDS PASSING	374 vs NYJ 9/15
25 at MIA 10/23	PASS ATTEMPTS	50 vs ARZ 9/25
13 vs SF 10/16, vs JAX 11/27	PASS COMPLETIONS	26 vs ARZ 9/25
2, vs ARZ 9/25, at LA 10/9, at CIN 11/	20 INTERCEPTED 0, se	even times: most recently vs JAX 11/27
4.8 at CIN 11/20, vs JAX 11/27	YARDS PER PASS	10.8 at SEA 11/7
25.0 at MIA 10/23	PUNTING AVERAGE	55.5 at LA 10/9
0 vs NYJ 9/15	PUNT RETURNS	5 at MIA 10/23
0 vs NYJ 9/15	PUNT RETURN YARDS	28 at MIA 10/23
2 at BAL 9/11, at NE 10/2	KICKOFF RETURNS	4 at LA 10/9, vs SF 10/16, at MIA 10/23
30 at NE 10/2	KICKOFF RETURN YARDS	112 vs NE 10/30
0 at NE 10/2	TOUCHDOWNS	5 vs NE 10/30
0 at BAL 9/11, at NE 10/2, vs SF 10/16	RUSHING TOUCHDOWNS	3 vs NYJ 9/15
0 vs ARZ 9/25, at NE 10/2, at LA 10/9	PASSING TOUCHDOWNS	4, vs NE 10/30
19:43 at SEA 11/7	TIME OF POSSESSION	39:12 vs NYJ 9/15

2016 BILLS SUPERLATIVES

		RUSHING
Yards	150	L. McCoy at LA 10/9
Average (min. 10 carries)		L. McCoy at LA 10/9
Long	75	L. McCoy vs JAX 11/27
Touchdowns	3	L. McCoy vs SF 10/16
		PASSING
Attempts	39	T. Taylor at NE 10/2
Completions		T. Taylor at NE 10/2, T. Taylor at SEA 11/7
Percentage (min. 20 attempts	71.1%	T. Taylor at SEA 11/7
Yards		T. Taylor vs NYJ 9/15
Long		T. Taylor vs NYJ 9/15
Touchdowns		T. Taylor vs NYJ 9/15
		DECENTING.
Receptions	10	RECEIVING R. Woods at SEA 11/7
Yards		R. Woods at SEA 11/7 R. Woods at SEA 11/7
Average (min. 3 rec.)		S. Watkins vs JAX 11/27
Long		M. Goodwin vs NYJ 9/15
Touchdowns	0 4	Happened 11 times, most recently: J. Hunter vs
T Oddindowns		JAX 11/27
Divista	7	SPECIAL TEAMS
Punts		C. Schmidt at BAL 9/11, C. Schmidt at MIA 10/23
In 20		C. Schmidt at LA 10/9 C. Schmidt at LA 10/9
Longest Punt Punt Return Attempts	30	B. Tate at NE 10/2, at CIN 11/20
Punt Return Yards	30	B. Tate vs ARZ 9/25
Punt Return Average (min. 3 r	ret) 11 0	B. Tate vs ANZ 9/23 B. Tate at CIN 11/20
Long Punt Return		B. Tate vs JAX 11/27
Kickoff Return Attempts		B. Tate vs NYJ 9/15
Kickoff Return Yards		B. Tate vs NYJ 9/15
Kickoff Return Average (min 3. R		B. Tate vs NYJ 9/15
Long Kickoff Return	45	B. Tate vs NYJ 9/15
PATs Made	6	D. Carpenter vs SF 10/16
PATs Attempted	6	D. Carpenter vs SF 10/16
Field Goals Made	3	D. Carpenter at NE 10/2
Field Goals Attempted		D. Carpenter at NE 10/2
Longest Field Goal	54	D. Carpenter at CIN 11/20
		DEFENSE
Most Total Tackles	17	Z. Brown at NE 10/2
Most Solo Tackles		Z. Brown at NE 10/2
Most Sacks		L. Alexander at LA 10/9
Most Interceptions		S. Gilmore vs ARZ 9/25, N. Robey-Coleman
		at LA 10/9, S. Gilmore at CIN 11/20

2016 OPPONENT SUPERLATIVES

		RUSHING
Yards	214	J. Ajayi at MIA 10/23
Average (min. 10 carries)	7.6	J. Ajayi at MIA 10/23
Long		J. Ajayi at MIA 10/23
Touchdowns	3	M. Forte vs NYJ 9/15
		PASSING
Attempts	50	C. Palmer vs ARZ 9/25
Completions		C. Palmer vs ARZ 9/25
Percentage (min. 20 attempts)	76.9%	R. Wilson at SEA 11/7
Yards		R. Fitzpatrick vs NYJ 9/15
Long		J. Flacco at BAL 9/11, R. Tannehill at MIA 10/23
Touchdowns		T. Brady vs NE 10/30
		RECEIVING
Receptions		J. Graham at SEA 11/7
Yards		E. Decker vs NYJ 9/15
Average (min. 3 rec.)		M. Wallace at BAL 9/11
Long	66	M. Wallace at BAL 9/11
Touchdowns	2	J. Graham at SEA 11/7
		SPECIAL TEAMS
Punts	6	R. Allen at NE 10/2, K. Huber at CIN 11/20
In 20		R. Allen at NE 10/2, B. Nortman vs JAX 11/27
Longest Punt		J. Ryan at SEA 11/7
Punt Return Attempts		D. Amendola at NE 10/2, J. Grant at MIA 10/23
Punt Return Yards		T. Lockett at SEA 11/7
Punt Return Average (min. 3 ret.).		J. Grant at MIA 10/23
Long Punt Return		T. Lockett at SEA 11/7
Kickoff Return Attempts	3	Three times, most recently: J. Grant at MIA 10/23
Kickoff Return Yards	62	M. Thomas at LA 10/9
Kickoff Return Average (min 3. Ret.) .	20.7	M. Thomas at LA 10/9
Long Kickoff Return	73	D. Amendola vs NE 10/30
PATs Made		S. Gostkowski vs NE 10/30
PATs Attempted	5	S. Gostkowski vs NE 10/30
Field Goals Made		S. Gostkowski vs NE 10/30
Field Goals Attempted		G. Zuerlein at LA 10/9
Longest Field Goal	60	C. Catanzaro vs ARZ 9/25
		DEFENSE
Most Total Tackles	17	L. Ryan at NE 10/2
Most Solo Tackles		L. Ryan at NE 10/2 L. Ryan at NE 10/2
Most Sacks		Four times, most recently; M. Jackson vs JAX 11/27
Most Interceptions		Four times, most recently, M. Jackson vs JAX 11/27 Four times, most recently; D. Kirkpatrick at CIN 11/20
Most interceptions	Т	Four times, most recently, D. Kirkpatrick at Cily 11/20

Buffalo Bills 2016 Defensive and Special Teams Statistics (Per Gamebook Stats)

Buffalo Bills 2016 De	efensive ar	nd Specia	I Teams	Statis
DEFENSIVE T		N : - t	TC: T	OTAL
PLAYER Z. Brown	Solo 7	Assist 37	TFL T 10	OTAL 107
P.Brown	70 49	37	3	86
	35	13	2	48
	33 41	13 5	1	46
. Darby		_		46
. Williams	30	16	8	
. Alexander	30	10	8	40
S. Gilmore	32	5	0	37
. Hughes	24	11 14	6	35
. Douzable	14		3	28
. Blanton	18	8	0	26
. Williams	13	7	1	20
. Robey-Coleman	15	3	1	18
. Washington	9	8	3	17
I. Dareus	11	5	5	16
C. White	13	2	0	15
C. Bryant	5	6	0	11
. McCray	4	6	0	10
. Worthy	4	6	1	10
. Seymour	7	0	0	7
. Spikes	3	3	0	6
Lawson	4	2	3	6
Meeks	2	3	0	5
. Williams	4	0	0	4
Ihedigbo	3	1	0	4
R. Humber	2	0	0	2
OTAL	442	208	55	650
EFENSIVE TOUCH	DOWNS			
Robey-Coleman	2			
. Williams	1			
OTAL	3			
AFETY				
OTAL	0			
TERCEPTIONS				
Gilmore	2			
. Robey-Coleman	2			
. Graham	1			
. White	1			
OTAL	6			
EFENSIVE FUMBL	E RECOVE	RIES		
Brown	2			
I. Robey-Coleman	1			
A. Williams	1			
C. Graham	1			
OTAL	5			

L. McCray

J. Hughes **TOTAL**

DEFENSIVE FORCED FUMBLES
L. Alexander 3
Z. Brown 2
P. Brown 1

1

1 8

amebook Stats)			
SPECIAL TEAMS TACKLES			
PLAYER Solo		Assist	TOTAL
J. Meeks	9	0	9
R. Blanton	9	0	9
R. Humber	7	2	9
K. Seymour	6	0	6
L. Alexander	3	3	6
L. McCray	3	2	5
N. Robey-Coleman	4	0	4
M. Gillislee	4	0	4
C. Graham	3	0	3
S. Brown	1	2	3
P. Brown	2	0	2
C. Anderson	2	0	2
C. White	1	1	2
W. Powell	1	1	2
G. Sanborn	0	2	2
J. Williams	0	1	1
TOTAL	55	14	69
PASSES DEFENSED			
R.Darby	10		
S. Gilmore	10		
C. Graham	7		
N. Robey-Coleman	6		
A. Williams	5		
J. Hughes	3		
L. Alexander	3		
C. White	2		
K. Seymour	2		
D. Williams	1		
A. Washington	1		
J. Meeks	1		
P. Brown	1		
M. Dareus	1		
TOTAL	53		
QUARTERBACK SACKS			
L. Alexander	10.0		
J. Hughes	5.0		
K. Williams	3.5		
M. Dareus	3.5		
Z. Brown	3.0		
A. Washington	2.5		
S. Lawson	2.0		
L. Douzable	1.5		
C. Graham	1.0		

QUARTERBACK SACKS	
L. Alexander	10.0
J. Hughes	5.0
K. Williams	3.5
M. Dareus	3.5
Z. Brown	3.0
A. Washington	2.5
S. Lawson	2.0
L. Douzable	1.5
C. Graham	1.0
P. Brown	1.0
TOTAL	33.0

SPECIAL TEAMS FORCED FUMBLES	5
N. Robey-Coleman	1
J. Meeks	1
W. Powell	1
TOTAL	3

2016 SCORING DRIVES

9/11 at BAL

Drive	Time/Quarter	Result
12-75, 7:09	3:02/2	L. McCoy 1 yd. run (D.Carpenter kick)
		9/15 vs NYJ
Drive	Time/Quarter	Result
3-82, 1:25	5:16/1	M.Goodwin 84 yd. pass from T.Taylor (D.Carpenter kick)
13-54, 3:48	0:05/2	D.Carpenter 39 yd. Field Goal
3-75, 0:51	14:09/3	G.Salas 71 yd. pass from T.Taylor (D.Carpenter kick)
10-75, 2:45	1:17/4	M.Gillislee 18 yd. pass from T.Taylor (D.Carpenter kick)
		9/25 vs ARZ
Drive	Time/Quarter	Result
7-77, 3:51	3:29/1	D.Carpenter 19 yd. Field Goal
5-53, 1:30	0:55/1	L.McCoy 24 yd. run (D.Carpenter kick)
6-52, 2:51	10:25/2	L.McCoy 5 yd. run (D.Carpenter kick)
6-47, 2:49	10:31/3	T.Taylor 20 yd. run (kick failed, wr)
4-3, 1:42	4:48/4	D.Carpenter 45 yd. Field Goal
		10/2 at NE
Delive	Time a /Ossa who w	Parvilé
Drive	Time/Quarter	Result
12-65, 7:11	5:31/1	L.McCoy 7 yd. pass from T.Taylor (D.Carpenter kick)
10-52, 3:58	14:49/2	D.Carpenter 34 yd. Field Goal
12-71, 4:40	7:46/2	D.Carpenter 43 yd. Field Goal
11-44, 4:27	0:28/3	D.Carpenter 44 yd. Field Goal
		10/9 at LA
Drive	Time/Quarter	Result
_		
12-76, 7:09	2:22/1	J.Hunter 4 yd. pass from T.Taylor (D.Carpenter kick)
2-63, 1:01	13:59/2	M.Gillislee 5 yd. run (kick blocked)
10-70, 1:56	0:00/2	D.Carpenter 23 yd. Field Goal
10-70, 1:56	0:00/2	D.Carpenter 23 yd. Field Goal
10-70, 1:56 3-25, 1:04	0:00/2 2:37/4	D.Carpenter 23 yd. Field Goal M.Goodwin 6 yd. pass from T.Taylor (D.Carpenter kick)
10-70, 1:56 3-25, 1:04 Drive	0:00/2	D.Carpenter 23 yd. Field Goal M.Goodwin 6 yd. pass from T.Taylor (D.Carpenter kick) 10/16 vs SF Result
10-70, 1:56 3-25, 1:04 Drive 11-75, 5:29	0:00/2 2:37/4 Time/Quarter 0:14/1	D.Carpenter 23 yd. Field Goal M.Goodwin 6 yd. pass from T.Taylor (D.Carpenter kick) 10/16 vs SF Result L.McCoy 4 yd. run (D.Carpenter kick)
10-70, 1:56 3-25, 1:04 Drive 11-75, 5:29 7-75, 3:38	0:00/2 2:37/4 Time/Quarter 0:14/1 10:18/2	D.Carpenter 23 yd. Field Goal M.Goodwin 6 yd. pass from T.Taylor (D.Carpenter kick) 10/16 vs SF Result L.McCoy 4 yd. run (D.Carpenter kick) L.McCoy 12 yd. run (D.Carpenter kick)
10-70, 1:56 3-25, 1:04 Drive 11-75, 5:29 7-75, 3:38 14-53, 5:33	0:00/2 2:37/4 Time/Quarter 0:14/1 10:18/2 0:21/2	D.Carpenter 23 yd. Field Goal M.Goodwin 6 yd. pass from T.Taylor (D.Carpenter kick) 10/16 vs SF Result L.McCoy 4 yd. run (D.Carpenter kick) L.McCoy 12 yd. run (D.Carpenter kick) D.Carpenter 40 yd. Field Goal
10-70, 1:56 3-25, 1:04 Drive 11-75, 5:29 7-75, 3:38 14-53, 5:33 4-60, 1:55	0:00/2 2:37/4 Time/Quarter 0:14/1 10:18/2 0:21/2 2:34/3	D.Carpenter 23 yd. Field Goal M.Goodwin 6 yd. pass from T.Taylor (D.Carpenter kick) 10/16 vs SF Result L.McCoy 4 yd. run (D.Carpenter kick) L.McCoy 12 yd. run (D.Carpenter kick) D.Carpenter 40 yd. Field Goal J.Hunter 30 yd. pass from T.Taylor (D.Carpenter kick)
10-70, 1:56 3-25, 1:04 Drive 11-75, 5:29 7-75, 3:38 14-53, 5:33 4-60, 1:55 8-75, 3:55	0:00/2 2:37/4 Time/Quarter 0:14/1 10:18/2 0:21/2 2:34/3 10:53/4	D.Carpenter 23 yd. Field Goal M.Goodwin 6 yd. pass from T.Taylor (D.Carpenter kick) 10/16 vs SF Result L.McCoy 4 yd. run (D.Carpenter kick) L.McCoy 12 yd. run (D.Carpenter kick) D.Carpenter 40 yd. Field Goal J.Hunter 30 yd. pass from T.Taylor (D.Carpenter kick) L.McCoy 18 yd. run (D.Carpenter kick)
10-70, 1:56 3-25, 1:04 Drive 11-75, 5:29 7-75, 3:38 14-53, 5:33 4-60, 1:55 8-75, 3:55 1-27, 0:11	0:00/2 2:37/4 Time/Quarter 0:14/1 10:18/2 0:21/2 2:34/3 10:53/4 10:32/4	D.Carpenter 23 yd. Field Goal M.Goodwin 6 yd. pass from T.Taylor (D.Carpenter kick) 10/16 vs SF Result L.McCoy 4 yd. run (D.Carpenter kick) L.McCoy 12 yd. run (D.Carpenter kick) D.Carpenter 40 yd. Field Goal J.Hunter 30 yd. pass from T.Taylor (D.Carpenter kick) L.McCoy 18 yd. run (D.Carpenter kick) R.Woods 5 yd. pass from T.Taylor (D.Carpenter kick)
10-70, 1:56 3-25, 1:04 Drive 11-75, 5:29 7-75, 3:38 14-53, 5:33 4-60, 1:55 8-75, 3:55	0:00/2 2:37/4 Time/Quarter 0:14/1 10:18/2 0:21/2 2:34/3 10:53/4	D.Carpenter 23 yd. Field Goal M.Goodwin 6 yd. pass from T.Taylor (D.Carpenter kick) 10/16 vs SF Result L.McCoy 4 yd. run (D.Carpenter kick) L.McCoy 12 yd. run (D.Carpenter kick) D.Carpenter 40 yd. Field Goal J.Hunter 30 yd. pass from T.Taylor (D.Carpenter kick) L.McCoy 18 yd. run (D.Carpenter kick) R.Woods 5 yd. pass from T.Taylor (D.Carpenter kick) M.Gillislee 44 yd. run (D.Carpenter kick)
10-70, 1:56 3-25, 1:04 Drive 11-75, 5:29 7-75, 3:38 14-53, 5:33 4-60, 1:55 8-75, 3:55 1-27, 0:11	0:00/2 2:37/4 Time/Quarter 0:14/1 10:18/2 0:21/2 2:34/3 10:53/4 10:32/4	D.Carpenter 23 yd. Field Goal M.Goodwin 6 yd. pass from T.Taylor (D.Carpenter kick) 10/16 vs SF Result L.McCoy 4 yd. run (D.Carpenter kick) L.McCoy 12 yd. run (D.Carpenter kick) D.Carpenter 40 yd. Field Goal J.Hunter 30 yd. pass from T.Taylor (D.Carpenter kick) L.McCoy 18 yd. run (D.Carpenter kick) R.Woods 5 yd. pass from T.Taylor (D.Carpenter kick)
10-70, 1:56 3-25, 1:04 Drive 11-75, 5:29 7-75, 3:38 14-53, 5:33 4-60, 1:55 8-75, 3:55 1-27, 0:11	0:00/2 2:37/4 Time/Quarter 0:14/1 10:18/2 0:21/2 2:34/3 10:53/4 10:32/4	D.Carpenter 23 yd. Field Goal M.Goodwin 6 yd. pass from T.Taylor (D.Carpenter kick) 10/16 vs SF Result L.McCoy 4 yd. run (D.Carpenter kick) L.McCoy 12 yd. run (D.Carpenter kick) D.Carpenter 40 yd. Field Goal J.Hunter 30 yd. pass from T.Taylor (D.Carpenter kick) L.McCoy 18 yd. run (D.Carpenter kick) R.Woods 5 yd. pass from T.Taylor (D.Carpenter kick) M.Gillislee 44 yd. run (D.Carpenter kick)
10-70, 1:56 3-25, 1:04 Drive 11-75, 5:29 7-75, 3:38 14-53, 5:33 4-60, 1:55 8-75, 3:55 1-27, 0:11 7-73, 3:25	0:00/2 2:37/4 Time/Quarter 0:14/1 10:18/2 0:21/2 2:34/3 10:53/4 10:32/4 5:40/4	D.Carpenter 23 yd. Field Goal M.Goodwin 6 yd. pass from T.Taylor (D.Carpenter kick) 10/16 vs SF Result L.McCoy 4 yd. run (D.Carpenter kick) L.McCoy 12 yd. run (D.Carpenter kick) D.Carpenter 40 yd. Field Goal J.Hunter 30 yd. pass from T.Taylor (D.Carpenter kick) L.McCoy 18 yd. run (D.Carpenter kick) R.Woods 5 yd. pass from T.Taylor (D.Carpenter kick) M.Gillislee 44 yd. run (D.Carpenter kick) 10/23 at MIA
10-70, 1:56 3-25, 1:04 Drive 11-75, 5:29 7-75, 3:38 14-53, 5:33 4-60, 1:55 8-75, 3:55 1-27, 0:11 7-73, 3:25	0:00/2 2:37/4 Time/Quarter 0:14/1 10:18/2 0:21/2 2:34/3 10:53/4 10:32/4 5:40/4 Time/Quarter	D.Carpenter 23 yd. Field Goal M.Goodwin 6 yd. pass from T.Taylor (D.Carpenter kick) 10/16 vs SF Result L.McCoy 4 yd. run (D.Carpenter kick) L.McCoy 12 yd. run (D.Carpenter kick) D.Carpenter 40 yd. Field Goal J.Hunter 30 yd. pass from T.Taylor (D.Carpenter kick) L.McCoy 18 yd. run (D.Carpenter kick) R.Woods 5 yd. pass from T.Taylor (D.Carpenter kick) M.Gillislee 44 yd. run (D.Carpenter kick) 10/23 at MIA Result
10-70, 1:56 3-25, 1:04 Drive 11-75, 5:29 7-75, 3:38 14-53, 5:33 4-60, 1:55 8-75, 3:55 1-27, 0:11 7-73, 3:25 Drive 6-20, 1:59 7-40, 2:50	0:00/2 2:37/4 Time/Quarter 0:14/1 10:18/2 0:21/2 2:34/3 10:53/4 10:32/4 5:40/4 Time/Quarter 0:49/1 11:47/2	D.Carpenter 23 yd. Field Goal M.Goodwin 6 yd. pass from T.Taylor (D.Carpenter kick) 10/16 vs SF Result L.McCoy 4 yd. run (D.Carpenter kick) L.McCoy 12 yd. run (D.Carpenter kick) D.Carpenter 40 yd. Field Goal J.Hunter 30 yd. pass from T.Taylor (D.Carpenter kick) L.McCoy 18 yd. run (D.Carpenter kick) R.Woods 5 yd. pass from T.Taylor (D.Carpenter kick) M.Gillislee 44 yd. run (D.Carpenter kick) 10/23 at MIA Result D.Carpenter 29 yd. Field Goal T.Taylor 10 yd. run (D.Carpenter kick)
10-70, 1:56 3-25, 1:04 Drive 11-75, 5:29 7-75, 3:38 14-53, 5:33 4-60, 1:55 8-75, 3:55 1-27, 0:11 7-73, 3:25	0:00/2 2:37/4 Time/Quarter 0:14/1 10:18/2 0:21/2 2:34/3 10:53/4 10:32/4 5:40/4 Time/Quarter 0:49/1	D.Carpenter 23 yd. Field Goal M.Goodwin 6 yd. pass from T.Taylor (D.Carpenter kick) 10/16 vs SF Result L.McCoy 4 yd. run (D.Carpenter kick) L.McCoy 12 yd. run (D.Carpenter kick) D.Carpenter 40 yd. Field Goal J.Hunter 30 yd. pass from T.Taylor (D.Carpenter kick) L.McCoy 18 yd. run (D.Carpenter kick) R.Woods 5 yd. pass from T.Taylor (D.Carpenter kick) M.Gillislee 44 yd. run (D.Carpenter kick) 10/23 at MIA Result D.Carpenter 29 yd. Field Goal
10-70, 1:56 3-25, 1:04 Drive 11-75, 5:29 7-75, 3:38 14-53, 5:33 4-60, 1:55 8-75, 3:55 1-27, 0:11 7-73, 3:25 Drive 6-20, 1:59 7-40, 2:50 1-67, 0:09	0:00/2 2:37/4 Time/Quarter 0:14/1 10:18/2 0:21/2 2:34/3 10:53/4 10:32/4 5:40/4 Time/Quarter 0:49/1 11:47/2 5:51/3	D.Carpenter 23 yd. Field Goal M.Goodwin 6 yd. pass from T.Taylor (D.Carpenter kick) 10/16 vs SF Result L.McCoy 4 yd. run (D.Carpenter kick) L.McCoy 12 yd. run (D.Carpenter kick) D.Carpenter 40 yd. Field Goal J.Hunter 30 yd. pass from T.Taylor (D.Carpenter kick) L.McCoy 18 yd. run (D.Carpenter kick) R.Woods 5 yd. pass from T.Taylor (D.Carpenter kick) M.Gillislee 44 yd. run (D.Carpenter kick) 10/23 at MIA Result D.Carpenter 29 yd. Field Goal T.Taylor 10 yd. run (D.Carpenter kick) M.Goodwin 67 yd. pass from T.Taylor (D.Carpenter kick)
10-70, 1:56 3-25, 1:04 Drive 11-75, 5:29 7-75, 3:38 14-53, 5:33 4-60, 1:55 8-75, 3:55 1-27, 0:11 7-73, 3:25 Drive 6-20, 1:59 7-40, 2:50 1-67, 0:09 13-75, 2:10	0:00/2 2:37/4 Time/Quarter 0:14/1 10:18/2 0:21/2 2:34/3 10:53/4 10:32/4 5:40/4 Time/Quarter 0:49/1 11:47/2 5:51/3 0:14/4	D.Carpenter 23 yd. Field Goal M.Goodwin 6 yd. pass from T.Taylor (D.Carpenter kick) 10/16 vs SF Result L.McCoy 4 yd. run (D.Carpenter kick) L.McCoy 12 yd. run (D.Carpenter kick) D.Carpenter 40 yd. Field Goal J.Hunter 30 yd. pass from T.Taylor (D.Carpenter kick) L.McCoy 18 yd. run (D.Carpenter kick) R.Woods 5 yd. pass from T.Taylor (D.Carpenter kick) M.Gillislee 44 yd. run (D.Carpenter kick) 10/23 at MIA Result D.Carpenter 29 yd. Field Goal T.Taylor 10 yd. run (D.Carpenter kick) M.Goodwin 67 yd. pass from T.Taylor (D.Carpenter kick) R.Bush 1 yd. run (T.Taylor-R.Bush pass)
10-70, 1:56 3-25, 1:04 Drive 11-75, 5:29 7-75, 3:38 14-53, 5:33 4-60, 1:55 8-75, 3:55 1-27, 0:11 7-73, 3:25 Drive 6-20, 1:59 7-40, 2:50 1-67, 0:09	0:00/2 2:37/4 Time/Quarter 0:14/1 10:18/2 0:21/2 2:34/3 10:53/4 10:32/4 5:40/4 Time/Quarter 0:49/1 11:47/2 5:51/3	D.Carpenter 23 yd. Field Goal M.Goodwin 6 yd. pass from T.Taylor (D.Carpenter kick) 10/16 vs SF Result L.McCoy 4 yd. run (D.Carpenter kick) L.McCoy 12 yd. run (D.Carpenter kick) D.Carpenter 40 yd. Field Goal J.Hunter 30 yd. pass from T.Taylor (D.Carpenter kick) L.McCoy 18 yd. run (D.Carpenter kick) R.Woods 5 yd. pass from T.Taylor (D.Carpenter kick) M.Gillislee 44 yd. run (D.Carpenter kick) 10/23 at MIA Result D.Carpenter 29 yd. Field Goal T.Taylor 10 yd. run (D.Carpenter kick) M.Goodwin 67 yd. pass from T.Taylor (D.Carpenter kick) R.Bush 1 yd. run (T.Taylor-R.Bush pass)

5-59, 2:14 13-75, 6:03 6-66, 1:56	6:26/2 7:57/3 0:30/4	M.Gillislee 3 yd. run (D.Carpenter kick) T.Taylor 26 yd. run (D.Carpenter kick) J.Williams 1 yd. run (E.Manuel-N.O'Leary pass)
		11/7 at SEA
Drive 1-3, 0:04 17-75,10:00 12-62, 5:22 13-82, 6:49	Time/Quarter 13:32/1 2:21/1 9:32/2 14:26/4	Result T.Taylor 3 yd. run (D.Carpenter kick) J.Hunter 5 yd. pass from T.Taylor (D.Carpenter kick) D.Carpenter 31 yd. Field Goal M.Gillislee 1 yd. run (T.Taylor run)
		11/20 at CIN
Drive 8-75, 4:23 4-5, 2:05 8-32, 4:35 15-88, 8:12	Time/Quarter 8:52/1 2:34/2 10:25/3 12:05/4	Result L.McCoy 7 yd. run (D.Carpenter kick) D.Carpenter 26 yd. Field Goal D.Carpenter 54 yd. Field Goal D.Carpenter 20 yd. Field Goal
		11/27 vs JAX
Drive 5-22, 1:04 1-75, 0:13 4-75, 1:34 8-76, 4:06	Time/Quarter 0:20/2 14:47/3 3:00/3 10:46/4	Result L.McCoy 7 yd. run (kick failed, wl) L.McCoy 75 yd. run (D.Carpenter kick) T.Taylor 7 yd. run (D.Carpenter kick) J.Hunter 16 yd. pass from T.Taylor (L.McCoy run)

2016 GAME-BY-GAME TEAM OFFENSE

	I	ST DO	WNS		3	rd DO	WNS	TOTA	L OFFE	NSE	RU	SHING				P	ASSING						TDs		PAT		PAT		PAT				F	UNTIN	G
Date Game	тот	R	P	Pn	At	t Cnv	PCT	Yds	Ply	Avg	Yds	Ply	Avg	Net	Sk	Lst	Grs	Att	Com	In	PTS	R	P S	/D	KICK		RUSH		PASS		FG	Saf	No	Yd	s Avg
S I I @ BAL	11	5	5	- 1	13	3	23.1%	160	48	3.3	65	24	2.7	95	2 -	16	111	22	15	0	7	I	0	0	1 -	- 1	0 - 0	0) - (0	-	1 0	7	31:	3 44.7
S I5 v NYJ	16	6	9	- 1	10) 3	30.0%	393	50	7.9	86	19	4.5	307	0 -	0	307	31	19	- 1	31	0	3	1	4 -	4	0 - 0	0) - () [-	I 0	3	- 118	39.3
S 25 v ARI	16	- 11	5	0	13	3 4	30.8%	296	61	4.9	208	32	6.5	88	4 -	31	119	25	14	- 1	33	3	0	1	3 -	4	0 - 0	0) - (2	- 1	2 0	5	178	35.6
O 2 @ NE	24	7	15	2	15	5 7	46.7%	378	73	5.2	134	32	4.2	244	2 -	2	246	39	27	0	16	0	0	1	1 -	1	0 - 0	0) - (3	-	4 0	4	16	3 40.8
O 9 @ LA	15	8	6	- 1	12	2 4	33.3%	305	52	5.9	193	27	7.1	112	2 -	12	124	23	12	0	30	!	2	1	3 -	4	0 - 0	0) - () [-	I 0	6	27	46.0
O 16 v SF	29	16	10	3	13	8	61.5%	492	74	6.6	313	44	7.1	179	3 -	0	179	27	16	0	45	4	2	0	6 -	6	0 - 0	0) - () [-	1 0	3	15	2 50.7
O 23 @ MIA	16	4	9	3	13	3	23.1%	267	54	4.9	67	22	3.0	200	4 -	21	221	28	14	0	25	2	- 1	0	2 -	2	0 - 0) [-	l I	-	1 0	7	31	45.1
O 30 v NE	25	8	- 11	6	13	3 4	30.8%	376	68	5.5	167	26	6.4	209	2 -	9	218	40	20	0	25	3	0	0	2 -	2	0 - 0) [-	l I	-	2 0	3	- 13	43.7
N 7 @ SEA	30	Ш	16	3	17	7 12	70.6%	425	82	5.2	162	38	4.3	263	5 -	26	289	39	27	- 1	25	2	ı	0	2 -	2	1 - 1	1 0) - () [-	2 0	3	9	32.7
N 20 @ CIN	20	12	7	- 1	12	2 3	25.0%	342	63	5.4	183	34	5.4	159	2 -	7	166	27	19	- 1	16	- 1	0	0	1 -	-1	0 - 0	0) - (3	-	3 0	5	19	2 38.4
N 27 v JAX	15	6	7	2	12	2 5	41.7%	304	52	5.8	153	29	5.3	151	5 -	15	166	18	12	0	28	3	- 1	0	2 -	3	1 - 1	1 0) - (0 0	-	0 0	6	26	4 44.0
D 4 @ OAK																																			
D I I v PIT																																	1		
D 18 v CLE																																			
D 24 v MIA																																			
J I @ NYJ																																			
2016 TOTALS	217	94	100	23	143	56	39.2%	3738	677	5.5	1731	327	5.3	2007	31 -	139	2146	319	195	4	281	20	10	4 :	27 -	30	2 - 2	2 2	: - 2	14	- 18	8 0	52	220	42.3
AVG PER GAME	19.7	9.5	9 1	2.1				339.8	61.5		157.4	29.7		192.5	2.8	12.6	1951	29.0	177	0.4	25.5												47	200	1

Date	Game								
SII	@ BAL								
S 15	v NYJ								
S 25	v ARI								
O 2	@ NE								
O 9	@ LA								
O 16	v SF								
O 23	@ MIA								
O 30 V NE									
N 7 @ SEA									
N 20 @ CIN									
	v JAX								
D 4	@ OAK								
	v PIT								
D 18	v CLE								
D 24 v MIA									
J I @ NYJ									
2016	TOTALS								
AVG.	PER GAME								

PUNT F	RET.		KO F	RET.
No -	Yds		No -	Y
1 -	21		Ι-	ı
1 -	8		5 -	12
2 -	39		3 -	3
3 -	18		0 -	
2 -	-2		4 -	9
2 -	16		0 -	
1 -	30		3 -	6
1 -	2		3 -	6
2 -	13		1 -	- 1
3 -	33		2 -	6
2 -	43		1 -	2
20 -	221		23 -	50
	20.1	•		45.

F	U	М
No	-	Lst
0	-	0
-1	-	0
3	-	0
0	-	0
- 1	-	0
3	-	2
0	-	0
2	-	0
0	-	0
-1	-	0
0	-	0
П	-	2

PEN	ı	Pos
No -	Yds	Tin
8 -	89	27:0
6 -	59	20:4
9 -	75	26:0
6 -	60	36:
7 -	60	24:
7 -	71	35:
6 -	45	22:
12 -	84	30:0
П -	115	40:
9 -	75	32:
6 -	31	26:
87 -	764	
7.9	69.5	29:

2016 GAME-BY-GAME TEAM DEFENSE

	- 1	ST DO	WNS		3rc	DOV	/NS	TOTAL	. DEFEN	NSE	RU	SHING				P	ASSING						TDs		PAT		PAT		PAT				T	PUN	ITING	
Date Game	TOT	R	P	Pn	Att	Cnv	PCT	Yds	Ply	Avg	Yds	Ply	Avg	Net	Sk	Lst	Grs	Att	Com	In	PTS	R	Р 9	S/D	KICK		RUSH		PASS		FG	Saf		No -	Yds	Avg
S I I @ BAL	18	4	11	3	15	6	40.0%	308	65	4.7	83	28	3.0	225	4 -	33	258	33	22	0	13	0	ı	0	1 -	- 1	0 -	0 () - () 2	-	2 0) [3 -	128	42.7
S I 5 v NYJ	28	7	18	3	13	8	61.5%	493	71	6.9	123	36	3.4	370	1 -	4	374	34	24	0	37	3	- 1	0	4 -	4	0 -	0 () - (3	-	3 0)	2 -	82	41.0
S 25 v ARI	25	5	17	3	15	5	33.3%	348	77	4.5	88	22	4.0	260	5 -	27	287	50	26	4	18	2	0	0	1 -	1	0 -	0 () -	1 1	-	1 1		6 -	212	35.3
O 2 @ NE	13	3	10	0	12	- 1	8.3%	277	52	5.3	90	22	4.1	187	3 -	18	205	27	17	0	0	0	0	0	0 -	0	0 -	0 () - (0	-	1 0)	6 -	313	52.2
O 9 @ LA	23	9	П	3	12	4	33.3%	345	64	5.4	102	29	3.5	243	4 -	28	271	31	21	2	19	I	0	0	1 -	1	0 -	0 () - () 4	-	4 0	7	2 -	109	54.5
O 16 v SF	16	8	7	- 1	13	3	23.1%	300	60	5.0	133	28	4.8	167	3 -	20	187	29	13	0	16	0	- 1	0	1 -	-1	0 -	0 () - (3	-	3 0)	5 -	209	41.8
O 23 @ MIA	26	15	9	2	12	5	41.7%	454	67	6.8	256	41	6.2	198	1 -	6	204	25	15	0	28	2	- 1	0	2 -	2	0 -	0	- 1	1 2	-	2 0)	5 -	175	35.0
O 30 v NE	23	2	15	6	13	9	69.2%	357	61	5.9	72	23	3.1	285	5 -	30	315	33	22	0	41	- 1	4	0	5 -	5	0 -	0 () - () 2	-	2 0)	3 -	134	44.7
N 7 @ SEA	19	4	13	2	7	2	28.6%	278	42	6.6	33	12	2.8	245	4 -	37	282	26	20	0	31	2	2	0	4 -	4	0 -	0 () - () [-	1 0	7	4 -	142	35.5
N 20 @ CIN	23	7	13	3	15	8	53.3%	300	71	4.2	93	27	3.4	207	1 -	0	207	43	24	2	12	- 1	- 1	0	0 -	2	0 -	0 () - (0	-	0 0)	6 -	267	44.5
N 27 v JAX	20	11	8	- 1	15	8	53.3%	301	65	4.6	183	37	4.9	118	2 -	8	126	26	13	0	21	- 1	2	0	3 -	3	0 -	0 () - (0	-	0 0)	6 -	273	45.5
D 4 @ OAK																																				
D I I v PIT																																	7			
D 18 v CLE																																				
D 24 v MIA																																				
J I @ NYJ																																				
2016 TOTALS	234	75	132	27	142	59	41.5%	3761	695	5.4	1256	305	4.1	2505	33 -	211	2716	357	217	8	236	13	13	0 :	22 -	24	0 - 0	0 !	- 2	18	- P	9 I		48 -	2044	42.6
AVG. PER GAME	21.3	6.8	12.0	2.5				341.9	63.2		114.2	27.7	,	227.7	3.0	19.2	246.9	32.5	19.7	0.7	21.5												4	1.4	185.8	

Date	Game								
SII									
	@ BAL								
	v NYJ								
S 25	v ARI								
O 2	@ NE								
09	@ LA								
O 16	v SF								
O 23	@ MIA								
O 30 v NE									
N 7 @ SEA									
N 20 @ CIN									
N 27	v JAX								
D 4	@ OAK								
DII	v PIT								
D 18	v CLE								
D 24 v MIA									
JΙ	@ NYJ								
2016	TOTALS								
AVG.	PER GAME								

PUNT R	ET.		KO F	RET.
No -	Yds		No -	Yds
2 -	1		2 -	37
0 -	0		4 -	54
1 -	12		3 -	86
4 -	4		2 -	30
2 -	2		4 -	85
1 -	12		4 -	70
5 -	28		3 -	61
2 -	19		4 -	112
2 -	20		3 -	65
2 -	23		3 -	72
3 -	24		3 -	61
24 -	145		35 -	733
	13.2	•		66.6

FUI	ч -	PE	N	В	oss
o -	Lst	No -	Yds		im
-	- 1	6 -	35	3:	2:5
-	- 1	7 -	50	3'	9:12
-	- 1	8 -	50	3-	4:0
-	- 1	9 -	74	2	3:4
-	I	6 -	40	3:	5:3
-	- 1	6 -	52	2-	4:4
-	0	13 -	116	3	7:0
-	0	10 -	116	2'	9:5
-	0	10 -	75	11	9:4:
-	0	4 -	25	2	7:4
-	0	6 -	60	3	3:3
-	6	85 -	693		
		7.7	63.0	31	0:4

2016 GAME-BY-GAME RUSHING

	25 LeSEAN McCOY	5 TYROD TAYLOR	35 MIKE GILLISLEE	31 JONATHAN WILLIAMS
Date Game	Att Yds Avg LG TD	Att Yds Avg LG TD	Att Yds Avg LG TD	Att Yds Avg LG TD
S II @ BAL	16 58 3.6 16 I	5 11 2.2 6 0		INACTIVE
S I5 v NYJ	15 59 3.9 24 0	2 25 12.5 15 0		INACTIVE
S 25 v ARI	17 110 6.5 24 t 2	9 76 8.4 49 I	3 20 6.7 8 0	3 2 0.7 I 0
O 2 @ NE	19 70 3.7 9 0	5 28 5.6 14 0	6 30 5.0 16 0	
O 9 @ LA	18 150 8.3 53 0	5 28 5.6 22 0	2 6 3.0 5 t l	INACTIVE
O 16 v SF O 23 @ MIA	19 140 7.4 38 3 8 11 1.4 4 0	8 68 8.5 21 0 7 35 5.0 10 t 1	6 61 10.2 44 t 1 5 20 4.0 20 0	5 21 4.2 7 0 INACTIVE
O 30 v NE	INACTIVE	5 48 9.6 26 t l	12 85 7.083 28 1	5 12 2.4 8 1
N 7 @ SEA	21 85 4.0 15 0	8 43 5.4 16 1	8 32 4.0 9 t I	
N 20 @ CIN	5 33 6.6 21 1	9 39 4.3 13 0	14 72 5.1 14 0	4 26 6.5 9 0
N 27 v JAX	19 103 5.4 75 t 2	7 38 5.4 II I	INACTIVE	3 12 4.0 6 0
D 4 @ OAK				
D I I v PIT				
D 18 v CLE				
D 24 v MIA J I @ NYJ				
2016 TOTALS	157 819 5.2 75 t 9	70 439 6.3 49 5	56 326 5.8 44 t 4	20 73 3.7 9 1
2010 10 17123	137 017 3.2 73 0 7	70 137 0.3 17 3	30 320 3.0 11 0 1	20 73 3.7 7 1
NFL CAREER	1821 8506 4.7 75 t 56	201 1143 5.7 49 10	109 614 5.6 60 t 7	20 73 3.7 9 1
w/BUFFALO	360 1714 4.8 75 t 12	174 1007 5.8 49 9	103 593 5.8 60 t 7	20 73 3.7 9 1
	I5 BRANDON TATE	6 COLTON SCHMIDT	3 EJ MANUEL	42 JEROME FELTON
Date Game	Att Yds Avg LG TD	Att Yds Avg LG TD	Att Yds Avg LG TD	Att Yds Avg LG TD
S II @ BAL			DID NOT PLAY	NOT WITH TEAM
S I5 v NYJ			2 2 1.0 2 0	
S 25 v ARI O 2 @ NE			DID NOT PLAY DID NOT PLAY	1 2 2.0 2 0
O 2 @ NE O 9 @ LA	<u> </u>		DID NOT PLAT	1 2 2.0 2 0 1 6 6.0 6 1
O 16 v SF			3 11 3.7 8 0	
O 23 @ MIA			DID NOT PLAY	1 0 0.0 0 0
O 30 v NE	1 14 14 14 0	1 16 16.0 16 0		
N 7 @ SEA	INACTIVE		DID NOT PLAY	1 2 2.0 2 0
N 20 @ CIN			DID NOT PLAY	l 2 2.0 2 0
N 27 v JAX			DID NOT PLAY	
D 4 @ OAK				
D II v PIT				
D 18 v CLE D 24 v MIA				
J I @ NYJ				
2016 TOTALS	2 18 9.0 14 0	1 16 16.0 16 0	5 13 2.6 8 0	5 12 2.4 6 1
	2 10 10 11	1 10 100 10	2 10 20	2 12 200 2
NFL CAREER	12 112 9.3 22 0	2 16 8.0 16 0	91 315 3.5 19 4	52 177 3.4 21 1
w/BUFFALO	2 18 9.0 14 0	2 16 8.0 16 0	91 315 3.5 19 4	6 I4 2.3 6 I
	I I PERCY HARVIN	10 ROBERT WOODS	22 REGGIE BUSH	
Date Game	Att Yds Avg LG TD	Att Yds Avg LG TD	Att Yds Avg LG TD	
S II @ BAL	NOT WITH TEAM		3 -4 -1.3 5 0	
S I5 v NYJ S 25 v ARI	NOT WITH TEAM NOT WITH TEAM		 DID NOT PLAY	
O 2 @ NE	NOT WITH TEAM	 	INACTIVE	
O 9 @ LA	NOT WITH TEAM		1 3 3.0 3 0	
O 16 v SF	NOT WITH TEAM	I 6 6.0 6 0	2 6 3.0 5 0	
O 23 @ MIA	NOT WITH TEAM	INACTIVE	l 1.0 t	
O 30 v NE	NOT WITH TEAM		2 -8 -4.0 2 0	
N 7 @ SEA				
N 20 @ CIN	1 11 11.0 11 0			
N 27 v JAX	INACTIVE	INACTIVE		
D 4 @ OAK			<u> </u>	
D II v PIT D I8 v CLE				
D 24 v MIA				
J I @ NYJ				
2016 TOTALS	1 11 11.0 11 0	I 6 6.0 6 0	9 -2 -0.2 5 1	
NFL CAREER	146 927 6.3 51 t 5	4 22 5.5 13 0	1283 5491 4.3 76 t 36	
w/BUFFALO	6 42 7.0 11 0	7 22 3.1 13 0	9 -2 -0.2 5 I	

2016 GAME-BY-GAME PASSING

Date	Game
SII	@ BAL
S 15	v NYJ
S 25	v ARI
O 2	@ NE
09	@ LA
O 16	v SF
O 23	@ MIA
O 30	v NE
N 7	@ SEA
N 20	@ CIN
N 27	v JAX
D 4	@ OAK
DII	v PIT
D 18	v CLE
D 24	v MIA
JΙ	@ NYJ
2016	TOTALS

				5 T	YROD T	AYLOR					
GP	GS	Att	Com	Pct.	Yds	LG	TD	INT	Sck / Y	′ds	Rate
*	*	22	15	68.2	111	33	0	0	2 -	16	79.9
*	*	30	18	60.0	297	84 t	3	- 1	0 -	0	112.8
*	*	25	14	56.0	119	28	0	- 1	4 -	31	51.9
*	*	39	27	69.2	246	23	- 1	0	2 -	2	94.6
*	*	23	12	52.2	124	29	2	0	2 -	12	97.0
*	*	25	16	64.0	179	30 t	2	0	3 -	0	111.9
*	*	28	14	50.0	221	67 t	- 1	0	4 -	21	88.5
*	*	38	19	50.0	183	25	0	0	1 -	7	63.8
*	*	38	27	71.1	289	29	ı	I	5 -	26	90.8
*	*	27	19	70.4	166	34	0	- 1	2 -	7	70.9
*	*	18	12	66.7	166	62	1	0	5 -	15	114.6
- 11	П	313	193	61.7	2101	84 t	П	4	30 -	137	87.8

NFL CAREER	
w/BUFFALO	

39	25	728	454	62.4	5335	84 t	31	12	71 -	382	91.9
25	25	693	435	62.8	5136	84 t	31	10	66 -	349	94.2

Date	Game
SII	@ BAL
S 15	v NYJ
S 25	v ARI
O 2	@ NE
09	@ LA
O 16	v SF
O 23	@ MIA
O 30	v NE
N 7	@ SEA
N 20	@ CIN
N 27	v JAX
D 4	@ OAK
DII	v PIT
D 18	v CLE
D 24	v MIA
JI	@ NYJ
2016	TOTALS

				- 3	B EJ MAN	NUEL					
GP	GS	Att	Com	Pct.	Yds	LG	TD	INT	Sck / Ye	ds	Rate
					D	ID NO	T PLAY	-			
*		1	I	100.0	10	10	0	0	0 -	0	108.3
					D	ID NO	T PLAY	-			
					D	ID NO	T PLAY	-			
					D	ON DIO	T PLAY	-	·		
*		2	0	0.0	0	0	0	0	0 -	0	39.6
					D	ON DI	T PLAY	-			
*		2	- 1	50.0	35	35	0	0	1 -	2	95.8
		DID NOT PLAY									
	DID NOT PLAY										
					D	ON DI	T PLAY	-			
3	0	5	2	40.0	45	35	0	0	Ι-	2	72.9

NFL CAREER
w/RLIFFALO

25	16	526	310	58.9	3416	80 t	19	15	41 -	250	78.4
25	16	526	310	58.9	3416	80 t	19	15	41 -	250	78.4

Date	Game
SII	@ BAL
S 15	v NYJ
S 25	v ARI
O 2	@ NE
09	@ LA
O 16	v SF
O 23	@ MIA
O 30	v NE
N 7	@ SEA
N 20	@ CIN
N 27	v JAX
D 4	@ OAK
DII	v PIT
D 18	v CLE
D 24	v MIA
JΙ	@ NYJ
2016	TOTALS

					7 C	ARDALE	JONES	;				
	GP	GS	Att	Com	Pct.	Yds	LG	TD	INT	Sck / Y	ds	Rate
				INACTIVE								
				INACTIVE								
				INACTIVE								
				INACTIVE								
				INACTIVE								
							- INACT	IVE				
							- INACT	IVE				
				INACTIVE								
				INACTIVE								
							- INACT	IVE				
							- INACT	IVE				
	0	0	0	0		0	0	0	0	0 -	0	

NFL CAREER
w/BUFFALO

29	5	177	96	54.2	1042	42	5	10	17 -	99	57.7
0	0	0	0		0	0	0	0	0 -	0	

31 101	31 JONATHAN WILLIAMS									
	Com		TD							
ı	0	0	0							
- 1	0	0	0							
•										

I	0	0	0
I	0	0	0

2015 GAME-BY-GAME PASSING (cont.)

Game
@ BAL
v NYJ
v ARI
@ NE
@ LA
v SF
@ MIA
v NE
@ SEA
@ CIN
v JAX
@ OAK
v PIT
v CLE
v MIA
@ NYJ
TOTALS

				OPPONI	NTS					
Passer	Att	Comp	Pct.	Yds	LG	TD	INT	Sck /	Yds	Rate
Flacco	33	22	66.7	258	66 t	I	0	4 -	33	100.3
Fitzpatrick	34	24	70.6	374	37	1	0	1 -	4	116.5
Palmer	50	26	52.0	287	25	0	4	5 -	27	36.0
Brissett	27	17	63.0	205	58	0	0	3 -	18	86.2
Keenum	31	21	67.7	271	31	0	2	4 -	28	68. I
Kaepernick	29	13	44.8	187	53 t	- 1	0	3 -	20	77.8
Tannehill	25	15	60.0	204	66 t	- 1	0	1 -	6	99.4
Brady	33	22	66.7	315	53 t	4	0	4 -	22	137.0
Garoppolo	0	0		0	0	0	0	1 -	8	
Wilson	26	20	76.9	282	50	2	0	4 -	37	137.0
Dalton	43	24	55.8	207	21	1	2	1 -	0	57.0
Bortles	26	13	50.0	126	24	2	0	2 -	8	89.6
	357	217	60.8	2716	66 t	13	8	33 -	211	87.2

2016 GAME-BY-GAME RECEIVING

	10 ROBERT WOODS	85 CHARLES CLAY	25 LeSEAN McCOY	88 MARQUISE GOODWIN
Date Game	Rec Yds Avg LG TD	Rec Yds Avg LG TD	Rec Yds Avg LG TD	Rec Yds Avg LG TD
S II @ BAL	4 20 5.0 9 0	2 40 20.0 33 0	4 12 3.0 5 0	INACTIVE
S 15 v NYJ	1 10 10.0 10 0	5 27 5.4 11 0	4 31 7.8 10 0	2 II2 56.0 84 t I
S 25 v ARI	6 51 8.5 24 0		3 6 2.0 3 0	I 6 6.0 6 0
O 2 @ NE	7 89 12.7 23 0	5 47 9.4 15 0	6 38 6.3 I3 I	1 12 12.0 12 0
O 9 @ LA	2 26 13.0 17 0	5 73 14.6 29 0	2 8 4.0 5 0	2 I3 6.5 7 I
O 16 v SF	5 44 8.8 18 1	5 52 10.4 20 0	1 2 2.0 2 0	2 22 11.0 16 0
O 23 @ MIA	INACTIVE	2 29 14.5 18 0		4 93 23.3 67 t I
O 30 v NE	4 50 12.5 20 0	2 6 3.0 4 0	INACTIVE	INACTIVE
N 7 @ SEA	10 162 16.2 29 0	3 9 3.0 6 0	4 35 8.8 15 0	4 43 10.8 15 0
N 20 @ CIN	3 41 13.7 24 0	5 23 4.6 6 0	2 12 6.0 8 0	2 15 7.5 10 0
N 27 v JAX	INACTIVE	2 17 8.5 10 0	2 31 15.5 25 0	2 13 6.5 8 0
D 4 @ OAK				
D II v PIT				
D 18 v CLE				
D 24 v MIA				
J I @ NYJ	42 42 117 22	2/ 222 00 22	20 175 (2 25	20 220 145 04
2016 TOTALS	42 493 11.7 29 1	36 323 9.0 33 0	28 175 6.3 25 I	20 329 16.5 84 t 3
NEL CAREER	194 2221 12.0 57 12	248 2660 10.7 67 17	360 2749 7.6 70 13	40 479 170 94 - (
NFL CAREER w/BUFFALO	194 2331 12.0 57 12 194 2331 12.0 57 12	248 2660 10.7 67 17 87 851 9.8 40 t 3	360 2749 7.6 70 13 60 467 7.8 25 3	40 678 17.0 84 t 6 40 678 17.0 84 t 6
W/BUFFALU	174 2331 12.0 3/ 12	o/ 031 7.8 40 t 3	00 407 7.8 25 3	70 0/0 1/.U 84 t 6
	19 WALTER POWELL	14 SAMMY WATKINS	35 MIKE GILLISLEE	15 BRANDON TATE
Date Game	Att Yds Avg LG TD	Rec Yds Avg LG TD	Rec Yds Avg LG TD	Rec Yds Avg LG TD
S I I @ BAL	INACTIVE	4 43 10.8 19 0	1 -4 -4.0 -4 0	rec rds Avg LG TD
S IS V NYJ	IIVACTIVE	2 20 10.0 11 0	l 18 18.0 18 t l	
S 25 v ARI	3 28 9.3 14 0	INACTIVE		
O 2 @ NE	4 22 5.5 11 0	INJURED RESERVE	1 13 13.0 13 0	
O 9 @ LA		INJURED RESERVE		
O 16 v SF		INJURED RESERVE		
O 23 @ MIA	2 23 11.5 13 0	INJURED RESERVE		2 31 15.5 25 0
O 30 v NE	3 59 19.7 35 0	INJURED RESERVE	3 9 3.0 6 0	2 17 8.5 10 0
N 7 @ SEA	1 9 9.0 9 0	INJURED RESERVE	2 4 2.0 6 0	INACTIVE
N 20 @ CIN	INACTIVE	INJURED RESERVE		2 48 24.0 34 0
N 27 v JAX	1 1 1.0 1 0	3 80 26.7 62 0	INACTIVE	I 8 8.0 8 0
D 4 @ OAK				
D I I v PIT				
D 18 v CLE				
D 24 v MIA				
J I @ NYJ				
2016 TOTALS	14 142 10.1 35 0	9 143 15.9 62 0	8 40 5.0 l8 t l	7 104 14.9 34 0
NFL CAREER	14 142 10.1 35 0	134 2172 16.2 84 15	14 69 4.9 18 t I	64 1005 15.7 65 t 6
w/BUFFALO	14 142 10.1 35 0	134 2172 16.2 84 15	14 69 4.9 18 t I	7 104 14.9 34 0
	84 NICK O'LEARY	22 REGGIE BUSH	17 JUSTIN HUNTER	II GREG SALAS
Date Game	Rec Yds Avg LG TD	Rec Yds Avg LG TD	Rec Yds Avg LG TD	Rec Yds Avg LG TD
S II @ BAL			WITH MIAMI	
S I5 v NYJ			WITH MIAMI	4 89 22.3 7l t l
S 25 v ARI	I 28 28.0 28 0	DID NOT PLAY	WITH MIAMI	INACTIVE
O 2 @ NE	2 20 10.0 17 0	INACTIVE	INACTIVE	INACTIVE
O 9 @ LA			l 4 4.0 4 t l	INJURED RESERVE
O 16 v SF	2 29 14.5 23 0		l 30 30.0 30 t l	INJURED RESERVE
O 23 @ MIA	1 7 7.0 7 0	1 13 13.0 13 0	2 25 12.5 15 0	INJURED RESERVE
O 30 v NE	1 10 10.0 10 0	2 34 17.0 25 0	I 7 7.0 7 0	INJURED RESERVE
N 7 @ SEA		2 22 11.0 14 0	l 5 5.0 5 t l	WAIVED FROM INJ. RES., 11/4
N 20 @ CIN		2 21 10.5 18 0		
N 27 v JAX			l 16 16.0 16 t l	
D 4 @ OAK				
D I I v PIT				
D 18 v CLE				
D 24 v MIA				
J I @ NYJ				
2016 TOTALS	7 94 13.4 28 0	7 90 12.9 25 0	7 87 12.4 30 t 4	4 89 22.3 7l t l
	** * *	***************************************		
NFL CAREER	8 131 16.4 37 0	477 3598 7.5 77 t 18	75 1203 16.0 75 t 12	50 704 I4.I 7I t I
w/BUFFALO	8 131 16.4 37 0	7 90 12.9 25 0	7 87 12.4 30 t 4	7 130 18.6 71 t 1

2016 GAME-BY-GAME RECEIVING (cont.)

Date	Game
SII	@ BAL
S 15	v NYJ
S 25	v ARI
O 2	@ NE
09	@ LA
O 16	v SF
O 23	@ MIA
O 30	v NE
N 7	@ SEA
N 20	@ CIN
N 27	v JAX
D 4	@ OAK
DII	v PIT
D 18	v CLE
D 24	v MIA
JΙ	@ NYJ
2016	TOTALS

42	2 JERON	1E FEI	TON										
Rec	Yds	Avg	LG	TD									
	NOT WITH TEAM												
1	2	2.0	2	0									
2	26	13.0	22	0									
3	28	9.3	22	0									
47	202	0.2	27	۸									

	II PERG	СҮ НА	RVII	4	
Rec	Yds	Avg	LG		TD
-	NOT V	VITH T	EAM		
-	NOT V	VITH T	EAM		
-	NOT V	VITH T	EAM		
-	NOT V	VITH T	EAM		
-	NOT V	VITH T	EAM		
-	NOT V	VITH T	EAM		
-	NOT V	VITH T	EAM		
-	NOT V	VITH T	EAM		
2	6	3.0	5		0
	IN/	ACTIVE			
2	6	3.0	5		0
353	4026	11.4	53	t	22

31 JC	NATH	AN V	/ILLIA	MS										
Rec	Yds	Avg	LG	TD										
	INACTIVE													
	INACTIVE													
INACTIVE														
	IN	ACTIVE												
1	0	0.0	0	0										
1	0	0.0	0	0										

NFL CAREER
w/BUFFALO

Γ	47	392	8.3	27	0
Γ	4	40	10.0	22	0
-					

353	4026	11.4	53 t	22
21	224	10.7	51 t	- 1

2016 GAME-BY-GAME PUNTING

					6 C																
		.			Gross	Net		Punt													
Date	Game		No	Yds	Avg	Avg.	ТВ	Yds	20	LG	Blk	Outc									
SII	@ BAL		7	313	44.7	41.7	I	- 1	3	50	0	50	39	49	46	49	37	43			
		l L										8	ob	ob	fc	tb	ob	-7			
S 15	v NYJ		3	118	39.3	39.3	0	0	I	45	0	33	40	45							
		!										d	ob	fc							
S 25	v ARI		5	178	35.6	33.2	0	12	ı	45	0	45 12	39 fc	26 ob	43 d	25 fc					
O 2	@ NE	1	4	163	40.8	39.8	0	4	0	48	0	43	48	35	37						
	Ü											5	-1	0	0						
09	@ LA		6	276	46.0	45.7	0	2	4	58	0	45	52	58	39	32	50				
												ob	5	ob	-3	d	ob				
O 16	v SF		3	152	50.7	40.0	I	12	- !	54	0	54	49	49							
												12	ob	tb							
O 23	@ MIA		7	316	45.1	41.1	0	28	2	57	0	45	27	47	43	43	57	54			
		l L										0	ob	8	3	d	8	9			
O 30	v NE		3	131	43.7	37.3	0	19	- 1	56	0	33	42	56							
												ob	9	10							
N 7	@ SEA		3	98	32.7	26.0	0	20	I	36	0	35	36	27							
	2	_										22	-2	ob							
N 20	@ CIN		5	192	38.4	33.8	0	23	3	50	0	50	39	33	46	24					
1107	1437	l ⊢		2//	440	40.0		2.4				fc	10 52	d 29	13 36	ob 43	57				
N 27	v JAX		6	264	44.0	40.0	0	24	0	57	0	47 0	10				14				
D 4	@ OAK											0	10	fc	ob	d	14				
DII	v PIT																				
D 18	v CLE																				
D 24	v MIA																				
JI	@ NYJ																				
201	5 TOTALS		52	2201	42.3	38.8	2	145	17	58	0										
NF	L CAREER	1	220	9690	44.0	39.7	П	744	70	67	0	ĺ									
		. –																			
w/l	BUFFALO		220	9690	44.0	39.7	Ш	744	70	67	0										

2016 GAME-BY-GAME KICKING

						2 DAN	CARP	ENTER					4	J. GAY	′		6 C	SCHM	IDT
			PA	T	FC	G													
Date	Game	Pts.	Made	Att	Made	Att	LG	FG Sequence	ко	ΕZ	ТВ		ко	ΕZ	ТВ		ко	ΕZ	ТВ
SII	@ BAL	1	1	- 1	0	1		49wr					2	2	0				
S 15	v NYJ	7	4	4	1	I	39	39G	6	- 1	1		II	NACTIV	E				
S 25	v ARI	9	3	4	2	2	45	19G, 45G					7	6	5		- 1	0	0
O 2	@ NE	10	1	- 1	3	4	44	34G, 43G, 47lu, 44G	5	5	3		REL	EASED,	9/27				
09	@ LA	6	3	4	- 1	1	23	23G	5	4	1								
O 16	v SF	9	6	6	- 1	1	40	40G	8	5	4								
O 23	@ MIA	5	2	2	- 1	1	29	29G	5	2	1								
O 30	v NE	5	2	2	- 1	2	23	23G, 49ru	5	2	1								
N 7	@ SEA	5	2	2	- 1	2	31	31G, 54wr	5	3	2								
N 20	@ CIN	10	1	- 1	3	3	54	26G, 54G, 20G	5	3	2		SIG	NED II	/26				
N 27	v JAX	2	2	3	0	0							5	3	2				
D 4	@ OAK																		
DII	v PIT																		
D 18	v CLE																		
D 24	v MIA																		
JΙ	@ NYJ																		
201	6 TOTALS	69	27	30	14	18	54		44	25	15		14	- 11	7		I	0	0
				90.0%		77.8%													
								1											
NF	L CAREER	971	278	289	231	274	60		488		146		172		99		3		0
				96.2%		84.3%													
14//	DUELALO	424	124	124	104	110		1	121		40	ĺ	170			1			
VV/	BUFFALO	436	124	134	104	119	55		131		49		172		99	j			
				92.5%		87.4%													

		Ī		OPPONENTS										
			PATFG			i								
Date	Game		Pts.	Made	Att	Made	e Att LG		FG Sequence	Kicker	ко	ΕZ	ТВ	
SII	@ BAL	l [7	I	1	2	2	50	50G, 37G	Tucker	4	3	3	
S 15	v NYJ		13	4	4	3	3	36	28G, 29G, 36G	Folk	8	5	3	
S 25	v ARI		4	I	2	1	1	60	60G	Catanzaro	4	2	- 1	
O 2	@ NE		0	0	0	0	0		48wr	Gostkowski	I	- 1	- 1	
09	@ LA	l [13	I	I	4	4	54	37G, 32G, 54G, 22G	Zuerlein	6	5	2	
O 16	v SF		10	I	1	3	3	3 48	48	33G, 48G, 47G	Dawson			
										Pinion	5	5	5	
O 23	@ MIA		8	2	2	2	2	36	36G, 33G	Franks	6	4	3	
O 30	v NE		11	5	5	2	2	51	51G, 32G	Gostkowski	7	5	4	
N 7	@ SEA	lΓ	7	4	4	ı	I	49	49G	Hauschka	6	6	5	
N 20	@ CIN		0	0	2	0	0			Nugent	3	3	- 1	
N 27	v JAX		4	4	4	0	0			Myers	4	4	3	
D 4	@ OAK													
DII	v PIT													
D 18	v CLE													
D 24	v MIA													
JΙ	@ NYJ													
201	6 TOTALS	lī	77	23	26	18	18	60			54	43	31	
		_			88.5%		100.0%		•					

2016 GAME-BY-GAME PUNT RETURNS

Date	Game
SII	@ BAL
S 15	v NYJ
S 25	v ARI
O 2	@ NE
09	@ LA
O 16	v SF
O 23	@ MIA
O 30	v NE
N 7	@ SEA
N 20	@ CIN
N 27	v JAX
D 4	@ OAK
DII	v PIT
D 18	v CLE
D 24	v MIA
JΙ	@ NYJ
2016	TOTALS

	15 BRA	NDON	TAT I	E	
No	Yds	Avg	LG	FC	TD
I	21	21.0	21	0	0
1	8	8.0	8	1	0
2	39	19.5	31	0	0
3	18	6.0	18	2	0
2	-2	-1.0	0	0	0
2	16	8.0	13	I	0
1	30	30.0	30	2	0
I	2	2.0	2	1	0
		NACTI	√E		
3	33	11.0	20	2	0
2	43	21.5	43	I	0
18	208	11.6	43	10	0

22 REGGIE BUSH								
No	Yds	Avg	LG	FC	TD			
				ı				
	DID	NOT	PLAY					
	11	VACTI'	VE					
2	13	6.5	13	I	0			
2	13	6.5	13	2	0			

19 WALTER POWELL									
No	Yds	Avg	LG	FC TD					
	1	NACTI	VE						
				I					
	II	NACTI	VE						
0	0		0	1 0					

NFL CAREER	
w/BUFFALO	

172	1623	9.4	56 t	79	ı
18	208	11.6	43	10	0

102	794	7.8	71 t	19	4
2	13	6.5	13	2	0

13	64	4.9	16	4	0
I	16	16.0	16	2	0

2016 GAME-BY-GAME KICKOFF RETURNS

Date	Game
SII	@ BAL
S 15	v NYJ
S 25	v ARI
O 2	@ NE
	@ LA
O 16	v SF
O 23	@ MIA
O 30	v NE
N 7	@ SEA
N 20	@ CIN
N 27	v JAX
D 4	@ OAK
DII	v PIT
D 18	v CLE
D 24	v MIA
JΙ	@ NYJ
2016	TOTALS

NFL CAREER

w/BUFFALO

15 BRANDON TATE								
No	Yds	Avg	LG	TD				
5	125	25.0	45	0				
- 1	20	20.0	20	0				
4	90	22.5	27	0				
2	41	20.5	25	0				
	IN/	ACTIVE						
2	66	33.0	33	0				
- 1	25	25.0	25	0				
15	367	24.5	45	0				
205	5047	24.6	103	t 2				
15	367	24.5	45	0				

	22 REGGIE BUSH					4	2 JEROI	ME FEL	TON	
No	Yds	Avg	LG	TD		No	Yds	Avg	LG	
	DID N	NOT PLA	ΑΥ			2	18	9.0	11	
	IN/	ACTIVE								
- 1	22	22.0	22	0						
3	68	22.7	35	0						
- 1	13	13.0	13	0						
5	103	20.6	35	0		2	18	9.0	П	
		-								
6	135	22.5	35	0		12	156	13.0	37	
5	103	20.6	35	0		3	23	7.7	П	
				-						

42	JERON	1E FEL	TON	
No	Yds	Avg	LG	TD
2	18	9.0	П	0
2				
2	18	9.0	Ш	0
12	156	13.0	37	0

	34 NICI	(O'LE	ARY	
No	Yds	Avg	LG	TD
1	13	13.0	13	0
ı	13	13.0	13	0
- 1	13	130	13	Λ

2016 GAME-BY-GAME DEFENSIVE STATS (DEFENSIVE BACKS)

Shaded rows indicates games started 20 COREY GRAHAM 21 NICKELL ROBEY-COLEMAN 23 AARON WILLIAMS Date Game TT UT AT Sacks Yds Int Yds TD FF FR UT AT Sacks Yds Int Yds TD FF FR AT Sacks Yds Int Yds TD FF FR SII @ BAL S 15 v NYI 5 S 25 v ARI 1.0 9.0 0 0 0 0 O 2 @ NE Ω 9 @ LA ٥ 44 I O 16 v SF -1 O 23 @ MIA O 30 v NE - 1 --- INACTIVE --N 7 @ SEA - 1 --- INJURED RESERVE ------ INIURED RESERVE ---N 20 @ CIN 2 N 27 v JAX --- INJURED RESERVE ---D 4 @ OAK DΙ v PIT D 18 v CLE D 24 v MIA @ NYI 2016 TOTALS 13 1.0 9.0 20 0.0 0.0 (LG: 0) (LG: 41t) 474 362 112 1 2 4 63 2 I 3 255 184 95 NFL CAREER 3.0 10.0 15 200 145 119 26 5.0 25.0 71 0.0 0.0 0 2 (LG: 45) (LG: 41t) (LG: 34) w/BUFFALO 255 247 185 62 2.0 100 135 145 5.0 25.0 63 0.0 0.0 95 (LG: 45) (LG: 41t) (LG: 34) 24 STEPHON GILMORE 26 ROBERT BLANTON 27 DUKE WILLIAMS AT Sacks Yds Int Yds TD FF FR AT Sacks Yds Int Yds TD FF FR Date Game UT TT UT TT UT AT Sacks Yds Int Yds TD FF FR 5 11 @ BAL 0 0 S 15 v NYJ 0 0 S 25 V ARI 2 48 0 3 O 2 @ NE 0 C 9 @ LA 2 ٥ ٥ O 16 v SF 0 0 0 0 O 23 @ MIA 0 0 10 O 30 v NE 0 0 N 7 @ SEA 4 -1 0 N 20 @ CIN 2 56 0 0 --- RELEASED, 11/15 ---- INJURED RESERVE ---N 27 v JAX D 4 @ OAK D I I v PIT D 18 v CLE D 24 v MIA @ NYJ 2016 TOTALS 37 32 5 0.0 0.0 4 104 0 0 0 26 18 8 0.0 0.0 0 0 0 0 0 0 0.0 0.0 0 0 0 0 (LG: 49) NFL CAREER 215 188 27 0.0 0.0 13 221 0 4 0 214 145 69 0.0 0.0 0 0 I 126 94 32 10 2.0 68 0 2 (LG: 49) (LG: I) (LG: 34) w/BUFFALO 215 188 27 0 4 0 0.0 0 0 0 32 1.0 0 2 0.0 0.0 13 221 26 18 8 0.0 0 0 126 94 2.0 68 (LG: 49) (LG: 34)

	ſ				27 JAM	ES IHE	DIGBO)						28 RON	ALD D	ARBY								29 KEVC	N SE	YMOUR	t			٦
Date Game	1	TT	UT	AT	Sacks	Yds	Int	Yds	TD	F FR	TT	UT	ΑT	Sacks	Yds	Int	Yds	TD	FF	FR	TT	UT	ΑT	Sacks	Yds	Int	Yds	TD	FF F	·R
S I I @ BAL	1 [NOT	WITH	TEAM	-			7	7	0											IN	ACTIV	E				٦
S I5 v NYJ					NOT	WITH	TEAM				6	5	- 1								1	- 1	0							
S 25 v ARI					NOT	WITH	TEAM							IN	ACTIV	E					2	2	0							
O 2 @ NE] [NOT	WITH	TEAM	-			3	2	- 1								- 1	- 1	0							
O 9 @ LA					NOT	WITH	TEAM	-			6	6	0								0	0	0							
O 16 v SF					NOT	WITH	TEAM	-			3	3	0								0	0	0							
O 23 @ MIA					NOT	WITH	TEAM	-			8	8	0								0	0	0							
O 30 v NE] [NOT	WITH	TEAM				3	3	0								0	0	0							
N 7 @ SEA					NOT	WITH	TEAM	-			2	1	- 1								1	- 1	0							
N 20 @ CIN		- 1	- 1	0							4	2	2								2	2	0							
N 27 v JAX		3	2	- 1							4	4	0								0	0	0							
D 4 @ OAK	J I																													
D I I v PIT																														
D 18 v CLE																														
D 24 v MIA																														
J I @ NYJ] [
2016 TOTALS] [4	3	I	0.0	0.0	0	0	0	0 0	46	41	5	0.0	0.0	0	0	0	0	0	7	7	0	0.0	0.0	0	0	0	0	0
																														_
NFL CAREER	J [336	238	98	9.0	58.0	8	140	0	9 2	114	102	12	0.0	0.0	2	48	0	0	0	7	7	0	0.0	0.0	0	0	0	0	0
	_ :							(LG: 70)						,			LG: 27)						•						
w/BUFFALO] [4	3	T	0.0	0.0	0	0	0	0 0	114	102	12	0.0	0.0	2	48	0	0	0	7	7	0	0.0	0.0	0	0	0	0	0
																_	LG: 27)		_				-						Ī

2016 GAME-BY-GAME DEFENSIVE STATS (DEF. BACKS cont.)

					30 CO	REY W	/HITE						3	3 COLT	AND	RSON	I							36 JONA	THAN	MEEK	S			
Date	Game	TT	UT	AT	Sacks	Yds	Int	Yds	TD	FF FR	TT	UT	ΑT	Sacks	Yds	Int	Yds	TD	FF	FR	TT	UT	ΑT	Sacks	Yds	Int	Yds	TD	FF	FR
SII	@ BAL	0	0	0										IN	ACTIVE						2	0	2							
S 15	v NYJ	0	0	0										IN.	ACTIVE						0	0	0							
S 25	v ARI	9	8	- 1			- 1	0	0					IN.	ACTIVE						1	0	- 1							
O 2	@ NE	0	0	0							0	0	0								0	0	0							
O 9	@ LA				IN	ACTIV	E				0	0	0								0	0	0							
O 16	v SF	0	0	0									-	INJURE	D RESE	RVE					0	0	0							
O 23	@ MIA	- 1	- 1	0									-	INJURE	D RESE	RVE					0	0	0							
O 30	v NE	0	0	0									-	INJURE	D RESE	RVE					- 1	- 1	0							
N 7	@ SEA	3	2	- 1									-	INJURE	D RESE	RVE					0	0	0							
N 20	@ CIN	0	0	0									-	INJURE	D RESE	RVE					0	0	0							
N 27	v JAX	2	2	0									-	INJURE	D RESE	RVE					1	- 1	0							
D 4	@ OAK																													
DII	v PIT																													
D 18	v CLE																													
D 24	v MIA																													
JΙ	@ NYJ																													
2016	TOTALS	15	13	2	0.0	0.0	- !	0	0	0 0	0	0	0	0.0	0.0	0	0	0	0	0	5	2	3	0.0	0.0	0	0	0	0	0
								(LG: 0)																						
NFI	CAREER	138	115	23	1.0	6.0	5	45	0	1 2	48	38	10	0.0	0.0	- 1	4	0	0	0	5	2	3	0.0	0.0	0	0	0	0	0
								(LG: 43))							(LG: 4)													
w/	BUFFALO	15	13	2	0.0	0.0	!	0	0	0 0	0	0	0	0.0	0.0	0	0	0	0	0	5	2	3	0.0	0.0	0	0	0	0	0
								(LG: 0)																						

					38 SERG	GIO BI	ROWN					ſ			39	MARCL	JS RO	BERSO	N			
Date	Game	TT	UT	ΑT	Sacks	Yds	Int	Yds	TD	FF	FR		TT	UT	ΑT	Sacks	Yds	Int	Yds	TD	FF	FR
SII	@ BAL				NOT \	WITH 1	TEAM					ſ			-	PRACT	ICE SQ	UAD				
S 15	v NYJ				NOT \	WITH 1	TEAM								-	PRACT	ICE SQ	DAU				
S 25	v ARI				NOT \	WITH 1	TEAM								-	PRACT	ICE SQ	UAD				
O 2	@ NE				NOT \	WITH 1	TEAM								-	PRACT	ICE SQ	DAU				
O 9	@ LA				NOT \	WITH 1	TEAM					ſ				PRACT	ICE SQ	DAU				
O 16	v SF				NOT \	WITH 1	TEAM								-	PRACT	ICE SQ	DAU				
O 23	@ MIA				NOT \	WITH 1	TEAM								-	PRACT	ICE SQ	DAU				
O 30	v NE				NOT \	WITH 1	TEAM						0	0	0							
N 7	@ SEA	0	0	0								ſ				PRACT	ICE SQ	DAU				
N 20	@ CIN	0	0	0												IN	ACTIV	E				
N 27	v JAX	0	0	0									0	0	0							
D 4	@ OAK																					
DII	v PIT											ſ										
D 18	v CLE																					
D 24	v MIA																					
JΙ	@ NYJ											ı										
201	S TOTALS	0	0	0	0.0	0.0	0	0	0	0	0		0	0	0	0.0	0.0	0	0	0	0	0
NFI	CAREER	106	81	25	2.5	17.0	1	2	0	0	I	Į	37	32	5	0.0	0.0	I	18	0	I	0
					,		(LG: 2)								,		(LG: 18)		
w/	BUFFALO	0	0	0	0.0	0.0	0	0	0	0	0		0	0	0	0.0	0.0	0	0	0	0	0

2016 GAME-BY-GAME DEFENSIVE STATS (LINEBACKERS)

			4	9 BRYS	ON AL	BRIGH	Т						50 RAM	он но	JMBER				\neg					SI BRAN	IDON	SPIKE	s		
Date Game	TT	UT					Yds T	D FF	FR	TT	UT		Sacks			Yds	TD	FF	FR	т	τυ	т						TD	FF FR
S II @ BAL				IN	NACTIVI	E				0	0	0									0	0	0						
S 15 v NYJ				RELE	EASED, 9	9/15				0	0	0												IN	IACTIV	E			
S 25 v ARI				PRAC	TICE SQ	UAD	-			0	0	0									I	0	- 1						
O 2 @ NE				PRAC						0	0	0										0	0						
O 9 @ LA				PRAC						0	0	0										0	0						
O 16 v SF				PRAC						2		0									I	0	- 1						
O 23 @ MIA				PRAC						0	0	0										1	0						
O 30 v NE				PRAC						0	0	0							_			2	- 1						
N 7 @ SEA				PRAC						0	0	0									0	0	0			_		ļ	
N 20 @ CIN				PRAC						0	0	0													IACTIV				
N 27 v JAX			i	PRAC	TICE SQ	UAD	-	1		0	0	0											1	IN	IACTIV	E		1	
D 4 @ OAK										-									_										
D II v PIT																													
D 18 v CLE D 24 v MIA																													
JI @NYJ																													
2016 TOTALS	0	0	0	0.0	0.0	0	0	0 0	0	2	2	0	0.0	0.0	0	0	0	0	0	-	5 3		3	0.0	0.0	0	0	0	0 0
2010 1017425			U	0.0	0.0			0 0	Ů				0.0	0.0			·	·		<u> </u>			,	0.0	0.0			•	0 0
NFL CAREER	0	0	0	0.0	0.0	0	0	0 0	0	143	93	50	3.5	22.5	0	0	0	0	0	344	209)	135	2.0	3.0	2	8	0	6 I
																											(LG: 5)		
w/BUFFALO	0	0	0	0.0	0.0	0	0	0 0	0	2	2	0	0.0	0.0	0	0	0	0	0	60	36	5	24	1.0	1.0	0	0	0	1 0
			5	52 PRES	TON B	ROWI	N						53 ZAC	H BR									5	6 LEREN	NTEE I	McCRA	λΥ		
Date Game	тт	UT	AT				N Yds T	D FF	FR	тт		AT	53 ZAC Sacks			Yds	TD	FF	FR	т		_						TD	FF FR
S II @ BAL	8	6	AT					D FF	FR I	8	4	4				Yds	TD	FF	FR		2	I	AT I					TD	FF FR
S II @ BAL S I5 v NYJ	8 16	6 7	AT					D FF	FR I	8 14	4 8	4 6				Yds	TD	FF	FR		2 0	0	ΑΤ Ι 0					TD	FF FR
S II @ BAL S I5 v NYJ S 25 v ARI	8 16 4	6 7 3	2 9 1					D FF	FR	8 14 12	4 8 10	4 6 2	Sacks	Yds		Yds	TD		FR		2 0 0	I 0 0	1 0 0					TD	FF FR
S I I @ BAL S I 5 v NYJ S 25 v ARI O 2 @ NE	8 16 4 8	6 7 3 4	2 9 1 4					D FF	FR	8 14 12 17	4 8 10 12	4 6 2 5				Yds	TD	FF 2	FR		2 0 0	0	1 0 0 0					TD	
S II @ BAL S I5 v NYJ S 25 v ARI O 2 @ NE O 9 @ LA	8 16 4 8	6 7 3 4 5	2 9 1 4					TD FF	FR	8 14 12 17	4 8 10 12 6	4 6 2 5	Sacks	Y ds		Yds	TD		FR		2 0 0 0 0	I 0 0 0	1 0 0					TD	FF FR
S II @ BAL S I5 v NYJ S 25 v ARI O 2 @ NE O 9 @ LA O I6 v SF	8 16 4 8 8	6 7 3 4 5 5	2 9 1 4					TD FF	FR	8 14 12 17 9 8	4 8 10 12 6 5	4 6 2 5	Sacks	Yds		Yds	TD		FR		2 0 0 0 1 1	I 0 0 0 0	0 0 0 0					TD	
S II @ BAL S I5 v NYJ S 25 v ARI O 2 @ NE O 9 @ LA O 16 v SF O 23 @ MIA	8 16 4 8 8 8 5	6 7 3 4 5 5 4	2 9 1 4	Sacks	Yds			D FF	FR	8 14 12 17 9 8 8	4 8 10 12 6 5 7	4 6 2 5 3 3	1.0	4.0		Yds	TD		FR		2 0 0 0 1 1 2	I 0 0 0	0 0 0 1 1					TD	
S II @ BAL S I5 v NYJ S 25 v ARI O 2 @ NE O 9 @ LA O 16 v SF O 23 @ MIA O 30 v NE	8 16 4 8 8 8 5 7	6 7 3 4 5 5	2 9 1 4 3 3 1					D FF	FR	8 14 12 17 9 8 8	4 8 10 12 6 5 7	4 6 2 5 3 3 1 4	Sacks	Y ds		Yds	TD		FR		2 0 0 0 1 1 2 4	I 0 0 0 I 0 I	0 0 0 1 1 1 3					TD	
S II @ BAL S I5 v NYJ S 25 v ARI O 2 @ NE O 9 @ LA O I6 v SF O 23 @ MIA O 30 v NE N 7 @ SEA	8 16 4 8 8 8 5 7	6 7 3 4 5 5 4 6	2 9 1 4	Sacks	Yds			TD FF	FR	8 14 12 17 9 8 8 11	4 8 10 12 6 5 7 7	4 6 2 5 3 3	1.0	4.0		Yds	TD		FR		2 0 0 0 1 1 1 2 4	I 0 0 0 I 0 I I	0 0 0 0 1 1 3					TD	
S 11 @ BAL S 15 v NYJ S 25 v ARI O 2 @ NE O 9 @ LA O 16 v SF O 23 @ MIA O 30 v NE N 7 @ SEA N 20 @ CIN	8 16 4 8 8 8 5 7	6 7 3 4 5 5 4 6	2 9 1 4 3 3 1 1	Sacks	Yds			TD FF	FR I	8 14 12 17 9 8 8 11	4 8 10 12 6 5 7 7 0 8	4 6 2 5 3 3 1 4 2 4	1.0	4.0		Yds	TD		FR		2 0 0 0 1 1 2 4 0	0 0 0 1 0 1 1 0	0 0 0 0 1 1 3 0					TD	
S 11 @ BAL S 15 v NYJ S 25 v ARI O 2 @ NE O 9 @ LA O 16 v SF O 23 @ MIA O 30 v NE N 7 @ SEA N 20 @ CIN N 27 v JAX	8 16 4 8 8 8 5 7	6 7 3 4 5 5 4 6	2 9 1 4 3 3 1	Sacks	Yds			TD FF	FR	8 14 12 17 9 8 8 11	4 8 10 12 6 5 7 7	4 6 2 5 3 3 1 4	1.0	4.0		Yds	TD		FR		2 0 0 0 1 1 2 4 0	I 0 0 0 I 0 I I	0 0 0 0 1 1 3					TD	
S 11 @ BAL S 15 v NYJ S 25 v ARI O 2 @ NE O 9 @ LA O 16 v SF O 23 @ MIA O 30 v NE N 7 @ SEA N 20 @ CIN N 27 v JAX D 4 @ OAK	8 16 4 8 8 8 5 7	6 7 3 4 5 5 4 6	2 9 1 4 3 3 1 1	Sacks	Yds			TD FF	FR I	8 14 12 17 9 8 8 11	4 8 10 12 6 5 7 7 0 8	4 6 2 5 3 3 1 4 2 4	1.0	4.0		Yds	TD		FR		2 0 0 0 1 1 2 4 0	0 0 0 1 0 1 1 0	0 0 0 0 1 1 3 0					TD	
S II @ BAL S I5 v NYJ S 25 v ARI O 2 @ NE O 9 @ LA O 16 v SF O 23 @ MIA O 30 v NE N 7 @ SEA N 20 @ CIN N 27 v JAX D 4 @ OAK D II v PIT	8 16 4 8 8 8 5 7	6 7 3 4 5 5 4 6	2 9 1 4 3 3 1 1	Sacks	Yds			TD FF	FR	8 14 12 17 9 8 8 11	4 8 10 12 6 5 7 7 0 8	4 6 2 5 3 3 1 4 2 4	1.0	4.0		Yds	TD		FR		2 0 0 0 1 1 2 4 0	0 0 0 1 0 1 1 0	0 0 0 0 1 1 3 0					TD	
S II @ BAL S I5 v NYJ S 25 v ARI O 2 @ NE O 9 @ LA O 16 v SF O 23 @ MIA O 30 v NE N 7 @ SEA N 20 @ CIN N 27 v JAX D 4 @ OAK D II v PIT D 18 v CLE	8 16 4 8 8 8 5 7	6 7 3 4 5 5 4 6	2 9 1 4 3 3 1 1	Sacks	Yds			D FF	FR	8 14 12 17 9 8 8 11	4 8 10 12 6 5 7 7 0 8	4 6 2 5 3 3 1 4 2 4	1.0	4.0		Yds	TD		FR		2 0 0 0 1 1 2 4 0	0 0 0 1 0 1 1 0	0 0 0 0 1 1 3 0					TD	
S II @ BAL S 15 v NYJ S 25 v ARI O 2 @ NE O 9 @ LA O 16 v SF O 23 @ MIA O 30 v NE N 7 @ SEA N 20 @ CIN N 27 v JAX D 4 @ OAK D II v PIT D 18 v CLE D 24 v MIA	8 16 4 8 8 8 5 7	6 7 3 4 5 5 4 6	2 9 1 4 3 3 1 1	Sacks	Yds			D FF	FR	8 14 12 17 9 8 8 11	4 8 10 12 6 5 7 7 0 8	4 6 2 5 3 3 1 4 2 4	1.0	4.0		Yds	TD		FR		2 0 0 0 1 1 2 4 0	0 0 0 1 0 1 1 0	0 0 0 0 1 1 3 0					TD	
S II @ BAL S 15 v NYJ S 25 v ARI O 2 @ NE O 9 @ LA O 16 v SF O 23 @ MIA O 30 v NE N 7 @ SEA N 20 @ CIN N 27 v JAX D 4 @ OAK D II v PIT D 18 v CLE D 24 v MIA	8 16 4 8 8 8 5 7	6 7 3 4 5 5 4 6	2 9 1 4 3 3 1 1	Sacks	Yds		Yds T	D FF	FR	8 14 12 17 9 8 8 11	4 8 10 12 6 5 7 7 0 8	4 6 2 5 3 3 1 4 2 4	1.0	4.0		Yds	TD		FR 0		2 0 0 0 1 1 2 4 0 0 0	I 0 0 0 I 0 1 I 0 0 0	0 0 0 0 1 1 3 0					TD	
S II @ BAL S I5 v NYJ S 25 v ARI O 2 @ NE O 9 @ LA O 16 v SF O 23 @ MIA O 30 v NE N 7 @ SEA N 20 @ CIN N 27 v JAX D 4 @ OAK D II v PIT D I8 v CLE D 24 v MIA J I @ NYJ 2016 TOTALS	8 16 4 8 8 8 5 5 7 6 6 4 12	6 6 7 3 4 4 5 5 5 4 6 6 I 3 3 5 5	AT 2 9 9 1 4 4 3 3 3 1 1 1 5 5 1 7 7 3 7 3 7 3 7	1.0	Yds 5.0	0	Yds T	0 1	1	8 14 12 17 9 8 8 11 2 12 6	4 8 10 12 6 5 7 7 0 8 3	4 6 6 2 5 3 3 3 1 4 4 2 4 3 3 3 3 7	1.0 1.0 1.0	4.0 1.0 8.0	Int 0	0	0	2	0	10	2 0 0 0 0 1 1 1 1 2 2 4 4 0 0 0 0	1 0 0 0 0 1 0 1 1 0 0 0 0	0 0 0 0 1 1 3 0 0 0	0.0	Yds	0	Yds	0	1 0
S II @ BAL S I5 v NYJ S 25 v ARI O 2 @ NE O 9 @ LA O 16 v SF O 23 @ MIA O 30 v NE N 7 @ SEA N 20 @ CIN N 27 v JAX D 4 @ OAK D II v PIT D IB v CLE D 24 v MIA J I @ NYJ	8 16 4 8 8 8 8 5 7 6 4	6 7 3 4 5 5 4 6 1 3 5	AT 2 9 1 4 3 3 1 1 7	I.0	Yds 5.0	0	Yds T	1	1	8 14 12 17 9 8 8 8 11 2 12 6	4 8 10 12 6 5 7 7 0 8 3	4 6 6 2 5 5 3 3 3 3 1 4 4 2 2 4 3 3	1.0 1.0	4.0 1.0 8.0	Int			2			2 0 0 0 0 1 1 1 1 2 2 4 4 0 0 0 0	1 0 0 0 0 1 0 1 1 0 0 0 0	0 0 0 1 1 3 0 0	Sacks	Yds	Int	Yds		1

				57	LOREN	ZO ALE	XAND	DER				1				90 SHA	Q LAV	vson				\Box
Date	Game	TT	UT	ΑT	Sacks	Yds	Int	Yds	TD	FF	FR		TT	UT	AT	Sacks	Yds	Int	Yds	TD	FF	FR
SII	@ BAL	3	- 1	2	0.5	4.5									PHYSIC	CALLY U	NABLE	TO PER	FORM			
S 15	v NYJ	4	4	0	1.0	4.0				- 1					PHYSIC	CALLY U	NABLE	TO PER	FORM			
S 25	v ARI	6	4	2	1.5	4.5				- 1					PHYSIC	CALLY U	NABLE	TO PER	FORM			
O 2	@ NE	4	3	- 1	1.0	0.0									PHYSIC	CALLY U	NABLE	TO PER	FORM			
09	@ LA	6	6	0	3.0	19.0									PHYSIC	CALLY U	NABLE	TO PER	FORM			
O 16	v SF	2	2	0	1.0	12.0				- 1					PHYSIC	CALLY U	NABLE	TO PER	FORM			
O 23	@ MIA	4	4	0	1.0	6.0							- 1	- 1	0							
O 30	v NE	- 1	- 1	0									3	- 1	2	1.0	5.0					
N 7	@ SEA	3	- 1	2	1.0	6.0							- 1	- 1	0	1.0	12.0					
N 20	@ CIN	5	2	3									- 1	- 1	0							
N 27	v JAX	2	2	0									0	0	0							
D 4	@ OAK																					
DII	v PIT																					
D 18	v CLE																					
D 24	v MIA																					
J I	@ NYJ																					
2016	TOTALS	40	30	10	10.0	56.0	0	0	0	3	0		6	4	2	2.0	17.0	0	0	0	0	0
NFL	CAREER	166	Ш	55	19.0	118.0	0	0	0	5	2		6	4	2	2.0	17.0	0	0	0	0	0
w/	BUFFALO	40	30	10	10.0	56.0	0	0	0	3	0		6	4	2	2.0	17.0	0	0	0	0	0
									•			•			•							

2016 GAME-BY-GAME DEFENSIVE STATS (DEFENSIVE LINE)

				55 JER	RY HU	GHES							9	I LEGE	R DOL	JZABLE	=						92 A	DOLPH	JS WA	SHING	TON		
Date Game	TT	UT	ΑT	Sacks	Yds	Int	Yds	TD	FF FR		TT	UT	ΑT		Yds	Int	Yds	TD	FF	FR	TT	UT	ΑT	Sacks	Yds	Int	Yds	TD	FF FR
S II @ BAL	6	5	- 1	2.0	18.0						2	- 1	- 1	1.5	10.5						0	0	0						
S I5 v NYJ	5	3	2								4	- 1	3								3	- 1	2						
S 25 v ARI	2	2	0	1.0	6.0						1	- 1	0								3	- 1	2						
O 2 @ NE	3	2	- 1	1.0	14.0						2	0	2								0	0	0						
O 9 @ LA	4	2	2						1	╵	- 1		0								3	3	0	1.0	9.0				
O 16 v SF	4	3	- 1								4	3	- 1								- 1	- 1	0	1.0	7.0				
O 23 @ MIA	2	- 1	- 1							╵	4	3	- 1								0	0	0						
O 30 v NE	0	0	0								2	0	2								3	3	0						
N 7 @ SEA	3	3	0	1.0	10.0						0	0	0								0	0	0						
N 20 @ CIN	- 1	- 1	0								ı	1	0								2	0	2	0.5	0.0				
N 27 v JAX	5	2	3								7	3	4								2	0	2						
D 4 @ OAK																													
D I I v PIT																													
D 18 v CLE																													
D 24 v MIA																													
J I @ NYJ																				_									
2016 TOTALS	35	24	Ш	5.0	48.0	0	0	0	1 0		28	14	14	1.5	10.5	0	0	0	0	0	17	9	8	2.5	16.0	0	0	0	0 0
NFL CAREER	232	160	72	35.0	263.5	0	0	0	8 2		144	81	63	6.5	43.0	0	0	0	0	I	17	9	8	2.5	16.0	0	0	0	0 0
w/BUFFALO	183	127	56	30.0	240.5	0	0	0	8 2	1 🗆	28	14	14	1.5	10.5	0	0	0	0	0	17	9	8	2.5	16.0	0	0	0	0 0
	<u> </u>																												
D					EL WO									95 KYL			. .							97 COR					
Date Game	TT	UT	2	Sacks	Yds	Int	Yds	טו	FF FR		TT 4		AI	Sacks	Yds	Int	Y ds	ID	FF	FK	TT 3	UI	A 1	Sacks	Yds	Int	Yas	טו	FF FR
S II @ BAL		-	- 2									3									3	- !	2						
S I5 v NYJ	!	0									5	4	1		7.5						1	- !	0						
S 25 v ARI O 2 @ NE	1	0	1								4	2	2	1.5	7.5						2	0	1						
O 2 @ NE O 9 @ LA	2	2	0					_			3	3	3								2	1	0						
O 16 v SF	1	1	0								3	2	- :								i i	i	0						
O 23 @ MIA	0	0	0								4	4	0									0							
O 30 v NE	0	U	U		I NACTIV	_		- 1			2	2	0	1.0	7.0						0	0	0						
N 7 @ SEA	-	0	- 1		WAC IIV						4	3	J	1.0	9.0						⊢ •	J	U	IN	IACTIV	F			
N 20 @ CIN	2	ı	- 1								4	3		1.0	7.0										IACTIV				
N 27 v JAX	0	0	0								9	4	5												IACTIV				
D 4 @ OAK	U	U	U								7	4	3											II	MCIIV	C		1	
D I I V PIT										╽┝								-		+								\dashv	
D I8 V CLE																													
D 24 v MIA																													
J I @ NYJ																													
2016 TOTALS	10	4	6	0.0	0.0	0	0	0	0 0		46	30	16	3.5	23.5	0	0	0	0	0	П	5	6	0.0	0.0	0	0	0	0 0
20.0.0.7420		•	ŭ	0.0	0.0		•	٠,	- 0					5.5	20.0	•		ŭ	<u> </u>	Ĺ	<u> </u>	,		0.0	5.0	•	·	·	, ,

NFL CAREER	25	15	10	2.5	18.5	0	0	0	1	0	606	371	235	39.0	245.0	1	2	0	3	4	84	43	41	2.5	13.0	0	0	0	_	0
· · · · · · · · · · · · · · · · · · ·																(LG: 2)													
w/BUFFALO	10	4	6	0.0	0.0	0	0	0	0	0 `	606	371	235	39.0	245.0	- 1	2	0	3	4	84	43	41	2.5	13.0	0	0	0	I	0
																	10.3													_

						99 MAR	CELL	DAREU	S			
Date	Game	l I -	TT	UT	ΑT	Sacks	Yds	Int	Yds	TD	FF	FR
SII	@ BAL					NFL	SUSPEN	SION				
S 15	v NYJ					NFL	SUSPEN	SION				
S 25	v ARI					NFL	SUSPEN	SION				
O 2	@ NE					NFL	SUSPEN	SION				
09	@ LA					1	NACTIV	⁄E				
O 16	v SF					1	NACTIV	Æ				
O 23	@ MIA					1	NACTIV	Æ				
O 30	v NE		4	4	0	1.0	5.0					
N 7	@ SEA					1	NACTIV	/E				
N 20	@ CIN		4	2	2	0.5	0.0					
N 27	v JAX		8	5	3	2.0	8.0					
D 4	@ OAK											
DII	v PIT											
D 18	v CLE											
D 24	v MIA											
J I	@ NYJ											
201	6 TOTALS		16	Ш	5	3.5	13.0	0	0	0	0	0
NFI	L CAREER	2	68	189	80	34.0	199.5	0	0	0	2	2

THE CARLET	200	107	00	3 1.0	177.5	v	•	•		
								_		_
W/RI IEEAL O	249	100	90	24.0	100 5	Λ	Λ.	Λ.	2	າ

2016 BIG PLAYS

BILLS BIG PLAYS

or Indicates plays on same drive

			BILLS 10+ YA	RD RUSHE	s
Date	Game	Gain, Player	Qtr		Drive Result
SII	@ BAL	16, McCoy	2	1	TD-R
		13, McCoy	2	•	TD-R
S 15	v NYJ	15, Taylor	2	•	Punt
		10, McCoy	2	•	Punt
		24, McCoy	4		Downs
		10, Taylor	4		TD-R
S 25	v ARI	49, Taylor	I	•	FG
		17, McCoy	1	•	FG
		24t, McCoy	1	4 4	TD-R
		18, McCoy	2	•	TD-R
		10, Taylor	2	•	TD-R
		20t, Taylor	3		TD-R
O 2	@ NE	16, Gillislee	1		TD-R
		14, Taylor	1		FG
		II, Gillislee	2		FG
09	@ LA	15, McCoy	I	1	TD-P
		22, Taylor	1	•	TD-P
		53, McCoy	2		TD-R
		17, McCoy	2		FG
		13, McCoy	3		Punt
		24, McCoy	4		TD-P
O 16	v SF	16, McCoy	1		Fumble
		38, McCoy	2	•	TD-R
		12t, McCoy	2	•	TD-R
		22, McCoy	2	4 4	FG
		10, Taylor	2	4 4	FG
		18, Taylor	2	4 4	FG
		12, McCoy	3	•	TD-P
		21, Taylor	4	4 4	TD-R
		18t, McCoy	4	4 4	TD-R
		44t, Gillislee	4		TD-R
O 23	@ MIA	10t, Taylor	2		TD-R
		20, Gillislee	3		Punt
O 30	v NE	28, Gillislee	1	•	FG
		14, Tate	1	•	FG
		16, Gillislee	2		FGA
		16, Schmidt	3	•	TD-R
		26t, Taylor	3	•	TD-R
		17, Taylor	4		Downs
N 7	@ SEA	II, McCoy	1		TD-P
		15, McCoy	2		Punt
		12, McCoy	3		TD-R
		16, Taylor	4		Punt
N 20	@ CIN	21, McCoy	Ţ	•	TD-R
		13, Gillislee	3		FG
		10, Gillislee	3		Punt
		14, Gillislee	3	4 4	FG
		II, Harvin	4	•	Punt
		13, Taylor	4	•	Punt
N 27	v JAX	75, McCoy	3		TD-R
		II, Taylor	4		Punt
]			
			5 I 10+ ya	ard rushes	

	RD PASS	ES	
Gain, Player	Qtr.		Drive Resul
33, Taylor-Clay	2	•	TD-R
84t, Taylor-Goodwin			TD-P
71t, Taylor-Salas	3		TD-P
28, Taylor-Woods (10)/Goodwin (18)	4		Game
26, Taylor-4400ds (10)/G00dwill (16)	7		Gaine
24, Taylor-Woods	I	4 4	TD-R
28, Taylor-O'Leary	4		Punt
22. T. J. W. J.			
22, Taylor-Woods	2		Punt
23, Taylor-Woods	3		FGA
29, Taylor-Clay	ı	1	TD-P
20, Taylor-Clay	ı		TD-R
23, Taylor-O'Leary	3	•	TD-P
30t, Taylor-Hunter	3	4	TD-P
67t, Taylor-Goodwin	3		TD-P
67t, Taylor-Goodwin 25, Taylor-Tate	3 4		TD-P TD-R
25, Taylor-Tate			
25, Taylor-Tate 22, Taylor-Felton	4	•	TD-R FG
25, Taylor-Tate 22, Taylor-Felton 25, Taylor-Bush	4 I 2	-	TD-R FG TD-R
25, Taylor-Tate 22, Taylor-Felton 25, Taylor-Bush 20, Taylor-Woods	4 I	•	TD-R FG
25, Taylor-Tate 22, Taylor-Felton 25, Taylor-Bush 20, Taylor-Woods 35, Manuel-Powell	4 1 2 3 4	•	TD-R FG TD-R Downs TD-R
25, Taylor-Tate 22, Taylor-Felton 25, Taylor-Bush 20, Taylor-Woods 35, Manuel-Powell 25, Taylor-Woods	4 1 2 3 4	•	TD-R FG TD-R Downs TD-R
25, Taylor-Tate 22, Taylor-Felton 25, Taylor-Bush 20, Taylor-Woods 35, Manuel-Powell 25, Taylor-Woods	4 I 2 3 4	•	TD-R FG TD-R Downs TD-R
25, Taylor-Tate 22, Taylor-Felton 25, Taylor-Bush 20, Taylor-Woods 35, Manuel-Powell 25, Taylor-Woods 29, Taylor-Woods	4 1 2 3 4	•	TD-R FG TD-R Downs TD-R
25, Taylor-Tate 22, Taylor-Felton 25, Taylor-Bush 20, Taylor-Woods 35, Manuel-Powell 25, Taylor-Woods 29, Taylor-Woods 25, Taylor-Woods	4 I 2 3 4	•	TD-R FG TD-R Downs TD-R
25, Taylor-Tate 22, Taylor-Felton 25, Taylor-Bush 20, Taylor-Woods 35, Manuel-Powell 25, Taylor-Woods 29, Taylor-Woods 25, Taylor-Woods 24, Taylor-Woods	4 1 2 3 4	•	TD-R FG TD-R Downs TD-R FG FGA Downs
25, Taylor-Tate 22, Taylor-Felton 25, Taylor-Bush 20, Taylor-Woods 35, Manuel-Powell 25, Taylor-Woods 29, Taylor-Woods 25, Taylor-Woods 24, Taylor-Woods 34, Taylor-Tate	2 2 4	•	FG FGA Downs TD-R FG FGA FGA FGG
25, Taylor-Tate 22, Taylor-Felton 25, Taylor-Bush 20, Taylor-Woods 35, Manuel-Powell 25, Taylor-Woods 29, Taylor-Woods 25, Taylor-Woods 24, Taylor-Woods	4 1 2 3 4	•	TD-R FG TD-R Downs TD-R FG FGA Downs TD-R

(continued on next page)

2016 BIG PLAYS (cont.)

OPPONENTS BIG PLAYS

or ' ' or ' ' Indicates plays on same drive

		OPP	ONENTS 10+ Y	ARD RUSI	HES
Date	Game	Gain, Player	Qtr.		Drive Result
SII	@ BAL	10, West	2	•	TD-P
		II, Wallace	4		Game
S 15	v NYJ	10, Fitzpatrick	1	•	FG
		10, Forte	3	• • •	TD-R
		II, Forte	3	• • •	TD-R
		12t, Forte	4	4 4	TD-R
S 25	v ARI	II, D.,Johnson	2		TD-R
		13, D.Johnson	3		Fumble
		22t, D.Johnson	3		TD-R
O 2	@ NE	I I, Blount	3		FGA
	O	10, Brissett	3		Punt
		16, Blount	4		Downs
09	@ LA	12, Gurley	2		TD-R
0,	@ LA	16, Gurley	3		FG
		16, Gurley	3		10
O 16	v SF	I I, Hyde	2	1	TD-P
0.0	,	II, Kaepernick	2	4 4	FG
		15, Hyde	2	4 4	FG
			3		Punt
		10, Kaepernick	3		
O 23	@ MIA	29, Kaepernick		•	Downs FG
O 23	@ MIA	10, Ajayi		•	
		II, Ajayi	!	``	FG
		12, Ajayi	I	`.	FG
		II, Ajayi	2	• • •	FG
		14, Ajayi	2	' '	FG
		17, Ajayi	2		Half
		10, Ajayi	3	•	TD-R
		13, Tannehill	3	•	TD-R
		53, Ajayi	4		Punt
		14, Ajayi	4	•	TD-R
		12, D.Williams	4	•	TD-R
O 30	v NE	I5, Brady	3		TD-R
N 7	@ SEA	I3, Lockett	1		TD-P
N 20	@ CIN	17, Hill 20, Hill	2		INT Punt
N 27	v JAX	10, Ivory		•	TD-R
2/	7), (1)	27, Bortles	I	•	TD-R
				•	TD-R
		14, Ivory		•	
		10, Ivory	1	_	Punt
		15, Bortles	3	•	TD-P
<u></u>		15, Bortles	4		Downs
			40 10+ yard	Irushes	
		-			

ates plays on same drive				
	TS 20+ YARD P	ASSES		
Gain, Player	Qtr.		Drive Result	
35, Flacco-Perriman	1		FG	
66t, Flacco-Wallace	2	•	TD-P	
27, Flacco-Pitta	4	•	FG	
34, Fitzpatrick-Enunwa	1	•	FG	
24, Fitzpatrick-Decker	I		FG	
37, Fitzpatrick-Marshall	2		TD-R	
21, Fitzpatrick-Enunwa	2	• •	TD-P	
21, Fitzpatrick-Marshall	2	`.`	TD-P	
27, Fitzpatrick-Marshall	4	•	FG	
35, Fitzpatrick-Decker	4	• •	FG	
27, Fitzpatrick-Decker	4	• • •	TD-R	
23, Palmer-Ja.,Brown	4		INT	
25, Palmer-Floyd	4		INT	
58, Brissett-Bennett	2		Fumble	
24, Keenum-Gurley	ı		FG	
28, Keenum-Britt	1		Fumble	
31, Keenum-Austin	2		FG	
21, Keenum-Kendricks	3		INT	
31, Keenum-Quick	4	•	FG	
26, Keenum-M.Brown	4	•	FG	
53t, Kaepernick-T.Smith	2		TD-P	
26, Tannehill-Landry	I		Punt	
21, Tannehill-Landry	3	•	TD-R	
66t, Tannehill-Stills	4		TD-P	
53t, Brady-Hogan	ı		TD-P	
53t, Brady-Gronkowski	2		TD-P	
33, Brady-Gronkowski	4		FG	
50, Wilson-Baldwin	I		TD-R	
20, Wilson-Kearse	2		TD-P	
21, Dalton-Eifert	2		TD-P	
20t, Bortles-Lee	3		TD-P	
24, Bortles-Robinson	3	•	TD-P	
	32 20+ yard	passes		

2016 GOAL TO GO

	OFI	FEN	SE				DE	FEI	NSE		
Date	Opponent	#	Qtr.	Result	(pts)	Date	Opponent	#	Qtr.	Result	(pts)
9/11	BAL	1	2	TD	7	9/15	NYJ	1	2	TD	7
9/25	ARZ	2	1	FG	3	9/15	NYJ	2	2	TD	7
9/25	ARZ	3	2	TD	7	9/15	NYJ	3	3	TD	7
10/2	NE	4	1	TD	7	9/25	ARZ	4	2	TD	7
10/9	LA	5	1	TD	7	10/9	LA	5	2	TD	7
10/9	LA	6	2	TD	7	10/9	LA	6	4	FG	3
10/9	LA	7	2	FG	3	10/23	MIA	7	3	TD	7
10/9	LA	8	4	TD	7	10/30	NE	8	3	TD	7
10/16	SF	9	1	TD	7	11/7	SEA	9	1	TD	7
10/16	-	10	4	TD	7	11/7	SEA	10	2	TD	7
10/23	MIA	11	2	TD	7	11/20	CIN	11	1	TD	7
10/23	MIA	12	4	TD	7	11/20	CIN	12	2	TD	7
10/30		13	1	FG	3	11/27	JAX	13	3 1	TD	7
10/30	NE	14	2	TD	7						
10/30	NE	15	4	Downs	0						
10/30		16	4	TD	7						
11/7	SEA	17	1	TD	7						
11/7	SEA	18	1	TD	7						
11/7	SEA	19	2	FG	3						
11/7	SEA	20	4	TD	7						
11/7	SEA	21	4	Downs	0						
11/20	-	22	1	TD	7						
11/20		23		FG	3						
11/20	-	24		FG	3						
11/27	JAX	25	2	TD	6						

2016 Breakdown:	25 times inside 17 touchdowns 6 Field Goals	2016 Breakdown:	13 times inside 12 touchdowns 1 Field Goals
Scoring Percentage:	92% (23 of 25)	Scoring Percentage:	100% (13 of 13)
Failed to Score:	8% (2 of 25)	Failed to Score:	N/A
TD Percentage:	68% (17 of 25)	TD Percentage:	92% (12 of 13)
FG Percentage:	24% (6 of 25)	FG Percentage:	8% (1 of 13)

2016 INSIDE THE 20

OFF	ENS	E			DE	FEN	ISE		
Date Opponent	# C	tr. Result	(pts)	Date	Opponent	# (Qtr.	Result	(pts)
9/11 BAL		2 TD	(7)	9/11	BAL	1	4	FG	(3)
9/15 NYJ	2 4	4 TD	(7)	9/15	NYJ	2	1	FG	(3)
9/25 ARZ		1 FG	(3)	9/15	NYJ	3	1	FG	(3)
9/25 ARZ		2 TD	(7)	9/15	NYJ	4	2	TD	(7)
10/2 NE		1 TD	(7)	9/15	NYJ	5	2	TD	(7)
10/2 NE		2 FG	(7)	9/15	NYJ	6	3	TD	(7)
10/9 LA		1 TD	(7)	9/15	NYJ	7	4	FG	(3)
10/9 LA		2 TD	(7)	9/15	NYJ	8	4	TD	(7)
10/9 LA		2 FG	(3)	9/25	ARZ	9	2	TD	(7)
10/9 LA	-	4 TD	(7)	9/25	ARZ	10	3	FUM	(0)
10/9 LA		4 End of Gam	e (0)	9/25	ARZ	11	4	INT	(0)
10/16 SF		1 TD	(7)	10/2	NE	12	2	FUM	(0)
10/16 SF	13 2	2 TD	(7)	10/9	LA	13	1	FG	(3)
10/16 SF	14	4 TD	(7)	10/9	LA	14		FG	(3)
10/16 SF		4 TD	(7)	10/9	LA	15	2	TD	(7)
10/23 MIA	16	1 FG	(3)	10/9	LA	16	4	FG	(3)
10/23 MIA	17 2	2 TD	(7)	10/10		17	1	FG	(3)
10/23 MIA	_	4 TD	(7)	10/10		18		Downs	(0)
10/30 NE	19	1 FG	(3)	10/23		19	1	FG	(3)
10/30 NE	20 2	2 TD	(7)	10/23		20	2	FG	(3)
10/30 NE		4 Downs	(0)	10/23		21	3	TD	(7)
10/30 NE		4 TD	(7)	10/23	3 MIA	22	4	TD	(7)
11/7 SEA		1 TD	(7)	10/30		23	1	TD	(7)
11/7 SEA		1 TD	(7)	10/30		24	3	TD	(7)
11/7 SEA		2 FG	(3)	10/30		25	3	TD	(7)
11/7 SEA		4 TD	(7)	10/30		26	4	FG	(3)
11/7 SEA		4 Downs	(0)	11/7	SEA	27	1	TD	(7)
11/20 CIN		1 TD	(7)	11/7	SEA	28	2	TD	(7)
11/20 CIN		2 TD	(7)	11/7	SEA	29		TD	(7)
11/20 CIN	30 4	–	(7)	11/7	SEA	30	2	TD	(7)
11/27 JAX		2 TD	(6)	11/20		31	1	TD	(7)
11/27 JAX		3 TD	(7)	11/20		32		TD	(7)
11/27 JAX	33 4	4 TD	(8)	11/2		33	1	TD	(7)
				11/2	7 JAX	34	4	TD	(7)
2016 Breakdown:		33 times ins	side	2016	Breakdown:		34	times ins	side
		22 Touchdo	wns		-		19	touchdov	vns
		8 field goals						field goa	
Scoring Percentage:	:	91% (30 of			ng Percentage			3% (30 of	
Failed to Score:		9% (3 of 33			I to Score:			2% (4 of 3	,
TD Percentage:		67% (22 of	,		ercentage:			6% (19 of	
FG Percentage:		24% (8 of 3	J)	FG P	ercentage:		32	2% (11 of :	34)

THE LAST TIME...

PUNT RETURNED FOR A TD

By Bills: Marcus Thigpen vs. Green Bay Packers 12/14/14 (75 yards) By Opponent: Travis Benjamin at Cleveland Browns, 10/3/13 (79 yards)

KICKOFF RETURNED FOR A TD

By Bills: CJ Spiller vs. Miami Dolphins 9/14/14 (102+ yards) By Opponent: Marcus Thigpen vs. Miami Dolphins, 11/15/12 (96 yards)

INTERCEPTION RETURNED FOR A TD

By Bills: Nickell Robey-Coleman (41 yards) at LA Rams, 10/9/16 By Opponent: Telvin Smith (26 yards) at Jacksonville Jaguars, 10/25/15

AT LEAST TWO INTERCEPTIONS IN A GAME

By Bills: Stephon Gilmore (2) at Cincinnati Bengals, 11/20/16 By Opponent: Lavonte David (2) at Tampa Bay Buccaneers, 12/8/13

FUMBLE RETURNED FOR A TD

By Bills: Aaron Williams (53 yards) vs Arizona Cardinals, 9/25/16 By Opponent: Chris Clemons (6 yards) at Jacksonville Jaguars, 10/25/15

PUNT BLOCKED

By Bills: Jerry Hughes at Seattle Seahawks, 11/7/16 By Opponent: Chris Clemons at Miami Dolphins, 11/20/11

PUNT BLOCK RETURNED FOR A TD

By Bills: Manny Lawson vs. N.Y. Jets 11/24/14 (in end zone - Boobie Dixon blocked Ryan Quigley's punt)
By Opponent: Lex Hilliard at Miami Dolphins, 11/20/11 (in end zone - Chris Clemons blocked P Brian Moorman's punt)

FIELD GOAL BLOCKED

By Bills: Mario Williams vs. Green Bay Packers, 12/14/14 By Opponent: Joe Haden vs. Cleveland Browns, 11/30/14

FIELD GOAL BLOCK RETURNED FOR TD

By Bills: Cornelius Bennett vs. Denver Broncos, 9/30/90 (80 yards after Nate Odomes blocked David Treadwell's att.) By Opponent: Lemar Parrish, Cincinnati Bengals, 11/8/70 (83 yards after Ken Riley blocked Grant Guthrie's att.)

EXTRA POINT BLOCKED

By Bills: Alex Carrington at San Diego Chargers, 12/11/11 By Opponent: Cam Thomas at LA, 10/9/16

EXTRA POINT MISSED

By Bills: Missed – Dan Carpenter vs. Jacksonville Jaguars, 11/27/16 (wide left) By Opponent: Missed- Mike Nugent (2) at Cincinnati Bengals 11/20/16

TWO POINT CONVERSION ATTEMPTED and SUCCESSFUL

By Bills: LeSean McCoy run vs Jacksonville Jaguars, 11/27/16 By Opponent: Ryan Tannehill pass to Jarvis Landry at Miami Dolphins, 10/23/16

TWO POINT CONVERSION FAILED

By Bills: Tyrod Taylor is sacked at Kansas City, 11/29/15 By Opponent: Carson Palmer pass failed vs Arizona Cardinals, 9/25/16

SAFETY RECORDED

By Bills: Ryan Tannehill fumble out of bound in end zone for a Safety vs. Miami Dolphins, 11/8/15 By Opponent: LeSean McCoy tackled in the end zone for a safety vs Arizona Cardinals, 9/25/16

100 YARD INDIVIDUAL RUSHING GAME

By Bills: LeSean McCoy (103) vs Jacksonville, 11/27/16 By Opponent: Jay Ajayi, (214 yards) at Miami Dolphins, 10/23/16

THE LAST TIME...

200 YARD INDIVIDUAL RUSHING GAME

By Bills: Fred Jackson (212 yards) vs. Indianapolis Colts, 1/3/10 By Opponent: Jay Ajayi, (214 yards) at Miami Dolphins, 10/23/16

TWO 100 YARD RUSHERS IN THE SAME GAME

By Bills: LeSean McCoy (112) & Karlos Williams (110) vs. Miami Dolphins 11/8/15 By Opponent: Stevan Ridley (106 yards) and Brandon Bolden (137 yards) vs. New England Patriots, 9/30/12

100 YARD INDIVIDUAL RECEIVING GAME

By Bills: Robert Woods (162) at Seattle Seahawks, 11/7/16 By Opponent: Jimmy Graham (103) at Seattle Seahawks, 11/7/16

200 YARD INDIVIDUAL RECEIVING GAME

By Bills: Lee Evans (265 yards) at Houston Texans, 11/19/06 By Opponent: Wes Welker (217 yards) vs. New England Patriots, 9/25/11

TWO 100 YARD RECEIVERS IN THE SAME GAME

By Bills: Steve Johnson (158 yards) and Lee Evans (105 yards) at Baltimore Ravens, 10/24/10 By Opponent: Eric Decker (126) and Brandon Marshall (101) vs New York Jets, 9/15/16

300+ YARD INDIVIDUAL PASSING GAME

By Bills: Kyle Orton (329) at Oakland Raiders, 12/21/14 By Opponent: Tom Brady (315) vs New England Patriots, 10/30/16

FIVE TOUCHDOWNS RUSHING

By Bills: Cookie Gilchrist vs. New York Titans, 12/8/63 By Opponent: Never accomplished

AT LEAST FOUR TOUCHDOWNS RUSHING

By Bills: Willis McGahee at Seattle Seahawks, 11/28/04 By Opponent: Clarence Williams at San Diego Chargers, 9/16/79

AT LEAST THREE TOUCHDOWNS RUSHING

By Bills: LeSean McCoy (3) vs San Francisco, 10/16/16 By Opponent: Matt Forte (3) vs New York Jets, 9/15/16

AT LEAST TWO TOUCHDOWNS RUSHING

By Bills: LeSean McCoy (2) vs Jacksonville, 11/27/16 By Opponents: C.J. Anderson (3) at Denver Broncos, 12/7/14

FOUR TD RECEPTIONS

By Bills: Don Beebe vs. Pittsburgh Steelers, 9/8/91 By Opponents: Randy Moss vs. New England Patriots, 11/18/07

AT LEAST THREE TD RECEPTIONS

By Bills: Steve Johnson at Cincinnati Bengals, 11/21/10 By Opponents: Marvin Harrison at Indianapolis Colts, 9/23/01

AT LEAST TWO TD RECEPTIONS

By Bills: Sammy Watkins (2) at Kansas City Chiefs, 11/29/15 By Opponents: R. Gronkowski (2) vs. New England Patriots, 9/20/15

SIX TD PASSES

By Bills: Jim Kelly vs. Pittsburgh Steelers, 9/8/91 By Opponents: Daryle Lamonica at Oakland Raiders, 10/19/69

AT LEAST FIVE TD PASSES

By Bills: Jim Kelly vs. Cincinnati Bengals, 10/21/91

By Opponent: Drew Brees at New Orleans Saints, 10/27/13

THE LAST TIME...

AT LEAST FOUR TD PASSES

By Bills: Kyle Orton (4) at New York Jets, 10/26/14

By Opponent: Tom Brady (4) vs New England Patriots, 10/30/16

AT LEAST THREE TD PASSES

By Bills: Tyrod Taylor (3) vs. New York Jets, 9/15/16

By Opponents: Tom Brady (4) vs New England Patriots, 10/30/16

AT LEAST THREE SACKS

By Bills: (3.0) Lorenzo Alexander at LA Rams, 10/9/16

By Opponent: (3.0) C. Jones vs. New England Patriots, 09/20/15

LAST OVERTIME GAME

By Bills: 9/7/14 at Chicago Bears (23-20) W

WON IN OVERTIME

By Bills: 9/7/14 at Chicago Bears (23-20)

By Opponent: 12/1/13 vs. Atlanta Falcons (31-34)

SHUTOUT RECORDED

By Bills: 10/2/16 at New England Patriots (16-0)

By Opponent: 12/28/08 vs. New England Patriots (13-0)

AT LEAST 200-YARDS RUSHING

By Bills: 312 vs. San Francisco, 10/16/16 By Opponent: 256 at Miami Dolphins, 10/23/16

AT LEAST 300-YARDS RUSHING

By Bills: 312 vs. San Francisco, 10/16/16

By Opponent: 311 at San Francisco, 10/7/12

AT LEAST 400 NET YARDS PASSING

By Bills: 437 at Minnesota Vikings, 9/15/02

By Opponent: 451 vs. New England Patriots, 09/20/15

AT LEAST 300 NET YARDS PASSING

By Bills: 307 vs New York Jets, 9/15/16

By Opponent: 374 vs New York Jets, 9/15/16

AT LEAST 500 TOTAL YARDS

By Bills: 514 at Baltimore Ravens, 10/24/10

By Opponent: 493 vs New York Jets, 9/15/16

AT LEAST 400 TOTAL YARDS

By Bills: 491 vs. San Francisco, 10/16/16

By Opponent: 454 at Miami Dolphins, 10/23/16

50 OR MORE POINTS

By Bills: 54 at Kansas City Chiefs, 11/23/08

By Opponent: 52 vs. New England Patriots, 9/30/12

40 OR MORE POINTS

By Bills: 45 vs San Francisco, 10/16/16

By Opponent: 41 vs New England Patriots, 10/30/16

SCORED A TOUCHDOWN ON OFFENSE, DEFENSE AND SPECIAL TEAMS

By Bills: at Denver Broncos, 12/24/11 (C. Spiller rushing TD, J. Byrd interception return, L. McKelvin punt return)

By Opponent: at Cleveland Browns 10/3/13 (Josh Gordon receiving TD, T.J. Ward interception return, Travis Benjamin punt return TD)

2016 TURNOVER ANALYSIS

_	_			-								
\boldsymbol{n}				œ	ı١		TI	10	NI	n	/ERS	
u	Г	ге	I۷		ı١	<i>,</i> –	ΙL	ᇧ	IV!	v	ノヒスコ	

Date	Opponent	Turnover	Yardline	Qtr.	Result (Pts.)
9/15	NYJ	INT	NYJ 13	4	FG (3)
9/25	ARZ	INT	ARZ 10	2	Punt (0)
10/16	SF	Fumble	BUF 36	1	FG (3)
10/16	SF	Fumble	BUF 20	4	Downs (0)
11/7	SEA	INT	SEA 27	3	Punt (0)
11/20	CIN	INT	CIN 22	2	INT (0)

DEFENSIVE TURNOVERS

Date	Opponent	Turnover	Yardline	Qtr.	Result (Pts.)
9/11	BAL	Fumble	BAL 47	1	Punt (0)
9/15	NYJ	Fumble	NYJ 33	3	TD (7)
9/25	ARZ	INT	ARZ 30	4	FG (3)
9/25	ARZ	INT	BUF 1	4	Safety (0)
9/25	ARZ	INT	BUF -1	4	Punt (0)
9/25	ARZ	INT	BUF -5	4	End of Game (0)
9/25	ARZ	Fumble	BUF 22	3	TD (7)
10/2	NE	Fumble	BUF 18	2	Punt (0)
10/9	LA	Fumble	BUF 37	1	TD (7)
10/9	LA	INT	LA 41	3	TD (7)
10/9	LA	INT	LA 17	4	End of Game (0)
11/20	CIN	INT	CIN 41	2	FG (3)
11/20	CIN	INT	BUF 41	2	End of Half (0)

SPECIAL TEAMS TURNOVERS

Date	Opponent	Turnover	Yardline	Qtr.	Result (Pts.)
10/16	SF	Fumble Recovery	SF 27	1	TD (7)

		MISCELLANEOUS TURONVERS	
Date	Opponent	Explanation	

2016 ETCs

6-5 Regular Season Record	3-2 At Home	0-1 In 3-point or less Games
1-3 In AFC East Games	3-3 On the Road	6-4 When Won Coin Toss
1-1 In AFC North Games	6-5 Outdoors	0-1 When Lost Coin Toss
1-0 In AFC South Games	0-0 In Domed Stadiums	3-2 When Scored First
0-0 In AFC West Games	1-2 On Grass	3-3 When Opp. Scored First
3-1 In NFC Games		0-0 In overtime games

5-1 When Yielding 20 Points or Less

4-1 When Led at Halftime 2-4 When Trailing at Halftime 0-0 When Tied at Halftime

4-0 When Buffalo has 100-Yard Rusher

0-2 When Opp. has 100-Yard Rusher

0-2 When Buffalo has 100-Yard Receiver

0-4 When Opp. has 100-Yard Receiver

0-0 When Buffalo has 300-Yard Passer

0-2 When Opp. has 300-Yard Passer

5-2 When Scoring 21 Points or More

6-1 When Led at the End of 3rd Quarter 0-4 When Trailing at the End of 3rd Quarter 0-0 When Tied at the End of 3rd Quarter

2016 INSTANT REPLAY

Buffalo has challenged 7 plays this season under the NFL's replay system.

Date	Opp.	Explanation	Result
9/11	BAL	Buffalo challenged the runner broke the plane ruling	Upheld
9/15	NYJ	Buffalo challenged the pass completion ruling	Reversed
10/2	NE	Buffalo Challenged the short of the line gain ruling	Reversed
10/30	NE	Buffalo challenged the short of the line to gain ruling	Upheld
11/7	SEA	Buffalo challenged the runner was in bounds ruling	Reversed
11/27	JAX	Buffalo challenged the first down ruling	Upheld
11/27	JAX	Buffalo challenged the pass completion ruling	Reversed

REGULAR SEASON WEEK 1 – Bills 7, Ravens 13 September 11, 2016 – M&T Bank Stadium – 71,104

The Buffalo Bills dropped their 2016 regular season-opener, 13-7, to the Baltimore Ravens at M&T Bank Stadium, falling to 0-1 with the loss.

In his return to Baltimore, second-year starting QB Tyrod Taylor completed 68.2% of his pass attempts amongst five pass-catchers. Bills WR Sammy Watkins hauled in four passes for a team-high 43 yards and TE Charles Clay added four receptions for 40 yards and had Buffalo's largest offensive gain of the day with a 33-yard reception.

Running back LeSean McCoy had a game-high 58 rushing yards and scored Buffalo's lone touchdown on a fourth-and-goal situation in the second quarter.

Defensively, LBs Preston Brown and Zach Brown led the way with eight total tackles while CB Ronald Darby added a team-high seven individual tackles.

Jerry Hughes had a two sack performance and free-agent acquisitions LB Lorenzo Alexander (0.5) and DE Leger Douzable (1.5) rounded out Buffalo's fierce four-sack performance.

Leading the way for the Ravens was QB Joe Flacco, who finished the day 23-for-34 passing for 258 yards with one touchdown. Receiver Mike Wallace scored Baltimore's only touchdown of the contest with a 66-yard pass reception in the second quarter and a pair of Justin Tucker field goals provided enough offense to propel the Ravens.

TEAM	1	2	3	4	Final
BILLS	0	7	0	0	7
RAVENS	3	7	0	3	13

TEAM	QTR.	TIME	SCORING PLAY	DRIVE	SCORE
BAL	1	0:35	J.Tucker 50 yd. Field Goal	9-59, 4:47	0-3
BAL	2	10:11	M.Wallace 66 yd. pass from J.Flacco (J.Tucker kick)	6-85, 2:48)	0-10
BUF	2	3:02	L.McCoy 1 yd. run (D.Carpenter kick)	12-75, 7:09	7-10
BAL	4	5:39	J.Tucker 37 yd. Field Goal	13-59, 5:59	7-13

	BUF	BAL
First Downs	11	18
Rushes-Yards	24-65	28-83
Net Passing Yards	95	225
Total Net Yards	160	308
Passing (A-C-I)	15-22-0	34-23-0
Sacked by Opp.	2-16	4-33
Punts-Average	7-44.7	3-42.7
Fumbles-Lost	0-0	1-1
Penalties	8-89	6-35
Time of Poss.	27:07	32:53

RUSHING

RAVENS: J. Forsett 10-41; T. West 12-32; M. Wallace 1-11; K. Juszczyk 1-2; J. Flacco 4-minus-3

BILLS: L. McCoy 16-58; T. Taylor 5-11; R. Bush 3-minus-4

PASSING

RAVENS: J. Flacco 23-34, 258 yards, 1

BILLS: T. Taylor 15-22, 111 yards

RECEIVING

RAVENS: S. Smith 5-19; M. Wallace 3-91, 1 TD; D. Pitta 3-39; J. Forsett 3-15; K. Juszczyk 2-21; K. Aiken 2-14; T. West 2-6; B. Perriman 1-35; C. Moore 1-13; C. Gillmore 1-5

BILLS: S. Watkins 4-43; R. Woods 4-20; L. McCoy 4-12; C. Clay 2-40; M. Gillislee 1-minus-4

....

REGULAR SEASON WEEK 2 – Bills 31, Jets 37 September 15, 2016 – New Era Field – 70,256

The Buffalo Bills lost their home opener 37-31 to the New York Jets in the inaugural game at New Era Field, falling to 0-2 on the season with the loss.

Quarterback Tyrod Taylor threw for a career-best 297 yards and three touchdowns, including an 84 yard touchdown pass to WR Marquise Goodwin, a career-long for both players. Goodwin finished the game with his first 100 yard receiving performance, WR Greg Salas scored on a 71 touchdown reception and hauled in a career-high 89 receiving yards and TE Charles Clay added a team-high five receptions.

On the defensive side of the ball, LB Preston Brown recorded a game-high 16 total tackles, LB Zach Brown added eight solo tackles with 14 total tackles and LB Lorenzo Alexander recorded the game's only sack.

Cornerback Nickell Robey-Coleman recovered a fumble forced by Preston Brown and returned it 36 yards for the game's only defensive touchdown.

New York was led by QB Ryan Fitzpatrick, who completed 24 of his 34 passes for 374 yards and one touchdown. Jets WR Eric Decker caught six passes for 126 yards and one touchdown, WR Brandon Marshall recorded six catches for 101 yards and WR Quincy Enunwa chipped in six receptions for 92 yards. On the ground, Matt Forte led the way with 100 yards rushing and three scores.

TEAM	1	2	3	4	Final
BILLS	7	3	14	7	31
JETS	6	14	7	10	37

TEAM	QTR.	TIME	SCORING PLAY	DRIVE	SCORE
NYJ	1	6:41	N.Folk 28 yd. Field Goal	15-65, 8:19	3-0
BUF	1	5:16	M.Goodwin 84 yd. pass from T.Taylor (D.Carpenter kick)	3-82, 1:25	3-7
NYJ	1	0:00	N.Folk 29 yd. Field Goal	9-75, 5:16	6-7
NYJ	2	11:07	M.Forte 1 yd. run (N.Folk kick)	6-66, 2:15	13-7
NYJ	2	3:53	E.Decker 5 yd. pass from R.Fitzpatrick (N.Folk kick)	7-77, 3:54	20-7
BUF	2	0:05	D.Carpenter 39 yd. Field Goal	13-54, 3:48	20-10
BUF	3	14:09	G.Salas 71 yd. pass from T.Taylor (D.Carpenter kick)	3-75, 0:51	20-17
BUF	3	11:15	N.Robey-Coleman 36 yd. fumble return (D.Carpenter kick)	N/A	20-24
NYJ	3	2:12	M.Forte 3 yd. run (N.Folk kick)	12-84, 6:27	27-24
NYJ	4	10:40	N.Folk 36 yd. Field Goal	8-69, 4:12	30-24
NYJ	4	4:02	M.Forte 12 yd. run (N.Folk kick)	5-56, 3:01	37-24
BUF	4	1:17	M.Gillislee 18 yd. pass from T.Taylor (D.Carpenter kick)	10-75, 2:45	37-31

	BUF	NYJ
First Downs Rushes-Yards Net Passing Yards Total Net Yards Passing (A-C-I) Sacked by Opp. Punts-Average Fumbles-Lost	16 19-86 307 393 19-31-1 0-0 3-39.3 1-0	28 36-123 370 493 34-24-0 1-4 2-41.0 2-1
Penalties	6-59	7-50
Fumbles-Lost	1-0	2-1
Penalties Time of Poss.	6-59 20:48	7-50 39:12

RUSHING

JETS: M. Forte 30-100; R. Fitzpatrick 5-21; B. Powell 1-2

BILLS: L. McCoy 15-59; T. Taylor 2-25; E. Manuel 2-2

PASSING

JETS: R. Fitzpatrick 24-34, 374 yards, 1

BILLS: T. Taylor 18-30, 297 yards, 3 TDs; E. Manuel 1-1. 10 yards

RECEIVING

JETS: E. Decker 6-126; B. Marshall 6-101; Q. Enunwa 6-92; J. Marshall 3-45; M. Forte 2-9; B. Powell 1-1

BILLS: M. Goodwin 2-112; G. Salas 4-89; L. McCoy 4-31; C. Clay 5-27; S. Watkins 2-20; M. Gillislee 1-18; R. Woods 1-10

REGULAR SEASON WEEK 3 – Bills 33, Cardinals 18 September 25, 2016 – New Era Field – 68,647

The Buffalo Bills used a powerful rushing attack and a stout defensive performance to top the Arizona Cardinals 33-18 at New Era Field, lifting their record to 1-2 on the season.

Running back LeSean McCoy ran for 110 yards on 17 carries, boasting a 6.5 yards per carry average and having his first multi-touchdown game as a Bill. Quarterback Tyrod Taylor provided 76 yards on the ground, including a 20-yard touchdown run and a team-record 49-yard scamper.

Robert Woods was Buffalo's top receiving option on the day with six catches for 51 yards and fellow receiver Walt Powell recorded his first three career catches for 28 yards.

Defensively, Stephon Gilmore notched two interceptions with Corey Graham and Corey White each picking one off themselves. Lorenzo Alexander finished the day with 1.5 sacks, his third consecutive game with a sack, and was joined by, Graham, Kyle Williams, Jerry Hughes and Lerentee McCray in the sack column. Linebacker Zach Brown recorded 12 total tackles with 10 individual stops and White recorded eight solo tackles and nine combination tackles.

Aaron Williams recovered a fumble on special teams and raced it back 53 yards for the score, resulting in Buffalo's second consecutive game with a fumble returned for a touchdown.

Arizona was paced by running back David Johnson, who ran for 83 yards and two touchdowns and recorded 28 through the air. Quarterback Carson Palmer threw for 287 yards, John Brown had a game-high 70 receiving yards and defensive back Patrick Peterson recorded an interception.

TEAM	1	2	3	4	Final
Bills	10	7	13	3	33
Cardinals	0	7	6	5	18

TEAM	QTR.	TIME	SCORING PLAY	DRIVE	SCORE
Bills	1	3:29	D.Carpenter 19 yd. Field Goal	7-77, 3:51	3-0
Bills	1	0:55	L.McCoy 24 yd. run (D.Carpenter kick)	5-53, 1:30	10-0
Bills	2	10:25	L.McCoy 5 yd. run (D.Carpenter kick)	6-52, 2:51	17-0
Cardinals	2	1:05	D.Johnson 4 yd. run (C.Catanzaro kick)	17-84, 9:20	17-7
Bills	3	10:31	T.Taylor 20 yd. run (kick failed, wr)	6-47, 2:49	23-7
Bills	3	2:25	A.Williams 53 yd. fumble return (D.Carpenter kick)	N/A	30-7
Cardinals	3	0:12	D.Johnson 22 yd. run (pass failed)	6-83, 2:13	30-13
Cardinals	s 4	10:36	C.Catanzaro 60 yd. Field Goal	5-4, 2:19	30-16
Bills	4	4:48	D.Carpenter 45 yd. Field Goal	4-3, 1:42	33-16
Cardinals	s 4	3:04	L.McCoy tackled in end zone by C.Peters for a Safety	N/A	33-18

	BUF	ARZ
First Downs	16	25
Rushes-Yards	32-208	22-88
Net Passing Yards	88	260
Total Net Yards	296	348
Passing (A-C-I)	25-14-1	50-26-4
Sacked by Opp.	4-31	5-27
Punts-Average	6-35.3	5-35.6
Fumbles-Lost	3-0	3-1
Penalties	9-75	8-50
Time of Poss.	26:00	34:00

RUSHING

CARDINALS: D. Johnson 19-83; C. Johnson 2-5; D. Butler 1-0

BILLS: L. McCoy 17-110; T. Taylor 9-76; M. Gillislee 3-20; J. Williams 3-2

PASSING

CARDINALS: C. Palmer 26-50, 287 yards, 4 INTs

BILLS: T. Taylor 14-15, 119 yards, 1 INT

RECEIVING

CARDINALS: L. Fitzgerald 7-60; Jo. Brown 6-70; M. Floyd 4-65; Ja. Brown 3-49; D. Johnson 3-28; D. Fells 2-15; T. Niklas 1-0

BILLS: R. Woods 6-51; W. Powell 3-28; L. McCoy 3-6; N. O'Leary 1-28; M. Goodwin 1-6

REGULAR SEASON WEEK 4 – Bills 16, Patriots 0 October 2, 2016 – Gillette Stadium – 66, 829

The Buffalo Bills recorded their first road shutout in 26 years to defeat the New England Patriots 16-0 at Gillette Stadium. With the win, Buffalo improves its record to 2-2 on the season.

Buffalo's offense was paced by LeSean McCoy's 108 yards of total offense, including a seven-yard touchdown pass from Tyrod Taylor for the game's only touchdown. McCoy finished the game with 70 rushing yards and six receptions for 38 yards.

Taylor completed a season-high 27 passes on a season-high 39 attempts for 246 yards and added 28 yards on the ground while WR Robert Woods led Buffalo with 89 yards on a game-high seven receptions. Tight end Charles Clay chipped in five receptions for 47 yards.

On the defensive side of the ball, LB Zach Brown recorded a career-high 18 tackles, forced two fumbles and added one sack. Linebackers Jerry Hughes and Lorenzo Alexander each contributed sacks to the shutout and both reached 4.0 sacks on the season, good for third in the NFL. Safety Aaron Williams recorded three passes defensed and Preston Brown finished with seven total tackles. With the performance, Zach Brown sits first in the league with 52 tackles and Preston Brown is 10th with 37 tackles.

The New England Patriots were led by tight end Martellus Bennett, whose 58 yard reception in the second quarter sparked his five-reception, 109 yard performance. LeGarrette Blount ran for 54 yards, rookie QB completed 63% of his passes for 205 yards and cornerback Logan Ryan set career-highs with 14 individual tackles and 17 total tackles.

TEAM	1	2	3	4	Final
Bills	7	6	3	0	16
Patriots	0	0	0	0	0

QIK.	IIIVIE	SCORING PLAY	DRIVE	SCORE
1	5:31	L.McCoy 7 yd. pass from T.Taylor (D.Carpenter kick)	12-65, 7:11	7-0
2	14:49	D.Carpenter 34 yd. Field Goal	10-52, 3:58	10-0
2	7:46	D.Carpenter 43 yd. Field Goal	12-71, 4:40	13-0
3	0:28	D.Carpenter 44 yd. Field Goal	11-44, 4:27	16-0
	1 2 2	1 5:31 2 14:49 2 7:46	2 7:46 D.Carpenter 43 yd. Field Goal	1 5:31 L.McCoy 7 yd. pass from T.Taylor (D.Carpenter kick) 12-65, 7:11 2 14:49 D.Carpenter 34 yd. Field Goal 10-52, 3:58 2 7:46 D.Carpenter 43 yd. Field Goal 12-71, 4:40

Б0.	
24	13
32-134	22-90
244	187
378	277
39-27-0	27-17-0
2-2	3-18
4-40.8	6-52.2
0-0	5-1
6-60	9-74
36:11	23:49
	32-134 244 378 39-27-0 2-2 4-40.8 0-0 6-60

RHF

RUSHING

PATRIOTS: L. Blount 13-54; J. Brissett 4-23; J. White 4-12; J. Edelman 1-1 BILLS: L. McCoy 19-70; M. Gillislee 6-30; T. Taylor 5-28; B. Tate 1-4; J. Felton 1-2

ASSING

PATRIOTS: J. Brissett 17-27, 205 yards **BILLS**: T. Taylor 27-29, 246 yards, 1 TD

RECEIVING

PATRIOTS: M. Bennett 5-109; J. White 5-50; L. Blount 3-4; B. Bolden 2-15; J. Edelman 1-16; R. Gronkowski 1-11 BILLS: R. Woods 7-89; L. McCoy 6-38, C. Clay 5-47; W. Powell 4-22, N. O'Leary 2-20; M. Gillislee 1-13; M. Goodwin 1-12; J. Felton 1-5

REGULAR SEASON WEEK 5 - Bills 30, Rams 19 October 9, 2016 - LA Coliseum - 83,679

The Buffalo Bills won their third consecutive game by downing the Los Angeles Rams 30-19 in their first game in Los Angeles since 1983. With the win, Buffalo rises to 3-2 on the season.

Running back LeSean McCoy rushed averaged 8.3 yards per carry and totaled 150 yards on the ground, his highest output in two years. Quarterback Tyrod Taylor threw for a pair of touchdowns and added 28 yards on the ground and running back Mike Gillislee scored on a five yard rush. Tight end Charles Clay had his most efficient game of the year with five receptions for 73 yards.

On the defensive side of the ball, LB Lorenzo Alexander notched 3.0 sacks to extend his sack streak to five games and push his total to an NFL-high 7.0 sacks. In his return to the stadium where he starred at USC, CB Nickell Robey-Coleman recorded two interceptions and took one back 41 yards for a touchdown. Rookie DT Adolphus Washington added his first career sack on the day as well.

Leading the way for the Rams was RB Todd Gurley, who totaled a season-high 108 total yards and one touchdown. Quarterback Case Keenum threw for 271 yards, WR Tavon Austin caught seven passes for 59 yards and added 26 yards on the ground and WR Kenny Britt recorded a game-high 75 receiving yards.

TEAM	1	2	3	4	Final
BILLS	7	9	7	7	30
RAMS	3	10	3	3	19

TEAM	QTR.	TIME	SCORING PLAY	DRIVE	SCORE
Rams	1	9:31	G.Zuerlein 37 yd. Field Goal	12-60, 5:29	0-3
Bills	1	2:22	J.Hunter 4 yd. pass from T.Taylor (D.Carpenter kick)	12-76, 7:09	7-3
Bills	2	13:59	M.Gillislee 5 yd. run (kick blocked)	2-63, 1:01	13-3
Rams	2	7:46	G.Zuerlein 32 yd. Field Goal	5-52, 2:33	13-6
Rams	2	1:56	T.Gurley 1 yd. run (G.Zuerlein kick)	8-64, 4:39	13-13
Bills	2	0:00	D.Carpenter 23 yd. Field Goal	10-70, 1:56	16-13
Rams	3	8:05	G.Zuerlein 54 yd. Field Goal	9-48, 5:13	16-16
Bills	3	3:54	N.Robey-Coleman 41 yd. interception return (D.Carpenter kick)	N/A	23-16
Rams	4	5:51	G.Zuerlein 22 yd. Field Goal	13-89, 8:16	23-19
Bills	4	2:37	M.Goodwin 6 yd. pass from T.Taylor (D.Carpenter kick)	3-25, 1:04	30-19

	BUF	LA
First Downs	15	23
Rushes-Yards	27-193	29-102
Net Passing Yards	112	243
Total Net Yards	305	345
Passing (A-C-I)	23-12-0	31-21-2
Sacked by Opp.	2-12	4-28
Punts-Average	6-46.0	2-54.5
Fumbles-Lost	1-0	2-1
Penalties	7-60	6-40
Time of Poss.	24:26	35:34

RUSHING

RAMS: T. Gurley 23-72; T. Austin 3-26; M. Brown 2-2; B. Marquez 1-2 **BILLS**: L. McCoy 18-150; T. Taylor 5-28; M. Gillislee 2-6; J. Felton 1-6; R. Bush 1-2

PASSING

RAMS: C. Keenum 21-31, 271 yards, 2 INT

BILLS: T. Taylor 12-23, 124 yards, 2 TDs

RECEIVING

RAMS: T. Austin 7-59; K. Britt 5-75; B. Quick 3-51; T. Gurley 3-36; L. Kendricks 2-24; M. Brown 1-26

BILLS: C. Clay 5-73; R. Woods 2-26; M. Goodwin 2-13; L. McCoy 2-8, J. Hunter 1-

REGULAR SEASON WEEK 6 – Bills 45, 49ers 16 October 16, 2016 – New Era Field – 70,003

The Buffalo Bills used a 312 yard rushing performance to gash the San Francisco 49ers 45-16 at New Era Field. With 491 yards of total offense, their most since the 2010 season, the Bills have won four games in a row for the first time since ripping off four straight to open the 2008 season.

Running back LeSean McCoy ran for 140 yards and three touchdowns on 19 carries, his fourth straight game with over 100 yards from scrimmage. McCoy became the third running back to rush for 140 yards and three touchdowns on under 20 carries since entering the league in 2009. With his week six performance, McCoy now leads the AFC in rushing.

Quarterback Tyrod Taylor tossed two touchdowns and added 68 yards on the ground to push his season total to 236, the highest rushing total in the league amongst quarterbacks. Running back Mike Gillislee chipped in 60 yards and a touchdown on the ground, WR Robert Woods caught his first touchdown of the season and WR Justin Hunter caught his second touchdown in as many games since debuting with Buffalo.

Defensively, LB Preston Brown led the way with nine tackles, rookie DE Adolphus Washington recorded a sack for the second straight game and LB Lorenzo Alexander became the first Bills linebacker to ever have a six-game sack streak while pushing his season total to 8.0 on the year, the most in the NFL. Defensive back Nickell Robey-Coleman forced a special teams fumble to account for his third turnover in two weeks.

For the 49ers, QB Colin Kaepernick threw for 187 yards and a touchdown while adding 66 yards on the ground in his season debut. Wide receiver Torrey Smith recorded a game-high 76 receiving yards and LB Nick Bellore led the game with 12 tackles and forced a fumble.

TEAM	1	2	3	4	Final
BILLS	7	10	7	21	45
49ers	3	10	0	3	16

TEAM	QTR.	TIME	SCORING PLAY	DRIVE	SCORE
49ers	1	5:43	P.Dawson 33 yd. Field Goal	7-13, 3:53	0-3
BILLS	1	0:14	L.McCoy 4 yd. run (D.Carpenter kick)	11-75, 5:29	7-3
49ers	2	13:56	T.Smith 53 yd. pass from C.Kaepernick (P.Dawson kick)	4-75, 1:18	7-10
BILLS	2	10:18	L.McCoy 12 yd. run (D.Carpenter kick)	7-75, 3:38	14-10
49ers	2	5:54	P.Dawson 48 yd. Field Goal	9-59, 4:24	14-13
BILLS	2	0:21	D.Carpenter 40 yd. Field Goal	14-53, 5:33	17-13
BILLS	3	2:34	J.Hunter 30 yd. pass from T.Taylor (D.Carpenter kick)	4-60, 1:55	24-13
49ers	4	14:48	P.Dawson 47 yd. Field Goal	8-46, 2:46	24-16
BILLS	4	10:53	L.McCoy 18 yd. run (D.Carpenter kick)	8-75, 3:55	31-16
BILLS	4	10:32	R.Woods 5 yd. pass from T.Taylor (D.Carpenter kick)	1-27, 0:11	38-16
BILLS	4	5:34	M.Gillislee 44 yd. run (D.Carpenter kick)	7-73, 3:25	45-16

	БОГ	3F
First Downs Rushes-Yards Net Passing Yards Total Net Yards Passing (A-C-I) Sacked by Opp. Punts-Average Fumbles-Lost Penalties Time of Poss.	29 44-312 179 491 28-17-0 3-0 3-50.7 3-2 7-71 35:11	16 28-133 167 300 29-13-0 3-20 5-41.8 2-1 6-52 24:49

DITE

RUSHING

49ers: C. Kaepernick 8-66; C. Hyde 14-52; M. Davis 5-13; S. Draughn 1-2 **BILLS**: L. McCoy 19-140; T. Taylor 8-68; M. Gillislee 6-60; J. Williams 5-21; E. Manuel 3-11; R. Bush 2-6; R. Woods 1-6

PASSING

49ers: C. Kaepernick 13-29, 187 yards, 1

BILLS: T. Taylor 17-26, 179 yards, 2 TDs: E. Manuel 0-2. 0 yards

RECEIVING

49ers: T. Smith 3-76; Q. Patton 4-52; V. McDonald 2-25; R. Streater 1-16; J. Kerley 2-12; M. Davis 1-6

BILLS: C. Clay 5-52; R. Woods 5-44; J. Hunter 1-30; N. O'Leary 2-29; M. Goodwin 2-22; L. McCoy 1-2

REGULAR SEASON WEEK 7 – Bills 25, Dolphins 28 October 23, 2016 – Hard Rock Stadium – 65,658

The Buffalo Bills were unable to win their fifth straight game, losing a close contest to the Miami Dolphins, 28-25, at Hard Rock Stadium. With the result, Buffalo slips to 4-3 on the season.

Quarterback Tyrod Taylor threw for 221 yards and a touchdown and added 35 yards and a score on the ground, his fourth career game with a touchdown on the air and ground. Receiver Marquise Goodwin caught four passes for 93 yards and a 67 yard touchdown and RB Reggie Bush added his first Bills touchdown in the fourth quarter.

Defensively, LB Lorenzo Alexander extended his sack streak to seven games and upped his NFL-high total to 9.0 on the year. Defensive back Ronald Darby added a game-high eight solo tackles and safety Corey Graham added three passes defensed.

Wide receiver Brandon Tate added 71 total return yards and 31 yards receiving.

Running back Jay Ajayi led the Dolphins with 214 yards rushing and one score. Kenny Stills added five catches for 100 yards, including a 66-yard receiving touchdown, and WR Jarvis Landry had 78 yards through the air. Cameron Wake had a game-high 1.5 sacks for the Dolphins, who had four total as a team.

TEAM	1	2	3	4	Fina
BILLS	3	7	7	8	25
DOLPHINS	3	3	8	14	28

TEAM	QTR.	TIME	SCORING PLAY	DRIVE	SCORE
Dolphin:	s 1	7:28	A.Franks 36 yd. Field Goal	15-64, 7:32	0-3
Bills	1	0:49	D.Carpenter 29 yd. Field Goal	6-20, 1:59	3-3
Bills	2	11:47	T.Taylor 10 yd. run (D.Carpenter kick)	7-40, 2:50	10-3
Dolphin	s 2	3:47	A.Franks 33 yd. Field Goal	12-58, 8:00	10-6
Bills	3	5:51	M.Goodwin 67 yd. pass from T.Taylor (D.Carpenter kick)	1-67, 0:09	17-6
Dolphin	s 3	0:18	J.Ajayi 4 yd. run (R.Tannehill-J.Landry pass)	10-75, 5:33)	17-14
Dolphin	s 4	3:56	D.Williams 12 yd. run (A.Franks kick)	6-64, 3:49	17-21
Dolphin	s 4	2:24	K.Stills 66 yd. pass from R.Tannehill (A.Franks kick)	3-70, 1:03	17-28
Bills	4	0:14	R.Bush 1 yd. run (T.Taylor-R.Bush pass)	13-75, 2:10	25-28

	BUF	MIA
First Downs	16	26
Rushes-Yards	22-67	41-256
Net Passing Yards	200	198
Total Net Yards	267	454
Passing (A-C-I)	28-14-0	25-15-0
Sacked by Opp.	4-21	1-6
Punts-Average	7-41.1	5-25.0
Fumbles-Lost	0-0	0-0
Penalties	6-45	13-116
Time of Poss.	22:58	37:02

RUSHING

DOLPHINS: J. Ajayi 28-214; R. Tannehill 6-21; D. Williams 4-16; A. Foster 3-5 BILLS: T. Taylor 7-35; M. Gillislee 5-20; L. McCoy 8-11; R. Bush; J. Felton

PASSING

DOLPHINS: R. Tannehill 15-25, 204, 1 TD

BILLS: T. Taylor 14-28, 221, 1 TD

RECEIVING

DOLPHINS: K. Stills 5-100; J. Landry 5-78; D. Parker 3-20; A. Foster 1-4; J. Ajayi 1-2

BILLS: M. Goodwin 4-93; B. Tate 2-31; C. Clay 2-29; J. Hunter 2-25; W. Powell 2-23; R. Bush 1-13; N. O'Leary 1-7

REGULAR SEASON WEEK 8 – Bills 25, Patriots 41 October 30, 2016 – New Era Field – 70,442

The Buffalo Bills were defeated by the New England Patriots, 41-25, at New Era Field to fall to 4-4 at the midway point of the season.

Running back Mike Gillsilee ran for a season-high 85 rushing yards to pace a 167 yard rushing performance for the Bills, which included four rushers having a carry of over 10 yards. Quarterback Tyrod Taylor threw for 183 yards and added a career-long touchdown run of 26 yards. Wide-out Walter Powell had a career-high 59 receiving yards and RB Reggie Bush added a season-high 94 all-purpose yards for the Bills.

On the defensive side of the ball, LB Zach Brown added 11 tackles to push his season-total an NFL-high 87, 13 more than the next best tackler. Rookie Shaq Lawson added his first career sack in his first home game, LB Preston Brown contributed his first career sack, DT Marcell Dareus added a sack in his first game of the year and LB Zach Brown and DT Kyle Williams had sacks to lead the Buffalo defense.

New England was anchored by Tom Brady's 315 passing yards and four touchdowns on the day. Tight end Rob Gronkowki caught five passes for 109 yards and a touchdown, WR Chris Hogan hauled in four passes for 91 yards and a score and DE Trey Flowers chipped in a game-high two sacks for the winning side.

TEAM	1	2	3	4	Final
BILLS	3	7	7	8	25
PATRIOTS	14	10	14	3	41

ı	TEAM	QTR.	TIME	SCORING PLAY	DRIVE	SCORE
I	Bills	1	11:05	D.Carpenter 23 yd. Field Goal	10-70, 3:55	3-0
I	Patriots	1	4:35	D.Amendola 9 yd. pass from T.Brady (S.Gostkowski kick)	14-70, 6:30	3-7
I	Patriots	1	1:33	C.Hogan 53 yd. pass from T.Brady (S.Gostkowski kick)	3-45, 2:08	3-14
I	Bills	2	6:26	M.Gillislee 3 yd. run (D.Carpenter kick)	5-59, 2:14	10-14
I	Patriots	2	4:18	R.Gronkowski 53 yd. pass from T.Brady (S.Gostkowski kick)	4-79, 2:08	10-21
I	Patriots	2	0:00	S.Gostkowski 51 yd. Field Goal	5-28, 0:27	10-24
l	Patriots	3	14:00	J.Edelman 12 yd. pass from T.Brady (S.Gostkowski kick)	2-24, 1:00	10-31
I	Bills	3	7:57	T.Taylor 26 yd. run (D.Carpenter kick)	13-75, 6:03	17-31
I	Patriots	3	3:05	L.Blount 1 yd. run (S.Gostkowski kick)	12-75, 4:52	17-38
I	Patriots	4	7:06	S.Gostkowski 32 yd. Field Goal	13-76, 7:49	17-41
١	Bills	4	0:30	J.Williams 1 yd. run (E.Manuel-N.O'Leary pass)	6-66, 1:56	25-41

	BUF	NE
First Downs	25	23
Rushes-Yards	26-167	23-72
Net Passing Yard	ds 209	285
Total Net Yards	376	357
Passing (A-C-I)	40-20-0	33-22-0
Sacked by Opp.	2-9	5-30
Punts-Average	3-43.7	3-44.7
Fumbles-Lost	2-0	1-0
Penalties	12-84	10-116
Time of Poss.	30:09	29:51

RUSHING

PATRIOTS: L. Blount 18-43; J. White 2-15; T. Brady 1-15; J. Edelman 1-0; J. Garoppolo 1-minus-1

BILLS: M. Gillislee 12-85; T. Taylor 5-48; C. Schmidt 1-16; B. Tate 1-14; J. Williams 5-12; R. Bush 2-minus-8

PASSING

PATRIOTS: T. Brady 22-33, 315 yards, 4 TD's

BILLS: T. Taylor 19-38, 183 yards; E. Manuel 1-2, 35 yards

RECEIVING

PATRIOTS: R. Gronkowski 5-109, C. Hogan 4-91, J. Edelman 4-37, M. Bennett 4-35, D. Amendola 3-29, J. White 2-14 BILLS: W. Powell 3-59, R. Woods 4-50, R. Bush 2-34, J. Felton 2-26, B. Tate 2-17, N. O'Leary 1-10, M. Gillislee 3-9, J. Hunter 1-7, C. Clay 1-6

REGULAR SEASON WEEK 9 – Bills 25, Seahawks 31 November 7, 2016 – CenturyLink Field – 69,084

The Buffalo Bills dropped a tightly contested match versus the Seattle Seahawks on their only Monday Night Football appearance of the season, losing 31-25 on the road. With the loss, the Bills head into the bye week at 4-5.

Buffalo racked up 425 total net yards of offense and scored on their first play from scrimmage for the first time since the 1998 season. LeSean McCoy paced a 162-yard team rushing performance with a game-high 85 yards, QB Tyrod Taylor added 43 yards and a touchdown on the ground and RB Mike Gillislee had 32 yards rushing and a score for the Bills. McCoy also chipped in 35 receiving yards to finish the day with over 100 yards from scrimmage.

Taylor threw for 289 yards, his second highest total ever, and a touchdown to WR Justin Hunter, who is tied with WR Marquise Goodwin with a team-high three TDs on the season. Robert Woods caught a career-high 10 passes for a career-high 162 yards and Goodwin racked up 43 receiving yards of his own.

On the other side of the line of scrimmage, LB Lorenzo Alexander notched his NFL-leading 10th sack of the season, DT Kyle Williams added a sack, rookie DE Shaq Lawson had a sack for his second consecutive game and LB Jerry Hughes registered a sack and blocked punt on the day.

Seattle was led by QB Russell Wilson, who completed 77% of his passes for 282 yards and two touchdowns. Tight end Jimmy Graham recorded eight catches for 103 yards and two TDs, WR Doug Baldwin caught six passes for 89 yards and LB Bobby Wagner was responsible for 16 tackles and 0.5 sacks.

TEAM	1	2	3	4	Final
BILLS	14	3	0	8	25
SEAHAWKS	7	21	0	3	31

TEAM Q	TR. TIME	SCORING PLAY	DRIVE	SCORE					
Bills 1	13:32	T.Taylor 3 yd. run (D.Carpenter kick)	Taylor 3 yd. run (D.Carpenter kick) 1-3, 0:04						
Seahawks	1 12:21	R.Wilson 3 yd. run (S.Hauschka kick)	3-58, 1:11	7-7					
Bills 1 2:21 J.Hunter 5 yd. pass from T.Taylor (D.Carpenter kick) 17-75,10:00									
Seahawks	2 14:54	J.Graham 17 yd. pass from R.Wilson (S.Hauschka kick)	5-65, 2:27	14-14					
Bills 2	9:32	D.Carpenter 31 yd. Field Goal	12-62, 5:22	17-14					
Seahawks	2 4:29	C.Michael 3 yd. run (S.Hauschka kick)	3-40, 1:42	17-21					
Seahawks	2 1:00	J.Graham 18 yd. pass from R.Wilson (S.Hauschka kick)	6-68, 1:19	17-28					
Bills 4	14:26	M.Gillislee 1 yd. run (T.Taylor run)	13-82, 6:49	25-28					
Seahawks	4 9:49	S.Hauschka 49 yd. Field Goal	8-44, 4:37	25-31					

	BUF	SEA
First Downs	30	19
Rushes-Yards	38-162	12-33
Net Passing Yards	263	245
Total Net Yards	425	278
Passing (A-C-I)	27-39-1	20-26-0
Sacked by Opp.	5-26	4-37
Punts-Average	3-32.7	4-35.5
Fumbles-Lost	0-0	0-0
Penalties	11-115	10-75
Time of Poss.	40:17	19:43

RUSHING

SEAHAWKS: T. Lockett 1-13; R. Wilson 3-10; C. Prosise 3-9; C. Michael 5-1 **BILLS**: L. McCoy 21-85; T. Taylor 8-43; M. Gillislee 8-32; J. Felton 1-2

PASSING

SEAHAWKS: R. Wilson 20-26, 282 yards, 2 TDs

BILLS: T. Taylor 27-38, 289 yards, 1 TD, 1 INT

RECEIVING

SEAHAWKS: J. Graham 8-103; D. Baldwin 6-89; J. Kearse 2-36; T. Lockett 1-17; B. Williams 1-16; P. Richardson 1-15; C. Prosise 1-6

BILLS: R. Woods 10-162; M. Goodwin 4-43; L. McCoy 4-35; R. Bush 2-22; C. Clay 3-9; W. Powell 1-9; J. Hunter 1-5; M. Gillislee 2-6

DIIE

CIN

REGULAR SEASON WEEK 11 - Bills 16, Bengals 12 November 20, 2016 - Paul Brown Stadium - 61,356

The Buffalo Bills used an effective rushing attack and stingy defensive performance to top the Cincinnati Bengals 16-12 at Paul Brown Stadium. The win pulls the Bills even at 5-5 with four of the next five games at home.

RB Mike Gillislee stepped in for an injured LeSean McCoy and rushed for 72 yards on 14 carries. Before leaving the game, McCoy rushed for 33 yards and a touchdown and QB Tyrod Taylor chipped in 39 rushing yards to pace a 183-yard day.

Taylor had an efficient day through the air, spreading 19 completions and 166 yards amongst seven different receivers. WR Brandon Tate had a team-high and season-high 48 receiving yards, WR Robert Woods had 41 receiving yards in the first quarter and TE Charles Clay caught five passes for 23 yards.

Defensively, LB Zach Brown notched 12 tackles to push his season-total to a career-high 101 on the season. CB Stephon Gilmore recorded two interceptions for the second time this season, becoming the first Bill since Jairus Byrd in 2009 to record multiple 2+ INT games in a season, and added six tackles. Marcell Dareus and Adolphus Washington split a sack on the game's first play and the defense pitched a second half shutout to preserve the victory.

Cincinnati was led by QB Andy Dalton, who threw and ran for a touchdown. RB Jeremy Hill had a team-high 62 rushing yards, WR Tyler Boyd caught six passes for a game-high 54 yards and his first career touchdown and LB Vontaze Burfict had a game-high 13 tackles to go along with one sack.

TEAM	1	2	3	4	Final
BILLS	7	3	3	3	16
BENGALS	6	6	0	0	12

ı	IEAM	QIK.	HIME	SCORING PLAY	DRIVE	SCORE
l	Bills	1	8:52	L.McCoy 7 yd. run (D.Carpenter kick)	8-75, 4:23	7-0
l	Bengals	1	2:34	A.Dalton 2 yd. run (kick failed, hru)	13-75, 6:18	7-6
l	Bills	2	9:03	D.Carpenter 26 yd. Field Goal	45, 2:05	10-6
l	Bengals	2	3:10	T.Boyd 1 yd. pass from A.Dalton (kick failed, hru)	13-66, 5:53	10-12
l	Bills	3	10:25	D.Carpenter 54 yd. Field Goal	8-32, 4:35	13-12
l	Bills	4	12:05	D.Carpenter 20 yd. Field Goal	15-88, 8:12	16-12

	DUF	CIN
First Downs	20	23
Rushes-Yards	34-183	27-93
Net Passing Yards	159	207
Total Net Yards	425	278
Passing (A-C-I)	19-27-1	24-43-2
Sacked by Opp.	2-7	1-0
Punts-Average	5-38.4	6-44.5
Fumbles-Lost	1-0	2-0
Penalties	9-75	4-25
Time of Poss.	32:11	27:49

RUSHING

BENGALS: J. Hill 16-62; G. Bernard 7-21; A. Dalton 4-10

BILLS: M. Gillislee 14-72; T. Taylor 9-39; L. McCoy 5-33; J. Williams 4-26; P. Harvin 1-11; J. Felton 1-2

PASSING

BENGALS: A. Dalton 24-43, 207 yards, 1 TD, 2 INTs

BILLS: T. Taylor 19-27, 166 yards, 1 INT

RECEIVING

BENGALS: T. Boyd 6-54; G. Bernard 5-40; T. Eifert 3-37; B. LaFell 4-32; J. Wright 2-22; R. Burkhead 1-14; A. Erickson 1-7; J. Hill 1-1

BILLS: B. Tate 2-48; R. Woods 3-41; C. Clay 5-23; R. Bush 2-21; M. Goodwin 2-15; L. McCoy 2-12; P. Harvin 2-6

REGULAR SEASON WEEK 12 – Bills 28, Jaguars 21 November 27, 2016 – New Era Field – 67,849

The Buffalo Bills used a strong second-half performance to defeat the Jacksonville Jaguars, 28-21, at New Era Field Sunday. The win propels Buffalo to 6-5 and leaves them in the thick of the playoff hunt with five games remaining.

LeSean McCoy took his first carry of the third quarter for a career-long 75-yard touchdown run to spark the Buffalo offense. Shady finished the game with 103 yards and two scores on the ground, his 30th career 100-yard rushing game and seventh as a Bill, while adding 31 receiving yards for 134 total yards of offense.

Bills QB Tyrod Taylor added a score in the air and on the ground for the third time this season and WR Sammy Watkins returned from the IR list to have a game-high 80 receiving yards, including a 62-yard reception in the third quarter. Justin Hunter caught his fourth touchdown pass of the season in the fourth quarter, which served as the eventual gamewinner.

Marcell Dareus added a pair of sacks for the Bills to push his sack-streak to three games this season. Linebacker Preston Brown had a game-high 12 tackles and the Bills recorded four passes defensed while allowing a season-low 118 net passing yards.

Jacksonville QB Blake Bortles rushed for a career-high 81 yards and tossed two touchdowns to lead the Jacksonville offense, which rushed for a total of 183 yards. Wide receiver Marqise Lee caught four passes for a team-high 37 yards and a touchdown and Malik Jackson led the Jaguars' five-sack performance with two of his own.

TEAM	1	2	3	4	Fina
BILLS	0	6	14	8	28
JAGUARS	7	0	7	7	21

TEAM	QTR.	TIME	SCORING PLAY	DRIVE	SCORE
Jags	1	8:15	C.Ivory 2 yd. run (J.Myers kick)	11-75, 6:45	7-0
Bills	2	0:20	L.McCoy 7 yd. run (kick failed, wl)	5-22, 1:04	7-6
Bills	3	14:47	L.McCoy 75 yd. run (D.Carpenter kick)	1-75, 0:13	7-13
Jags	3	9:26	M.Lee 20 yd. pass from B.Bortles (J.Myers kick)	11-65, 5:21	14-13
Bills	3	3:00	T.Taylor 7 yd. run (D.Carpenter kick)	4-75, 1:34	14-20
Jags	4	14:52	A.Hurns 12 yd. pass from B.Bortles (J.Myers kick)	7-65, 3:08	21-20
Bills	4	10:46	J.Hunter 16 yd. pass from T.Taylor (L.McCoy run)	8-76, 4:06	21-28

	BUF	JAX	
First Downs	15	20	
Rushes-Yards	29-153	37-183	
Net Passing Yards	151	118	
Total Net Yards	304	301	
Passing (A-C-I)	18-12-0	26-13-0	
Sacked by Opp.	5-15	2-18	
Punts-Average	6-44.0	6-45.5	
Fumbles-Lost	0-0	2-0	
Penalties	6-31	6-60	
Time of Poss.	26:25	33:35	

RUSHING

JAGUARS: B. Bortles 8-81; C. Ivory 9-44; D. Robinson 13-39; T. Yeldon 6-17; M. Lee 1-2

BILLS: L. McCoy 19-103; T. Taylor 7-38; J. Williams 3-12

PASSING

JAGUARS: B. Bortles 13-26, 126 yards, 2 TDs

BILLS: T. Taylor 12-18, 166 yards, 1 TD

RECEIVING

JAGUARS: M. Lee 4-37; A. Robinson 2-24; B. Koyack 2-23; N. Sterling 2-16; A. Hurns 1-12; C. Ivory 1-11; T. Yeldon 1-3 BILLS: S. Watkins 3-80; L. McCoy 2-31; C. Clay 2-17; J. Hunter 1-16; M. Goodwin 2-13; B. Tate 1-8; W. Powell 1-1

2016 PLAYER PARTICIPATION

	GP/GS @BAL NYJ	ARI	@NE	@LA	SF	@MIA	NE	@SEA	@CIN	JAX	@OAK PIT	CLE	MIA	@NYJ
Albright, Bryson Alexander, Lorenzo Anderson, Colt Annen, Blake	0/0 IL PS 11/11 OLB OLB 2/0 IL IL 0/0 R R	PS OLB IL R	PS OLB P R	PS OLB P R	PS OLB R R	PS OLB R R	PS OLB R R	PS OLB R R	PS OLB R R	PS OLB R R				
Archer, Dri	0/0 DNR DNF	DNR	DNR	DNR	DNR	DNR	DNR	DNR	DNR	DNR				
Blanton, Robert Brown, Preston	10/2 P P 11/11 MIKE MIKI	P E MIKE	P MIKE	P MIKE	P MIKE	P MIKE	S MIKE	S MIKE	P MIKE	IR MIKE				
Brown, Sergio	2/0								Р	Р				
Brown, Zach Bryant, Corbin	11/11 WILL WIL 8/6 NT NT	L VVILL NT	NT	WILL NT	WILL P	WILL NT	WILL P	IL	WILL IL	WILL IL				
Bush, Reggie	9/0 P P	DNP	IL	Р	Р	Р	P	Р	Р	Р				
Carpenter, Dan Christian, Gerald	11/0 P P 3/0 PS PS	P PS	P PS	P P	P IL	P 	P P	P P	P IL	P 				
Clay, Charles	11/11 TE TE	TE	TE	TE	TE	TE	TE	TE	TE	TE				
Coleman, Deandre Darby, Ronald	0/0 PS PS 10/10 CB CB	PS DNP	PS CB											
Dareus, Marcell	3/2 SUS SUS		SUS	IL D	IL	IL D	Ρ	IL NT	DT	NT				
Douzable, Leger Dowling, Jonathan	11/3 P P 0/0 R R	P R	P R	P R	NT R	P R	DE R	NT R	P R	P R				
Dray, Jim	4/1 TE P	Р	Р		 DC			 DC	 DC					
Eagan, Ed Easley, Marcus	0/0 0/0 PUP PUF	PUP	 PUP	PS PUP	PS PUP	PS PUP	 PUP	PS PUP	PS PUP	PS PUP				
Enemkpali, IK	0/0 R R	R	R	R	R	R	R	R	R	R				
Felton, Jerome Ferguson, Reid	10/3 P 0/0	P 	P 	FB 	P 	P 	P 	FB PS	P PS	FB PS				
Fields, Carlos	0/0 PS PS	PS	PS	PS	PS	PS	 DC							
Frazier, Mose Gay, Jordan	0/0 2/0 P DNF	 P					PS 	PS 						
Garner, Manasseh	0/0			PS	PS	DNP		PS	PS	PS				
Gillislee, Mike Gilmore, Stephon	10/1 P P 11/11 CB CB	P CB	P CB	P CB	P CB	P CB	RB CB	P CB	P CB	IL CB				
Glenn, Cordy	9/9 LT DNF	DNP	LT											
Goodwin, Marquise Gragg, Chris	10/8 P P 0/0 R R	WR R	WR R	WR R	WR R	WR R	IL R	WR R	WR R	WR R				
Graham, Corey	11/11 S S	S	S	S	S	S P	S	S	S	S				
Groy, Ryan Hazel, Matt	0/0 PS PS	P PS	P PS	P PS	P PS	PS PS	P 	P 	C 	C 				
Henderson, Seantrel	1/0 SUS SUS 11/11 OLB OLB		SUS OLB	X OLB	IL OLB	IL OLB	IL OLB	IL OLB	Р	IL OLB				
Hughes, Jerry Humber, Ramon	11/11 OLB OLB	OLB P	P	P	P	P	P	P	P	P				
Hunter, Justin	7/4 2/2		IL 	P 	WR	WR 	WR	WR	P S	P S				
Ihedigbo, James Ikard, Gabe	2/0 PS P	Р	IL	IL	IL									
Incognito, Richie Jones, Cardale	11/11 LG LG 0/0 IL IL	LG IL	LG IL	LG IL	LG IL	LG IL	LG IL	LG IL	LG IL	LG IL				
Kouandjio, Cyrus	6/2 P LT	LT	IL	IL	IL	Р	Р	Ρ	IL	ΪĹ				
Lawson, Shaq Lewis, Dezmin	5/0 PUP PUP 0/0 PS PS	PUP PS	PUP PS	PUP PS	PUP PS	P PS	P PS	P PS	P PS	P PS				
Lewis, Patrick	0/0 IL IL	IL	İL	IL	IL	IL	IL	İL	DNP	DNP				
Listenbee, Kolby Manuel, EJ	0/0 NFI NFI 3/0 DNP P	NFI DNP	NFI DNP	NFI DNP	NFI P	NFI DNP	NFI P	NFI DNP	NFI DNP	NFI DNP				
McCoy, LeSean	10/10 RB RB	RB	RB	RB	RB	RB	IL	RB	RB	RB				
McCray, Lerentee Meeks, Jonathan	11/0 P P 11/0 P P	P P	P P	P P	P P	P P	P P	P P	P P	P P				
Miller, John	11/11 RG RG	RG	RG	RG	RG	RG	RG	RG	RG	RG				
Mills, Jordan Morgan, Marshall	11/11 RT RT 0/0	RT 	RT 	RT 	RT PS	RT PS	RT PS	RT 	RT 	RT 				
Ola, Michael	3/0		Р	Р	Ρ	IL	PS	PS	PS	PS				
O'Leary, Nick Parms, Damian	11/2 P P 0/0 PS PS	TE PS	TE PS	P PS	P PS	P PS	P 	P 	P 	P_ 				
Poehls, William	0/0	PS	PS	PS	PS	PS								
Powell, Walter Powell, Joe	9/2 IL P 0/0	P 	P 	P 	P 	FB 	WR PS	P PS	IL PS	P PS				
Ragland, Reggie	0/0 R R	R	R	R	R	R	R	R	R	R				
Roberson, Marcus Robey-Coleman, Nickell	2/0 PS PS 1 10/2 P P	PS P	PS P	PS P	PS DB	PS P	P DB	PS P	IL P	P P				
Salas, Greg	2/1 P WR	İL	IL	R	R	R	R							
Sanborn, Garrison Schmidt, Colton	11/0 P P 11/0 P P	P P	P P	P P	P P	P P	P P	P P	P P	P P				
Seymour, Kevon	10/1 IL P	Р	P	Р	Р	Р	P	СВ	Р	Р				
Spikes, Brandon Tate, Brandon	8/0 P IL 10/1 P P	P P	P P	P P	P P	P P	P WR	P IL	IL P	IL P				
Taylor, Tyrod	11/11 QB QB	QB	QB	QB	QB	QB	QB	QB	QB	QB				
Thomas, Phillip	0/0 R R	R	R	R	R	R	R	R	R	R				

Valles, Max	0/0	PS	PS	PS	PS	PS	PS	PS	PS	PS	PS	PS
Washington, Adolphus	11/7	DE	DE	DE	DE	DE	Р	DE	Ρ	Р	DE	DE
Washington, Corey	0/0					PS	PS	PS				
Watkins, Sammy	3/3	WR	WR	IL	R	R	R	R	R	R	R	WR
White, Corey	10/1	Ρ	Р	CB	Р	IL	Р	Р	Р	Р	Р	Р
Wilder Jr., James	0/0	R	R	R	R	R	R	R	R	R	R	R
Williams, Aaron	7/4	Р	Р	S	S	S	S	S	IL	R	R	R
Williams, Duke	9/2	S	S	Р	Р	Р	Р	Р	Р	Р		
Williams, Jonathan	6/0	IL	IL	Р	DNP	IL	Р	IL	Р	Р	Р	Р
Williams, Kyle	11/11	DT	DT	DT	DT	DT	DT	DT	DT	DT	DT	DT
Wood, Eric	9/9	С	С	С	С	С	С	С	С	С	R	R
Woods, Robert	9/8	WR	WR	WR	WR	WR	WR	IL	Р	WR	WR	IL
Worthy, Jerel	10/0	Р	Р	Р	Ρ	Р	Ρ	Ρ	IL	Р	Р	Ρ

LEGEND: List

P - Played

DNP - Did Not Play IR - Injured Reserve DNR - Did Not Report X - Roster Exempt

PS - Practice Squad $\,$ IL - Inactive List $\,$ R - Reserve $\,$ PSI - Practice Squad Injured SUS-Suspended PUP - Physically Unable to Perform $\,$ NFI - Non-Football Injury(---) = Not on

Team

DNR - Did Not Report

BILLS POST-GAME NOTES

Sun., Nov. 27, 2016 Bills (6-5) vs. Jaguars (2-9)



STREAKING AGAIN - Today's win is the Bills' 2nd in a row, giving the team its second winning streak of season (won 4 straight in games 3-6); the Bills have had multiple separate winning streaks in each of the last three seasons (3 streaks of 2 games each in 2014, 2 streaks of 2 games each in 2015) ... Buffalo had won three of last four in series vs. Jacksonville, and improved to 8-6 all-time in regular season series ... Buffalo is 6-5 for 2nd time in 3 years (also in 2014) ... the victory is the 14th in Head Coach Rex Ryan's tenure with the Bills, tying him with Mike Mularkey for 9th in team history; Ryan's .519 winning percentage (14-13) is 4th best in team history, behind Marv Levy (.615), Wade Phillips (.604), and Lou Saban (.598).

KEEPING THE SCOREBORD OPERATOR BUSY ... - With their 28-point output today, the Bills increased their season point total to 281 ... the figure is the 8th highest ever by a Bills team in its first 11 games, and are the most since the 1992 squad had 301.

... BUT NOT TOO BUSY — Today marked the 18th game in Bills history in which neither team attempted a field goal ... the last Bills game without a FG att. by either team was 12/17/06 vs. Mia. (Bills won 21-0-).

GROUND ATTACK KEEPS SCORING — With 3 rushing TDs today, the Bills increased their season total to 20 ... 20 rush TDs are already tied for 4th most in single season (also had 20 in 1962, 1973 & 1990) ... only seasons with more are 1975 (26), 1964 (25), and 1963 (21).

STINGY ON GIVEAWAYS — Neither team committed a turnover today, the 13th time in Bills history a game did not have a turnover; 3 of those games have occurred this season (also 10/23 at Mia. and 10/30 vs. N.E.) ... Today marked the 6th time this season without a giveaway, tying a team single-season record (also had 6 in 2015) ... Bills have committed 6 turnovers through 11 games, a new NFL record-low (entering this week, the old mark of 8 was set by K.C. in 2010 and matched by N.E. in 2012, G.B. in 2014, and G.B. and K.C. in 2015; Sea. also enters their 4:05 game today at T.B. with 6) ... Buffalo's +8 give/take margin for season is tied as the 7th best by the team after 11 games (also +8 in 2005 and 2014).

SACK ATTACK — The Bills recorded 2 sacks today, raising their season total to a league-high 33 (Sea. entered their 4:05 game at T.B. with 31, Car. entered their 4:25 game at Oak. with 30, and Den. enters tonight's game vs. K.C. with 29) ... figure is highest by a Bills team through 11 games since the 2014 squad recorded a club-record 46 ... 33 sacks are tied for 10th most by the Bills in the season's first 11 games (also had 33 in 1967).

17 .	JUSTIN HU	JNTER		WR, 4 th YEAR, TENNESSEE
RECEIVING Today Season Career	NO 1 7 75	YDS 16 87	TD 1 4 12	Scored TD on 16-yd rec. in 4th qtr. to give Bills 28-21 lead TD was 12th of NFL career, 4th this season (had 4-yd. scoring catch at L.A. 10/9, 30-yd. TD rec. vs. S.F. 10/16, and 5-yd. TD rec. at Sea. 11/7) 4 TDs in 2016 tie personal season high (also had 4 as rookie with Ten. in 2013) Has TD rec. in 2 of last 3 games and in 4 of 7 games played with Bills 8 of 12 career TDs have been gains of 16+ yds. Tyrod Taylor has thrown 4 of 12 career TDs, and is only QB with more than 2 (other QBs to throw TDs to Hunter: Ryan Fitzpatrick-2, Jake Locker-2, Zach Mettenberger-2, Marcus Mariota-1, Charlie Whitehurst-1)
				Has rec. in 35 of 43 career games played rec. in 5 of last 6 games (was held without rec. last week at Cin.) Today's rec. resulted in first down 56 of 75 career rec. (74.7%) have moved the chains

99	MARCE	LL DA	AREU	S
	SACKS	INT	FF	FR
Today	2.0	0	0	0
Season	3.5	0	0	0
Career	34.0	0	2	2
	BILLS RE			
171.0	Bruce Smith	1985-99		
78.0	Aaron Schob	el 2001-0	19	
61.5	Phil Hansen	1991-200	1	

- 52.5 Cornelius Bennett 1987-95
- 45.5 Ben Williams 1976-85 (unofficial)
- 43.0 Mario Williams 2012-15
- 39.0 Kyle Williams 2006-16
- 38.5 Darryl Talley 1983-94
- 37.0 Sherman White 1976-83 (unofficial)
- 34.0 Marcel Dareus 2011-16
- 33.0 Bryce Paup 1995-97

DT, 6TH YEAR, ALABAMA

Recorded <u>2 sacks</u> (in 1st and 2nd qtrs..) ... <u>7th career multi-sack game</u>, first since recording 3 vs. K.C., 11/9/14 ... has recorded multi-sack game in 5 of 6 NFL seasons

Along with full sack vs. N.E. 10/30 and shared sack at Cin. last week, has participated in sack in 3 straight games ... continues 6th sack streak of career, first since 3-game stretch in games 3-5, 2014 ... 4 of 6 career sack streaks have covered 3 or more games

34.0 sacks are 2nd most in Bills history by DT, behind Kyle Williams (39.0) ... moved into 10th place on club all-time sack chart, moving past Bryce Paup (33.0) (see list, left)

Sacks today are 2nd & 3rd of career vs. Jax. & first of QB Blake Bortles ... has takedowns against 18 NFL teams and 20 different QBs

Bills are 12-16 when Dareus participates in sack (5-2 with 2+, 2-1 with 3)

85 CH	ARLES	CLAY	
RECEIVING	REC	YDS	TD
Today	2	17	0
Season	36	323	0
Career	248	2,660	17
With Bills	87	851	3

TE, 6TH YEAR (2ND WITH BILLS), TULSA

2 rec. today ... has rec. in 57 of last 58 games (was held without rec. vs. Ari. 9/25/16 to snap career-long 49-game rec. streak)

Has 2+ rec in each of 10 games this season with a reception



RB. 8TH YEAR (2ND WITH BILLS). PITTSBURGH

<u> PEAN IN</u>	ICCUY	
ATT	YDS	TD
19	103	2
157	819	9
1,821	8,506	56
360	1,714	12
REC	YDS	TD
2	31	0
28	175	1
360	2,749	13
60	467	3
	ATT 19 157 1,821 360 REC 2 28 360	19 103 157 819 1,821 8,506 360 1,714 REC YDS 2 31 28 175 360 2,749

BILLS RECORD BOOK HIGHEST AVG. GAIN, RUSHING, CAREER (min. 200 att.)

- 4.97 C.J. Spiller 2010-14 (668-3,321)
- 4.80 O.J. Simpson 1969-77 (2,123-10,183)
- 4.76 LeSean McCoy 2015-16 (360-1,714)
- 4.52 Cookie Gilchrist 1962-64 (676-3,056)
- 4.41 Fred Jackson 2007-14 (1,279-5,646)

BILLS RECORD BOOK HIGHEST AVG. GAIN, RUSHING, SEASON (min. 100 att.)

- 6.03 O.J. Simpson 1973 (332-2,003)
- 6.01 C.J. Spiller 2012 (207-1,244)
- 5.52 O.J. Simpson 1975 (329-1,817)
- 5.49 Fred Jackson 2011 (170-934)
- 5.46 Tyrod Taylor 2015 (104-568)
- 5.35 Wayne Crow 1962 (110-589)
- 5.24 C.J. Spiller 2011 (107-561)
- 5.22 LeSean McCoy 2016 (157-819)
- 5.18 O.J. Simpson 1976 (290-1.503)
- 5.12 Cookie Gilchrist 1962 (214-1,096)

- Scored <u>2 TDs today</u>, on 7-yd. rush in 2nd qtr. and 75-yd. rush to open 2nd half ... <u>14th career game with 2+ TDs</u>, 2nd in 5 games and 3rd in 8 games (had 2 rushing TDs vs. Ari. 9/25 and 3 rushing TDs vs. S.F. 10/16) First Bill with 3 multi-TD games in one season since Willis McGahee had 5 in 2004 ... 31st Bill to record 3+ multi-TD games in career
- Has scored 69 overall TDs in NFL career, 56 via rush, 13 via rec. ... Is one of 3 active NFL players with 50+ rush TDs and 10+ rec. TDs, along with Frank Gore (74 rush, 15 rec., none Thu. for Ind. vs. Pit.) and Matt Forte (52 rush, 20 rec., playing 4:25 today for N.Y.J. vs. N.E.)
- Is one of 108 players in NFL history with 69+ TDs, but is one of only 3 active players with 65+ career TDs along with 7,500 rushing yds. and 2,500 rec. yds., along with Frank Gore (90 TD, 12,660 rush yds., 3,283 rec. yds., incl. Thu.'s game for Ind. vs. Pit.) and Matt Forte (72 TD, 9,334 rush yds., 4,295 rec. yds., playing 4:25 today for N.Y.J. vs. N.E.)
- Combined with TD rush at Cin. last week, now has 11 TD streaks in career ... TD streak is 2nd this season (also in games 3-4), becoming 2nd Bill in 2016 with multiple TD streaks (also Mike Gillislee, in games 5-6 & 8-9) ... is one of four Bills this season with TD streak, along with Gillislee (games 5-6 & 8-9), Justin Hunter (games 5-6), and Tyrod Taylor (games 7-9)
- Has TDs in 5 of last 8 games played and in 6 of first 10 games played this season ... Has scored TDs in 11 of last 20 games played and in 8 of last 15 contests
- 2nd TD today, covering 75 yds., is new career-long gain (previous long: 66-yd. TD as rookie with Phi. vs. N.Y.G., 11/1/09) ... longest rush by Bill since Fred Jackson's 80-yd. TD rush at N.Y.G., 10/16/11
- 2nd TD also gave Bills 13-7 lead ... 19 of 69 TDs have given his team a lead
- McCoy's teams are 34-18 when scoring TD (11-3 with 2, 3-0 with 3)
- 10 overall TDs in 2016 ... 25th time a Bill has had 10+ in season, first since Fred Jackson had 10 in 2013 ... McCoy is 17th player in team history to record a double-digit TD figure in a season
- Added 2-pt. conversion in 4th qtr. to give Bills 28-21 lead ... 2-point conversion was 3rd of career (others occurred on rec. with Phi. vs. Was., 11/29/09 and via rush, 10/25/15 at Jax.)
- 7th Bill with at least two 2-pt PATs in career, joining Richie Lucas (3), Daryle Lamonica (3), Warren Rabb (2), Eric Moulds (2), Tyrod Taylor (2), and Robert Woods (2)
- 35th 2-pt. PAT in club history ... Bills are now 9-23-3 when scoring 2-pt. PAT ... Bills have scored 4 two-pt. conversions this season, tying club single-season record (also had 4 in 1961)
- Game-high 103 rush yds. ... 30th career 100-yd. rushing game, 7th with Bills and 4th this season (had 110 vs. Ari. 9/25, 150 at L.A. 10/9, and 140 vs. S.F. 10/16) ... 30 career 100-yd. games ranks 4th among active NFL players ... only players with more: Adrian Peterson (49), Chris Johnson (40), and Frank Gore (40)
- 10th Bill with 7+ 100-yd. rushing games ... is tied with Antowain Smith (7) for 9th on club all-time list
 McCoy's teams are 27-3 when he has 100-yd. rushing game
- Raised career rushing yd. total to 8,506 ... figure now ranks 39th on league's all-time chart ... today moved past Willis McGahee (8,474) ... 91 behind #38 Jim Taylor (8,597)
- 1,714 rushing yds. with Bills now ranks 16th on club all-time list ... today moved past Roland Hooks (1,682) and is 457 behind #15 Curtis Brown (2,171)
- Has averaged 4.76 yds. per rush att. with Bills, the 3rd highest in team history (min. 200 att.), trailing only C.J. Spiller (4.97) and O.J. Simpson (4.80) (see list, left)
- Season rushing avg. of 5.22 ranks 8th on team chart (see list, left)
- With long gain today of 75 yds., has back-to-back games with 20+ yd. gain (had 21-yd. rush at Cin. last week) ... streak is 11th of career and 3rd this season (also in games 2-3 and 5-6)
- 2 rec. ... has rec. in 11 of last 12 games and 23 of last 25 games (was held without rec. 10/23 at Mia.) ... has rec. in 103 of 112 career games
- 25-yd. rec. in 4th qtr. is longest since 49-yd. catch with Phi. vs. Was., 11/17/13
 - 134 scrimmage yds. today (103 rush + 31 rec.) ... 61st career game with 100+ scrimmage yds. ... has 100+ scrimmage yds. in 6 of last 8 games (had 116 vs. Ari. 9/25, 108 at N.E. 10/2, 158 at L.A. 10/9, 142 vs. S.F. 10/16, and 120 at Sea. 11/7) ... has 100+ scrimmage yds. in 13 of last 18 games played
 - Remains 4^{th} among active NFL players with 61 career games with 100+ scrimmage yds., trailing only Adrian Peterson (70), Matt Forte (70), and Frank Gore (69) ... McCoy's teams are 36-25 when he gains 100+ yds. from scrimmage
- Career scrimmage yardage total now stands at 11,255 (8,506 rush + 2,749 rec.) ... figure now ranks 71st on NFL all-time list ... today moved past Priest Holmes (11,134), Leroy Moore (11,213), and Chad Johnson (11,234) ... within 150 or less of #70 Keenan McCardell (11,393)

(had

88 MARQ	UISE G	OODW	'IN	WR, 4 th YEAR, TEXAS
RECEIVING	NO	YDS	TD 🧀	2 rec extended rec. streak to 9 games, continuing 2 nd rec. streak of career and extending career-long (
Today	2	13	0	4-game streak as rookie in games 8-11, 2013)
Season	20	329	3 🚙	
Career	40	678	6	Both rec. today resulted in first down 29 of 38 career rec. (76.3%) have moved the chains

JAGUARS QB BLAKE BORTLES — Led Jax. with 81 rushing yds. ... most rushing yds. by QB vs. Bills since Russell Wilson had 92 vs. Sea., 12/16/12 ... 3rd QB since 1999 to have 80+ rush yds. vs. Bills, joining Wilson and Michael Vick (90 with Phi., 10/9/11).

Nov. 27, 2016 - Page 3

OB. 6TH YEAR (2ND WITH BILLS), VIRGINIA TECH 5 TYROD TAYLOR PASSING ATT COM **YDS** PCT TD INT Official W-L record as NFL starting QB is now 13-11 (was not credited with QB start when he Today 18 12 166 66.7 1 0 lined up at WR to begin 2015 opener vs. Ind.) 313 193 2,101 61.7 11 4 Season Engineered 76-yd. game-winning drive, culminating with 16-yd. TD pass to Justin Hunter with Career 728 454 5,335 62.4 31 12 10:46 remaining ... today marked his 2nd victory with Bills when trailing in 4th qtr. (also at Ten., With Bills 435 5,136 62.8 31 10 10/11/15) ... 96th time Bills have come back to win game in which they trailed in 4th qtr. ... RUSHING YDS TD Taylor is 16th OB in team history with 2+ 4th gtr. comeback victories Today 38 0 7-yd. TD rush in 3rd qtr. gave Bills 20-14 lead ... 10th career TD rush, 9th with Bills, 5th this season Season 70 439 4 (also had 20-yd. score vs. Ari. 9/25, 10-yd. score at Mia. 10/23, 26-yd. score vs. N.E. 10/30, and 1,143 9 202 Career 3-yd. score at Sea. 11/7) ... 3rd Bills QB with 9+ rushing TDs in career, joining Jack Kemp (25) With Bills 184 1,007 8 and Joe Ferguson (10) **BILLS RECORD BOOK** Has rushed for TDs in 4 of last 5 games ... 5 rushing TDs this season is new personal season MOST RUSHING TDs, QB, SEASON high (had 4 in 2015) ... 5th time a Bills QB has rushed for 5+ TDs in season, but first since Jack Jack Kemp, 1963 Kemp had 5 in 1966 (see list, left) Daryle Lamonica, 1964 Threw 16-yd. TD pass to Justin Hunter in 4th qtr. ... has TD pass in 18 of 25 games started Jack Kemp, 1964 Has thrown 31 TD passes as Bill, 9th on club all-time (see list, left) ... needs 2 to tie #8 J.P. Jack Kemp, 1966 Losman (33) Tyrod Taylor, 2016 M.C. Reynolds, 1961 6th time in career with passing TD and rushing TD in same game, 3rd this season (also at Mia. Jack Kemp, 1965 10/23 and at Sea. 11/7) ... Taylor is 2nd player in Bills history with 6+ such games in career with Tyrod Taylor, 2015 team, joining Jack Kemp (13) **BILLS RECORD BOOK** Career passer rating of 94.2 with Bills remains club record (min. 250 att.), ahead of 87.8 by Kyle MOST TOUCHDOWN PASSES, CAREER Orton (see list, left) 237 Jim Kelly 1986-96 435 completions as a Bill remain 10th on Bills all-time list ... 50 behind #9 Dennis Shaw (485) 181 Joe Ferguson 1973-84 5,136 passing yds. as a Bill remain 10th on Bills all-time list ... today became 10th Bills QB ever 80 Ryan Fitzpatrick 2009-12 with 5,000+ career passing yds. ... 603 yds. behind #9 Trent Edwards (5,739) 77 Jack Kemp 1962-69 Has averaged 7.41 yds. per att. as Bill, 2nd in team history, behind 7.42 by Jim Kelly (4,780-35,467) 55 Drew Bledsoe 2002-04 Completed 66.7% of pass att. today, increasing career completion rate with Bills to 62.77% ... 47 Doug Flutie 1998-2000 figure ranks 2nd on club chart (min. 250 att.), behind 64.21% by Kyle Orton (see list, left) 35 Dennis Shaw 1970-73 Did not throw interception today ... interception rate of 1.44% with Bills remains club career 33 J.P. Losman 2004-08 31 Tyrod Taylor, 2015-16 record (min. 250 att.), ahead of 2.24% by Kyle Orton (447-10) 27 Rob Johnson 1998-2001 38 rushing yds. today ... 20th time as Bill with 20+ rushing yds. in game, 10th in row ... streak is new Bills record, breaking mark set by Doug Flutie in games 1-9, 1999 ... Taylor is one of 2 Bills **BILLS RECORD BOOK** OBs with 10 or more games with 20+ rush vds. in a season (Taylor had 10 in 2015 and Doug HIGHEST PASSER RATING, CAREER (min. 250 att.) Flutie had club-record 13 in 1999) 94.2 Tyrod Taylor, 2015-16 20 games with 20+ rush vds, remain 2nd by OB on Bills all-time list, behind only Doug Flutie (24) 87.8 Kyle Orton, 2014 1,007 rushing yds. in career with Bills ... figure remains 3rd by OB in Bills history, behind only #2 85.5 Rob Johnson, 1998-2001 Jim Kelly (1,049) and #1 Joe Ferguson (1,174) ... is 3^{rd} QB in team history with 1,000+ rush yds. 84.4 Jim Kelly, 1986-96 ... now ranks 24th on Bills all-time rushing list; today moved past Jonathan Linton (1,002) ... 81.9 Frank Reich, 1985-94 within 75 yds. or less of #23 Jim Kelly (1,049), and #22 Wayne Patrick (1,084) **BILLS RECORD BOOK** 6-of-8 for 120 yds. on 4 TD drives HIGHEST COMPLETION PCT., CAREER (min. 250 att.) 64.21% Kyle Orton, 2014 (287-447) 62.77% Tyrod Taylor, 2015 (435-693) 60.93% Trent Edwards, 2007-10 (535-878) 60.48% Rob Johnson, 1998-2001 (401-663) 60.13% Jim Kelly, 1986-96 (2,874-4,780)

31 JONAT	HAN W	<u>'ILLIAI</u>	MS	rb, rookie, arkansas
RUSHING	ATT	YDS	TD	🦈 3 rush att., 12 yds has rush att. in 4 of last 5 games played
Today	3	12	0	
Season/Career	20	73	1	

19 WA	LTER PO	OWELL	-		WR, 2 ND YEAR (1 ST WITH BILLS), MURRAY STATE
RECEIVING	NO	YDS	TD	ap Control	1 rec. before leaving game with injury has rec. in 6 of last 8 games played has rec. in 4 straight games
Today	1	1	0		played, a new career-long streak (had 2-game stretch in games 3-4, 2016)
Season	14	142	0	~	Today's rec. did not result in first down 7 of 14 career rec. have moved the chains
Career	14	142	Λ		roday 5 rot. and not result in mot down 7 or 14 career ret. have moved the chains

52	PKE21	<u>ON RI</u>	KUW	<u>N</u>
	SACKS	INT	FF	FR
Today	0.0	0	0	0
Season	1.0	0	1	2
Career	1.0	3	2	4

TO DDEOTON DDOWN

LB, 3RD YEAR, LOUISVILLE

12 total tackles ... 8th time in NFL career with 10+ tackles, 2nd this season (had 16 vs. N.Y.J. 9/15)



14 SAMMY WATKINS

11 0/ 111	,,,	******	
RECEIVING	NO	YDS	TD
Today	3	80	0
Season	9	143	0
Career	134	2,172	15

BILLS RECORD BOOK MOST REC., FIRST 3 PRO SEASONS

- 178 Lee Evans, 2004-06 (46/48/84)
- 160 Jerry Butler, 1979-80 (48/57/55)
- 158 Andre Reed. 1985-86 (48/53/57)
- 138 Andre Reed, 1985-86 (48/53/5/
- 152 Robert Woods, 2013-14 (40/65/47)
- 138 Peerless Price, 1999-2000 (31/52/55) 134 Sammy Watkins, 2014-16 (65/60/9)
- 127 Thurman Thomas, 1988-90 (18/60/49)
- 120 Haven Moses, 1968-70 (42/39/39)
- 116 Eric Moulds, 1996-98 (20/29/67)
- 115 Ronnie Harmon 1986-88 (22/56/37)
- 111 Chris Burkett, 1985-87 (21/34/56) Josh Reed, 2002-03 (37/58/16)

BILLS RECORD BOOK MOST REC. YDS., FIRST 3 PRO SEASONS

- 2,878 Lee Evans, 2004-06
- 2,508 Jerry Butler, 1979-80
- 2,172 Sammy Watkins, 2014-16
- 2,128 Andre Reed, 1985-86
- 2,111 Haven Moses, 1968-70
- 2,050 Peerless Price, 1999-2000
- 1,941 Eric Moulds, 1996-98
- 1,914 Chris Burkett, 1985-87
- 1,838 Robert Woods, 2013-14

BILLS RECORD BOOK HIGHEST AVG. GAIN, REC., CAREER (min. 100 rec.)

- 18.12 James Lofton 1989-92 (151-2,736)
- 18.09 Haven Moses 1968-72 (146-2,641)
- 17.94 Elbert Dubenion 1960-68 (296-5,309)
- 17.28 Glenn Bass 1961-66 (162-2,799)
- 17.24 Frank Lewis 1978-83 (269-4,638)
- 16.70 Chris Burkett 1985-89 (137-2,288)
- 16.66 Paul Costa 1965-72 (102-1,699)
- 16.44 J.D. Hill 1971-75 (160-2,631) 16.32 Marlin Briscoe 1969-71 (133-2,171)
- 16.21 Sammy Watkins 2014-16 (134-2,172)

WR. 3RD YEAR, CLEMSON

3 rec. ... 134 rec. in first 3 NFL seasons ... figure remains 6th on Bills' all-time (see list, left)

Has rec. in 31 of 32 career games ... only game held without rec. was '15 opener vs. Ind. ... has rec. in last 15 games played, 2nd longest active streak on team, behind Robert Woods' 16-gamer

Has 2+ rec. in last 13 games with reception

2,172 rec yds. ranks 22nd on Bills all-time list ... today moved past Scott Chandler (2,120) and Marlin Briscoe (2,171) ... 116 behind #21 Chris Burkett (2,288) and 132 behind #20 Jay Riemersma (2,304) ... also 159 behind #19 Robert Woods (2,331)

2,172 rec. yds. now ranks 3rd among Bills for rec. yds. in first 3 NFL seasons (see list, left)

2 rec. today resulted in a first down ... 94 of 134 career rec. (70.2%) have moved the chains, as have last 43 of last 58 (74.1%)

Averaging 16.21 yds. per reception in career ... average ranks 10th in club records among player with 100+ receptions (see list, left)

15 BRANDON TATE

RECEIVING NO **YDS** TD 0 Today 8 7 104 0 Season 64 1,005 Career 6 PUNT RET. NO YDS AVG TD 2 43 21.5 0 Today Season 18 208 11.6 0 172 1,623 9.4 1 Career AVG TD KICKOFF RET. NO YDS 25 25.0 0 Today 1 15 367 24.5 0 Season 24.6 Career 205 5,047 2

WR, 8TH YEAR (1ST WITH BILLS), NORTH CAROLINA

1 rec. ... extended rec. streak to 4 games, longest streak since 4-game stretch in games 5-8, 2014 with Cin. ... streak is 11th of NFL career

Returned 2 punts for 43 yds. ... has PR in 70 of last 90 NFL games ... has PR in 10 straight games, longest streak since 11-game stretch with Cin. in games 2-12, 2015

Has 172 PR in NFL career ... Needs 28 to become 41st player in league history with 200+

Has 1,623 PR yds. in NFL career ... Needs 377 to become 38th player in league history with 2,000+ Longest punt return today covered 43 yds., longest since 49-yd. return with Cin. vs. Den., 12/22/14 ...

longest return by Bill since Marcus Thigpen had 75-yd. TD, 12/14/14 vs. G.B. ... longest non-scoring PR by Bill since C.J. Spiller had 45-yd. return, 11/20/11 at Mia.

Along with 20-yd. return last week at Cin., has 20+ yd. PR in back-to-back games for 3rd time in career, first streak since games 14-15, 2014 with Cin. (30-yd. return at Cle. 12/14 and 49-yd. return vs. Den. 12/22) Returned 1 kickoff for 25 yds. ... Has KOR in 83 of 108 career NFL games

Has 205 KOR in NFL career ... now tied for 37th on NFL all-time KOR chart ... today tied Andre Davis (205) ... within 5 or less of #36 Terrence McGee (207) and #35 Reggie Swinton (208)

Ranks 4th among active players on KOR list, trailing Darren Sproles (331, playing Mon. night for Phi. vs. G.B.), Ted Ginn Jr. (298, playing 4:25 today for Car. at Oak.), and Devin Hester (292, incl. 3 today for Bal. vs. Cin.)

Has 5,047 KOR yds. in NFL career ... remains 31st on league all-time list; within 100 or less of #30 Herschel Walker (5,084) and #29 Terrence Wilkins (5,091)

Ranks 4th among active players on KOR yardage list, trailing Darren Sproles (8,350, playing Mon. night for Phi. vs. G.B.), Devin Hester (7,276, incl. 63 today for Bal. vs. Cin.), and Ted Ginn Jr. (6,786, playing 4:25 today for Car. at Oak.)

Nov. 27, 2016 - Page 5

2 DAN CARPENTER

K. 9TH YEAR (4TH WITH BILLS), MONTANA

SCORING	XP-ATT	FG-ATT	PTS
Today	2-3	0-0	2
Season	27-30	14-18	69
Career	278-289	231-273	971
With Bills	124-134	104-119	436

BILLS RECORD BOOK MOST CONSECUTIVE GAMES SCORING

92 Scott Norwood.

9/7/86 vs. N.Y.J.-12/22/91 vs. Det. 60 Steve Christie,

11/21/93 vs. Ind.-10/5/97 vs. Det.

59 Dan Carpenter.

9/8/13 vs. N.E.- 11/27/16 vs. Jax. 56 Rian Lindell.

9/14/09 at N.E.- 12/30/12 vs. N.Y.J. 54 Steve Christie,

10/20/97 at Ind.-11/26/00 at T.B.

BILLS RECORD BOOK MOST POINTS, CAREER

1,011 Steve Christie K 1992-2000

Rian Lindell K 2003-12 980

Scott Norwood K 1985-91 670

Thurman Thomas RB 1988-99 Andre Reed WR 1985-99

Dan Carpenter K 2013-16

O.J. Simpson RB 1969-77

John Leypoldt K 1971-76 298 Eric Moulds WR 1996-2005

260 Lee Evans WR 2004-10

BILLS RECORD BOOK MOST FIELD GOALS, CAREER

234 Steve Christie, 1992-2000

225 Rian Lindell, 2003-12

133 Scott Norwood, 1985-91

104 Dan Carpenter, 2013-16

74 John Leypoldt, 1971-76

PUNTING

2 pts. today ... raised career point total to 971 ... remains 60th on NFL all-time scoring chart ... within 15 pts. or fewer of #59 LaDainian Tomlinson (972) and #58 Sam Baker (977)

Has scored in all 59 games played with Bills ... streak is 3rd longest in team history (see list, left)

Personal point streak extended to 93 games (scored in last 34 games with Mia., 2010-12)

436 pts, in Bills career remains 6th on club all-time list (see list, left) ... 86 behind co-#4s Thurman Thomas and Andre Reed (522 each)

Did not attempt FG today ... first game without FG att. since 10/18/15 vs. Cin.

231 FG in NFL remain tied for 47th on league all-time FG list ... today was matched by Mike Nugent (231, incl. 2 today for Cin. at Bal.) ... within 5 or fewer of #46 Lou Groza (234) and #45 Todd Peterson (235)

104 FGs with Bills remain 4th on team all-time FG list, 29 behind #3 Scott Norwood (133)

Bills all-time FG accuracy leader (min. 50 att.) with success rate of 87.39% (104 of 119), ahead of #2 Rian Lindell (83.33%, 225 of 270)

2-3 on PAT kicks today ... 124 PAT kicks with Bills remain 5th on club all-time chart ... 23 behind #4 John Leypoldt (147)

6 COLTON SCHMIDT NO

YDS

AVG

Averaged 44.0 yds. per punt today, reducing career average to 44.04 ... figure remains 2nd on club all-time average chart (see list, left)

P, 3RD YEAR, CALIFORNIA-DAVIS

264 44.0 Today 6 52 2,201 42.3 Season Career 220 9,690 44.0

BILLS RECORD BOOK HIGHEST PUNTING AVERAGE. CAREER (min. 100 punts)

44.73 Shawn Powell 2012-13 (100-4,473) 44.04 Colton Schmidt 2014-16 (220-9,690)

43.74 Brian Moorman 2001-13 (923-40,370) 42.12 Paul Maguire 1964-70 (552-23,249)

41.74 Mary Bateman 1974-77 (262-10,937)

41.67 Billy Atkins 1960-63 (174-7,251)

40.60 Chris Mohr 1991-2000 (769-31.220)

40.48 John Kidd 1984-89 (446-18,055)

39.66 Spike Jones 1971-74 (253-10,035)

39.22 Greg Cater 1980-83 (277-10,864)

220 career punts remain 8th on Bills all-time list ... 33 behind #7 Spike Jones (253)

Did not have a punt today which gave Jaguars ball inside 20 ... has at least one "in-the-20" in 34 of 43 games of NFL career ... 2nd game this season without an "inside-the-20", first since 10/2 at N.E. ... snapped streak of 6 games with at least one

70 of 220 career punts (31.8%) have pinned opponent inside their 20 ... remains 5th on Bills career list for inside-the-20s, 41 behind #4 John Kidd (111)

Longest punt today covered 57 yds. ... has 50+ yd. punt in 5 of last 6 games ... has 50+ yd. kick in 29 of 42 games of NFL career and in 7 of 11 games this season

Had 2 punts of 50+ yds. today ... 19th time in career with multiple 50-yd. kicks in a game, 3rd in 7 games



LAST WEEK

Flip Card and Gamebook

Regular Season Game #11

Buffalo Bills vs. Jacksonville Jaguars Sunday, November 27, 2016

2	NAME POS
2	Dan CarpenterK
က	EJ ManuelQB
2	Tyrod TaylorQB
9	Colton SchmidtP
7	Cardale JonesQB
10	8
=	
15	
17	
10	Walter PowellWR
20	
21	Coleman
22	
24	
25	LeSean McCoyRB
26	Robert BlantonS
27	James IhedigboS
28	Ronald DarbyCB
29	Kevon SeymourCB
30	
31	iams
35	Mike GillisleeRB
36	Jonathan MeeksS
38	Sergio BrownS
39	u
45	Jerome FeltonFB
20	Ramon HumberLB
21	
52	Preston BrownLB
23	Zach BrownLB
22	Jerry HughesLB
99	Lerentee McCrayLB
22	Lorenzo AlexanderLB
64	Richie IncognitoG
9	Garrison SanbornLS
99	Seantrel HendersonT
29	Patrick LewisC
71	Cyrus KouandjioT
72	Ryan GroyG
92	John MillerG
77	Cordy GlennT
79	Jordan MillsT
84	Nick O'LearyTE
85	Charles ClayTE
87	Gerald ChristianTE
88	Marquise GoodwinWR
06	Shaq LawsonLB
91	Leger DouzableDE
92	Adolphus WashingtonDT
3	



3UFFALO BILLS vs. JACKSONVILLE JAGUARS

New Era Field, Orchard Park, New York Sunday, November 27, 2016 - 1:00 PM





Rashad Greene Sr.

Allen Robinson

Denard Robinson

Arrelious Benn

Prince Amukamara

Aaron Colvin

T.J. Yeldon

Peyton Thompson

JAGUARS

										31 Jonathan Williams	
ENSE	17 Justin Hunter						87 Gerald Christian	7 Cardale Jones		22 Reggie Bush	11 Percy Harvin
BILLS OFFENSE	19 Walter Powell	71 Cyrus Kouandjio		67 Patrick Lewis		66 Seantrel Henderson	84 Nick O'Leary	3 EJ Manuel		35 Mike Gillislee	15 Brandon Tate
	88 Marquise Goodwin 19	77 Cordy Glenn 7	64 Richie Incognito	72 Ryan Groy 6	76 John Miller	79 Jordan Mills 60	85 Charles Clay 8	5 Tyrod Taylor	42 Jerome Felton	25 LeSean McCoy 38	10 Robert Woods 18
	WR 88	LT 77	LG 64	C 72	RG 76	RT 79	TE 85	QB 5	FB 42	RB 25	WR 10

LEO DT DT DE WLB MLB OTTO LCB FS	91 90 95 50 51 44 44 43 33 33	LEO 91 Yannick Ngakoue DT 90 Malik Jackson DE 75 Jared Odrick WLB 50 Telvin Smith MLB 51 Paul Posluszny OTTO 44 Myles Jack LCB 21 Prince Amukamara FS 39 Tashaun Gipson	56 99 94 44 44 44 55 55 55 55 47	JAGUARS DEFENSE56 Dante Fowler Jr.98 Chris S59 Sen'Derrick Marks92 Sheldc94 Richard Ash79 Jordan93 Tyson Alualu99 Sen'De44 Myles Jack52 Hayes Pullard III55 Dan Skuta59 Arthur31 Davon House25 Peyton Thompson47 Jarrod Willson	20 88 20 88 20 88 20 88 20 88 20 88 20 88 20 88 20 88 20 88 20 88 20 88 20 88 20 88 20 88 20 88 20 88 20 88 20 88 20 88 20 88 20 88 20 88 20 88 20 88 20 88 20 88 20 88 20 88 20 88 20 88 20 88 20 88 20 88 20 88 20 88 20 88 20 88 20 88 20 88 20 88 20 88 20 88 20 88 20 88 20 88 20 88 20 88 20 88 20 88 20 88 20 88 20 88 20 88 20 88 20 88 20 88 20 88 20 88 20 88 20 88 20 88 20 88 20 88 20 88 20 88 20 88 20 88 20 88 20 88 20 88 20 88 20 88 20 88 20 88 20 88 20 88 20 88 20 88 20 88 20 88 20 88 20 88 20 88 20 88 20 88 20 88 20 88 20 88 20 88 20 88 20 88 20 88 20 88 20 88 20 88 20 88 20 88 20 88 20 88 20 88 20 88 20 88 20 88 20 88 20 88 20 88 20 88 20 88 20 88 20 88 20 88 20 88 20 88 20 88 20 88 20 88 20 88 20 88 20 88 20 88 20 88 20 88 20 88 20 88 20 88 20 88 20 88 20 88 20 88 20 88 20 88 20 88 20 88 20 88 20 88 20 88 20 88 20 88 20 88 20 88 20 88 20 88 20 88 20 88 20 88 20 88 20 88 20 88 20 88 20 88 20 88 20 88 20 88 20 88 20 88 20 88 20 88 20 88 20 88 20 88 20 88 20 88 20 88 20 88 20 88 20 88 20 88 20 88 20 88 20 88 20 88 20 88 20 88 20 88 20 88 20 88 20 88 20 88 20 88 20 88 20 88 20 88 20 88 20 88 20 88 20 88 20 88 20 88 20 88 20 88 20 88 20 88 20 88 20 88 20 88 20 88 20 88 20 88 20 88 20 88 20 88 20 88 20 88 20 88 20 88 20 88 20 88 20 88 20 88 20 88 20 88 20 88 20 88 20 88 20 88 20 88 20 88 20 88 20 88 20 88 20 88 20 88 20 88 20 88 20 88 20 88 20 88 20 88 20 88 20 88 20 88 20 88 20 88 20 88 20 88 20 88 20 88 20 88 20 88 20 88 20 88 20 88 20 88 20 88 20 88 20 88 20 88 20 88 20 88 20 88 20 88 20 88 20 88 20 88 20 88	ENSE 98 Chris Smith 92 Sheldon Day 79 Jordan Hill 99 Sen'Derrick Marks 59 Arthur Brown
RCB	20	20 Jalen Ramsey	22	22 Aaron Colvin	29	29 Josh Johnson

BILLS SPECIALISTS	2 Dan Carpenter	2 Dan Carpenter	6 Colton Schmidt	KOR 15 Brandon Tate 22 Reggie Bush 19 Walter Powell	15 Brandon Tate 22 Reggie Bush 19 Walter Powell	LS 65 Garrison Sanborn
	¥	<u>&</u>	۵	KOR	PR	LS

Colton Schmidt

9

I

...ee-HEAD-ee-boKWAN-joLuh-RENT-tay

...KEY-von

Kouandjio, Cyrus ... McCray, Lerentee ... Seymour, Kevon ... Worthy, Jerel

.... gil-is-LEE ...steph-AHNMar-keese . SHAWN-trel

Goodwin, Marquise Henderson, Seantrel

Ihedigbo, James

Gilmore, Stephon

............DAR-e-us (like 'jar') Leh-je' DOO-zah-bull

Dareus, Marcell .. Douzable, Leger

PRONUNCIATIONS

Marcell Dareus

Corbin Bryant

Kyle Williams

Rookie players are underlined. Injured players are in italics.

								30 Corey White	27 James Ihedigbo		39 Marcus Roberson
								30	27		39
BILLS DEFENSE	91 Leger Douzable	Jerel Worthy	92 Adolphus Washington	56 Lerentee McCray	50 Ramon Humber	51 Brandon Spikes	90 Shaq Lawson	21 Nickell Robey-Coleman	38 Sergio Brown	36 Jonathan Meeks	29 Kevon Seymour
m	91	94	92	99	20	21	06	51	38	36	59
	95 Kyle Williams	99 Marcell Dareus	97 Corbin Bryant	55 Jerry Hughes	WILL 53 Zach Brown	MIKE 52 Preston Brown	OLB 57 Lorenzo Alexander	28 Ronald Darby	26 Robert Blanton	20 Corey Graham	24 Stephon Gilmore
		6			L 53	E 52	3 57		26	20	
	Ы	Ę	DE	OLB	WIL	Σ	OLE	CB	S	S	CB

Johnathan Cyprien

Davon House

Chris Ivory

Corey Grant

Fashuan Gipson

Carson Tinker

Jarrod Wilson

Felvin Smith

Hayes Pullard III

Paul Posluszny

Dante Fowler Jr.

Dan Skuta

Arthur Brown

											30 Corey Grant
FENSE	17 Arrelious Benn								81 Bryan Walters	10 Brandon Allen	16 Denard Robinson
JAGUARS OFFENSE	13 Rashad Greene Sr.	87 Neal Sterling	73 Jeremiah Poutasi	69 Tyler Shatley	Tyler Shatley	Tyler Shatley	72 Josh Wells	87 Neal Sterling	11 Marqise Lee	7 Chad Henne	33 Chris Ivory
14	13	87	73	69	69	69	72	87	Ξ	7	33
	15 Allen Robinson	Julius Thomas	Kelvin Beachum	Chris Reed	Brandon Linder	A.J. Cann	78 Jermey Parnell	Ben Koyack	Allen Hurns	Blake Bortles	T.J. Yeldon
	15	80	89	64	92	09	78	83	88	2	24
	WB	밀	ᆸ	P	O	RG	RT	믣	WR	QB	RB

Julius Thomas

Jordan Hill

Bryan Walters

Neal Sterling

Allen Hurns

Jermiah Poutasi

Josh Wells

Jared Odrick

Kelvin Beachum

Fyler Shatley

Richard Ash

Abry Jones

Yannick Ngakoue

Malik Jackson

IAGUARS SPECIALISTS					30 Corey Grant 16 Denard Robinson	11 Marqise Lee 81 Bryan Walters
JAG					30	Ξ
	2 Jason Myers	3 Brad Nortman	46 Carson Tinker	3 Brad Nortman	11 Marqise Lee	13 Rashad Greene Sr.
	\prec	۵	rs	H	쯌	H

Rookie players are underlined. Injured players are in italics.

TODAY'S OFFICIALS

Umpire - Dan Ferrell (64), Head Linesman - Patrick Turner (13), Line Judge - Bart Longson (2), Field Judge - Buddy Horton (82), Side Judge - Rob Vernatchi (75), Back Judge - Todd Prukop (30), Replay Official - Russell Yurk Referee - Tony Corrente (99),

AH-loo AH-loc **PRONUNCIATIONS**

Sen Derrick Marks

Tyson Alualu	Jeremy Parnell Jeremy Paul Posluszny Daul Posluszny Daul Posluszny Darz-LUZ-nee Jeremiah Poutasi Dortah-cee Hayes Pullard III. SAHL-uh Dan Skuta Saleh Skuta Skuta Skuta Jared Wilson Jared
Tyson Alualu Prince Amukan A.J. Cann Johnathan Cyp Tashaun Gipson Davon House Abry Jones Yannick Ngako.	Jermey Parnell Paul Posluszny Jeremiah Poutasi Hayes Pullard III Robert Saleh Dan Skuta

POS

NO NAME

22	Alexander, LorenzoLB
26	Blanton, RobertS
52	Brown, PrestonLB
38	Brown, SergioS
53	Brown, ZachLB
26	Bryant, CorbinDT
22	Bush, ReggieRB
2	Carpenter, DanK
87	Christian, GeraldTE
85	Clay, CharlesTE
28	Darby, RonaldCB
66	Dareus, MarcellDT
91	Douzable, LegerDE
42	Felton, JeromeFB
35	Gillislee, MikeRB
24	Gilmore, StephonCB
77	Glenn, CordyT
88	Goodwin, MarquiseWR
20	Graham, CoreyS
72	Groy, RyanG
Ξ	Harvin, PercyWR
99	Henderson, SeantrelT
22	Hughes, JerryLB
20	Humber, RamonLB
17	Hunter, JustinWR
27	lhedigbo, JamesS
64	Incognito, RichieG
7	Jones, CardaleQB
71	Kouandjio, CyrusT
90	Lawson, ShaqLB
29	Lewis, PatrickC
က	Manuel, EJQB
25	McCoy, LeSeanRB
99	McCray, LerenteeLB
36	Meeks, JonathanS
92	Miller, JohnG
79	Mills, JordanT
84	O'Leary, NickTE
19	Powell, WalterWR
39	Roberson, MarcusCB
21	Robey-Coleman, NickellCB
92	Sanborn, GarrisonLS
9	Schmidt, ColtonP
29	Seymour, KevonCB
51	Spikes, BrandonLB
15	Tate, BrandonWR
2	Taylor, TyrodQB
92	Adolphus
30	White, CoreyCB
31	Williams, JonathanRB
92	
10	Woods, RobertWR
94	Worthy, JerelDE

O'Leary, Nick	Powell, Walter	Roberson, Marcus	Robey-Coleman, Nickell	Sanborn, Garrison	Schmidt, Colton	Seymour, Kevon	Spikes, Brandon	Tate, Brandon	Taylor, Tyrod	Washington, Adolphus	White, Corey	Williams, Jonathan	Williams, Kyle	Woods, Robert	Worthy, Jerel	INACTIVE	
84	19	39	21	65	9	29	51	15	2	92	30	31	92	10	94	Z	

5.	6.	7.	
.	2.	3.	4

BUFFALO BILLS

9	NAME	POS	토	M	AGE	EXP	COLLEGE
2	Dan Carpenter	~	6-2	228	30	6	Montana
က	EJ Manuel	QB	6-4	237	26	4	Florida State
2	Tyrod Taylor	QB	6-1	215	27	9	Virginia Tech
9	Colton Schmidt	۵	5-11	224	26	က	California-Davis
7	Cardale Jones	QB	9-2	250	24	Œ	Ohio State
9	Robert Woods	WB	0-9	190	24	4	Southern California
=	Percy Harvin	WB	2-11	184	28	∞	Florida
12	Brandon Tate	W	6-1	195	59	©	North Carolina
17	Justin Hunter	W :	6-4	203	25	4 (Tennessee
19	Walter Powell	MK (0-9	189	24	N !	Murray State
20	Corey Graham	တ	0-9	196	31	10	New Hampshire
51	Nickell Robey-Coleman	8 l	2-8	165	24	4 ;	Southern California
55	Reggie Bush	2	0-9	205	31	-	Southern California
24	Stephon Gilmore	CB	6-1	190	26	2	South Carolina
25	LeSean McCoy	88	2-11	208	28	œ I	Pittsburgh
56	Robert Blanton	တ (6-1	200	27	വ	Notre Dame
27	James Ihedigbo	ഗ	6-1	214	32	တ	Massachusetts
58	Ronald Darby	CB	5-11	193	22	0	Florida State
59	Kevon Seymour	e S	0-9	185	22	œ	Southern California
30	Corey White	CB	6-1	210	56	2	Samford
31	Jonathan Williams	8	0-9	223	22	Œ	Arkansas
35	Mike Gillislee	89	2-11	219	56	က	Florida
36	Jonathan Meeks	S	0-9	209	27	4	Clemson
38	Sergio Brown	တ	6-2	210	28	7	Notre Dame
39	Marcus Roberson	CB	0-9	194	24	က	Florida
42	Jerome Felton	B	0-9	248	30	ത	Furman
20	Ramon Humber	LB	5-11	232	59	80	North Dakota State
21	Brandon Spikes	LB	6-2	255	29	9	Florida
52	Preston Brown	LB	6-1	251	24	က	Louisville
23	Zach Brown	LB	6-1	248	27	2	North Carolina
22	Jerry Hughes	LB	6-2	254	28	7	Texas Christian
99	Lerentee McCray	EB	6-3	249	26	4	Florida
22	Lorenzo Alexander	PB	6-1	245	33	10	California
64	Richie Incognito	o	6-3	319	33	10	Nebraska
65	Garrison Sanborn	S	6-1	240	31	∞	Florida State
99	Seantrel Henderson	-	2-9	331	24	က	Miami
29	Patrick Lewis	O I	6-1	311	25	4	Texas A&M
F i	Cyrus Kouandjio	⊢ (2-9	322	23	က (Alabama
7.7	Ryan Groy John Miller	5 C	G-0 8-0	320	23 70	n c	Wisconsin
27	Cordy Glenn	5 -	9-9	345	27	1 12	Georgia
62	Jordan Mills	_	9-2	316	25	4	Louisiana Tech
84	Nick O'Leary	Щ	6-3	252	24	-	Florida State
85	Charles Clay	世	6-3	255	27	9	Tulsa
87	Gerald Christian	ш	6-3	250	25	2	Louisville
88	Marquise Goodwin	WR	6-9	179	25	4	Texas
06	Shaq Lawson	LB	6-3	267	22	Œ	Clemson
91	Leger Douzable	DE	6-4	284	30	7	Central Florida
95	Adolphus Washington	DT	6-4	295	22	Œ	Ohio State
94	Jerel Worthy		6-2	308	26	က ္	Michigan State
1 Q	Kyle Williams	5 5	L-0	303	n 6	F ⁵	LSO
76	Corbin Bryant	5 t	6-4	300	8 0	4 (Northwestern
))	Marcell Dareus	<u></u>	٥ ب	33	97	٥	Alabama

Head Coach:

Rex Ryan Assistants:

Assistant: Coordinators: Danny Crossman (Special Teams), Arthrony Lynn (Offense), Dennis Thurman (Defense), Assistants: Bobby April III (Linebackers), John Blake (Defensive Line), Eric Ciano (Head Strength and Conditioning), Mike Giuliani (Coaching Assistant), Aaron Kromer (Offensive Line), Zak Kromer (Coaching Assistant), Sanjay Lal (Wide Receivers), David Lee (Quarterbacks), Dan Liburd (Strength and Conditioning Assistant), Hal Luther (Assistant Strength and Conditioning Assistant), Jason Cavart (Strength and Conditioning Assistant), Jason Rebrovich (Defensive Line), Ed Reed (Assistant), Lason Oszvart (Strength and Conditioning Assistant), Kathryn Smith (Quality Control-Special Teams), Tony Sparano (Tight Ends), Jason Vrable (Assistant Quarterbacks), Jeff Weeks (Outside Linebackers) Rob Ryan, Assistant Head Coach/Offense: Chris Palmer Assistant Head Coach/Defense:

DACKSONVII IF IAGIIADS

NAME	JACKSONVILLE JAGUAKS POS HT WT AGE EXP		 	= JAC		COLLEGE
Jason Myers Brad Nortman	አ ወ	5-10	195	25	N 70	Marist
Blake Bortles	r Q	6-5	239	24	ဂ က	Wiscolisiii Central Florida
Chad Henne	ØB	6-3	219	31	6	Michigan
Brandon Allen	QB :	6-1	219	24	Œ	Arkansas
Marqise Lee	W W	9-0	200	24	თ ი	Southern California
nasriau Greene or. Allen Robinson	X X	e-9	218	23	ν ю	riorida state Penn State
Denard Robinson	RB	0-9	213	56	4	Michigan
Arrelious Benn	WR	6-2	222	28	9	Illinois
Jalen Ramsey	CB	6-1	211	22	Œ	Florida State
Prince Amukamara	CB	0-9	202	27	9 (Nebraska
Aaron Colvin	CB	0-9	193	25	က ဖ	Oklahoma
I.J. Yeldon Dovton Thompson	Z 3	-0 r	223	23	N C	Alabama San Jose State
Josh Johnson	S 0	5-10	195	26	۷ ۲	Purdue
Corey Grant	RB	5-11	204	24	. 2	Auburn
Davon House	CB	0-9	200	27	9	New Mexico State
	RB	0-9	224	28	7	Tiffin
Johnathan Cyprien	S	0-9	217	26	4	Florida International
ashuan Gipson	FS	5-11	210	56	2	Wyoming
Myles Jack	LB	6-1	247	21	Œ	UCLA
Carson Tinker	rs	0-9	239	27	4	Alabama
Jarrod Wilson	Ø	6-2	209	22	œ	Michigan
elvin Smith	LB	e-9	218	52	ო !	Florida State
Paul Posluszny	EB.	6-2	232	35	10	Penn State
Hayes Pullard III	8 <u>.</u>	0-9	233	24	ο ο	Southern California
Dan Skuta Danto Egwlor Ir	9 2	7-0	252	ر م	» c	Grand Valley State
Arthur Brown	러 <u>-</u>	9 9	240	3 %	۷ <	Kancac State
A.J. Cann] o	o e-9	317	25	- 2	South Carolina
Chris Reed	g	9-2	310	24	-	Minnesota State
Brandon Linder	O	9-9	309	24	က	Miami (Fla.)
Kelvin Beachum	ТО	6-3	316	27	2	Southern Methodist
Fyler Shatley	g	6-3	306	25	2	Clemson
Josh Wells	OF	9-9	305	25	က	James Madison
Jermiah Poutasi	OF	9-2	335	22	2	Utah
Jared Odrick	DF.	9-2	298	59	_ 1	Penn State
Jermey Parnell	5	9-9	323	08	,	Mississippi
Jordan Hill	TO	6-1	291	25	4 (Penn State
Julius Thomas	里!	9-2	256	58	9 1	Portland State
Bryan Walters	X	0-9	195	53	Ω.	Cornell
Ben Koyack	<u>"</u>	g-9	502	S 7	- (Notre Dame
Neal Sterling	3	6-4	254	24	0 0	Monmouth
Alleli nuriis Malik lackson	2 2	ο α Ο α	300	C 70	οц	Miariii (Fia.)
Vannick Naakone	, E		276	3 6	ο α	Contract
Sheldon Dav	1 10	1 -9	285	. 66	: œ	Notre Dame
Vson Alualu	. H	- e-	304	23 65		California
Richard Ash	TO	o e-0	325	24		Western Michigan
Abry Jones	ΤΟ	6-4	318	25	. 4	Georgia
Chris Smith	DE	6-1	262	24	က	Arkansas
Sen'Derrick Marks	TO	6-2	309	59	œ	Auburn

LLB CCB CCB CCB CCB CCB

Jackson, Malik

Jack, Myles Ivory, Chris

Johnson, Josh

.. T ×. DE . P

Marks, Sen'Derrick

Linder, Brandor

Lee, Marqise

Koyack, Ben

Jones, Abry

Ngakoue, Yannick

Myers, Jason

Nortman, Brad

Odrick, Jared

DL OT LB CB CB CB WR

Poutasi, Jeremiah Pullard III, Hayes

Parnell, Jermey Posluszny, Paul RB ..G

Robinson, Denard

Shatley, Tyler

Smith, Chris Smith, Telvin

Skuta, Dan.

Robinson, Allen

Reed, Chris

Ramsey, Jalen

H B

世 FS WR TO S

Thompson, Peyton

Tinker, Carson Walters, Bryan

Thomas, Julius

Sterling, Neal

Head Coach: Assistants:

John Benton (Assistant Offensive Line), Daniel Bullocks (Assistant Defensive Backs), John Donovan (Offensive Quality Control), Nathaniel Hackett (Offensive Coordinator), Alex Hampton (Strength Associate), Scottie Hazelton (Assistant Linebackers), Monte Kiffin (Defensive Assistant), Jess Langvardt (Strength Associate), Mike Mallory (Special Teams Coordinator), Doug Marrone (Assistant Head Coach-Offense/Offensive Line), Ron Middleton (Tight Ends/Assistant Special Teams), Tom Myslinski (Strength and Conditioning Coordinator), Chris O'Hara (Offensive Coaches Associate), Mile Rutenberg (Defensive Assistant), Robert Saleh (Linebackers), Cedric Scott (Assistant Strength Coach), Dan Shamash (Defensive Quality Control), Kelly Skipper (Running Backs), Matt Smiley (Assistant Special Teams Coach), Tony Sorrentino (Assistant Wide Receivers) Coach), Jerry Sullivan (Wide Receivers), DeWayne Walker (Defensive Backs), Todd Wash (Defensive Coach), Aaron Whitecotton (Assistant Defensive Line), Tyler Wolf (Assistant to Head Coach).

JAGUARS

CCB DT OT WM WB CDB

Amukamara, Prince

Ash, Richard

Allen, Brandon

NAME

9

Alualu, Tyson

93

Beachum, Kelvin

Benn, Arrelious

Bortles, Blake

Brown, Arthur

CB

Cyprien, Johnathan

Colvin, Aaron

Cann, A.J.

Fowler Jr., Dante Gipson, Tashaun

Day, Sheldon

DE OBE

Greene Sr., Rashad

Grant, Corey

Henne, Chad

Hill, Jordan

House, Davon

Hurns, Allen

5.	6.	7.	

Wilson, Jarrod

Yeldon, T.J.

Wells, Josh

	5.	6.	7.	
INACTIVE	-	2.	3.	4.

WEEK 12, 2016

National Football League Game Summary

NFL Copyright © 2016 by The National Football League. All rights reserved. This summary and play-by-play is for the express purpose of assisting media in their coverage of the game; any other use of this material is prohibited without the written permission of the National Football League.

Updated: 11/28/2016

Date: Sunday, 11/27/2016					•	uars at Buf , Orchard Park		Bills			Start Time: 1:02 PM ES		
						Weather —							
Game Weat Played Outo	,	,	Titan			Outdoor Wea	ther:	•	42° F (5.6° C) I tly sunny, high		-		•
					— Offic	cials ———							
Line .	eferee: Cor Judge: Lor Judge: Pru	ngson, Bar	t (2)	•	dge: Verna	ll, Dan (64) itchi, Rob (75) Russell		ı	Head Linesman: Field Judge:				
					—— Line	eups ———							
		lack	sonville Jaguars						Buffalo Bills				
	Offens		sorrine Jaguars	Defense				Offense	Darraio Dina			Defense	
WR ⁻	15 A.Robin	son	LEO	91 Y.Ngakoue		WR	88	M.Goodwin		DT	95	K.Williams	
	83 B.Koyac			90 M.Jackson		LT		C.Glenn		NT		M.Dareus	
	68 K.Beach		DT	99 S.Marks		LG	64	R.Incognito		DE	92	A.Washingto	n
LG (64 C.Reed		DE	93 T.Alualu		С	72	R.Groy		OLB	55	J.Hughes	
C (65 B.Linder	ſ	LLB	50 T.Smith		RG	76	J.Miller		WILL	53	Z.Brown	
RG (60 A.Cann		MLB	,		RT		J.Mills				P.Brown	
	78 J.Parnel	I	RCB	44 M.Jack		TE		C.Clay				L.Alexander	
	48 A.Ellis		LCB	21 P.Amukamara		WR		S.Watkins				R.Darby	
	88 A.Hurns			39 T.Gipson		QB		T.Taylor		S		J. Ihedigbo	
QB RB (5 B.Bortle 33 C.Ivory	S	SS RCB	37 J.Cyprien20 J.Ramsey		RB FB		L.McCoy J.Felton		S CB		C.Graham S.Gilmore	
KD .	33 C.IVUI y		KCD	20 J.Kairisey		10	42	J.I elloll		СВ	24	3.01111016	
		tman, WR	Substitutions — 11 M.Lee, WR 13						– Substitution 6 C.Schmidt, W	R 15 E			
D.Robinson P.Thompsor S 47 J.Wilso T.Shatley, T	, WR 17 A.E n, CB 29 J.J on, LB 52 H	tman, WR Benn, CB : Iohnson, F .Pullard, [11 M.Lee, WR 13 22 A.Colvin, RB 24 RB 30 C.Grant, CB DE 56 D.Fowler, LE			WR 19 W.Pc CB 30 C.Whi M.Roberson,	well, ite, F , LB !	, CB 21 N.Rob RB 31 J.Willian 50 R.Humber,		R 15 E 3 22 R s, S 3 y, LS (Busl 8 S.B 65 G.	h, CB 29 K.Se rown, CB 39 Sanborn, T 7	ymour, 1
D.Robinson P.Thompsor S 47 J.Wilso T.Shatley, T	, WR 17 A.E n, CB 29 J.J on, LB 52 H	tman, WR Benn, CB : Johnson, F .Pullard, E ;, DT 79 J	11 M.Lee, WR 13 22 A.Colvin, RB 24 RB 30 C.Grant, CB DE 56 D.Fowler, LE Hill, WR 81 B.Wal	T.Yeldon, FS 25 31 D.House, LS 46 3 59 A.Brown, G 69	ng, DT 92	WR 19 W.Pc CB 30 C.Whi M.Roberson C.Kouandjio	well, ite, F , LB !	, CB 21 N.Rob RB 31 J.Willian 50 R.Humber, 84 N.O'Leary,	6 C.Schmidt, W ey-Coleman, RI ns, S 36 J.Meek LB 56 L.McCra	R 15 E 3 22 R s, S 3 y, LS 6 n, DE	Busl 8 SB 65 G. 91 L.	h, CB 29 K.Se rown, CB 39 Sanborn, T 7 Douzable, DE	ymour, 1 E 94
D.Robinson P.Thompsor S 47 J.Wilso T.Shatley, T S.Day	, WR 17 A.E n, CB 29 J.J on, LB 52 H Γ 72 J.Wells	tman, WR Benn, CB : Johnson, F .Pullard, E ;, DT 79 J	11 M.Lee, WR 13 22 A.Colvin, RB 24 RB 30 C.Grant, CB DE 56 D.Fowler, LE Hill, WR 81 B.Wal	T.Yeldon, FS 25 31 D.House, LS 46 3 59 A.Brown, G 69 ters, TE 87 N.Sterli	ng, DT 92	WR 19 W.Pc CB 30 C.Whi M.Roberson C.Kouandjio	owell, ite, R , LB ! , TE	, CB 21 N.Rob RB 31 J.Willian 50 R.Humber, 84 N.O'Leary,	6 C.Schmidt, W ey-Coleman, RI ns, S 36 J.Meek LB 56 L.McCra LB 90 S.Lawso	R 15 E 3 22 R s, S 3 y, LS 6 n, DE	Busl 8 SB 65 G. 91 L.	h, CB 29 K.Se rown, CB 39 Sanborn, T 7 Douzable, DE	ymour, 1 E 94
D.Robinson P.Thompson S 47 J.Wilso	, WR 17 A.E n, CB 29 J.J on, LB 52 H Γ 72 J.Wells	tman, WR Benn, CB : Johnson, F .Pullard, E ;, DT 79 J	11 M.Lee, WR 13 22 A.Colvin, RB 24 RB 30 C.Grant, CB DE 56 D.Fowler, LE Hill, WR 81 B.Wal	T.Yeldon, FS 25 31 D.House, LS 46 3 59 A.Brown, G 69 ters, TE 87 N.Sterli	ng, DT 92	WR 19 W.Pc CB 30 C.Whi M.Roberson, C.Kouandjio J.Worthy	owell, ite, R , LB ! , TE	, CB 21 N.Rob RB 31 J.Willian 50 R.Humber, 84 N.O'Leary,	6 C.Schmidt, W ey-Coleman, RI ns, S 36 J.Meek LB 56 L.McCra LB 90 S.Lawso	R 15 E 3 22 R s, S 3 y, LS o n, DE	Busl 8 SB 65 G. 91 L.	h, CB 29 K.Se rown, CB 39 Sanborn, T 7 Douzable, DE	ymour, 1 E 94
D.Robinson P.Thompsor S 47 J.Wilso T.Shatley, T S.Day	, WR 17 A.E n, CB 29 J.J on, LB 52 H Γ 72 J.Wells ine	tman, WR Benn, CB: Johnson, F .Pullard, E ., DT 79 J.	11 M.Lee, WR 13 22 A.Colvin, RB 24 RB 30 C.Grant, CB DE 56 D.Fowler, LE Hill, WR 81 B.Wal Did Not Play — Not Active — L 73 J.Poutasi, DL	T.Yeldon, FS 25 31 D.House, LS 46 3 59 A.Brown, G 69 ters, TE 87 N.Sterli	ng, DT 92	WR 19 W.Pc CB 30 C.Whi M.Roberson, C.Kouandjio J.Worthy QB 3 E.Manu	owell, ite, R , LB ! , TE uel, (, CB 21 N.Rob RB 31 J.Willian 50 R.Humber, 84 N.O'Leary, C 67 P.Lewis	6 C.Schmidt, W ey-Coleman, RI ns, S 36 J.Meek LB 56 L.McCra LB 90 S.Lawso – Did Not Pla	R 15 F 3 22 R s, S 3 y, LS 6 n, DE	Busl 8 S.B 65 G. 91 L.	h, CB 29 K.Se Frown, CB 39 Sanborn, T 7 Douzable, DE	ymour, 1
D.Robinson P.Thompsor S 47 J.Wilso T.Shatley, T S.Day QB 7 C.Hen	, WR 17 A.E n, CB 29 J.J on, LB 52 H Γ 72 J.Wells ine	tman, WR Benn, CB: Johnson, F .Pullard, E ., DT 79 J.	11 M.Lee, WR 13 22 A.Colvin, RB 24 RB 30 C.Grant, CB DE 56 D.Fowler, LE Hill, WR 81 B.Wal Did Not Play — Not Active — L 73 J.Poutasi, DL B C.Smith	T.Yeldon, FS 25 31 D.House, LS 46 3 59 A.Brown, G 69 ters, TE 87 N.Sterli	ng, DT 92	WR 19 W.Pc CB 30 C.Wh M.Roberson, C.Kouandjio J.Worthy QB 3 E.Manu QB 7 C.Jone B.Spikes, T (uel, (, CB 21 N.Rob RB 31 J.Willian 50 R.Humber, 84 N.O'Leary, C 67 P.Lewis R 10 R.Woods Henderson, D	6 C.Schmidt, W ey-Coleman, RI ns, S 36 J.Meek LB 56 L.McCra LB 90 S.Lawso – Did Not Pla – Not Active s, WR 11 P.Harv T 97 C.Bryant	R 15 E 3 22 R s, S 3 y, LS (n, DE y —	Busl 8 S.B 65 G. 91 L.	h, CB 29 K.Se drown, CB 39 Sanborn, T 7 Douzable, DE	ymour, 1 E 94
D.Robinson P.Thompsor S 47 J.Wilso T.Shatley, T S.Day QB 7 C.Hen	, WR 17 A.E n, CB 29 J.J on, LB 52 H Γ 72 J.Wells ine	tman, WR Benn, CB: Johnson, F .Pullard, E ., DT 79 J.	11 M.Lee, WR 13 22 A.Colvin, RB 24 RB 30 C.Grant, CB DE 56 D.Fowler, LE Hill, WR 81 B.Wal Did Not Play — Not Active — L 73 J.Poutasi, DL B C.Smith	T.Yeldon, FS 25 31 D.House, LS 46 3 59 A.Brown, G 69 ters, TE 87 N.Sterli	ng, DT 92	WR 19 W.Pc CB 30 C.Whi M.Roberson, C.Kouandjio J.Worthy QB 3 E.Manu QB 7 C.Jone B.Spikes, T of	uel, (, CB 21 N.Rob RB 31 J.Willian 50 R.Humber, 84 N.O'Leary, C 67 P.Lewis R 10 R.Woods Henderson, D	6 C.Schmidt, W ley-Coleman, RI ns, S 36 J.Meek LB 56 L.McCra LB 90 S.Lawso - Did Not Pla - Not Active s, WR 11 P.Harv T 97 C.Bryant	R 15 E 3 22 R s, S 3 y, LS (n, DE y ——	Busl 8 S.B 65 G. 91 L.	h, CB 29 K.Se drown, CB 39 Sanborn, T 7 Douzable, DE	ymour, 1 1 94 1 51
D.Robinson P.Thompsor S 47 J.Wilso T.Shatley, T S.Day QB 7 C.Hen QB 10 B.Allo J.Thomas, [, WR 17 A.E n, CB 29 J.J on, LB 52 H Γ 72 J.Wells ine en, LB 55 D DT 95 A.Jor	tman, WR Benn, CB : Johnson, F .Pullard, E ., DT 79 J 	11 M.Lee, WR 13 22 A.Colvin, RB 24 RB 30 C.Grant, CB DE 56 D.Fowler, LE Hill, WR 81 B.Wal Did Not Play Not Active L 73 J.Poutasi, DL B C.Smith	T.Yeldon, FS 25 31 D.House, LS 46 3 59 A.Brown, G 69 ters, TE 87 N.Sterli	ng, DT 92	WR 19 W.Pc CB 30 C.Whi M.Roberson, C.Kouandjio J.Worthy QB 3 E.Manu QB 7 C.Jone B.Spikes, T (de () & miss	uel, (, CB 21 N.Rob RB 31 J.Willian 50 R.Humber, 84 N.O'Leary, C 67 P.Lewis R 10 R.Woods Henderson, D	6 C.Schmidt, W ley-Coleman, RI ns, S 36 J.Meek LB 56 L.McCra LB 90 S.Lawso — Did Not Pla — Not Active s, WR 11 P.Har T 97 C.Bryant	R 15 I 3 22 R 5, S 3 7, LS 0 9 9 9 9 9 9 9 9 9 9 9 9 9 9 9 9 9 9 9	Busl 8 S.B 65 G. 91 L.	h, CB 29 K.Se drown, CB 39 Sanborn, T 7 Douzable, DE	ymour, 1 E 94 51
D.Robinson P.Thompson S 47 J.Wilso T.Shatley, T S.Day QB 7 C.Hen QB 10 B.Alle J.Thomas, [, WR 17 A.E n, CB 29 J.J on, LB 52 H Γ 72 J.Wells ine en, LB 55 D DT 95 A.Jor	tman, WR Benn, CB : Johnson, F .Pullard, E ., DT 79 J O.Skuta, O nes, DE 98	11 M.Lee, WR 13 22 A.Colvin, RB 24 RB 30 C.Grant, CB DE 56 D.Fowler, LE Hill, WR 81 B.Wal Did Not Play Not Active L 73 J.Poutasi, DL B C.Smith	T.Yeldon, FS 25 31 D.House, LS 46 3 59 A.Brown, G 69 ters, TE 87 N.Sterli	ng, DT 92	WR 19 W.Pc CB 30 C.Whi M.Roberson, C.Kouandjio J.Worthy QB 3 E.Manu QB 7 C.Jone B.Spikes, T.O.	uel, (, CB 21 N.Rob RB 31 J.Willian 50 R.Humber, 84 N.O'Leary, C 67 P.Lewis R 10 R.Woods Henderson, D	6 C.Schmidt, W ley-Coleman, RI ns, S 36 J.Meek LB 56 L.McCra LB 90 S.Lawso - Did Not Pla - Not Active s, WR 11 P.Harv T 97 C.Bryant	R 15 E 3 22 R s, S 3 y, LS (n, DE y ——	Busl 8 S.B 65 G. 91 L.	h, CB 29 K.Se drown, CB 39 Sanborn, T 7 Douzable, DE	ymour, 1 5 94 - 51
D.Robinson P.Thompson S 47 J.Wilso T.Shatley, T S.Day QB 7 C.Hen QB 10 B.Alle J.Thomas, [, WR 17 A.E n, CB 29 J.J on, LB 52 H Γ 72 J.Wells ine en, LB 55 D DT 95 A.Jor	tman, WR Benn, CB : Johnson, F .Pullard, E ., DT 79 J 	11 M.Lee, WR 13 22 A.Colvin, RB 24 RB 30 C.Grant, CB DE 56 D.Fowler, LE Hill, WR 81 B.Wal Did Not Play Not Active L 73 J.Poutasi, DL B C.Smith	T.Yeldon, FS 25 31 D.House, LS 46 3 59 A.Brown, G 69 ters, TE 87 N.Sterli	ng, DT 92	WR 19 W.Pc CB 30 C.Whi M.Roberson, C.Kouandjio J.Worthy QB 3 E.Manu QB 7 C.Jone B.Spikes, T of de () & miss	uel, (, CB 21 N.Rob RB 31 J.Willian 50 R.Humber, 84 N.O'Leary, C 67 P.Lewis R 10 R.Woods Henderson, C	6 C.Schmidt, W ley-Coleman, Ri ns, S 36 J.Meek LB 56 L.McCraj LB 90 S.Lawso — Did Not Plaj — Not Active S, WR 11 P.Harv T 97 C.Bryant	R 15 I I I I I I I I I I I I I I I I I I	Busl 8 S.B 65 G. 91 L.	h, CB 29 K.Se drown, CB 39 Sanborn, T 7 Douzable, DE M.Gillislee, LB OT 0	ymour, 1 1
D.Robinson P.Thompson S. 47 J.Wilso T.Shatley, T S.Day QB 7 C.Hen QB 10 B.Allo J.Thomas, [VISITOR: HOME:	, WR 17 A.E n, CB 29 J.J on, LB 52 H Γ 72 J.Wells ine en, LB 55 D DT 95 A.Jor	tman, WR Benn, CB: Johnson, F Pullard, E , DT 79 J O.Skuta, Ones, DE 98 ksonville s	11 M.Lee, WR 13 22 A.Colvin, RB 24 RB 30 C.Grant, CB DE 56 D.Fowler, LE Hill, WR 81 B.Wal Did Not Play Not Active L 73 J.Poutasi, DL B C.Smith Jaguars	T.Yeldon, FS 25 31 D.House, LS 46 3 59 A.Brown, G 69 ters, TE 87 N.Sterli	ng, DT 92 Goals (ma	WR 19 W.Pc CB 30 C.Whi M.Roberson, C.Kouandjio J.Worthy OB 3 E.Manu OB 7 C.Jone B.Spikes, To de () & miss 1 7 0 ng Plays	uel, (, CB 21 N.Rob RB 31 J.Willian 50 R.Humber, 84 N.O'Leary, C 67 P.Lewis R 10 R.Woods Henderson, C	6 C.Schmidt, W ley-Coleman, Ri ns, S 36 J.Meek LB 56 L.McCraj LB 90 S.Lawso — Did Not Plaj — Not Active S, WR 11 P.Harv T 97 C.Bryant	R 15 I I I I I I I I I I I I I I I I I I	Busl 8 S.B 65 G. 91 L.	h, CB 29 K.Se drown, CB 39 Sanborn, T 7 Douzable, DE M.Gillislee, LB OT 0	ymour, 1 2 94 Tota 21 28
D.Robinson P.Thompson S. 47 J.Wilso T.Shatley, T S.Day QB 7 C.Hen QB 10 B.Allo J.Thomas, [WISITOR: HOME:	, WR 17 A.E n, CB 29 J.J on, LB 52 H Γ 72 J.Wells ine en, LB 55 D DT 95 A.Jor Jac Buf	tman, WR Benn, CB: Johnson, F Pullard, E D. Skuta, O Des, DE 98 ksonville s Time	11 M.Lee, WR 13 22 A.Colvin, RB 24 RB 30 C.Grant, CB DE 56 D.Fowler, LE Hill, WR 81 B.Wal Did Not Play Not Active L 73 J.Poutasi, DL B C.Smith Jaguars Play Description	T.Yeldon, FS 25 31 D.House, LS 46 3 59 A.Brown, G 69 ters, TE 87 N.Sterli 75 J.Odrick, TE 80 Field	ng, DT 92 Goals (ma — Scorin	WR 19 W.Pc CB 30 C.Whi M.Roberson, C.Kouandjio J.Worthy OB 3 E.Manu OB 7 C.Jone B.Spikes, To de () & miss 1 7 0 ng Plays	uel, (, CB 21 N.Rob RB 31 J.Willian 50 R.Humber, 84 N.O'Leary, C 67 P.Lewis R 10 R.Woods Henderson, C	6 C.Schmidt, W ley-Coleman, Ri ns, S 36 J.Meek LB 56 L.McCraj LB 90 S.Lawso — Did Not Plaj — Not Active S, WR 11 P.Harv T 97 C.Bryant	R 15 I I I I I I I I I I I I I I I I I I	Busl 8 S.B 65 G. 91 L.	on, CB 29 K.Sectrown, CB 39 Sanborn, T 7. Douzable, DE	ymour, 1
D.Robinson P.Thompson S. 47 J.Wilso T.Shatley, T S.Day QB 7 C.Hen QB 10 B.Alle J.Thomas, E VISITOR: HOME:	, WR 17 A.E. n, CB 29 J.J. on, LB 52 H r 72 J.Wells nne en, LB 55 D T 95 A.Jor Jac Buf	tman, WR Benn, CB: Bohnson, F Pullard, E DT 79 J CSkuta, O Des, DE 98 ksonville . Ffalo Bills Time 8:15	11 M.Lee, WR 13 22 A.Colvin, RB 24 28 30 C.Grant, CB 26 56 D.Fowler, LE Hill, WR 81 B.Wal Did Not Play Not Active L 73 J.Poutasi, DL 3 C.Smith Jaguars Play Description C.Ivory 2 yd. run 6	T.Yeldon, FS 25 31 D.House, LS 46 3 59 A.Brown, G 69 ters, TE 87 N.Sterli	Goals (ma — Scorin Drive Info;	WR 19 W.Pc CB 30 C.Whi M.Roberson, C.Kouandjio J.Worthy OB 3 E.Manu OB 7 C.Jone B.Spikes, To de () & miss 1 7 0 ng Plays	uel, (, CB 21 N.Rob RB 31 J.Willian 50 R.Humber, 84 N.O'Leary, C 67 P.Lewis R 10 R.Woods Henderson, C	6 C.Schmidt, W ley-Coleman, Ri ns, S 36 J.Meek LB 56 L.McCraj LB 90 S.Lawso — Did Not Plaj — Not Active S, WR 11 P.Harv T 97 C.Bryant	R 15 I I I I I I I I I I I I I I I I I I	Busl 8 S.B 65 G. 91 L.	on, CB 29 K.Sectrown, CB 39 Sanborn, T 7. Douzable, DE	ymour, 1 1 94 5 51 Tota 21 28
D.Robinson P.Thompson S. 47 J.Wilso T.Shatley, T S.Day DB 7 C.Hen DB 10 B.Alle J.Thomas, E VISITOR: HOME: eam aguars ills	, WR 17 A.E. n, CB 29 J.J. cn, LB 52 H Γ 72 J.Wells en, LB 55 D DT 95 A.Jor Jac Buf Qtr 1	ksonville stale Bills Time 8:15 0:20	11 M.Lee, WR 13 22 A.Colvin, RB 24 RB 30 C.Grant, CB DE 56 D.Fowler, LE Hill, WR 81 B.Wal Did Not Play Not Active L 73 J.Poutasi, DL C.Smith Jaguars Play Description C.Ivory 2 yd. run L.McCoy 7 yd. run	T.Yeldon, FS 25 31 D.House, LS 46 3 59 A.Brown, G 69 ters, TE 87 N.Sterli 75 J.Odrick, TE 80 Field (Extra Point) (E (J.Myers kick) (11-	Goals (ma —— Scorin Prive Info; 75, 6:45)	WR 19 W.Pc CB 30 C.Whi M.Roberson, C.Kouandjio J.Worthy QB 3 E.Manu QB 7 C.Jone B.Spikes, T of de () & miss 1 7 0 ng Plays	uel, (, CB 21 N.Rob RB 31 J.Willian 50 R.Humber, 84 N.O'Leary, C 67 P.Lewis R 10 R.Woods Henderson, C	6 C.Schmidt, W ley-Coleman, Ri ns, S 36 J.Meek LB 56 L.McCraj LB 90 S.Lawso — Did Not Plaj — Not Active S, WR 11 P.Harv T 97 C.Bryant	R 15 I I I I I I I I I I I I I I I I I I	Busl 8 S.B 65 G. 91 L.	on, CB 29 K.Sectrown, CB 39 Sanborn, T 7 Douzable, DE M.Gillislee, LB OT O O Visitor 7	ymour, 1 5 94 Tota 2' 28 Hom
D.Robinson P.Thompson P.Thompson S 47 J.Wilso T.Shatley, T S.Day QB 7 C.Hen QB 10 B.Allo J.Thomas, E VISITOR: HOME: Team aguars ills ills	, WR 17 A.E. n, CB 29 J.J. cn, LB 52 H Γ 72 J.Wells en, LB 55 D OT 95 A.Jor Jac Buf Qtr 1 2	kman, WR Benn, CB : Johnson, F Pullard, E , DT 79 J D.Skuta, O Des, DE 98 ksonville s falo Bills Time 8:15 0:20 14:47	11 M.Lee, WR 13 22 A.Colvin, RB 24 28 30 C.Grant, CB DE 56 D.Fowler, LE Hill, WR 81 B.Wal Did Not Play Not Active L 73 J.Poutasi, DL 3 C.Smith Jaguars Play Description C.Ivory 2 yd. run L.McCoy 7 yd. run L.McCoy 75 yd. run	T.Yeldon, FS 25 31 D.House, LS 46 3 59 A.Brown, G 69 ters, TE 87 N.Sterli 75 J.Odrick, TE 80 Field (Extra Point) (E (J.Myers kick) (11- (kick failed, wl) (5	Goals (ma — Scorin Orive Info; 75, 6:45) -22, 1:04)	WR 19 W.Pc CB 30 C.Whi M.Roberson, C.Kouandjio J.Worthy QB 3 E.Manu QB 7 C.Jone B.Spikes, T of de () & miss 1 7 0 ng Plays	owell, (, LB!, , TE , TE uuel, (as, W 666 S.	, CB 21 N.Rob RB 31 J.Willian 50 R.Humber, 84 N.O'Leary, C 67 P.Lewis R 10 R.Woods Henderson, C	6 C.Schmidt, W ley-Coleman, Ri ns, S 36 J.Meek LB 56 L.McCraj LB 90 S.Lawso — Did Not Plaj — Not Active S, WR 11 P.Harv T 97 C.Bryant	R 15 I I I I I I I I I I I I I I I I I I	Busl 8 S.B 65 G. 91 L.	on, CB 29 K.Sectrown, CB 39 Sanborn, T 7. Douzable, DE M.Gillislee, LB OT O O Visitor 7	ymour, 1 1 94 5 51 Tota 2° 28 Hom
D.Robinson P.Thompson P.Thompson S 47 J.Wilso T.Shatley, T S.Day QB 7 C.Hen QB 10 B.Allo J.Thomas, [VISITOR: HOME: Geam aguars Gills aguars	, WR 17 A.E n, CB 29 J.J on, LB 52 H Γ 72 J.Wells one en, LB 55 D OT 95 A.Jor Qtr 1 2 3	kman, WR Benn, CB : Johnson, F Pullard, E , DT 79 J D.Skuta, O Des, DE 98 ksonville . ffalo Bills Time 8:15 0:20 14:47 9:26	11 M.Lee, WR 13 22 A.Colvin, RB 24 28 30 C.Grant, CB DE 56 D.Fowler, LE Hill, WR 81 B.Wal Did Not Play Not Active L 73 J.Poutasi, DL C.Smith Jaguars Play Description C.Ivory 2 yd. run L.McCoy 7 yd. run L.McCoy 75 yd. run M.Lee 20 yd. pass	T.Yeldon, FS 25 31 D.House, LS 46 3 59 A.Brown, G 69 ters, TE 87 N.Sterli 75 J.Odrick, TE 80 Field (Extra Point) (E (J.Myers kick) (11- (kick failed, wl) (5 n (D.Carpenter kic	Goals (ma — Scorin Prive Info 75, 6:45) -22, 1:04) k) (1-75, 0 Myers kick)	WR 19 W.Pc CB 30 C.Whi M.Roberson, C.Kouandjio J.Worthy OB 3 E.Manu OB 7 C.Jone B.Spikes, To de () & miss 1 7 0 ng Plays (11-65, 5:21)	owell, (, LB!, , TE , TE uuel, (as, W 666 S.	, CB 21 N.Rob RB 31 J.Willian 50 R.Humber, 84 N.O'Leary, C 67 P.Lewis R 10 R.Woods Henderson, C	6 C.Schmidt, W ley-Coleman, Ri ns, S 36 J.Meek LB 56 L.McCraj LB 90 S.Lawso — Did Not Plaj — Not Active S, WR 11 P.Harv T 97 C.Bryant	R 15 I I I I I I I I I I I I I I I I I I	Busl 8 S.B 65 G. 91 L.	on, CB 29 K.Sectrown, CB 39 Sanborn, T 7. Douzable, DE M.Gillislee, LE OT O O Visitor 7	ymour, 1
D.Robinson P.Thompsor S 47 J.Wilso T.Shatley, T S.Day QB 7 C.Hen	, WR 17 A.E. n, CB 29 J.J. on, LB 52 H Γ 72 J.Wells ine en, LB 55 D Jac Buf Qtr 1 2 3 3	ksonville state st	11 M.Lee, WR 13 22 A.Colvin, RB 24 RB 30 C.Grant, CB DE 56 D.Fowler, LE Hill, WR 81 B.Wal Did Not Play Not Active L 73 J.Poutasi, DL B C.Smith Jaguars Play Description C.Ivory 2 yd. run L.McCoy 7 yd. run L.McCoy 75 yd. run M.Lee 20 yd. pass T.Taylor 7 yd. run A.Hurns 12 yd. pa	T.Yeldon, FS 25 31 D.House, LS 46 3 59 A.Brown, G 69 ters, TE 87 N.Sterli 75 J.Odrick, TE 80 Field f (Extra Point) (E (J.Myers kick) (11- (kick failed, wl) (5 n (D.Carpenter kick) ss from B.Bortles (J.) (D.Carpenter kick) ss from B.Bortles (6)	Goals (ma — Scorin Orive Info; 75, 6:45) -22, 1:04) k) (1-75, 0 Myers kick) (4-75, 1:3	WR 19 W.Pc CB 30 C.Whi M.Roberson, C.Kouandjio J.Worthy QB 3 E.Manu QB 7 C.Jone B.Spikes, To de () & miss 1 7 0 ng Plays (11-65, 5:21) 34) k) (7-65, 3:08	owell, (, LB!, , TE uuel, (, ss, W. ed) -	, CB 21 N.Rob RB 31 J.Willian 50 R.Humber, 84 N.O'Leary, C 67 P.Lewis R 10 R.Woods Henderson, C	6 C.Schmidt, W ley-Coleman, Ri ns, S 36 J.Meek LB 56 L.McCraj LB 90 S.Lawso — Did Not Plaj — Not Active S, WR 11 P.Harv T 97 C.Bryant	R 15 I I I I I I I I I I I I I I I I I I	Busl 8 S.B 65 G. 91 L.	on, CB 29 K.Seestrown, CB 39 Sanborn, T 7. Douzable, DE M.Gillislee, LE OT O O Visitor 7 7 14	ymour, 1 1
D.Robinson P.Thompson P.Thompson S 47 J.Wilso T.Shatley, T S.Day QB 7 C.Hen QB 10 B.Alle J.Thomas, E VISITOR: HOME: Geam aguars iills aguars iills aguars iills	, WR 17 A.E. n, CB 29 J.J. on, LB 52 H Γ 72 J.Wells ine en, LB 55 D T 95 A.Jor Qtr 1 2 3 3 3 3	ksonville series de la company	11 M.Lee, WR 13 22 A.Colvin, RB 24 RB 30 C.Grant, CB DE 56 D.Fowler, LE Hill, WR 81 B.Wal Did Not Play Not Active L 73 J.Poutasi, DL B C.Smith Jaguars Play Description C.Ivory 2 yd. run L.McCoy 7 yd. run L.McCoy 75 yd. run M.Lee 20 yd. pass T.Taylor 7 yd. run A.Hurns 12 yd. pa	T.Yeldon, FS 25 31 D.House, LS 46 3 59 A.Brown, G 69 ters, TE 87 N.Sterli 75 J.Odrick, TE 80 Field f (Extra Point) (E (J.Myers kick) (11- (kick failed, wl) (5 from B.Bortles (J.I (D.Carpenter kick) (D.Carpenter kick)	Goals (ma — Scorin Orive Info; 75, 6:45) -22, 1:04) k) (1-75, 0 Myers kick) (4-75, 1:3	WR 19 W.Pc CB 30 C.Whi M.Roberson, C.Kouandjio J.Worthy QB 3 E.Manu QB 7 C.Jone B.Spikes, To de () & miss 1 7 0 ng Plays (11-65, 5:21) 34) k) (7-65, 3:08	owell, (, LB!, , TE uuel, (, ss, W. ed) -	, CB 21 N.Rob RB 31 J.Willian 50 R.Humber, 84 N.O'Leary, C 67 P.Lewis R 10 R.Woods Henderson, C	6 C.Schmidt, W ley-Coleman, Ri ns, S 36 J.Meek LB 56 L.McCraj LB 90 S.Lawso — Did Not Plaj — Not Active S, WR 11 P.Harv T 97 C.Bryant	R 15 I I I I I I I I I I I I I I I I I I	Busl 8 S.B 65 G. 91 L.	OT O Visitor 7 7 14 14 21 21	ymour, 1

Final Individual Statistics

	Jacks	sonvil	le Jac		iai		iivia	ua.		2013010		Buffal	lo Bill	S			
RUSHING	Jaores	,0,,,,,	ATT	YDS	AVG	LG	TD	RUSH	IING		'	o di i di	ATT	YDS	AVG	LG	TD
B.Bortles			8	81	10.1	27	0	L.McC	OV				19	103	5.4	75	2
C.Ivory			9	44	4.9	14		T.Tayl	-				7	38	5.4	11	1
D.Robinson			13	39	3.0	9		J.Willia					3	12	4.0	6	0
T.Yeldon			6	17	2.8	6	0										
M.Lee			1	2	2.0	2	0										
Total			37	183	4.9	27	1	Total					29	153	5.3	75	3
PASSING	ATT	CMP	YDS	SK/YD	TD L	G IN	RT	PASS	ING		ATT	CMP	YDS	SK/YD	TD L	G IN	RT
B.Bortles	26	13	126	2/8	2 2	4 0	89.6	T.Tayl	or		18	12	166	5/15	1 6	52 0	114.6
Total	26	13	126	2/8	2 2	4 0	89.6	Total			18	12	166	5/15	1 6	52 0	114.6
PASS RECEIVING		TAR	REC	YDS	AVG	LG	TD	PASS	RECE	IVING		TAR	REC	YDS	AVG	LG	TD
M.Lee		6	4	37	9.3	20	1	S.Watl	kins			3	3	80	26.7	62	0
A.Robinson		4	2	24	12.0	24	0	L.McC	оу			2	2	31	15.5	25	0
B.Koyack		2	2	23	11.5	17	0	C.Clay				4	2	17	8.5	10	0
N.Sterling		3	2	16	8.0	10	0	M.Goo	dwin			4	2	13	6.5	8	0
A.Hurns		7	1	12	12.0	12	1	J.Hunt	er			1	1	16	16.0	16	1
C.Ivory		1	1	11	11.0	11	0	B.Tate	;			1	1	8	8.0	8	0
T.Yeldon		2	1	3	3.0	3	0	W.Pov	vell			1	1	1	1.0	1	0
								J.Willia	ams			1	0	0	0.0	0	0
								N.O'Le	eary			1	0	0	0.0	0	0
Total		25	13	126	9.7	24	2	Total				18	12	166	13.8	62	1
INTERCEPTIONS			NO	YDS	AVG	LG	TD	INTER	RCEPT	TIONS			NO	YDS	AVG	LG	TD
Total			0	0	0	0	0	Total					0	0	0	0	0
PUNTING	NO	YDS	AVG	NET	ТВ	IN20	LG	PUNT			NO	YDS	AVG	NET	ТВ	IN20	LG
B.Nortman	6	273	45.5	31.7	2	2		C.Schr	midt		6	264	44.0	40.0	0	0	57
Total	6	273	45.5	31.7	2	2	61	Total			6	264	44.0	40.0	0	0	57
PUNT RETURNS		NO	YDS	AVG	FC	LG	TD	PUNT	RETU	JRNS		NO	YDS	AVG	FC	LG	TD
R.Greene		2	10	5.0	0	10	0	B.Tate	;			2	43	21.5	1	43	0
B.Walters		1	14	14.0	1	14	0	[OUT	OF BO	UNDS]		1	0	0.0	0	0	0
[DOWNED]		1	0	0.0	0	0	0	[TOUC	CHBAC	K]		2	0	0.0	0	0	0
[OUT OF BOUNDS]		1	0	0.0	0	0	0										
Total		3	24	8.0	1	14	0	Total				2	43	21.5	1	43	0
KICKOFF RETURNS		NO	YDS	AVG	FC	LG				ETURNS		NO	YDS	AVG	FC	LG	TD
M.Lee		1	36	36.0	0	36		B.Tate				1	25	25.0	0	25	0
D.Robinson		1	13	13.0	0	13		[TOUC	CHBAC	K]		3	0	0.0	0	0	0
C.Grant		1	12	12.0	0	12	0										
[TOUCHBACK]		2	0	0.0	0	0											
Total		3	61	20.3	0	36	0	Total				1	25	25.0	0	25	0
Jacksonville	: Jaguar	rs .		E. 18.4			MAN DEO	\/D0	T D	505055	0.00	DEO	\/D0	TD		200	
FUMBLES —				FUM			WN-REC		TD	FORCED	OPP	-REC	YDS	TD	OUT-		
R.Greene				2			2		0	0		0	0	0		0	
Total				2	()	2	0	0	0		0	0	0		0	
Buffalo Bills	;																
FUMBLES				FUM	LOST	0	WN-REC	YDS	TD	FORCED	OPP	-REC	YDS	TD	OUT-	BDS	
Total				0	()	0	0	0	0		0	0	0		0	

Final Team Statistics

TOTAL FIRST DOWNS 20 15 By Rushing 11 6 By Passing 11 6 By Passing 11 6 By Penalty 11 2 THIRD DOWN EFFICIENCY 8-15-3% 5-12-42% FOURTH DOWN EFFICIENCY 0-1-0% 1-1-100% TOTAL NET YARDS 301 30 TOTAL NET YARDS and per offensive play 46 5-52 Average gain per further plays 46 5-53 NET YARDS RUSHING 313 153 Tackles for a loss-number and yards 36 6-11 Tackles for a loss-number and yards 3-6 6-11 Times thrown - yards lost attempting to pass 2-8 6-15 Goss yards passing 118 151 Times thrown - yards lost attempting to pass 2-8 6-15 Goss yards passing 12 6-6 FORSA ATTEMPTS-COMPLETIONS-HAD INTERCEPTED 26-13-0 18-12-0 Again per pass play (mc.# thrown passing) 4-2 6-6 KICKOFFS Number of A Verage		Visitor	Home
By Rashing 11 68 By Passing 8 7 By Penalty 1 2 THIRD DOWN EFFICIENCY 61-5-53% 5-12-42% FOURTH DOWN EFFICIENCY 01-0-6% 1-1-100% TOTAL NET YARDS 301 304 TOTAL NET YARDS (inc. times thrown passing) 66 5-2 NET YARDS SUSHING 183 5-15 NET YARDS SUSHING 183 5-13 Total Rushing Plays 37 2-2 Average gain per rushing play 49 5-3 Tackles for a loss-number and yards 36 6-6-1 NET YARDS PASSING 118 5-11 Times thrown - yards lost attempting to pass 2-8 5-15 Gross yards passing 128 6-11 MEX ATTEMPTS-COMPLETIONS-HAD INTERCEPTED 26-13-0 18-12-0 Avg gain per pass play (inc.# thrown passing) 4-2 6-6-45 FGs - PATS Humber-In End Zone-Touchbacks 4-43 5-3-2 PTS, - PATS Humber and Average 3-1 6-0 FGs - PATS Hu		Jaguars	Bills
By Passing by Penalty 15 27 By Penalty 15 3 22 THIRD DOWN EFFICIENCY 81-55-3% 5-12-42% FOURTH DOWN EFFICIENCY 0-1-0% 1-1-100% TOTAL NET YARDS 301 300 301 301 TOTAL CHENT YARDS RUSHING 16 5.88 5.88 5.88 5.88 5.81			
By Penalty 1 2 THIRD DOWN EFFICIENCY 81-55-24-2% 51-24-2% FOURTH DOWN EFFICIENCY 0-1-0% 61-1-100% TOTAL NET YARDS 301 304 Total Offensive Plays (inc. times thrown passing) 65 52 Average gain per offensive play 4.6 5.88 NET YARDS RUSHING 183 153 Tackles for a loss-number and yards 4.9 5.33 Average gain per rushing play 4.9 5.03 Average gain per sushing play 4.9 5.13 Average system passing 4.9 5.03 Tackles for a loss-number and yards 3.6 6-11 NET YARDS PASSING 118 6-15 Times thrown yards lost attempting to pass 2.8 5-15 Gross yards passing 2.12 6-61 Average passing per pass play (inc.# thrown passing) 4.2 6-68 KICKOFFS Number-In End Zone-Touchbacks 4.4-3 5-3-2 PUNTS Number and Average 6.5 6-65 6-65 Rot PATS Had Blocked 0.			_
THIRD DOWN EFFICIENCY 6.15.53% 5.12-42% FOURTH DOWN EFFICIENCY 0.1-0% 1.1-100% TOTAL NET YARDS 301 304 Average gain per offensive play 4.6 5.8 NET YARDS RUSHING 133 1.53 Total Rushing Plays 3.3 2.2 Average gain per pushing play 4.9 5.3 Tackles for a loss-number and yards 4.9 5.3 Tackles for a loss-number and yards 4.9 6.53 Tackles for a loss-number and yards 4.9 5.3 Times thrown - yards lost attempting to pass 2.8 5.15 Gross yards passing 118 5.15 Average gain per pass play (inc.# thrown passing) 4.2 6.6 KICKOFFS Number-In End Zone-Touchbacks 4.4 5.44 Avg gain per pass play (inc.# thrown passing) 4.2 6.6 KICKOFFS Number-In End Zone-Touchbacks 4.4 5.4 KICKOFFS Number-In End Zone-Touchbacks 4.4 5.4 KICKOFFS Number-In End Zone-Touchbacks 6.5 6.4 Net Puntin			
FOURTH DOWN EFFICIENCY 0-1-00% 1-1-1-00% TOTAL NET YARDS 301 304 Total Offensive Plays (inc. times thrown passing) 665 528 Average gain per offensive plays 468 528 NET YARDS RUSHING 183 6153 Total Rushing Plays 49 52.3 Average gain per rushing play 49 6-61 NET YARDS PASSING 116 6-61 NET YARDS PASSING 116 6-61 NET YARDS PASSING 126 6-61 Times thrown-yards lost attempting to pass 2-8 5-15 Gross yards passing 26 6-66 PASS ATTEMPTS-COMPLETIONS-HAD INTERCEPTED 26-13 18-12-0 Average pain per pass play (in.e.# thrown passing) 44-23 6-66 KICKOFFS Number-in End Zone-Touchbacks 44-3 5-3-2 FUNTS Number and Average 6-45 6-40 FOLY Plutting Average 3-4 4-4 No. and Yards Plut Returns 3-2 4-4 No. and Yards Kickoff Returns 3-6 6-6			
TOTAL NET YARDS 301 308 Total Offensive Plays (inc. times thrown passing) 65 52 Average gain per offensive play 46 58 NET YARDS RUSHING 183 163 Total Rushing Plays 37 29 Average gain per rushing play 49 5.3 Tackles for a loss-number and yards 49 6-11 NET YARDS PASSING 118 161 Times thrown- yards lost attempting to pass 2-8 5-15 Gross yards passing 26 6-18 PASS ATTEMPTS-COMPLETIONS-HAD INTERCEPTED 26-13 18-12 Ay gain per pass play (inc.# thrown passing) 42 6-6 KICKOFFS Number-in End Zone-Touchbacks 4-12 6-6 FOS - PATS Had Blocked 6-45 6-6 FGs - PATS Had Blocked 9-0 9-0 Feb - Punting Average 3-17 4-0 No. and Yards Funk Returns 3-6 9-2 No. and Yards Funk Returns 3-6 9-2 No. and Yards Kickoff Returns 3-6 9-3			
Total Offensive Plays (inc. times thrown passing) 66 6.8 Average gain per offensive play 4.6 5.8 NET YARDS RUSHING 183 153 Total Rushing Plays 37 228 Average gain per rushing play 4.9 5.3 Tackles for a loss-rumber and yards 36 6-11 NET YARDS PASSING 118 5-15 Times thrown- yards lost attempting to pass 2.8 5-15 Gross yards passing 26-13 6-66 PASS ATTEMPTS-COMPLETIONS-HAD INTERCEPTED 26-13 18-12-2 Avig gain per pass play (in# thrown passing) 4.2 6-66 KICKOFFS Number-in End Zone-Touchbacks 4-43 5-3-2 KICKOFFS Number-in End Zone-Touchbacks 4-43 6-64-5 Had Blocked 0 0 FGs - PATS Had Blocked 0 0 FS - PATS Had Blocked 0 0 No. and Yards Kickoff Returns 3-4 2-4 No. and Yards Kickoff Returns 3-6 6-63 No. and Yards Kickoff Returns 3-6			
Average gain per olfensive play 4.6 5.8 NET YARDS RUSHING 133 153 Total Rushing Plays 3.9 5.2 Average gain per rushing play 4.9 5.3 Tackles for a loss-number and yards 3.6 6-11 NET YARDS PASSING 118 151 Times thrown - yards lost attempting to pass 2.8 5-15 Gross yards passing 126 166 PASS ATTEMPTS-COMPLETIONS-HAD INTERCEPTED 26-13-2 16-6 Avg gain per pass play (inc.# thrown passing) 4.2 6-6 KICKOFFS Number-in End Zone-Touchbacks 4.43 5-3-2 PUNTS Number and Average 6-45.5 6-44.0 0 0 FGS - PATS Had Blocked 0 0 0 0 FGS - PATS Had Blocked (Not including Kickoffs) 24 43 No. and Yards Punt Returns 3-2 4-3 No. and Yards Interception Returns 3-6 6-6 No. and Yards Interception Returns 3-6 6-6 FUMBLES Number and Lost 2-0 0			
NET YARDS RUSHING 183 153 Total Rushing Plays 37 29 Average gain per rushing play 43 6.3 Tackles for a loss-number and yards 36 6-11 NET YARDS PASSING 118 1515 Times thrown - yards lost attempting to pass 2.8 5-15 Gross yards passing 261 6-66 PASS ATTEMPTS-COMPLETIONS-HAD INTERCEPTED 261:30 18-12 Avg gain per pass play (inc.# thrown passing) 42 6.6 KICKOFFS Number-in End Zone-Touchbacks 4-4 5-3 PUNTS Number and Average 6-5 6-6 PUNTS Number and Average 3-1 4-0 PUNTS Number and Average 3-1 4-0 FG- PATS Had Blocked 0-0 0-0 No. and Yards (klockoff Returns 3-2 4-2 No. and Yards (klockoff Returns 3-6 4-2 No. and Yards (klockoff Returns 3-6 6-6 PENALTIES Number and Lost 2-0 6-6 FUMBLES Number and Lost 3-3 4-2	• •		
Total Rushing Plays 37 29 Average gain per rushing play 4.9 5.3 Tackles for a loss-number and yards 3-6 6-11 NET YARDS PASSING 118 151 Times thrown - yards lost attempting to pass 2-8 5-15 Gross yards passing 2-8 6-16 PASS ATTEMPTS-COMPLETIONS-HAD INTERCEPTED 26-13 18-12 Ayg gain per pass play (inc.# thrown passing) 4-2 6-6 KICKOFFS Number and Average 4-4-3 5-3-2 PUNTS Number and Average 6-45.5 6-44.0 Had Blocked 0 0 0 FGS - PATS Had Blocked 0 0 0 FGS - PATS Had Blocked for Including Kickoffs) 24 2-3 No. and Yards Electures 3-1 40.0 No. and Yards Kickoff Returns 3-24 2-43 No. and Yards Interception Returns 9-0 0 PUNDLES Number and Lost 2-0 0 TOUCHDOWNS 3-3 3-3 Rushing 3-3 3-3 <			
Average gain per rushing play 4.9 6.1 Tackles for a loss-number and yards 3.6 6.11 NET YARDS PASSING 116 1.5 Times thrown - yards lost attempting to pass 2.8 5.15 Gross yards passing 126 1.6 PASS ATTEMPTS-COMPLETIONS-HAD INTERCEPTED 28-13-0 18-12-0 Avg gain per pass play (inc# thrown passing) 4-4-3 5-32-2 KICKOFFS Number-In End Zone-Touchbacks 4-4-3 5-32-2 PUNTS Number and Average 6-45.5 6-44-0 Had Blocked 0 0 FGS - PATS Had Blocked 0 0 No. and Yards Blocked (Including Kickoffs) 24 2-43 No. and Yards Kickoff Returns 3-24 2-43 No. and Yards Interception Returns 0 0 No. and Yards Interception Returns 0 0 No. and Yards Interception Returns 0 0 No. and Yards Interception Returns 3 0 Rushing 1 3 Passing 1 3			
Tackles for a loss-number and yards 3-6 6-11 NET YARDS PASSING 118 151 Times thrown - yards lost attempting to pass 2-8 5-15 Gross yards passing 126 6-16 PASS ATTEMPTS-COMPLETIONS-HAD INTERCEPTED 26-13-0 18-12-0 Avg gain per pass play (inc.# thrown passing) 4-2 6-6 KICKOFFS Number-In End Zone-Touchbacks 4-4-3 5-3-2 PUNTS Number and Average 4-4-3 6-3-2 PENS PATS Had Blocked 0-0 0-0 Net putting Average 31.7 40.0 TOTAL RETURN YARDAGE (Not Including Kickoffs) 3-2 4-4 No. and Yards Punt Returns 3-24 2-43 No. and Yards Kickoff Returns 3-61 1-25 No. and Yards Interception Returns 3-61 1-25 PEMBLES Number and Lost 3-6 6-60 6-31 FUMBLES Number and Lost 3-3 4-4 3-3 PUBLISHS Mumber and Lost 3-3 3-4 3-3 3-4 3-4 EXTAR POINTS Made-Attempts			
NET YARDS PASSING 118 151 Times thrown-yards lost attempting to pass 2-8 5-15 Gross yards passing 126 168 PASS ATTEMPTS-COMPLETIONS-HAD INTERCEPTED 26-13-0 18-12 Avg gain per pass play (inc.# thrown passing) 4-2 6-6 KICKOFFS Number-In End Zone-Touchbacks 4-4 6-6 KICKOFFS Number and Average 6-5.5 6-44.0 Had Blocked 0 0 FGs - PATS Had Blocked 0.0 0 REF PATS Had Blocked 31.7 40.0 No. and Yards Plut Returns 3-24 4-43 No. and Yards Plut Returns 3-24 4-24 No. and Yards Kickoff Returns 3-24 4-243 No. and Yards Interception Returns 3-6 6-63 FUMBLES Number and Lost 3-6 6-63 FUMBLES Number and Lost 3-6 3-3 FUMBLES Number and Lost 3-3 4-4 Rushing 3-3 4-4 Rushing 3-3 3-2 Passing		4.9	5.3
Times thrown - yards lost attempting to pass 2.8 5.15 Gross yards passing 126 166 PASS ATTEMPTS-COMPLETIONS-HAD INTERCEPTED 26.13.0 18.12.2 Avg gain per pass play (inc.# thrown passing) 4.2 6.68 KICKOFFS Number-In End Zone-Touchbacks 4.4-3 5.3-2 PUNTS Number and Average 6.45.5 6.44.0 Had Blocked 0.0 0.0 FGS - PATs Had Blocked 3.1.7 4.0 Net Punting Average 3.1.7 4.0 No. and Yards Puth Returns 3.24 2.4 No. and Yards Rickoff Returns 3.61 1.25 No. and Yards linterception Returns 6.0 6.0 PENALTIES Number and Lost 6.0 6.0 FUMBLES Number and Lost 2.0 0.0 TOUCHDOWNS 3.3 4 Rushing 3.1 3.4 EXTRA POINTS Made-Attempts 3.3 2.2 Rushing Made-Attempts 0.0 0.0 Kicking Made-Attempts 0.0 0.0 Rushing Mad			-
Gross yards passing 126 168 PASS ATTEMPTS-COMPLETIONS-HAD INTERCEPTED 26-13-0 18-12-0 Avg gain per pass play (inc.rt thrown passing) 4.2 6.6 KICKOFFS Number-In End Zone-Touchbacks 4-43 5-32 PUNTS Number and Average 6-45.5 6-40 Had Blocked 0 0 0 FGS - PATS Had Blocked 0 0 0 No. Punting Average 31.7 40.0 0 No. and YARDAGE (Not Including Kickoffs) 24 4.3 No. and Yards but keturns 3-24 2-43 No. and Yards kickoff Returns 3-24 2-43 No. and Yards Interception Returns 3-61 1-25 No. and Yards Interception Returns 3-6 6-31 FUMBLES Number and Yards 6-60 6-31 FUMBLES Number and Yards 3-8 4-4 Rushing 3-1 4-4 Passing 3-3 4-4 EXTRA POINTS Made-Attempts 3-3 2-4 Rushing Made-Attempts 3-0 <t< td=""><td>NET YARDS PASSING</td><td>118</td><td>151</td></t<>	NET YARDS PASSING	118	151
PASS ATTEMPTS-COMPLETIONS-HAD INTERCEPTED 26-13-0 18-12-0 Avg gain per pass play (inc.# thrown passing) 4.2 6.6 KICKOFFS Number-in End Zone-Touchbacks 4-4.3 5-3-2 PUNTS Number and Average 645.5 6-44.0 Had Blocked 0 0 FGS - PATS Had Blocked 0 0 No. Punting Average 31.7 40.0 TOTAL RETURN YARDAGE (Not including Kickoffs) 24 4.3 No. and Yards Punt Returns 3-24 2.4 No. and Yards kickoff Returns 3-61 1-25 No. and Yards kickoff Returns 6-6 6-63 No. and Yards kickoff Returns 6-6 6-63 FUMBLES Number and Yards 6-6 6-63 FUMBLES Number and Yards 3 4 Rushing 1 3 4 Rushing 3 4 Rushing Made-Attempts 3-3 3-4 Kicking Made-Attempts 3-3 3-4 Kicking Made-Attempts 0 0 RED ZONE EFFICIENCY<		2-8	5-15
Avg gain per pass play (inc.# thrown passing) 4.2 6.6 KICKOFFS Number-In End Zone-Touchbacks 4.4-43 5.3-2 PUNTS Number and Average 6-45.5 6-44.0 Had Blocked 0 0 FGS - PAT's Had Blocked 0 0 Net Punting Average 31.7 40.0 Net Punting Average 31.7 40.0 TOTAL RETURN YARDAGE (Not Including Kickoffs) 24 4.43 No. and Yards Punt Returns 3-24 2-43 No. and Yards Rickoff Returns 3-61 1-25 No. and Yards Interception Returns 0-0 0-0 PENALTIES Number and Yards 6-60 6-31 FUMBLES Number and Lost 2-6 6-63 TOUCHDOWNS 3-3 4 Rushing 1 3-3 Passing 1 3-3 EXTRA POINTS Made-Attempts 3-3 2-3 Rushing Made-Attempts 3-3 2-3 Rushing Made-Attempts 0-0 0-0 FIELD GOALS Made-Attempts 2-2-100%	Gross yards passing	126	166
KICKOFFS Number-In End Zone-Touchbacks 4-4-3 5-3-2 PUNTS Number and Average 6-45.5 6-44.0 Had Blocked 0 0 FGS - PATS Had Blocked 0-0 0 Net Punting Average 31.7 40.0 TOTAL RETURN YARDAGE (Not Including Kickoffs) 24 4.3 No. and Yards Punt Returns 3-24 2-4.3 No. and Yards Kickoff Returns 3-61 1-25 No. and Yards Interception Returns 0-0 0 PENALTIES Number and Yards 6-60 6-31 FUMBLES Number and Lost 2-0 0 TOUCHDOWNS 3 4 Rushing 1 3 Passing 2 1 EXTRA POINTS Made-Attempts 3-3 2-3 Rushing Made-Attempts 3-3 2-3 Rushing Made-Attempts 0-0 1-1 FIELD GOALS Made-Attempts 2-2-100 3-3-10% GOAL TO GO EFFICIENCY 2-2-100 3-3-10% SAFETIES 1-1-10% 1-1-10%	PASS ATTEMPTS-COMPLETIONS-HAD INTERCEPTED	26-13-0	18-12-0
PUNTS Number and Average 6-45.5 6-44.0 Had Blocked 0 0 FGS - PATS Had Blocked 0.0 0 Net Punting Average 31.7 40.0 TOTAL RETURN YARDAGE (Not Including Kickoffs) 24 43 No. and Yards Punt Returns 3-24 2-43 No. and Yards Kickoff Returns 3-61 1-0 PENALTIES Number and Yards 6-60 6-31 FUMBLES Number and Lost 2-0 0 TOUCHDOWNS 3 4 Rushing 3 4 Passing 3 3 EXTRA POINTS Made-Attempts 3-3 2-3 Kicking Made-Attempts 3-3 2-3 Rushing Made-Attempts 0-0 0-0 RED ZONE EFFICIENCY 2-2-100% 3-3-100% GOAL TO GO EFFICIENCY 1-1-100% 1-1-100% SAFETIES 0 0 FINAL SCORE 2-2 10	Avg gain per pass play (inc.# thrown passing)	4.2	6.6
Had Blocked 0 0 FGs - PATs Had Blocked 0.0 0 Net Punting Average 31.7 40.0 TOTAL RETURN YARDAGE (Not Including Kickoffs) 24 43 No. and Yards Punt Returns 3-24 2-43 No. and Yards Kickoff Returns 3-61 1-25 No. and Yards Interception Returns 0-0 0-0 PENALTIES Number and Yards 6-60 6-31 FUMBLES Number and Lost 2-0 0-0 TOUCHDOWNS 3 4 Rushing 1 3 4 EXTRA POINTS Made-Attempts 3-3 2-3 Kicking Made-Attempts 3-3 2-3 Rushing Made-Attempts 3-3 2-3 Rushing Made-Attempts 0-0 1-1 FIELD GOALS Made-Attempts 0-0 0-0 RED ZONE EFFICIENCY 2-2-100% 3-3-100% GOAL TO GO EFFICIENCY 1-1-100% 1-1-100% SAFETIES 0-0 0-0 FINAL SCORE 2-1 0-0 0-0 <td>KICKOFFS Number-In End Zone-Touchbacks</td> <td>4-4-3</td> <td>5-3-2</td>	KICKOFFS Number-In End Zone-Touchbacks	4-4-3	5-3-2
FGS - PATS Had Blocked 0-0 0-0 Net Punting Average 31.7 40.0 TOTAL RETURN YARDAGE (Not Including Kickoffs) 24 43 No. and Yards Punt Returns 3-24 2-43 No. and Yards Kickoff Returns 3-61 1-25 No. and Yards Interception Returns 0-0 0-0 PENALTIES Number and Yards 6-60 6-31 FUMBLES Number and Lost 2-0 0-0 TOUCHDOWNS 3 4 Rushing 1 3 4 Passing 2 1 3 Passing Passing 3 3-3 4 EXTRA POINTS Made-Attempts 3-3 2-3 Rushing Made-Attempts 3-3 2-3 Rushing Made-Attempts 0-0 1-1 FIELD GOALS Made-Attempts 0-0 0-0 RED ZONE EFFICIENCY 2-1 3-3-100% GOAL TO GO EFFICIENCY 1-1-100% 1-1-100% SAFETIES 0-0 0-0 TOTAL TELL TELL TELL TELL TELL TELL TELL T	PUNTS Number and Average	6-45.5	6-44.0
Net Punting Average 31.7 40.0 TOTAL RETURN YARDAGE (Not Including Kickoffs) 24 43 No. and Yards Punt Returns 3-24 2-43 No. and Yards Kickoff Returns 3-61 1-25 No. and Yards Interception Returns 0-0 0-0 PENALTIES Number and Yards 6-60 6-31 FUMBLES Number and Lost 2-0 0-0 TOUCHDOWNS 3 4 Rushing 1 3 Passing 2 1 EXTRA POINTS Made-Attempts 3-3 2-3 Kicking Made-Attempts 3-3 2-3 Rushing Made-Attempts 0-0 1-1 FIELD GOALS Made-Attempts 0-0 0-0 RED ZONE EFFICIENCY 2-2-100% 3-3-100% GOAL TO GO EFFICIENCY 1-1-100% 1-1-100% SAFETIES 0 0 FINAL SCORE 2-2 2 2-2	Had Blocked	0	0
TOTAL RETURN YARDAGE (Not Including Kickoffs) 24 43 No. and Yards Punt Returns 3-24 2-43 No. and Yards Kickoff Returns 3-61 1-25 No. and Yards Interception Returns 0-0 0-0 PENALTIES Number and Yards 6-60 6-31 FUMBLES Number and Lost 2-0 0-0 TOUCHDOWNS 3 4 Rushing 1 3 Passing 2 1 EXTRA POINTS Made-Attempts 3-3 3-3 Kicking Made-Attempts 3-3 2-3 Rushing Made-Attempts 0-0 0-1 FIELD GOALS Made-Attempts 0-0 0-0 RED ZONE EFFICIENCY 2-2-100% 3-3-100% GOAL TO GO EFFICIENCY 1-1-100% 1-1-100% SAFETIES 0 0 FINAL SCORE 21 2-2-100%	FGs - PATs Had Blocked	0-0	0-0
No. and Yards Punt Returns 3-24 2-43 No. and Yards Kickoff Returns 3-61 1-25 No. and Yards Interception Returns 0-0 0-0 PENALTIES Number and Yards 6-60 6-31 FUMBLES Number and Lost 2-0 0-0 TOUCHDOWNS 3 4 Rushing 1 3 Passing 2 1 EXTRA POINTS Made-Attempts 3-3 2-3 Kicking Made-Attempts 3-3 2-3 Rushing Made-Attempts 0-0 1-1 FIELD GOALS Made-Attempts 0-0 0-0 RED ZONE EFFICIENCY 2-2-100% 3-3-100% GOAL TO GO EFFICIENCY 1-1-100% 1-1-100% SAFETIES 0 0 FINAL SCORE 21 2	Net Punting Average	31.7	40.0
No. and Yards Kickoff Returns 3-61 1-25 No. and Yards Interception Returns 0-0 0-0 PENALTIES Number and Yards 6-60 6-31 FUMBLES Number and Lost 2-0 0-0 TOUCHDOWNS 3 4 Rushing 1 3 Passing 2 1 EXTRA POINTS Made-Attempts 3-3 2-3 Kicking Made-Attempts 3-3 2-3 Rushing Made-Attempts 0-0 1-1 FIELD GOALS Made-Attempts 0-0 0-0 RED ZONE EFFICIENCY 2-2-100% 3-3-100% GOAL TO GO EFFICIENCY 1-1-100% 1-1-100% SAFETIES 0 0 FINAL SCORE 21 2-2	TOTAL RETURN YARDAGE (Not Including Kickoffs)	24	43
No. and Yards Interception Returns 0-0 0-0 PENALTIES Number and Yards 6-60 6-31 FUMBLES Number and Lost 2-0 0-0 TOUCHDOWNS 3 4 Rushing 1 3 Passing 2 1 EXTRA POINTS Made-Attempts 3-3 2-3 Kicking Made-Attempts 3-3 2-3 Rushing Made-Attempts 0-0 1-1 FIELD GOALS Made-Attempts 0-0 0-0 RED ZONE EFFICIENCY 2-2-100% 3-3-100% GOAL TO GO EFFICIENCY 1-1-100% 1-1-100% SAFETIES 0 0 FINAL SCORE 21 2-8	No. and Yards Punt Returns	3-24	2-43
PENALTIES Number and Yards 6-60 6-31 FUMBLES Number and Lost 2-0 0-0 TOUCHDOWNS 3 4 Rushing 1 3 Passing 2 1 EXTRA POINTS Made-Attempts 3-3 3-3 Kicking Made-Attempts 3-3 2-3 Rushing Made-Attempts 0-0 0-1 FIELD GOALS Made-Attempts 0-0 0-0 RED ZONE EFFICIENCY 2-2-100% 3-3-100% GOAL TO GO EFFICIENCY 1-1-100% 1-1-100% SAFETIES 0 0 FINAL SCORE 21 2-2	No. and Yards Kickoff Returns	3-61	1-25
FUMBLES Number and Lost 2-0 0-0 TOUCHDOWNS 3 4 Rushing 1 3 Passing 2 1 EXTRA POINTS Made-Attempts 3-3 3-4 Kicking Made-Attempts 3-3 2-3 Rushing Made-Attempts 0-0 1-1 FIELD GOALS Made-Attempts 0-0 0-0 RED ZONE EFFICIENCY 2-2-100% 3-3-100% GOAL TO GO EFFICIENCY 1-1-100% 1-1-100% SAFETIES 0 0 FINAL SCORE 21 28	No. and Yards Interception Returns	0-0	0-0
TOUCHDOWNS 3 4 Rushing 1 3 Passing 2 1 EXTRA POINTS Made-Attempts 3-3 3-4 Kicking Made-Attempts 3-3 2-3 Rushing Made-Attempts 0-0 1-1 FIELD GOALS Made-Attempts 0-0 0-0 RED ZONE EFFICIENCY 2-2-100% 3-3-100% GOAL TO GO EFFICIENCY 1-1-100% 1-1-100% SAFETIES 0 0 FINAL SCORE 21 28	PENALTIES Number and Yards	6-60	6-31
Rushing 1 3 Passing 2 1 EXTRA POINTS Made-Attempts 3-3 3-4 Kicking Made-Attempts 3-3 2-3 Rushing Made-Attempts 0-0 1-1 FIELD GOALS Made-Attempts 0-0 0-0 RED ZONE EFFICIENCY 2-2-100% 3-3-100% GOAL TO GO EFFICIENCY 1-1-100% 1-1-100% SAFETIES 0 0 FINAL SCORE 21 28	FUMBLES Number and Lost	2-0	0-0
Passing 2 1 EXTRA POINTS Made-Attempts 3-3 3-4 Kicking Made-Attempts 3-3 2-3 Rushing Made-Attempts 0-0 1-1 FIELD GOALS Made-Attempts 0-0 0-0 RED ZONE EFFICIENCY 2-2-100% 3-3-100% GOAL TO GO EFFICIENCY 1-1-100% 1-1-100% SAFETIES 0 0 FINAL SCORE 21 28	TOUCHDOWNS	3	4
EXTRA POINTS Made-Attempts 3-3 3-4 Kicking Made-Attempts 3-3 2-3 Rushing Made-Attempts 0-0 1-1 FIELD GOALS Made-Attempts 0-0 0-0 RED ZONE EFFICIENCY 2-2-100% 3-3-100% GOAL TO GO EFFICIENCY 1-1-100% 1-1-100% SAFETIES 0 0 FINAL SCORE 21 28	Rushing	1	3
Kicking Made-Attempts 3-3 2-3 Rushing Made-Attempts 0-0 1-1 FIELD GOALS Made-Attempts 0-0 0-0 RED ZONE EFFICIENCY 2-2-100% 3-3-100% GOAL TO GO EFFICIENCY 1-1-100% 1-1-100% SAFETIES 0 0 FINAL SCORE 21 28	Passing	2	1
Rushing Made-Attempts 0-0 1-1 FIELD GOALS Made-Attempts 0-0 0-0 RED ZONE EFFICIENCY 2-2-100% 3-3-100% GOAL TO GO EFFICIENCY 1-1-100% 1-1-100% SAFETIES 0 0 FINAL SCORE 21 28	EXTRA POINTS Made-Attempts	3-3	3-4
FIELD GOALS Made-Attempts 0-0 0-0 RED ZONE EFFICIENCY 2-2-100% 3-3-100% GOAL TO GO EFFICIENCY 1-1-100% 1-1-100% SAFETIES 0 0 FINAL SCORE 21 28	Kicking Made-Attempts	3-3	2-3
RED ZONE EFFICIENCY 2-2-100% 3-3-100% GOAL TO GO EFFICIENCY 1-1-100% 1-1-100% SAFETIES 0 0 FINAL SCORE 21 28	Rushing Made-Attempts	0-0	1-1
GOAL TO GO EFFICIENCY 1-1-100% 1-1-100% SAFETIES 0 0 FINAL SCORE 21 28	FIELD GOALS Made-Attempts	0-0	0-0
SAFETIES 0 0 FINAL SCORE 21 28	RED ZONE EFFICIENCY	2-2-100%	3-3-100%
FINAL SCORE 21 28	GOAL TO GO EFFICIENCY	1-1-100%	1-1-100%
	SAFETIES	0	0
TIME OF POSSESSION 33:35 26:25	FINAL SCORE	21	28
	TIME OF POSSESSION	33:35	26:25

Ball Possession And Drive Chart

#	Time Recd	Time Lost		How Ball Obtained	Drive Began	# Play	Yds Gain	Yds Pen	Net Yds	1st Down	Last Scrm	How Given Up	
1	15:00	8:15	6:45	Kickoff	JAX 25	11	74	1	75	6	* BUF 2	Touchdown	
2	6:33	3:56	2:37		JAX 21	5	19	0	19	1	JAX 40	Punt	
3	2:29	14:51	2:38	Punt	JAX 41	5	13	0	13	1	BUF 46	Punt	
4	10:18	7:30	2:48	Punt	JAX 43	6	15	0	15	1	BUF 42	Punt	
5	3:14	1:24	1:50	Punt	JAX 22	3	0	5	5	0	JAX 27	Punt	
6	0:20	0:00	0:20	Kickoff	JAX 28	1	-1	0	-1	0	JAX 28	End of Half	
7	14:47	9:26	5:21	Kickoff	JAX 35	11	65	0	65	4	BUF 20	Touchdown	
8	7:11	4:34	2:37	Punt	JAX 29	5	5	5	10	1	JAX 39	Punt	
9	3:00	14:52	3:08	Kickoff	JAX 35	7	65	0	65	4	* BUF 12	Touchdown	
10	10:46	8:34	2:12	Kickoff	JAX 25	3	9	0	9	0	JAX 34	Punt	
11	6:44	3:25	3:19	Punt	JAX 27	8	37	-5	32	2	BUF 45	Downs	
				(331) Ave	rage JAX 30								
Вι	uffalo Bil	ls											
#	Time Recd	Time Lost		How Ball Obtained	Drive Began	# Play	Yds Gain	Yds Pen	Net Yds	1st Down	Last Scrm	How Given Up	
1	8:15	6:33	1:42	Kickoff	BUF 25	3	5	0	5	0	BUF 30	Punt	
2	3:56	2:29	1:27	Punt	BUF 17	3	0	0	0	0	BUF 17	Punt	
3	14:51	10:18	4:33	Punt	BUF 7	7	4	17	21	2	BUF 28	Punt	
4	7:30	3:14	4:16	Punt	BUF 20	8	32	-10	22	2	BUF 42	Punt	
5	1:24	0:20	1:04	Punt	JAX 22	5	22	0	22	2	* JAX 7	Touchdown	
6	15:00	14:47	0:13	Kickoff	BUF 25	1	75	0	75	1	BUF 25	Touchdown	
7	9:26	7:11	2:15	Kickoff	BUF 25	3	3	0	3	0	BUF 28	Punt	
8	4:34	3:00	1:34	Punt	BUF 25	4	75	0	75	2	* JAX 7	Touchdown	
9	14:52	10:46	4:06	Kickoff	BUF 24	8	58	18	76	4	* JAX 16	Touchdown	
10	8:34	6:44	1:50	Punt	BUF 21	3	9	0	9	0	BUF 30	Punt	
11	3:25	0:00	3:25	Downs	BUF 42	7	21	0	21	2	JAX 36	End of Game	
				(309) Ave	rage BUF 28								
' ir	nside opp	onent's	20										
ime	of Poss	ession b	y Quar	ter				1st		2nd	3rd	4th OT	Tota
isit	or Jacl	ksonville	Jaguars					11:51		5:07	10:58	5:39	33:3
	e Bufi	falo Bills						3:09		9:53	4:02	9:21	26:2

Kickoff Drive No.-Start Average

Jaguars: 5 - JAX 30

Bills: 4 - BUF 25

Final Defensive Statistics

Jacksonville Jaguars	Regular Defensive Plays										S	Special	Team	ıs		Misc				
	TKL	AST	COMB	SK	/ YDS	TFL	Q	IN	PD	FF	FR	TKL	AST	FF	FR	BL	TKL	AST	FF	FR
T.Smith	7	2	9	0	0	2	0	0	0	0	0	0	0	0	0	0	0	0	0	0
P.Posluszny	5	1	6	0	0	2	0	0	0	0	0	0	0	0	0	0	0	0	0	0
J.Cyprien	5	0	5	1	2	1	0	0	0	0	0	0	1	0	0	0	0	0	0	0
P.Amukamara	5	0	5	0	0	0	0	0	0	0	0	0	0	0	0	0	0	0	0	0
M.Jackson	4	1	5	2	10	2	2	0	0	0	0	0	0	0	0	0	0	0	0	0
T.Alualu	4	1	5	0.5	0	1	1	0	0	0	0	0	0	0	0	0	0	0	0	0
M.Jack	2	3	5	0.5	0	0	1	0	0	0	0	0	0	0	0	0	0	0	0	0
J.Ramsey	3	0	3	0	0	1	0	0	0	0	0	0	0	0	0	0	0	0	0	0
T.Gipson	2	0	2	0	0	0	0	0	0	0	0	0	0	0	0	0	0	0	0	0
Y.Ngakoue	1	1	2	1	3	1	1	0	0	0	0	0	0	0	0	0	0	0	0	0
D.Fowler	0	1	1	0	0	0	0	0	0	0	0	0	0	0	0	0	0	0	0	0
P.Thompson	0	0	0	0	0	0	0	0	0	0	0	3	0	0	0	0	0	0	0	0
R.Greene	0	0	0	0	0	0	0	0	0	0	0	0	0	0	2	0	0	0	0	0
Total	38	10	48	5	15	10	5	0	0	0	0	3	1	0	2	0	0	0	0	0

TKL = Tackle AST = Assist COMB = Combined QH=QB Hit IN = Interception PD = Pass Defense FF = Forced Fumble FR = Fumble Recovery

Buffalo Bills	s Regular Defensive Plays									Special Teams Misc										
	TKL	AST	COMB	SK	/ YDS	TFL	QH	IN	PD	FF	FR	TKL	AST	FF	FR	BL	TKL	AST	FF	FR
P.Brown	5	7	12	0	0	0	0	0	0	0	0	0	0	0	0	0	0	0	0	0
K.Williams	4	5	9	0	0	0	0	0	0	0	0	0	0	0	0	0	0	0	0	0
M.Dareus	5	3	8	2	8	3	2	0	0	0	0	0	0	0	0	0	0	0	0	0
L.Douzable	3	4	7	0	0	0	0	0	0	0	0	0	0	0	0	0	0	0	0	0
C.Graham	4	2	6	0	0	0	0	0	0	0	0	0	0	0	0	0	0	0	0	0
Z.Brown	3	3	6	0	0	1	1	0	0	0	0	0	0	0	0	0	0	0	0	0
J.Hughes	2	3	5	0	0	0	0	0	0	0	0	0	0	0	0	0	0	0	0	0
R.Darby	4	0	4	0	0	0	0	0	0	0	0	0	0	0	0	0	0	0	0	0
J.Ihedigbo	2	1	3	0	0	0	0	0	0	0	0	0	0	0	0	0	0	0	0	0
L.Alexander	2	0	2	0	0	0	0	0	1	0	0	0	0	0	0	0	0	0	0	0
C.White	2	0	2	0	0	0	0	0	1	0	0	0	0	0	0	0	0	0	0	0
S.Gilmore	2	0	2	0	0	0	0	0	0	0	0	0	0	0	0	0	0	0	0	0
A.Washington	0	2	2	0	0	0	0	0	0	0	0	0	0	0	0	0	0	0	0	0
N.Robey-Coleman	1	0	1	0	0	0	0	0	1	0	0	0	0	0	0	0	0	0	0	0
J.Meeks	1	0	1	0	0	0	0	0	0	0	0	2	0	0	0	0	0	0	0	0
K.Seymour	0	0	0	0	0	0	0	0	1	0	0	1	0	0	0	0	0	0	0	0
R.Humber	0	0	0	0	0	0	0	0	0	0	0	2	0	0	0	0	0	0	0	0
S.Brown	0	0	0	0	0	0	0	0	0	0	0	1	0	0	0	0	0	0	0	0
Total	40	30	70	2	8	4	3	0	4	0	0	6	0	0	0	0	0	0	0	0

First Half Summary

						Fir	st	Ha	al	15	su	ımr	ma	ary										
		PE	RIOD S	CORES										TIME	OF POS	SSESS	SION							
Jaguars			7	0 = 7					Jagı	uars					16:58									
Bills			0	6 = 6				[Bills	5					13:02									
Team	Qtr	Time	Play D	escrip	tion (Ex	tra Po	int)	(Driv				lays -									Vis	itor	—	ome
Jaguars	1				un (J.My																V 13	7		0
Bills	2		-	-	run (kick																	7		6
		0.20	L.IVICOC	,y , yu.	Tan (Rick	ranca	*****	(5 22)	,	0 1)														
TOTAL FIRS	T DOWNE														Jackso	onville	e Jagua				Е	Buffalo	o Bil	
	wns Rushin	a Dacci	ina by E	Popolty,													6 - 2 -	9				2	- 2 -	6
THIRD DOW		•	ilig-by F	enally													3-7-43						- 2 - '-29'	
TOTAL NET		101															12					2-1		33
	ffensive Pla	vs																-0 31						26
NET YARDS		, -																98						25
NET YARDS	PASSING																2	22					3	38
Gross Y	ards Passir	ng															3	30					2	48
Times t	hrown-yards	lost att	tempting	g to pas	ss												2	-8					4-1	10
Pass Attemp	ts-Complet	tions-H	ad Inte	rcepted	i												10 - 4 -	0				11 -	- 7 -	0
Punts-Numb	er and Ave	rage															4 - 41	.8				4	4 - 4	11
Penalties-Nu	ımber and \	′ ards															3 - 3	32				,	5 - 2	26
Fumbles-Nu		ost															2 -	-					0 -	-
Red Zone Ef	_															1	1-1-100					1-1-		
Average Driv	ve Start																JAX 3	30				BL	JF 2	<u>29</u>
		Jac	ksonvi	lle Jagı	uars												Buffalo	Bills						
RUSHING				ATT	YDS	AVC	j .	LG	-	TD	R	USHI	NG					ATT	YDS	A	VG	L	_G	TD
C.Ivory				9	44	4.9	9	14		1	Τ.	.Taylor	-					2	14		7.0		8	0
B.Bortles				4	37	9.3	3	27		0	J.\	Willian	ns					1	6		6.0		6	0
T.Yeldon				4	8	2.0)	5		0	L.	McCoy	/					8	5		0.6		7	1
D.Robinson				1	7	7.0		7		0														
M.Lee				1	2	2.0		2		0	_												_	
Total				19	98	5.2	2	27		1	To	otal						11	25		2.3		8	1
PASSING		ATT	CMP	YDS	SK/YD) TD	LG	IN		RT	P	ASSII	١G			ATT	CMP	YDS	SK/YE) TE) L	.G 11	N	RT
B.Bortles		10	4	30	2/8	0	11	0	47	7.9	Τ.	.Taylor	-			11	7	48	4/10) (0 ′	12	0	73.3
Total		10	4	30	2/8	0	11	0	47	7.9	To	otal				11	7	48	4/10) (0 ′	12	0	73.3
PASS RECE	IVING		TAR	REC	YDS	AVC	à	LG		TD	P	ASS R	ECE	IVING	;		TAR	REC	YDS	А	VG	L	.G	TD
C.Ivory			1	1	11	11.0)	11		0	S.	Watki	ns				2	2	18		9.0	-	12	0
M.Lee			1	1	10	10.0)	10		0	C.	.Clay					2	1	10	1	0.0		10	0
N.Sterling			1	1	6	6.0)	6		0	B.	Tate					1	1	8		8.0		8	0
T.Yeldon			2	1	3	3.0)	3		0	L.	МсСоу	/				1	1	6		6.0		6	0
A.Hurns			3	0	0	0.0)	0		0	M	.Good	win				2	1	5		5.0		5	0
A.Robinson			1	0	0	0.0)	0		0	W	.Powe	ell .				1	1	1		1.0		1	0
												.O'Lea	,				1	0	0		0.0		0	0
												Willian	ns				1	0	0		0.0		0	0
Total			9	4	30	7.5	5	11		0	To	otal					11	7	48		6.9		12	0
Jacksonville	Jaguars				Regu	ular D	efen	sive F	Play	ys	-		-		Spe	ecial	Teams				Mis	ic		_
		TK	CL AS	T COI	MB	SK /	YDS	S TFL	_ (2	IN	PD	FF	FR	TKL	AS	T FF		BL T	KL	AS	T F	F	FR
T.Smith			4	1	5	0	(0	1	0	0	0	0	0	0		0 0	0	0	0		0	0	0
P.Amukamar	·a		4	0	4	0	(0	0	0	0	0	0	0	0		0 0	0	0	0		0	0	0
T.Alualu			3	1	4	0.5	(0	1	1	0	0	0	0	0		0 0	0	0	0		0	0	0
P.Posluszny			3	0	3	0	(0	1	1	0	0	0	0	0		0 0		0	0			0	0
			14	2	16	0.5)	3		0	Ο	0	0	0		0 0	0	0	0		0	0	0

First Half Summary

Buffalo Bills			R	egular	Defens	ive Pla	ays				Special Teams							Misc		
	TKL	TKL AST COMB SK / YDS TFL QH IN PD FF						FR	TKL	AST	FF	FR	BL	TKL	AST	FF	FR			
M.Dareus	4	2	6	2	8	3	2	0	0	0	0	0	0	0	0	0	0	0	0	0
P.Brown	2	3	5	0	0	0	0	0	0	0	0	0	0	0	0	0	0	0	0	0
Z.Brown	2	3	5	0	0	1	0	0	0	0	0	0	0	0	0	0	0	0	0	0
R.Darby	4	0	4	0	0	0	0	0	0	0	0	0	0	0	0	0	0	0	0	0
Total	12	8	20	2	8	4	2	0	0	0	0	0	0	0	0	0	0	0	0	0

Play By Play First Quarter 11/27/2016

BUF wins the coin toss and elects to defer. JAX elects to Receive, and BUF elects to defend the west goal.

J.Gay kicks 65 yards from BUF 35 to end zone, Touchback. M.Lee kneels 6 yds. into end zone.

1-10-JAX 25	(15:00) C.Ivory left guard to JAX 35 for 10 yards (R.Darby, J.Ihedigbo).	R1
<u>1-10-JAX 35</u>	(14:17) B.Bortles pass incomplete deep right to A.Hurns. Overthrown, receiver along sideline at BUF 33.	
2-10-JAX 35	(14:11) C.Ivory left tackle to JAX 37 for 2 yards (M.Dareus; A.Washington).	
3-8-JAX 37	(13:13) (Shotgun) B.Bortles pass short middle to M.Lee to JAX 47 for 10 yards (R.Darby). Caught at JAX 45, crossing from left.	P2
1-10-JAX 47	(12:34) C.Ivory right tackle to BUF 47 for 6 yards (L.Alexander, P.Brown).	
2-4-BUF 47	(11:50) C.Ivory left tackle to BUF 49 for -2 yards (Z.Brown; P.Brown).	
3-6-BUF 49	(11:07) (Shotgun) B.Bortles scrambles left guard to BUF 22 for 27 yards.	R3
1-10-BUF 22	(10:16) C.Ivory left guard to BUF 8 for 14 yards (C.Graham).	R4
<u>1-8-BUF 8</u>	(9:41) C.Ivory right tackle to BUF 10 for -2 yards (M.Dareus, L.Douzable).	
2-10-BUF 10	(9:01) (Shotgun) B.Bortles scrambles left end pushed ob at BUF 3 for 7 yards (L.Alexander).	
	Timeout #1 by JAX at 08:26.	
3-3-BUF 3	(8:26) (Shotgun) B.Bortles pass incomplete short middle to A.Robinson (M.Dareus). Pass batted at line, receiver 2 yds. into end zone.	
	PENALTY on BUF-C. White, Defensive Holding, 1 yard, enforced at BUF 3 - No Play.	X5
<u>1-2-BUF 2</u>	(8:21) C.Ivory right end for 2 yards, TOUCHDOWN.	R6
	J.Myers extra point is GOOD, Center-C.Tinker, Holder-B.Nortman. Kick bounced off left upright before going through.	

JAX 7 BUF 0, $\,11$ plays, 75 yards, 1 penalty, $\,6:45$ drive, $\,6:45$ elapsed

J.Myers kicks 65 yards from JAX 35 to end zone, Touchback. B.Tate kneels 3 yds. into end zone.

Buffalo Bills at 8:15

1-10-BUF 25	(8:15) (Shotgun) L.McCoy right end to BUF 22 for -3 yards (J.Ramsey).
2-13-BUF 22	(7:39) (Shotgun) T.Taylor pass short right to C.Clay to BUF 32 for 10 yards (T.Smith). Caught in flat at BUF 26.
3-3-BUF 32	(7:04) (Shotgun) T.Taylor sacked ob at BUF 30 for -2 yards (J.Cyprien).
4-5-BUF 30	(6:42) C.Schmidt punts 47 yards to JAX 23, Center-G.Sanborn. R.Greene MUFFS catch, touched at JAX 23, and recovers at JAX 21. R.Greene to JAX 21 for no gain (J.Meeks).
Jacksonville Jaguar	s at 6:33
1-10-JAX 21	(6:33) C.Ivory right end to JAX 24 for 3 yards (R.Darby, Z.Brown).
	PENALTY on BUF-K.Williams, Defensive Offside, 5 yards, enforced at JAX 21 - No Play.

1-5-JAX 26 (6:10) (Shotgun) B.Bortles scrambles right end pushed ob at JAX 30 for 4 yards (R.Darby).

2-1-JAX 30 (5:37) (Shotgun) C.Ivory right guard to JAX 34 for 4 yards (J.Hughes, Z.Brown).

1-10-JAX 34 (4:53) (Shotgun) PENALTY on JAX-C.Reed, False Start, 5 yards, enforced at JAX 34 - No Play.

(3:56) (Shotgun) L.McCoy right guard to BUF 20 for 3 yards (T.Alualu).

1 to state 5 (1.55) (5.100 San) 1 Ethill 1 of other check, 1 also state, 5 yards, etypored at ville 5 (1.55)

1-15-JAX 29 (4:39) (Shotgun) B.Bortles pass short middle to C.Ivory to JAX 40 for 11 yards (R.Darby, Z.Brown). BUF-R.Darby was injured during the play. He is Out. Caught at JAX 32, crossing from left. R.Darby assisted off to tunnel.

R7

2-4-JAX 40 (4:20) (Shotgun) B.Bortles pass incomplete short left to A.Hurns (K.Seymour). Receiver and coverage in flat at JAX 45.

3-4-JAX 40 (4:14) (Shotgun) B.Bortles pass incomplete deep left to A.Hurns. Dropped, receiver near sideline at BUF 43.

4-4-JAX 40 (4:09) B.Nortman punts 43 yards to BUF 17, Center-C.Tinker. B.Tate to BUF 17 for no gain (P.Thompson).

Buffalo Bills at 3:56 1-10-BUF 17

2-7-BUF 20	(3:24) T.Taylor pass incomplete short left to C.Clay. Off receiver's hands at BUF 21.
3-7-BUF 20	(3:18) (Shotgun) T.Taylor sacked at BUF 17 for -3 yards (Y.Ngakoue).
4-10-BUF 17	(2:41) C.Schmidt punts 52 yards to JAX 31, Center-G.Sanborn. R.Greene MUFFS catch, and recovers at JAX 31. R.Greene pushed ob at JAX 41 for 10 yards (S.Brown).
lacksonville Iamar	s at 2:20

Jacksonville Jaguars at 2:29

1-10-JAX 41	(2:29) M.Lee right end pushed ob at JAX 43 for 2 yards (C.Graham). End-around, handoff from B.Bortles.	
2-8-JAX 43	(2:07) C.Ivory up the middle to BUF 47 for 10 yards (J.Meeks).	R8
1-10-BUF 47	(1:18) (Shotgun) T.Yeldon left guard to BUF 43 for 4 yards (K.Williams, C.Graham).	
2-6-BUF 43	(:41) B.Bortles pass incomplete short middle to T.Yeldon. Overthrown, receiver at BUF 48.	

3-6-BUF 43 (:36) (Shotgun) B.Bortles sacked at BUF 46 for -3 yards (M.Dareus).

End of quarter - 1.42 pm

END OF QUARTER			Time First Down				owns	s Efficiencies			
	Score	Poss	R	P	\mathbf{X}	T	3 Down	4 Down			
Jacksonville Jaguars	7	11:51	6	1	1	8	2/4	0/0			
Buffalo Bills	0	3:09	0	0	0	0	0/2	0/0			

Second Quarter Play By Play 11/27/2016 Jacksonville Jaguars continued. 4-9-BUF 46 (15:00) B.Nortman punts 39 yards to BUF 7, Center-C.Tinker, out of bounds. **Buffalo Bills at 14:51** 1-10-BUF 7 (14:51) (Shotgun) L.McCoy right guard to BUF 8 for 1 yard (T.Smith). 2-9-BUF 8 (14:11) (Shotgun) T.Taylor pass short middle to L.McCoy to BUF 14 for 6 yards (P.Posluszny). (13:30) (Shotgun) T.Taylor scrambles up the middle to BUF 20 for 6 yards (P.Posluszny, T.Smith). R1 3-3-BUF 14 1-10-BUF 20 (12:46) L.McCoy left tackle to BUF 18 for -2 yards (P.Posluszny). 2-12-BUF 18 (12:05) (Shotgun) T.Taylor pass incomplete deep left to C.Clay. Receiver knocked down in coverage near sideline at BUF 40. PENALTY on JAX-T. Gipson, Defensive Pass Interference, 22 yards, enforced at BUF 18 - No Play. X2 1-10-BUF 40 (11:58) (Shotgun) L.McCoy right tackle to BUF 38 for -2 yards (T.Alualu). 2-12-BUF 38 (11:18) (Shotgun) T.Taylor sacked at BUF 33 for -5 yards (M.Jackson). 3-17-BUF 33 (10:34) (Shotgun) PENALTY on BUF-J.Mills, False Start, 5 yards, enforced at BUF 33 - No Play. 3-22-BUF 28 (10:33) (Shotgun) T.Taylor pass incomplete short right to M.Goodwin. 4-22-BUF 28 (10:26) C.Schmidt punts 29 yards to JAX 43, Center-G.Sanborn, fair catch by B.Walters. Jacksonville Jaguars at 10:18 1-10-JAX 43 (10:18) (Shotgun) B.Bortles pass short left to T.Yeldon to JAX 46 for 3 yards (P.Brown, M.Dareus). Screen pass, caught at JAX 39. 2-7-JAX 46 (9:33) (Shotgun) T. Yeldon up the middle to JAX 47 for 1 yard (M.Dareus). P9 3-6-JAX 47 (8:53) (Shotgun) B.Bortles pass short right to N.Sterling to BUF 47 for 6 yards (Z.Brown). Measurement = first down. Buffalo challenged the first down ruling, and the play was Upheld. The ruling on the field stands. (Timeout #1.) 1-10-BUF 47 (8:35) B.Bortles pass incomplete short right. Thrown away under pressure by S.Lawson. 2-10-BUF 47 (8:27) T. Yeldon right tackle to BUF 42 for 5 yards (C.Graham). (7:42) (Shotgun) B.Bortles pass deep right to A.Robinson pushed ob at BUF 20 for 22 yards (C.White). Caught along sideline at BUF 20. 3-5-BUF 42 Buffalo challenged the pass completion ruling, and the play was REVERSED. (Shotgun) B.Bortles pass incomplete deep right to A.Robinson (C.White). Caught out of bounds at BUF 20. 4-5-BUF 42 (7:38) (No Huddle, Shotgun) B.Nortman punts 42 yards to end zone, Center-C.Tinker, Touchback. Kick into end zone. **Buffalo Bills at 7:30** Р3 1-10-BUF 20 (7:30) (Shotgun) T. Taylor pass short right to S. Watkins ran ob at BUF 32 for 12 yards. Caught along sideline at BUF 34, rolled backwards after 1-10-BUF 32 (6:57) (Shotgun) T.Taylor pass short left to S.Watkins to BUF 38 for 6 yards (P.Amukamara). Caught near sideline at BUF 36. 2-4-BUF 38 (6:18) (Shotgun) L.McCoy left tackle to BUF 37 for -1 yards (T.Smith). 3-5-BUF 37 (5:38) (Shotgun) T.Taylor pass short right to M.Goodwin to BUF 42 for 5 yards (P.Amukamara). Caught near sideline at BUF 42. P4 1-10-BUF 42 (5:08) (Shotgun) L.McCoy up the middle to 50 for 8 yards (T.Alualu). L.McCoy credited with 2 yds., to spot of foul. PENALTY on BUF-J.Mills, Offensive Holding, 10 yards, enforced at BUF 44. 1-18-BUF 34 (4:48) T.Taylor sacked at BUF 34 for 0 yards (sack split by M.Jack and T.Alualu). 2-18-BUF 34 (4:06) (Shotgun) T.Taylor left end pushed ob at BUF 42 for 8 yards (P.Amukamara). 3-10-BUF 42 (3:27) (Shotgun) T.Taylor pass incomplete short left to J.Williams. Thrown wide of receiver at BUF 45. 4-10-BUF 42 (3:21) C.Schmidt punts 36 yards to JAX 22, Center-G.Sanborn, out of bounds. Jacksonville Jaguars at 3:14 1-10-JAX 22 (3:14) T.Yeldon up the middle to JAX 20 for -2 yards (Z.Brown, P.Brown). 2-12-JAX 20 (2:38) B.Bortles sacked at JAX 15 for -5 yards (M.Dareus). Two-Minute Warning 3-17-JAX 15 (2:00) (Shotgun) D.Robinson right guard to JAX 22 for 7 yards (P.Brown, J.Hughes). Timeout #2 by BUF at 01:53. 4-10-JAX 22 (1:53) B.Nortman punts 49 yards to BUF 29, Center-C.Tinker. B.Tate to BUF 45 for 16 yards (J.Wilson). PENALTY on BUF-L.McCray, Running Into the Kicker, 5 yards, enforced at JAX 22 - No Play. 4-5-JAX 27 (1:38) B.Nortman punts 43 yards to BUF 30, Center-C.Tinker. B.Tate to JAX 27 for 43 yards (P.Thompson). PENALTY on JAX-M.Jack, Illegal Formation, 5 yards, enforced at JAX 27. **Buffalo Bills at 1:24** 1-10-JAX 22 (1:24) (Shotgun) T.Taylor pass incomplete deep left to N.O'Leary. Overthrown, receiver 1 yd. into end zone. 2-10-JAX 22 (1:18) (Shotgun) T.Taylor pass short right to B.Tate pushed ob at JAX 14 for 8 yards (T.Smith). Screen pass, caught at JAX 26. 3-2-JAX 14 (1:11) (Shotgun) T.Taylor pass short left to W.Powell to JAX 13 for 1 yard (P.Amukamara). Caught near sideline at JAX 15. Timeout #2 by JAX at 01:00.

R5

4-1-JAX 13

(1:00) J.Williams up the middle to JAX 7 for 6 yards (J.Cyprien).

<u>1-7-JAX 7</u>

(:24) (Shotgun) L.McCoy right tackle for 7 yards, TOUCHDOWN.

D.Carpenter extra point is No Good, Wide Left, Center-G.Sanborn, Holder-C.Schmidt.

JAX 7 BUF 6, 5 plays, 22 yards, 1:04 drive, 14:40 elapsed

J.Gay kicks 50 yards from BUF 35 to JAX 15. D.Robinson to JAX 28 for 13 yards (R.Humber).

Jacksonville Jaguars at 0:20, (1st play from scrimmage 0:15)

1-10-JAX 28

(:15) B.Bortles kneels to JAX 27 for -1 yards.

End of half - 2.29 pm

END OF QUARTER		Time	First Downs				Efficiencies		
	Score	Poss	R	P	X	T	3 Down	4 Down	
Jacksonville Jaguars	7	5:07	0	1	0	1	1/3	0/0	
Buffalo Bills	6	9:53	3	2	1	6	2/5	1/1	

R6

Third Quarter Play By Play 11/27/2016

BUF elects to Receive, and JAX elects to defend the East goal.

J.Myers kicks 65 yards from JAX 35 to end zone, Touchback. Kick through end zone.

Buffalo Bills at 15:00

1-10-BUF 25 (15:00) (Shotgun) L.McCoy up the middle for 75 yards, TOUCHDOWN.

D.Carpenter extra point is GOOD, Center-G.Sanborn, Holder-C.Schmidt.

JAX 7 BUF 13, 1 plays, 75 yards, 0:13 drive, 0:13 elapsed

J.Gay kicks 42 yards from BUF 35 to JAX 23. C.Grant to JAX 35 for 12 yards (K.Seymour).

Jacksonville Jaguars at 14:47, (1st play from scrimmage 14:39)

1-10-JAX 35	(14:39) D.Robinson right guard to JAX 37 for 2 yards (M.Dareus, K.Williams).	
2-8-JAX 37	(13:59) (Shotgun) B.Bortles pass short middle to B.Koyack to BUF 46 for 17 yards (J.Ihedigbo, C.Graham). Caught at BUF 49, slanting from left.	P10
1 10 DITE 46	(12:20) D Debineon right guard to DIJE 42 for 2 yards (V Williams, I Hughes)	

1-10-BUF 46 (13:29) D.Robinson right guard to BUF 43 for 3 yards (K.Williams, J.Hughes).

2-7-BUF 43 (12:52) D.Robinson up the middle to BUF 41 for 2 yards (P.Brown, K.Williams).

Timeout #1 by JAX at 12:07.

3-5-BUF 41 (12:07) (Shotgun) T. Yeldon right end to BUF 35 for 6 yards (K.Williams, P.Brown).

1-10-BUF 35 (11:31) (Shotgun) B.Bortles pass incomplete short middle to A.Hurns. Through receiver's hands at BUF 30.

2-10-BUF 35 (11:26) (Shotgun) D.Robinson up the middle to BUF 34 for 1 yard (P.Brown; L.Douzable).

3-9-BUF 34 (10:47) (Shotgun) B.Bortles pass short right to N.Sterling pushed ob at BUF 24 for 10 yards (C.White). Caught along sideline at BUF 22. P12

1-10-BUF 24 (10:16) (Shotgun) B.Bortles pass incomplete deep right to M.Lee. Overthrown, receiver along sideline at BUF 2.

2-10-BUF 24 (10:12) (Shotgun) D.Robinson right end to BUF 20 for 4 yards (J.Ihedigbo).

3-6-BUF 20 (9:32) (Shotgun) B.Bortles pass deep middle to M.Lee for 20 yards, TOUCHDOWN. Caught at BUF 1. P13

J.Myers extra point is GOOD, Center-C.Tinker, Holder-B.Nortman.

JAX 14 BUF 13, 11 plays, 65 yards, 5:21 drive, 5:34 elapsed

J.Myers kicks 65 yards from JAX 35 to end zone, Touchback. B.Tate kneels 3 yds. into end zone.

Buffalo Bills at 9:26

1-10-BUF 25	(9:26) L.McCoy left guard to BUF 28 for 3 yards (M.Jackson).
-------------	--

2-7-BUF 28 (8:47) (Shotgun) T.Taylor scrambles left tackle pushed ob at BUF 33 for 5 yards (J.Cyprien).

(8:00) (Shotgun) T.Taylor sacked at BUF 28 for -5 yards (M.Jackson). 3-2-BUF 33

4-7-BUF 28 (7:21) C.Schmidt punts 43 yards to JAX 29, Center-G.Sanborn, downed by BUF-J.Meeks. Ball glanced off helmet of J.Meeks at BUF 29.

Jacksonville Jaguars at 7:11

1-10-JAX 29	(7:11) D.Robinson right guard to JAX 31 for 2 yards (L.Douzable, P.Brown).

2-8-JAX 31 (6:38) (Shotgun) D.Robinson right tackle to JAX 30 for -1 yards (J.Hughes, S.Lawson).

PENALTY on BUF-J.Hughes, Defensive Offside, 5 yards, enforced at JAX 31 - No Play.

(6:15) (Shotgun) T.Yeldon right guard to JAX 39 for 3 yards (L.Douzable; K.Williams). 2-3-JAX 36

1-10-JAX 39 (5:34) (Shotgun) D.Robinson up the middle to JAX 39 for no gain (J.Hughes, K.Williams).

2-10-JAX 39 (4:51) (Shotgun) B.Bortles pass incomplete short middle to M.Lee.

3-10-JAX 39 (4:46) (Shotgun) B.Bortles pass incomplete short left to A.Hurns (L.Alexander). Pass tipped at line.

4-10-JAX 39 (4:42) B.Nortman punts 61 yards to end zone, Center-C.Tinker, Touchback. Kick through end zone.

PENALTY on JAX-M.Jack, Illegal Formation, 5 yards, enforced at BUF 20.

Buffalo Bills at 4:34

3-4-JAX 7

1-10-BUF 25	(4:34) T.Taylor pass deep right to S.Watkins pushed ob at JAX 13 for 62 yards (J.Ramsey). Caught along sideline at JAX 27.	P8

1-10-JAX 13 (4:02) (Shotgun) L.McCoy left guard to JAX 8 for 5 yards (M.Jack).

2-5-JAX 8 (3:28) (Shotgun) L.McCoy left end to JAX 7 for 1 yard (T.Smith; M.Jack). BUF-W.Powell was injured during the play. He is Out. W.Powell

assisted off.

(3:07) (Shotgun) T.Taylor scrambles left tackle for 7 yards, TOUCHDOWN.

D.Carpenter extra point is GOOD, Center-G.Sanborn, Holder-C.Schmidt.

JAX 14 BUF 20, 4 plays, 75 yards, 1:34 drive, 12:00 elapsed

J.Gay kicks 66 yards from BUF 35 to JAX -1. M.Lee pushed ob at JAX 35 for 36 yards (R.Humber).

Jacksonville Jaguars at 3:00, (1st play from scrimmage 2:53)

1-10-JAX 35	(2:53) (Shotgun) D.Robinson left guard to JAX 35 for no gain (K.Williams; M.Dareus).	
-------------	--	--

2-10-JAX 35 (2:17) (Shotgun) B.Bortles pass incomplete deep right to A.Hurns [Z.Brown]. Overthrown, receiver along sideline at BUF 48. Thrown under

3-10-JAX 35 (2:11) (Shotgun) B.Bortles scrambles left guard to 50 for 15 yards (S.Gilmore). R15

R9

R14

R7

R11

<u>1-10-50</u>	(1:25) (Shotgun) B.Bortles left tackle ran ob at BUF 41 for 9 yards.	
2-1-BUF 41	(:56) (Shotgun) D.Robinson up the middle to BUF 36 for 5 yards (L.Douzable, P.Brown).	R16
<u>1-10-BUF 36</u>	(:21) (Shotgun) B.Bortles pass deep right to A.Robinson pushed ob at BUF 12 for 24 yards (C.White). Caught along sideline at BUF 14.	P17
	End of quarter - 3.24 pm	

END OF QUARTER		Time	First Downs				Efficiencies		
	Score	Poss	R	P	\mathbf{X}	T	3 Down	4 Down	
Jacksonville Jaguars	14	10:58	4	4	0	8	4/5	0/0	
Buffalo Bills	20	4:02	2	1	0	3	1/2	0/0	

11/27/2016

P18

P13

P19 R20

P14

Fourth Quarter Play By Play

Jacksonville Jaguars continued. 1-10-BUF 12 (15:00) (Shotgun) B.Bortles pass short left to A.Hurns for 12 yards, TOUCHDOWN. JAX-A.Hurns was injured during the play. His

return is Questionable. Swing pass, caught at BUF 15. A.Hurns limps off. J.Myers extra point is GOOD, Center-C.Tinker, Holder-B.Nortman.

JAX 21 BUF 20, 7 plays, 65 yards, 3:08 drive, 0:08 elapsed

J.Myers kicks 66 yards from JAX 35 to BUF -1. B.Tate to BUF 24 for 25 yards (P.Thompson, J.Cyprien).

Buffalo Bills at 14:52, (1st play from scrimmage 14:45)

1-10-BUF 24	(14:45) (Shotgun) L.McCoy right tackle pushed ob at BUF 27 for 3 yards (J.Ramsey).	
2-7-BUF 27	(14:08) (Shotgun) T.Taylor pass short right to L.McCoy pushed ob at JAX 48 for 25 yards (M.Jackson). Dump pass, caught at BUF 25.	P10
<u>1-10-JAX 48</u>	(13:37) (Shotgun) T.Taylor pass incomplete short right to M.Goodwin. Thrown wide of receiver, along sideline at JAX 35.	
2-10-JAX 48	(13:31) (Shotgun) J.Williams up the middle to JAX 43 for 5 yards (T.Alualu, M.Jack).	
3-5-JAX 43	(12:49) (Shotgun) T.Taylor pass deep right intended for S.Watkins INTERCEPTED by T.Gipson at JAX 14. T.Gipson ran ob at JAX 14 for no gain. T.Gipson slid out of bounds after INT. Receiver overthrown. PENALTY on JAX-P.Amukamara, Defensive Pass Interference, 18 yards, enforced at JAX 43 - No Play.	X11
<u>1-10-JAX 25</u>	(12:42) L.McCoy up the middle to JAX 23 for 2 yards (J.Cyprien, Y.Ngakoue).	
2-8-JAX 23	(12:03) (Shotgun) T.Taylor pass short left to M.Goodwin pushed ob at JAX 15 for 8 yards (P.Amukamara). Caught along sideline at JAX 17.	P12
1-10-JAX 15	(11:37) (Shotgun) L.McCoy right end to JAX 16 for -1 yards (T.Smith).	

(10:52) (Shotgun) T.Taylor pass deep right to J.Hunter for 16 yards, TOUCHDOWN. Caught in front corner of end zone. TWO-POINT CONVERSION ATTEMPT. L.McCoy rushes left guard. ATTEMPT SUCCEEDS.

JAX 21 BUF 28, 8 plays, 76 yards, 1 penalty, 4:06 drive, 4:14 elapsed

J.Gay kicks 65 yards from BUF 35 to end zone, Touchback. Kick through end zone.

Jacksonville Jaguars at 10:46

1-10-JAX 25	(10:46) D.Robinson right guard to JAX 29 for 4 yards (L.Douzable, J.Hughes).
2-6-JAX 29	$(10:10) \ (Shotgun) \ B. Bortles \ scrambles \ up \ the \ middle \ to \ JAX \ 34 \ for \ 5 \ yards \ (K. Williams).$
3-1-JAX 34	(9:31) D.Robinson left guard to JAX 34 for no gain (L.Douzable; A.Washington).
4-1-JAX 34	(8:43) B.Nortman punts 45 yards to BUF 21, Center-C.Tinker, fair catch by B.Tate.

Buffalo Bills at 8:34

2-11-JAX 16

1-10-BUF 21	(8:34) (Shotgun) L.McCoy right tackle to BUF 19 for -2 yards (P.Posluszny, D.Fowler).
2-12-BUF 19	(7:59) (Shotgun) T.Taylor pass incomplete short right to C.Clay. Thrown behind receiver at BUF 26, crossing from middle.
3-12-BUF 19	(7:55) (Shotgun) T.Taylor scrambles left guard to BUF 32 for 13 yards (P.Posluszny, T.Gipson). Jacksonville challenged the first down ruling, and the play was REVERSED. (Shotgun) T.Taylor scrambles left guard to BUF 30 for 11 yards (T.Gipson, P.Posluszny). E.Manuel in at QB. Timeout #1 by BUF at 06:55.
4.1 DHE 20	(6.55) C. Sahmidt mynte 57 yande to IAV 12. Contan C. Sanham, D. Waltons mychod ab at IAV 27 for 14 yande (I Maalsa)

4-1-BUF 30 (6:55) C.Schmidt punts 57 yards to JAX 13, Center-G.Sanborn. B.Walters pushed ob at JAX 27 for 14 yards (J.Meeks).

Jacksonville Jaguars at 6:44

	U	
	1-10-JAX 27	(6:44) (Shotgun) D.Robinson up the middle to JAX 36 for 9 yards (P.Brown).
	2-1-JAX 36	(6:07) B.Bortles pass incomplete deep right to N.Sterling (N.Robey-Coleman). Receiver and coverage along sideline at BUF 40.
	3-1-JAX 36	(6:00) (Shotgun) B.Bortles pass short right to M.Lee to JAX 39 for 3 yards (C.Graham). Out-pattern, caught at JAX 39.
	<u>1-10-JAX 39</u>	(5:26) (Shotgun) B.Bortles left tackle to BUF 46 for 15 yards (Z.Brown).
	<u>1-10-BUF 46</u>	(4:50) (Shotgun) B.Bortles pass short left to A.Robinson to BUF 46 for no gain (S.Gilmore). Swing pass, caught at BUF 46.
	2-10-BUF 46	(4:15) (Shotgun) B.Bortles pass short middle to B.Koyack to BUF 40 for 6 yards (P.Brown). Caught at BUF 40, crossing from right.
	3-4-BUF 40	(3:38) (Shotgun) B.Bortles pass incomplete short left to A.Robinson. Underthrown, receiver along sideline at BUF 27.
	4-4-BUF 40	(3:33) (Shotgun) PENALTY on JAX-B.Bortles, Delay of Game, 5 yards, enforced at BUF 40 - No Play.
	4-9-BUF 45	(3:33) (Shotgun) B.Bortles pass short middle to M.Lee to BUF 41 for 4 yards (N.Robey-Coleman). Caught at BUF 42, crossing from left.
Bı	uffalo Bills at 3:25	
	1-10-BUF 42	(3:25) One-yard difference on change of possession. Direct snap to L.McCoy (T.Taylor at WR). L.McCoy right tackle to BUF 45 for 3 yards (T.Smith).

Bı

	(T.Smith). Timeout #2 by JAX at 03:19.
2-7-BUF 45	(3:18) (Shotgun) L.McCoy right end pushed ob at BUF 45 for no gain (M.Jack). Pitch-back from T.Taylor.

Timeout #3 by JAX at 03:09.

3-7-BUF 45 (3:09) (Shotgun) T.Taylor pass short right to C.Clay to JAX 48 for 7 yards (J.Cyprien). Flat pass, caught at 50. Measurement = first down.

(2:25) J.Williams up the middle to JAX 47 for 1 yard (P.Posluszny, M.Jackson). 1-10-JAX 48

2-9-JAX 47 (2:00) (Shotgun) T.Taylor right guard to JAX 45 for 2 yards (T.Smith).
 3-7-JAX 45 (1:20) L.McCoy left end to JAX 36 for 9 yards (T.Gipson).

<u>1-10-JAX 36</u> (:39) T.Taylor kneels to JAX 37 for -1 yards.

(107) ------

End of game - 4.09 pm

END OF QUARTER		Time	First Downs				Efficiencies		
	Score	Poss	R	P	X	T	3 Down	4 Down	
Jacksonville Jaguars	21	5:39	1	2	0	3	1/3	0/1	
Buffalo Bills	28	9:21	1	4	1	6	2/3	0/0	

R15

Miscellaneous Statistics Report

Jacksonville Jaguars vs Buffalo Bills 11/27/2016 at New Era Field

			= =
Ten Lo	ngest	Plays for Jacks	sonville Jaguars
Yards	Qtr	Play Start	Play Description
27	1	3-6-BUF 49	(11:07) (Shotgun) B.Bortles scrambles left guard to BUF 22 for 27 yards.
24	3	1-10-BUF 36	(:21) (Shotgun) B.Bortles pass deep right to A.Robinson pushed ob at BUF 12 for 24 yards (C.White). Caught along sideline at BUF 14.
20	3	3-6-BUF 20	(9:32) (Shotgun) B.Bortles pass deep middle to M.Lee for 20 yards, TOUCHDOWN. Caught at BUF 1.
17	3	2-8-JAX 37	(13:59) (Shotgun) B.Bortles pass short middle to B.Koyack to BUF 46 for 17 yards (J.Ihedigbo, C.Graham). Caught at BUF 49, slanting from left.
15	3	3-10-JAX 35	(2:11) (Shotgun) B.Bortles scrambles left guard to 50 for 15 yards (S.Gilmore).
15	4	1-10-JAX 39	(5:26) (Shotgun) B.Bortles left tackle to BUF 46 for 15 yards (Z.Brown).
14	1	1-10-BUF 22	(10:16) C.Ivory left guard to BUF 8 for 14 yards (C.Graham).
12	4	1-10-BUF 12	(15:00) (Shotgun) B.Bortles pass short left to A.Hurns for 12 yards, TOUCHDOWN. JAX-A.Hurns was injured during the play. His return is Questionable. Swing pass, caught at BUF 15. A.Hurns limps off.
11	1	1-15-JAX 29	(4:39) (Shotgun) B.Bortles pass short middle to C.Ivory to JAX 40 for 11 yards (R.Darby, Z.Brown). BUF-R.Darby was injured during the play. He is Out. Caught at JAX 32, crossing from left. R.Darby assisted off to tunnel.
10	1	1-10-JAX 25	(15:00) C.Ivory left guard to JAX 35 for 10 yards (R.Darby, J.Ihedigbo).
Ten Lo	ngest	Plays for Buffa	<u>ilo Bills</u>
Yards	Qtr	Play Start	Play Description
75	3	1-10-BUF 25	(15:00) (Shotgun) L.McCoy up the middle for 75 yards, TOUCHDOWN.
62	3	1-10-BUF 25	(4.34) T Taylor pass deep right to S Watkins pushed ob at IAX 13 for 62 yards (1 Ramsey). Caught along sideline at IAX 27

<u> 1en Lo</u>	len Longest Plays for Buffalo Bills												
Yards	Qtr	Play Start	Play Description										
75	3	1-10-BUF 25	(15:00) (Shotgun) L.McCoy up the middle for 75 yards, TOUCHDOWN.										
62	3	1-10-BUF 25	(4:34) T.Taylor pass deep right to S.Watkins pushed ob at JAX 13 for 62 yards (J.Ramsey). Caught along sideline at JAX 27.										
25	4	2-7-BUF 27	(14:08) (Shotgun) T.Taylor pass short right to L.McCoy pushed ob at JAX 48 for 25 yards (M.Jackson). Dump pass, caught at										
16	4	2-11-JAX 16	(10:52) (Shotgun) T.Taylor pass deep right to J.Hunter for 16 yards, TOUCHDOWN. Caught in front corner of end zone.										
12	2	1-10-BUF 20	(7:30) (Shotgun) T.Taylor pass short right to S.Watkins ran ob at BUF 32 for 12 yards. Caught along sideline at BUF 34,										
11	4	3-12-BUF 19	(7:55) (Shotgun) T.Taylor scrambles left guard to BUF 32 for 13 yards (P.Posluszny, T.Gipson).										
10	1	2-13-BUF 22	(7:39) (Shotgun) T.Taylor pass short right to C.Clay to BUF 32 for 10 yards (T.Smith). Caught in flat at BUF 26.										
9	4	3-7-JAX 45	(1:20) L.McCoy left end to JAX 36 for 9 yards (T.Gipson).										
8	2	2-18-BUF 34	(4:06) (Shotgun) T.Taylor left end pushed ob at BUF 42 for 8 yards (P.Amukamara).										
8	2	2-10-JAX 22	(1:18) (Shotgun) T.Taylor pass short right to B.Tate pushed ob at JAX 14 for 8 yards (T.Smith). Screen pass, caught at JAX										

Touch	ndown Sco	ring Information				Ο	ffense	Def	ense	Special	Teams					
VISITOR Jacksonville Jaguars							3		0		0					
HOME		Buffalo Bills					4		0		0					
Playe	r Scoring I	nformation														
Club	Player		TD	Rush TD	Rec K	O TD	Punt In TD	nt TD	Fum TD	Misc TD	FG	ΧP	2Pt Rush	2Pt Rec	Sfty	Points
JAX	C.Ivory		0	1	0	0	0	0	0	0	0	0	0	0	0	6
JAX	A.Hurns		0	0	1	0	0	0	0	0	0	0	0	0	0	6
JAX	M.Lee		0	0	1	0	0	0	0	0	0	0	0	0	0	6
JAX	J.Myers		0	0	0	0	0	0	0	0	0	3	0	0	0	3
BUF	L.McCoy		0	2	0	0	0	0	0	0	0	0	1	0	0	14
BUF	T.Taylor		0	1	0	0	0	0	0	0	0	0	0	0	0	6
BUF	J.Hunter		0	0	1	0	0	0	0	0	0	0	0	0	0	6
BUF	D.Carpente	er	0	0	0	0	0	0	0	0	0	2	0	0	0	2

Possession Detail	First Ha	alf	Second I	Half	Game		
	Visitor	Home	Visitor	Home	Visitor	Home	
Largest Lead	7	0	1	7	7	7	
Drives Leading	5	0	1	2	6	2	
Time of Possession Leading	10:13	0:00	2:37	5:15	12:50	5:15	
Largest Deficit	0	-7	-7	-1	-7	-7	
Drives Trailing	0	5	4	4	4	9	
Time of Possession Trailing	0:00	13:02	14:00	8:08	14:00	21:10	
Times Score Tied Up		0		0		0	
Lead Changes		1		5		6	

Playtime Percentage Percent of playtime per player on offense, defense and special teams

	Jack	sonville Jag	uars		,			Buffalo Bills			
		Offense	Defense	Special	Teams			Offense	Defense	Special	Teams
J Parnell	Т	68 100%		3	11%	R Groy	G	55 100%		3	11%
C Reed	G	68 100%		3	11%	J Mills	Т	55 100%		3	11%
A Cann	G	68 100%		3	11%	C Glenn	Т	55 100%		3	11%
K Beachum	Т	68 100%		3	11%	R Incognito	G	55 100%		3	11%
B Linder	G	68 100%				J Miller	G	55 100%		3	11%
B Bortles	QB	68 100%				T Taylor	QB	55 100%			
A Robinson	WR	66 97%				C Clay	TE	46 84%			
A Hurns	WR	54 79%				M Goodwin	WR	43 78%			
M Lee	WR	51 75%		5	18%	L McCoy	RB	40 73%			
B Koyack	TE	40 59%		10	36%	B Tate	WR	29 53%		16	57%
D Robinson	RB	31 46%		10	36%	S Watkins	WR	25 45%			
N Sterling	WR	28 41%		17	61%	J Felton	FB	20 36%		4	14%
T Yeldon	RB	23 34%				W Powell	WR	19 35%		12	43%
A Ellis	TE	20 29%		15	54%	N O'Leary	TE	18 33%		14	50%
C Ivory	RB	15 22%				J Williams	RB	15 27%		6	21%
B Walters	WR	9 13%		4	14%	J Hunter	WR	13 24%		1	4%
A Benn	WR	3 4%		19	68%	C Kouandjio	Т	3 5%		3	11%
J Cyprien	SS		55 100%	7	25%	R Bush	RB	3 5%		1	4%
T Smith	LB		55 100%	4	14%	C Graham	FS		68 100%	9	32%
P Posluszny	LB		55 100%	3	11%	P Brown	LB		68 100%	9	32%
T Gipson	FS		55 100%			S Gilmore	СВ		68 100%	4	14%
P Amukamara	CB		55 100%			Z Brown	LB		62 91%	9	32%
J Ramsey	CB		53 96%	9	32%	C White	СВ		58 85%	17	61%
S Marks	DT		41 75%	3	11%	K Williams	DT		58 85%	3	11%
M Jackson	DT		40 73%	3	11%	L Alexander	LB		56 82%	14	50%
T Alualu	DE		39 71%		21%	J Hughes	LB		56 82%		
Y Ngakoue	DE		37 67%			J Ihedigbo	SS		44 65%	13	46%
M Jack	LB		30 55%		25%	M Dareus	DT		43 63%	3	11%
D Fowler	DE		29 53%			N Robey	СВ		38 56%	11	39%
A Colvin	СВ		25 45%		11%	L Douzable	DE		27 40%	6	21%
S Day	DT		21 38%		36%	A Washington	DT		24 35%		
J Hill	DT		13 24%		7%	S Lawson	DE		21 31%		
D House	СВ		2 4%		36%	J Meeks	SS		19 28%	23	82%
A Brown	LB			25	89%	R Darby	СВ		16 24%	1	4%
H Pullard	LB			23	82%	K Seymour	СВ		12 18%	17	61%
J Wilson	SS			21	75%	R Humber	LB		8 12%	22	79%
P Thompson	FS			20	71% 54%	J Worthy	DT		1 1%	3	11%
C Grant	RB			15		L McCray	LB			22	79%
C Tinker	LS			10	36% 36%	S Brown	FS			22	79%
B Nortman	P			10	36% 29%	C Schmidt	Р			9	32%
T Shatley	G v			8 7	29% 25%	G Sanborn	LS			9	32%
J Myers	K				25% 18%	J Gay	K			5	18%
J Johnson J Wells	CB T			5 3	11%	D Carpenter	K			3	11%
					7%	M Roberson	СВ			2	7%
R Greene	WR			2	1%	W NODEL SULL	CD			۷	, 70