

NEWS RELEASE

9520 VIKING DRIVE, EDEN PRAIRIE, MN 55344 • VIKINGS.COM

WEEK 13 - DALLAS COWBOYS AT MINNESOTA VIKINGS

THURSDAY, DECEMBER 1, 2016 - U.S. BANK STADIUM - 7:25 P.M. CT - NBC

2016 VIKINGS SCHEDULE PRESEASON (4-0)

<u>Date</u>	Opponent	Time (CT)	TV/Result
8/12 (Fri.)	at Cincinnati	6:30 p.m.	W, 17-16
8/18 (Thurs.)	at Seattle	9:00 p.m.	W, 18-11
8/28 (Sun.)	SAN DIEGO	Noon	W, 23-10
9/1 (Thurs.)	LOS ANGELES	7:00 p.m.	W, 27-25

REGULAR SEASON (6-5)					
Wk) Date	Opponent	Time (CT)	TV/Result		
1) 9/11 (Sun)	at Tennessee	Noon	W, 25-16		
2) 9/18 (Sun)	GREEN BAY	7:30 p.m.	W, 17-14		
3) 9/25 (Sun)	at Carolina	Noon	W, 22-10		
4) 10/3 (Mon)	NEW YORK GIANTS	7:30 p.m.	W, 24-10		
5) 10/9 (Sun)	HOUSTON	Noon	W, 31-13		
6) 10/16 (Sun)	BYE WEEK				
7) 10/23 (Sun)	at Philadelphia	Noon	L, 10-21		
8) 10/31 (Mon)	at Chicago	7:30 p.m.	L, 10-20		
9) 11/6 (Sun)	DETROIT	Noon	L, 16-22 (OT)		
10) 11/13 (Sun)	at Washington	Noon	L, 20-26		
11) 11/20 (Sun)	ARIZONA	Noon	W, 30-24		
12) 11/24 (Thurs)	at Detroit	11:30 a.m.	L, 13-16		
13) 12/1 (Thurs)	DALLAS	7:25 p.m.	NBC/NFLN		
14) 12/11 (Sun)	at Jacksonville	Noon*	FOX		
15) 12/18 (Sun)	INDIANAPOLIS	Noon*	CBS		

WEEKLY MEDIA SCHEDULE

All preseason and regular season games will be radio broadcast on KFAN/KTLK (FM 100.3) / (AM 1130)

Noon*

Noon*

FOX

FOX

Tuesday, November 29

16) 12/24 (Sat) at Green Bay

17) 1/1/17 (Sun) CHICAGO

Subject to flex scheduling

11:00 a.m. – Practice (Filming available at beginning)

12:30 p.m. – Zimmer Press Conference & Open Locker Room

Wednesday, November 30

No Access

Thursday, December 1

7:25 p.m. CT – Dallas Cowboys at Minnesota Vikings on NBC Friday, December 2

TBD - Zimmer Press Conference

Saturday, December 3 - Monday, December 5 No Access

Tuesday, December 6

10:40 a.m. – Practice (Filming available at beginning)

12:00 p.m. – Zimmer Press Conference & Open Locker Room *Practice open to media at the beginning Reminder - No tweeting or live streaming from practice field during open

portion of practice

STAT OF THE WEEK

Thursday's matchup features 2 of the best active undrafted pass catchers in the NFL - Vikings WR Adam Thielen and Cowboys WR Cole

2016 Receptions Leaders - Undrafted Players Only

Rank, Player, Pos, Team	Rec.
1) Cole Beasley, WR, DAL	.58
2) Doug Baldwin, WR, SEA	54
3) Willie Snead, WR, NO	46
4) Adam Thielen, WR, MIN	45

GAME SUMMARY

The Minnesota Vikings will host the Dallas Cowboys at U.S. Bank Stadium on Thursday Night Football with kickoff scheduled for 7:25 p.m. The primetime matchup will mark the 30th game between the franchises with Dallas currently the holding the edge 15-14 all-time in the series. Both clubs are coming

off Thanksgiving Day games - Minnesota lost 16-13 at Detroit, while Dallas defeated Washington 31-26 on the holiday. Minnesota is powered by the NFL's 2nd-ranked defense in points allowed, giving up 17.5 points per game, and an offensive unit that has committed a turnover in only 4 of the 11 games this season, helping the team rank 2nd in the NFL with a +12 turnover margin.

The Vikings defense, which ranks 3rd in the NFL allowing 307.0 yards per game, has 20 takeaways (12 INTs, 8 FRs), tied for the 3rd most in the NFL. The Vikings defense has held opponents to a 74.3 passer rating, the 2nd-best mark in the league.

QB Sam Bradford, who has started 10 games since being acquired via trade from Philadelphia on Sept. 3, is 10th in the NFL with a 98.3 passer rating. Bradford has thrown 12 TDs and 3 INTs on 248-of-348 passing (71.3%, 2nd in NFL). WR Adam Thielen set a new career high in receptions at Detroit after hauling in 8 passes for 53 yards. TE Kyle Rudolph, who tied his career high with 9 catches at Detroit, is tied for 2nd among all TEs with 5 TDs.

BROADCAST COVERAGE

NATIONAL TELEVISION: NBC

Play-by-Play: Al Michaels Sideline: Heather Cox

Analyst: Cris Collinsworth



Play-by-Play: Ian Eagle Analyst: Tony Boselli

Pre-Game & Halftime Show: Scott Graham

LOCAL RADIO: KFAN-FM 100.3/KTLK-AM 1130

Play-by-Play: Paul Allen Analyst: Pete Bercich

Sideline Reporter: Greg Coleman and Ben Leber Pre-Game Show: Mike Mussman - 5 p.m. CT

KFAN and KTLK serve as the flagship stations for the 72-station, 5-state Vikings Radio Network.

WestwoodOne



NORSEMAN NOTABLES

- Vikings WR Cordarrelle Patterson tied Percy Harvin for the Vikings all-time kick return TD record after scoring on his 5th career kick return vs. Arizona (11/20). Patterson, who returned the kick 104 yards for a TD, also became the 1st player in the history of the NFL to score 4 TDs of 100+ yards.
- In 10 starts in 2016, QB Sam Bradford has 5 games with a passer rating over 100, setting a new career high. Bradford had 4 such games in 2012 with St. Louis and 2015 with Philadelphia.
- Vikings DEs have combined for 18.5 sacks this season, the 2nd-highest total in the NFL, trailing only Seattle's DEs who have totaled 23.0 sacks in 2016. The Vikings are the only team in the NFL to have 3 DEs with 5.0+ sacks this season - Danielle Hunter (7.5), Everson Griffen (6.0) and Brian Robison (5.0).
- Danielle Hunter, who is the 2nd-youngest player on the Vikings roster behind Laguon Treadwell, is tied for 1st in the NFL in sacks among players under the age of 24 with 7.5 in his 2nd season (Frank Clark, SEA).
- Through just 11 games this season, TE **Kyle Rudolph** is 5 receptions away from tying his career high in receptions (53, 2012) and 27 is also receiving yards short of tying his career high (495, 2015). Rudolph, who has a team-best 5 receiving TDs, is 4 away from his career best of 9 in 2012 when he was selected to his lone Pro Bowl appearance.
- The Vikings have thrown 3 INTs on 381 passing attempts (0.8%) in 2016, trailing only the Patriots, who have thrown 1 INT on 371 passing attempts (0.3%) and the Cowboys, who have thrown 2 INTs on 342 attempts (0.6%) this season.
- On passing attempts over 20 yards, the Vikings defense has allowed a league-low 27.4 passer rating, holding opponents to 11-of-43 (25.6%) passing for 332 yards, 1 TD and 5 INTs.

HEAD COACH MIKE ZIMMER

MIKE ZIMMER



NFL Head Coach: 3rd year Overall NFL Experience: 23rd Year Coaching Experience: 38th Year Overall NFL Record: 24-19 (.558) Regular Season: 24-18 (.571) Postseason: 0-1 (.000) Record with MIN: 24-19 (.558)

Despite being dealt significant injury blows early in the 2016 season, Mike Zimmer is in his 3rd season as Vikings Head Coach in 2016 with a team gaining confidence and a roster full of young talent hungry to build on the foundation that begun in 2014. The team moves into

state-of-the-art U.S. Bank Stadium poised for sustained $\bar{\text{success}}$.

Zimmer was hired as the 9th head coach in Vikings history on Jan. 15, 2014. A veteran defensive coordinator, Zimmer enters his 23rd season on an NFL sideline in 2016.

In his 2nd season leading the Vikings in 2015, Zimmer piloted the club to an NFC North title and a Wild Card Playoff berth. The team played clean, smart football down the stretch and won 3 in a row to end the regular season, capturing the division crown at Green Bay and taking the title from the 4-time defending NFC North champs. The Vikings 11-5 mark tied for the 2nd-best record since 2000, gave the Vikings their 1st North crown since 2009, and the club gained valuable playoff experience. Minnesota was the least-penalized team in the NFL with 88 and lowest penalized offense in the NFL, with only 30 on the season.

The 2015 Vikings earned their success with a strong running game and stingy defense. Adrian Peterson led the NFL in rushing for the 3rd time in his career en route to 1st-Team All-Pro and Pro Bowl honors. Teddy Bridgewater continued to grow in his role as a playmaker and engineering the offense, improving throughout his 2nd pro season. The defense improved to #13 in total defense, jumping from the #25 rush defense to #17. The Vikings defense ranked 5th in the NFL by allowing only 18.9 points per game. It marked the 4th time in the past 5 seasons a Zimmer defense ranked in the top 5 in NFL points allowed.

The Vikings rookies made strong contributions for the 2nd straight season. The club was led in tackles by rookie LB Eric Kendricks and in receiving by WR Stefon Diggs. Rookie DE Danielle Hunter ranked 2nd on the team in sacks, and the team tied a franchise record by having 6 rookies start in a game, at Arizona.

The 2014 Vikings turned to Bridgewater to start 12 games of his rookie season, and he responded with a 6-6 record, going 3-2 in his final 5 starts, and set virtually every frachise record for a rookie QB. Defensively, the 2014 Vikings improved from #31 in total defense to #14 in the NFL with a new lineup. The Vikings #7 ranking in the NFL in passing defense was the highest finish since the 1993 season when the club was #6. The Vikings had a 113-point improvement in offensive points allowed from 2013 to 2014, the biggest improvement in the NFL in that span.

In his NFL tenure, Zimmer has been a part of 12 playoff teams and teams that have won 8 Division titles. He coached the Cowboys DBs when Dallas won Super Bowl XXX over Pittsburgh after the 1995 season. From 2009-13, Zimmer's Bengals defenses ranked in the NFL's top 10 in total defense 4 times, climbing to #3 in 2013. From 2011-13, the Bengals ranked #2 in the NFL with 139 sacks (46.3 per season) and allowed 18.8 points per game, ranking #4 in the NFL in points allowed. The 2013 Bengals posted 20 INTs, the 5th-best mark in the NFL.

Zimmer's arrival in Cincinnati for the 2008 season signaled a franchise turnaround on

the defensive side of the ball. The Bengals notched top-10 defensive rankings in 2009, '11, '12 and '13 after only cracking the NFL's top 10 once in 18 seasons prior to Zimmer joining the team. During his tenure, Zimmer coached Geno Atkins as he became one of the top DTs in the NFL, earning consensus All-Pro honors in 2012 and Pro Bowl berths in 2011 and 2012. In 2013, LB Vontaze Burfict continued his rise from an undrafted rookie free agent in 2012 to a Pro Bowler in 2013. Atkins became the 1st Bengals defensive lineman since Tim Krumrie in 1988 to earn a Pro Bowl trip, and Burfict was the 1st Bengals LB to be honored since Jim LeClair in 1976. Over the 2012 and 2013 seasons, the Bengals had 4 different players earn AFC Defensive Player of the Week honors - Michael Johnson, Carlos Dunlap, Atkins and Burfict.

Zimmer led top-10 defenses for Dallas in both a 4-3 and 3-4 scheme. The 2003 Cowboys defense ranked #1 in the NFL with only 253.3 yards per game allowed. During Zimmer's tenure in Dallas as DBs coach (1994-99) and defensive coordinator (2000-06) the team ranked in the top 5 of NFL scoring defense a total of 6 times. The 1995 Cowboys hoisted the Lombardi Trophy in Super Bowl XXX with a win over Pittsburgh, and one of Zimmer's pupils, CB Larry Brown, won the Super Bowl MVP award with a pair of INTs in the game. Brown is 1 of only 3 DBs to earn Super Bowl MVP honors in the history of the game.

Before moving to the NFL ranks, Zimmer spent 15 seasons coaching at the collegiate level. He spent his final 5 seasons in the college ranks as defensive coordinator at Washington State from 1989-93. Zimmer was at Weber State from 1981-88, serving as defensive coordinator from '83-88. He entered the profession at Missouri as an assistant from 1979-80.

Zimmer played QB and later LB at Illinois State, earning a degree in physical education. He has 3 children - son, Adam, and daughters, Corri and Marki. Adam is coaching the Vikings LBs after having spent time with Kansas City, New Orleans and Cincinnati as an assistant LBs and DBs coach. The father and son have each both earned Super Bowl titles with Adam's coming after the 2009 season when the Saints won Super Bowl XLIV over Indianapolis. Coaching is a family tradition with the Zimmers as Mike's father, Bill, earned Illinois Hall of Fame honors as a prep football and wrestling coach. Zimmer played football, baseball and wrestled at Lockport Township High School in suburban Chicago. Both Bill and Mike Zimmer have been inducted into the Lockport Hall of Fame, and Bill is also in the Bradley University (Peoria, IL) and Illinois High School Halls of Fame.

Vikki Zimmer, Mike's wife of 27 years, passed away in Cincinnati on Oct. 8, 2009. The Pro Football Writers of America recognized Zimmer overcoming the tragedy and the Bengals #4 ranked defense playing a key role in winning the AFC North title by voting him the winner of the Halas Award for the season, an annual award presented to the individual in the NFL that overcame the most adversity to succeed.

Zimmer's Background **Player** 1974-76. ... Illinois State (QB/LB) Coach 1979 Missouri (Assistant Coach) 1981-82 Weber State (Assistant Coach 1983-88 Weber State (Defensive Coordinator) 1989-93 Washington State (Defensive Coordinator) 1994-1999 Dallas Cowboys (Assistant Coach) Dallas Cowboys (Defensive Coordinator) 2000-06.. . Atlanta Falcons (Defensive Coordinator) 2007 Cincinnati Bengals (Defensive Coordinator) 2008-13... 2014-... .. Minnesota Vikings (Head Coach)

ZIMMER'S COACHING BACKGROUND

YearTe	am	Position	. W-L-T	.Result	NFL Ranking Yds/Off I
1979Mi	issouri	Assistant Coach	. 7-5	Hall of Fame Bowl (W)	
1980Mi	issouri	Assistant Coach	. 8-4	Liberty Bowl (L)	
981We	eber State	Assistant Coach	. 7-4		
982We	eber State	Assistant Coach	. 4-7		
983We	eber State	Def. Coordinator	. 6-5		
984We	eber State	Def. Coordinator	. 5-6		
985We	eber State	Def. Coordinator	. 6-5		
986We	eber State	Def. Coordinator	. 3-8		
987We	eber State	Def. Coordinator	. 10-3	FCS Playoffs – 2nd Round	
988We	eber State	Def. Coordinator	. 5-6	·	
989Wa	ashington State	Def. Coordinator	. 6-5		
990Wa	ashington State	Def. Coordinator	. 3-8	Copper Bowl	
991Wa	ashington State	Def. Coordinator	. 4-7		
992Wa	ashington State	Def. Coordinator	. 9-3	. Copper Bowl	
993Wa	ashington State	Def. Coordinator	. 5-6		
994Da	allas	DBs	. 12-4	NFC East Champs, NFC Championship Game NFC East Champs, Super Bowl XXX Champions NFC East Champs, Divisional	
995Da	allas	DBs	. 12-4	NFC East Champs, Super Bowl XXX Champions	
996Da	allas	DBs	. 10-6	NFC East Champs, Divisional	
997Da	allas	DBs	. 6-10		
998Da	allas	DBs	. 10-6	. NFC East Champs, Wild Card	
	allas	DBs	. 8-8	Wild Card	
000Da	allas	Def. Coordinator	. 5-11		19/21
001Da	allas	Def. Coordinator	. 5-11		4/19
	allas	Def. Coordinator	. 5-11		18/12
003Da	allas	Def. Coordinator	. 10-6	NFC East Champs, Wild Card	1/4
004Da	allas	Def. Coordinator	. 6-10		16/27
005Da	allas	Def. Coordinator	. 9-7		10/11
006Da	allas	Def. Coordinator	. 9-7	Wild Card	13/21t
007Atl	lanta	Def. Coordinator	. 4-12		29/25t
008Cir	ncinnati	Def. Coordinator	. 4-11-1	AFC North Champs, Wild Card	12/1
009Cir	ncinnati	Def. Coordinator	. 10-6	AFC North Champs, Wild Card	4/8t
	ncinnati	Def. Coordinator	. 4-12	1 /	15/19
011Cir	ncinnati	Det (cordinator	9-7	Wild (ard	7/9
012Cir	ncinnati	Def. Coordinator	. 10-6	Wild CardAFC North Champs, Wild Card	6/6
013Cir	ncinnati	Def. Coordinator	. 11-5	AFC North Champs, Wild Card	3/4
014 Mi	innesota	Head Coach	7-9		14 /13
015Mi	innesota	Head Coach	. 11-5	NFC North Champs, Wild Card	13/9
016Mi	innesota	Head Coach	6-4		3/2

FROM HEAD COACH MIKE ZIMMER



SUNDAY, NOVEMBER 27, 2016 Vikings Head Coach Mike Zimmer

We're starting preparations for an excellent football team. They're very, very good really in all areas. Offensively, they're extremely explosive. They're averaging 28 points a game. They have an excellent offensive line, best linemen in football. The back (Ezekiel Elliot) is really going to be a super player. He's really, really good and the quarterback is playing well. Defensively, they play real hard, tough, aggressive and good in special teams. So, we need the crowd to help his this week and we look forward to getting back to U.S. Bank Stadium.

Q: Have you ever had a Thursday to Thursday turnaround like this?

A: No.

Q: Will it affect anything this week?

A: Well, yesterday it felt like I needed to get ready for a game today. But, today is like a Wednesday. So, that's kind of how we're approaching it.

Q: How does this offensive line compare to some of the Dallas offensive lines that you had when you were there?

A: They're really good. They're really, really good. They're the best line I've seen in a long time in the NFL, physical, athletic, big.

Q: Are they better at run blocking or pass protection?

A: I think they do both pretty good. Their scheme and their running game is good and they give the quarterback a lot of time in protection. So, and in like all really good backs they help the offensive line in the running game.

Q: What has impressed you the most about Dak Prescott?

A: I think there's a lot of things - vision, decision making, when plays breakdown he's not turning the ball over. He's not making bad throws. He's doing a good job with third downs.

Q: Have they simplified things with rookies?

A: I couldn't tell you. He's been playing the whole year, so it's not like I have five games to go back on and check. You know, they do a lot of things they did a year ago. But, I couldn't tell you how much.

Q: Did you look at him at all when he was coming out of the draft?

A: Yeah, we looked at him.

Q: Are you surprised to see him get up to speed this quickly?

A: Well, he was a winner at Mississippi State. I thought he was a winner. He did a lot of really good things, but no, I'm not really surprised. You never know with middle-round quarterbacks, but he has done great.

Q: Who impresses you most on their defense? We hear about Prescott, Elliot and the offensive line, but not a lot about the defense. What jumps out at you about the defense?

A: The biggest thing is, I think they play really, really hard. They have a lot of movement up front. Sean Lee makes a ton of plays, a ton of tackles. He's very instinctive. They're solid in the secondary. They do a good job with the coverages they run, and playing off each other. They don't typically give up very many big plays.

Q: Is that the biggest thing? When you look at them, the pass rush doesn't jump out statistically. They don't have a lot of takeaways. It's just omitting big plays?

A: Well, [that's] a lot of it, and they're playing with the lead a lot of times. So, they get a chance to maybe be a little less aggressive with the call. I guess, maybe.

Q: What stands out about Ezekiel Elliott?

A: Well, he's one of the better backs I've seen in quite awhile. He's really an all-purpose guy that catches the ball very well out of the backfield. He's quick into the hole. Looks like he's got great vision. I was watching him play today, it was an impressive run, it was only about three or four yards but it was very impressive. He's good in pass protection, better than rookie backs for sure. One of the things – he's an impact player on contact. He's built, really, 225 pounds, he's physical. He's a hurdler if you try to cut him. He's special.

Q: Is some of the lack of explosive plays due to Sam not trusting the offensive line to hold blocks for three or four seconds?

A: Well, I don't know about four seconds. Yeah, some of it is the design of the play. Some of it is trust, some of it is guys getting open. There's so many different things involved there.

Q: Are defenses not respecting the running game in play-action situations?

A: Yeah, maybe a little bit. That they're not. We ran the ball better this last week but, obviously, it helps if you can run the football. At some point by stopping the run and running the ball you get to control the game. We haven't done that recently.

Q: What sense do you have of where the players are at during this six-game stretch?

A: I think good. I think they're ... We had a good meeting today. I met with quite a few players individually today. So, I feel good.

Q: Do you have an update on Jeremiah Sirles? You said a couple days ago you weren't sure where he stood.

A: I think he'll be alright.

FROM HEAD COACH MIKE ZIMMER



Q: With the number of injuries that you guys have had, can you put your finger on why that would be? Is there any sort of adjustment that needs to be done in strength and conditioning?

A: I honestly don't think it's anything to do with the strength and conditioning or any of that stuff. After the season, obviously, we're going to sit down and look at everything, look at that part of it. We're going to look at when guys got hurt, where they got hurt, how they got hurt, but at this point, it's just football things. We've obviously tried to put our finger on a lot of that, but we're not getting guys hurt in the weight room. Most every one of them have been on the field or during the games or something like that.

Q: Do you think there have been more concussions recently or just more diagnosed concussions?

A: I don't know. I'm old school. Back in the old days, we didn't have any of that, I guess. I don't know. I couldn't tell you.

Q: What's it like facing a team you used to be a part of?

A: I guess maybe if it was [more recent]. I've been away from there for 10 years or something like that, I don't know, maybe longer, and I've played them since I left. When you play them right after you leave, I think it's a bigger deal. I don't know. I really don't think about it.

Q: Are you getting what you want to out of your blitzes?

A: Sometimes, yeah. Sometimes they get blocked, and we had quite a few free runners the other day. It just depends. I guess, when you blitz, you'd like to sack him every time, but it's really not a reality. Sometimes the ball gets out. Sometimes it gets blocked.

Q: What do you consider a successful blitz?

A: Well, hopefully it's an incompletion. That's really what we're trying to do, is get incompletions, or if we keep them short of the sticks on third down or something like that. I would consider that successful.

Q: How have teams been attacking Dallas' offensive line?

A: It varies, team-to-team. Philadelphia blitzed them a fair amount, Baltimore blitzed them a fair amount. Washington didn't really. It depends on the team, really. They do a good job. The back is really a good protector. A lot of times when you're blitzing, you're talking about blitzes, you're trying to win on the back. This back doesn't get beat very much. There's different ideas of the blitz. Sometimes you want to play man-to-man and you rush five and sometimes you rush six and play some kind of zone or man or zeroes.

Q: How do you rush a mobile quarterback like Dak Prescott?

A: Yeah, you have to be smart with how you rush him and you have to be disciplined in the rush lanes. They've got a lot of situations where he can get the ball out quickly.

Q: What makes Dez Bryant special?

A: He's a physical presence. When the ball is in the air, he believes it's his every time. So that's always a concern. He runs good routes, great hands, catches the ball pretty much anywhere. I think the heart and mind of his is really what sets him apart.

VIKINGS-COWBOYS GAME INFORMATION



JASON GARRETT



NFL Head Coach: 6th Year Overall NFL Experience: 16th Year Coaching Experience: 39th Year Overall NFL Record: 56-45 (.555) Regular Season: 55-44 (.556) Postseason: 1-1 (.500) Record with DAL: 56-45 (.555) Record vs. MIN: 1-0 (1.000) College: Princeton '89

Jason Garrett was named the eighth head coach in Dallas Cowboys history on January 5, 2011. Garrett became the first for- mer Dallas Cowboys player to become the team's head coach. As a backup quarterback during his playing career in Dallas, he started nine-of-23 games played and was a member of teams that won six division titles and three Super Bowl championships. The 2015 season was a challenge as injuries sidelined two of Dallas' top playmakers - Tony Romo and Dez Bryant - for a majority of the season and the club finished with a 4-12 record. Romo (collar-bone) started only four games and finished the year on Reserve/ Injured and Bryant (foot) was slowed through a majority of his nine starts, also finishing on IR. Garrett saw four different players start at quarterback for the club for only the second time in team his- tory. Veterans Brandon Weeden (three) and Matt Cassel (seven) started the majority of games while Kellen Moore made the first two starts of his career. The running game saw a burst through the second half of the season as Darren McFadden posted his second career 1,000-yard season (1,089) to mark the first time in club history two different running backs each rushed for 1,000 yards in consecutive seasons. Despite the struggles, Dallas still sent five players to the Pro Bowl - Tyron Smith (third), Travis Frederick (second), Zack Martin (second), Dan Bailey (first) and Sean Lee (first).

Garrett was elevated to the Cowboys top job after taking over as the team's interim head coach midway through 2010. He guid- ed the club to a 5-3 mark to finish the season after the team started 1-7. He led Dallas to an 8-8 record, narrowly missing the playoffs and an NFC East Division title in each his first three full seasons as head coach (2011-13). With Garrett at the helm of the offense, the unit reached new heights from 2007-13, ranking among st the NFL's top-10 in total offense in five of his seven years at the helm: 2013 (10th), 2012 (6th), 2010 (10th), 2009 (2nd) and 2007 (2nd). Inclusively from the start of the 2007 season, the club has av- eraged 364.9 total yards-per-outing (sixth in the NFL) and 24.3 points-per-game (eighth). Since his arrival in 2007, not only has the team set single-season records in numerous offensive categories, but the club's cumulative numbers for total net yards (52,540), gross passing yards (38,325) and total points (3,498) are among the best totals over a nine-year span in the history of the organiza- tion. Under Garrett's tutelage, 13 differe

GARRETT'S COACHING/PLAYING BACKGROUND

Coach		
2011-Present	Dallas Cowboys	Head Coach
2010	Dallas Cowboys	Interim Head Coach
2008-10	Dallas Cowboys	Assistant Head Coach/Off. Coordinator
2007	Dallas Cowboys	Offensive Coordinator
2005-06	Miami Dolphins	Quarterbacks Coach
1990	Princeton	Assistant Coach
Dlaver (OP)		
Player (QB)		
2004	Tampa Bay Buccaneer	s & Miami Dolphins
2000-03	New York Giants	
1002.00	Dallas Combons	

Ottawa RoughRiders (CFL)

Princeton

1987-88

San Antonio Riders (World League

VIKINGS-COWBOYS CONNECTIONS

VIKINGS-COWBOYS CONNECTIONS

- Vikings Head Coach Mike Zimmer coached for the Cowboys from 1994-2006, his longest stint with any team. Zimmer served as the team's DBs Coach from 1994-99 and the Defensive Coordinator from 2000-06. Zimmer coached a DB group that included Hall of Famer Deion Sanders when the Cowboys won Super Bowl XXX in 1995.
- Cowboys Offensive Coordinator Scott Linehan made his NFL coaching debut with the Vikings as the Offensive Coordinator from 2002-04.
- Cowboys Senior Offensive Assistant Steve Loney coached the Vikings offensive line from 2002-04 before being elevated to Offensive Coordinator in 2005 after Linehan's departure.
- Cowboys QBs Coach Wade Wilson played for the Minnesota Vikings from 1981-1991. Wilson was an 8th round draft choice (210th overall) by the Vikings appearing in 76 games and throwing for 12,135 yards, 66 TDs and 75 INTs in his career in Minnesota.
- Vikings OL Coach Tony Sparano coached for the Cowboys from 2003-07.
 Sparano served as the TEs coach from 2003-04, the OL/Running Game Coordinator from 2005-06 and the Assistant Head Coach/OL in 2007.
- Vikings CB **Terence Newman** spent the 1st 9 seasons of his career with the Cowboys, appearing in 133 games (131 starts) and grabbing 32 INTs while with Dallas, tied for the 8th-best mark in club history. Newman, who was the 5th overall selection in the 2003 draft by the Cowboys, was in the same rookie class as TE Jason Witten and QB Tony Romo.
- Vikings S Andrew Sendejo played for the Cowboys in 2010 and spent the 2011 preseason with Dallas. Sendejo made his NFL debut as a rookie on special teams with the Cowboys.
- Vikings WR **Cordarrelle Patterson** played for Cowboys WRs Coach **Derek Dooley** at Tennessee when Dooley was the Head Coach for the Volunteers during the 2012 season.
- Vikings Radio Network Analyst and former LB and coach Pete Bercich's father, Bob, played for the Cowboys from 1960-61.

LOCAL CONNECTIONS

- The Vikings currently have 4 Texas natives on roster DE Danielle Hunter (Katy), TE David Morgan (Marble Falls), DE Brian Robison (Splendora) and S Andrew Sendejo (San Antonio) and 4 players who attended college in Texas FB Zach Line (SMU), Morgan (Texas-San Antonio), Robison (Texas) and Sendejo (Rice).
- Vikings LBs Coach **Adam Zimmer** attended Colleyville Heritage HS near Dallas while his dad coached for the Cowboys. Adam also attended Trinity University in San Antonio where he played S from 2002-05.
- Vikings DBs Coach Jerry Gray is a native of Lubbock, Texas and attended the University of Texas where he was a 2-time All-American as a S.
- Vikings Assistant DL Coach Robert Rodriguez is native of El Paso, Texas and played LB at UTEP from 2001-04. Rodriguez also coached at UTEP from 2008-14.

COLLEGE CONNECTIONS

- TE Rhett Ellison and DE Everson Griffen were teammates with Cowboys QB Mark Sanchez and T Tyron Smith at USC.
- Cowboys S J.J. Wilcox and Vikings RB Jerick McKinnon were teammates at Georgia Southern from 2010-12.
- Vikings S Harrison Smith and TE Kyle Rudolph and Cowboys G Zack Martin were all at Notre Dame together from 2009-10.

VIKINGS-COWBOYS GAME INFORMATION



VIKINGS PERFORMANCES VS. COWBOYS

VIKINGS BIG DAYS VS. COWBOYS

- In his last game against the Cowboys as a member of the Eagles, QB Sam Bradford threw for 295 yards, 1 TD and 0 INTs on 25-of-36 passing (69.4%) at Dallas (11/8/15) giving him a passer rating of 103.4.
- In his only game against his former team as a member of the Bengals, CB Terence Newman recorded 6 tackles, 1 TFL and 2 passes defensed vs. Dallas (12/9/12).
- Vikings DT Linval Joseph corralled a career best 2.0 sacks at Dallas (10/28/12) as a member of the New York Giants.
- Vikings DE **Brian Robison** totaled 2.0 sacks at Dallas (11/31/13), 1 of 8 times he has recorded at least 2.0 sacks in a game.
- Vikings DT Tom Johnson has 1.0 sack in both of his 2 career matchups vs. Dallas as a member of the New Orleans Saints.

VIKINGS-COWBOYS SERIES NOTES

- The Vikings and Cowboys have met 29 times, with Dallas holding the edge 15-14.
- In the first game in franchise history, the Vikings played the Dallas Cowboys in a preseason game in Sioux Falls, SD, on Aug. 5, 1961. The Cowboys defeated the Vikings, 38-13.
- The Vikings and Cowboys have met 7 times in the postseason with the Cowboys holding a 4-3 lead.
- The Vikings have won 7 out of the last 10 meetings between the two teams.

A WIN WOULD

- Give the Vikings their 2nd straight home win
- Give Mike Zimmer his 1st win over the franchise he spent the majority of his coaching career (1994-2006).
- Give the Vikings their 6th consecutive win over the Cowboys in Minnesota.

VIKINGS-COWBOYS SERIES BY THE NUMBERS

Record vs. Cowboys	Cowboys 15-14-0
Last regular season game	Cowboys 27-23 (2013)
Vikings largest winning margin	41; Vikings 54, Cowboys 13 (1970)
Cowboys largest winning margin.	28; Cowboys 28, Vikings 0 (1961)
Current series streak	Cowboys 1
Vikings longest win streak	5 (1998-2004)
Cowboys longest win streak	4 (1961-68)
Most Points, Vikings	54 (1970)
Most Points, Cowboys	40 (1996)
Most Points, both teams	82, Cowboys 44, Vikings 38 (OT) (1987)
Fewest Points, Vikings	0 (1961)
Fewest Points, Cowboys	3 (1988, 2009)
Fewest Points, both teams	26; Cowboys 16, Vikings 10 (OT) (1977)

VIKINGS-COWBOYS SERIES

VIKINGS VS. COWBOYS ALL-TIME Won 14, Lost 15, Tie 0; Home 7-9, Away 7-6

VIKINGS VS. COWBOYS				
Year	Site	Result		
1961	Dallas	Dallas 21-7		
	Minnesota	Dallas 28-0		
1966	Dallas	Dallas 28-17		
1968	Minnesota	Dallas 20-17		
1970	Minnesota	Minnesota 54-13		
1971	*Minnesota	Dallas 20-12		
		Minnesota 27-10		
1974	Dallas	Minnesota 23-21		
1975	*Minnesota	Dallas 17-14		
		Dallas 16-10 (OT)		
		Dallas 23-6		
1978	Dallas	Minnesota 21-10		
		Dallas 36-20		
1982	Minnesota	Minnesota 31-27		
1983	Minnesota	Dallas 37-24		
		Minnesota 44-38 (OT)		
		Minnesota 43-3		
		Dallas 37-20		
		Dallas 23-17 (OT)		
		Dallas 40-15		
		Minnesota 46-36		
		Minnesota 27-17		
		Minnesota 27-10		
		Minnesota 27-15		
		Minnesota 35-17		
		Dallas 24-14		
		Minnesota 34-3		
2010	Minnesota	Minnesota 24-21		
		Dallas 27-23		
#NFC Wild Card		34.145 27 23		
*NFC Divisional				
**NFC Champio				

VIKINGS-COWBOYS GAME INFORMATION



2016 INDIVIDUAL LEADERS

	2016	Minnesota	Vikings
--	------	-----------	---------

Qualifying Players Only/2016 Regular Season NFL Rankings				
Category	Player	Total	NFC Rank	NFL Rank
Scoring	Walsh	51	19	41
Passing Yds.	Bradford	2,415	12	21
Passing TDs	Bradford	12	11	20t
Passer Rating	Bradford	98.3	6	10
Completion Pct.	Bradford	71.3	2	2
Rushing Att.	McKinnon	106	11	27
Rushing Yds.	McKinnon	316	19	39
Rushing TDs	Asiata	5	7t	15t
Receptions	Diggs	67	3	4
Receiving Yds.	Diggs	747	9	17
Receiving TDs	Rudolph	5	9t	14t
Interceptions	Rhodes			
Tackles*	Smith	79	13	25
Forced Fumbles	Joseph/Robison	2	11t	21t
Fumble Rec.	Sendejo	2	1t	3t
Sacks	Hunter	7.5	5t	14t
FGs Made	Walsh	12	15	30t
FG Pct.	Walsh	75.0	14	29t
Net Punting Avg	Locke	41.1	5	9
Punt Ret. Avg.	Sherels	13.4	4	5
KO Ret. Avg.	Patterson	31.3	1	1

*League Stats #Rookie

2016 Dallas Cowboys

	2010 0	illas Cowbo	<u>ys</u>	
Category			NFC Rank	
Scoring	Bailey	94	3	6t
Passing Yds.	Prescott	2,835	9	14
Passing TDs	Prescott	18	8	14t
Passer Rating	Prescott	108.7	2	3
Completion Pct.	Prescott	67.9	5	6
Rushing Att.	Elliott	243	1	1
Rushing Yds.	Elliott	1,199	1	1
Rushing TDs	Elliott	11	1	2
Receptions	Beasley	58	9t	19t
Receiving Yds.	Beasley	647	17	32
Receiving TDs	Beasley			
Interceptions	Church			
Tackles*	Lee	105	2	4
Forced Fumbles	Irving	3	11t	21t
Opp. FR	Crawford			
Sacks	Crawford	3.5	32t	59t
FGs Made	Bailey	20	7	11t
FG Pct.	Bailey	90.9	4	5t
Net Punting Avg	. Joneś	39.6	12	22
Punt Ret. Avg.	Whitehead			
KO Ret. Avg.	Whitehead	24.0	DNQ	

*League Stats #Rookie

Rankings are prior to Monday Night Football on Nov. 28

2016 NFL WEEK 13 SCHEDULE

THURSDAY, DECEMBER 1 Dallas at Minnesota	7:25p
SUNDAY, DECEMBER 4	
Kansas City at Atlanta	Noon
Miami at Baltimore	
San Francisco at Chicago	Noon
Philadelphia at Cincinnati	Noon
Houston at Green Bay	Noon
Denver at Jacksonville	Noon
Los Angeles at New England	Noon
Detroit at New Orleans	Noon
Buffalo at Oakland	3:05p
Washington at Arizona	3:25p
New York Giants at Pittsburgh	3:25p
Tampa Bay at San Diego	
Carolina at Seattle*	7:30p
MONDAY, DECEMBER 5	
Indianapolis at New York Jets	7:30p

Byes: Cleveland, Tennessee

*All times central

2016 STATISTICAL SNAPSHOT

2016 NFL rankings in parenthesis

Rankings are prior to Monday Night Football on Nov. 21 **Vikings Cowboys** 6-5 Record 10-1 71.1 (32)......Net Rushing Yards Per Game......157.3 (2) 223.8 (24t)......Net Passing Yards Per Game250.4 (16) 72/620Penalties/Yards69/574 192......213 208......**Opp. First Downs**......234 307.0 (3)......Opp. Total Offense Per Game362.2 (21) 206.8 (4)......Opp. Net Passing Yards Per Game......280.4 (31)

2016 NFC NORTH STANDINGS

Team	WLT Pct.	Home Away Div.	Conf. PF	PA Streak
Detroit	6 4 0 .600	4-1 2-3 1-2	4-2 231	225 Won 2
Minnesota	6 4 0 .600	4-1 2-3 1-2	4-4 205	176 Won 1
Green Bay	4 6 0 .400	3-2 1-4 2-1	3-4 247	276 Lost 4
Chicago	2 8 0 .200	2-2 0-6 2-1	2-5 157	237 Lost 2

 12/249
 Defensive Interceptions/Yards Returned
 4/41

 20
 Total Takeaways
 10

 28/220
 Defensive Sacks/Yards
 20/94

 +12
 Turnover Ratio
 +3

 56/41.1
 Punts/Net Punting Avg
 33/39.6

VIKINGS VS. NFC NORTH

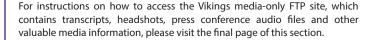
Team	Total Games	All-Time Series	Titles*
Green Bay Packers	112	51-59-2	7
Detroit Lions	112	71-38-2	0
Chicago Bears	111	57-52-2	2

* Since 2002 division realignment

The following numbers are combined NFC Central and NFC North since 1961:

Playoff Appearances	Western Conf./Division Titles	
28 Minnesota Vikings	19 Minnesota Vikings	
27 Green Bay Packers	17 Green Bay Packers	
15 Chicago Bears	8 Chicago Bears	
10Detroit Lions	3Detroit Lions	
6Tampa Bay Buccaneers	3 Tampa Bay Buccaneers	

VIKINGS MEDIA-ONLY FTP SITE



2016 VIKINGS COACHING STAFF





PAT SHURMUR
Interim Offensive Coordinator

Pat Shurmur is in his 18th season of NFL coaching in 2016 and his 1st season with the Vikings. Of his 18 seasons in the NFL, Shurmur has 2 full seasons of head coaching experience and 5 as an offensive coordinator. During his NFL coaching career, Shurmur has been a part of teams that have qualified for the playoffs 8 times, won 6 division crowns and posted 1 Super Bowl appearance.

Prior to his arrival in Minnesota, Shurmur spent the previous 3 seasons as the offensive coordinator of the Philadelphia Eagles, his second stint with the club. He arrived in 2013 when he was hired by then 1st-year head coach Chip Kelly. In their 1st season together, the 2 orchestrated one of the most efficient offenses in the NFL, setting team records in points (442), total net yards (6,676), touchdowns (53), passing yards (4,406) and fewest turnovers (19) en route to an NFC East title. The Eagles also set an NFL record with 99 plays of 20+ yards and became the 1st team since the 1991 Buffalo Bills to lead the league in rushing while ranking last in time of possession.

Widely respected around the league for his craft in developing young quarterbacks, Shurmur guided QB Nick Foles to a breakout season in 2013, throwing for 27 touchdowns and only 2 interceptions while posting the 3rd-best QB rating (119.2) and 3rd-lowest interception percentage (0.63%) in NFL history. Foles also became just the 7th player in league history to throw for 7 touchdowns in a game during a matchup against the Oakland Raiders.

In 2014, Shurmur oversaw an offense that broke a team record by scoring 474 points, breaking the prior mark of 442 set in 2013. The 2014 Eagles also set team records with 54 TDs, 390 completions, 4,581 gross passing yards, 8 300-yard passing games and 356 first downs. Shurmur served as the interim head coach for the 2015 regular season finale after the dismissal of Chip Kelly the previous week. He helped guide the Eagles to a 35-30 victory over the New York Giants to help the Eagles solidify second place in the NFC East.

Before joining the Eagles, Shurmur served as the head coach of the Cleveland Browns from 2011-12, the first head coaching opportunity in his NFL career. He was the 13th head coach in franchise history, and the 6th since the franchise's revival in 1999. In his 1st year as the Browns head coach, he helped develop a draft class in which all 8 members saw action in the regular season, 3 of whom started all 16 games. He also mentored QB Colt McCoy, who in his 2nd season, posted a career-best 2,733 yards and 14 touchdown passes in 2011.

A 4-year letterman at Michigan State, Shurmur earned All-Big Ten conference honors and All-America honorable mention accolades as a senior in 1987. He played G and LB as a freshman and started at C the next 3 seasons. He served as co-captain as a senior when the Spartans defeated USC in the Rose Bowl. Shurmur earned a master's degree in financial administration and was the 1st graduate student football player at the University.

A native of Dearborn Heights, MI, who attended Divine Child High School, Shurmur comes from a football background. His uncle, the late Fritz Shurmur, coached in the NFL for 24 years and served as the Green Bay Packers defensive coordinator from 1994-98, helping that club win two NFC Championships and Super Bowl XXXI. Shurmur and his wife, Jennifer, have 4 children-daughters Allyson, Erica and Claire, and a son, Kyle.



GEORGE EDWARDSDefensive Coordinator

The Vikings defense under George Edwards has made steady improvements in the past 2-plus seasons. His ability to get production out of young players and pair schemes to play to the strengths of his personnel has the Vikings poised for a top-10 defense.

Edwards' stint with the Vikings marks his 3rd as an NFL defensive coordinator: Washington (2003) and Buffalo (2010-2011). The 2016 season will be Edwards' 19th in the NFL and 27th as a coach, all spent on defense.

The 2015 Vikings won the NFC North and hosted a Wild Card Playoff game, highlighted by a stingy defense that jumped to #5 in the NFL in points allowed at 18.9, after ranking #11 in 2014. For the 1st time since the inaugural season in 1961, the team was led in tackles by a rookie when LB Eric Kendricks posted 105 stops. A fellow rookie, DE Danielle Hunter, ranked 2nd on the team with 6.0 sacks, the 2nd-highest total among 2015 NFL rookies and the most by a rookie defensive lineman. The Vikings defense was honored with 3 NFC Defensive Players of the Week - DT Linval Joseph vs. St. Louis, CB Terence Newman at Oakland and Everson Griffen at Green Bay. Kendricks and Hunter were each named to the PFWA All-Rookie Team.

Inheriting the defense that allowed the most points per game and 2nd-most yards per game in 2013, Edwards helped turn the Vikings defense around in 2014, his 1st season as defensive coordinator. With the help of rookie LB Anthony Barr, 1st-year starter Griffen and S Harrison Smith, the Vikings had the NFL's most-improved defense in 2014, allowing 7.1 fewer offensive points per game in 2014 than in 2013. With a revamped defense that included 8 new starters, Edwards helped numerous Vikings have breakout seasons. Griffen recorded a career-best 12.0 sacks and was named NFC Defensive Player of the Month in October after recording 6.0 sacks and a forced fumble in a 4-game span. Smith led the Vikings defense with 5 interceptions and was the only player in the NFL with 3+ interceptions and 3.0+ sacks. Edwards played an instrumental role in the development of Barr, a rookie 1st-round pick (#9 overall). Barr was named NFC Defensive Player of the Week in Week 8 after forcing and recovering a fumble in OT and returning it for a TD. Free agent pickup DT Tom Johnson notched a career-high 6.5 sacks as he found a home on the Vikings line after a journeyman career.

Edwards entered the NFL with the Dallas Cowboys and remained there from 1998-2001. Serving as the LBs coach, Edwards worked under Defensive Coordinator Mike Zimmer, who led the Cowboys' defensive attack. Under Edwards' guidance, Dexter Coakley, a 3rd-round draft choice in 1997, was selected to the Pro Bowl twice over the 4-year span (1999, 2001).

Before making the leap to the NFL ranks, Edwards held collegiate assistant posts at Florida (1991), Appalachian State (1992-95), Duke (1996) and Georgia (1997). A 4-year letterman at Duke University, Edwards was twice named the special teams captain and an honorable mention All-ACC selection at linebacker in 1989. A native of Siler City, N.C., Edwards and his wife, Jami, have a son, B.J.



MIKE PRIEFER
Special Teams Coordinator

Mike Priefer is in his 6th year with the Vikings as the special teams coordinator. The 15-year NFL coaching veteran has held the same title with the Denver Broncos and Kansas City Chiefs in years past.

Priefer's special teams units are known for creating big-play opportunities. Since entering the NFL, Priefer has seen his units account for 23 scores (11 KOR, 7 PR, 3 blocked punts, 1 botched fake FG and 1

safety). He has also seen his squads block 23 kicks (9 punts, 9 FGs and 5 PATs) since 2002. Since Priefer joined the Vikings in 2011, Minnesota is tied with the Eagles for the most special teams TDs with 11 (6 KOR, 3 PR and 2 blocked punts) over that 5-year span.

Priefer has helped David Tyree (ST), Chris Hanson (P), Blair Walsh (K) and Cordarrelle Patterson (RS) earn Pro Bowl nods. Both Walsh and Patterson were named 1st-team All Pro as rookies in 2012 and 2013, respectively. Priefer went to the playoffs with the Giants in 2005 (NFC East Champions), 2006 with Kansas City (Wild Card), 2012 with the Vikings (Wild Card) and 2015 (NFC North Champions). In 2012, Priefer was named Special Teams Coach of the Year as voted on by his NFL counterparts, and his units ranked #1 in the NFL by the acclaimed Dallas Morning News special teams rankings.

In 2015, the Vikings ST special teams units were again among the NFL's best. For the 2nd time in the last 3 years, the Vikings led the NFL in kick return average. Patterson led the way with a 31.8 kick return average and tied for the NFL lead with 2 KR TDs. Patterson was selected as an All-Pro by the PFWA. PR Marcus Sherels continued to be one of the most reliable and elusive return men in the league. Sherels took back his franchise-best 3rd PR for a TD at Chicago (11/1/15), earning NFC Special Teams Player of the Week honors for his performance against the Bears. Since 2013, Sherels leads the NFL in PR average with an 11.4 clip. The former Gopher has the most 50+ yard punt returns in team history with 5. P Jeff Locke continues to hold the career-best net punting average for Minnesota at 38.7. Locke stopped 23 punts inside the 20 in 2015. K Blair Walsh led the NFL with 34 FGs (2nd most in team history), including 2 game-winners: at Chicago (11/1/15) and vs. St. Louis (11/8/15). Walsh connected on 6 FGs of 50+ yards, 2nd-best in the NFL (Robbie Gould, 7). Since 2012, Walsh leads the NFL with 23 FGs of 50+ yards and has the 3rd-most FGs (121). Walsh earned NFC Special Teams Player of the Week Honors vs NYG (12/27/15) for his 5-FG performance.

In 2013, the Vikings showcased the #1 KR man in the NFL, Cordarrelle Patterson, and the #2 PR man in Marcus Sherels. Patterson was named 1st-Team All-Pro and selected to the Pro Bowl after his record-breaking season. Patterson was also named NFC Special Teams Player of the Month for September and NFC Special Teams Player of the Week for his performance vs. Green Bay (Week 8). The rookie broke the Vikings' single-season record with 1,393 KR yards on 43 returns (32.4 average) with 2 KR TDs, leading the NFL in all categories. The 32.4 KR average is 4th-highest in the NFL since the 1970 merger and highest since 1985. Not to be outdone, PR Marcus Sherels set the team record with a 15.2 PR average (2nd in the NFL).

The 2012 Vikings' special teams units reached new heights. Priefer's $\overline{\text{KOR}}$ unit ranked 2nd in the NFL with a 24.6 average start following kickoffs. Rookie K Blair Walsh made NFL history going 10-10 on FGs of 50+ yards, earning Pro Bowl and 1st-Team All-Pro by the AP.

Prior to joining the Vikings in 2011, Priefer served as an NFL special teams coach for 9 seasons: Jacksonville (2002), New York Giants (2003-05), Kansas City (2006-08) and Denver (2009-10). From 1994-2001, Priefer coached special teams at the collegiate level, working for Navy (1994-96), Youngstown State (1997-98), VMI (1999) and Northern Illinois (2000-01).

Priefer owns a bachelor's degree from Navy and a master's degree from the University of Maryland. His father, Chuck, was a long-time coach who worked in the NFL (Detroit, Green Bay and San Diego) for 17 seasons and college ranks for 12 years. Priefer was born in Cleveland and moved frequently as a coach's son, graduating high school in Green Bay. He is married to Debbie, with whom he has 4 children: Samantha, Michael Jr., Wilson and Katie.

2016 ASSISTANT COACHES



RYAN FICKEN Assistant Special Teams Coach

*HANK FRALEY Assistant Offensive Line Coach

*JONATHAN GANNON Assistant Defensive Backs Coach

JERRY GRAY Defensive Backs Coach

*JEFF HOWARD Defensive Assistant

JEFF HURD Assistant Strength & Conditioning Coach

*ANDREW JANOCKO Quality Control-Offense

CHAZ MAHLE Assistant Strength & Conditioning Coach

ANDRE PATTERSON Defensive Line Coach

*DREW PETZING Assistant Wide Receivers Coach

*ROBERT RODRIGUEZ Assistant Defensive Line Coach

BRENT SALAZAR Strength & Conditioning Coach

TONY SPARANAO Offensive Line Coach

KEVIN STEFANSKI Running Backs Coach

GEORGE STEWART Wide Receivers Coach

SCOTT TURNER Quarterbacks Coach

*ADAM ZIMMER Linebackers Coach

* Denotes in booth on game day

2016 SCHEDULE NOTES



Date	Opponent	Series	Notes
9/11	at Tennessee W, 26-15	9-4-0 (2-3-0)	The Vikings captured their 1st victory of the season thanks to suffocating defense. LB Eric Kendricks scored on a 77-yard INT return and DE Danielle Hunter returned a fumble 24 yards for a TD, carrying the Vikings to a 25-16 win. QB Shaun Hill, who made his 1st start as a Viking, threw for 236 yards and helped lead an offense that did not turn the ball over once. Defensively, the Vikings created 3 turnovers and held the Titans to only 64 yards rushing in the Kickoff Weekend contest. WR Stefon Diggs recorded his 3rd career 100+ yard receiving effort with a 7-catch 103-yard peformance.
9/18	Green Bay W, 17-14	51-59-2 (27-28-0)	QB Sam Bradford led the Vikings to a 17-14 victory in his 1st game with Minnesota. Bradford threw for 286 yards, 2 TDs and 0 INTs on 22-of-31 passing. WR Stefon Diggs had a career night hauling in 9 passes for 182 yards and 1 TD. Diggs' 182 yards is the 8th most in Vikings history in a single game. The Vikings defense got to Aaron Rodgers for 5 sacks and forced 4 fumbles, recovering 2 of them. For the 1st time since 2009, the Vikings secured back-to-back wins over the Packers.
9/25	at Carolina W, 22-10	8-5-0 (2-2-0)	In the team's first trip to Carolina since Oct. 30, 2011, the Vikings brought home their 6th-straight regular season win with a 22-10 victory over the defending NFC Champions. The Vikings totaled 8 sacks, 1 shy of tying the team record, had 3 INTs and registered the 1st safety since 2011. DE Everson Griffen tied his career high with 3.0 sacks in the game. QB Sam Bradford and TE Kyle Rudolph connected for a TD for the 2nd consecutive game.
10/3	NY Giants W, 24-10	16-12-0 (8-5-0)	The Vikings extended their regular season win streak to 7 after defeating the New York Giants, 24-10, on Monday Night Football in Week 4. QB Sam Bradford threw for 262 yards, 1 TD, 0 INTs and compiled a passer rating of 101.9. TE Kyle Rudolph caught a TD for the 3rd consecutive game and CB Xavier Rhodes secured his 3rd career INT to help power the Vikings to a 4-0 record.
10/9	Houston W, 31-13	4-0-0 (2-0-0)	Vikings QB Sam Bradford threw for 271 yards on 22-of-30 passing against the NFL's top ranked passing defense en route to a 31-13 victory over the Houston Texans. The Vikings defense held the Texans to 214 total yards and didn't allow a TD until late in the game. WR Adam Thielen had a career game hauling in 7 passes for 127 yards (both career highs) and 1 TD.
10/23	at Philadelphia L, 10-21	13-13-0 (6-9-0)	The Philadelphia Eagles handed the Minnesota Vikings their 1st loss of the 2016 season. The Eagles forced the Vikings offensive to turn the ball over for the 1st time all season and returned a kick 98 yards for a TD to power Philadelphia to a 21-10 win. Vikings WR Cordarrelle Patterson caught a TD for the 2nd straight game and had 7 receptions for 67 yards. CB Xavier Rhodes and S Andrew Sendejo each snagged their 2nd INT of the season.
10/31	at Chicago L, 10-20	57-52-2 (22-31-2)	The Vikings lost their 2nd straight road game falling to the Bears, 20-10, on Halloween night. The Vikings finished 1-1 on Monday Night Football in 2016 after dropping the game at Soldier Field. WR Stefon Diggs caught his 2nd TD of the season and totaled 76 yards on 8 receptions. QB Sam Bradford threw for 228 yards, 1 TD and 0 INTs, his 6th game without a turnover this season.
11/6	Detroit L, 16-22 (OT)	71-37-2 (39-15-1)	The Detroit Lions defeated the Minnesota Vikings, 22-16, in OT, giving the Vikings their 1st loss at their new home, U.S. Bank Stadium. Despite a career-high 13 receptions for WR Stefon Diggs and QB Sam Bradford registering his 4th game with a 100+ passer rating, the Vikings came up just shy in their 1st OT contest on the season.
11/13	at Washington L, 20-16	12-12-0 (6-6-0)	The Vikings lost their 4th consecutive game after dropping a 26-20 contest to the Redskins. QB Sam Bradford threw for a season-high 307 yards and recorded his 5th game with at least a 100 passer rating. WR Stefon Diggs became the 1st player in NFL history to have at least 13 receptions in back to back weeks after totaling 13 receptions for 164 yards. TE Kyle Rudolph added his 5th TD on the season, tying him for the most among TEs in 2016 through Week 10.
11/20	Arizona W, 30-24	16-11-0 (10-4-0)	The Vikings secured their 10th straight win over the Cardinals in Minnesota after a 30-24 victory at U.S. Bank Stadium. CB Xavier Rhodes had his 1st career game with multiple INTs and returned his 1st pick 100 yards for his 1st career TD. WR Cordarrelle Patterson returned a kick 104 yards for a score, tying the Vikings franchise record for career kick return TDs with 5.
11/24	at Detroit L, 13-16	71-38-2 (32-23-1)	The Vikings look to dropped their Thanksgiving Day record to 5-2 all-time after being defeated by the Lions on a last second FG, 13-16.WR Adam Thielen set a new career high with 8 receptions and TE Kyle Rudolph tied his career high with 9 catches. DE Danielle Hunter and S Andrew Senejo split a QB takedown, giving Hunter a team-leading 7.5 sacks on the season. RB Matt Asiata scored the Vikings only TD, his 3rd consecutive game with a rushing score.
12/1	Dallas	14-15-0 (7-9-0)	The Dallas Cowboys and Minnesota Vikings square off in the regular season for the first time since 2013, a 27-23 Cowboys win at AT&T Stadium. The Cowboys lead the series 15-14 and have won 7 of 9 games played in Minneapolis. The last game in Minnesota between the two teams was a 24-21 Viking win on Oct. 17, 2010.
12/11	at Jacksonville	4-1-0 (1-0-0)	Minnesota returns to Jacksonville for only the 2nd time in franchise history, looking to remain perfect against the Jaguars in their stadium. In the last meeting between the two teams it took overtime to decide the outcome. The Vikings won the 2012 regular season opener 26-23 to start their 2012 playoff campaign against Minnesota native Gus Bradley, the Jaguars head coach.
12/18	Indianapolis	7-16-1 (7-5-1)	The Vikings look to snap a 4-game skid against the Indianapolis Colts dating back to Dec. 24, 2000, a 31-10 Colts win. In the most recent matchup, Minnesota fell to Indianapolis 23-20 in Indianapolis on Sept. 16, 2012. The Vikings hold a 7-5-1 record at home against the Colts despite an 0-11 record on the road.
12/24	at Green Bay	50-59-2 (24-31-2)	In the 2015 season finale at Lambeau Field, Minnesota won its 1st contest in Green Bay since 2009 in QB Brett Favre's return to Lambeau. The Vikings 20-13 victory a season ago earned Minnesota the NFC North crown breaking a 4-year run by Green Bay. The win also gave 2nd-year head coach Mike Zimmer his 1st playoff appearance as a head coach and was the 1st time since 2012 Minnesota earned a playoff berth.
1/1/17	Chicago	57-51-2 (35-21-0)	In the 1st of three wins to end the 2015 campaign and capture the NFC North the Vikings downed the Bears 38-17 in the 3rd meeting between the franchises at TCF Bank Stadium. In the win, 2nd-year QB Teddy Bridgewater accounted for 5 TDs (4 passing, 1 rushing) in his most productive day as a pro.

2016 TEAM NOTES



2016 CAPTAINS

The Minnesota Vikings named LB **Chad Greenway**, DE **Everson Griffen**, RB **Adrian Peterson**, DE **Brian Robison** and TE **Kyle Rudolph** the team captains for the entire 2016 season. In addition to the season captains another Viking will be selected to join on a game-by-game basis.

Game	Weekly Game Captain
at Tennessee (9/11)	WR Adam Thielen
vs. Green Bay (9/18)	CB Marcus Sherels
at Carolina (9/25)	LB Audie Cole
vs. New York Giants (10/3)	DE Justin Trattou
vs. Houston (10/9)	RB Matt Asiata
at Philadelphia (10/23)	LB Emmanuel Lamur
at Chicago (10/31)	TE Rhett Ellison
vs. Detroit (11/6)	
at Washington (11/13)	WR Cordarrelle Patterson
vs. Arizona (11/20)	DE Justin Trattou
at Detroit (11/24)	P Jeff Locke



2016 ATTENDANCE BY GAME

Game	. Attendance
at Tennessee (9/11)	. 63,816
vs. Green Bay (9/18)	. 66,813 (Vikings home game record)
at Carolina (9/17)	. 73,813
vs. New York Giants (10/3)	. 66,690
vs. Houston (10/9)	. 66,683
at Philadelphia (10/23)	
at Chicago (10/31)	. 60,422
vs. Detroit (11/6)	. 66,807
at Washington (11/13)	
vs. Arizona (11/20)	. 66,808
at Detroit (11/24)	. 63,793

2016 GJALLARHORN SOUNDERS

GameSounder (Description)		
vs. San Diego (8/28) David Plummer (2016 Olympic medalist and former Gopher swimmer)		
vs. Los Angeles (9/1) Dave Mansell (Mortenson Construction General Superintendant)		
vs. Green Bay (9/18) Bud Grant (Former Vikings Head Coach and Pro Football HOF'er)		
vs. New York Giants (10/3)Randy Moss (Former Vikings WR)		
vs. Houston (10/9)Tommy Kramer (Former Vikings QB)		
vs. Detroit (11/6) Richard Nash (Adjutant General of the Minnesota National Guard)		
vs. Arizona (11/20)Pete Bercich (Former Vikings LB and Coach)		



2016 NEW FACES

FREE AGENTS/TRADES/WAIVERS (5)		
Player	Pos.	School
Sam Bradford (T-Phi.)	QB	SchoolOklahoma
Alex Boone (FA-S.F.)	G	Ohio State
Kai Forbath (FA-NO)	K	UCLA
Rashod Hill (PS-JAX)	T	Southern Mississippi
Emmanuel Lamur (FA-Cin.)LB	Kansas State

DRAFTED ROOKIES BY R	OUND	(7)
Player	Pos.	School
1) Laquon Treadwell (#23)	WR	Mississippi
2) Mackensie Alexander (#54)	CB	Clemson
4) Willie Beavers (#121)	G	Western Michigan
5) Kentrell Brothers (#160)	LB	Missouri
6) David Morgan (#188)	TE	Texas-San Antonio
		Vanderbilt
		Clemson



2016 VIKINGS PRACTICE SQUAD

The following 10 players make up the Vikings practice squad in 2016:

		School	
Sterling Bailey	DT	Georgia	R
		N/A (Germany)	
Isaac Fruechte	WR	Minnesota	1
C.J. Ham	RB	Augustana	R
		Clemson	
		Georgia	
MyĆole Pruitt	TE	Southern Illinois	2
		Illinois State	
Bishop Sankey	RB	Washington	3
		Alabama	

VIKINGS TEAM NOTES



2016 VIKINGS SEASON HONOR ROLL

WR Stefon Diggs

NFC Offensive Player of the Week - Week 2, 2016 - vs. GB (9/18)

- Set career highs in receptions (9) and receiving yards (182).
- Hauled in a 25-yard TD reception, his 1st TD of the 2016 season, in the 17-14 win over Green Bay in the inaugural game at U.S. Bank Stadium.



DE Everson Griffen

NFC Defensive Player of the Week - Week 3, 2016 - at CAR (9/25)

- Tied career high with 3.0 sacks on Cam Newton.
- Totaled 4 tackles and 3 TFLs, helping the Minnesota defense hold the league's No. 1 scoring offense to 10 points.



LB Eric Kendricks

NFC Defensive Player of the Week - Week 1, 2016 - at TEN (9/11)

- Returned his 1st career INT 77 yards for a his 1st career TD.
- Had 7 tackles, including 1 TFL, and added 1 PD in the road victory.



CB Xavier Rhodes

NFC Defensive Player of the Week - Week 11, 2016 - vs. AZ (11/20)

- Returned an INT 100 yards for TD, the longest INT return in team history.
- Totaled a career-best 2 INTs and 3 tackles in the win over Arizona.



VIKINGS NFC PLAYERS OF THE WEEK

Minnesota has 12 current players that have earned 22 NFC Player of the Week honors as members of the Vikings. Below is the list of honorees in the Mike Zimmer era.

Anthony Barr - Defensive Player of the Week at TB (10/26/14)

- Finished with 9 tackles, 1 sack, 3 QB hurries and 1 PD.
- Forced a fumble, recovered it and returned it 27 yards for the game-winning TD in OT.

Stefon Diggs - Offensive Player of the Week vs. GB (9/18/16)

- Set career highs in receptions (9) and receiving yards (182).
- Scored on a 25-yard reception, his 1st TD of the 2016 season and 5th of his career.

Everson Griffen - Defensive Player of the Week at CAR (9/25/16)

- Tied career high with 3.0 sacks on Cam Newton
- Totaled 4 tackles and 3 TFLs, helping the Minnesota defense hold the league's No. 1 scoring offense to 10 points.

Linval Joseph - Defensive Player of the Week vs. STL (11/8/15)

- Joseph was credited with 10 tackles (7 solo), 0.5 sacks, 3 TFLs and 2 pressures in the victory.
- The 10 combined tackles from Joseph was tied for the most by a DT in a game that season.

Eric Kendricks - Defensive Player of the Week at TEN (9/11/16)

- Returned his 1st career INT 77 yards for his 1st career TD.
- Had 7 tackles, including 1 TFL, and added 1 PD in the road victory.

Terence Newman - Defensive Player of the Week at OAK (11/15/15)

- Newman picked off 2 passes, the 6th time in his career that he recorded multiple INTs in a game.
- Had a career-high 5 passes defensed and 4 tackles in the road victory.

Xavier Rhodes - Defensive Player of the Week vs AZ (11/20/16)

- Returned an INT 100 yards for TD, the longest INT return in team history.
- Totaled a career-best 2 INTs and 3 tackles in the win over Arizona.

Marcus Sherels - Special Teams Player of the Week at CHI (11/1/15)

- Returned a punt 65 yards for a touchdown in the 1st quarter to give the Vikings a 7-3 lead against the Bears at Soldier Field.
- He also returned a punt 12 yards to kick-start the Vikings game-winning drive.
- Sherels averaged 25.7 yards on 3 returns and led the Vikings with 2 special teams tackles.

Adam Thielen - Special Teams Player of the Week vs. CAR (11/30/14)

- Blocked a punt in the first quarter of the contest and returned it 30 yards for a touchdown, the Vikings first blocked punt return touchdown since October 12, 1986 (Issiac Holt). Also added 2 special teams tackles.
- The 30-yard return on the blocked punt was the longest in franchise history until Everson Griffen returned a Jasper Brinkley blocked punt 43 yards in the second quarter of the game. The two blocked punt return touchdowns marked the 4th time since the 1970 merger and the 1st time since September 30, 1990 (Kansas City Chiefs) that the feat has occurred.

2016 ROSTER NOTES



2016 SCHEDULE STRENGTH

A look at the most difficult schedules in 2016 based on opponents' 2015 record.

Rank Team	. Combined W-LPct.
T-1. San Francisco 49ers	. 142-114555
T-1. Atlanta Falcons	. 142-114555
3. Los Angeles Rams	. 141-115551
4. New Orleans Saints	. 140-116547
T-5. Seattle Seahawks	. 139-117543
T-5. Tampa Bay Buccaneers	. 139-117543
T-7. Arizona Cardinals	. 136-120531
T-7. New York Jets	. 136-120531
9 .New England Patriots	. 134-122523
10. Buffalo Bills	. 133-123520
11. Miami Dolphins	. 132-124516
12. Carolina Panthers	. 131-125512
13. San Diego Chargers	. 130-126
14. Denver Broncos	. 129-127504
15. Oakland Raiders	. 128-128500
16. Kansas City Chiefs	. 127-129496
17. Washington Redskins	. 126-130492
18. Minnesota Vikings	. 125-131488
T-19. Houston Texans	. 124-132484
T-19. Baltimore Ravens	. 124-132484
21. Cleveland Browns	. 123-133480
22. Indianapolis Colts	
T-23. Pittsburgh Steelers	. 121-135473
T-23. Tennessee Titans	. 121-135473
T-23. Jacksonville Jaguars	. 121-135473
26. Philadelphia Eagles	. 120-136469
T-27. Cincinnati Bengals	. 119-137465
T-27. Detroit Lions	
T-27. Dallas Cowboys	
T-30. Chicago Bears	
T-30. New York Giants	
32. Green Bay Packers	. 117-139457

PRONUNCIATION GUIDE

PLAYER	PRONUNCIATION
Matt Asiata	ah-SEE-ah-ta
Moritz Böhringer	MO-ritz BO-ringer
Joe Berger	BUR-jur
Audie Cole	
Stefon Diggs	Steff-ON
Brandon Fusco	
Taylor Heinicke	high-na-KEY
Danielle Hunter	
Linval Joseph	lin-VALL
Matt Kalil	kuh-LIL
Jayron Kearse	JAY-rahn
Zac Kerin	CARE-in
Emmanuel Lamur	luh-MER
Cordarrelle Patterson	core-DARE-ul
Brian Robison	ROB-ah-sin
Andrew Sendejo	sin-DAY-ho
Shamar Stephen	STEF-an
Marcus Sherels	SHARE-els
Adam Thielen	THEE-lin
COACHES	PRONUNCIATION

COACHES	<u>PRONUNCIATION</u>
Mike Priefer	PREE-fer
Andrew Janocko	juh-NO-coe

ROSTER NOTES

Oldest Viking Player	Terence Newman	38, born 9/7/78
Youngest Viking Player	Laquon Treadwell	21, born 6/14/95
Most Seasons as a Viking	Chad Greenway	11
Most NFL Seasons	Shaun Hill	15
*College with the most Vikings	UCLA	5
*Conference with the most Viking	s SEC	9 players on roster
Largest Viking	Linval Joseph	6-4, 329 lbs
Smallest Viking	Marcus Sherels	5-10, 175 lbs
Former 1st-Round Draft Picks	15	Anthony Barr Sam Bradford Teddy Bridgewater Sharrif Floyd Chad Greenway Matt Kalil Jake Long Terence Newman Cordarrelle Patterson Adrian Peterson Xavier Rhodes Andre Smith Harrison Smith Laquon Treadwell Trae Waynes
Pro Bowlers	11	Anthony Barr Teddy Bridgewater Chad Greenway Everson Griffen Matt Kalil Jake Long Terence Newman Cordarrelle Patterson Adrian Peterson Kyle Rudolph Harrison Smith
Coaches who played in the NFL	3	Hank Fraley Jerry Gray George Stewart

^{*}According to the 53-man roster

VIKINGS TEAM NOTES



2016 BY THE NUMBERS

12

Career interceptions for S **Harrison Smith** since entering the League in 2012. Smith is 1 of 2 players (Luke Kuechly, CAR) in the NFL to have at least 12 INTs and 7.0 sacks since 2012.

16

Career TDs for WR Cordarrelle Patterson - 7 receiving, 4 rushing and a Vikings career record 5 on kick returns

20

Points allowed in the 3rd quarter all season by the Vikings defense, the lowest in the NFL.

2

Receiving yards for Odell Beckham, Jr. against the Vikings defense in Week 4, the lowest total of his career.

47.6

Cam Newton's passer rating against the Vikings in Week 3. It is the 4th-lowest passer rating of Newton's career.

70.7

Aaron Rodgers' passer rating against the Vikings in Week 2. It is the lowest passer rating of Rodgers career in his 17 games vs. the Vikings.

74.3

Opponent's passer rating against the Vikings in 2016, the 2nd lowest mark in the NFL. The Vikings have held teams under a 65.0 rating in 5 of the 11 contests.

249

Interception return yards for the Vikings in 2016, the most in the NFL this season and the most by the Vikings since totaling 298 during the 2007 season.

571

WR **Adam Thielen's** receiving yards in 2016 through 11 games, already giving him a new career high. Thielen entered the season with 281 career receiving yards after his 1st 2 seasons.

3,783

Career kick return yards for **Cordarrelle Patterson**, the most all-time in Vikings hisory, having passed Darrin Nelson in Week 10 (3,623) to rank 1st.



2016 NFL STANDINGS

2016 N	F	L		ТА	ND	NG	5				- \\\
					F	AFC Eas	st				
Team	w	L	т	Pct.		Away		Conf.	PF	PA	Streak
New England	9	2	0	.818	3-2	6-0	3-1	7-1	293	197	Won 2
Miami	7	4	0	.636	5-1	2-3	2-1	5-3	249	240	Won 6
Buffalo	6	5	0	.545	3-2	3-3	1-3	3-4	281	236	Won 2
NY Jets	3	8	0	.273	1-4	2-4	1-2	3-5	196	266	Lost 3
					Α	FC Nor	<u>th</u>				
Team				Pct.		Away		Conf.		PA	Streak
Baltimore				.545	4-2	2-3	4-0	6-2	218	201	Won 1
Pittsburgh				.545	3-2	3-3	2-1	5-3	266	222	Won 2
Cincinnati				.318	2-2-1	1-5	1-2	3-5	213	245	Lost 3
Cleveland	0	1.	2 0	.000	0-6	0-6	0-4	8-0	197	352	Lost 12
					A	FC Sou	th				
Team	w	L	т	Pct.		Away		Conf.	PF	PA	Streak
Houston				.545	5-1	1-4	3-0	4-4	194	236	Lost 2
Tennessee	6	6	0	.500	3-3	3-3	1-3	3-5	308	296	Won 1
Indianapolis	5	6	0	.455	3-3	2-3	2-2	3-5	270	301	Lost 1
Jacksonville	2	9	0	.182	1-4	1-5	1-2	1-7	214	293	Lost 6
					A	FC We	<u>st</u>				
Team				Pct.		Away		Conf.		PA	Streak
Oakland	9			.818	4-2	5-0	2-1	6-1	307	275	Won 5
Kansas City	8			.727	4-1	4-2	3-0	6-2	252	214	Won 1
Denver	7			.636	4-2	3-2	1-3	4-3	266	219	Lost 1
San Diego	5	6	0	.455	3-2	2-4	1-3	4-5	313	291	Won 1
					N	IFC Eas	st				
Team	w	L	т	Pct.	Home	Away	Div.	Conf.	PF	PA	Streak
Dallas	10	1	0	.909	5-1	5-0	3-1	6-1	316	213	Won 10
NY Giants	8	3	0	.727	5-1	3-2	2-1	5-3	231	213	Won 6
Washington	6	4	1	.591	4-2	2-2-1	2-2	4-3	280	264	Lost 1
Philadelphia	5	5	0	.500	4-0	1-5	0-3	3-5	241	186	Lost 1
						1					
Team	۱۸/		т	Pct.		FC Nor Away		Conf.	DE	PA	Streak
Detroit				.636	5-1	2-3	2-2	5-2	247	238	Won 3
Minnesota				.545	4-1	2-4	1-3	4-5	218	192	Lost 1
				.400			2-1	3-4			Lost 4
Chicago					2-3	0-6	2-1	2-5			Lost 3
eeago	_	-	•						., 0		2000
					N	FC Sou	<u>th</u>				
Team	W	L	T	Pct.	Home	Away	Div.	Conf.	PF	PA	Streak
Atlanta	7	4	0	.636	3-2	4-2	3-1	5-3	358		Won 1
					2-4	4-1	2-1	5-3		264	Won 3
New Orleans						2-3	1-2	4-3	334		Won 1
Carolina	4	7	0	.364	3-3	1-4	1-3	4-4	276	281	Lost 1
NFC West											
Team	w	L	т	Pct.	_	Away	_	Conf.	PF	PA	Streak
Seattle				.682	5-0		1-1-1				Lost 1
Arizona				.409	3-2-1	1-4		3-4-1			Lost 2
Los Angeles	4	7	0	.364	1-4	3-3	2-1	3-5	170	236	Lost 2
San Francisco	1	1	0 0	.091	1-5	0-5	1-3	1-7	228	344	Lost 10

Standings prior to Monday Night Football Nov. 21 $\,$

VIKINGS 2016 TEAM NOTES



FIRST ROUND FOCUS

The Vikings feature 15 players on the roster who entered the NFL as 1st-round draft choices, 11 of which were selected by the Vikings.

VIKINGS 1ST-ROUND TALENTS

PLAYER, TEAM	SEASON, SELECTION
Terence Newman, Dallas	2003, #5
Chad Greenway, Minnesota	2006, #17
Adrian Peterson, Minnesota	2007, #7
Jake Long, Miami	2008, #1
Andre Smith, Cincinnati	2009, #6
Sam Bradford, St. Louis	2010, #1
Matt Kalil, Minnesota	2012, #4
Harrison Smith, Minnesota	2012, #29
Sharrif Floyd, Minnesota	2013, #23
Xavier Rhodes, Minnesota	2013, #25
Cordarrelle Patterson, Minnesota	2013, #29
Anthony Barr, Minnesota	2014, #9
Teddy Bridgewater, Minnesota	2014, #32
Trae Waynes, Minnesota	2015, #11
Laquon Treadwell, Minnesota	2016, #23

ALOHA VIKINGS

The Vikings have 11 players who have earned a combined 22 Pro Bowl honors.

PRO BOWL BERTHS AMONG VIKINGS

PLAYER	SEASONS
Adrian Peterson, RB, 7	2007, '08, '09, '10, '12, '13, '15
Chad Greenway, LB, 2	2011,'12
Terence Newman, CB, 2 (Dallas)	2007, '08
Jake Long, T, 4 (Miami)	2008, '09, '10, '11
Matt Kalil, T, 1	2012
Kyle Rudolph, TE, 1	2012
Cordarrelle Patterson, KR, 1	2013
Everson Griffen, DE, 1	2015
Harrison Smith, S, 1	2015
Anthony Barr, LB, 1	2015
Teddy Bridgewater, QB, 1	2015

HOUSEWARMING PARTY

The Vikings opened U.S. Bank Stadium in style with a nationally-televised NBC Sunday Night Football game vs. border rival Green Bay (9/18). The 17-14 win gave the Vikings a 3-0 mark when opening their home fields, at Met Stadium in 1961 (the opening game of the franchise), the Metrodome in 1982 and now U.S. Bank Stadium. Packers WR Jordy Nelson scored the 1st TD in the new stadium on a 1-yard pass from Aaron Rodgers at 5:04 in the 1st quarter. Vikings TE Kyle Rudolph scored the 1st Vikings TD in the venue at 10:14 of the 2nd quarter on an 8-yard scoring throw from Sam Bradford.

VIKINGS OPENING GAMES AT THEIR STADIUMS

GAME	SCORE
Met Stadium, 9/17/61 vs. Chicago (32,236)	W 37-13
HHH Metrodome, 9/12/82 vs. Tampa Bay (58,44)	W 17-10
U.S. Bank Stadium, 9/18/16 vs. Green Bay (68,813)	W 17-14

SUPER MEN

The Vikings have **4 players and 3 coaches** who have been in the Super Bowl, including Head Coach Mike Zimmer, who helped Dallas claim Super Bowl XXX.

VIKINGS WITH SUPER BOWL EXPERIENCE

PARTICIPANT, TEAM	SUPER BOWL
Mike Zimmer, Dallas	XXX vs. Pittsburgh
Hank Fraley, Philadelphia (player)	XXXIX vs. New England
Adam Zimmer, New Orleans	XLIV vs. Indianapolis
Linval Joseph, NY Giants (player)	XLVI vs. New England
Justin Trattou, NY Giants (player)	XLVI vs. New England
Alex Boone, San Francisco (player)	XLVII vs. Baltimore
Ronnie Hillman, Denver (plaver)	50 vs. Carolina

TEAM RECORDS SINCE 1970 MERGER

The Vikings **403** wins since the **1970** AFL-NFL merger rank 6th in the NFL over that span and trail only behind Dallas and San Francisco in the NFC. The Vikings have won 17 Division titles since the 1970 season, the 4th-most among NFL teams, and have made 26 playoff appearances, the 3rd-most in the NFL and 2nd in the NFC behind only Dallas.

Wins by NFL teams since the 1970 AFL-NFL merger

Team	Wins
1) Pittsburgh	439
2) Denver	424
3) Dallas	423
4) Miami	421
5) New England	408
6) Minnesota	403
7) San Francisco	401

Playoff berths by NFL teams since the 1970 AFL-NFL merger

Team	Playoffs
1) Pittsburgh	28
2) Dallas	27
3) Minnesota	26
4) San Francisco	24

Division titles by NFL teams since the 1970 AFL-NFL merger

24
21
19
18
17
17

HOME FIELD ADVANTAGE

The Vikings are off to a 4-1 start at U.S. Bank Stadium and continue a team tradition of strong play at home. The Vikings began a 2-year stint at TCF Bank Stadium in 2014 hoping to continue the strong home record they have held throughout their history. The Vikings finished 11-6 (11-5 in 2014-15) in their 17 regular season games at TCF Bank Stadium. The Vikings have amassed the 3rd-most home wins by an NFL team since the 1970 AFL-NFL merger. The club moved from Metropolitan Stadium following the 1981 season, playing at Mall of America Field at HHH Metrodome starting in 1982. The Vikings played 260 regular season and playoff games indoors, notching a 168-92 record at the Dome. In 2010 the team endured the loss of the final 2 home games of the season following the collapse of the Dome roof due to heavy snows and blizzard conditions. The Vikings played "host" to the NY Giants at Detroit's Ford Field and played the regular season home finale at TCF Bank Stadium on the University of Minnesota campus when Chicago visited for a Monday Night Football matchup on 12/20/10. The game was 29 years to the day since the last outdoor Vikings game in Minnesota, the finale at Met Stadium on 12/20/81 against KC.

Home records of NFL teams since the 1970 AFL-NFL merger

Team	Wins
Pittsburgh	259-101-1
Denver	253-106-4
Minnesota	242-119-1
Miami	239-121-1
Dallas	236-126
New England	232-129
Green Bay	227-128-6
San Francisco	221-138-3

Vikings best home records- regular season

Tildings best monic rece	rias regular season	
Team	Record	
1989		
1998	8-0	9-1 w/playoffs
2009	8-0	9-0 w/playoffs
1969	7-0	9-0 w/playoffs
1970	7-0	. ,
1973	7-0	9-0 w/playoffs
	7-0	

VIKINGS 2015 TEAM NOTES



4 OUARTERS OR MORE

The Vikings are 3-1 in OT games under Mike Zimmer and have gone 5-1-1 in the past 6 OT games.

<u>Vikings Recent OT Games</u>	
Game	Score
11/6/16 vs. Detroit	16-22 L
11/8/15 vs. St. Louis	21-18 W
12/7/14 vs. NY Jets	30-24 W
10/26/14 at Tampa Bay	19-13 W
12/1/13 vs. Chicago	23-20 W
11/24/13 at Green Bay	
9/9/12 vs. Jacksonville	26-23 W

SPECIAL DELIVERY

The Vikings have notched **7 KO Return TDs, 5 PR TDs and 2 TDs on blocked punt returns** during the 6 seasons (2011-16) Mike Priefer has led the Vikings special teams units. The Vikings return and coverage units rank among the NFL leaders in recent seasons. Marcus Sherels extended his own team record with his 5th career PR TD vs. Houston (10/9/16), double the number of the next 2 Vikings punt returners.

2011-16 NFL Special Teams TDs Team Special 1) Minnesota 14- (5 PR, 7 2) Philadelphia 13- (5 PR, 4 3) Baltimore 11- (4 PR, 4 KR, 2	4 KR, 4 BPR)	
2013-16 NFL Punt Return Average		
Team	PR Avg	
1t) Minnesota		
1t) Kanas City	11.3	
2011-16 NFL Kickoff Return Average		
Team	KOR Avg.	
1) Baltimore	26.4	
2) Minnesota		
3) Los Angeles	25.5	
2011-16 NFL Kickoff Return Touchdowns		
	eturns/TDs	
1) Minnesota		
2t) Baltimore		
2t) Philadelphia		
2t) Kansas City	251/4	

VIKINGS BLOCK PARTY

The Vikings set a club record with 2 blocked punts for TDs vs. Carolina (11/30/14). Vikings WR **Adam Thielen** blocked the 1st punt of the day and returned it for the TD, becoming only the 4th Viking to do so in team history and the 1st since 1973. In the 2015 season opener at San Francisco (9/14), **Andrew Sendejo** blocked Phil Dawson's 1st FG attempt of the season and **Marcus Sherels** returned it 44 yards, the 2nd-longest in Vikings history.

Longest Blocked FG Return- Vikings Player, Game Antoine Winfield, at New Orleans, 10/6/08	Blocked FG Ret.	
Marcus Sherels, at San Francisco, 9/14/15	44	
Blocked Punts Returned for TDs in a Game- NFL		
Game	TDs	
NY Giants vs. Philadelphia, 10/24/43 Miami vs. Baltimore, 11/11/73	2	
Detroit vs. Green Bay, 9/21/75	∠ 2*	
Kansas City vs. Cleveland, 9/30/90	2	
Minnesota vs. Carolina, 11/30/14		
Longest Blocked Punt Return TDs - Vikings		
Player, Game	TD	
Everson Griffen, vs. Carolina, 11/30/14		
Adam Thielen, vs. Carolina, 11/30/14		
Nate Allen, vs. NY Giants, 10/17/76	28t	
Most Blocked Punts in a Game - Vikings		
Players, Game	Punt Blocks	
Adam Thielen, Jasper Brinkley; vs. Carolina, 7 Rick Bell, Randy Holloway; vs. Chicago, 12/11/83		

SCORING SPREE

Cordarrelle Patterson tied the 3rd-fastest score to open a game in Vikings history twice with 105 and 109-yard kickoff returns.

Fastest Scores in Vikings History		
Player, Game, Play	Elapsed Time	
Gerald Hodges, vs. NY Jets (12/7/14), 27t INT Retur	n0:12	
Percy Harvin, at Detroit (9/30/12), 105t KOR	0:12	
Cordarrelle Patterson, vs. Green Bay (10/27/13), 10	9t KOR 0:13	
Cordarrelle Patterson, at Chicgao (9/15/13), 105	5t KOR 0:13	
Napolean Harris, at Jacksonville (11/23/08), 27t FR.	0:13	
Travis Taylor, vs. New Orleans (9/25/05), 24t Pass	0:13	

THE REAL CORDARRELLE DEAL

Cordarrelle Patterson returned his 4th career KOR TD vs. Seattle (12/6/15), 1 shy of matching the team record and tied the team mark with 2 in a season.

Patterson led the NFL in KO return average at 2015 and in 2013.	
2016 NFL Kickoff Return Leaders Player, Team Avg Cordarrelle Patterson, Minnesota31.3 (16/500) Alex Erickson, Cincinnati	
2013-16 NFL Kickoff Return Touchdowns Player, Season TDs Cordarrelle Patterson, Minnesota 5 Jacoby Jones 2 Knile Davis 2 Josh Huff 2	
Cordarrelle Patterson, vs. Green Bay, 10/27/13 109t Cordarrelle Patterson, vs. Green Bay, 10/27/13 109t Cordarrelle Patterson, at Chicago, 9/15/13 105t Percy Harvin, at Detroit, 9/30/12 105t Cordarrelle Patterson, vs. Arizona, 11/20/16 104t Percy Harvin, at Atlanta, 11/27/11 104 Aundrae Allison, vs. Detroit, 12/2/07 104t Percy Harvin, at San Diego, 9/11/11 103t Cordarrelle Patterson, vs. Seattle, 12/6/15 101t Percy Harvin, vs. San Francisco, 9/27/09 101t Lance Rentzel, vs. Baltimore, 11/14/65 101t Eddie Payton, vs. Oakland, 9/14/81 99t Clinton Jones, vs. NY Giants, 11/5/67 96t Percy Harvin, vs. Dallas, 10/17/10 95t Cordarrelle Patterson, at Oakland, 11/15/15 93t Vikings Kickoff Return Average-Season Player, Season Avg	
Player, Season	
Career KO Return TDs- Vikings Player KOR TDs Cordarrelle Patterson 5 Percy Harvin 5	
Single-Season KO Return TDs- Vikings Player KOR TDs Cordarrelle Patterson, 2015 2 (93t, 101t) Cordarrelle Patterson, 2013 2 (105t, 109t) Percy Harvin, 2009 2 (101t, 88t) Career 50+ Yard KO Returns- Vikings	
Solution	
Single-Season 50+ Yard KO Returns- Vikings Player 50+ Returns Cordarrelle Patterson, 2013	
Longest Plays in NFL History Player, Game Cordarrelle Patterson, Minn vs. GB (10/23/07)109t KOR Antonio Cromartie, SD at Minn (11/4/07)109t missed FG return Jacoby Jones, Balt vs. Dall (10/14/12)	

Nathan Vasher, Chi vs. SF (11/13/05)108t missed FG return



TRADE BRINGS BRADFORD ABOARD

Sam Bradford was acquired on September 3 in a trade with Philadelphia that sent the Vikings 1st-round pick in 2017 and a 4th-round pick in 2018 to the Eagles. The former #1 overall pick in 2010, Bradford joins the Vikings with some key friendships already in place. He was college teammates with Adrian Peterson, played with fellow QB Shaun Hill in St. Louis (2014) and was tutored by Vikings coach Pat Shurmur in both St. Louis (2010) and Philadelphia (2015) when Shurmur was the offensive coordinator for both clubs. Bradford had a career-high 3,725 yards and career-best 65.0 completion % for the Eagles in 2015. In his 70 career starts, Bradford has had a 100-yard rusher in the backfield with him 10 times, he has notched a 6-3-1 record in those games. Bradford started his 1st game as a Viking in the home opener against Green Bay (9/18), opening U.S. Bank Stadium with a strong performancethrowing for 286 yards and 2 TDs in the win. Bradford won his 2nd start as a Viking at defending NFC champion Carolina (9/25), leading a 2ndhalf surge that keyed a 22-10 Vikings win. Bradford did not thow an interception and was not sacked vs. NY Giants (10/3) as the club won its 1st game on Monday Night Football since 2009.

2016 NFL Passing Completion % Leaders

Drew Brees, New Orleans	71.5
Sam Bradford, Minnesota	71.3
Matt Ryan, Atlanta	68.9

2016 NFL Fewest Interceptions

Team	INTs/Pass Att.
New England	1/371
Dallas	2/342
Minnesota	3/381

2015-16 NFL Completion % - Since Week 17 2015 (1/3/16 - present) **Player**

Sam Bradford	72.0
Drew Brees	71.9
Kirk Cousins	69.9

Bradford Career-High Passer Rating Games

Game

at Houston, 10/13/13 12/16, 117 yds, 3 TD, 0 INT, 134.6 vs. Houston, 10/9/16.....22/30, 271 yds, 2 TD, 0 INT, 123.1 at Washington, 10/4/15...... 15/28, 270 yds, 3 TD, 0 INT, 122.6 vs. Green Bay, 9/18/16......22/31, 286 yds, 2 TD, 0 INT, 121.2

Bradford Career-High Completion % Games

at Detroit, 11/24/16	. 83.7%; 31-of-37
at NY Giants, 1/3/16	78.9%; 30-of-38
vs. Detroit, 11/6/16	. 77.5%; 31-of-40
at Washington, 11/13/16	. 77.5%; 31-of-40

Vikings Top Completion % Seasons

QB, Season	Completion %
Sam Bradford, 2016	71.3 (248-348)
Daunte Culpepper, 2004	69.2 (379-548)
Brett Favre, 2009	68.4 (363-531)

Vikings QBs Games w/out an INT in a Season (min 20 attempts)

QB, Season	Games w/out INT
Brett Favre, 2009	10
Warren Moon, 1995	88
Teddy Bridgewater, 2015	8
Daunte Culpepper, 2004	88
Christian Ponder, 2012	8
Sam Bradford, 2016	7
Rich Gannon, 1992	7
Brad Johnson, 2005	7

TAKING CARE OF THE BALL

The Vikings have been helped by a +12 turnover ratio and the Vikings offense only turning the ball over 7 times, the 8th coming on a defensive play.

NFL Turnover Ratio

· cuiii	
Kansas City	+14 (24 takeaways, 10 turnovers)
Minnesota	+12 (20 takeaways, 8 turnovers)

BRADFORD'S CAREER PASSING

PASSING

YearGP/GS	Att.	Comp.	Pct.	Yards \	'ds/Att	TD	INT	LG	Sk/Yds F	ating
2010 (St. L) 16/16	590	354	60.0	3,512	6.0	18	15	49	34/244	76.5
2011 (St. L) 10/10	357	191	53.5	2,164	6.1	6	6	68	36/248	70.5
2012 (St. L) 16/16	551	328	59.5	3,702	6.7	21	13	80t	35/233	82.6
2013 (St. L) 7/7	262	159	60.7	1,687	6.4	14	4	73	15/97	90.9
2014 (St. L)ir	njured	reserve								
2015 (Phil)14/14	532	346	65.0	3,725	7.0	19	14	78t	28/200	86.4
2016 (MIN)10/10	348	248	71.3	2,415	6.9	12	3	46	26/189	98.3
Totals73/73	2,640	1,626	61.6	17,205	6.5	90	55	80t	174/1,211	83.2
Record as Starter (r 2013, 7-7 in 2015,	_		fs): 30-	42-1; 7-9	in 2010	0, 1-9	in 20	11, 7-	·8-1 in 2012,	3-4 in

BRADFORD'S TOUCHI	
	Pla
vs. Arizona, 9/12/10	1 pass to L. Robinso
at Oakland, 9/19/10	7 pass to M. Clayton, 17 pass to M. Clayton, 17 pass to M. Clayton
	3 pass to D. Fel
	15 pass to B. Gibson, 21 pass to K Dark
	38 pass to D. Alexando
	5 pass to D. Amendola, 2 pass to M. Hoonmanawan
vs. Carolina, 10/31/10	2 pass to D. Amendola, 23 pass to D. Fel
	5 pass to D. Amendo
	. 36 pass to M. Hoonmanawanui, 2 pass to B. Bajema, 26 pass to Bajem
vs. New Orleans, 12/12/10	1 ru
vs. San Francisco, 12/26/10	3 pass to L. Robinso
	19 pass to D. Alexand
vs. Baltimore, 9/25/11	
vs. Washington, 10/2/11	15 pass to S. Jackso
at Cleveland, 11/13/11	7 pass to B. Lloy
vs. Seattle, 11/20/11	30 pass to B. Lloy
vs. Arizona, 11/27/11	16 pass to B. Lloy
at Detroit, 9/9/12	
vs. Washington, 9/16/12	1 pass to D. Amendola, 34 pass to B. Gibson, 1 pass to M. Mulliga
vs. Arizona, 10/4/12	7 pass to L. Kendricks, 51 pass to C. Giver
at Miami, 10/14/12	1 ru
vs. Green Bay, 10/21/12	3 pass to A. Pett
vs. New England, 10/28/12	50 pass to C. Give
at San Francisco, 11/11/12	36 pass to B. Quick, 2 pass to A. Peti
vs. NY Jets, 11/18/12	1 pass to B. Gibson, 2 pass to B. Gibson, 2 pass to B. Gibson
at Arizona, 11/25/12	37 pass to L. Kendricks, 37 pass to C. Giver
at Buffalo, 12/9/12	
vs. Minnesota, 12/16/12	4 pass to B. Quick, 6 pass to D. Amendola, 6 pass to L. Kendrick
at Tampa Bay, 12/23/12	80 pass to L. Kendricks, 5 pass to A. Peti
at Seattle, 12/30/12	2 pass to A. Pett
vs. Arizona, 9/8/13	13 pass to J. Cook, 1 pass to J. Cook,
at Atlanta, 9/15/13	6 pass to T. Austin, 3 pass to A. Pettis, 10 pass to T. Aust
at Dallas, 9/22/13	4 pass to A. Pett
vs. San Francisco, 9/26/13	6 pass to L. Kendricl
vs. Jacksonville, 10/6/13	16 pass to L. Kendricks, 4 pass to A. Pettis, 31 pass to A. Pett
at Houston, 10/13/13	
at Carolina, 10/20/13	4 pass to Z. Stac
at Atlanta, 9/14/15	5 pass to D. Murra
vs. Dallas, 9/20/15	6 pass to J. Matthew
at NY Jets, 9/27/15	
at Washington, 10/4/15	62 pass to R. Cooper, 10 pass to B. Celek, 39 pass to M. Aust
vs. New Orleans, 10/11/15	41 pass to J. Huff, 13 pass to B. Cele
vs. NY Giants, 10/19/15	32 pass to R. Coop
at Dallas, 11/8/15	41 pass to J. Matthey
vs. Miami, 11/15/15	2 pass to J. Hu
at New England, 12/6/15	5 pass to Z. Ertz, 10 pass to J. Mathev
vs. Buffalo, 12/13/15	53 pass to N. Agholo
vs. Arizona, 12/20/15	22 pass to Z. Er
vs. Washington, 12/26/15	8 pass to J. Mathev
at NY Giants, 1/3/16	4 pass to J. Mathews, 3 pass to J. Mathev
rs. Green Bay, 9/18/16	8 pass to K. Rudolph, 25 pass to S. Digo
	7 pass to K. Rudolp
	36 pass to A. Thielen, 9 pass to C. Patterso
	14 pass to C. Patterso
	25 pass to S. Digo
	20 pass to K. Rudolph, 3 pass to A. Thiele
	16t pass to A. Thiele



DIGG THIS

Vikings rookie WR Stefon Diggs tied the Vikings record for fewest games to reach 100 receptions, achieving the feat in 20 games. Diggs set a Vikings record for most receptions in consecutive games with 26 (13 vs. Detroit, 13 at Washington). His 13 catches in back to back weeks marks the 1st time in NFL history a player has had 13+ catches consecutively.

the 1st time in NFL history a player has had 13+ ca	atches consecu
2016 NFL Receptions Player, Team	Catches/Gam
Antonio Brown, Pittsburgh Larry Fitzgerald, Arizona	
Mike Evans, Tampa Bay	
Stefon Diggs, Minnesota	
2016 NFL Receiving Yards in a Game Player, Game Julio Jones, Atlanta vs. Carolina (10/2)	Yards
Odell Beckham Jr., NY Giants vs. Baltimore (10/16)	
Marvin Jones, Detroit at Green Bay (9/25)	
Stefon Diggs, Minnesota vs. Green Bay (9/18)	182
Greg Olsen, Carolina vs. Tampa Bay (10/10)	181
2016 NFL Receptions in a Game Player, Game	Catches
Antonio Brown, Pittsburgh vs. Dallas (11/13/16)	
Stefon Diggs, Minnesota vs. Detroit (11/6/16)	
Stefon Diggs, Minnesota t Washington (11/13/16)	
Davante Adams, Green Bay vs. Chicago (10/20/16)	
Vikings All-Time Receptions in a Game	Catabaa
Player, Game Rickey Young, at New England, 12/16/79	Catches 15
Cris Carter, at Arizona, 10/2/94	
Stefon Diggs, Minnesota vs. Detroit (11/6/16)	
Stefon Diggs, Minnesota at Washington (11/13/16	
Vikings All-Time Receptions in 3 Consecutive Gam	
Player, Game	Catches
Cris Carter, 11/5-11/19/95	
Stefon Diggs, 11/6 -11/20/16	32
<u>Vikings Fewest Games to Reach 100 Receptions</u> Player, Game	Games
Jermaine Wiggins, 2004-05	20
Stefon Diggs, 2015-16	
Rickey Young, 1978-79	21
<u>Vikings All-Time Receptions Per Game - Season</u> Player, Season	Rec/Game
Cris Carter, 1995	7.6 (122/16)
Cris Carter, 1994	
Stefon Diggs, 2016	
Randy Moss, 2003	
Percy Harvin, 2012	6.9 (62/9)
<u>Diggs' Career 100-Yard Games</u> Game	Rec/Yds/TD
vs. Kansas City, 10/18/15, W 16-10	
at Detroit, 10/25/15, W 28-19at Tennessee, 9/11/16, W 25-16	
vs. Green Bay, 9/18/16, W 17-14	
at Washington, 11/13/16, L 20-26	
Vikings 100-Yard Games in Opening 2 Seasons	
Player, Seasons Randy Moss, 1998-99	100+ Games
John Gilliam, 1972-73	
Cris Carter, 1990-91	
Anthony Carter, 1985-86	6
Stefon Diggs, 2015-16	5
<u>Vikings Single-Game Receiving Yards</u> Player, Game	Yards
Sammy White, vs. Detroit, 11/7/76	210
Randy Moss, at Chicago, 11/14/99	204
Paul Flatley, at San Francisco, 10/24/65	
Sidney Rice, vs. Detroit, 11/15/09 Randy Moss, at Green Bay, 10/5/98	201
Anthony Carter, vs. Detroit, 11/6/88	
Antony Carter, at Dallas, 11/26/87	
Stefon Diggs, vs. Green Bay, 9/18/16	

HILL AT THE HELM

Shaun Hill enters his 15th NFL season in 2016, joining Vikings CB Terence Newman as the most veteran players on the roster. Hill originally entered the NFL as a rookie free agent in 2002 with the Vikings, serving as a backup QB from 2002-05. Hill signed with San Francisco as a free agent where he spent 2006-09, getting his first experience working with offensive coordinator Norv Turner and getting his first career starts, opening 16 games over 3 seasons for the Niners and posting a 10-6 record. Hill went on to start a career-high 10 games for Detroit in 2010 and played for the Lions from 2010-13. He spent 2014 with St. Louis where he started 8 games before returning to Minnesota for the 2015 season. Hill won his 1st start as a Viking in the 2016 opener at Tennessee. Hill's smart play is one of the key reasons the Vikings joined only Oakland and Dallas in Week 1 as teams without a sack or turnover.

HILL'S CAREER PASSING
PASSING

YearGP/GS	Att. (Comp.	Pct.	Yards	Yds/Att	TD	INT	LG	Sk/Yds	Rating
2005 (Min) 1/0	0	0	0.0	0	0.0	0	0	0	0/0	0.0
2007 (SF) 3/2	79	54	68.4	501	6.3	5	1	26	6/31	101.1
2008 (SF) 9/8	288	181	62.8	2,046	7.1	13	8	48t	23/148	87.5
2009 (SF)6/6	155	87	56.1	843	6.1	5	2	61	18/107	79.6
2010 (Det)11/10	416	257	61.8	2,686	6.5	16	12	75t	17/113	81.3
2011 (Det)2/0	3	2	66.7	33	11.0	0	0	28	0/0	103.5
2012 (Det) 1/0	13	10	76.9	172	13.2	2	0	46t	0/0	157.9
2013 (Det) 1/0	0	0	0.0	0	0.0	0	0	0	0/0	0.0
2014 (StL)9/8	229	145	63.3	1,657	7.2	8	7	63t	18/116	83.9
2015 (Min) 3/0	7	2	28.6	15	2.1	0	0	9	1/11	39.6
2016 (Min) 1/1	33	18	54.5	236	7.1	0	0	33	0/0	77.3
Totals47/35	1,223	756	61.8	8,289	6.8	49	30	75t	83/526	85.0

Record as Starter (regular/playoffs): 17-18; 2-0 in 2007, 5-3 in 2008, 3-3 in 2009, 3-7 in 2010, 3-5 in 2014, 1-0 in 2016

RUSHING

Year	. Att.	Yards	Avg.	LG	TD
2005 (Min)	2	-2	-1.0	-1	0
2007 (SF)	12	14	1.2	12	1
2008 (SF)	24	115	4.8	24	2
2009 (SF)	8	70	8.8	22	0
2010 (Det)	22	123	5.6	40	0
2011 (Det)	1	-1	-1.0	-1	0
2012 (Det)	1	-1	-1.0	-1	0
2013 (Det)	2	-2	-1.0	-1	0
2014 (St. L)	10	10	1.0	9	1
2015 (Min)	4	-5	-1.3	-1	0
2016 (Min)	2	8	4.0	9	0
Totals	88	329	3.7	40	4

HILL!	'S TOL	JCHD	OWNS

HILL'S TOUCHDOWNS	
GAME	PLAY
vs. Minnesota, 12/9/07	5 pass to A. Battle
	17 pass to V. Davis, 3 run
vs. Tampa Bay, 12/23/07	21 pass to D. Jackson, 5 pass to V. Davis, 23 pass to Gore
	2 pass to J. Hill
at Arizona, 11/10/08	31 pass to J. Morgan, 18 pass to V. Davis
vs. St. Louis, 11/16/08	2 pass to V. Davis, 2 pass to B. Johnson, 1 run
at Dallas, 11/23/08	18 pass to I. Bruce, 9 pass to D. Foster
at Buffalo, 11/30/08	12 pass to I. Bruce
vs. New York Jets, 12/7/08	4 pass to F. Gore, 3 pass to B. Johnson
at St. Louis, 12/21/08	3 pass to I. Bruce, 48 pass to J. Morgan
vs. Washington, 12/28/08	2 run, 9 pass to J. Hill
at Arizona, 9/13/09	3 pass to F. Gore
at Minnesota, 9/27/09	5 pass to V. Davis, 20 pass to V. Davis
vs. St. Louis, 10/4/09	13 pass to V. Davis, 24 pass to J. Morgan
vs. Philadelphia, 9/19/10	75 pass to J. Best, 19 pass to C. Johnson
at Minnesota, 9/26/10	5 pass to T. Scheffler
	23 pass to C. Johnson, 21 pass to C. Johnson
vs. St. Louis, 10/10/101 pass	s to C. Johnson, 3 pass to B. Pettigrew, 26 pass to N. Burleson
at Buffalo, 11/14/10	
at Dallas, 11/21/10	9 pass to N. Burleson, 14 pass to C. Johnson
vs. New England, 11/25/10	
at Miami, 12/26/10	20 pass to B. Pettigrew, 53 pass to J. Best
	7 pass to N. Burleson
at Tennessee, 9/23/12	3 pass to C. Johnson, 46 pass to T. Young
vs. Denver, 11/16/14	63 pass to K. Britt
at San Diego, 11/23/14	
vs. Oakland, 11/30/14	
vs. New York Giants, 12/21/14	23 pass to L. Kendricks, 47 pass to C. Givens
TOTAL	53 (49 passing, 4 rushing)



RUDOLPH THE RED ZONE REINDEER

Kyle Rudolph is averaging a TD every 8.5 catches for his career (230 rec/27 TDs). Rudolph became the 6th Vikings TE to break the 100-yard mark receiving in a game and his 106 yards vs. Green Bay rank 6th by a Vikings TE. The 2012 Pro Bowl MVP is set to break the Vikings career TD receptions by a TE mark of 28 by Steve Jordan. Rudolph scored the 1st Vikings TD in U.S. Bank Stadium during the home opener against Green Bay (9/18), catching an 8-yard TD pass from Sam Bradford.

NFL 2016 TD Receptions by TEs	
Player, Team	TDs
Delanie Walker, Tennessee	
Kyle Rudolph, Minnesota	
Antonio Gates, San Diego	
Cameron Brate, Tampa Bay	5
Hunter Henry, San Diego	5
2016 NFL Receptions for 1st Downs by TEs	
Player	Rec for 1st Down
Greg Olsen, Carolina, TE	38
Jimmy Graham, Seattle, TE	33
Travis Kelce, Kansas City, TE	31
Jordan Reed, Washington, TE	30
Zach Miller, Chicago, TE	28
Cameraon Brate, Tampa Bay, TE	
Jason Witten, Dallas, TE,	27
Kyle Rudolph, Minnesota, TE	26
Vikings Career TD Receptions by TEs	
Player, Career Games	TDs
Steve Jordan, 178	28
Kyle Rudolph, 75	
VIII 6: 1 6 TO 1: 1 TO	
Vikings Single-Season TD Receptions by TEs	<u>i</u> TDs
Player Visanthe Shiancoe, 2009	
Kyle Rudolph, 2012	
Vikings Single-Game Receptions by TEs	
Player,Game	Rec
Joe Senser, vs. Green Bay, 11/29/81	
Joe Senser, vs. NY Jets, 12/26/82	
Jim Kleinsasser, at St. Louis, 11/30/03	
Jermaine Wiggins, at Chicago, 10/16/05	
Kyle Rudolph, at Detroit, 11/24/16	
Kyle Rudolph, vs. Carolina, 10/13/13	
Andrew Glover, vs. New Orleans, 11/8/98	9
Vikings Single-Game Receiving Yards by TEs	<u>i</u>
Player, Game	Yards
Steve Jordan, at Washington, 11/2/86	179
Visanthe Shiancoe, vs. Atlanta, 12/21/08Gordon Smith, at San Francisco, 11/26/61	130130 123
Joe Senser, vs. NY Jets, 12/26/82	115
Steve Jordan, vs. Green Bay, 9/28/86	112
Kyle Rudolph, vs. Green Bay, 11/22/15	106
Vikings Covery Describing by TFs	
<u>Vikings Career Receptions by TEs</u> Player	Receptions
Steve Jordan	498
Kyle Rudolph	
Vikings Career Yards by TEs	
Player	Yards
Steve Jordan	6,307
Visanthe Shiancoe	2,424
Kyle Rudolph	2,249

A SPECIAL KIND OF THIELEN

WR **Adam Thielen**, a native of Detroit Lakes, MN and product of Minnesota State University (formerly Mankato State), has been making the most of his opportunities since he was signed as a rookie free agent following the rookie tryout camp and eventually landed a spot on the 2013 Vikings practice squad where he stayed all season. He earned his 1st career start in 2014 at New Olreans and led the team in catches in 2014 at Green Bay. For his performance against Carolina in 2014, Thielen was recognized as the **NFC Special Teams Player of the Week**. In the 2014 finale vs. Chicago, Thielen notched his 1st career receiving TD on a 44-yard strike from Teddy Bridgewater.

career receiving 1D on a 44-yard strike from	i Teddy Bridgewater.
Thielen's Touchdowns	
Game	Play
vs. Carolina, 11/30/1430	Ot blocked punt return
vs. Chicago, 12/28/1544t pa	•
vs. Houston, 10/9/1636t	pass from S. Bradford
at Washington, 11/13/1631	•
vs. Arizona, 11/20/1616t	
	•
Vikings Blocked Punt and Return TD on S Player, Game	<u>Play</u> Play
Adam Thielen, vs. Carolina, 11/30/14	•
Wally Hilgenberg, vs. Detroit, 11/11/73	
Mike Reilly, vs. Chicago, 10/12/69	
Jim Hargrove, vs. Pittsburgh, 11/26/67	
Vikings Longest Fake Punts (* punter, otl	
Player, Game	Play
Andrew Sendejo, at Chicago, 11/16/14	
*Bobby Walden, vs. San Francisco, 10/30/66	
Adam Thielen, at Green Bay, 1/3/16	41 run
Rushing Yards in a Game by Vikings WRs	
Player, Game	Yards
Cordarrelle Patterson, at St. Louis, 9/7/14	102
Adam Thielen, at Green Bay, 1/3/16	67
Percy Harvin, at Kansas City, 10/2/11	67
R U D-2?	
Vikings players who attended Division II	institutions
Player, School	CAREER GP/GS
Adam Thielen, WR, Minnesota State, Mar	
Joe Berger, C, Michigan Tech	
Brandon Fusco, G, Slippery Rock	
Charles Johnson, WR, Grand Valley State	
Edmond Robinson, LB, Newberry	
Editional hobilison, ED, Newberry	1 / / Z

PATTERSON PILES UP YARDS

Cordarrelle Patterson had one of the best rookie seasons in Vikings history and started his 2014 campaign with a bang, rushing for 102 yards in the opener at St. Louis, setting a Vikings record for yards in a game and for longest rush by a WR with his 67-vard TD jaunt.

rush by a WR with his 67-yard TD jaunt.
Rushing Yards In a Game by NFL WRs - Since 1970 Merger Player, Game Yards Cordarrelle Patterson, Minnesota at St. Louis, 9/7/14 102 Brad Smith, NY Jets vs. Cincinnati, 1/3/10
Longest Rushes by Vikings WRs Player, Game Yards Cordarrelle Patterson, at St. Louis, 9/7/1467t Bob Grim, at NY Giants, 10/31/7154 Cordarrelle Patterson, vs. Detroit, 12/29/1350t
Rushing Yards In a Game by Vikings WRs Player, Game Yards Cordarrelle Patterson, at St. Louis, 9/7/14 102 Percy Harvin, at Kansas City, 10/2/11 67 Adam Thielen, at Green Bay, 1/3/16 67
Rushing Yards In a Career by Vikings WRs

... 683

Percy Harvin



REACHING 100

Adrian Peterson holds the Vikings career record with **49 regular season** games (**50 with playoffs**) of 100+ yards rushing:

Peterson's Regular Season 100-Yard Rushing Performances (Yds/Att/TD)

Peterson's Regular Season	100-Yard Rushing
vs. Atlanta, 9/9/07	103/19/0
at Kansas City, 9/23/07	102/25/1
vs. Green Bay, 9/30/07	112/12/0
at Chicago, 10/14/07vs. San Diego, 11/4/07*	224/20/3
vs. San Diego, 11/4/07*	296/30/3
vs. Detroit, 12/2/07	116/15/2
at Green Bay, 9/8/08	103/19/1
vs. Indianapolis, 9/14/08	160/29/0
vs. Detroit, 10/12/08	111/25/0
at Chicago, 10/19/08	
vs. Houston, 11/2/08	
vs. Green Bay, 11/9/08	192/30/1
vs. Chicago, 11/30/08	131/28/1
at Detroit, 12/7/08	105/22/0
at Arizona, 12/14/08	
vs. N.Y. Giants, 12/28/08	103/21/1
at Cleveland, 9/13/09	180/25/3
vs. Baltimore, 10/18/09	143/22/0
vs. Detroit, 11/15/09	133/18/2
at New Orleans, 1/24/10#	
vs. Miami, 9/19/10	
vs. Detroit, 9/26/10	160/23/2
at Green Bay, 10/24/10	131/28/1
vs. Buffalo, 12/5/10	107/16/3
at Philadelphia, 12/28/10	118/22/1
vs. Tampa Bay, 9/18/11	120/25/2
vs. Arizona, 10/9/11	122/29/3
vs. Green Bay, 10/23/11	175/24/1
at Detroit, 9/30/12	102/21/0
vs. Arizona, 10/21/12	153/23/1
vs. Tampa Bay, 10/25/12	123/15/1
at Seattle, 11/4/12	182/17/2
vs. Detroit, 11/11/12	171/27/1
at Chicago, 11/25/12	108/18/0
at Green Bay, 12/2/12	210/21/1
vs. Chicago, 12/9/12	154/31/2
at St. Louis, 12/16/12	212/24/1
vs. Green Bay, 12/30/12	199/34/1
at Chicago, 9/15/13vs. Pittsburgh, 9/29/13^	100/26/0
vs. Pittsburgh, 9/29/13^	140/23/2
at Dallas, 10/3/13	140/25/1
at Green Bay, 11/24/13	146/32/1
vs. Chicago, 12/1/13	211/35/0
vs. Detroit, 9/20/15	134/29/0
vs. San Diego, 9/27/15	126/20/2
at Chicago, 11/1/15	103/20/0
vs. St. Louis, 11/8/15	125/29/1
at Oakland, 11/15/15	
at Atlanta, 11/29/15	158/29/2
vs. NY Giants, 12/27/15	104/22/1
* NFL Record, # Playoffs, ^ In	ternational Series

SINGLE-GAME RUSHING HIGHS

Peterson owns 10 of the top 11 Vikings single-game rushing totals.

10) 182.......Adrian Peterson, at Seattle, 11/4/12
11) 180......Adrian Peterson, at Cleveland, 9/13/09

*NFL Record

PETERSON'S CAREER TDS

Game, Date * Playoffs at International Series Game at London Play
vs. Atlanta, 9/9/07 60 pass from T. Jackson
at Kansas City, 9/23/0711 run
at Chicago, 10/14/07 (3)67 run, 73 run, 35 run
at Dallas, 10/21/0720 run
vs. San Diego, 11/4/07 (3)
vs. Detroit, 12/2/07 (2)
vs. Chicago, 12/17/07 (2)1 run, 8 run
at Green Bay, 9/8/08
at Tennessee, 9/28/08 (2)
at Chicago, 10/19/08 (2)
vs. Houston, 11/2/08
vs. Green Bay, 11/9/08
at Jacksonville, 11/23/08
vs. Chicago, 11/30/08
vs. N.Y. Giants, 12/30/0867 run
vs. Philadelphia, 1/4/09 * (2)
at Cleveland, 9/13/09 (3)1 run, 1 run, 1 run, 64 run
at Detroit, 9/20/0927 run
vs. Green Bay, 10/5/091 run
at St. Louis, 10/11/09 (2)5 run, 7 run
at Pittsburgh, 10/25/092 run
at Green Bay, 11/1/091 run
vs. Detroit, 11/15/09 (2)22 run, 1 run
vs. Chicago, 11/29/095 run
vs. Cincinnati, 12/13/09 (2)1 run, 3 run
at Carolina, 12/20/094 run
at Chicago, 12/28/09 (2)1 run, 1 run
vs. N.Y. Giants, 1/3/10 1 run
at New Orleans, 1/24/10 * (3) 19 run, 1 run, 2 run
vs. Miami, 9/19/10
vs. Detroit, 9/26/10 (2)6 run, 80 run
vs. Dallas, 10/17/10
at Green Bay, 10/24/10
at New England, 10/31/10
vs. Arizona, 11/7/10 (2)
at Washington, 11/28/10
vs. Buffalo, 12/5/10 (3)2 run, 3 run, 43 run
at Philadelphia, 12/28/10
vs. Tampa Bay, 9/18/11 (2)1 run, 9 run
vs. Detroit, 9/25/11
vs. Arizona, 10/9/11 (3)
at Chicago, 10/16/114 run
vs. Green Bay, 10/23/11
at Carolina, 10/30/11 (2) 19 pass from Ponder, 9 run
at Green Bay, 11/14/113 run
vs. Oakland, 11/20/1112 run
at Washington, 12/24/111 run
vs. Jacksonville, 9/9/12 (2)3 run, 2 run
vs. Arizona, 10/21/1213 run
vs. Tampa Bay, 10/25/1264 run
at Seattle, 11/4/12 (2)1 run, 4 run
vs. Detroit, 11/11/1261 run
at Green Bay, 12/2/1282 run
vs. Chicago, 12/9/12 (2)1 run, 1 run
at St. Louis, 12/16/1282 run
vs. Green Bay, 12/30/12 (2)7 run, 2 pass from Ponder
at Detroit, 9/8/13 (3)78 run, 4 run, 4 pass from Ponder
vs. Cleveland, 9/22/132 run
vs. Pittsburgh, 9/29/13 (2) at
vs. Green Bay, 10/27/13
at Dallas, 11/3/1311 run
vs. Washington, 11/7/13 (2)
at Green Bay, 11/24/13
vs. San Diego, 9/27/15 (2)
at Denver, 10/4/15
vs. St. Louis, 11/8/15
at Oakland, 11/15/1580 run
vs. Green Bay, 11/22/156 run
at Atlanta, 11/29/151 run, 35 run
at Arizona, 12/10/15
vs. NY Giants, 12/27/152 run
at Green Bay, 1/3/163 run
Totals 107 (102 regular season; 97 rushing, 5 receiving)



RUSHING TO THE TOP

Since entering the league in 2007, Peterson has rushed for 11,725 yards and 97 TDs. Peterson is the 3rd-fastest in NFL history to break the 11,000-yard mark.

NFL Rushing Yards - current playe	ers			
Player	Rushin	g Yards		
1) Frank Gore, SF/IND		.12,710		
2) Adrian Peterson, MIN		11,725		
NFL Rushing Touchdowns - current players				
Player	Touchdown	s		
1) Adrian Peterson, MIN	97	7		
2) Frank Gore, SF/IND	74	4		
Career Rushing Leaders - Vikings				
Player	Att.	Yds.	Avg.	TD
1) Adrian Peterson, 2007-present	2,412	11,725	4.9	97
2) Robert Smith, 1993-00	1,411	6,818	4.8	32

Caraar	Dosontions	by Vikings RBs
Career	Receptions	DV VIKINUS KDS

Player	Rec.
1) Ted Brown	339
2) Chuck Foreman	336
3) Rickey Young	292
4) Bill Brown	284
5) Darrin Nelson	251
6) Adrian Peterson	240

GLASS HALF FULL

Peterson has rushed for 100 yards or more in a half 18 times in his career, 10 times in the 1st half, 8 in the 2nd half- most recently 110 yards in the 2nd half at Atlanta (11/29/15).

100 Yards Rushing In A Half - Vikings	
Player Ga	imes
1) Adrian Peterson, 2007-present 1 2) Robert Smith, 1993-00	
Vikings Rushing Yards in a Half	
Player	
Adrian Peterson vs. San Diego (11/4/07) 253 (2nd half)
Adrian Peterson at Cleveland (9/13/09).	155 (2nd half)
Adrian Peterson at Oakland (11/15/15).	154 (2nd half)
Chuck Foreman at Philadelphia (10/24/76))145 (2nd half)
Adrian Peterson at Seattle (11/4/12)	144 (1st half)
Adrian Peterson vs. Chicago (12/1/13)	
Adrian Peterson at Green Bay (12/2/12)	
Adrian Peterson vs. Chicago (12/9/12)	125 (1st half)
Robert Smith at St. Louis (9/13/98)	121 (1st half)
Adrian Peterson at St. Louis (12/16/12)	119 (1st half)

Adrian Peterson at Chicago (10/14/07)............... 119 (2nd half) Adrian Peterson vs. Indianapolis (9/14/08)........118 (1st half)

ABOVE THE AVERAGE

Adrian Peterson has moved among the NFL's all-time greats in rushing average in his career.

NFL Single-Season Rushing Average Leaders - minimum 200 attempts		
Player	Avg.	
Jim Brown, 1963 (291 att / 1,863 yds)	6.4	
Jamaal Charles, 2010 (230 att / 1,467 yds)	6.4	
Barry Sanders, 1997 (334 att / 2,053 yds)	6.1	
Adrian Peterson, 2012 (348 att / 2,097 yds)	6.0	
O.J. Simpson, 1973 (332 att / 2,003 yds)	6.0	

RUSHING RACE

Adrian Peterson led the NFL in rushing in 2015 with 1,485 yards. Peterson is the only Vikings RB to lead the NFL in rushing, achieving the feat 3 times in his career, also in 2008 (1,760 yards) and in 2012 (2,097 yards) when he was named NFL MVP.

Adrian Peterson in the N	
Season	Yards/Rank
2007	1,342/#2
2008	1,760/#1
2009	1,383/#5
2010	1,298/#6
2011	970/#18
2012	2,097/#1
2013	1,266/#5
2015	1,485/#1

200 HUNDY RUNNING

Peterson broke the 200-yard plateau for the 6th time in his career at Oakland to tie an NFL record held by O.J. Simpson. Peterson broke the 10,000-yard barrier with a 200-yard rushing game (211 vs. Chicago on 12/1/13) and also broke the 11,000-yard plateau with a 200-yard effort at Oakland (11/15/15).

Career Games with 200+ Rushing Yards		
Player, Years	200+ Games	
1t) Adrian Peterson	6	
1t) O.J. Simpson	6	
3t) Tiki Barber		
3t) LaDainian Tomlinson		

NFL Career Rushing TDs	
Player	TDs
1) Emmitt Smith	164
2) LaDainian Tomlinson	145
3) Marcus Allen	123
4) Walter Payton	110
5) Jim Brown	
6) John Riggins	104
7t) Marshall Faulk	100
7t) Shaun Alexander	100
9) Barry Sanders	99
10) Adrian Peterson	97
11t) Franco Harris	
11t) Jerome Bettis	
,	

NFL Career TDs (*active)	TD - (D /D /D - 4)
Player	TDs (Rush/Rec/Ret)
1) Jerry Rice	208 (10/19//1)
2) Emmitt Smith	
3) LaDainian Tomlinson	
4) Randy Moss	
5) Terrell Owens	
6) Marcus Allen	
7) Marshall Faulk	136 (100/36/0)
8) Cris Carter	131 (0/130/1)
9) Marvin Harrison	128 (0/128/0
10) Jim Brown	126 (106/20/0)
11) Walter Payton	
12) John Riggins	
13) Lenny Moore	
14) Shaun Alexander	
15) Tony Gonzalez	
16t) Barry Sanders	
16t) Antonio Gates*	
18t) Tim Brown	
18t) Don Hutson	
20) Larry Fitzgerald*	
21) Adrian Peterson*	
22) Steve Largent	
23t) Franco Harris	
23t) Curtis Martin	
25) Eric Dickerson	



ADRIAN PETERSON'S LONG RUNS

Peterson owns 4 of the 8 longest runs in Vikings history and is the only Viking with a pair of 80-yard runs in a single season.

NFL Career Runs of 70+ Yards	
Player	70+ Runs
1t) Adrian Peterson	8
1t) Fred Taylor	7
1t) Chris Johnson	7

Vikings Caroor EO L Vard Blave	
Vikings Career 50+ Yard Plays	
Player	50+ Plays
1) Adrian Peterson 27 (2:	3 runs, 2 catches, 2 KOR)
2) Randy Moss	26 (25 catches, 1 PR)

_, (== ====	, ,
Longest Runs in Vikings History	
Player, Game	Run
1) Chester Taylor, at Seattle, 10/22/06	95t
2) Michael Bennett, at Tampa Bay, 11/3/02	85t
3) Chester Taylor, at San Francisco, 12/9/07	84t
4t) Adrian Peterson, at Green Bay, 12/2/12	82t
4t) Adrian Peterson, at St. Louis, 12/16/12	82t
6t) Adrian Peterson, at Oakland, 11/15/15	80t
6t) Adrian Peterson, vs. Detroit, 9/26/10	80t
6t) Clinton Jones, vs. Chicago, 11/2/69	80t

The following is a look at **Peterson's** longest career runs:

<u>Yards</u>	<u>Game</u>	W/L
1t) 82t	at St. Louis, 12/16/12	W
1t) 82t	at Green Bay, 12/2/12	L
3t) 80t	at Oakland, 11/15/15	W
3t) 80t	vs. Detroit, 9/26/10	W
5) 78t	at Detroit, 9/8/13	L
6) 75	at Detroit, 10/25/15	W
7) 74	at Seattle, 11/4/12	L
8) 73t	at Chicago, 10/14/07	W
9t) 67t	vs. N.Y. Giants, 12/28/08	W
	at Chicago, 10/14/07	
11t) 64t	vs. Tampa Bay, 10/25/12	L
	vs. San Diego, 11/4/07	
11t) 64t	at Cleveland, 9/13/09	W
	Series game in London	

CENTURY MARK

Peterson holds the Vikings mark for career 100-yard rushing performances with **49 in 122 career games** and has added 1 in playoff action. In 2012, Peterson had a streak of 8 consecutive 100-yard rushing games, a team record. Peterson led the NFL with 10 games over 100 yards during the 2012 season.

4) Adrian Peterson, 2015	7
5t) Adrian Peterson, 2007	6
5t) Robert Smith 1997	6

TOPS IN TDS

Through 122 career games, Peterson has 97 rushing TDs, the most in team history. He has **102 total TDs**, the 2nd-most in Vikings history.

Most	Career	Rushing	TDs -	Vikings

Player	TDs
1) Adrian Peterson, 2007-present	97
2t) Chuck Foreman, 1973-79	52
2t) Bill Brown, 1962-74	52
Most Career Overall TDs - Vikings	
Most Career Overall TDs - Vikings Player, Years	TDs

CLIMBING INTO IMMORTALITY

Adrian Peterson has climbed amongst the all-time leaders in NFL career rushing rushing leaders. His **11,725 career yards is currently 16th in NFL history**. Peterson is 2nd among active rushers behind Indianapolis' Frank Gore.

NFL Career Rushing Yards - * active

Player, Games	Yards
1) Emmitt Smith, 226	18,355
2) Walter Payton, 190	16,726
3) Barry Sanders, 153	15,269
4) Curtis Martin, 168	14,101
5) LaDainian Tomlinson, 170	13,684
6) Jerome Bettis, 192	13,662
7) Eric Dickerson, 146	13,259
8) Tony Dorsett, 173	12,739
9) Frank Gore*, 174	12,710
10) Jim Brown, 118	12,312
11) Marshall Faulk, 176	12,279
12) Edgerrin James, 148	12,246
13) Marcus Allen, 222	12,243
14) Franco Harris, 173	12,120
15) Thurman Thomas, 182	12,074
16) Adrian Peterson*, 122	11,725
17) Fred Taylor, 153	11,695
18) Steven Jackson, 161	11,438
19) John Riggins, 175	11,352
20) Corey Dillon, 150	11,241
21) O.J. Simpson, 135	11,236

PETERSON'S RECORD BOOK RE-DO

NFL 150+ Yard Games in a Season

Player 150+ Yd Game	s
1t) Adrian Peterson, 2012	7
1t) Earl Campbell, 1980	7

NFL 150+ Yard Games in a Career

Player	150+ Yd Games
1) Barry Sanders	
2) Jim Brown	
3) Walter Payton	
4t) Adrian Peterson	18
4t) Eric Dickerson	
4t) Fmmitt Smith	

Top Rushing Games in NFL History

10p Rushing Games III W E History	
PlayerYar	ds
1) Ádrian Peterson, Minnesota vs. San Diego (11/4/07)29	
2) Jamal Lewis, Baltimore vs. Cleveland (9/14/03)2	95
3) Jerome Harrison, Cleveland vs. Kansas City (12/20/09)2	86

Top Rushing Seasons in NFL History

Player	Yards
1) Eric Dickerson, LA Rams, 1984	
2) Adrian Peterson, Minnesota, 2012	2,097
3) Jamal Lewis, Baltimore, 2003	2,066
4) Barry Sanders, Detroit, 1997	2,053
5) Terrell Davis, Denver, 1998	2,008
6) Chris Johnson, Tennessee, 2009	2,006
7) O.J. Simpson, Buffalo, 1973	2,003

Most Seasons with 10+ Rushing TDs - NFL

Player	Seasons w/ 10+ Rushing TDs
1) LaDainian Tomlinson, 2001-09.	9
2t) Adrian Peterson, 2007-13, '1	58
2t) Emmitt Smith, 1990-92, '94-96	'98-998

Single Season Rushing Leaders - Vikings

i layer	iaius
1) Adrian Peterson, 2012	.2,097
2) Adrian Peterson, 2008	.1,760
3) Robert Smith, 2000	1,521
4) Adrian Peterson, 2015	.1,485
5) Adrian Peterson, 2009	.1,383
6) Adrian Peterson, 2007	.1,341
7) Adrian Peterson, 2010	.1,298

DEFENSE NOTES



TURNING OVER A NEWMAN LEAF \

Veteran DB **Terence Newman** is in his 15th NFL season in 2016 and celebrated his 38th birthday on September 4 heading into the regular season opener. Newman has the 2nd-most career INTs by an active NFL player. Newman's 200 games played ranks among the active leaders in the NFL.

Interception Leaders Among Active Play Player, Team	ers
Player, Team	INTs
Player, Team DeAngelo Hall, Washington (IR)	43
Terence Newman, Minnesota	41

Antonio Gates.....198

Terence Newman, Minnesota41		
Career Games by Active NFL Position Players (excluding specialists)		
Player Tom Brady	Games	
Tom Brady	231	
Julius Peppers	228	
Drew Brees	22/	
Jason Witten	217	
Steve Smith		
Dwight Freeney	204	
Terence Newman	200	

MR. SMITH GOES TO THE ENDZONE

Vikings S Harrison Smith set the Vikings record with his 4th career INT return TD vs. NY Giants (12/27/15) on the night the club clinched a playoff spot. The INT marked the 2nd time during 2015 that Smith snared an INT off a Manning, having picked Peyton Manning at Denver (10/2/15). The INT marked Smith's 12th of his career.

Vikings Career INT-return TDs Player Harrison Smith	TDs/INTs
Darren Sharper	
Jimmy Hitchcock	
Dewayne Washington	3/10
Audray McMillian	3/19
Joey Browner	3/37
Bobby Bryant	3/51
Ed Sharockman	3/40
Rip Hawkins	3/12

Smith's INT-Return TDs	
Game Play	,
vs. Arizona, 10/21/12 31 INT Return off John Skeltor	١
vs. Chicago, 12/9/1256 INT Return off Jay Cutle	ſ
at St. Louis, 9/7/1481t INT Return off Austin Davis	S
vs. NY Giants, 12/27/1535 INT return off Eli Manning	J

Vikings Career Sacks by a DB	
Player, Seasons	Sacks
Joey Browner, 1983-91	9.5
Harrison Smith, 2012-16	
Robert Griffith, 1994-01	7.5
Karl Kassulke, 1963-72	7.5
Antoine Winfield, 2004-12	6.5
<u>Vikings Career INT Returns of 50+ Yards</u>	

vikings Career IIV I Returns o	or out tards
Player	50+ Returns
Harrison Smith, 2012-14	3 (56t, 81t, 52)
Charlie West, 1968-73	3 (89, 54, 50)

B-ROB BRINGS IT

Brian Robison is tied for the team lead with 4.0 sacks and has helped the Vikings defensive line notch 23 sacks as a unit. His 153 career games played is 5th among Vikings DEs, Chris Doleman is 4th with 154.

Minnesota Vikings Career Sacks	
Team	Sacks
Carl Eller	
Jim Marshall	127.0
John Randle	114.0
Alan Page	108.5
Chris Doleman	96.5
Jared Allen	
Doug Martin	60.5
Kevin Williams	60.0
Henry Thomas	56.0
Brian Robison	53.5
Keith Millard	

SHUTTING IT DOWN

The Vikings under Mike Zimmer have put pressure on opposing QBs and rank among the NFL leaders over the 2014-16 seasons with 112 sacks. The Vikings tallied 8 sacks at Carolina (9/25) in a win over the defending NFC champs. Through 11 games, the Vikings are tied for #6 in the NFL with 28 sacks and tied for #3 in the NFC.

2014-16 NFL Sacks	
Team	Sacks
Denver	121
Carolina	114
Kansas City	111
Philadelphia	111
Minnesota	
New England	110

2016 NFL Sacks	
Team	Sacks
Denver	34
Buffalo	33
Carolina	32
Seattle	31
Tennessee	30
Minnesota	28
Washington	28
Arizona	

GRIFFEN GRINDING

Vikings DE Everson Griffen set a new career-high in 2014 with 12.0 sacks. Since the start of the 2014 season when Griffen took over as the starter at RDE for the Vikings he has 28.5 sacks. Griffen matched his career-high with 3.0 sacks at Carolina (10/3) in a win over the defending NFC champions.

	5
2014-16 NFL Sacks	
Player, Team	Sacks
J.J. Watt, Houston, DE	39.5
Von Miller, Denver, LB	37.5
Justin Houston, Kansas City, LB	
Ryan Kerrigan, Washington, LB	
Everson Griffen, Minnesota, DE	
2016 NFC Sacks	
Player, Team	Sacks
Cliff Avril, Seattle, DE	
Vic Beasley, Atlanta, LB	9.5
Ryan Kerrigan, Washington, LB	9.0
Chandler Jones, Arizona, LB	8.0
Frank Clark, Seattle, DE	7.5
Danielle Hunter, Minnesota, DE	7.5
Kerry Hyder, Detroit, DE	
Markus Golden, Arizona, LB	7.0
Jason Pierre-Paul, NY Giants, DE	7.0
Tront Murphy Washington DE	7.0

FIGUR CIGIR, Seattle, DE	/
Danielle Hunter, Minnesota, DE	7.5
Kerry Hyder, Detroit, DE	7.0
Markus Golden, Arizona, LB	7.0
Jason Pierre-Paul, NY Giants, DE	7.0
Trent Murphy, Washington, DE	
Nick Perry, Green Bay, LB	
Willie Young, Chicago, LB	
Mario Addison, Carolina, DE	
Everson Griffen, Minnesota, DE	6.0
2 others tied with	

PRESSURE LEADS TO PICKS

The Vikings rank 3rd in the NFL and lead the NFC with 12 INTs and have 3 players with 2+ INTs each.

2016 NFL Interceptions	
Team	INTs
San Diego	14
Kansas City	13
Minnesota	12



DO NOT PASS, DO NOT GO

The Vikings are among the tops in the NFL in opponent completion % and lead the league in opponenent passer rating.

2016 NFL Opponent Passer Ratin	g
--------------------------------	---

Team	Rating
Denver	72.0
Minnesota	74.3
Arizona	76.5

2016 NFL Opponent Completion %

Team	%
Denver	56.4
Philadelphia	57.6
Minnesota	57.9

MILLENIUM MAN

Vikings LB **Chad Greenway** snared his 11th career INT in 2016 and crossed the 1,300 tackle plateau. **Greenway is 4th in career tackles for the Vikings with 1,317 stops in 151 career games**.

<u>Vikings Career Defensive Tackles (not including special teams)</u>

Player, Games	Tackles
Scott Studwell, LB, 202	1,928
Matt Blair, LB, 160	1,404
Jeff Siemon, LB, 156	1,375
Chad Greenway, LB, 151	1,317
Alan Page, DT, 160	1,118

Career Interceptions by Vikings LBs

Player Matt Blair	INTs
Matt Blair	16
Roy Winston	12
Rip Hawkins	12
Lonnie Warwick	12
Chad Greenway	11
Jeff Siemon	11
Scott Studwell	

<u>Career Interception Return Yards by Vikings LBs</u> Player INT Return Yds

riayei	iivi netuiii ius
Rip Hawkins	232
Chad Greenway	220

Longest INT Returns in Vikings History

Player, Game	Return
Reggie Rutland, vs. LA Rams, 12/15/91	97t
Walker Lee Ashley, vs. Chicago, 12/19/88	94t
Dwight Smith, at NY Giants, 11/25/07	93t
Darren Sharper, at NY Giants, 11/13/05	92t
Chad Greenway, vs. San Diego, 9/27/15	91t
Issias Halt vs Dotroit 10/0/00	00+

<u>Vikings Career Starts by Linebackers</u>

Starts
160
160
149
143
130

TAKE IT AWAY, SENDEJO

Vikings S Andrew Sendejo and CB Xavier Rhodes are tied for 8th in the NFL with 4 takeaways, snaring his 2nd INT of the season at Philadelphia (10/23). Sendejo and CB Xavier Rhodes lead the Vikings with 4 takeaways each on the season and have helped propel the Vikings to a \pm 12 turnover ratio.

2016 NFL Takeaways

Player, Team	Takeaways (INT/FR)
Marcus Peters, Kansas City	8 (5/3)
Kiko Alonso, Miami	6 (4/2)
Casey Hayward, San Diego	6 (6/0)
Thomas Davis, Carolina	5 (3/2)
Reggie Nelson, Oakland	5 (3/2)
Richard Sherman, Seattle	5 (4/1)
Landon Collins, NY Giants	5 (5/0)
Andrew Sendejo, Minnesot	a 4 (2/2)
Xavier Rhodes, Minnesota.	4 (4/0)
2 others tied with	4

OPPORTUNISTIC DEFENSE

The Vikings are #2 in the NFL in offensive points allowed with an average of 16.7 per game through 11 games on the season and are #3 in the NFL with 20 takeaways, including 12 INTs. The Vikings ended 2015 with 13 INTs.

2016 NFL Takeaways

Team	Takeaways (INT/FR)
Kansas City	24 (13/11)
San Diego	23 (14/9)
Minnesota	
Denver	20 (10/10)
Tampa Bay	20 (9/11)

2016 NFL Offensive Points Allowed

Offensive Pts Allowed
179
184
187

HUNTER HUNTING QUARTERBACKS

DE Danielle Hunter joined rare company in the win at Carolina (9/25). He is only the 2nd Vikings player to notch a safety and have a fumble recovery for a TD in the same season, joining Jared Allen in 2009.

Vikings With FR TD and Safety in Same Season

Player, SeasonPlays
Jared Allen, 2009 sack in EZ vs. Green Bay (10/5); 52t FR at St. Louis (10/11)
Danielle Hunter, 2016, 24t FR at Tennessee (9/11); sack in F7 at Carolina (9/25)

2016 Vikings Defensive Scores

Player, Game	Play
Eric Kendricks, at Tennessee (9/11)	77t INT return
Danielle Hunter, at Tennessee (9/11)	24t FR
Danielle Hunter, at Carolina (9/25)	Safety (sack in EZ)

AYE, AYE CAPTAIN

Vikings free agent CB **Captain Munnerlyn** was signed to give the Vikings some veteran experience in the defensive backfield and because of his nose for the ball. Munnerlyn's small stature doesn't diminish his ability to make big plays on the field. **He has returned 5 of his 11 career INTs for TDs.**

Career Games Played/Started Among Vikings DBs

Player	Games/Starts
Terrance Newman	200/197
Captain Munnerlyn	118/75
Harrison Smith	63/62

NFL INT Return TDs from 2010-16

Player	TDs
Agib Talib	9
Captain Munnerlyn	5
Janoris Jenkins	5
William Gay	5
Charles Tillman	
Malcolm Jenkins	5

KENDRICKS COMES UP BIG

The Vikings defense took charge in the season opener with a pair of TDs, a rare feat accomlished with an Eric Kendricks INT return TD and a Danielle Hunter FRTD. Kendricks is the 1st Vikings rookie to lead the team in tackles since the 1st season in team history in 1961 when LB Rip Hawkins led the club.

Vikings Scoring Defensive TDs on FR and INT Same Game

vs. Green Bay, 10/13/63 (L)Roy Winston (26t FR) & Ed Sharockman (47t INT)
vs. Detroit, 12/11/71 (W)Jim Lindsey (0t FR) & Roy Winston (29t INT)
vs. Tampa Bay, 11/8/92 (W)Carlos Jenkins (25t FR) & Chris Doleman (27t INT)
at Pittsburgh, 9/24/95 (W)Corey Fuller (12t FR) & Orlando Thomas (45t INT)
vs. Detroit, 10/8/06 (W)Ben Leber (0t FR) and EJ Henderson (45t INT)
at Tennessee, 9/11/16 (W) Danielle Hunter (24t FR) & Eric Kendricks (77t INT

2016 NFL Longest Interception Returns Player, Game

Player, Game	Return
Xavier Rhodes, CB, Minnesota	100t
Deion Jones, LB, Atlanta	90t
Eric Kendricks, LB, Minnesota	77t



LONG RHODES TO THE TOP

CB Xavier Rhodes set a Vikings record with the longest INT return in team history vs. Arizona (11/20/16) and helped make NFL history when later in the game Cordarrelle Patterson returned a KO 104 yards for a TD to tie an NFL record as only the 2nd team in history to have a pair of 100-yard plays in a game, matching Dallas in 1962 against Philadelphia (100t INT and 101t KOR).

<u>Vikings Longest INT Returns</u>
Player, GameINT
Xavier Rhodes, vs. Arizona, 11/20/16 100t
Reggie Rutland, vs. LA Rams, 12/15/9197t
Walker Lee Ashley, vs. Chicago, 12/19/8894t
Dwight Smith, at NY Giants, 11/25/0793t
Darren Sharper, at NY Giants, 11/13/0592t
Chad Greenway, vs. San Diego, 9/27/1591t
NFL 100-Yard Plays in a Game
Players, Game Plays Xavier Rhodes, Cordarrelle Patterson, Minn. vs. Ariz 100t INT, 104t KOR Mike Gaetcher, Amos Marsh, Dall. vs. Phil
2016 NFL Interception Leaders Player INTs
,
Casey Hayward, San Diego
Marcus Peters, Kansas City5
Xavier Rhodes, Minnesota4

SHIFTY SHERELS

Marcus Sherels holds the Vikings career record with 5 punt return TDs, notching his 5th vs. Houston (10/9/16). A rookie free agent with the Vikings, Sherels began his NFL career as the longest of long shots in 2010 and earned a place in Vikings history as the club's best punt returner of all time.

2 others tied with....... 4

a place in Vikings history as the club's best punt returner of all	time.
Vikings Career Punt Return TDs Player Marcus Sherels Mewelde Moore David Palmer	2
2012-16 NFL PR TDs Player Marcus Sherels Darren Sproles	
2012-16 NFL PRs of 20+ Yards Player Marcus Sherels	18
Career Punt Returns of 50+ Yards in Vikings History Player 50+ Returnation Marcus Sherels David Palmer	rns 7 4
Single Season Punt Return Average in Vikings History Player, Season Ar Marcus Sherels, 2013 15.2 (22/3) Marcus Sherels, 2016 14.6 (13/1) David Palmer, 1995 13.2 (26/3)	90)
Marcus Sherels 10.5 (165/1,7) Mewelde Moore 10.4 (74/7)	vg. 34) 68)
Punt Return TDs in Vikings History Player, Game Marcus Sherels, vs. Houston (10/9/16) Marcus Sherels, at Carolina (9/25/16)	79t 54t
Marcus Sherels, at Chicago (11/1/15)	36t 77t 82t
Mewelde Moore, at NY Giants (11/13/05)	71t 91t 64t 69t
David Palmer, at Detroit (11/23/95) Leo Lewis, vs. Atlanta (11/22/87) Charlie West, vs. Washington (11/3/68) Billy Butler, vs. San Francisco (9/29/63)	78t 98t

Billy Butler, vs. San Francisco (9/29/63).....

Hugh McElhenny, at Chicago (12/17/61).....

LOCKED IN

Jeff Locke is enjoying the best start of his 4-year career in 2016. Locke has set a new career-high with 25 punts landed inside the 20 through the opening 10 games of the season. Locke became the 1st Vikings punter to boom 2 punts of 70+ yards in a season.

of 70+ yards in a season.	inter to bo
Vikings Net Punting Average in a Season (*-rookie) Player, Season Bobby Walden, 1964*	
Chris Kluwe, 2012	39.9 39.2
Vikings Career Net Punting Average (minimum 100	punts)
Jeff Locke, 2013-16	Net Avg. 39.0
Bobby Walden, 1964-67	38.2
<u>Vikings Game Net Punting Average (minimum 4 pur</u> Player, Game	<u>nts)</u> Net Avg.
Mitch Berger, vs. Cincinnati, 11/15/98	48.2
Jeff Locke, at Detroit, 11/24/16	48.0
Greg Coleman, vs. Pittsburgh, 9/21/86Chris Kluwe, vs. Arizona, 10/9/11	47.8
Jeff Locke, vs. Arizona, 11/20/16	47.3
2016 NFL Punts Inside the 20	
Player Johnny Hekker, Los Angeles	In 20
Jeff Locke, Minnesota	
Vikings Punts Inside the 20 in a Game	
Player, Game	In 20
Jeff Locke, vs. Green Bay, 9/18/16	5
Chris Kluwe, vs. Atlanta, 9/9/07 Mitch Berger, at Indianapolis, 12/24/00	
Mitch Berger, at Chicago, 9/15/96	5
Mike Saxon, vs. New Orleans, 11/6/94 Fred Cox, vs. Los Angeles, 11/3/63	5
Fred Cox, vs. Los Angeles, 11/3/63	5
Vikings Punts Inside the 20 in a Season	
Player, Game Chris Kluwe, 2007	In 20
Chris Kluwe, 2010	
Jeff Locke, 2016	28
4 others tied with	28
Vikings Career 70+ Yard Punts	70+ Punts
Player Bobby Walden, 1964-67	7 Punis 3
Jeff Locke, 2013-16	2
Greg Coleman, 1978-87	2
Vikings 70+ Yard Punts in a Season	70+ Punts
Player 7 Jeff Locke, 2016	70+ Punts 2
several others tied with	1
<u>Vikings Longest Punts</u>	
Player, Game Harry Newsome, at Pittsburgh, 12/20/92	Yds 84
Mike Mercer, at Green Bay, 9/16/62	77
Bobby Walden, vs. Baltimore, 10/22/67	76
Mitch Berger, vs. San Francisco, 10/24/99	75
Greg Coleman, vs. Detroit, 9/20/81	73
Bobby Walden, vs. Detroit, 10/11/64 Jeff Locke, vs. Arizona, 11/20/16	
Jeff Locke, vs. Arizona, 11/20/10	72 71

KAI COMES ON

11/29/15 at Houston 57.......

The Vikings signed kicker **Kai Forbath** as a free agent leading into the victory vs. Arizona (11/20/16). Forbath was college teammates with Vikings punter/holder Jeff Locke and long snapper Kevin McDermott at UCLA.

Forbath's Game-Winning	FGs		
Game		Time	
12/9/12 vs. Baltimore	34 FG	11:37 OT	31-28
10/19/14 vs. Tennessee	22 FG	0:00	19-17
10/27/14 at Dallas	40 FG	9:43 OT	20-17
12/20/14 vs. Philadelphia	26 FG	0:05	27-24
11/1/15 vs. NY Giants			
1/3/16 at Atlanta	30 FG	0:00	20-17
Forbath's 50-Yarders (*- g	ame winner)		
Game	Kick	<u>.</u>	Final
10.14/12 vs. Minnesota			
12/8/13 at Kansas City			
11/1/15 vs. NY Giants	50*		N 52-49
, . ,			

Jeff Locke, at Chicago, 10/31/16.....71

.81t

U.S. BANK STADIUM SETS PUBLIC-PRIVATE BLUEPRINT



Following more than a dozen years of discussion at the State Capitol and four years of design and construction, the Vikings and the Minnesota Sports Facilities Authority officially opened U.S. Bank Stadium on July 22, 2016, marking the completion of the largest construction project in state history and the celebration of a true public-private partnership that has helped reshape the East Town neighborhood in Minneapolis.

In total, the design and construction of U.S. Bank Stadium involved more than 300 Minnesota businesses, with approximately 90% of the \$1.1 billion construction dollars, or more than \$700 million flowing back to Minnesotans. Approximately 8,000 construction workers spent nearly four million hours on the project, peaking at 1,500 workers on site daily. Even prior to opening the world's largest pivoting glass doors, more than \$1 billion in surrounding development has been generated, further creating and enhancing a vibrant and robust downtown.

In conjunction with the workforce and development impacts, U.S. Bank Stadium immediately began securing national and international events that will bring immeasurable exposure and significant return for Minnesota, including the 2016 International Champions Cup, the 2018 Super Bowl, and the 2019 NCAA Final Four.

From a design perspective, the innovative stadium boasts unique features to any venue in the country, including the largest transparent ETFE roof of a sports facility in the nation, as well as five of the world's largest glass doors, ranging from 75 to 95 feet high and each 55 feet wide. The ETFE roof, combined with nearly 200,000 square feet of glass, gives fans the best of both worlds: an outdoor feel with protection from the elements.

Despite its 1.75 million square foot imprint and 66,655 capacity, the stadium's interior offers an intimate feel, putting fans closer to the action with some of the closest seats and suites in the NFL. Seven levels, including two concourses with 360-degree circulation and views into the bowl, are connected with escalators, elevators, stairs and a continuous ramp. Two of the highest quality video boards in the NFL anchor the east and west end zones and are set low to the field, making it easy for all fans to shift their eyes from the action on the field to the content on the boards.

With each design element the Vikings philosophy was clear: ensure that every fan touchpoint is a memorable one. Local food and beverage favorites, robust technology to keep fans connected, and special projects like the Vikings Voyage, the Legacy Ship and an extensive art collection will all enhance the game experience and further unify the team and its fans.

Stadium Site:

- * East Town Minneapolis, MN.
 - Accessible from I-35W and Hwy I-94.
- * Light Rail Transit station steps from the west doors.
 - 33-acres.
- * Access points to city and stadium on all four sides.
- * Three-acre plaza connecting to downtown Minneapolis.
- Two-block city park programmable for Vikings game day activities.
- * Skyway connection to city's sophisticated skyway system.
- Reconfigured tailgating zone in Minneapolis.

Stadium Exterior:

- * Bold, iconic design unique to Minnesota.
- Fixed roof with largest span of transparent ethylene tetraflouroethylene (ETFE) in country.
- Lightest and most efficient roof structure in nation.
- Five of the largest pivoting glass doors in the world that open to the fan plaza.
- * Zinc metal panels, glass and glazed curtain wall.
- * Nearly 200,000 square feet of glass and glazed curtain walls, as well as zinc metal panels, make up the façade.

Stadium Interior:

- * 66,655 seats, expandable to 70,000 for Super Bowl LII.
- * 131 suites and 9,300 club seats, including field-level suites.
- * Closest seats and suites to the game action in any NFL
- stadium, just 41 and 25 feet from the sidelines, respectively.

 * Seven levels connected by stairs, ramp, 33 escalators and 11 elevators.
- Two concourses with 360-degree circulation and six views into the howl.
- Highest quality HD video boards located in east and west end zones, totaling 12,560 square feet.
 - 2,000 HD televisions located throughout the stadium.
- * Large public gathering spaces inside and outside of stadium.
- * Transparent, open structure connecting fans to outdoors in climate-controlled environment.
- Concourses twice as wide as Metrodome/Mall of America Field,
 50 feet wide in some areas.
- More than twice as many restrooms.
- Enhanced concessions, including food from world-renowned chefs, including Minnesota resident Andrew Zimmern.
- * Accessibility for people with disabilities.
- * Ample space for pre-game events/activities.
- Interactive Vikings Voyage fan entertainment center and team store.

U.S. BANK STADIUM FEATURES UNIQUE DESIGN

Evoking images of ice floes colliding on frozen lakes or the jagged geology that once defined nearby St. Anthony Falls, the authentic design of U.S. Bank Stadium responds to the climate rather than works against it. While the ability to shed snow was of the utmost importance, the stadium's sharp angles and expansive amounts of glass also continue the Minneapolis-St. Paul community's trend toward progressive and modern expression.

The architects behind the design are Dallas-based HKS, who also designed Lucas Oil Stadium, home of the Indianapolis Colts, and ATET Stadium, home of the Dallas Cowboys. Together with the Vikings and the Minnesota Sports Facilities Authority, HKS focused on three critical points: showcasing local and team heritage through state-of-the-art technology and amenities, creating an outdoor experience with protection from the Minnesota elements, and providing fans with an intimate connection to the team.

Rather than pursue a retractable roof, the design team developed a solution that gives fans the best of both worlds with the only ETFE (ethylene-tetra-fluoro-ethylene) roof on a sports facility in the United States. Comprising more than 240,000 square feet, or 60% of the roof, the transparent ETFE is designed to let light in like glass but is lighter, more economical and self-cleaning.

Adding to the outdoor feel is the 200,000 square feet of glass throughout the building, including the stadium's entire west wall. Within the 27 stories of glass are five of the world's largest doors ranging from 75 to 95 feet high and each measuring 55 feet wide. With the ability to pivot open in less than 10 minutes, the doors contribute to the overall outdoor environment by creating natural air flow.



U.S. Bank Stadium also features a strong connection to downtown Minneapolis. The stadium is integrated into the city's complex skyway system, allowing fans to access the stadium's northwest corner via the enclosed, climate-controlled walkways from nearly any point in the downtown core. A light rail station directly outside the stadium's west side serves as the connecting point for the City's Green Line and Blue Line, and a 30-foot wide pedestrian walkway extends from the light rail platform over the tracks directly to Medtronic Plaza, allowing large groups of fans to move safely to the stadium. Those connections and the stadium's urban location were major factors in the state securing Super Bowl LII in 2018 and the 2019 NCAA Final Four even prior to the building's opening.

MYSTIC LAKE'S CLUB PURPLE HIGHLIGHTS CLUB SEATING

The most unique and dynamic club at U.S. Bank Stadium, Mystic Lake's Club Purple offers not only some of the best seats in the house, but also serves as a fantasy football player's dream. Located in the northwest comer of the stadium, the club features an outdoor balcony on the exterior of the stadium that features firepits and showcases an incredible view of The Commons park and the downtown Minneapolis skyline. On the inside of the club, lounge couches, loge boxes and club seats allow fans to stay on top of the action. During breaks in the game action, fans sitting in Club Purple can receive updates on fantasy football stats and scores from around the NFL from hots located in the space. Club Purple includes all-inclusive food and beverage options from the club's open display kitchen where they can witness "celebrity chef"-style cooking. There are five other club areas throughout the stadium in addition to six different suite options for fans.

Hyundai Club - Boasting 2,800 seats, the Hyundai Club is situated between the 30-yard lines on the stadium's north side. Included in the Hyundai Club are the closest seats from the sidelines in the NFL, just 41 feet away from the game action. The club itself is located directly above the seating area. Aside from the close seats, the key feature of the Hyundai Club are the 25 high-definition televisions providing fans an unparalleled viewing experience.

Delta Sky360 Club - Located on the field level directly next to the Vikings locker room, fans sitting in the Delta Sky360 Club will have an up-close-and-personal experience with Vikings players before and after games as they will have exclusive access to the Vikings tun-nel. Located between the 20-yard lines on the stadium's south side, fans will watch the game in an energetic setting behind the Vikings bench, having access to a field-level patio.

Medtronic Club - Perched in the upper half of the lower concourse, the Medtronic Club offers fans incredible views of the fields as its located between the 30-yard lines. The Medtronic Club is the most exclusive of the six club areas at U.S. Bank Stadium with only 1,100 seats.

Buffalo Wild Wings Club and FMP Club - Located across from each other on the stadium's north and south sides, the Buffalo Wild Wings Club and FMP Club feature state of the art media that provide the image of fire and ice. The nearly 3,000 seats between the two club spaces provide fans with incredible views of the entire building.

Suites - The six suite areas that fans can choose from include Turf, Loft, Touchdown, Norseman, Valhalla and Norseman Lounge.



U.S. BANK STADIUM AWARDED MAJOR EVENTS

Prior to opening its doors, U.S. Bank Stadium was awarded two of the largest sporting events held annually in the United States - Super Bowl LII on February 4, 2018 and the 2019 NCAA Men's Final Four.

After being selected as one of three finalists to host Super Bowl LII In February 2018, the Minnesota Super Bowl Bid Committee delivered a successful presentation to all 32 NFL owners during the NFL's Spring League Meetings in Atlanta and was awarded the game on May 20, 2014. Centered on the theme, "Built for the Bold," the presentation highlighted the new, iconic and bold stadium as a centerpiece and included the many bold moves Minnesotans have made in creating a destination that is ready to host the world's bigeest earne.

"We are thrilled to bring the Super Bowl back to Minnesota," said Richard Davis, chief executive officer of U.S. Bank and bid committee co-chair. "We succeeded in making the best case to the NFL owners by pointing out the many strengths our region offers – a tremendous entertainment and hospitality industry, 17 Fortune 500 companies, great airports and strong connectivity with both our light rail and skyway systems, and perhaps most important, a new, iconic stadium that will be among the best in the country."

"We appreciate the collaborative effort from Minnesota's business and community leadership in putting together this winning bid," said Vikings Owner/ President Mark Wilf. "It was evident to me and my brother Zygi that NFL owners were extremely impressed with everything Minnesota has to offer, and we have no doubt they will be even more excited with what the community will deliver in February 2018."

In addition to Super Bowl LII, the NCAA awarded the new stadium the 2019 Men's Final Four on November 14, 2015. This will mark the third time that the NCAA Final Four has taken place in the state of Minnesota with the Hubert H. Humphrey Metrodome hosting the event in 1992 and 2001. ESPN annouced the X Games will be held in the stadium in 2017 and 2018.



"Strong public-private collaboration, along with an outstanding stadium design,

has allowed Minnesota to already secure two of the world's largest sporting events, both of which will offer unique opportunities to showcase this region on a national and international stage," Wilf said.

The first sporting event at U.S. Bank Stadium, an international soccer match held on August 3, featured Italian power AC Milan against Premier League's Chelsea FC in the International Champions Cup.

VIKINGS EMPHASIZE STADIUM TECHNOLOGY

In order to ensure the best possible game day experience for every fan who walks through the doors of U.S. Bank Stadium, the Vikings placed an emphasis on building a wealth of technological innovations, including a mobile app that seamlessly integrates team and stadium content and makes the stadium technology easily accessible and user friendly.

"Technology was considered from the start to be a key part of the stadium design," said Vikings Vice President of Corporate and Technology Partnerships John Penhollow. "Our core premise was to make technology relevant and useful for our passionate fan base, as well as for our football and game day operations groups. We wanted to build a system that would be flexible enough to accommodate constantly changing technology for years to come."

The core of the unmatched technology begins with the local area network created and built by CenturyLink that connects the stadium's key infrastructure. The stadium also features a neutral host distributed antenna system built by Verizon, which allows all fans regardless of their carrier to have cellular access.

New Vikings Mobile App Brings Stadium Technology Into The Palm of Your Hand

To help elevate the new technology at U.S. Bank Stadium, the Vikings looked to VenueNext to develop a new mobile app that brings the stadium technology directly into fans' hands.

Designed to take fans from their home to the stadium and back, the app gives fans the ability to find their seats, as well as restrooms and concessions through turn-by-turn navigation when connected to stadium Wi-Fi. Nearly 2,000 beacons installed throughout the stadium enhance the app's wayfinding features, while the digital ticketing feature allows easier access into the building as well as complete control of tickets from anywhere. In addition to in-game Vikings content, the app connects fans with the rest of the NFL for fantasy football tracking, real-time stats and scores from other games.

Making the app unique compared to other venues is the combination of team content and stadium utility features, eliminating the need to toggle between apps. In year one, the team is exploring express pick-up, as well as in-seat ordering, from the stadium app in select areas of the stadium with the eventual goal of expanding those services to all fans. In addition to cell service, fans can easily connect to the stadium's Wi-Fi system with 1,300 access points distributed throughout the stadium. Designed and installed by CenturyLink and AmpThink, the Wi-Fi system includes access points built into the handrails of the lower bowl seating sections to allow for enhanced connectivity for fans sitting close to the field.

Vikings fans stay connected to the action with content distributed to 2,000 high-definition televisions located throughout the stadium, including 16 video walls. With a full state-of-the-art 4k production room, U.S. Bank Stadium features 4k technology that brings sharp images to all video boards and televisions, making U.S. Bank Stadium the first NFL facility to implement a full 4k, IP-based video production system.

Two video boards located just above the main concourse anchor the east and west end zones and are purposely situated closer to the field than most stadiums to allow fans to see replays and ingame entertainment by simply shifting their eyes. Totaling more than 12,500 square feet combined, the new boards immediately stand out to fans. At 8,160 square feet, the west video board is the 10th largest in the NFL and 13 times larger than its predecessor at the Metrodome, while on the opposite end of the field, the east end zone board measures 50 feet high by 88 feet wide.

LEGACY SHIP WELCOMES FANS TO U.S. BANK STÁDÍÚM

Even before fans step inside U.S. Bank Stadium, there will be no mistaking which NFL team plays in the building, thanks to a dramatic 160-foot long Legacy Ship that sits as a cornerstone of the three-acre Medtronic Plaza on the stadium's west side.

Inspired by legendary Viking longboats, the Legacy Ship is composed of contemporary metals, stone, concrete and wood and includes landscaping and theatrical lighting. The ship's figurehead is an abstract dragon that stands 43 feet above the ground.

The highlight feature of the Legacy Ship is a 2,000-square foot curved LED video board that serves as the ship's sail and the stadium's marquee. Measuring 40 feet tall by 50 feet wide, the mast's curved shape emulates a strong wind pushing the ship forward. The ship also includes seating and stainless steel railings, along with a timeline exhibit of historical Vikings moments. Eight shields featured on the hull and measuring five feet in diameter recognize U.S. Bank Stadium's Founding Partners.

Making the Legacy Ship even more unique is the incorporation of thousands of commemorative fan bricks that occupy approximately 3,500 square feet of the ship's deck. Established in 2014, the Legacy Brick program allowed Vikings fans a chance to etch their name in

history with a personalized paver, and helped fund the construction of the stadium plaza and features. The 14,400 fans who purchased one of three designs also received a replica brick and a map displaying the location of their paver on the plaza.

"The Legacy Bricks were a perfect opportunity to recognize the passionate fans who have supported this team for more than 50 years," said Vikings Owner/President Mark Wilf.

Complementing the Legacy Ship and further emphasizing the Vikings tradition on Medtronic Plaza is The Horn, an aesthetically striking sculpture consisting of two gold and purple flowing ribbons that intertwine to resemble the Gjallarhorn sounded prior to Vikings games. Paid for privately by Medtronic and located just 85 feet from the world's largest pivoting glass doors, the sculpture is more than 100 feet long, 25 feet high and 30 feet wide and weighs over 38 tons. The Horn is constructed of structural tube steel and plate steel framing, and painted metal panels; the inside surfaces of both ribbons are polished and seamless stainless steel mirrors. Embedded LED lighting will ensure the sculpture remains visible at night.



LOCAL ARTWORK ON DISPLAY IN U.S. BANK STADIÚM

To honor and celebrate Minnesota's talented artists and craftsmen within U.S. Bank Stadium, the Vikings commissioned nearly 40 local artists to contribute to an extensive art collection throughout the building. Funded privately by the Vikings and the Wilf family, the collection includes 350 pieces of original work and 250 oversized photographs that reflect Vikings history and Minnesota culture.

"The team is always focused on ways to celebrate the community and our fans," said Vikings Owner/Chairman Zygi Wilf.
"Soliciting and funding this collection of art from Minnesotans is another way to connect with the community in a very unique way that not only Vikings fans, but all stadium users, can enjoy. The partnership also continues the theme of utilizing Minnesotans throughout the design and construction of U.S. Bank Stadium."

Three prominent Vikings alumni – Matt Blair, Carl Eller and Jim Marshall – along with Hall of Fame Head Coach Bud Grant, contributed to the art collection.

Known as an avid photographer during and after his playing days, Blair's behind-the-scenes access and keen photographic eye led to his capturing a rare glimpse of Vikings history. His photos provide fans with a unique and poignant view into one man's



career and the team for which he played. Eller's ceramic bowl sculpture representing Minnesota lakes and molded to give the effect of water and motion, pay homage to the Land of 10,000 Lakes, while Marshall's recreation of the "Silver Eagle," which he consistently drew on his playing gear during his 17-year Vikings career, brings fans back to the time he dominated Vikings opponents.

Along with photographs and sculptures, two wall murals span the north and south concourses of U.S. Bank Stadium. Minnesota artist Greg Gossel's pop-inspired mural on the stadium's south side represents the rich and storied history of the Vikings franchise. Titled "The Vikings are Coming!" the piece measures 17 feet tall by 85 feet high and incorporates vintage ticket stubs, game programs and other team artifacts.

The selection process of U.S. Bank Stadium's art collection began in January 2015 when nearly 1,100 artists submitted their portfolios and previous works. California-based Sports & the Arts assisted in the curation and placement process.

U.S. BANK STADIUM BY THE NUMBERS

stadium are based in Minnesota.

comparison, the Metrodome had zero escalators.

33

11

1.75 million	Total square footage of the footprint of the building, U.S. Bank Stadium is twice the size of the Metrodome that once stood on the same spot.
5	World's largest pivoting doors on the stadium's west side, ranging in size from 95 to 75 feet high and 55 feet wide.
200,000	Square footage of glass that is used throughout the stadium, including the large glass wall on the stadium's west side that gives fans an excellent view of the downtown Minneapolis skyline.
240,000	Square footage of ETFE, the durable transparent material that makes up 60% of the stadium's roof.
66,655	Stadium's seating capacity for events and Vikings home games. The stadium will accomodate 70,000 people for larger events such as Super LII in 2018.
12,560	Combined square footage of east and west video boards. At 8,160 square feet, the west video board is 13 times larger than its predecessor.
2,000	High-definition televisions that will be spread throughout the stadium, ensuring viewing capabilities for fans at all times.
1,300	Wi-Fi access points scattered within the stadium. "Clam shell" access points will be located within the hand rails of stadium sections connecting all fans even in the seating bowl.
\$1.1 billion	Total cost of U.S. Bank Stadium. The Vikings contributed \$607 million including more than \$130 million in in additional funding from the original team/private \$477 million commitment. The State of Minnesota and City of Minneapolis combined to contibute \$498 million to the project.
41	Feet from the sidelines to the closest seats in the house, bringing fans closer to the action than any other NFL stadium.
30	Months of construction from start to finish. Ground was broken on the new building on December 3, 2013, and the keys to the building were delivered from Minnesota-based Mortenson Construction on June 17, 2016, six weeks ahead of schedule.
272	Feet to the tallest point of the building. Standing nearly 30 stories tall, U.S. Bank Stadium peaks at the stadium's west prow.
\$1 billion	Development in no less than 20 projects announced in the area surrounding U.S. Bank Stadium, generated since the stadium project was announced.
1,500	Workers on site at the peak of the construction process. Nearly 8,000 construction workers that contributed to the construction of U.S. Bank Stadium.
350	Pieces of commissioned artwork will be on display inside U.S. Bank Stadium, including two large murals on the north and south walls of the main concourse. In addition, 250 framed photographs will be hung throughout the new building.
40	Artists from the state of Minnesota were commisioned to be a part of the stadium's high-quality art collection. Included in the collection are three former players Matt Blair, Carl Eller and Jim Marshall and legendary head coach Bud Grant.
300	Minnesota-based companies were involved in the construction of U.S. Bank Stadium. Led by construction manager Mortenson Construction. More than 90% of the companies that had a hand in building the new



Escalators are located throughout the building, connecting fans to the seven levels of the stadium. In

Elevators will allow fans to seamlessly transition between the seven levels of U.S. Bank Stadium.

EIGHT COMPANIES JOIN AS STADIUM FOUNDING PARTNERS

On June 15, 2015, U.S. Bank, the fifth-largest commercial bank in the United States, and the Vikings announced a 20-year partnership and introduced U.S. Bank Stadium. The announcement highlighted two prominent and storied Minnesota institutions coming together with a focus on strengthening the economic and social well-being of the state and the Minneapolis-St. Paul community.

Since the U.S. Bank Partnership, the Vikings have added the following eight Founding Partners that will help provide a superior experience for stadium users and align with the Vikings efforts to have a positive impact on the community and the state:

CenturvLink

The Exclusive Communications Provider of the Vikings will provide an integrated IP network, which will enable 1,300 WI-FI access points and allow stadium-wide Internet access, as well as provide content distribution to more than 2,000 high-definition televisions.

Hy-Vee

The partnership includes prominent signage throughout the stadium as well as opportunities for branded

concessions and specialty food offerings.

Land O' Lakes

The Vikings and Land O' Lakes will collaborate on community outreach and business entertainment opportunities. Land O' Lakes will feature prominent signage throughout U.S. Bank Stadium.

MillerCoors

MillerCoors will continue to host pre-game festivities, building on the popular Party on the Plaza, outside U.S. Bank Stadium prior to Vikings home games. They will also showcase a variety of brands throughout U.S. Bank Stadium.

Mystic Lake

Mystic Lake's Club Purple is the most unique and dynamic of the stadium's club seating options. With both indoor and outdoor access, the club in the stadium's northwest corner also serves as the building's fantasy foot-

ball hub.

Pentair

The Official Sustainable Water Partner of the Vikings. In an effort to minimize bottled water use at U.S. Bank Stadium, Pentair-filtered drinking water will be available at water-filling and drinking stations throughout the stadium concourses, as well as in the suites and clubs. At the stadium, a combination of Pentair's proprietary advanced filtration technologies will further enhance the taste and quality of the incoming city water.

Polaris

Polaris' extensive offering of powersports, motorcycles, utility and work vehicles will be featured in and around U.S. Bank Stadium on Vikings game days.

Verizon

Helping fans stay connected throughout the game, Verizon will feature branded charging stations throughout U.S. Bank Stadium. The neutral host distributed antenna system in the stadium ensures all building users have cell phone capabilities.



VIKINGS EXTRA POINTS



VOICES OF THE VIKINGS

Entering his 15th season in 2016 as the Vikings radio play-by-play voice is KFAN radio mid-day personality Paul Allen. Joining Allen as the color commentator is former Vikings LB and coach Pete Bercich.

Allen's run started as the Vikings Internet webcast play-by-play voice during the 2000 season and called one Vikings game during the 2001 season. He has become the "Voice of the Vikings."

Bercich returns for his 11th season with the broadcasts in 2016 and brings a decade of NFL experience from the field and sideline. A 7th-round draft pick by the Vikings in 1994, Bercich overcame the odds and played for the team from 1995-2000. A standout special teamer, Bercich parlayed his knowledge of the game into a coaching job with the team from 2002-05.

Joining Allen and Bercich from the sidelines will be former Vikings punter Greg Coleman. Coleman punted for the Vikings from 1978-87 and is the team's all-time leader in punts (721) and punting yards (29,391). He also ranks 2nd in punts inside the 20-yard line (154).

Entering his first season as part of the Vikings Radio Network broadcast, former Vikings LB Ben Leber will bring a new perspective to the team as he joins Coleman on the sidelines in 2016. Leber played for the Vikings from 2006-10 and has been a regular contributor to KFAN and VEN.

MINNESOTA

MINNESOIA					
Market	Station	Freq.	Thief River	KTRF-AM	1230
Twin Cities	KFAN-FM	100.3	Wadena	KKWS-FM	105.9
Twin Cities	KTLK-AM	1130	Waseca	KRUE-AM	1170
Aitkin	KKIN-FM	94.3	Willmar	KWLM-AM	1340
Albert Lea	KQPR-FM	96.1	Winona	KWNO-AM	1380
Alexandria	KIKV-FM	100.7	Worthington	KWOA-AM	730
Bemidji	KBUN-AM	1450			
Blue Earth	KBEW-FM	98.1	IOWA		
Brainerd	KBLB-FM	93.3	Des Moines	KXNO-AM	1460
Brainerd	KBLB-AM	1380	Sioux City	KMNS-AM	620
Crookston	KROX-AM	1260	Spencer	KICD-AM	1240
Dassel-Hutch	KARP-FM	106.9			
Detroit Lakes	KBOT-FM	104.1	NORTH DAKOTA	1	
Detroit Lakes	KDLM-AM	1340	Bismark	KFYR-AM	550
Duluth	KQDS-FM	92.1	Carrington	KDAK-AM	1600
Duluth	KQDS-AM	1490	Devils Lake	KDLR-AM	1240
Ely	WELY-AM	1450	Dickinson	KLTC-AM	1460
Eveleth	KRBT-AM	1340	Fargo	KRWK-FM	101.9
Fergus Falls	KBRF-AM	1250	Fargo	KVOX-AM	740
Grand Rapids	KMFY-FM	96.9	Grand Forks	KKXL-AM	1440
Glencoe	KGLB-AM	1310	Valley City	KOVC-AM	1490
Hibbing	WMNT-AM	650	Williston	KEYZ-AM	660
Int'l Falls	KSDM-FM	104.1			
Jackson	KRAQ-FM	105.7	SOUTH DAKOTA	1	
Marshall	KARL-FM	105.1	Aberdeen	KSDN-AM	930
Mankato	KYSM-AM	1230	Pierre/Mobridge	KMLO-FM	100.7
Mankato	KXLP-FM	94.1	Sisseton	KBWS-FM	102.9
Morris	KKOK-FM	95.7	Sioux Falls	KWSN-AM	1230
New Ulm	KNUJ-FM	107.3	Watertown	KPHR-FM	106.3
Pine City	WCMP-FM	100.9	Yankton	WNAX-AM	570
Rochester	KRCH-FM	101.7			
Rochester	KWEB-AM	1270	WISCONSIN		
Roseau	KKWQ-FM	92.5	Eau Claire	WMEQ-AM	880
Saint Cloud	WJON-AM	1240	Hayward	WHSM-FA	101.0
Saint Cloud	KXXS-AM	1390	LaCrosse	KQYB-FM	98.3
Spring Grove	KQYB-FM	98.3	Rice Lake	WKFX-FM	99.1



VEN KEEPS FANS IN THE GAME

Vikings Entertainment Network (VEN) is the umbrella for all Vikings content and entertainment initiatives including Preseason TV, team TV shows, Vikings. com, in-stadium programming as well as the Minnesota Vikings Cheerleaders (MVC), Skol Line Drum Team, and Viktor the Viking.

In 2016, Vikings Preseason TV will again be simulcast with games airing LIVE locally on FOX 9 KMSP as well as on KFAN 100.3 FM and the Vikings Radio Network. The simulcast team of Paul Allen, Pete Bercich, Greg Coleman and Ben Leber will return.

Vikings GamePlan returns for a 10th season featuring the "Voice of the Vikings" Paul Allen, as well as head coach Mike Zimmer, a weekly player guest, game film review and expert analysis. Vikings GamePlan is produced by VEN and airs Saturdays on FOX 9 KMSP and Sundays on FOX Sports North.

Vikings: Beyond the Gridiron, the Emmy Award winning documentary-style show focuses on the rare inside access that only a team network can provide. Beyond the Gridiron is in its 5th season and is co-produced by VEN and Elite Edge Productions and airs Fridays on My 29 WFTC, and Sundays on FOX 9 KMSP and Fox Sports North.

Vikings Connected is a Vikings fan-centric show driven by digital content and is co-hosted by Erin Newburg and Chris Hawkey from the Vikings Radio Flagship KFAN. Fans can interact with the show throughout the season by using #VikingsConnected. Vikings Connected is produced by VEN and airs Saturday nights on My 29 WFTC and Sundays on Fox Sports North.

New this year is Vikings GameDay LIVE, the team's live one hour pregame TV show. Featuring in-depth analysis and commentary to get you ready for each week's game, Vikings GameDay LIVE will bring you live reports from the field each week, all leading up to gameday. Vikings GameDay LIVE is produced by VEN in conjunction with FOX 9 KMSP and airs Sunday mornings on FOX 9 KMSP.

Also new this season is Vikings Huddle, a show for our young Vikings fans. Each week will feature a chance for fans to get to know their favorite Vikings players in a fun, entertaining way both on and off the field. Plus we'll teach you how lessons learned on the football field can be used in everyday life. Vikings Huddle is produced by VEN and airs Saturday mornings on FOX 9.

Vikings.com provides the most team content, with daily in-season video features and team updates. Vikings.com is your source for everything purple. For comments or questions regarding Vikings Entertainment Network, please email entertainmentatvikings.nfl.net.



QUICK HITS

Franchise Founded: January 28, 1960 First Head Coach: Norm Van Brocklin

First Regular Season Game: 9/17/61 - Vikings 37, Chicago Bears 13 First Playoff Game: 12/22/68 - Vikings 14, Baltimore Colts 24 First Super Bowl: Super Bowl IV (1/11/70) Vikings 7, Chiefs 23

Playoff Appearances/Games: 27/46

Super Bowl Appearances: 4 - Super Bowls IV, VIII, IX and XI All-Time Record (Reg. Season & Postseason): 474-411-10 All-Time NFC Record (Reg. Season & Postseason): 388-321-10 All-Time Home Record (Reg. Season & Postseason): 282-160-4 All-Time Away Record (Reg. Season & Postseason): 192-248-6

All-Time Away Record (Reg. Season & Postseason): 192-24 Home Stadiums:

Metropolitan Stadium (1961-1981) - 97-59-4 HHH Metrodome (1982-2013) - 168-92-0 TCF Bank Stadium (2014-2015) - 11-7-0 U.S. Bank Stadium (2016-present) - 4-1-0

Stadium Info: U.S. Bank Stadium

Capacity: 66,655 (expandable to 72,000)
Address: 900 S. 5th St., Minneapolis, MN 55415

Playing Surface: UBU Sports' Speed Series S5-M synthetic turf

Training Facilities: Winter Park

Address: 9520 Viking Drive, Eden Prairie, MN 55344
Ticket Office Address: 801 4th St. S., Minneapolis, MN 55415
Training Camp: Minnesota State University-Mankato
Address: 700 Ellis Avenue, Mankato, MN 56002

Owner/Chairman: Zygi Wilf Owner/President: Mark Wilf

VIKINGS EXTRA POINTS



U.S. BANK STADIUM GAME DAY INFO

Credential requests are honored for accredited media on specific assignments and must be made through the Vikings' PR department. Credentials will NOT be issued to writers or photographers working on a free-lance basis unless the request is made by a recognized publication or news entity. The Vikings PR staff will evaluate online entities, including blogs, and determine whether or not those entities will be issued credentials.

2016 SEASON PRESS CREDENTIALS

- All press credential requests for the full 2016 season must be submitted via email to Vikings Public Relations Manager Jon Ekstrom (ekstromjatvikings. nfl.net). Faxes will not be accepted.
- * Requests are to be submitted on company letterhead by your editor or station manager and should include the name of the person(s) that will be using the credential(s) as well as the specific job function (photographer, reporter, etc.).
- Upon review of request, outlets will be notified of acceptance or denial, and credentials will be distributed prior to the first preseason game.

2016 SINGLE-GAME PRESS CREDENTIALS

- * Media representatives who have not been issued season press credentials must request single-game credentials no later than Monday of the specific game week.
- Requests must be submitted via email to Jon Ekstrom (ekstromjatvikings. nfl.net). Faxes will not be accepted.
- * Requests are to be submitted on company letterhead by your editor or station manager. They should include the name of the person(s) that will be using the credential(s) as well as the specific job function (photographer, reporter, etc.).

2016 ROAD GAME PRESS CREDENTIALS

- For road games, members of the media must request credentials no later than Thursday prior to the specific game week.
- Requests must be submitted via email to Bob Hagan (haganbatvikings.nfl. net).

PRESS WILL CALL/PRESS ENTRANCE

- * The Sid Hartman Media Entrance at U.S. Bank Stadium is located on the southeast side of the stadium near the player parking lot and Pentair Gate.
- * Working media must enter the stadium through the Sid Hartman Media Entrance, which has direct elevator access to the press box.

SECURITY

- * Picture identification is required at the press will call, and all bags will be searched. Any bag without a security tag is subject to removal by Vikings security.
- * A valid credential is required and should be displayed at all times while at U.S. Bank Stadium. This credential is not transferable between parties, even among members of the same media outlet. If the name on the credential does not match the name on the Vikings master list, the credential is subject to revocation by Vikings security.

VIKINGS YEAR-BY-YEAR

Vear Preseason Regular Season Playoffs 1961				\ <u>\</u>
1962				
1963				
1964	1962	2-3-0	2-11-1	0-0
1965	1963	4-1-0	5-8-1	0-0
1966	1964	5-0-0	8-5-1	0-0
1967	1965	5-0-0	7-7-0	0-0
1968	1966	3-1-1	4-9-1	0-0
1968	1967	2-3-0	3-8-3	0-0
1969				
1970				
1971				
1972 3-2-0 7-7-0 0-0 1973 5-0-0 12-2-0 2-1 (SB loss) 1974 3-2-0 10-4-0 2-1 (SB loss) 1975 2-3-1 12-2-0 0-1 1976 3-3-0 11-2-1 2-1 (SB loss) 1977 4-2-0 9-5-0 1-1 1978 2-2-0 8-7-1 0-1 1979 0-4-0 7-9-0 0-0 1980 3-1-0 9-7-0 0-1 1981 1-3-0 7-9-0 0-0 1982 3-2-0 5-4-0 1-1 1983 3-1-0 8-8-0 0-0 1984 1-3-0 3-13-0 0-0 1985 3-1-0 9-7-0 0-0 1987 2-2-0 8-7-0 2-1 1988 3-1-0 9-7-0 0-0 1987 2-2-0 8-7-0 2-1 1988 3-1-0 10-6-0 0-1 1991 2-2-0 <t< td=""><td></td><td></td><td></td><td></td></t<>				
1973 5-0-0 12-2-0 2-1 (SB loss) 1974 3-2-0 10-4-0 2-1 (SB loss) 1975 2-3-1 12-2-0 0-1 1976 3-3-0 11-2-1 2-1 (SB loss) 1977 4-2-0 9-5-0 1-1 1978 2-2-0 8-7-1 0-1 1979 0-4-0 7-9-0 0-0 1980 3-1-0 9-7-0 0-1 1981 1-3-0 7-9-0 0-0 1982 3-2-0 5-4-0 1-1 1983 3-1-0 8-8-0 0-0 1984 1-3-0 3-13-0 0-0 1985 3-1-0 7-9-0 0-0 1986 3-1-0 9-7-0 0-0 1987 2-2-0 8-7-0 2-1 1988 3-1-0 11-5-0 1-1 1989 3-1-0 10-6-0 0-1 1990 3-1-0 6-10-0 0-0 1991 2-2-0				
1974 3-2-0 10-4-0 2-1 (SB loss) 1975 2-3-1 12-2-0 0-1 1976 3-3-0 11-2-1 2-1 (SB loss) 1977 4-2-0 9-5-0 1-1 1978 2-2-0 8-7-1 0-1 1979 0-4-0 7-9-0 0-0 1980 3-1-0 9-7-0 0-1 1981 1-3-0 7-9-0 0-0 1982 3-2-0 5-4-0 1-1 1983 3-1-0 8-8-0 0-0 1984 1-3-0 3-13-0 0-0 1985 3-1-0 9-7-0 0-0 1987 2-2-0 8-7-0 2-1 1988 3-1-0 11-5-0 1-1 1989 3-1-0 10-6-0 0-0 1991 2-2-0 8-8-0 0-0 1991 2-2-0 8-8-0 0-0 1992 4-0-0 11-5-0 0-1 1995 2-2-0 8-8-0 </td <td></td> <td> =</td> <td></td> <td></td>		=		
1975				
1976				
1977 4-2-0 9-5-0 1-1 1978 2-2-0 8-7-1 0-1 1979 0-4-0 7-9-0 0-0 1980 3-1-0 9-7-0 0-1 1981 1-3-0 7-9-0 0-0 1982 3-2-0 5-4-0 1-1 1983 3-1-0 8-8-0 0-0 1984 1-3-0 3-13-0 0-0 1986 3-1-0 7-9-0 0-0 1987 2-2-0 8-7-0 2-1 1988 3-1-0 11-5-0 1-1 1989 3-1-0 10-6-0 0-1 1990 3-1-0 10-6-0 0-1 1991 2-2-0 8-8-0 0-0 1992 4-0-0 11-5-0 0-1 1993 4-1-0 9-7-0 0-1 1994 3-2-0 10-6-0 0-1 1995 2-2-0 8-8-0 0-0 1996 1-3-0 9-7-0 0-1 </td <td></td> <td></td> <td></td> <td></td>				
1978 2-2-0 8-7-1 0-1 1979 0-4-0 7-9-0 0-0 1980 3-1-0 9-7-0 0-1 1981 1-3-0 7-9-0 0-0 1982 3-2-0 5-4-0 1-1 1983 3-1-0 8-8-0 0-0 1984 1-3-0 3-13-0 0-0 1985 3-1-0 9-7-0 0-0 1987 2-2-0 8-7-0 2-1 1988 3-1-0 11-5-0 1-1 1989 3-1-0 10-6-0 0-1 1990 3-1-0 10-6-0 0-1 1991 2-2-0 8-8-0 0-0 1992 4-0-0 11-5-0 0-1 1993 4-1-0 9-7-0 0-1 1994 3-2-0 10-6-0 0-1 1995 2-2-0 8-8-0 0-0 1996 1-3-0 9-7-0 0-1 1999 2-2-0 10-6-0 1-1<				. ,
1979 0.4-0 7-9-0 0-0 1980 3-1-0 9-7-0 0-1 1981 1-3-0 7-9-0 0-0 1982 3-2-0 5-4-0 1-1 1983 3-1-0 8-8-0 0-0 1984 1-3-0 3-13-0 0-0 1985 3-1-0 7-9-0 0-0 1986 3-1-0 9-7-0 0-0 1987 2-2-0 8-7-0 2-1 1988 3-1-0 11-5-0 1-1 1989 3-1-0 10-6-0 0-1 1990 3-1-0 6-10-0 0-0 1991 2-2-0 8-8-0 0-0 1992 4-0-0 11-5-0 0-1 1993 4-1-0 9-7-0 0-1 1994 3-2-0 10-6-0 0-1 1995 2-2-0 8-8-0 0-0 1996 1-3-0 9-7-0 1-1 1999 2-2-0 10-6-0 1-1<				
1980 3-1-0 9-7-0 0-1 1981 1-3-0 7-9-0 0-0 1982 3-2-0 5-4-0 1-1 1983 3-1-0 8-8-0 0-0 1984 1-3-0 3-13-0 0-0 1985 3-1-0 7-9-0 0-0 1986 3-1-0 9-7-0 0-0 1987 2-2-0 8-7-0 2-1 1988 3-1-0 11-5-0 1-1 1989 3-1-0 10-6-0 0-1 1990 3-1-0 6-10-0 0-0 1991 2-2-0 8-8-0 0-0 1992 4-0-0 11-5-0 0-1 1993 4-1-0 9-7-0 0-1 1994 3-2-0 10-6-0 0-1 1995 2-2-0 8-8-0 0-0 1996 1-3-0 9-7-0 0-1 1997 3-2-0 9-7-0 1-1 1998 4-0-0 15-1-0 1-1<				
1981 1-3-0 7-9-0 0-0 1982 3-2-0 5-4-0 1-1 1983 3-1-0 8-8-0 0-0 1984 1-3-0 3-13-0 0-0 1985 3-1-0 7-9-0 0-0 1986 3-1-0 9-7-0 0-0 1987 2-2-0 8-7-0 2-1 1988 3-1-0 11-5-0 1-1 1989 3-1-0 10-6-0 0-1 1990 3-1-0 6-10-0 0-0 1991 2-2-0 8-8-0 0-0 1992 4-0-0 11-5-0 0-1 1993 4-1-0 9-7-0 0-1 1994 3-2-0 10-6-0 0-1 1995 2-2-0 8-8-0 0-0 1996 1-3-0 9-7-0 0-1 1998 4-0-0 15-1-0 1-1 1999 2-2-0 10-6-0 1-1 2000 1-3-0 1-1-0 0-0				
1982 3-2-0 5-4-0 1-1 1983 3-1-0 8-8-0 0-0 1984 1-3-0 3-13-0 0-0 1985 3-1-0 7-9-0 0-0 1986 3-1-0 9-7-0 0-0 1987 2-2-0 8-7-0 2-1 1988 3-1-0 11-5-0 1-1 1989 3-1-0 10-6-0 0-1 1990 3-1-0 6-10-0 0-0 1991 2-2-0 8-8-0 0-0 1992 4-0 11-5-0 0-1 1993 4-1-0 9-7-0 0-1 1994 3-2-0 10-6-0 0-1 1995 2-2-0 8-8-0 0-0 1996 1-3-0 9-7-0 0-1 1997 3-2-0 9-7-0 1-1 1999 2-2-0 10-6-0 1-1 2000 1-3-0 11-5-0 1-1 2001 4-0-0 5-11-0 0-0<				
1983 3-1-0 8-8-0 0-0 1984 1-3-0 3-13-0 0-0 1985 3-1-0 7-9-0 0-0 1987 2-2-0 8-7-0 2-1 1988 3-1-0 11-5-0 1-1 1989 3-1-0 10-6-0 0-1 1990 3-1-0 6-10-0 0-0 1991 2-2-0 8-8-0 0-0 1992 4-0-0 11-5-0 0-1 1993 4-1-0 9-7-0 0-1 1994 3-2-0 10-6-0 0-1 1995 2-2-0 8-8-0 0-0 1996 1-3-0 9-7-0 0-1 1997 3-2-0 9-7-0 0-1 1998 4-0-0 15-1-0 1-1 1999 2-2-0 10-6-0 1-1 2000 1-3-0 9-7-0 0-1 1999 2-2-0 10-6-0 1-1 2001 4-0-0 5-11-0 0				
1984 1-3-0 3-13-0 0-0 1985 3-1-0 7-9-0 0-0 1986 3-1-0 9-7-0 0-0 1987 2-2-0 8-7-0 2-1 1988 3-1-0 11-5-0 1-1 1989 3-1-0 10-6-0 0-1 1990 3-1-0 6-10-0 0-0 1991 2-2-0 8-8-0 0-0 1992 4-0 11-5-0 0-1 1993 4-1-0 9-7-0 0-1 1994 3-2-0 10-6-0 0-1 1995 2-2-0 8-8-0 0-0 1996 1-3-0 9-7-0 0-1 1997 3-2-0 9-7-0 1-1 1998 4-0-0 15-1-0 1-1 1999 2-2-0 10-6-0 1-1 2000 1-3-0 11-5-0 1-1 2001 4-0-0 5-11-0 0-0 2002 2-2-0 6-10-0 0-				
1985 3-1-0 7-9-0 0-0 1986 3-1-0 9-7-0 0-0 1987 2-2-0 8-7-0 2-1 1988 3-1-0 11-5-0 1-1 1989 3-1-0 10-6-0 0-1 1990 3-1-0 6-10-0 0-0 1991 2-2-0 8-8-0 0-0 1992 4-0-0 11-5-0 0-1 1993 4-1-0 9-7-0 0-1 1994 3-2-0 10-6-0 0-1 1995 2-2-0 8-8-0 0-0 1996 1-3-0 9-7-0 0-1 1997 3-2-0 9-7-0 1-1 1998 4-0-0 15-1-0 1-1 1999 2-2-0 9-7-0 1-1 2000 1-3-0 11-5-0 1-1 2001 4-0-0 5-11-0 0-0 2002 2-2-0 6-10-0 0-0 2003 1-3-0 9-7-0 0-				
1986 3-1-0 9-7-0 0-0 1987 2-2-0 8-7-0 2-1 1988 3-1-0 11-5-0 1-1 1989 3-1-0 10-6-0 0-1 1990 3-1-0 6-10-0 0-0 1991 2-2-0 8-8-0 0-0 1992 4-0-0 11-5-0 0-1 1993 4-1-0 9-7-0 0-1 1994 3-2-0 10-6-0 0-1 1995 2-2-0 8-8-0 0-0 1996 1-3-0 9-7-0 0-1 1997 3-2-0 9-7-0 0-1 1998 4-0-0 15-1-0 1-1 1999 2-2-0 10-6-0 1-1 2000 1-3-0 11-5-0 1-1 2001 4-0-0 5-11-0 0-0 2002 2-2-0 6-10-0 0-0 2003 1-3-0 9-7-0 0-0 2004 2-2-0 8-8-0 1				
1987 2-2-0 8-7-0 2-1 1988 3-1-0 11-5-0 1-1 1989 3-1-0 10-6-0 0-1 1990 3-1-0 6-10-0 0-0 1991 2-2-0 8-8-0 0-0 1992 4-0-0 11-5-0 0-1 1993 4-1-0 9-7-0 0-1 1994 3-2-0 10-6-0 0-1 1995 2-2-0 8-8-0 0-0 1996 1-3-0 9-7-0 0-1 1997 3-2-0 9-7-0 1-1 1998 4-0-0 15-1-0 1-1 1999 2-2-0 10-6-0 1-1 2000 1-3-0 11-5-0 1-1 2001 4-0-0 5-11-0 0-0 2002 2-2-0 6-10-0 0-0 2003 1-3-0 9-7-0 0-0 2004 2-2-0 8-8-0 1-1 2005 3-1-0 9-7-0 0				
1988 3-1-0 11-5-0 1-1 1989 3-1-0 10-6-0 0-1 1990 3-1-0 6-10-0 0-0 1991 2-2-0 8-8-0 0-0 1992 4-0-0 11-5-0 0-1 1993 4-1-0 9-7-0 0-1 1994 3-2-0 10-6-0 0-1 1995 2-2-0 8-8-0 0-0 1996 1-3-0 9-7-0 0-1 1997 3-2-0 9-7-0 1-1 1998 4-0-0 15-1-0 1-1 1999 2-2-0 10-6-0 1-1 2000 1-3-0 11-5-0 1-1 2001 4-0-0 5-11-0 0-0 2002 2-2-0 6-10-0 0-0 2003 1-3-0 11-5-0 1-1 2004 2-2-0 8-8-0 1-1 2005 3-1-0 9-7-0 0-0 2004 2-2-0 8-8-0				
1989 3-1-0 10-6-0 0-1 1990 3-1-0 6-10-0 0-0 1991 2-2-0 8-8-0 0-0 1992 4-0-0 11-5-0 0-1 1993 4-1-0 9-7-0 0-1 1994 3-2-0 10-6-0 0-1 1995 2-2-0 8-8-0 0-0 1996 1-3-0 9-7-0 0-1 1997 3-2-0 9-7-0 1-1 1998 4-0-0 15-1-0 1-1 1999 2-2-0 10-6-0 1-1 2000 1-3-0 11-5-0 1-1 2001 4-0-0 5-11-0 0-0 2002 2-2-0 6-10-0 0-0 2003 1-3-0 11-5-0 1-1 2004 2-2-0 8-8-0 0-1 2004 2-2-0 8-8-0 0-1 2005 3-1-0 9-7-0 0-0 2005 3-1-0 9-7-0 0	1987	2-2-0	8-7-0	2-1
1990 3-1-0 6-10-0 0-0 1991 2-2-0 8-8-0 0-0 1992 4-0-0 11-5-0 0-1 1993 4-1-0 9-7-0 0-1 1994 3-2-0 10-6-0 0-1 1995 2-2-0 8-8-0 0-0 1996 1-3-0 9-7-0 0-1 1997 3-2-0 9-7-0 1-1 1998 4-0-0 15-1-0 1-1 1999 2-2-0 10-6-0 1-1 2000 1-3-0 11-5-0 1-1 2001 4-0-0 5-11-0 0-0 2002 2-2-0 6-10-0 0-0 2003 1-3-0 11-5-0 1-1 2004 2-2-0 8-8-0 1-1 2005 3-1-0 9-7-0 0-0 2004 2-2-0 8-8-0 1-1 2005 3-1-0 9-7-0 0-0 2006 2-1-1 6-10-0 0	1988	3-1-0	11-5-0	1-1
1991 2-2-0 8-8-0 0-0 1992 4-0-0 11-5-0 0-1 1993 4-1-0 9-7-0 0-1 1994 3-2-0 10-6-0 0-1 1995 2-2-0 8-8-0 0-0 1996 1-3-0 9-7-0 0-1 1997 3-2-0 9-7-0 1-1 1998 4-0-0 15-1-0 1-1 1999 2-2-0 10-6-0 1-1 2000 1-3-0 11-5-0 1-1 2001 4-0-0 5-11-0 0-0 2002 2-2-0 6-10-0 0-0 2003 1-3-0 9-7-0 0-0 2004 2-2-0 8-8-0 1-1 2005 3-1-0 9-7-0 0-0 2004 2-2-0 8-8-0 1-1 2005 3-1-0 9-7-0 0-0 2006 2-1-1 6-10-0 0-0 2007 2-2-0 8-8-0 0-0	1989	3-1-0	10-6-0	0-1
1992 4-0-0 11-5-0 0-1 1993 4-1-0 9-7-0 0-1 1994 3-2-0 10-6-0 0-1 1995 2-2-0 8-8-0 0-0 1996 1-3-0 9-7-0 0-1 1997 3-2-0 9-7-0 1-1 1998 4-0-0 15-1-0 1-1 1999 2-2-0 10-6-0 1-1 2000 1-3-0 11-5-0 1-1 2001 4-0-0 5-11-0 0-0 2002 2-2-0 6-10-0 0-0 2003 1-3-0 9-7-0 0-0 2004 2-2-0 8-8-0 1-1 2005 3-1-0 9-7-0 0-0 2004 2-2-0 8-8-0 1-1 2005 3-1-0 9-7-0 0-0 2006 2-1-1 6-10-0 0-0 2007 2-2-0 8-8-0 0-0 2008 1-3-0 10-6-0 0-1 2010 3-1-0 12-4-0 1-1 2010<	1990	3-1-0	6-10-0	0-0
1993 4-1-0 9-7-0 0-1 1994 3-2-0 10-6-0 0-1 1995 2-2-0 8-8-0 0-0 1996 1-3-0 9-7-0 0-1 1997 3-2-0 9-7-0 1-1 1998 4-0-0 15-1-0 1-1 1999 2-2-0 10-6-0 1-1 2000 1-3-0 11-5-0 1-1 2001 4-0-0 5-11-0 0-0 2002 2-2-0 6-10-0 0-0 2003 1-3-0 9-7-0 0-0 2004 2-2-0 8-8-0 1-1 2005 3-1-0 9-7-0 0-0 2006 2-1-1 6-10-0 0-0 2007 2-2-0 8-8-0 0-0 2008 1-3-0 10-6-0 0-1 2009 3-1-0 12-4-0 1-1 2010 3-1-0 12-4-0 1-1 2011 2-2-0 3-13-0 0-0 2011 2-2-0 3-13-0 0-0 201	1991	2-2-0	8-8-0	0-0
1994 3-2-0 10-6-0 0-1 1995 2-2-0 8-8-0 0-0 1996 1-3-0 9-7-0 0-1 1997 3-2-0 9-7-0 1-1 1998 4-0-0 15-1-0 1-1 1999 2-2-0 10-6-0 1-1 2000 1-3-0 11-5-0 1-1 2001 4-0-0 5-11-0 0-0 2002 2-2-0 6-10-0 0-0 2003 1-3-0 9-7-0 0-0 2004 2-2-0 8-8-0 1-1 2005 3-1-0 9-7-0 0-0 2006 2-1-1 6-10-0 0-0 2007 2-2-0 8-8-0 0-0 2008 1-3-0 10-6-0 0-1 2009 3-1-0 12-4-0 1-1 2010 3-1-0 6-10-0 0-0 2011 2-2-0 3-13-0 0-0 2012 1-3-0 10-6-0 0-1 2013 1-3-0 5-10-1 0-0 20	1992	4-0-0	11-5-0	0-1
1995 2-2-0 8-8-0 0-0 1996 1-3-0 9-7-0 0-1 1997 3-2-0 9-7-0 1-1 1998 4-0-0 15-1-0 1-1 1999 2-2-0 10-6-0 1-1 2000 1-3-0 11-5-0 1-1 2001 4-0-0 5-11-0 0-0 2002 2-2-0 6-10-0 0-0 2003 1-3-0 9-7-0 0-0 2004 2-2-0 8-8-0 1-1 2005 3-1-0 9-7-0 0-0 2006 2-1-1 6-10-0 0-0 2007 2-2-0 8-8-0 0-0 2008 1-3-0 10-6-0 0-1 2009 3-1-0 12-4-0 1-1 2010 3-1-0 6-10-0 0-0 2011 2-2-0 3-13-0 0-0 2011 2-2-0 3-13-0 0-0 2011 2-2-0 3-13-0 <td< td=""><td>1993</td><td>4-1-0</td><td>9-7-0</td><td>0-1</td></td<>	1993	4-1-0	9-7-0	0-1
1996 1-3-0 9-7-0 0-1 1997 3-2-0 9-7-0 1-1 1998 4-0-0 15-1-0 1-1 1999 2-2-0 10-6-0 1-1 2000 1-3-0 11-5-0 1-1 2001 4-0-0 5-11-0 0-0 2002 2-2-0 6-10-0 0-0 2003 1-3-0 9-7-0 0-0 2004 2-2-0 8-8-0 1-1 2005 3-1-0 9-7-0 0-0 2006 2-1-1 6-10-0 0-0 2007 2-2-0 8-8-0 0-0 2008 1-3-0 10-6-0 0-1 2009 3-1-0 12-4-0 1-1 2010 3-1-0 6-10-0 0-0 2011 2-2-0 3-13-0 0-0 2011 2-2-0 3-13-0 0-0 2011 2-2-0 3-13-0 0-0 2011 2-2-0 3-13-0 <t< td=""><td>1994</td><td>3-2-0</td><td> 10-6-0</td><td>0-1</td></t<>	1994	3-2-0	10-6-0	0-1
1997	1995	2-2-0	8-8-0	0-0
1997	1996	1-3-0	9-7-0	0-1
1998				
1999 2-2-0 10-6-0 1-1 2000 1-3-0 11-5-0 1-1 2001 4-0-0 5-11-0 0-0 2002 2-2-0 6-10-0 0-0 2003 1-3-0 9-7-0 0-0 2004 2-2-0 8-8-0 1-1 2005 3-1-0 9-7-0 0-0 2006 2-1-1 6-10-0 0-0 2007 2-2-0 8-8-0 0-0 2008 1-3-0 10-6-0 0-1 2009 3-1-0 12-4-0 1-1 2010 3-1-0 6-10-0 0-0 2011 2-2-0 3-13-0 0-0 2012 1-3-0 10-6-0 0-1 2013 1-3-0 5-10-1 0-0 2014 4-0-0 7-9-0 0-0 2015 4-1-0 11-5 0-1 2016 4-0-0 6-5 0-0				
2000 1-3-0 11-5-0 1-1 2001 4-0-0 5-11-0 0-0 2002 2-2-0 6-10-0 0-0 2003 1-3-0 9-7-0 0-0 2004 2-2-0 8-8-0 1-1 2005 3-1-0 9-7-0 0-0 2006 2-1-1 6-10-0 0-0 2007 2-2-0 8-8-0 0-0 2008 1-3-0 10-6-0 0-1 2009 3-1-0 12-4-0 1-1 2010 3-1-0 6-10-0 0-0 2011 2-2-0 3-13-0 0-0 2012 1-3-0 10-6-0 0-1 2013 1-3-0 5-10-1 0-0 2014 4-0-0 7-9-0 0-0 2015 4-1-0 11-5 0-1 2016 4-0-0 6-5 0-0				
2001 4-0-0 5-11-0 0-0 2002 2-2-0 6-10-0 0-0 2003 1-3-0 9-7-0 0-0 2004 2-2-0 8-8-0 1-1 2005 3-1-0 9-7-0 0-0 2006 2-1-1 6-10-0 0-0 2007 2-2-0 8-8-0 0-0 2008 1-3-0 10-6-0 0-1 2009 3-1-0 12-4-0 1-1 2010 3-1-0 6-10-0 0-0 2011 2-2-0 3-13-0 0-0 2012 1-3-0 10-6-0 0-1 2013 1-3-0 5-10-1 0-0 2014 4-0-0 7-9-0 0-0 2015 4-1-0 11-5 0-1 2016 4-0-0 6-5 0-0				
2002 2-2-0 6-10-0 0-0 2003 1-3-0 9-7-0 0-0 2004 2-2-0 8-8-0 1-1 2005 3-1-0 9-7-0 0-0 2006 2-1-1 6-10-0 0-0 2007 2-2-0 8-8-0 0-0 2008 1-3-0 10-6-0 0-1 2009 3-1-0 12-4-0 1-1 2010 3-1-0 6-10-0 0-0 2011 2-2-0 3-13-0 0-0 2012 1-3-0 10-6-0 0-1 2013 1-3-0 5-10-1 0-0 2014 4-0-0 7-9-0 0-0 2015 4-1-0 11-5 0-1 2016 4-0-0 6-5 0-0				
2003 1-3-0 9-7-0 0-0 2004 2-2-0 8-8-0 1-1 2005 3-1-0 9-7-0 0-0 2006 2-1-1 6-10-0 0-0 2007 2-2-0 8-8-0 0-0 2008 1-3-0 10-6-0 0-1 2009 3-1-0 12-4-0 1-1 2010 3-1-0 6-10-0 0-0 2011 2-2-0 3-13-0 0-0 2012 1-3-0 10-6-0 0-1 2013 1-3-0 5-10-1 0-0 2014 4-0-0 7-9-0 0-0 2015 4-1-0 11-5 0-1 2016 4-0-0 6-5 0-0				
2004 2-2-0 8-8-0 1-1 2005 3-1-0 9-7-0 0-0 2006 2-1-1 6-10-0 0-0 2007 2-2-0 8-8-0 0-0 2008 1-3-0 10-6-0 0-1 2009 3-1-0 12-4-0 1-1 2010 3-1-0 6-10-0 0-0 2011 2-2-0 3-13-0 0-0 2012 1-3-0 10-6-0 0-1 2013 1-3-0 5-10-1 0-0 2014 4-0-0 7-9-0 0-0 2015 4-1-0 11-5 0-1 2016 4-0-0 6-5 0-0		–		
2005 3-1-0 9-7-0 0-0 2006 2-1-1 6-10-0 0-0 2007 2-2-0 8-8-0 0-0 2008 1-3-0 10-6-0 0-1 2009 3-1-0 12-4-0 1-1 2010 3-1-0 6-10-0 0-0 2011 2-2-0 3-13-0 0-0 2012 1-3-0 10-6-0 0-1 2013 1-3-0 5-10-1 0-0 2014 4-0-0 7-9-0 0-0 2015 4-1-0 11-5 0-1 2016 4-0-0 6-5 0-0				
2006 2-1-1 6-10-0 0-0 2007 2-2-0 8-8-0 0-0 2008 1-3-0 10-6-0 0-1 2009 3-1-0 12-4-0 1-1 2010 3-1-0 6-10-0 0-0 2011 2-2-0 3-13-0 0-0 2012 1-3-0 10-6-0 0-1 2013 1-3-0 5-10-1 0-0 2014 4-0-0 7-9-0 0-0 2015 4-1-0 11-5 0-1 2016 4-0-0 6-5 0-0				
2007 2-2-0 8-8-0 0-0 2008 1-3-0 10-6-0 0-1 2009 3-1-0 12-4-0 1-1 2010 3-1-0 6-10-0 0-0 2011 2-2-0 3-13-0 0-0 2012 1-3-0 10-6-0 0-1 2013 1-3-0 5-10-1 0-0 2014 4-0-0 7-9-0 0-0 2015 4-1-0 11-5 0-1 2016 4-0-0 6-5 0-0				
2008 1-3-0 10-6-0 0-1 2009 3-1-0 12-4-0 1-1 2010 3-1-0 6-10-0 0-0 2011 2-2-0 3-13-0 0-0 2012 1-3-0 10-6-0 0-1 2013 1-3-0 5-10-1 0-0 2014 4-0-0 7-9-0 0-0 2015 4-1-0 11-5 0-1 2016 4-0-0 6-5 0-0				
2009				
2010 3-1-0 6-10-0 0-0 2011 2-2-0 3-13-0 0-0 2012 1-3-0 10-6-0 0-1 2013 1-3-0 5-10-1 0-0 2014 4-0-0 7-9-0 0-0 2015 4-1-0 11-5 0-1 2016 4-0-0 6-5 0-0				
2011 2-2-0 3-13-0 0-0 2012 1-3-0 10-6-0 0-1 2013 1-3-0 5-10-1 0-0 2014 4-0-0 7-9-0 0-0 2015 4-1-0 11-5 0-1 2016 4-0-0 6-5 0-0				
2012 1-3-0 10-6-0 0-1 2013 1-3-0 5-10-1 0-0 2014 4-0-0 7-9-0 0-0 2015 4-1-0 11-5 0-1 2016 4-0-0 6-5 0-0				
2013				
2014				
2015				
20166-50-0				
iotais 152-97-3 (.610) 455-384-10 (.543) 19-28 (.404)				
	iotais 1	52-97-3 (.610)	455-384-10 (.543)	19-28 (.404)

VIKINGS COACHES

<u>Years</u>	Head Coach	Total Games	Regular Season (%)	Playoffs (%)	Overall (%)
1961-66	Norm Van Brocklin	84	29-51-4 (.369)	0-0-0 (.000)	29-51-4 (.369)
1967-83, 1985	Bud Grant	281	158-96-5 (.618)	10-12-0 (.454)	168-108-5 (.607)
1984	Les Steckel	16	3-13-0 (.188)	0-0-0 (.000)	3-13-0 (.188)
1986-91	Jerry Burns	101	52-43-0 (.547)	3-3-0 (.500)	55-46-0 (.544)
1992-2001	Dennis Green	171	97-62-0 (.610)	4-8-0 (.333)	101-70-0 (.591)
2002-05	Mike Tice	67	32-33-0 (.492)	1-1-0 (.500)	33-34-0 (.493)
2006-2010	Brad Childress	77	39-35-0 (.527)	1-2-0 (.333)	40-37-0 (.519)
2010-2013	Leslie Frazier	55	21-32-1 (.398)	0-1-0 (.000)	21-33-1 (.391)
2014-Present	Mike Zimmer	44	24-19-0 (.558)	0-1-0 (.000)	24-20-0 (.545)

VIKINGS 2016 MEDIA INFORMATION



VIKINGS PUBLIC RELATIONS STAFF



Bob Hagan Exec. Director of PR612-327-7069
haganbatvikings.nfl.net



Tom West Asst. Director of PR 612-327-7075 westtatvikings.nfl.net



Jeff Anderson Exec. Director of Communications 612-247-4482 andersonjatvikings.nfl.net



Jon Ekstrom PR Manager 612-418-6265 ekstromjatvikings.nfl.net



Sam Newton PR Assistant 612-965-4712 newtonsatvikings.nfl.net



Lester Bagley
Exec.VP of Public Affairs &
Stadium Devlopment
612-237-7560
bagleylatvikings.nfl.net



Kelly Kleine College Scouting Assistant 612-619-4976 kleinekatvikings.nfl.net



Chase Russell PR Intern 612-718-4093 russellcatvikings.nfl.net



Walt Scher PR Intern 612-518-8963 scherwatvikings.nfl.net



Chuck Whitlock PR/Digital Media Intern 612-210-0074 whitlockcatvikings.nfl.net

WEEKLY MEDIA SCHEDULE

The typical Vikings weekly media schedule during the season is below:

MONDAY

12:15 p.m. - Open Locker Room 2:00 p.m. - Zimmer Press Conference

TUESDAY

Players Day Off - No Media Access

WEDNESDAY

11:35 a.m. - Zimmer Available 11:05 - 11:50 a.m. - Open Locker Room 1:00 - Practice*

THURSDAY

11:00 a.m. - Turner/Edwards/Priefer Available 11:05 a.m. - 11:50 p.m. - Open Locker Room/Peterson 1:00 - Practice*

FRIDAY

11:00 a.m. - Practice*

12:30 p.m. - Coach Zimmer Press Conference 12:30 p.m. - 1:15 p.m. - Open Locker Room

SATURDAY

No Media Access

SUNDAY

Post-Game - Coach Zimmer Press Conference Post-Game - Open Locker Room

* Practice is open to media through individual drills **Practice schedule subject to change**

VIKINGS ON THE WEB

The Minnesota Vikings official website, which can be viewed at http://www.vikings.com, provides Vikings fans with everything they need to follow their favorite team. Vikings.com is one of the league's most trafficked sites and is the only place on the web that provides complete video and audio of all Vikings press conferences. Additionally, the website provides unique and exclusive written and video content that can only be found on Vikings.com.

Vikings media members can find stats, press releases, weekly game releases and updated rosters under the press tab.

COACH ZIMMER PRESS CONFERENCES



Head Coach **Mike Zimmer** will be available in the fieldhouse or on the outdoor practice field on Mondays, Wednesdays and Fridays during the regular season.

COORDINATOR AVAILABILITY



Offensive Coordinator **Norv Turner**, Defensive Coordinator **George Edwards** and Special Teams Coordinator **Mike Priefer** will be available every Thursday during the regular season. All other interview requests for coordinators should be directed to a member of the PR staff.

ASSISTANT COACH AVAILABILITY



All position coach interviews must be scheduled through the PR department a day in advance. Position coaches are available for questions on specific players and the position group but coordinators will always serve as the primary spokesmen in their areas.

VIKINGS 2016 MEDIA INFORMATION



PRESS BOX

- * The press box is located above the Sid Hartman media entrance on the southeast side of the stadium. Media check-in and elevators are located directly inside the media entrance.
- * Seating charts and booth locations are located in the press box along with wireless internet information.
- * Pre-game meal and halftime snack will be available in the back of the press box.
- Vikings PR representatives will be located in seats 9-12 in row 2 of the main press box.
- * The visiting team PR staff is located in seats 41-44 in row 2 of the main press box.
- Play-by-play account, statistics and quotes will be distributed in the press box during and after the game.
- * For field/locker room access, take the elevators to -2 and follow the signage to your respective area.

STILL PHOTO/TV CAMERA/PRE-POST

- * There are three photo workrooms located inside the stadium. The main photo workroom is located by the broadcast compound on level -2. All seats will be assigned in this area. The 2nd area is the postgame press conference room for the Vikings that is located on level -2. Tables will be placed along the wall to serve as work stations. All seats along the tables will be assigned. The 3rd, and largest, area is the broadcast dining room. We will have access to this space 2 hours prior to kickoff after the Network TV meal has been served. This room is located next to the main photo workroom. This room will be open seating and is best for media that have pre/post area and that are not taking still photographs during the game.
- * All media members with a pre/post credential will be staged in either the Vikings press conference room of the broadcast dining room during the game. Media with a pre/post credential will not have access to the press box but will have access to both locker rooms and press conference rooms following the game.
- * Prior to going on the field, photographers must sign a liability waiver upon entering the Sid Hartman media entrance. If you need to check out a photo vest or register your wireless frequency this must also be done at the media entrance prior to entering the field.
- * Photographers, videographers and media members with a pre/post credential will have access to one meal on game day. Waters will be provided throughout the day in the photo workrooms.
- * Wireless internet and the ability to watch the game on TV is available in all photo workrooms.

POST GAME FIELD/LOCKER ROOM/PRESS CONFERENCE ACCESS

- * Media members are allowed on the field to interview Vikings players coming off the field.
- Both home and visiting locker rooms will open approximately 10 minutes after the game.
- * The Vikings press conference room is directly across from the locker room on level -2.
- * Head Coach Mike Zimmer will address the media following every game. Quarterbacks and notable players will also address the media.
- * Post-game transcripts will be available in the press box after the game.

VIKINGS MEDIA-ONLY FTP SITE

The Minnesota Vikings media-only FTP site is designed to assist media members with their daily coverage needs. Along with access to audio files from press conferences, the site includes team logos, coach and player headshots, press releases, year-by-year media guides, among other media-related items. For more information on the FTP site, media members may contact Vikings Public Relations Assistant Sam Newton at 952-828-8382 or newtonsatvikings.nfl.net.

VIKINGS MEDIA-ONLY FTP SITE INSTRUCTIONS

FIREFOX/CHROME

- 1) Enter the URL ftp://vikings.flashspot.tv/
- 2) Enter the following username and password (case sensitive) when prompted:

Username: vPR-Read Password: M!nn3apolis-612

INTERNET EXPLORER

- 1) Enter the URL ftp://vikings.flashspot.tv/
- 2) Enter the following username and password (case sensitive) when prompted:

Username: vPR-Read Password: M!nn3apolis-612

Vikings online content (media guides, weekly books, schedule notes, draft guides and more) visit http://vikings.1stroundmediagroup.com/weeklybooks/

ONLINE DIGITAL MEDIA GUIDE

For instant access to the Minnesota

- Page will refresh and appear like the example below. Click the 'Page' dropdown and select 'Open FTP Site in Windows Explorer.'
- A new pop up window will open. Enter the same username and password as above (may have to enter it twice).
- 5) FTP site will open via Windows Explorer and folders/files can be navigated/downloaded.



U.S. BANK STADIUM INAUGURAL SEASON

VIKINGS VITALS

- Offensive and Defensive Statistics
 - Rosters and Depth Chart
 - · Participation Chart
 - · How The Vikings Were Built
 - · Roster Moves
 - · Game-By-Game Statistics
 - The Last Time

VIKINGS 2016 REGULAR SEASON STATISTICS



Won 6, Lost 5			
9/11	W, 25-16	at Tennessee	63,816
9/18	W, 17-14	vs Green Bay	66,813
9/25	W, 22-10	at Carolina	73,813
10/3	W, 24-10	vs NY Giants	66,690
10/9	W, 31-13	vs Houston	66,683
10/23	L, 10-21	at Philadelphia	69,596
10/31	L, 10-20	at Chicago	60,422
11/6	L, 16-22 (OT)	vs Detroit	66,807
11/13	L, 20-26	at Washington	78,216
11/20	W, 30-24	vs Arizona	66,808
11/24	L, 16-13	at Detroit	63,793

11/24 L, 1	6-13	at E	Detroit		63,7	63,793				
Total First Downs		Minnesota 197	Op	ponent 208						
Rushing		49		57						
Passing		129		128						
Penalty		19		23						
3rd Down: Made/A	tt	58/150		57/146						
3rd Down Pct.		38.7%		39.0%						
4th Down: Made/A	tt	5/12		1/10						
4th Down Pct.		41.7%		10.0%						
Possession Avg.		30:42		29:18						
Total Net Yards		3244		3377						
Avg. Per Game		294.9		307.0						
Total Plays		682		694						
Avg. Per Play		4.8		4.9						
Net Yards Rushing		782		1102						
Avg. Per Game		71.1		100.2						
Total Rushes		275		260						
Net Yards Passing		2462		2275						
Avg. Per Game		223.8		206.8						
Sacked/Yards Lost		26/189		28/220						
Gross Yards		2651		2495						
Attempts/Completi	ons	381/266	4	06/235						
Completion Pct.		69.8%		57.9%						
Had Intercepted		3		12						
Punts/Average		56/44.5	5	0/46.4						
Net Punting Avg.		41.1		39.5						
Penalties/Yards		72/620	6	51/508						
Fumbles/Ball Lost		11/5		14/8						
Touchdowns		25		19						
Rushing		7		5						
Passing		12		13						
Returns		6		1						
Score By Periods	Q1	Q2	Q3	Q4	OT	Pts				
Vikings	37	75	49	57	0	218				
Opponents	47	64	20	55	6	192				
e a a de a			р.		DAT		2Pt	Pts		
Scoring	TD	Ru	Pa	Rt	PAT	FG				
B.Walsh	0	0	0	0	15/19	12/16	0	51		
K.Rudolph	5	0	5	0	0/0	0/0	0	30		
M.Asiata	5	5	0	0	0/0	0/0	0	30		
A.Thielen	3	0	3	0	0/0	0/0	0	18		
C.Patterson	3	0	2	1	0/0	0/0	0	18		
K.Forbath	0	0	0	0	4/5	3/3	0	13		
M.Sherels	2	0	0	2	0/0	0/0	0	12		
S.Diggs	2	0	2	0	0/0	0/0	0	12		
D.Hunter	1	0	0	1	0/0	0/0	0	8		
J.McKinnon	1	1	0	0	0/0	0/0	1	8		
E.Kendricks	1	0	0	1	0/0	0/0	0	6		
X.Rhodes	1	0	0	1	0/0	0/0	0	6		
R.Ellison										
	1	1	0	0	0/0	0/0	0	6		
Vikings Opponents		1 7 5	0 12 13	0 6 1	0/0 19/24 16/16	0/0 15/19 20/22	0 1 1	6 218 192		

2-Pt. Conversions: Team 1/1, Opponents: 1/2

Sacks: D.Hunter 7.5, E.Griffen 6.0, B.Robison 5.0, L.Joseph 3.0, H.Smith 2.0, A.Barr 2.0,

T.Johnson 2.0, A.Sendejo 0.5 Vikings: 28.0, Opponents: 26.0

RUSHING J.McKinnon M.Asiata A.Peterson R.Hillman C.Patterson Z.Line A.Thielen S.Diggs S.Hill R.Ellison S.Bradford Vikings Opponents	No. 106 90 31 18 5 7 1 3 2 1 11 275 260	Yds 316 287 50 50 37 15 11 10 8 1 -3 782 1102	Avg 3.0 3.2 1.6 2.8 7.4 2.1 11.0 3.3 4.0 1.0 -0.3 2.8 4.2	25 29 9 14 22 5 11 12 9 1t 5 29	TE 1 1 5 0 0 0 0 0 0 0 0 0 0 0 0 0 0 0 0 0			
RECEIVING S.Diggs K.Rudolph A.Thielen C.Patterson M.Asiata J.McKinnon C.Johnson R.Ellison J.Wright R.Hillman A.Peterson L.Treadwell M.Pruitt S.Bradford Z.Line Vikings Opponents	No. 67 48 45 39 22 15 9 7 5 4 2 1 1 0 266 235	Yds 747 468 571 324 171 88 113 51 41 43 7 15 7 5 0 2651 2495	Avg 11.1 9.8 12.7 8.3 7.8 5.9 12.6 7.3 8.2 10.8 3.5 15.0 7.0 0 10.0	Long 46 22 36t 30 31 41 40 21 11 32 7 15 7 5 0 46 67	TE 2 2 2 2 2 2 2 2 2 2 2 2 2 2 2 2 2 2 2	2 2 2 2 2 2 2 2 2 2 2 2 2 2 2 2 2 2 2 2		
INTERCEPTIONS X.Rhodes A.Sendejo T.Waynes E.Kendricks C.Greenway T.Johnson T.Newman Vikings Opponents	No. 4 2 2 1 1 1 1 1 1 2 3	Yds 129 18 4 77 17 4 0 249 35	Avg 32.3 9.0 2.0 77.0 17.0 4.0 0.0 20.8 11.7	Long 100t 16 4 77t 17 4 0 100t 22	1 0 0 1 0 0 0 2 0)		
PUNTING J.Locke Vikings Opponents	56 2	Yds 2493 2 493 2 320	Avg 44.5 44.5 46.4	Net 41.1 41.1 39.5	TB 3 3 3	28 28 28 17	Lg 72 72 64	B 0 0 0
PUNT RETURNS M.Sherels S.Diggs A.Thielen C.Patterson Vikings Opponents		Ret 17 6 3 0 26 17	FC 10 1 3 0 14 23	Yds 227 45 4 9 285 134	Avg 13.4 7.5 1.3 0 11.0 7.9	79t 19 4 9 79t 32	TD 2 0 0 0 2 0 0	
KICKOFF RETUR C.Patterson M.Sherels C.Johnson L.Treadwell Vikings Opponents	NS No. 16 2 1 1 20 24	Yds 500 35 16 0 551 647	Avg 31.3 17.5 16.0 0.0 27.6 27.0	Long 104t 18 16 0 104t 98t		1 0 0 0 1 1		
FIELD GOALS B.Walsh K.Forbath Vikings Opponents	0 16 1	1/1 0/0 1/1 0/0	20-29 3 1/1 2/2 3/3 5/5	5/6 1/1 6/7 7/7	4/6 0/0 4/6 5/5	50+ 1/2 0/0 1/2 3/5		

Fumbles Lost: S.Bradford 3, A.Sendejo 1, M.Sherels 1 Total: 5

Opponent Fumble Recoveries: A.Sendejo 2, H.Smith 1, S.Stephen 1, A.Barr 1, D.Hunter 1, M.Sherels 1, E.Griffen 1 Total: 8

Walsh: (37WL, 56WL, 50, 33, 45, 30) (46) (28, 31) (46WL, 44) (19) (48) (30) (33, 46B) ()

Opponent: (28) () (48, 54RU) (40) (51WR, 38, 30) (35, 21) (30, 28) (47, 53, 58) (30, 37, 50, 28) (34) (29, 48, 40)

PASSING	Att	Cmp	Yds	Cmp%	Yds/Att	TD	TD%	Int	Int%	Long	Sack	Rating
S.Bradford	348	248	2415	71.3%	6.9	12	3.4%	3	0.9%	46	26/189	98.3
S.Hill	33	18	236	54.5%	7.2	0	0.0%	0	0.0%	33	0/0	77.3
Vikings	381	266	2651	69.8%	7.0	12	3.1%	3	0.8%	46	26/189	96.5
Opponents	406	235	2495	57.9%	6.1	13	3.2%	12	3.0%	67	28/220	74.3

VIKINGS 2016 REGULAR SEASON STATISTICS



	TKL	AST	СОМВ	TFL	SACK	QBH	FF	FR	INT	PD
Harrison Smith	56	33	89	3	2.0	5	0	2	0	3
Eric Kendricks	49	20	69	4	0.0	0	1	0	1	9
Linval Joseph	31	33	64	6	3.0	25	2	0	0	0
Anthony Barr	46	15	61	4	2.0	16	0	1	0	3
Andrew Sendejo	29	25	54	1	0.5	1	0	2	2	4
Trae Waynes	38	8	46	1	0.0	0	0	0	2	11
Captain Munnerlyn	29	11	40	2	0.0	0	1	0	0	2
Everson Griffen	25	15	40	8	6.0	50	1	1	0	0
Danielle Hunter	17	18	35	8	7.5	34	1	1	0	1
Shamar Stephen	17	17	34	1	0.0	9	0	1	0	0
Xavier Rhodes	24	9	33	1	0.0	0	1	0	4	11
Chad Greenway	20	13	33	2	0.0	0	0	0	1	1
Terence Newman	25	6	31	1	0.0	1	0	0	1	6
Brian Robison	16	7	23	8	5.0	21	2	0	0	1
Tom Johnson	12	7	19	5	2.0	39	0	0	1	1
Mackensie Alexander	5	1	6	0	0.0	0	0	0	0	1
Audie Cole	5	1	6	0	0.0	0	0	0	0	0
Anthony Harris	3	2	5	0	0.0	0	0	0	0	0
Emmanuel Lamur	2	1	3	0	0.0	0	0	0	0	0
Marcus Sherels	0	0	0	0	0.0	0	0	0	0	1
Justin Trattou	0	0	0	0	0.0	1	0	0	0	0
TOTALS	450	248	698	55	28	202	9	8	12	55

SACKS

	SACKS
D. Hunter	7.5
E. Griffen	6.0
B. Robison	5.0
L. Joseph	3.0
T. Johnson	2.0
H. Smith	2.0
A. Barr	2.0
A. Sendejo	0.5
TOTALS	28.0

TACKLES FOR LOSS

	TFL
D. Hunter	8
E. Griffen	8
B. Robison	8
L. Joseph	6
T. Johnson	5
A. Barr	4
E. Kendricks	4
H. Smith	3
C. Munnerlyn	2
C. Greenway	2
T. Newman´	1
X. Rhodes	1
S. Stephen	1
T. Waynes	1
A. Sendejo	1
TOTALS	55

QUARTERBACK HURRIES

	QBH
E. Griffen	50
T. Johnson	39
D. Hunter	34
L. Joseph	25
B. Robison	21
A. Barr	16
S. Stephen	9
H. Smith	9 5
T. Newman	1
J. Trattou	1
A. Sendejo	1
TOTALS	202

PASSES DEFENSED

	PD
X. Rhodes	11
T. Waynes	11
E. Keńdricks	9
T. Newman	6
A. Sendejo	4
A. Barr	3
H. Smith	3
C. Munnerlyn	2
C. Greenway	1
B. Robison	1
M. Sherels	1
M. Alexander	1
D. Hunter	1
T. Johnson	1
TOTALS	55

INTERCEPTIONS

	INTS - YDS
X. Rhodes	4 - 129
A. Sendejo	2 - 18
T. Waynes	2 - 4
E. Keńdricks	1 - 77
C. Greenway	1 - 17
T. Johnson	1 - 4
T. Newman	1 - 0
TOTALS	12 - 249

SPECIAL TEAMS

	SOLO	AST	тот	FF	FR	BL
A. Harris	5	2	7	0	0	0
E. Lamur	2	5	7	0	0	0
A. Cole	3	3	6	0	0	0
K. Brothers	5	0	5	0	0	0
T. Waynes	4	0	4	0	0	0
C. Patterson	3	1	4	0	0	0
A. Sendejo	2	2	4	0	0	0
A. Thielen	3	0	3	0	0	0
M. Sherels	2	1	3	0	1	0
J. Kearse	2	1	3	0	0	0
J. Trattou	2	1	3	0	0	0
E. Robinson	1	2	3	0	0	0
J. McKinnon	1	1	2	0	0	0
D. Hunter	1	1	2	0	0	0
C. Johnson	1	1	2	0	0	0
Z. Line	1	0	1	0	0	0
R. Ellison	1	0	1	0	0	0
J. Berger	1	0	1	0	0	0
K. Forbath	1	0	1	0	0	0
J. Locke	1	0	1_	0	0	0
M. Alexander	0	1	1_	0	0	0
TOTALS	42	22	64	0	1	0

VIKINGS 2016 ALPHABETICAL ROSTER



UPDATED: NOVEMBER 27, 2016

No.	Name	Pos	Ht	Wt	Age	Birthdate	Ехр	College	HS Hometown	Acquired
20	Alexander, Mackensie	CB	5-10	192	23	11/12/93	R	Clemson	Immokalee, FL	D2'16
44	Asiata, Matt	RB	6-0	219	29	7/24/87	5	Utah	Santa Ana, CA	FA '12
55	Barr, Anthony	LB	6-5	255	24	3/18/92	3	UCLA	San Pedro, CA	D1a'14
64	Beavers, Willie	G	6-5	322	23	10/2/93	R	Western Michigan	Southfield, MI	D4'16
61	Berger, Joe	C	6-5	305	34	5/25/82	12	Michigan Tech	Newaygo, MI	FA '11
76	Boone, Alex	G	6-8	310	29	5/4/87	7	Ohio State	Lakewood, OH	UFA '16
8	Bradford, Sam	QB	6-4	224	29	11/8/87	7	Oklahoma	Oklahoma City, OK	T (PHI) '16
40	Brothers, Kentrell	LB	6-1	242	23	2/8/93	R	Missouri	Edmond, OK	D5 '16
68	Clemmings, T.J.	T	6-5	309	25	11/18/91	2	Pittsburgh	Teaneck, N.J.	D4'15
57	Cole, Audie	LB	6-5	248	27	6/1/89	5	NC State	Monroe, MI	D7a'12
14	Diggs, Stefon	WR	6-0	191	22	11/29/93	2	Maryland	Gaithersburg, MD	D5b'15
62	Easton, Nick	C	6-3	303	24	6/16/92	2	Harvard	Lenoir, N.C.	T (SF) '15
85	Ellison, Rhett	TE	6-5	250	28	10/3/88	5	Southern California	Portola Valley, CA	D4b112
73	Floyd, Sharrif	DT	6-3	311	25	5/28/91	4	Florida	Philadelphia, PA	D1a'13
2	Forbath, Kai	K	5-11	197	29	9/2/87	5	UCLA	Santa Monica, CA	FA '16
63	Fusco, Brandon	G	6-4	306	28	7/26/88	6	Slippery Rock	Cranberry Township, PA	D6c'11
52	Greenway, Chad	LB	6-3	237	33	1/12/83	11	lowa	Mt. Vernon, S.D.	D1 '06
97	Griffen, Everson	DE	6-3	273	28	12/22/87	7	Southern California	Avondale, AZ	D4'10
41	Harris, Anthony	S	6-1	192	25	10/9/91	2	Virginia	Chesterfield, VA	UDFA'15
6	Heinicke, Taylor	QB	6-1	210	23	3/15/93	2	Old Dominion	Suwanee, GA	UDFA '15
69	Hill, Rashod	T	6-6	313	24	1/12/92	R	Southern Mississippi	Jacksonville, FL	PS (JAX) '16
13	Hill, Shaun	QB	6-3	230	36	1/9/80	15	Maryland	Parsons, KS	FA '15
99	Hunter, Danielle	DE	6-5	252	22	10/29/94	2	LSU	Katy, TX	D3 '15
12	Johnson, Charles	WR	6-2	217	27	2/27/89	4	Grand Valley State	Erlanger, KY	PS (CLE) '14
92	Johnson, Tom	DT	6-3	288	32	8/30/84	6	Southern Mississippi	Moss Point, MS	FA '14
98	Joseph, Linval	DT	6-4	329	28	10/10/88	7	East Carolina	Gainesville, FL	FA '14
27	Kearse, Jayron	S	6-4	215	22	2/11/94	R	Clemson	Ft. Myers, FL	D7b'16
54	Kendricks, Eric	LB	6-0	232	24	2/29/92	2	UCLA	Fresno, CA	D2'15
67	Kerin, Zac	G	6-5	305	25	8/13/91	2	Toledo	Lewis Center, OH	UDFA'14
59	Lamur, Emmanuel	LB	6-4	245	27	6/8/89	5	Kansas State	West Palm Beach, FL	UFA '16
48	Line, Zach	FB	6-1	233	26	4/26/90	4	SMU	Oxford, MI	UDFA'13
18	Locke, Jeff	Р	6-0	195	27	9/27/89	4	UCLA	Glendale, AZ	D5′13
47	McDermott, Kevin	LS	6-5	240	26	1/12/90	4	UCLA	Nashville, TN	FA '15
21	McKinnon, Jerick	RB	5-9	205	24	5/3/92	3	Georgia Southern	Marietta, GA	D3b'14
89	Morgan, David	TE	6-4	265	23	5/19/93	R	Texas-San Antonio	Marble Falls, TX	D6b'16
24	Munnerlyn, Captain	CB	5-9	195	28	4/10/88	8	South Carolina	Mobile, AL	FA '14
23	Newman, Terence	CB		197	38	9/4/78	14	Kansas State	Salina, KS	FA '15
84	Patterson, Cordarrelle	WR	6-2		25	3/17/91	4	Tennessee	Rockhill, S.C.	D1c'13
29	Rhodes, Xavier	CB	6-1	218	26	6/19/90	4	Florida State	Miami, FL	D1b′13
51	Robinson, Edmond	LB	6-3	245	24	2/23/92	2	Newberry	Wadmalaw Island, S.C.	D7b′15
96	Robison, Brian	DE	6-3	259	33	4/27/83	10	Texas	Splendora, TX	D4'07
82	Rudolph, Kyle	TE	6-6	265	27	11/9/89	6	Notre Dame	Cincinnati, OH	D2′11
34	Sendejo, Andrew	S	6-1	210	29	9/9/87	6	Rice	San Antonio, TX	FA '11
35	Sherels, Marcus	CB		175	29	9/30/87	6	Minnesota	Rochester, MN	UDFA'10
<u>78</u>	Sirles, Jeremiah	T		315	25	8/8/91	3	Nebraska	Lakewood, CO	T (SD) '15
22	Smith, Harrison	S		214	27	2/2/89	5	Notre Dame	Knoxville, TN	D1b′12
93	Stephen, Shamar	DT	6-5	310	25	2/25/91	3	Connecticut	Westbury, N.Y.	D7a′14
19	Thielen, Adam	WR	6-2		26	8/22/90	3	Minnesota State	Detroit Lakes, MN	UDFA'13
94	Trattou, Justin	DE	6-4	258	28	8/28/88	5	Florida	Ramsey, N.J.	FA '13
11	Treadwell, Laquon	WR	6-2	215	21	6/14/95	R	Mississippi	Crete, IL	D1 '16
26	Waynes, Trae	CB		190	24	7/25/92	2	Michigan State	Kenosha, WI	D1 '15
91	Weatherly, Stephen	DE	6-5	265	22	3/19/94	R	Vanderbilt	Snellville, GA	D7a'16
17	Wright, Jarius	WR	5-10	191	26	11/25/89	5	Arkansas	Warren, AR	D4a112

ACTIVE ROSTER - 53

2016 MINNESOTA VIKINGS COACHING STAFF

Head Coach: Mike Zimmer

Coordinators: George Edwards (Defensive Coordinator), Mike Priefer (Special Teams Coordinator), Pat Shurmur (Interim Offensive Coordinator). Assistants: Ryan Ficken (Assistant Special Teams), Hank Fraley (Assistant Offensive Line), Jonathan Gannon (Assistant Defensive Backs), Jerry Gray (Defensive Backs), Jeff Howard (Defensive Assistant), Jeff Hurd (Assistant Strength & Conditioning Coach), Andrew Janocko (Quality Control - Offense), Chaz Mahle (Assistant Stength & Conditioning Coach), Andre Patterson (Defensive Line), Drew Petzing (Assistant Wide Receivers), Robert Rodriguez (Assistant Defensive Line), Brent Salazar (Strength & Conditioning Coach), Tony Sparano (Offensive Line), Kevin Stefanski (Running Backs), George Stewart (Wide Receivers), Scott Turner (Quarterbacks), Adam Zimmer (Linebackers).

VIKINGS 2016 NUMERICAL ROSTER

Pos Ht Wt Age Birthdate Exp College

UPDATED: NOVEMBER 27, 2016

No. Name



Acquired

HS Hometown

2	Name	POS	Ht	VVT	Age	Birtnaate	Exp	College	H5 Hometown	Acquirea
	Kai Forbath	K	5-11	197	29	9/2/87	5	UCLA	Santa Monica, CA	FA'16
6	Taylor Heinicke	QB	6-1	210	23	3/15/93	2	Old Dominion	Suwanee, GA	UDFA'15
8	Sam Bradford	QB	6-4	224	29	11/8/87	7	Oklahoma	Oklahoma City, OK	T (PHI) '16
11	Laquon Treadwell	WR	6-2	215	21	6/14/95	R	Mississippi	Crete, IL	D1'16
12	Charles Johnson	WR	6-2	217	27	2/27/89	4	Grand Valley State	Erlanger, KY	PS (Cle.) '14
13	Shaun Hill	QB	6-3	230	36	1/9/80	15	Maryland	Parsons, KS	FA '15
14	Stefon Diggs	WR	6-0	191	22	11/29/93	2	Maryland	Gaithersburg, MD	D5b'15
						11/25/89				
17	Jarius Wright	WR	5-10	191	26		5	Arkansas	Warren, AR	D4a '12
18	Jeff Locke	Р	6-0	195	27	9/27/89	4	UCLA	Glendale, AZ	D5'13
19	Adam Thielen	WR	6-2	200	26	8/22/90	3	Minnesota State	Detroit Lakes, MN	UDFA '13
20	Mackensie Alexander	CB	5-10	192	23	11/12/93	R	Clemson	Immokalee, FL	D2'16
21	Jerick McKinnon	RB	5-9	205	24	5/3/92	3	Georgia Southern	Marietta, GA	D3b'14
22	Harrison Smith	S	6-2	214	27	2/2/89	5	Notre Dame	Knoxville, TN	D1b'12
		CB	5-10	197	38	9/4/78	14	Kansas State	Salina, KS	FA'15
23	Terence Newman									
24	Captain Munnerlyn	CB	5-9	195	28	4/10/88	8	South Carolina	Mobile, AL	FA '14
26	Trae Waynes	CB	6-0	190	24	7/25/92	2	Michigan State	Kenosha, WI	D1'15
27	Jayron Kearse	S	6-4	215	22	2/11/94	R	Clemson	Ft. Myers, FL	D7b '16
29	Xavier Rhodes	CB	6-1	218	26	6/19/90	4	Florida State	Miami, FL	D1b'13
34	Andrew Sendejo	S	6-1	210	29	9/9/87	6	Rice	San Antonio, TX	FA '11
	Marcus Sherels	CB	5-10	175	29	9/30/87	6	Minnesota	Rochester, MN	UDFA'10
35									•	
40	Kentrell Brothers	LB	6-1	242	23	2/8/93	R	Missouri	Edmond, OK	D5'16
41	Anthony Harris	S	6-1	192	25	10/9/91	2	Virginia	Chesterfield, VA	UDFA 15
44	Matt Asiata	RB	6-0	219	29	7/24/87	5	Utah	Santa Ana, CA	FA '12
47	Kevin McDermott	LS	6-5	240	26	1/12/90	4	UCLA	Nashville, TN	FA '15
48	Zach Line	FB	6-1	233	26	4/26/90	4	SMU	Oxford, MI	UDFA'13
51	Edmond Robinson	LB	6-3	245	24	2/23/92	2	Newberry	Wadmalaw Island, S.C.	D7b '15
52	Chad Greenway	LB	6-3	237	33	1/12/83	11	lowa	Mt. Vernon, S.D.	D1'06
54	Eric Kendricks	LB	6-0	232	24	2/29/92	2	UCLA	Fresno, CA	D2'15
55	Anthony Barr	LB	6-5	255	24	3/18/92	3	UCLA	San Pedro, CA	D1a'14
57	Audie Cole	LB	6-5	248	27	6/1/89	5	NC State	Monroe, MI	D7a '12
59	Emmanuel Lamur	LB	6-4	245	27	6/8/89	5	Kansas State	West Palm Beach, FL	UFA '16
61	Joe Berger	C	6-5	305	34	5/25/82	12	Michigan Tech	Newaygo, MI	FA'11
62	Nick Easton	C	6-3	303	24	6/16/92	2	Harvard	Lenoir, N.C.	T (SF) '15
63	Brandon Fusco	G	6-4	306	28	7/26/88	6	Slippery Rock	Cranberry Township, PA	D6c'11
64	Willie Beavers	G	6-5	322	23	10/2/93	R	Western Michigan	Southfield, MI	D4'16
67	Zac Kerin	G	6-5	305	25	8/13/91	2	Toledo	Lewis Center, OH	UDFA'14
68	T.J. Clemmings	T	6-5	309	25	11/18/91	2	Pittsburgh	Teaneck, N.J.	D4'15
69	Rashod Hill	Т	6-6	313	24	1/12/92	R	Southern Mississippi	Jacksonville, FL	PS (JAX) '16
73	Sharrif Floyd	DT	6-3	311	25	5/28/91	4	Florida	Philadelphia, PA	D1a'13
	,									
<u>76</u>	Alex Boone	<u>G</u>	6-8	310	29	5/4/87	7	Ohio State	Lakewood, OH	UFA '16
78	Jeremiah Sirles	T	6-6	315	25	8/8/91	3	Nebraska	Lakewood, CO	T (SD) '15
82	Kyle Rudolph	TE	6-6	265	27	11/9/89	6	Notre Dame	Cincinnati, OH	D2'11
84	Cordarrelle Patterson	WR	6-2	220	25	3/17/91	4	Tennessee	Rockhill, S.C.	D1c'13
85	Rhett Ellison	TE	6-5	250	28	10/3/88	5	Southern California	Portola Valley, CA	D4b '12
89	David Morgan	TE	6-4	265	23	5/19/93	R	Texas-San Antonio	Marble Falls, TX	D6b '16
							R			
91	Stephen Weatherly	DE	6-5	265	22	3/19/94		Vanderbilt	Snellville, GA	D7a'16
92	Tom Johnson	DT	6-3	288	32	8/30/84	6	Southern Mississippi	Moss Point, MS	FA '14
93	Shamar Stephen	DT	6-5	310	25	2/25/91	3	Connecticut	Westbury, N.Y.	D7a '14
94	Justin Trattou	DE	6-4	258	28	8/28/88	5	Florida	Ramsey, N.J.	FA '13
96	Brian Robison	DE	6-3	259	33	4/27/83	10	Texas	Splendora, TX	D4'07
	Everson Griffen					12/22/87	7	Southern California		
				273	28				Avondale A7	D4'10
97		DE	6-3	273	28				Avondale, AZ	D4'10
98	Linval Joseph	DE DT	6-3 6-4	329	28	10/10/88	7	East Carolina	Gainesville, FL	FA '14
		DE	6-3							
98 99	Linval Joseph	DE DT	6-3 6-4	329	28	10/10/88	7	East Carolina	Gainesville, FL Katy, TX	FA '14
98 99	Linval Joseph Danielle Hunter CTICE SQUAD	DE DT	6-3 6-4 6-5	329 252	28 22	10/10/88	7 2	East Carolina	Gainesville, FL Katy, TX ACT	FA'14 D3'15
98 99 PRAC	Linval Joseph Danielle Hunter CTICE SQUAD Name	DE DT DE	6-3 6-4 6-5	329 252 Wt	28 22 Age	10/10/88 10/29/94 Birthdate	7 2 Exp	East Carolina LSU College	Gainesville, FL Katy, TX ACT HS Hometown	FA '14 D3 '15 IVE ROSTER - 53
98 99 PRA 0 No.	Linval Joseph Danielle Hunter CTICE SQUAD Name Isaac Fruechte	DE DT DE	6-3 6-4 6-5 Ht 6-3	329 252 Wt 210	28 22 Age 25	10/10/88 10/29/94 Birthdate 3/7/91	7 2 Exp	East Carolina LSU College Minnesota	Gainesville, FL Katy, TX ACT HS Hometown Caledonia, MN	FA '14 D3 '15 IVE ROSTER - 53 Acquired UDFA '15
98 99 PRAC No. 15 30	Linval Joseph Danielle Hunter CTICE SQUAD Name Isaac Fruechte C.J. Ham	DE DT DE Pos WR RB	6-3 6-4 6-5 Ht 6-3 5-11	329 252 Wt 210 235	28 22 Age 25 23	10/10/88 10/29/94 Birthdate 3/7/91 7/22/93	7 2 Exp 1 R	East Carolina LSU College Minnesota Augustana	Gainesville, FL Katy, TX ACT HS Hometown Caledonia, MN Duluth, MN	FA '14 D3 '15 IVE ROSTER - 53 Acquired UDFA '15 UDFA '16
98 99 PRAC No. 15 30 36	Linval Joseph Danielle Hunter CTICE SQUAD Name Isaac Fruechte C.J. Ham Tre Roberson	DE DT DE Pos WR RB CB	6-3 6-4 6-5 Ht 6-3 5-11 6-0	329 252 Wt 210 235 200	28 22 Age 25 23 24	10/10/88 10/29/94 Birthdate 3/7/91 7/22/93 10/22/92	7 2 Exp 1 R R	East Carolina LSU College Minnesota Augustana Illnois State	Gainesville, FL Katy, TX ACT HS Hometown Caledonia, MN Duluth, MN Indianapolis, IN	FA '14 D3 '15 IVE ROSTER - 53 Acquired UDFA '15 UDFA '16 UDFA '16
98 99 PRAC No. 15 30 36 42	CTICE SQUAD Name Isaac Fruechte C.J. Ham Tre Roberson Bishop Sankey	DE DT DE Pos WR RB CB RB	6-3 6-4 6-5 Ht 6-3 5-11 6-0 5-10	329 252 Wt 210 235 200 213	28 22 Age 25 23 24 24	10/10/88 10/29/94 Birthdate 3/7/91 7/22/93 10/22/92 9/15/92	7 2 Exp 1 R R 3	East Carolina LSU College Minnesota Augustana Illnois State Washington	Gainesville, FL Katy, TX ACT HS Hometown Caledonia, MN Duluth, MN Indianapolis, IN Spokane, WA	FA '14 D3 '15 IVE ROSTER - 53 Acquired UDFA '15 UDFA '16 UDFA '16 PS '16
98 99 PRAC No. 15 30 36	CTICE SQUAD Name Isaac Fruechte C.J. Ham Tre Roberson Bishop Sankey Sean Hickey	DE DT DE Pos WR RB CB RB T	6-3 6-4 6-5 Ht 6-3 5-11 6-0	329 252 Wt 210 235 200	28 22 Age 25 23 24	10/10/88 10/29/94 Birthdate 3/7/91 7/22/93 10/22/92	7 2 Exp 1 R R 3 1	East Carolina LSU College Minnesota Augustana Illnois State Washington Syracuse	Gainesville, FL Katy, TX ACT HS Hometown Caledonia, MN Duluth, MN Indianapolis, IN Spokane, WA Murrysville, PA	FA '14 D3 '15 IVE ROSTER - 53 Acquired UDFA '15 UDFA '16 UDFA '16 PS '16 FA '16
98 99 PRAC No. 15 30 36 42	CTICE SQUAD Name Isaac Fruechte C.J. Ham Tre Roberson Bishop Sankey	DE DT DE Pos WR RB CB RB	6-3 6-4 6-5 Ht 6-3 5-11 6-0 5-10	329 252 Wt 210 235 200 213	28 22 Age 25 23 24 24	10/10/88 10/29/94 Birthdate 3/7/91 7/22/93 10/22/92 9/15/92	7 2 Exp 1 R R 3	East Carolina LSU College Minnesota Augustana Illnois State Washington	Gainesville, FL Katy, TX ACT HS Hometown Caledonia, MN Duluth, MN Indianapolis, IN Spokane, WA	FA '14 D3 '15 IVE ROSTER - 53 Acquired UDFA '15 UDFA '16 UDFA '16 PS '16
98 99 PRAC No. 15 30 36 42 60 74	CTICE SQUAD Name Isaac Fruechte C.J. Ham Tre Roberson Bishop Sankey Sean Hickey Austin Shepherd	DE DT DE Pos WR RB CB RB T	6-3 6-4 6-5 Ht 6-3 5-11 6-0 5-10 6-5 6-4	329 252 Wt 210 235 200 213 305 327	28 22 25 23 24 24 25 24	10/10/88 10/29/94 Birthdate 3/7/91 7/22/93 10/22/92 9/15/92 9/29/91 5/28/92	7 2 Exp 1 R R 3 1	College Minnesota Augustana Illnois State Washington Syracuse Alabama	Gainesville, FL Katy, TX ACT HS Hometown Caledonia, MN Duluth, MN Indianapolis, IN Spokane, WA Murrysville, PA	FA '14 D3 '15 IVE ROSTER - 53 Acquired UDFA '15 UDFA '16 UDFA '16 PS '16 FA '16 D7a '15
98 99 PRAC No. 15 30 36 42 60 74 81	Linval Joseph Danielle Hunter CTICE SQUAD Name Isaac Fruechte C.J. Ham Tre Roberson Bishop Sankey Sean Hickey Austin Shepherd Moritz Böhringer	DE DT DE Pos WR RB CB RB T T WR	6-3 6-4 6-5 Ht 6-3 5-11 6-0 5-10 6-5 6-4	329 252 Wt 210 235 200 213 305 327 225	28 22 25 23 24 24 25 24 25 24 23	10/10/88 10/29/94 Birthdate 3/7/91 7/22/93 10/22/92 9/15/92 9/29/91 5/28/92 10/16/93	7 2 Exp 1 R R 3 1 2 R	College Minnesota Augustana Illnois State Washington Syracuse Alabama N/A	Gainesville, FL Katy, TX ACT HS Hometown Caledonia, MN Duluth, MN Indianapolis, IN Spokane, WA Murrysville, PA Buford, GA Aalen, Germany	FA'14 D3'15 IVE ROSTER - 53 Acquired UDFA'15 UDFA'16 UDFA'16 PS'16 FA'16 FA'16 D7a'15 D6a'16
98 99 PRAC No. 15 30 36 42 60 74 81 83	Linval Joseph Danielle Hunter CTICE SQUAD Name Isaac Fruechte C.J. Ham Tre Roberson Bishop Sankey Sean Hickey Austin Shepherd Moritz Böhringer MyCole Pruitt	DE DT DE Pos WR RB CB RB T T WR TE	6-3 6-4 6-5 Ht 6-3 5-11 6-0 5-10 6-5 6-4 6-4	329 252 Wt 210 235 200 213 305 327 225 258	28 22 25 23 24 25 24 25 24 23 24	10/10/88 10/29/94 Birthdate 3/7/91 7/22/93 10/22/92 9/15/92 9/29/91 5/28/92 10/16/93 3/24/92	7 2 Exp 1 R R 3 1 2 R	College Minnesota Augustana Illnois State Washington Syracuse Alabama N/A Southern Illinois	Gainesville, FL Katy, TX ACT HS Hometown Caledonia, MN Duluth, MN Indianapolis, IN Spokane, WA Murrysville, PA Buford, GA Aalen, Germany St. Louis, MO	FA'14 D3'15 IVE ROSTER - 53 Acquired UDFA'15 UDFA'16 UDFA'16 PS'16 FA'16 D7a'15 D6a'16 D5a'15
98 99 PRAG No. 15 30 36 42 60 74 81 83 90	Linval Joseph Danielle Hunter CTICE SQUAD Name Isaac Fruechte C.J. Ham Tre Roberson Bishop Sankey Sean Hickey Austin Shepherd Moritz Böhringer MyCole Pruitt Toby Johnson	DE DT DE DT DE WR RB CB RB T T WR TE DT	6-3 6-4 6-5 Ht 6-3 5-11 6-0 5-10 6-5 6-4 6-4 6-2 6-4	329 252 Wt 210 235 200 213 305 327 225 258 325	28 22 25 23 24 24 25 24 25 24 25 24 25 24 25 25 25 26 27 28 28 28 28 28 28 28 28 28 28 28 28 28	10/10/88 10/29/94 Birthdate 3/7/91 7/22/93 10/22/92 9/15/92 9/29/91 5/28/92 10/16/93 3/24/92 9/1/91	7 2 Exp 1 R R 3 1 2 R 2 1	College Minnesota Augustana Illnois State Washington Syracuse Alabama N/A Southern Illinois Georgia	Gainesville, FL Katy, TX ACT HS Hometown Caledonia, MN Duluth, MN Indianapolis, IN Spokane, WA Murrysville, PA Buford, GA Aalen, Germany St. Louis, MO College Park, GA	FA'14 D3'15 IVE ROSTER - 53 Acquired UDFA'15 UDFA'16 PS'16 FA'16 D7a'15 D6a'16 D5a'15 PS'15
98 99 PRAC No. 15 30 36 42 60 74 81 83	Linval Joseph Danielle Hunter CTICE SQUAD Name Isaac Fruechte C.J. Ham Tre Roberson Bishop Sankey Sean Hickey Austin Shepherd Moritz Böhringer MyCole Pruitt	DE DT DE Pos WR RB CB RB T T WR TE	6-3 6-4 6-5 Ht 6-3 5-11 6-0 5-10 6-5 6-4 6-4	329 252 Wt 210 235 200 213 305 327 225 258	28 22 25 23 24 25 24 25 24 23 24	10/10/88 10/29/94 Birthdate 3/7/91 7/22/93 10/22/92 9/15/92 9/29/91 5/28/92 10/16/93 3/24/92	7 2 Exp 1 R R 3 1 2 R	College Minnesota Augustana Illnois State Washington Syracuse Alabama N/A Southern Illinois	Gainesville, FL Katy, TX ACT HS Hometown Caledonia, MN Duluth, MN Indianapolis, IN Spokane, WA Murrysville, PA Buford, GA Aalen, Germany St. Louis, MO	FA'14 D3'15 IVE ROSTER - 53 Acquired UDFA'15 UDFA'16 UDFA'16 PS'16 FA'16 D7a'15 D6a'16 D5a'15
98 99 99 15 30 36 42 60 74 81 83 90 95	Linval Joseph Danielle Hunter CTICE SQUAD Name Isaac Fruechte C.J. Ham Tre Roberson Bishop Sankey Sean Hickey Austin Shepherd Moritz Böhringer MyCole Pruitt Toby Johnson Sterling Bailey ERVE/NON-FOOTBALL ILL	DE DT DE Pos WR RB CB RB T T WR TE DT DT DT NESS	6-3 6-4 6-5 Ht 6-3 5-11 6-0 5-10 6-5 6-4 6-2 6-4 6-4	329 252 Wt 210 235 200 213 305 327 225 258 325 300	28 22 25 23 24 24 25 24 25 24 25 24 25 24 25 24 24 25 24 24 25 24 24 25 24 24 25 24 24 24 24 25 24 24 24 24 24 24 24 24 24 24 24 24 24	10/10/88 10/29/94 Birthdate 3/7/91 7/22/93 10/22/92 9/15/92 9/29/91 5/28/92 10/16/93 3/24/92 9/1/91 9/13/92	7 2 Exp 1 R R 3 1 2 R 2 1 R	College Minnesota Augustana Illnois State Washington Syracuse Alabama N/A Southern Illinois Georgia Georgia	Gainesville, FL Katy, TX ACT HS Hometown Caledonia, MN Duluth, MN Indianapolis, IN Spokane, WA Murrysville, PA Buford, GA Aalen, Germany St. Louis, MO College Park, GA Gainesville, GA	FA'14 D3'15 IVE ROSTER - 53 Acquired UDFA'15 UDFA'16 UDFA'16 PS'16 FA'116 D7a'15 D6a'16 D5a'15 PS'15 PS'16
98 99 PRAM No. 15 30 36 42 60 74 81 83 90 95 RESE 79	Linval Joseph Danielle Hunter CTICE SQUAD Name Isaac Fruechte C.J. Ham Tre Roberson Bishop Sankey Sean Hickey Austin Shepherd Moritz Böhringer MyCole Pruitt Toby Johnson Sterling Bailey ERVE/NON-FOOTBALL ILL Mike Harris	DE DT DE DT DE WR RB CB RB T T WR TE DT DT	6-3 6-4 6-5 Ht 6-3 5-11 6-0 5-10 6-5 6-4 6-4 6-2 6-4	329 252 Wt 210 235 200 213 305 327 225 258 325	28 22 25 23 24 24 25 24 25 24 25 24 25 24 25 25 25 26 27 28 28 28 28 28 28 28 28 28 28 28 28 28	10/10/88 10/29/94 Birthdate 3/7/91 7/22/93 10/22/92 9/15/92 9/29/91 5/28/92 10/16/93 3/24/92 9/1/91	7 2 Exp 1 R R 3 1 2 R 2 1	College Minnesota Augustana Illnois State Washington Syracuse Alabama N/A Southern Illinois Georgia	Gainesville, FL Katy, TX ACT HS Hometown Caledonia, MN Duluth, MN Indianapolis, IN Spokane, WA Murrysville, PA Buford, GA Aalen, Germany St. Louis, MO College Park, GA	FA'14 D3'15 IVE ROSTER - 53 Acquired UDFA'15 UDFA'16 PS'16 FA'16 D7a'15 D6a'16 D5a'15 PS'15
98 99 PRAM No. 15 30 36 42 60 74 81 83 90 95 RESE 79	Linval Joseph Danielle Hunter CTICE SQUAD Name Isaac Fruechte C.J. Ham Tre Roberson Bishop Sankey Sean Hickey Austin Shepherd Moritz Böhringer MyCole Pruitt Toby Johnson Sterling Bailey ERVE/NON-FOOTBALL ILL Mike Harris	DE DT DE Pos WR RB CB RB T T WR TE DT DT DT NESS G	6-3 6-4 6-5 Ht 6-3 5-11 6-0 5-10 6-5 6-4 6-4 6-4 6-4	329 252 Wt 210 235 200 213 305 327 225 258 325 300	28 22 25 23 24 24 25 24 25 24 25 24 27	10/10/88 10/29/94 Birthdate 3/7/91 7/22/93 10/22/92 9/15/92 9/29/91 5/28/92 10/16/93 3/24/92 9/1/91 9/13/92	7 2 Exp 1 R R 3 1 2 R 2 1 R	College Minnesota Augustana Illnois State Washington Syracuse Alabama N/A Southern Illinois Georgia Georgia	Gainesville, FL Katy, TX ACT HS Hometown Caledonia, MN Duluth, MN Indianapolis, IN Spokane, WA Murrysville, PA Buford, GA Aalen, Germany St. Louis, MO College Park, GA Gainesville, GA Duarte, CA	FA '14 D3 '15 IVE ROSTER - 53 Acquired UDFA '15 UDFA '16 PS '16 FA '16 D7a '15 D6a '16 D5a '15 PS' 15 PS' 16
PRAM No. 15 30 42 60 74 81 83 90 95 RESE 79	Linval Joseph Danielle Hunter CTICE SQUAD Name Isaac Fruechte C.J. Ham Tre Roberson Bishop Sankey Sean Hickey Austin Shepherd Moritz Böhringer MyCole Pruitt Toby Johnson Sterling Bailey ERVE/NON-FOOTBALL ILL Mike Harris RED RESERVE Teddy Bridgewater	DE DT DE DT DE WR RB CB RB T T WR TE DT DT DT DT NESS G	6-3 6-4 6-5 Ht 6-3 5-11 6-0 5-10 6-4 6-4 6-2 6-4 6-4	329 252 Wt 210 235 200 213 305 327 225 258 325 300 338	28 22 25 23 24 24 25 24 23 24 25 24 27	10/10/88 10/29/94 Birthdate 3/7/91 7/22/93 10/22/92 9/15/92 9/29/91 5/28/92 10/16/93 3/24/92 9/1/91 9/13/92 12/5/88	7 2 Exp 1 R R 3 1 2 R 2 1 R S 5 3 3	College Minnesota Augustana Illnois State Washington Syracuse Alabama N/A Southern Illinois Georgia Georgia UCLA Louisville	Gainesville, FL Katy, TX ACT HS Hometown Caledonia, MN Duluth, MN Indianapolis, IN Spokane, WA Murrysville, PA Buford, GA Aalen, Germany St. Louis, MO College Park, GA Gainesville, GA Duarte, CA Miami, FL	FA'14 D3'15 IVE ROSTER - 53 Acquired UDFA'15 UDFA'16 UDFA'16 PS'16 FA'16 D7a'15 D6a'16 D5a'15 PS'15 PS'16 W (SD)'14
PRAMNO. 15 30 42 60 74 81 83 90 95 RESE 79 INJU 5 25	Linval Joseph Danielle Hunter CTICE SQUAD Name Isaac Fruechte C.J. Ham Tre Roberson Bishop Sankey Sean Hickey Austin Shepherd Moritz Böhringer MyCole Pruitt Toby Johnson Sterling Bailey ERVE/NON-FOOTBALL ILL Mike Harris IRED RESERVE Teddy Bridgewater Jabari Price	DE DT DE DT DE WR RB CB RB T T WR TE DT DT DT NESS G	6-3 6-4 6-5 Ht 6-3 5-11 6-0 5-10 6-5 6-4 6-4 6-4 6-4	329 252 Wt 210 235 200 213 305 327 225 258 325 300	28 22 25 23 24 24 25 24 25 24 25 24 27	10/10/88 10/29/94 Birthdate 3/7/91 7/22/93 10/22/92 9/15/92 9/29/91 5/28/92 10/16/93 3/24/92 9/1/91 9/13/92	7 2 Exp 1 R R 3 1 2 R 2 1 R S 3 3 3 3	East Carolina LSU College Minnesota Augustana Illnois State Washington Syracuse Alabama N/A Southern Illinois Georgia Georgia UCLA Louisville North Carolina	Gainesville, FL Katy, TX ACT HS Hometown Caledonia, MN Duluth, MN Indianapolis, IN Spokane, WA Murrysville, PA Buford, GA Aalen, Germany St. Louis, MO College Park, GA Gainesville, GA Duarte, CA Miami, FL Pompano Beach, FL	FA'14 D3'15 IVE ROSTER - 53 Acquired UDFA'15 UDFA'16 PS'16 FA'16 D7a'15 D6a'16 D5a'15 PS'15 PS'15 PS'16
PRAM No. 15 30 42 60 74 81 83 90 95 RESE 79	Linval Joseph Danielle Hunter CTICE SQUAD Name Isaac Fruechte C.J. Ham Tre Roberson Bishop Sankey Sean Hickey Austin Shepherd Moritz Böhringer MyCole Pruitt Toby Johnson Sterling Bailey ERVE/NON-FOOTBALL ILL Mike Harris RED RESERVE Teddy Bridgewater	DE DT DE DT DE WR RB CB RB T T WR TE DT DT DT DT NESS G	6-3 6-4 6-5 Ht 6-3 5-11 6-0 5-10 6-4 6-4 6-2 6-4 6-4	329 252 Wt 210 235 200 213 305 327 225 258 325 300 338	28 22 25 23 24 24 25 24 23 24 25 24 27	10/10/88 10/29/94 Birthdate 3/7/91 7/22/93 10/22/92 9/15/92 9/29/91 5/28/92 10/16/93 3/24/92 9/1/91 9/13/92 12/5/88	7 2 Exp 1 R R 3 1 2 R 2 1 R S 5 3 3	College Minnesota Augustana Illnois State Washington Syracuse Alabama N/A Southern Illinois Georgia Georgia UCLA Louisville	Gainesville, FL Katy, TX ACT HS Hometown Caledonia, MN Duluth, MN Indianapolis, IN Spokane, WA Murrysville, PA Buford, GA Aalen, Germany St. Louis, MO College Park, GA Gainesville, GA Duarte, CA Miami, FL	FA'14 D3'15 IVE ROSTER - 53 Acquired UDFA'15 UDFA'16 UDFA'16 PS'16 FA'16 D7a'15 D6a'16 D5a'15 PS'15 PS'16 W (SD)'14
98 99 No. 15 30 36 42 60 74 81 83 90 95 RESE F9 INJU 5 25 28	Linval Joseph Danielle Hunter CTICE SQUAD Name Isaac Fruechte C.J. Ham Tre Roberson Bishop Sankey Sean Hickey Austin Shepherd Moritz Böhringer MyCole Pruitt Toby Johnson Sterling Bailey ERVE/NON-FOOTBALL ILL Mike Harris IRED RESERVE Teddy Bridgewater Jabari Price	DE DT DE DT DE WR RB CB RB T T WR TE DT DT DT NESS G	6-3 6-4 6-5 Ht 6-3 5-11 6-0 5-10 6-5 6-4 6-2 6-4 6-4 6-5	329 252 Wt 210 235 200 213 305 327 225 258 325 300 338	28 22 25 23 24 24 25 24 25 24 27 27	10/10/88 10/29/94 Birthdate 3/7/91 7/22/93 10/22/92 9/15/92 9/29/91 5/28/92 10/16/93 3/24/92 9/1/91 9/13/92 12/5/88	7 2 Exp 1 R R 3 1 2 R 2 1 R S 3 3 3 3	East Carolina LSU College Minnesota Augustana Illnois State Washington Syracuse Alabama N/A Southern Illinois Georgia Georgia UCLA Louisville North Carolina	Gainesville, FL Katy, TX ACT HS Hometown Caledonia, MN Duluth, MN Indianapolis, IN Spokane, WA Murrysville, PA Buford, GA Aalen, Germany St. Louis, MO College Park, GA Gainesville, GA Duarte, CA Miami, FL Pompano Beach, FL	FA'14 D3'15 IVE ROSTER - 53 Acquired UDFA'15 UDFA'16 PS'16 FA'16 D7a'15 D6a'16 D5a'15 PS'15 PS'15 PS'16
PRAM No. 15 30 36 42 60 74 81 83 90 95 	Linval Joseph Danielle Hunter CTICE SQUAD Name Isaac Fruechte C.J. Ham Tre Roberson Bishop Sankey Sean Hickey Austin Shepherd Moritz Böhringer MyCole Pruitt Toby Johnson Sterling Bailey ERVE/NON-FOOTBALL ILL Mike Harris IRED RESERVE Teddy Bridgewater Jabari Price Adrian Peterson Antone Exum Jr.	DE DT DE DT DE WR RB CB RB T T WR DT DT DT DT DT DT SESS G CB RB S	6-3 6-4 6-5 Ht 6-3 5-11 6-0 5-10 6-5 6-4 6-2 6-4 6-4 6-5	329 252 Wt 210 235 200 213 305 327 225 258 325 300 338	28 22 25 23 24 24 25 24 25 24 27 27 27	10/10/88 10/29/94 Birthdate 3/7/91 7/22/93 10/22/92 9/15/92 9/29/91 5/28/92 10/16/93 3/24/92 9/1/91 9/13/92 12/5/88 11/10/92 8/31/92 3/21/85 2/27/91	7 2 Exp 1 R R 3 1 2 R 2 1 R S 5 S 3 3 10 3 S 10 3	East Carolina LSU College Minnesota Augustana Illnois State Washington Syracuse Alabama N/A Southern Illinois Georgia Georgia UCLA Louisville North Carolina Oklahoma Virginia Tech	Gainesville, FL Katy, TX ACT HS Hometown Caledonia, MN Duluth, MN Indianapolis, IN Spokane, WA Murrysville, PA Buford, GA Aalen, Germany St. Louis, MO College Park, GA Gainesville, GA Duarte, CA Miami, FL Pompano Beach, FL Palestine, TX Glen Allen, VA	FA'14 D3'15 IVE ROSTER - 53 Acquired UDFA'15 UDFA'16 PS'16 FA'16 D7a'15 D6a'16 D5a'15 PS'15 PS'15 PS'16 W (SD)'14 D1b'14 D7c'14 D1'07 D6a'14
PRAM No. 15 30 42 60 74 81 83 90 95 RESE 79 INJU 5 25 28 32 71	Linval Joseph Danielle Hunter CTICE SQUAD Name Isaac Fruechte C.J. Ham Tre Roberson Bishop Sankey Sean Hickey Austin Shepherd Moritz Böhringer MyCole Pruitt Toby Johnson Sterling Bailey ERVE/NON-FOOTBALL ILL Mike Harris RED RESERVE Teddy Bridgewater Jabari Price Adrian Peterson Antone Exum Jr. Andre Smith	DE DT DE DT DE WR RB CB RB T T DT DT DT DT DT DT DT DT SS G CB RB S T T	6-3 6-4 6-5 Ht 6-3 5-11 6-0 5-10 6-5 6-4 6-2 6-4 6-2 6-4 6-5	329 252 Wt 210 235 200 213 305 327 225 258 325 300 338	28 22 25 23 24 24 25 24 23 24 25 24 27 27 27	10/10/88 10/29/94 Birthdate 3/7/91 7/22/93 10/22/92 9/15/92 9/29/91 5/28/92 10/16/93 3/24/92 9/1/91 9/13/92 12/5/88	7 2 Exp 1 R R 3 1 2 R 2 1 R S 5 3 3 1 10 3 8 8	East Carolina LSU College Minnesota Augustana Illnois State Washington Syracuse Alabama N/A Southern Illinois Georgia Georgia UCLA Louisville North Carolina Oklahoma Virginia Tech Alabama	Gainesville, FL Katy, TX ACT HS Hometown Caledonia, MN Duluth, MN Indianapolis, IN Spokane, WA Murrysville, PA Buford, GA Aalen, Germany St. Louis, MO College Park, GA Gainesville, GA Duarte, CA Miami, FL Pompano Beach, FL Palestine, TX Glen Allen, VA Birmingham, AL	FA'14 D3'15 IVE ROSTER - 53 Acquired UDFA'15 UDFA'16 PS'16 FA'16 D7a'15 D6a'116 D5a'15 PS'15 PS'16 W (SD)'14 D1b'14 D7c'14 D1'07 D6a'14 UFA'16
PRAM No. 15 30 36 42 60 74 81 83 90 95 RESE 79 INJU 5 25 28 32 71 72	Linval Joseph Danielle Hunter CTICE SQUAD Name Isaac Fruechte C.J. Ham Tre Roberson Bishop Sankey Sean Hickey Austin Shepherd Moritz Böhringer MyCole Pruitt Toby Johnson Sterling Bailey ERVE/NON-FOOTBALL ILL Mike Harris IRED RESERVE Teddy Bridgewater Jabari Price Adrian Peterson Antone Exum Jr. Andre Smith Jake Long	DE DT DE DT DE STANDS G CB RB CB RB CB CB	6-3 6-4 6-5 Ht 6-3 5-11 6-0 5-10 6-4 6-4 6-4 6-4 6-5 6-2 6-4 6-1 6-1 6-1 6-1 6-4 6-4	329 252 Wt 210 235 200 213 305 327 225 258 325 300 338 215 200 220 220 220 219 325 312	28 22 25 23 24 24 25 24 25 24 27 27 24 24 25 24 27 27	10/10/88 10/29/94 Birthdate 3/7/91 7/22/93 10/22/92 9/15/92 9/29/91 5/28/92 10/16/93 3/24/92 9/1/91 9/13/92 12/5/88 11/10/92 8/31/92 3/21/85 2/27/91 1/25/87 5/9/85	7 2 Exp 1 R R 3 1 2 R 2 1 R S 3 10 3 8 9	East Carolina LSU College Minnesota Augustana Illnois State Washington Syracuse Alabama N/A Southern Illinois Georgia Georgia UCLA Louisville North Carolina Oklahoma Virginia Tech Alabama Michigan	Gainesville, FL Katy, TX ACT HS Hometown Caledonia, MN Duluth, MN Indianapolis, IN Spokane, WA Murrysville, PA Buford, GA Aalen, Germany St. Louis, MO College Park, GA Gainesville, GA Duarte, CA Miami, FL Pompano Beach, FL Palestine, TX Glen Allen, VA Birmingham, AL Lapeer, MI	FA'14 D3'15 IVE ROSTER - 53 Acquired UDFA'15 UDFA'16 UDFA'16 PS'16 FA'16 D7a'15 D6a'16 D5a'15 PS'15 PS'16 W (SD)'14 UFA'16 USD)'14 USD'14
98 99 No. 15 30 36 42 60 74 81 83 90 95 RESE 79 INJU 5 25 28 32 71 72 75	Linval Joseph Danielle Hunter CTICE SQUAD Name Isaac Fruechte C.J. Ham Tre Roberson Bishop Sankey Sean Hickey Austin Shepherd Moritz Böhringer MyCole Pruitt Toby Johnson Sterling Bailey ERVE/NON-FOOTBALL ILL Mike Harris PRED RESERVE Teddy Bridgewater Jabari Price Adrian Peterson Antone Exum Jr. Andre Smith Jake Long Matt Kalil	DE DT DE DT DE STATE DT	6-3 6-4 6-5 Ht 6-3 5-11 6-0 5-10 6-4 6-4 6-2 6-4 6-4 6-5 6-2 5-11 6-1 6-0 6-7 6-7	329 252 Wt 210 235 200 213 305 225 225 327 225 325 300 338 215 200 220 219 325 312 317	28 22 25 23 24 24 25 24 25 24 27 27 24 24 25 24 27 27	10/10/88 10/29/94 Birthdate 3/7/91 7/22/93 10/22/92 9/15/92 9/29/91 5/28/92 10/16/93 3/24/92 9/1/91 9/13/92 12/5/88 11/10/92 8/31/92 3/21/85 2/27/91 1/25/87 5/9/85 7/6/89	7 2 Exp 1 R R 3 1 2 R 2 1 R S 5 S 3 3 10 3 8 9 5 5	East Carolina LSU College Minnesota Augustana Illnois State Washington Syracuse Alabama N/A Southern Illinois Georgia Georgia UCLA Louisville North Carolina Oklahoma Virginia Tech Alabama Michigan Southern California	Gainesville, FL Katy, TX ACT HS Hometown Caledonia, MN Duluth, MN Indianapolis, IN Spokane, WA Murrysville, PA Buford, GA Aalen, Germany St. Louis, MO College Park, GA Gainesville, GA Duarte, CA Miami, FL Pompano Beach, FL Palestine, TX Glen Allen, VA Birmingham, AL Lapeer, MI Corona, CA	FA'14 D3'15 IVE ROSTER - 53 Acquired UDFA'15 UDFA'16 PS'16 FA'16 D7a'15 D6a'16 D5a'15 PS'15 PS'16 W (SD)'14 D1b'14 D7c'14 D1'07 D6a'14 UFA'16 FA'16 D1a'12
98 99 No. 15 30 36 42 60 74 81 83 90 95 RESE 79 INJU 5 25 28 32 71 72 75 90	Linval Joseph Danielle Hunter CTICE SQUAD Name Isaac Fruechte C.J. Ham Tre Roberson Bishop Sankey Sean Hickey Austin Shepherd Moritz Böhringer MyCole Pruitt Toby Johnson Sterling Bailey ERVE/NON-FOOTBALL ILL Mike Harris RED RESERVE Teddy Bridgewater Jabari Price Adrian Peterson Antone Exum Jr. Andre Smith Jake Long Matt Kalil B.J. DuBose	DE DT DE DT DE Pos WR RB CB RB T T WR TE DT DT DT NESS G CB RB S T T T DE DT DE	6-3 6-4 6-5 Ht 6-3 5-11 6-0 5-10 6-5 6-4 6-2 6-4 6-4 6-5 6-5 6-1 6-0 6-4 6-7 6-7 6-7	329 252 Wt 210 235 200 213 305 327 225 258 325 300 338 215 200 220 219 325 312 317 284	28 22 25 23 24 24 25 24 25 24 27 27 24 24 25 24 25 24 27 27 24 24 25 24 27 27 27 24 27 27 27 27 27 27 27 27 27 27 27 27 27	10/10/88 10/29/94 Birthdate 3/7/91 7/22/93 10/22/92 9/15/92 9/29/91 5/28/92 10/16/93 3/24/92 9/1/91 9/13/92 12/5/88 11/10/92 8/31/92 3/21/85 2/27/91 1/25/87 5/9/85 7/6/89 1/19/92	7 2 Exp 1 R R 3 1 2 R 2 1 R S 5 3 3 10 3 8 9 5 1	East Carolina LSU College Minnesota Augustana Illnois State Washington Syracuse Alabama N/A Southern Illinois Georgia Georgia UCLA Louisville North Carolina Oklahoma Virginia Tech Alabama Michigan Southern California Louisville	Gainesville, FL Katy, TX ACT HS Hometown Caledonia, MN Duluth, MN Indianapolis, IN Spokane, WA Murrysville, PA Buford, GA Aalen, Germany St. Louis, MO College Park, GA Gainesville, GA Duarte, CA Miami, FL Pompano Beach, FL Palestine, TX Glen Allen, VA Birmingham, AL Lapeer, MI Corona, CA Oakland Park, FL	FA'14 D3'15 IVE ROSTER - 53 Acquired UDFA'16 UDFA'16 PS'16 FA'16 D7a'15 D6a'16 D5a'15 PS'15 PS'16 W (SD)'14 D1b'14 D7c'14 D1'07 D6a'14 UFA'16 FA'16 D1a'12 D6b'15
98 99 No. 15 30 36 42 60 74 81 83 90 95 RESE 79 INJU 5 25 28 32 71 72 75	Linval Joseph Danielle Hunter CTICE SQUAD Name Isaac Fruechte C.J. Ham Tre Roberson Bishop Sankey Sean Hickey Austin Shepherd Moritz Böhringer MyCole Pruitt Toby Johnson Sterling Bailey ERVE/NON-FOOTBALL ILL Mike Harris PRED RESERVE Teddy Bridgewater Jabari Price Adrian Peterson Antone Exum Jr. Andre Smith Jake Long Matt Kalil	DE DT DE DT DE STATE DT	6-3 6-4 6-5 Ht 6-3 5-11 6-0 5-10 6-4 6-4 6-2 6-4 6-4 6-5 6-2 5-11 6-1 6-0 6-7 6-7	329 252 Wt 210 235 200 213 305 225 225 327 225 325 300 338 215 200 220 219 325 312 317	28 22 25 23 24 24 25 24 25 24 27 27 24 24 25 24 27 27	10/10/88 10/29/94 Birthdate 3/7/91 7/22/93 10/22/92 9/15/92 9/29/91 5/28/92 10/16/93 3/24/92 9/1/91 9/13/92 12/5/88 11/10/92 8/31/92 3/21/85 2/27/91 1/25/87 5/9/85 7/6/89	7 2 Exp 1 R R 3 1 2 R 2 1 R S 5 S 3 3 10 3 8 9 5 S	East Carolina LSU College Minnesota Augustana Illnois State Washington Syracuse Alabama N/A Southern Illinois Georgia Georgia UCLA Louisville North Carolina Oklahoma Virginia Tech Alabama Michigan Southern California	Gainesville, FL Katy, TX ACT HS Hometown Caledonia, MN Duluth, MN Indianapolis, IN Spokane, WA Murrysville, PA Buford, GA Aalen, Germany St. Louis, MO College Park, GA Gainesville, GA Duarte, CA Miami, FL Pompano Beach, FL Palestine, TX Glen Allen, VA Birmingham, AL Lapeer, MI Corona, CA	FA'14 D3'15 IVE ROSTER - 53 Acquired UDFA'15 UDFA'16 PS'16 FA'16 D7a'15 D6a'16 D5a'15 PS'15 PS'16 W (SD)'14 D1b'14 D7c'14 D1'07 D6a'14 UFA'16 FA'16 D1a'12

VIKINGS 2016 ROSTER-BY-POSITION



UPDATED: NOVEMBER 27, 2016 OFFENSE (24): Pat Shurmur

0	rterbacks (3): Scott Turner									
	Name	Pos	Ht	Wt	Age	Birthdate	Exp	College	Hometown	How Acq
8	Bradford, Sam	QB	6-4	224	28	11/8/87	7	Oklahoma	Oklahoma City, OK	T (PHI) '16
6 13	Heinicke, Taylor Hill, Shaun	QB OB	6-1 6-3	210 230	23 36	3/15/93 1/9/80	2 15	Old Dominion Maryland	Suwanee, GA Parsons, KS	UDFA '15 FA '15
	·	-	0.5	250	50	1,7,00	.5	marytana	1 4130113/110	
Run No.	ning Backs (3): Kevin Stefan Name	ski Pos	Ht	Wt	Age	Birthdate	Exp	College	Hometown	How Acq
44	Asiata, Matt	RB	6-0	219	29	7/24/87	5	Utah	Santa Ana, CA	FA '12
48	Line, Zach	FB RB	6-1	233	26 24	4/26/90	4	SMU	Oxford, MI	UDFA '13
21	McKinnon, Jerick	KB	5-9	205	24	5/3/92	3	Georgia Southern	Marietta, GA	D3b′14
	e Receivers (6): George Stew				A	District.	F	C.H		
No. 14	Name Diggs, Stefon	Pos WR	Ht 6-0	Wt 191	Age 22	Birthdate 11/29/93	Exp 2	College Maryland	Hometown Gaithersburg, MD	How Acq D5b′15
12	Johnson, Charles	WR	6-2	217	27	2/27/89	4	Grand Valley State	Erlanger, KY	PS (CLE) '14
84	Patterson, Cordarrelle Thielen, Adam	WR WR	6-2		25	3/17/91	4	Tennessee	Rockhill, S.C.	D1c'13
19 11	Treadwell, Laquon	WR	6-2 6-2		26 21	8/22/90 6/14/95	3 R	Minnesota State Mississippi	Detroit Lakes, MN Crete, IL	UDFA '13 D1 '16
17	Wright, Jarius	WR		191	26	11/25/89	5	Arkansas	Warren, AR	D4a 12
Tiak	nt Ends (3): Andrew Janocko									
No.	Name	Pos	Ht	Wt	Age	Birthdate	Exp	College	Hometown	How Acq
85 89	Ellison, Rhett Morgan, David	TE TE	6-5 6-4	250 265	27 23	10/3/88 5/19/93	5 R	Southern California Texas-San Antonio	Portola Valley, CA Marble Falls, TX	D4b '12 D6b '16
82	Rudolph, Kyle	TE	6-6	265	25 26	11/9/89	6	Notre Dame	Cincinnati, OH	D00 10 D2'11
No.	nsive Line (9): Tony Sparano Name	/Hani Pos	(Fraic	y Wt	Age	Birthdate	Ехр	College	Hometown	How Acq
64	Beavers, Willie	G	6-5	322	23	10/2/93	R •	Western Michigan	Southfield, MI	D4'16
61 76	Berger, Joe Boone, Alex	C G	6-5 6-8	305 310	34 29	5/25/82 5/4/87	12 7	Michigan Tech Ohio State	Newaygo, MI Lakewood, OH	FA '11 UFA '16
68	Clemmings, T.J.	T	6-5	309	24	11/18/91	2	Pittsburgh	Teaneck, N.J.	D4'15
62	Easton, Nick	C	6-3	303	24	6/16/92	2	Harvard	Lenoir, N.C.	T (SF) '15
63 69	Fusco, Brandon Hill, Rashod	G T	6-4 6-6	306 313	28 24	7/26/88 1/12/92	6 R	Slippery Rock Southern Mississippi	Cranberry Township, PA Jacksonville, FL	D6c'11 PS (JAX)'16
67	Kerin, Zac	G	6-5	305	25	8/13/91	2	Toledo	Lewis Center, OH	UDFA '14
78	Sirles, Jeremiah	T	6-6	315	25	8/8/91	3	Nebraska	Lakewood, CO	T (SD) '15
DEF	ENSE (26): George Edwards									
Def	ensive Line (9): Andre Patter	son/R	obert	Rodria	uez					
No.	Name	Pos	Ht	Wt	Age	Birthdate	Exp	College Florida	Hometown	How Acq
No. 73	Name Floyd, Sharrif	Pos DT	Ht 6-3	Wt 311	Age 25	5/28/91	4	Florida	Philadelphia, PA	How Acq D1a'13 D4'10
No. 73 97 99	Name Floyd, Sharrif Griffen, Everson Hunter, Danielle	Pos DT DE DE	Ht 6-3 6-3 6-5	Wt 311 273 252	Age 25 28 21	5/28/91 12/22/87 10/29/94	4 7 2	Florida Southern California LSU	Philadelphia, PA Avondale, AZ Katy, TX	D1a'13 D4'10 D3'15
No. 73 97 99 92	Name Floyd, Sharrif Griffen, Everson Hunter, Danielle Johnson, Tom	Pos DT DE DE DT	Ht 6-3 6-3 6-5 6-3	Wt 311 273 252 288	Age 25 28 21 32	5/28/91 12/22/87 10/29/94 8/30/84	4 7 2 6	Florida Southern California LSU Southern Mississippi	Philadelphia, PA Avondale, AZ Katy, TX Moss Point, MS	D1a'13 D4'10 D3'15 FA'14
No. 73 97 99	Name Floyd, Sharrif Griffen, Everson Hunter, Danielle	Pos DT DE DE	Ht 6-3 6-3 6-5	Wt 311 273 252	Age 25 28 21	5/28/91 12/22/87 10/29/94	4 7 2	Florida Southern California LSU	Philadelphia, PA Avondale, AZ Katy, TX	D1a'13 D4'10 D3'15
No. 73 97 99 92 98 96 93	Name Floyd, Sharrif Griffen, Everson Hunter, Danielle Johnson, Tom Joseph, Linval Robison, Brian Stephen, Shamar	Pos DT DE DE DT DT DE DT	Ht 6-3 6-3 6-5 6-3 6-4 6-3 6-5	Wt 311 273 252 288 329 259 310	Age 25 28 21 32 27 33 25	5/28/91 12/22/87 10/29/94 8/30/84 10/10/88 4/27/83 2/25/91	4 7 2 6 7 10 3	Florida Southern California LSU Southern Mississippi East Carolina Texas Connecticut	Philadelphia, PA Avondale, AZ Katy, TX Moss Point, MS Gainesville, FL Splendora, TX Westbury, N.Y.	D1a'13 D4'10 D3'15 FA'14 FA'14 D4'07 D7a'14
No. 73 97 99 92 98 96 93 94	Name Floyd, Sharrif Griffen, Everson Hunter, Danielle Johnson, Tom Joseph, Linval Robison, Brian Stephen, Shamar Trattou, Justin	Pos DT DE DE DT DT DE DT DE	Ht 6-3 6-3 6-5 6-3 6-4 6-3 6-5 6-4	Wt 311 273 252 288 329 259 310 258	Age 25 28 21 32 27 33 25 28	5/28/91 12/22/87 10/29/94 8/30/84 10/10/88 4/27/83 2/25/91 8/28/88	4 7 2 6 7 10 3 5	Florida Southern California LSU Southern Mississippi East Carolina Texas Connecticut Florida	Philadelphia, PA Avondale, AZ Katy, TX Moss Point, MS Gainesville, FL Splendora, TX Westbury, N.Y. Ramsey, N.J.	D1a'13 D4'10 D3'15 FA'14 D4'07 D7a'14 FA'13
No. 73 97 99 92 98 96 93 94 91	Name Floyd, Sharrif Griffen, Everson Hunter, Danielle Johnson, Tom Joseph, Linval Robison, Brian Stephen, Shamar Trattou, Justin Weatherly, Stephen	Pos DT DE DE DT DT DE DT	Ht 6-3 6-3 6-5 6-3 6-4 6-3 6-5	Wt 311 273 252 288 329 259 310	Age 25 28 21 32 27 33 25	5/28/91 12/22/87 10/29/94 8/30/84 10/10/88 4/27/83 2/25/91	4 7 2 6 7 10 3	Florida Southern California LSU Southern Mississippi East Carolina Texas Connecticut	Philadelphia, PA Avondale, AZ Katy, TX Moss Point, MS Gainesville, FL Splendora, TX Westbury, N.Y.	D1a'13 D4'10 D3'15 FA'14 FA'14 D4'07 D7a'14
No. 73 97 99 92 98 96 93 94 91	Name Floyd, Sharrif Griffen, Everson Hunter, Danielle Johnson, Tom Joseph, Linval Robison, Brian Stephen, Shamar Trattou, Justin Weatherly, Stephen backers (7): Adam Zimmer	Pos DT DE DE DT DT DE DT DE	6-3 6-5 6-3 6-4 6-3 6-5 6-4 6-5	Wt 311 273 252 288 329 259 310 258	Age 25 28 21 32 27 33 25 28 22	5/28/91 12/22/87 10/29/94 8/30/84 10/10/88 4/27/83 2/25/91 8/28/88 3/19/94	4 7 2 6 7 10 3 5 R	Florida Southern California LSU Southern Mississippi East Carolina Texas Connecticut Florida Vanderbilt	Philadelphia, PA Avondale, AZ Katy, TX Moss Point, MS Gainesville, FL Splendora, TX Westbury, N.Y. Ramsey, N.J.	D1a'13 D4'10 D3'15 FA'14 FA'14 D4'07 D7a'14 FA'13 D7a'16
No. 73 97 99 92 98 96 93 94 91 Line No. 55	Name Floyd, Sharrif Griffen, Everson Hunter, Danielle Johnson, Tom Joseph, Linval Robison, Brian Stephen, Shamar Trattou, Justin Weatherly, Stephen sbackers (7): Adam Zimmer Name Barr, Anthony	Pos DT DE DT DT DT DE DT DE DE DE	Ht 6-3 6-3 6-5 6-3 6-4 6-5 6-4 6-5	Wt 311 273 252 288 329 259 310 258 265 Wt 255	Age 25 28 21 32 27 33 25 28 22 Age 24	5/28/91 12/22/87 10/29/94 8/30/84 10/10/88 4/27/83 2/25/91 8/28/88 3/19/94 Birthdate 3/18/92	4 7 2 6 7 10 3 5 R	Florida Southern California LSU Southern Mississippi East Carolina Texas Connecticut Florida Vanderbilt College UCLA	Philadelphia, PA Avondale, AZ Katy, TX Moss Point, MS Gainesville, FL Splendora, TX Westbury, N.Y. Ramsey, N.J. Snellville, GA Hometown San Pedro, CA	D1a'13 D4'10 D3'15 FA'14 FA'14 D4'07 D7a'14 FA'13 D7a'16 How Acq D1a'14
No. 73 97 99 92 98 96 93 94 91 Line No. 55 40	Name Floyd, Sharrif Griffen, Everson Hunter, Danielle Johnson, Tom Joseph, Linval Robison, Brian Stephen, Shamar Trattou, Justin Weatherly, Stephen Chackers (7): Adam Zimmer Name Barr, Anthony Brothers, Kentrell	Pos DT DE DE DT DT DE DT DE DE	Ht 6-3 6-5 6-3 6-4 6-5 6-4 6-5 Ht 6-5 6-1	Wt 311 273 252 288 329 259 310 258 265 Wt 255 242	Age 25 28 21 32 27 33 25 28 22 Age 24 23	5/28/91 12/22/87 10/29/94 8/30/84 10/10/88 4/27/83 2/25/91 8/28/88 3/19/94 Birthdate 3/18/92 2/8/93	4 7 2 6 7 10 3 5 R	Florida Southern California LSU Southern Mississippi East Carolina Texas Connecticut Florida Vanderbilt College UCLA Missouri	Philadelphia, PA Avondale, AZ Katy, TX Moss Point, MS Gainesville, FL Splendora, TX Westbury, N.Y. Ramsey, N.J. Snellville, GA Hometown San Pedro, CA Edmond, OK	D1a'13 D4'10 D3'15 FA'14 FA'14 D4'07 D7a'14 FA'13 D7a'16 How Acq D1a'14 D5'16
No. 73 97 99 92 98 96 93 94 91 Line No. 55	Name Floyd, Sharrif Griffen, Everson Hunter, Danielle Johnson, Tom Joseph, Linval Robison, Brian Stephen, Shamar Trattou, Justin Weatherly, Stephen sbackers (7): Adam Zimmer Name Barr, Anthony	Pos DT DE DT DT DT DE DT DE DE DE	Ht 6-3 6-3 6-5 6-3 6-4 6-5 6-4 6-5	Wt 311 273 252 288 329 259 310 258 265 Wt 255	Age 25 28 21 32 27 33 25 28 22 Age 24	5/28/91 12/22/87 10/29/94 8/30/84 10/10/88 4/27/83 2/25/91 8/28/88 3/19/94 Birthdate 3/18/92	4 7 2 6 7 10 3 5 R	Florida Southern California LSU Southern Mississippi East Carolina Texas Connecticut Florida Vanderbilt College UCLA	Philadelphia, PA Avondale, AZ Katy, TX Moss Point, MS Gainesville, FL Splendora, TX Westbury, N.Y. Ramsey, N.J. Snellville, GA Hometown San Pedro, CA	D1a'13 D4'10 D3'15 FA'14 FA'14 D4'07 D7a'14 FA'13 D7a'16 How Acq D1a'14
No. 73 97 99 92 98 96 93 94 91 Line No. 55 40 57 52 54	Name Floyd, Sharrif Griffen, Everson Hunter, Danielle Johnson, Tom Joseph, Linval Robison, Brian Stephen, Shamar Trattou, Justin Weatherly, Stephen Bark, Anthony Brothers, Kentrell Cole, Audie Greenway, Chad Kendricks, Eric	Pos DT DE DE DT DT DE DT DE DE DE LB LB LB LB	Ht 6-3 6-3 6-5 6-3 6-4 6-5 6-4 6-5 Ht 6-5 6-1 6-5 6-3 6-0	Wt 311 273 252 288 329 259 310 258 265 Wt 255 242 248 237 232	Age 25 28 21 32 27 33 25 28 22 Age 24 23 27 33 24	5/28/91 12/22/87 10/29/94 8/30/84 10/10/88 4/27/83 2/25/91 8/28/88 3/19/94 Birthdate 3/18/92 2/8/93 6/1/89 1/12/83 2/29/92	4 7 2 6 6 7 10 3 5 R Exp 3 R 5 11 2	Florida Southern California LSU Southern Mississippi East Carolina Texas Connecticut Florida Vanderbilt College UCLA Missouri NC State lowa UCLA	Philadelphia, PA Avondale, AZ Katy, TX Moss Point, MS Gainesville, FL Splendora, TX Westbury, N.Y. Ramsey, N.J. Snellville, GA Hometown San Pedro, CA Edmond, OK Monroe, MI Mt. Vernon, S.D. Fresno, CA	D1a'13 D4'10 D3'15 FA'14 FA'14 D4'07 D7a'14 FA'13 D7a'16 How Acq D1a'14 D5'16 D7a'12 D1'06 D2'15
No. 73 97 99 92 98 96 93 94 91 Line No. 55 40 57 52 54 59	Name Floyd, Sharrif Griffen, Everson Hunter, Danielle Johnson, Tom Joseph, Linval Robison, Brian Stephen, Shamar Trattou, Justin Weatherly, Stephen Sbackers (7): Adam Zimmer Name Barr, Anthony Brothers, Kentrell Cole, Audie Greenway, Chad Kendricks, Eric Lamur, Emmanuel	Pos DT DE DE DT DT DE DT DE DE DE DE	Ht 6-3 6-3 6-5 6-3 6-5 6-5 6-1 6-5 6-1 6-5 6-4 6-5 6-4 6-5 6-1 6-5 6-1 6-3 6-0 6-4	Wt 3111 273 252 288 329 259 310 258 265 Wt 255 242 248 237	Age 25 28 21 32 27 33 25 28 22 Age 24 23 27 33	5/28/91 12/22/87 10/29/94 8/30/84 10/10/88 4/27/83 2/25/91 8/28/88 3/19/94 Birthdate 3/18/92 2/8/93 6/1/89 1/12/83 2/29/92 6/8/89	4 7 2 6 7 10 3 5 R Exp 3 R 5	Florida Southern California LSU Southern Mississippi East Carolina Texas Connecticut Florida Vanderbilt College UCLA Missouri NC State lowa UCLA Kansas State	Philadelphia, PA Avondale, AZ Katy, TX Moss Point, MS Gainesville, FL Splendora, TX Westbury, N.Y. Ramsey, N.J. Snellville, GA Hometown San Pedro, CA Edmond, OK Monroe, MI Mt. Vernon, S.D. Fresno, CA West Palm Beach, FL	D1a'13 D4'10 D3'15 FA'14 FA'14 D4'07 D7a'14 FA'13 D7a'16 How Acq D1a'14 D5'16 D7a'12 D1'06 D2'15 UFA'16
No. 73 97 99 92 98 96 93 94 91 Line No. 55 40 57 52 54 59 51	Name Floyd, Sharrif Griffen, Everson Hunter, Danielle Johnson, Tom Joseph, Linval Robison, Brian Stephen, Shamar Trattou, Justin Weatherly, Stephen Backers (7): Adam Zimmer Name Barr, Anthony Brothers, Kentrell Cole, Audie Greenway, Chad Kendricks, Eric Lamur, Emmanuel Robinson, Edmond	Pos DT DE DT DT DE DT DE DE DE LB LB LB LB LB	Ht 6-3 6-3 6-5 6-4 6-5 6-1 6-5 6-4 6-3 6-4 6-3	Wt 3111 273 252 288 329 259 310 258 265 Wt 255 242 248 237 232 245	Age 25 28 21 32 27 33 25 28 22 Age 24 23 27 33 24 27 24	5/28/91 12/22/87 10/29/94 8/30/84 10/10/88 4/27/83 2/25/91 8/28/88 3/19/94 Birthdate 3/18/92 2/8/93 6/1/89 1/12/83 2/29/92	4 7 2 6 7 10 3 5 R Exp 3 R 5 11 2 5	Florida Southern California LSU Southern Mississippi East Carolina Texas Connecticut Florida Vanderbilt College UCLA Missouri NC State lowa UCLA	Philadelphia, PA Avondale, AZ Katy, TX Moss Point, MS Gainesville, FL Splendora, TX Westbury, N.Y. Ramsey, N.J. Snellville, GA Hometown San Pedro, CA Edmond, OK Monroe, MI Mt. Vernon, S.D. Fresno, CA	D1a'13 D4'10 D3'15 FA'14 FA'14 D4'07 D7a'14 FA'13 D7a'16 How Acq D1a'14 D5'16 D7a'12 D1'06 D2'15
No. 73 97 99 92 98 96 93 94 91 Line No. 55 40 57 52 54 59 51 Defe	Name Floyd, Sharrif Griffen, Everson Hunter, Danielle Johnson, Tom Joseph, Linval Robison, Brian Stephen, Shamar Trattou, Justin Weatherly, Stephen Shackers (7): Adam Zimmer Name Barr, Anthony Brothers, Kentrell Cole, Audie Greenway, Chad Kendricks, Eric Lamur, Emmanuel Robinson, Edmond ensive Backs (10): Jerry Gray	Pos DT DE DT DT DE DT DE DE DE Pos LB LB LB LB LB	Ht 6-3 6-3 6-4 6-3 6-5 6-4 6-5 6-1 6-5 6-4 6-3 6-4 6-3 6-4 6-3 6-4 6-3 6-4 6-3	Wt 311 273 252 288 329 310 258 265 Wt 255 242 248 237 232 245 245 Sannon	Age 25 28 21 32 27 33 25 28 22 Age 24 23 27 33 24 27 24	5/28/91 12/22/87 10/29/94 8/30/84 10/10/88 4/27/83 2/25/91 8/28/88 3/19/94 Birthdate 3/18/92 2/8/93 6/1/89 1/12/83 2/29/92 6/8/89 2/23/92	4 7 2 6 7 10 3 5 R Exp 3 R 5 11 2 5 2	Florida Southern California LSU Southern Mississippi East Carolina Texas Connecticut Florida Vanderbilt College UCLA Missouri NC State lowa UCLA Kansas State Newberry	Philadelphia, PA Avondale, AZ Katy, TX Moss Point, MS Gainesville, FL Splendora, TX Westbury, N.Y. Ramsey, N.J. Snellville, GA Hometown San Pedro, CA Edmond, OK Monroe, MI Mt. Vernon, S.D. Fresno, CA West Palm Beach, FL Wadmalaw Island, S.C.	D1a'13 D4'10 D3'15 FA'14 FA'14 D4'07 D7a'14 FA'13 D7a'16 How Acq D1a'14 D5'16 D7a'12 D1'06 D2'15 UFA'16 D7b'15
No. 73 97 99 92 98 96 93 94 91 Line No. 55 40 57 52 54 59 51 Defc No. 20	Name Floyd, Sharrif Griffen, Everson Hunter, Danielle Johnson, Tom Joseph, Linval Robison, Brian Stephen, Shamar Trattou, Justin Weatherly, Stephen Backers (7): Adam Zimmer Name Barr, Anthony Brothers, Kentrell Cole, Audie Greenway, Chad Kendricks, Eric Lamur, Emmanuel Robinson, Edmond ensive Backs (10): Jerry Gray Name Alexander, Mackensie	Pos DT DE DE DT DT DE DE DE DE DE DE DE DE DE DE DE DE DE	Ht 6-3 6-3 6-5 6-3 6-4 6-5 Ht 6-5 6-4 6-3 tthan (Ht 5-10	Wt 311 273 252 288 329 259 310 258 265 Wt 255 242 248 237 232 245 Gannon Wt 192	Age 25 28 21 32 27 33 25 28 22 27 24 23 24 27 24 24 24 24 24 25 27 24 27 24	5/28/91 12/22/87 10/29/94 8/30/84 10/10/88 4/27/83 2/25/91 8/28/88 3/19/94 Birthdate 3/18/92 2/8/93 6/1/89 1/12/83 2/29/92 6/8/89 2/23/92 Birthdate 11/12/93	4 7 7 2 6 7 10 3 5 R Exp 3 R 5 11 2 5 2 Exp R	Florida Southern California LSU Southern Mississippi East Carolina Texas Connecticut Florida Vanderbilt College UCLA Missouri NC State lowa UCLA Kansas State Newberry College Clemson	Philadelphia, PA Avondale, AZ Katy, TX Moss Point, MS Gainesville, FL Splendora, TX Westbury, N.Y. Ramsey, N.J. Snellville, GA Hometown San Pedro, CA Edmond, OK Monroe, MI Mt. Vernon, S.D. Fresno, CA West Palm Beach, FL Wadmalaw Island, S.C. Hometown Immokalee, FL	D1a'13 D4'10 D3'15 FA'14 FA'14 D4'07 D7a'14 FA'3 D7a'16 How Acq D1a'14 D5'16 D7a'12 D1'06 D2'15 UFA'16 D7b'15 How Acq D2'16
No. 73 97 99 92 98 96 93 94 91 Line No. 55 40 57 52 54 59 51 Defe No. 20 41	Name Floyd, Sharrif Griffen, Everson Hunter, Danielle Johnson, Tom Joseph, Linval Robison, Brian Stephen, Shamar Trattou, Justin Weatherly, Stephen Shackers (7): Adam Zimmer Name Barr, Anthony Brothers, Kentrell Cole, Audie Greenway, Chad Kendricks, Eric Lamur, Emmanuel Robinson, Edmond ensive Backs (10): Jerry Gray Name Alexander, Mackensie Harris, Anthony	Pos DT DE DE DT DT DT DE DE DE Pos LB LB LB LB LB CB CB S	Ht 6-3 6-3 6-4 6-5 6-4 6-5 6-1 6-5 6-3 6-0 6-4 6-3 tthan (Ht 6-1 6-1 6-1 6-1 6-1 6-1 6-1 6-1	Wt 311 273 252 288 329 259 310 258 265 Wt 255 242 248 237 232 245 245 245 245 245 245 245 245 245 24	Age 25 28 21 32 27 33 25 28 22 24 23 27 24 Age 22 24 23 27 24	5/28/91 12/22/87 10/29/94 8/30/84 10/10/88 4/27/83 2/25/91 8/28/88 3/19/94 Birthdate 3/18/92 2/8/93 6/1/89 1/12/83 2/29/92 6/8/89 2/23/92 Birthdate 11/12/93 10/9/91	4 7 7 2 6 7 10 3 5 5 R Exp 3 R 5 11 2 5 2 Exp R 2	Florida Southern California LSU Southern Mississippi East Carolina Texas Connecticut Florida Vanderbilt College UCLA Missouri NC State lowa UCLA Kansas State Newberry College Clemson Virginia	Philadelphia, PA Avondale, AZ Katy, TX Moss Point, MS Gainesville, FL Splendora, TX Westbury, N.Y. Ramsey, N.J. Snellville, GA Hometown San Pedro, CA Edmond, OK Monroe, MI Mt. Vernon, S.D. Fresno, CA West Palm Beach, FL Wadmalaw Island, S.C. Hometown Immokalee, FL Chesterfield, VA	D1a'13 D4'10 D3'15 FA'14 FA'14 D4'07 D7a'14 FA'13 D7a'16 How Acq D1a'14 D5'16 D7a'12 D1'06 D2'15 UFA'16 D7b'15
No. 73 97 99 92 98 96 93 94 91 Line No. 55 40 57 52 54 59 51 Defc No. 20	Name Floyd, Sharrif Griffen, Everson Hunter, Danielle Johnson, Tom Joseph, Linval Robison, Brian Stephen, Shamar Trattou, Justin Weatherly, Stephen Dackers (7): Adam Zimmer Name Barr, Anthony Brothers, Kentrell Cole, Audie Greenway, Chad Kendricks, Eric Lamur, Emmanuel Robinson, Edmond Pensive Backs (10): Jerry Gray Name Alexander, Mackensie Harris, Anthony Kearse, Jayron	Pos DT DE DE DT DT DE DE DE DE DE DE DE DE DE DE DE DE DE	Ht 6-3 6-3 6-5 6-3 6-4 6-5 Ht 6-5 6-4 6-3 tthan (Ht 5-10	Wt 311 273 252 288 329 259 310 258 265 Wt 255 242 248 237 232 245 Gannon Wt 192	Age 25 28 21 32 27 33 25 28 22 27 24 23 24 27 24 24 24 24 24 25 27 24 27 24	5/28/91 12/22/87 10/29/94 8/30/84 10/10/88 4/27/83 2/25/91 8/28/88 3/19/94 Birthdate 3/18/92 2/8/93 6/1/89 1/12/83 2/29/92 6/8/89 2/23/92 Birthdate 11/12/93 10/9/91 2/11/94	4 7 7 2 6 7 10 3 5 R Exp 3 R 5 11 2 5 2 Exp R	Florida Southern California LSU Southern Mississippi East Carolina Texas Connecticut Florida Vanderbilt College UCLA Missouri NC State lowa UCLA Kansas State Newberry College Clemson	Philadelphia, PA Avondale, AZ Katy, TX Moss Point, MS Gainesville, FL Splendora, TX Westbury, N.Y. Ramsey, N.J. Snellville, GA Hometown San Pedro, CA Edmond, OK Monroe, MI Mt. Vernon, S.D. Fresno, CA West Palm Beach, FL Wadmalaw Island, S.C. Hometown Immokalee, FL Chesterfield, VA Ft. Myers, FL	D1a'13 D4'10 D3'15 FA'14 FA'14 D4'07 D7a'14 FA'3 D7a'16 How Acq D1a'14 D5'16 D7a'12 D1'06 D2'15 UFA'16 D7b'15 How Acq D2'16
No. 73 99 92 98 96 93 94 91 Line No. 57 52 54 59 51 Defe No. 20 41 27 24 23	Name Floyd, Sharrif Griffen, Everson Hunter, Danielle Johnson, Tom Joseph, Linval Robison, Brian Stephen, Shamar Trattou, Justin Weatherly, Stephen Shackers (7): Adam Zimmer Name Barr, Anthony Brothers, Kentrell Cole, Audie Greenway, Chad Kendricks, Eric Lamur, Emmanuel Robinson, Edmond ensive Backs (10): Jerry Gray Name Alexander, Mackensie Harris, Anthony Kearse, Jayron Munnerlyn, Captain Newman, Terence	Pos DT DE DE DT DE DT DE DE DE LB LB LB LB LB LB CB S S CB CB	Ht 6-3 6-3 6-5 6-5 6-4 6-5 6-5 6-1 6-5 6-1 6-4 6-3 9-5-10 6-4 9-5-10 6-1 6-4 9-5-10 6-1 6-1 6-1 6-1 6-1 6-1 6-1 6-1 6-1 6-1	Wt 311 273 252 288 329 259 310 258 265 Wt 255 242 248 237 232 245 245 245 245 245 245 215 195 197	Age 25 28 21 32 27 33 25 28 22 28 22 24 24 24 22 28 38	5/28/91 12/22/87 10/29/94 8/30/84 10/10/88 4/27/83 2/25/91 8/28/88 3/19/94 Birthdate 3/18/92 2/8/93 6/1/89 1/12/83 2/29/92 6/8/89 2/23/92 Birthdate 11/12/93 10/9/91 2/11/94 4/10/88 9/4/78	4 7 7 2 6 7 10 3 5 5 R Exp 3 R 5 11 2 5 2 Exp R 2 R 8 14	Florida Southern California LSU Southern Mississippi East Carolina Texas Connecticut Florida Vanderbilt College UCLA Missouri NC State lowa UCLA Kansas State Newberry College Clemson Virginia Clemson South Carolina Kansas State	Philadelphia, PA Avondale, AZ Katy, TX Moss Point, MS Gainesville, FL Splendora, TX Westbury, N.Y. Ramsey, N.J. Snellville, GA Hometown San Pedro, CA Edmond, OK Monroe, MI Mt. Vernon, S.D. Fresno, CA West Palm Beach, FL Wadmalaw Island, S.C. Hometown Immokalee, FL Chesterfield, VA Ft. Myers, FL Mobile, AL Salina, KS	D1a'13 D4'10 D3'15 FA'14 FA'14 D4'07 D7a'14 FA'13 D7a'16 How Acq D1a'14 D5'16 D7a'12 D1'06 D2'15 UFA'16 D7b'15 How Acq D2'16 UDFA'15 D7b'16 FA'14 FA'15
No. 73 97 99 92 98 96 93 94 91 Line No. 55 54 40 27 24 23 29	Name Floyd, Sharrif Griffen, Everson Hunter, Danielle Johnson, Tom Joseph, Linval Robison, Brian Stephen, Shamar Trattou, Justin Weatherly, Stephen Dackers (7): Adam Zimmer Name Barr, Anthony Brothers, Kentrell Cole, Audie Greenway, Chad Kendricks, Eric Lamur, Emmanuel Robinson, Edmond Parsive Backs (10): Jerry Gray Name Alexander, Mackensie Harris, Anthony Kearse, Jayron Munnerlyn, Captain Newman, Terence Rhodes, Xavier	Pos DT DE DE DT DE DT DE DT DE	Ht 6-3 6-5 6-3 6-4 6-5 6-1 6-5 6-4 6-3 Htthan (Ht 5-10 6-4 5-9 6-1 6-1 6-1 6-1 6-1 6-1 6-1 6-1 6-1 6-1	Wt 311 273 252 288 329 259 310 258 265 Wt 255 242 248 237 232 245 245 245 192 192 195 195 195 195 218	Age 25 28 21 32 27 33 25 28 22 24 23 27 24 Age 22 24 22 28 38 26	5/28/91 12/22/87 10/29/94 8/30/84 10/10/88 4/27/83 2/25/91 8/28/88 3/19/94 Birthdate 3/18/92 2/8/93 6/1/89 2/23/92 Birthdate 11/12/93 2/28/92 6/8/89 2/23/92 Birthdate 11/12/93 10/9/91 2/11/94 4/10/88 9/4/78 6/19/90	4 7 7 2 6 7 10 3 5 5 R Exp 3 R 5 11 2 5 2 Exp R 2 R 8 14 4	Florida Southern California LSU Southern Mississippi East Carolina Texas Connecticut Florida Vanderbilt College UCLA Missouri NC State lowa UCLA Kansas State Newberry College Clemson Virginia Clemson South Carolina Kansas State Florida State	Philadelphia, PA Avondale, AZ Katy, TX Moss Point, MS Gainesville, FL Splendora, TX Westbury, N.Y. Ramsey, N.J. Snellville, GA Hometown San Pedro, CA Edmond, OK Monroe, MI Mt. Vernon, S.D. Fresno, CA West Palm Beach, FL Wadmalaw Island, S.C. Hometown Immokalee, FL Chesterfield, VA Ft. Myers, FL Mobile, AL Salina, KS Miami, FL	D1a'13 D4'10 D3'15 FA'14 FA'14 D4'07 D7a'14 FA'13 D7a'16 How Acq D1a'14 D5'16 D7a'12 D1'06 D2'15 UFA'16 D7b'15 How Acq D2'16 UDFA'15 D7b'16 FA'14 FA'15 D1b'13
No. 73 99 92 98 96 93 94 91 Line No. 57 52 54 59 51 Defe No. 20 41 27 24 23	Name Floyd, Sharrif Griffen, Everson Hunter, Danielle Johnson, Tom Joseph, Linval Robison, Brian Stephen, Shamar Trattou, Justin Weatherly, Stephen Shackers (7): Adam Zimmer Name Barr, Anthony Brothers, Kentrell Cole, Audie Greenway, Chad Kendricks, Eric Lamur, Emmanuel Robinson, Edmond ensive Backs (10): Jerry Gray Name Alexander, Mackensie Harris, Anthony Kearse, Jayron Munnerlyn, Captain Newman, Terence	Pos DT DE DE DT DE DT DE DE DE LB LB LB LB LB CB S S CB CB	Ht 6-3 6-5 6-3 6-5 6-4 6-5 Ht 6-5 6-1 6-5 6-4 than (Ht 5-10 6-1 6-1 6-1 6-1 6-1 6-1 6-1 6-1 6-1 6-1	Wt 311 273 252 288 329 259 310 258 265 Wt 255 242 248 237 232 245 245 245 245 245 245 215 195 197	Age 25 28 21 32 27 33 25 28 22 28 22 24 24 24 22 28 38	5/28/91 12/22/87 10/29/94 8/30/84 10/10/88 4/27/83 2/25/91 8/28/88 3/19/94 Birthdate 3/18/92 2/8/93 6/1/89 1/12/83 2/29/92 6/8/89 2/23/92 Birthdate 11/12/93 10/9/91 2/11/94 4/10/88 9/4/78	4 7 7 2 6 7 10 3 5 5 R Exp 3 R 5 11 2 5 2 Exp R 2 R 8 14	Florida Southern California LSU Southern Mississippi East Carolina Texas Connecticut Florida Vanderbilt College UCLA Missouri NC State lowa UCLA Kansas State Newberry College Clemson Virginia Clemson South Carolina Kansas State	Philadelphia, PA Avondale, AZ Katy, TX Moss Point, MS Gainesville, FL Splendora, TX Westbury, N.Y. Ramsey, N.J. Snellville, GA Hometown San Pedro, CA Edmond, OK Monroe, MI Mt. Vernon, S.D. Fresno, CA West Palm Beach, FL Wadmalaw Island, S.C. Hometown Immokalee, FL Chesterfield, VA Ft. Myers, FL Mobile, AL Salina, KS	D1a'13 D4'10 D3'15 FA'14 FA'14 D4'07 D7a'14 FA'13 D7a'16 How Acq D1a'14 D5'16 D7a'12 D1'06 D2'15 UFA'16 D7b'15 How Acq D2'16 UDFA'15 D7b'16 FA'14 FA'15
No. 73 97 99 99 92 89 96 93 94 91 Line No. 55 40 75 75 22 54 91 27 24 12 27 24 23 29 34 55 22	Name Floyd, Sharrif Griffen, Everson Hunter, Danielle Johnson, Tom Joseph, Linval Robison, Brian Stephen, Shamar Trattou, Justin Weatherly, Stephen Chackers (7): Adam Zimmer Name Barr, Anthony Brothers, Kentrell Cole, Audie Greenway, Chad Kendricks, Eric Lamur, Emmanuel Robinson, Edmond Censive Backs (10): Jerry Gray Name Alexander, Mackensie Harris, Anthony Kearse, Jayron Munnerlyn, Captain Newman, Terence Rhodes, Xavier Sendejo, Andrew Sherels, Marcus Smith, Harrison	Pos DT DE DE DE DT DE DT DE	Ht 6-3 6-5 6-3 6-5 6-3 6-5 6-4 6-5 Ht 6-5 6-3 6-0 6-1 6-1 6-1 6-1 6-1 6-1 6-1 6-1	Wt 311 273 252 288 329 259 310 258 265 Wt 255 242 248 237 232 245 245 192 215 195 195 195 218 210 0 175 214	Age 25 28 21 32 27 33 25 28 22 24 23 27 24 27 24 28 26 28 26 28 27 27 28 27 24 28 28 28 28 27	5/28/91 12/22/87 10/29/94 8/30/84 10/10/88 4/27/83 2/25/91 8/28/88 3/19/94 Birthdate 3/18/92 2/8/93 6/1/89 1/12/83 2/29/92 6/8/89 1/12/93 Birthdate 11/12/93 10/9/91 2/11/94 4/10/88 9/4/78 6/19/90 9/9/87 9/30/87 2/2/89	4 7 2 6 7 10 3 5 R Exp 3 R 5 11 2 5 2 Exp R 2 R 8 14 4 6 6 6 5	Florida Southern California LSU Southern Mississippi East Carolina Texas Connecticut Florida Vanderbilt College UCLA Missouri NC State lowa UCLA Kansas State Newberry College Clemson Virginia Clemson South Carolina Kansas State Florida State Rice Minnesota Notre Dame	Philadelphia, PA Avondale, AZ Katy, TX Moss Point, MS Gainesville, FL Splendora, TX Westbury, N.Y. Ramsey, N.J. Snellville, GA Hometown San Pedro, CA Edmond, OK Monroe, MI Mt. Vernon, S.D. Fresno, CA West Palm Beach, FL Wadmalaw Island, S.C. Hometown Immokalee, FL Chesterfield, VA Ft. Myers, FL Mobile, AL Salina, KS Miami, FL San Antonio, TX Rochester, MN Knoxville, TN	D1a'13 D4'10 D3'15 FA'14 FA'14 D4'07 D7a'14 FA'13 D7a'16 How Acq D1a'14 D5'16 D7a'12 D1'06 D2'15 UFA'16 D7b'15 How Acq D2'16 UDFA'15 DFb'16 FA'14 FA'15 D1b'13 FA'11 UDFA'10 D1b'12
No. 73 97 99 99 92 98 96 93 94 91 Line No. 55 40 00 00 57 52 54 59 51 Defr. No. 20 20 24 23 29 34 35	Name Floyd, Sharrif Griffen, Everson Hunter, Danielle Johnson, Tom Joseph, Linval Robison, Brian Stephen, Shamar Trattou, Justin Weatherly, Stephen Barr, Anthony Brothers, Kentrell Cole, Audie Greenway, Chad Kendricks, Eric Lamur, Emmanuel Robinson, Edmond ensive Backs (10): Jerry Gray Name Alexander, Mackensie Harris, Anthony Kearse, Jayron Munnerlyn, Captain Newman, Terence Rhodes, Xavier Sendejo, Andrew Sherels, Marcus	Pos DT DE DE DT DE DT DE DE DT DE LB CB S CB CB S CB	Ht 6-3 6-5 6-3 6-5 6-4 6-5 Ht 6-5 6-1 6-4 6-3 6-1 6-4 6-1 6-1 6-1 6-1 6-1 6-1 6-1 6-1 6-1 6-1	Wt 311 273 252 288 329 259 310 258 265 Wt 255 242 248 237 232 245 245 245 192 215 195 197 218 210 175	Age 25 28 21 32 27 33 25 28 22 28 22 24 24 27 24 22 28 38 26 28 28 28 28	5/28/91 12/22/87 10/29/94 8/30/84 10/10/88 4/27/83 2/25/91 8/28/88 3/19/94 Birthdate 3/18/92 2/8/93 6/1/89 1/12/83 2/29/92 6/8/89 2/23/92 Birthdate 11/12/93 10/9/91 2/11/94 4/10/88 9/4/78 6/19/90 9/9/87 9/30/87	4 7 2 6 7 10 3 5 5 R Exp 3 R 5 11 2 5 2 Exp R 2 R 8 14 4 6 6 6	Florida Southern California LSU Southern Mississippi East Carolina Texas Connecticut Florida Vanderbilt College UCLA Missouri NC State lowa UCLA Kansas State Newberry College Clemson Virginia Clemson South Carolina Kansas State Florida State Rice Minnesota	Philadelphia, PA Avondale, AZ Katy, TX Moss Point, MS Gainesville, FL Splendora, TX Westbury, N.Y. Ramsey, N.J. Snellville, GA Hometown San Pedro, CA Edmond, OK Monroe, MI Mt. Vernon, S.D. Fresno, CA West Palm Beach, FL Wadmalaw Island, S.C. Hometown Immokalee, FL Chesterfield, VA Ft. Myers, FL Mobile, AL Salina, KS Miami, FL San Antonio, TX Rochester, MN	D1a'13 D4'10 D3'15 FA'14 FA'14 D4'07 D7a'14 FA'13 D7a'16 How Acq D1a'14 D5'16 D7a'15 UFA'16 D7b'15 How Acq D2'16 UDFA'15 D7b'16 FA'14 FA'15 D1b'13 FA'11 UDFA'10
No. 73 97 99 99 92 98 96 93 94 91 Line No. 55 40 75 75 22 54 91 27 24 12 27 24 23 22 26 SPE:	Name Floyd, Sharrif Griffen, Everson Hunter, Danielle Johnson, Tom Joseph, Linval Robison, Brian Stephen, Shamar Trattou, Justin Weatherly, Stephen Chackers (7): Adam Zimmer Name Barr, Anthony Brothers, Kentrell Cole, Audie Greenway, Chad Kendricks, Eric Lamur, Emmanuel Robinson, Edmond Censive Backs (10): Jerry Gray Name Alexander, Mackensie Harris, Anthony Kearse, Jayron Munnerlyn, Captain Newman, Terence Rhodes, Xavier Sendejo, Andrew Sherels, Marcus Smith, Harrison Waynes, Trae CIAL TEAMS (3): Mike Priefei	Pos DT DE DE DE DT DE DT DE	Ht 6-3 6-5 6-3 6-5 6-3 6-5 6-4 6-5 Ht 6-5 6-3 6-0 Ht 5-10 6-1 6-1 5-16 6-2 6-0	Wt 311 273 252 288 329 259 310 258 265 Wt 255 242 248 237 232 245 245 192 215 195 195 195 218 210 0 175 214	Age 25 28 21 32 27 33 25 28 22 24 23 27 24 27 24 28 26 28 26 28 27 27 28 27 24 28 28 28 28 27	5/28/91 12/22/87 10/29/94 8/30/84 10/10/88 4/27/83 2/25/91 8/28/88 3/19/94 Birthdate 3/18/92 2/8/93 6/1/89 1/12/83 2/29/92 6/8/89 1/12/93 Birthdate 11/12/93 10/9/91 2/11/94 4/10/88 9/4/78 6/19/90 9/9/87 9/30/87 2/2/89	4 7 2 6 7 10 3 5 R Exp 3 R 5 11 2 5 2 Exp R 2 R 8 14 4 6 6 6 5	Florida Southern California LSU Southern Mississippi East Carolina Texas Connecticut Florida Vanderbilt College UCLA Missouri NC State lowa UCLA Kansas State Newberry College Clemson Virginia Clemson South Carolina Kansas State Florida State Rice Minnesota Notre Dame	Philadelphia, PA Avondale, AZ Katy, TX Moss Point, MS Gainesville, FL Splendora, TX Westbury, N.Y. Ramsey, N.J. Snellville, GA Hometown San Pedro, CA Edmond, OK Monroe, MI Mt. Vernon, S.D. Fresno, CA West Palm Beach, FL Wadmalaw Island, S.C. Hometown Immokalee, FL Chesterfield, VA Ft. Myers, FL Mobile, AL Salina, KS Miami, FL San Antonio, TX Rochester, MN Knoxville, TN	D1a'13 D4'10 D3'15 FA'14 FA'14 D4'07 D7a'14 FA'13 D7a'16 How Acq D1a'14 D5'16 D7a'12 D1'06 D2'15 UFA'16 D7b'15 How Acq D2'16 UDFA'15 DFb'16 FA'14 FA'15 D1b'13 FA'11 UDFA'10 D1b'12
No. 73 97 99 99 92 98 96 93 94 91 Line No. 55 40 75 75 22 54 91 27 24 12 27 24 23 22 26 SPE:	Name Floyd, Sharrif Griffen, Everson Hunter, Danielle Johnson, Tom Joseph, Linval Robison, Brian Stephen, Shamar Trattou, Justin Weatherly, Stephen Shackers (7): Adam Zimmer Name Barr, Anthony Brothers, Kentrell Cole, Audie Greenway, Chad Kendricks, Eric Lamur, Emmanuel Robinson, Edmond ensive Backs (10): Jerry Gray Name Alexander, Mackensie Harris, Anthony Kearse, Jayron Munnerlyn, Captain Newman, Terence Rhodes, Xavier Sendejo, Andrew Sherels, Marcus Smith, Harrison Waynes, Trae	Pos DT DE DE DE DT DE DT DE	Ht 6-3 6-5 6-3 6-5 6-3 6-5 6-4 6-5 Ht 6-5 6-3 6-0 Ht 5-10 6-1 6-1 5-16 6-2 6-0	Wt 311 273 252 288 329 259 310 258 265 Wt 255 242 248 237 232 245 245 192 215 195 195 195 218 210 0 175 214	Age 25 28 21 32 27 33 25 28 22 24 23 27 24 22 24 22 28 38 26 28 28 28 27 24	5/28/91 12/22/87 10/29/94 8/30/84 10/10/88 4/27/83 2/25/91 8/28/88 3/19/94 Birthdate 3/18/92 2/8/93 6/1/89 1/12/83 2/29/92 6/8/89 1/12/93 Birthdate 11/12/93 10/9/91 2/11/94 4/10/88 9/4/78 6/19/90 9/9/87 9/30/87 2/2/89	4 7 2 6 7 10 3 5 R Exp 3 R 5 11 2 5 2 Exp R 2 R 8 14 4 6 6 6 5	Florida Southern California LSU Southern Mississippi East Carolina Texas Connecticut Florida Vanderbilt College UCLA Missouri NC State lowa UCLA Kansas State Newberry College Clemson Virginia Clemson South Carolina Kansas State Florida State Rice Minnesota Notre Dame	Philadelphia, PA Avondale, AZ Katy, TX Moss Point, MS Gainesville, FL Splendora, TX Westbury, N.Y. Ramsey, N.J. Snellville, GA Hometown San Pedro, CA Edmond, OK Monroe, MI Mt. Vernon, S.D. Fresno, CA West Palm Beach, FL Wadmalaw Island, S.C. Hometown Immokalee, FL Chesterfield, VA Ft. Myers, FL Mobile, AL Salina, KS Miami, FL San Antonio, TX Rochester, MN Knoxville, TN	D1a'13 D4'10 D3'15 FA'14 FA'14 FA'14 D4'07 D7a'14 FA'13 D7a'16 How Acq D1a'14 D5'16 D7a'12 D1'06 D2'15 UFA'16 D7b'15 How Acq D2'16 UDFA'15 D7b'16 FA'14 FA'15 D1b'13 FA'11 UDFA'10 D1b'12 D1'15
No. 73 97 99 99 92 98 96 93 94 91 Line No. 55 40 07 752 54 127 24 123 29 34 35 22 26 SPE Spe No. 18	Name Floyd, Sharrif Griffen, Everson Hunter, Danielle Johnson, Tom Joseph, Linval Robison, Brian Stephen, Shamar Trattou, Justin Weatherly, Stephen Phackers (7): Adam Zimmer Name Barr, Anthony Brothers, Kentrell Cole, Audie Greenway, Chad Kendricks, Eric Lamur, Emmanuel Robinson, Edmond Pensive Backs (10): Jerry Gray Name Alexander, Mackensie Harris, Anthony Kearse, Jayron Munnerlyn, Captain Newman, Terence Rhodes, Xavier Sendejo, Andrew Sherels, Marcus Smith, Harrison Waynes, Trae CIAL TEAMS (3): Mike Priefer/Ryai Name Locke, Jeff	Pos DT DE DE DE DT DE DE DT DE	Ht 6-3 6-5 6-3 6-5 6-4 6-5 6-5 6-4 6-5 6-1 6-1 6-1 6-1 6-1 6-1 6-2 6-0 een Ht 6-0	Wt 311 273 252 288 329 259 310 258 265 Wt 255 242 248 237 232 245 245 192 215 195 195 195 214 190 Wt 195	Age 25 28 21 32 27 33 25 28 22 24 24 27 24 24 22 28 38 26 28 27 24 24 24 24 24 25 26 28 27 24 24 24 26 28 27 24 24 24 26 28 27 24 24 26 28 27 24 24 26 28 27 24 24 26 28 27 24 24 26 28 27 24 26 28 27 24 26 28 27 24 26 28 27 24 26 28 27 24 26 28 27 24 26 28 27 24 26 26 28 27 24 26 26 26 27 24 26 26 27 27 27 27 27 27 27 27 27 27 27 27 27	5/28/91 12/22/87 10/29/94 8/30/84 10/10/88 4/27/83 2/25/91 8/28/88 3/19/94 Birthdate 3/18/92 2/8/93 6/1/89 1/12/83 2/29/92 6/8/89 2/23/92 Birthdate 11/12/93 10/9/91 2/11/94 4/10/88 9/4/78 6/19/90 9/9/87 9/30/87 2/2/89 7/25/92 Birthdate 9/27/89	477266710355R Exp 3 R 5 11252 Exp R 2 R 8 14466652	Florida Southern California LSU Southern Mississippi East Carolina Texas Connecticut Florida Vanderbilt College UCLA Missouri NC State lowa UCLA Kansas State Newberry College Clemson Virginia Clemson South Carolina Kansas State Florida State Rice Minnesota Notre Dame Michigan State	Philadelphia, PA Avondale, AZ Katy, TX Moss Point, MS Gainesville, FL Splendora, TX Westbury, N.Y. Ramsey, N.J. Snellville, GA Hometown San Pedro, CA Edmond, OK Monroe, MI Mt. Vernon, S.D. Fresno, CA West Palm Beach, FL Wadmalaw Island, S.C. Hometown Immokalee, FL Chesterfield, VA Ft. Myers, FL Mobile, AL Salina, KS Miami, FL San Antonio, TX Rochester, MN Knoxville, TN Kenosha, WI Hometown Glendale, AZ	D1a'13 D4'10 D3'15 FA'14 FA'14 D4'07 D7a'14 FA'13 D7a'16 How Acq D1a'14 D5'16 D7a'12 D1'06 D2'15 UFA'16 D7b'15 How Acq D2'16 UDFA'15 D7b'16 FA'14 FA'15 D1b'13 FA'11 UDFA'10 D1b'12 D1'15 How Acq D5'13
No. 73 97 99 99 92 98 96 93 94 91 Line No. 55 40 57 52 54 59 51 Defr. No. 20 20 24 23 29 34 35 22 26 SPE Spe. No.	Name Floyd, Sharrif Griffen, Everson Hunter, Danielle Johnson, Tom Joseph, Linval Robison, Brian Stephen, Shamar Trattou, Justin Weatherly, Stephen Barr, Anthony Brothers, Kentrell Cole, Audie Greenway, Chad Kendricks, Eric Lamur, Emmanuel Robinson, Edmond ensive Backs (10): Jerry Gray Name Alexander, Mackensie Harris, Anthony Kearse, Jayron Munnerlyn, Captain Newman, Terence Rhodes, Xavier Sendejo, Andrew Sherels, Marcus Smith, Harrison Waynes, Trae CIAL TEAMS (3): Mike Priefer (cialists (3): Mike Priefer	Pos DT DE DE DT DE DT DE DE DT DE	Ht 6-3 6-5 6-5 6-5 6-5 6-5 6-5 6-5 6-5 6-1 6-5 6-3 6-9 6-5 6-1 6-1 6-1 6-1 6-1 6-1 6-1 6-1 6-1 6-1	Wt 311 273 252 288 329 259 310 258 265 Wt 255 242 248 237 232 245 245 192 215 195 197 218 210 175 214 190 Wt	Age 25 28 21 32 27 33 25 28 22 24 24 27 24 28 38 26 28 27 24 24 22 28 38 26 28 27 24 24 24 24 24 25 26 28 27 24 24 24 25 26 28 27 24 24 25 26 28 27 24 24 25 28 27 24 24 25 28 27 24 24 25 28 27 24 25 28 27 24 26 28 27 24	5/28/91 12/22/87 10/29/94 8/30/84 10/10/88 4/27/83 2/25/91 8/28/88 3/19/94 Birthdate 3/18/92 2/8/93 6/1/89 1/12/83 2/29/92 6/8/89 2/23/92 Birthdate 11/12/93 10/9/91 2/11/94 4/10/88 9/4/78 6/19/90 9/9/87 9/30/87 2/2/89 7/25/92 Birthdate	4 7 2 6 7 10 3 5 R Exp 3 R 5 11 2 5 2 Exp R 2 R 8 14 4 6 6 6 5 2 Exp	Florida Southern California LSU Southern Mississippi East Carolina Texas Connecticut Florida Vanderbilt College UCLA Missouri NC State lowa UCLA Kansas State Newberry College Clemson Virginia Clemson Virginia Clemson South Carolina Kansas State Florida State Rice Minnesota Notre Dame Michigan State	Philadelphia, PA Avondale, AZ Katy, TX Moss Point, MS Gainesville, FL Splendora, TX Westbury, N.Y. Ramsey, N.J. Snellville, GA Hometown San Pedro, CA Edmond, OK Monroe, MI Mt. Vernon, S.D. Fresno, CA West Palm Beach, FL Wadmalaw Island, S.C. Hometown Immokalee, FL Chesterfield, VA Ft. Myers, FL Mobile, AL Salina, KS Miami, FL San Antonio, TX Rochester, MN Knoxville, TN Kenosha, WI	D1a'13 D4'10 D3'15 FA'14 FA'14 D4'07 D7a'14 FA'13 D7a'16 How Acq D1a'14 D5'16 D7a'12 D1'06 D2'15 UFA'16 D7b'15 How Acq D2'16 UDFA'15 D7b'16 FA'14 FA'15 D1b'13 FA'11 UDFA'10 D1b'12 D1'15

ACTIVE ROSTER - 53

VIKINGS 2016 ROSTER BY EXPERIENCE



15th Year (1) Shaun Hill

14th Year (1) Terence Newman

12th Year (1) Joe Berger

11th Year (1) Chad Greenway

10th Year (1) Brian Robison

8th Year (1) Captain Munnerlyn

7th Year (4) Alex Boone Sam Bradford Everson Griffen Linval Joseph

6th Year (5)Brandon Fusco
Tom Johnson
Kyle Rudolph
Andrew Sendejo
Marcus Sherels

5th Year (8)

Matt Asiata Audie Cole Rhett Ellison Emmanuel Lamur Harrison Smith Justin Trattou Jarius Wright Kai Forbath


4th Year (7)
Sharrif Floyd
Charles Johnson
Zach Line
Jeff Locke
Kevin McDermott
Cordarrelle Patterson
Xavier Rhodes

3rd Year (5)Anthony Barr
Jerick McKinnon
Jeremiah Sirles
Shamar Stephen
Adam Thielen

2nd Year (10)
T.J. Clemmings
Stefon Diggs
Nick Easton
Anthony Harris
Danielle Hunter
Eric Kendricks
Zac Kerin

MyCole Pruitt Edmond Robinson Trae Waynes

Rookies (8)
Mackensie Alexander
Kentrell Brothers
Jayron Kearse
David Morgan
Laquon Treadwell
Willie Beavers
Rashod Hill
Stephen Weatherly



VIKINGS 2016 UNOFFICIAL DEPTH CHART



OFFENSE

WR:	19	Adam Thielen	12	Charles Johnson	<u>11</u>	<u>Laquon Treadwell</u>
LT:	68	T.J. Clemmings	<u>69</u>	Rashod Hill		
LG:	76	Alex Boone	67	Zac Kerin		
C:	61	Joe Berger	62	Nick Easton		
RG	63	Brandon Fusco	<u>64</u>	Willie Beavers		
RT:	78	Jeremiah Sirles				
TE:	82	Kyle Rudolph	85	Rhett Ellison	89	David Morgan
WR:	14	Stefon Diggs	84	Cordarrelle Patterson	17	Jarius Wright
QB:	8	Sam Bradford	13	Shaun Hill	6	Taylor Heinicke
FB:	48	Zach Line				
HB:	21	Jerick McKinnon	44	Matt Asiata		

DEFENSE

LE:	96	Brian Robison	99	Danielle Hunter	
DT:	93	Shamar Stephen	73	Sharrif Floyd	
NT:	98	Linval Joseph	92	Tom Johnson	
RE:	97	Everson Griffen	94	Justin Trattou	91 Stephen Weatherly
WLB:	52	Chad Greenway	59	Emmanuel Lamur	
MLB:	54	Eric Kendricks	57	Audie Cole	40 Kentrell Brothers
SLB:	55	Anthony Barr	51	Edmond Robinson	
LCB:	23	Terence Newman	26	Trae Waynes	35 Marcus Sherels
RCB:	29	Xavier Rhodes	24	Captain Munnerlyn	20 Mackensie Alexander
SS:	34	Andrew Sendejo	<u>27</u>	Jayron Kearse	
FS:	22	Harrison Smith	41	Anthony Harris	

SPECIALISTS

P: 18 Jeff Locke
K: 2 Kai Forbath
LS: 47 Kevin McDermott
H: 18 Jeff Locke

KR: 84 Cordarrelle Patterson 35 Marcus Sherels **PR:** 35 Marcus Sherels 19 Adam Thielen

PRONUNCIATION GUIDE

PLAYER	PRONUNCIATION
Matt Asiata	ah-SEE-ah-ta
Joe Berger	BUR-jur
Audie Cole	
Stefon Diggs	Steff-ON
Brandon Fusco	
Danielle Hunter	duh-KNEEL
Linval Joseph	lin-VALL
Jayron Kearse	JAY-rahn
Zac Kerin	
Emmanuel Lamur	luh-MER
Cordarrelle Patterson	core-DARE-ul
Brian Robison	ROB-ah-sin
Andrew Sendejo	sin-DAY-ho
Marcus Sherels	
Jeremiah Sirles	SURR-els
Shamar Stephen	STEF-an
Adam Thielen	
Justin Trattou	trat-TOE

COACH	PRONUNCIATION
Andrew Janocko	Juh-NO-ko
Mike Priefer	PREE-fer


^{*} Underlined players denotes rookies

HOW THE 2016 VIKINGS WERE BUILT

N	Y	
	-Wy	

YEAR		DRAFT		TRADES		FREE AGENCY/WAIVERS
2006	LB	Chad Greenway (1)				
2007	DE	Brian Robison (4)				
2010	DE	Everson Griffen (4)			CB	Marcus Sherels*
2011	TE	Kyle Rudolph (2)			RB	Matt Asiata*
	G	Brandon Fusco (6)			C	Joe Berger**
					S	Andrew Sendejo**
2012	S	Harrison Smith (1)				
	WR	Jarius Wright (4)				
	TE	Rhett Ellison (4)				
	LB	Audie Cole (7)				- II. v
2013	DT	Sharrif Floyd (1)			FB	Zach Line*
	CB	Xavier Rhodes (1)			DE	Justin Trattou**
	WR	Cordarrelle Patterson (1)			WR	Adam Thielen*
2014	P	Jeff Locke (5)			DT	T 1-1
2014	LB RB	Anthony Barr (1) Jerick McKinnon (3)			DT DT	Tom Johnson**
	DT				WR	Linval Joseph** Charles Johnson**
	וט	Shamar Stephen (7)			WK G	Zac Kerin*
					CB	Captain Munnerlyn**
2015	СВ	Trae Waynes (1)	С	Nick Easton	OB	Shaun Hill**
2015	LB	Eric Kendricks (2)	T	Jeremiah Sirles	CB	Terence Newman**
	DE	Danielle Hunter (3)	'	Jerennan Jines	LS	Kevin McDermott**
	T	T.J. Clemmings (4)			S	Anthony Harris*
	ΤĖ	MyCole Pruitt (5)			3	Antilony Hams
	WR	Stefon Diggs (5)				
	LB	Edmond Robinson (7)				
2016	WR	Laguon Treadwell (1)	OB	Sam Bradford	G	Alex Boone**
	CB	Mackensie Alexander (2)			LB	Emmanuel Lamur**
	G	Willie Beavers (4)			K	Kai Forbath**
	LB	Kentrell Brothers (5)			T	Rashod Hill**
	TE	David Morgan (6)			DÉ	Stephen Weatherly**
	S	Jayron Kearse (7)				,
		•				

^{*} Rookie free agent prior to joining Vikings ** NFL veteran or had been in other NFL camps prior to joining Vikings



VIKINGS 2016 ROSTER MOVES



DATE	POS	PLAYER	TRANSACTION	DATE	POS	PLAYER	TRANSACTION
November 27	T	HICKEY, Sean	Signed to Practice Squad	August 30	WR	MICHEL, Marken	Waive
November 26	Ś	THOMPSON, Cedric	Released from Practice Squad	August 30	LB	PLUMMER, Terrance	Waive
November 25	RB	SANKEY, Bishop	Signed to Practice Squad	August 30	G	SHEPHERD, Austin	Waive
November 21	DE	WEATHERLY, Stephen		August 30 August 30	WR QB	SINKFIELD, Terrell SORENSEN, Brad	Waive Waive
November 21	RB	HILLMAN, Ronnie	Waived	August 30	WR	STOUDERMIRE, Troy	Waive
November 16 November 15	K K	FORBATH, Kai WALSH, Blair	Signed to Active Roster Waived	August 30	C	SULLIVAN, John	Release
November 15	T	HILL, Rashod	Signed to Active Roster from JAX Practice Squad	August 25	CB	WHITE, Melvin	Waive
November 15	Τ̈́	LONG, Jake	Placed on Injured Reserve	August 23	TE	ELLISON, Rhett	Elevated from PUP Li
November 10	TE	PRUITT, MyCole	Signed to Practice Squad	August 20	QB	SORENSEN, Brad	Signe
November 10	T	HICKEY, Sean	Released from Practice Squad	August 20	RB	MONANGAI, Kevin	Waive
November 8	QB	HEINICKE, Taylor	Activated from NFI List to Active Roster	August 4	RB	MONANGAI, Kevin PLUMMER, Terrance	Signe
November 8	TE	PRUITT, MyCole	Waived	August 1 July 31	LB CB	BAXTER, Keith	Signe Waive
October 25	DT	BAILEY, Sterling	Signed to Practice Squad	July 31	LB	WHITTINGHAM, Jason	Waive
October 25 October 25	T S	SHEPHERD, Austin THOMPSON, Cedric	Signed to Practice Squad Signed to Practice Squad	July 31	DT	ELLIS, Kenrick	Placed on Active Rost
October 25	TE	CARTER, Kyle	Released from Practice Squad	July 30	DT	LOUIS, Claudell	Signe
October 25	TE	LEONHARDT, Brian	Released from Practice Squad	July 29	QB	HEINICKE, Taylor	Placed on Non-Football Injury Li
October 25	QB	STAVE, Joel	Released from Practice Squad	July 29	DT	ELLIS, Kenrick	Placed on PUP Li
October 18	CB	ROBERSON, Tre	Signed to Practice Squad	July 29	TE	ELLISON, Rhett	Placed on PUP Li
October 18	G	FACIANE, Isame	Released from Practice Squad	July 29	G LB	HARRIS, Mike	Placed on Non-Football Illness Li
October 11	Ţ	LONG, Jake	Signed to Active Roster	July 27 July 27	T	WHITTINGHAM, Jason HICKEY, Sean	Signe Signe
October 11	T TE	SMITH, Andre	Placed on Injured Reserve	July 25	Ť	LOADHOLT, Phil	Reserve/Retire
October 5 October 5	CB	LEONHARDT, Brian ROBERSON, Tre	Signed to Practice Squad Released from Practice Squad	June 16	LB	LEWIS, Travis	Release
September 27	G	BEAVERS, Willie	Signed to Active Roster	June 16	DT	GASTON, Bruce	Waive
September 27	WR	FRUECHTE, Isaac	Signed to Practice Squad	May 31	DT	GASTON, Bruce	Signe
September 27	T	HICKEY, Sean	Signed to Practice Squad	May 31	DT	DUBOSE, B.J.	Waived/Injure
September 27	CB	WILSON, Julian	Released from Practice Squad	May 23	DT RB	RACITI, Travis	Signe Wavie
September 23	RB	PETERSON, Adrian	Placed on Injured Reserve	May 23 May 12	WR	ROSS, Brandon TREADWELL, Laguon	Signe
September 21	RB	HILLMAN, Ronnie	Signed	May 10	RB	HAM, C.J.	Signe
September 21 September 13	T CB	KALIL, Matt WILSON, Julian	Placed on Injured Reserve Signed to Practice Squad	May 10	S	LOWDERMILK, John	Waive
September 13	CB	ROBERSON, Tre	Signed to Practice Squad Signed to Practice Squad	May 9	CB	ROBERSON, Tre	Signe
September 13	S	GARY, Shamiel	Released from Practice Squad	May 9	WR	STOUDERMIRE, Troy	Signe
September 13	Ť	BYKOWSKI, Carter	Released from Practice Squad	May 6	CB	BAXTER, Keith	Signe
September 7	S	GRIFFIN, Michael	Released from Injured Reserve	May 6	QB	STAVE, Joel	Signe
September 6	T	BYKOWSKI, Carter	Signed to Practice Squad	May 6 May 6	RB RB	ROSS, Brandon PRESSLEY, Jhurell	Signe Signe
September 6	CB	ROBERSON, Tre	Released from Practice Squad	May 6	DE	PERINE, Denzell	Signe
September 5 September 4	S G	GARY, Shamiel	Signed to Practice Squad	May 6	WR	MICHEL, Marken	Signe
September 4	WR	BEAVERS, Willie BÖRINGER, Moritz	Signed to Practice Squad Signed to Practice Squad	May 6	LB	GANUS, Jake	Signe
September 4	TE	CARTER, Kyle	Signed to Practice Squad	May 6	DE	COCKRAN, Theiren	Signe
September 4	G	FACIANE, Isame	Signed to Practice Squad	May 6	TE	CARTER, Kyle	Signe
September 4	RB	HAM, CJ.	Signed to Practice Squad	May 6	DE	WEATHERLY, Stephen	Signe
September 4	DT	JOHNSON, Toby	Signed to Practice Squad	May 6	TE S	MORGAN, David	Signe
September 4	CB	ROBERSON, Tre	Signed to Practice Squad	May 6 May 6	LB	KEARSE, Jayron BROTHERS, Kentrell	Signe Signe
September 4	QB	STAVE, Joel	Signed to Practice Squad	May 6	G	BEAVERS, Willie	Signe
September 4 September 3	DE QB	WEATHERLY, Stephen BRADFORD, Sam	Signed to Practice Squad Acquired via trade with Philadelphia	May 6	DB	ALEXANDER, Mackensie	Signe
September 3	G	BEAVERS, Willie	Waived	May 2	WR	BOHRINGER, Moritz	Signe
September 3	WR	BÖRINGER, Moritz	Waived	April 18	FB	LINE, Zach	Re-signe
September 3	T	BYKOWSKI, Carter	Wavied	April 13	LB	PLUMMER, Terrance	Waive
September 3	TE	CARTER, Kyle	Wavied	April 13	LB	SINGLETON, Alex	Waive
September 3	DT	ELLIS, Kenrick	Released	April 11 March 21	LB TE	GREENWAY, Chad LEONHARDT, Brian	Re-signe Signe
September 3	G	FACIANE, Isame	Waived	March 18	DE	TRATTOU, Justin	Re-signe
September 3	WR	FRUECHTE, Isaac	Wavied	March 18	T	SMITH, Andre	Signe
September 3 September 3	LB S	GANUS, Jake GRIFFIN, Michael	Wavied Placed on Injured Reserve	March 18	CB	NEWMAN, Terence	Re-signe
September 3	RB	HAM, CJ.	Wavied	March 16	RB	ASIATA, Matt	Re-signe
September 3	DT	JOHNSON, Toby	Wavied	March 15	TE	ELLISON, Rhett	Re-signe
September 3	DE	MOORE, Zach	Wavied	March 15	CB	SHERELS, Marcus	Re-signe
September 3	DE	PERINE, Denzell	Wavied	March 14	S	GRIFFIN, Michael	Signe
September 3	RB	PRESSLEY, Jhurell	Wavied	March 10 March 10	LB LB	LEWIS, Travis LAMUR, Emmanuel	Signe Signe
September 3	CB	PRICE, Jabari	Placed on Injured Reserve	March 10	G	BOONE, Alex	Signe
September 3	DT	RACITI, Travis	Wavied	March 9	OL	HARRIS, Mike	Re-signe
September 3 September 3	FB CB	RENAUD, Blake ROBERSON, Tre	Wavied Wavied	March 9	DT	ELLIS, Kenrick	Re-signe
September 3	QB	SORENSEN, Brad	Wavied	March 8	OL	WENTWORTH, Austin	Waive
September 3	QB	STAVE, Joel	Wavied	March 8	WR	WALLACE, Mike	Release
September 3	LB	WATTS, Brandon	Wavied	March 8	LB	COLE, Audie	Re-signe
September 3	DE	WEATHERLY, Stephen	Wavied	March 7	S	SENDEJO, Andrew	Re-signe
September 3	QB	HEINICKE, Taylor	Placed on Reserve/Non-Football Injury List	March 7	WR	THIELEN, Adam	Re-signe
August 31	QB	BRIDGEWATER, Teddy		March 7	T WR	BYKOWSKI, Carter SINKFIELD, Terrell	Re-signe Reserve/Future Free Agent Signir
August 31	DT	CRICHTON, Scott	Placed on Injured Reserve	January 23 January 15	CB	WHITE, Melvin	Reserve/Future Free Agent Signir Reserve/Future Free Agent Signir
August 31	S	EXUM JR., Antone	Placed on Injured Reserve	January 11	LB	SINGLETON, Alex	Reserve/Future Free Agent Signir
August 31	QB DE	SORENSEN, Brad COCKRAN, Theiren	Signed Waived	January 11	FB	RENAUD, Blake	Reserve/Future Free Agent Signir
August 30 August 30	DE	CRICHTON, Scott	Waived/Injured	January 11	LB	PLUMMER, Terrance	Reserve/Future Free Agent Signir
August 30 August 30	CB	EXUM JR., Antone	Waived/Injured	January 11	DB	LOWDERMILK, John	Reserve/Future Free Agent Signir
August 30	G	HARRIS, Mike	Placed on Reserve/Non-Football Illness List	January 11	DT	JOHNSON, Toby	Reserve/Future Free Agent Signir
August 30	Ť	HICKEY, Sean	Waived	January 11	WR	FRUECHTE, Isaac	Reserve/Future Free Agent Signir
August 30	TE	LEONHARDT, Brian	Waived	January 11	G	FACIANE, Isame	Reserve/Future Free Agent Signir
August 30	DE	LOUIS, Claudell	Waived	1			

VIKINGS 2016 SEASON PARTICIPATION



MINNESOTA VIKINGS 2016 PARTICIPATION CHART

Date	9/11	9/18	9/25	10/3	10/9	10/23	10/31	11/8	11/13	11/20	11/24	12/1	12/11	12/18	12/24	1/1		2016	Season		Ca	reer
Opponent	@ TEN	GB	@ CAR	NYG	HOU	@ PHI	@ CHI	DET	@ WAS	AZ	@ DET	DAL	@ JAX	IND	@ GB	CHI	GP	GS	DNP	IA	GP	GS
Alexander, Mackensie	Р	P	P	Р	P	Р	Р	Р	Р	Р	Р						11	0	-	-	11	0
Asiata, Matt	Р	Р	S	Р	Р	S	S	S	P	P	P						11	4	-		68	14
Bailey, Sterling	N	N	N	N	N	N	PS	PS	PS	PS	PS						0	0	-		0	0
Barr, Anthony	S PS	S PS	S	S	S DNP	S	S DNP	S	S	S DNP	S P						11	11	-	3	36 1	36
Beavers, Willie Berger, Joe	S	S	PS S	I S	S	S	S	S	S	S	S						1 11	11	-	-	125	0 64
Böhringer, Moritz	PS	PS	PS	PS	PS	PS	PS	PS	PS	PS	PS						0	0	<u> </u>	<u> </u>	0	0
Boone, Alex	S	S	S	S	S	S	S	1	S	S	S						10	10	-	1	88	70
Bradford, Sam	DNP	S	S	S	S	S	S	S	S	S	S						10	10	1	-	73	73
Bridgewater, Teddy	IR	IR	IR	IR	IR	IR	IR	IR	IR	IR	IR						0	0	-	-	28	27
Brothers, Kentrell	- 1	- 1	- 1	- 1	- 1	- 1	Р	Р	Р	Р	Р						5	0	-	6	5	0
Bykowski, Carter	PS	N	N	N	N	N	N	N	N	N	N						0	0	-		0	0
Carter, Kyle	PS	PS	PS	PS	PS	PS	N	N	N	N	N						0	0	-	٠	0	0
Clemmings, T.J.	DNP	Р	S	S	S	S	S	s	S	S	S						10	10	1		25	25
Cole, Audie	Р	P	Р	P	Р	Р	Р	Р	Р	Р	Р						11	0	-	-	52	7
Crichton, Scott	IR	IR	IR	IR	IR	IR	IR	IR	IR	IR	IR						0	0	-		21	0
Diggs, Stefon	S	S	S	S	- 1	S	S	S	S	Р	1						9	8	-	2	21	16
DuBose, B.J.	IR	IR	IR .	IR	IR .	IR	IR .	IR	IR .	IR .	IR .						0	0	-		0	0
Easton, Nick	l P	I P	S	I S	P	l P	P P	P P	P S	P P	P P						6 10	3	-	5	6 67	0 37
Ellison, Rhett Exum Jr., Antone	IR	IR.	IR	IR	IR	IR	IR	IR	IR	IR.	IR						0	0	-	-	27	2
Faciane, Isame	PS	PS	PS	PS	PS	N	N	N	N	N	N						0	0	-	<u> </u>	0	0
Floyd, Sharrif	P	I	1	1	. U	<u> </u>	I	I	I	- 1	I						1	0	-	10	43	23
Forbath, Kai	N N	N	N	N	N	N N	N N	N	N N	P	P						2	0	-		53	0
Fruechte, Isaac	N	N	N	PS	PS	PS	PS	PS	PS	PS	PS						-	-	-	-	0	0
Fusco, Brandon	S	S	S	S	S	S	S	S	S	S	S						11	11	-	-	63	60
Gary, Shamiel	PS	N	N	N	N	N	N	N	N	N	N						0	0	-	-	0	0
Greenway, Chad	S	Р	Р	Р	S	S	S	S	S	S	S						11	8			150	142
Griffen, Everson	S	S	S	S	S	S	S	S	S	S	S						11	11	-		100	42
Ham, C.J.	PS	PS	PS	PS	PS	PS	PS	PS	PS	PS	PS						0	0	-	Ŀ	0	0
Harris, Anthony	Р	Р	P	Р	Р	Р	Р	Р	Р	Р	Р						11	0	-		14	2
Harris, Mike	NFI	NFI	NFI	NFI	NFI	NFI	NFI	NFI	NFI	NFI	NFI						0	0	-		47	32
Heinicke, Taylor	NFI	NFI	NFI	NFI	NFI	NFI	NFI	NFI	-	-	-						0	0	-	3	0	0
Hickey, Sean	N	N	N	PS	PS	PS	PS	PS	N	N	N		lacksquare				-	-	-	-	0	0
Hill, Rashod	N	N	N	N	N	N	N	N	N	- 1	- 1		<u> </u>	—	.		Ŀ	-		2	0	0
Hill, Shaun	S	DNP	DNP	DNP	DNP	DNP	DNP	DNP	DNP	DNP	DNP						1	1	10	-	47	35
Hillman, Ronnie	N	N	- 1	- 1	- 1	Р	Р	Р	Р	Р	N						5	0	-	3	53	14
Hunter, Danielle	Р	Р	Р	Р	Р	Р	Р	Р	Р	Р	Р						11	0	-	-	24	1
Johnson, Charles	S	S	P	Р	Р	Р	S	Р	S	Р	Р						11	4	-		33	14
Johnson, Toby	PS	PS	PS	PS	PS	PS	PS	PS	PS	PS	PS						0	0	-		0	0
Johnson, Tom	Р	Р	P	Р	Р	Р	Р	Р	Р	Р	Р						11	0			82	9
Joseph, Linval	s	S	S	s	s	S	S	S	S	s	S						11	11	-	-	92	85
Kalil, Matt	S	S	IR	IR	IR	IR	IR	IR	IR	IR	IR						2	2	-	-	65	65
Kearse, Jayron	Р	P	Р	Р	Р	Р	S	Р	Р	Р	Р						11	1	-	-	11	1
Kendricks, Eric	S	S	S	S	S	S	S	-	S	S	S						10	10	-	1	23	20
Kerin, Zac	DNP	DNP	DNP	Р	Р	Р	- 1	-	-	- 1	Р						4	0	3	4	7	0
Lamur, Emmanuel	Р	Р	Р	Р	Р	Р	Р	Р	Р	Р	Р						11	0	-	-	51	15
Leonhardt, Brian	N	N	N	N	PS	PS	N	N	N	N	N						0	0	-	-	16	3
Line, Zach	S	Р	P	S	Р	Р	S	Р	Р	S	Р						11	4			30	10
Locke, Jeff	Р	Р	Р	Р	Р	Р	Р	Р	Р	Р	Р						11	0	-	-	58	0
Long, Jake	N	N	N	N	N	Р	S	S	S	IR	IR						4	3			104	99
McDermott, Kevin	Р	Р	Р	Р	Р	Р	P	Р	Р	Р	Р						11	0	-	-	49	0
McKinnon, Jerick	Р	Р	Р	s	s	Р		Р	S	s	S						10	5		1	36	11
Morgan, David	Р	Р	Р	1		Р	Р	-	Р	i	Р						7	0	-	4	7	0
Munnerlyn, Captain	P	s	S	S	P	P	P	S		P	S						10	5	-	1	118	76
Newman, Terence	S	S	S	S	S	S	s	S	P	P	I						10	8	-	1	199	195
Patterson, Cordarrelle	P	P	S	P	S	S	P	S	P	S	S						11	6	-		58	20
Peterson, Adrian	S	S	IR	IR.	IR	IR	IR.	IR	IR.	IR	IR						2	2	-		121	114
Price, Jabari	IR	IR	IR	IR	IR	IR	IR.	IR	IR	IR	IR						0	0	-	-	14	0
Pruitt, MyCole	- 1	1	Ė	P	P	-		- 1	PS	PS	PS						2	0	-	6	17	3
Rhodes, Xavier	i	i	S	S	S	S	S	S	S	S	S						9	9	-	2	53	42
Roberson, Tre	N	PS	PS	PS	N	PS	PS	PS	PS	PS	PS						0	0	-		0	0
Robinson, Edmond	1	1	P	P	P	P	P	P	P	1	P						8	0	-	3	16	2
Robison, Brian	S	S	S	S	S	S	S	S	S	S	S						11	11	-		152	96
Rudolph, Kyle	S	S	S	S	S	S	S	S	S	S	S						11	11	-	-	74	66
Sankey, Bishop	N	N	N	N	N	N	N	N	N	N	N						0	0	-	-	29	12
Sendejo, Andrew	S	S	S	S	S	S	1	S	S	S	S						10	10	-	1	72	35
Shepherd, Austin	N	N	N	N	N	N	PS .	PS	PS	PS	PS						0	0	-		14	0
Sherels, Marcus	P	P	P	P	P	P	ı	P	I	P	1						8	0	-	3	88	7
Sirles, Jeremiah	1	DNP	P	P	S	S	P	S	P	S	S						9	5	1	1	12	6
Smith, Andre	S	S	S	S	ı	IR	IR.	IR	IR.	IR	IR						4	4	-	1	87	78
Smith, Harrison	S	S	S	S	S	S	S	S	S	S	S						11	11	-		63	62
Stave, Joel	PS	PS	PS	PS	PS	PS	N	N	N	N	N						0	0	-		0	0
Stephen, Shamar	S	S	S	S	S	S	S	S	S	S	S						11	11	-		32	14
Thielen, Adam	P	S	P	P	S	S	P	S	P	S	S						11	6	-	H	42	10
Thompson, Cedric	N N	N	N	N N	N	N	PS	PS	PS	PS	PS						0	0	-	-	0	0
ompoon, ceuile				_																		
Trattou, Justin	Р	Р	Р	Р	Р	Р	Р	Р	Р	Р	Р						11	0	-		31	0
Treadwell, Laquon	DNP	Р	_	Р	Р	_	Р	Р	_	Р	S						7	1	1	3	7	1
Walsh, Blair	Р	Р	Р	Р	Р	Р	P	Р	Р	N	N						9	0	-	٠	72	0
Waynes, Trae	S	S	Р	Р	Р	Р	P	Р	S	S	S						11	5	-	-	25	6
Weatherly, Stephen	PS	PS	PS	PS	PS	PS	PS	PS	PS	PS	-						0	0	-	1	0	0
Wilson, Julian	N	PS	PS	N	N	N	N	N	N	N	N						0	0	-		0	0
Wright, Jarius	I	- 1	Р	- 1	S	- 1	- 1	- 1	Р	- 1	Р						4	1	-	7	58	15
P-played; S-started; DNP-did	not play: IE	injured r	oconio: Mir	and another short		MEI and 6	othell illeans	finitum DC	- Continue	und CLIC)E		ID A	falson to all	and the de-		DUD D			

P-played; S-started; DNP-did not play; IR-injured reserve; N-not with club; Linactive; NFI-non-football illness/injury; PS-practice squad; SUS-reserve/suspended; RE-roster exemption; PUP-A - active/physically unable to perform; PUP-R - reserve/physically unable to perform.

VIKINGS GAME-BY-GAME STATISTICS



V	R	Œ	N	G	S
_	_	ч	ш	_	_

1st Downs	Total Offense	II	INTs By Minn.	Punts Punt I	Returns	KO Returns Pen	Fum	Scoring
T R Pa Pe Yd	Ru At Pa Sk/Yd A	CIN	Yd Lg TD	N/Avg. N Yd FC	C Lg TD N	Yd Lg TD N/Yd	I N/LT R	P Rt PAT FG S
at TN - 9/11 15 3 12 0 301	65 28 236 0/0 33	18 0 1	77 77t 1	3/37.7 3 19 1	1 12 0 1	61 61 0 3/39	9 0/0 0	0 2 1/2 4/6 0
vs. GB - 9/18 15 2 11 2 284	30 22 254 4/32 31	22 0 1	4 4 0	7/38.7 0 0 3	3 0 0 2	62 31 0 13/137	7 2/1 0	2 0 1/1 1/1 0
at CAR - 9/25 13 2 11 0 211	58 24 153 2/18 28	18 0 3	4 4 0	7/48.4 2 58 1	1 54t 1 3	58 25 0 6/42	2 1/0 0	1 1 1/2 2/2 1
vs. NYG - 10/3 22 6 14 2 366	104 33 262 0/0 36	26 0 1	29 29 0	6/44.0 2 13 1	1 8 0 2	29 29 0 6/37	7 0/0 2	1 0 3/3 1/2 0
vs. HOU 10/9 22 8 13 1 351	96 37 255 2/16 30	22 0 1	2 2 0	5/46.2 4 100 1	1 79t 1 3	50 17 0 9/97	7 0/0 1	2 1 3/3 1/1 0
at PHI - 10/23 18 5 11 2 282	93 27 189 6/35 41	24 1 2	16 16 0	4/45.3 2 9 1	1 9 0 0	0 0 0 7/50	6 5/3 0	1 0 1/1 1/1 0
at CHI - 10/31 15 1 13 1 258	57 18 201 5/27 37	23 0 0	0 0 0	7/44.1 3 15 1	1 7 0 2	36 21 0 1/10	0 2/0 0	1 0 1/1 1/1 0
vs. DET - 11/6 22 7 13 2 337	78 25 259 2/14 40	31 0 1	17 17 0	4/36.5 4 31 (0 19 0 3	87 32 0 8/54	4 0/0 1	1 0 1/2 1/2 0
at WAS - 11/13 22 4 16 2 331	47 21 284 3/23 40	31 1 0	0 0 0	5/43.4 1 5 1	1 5 0 2	44 26 0 4/3	5 0/0 1	2 0 2/3 0/0 0
vs. ARI - 11/20 16 4 7 5 217	72 24 145 2/24 28	20 0 2	100 100t 1	4/56,3 3 35 2	2 23 0 1	104 104t 1 10/7:	3 1/1 1	1 2 3/4 1/1 0
at DET - 11/24 17 7 8 2 306	82 16 224 0/0 37	31 1 0	0 0 0	4/48.8 2 0 2	2 1 0 1	20 20 0 5/40	0 0/0 1	0 0 1/1 2/2 0
vs. DAL - 12/1								
at JAX - 12/11								
vs. IND - 12/18								
vs. CB - 12/24								<u> </u>
at CHI - 1/1/17								
TOTALS 197 49 129 19 3244	782 275 2462 26/189 381	266 3 12	249 100t 2	56/44.5 26 285 14	4 79t 2 20	551 104t 1 72/620	0 11/5 7	12 6 19/24 15/19 1

THIRD DOWN EFFICIENCY: 58/150, 38.7%

at IN - 9/ 11	0/14	42.9%	al PHI - 10/23	9/19	47.4%	at DET - 11/24	2/10	20.0%
vs. GB - 9/18	4/14	28.6%	at CHI - 10/31	2/13	15.4%	vs. DAL - 12/1	0	0
at CAR - 9/25	3/12	25.0%	vs. DET - 11/6	6/14	42.9%	at JAX - 12/11	0	0
vs. NYG - 10/3	8/16	50.0%	at WAS - 11/13	5/11	45.5%	vs. IND - 12/18	0	0
vs. HOU 10/9	7/14	50.0%	vs. ARI - 11/20	6/13	46.2%	at GB - 12/24	0	0

OPPONENTS

	1st	Down	ıs				Total (Offense					INTs E	By Opp.	Punts		P	unt Re	turns			KO Ret	turns		Pen	Fum		S	coring	
	T	R Pa	e Pe	Yd	Ru	At	Pa	Sk/Yd	Α	C	1	N	Yd	Lg TD	N/Avg.	N	Yd	FC	Lg	TD	N	Yd	Lg 1	TD	N/Yd	N/LT	R	P Rt	PAT	FG
at TN - 9/11	19 2	1	ó 1	316	65	22	252	2/19	41	25	1	0	0	0 0	5/46.2	1	14	2	14	0	5	118	31	0	2/10	2/2	0	2 0	1/1	1/1
vs. GB - 9/18	20 5	1) 5	263	83	23	180	5/33	36	20	1	0	0	0 0	5/38.6	1	2	5	2	0	1	21	21	0	6/72	4/2	1	1 0	2/2	0/0
at CAR - 9/25	18 6	1) 2	306	105	28	201	8/64	36	22	3	0	0	0 0	4/47.3	2	0	1	1	0	2	44	26	0	10/65	0/0	1	0 0	1/1	1/2
s. NYG - 10/3	18 6		9 3	339	78	18	261	0/0	45	25	1	0	0	0 0	6/46.7	1	0	3	0	0	3	94	44	0	8/69	1/1	1	0 0	1/1	1/1
s. HOU 10/9	16 4		3 4	214	59	14	155	4/29	42	19	1	0	0	0 0	5/51.4	3	47	1	18	0	3	68	33	0	4/15	1/0	0	1 0	1/1	2/3
t PHI - 10/23	15 5		9 1	239	101	26	138	0/0	28	16	2	1	0	0 0	4/50.5	0	0	1	0	0	1	98	98t	1	7/53	4/2	0	1 1	2/2	2/2
t CHI - 10/31	19 7	1.	2 0	403	158	29	245	1/7	31	20	0	0	0	0 0	5/44.4	3	26	1	13	0	1	7	7	0	2/20	0/0	1	1 0	2/2	2/2
s. DET - 11/6	18 3	1.	2 3	311	97	25	214	1/5	36	23	1	0	0	0 0	5/52.4	0	0	4	0	0	3	50	26	0	6/57	0/0	0	2 0	1/1	3/3
WAS - 11/13	23 6	1	7 0	338	128	28	260	1/2	33	22	0	1	22	22 0	2/46.0	2	6	3	5	0	2	49	27	0	4/35	1/1	0	2 0	2/2	4/4
s. ARI - 11/20	24 8	1.	2 4	290	135	28	155	4/43	38	20	2	0	0	0 0	5/44.8	3	36	0	32	0	1	49	49	0	8/96	1/0	1	2 0	3/3	1/1
t DET - 11/24	18 5	1.	3 0	308	94	19	214	2/18	40	23	0	1	13	13 0	4/42.0	1	3	2	3	0	2	49	25	0	4/16	0/0	0	1 0	1/1	3/3
s. DAL - 12/1				-	-	-	-	-	-	-	-	-	-			-	-	-	-	-	-	-	-	-		-	-		-	-
t JAX - 12/11				-	-	-	-	-	-	-	-	-	-			-	-	-	-	-	-	-	-	-		-	-		-	-
s. IND - 12/18				-	-	-	-	-	-	-	-	-	-			-	-	-	-	-	-	-		-		-	-		-	-
s. CB - 12/24				-	-	-	-	-	-	-	-	-	-			-	-	-	-	-	-	-		-		-	-		-	-
t CHI - 1/1/17				-	-	-	-	-	-	-		-	-		-	-	-	-	-	-	-	-	-	-		-	-		-	-
TAIS 2	NR 57	12	2 23	3377	1103	260	2275	28/220	406	235	12	2	35	35 N	50/46.4	17	134	23	37	۸	24	647	981	1	61/508	14/8	5	13 1	16/16	20/22

THIRD DOWN EFFICIENCY: 57/146, 39.0%

at TN - 9/11	8/14	42.8%	at PHI - 10/23	4/11	36.3%	at DET - 11/24	6/14	42.9%
vs. GB - 9/18	6/13	46.2%	at CHI - 10/31	7/14	50.0%	vs. DAL - 12/1	0	0
at CAR - 9/25	6/16	37.5%	vs. DET - 11/6	7/14	50.0%	at JAX - 12/11	0	0
vs. NYG - 10/3	2/12	16.7%	at WAS - 11/13	6/12	50.0%	vs. IND - 12/18	0	0
vs. HOU 10/9	1/13	7.7%	vs. ARI - 11/20	4/13	30.8%	at GB - 12/24	0	0

SCORING SUMMARY

				VIKINGS			
	1ST	2ND	3RD	4TH	ОТ	TOTAL	MINN. FG
AT TN - 9/11	0	0	12	13	-		L, 56WL, 50, 33, 45, 30
VS. GB - 9/18	0	10	7	0	-	17	46
AT CAR - 9/25	2	6	8	6	-	22	28, 31
VS. NYG - 10/3	7	7	3	7	-	24	46WL, 44
VS. HOU 10/9	14	10	0	7	-	31	19
AT PHI - 10/23	0	3	0	7	-	10	48
AT CHI - 10/31	0	3	0	7	-	10	30
VS. DET - 11/6	0	3	6	7	0	16	33, 46B
AT WAS - 11/1:	3 0	20	0	0	-	20	
VS. ARI - 11/20	7	13	10	0	-	30	27
AT DET - 11/24	7	0	3	3	-	13	30, 28
VS. DAL - 12/1	-	-	-	-	-	-	
AT JAX - 12/11	-	-	-	-	-	-	<u> </u>
VS. IND - 12/18	8 -	-	-	-	-	-	-
AT. GB - 12/24	-	-	-	-	-	-	-
VS. CHI - 1/1/1	7 -	-	-	-	-	-	
TOTALS	37	75	49	57	0	218	

OPPONENTS											
	1ST	2ND	3RD	4TH	OT.	TOTAL	OPP. FG				
AT TN - 9/11	3	7	0	6	-	16	28				
VS. GB - 9/18	7	0	0	7	-	14					
AT CAR - 9/25	10	0	0	0	-	10	48, 54RU				
VS. NYG - 10/3	0	3	0	7	-	10	40				
VS. HOU 10/9	0	6	0	7	-	13	51WR, 38, 30				
AT PHI - 10/23	0	11	7	3	-	21	35, 21				
AT CHI - 10/31	3	10	7	0	-	20	30, 28				
VS. DET - 11/6	3	7	0	6	6	22	47, 53, 58				
AT WAS - 11/13	3 7	7	6	6	-	26	30, 37, 50, 28				
VS. ARI - 11/20	7	10	0	7	-	24	34				
AT DET - 11/24	- 7	3	0	6	-	16	29, 48, 40				
VS. DAL - 12/1	-	-	-	-	-	-					
AT JAX - 12/11	-	-	-	-	-	-					
VS. IND - 12/18	3 -	-	-	-	-	-					
AT. GB - 12/24	-	-	-	-	-	-					
VS. CHI - 1/1/1	7 -	-	-	-	-	-					
TOTALS	47	64	20	55	6	192					

vs. CHI - 1/1/17

vs. CHI - 1/1/17

GAME-BY-GAME RUSHING STATISTICS



8 · SAM BRADFORD · QB				13 · SHAUN HILL · QB				14 · STEFON DIGGS · WR									
OPPONENT	No	Yds	Avg	Lg	TD	OPPONENT	No	Yds	Avg	Lg	TD	OPPONENT	No	Yds	Avg	Lg	TD
at TN - 9/11	0	0	0.0	0	0	at TN - 9/11*	2	8	4.0	9	0	at TN - 9/11*	1	-1	-1.0	-1	0
vs. GB - 9/18*	1	-3	-3.0	-3	0	vs. GB - 9/18			T PLAY			vs. GB - 9/18*	0	0	0.0	0	0
at CAR - 9/25*	2	-2	-1.0	-1	0	at CAR - 9/25			T PLAY			at CAR - 9/25*	0	0	0.0	0	0
vs. NYG - 10/3*	4	6	1.5	5	0	vs. NYG - 10/3			T PLAY			vs. NYG - 10/3*	1	-1	-1.0	-1	0
vs. HOU 10/9*	2	-2 -1	-1.0 -1.0	-1 -1	0	vs. HOU 10/9			OT PLAY			vs. HOU 10/9			O.O		0
at PHI - 10/23*	0	-1 n	-1.0	-1 n	0	at PHI - 10/23			T PLAY			at PHI - 10/23*	0	0	0.0	0	0
at CHI - 10/31*	0	0	0.0	0	0	at CHI - 10/31			T PLAY			at CHI - 10/31*	1	12	12.0	12	0
vs. DET - 11/6* at WAS - 11/13*	0	0	0.0	0	0	vs. DET - 11/6 at WAS - 11/13			T PLAY			vs. DET - 11/6* at WAS - 11/13*	0	0	0.0	0	0
vs. ARI - 11/20*	1	-1	-1.0	-1	0	vs. ARI - 11/20			T PLAY			vs. ARI - 11/20	0	0	0.0	0	0
at DET - 11/24*	0	0	0.0	0	0	at DET - 11/24		DID NO	T PLAY			at DET - 11/24		INAC	TIVE		
vs. DAL - 12/1	-	-	-	-	-	vs. DAL - 12/1	-	-	-	-	-	vs. DAL - 12/1	-	-	-	-	-
at JAX - 12/11	-	-	-	-	-	at JAX - 12/11	-	-	-	-	-	at JAX - 12/11	-	-	-	-	-
vs. IND - 12/18	-	-	-	-	-	vs. IND - 12/18	-	-	-	-	-	vs. IND - 12/18	-	-	-	-	-
at GB - 12/24	-	-	-	-	-	at GB - 12/24	-	-	-	-	-	at GB - 12/24	-	-	-	-	-
vs. CHI - 1/1/17	-	-	-	-	-	vs. CHI - 1/1/17	-	-	-	-	-	vs. CHI - 1/1/17	-	-	-	-	-
2016 TOTALS	11	-3	-0.3	5	0	2016 TOTALS	2	8	4.0	9	0	2016 TOTALS	3	10	3.3	12	0
CAREER	133	280	2.1	23	2	CAREER	87	329	3.8	40	4	CAREER	6	23	3.8	12	0
1	9 · ADAM T	HIELEN :	WR			21.	JERICK M	rKINNON	I · RR			28	· ADRIAN I	PETERSON	ı · RR		
OPPONENT	No	Yds	Avg	Lg	TD	OPPONENT	No No	Yds	Avg	Lg	TD	OPPONENT	No	Yds	Avg	Lq	TD
at TN - 9/11	0	0	0.0	0	0	at TN - 9/11	1	6	6.0	6	0	at TN - 9/11*	19	31	1.6	9	0
vs. GB - 9/18*	0	0	0.0	0	0	vs. GB - 9/18	2	2	1.0	2	0	vs. GB - 9/18*	12	19	1.6	5	0
at CAR - 9/25	0	0	0.0	0	0	at CAR - 9/25	16	45	2.8	14	0	at CAR - 9/25		INJURED	RESERVI		
vs. NYG - 10/3	0	0	0.0	0	0	vs. NYG - 10/3*	18	85	4.7	25	1	vs. NYG - 10/3		INJURED	RESERVI	=	
vs. HOU 10/9*	0	0	0.0	0	0	vs. HOU 10/9*	20	36	1.8	8	0	vs. HOU 10/9		INJURED			
at PHI - 10/23*	0	0	0.0	0	0	at PHI - 10/23	11	43	3.9	9	0	at PHI - 10/23		INJURED			
at CHI - 10/31	0	0	0.0	0	0	at CHI - 10/31			CTIVE			at CHI - 10/31		INJURED			
vs. DET - 11/6*	0	0	0.0	0	0	vs. DET - 11/6	7	8	1.1	4	0	vs. DET - 11/6		INJURED			
at WAS - 11/13	1	11	11.0	11	0	at WAS - 11/13*	- 6	16	2.7	13	0	at WAS - 11/13		INJURED			
vs. ARI - 11/20*	0	0	0.0	0	0	vs. ARI - 11/20*	16	44	2.8	12	0	vs. ARI - 11/20		INJURED			
at DET - 11/24*	0	0	0.0	0	0	at DET - 11/24*	9	31	3.4	10	0	at DET - 11/24		INJURED	RESERVI		
vs. DAL - 12/1				-	÷	vs. DAL - 12/1				-	-	vs. DAL - 12/1				-	-
at JAX - 12/11				-	÷	at JAX - 12/11	<u> </u>			-	<u> </u>	at JAX - 12/11			<u> </u>	-	-
vs. IND - 12/18 at GB - 12/24					<u> </u>	vs. IND - 12/18 at GB - 12/24			-	-		vs. IND - 12/18 at GB - 12/24				-	-
vs. CHI - 1/1/17		-	-	-		vs. CHI - 1/1/17		-		_		vs. CHI - 1/1/17		-	-	_	-
2016 TOTALS	1	11	11.0	11	0	2016 TOTALS	106	316	3.0	25	1	2016 TOTALS	31	50	1.6	9	0
CAREER	5	100	20.0	41	0	CAREER	271	1125	4.2	68t	3	CAREER	2,412	11,725	4.9	82t	97
	RONNIE						4 · MATT							H LINE: FE			
OPPONENT	No	Yds	Avg TH TEA!	Lg	TD	OPPONENT	No	Yds	Avg	Lg	TD	OPPONENT	No	Yds	Avg	Lg	TD
at TN - 9/11			TH TEAL			at TN - 9/11	<u>4</u>	13 14	3.3 2.3	6 12	0	at TN - 9/11	0	0	0.0	0	0
vs. GB - 9/18			CTIVE	VI.		vs. GB - 9/18	6	15	2.5	8	0	vs. GB - 9/18	0	0	0.0	0	0
at CAR - 9/25* vs. NYG - 10/3			CTIVE			at CAR - 9/25* vs. NYG - 10/3		6	1.0	4	1	at CAR - 9/25 vs. NYG - 10/3*	3	6	2.0	2	0
vs. HOU 10/9			CTIVE			vs. HOU 10/9	14	55	3.9	8	1	vs. HOU 10/9	0	0	0.0	0	0
at PHI - 10/23*	1	-6	-6.0	-6	0	at PHI - 10/23*	12	55	4.6	29	0	at PHI - 10/23	2	2	1.0	2	0
at CHI - 10/31	4	15	3.8	6	0	at CHI - 10/31*	14	42	3.0	7	0	at CHI - 10/31*	0	0	0.0	0	0
vs. DET - 11/6	7	30	4.3	14	0	vs. DET - 11/6*	9	27	3.0	8	0	vs. DET - 11/6	0	0	0.0	0	0
at WAS - 11/13	4	2	0.5	9	0	at WAS - 11/13	9	13	1.4	6	1	at WAS - 11/13	1	5	5.0	5	0
vs. ARI - 11/20	2	9	4.5	6	0	vs. ARI - 11/20	5	20	4.0	9	1	vs. ARI - 11/20*	0	0	0.0	0	0
at DET - 11/24		NOT WI	TH TEA	И		at DET - 11/24	5	27	5.4	15	1	at DET - 11/24	1	2	2.0	2	0
vs. DAL - 12/1	-		-		-	vs. DAL - 12/1		-	-		-	vs. DAL - 12/1	-	-	-		-
at JAX - 12/11	-	-	-	-	-	at JAX - 12/11	-	-	-	-	-	at JAX - 12/11	-	-	-	-	-
vs. IND - 12/18	-	-	-	-	-	vs. IND - 12/18	-	-	-	-	-	vs. IND - 12/18	-	-	-	-	-
at GB - 12/24	-	-	-	-	-	at GB - 12/24	-	-	-	-	-	at GB - 12/24	-	-	-	-	-
vs. CHI - 1/1/17	-	-	-	-	-	vs. CHI - 1/1/17	-	-	-	-	-	vs. CHI - 1/1/17	-	-	-	-	-
2016 TOTALS	18	50	2.8	14	0	2016 TOTALS	90	287	3.2	29	5	2016 TOTALS	7	15	2.1	5	0
CAREER	472	1889	4.0	72t	12	CAREER	330	1144	3.5	39	17	CAREER	13	25	1.9	5	2

OI I OINLINI	140	ius	Avy	Lg	10
at TN - 9/11	1	8	8.0	8	0
vs. GB - 9/18	1	-2	-2.0	-2	0
at CAR - 9/25*	0	0	0.0	0	0
vs. NYG - 10/3	1	2	2.0	2	0
vs. HOU 10/9*	1	7	7.0	7	0
at PHI - 10/23*	0	0	0.0	0	0
at CHI - 10/31	0	0	0.0	0	0
vs. DET - 11/6*	0	0	0.0	0	0
at WAS - 11/13	0	0	0.0	0	0
vs. ARI - 11/20*	0	0	0.0	0	0
at DET - 11/24*	1	22	22.0	22	0
vs. DAL - 12/1	-	-	-	-	-
at JAX - 12/11	-	-	-	-	-
vs. IND - 12/18	-	-	-	-	-
at GB - 12/24	-	-	-	-	-
vs. CHI - 1/1/17	-	-	-	-	-
2016 TOTALS	5	37	7.4	22	0
CAREER	29	327	11.3	67t	4

85 · RHETT ELLISON · TE

OPPONENT	No	Yds	Avg	Lg	TD
at TN - 9/11	0	0	0.0	0	0
vs. GB - 9/18	0	0	0.0	0	0
at CAR - 9/25*	0	0	0.0	0	0
vs. NYG - 10/3*	0	0	0.0	0	0
vs. HOU 10/9	0	0	0.0	0	0
at PHI - 10/23	0	0	0.0	0	0
at CHI - 10/31	0	0	0.0	0	0
vs. DET - 11/6	1	1	1.0	1	1
at WAS - 11/13*	0	0	0.0	0	0
vs. ARI - 11/20	0	0	0.0	0	0
at DET - 11/24	0	0	0.0	0	0
vs. DAL - 12/1	-	-	-	-	-
at JAX - 12/11	-	-	-	-	-
vs. IND - 12/18	-	-	-	-	-
at GB - 12/24	-	-	-	-	-
vs. CHI - 1/1/17	-	-	-	-	-
2016 TOTALS	1	1	1.0	1t	1
CAREER	1	1	1.0	1t	1

GAME-BY-GAME PASSING STATISTICS



 $8 \cdot SAM BRADFORD \cdot QB$

				O SAM DE	ADLOKD . Á	,0				
OPPONENT	Att	Comp	Yds	Pct.	TD	INT	Lng	Sack	Lost	Rating
at TN - 9/11					DID NOT	PLAY				
vs. GB - 9/18*	31	22	286	71.0%	2	0	46	4	32	121.2
at CAR - 9/25*	28	18	171	64.3%	1	0	19	2	18	93.0
vs. NYG - 10/3*	36	26	262	72.2%	1	0	40	0	0	101.9
vs. HOU 10/9*	30	22	271	73.3%	2	0	36	2	16	123.1
at PHI - 10/23*	41	24	224	58.5%	1	1	27	6	35	71.6
at CHI - 10/31*	37	23	228	62.2%	1	0	31	5	27	88.6
vs. DET - 11/6*	40	31	273	77.5%	1	0	31	2	14	103.4
at WAS - 11/13*	40	31	307	77.5%	2	1	36	3	23	104.9
vs. ARI - 11/20*	28	20	169	71.4%	1	0	30	2	24	98.7
at DET - 11/24*	37	31	224	83.8%	0	1	41	0	0	80.6
vs. DAL - 12/1	-	-	-	-	-	-	-	-	-	-
at JAX - 12/11	-	-	-	-	-	-	-	-	-	-
vs. IND - 12/18	-	-	-	-	-	-	-	-	-	-
at GB - 12/24	-	-	-	-	-	-	-	-	-	-
vs. CHI - 1/1/17	-	-	-	-	-	-	-	-	-	-
2016 TOTALS	348	248	2,415	71.3%	12	3	46	26	189	99.3
CAREER	2,640	1,626	17,205	61.6%	90	55	80t	174	1211	83.2
				13 · SHAU	N HILL · QB					
OPPONENT	Att	Comp	Yds	Pct.	TD	INT	Lng	Sack	Lost	Rating
at TN - 9/11*	33	18	236	54.5%	0	0	33	0	0	77.3
vs. GB - 9/18					DID NOT	PLAY				
at CAR - 9/25					DID NOT	PLAY				
vs. NYG - 10/3					DID NOT	PLAY				
vs. HOU 10/9					DID NOT	PLAY				
at PHI - 10/23					DID NOT	PLAY				
at CHI - 10/31					DID NOT	PLAY				
vs. DET - 11/6					DID NOT	PLAY				
at WAS - 11/13					DID NOT	PLAY				
vs. ARI - 11/20					DID NOT	PLAY				
at DET - 11/24					DID NOT	PLAY				
vs. DAL - 12/1	-	-	-	-	-	-	-	-	-	-
at JAX - 12/11	-	-	-	-	-	-	-	-	-	-
vs. IND - 12/18	-	-	-	-	-	-	-	-	-	-
at GB - 12/24	-	-	-	-	-	-	-	-	-	-
at GB - 12/24 vs. CHI - 1/1/17		-	-	-	-	-	-	-	-	-
at GB - 12/24 vs. CHI - 1/1/17 2016 TOTALS										

GAME-BY-GAME RECEIVING STATISTICS



	8 · SAM I	BRADFO	RD · QB			11 · LA	QUON T	READW	ELL · W	'R		12 · (CHARLES	S JOHNS	ON: WR		
OPPONENT	No	Yds	Avg	Lg	TD	OPPONENT	No	Yds	Avg	Lg	TD	OPPONENT	No	Yds	Avg	Lg	TD
at TN - 9/11	0	0	0.0	0	0	at TN - 9/11		DID	NOT PLA	·Υ		at TN - 9/11*	1	5	5.0	5	0
vs. GB - 9/18*	0	0	0.0	0	0	vs. GB - 9/18	0	0	0.0	0	0	vs. GB - 9/18*	2	15	7.5	10	0
at CAR - 9/25*	0	0	0.0	0	0	at CAR - 9/25		IN	IACTIVE			at CAR - 9/25	0	0	0.0	0	0
vs. NYG - 10/3*	0	0	0.0	0	0	vs. NYG - 10/3	0	0	0.0	0	0	vs. NYG - 10/3	2	70	35.0	40	0
vs. HOU 10/9*	0	0	0.0	0	0	vs. HOU 10/9	0	0	0.0	0	0	vs. HOU 10/9	1	2	2.0	2	0
at PHI - 10/23*	0	0	0.0	0	0	at PHI - 10/23		IN	IACTIVE			at PHI - 10/23	0	0	0.0	0	0
at CHI - 10/31*	0	0	0.0	0	0	at CHI - 10/31	0	0	0.0	0	0	at CHI - 10/31*	0	0	0.0	0	0
vs. DET - 11/6*	1	5	5.0	5	0	vs. DET - 11/6	1	15	15.0	15	0	vs. DET - 11/6	1	9	9.0	9	0
at WAS - 11/13*	0	0	0.0	0	0	at WAS - 11/13		IN	IACTIVE			at WAS - 11/13*	0	0	0.0	0	0
vs. ARI - 11/20*	0	0	0.0	0	0	vs. ARI - 11/20	0	0	0.0	0	0	vs. ARI - 11/20	0	0	0.0	0	0
at DET - 11/24*	0	0	0.0	0	0	at DET - 11/24*	0	0	0.0	0	0	at DET - 11/24	2	12	6.0	9	0
vs. DAL - 12/1	-	-	-	-	-	vs. DAL - 12/1	-	-	-	-	-	vs. DAL - 12/1	-	-	-	-	-
at JAX - 12/11		-	-	-	-	at JAX - 12/11	-	-	-	-	-	at JAX - 12/11	-	-	-	-	-
vs. IND - 12/18	-	-	-	-	-	vs. IND - 12/18	-	-	-	-	-	vs. IND - 12/18	-	-	-	-	-
at GB - 12/24		-	-	-	-	at GB - 12/24		-	-	-	-	at GB - 12/24	_	-	-	-	-
vs. CHI - 1/1/17	-	-	-	-	-	vs. CHI - 1/1/17	-	-	-	-	-	vs. CHI - 1/1/17	-	-	-	-	-
2016 TOTALS	1	5	5.0	5	0	2016 TOTALS	1	15	15.0	15	0	2016 TOTALS	9	113	12.6	40	0
CAREER	1	5	5.0	5	0	CAREER	1	15	15.0	15	0	CAREER	49	715	14.6	56t	2
	14 · STEF	ON DIG	GS· WR			17 ·	JARIUS	WRIGH	T · WR			19	· ADAM	THIELEN	·WR		
OPPONENT	No	Yds	Avg	Lg	TD	OPPONENT	No	Yds	Avg	Lg	TD	OPPONENT	No	Yds	Avg	Lg	TD
at TN - 9/11*	7	103	14.7	33	0	at TN - 9/11			IACTIVE			at TN - 9/11	4	54	13.5	21	0
vs. GB - 9/18*	9	182	20.2	46	1	vs. GB - 9/18		IN	IACTIVE			vs. GB - 9/18*	4	41	10.3	15	0
at CAR - 9/25*	4	40	10.0	16	0	at CAR - 9/25	0	0	0.0	0	0	at CAR - 9/25	3	29	9.7	19	0
vs. NYG - 10/3*	5	47	9.4	21	0	vs. NYG - 10/3		IN	IACTIVE			vs. NYG - 10/3	2	21	10.5	18	0
vs. HOU 10/9			INACTIVE	E		vs. HOU 10/9*	_ 4	32	8.0	11	0	vs. HOU 10/9*	7	127	18.1	36t	1
at PHI - 10/23*	2	18	9.0	14	0	at PHI - 10/23		IN	IACTIVE			at PHI - 10/23*	2	52	26.0	27	0
at CHI - 10/31*	- 8	76	9.5	25t	1	at CHI - 10/31		IN	IACTIVE			at CHI - 10/31	3	40	13.3	21	0
vs. DET - 11/6*	13	80	6.2	12	0	vs. DET - 11/6		IN	IACTIVE			vs. DET - 11/6*	4	68	17.0	29	0
at WAS - 11/13*	13	164	12.6	36	0	at WAS - 11/13	1	9	9.0	9	0	at WAS - 11/13	3	21	7.0	11	1
vs. ARI - 11/20	6	37	6.2	13	0	vs. ARI - 11/20		IN	IACTIVE			vs. ARI - 11/20*	5	65	13.0	22	1
at DET - 11/24			INACTIVE	E		at DET - 11/24	0	0	0.0	0	0	at DET - 11/24*	- 8	53	6.6	10	0
vs. DAL - 12/1	-	-	-	-	-	vs. DAL - 12/1	-	-	-	-	-	vs. DAL - 12/1	-	-	-	-	-
at JAX - 12/11		-	-	-	-	at JAX - 12/11		-	-	-	-	at JAX - 12/11	-	-	-	-	-
vs. IND - 12/18	-	-	-	-	-	vs. IND - 12/18	-	-	-	-	-	vs. IND - 12/18	-	-	-	-	-
at GB - 12/24	-	-	-	-	-	at GB - 12/24		-	-	-	-	at GB - 12/24	_	-	-	-	-
vs. CHI - 1/1/17	-	-	-	-	-	vs. CHI - 1/1/17	-	-	-	-	-	vs. CHI - 1/1/17	-	-	-	-	-
2016 TOTALS	67	747	11.1	46	2	2016 TOTALS	5	41	8.2	11	0	2016 TOTALS	45	571	12.7	36t	3
CAREER	119	1467	12.3	46	6	CAREER	129	1,815	14.1	87t	7	CAREER	65	852	13.1	44t	4
7	21 · JERICK	McKIN	NON · RE	В		28 · /	ADRIAN	PETERS	ON · RE	3		33 ·	RONNIE	HILLMA	AN · RB		
OPPONENT	No	Yds	Avg	Lg	TD	OPPONENT	No	Yds	Avg	Lg	TD	OPPONENT	No	Yds	Avg	Lg	TD
at TN - 9/11	1	3	3.0	3	0	at TN - 9/11*	0	0	0.0	0	0	at TN - 9/11			VITH TE		
vs. GB - 9/18	1	-1	-1.0	-1	0	vs. GB - 9/18*	2	7	3.5	7	0	vs. GB - 9/18			VITH TE	ΔМ	
at CAR - 9/25	1	2	2.0	2	0	at CAR - 9/25			ED RESE			at CAR - 9/25*			IACTIVE		
vs. NYG - 10/3*	3	10	3.3	6	0	vs. NYG - 10/3			ED RESE			vs. NYG - 10/3			IACTIVE		
vs. HOU 10/9*	1	10	10.0	10	0	vs. HOU 10/9			ED RESE			vs. HOU 10/9		IN	IACTIVE		
at PHI - 10/23	1	5	5.0	5	0	at PHI - 10/23			ED RESE			at PHI - 10/23	1	2	2.0	2	0
at CHI - 10/31			INACTIVE	E		at CHI - 10/31			ED RESE			at CHI - 10/31	2	9	4.5	5	0
vs. DET - 11/6	0	0	0.0	0	0	vs. DET - 11/6			ED RESE			vs. DET - 11/6	1	32	32.0	32	0
at WAS - 11/13*	3	17	5.7	12	0	at WAS - 11/13		INJURE	ED RESE	RVE		at WAS - 11/13	0	0	0.0	0	0
vs. ARI - 11/20*	1	-3	-3.0	-3	0	vs. ARI - 11/20		INJURE	ED RESE	RVE		vs. ARI - 11/20	0	0	0.0	0	0
at DET - 11/24*	3	45	15.0	41	0	at DET - 11/24		INJURE	ED RESE	RVE		at DET - 11/24		NOT V	VITH TE	ΔМ	
vs. DAL - 12/1	-	-	-	-	-	vs. DAL - 12/1	-	-	-	-	-	vs. DAL - 12/1	-	-	-	-	-
at JAX - 12/11		-	-	-		at JAX - 12/11	-	-	-	-	-	at JAX - 12/11		-	-	-	
vs. IND - 12/18	-	-	-	-	-	vs. IND - 12/18	-	-	-	-	-	vs. IND - 12/18	-	-	-	-	
at GB - 12/24		-	-	-	-	at GB - 12/24	-	-	-	-	-	at GB - 12/24		-	-	-	
vs. CHI - 1/1/17	-	-	-	-	-	vs. CHI - 1/1/17	-	-	-	-	-	vs. CHI - 1/1/17	-	-	-	-	-
2016 TOTALS	15	88	5.9	41	0	2016 TOTALS	2	7	3.5	7	0	2016 TOTALS	4	43	10.8	32	0
CAREER	63	396	6.3	41	1	CAREER	240	1,944	8.1	63	5	CAREER	72	476	6.6	32	1

GAME-BY-GAME RECEIVING STATISTICS



	44 · MA	TT ASIA	TA · RB			82	·KYLE	RUDOLPI	H · TE			83	· MyCOL	E PRUIT	T· TE		
OPPONENT	No	Yds	Avg	Lg	TD	OPPONENT	No	Yds	Avg	Lg	TD	OPPONENT	No	Yds	Avg	Lg	TD
at TN - 9/11	0	0	0.0	0	0	at TN - 9/11*	4	65	16.3	21	0	at TN - 9/11		IN	ACTIVE		
vs. GB - 9/18	1	11	11.0	11	0	vs. GB - 9/18*	3	31	10.3	19	1	vs. GB - 9/18		IN	ACTIVE		
at CAR - 9/25*	1	4	4.0	4	0	at CAR - 9/25*	7	70	10.0	18	1	at CAR - 9/25		IN	ACTIVE		
vs. NYG - 10/3	2	12	6.0	7	0	vs. NYG - 10/3*	5	55	11.0	16	1	vs. NYG - 10/3	1	7	7.0	7	0
vs. HOU 10/9	3	46	15.3	23	0	vs. HOU 10/9*	2	15	7.5	14	0	vs. HOU 10/9	0	0	0.0	0	0
at PHI - 10/23*	6	25	4.2	7	0	at PHI - 10/23*	5	55	11.0	22	0	at PHI - 10/23		IN	ACTIVE		
at CHI - 10/31*	2	36	18.0	31	0	at CHI - 10/31*	5	31	6.2	11	0	at CHI - 10/31		IN	ACTIVE		
vs. DET - 11/6*	2	14	7.0	9	0	vs. DET - 11/6*	1	1	1.0	1	1	vs. DET - 11/6		IN	ACTIVE		
at WAS - 11/13	1	2	2.0	2	0	at WAS - 11/13*	5	69	13.8	20t	1	at WAS - 11/13		PRAC1	TICE SQU	AD	
vs. ARI - 11/20	1	7	7.0	7	0	vs. ARI - 11/20*	2	12	6.0	8	0	vs. ARI - 11/20		PRAC1	TICE SQU	AD	
at DET - 11/24	3	14	4.7	6	0	at DET - 11/24*	9	64	7.1	18	0	at DET - 11/24		PRAC1	TICE SQU	AD	
vs. DAL - 12/1	-	-	-	-		vs. DAL - 12/1	-	-	-	-	-	vs. DAL - 12/1	-	-	-	-	-
at JAX - 12/11	-	-	-		-	at JAX - 12/11	-	-	-	-		at JAX - 12/11		-	-	-	-
vs. IND - 12/18	-	-	-	-		vs. IND - 12/18	-	-	-	-		vs. IND - 12/18	-	-	-	-	-
at GB - 12/24		-	-	-		at GB - 12/24	_	-	-	-	-	at GB - 12/24		-	-	-	-
vs. CHI - 1/1/17	-	-	-	-	-	vs. CHI - 1/1/17	-	-	-	-		vs. CHI - 1/1/17	-	-	-	-	-
2016 TOTALS	22	171	7.8	31	0	2016 TOTALS	48	468	9.8	22	5	2016 TOTALS	1	7	7.0	7	0
CAREER	91	630	6.9	41	1	CAREER	230	2,249	9.8	47t	27	CAREER	11	96	8.7	13	0
84 · CORDARRELLE PATTERSON · WR																	
84 · CC	ORDARRE	LLE PAT	TERSON	١٠WR		85	·RHET	r ELLISO	N · TE			89	· DAVID	MORGAI	N · TE		
OPPONENT	ORDARRE No	LLE PAT Yds	TTERSON Avg	I∙WR Lg	TD	85 OPPONENT	· RHET	Yds	N · TE Avg	Lg	TD	89 OPPONENT	· DAVID No	MORGAI Yds	N · TE Avg	Lg	TD
					TD 0					Lg 0	TD 0					Lg 0	TD 0
OPPONENT	No	Yds	Avg	Lg		OPPONENT	No	Yds	Avg	-		OPPONENT	No	Yds	Avg	-	
OPPONENT at TN - 9/11	No 1	Yds 6	Avg 6.0	Lg 6	0	OPPONENT at TN - 9/11	No 0	Yds 0	Avg 0.0	0	0	OPPONENT at TN - 9/11	No 0	Yds 0	Avg 0.0	0	0
OPPONENT at TN - 9/11 vs. GB - 9/18	No 1 0	Yds 6 0	Avg 6.0 0.0	Lg 6 0	0	OPPONENT at TN - 9/11 vs. GB - 9/18	No 0 0	Yds 0	Avg 0.0 0.0	0	0	OPPONENT at TN - 9/11 vs. GB - 9/18	No 0 0	Yds 0 0 0	Avg 0.0 0.0	0	0
OPPONENT at TN - 9/11 vs. GB - 9/18 at CAR - 9/25*	No 1 0 1	Yds 6 0 8	Avg 6.0 0.0 8.0	Lg 6 0 8	0 0	OPPONENT at TN - 9/11 vs. GB - 9/18 at CAR - 9/25*	No 0 0 1	Yds 0 0 18 2	Avg 0.0 0.0 18.0	0 0 18	0 0	OPPONENT at TN - 9/11 vs. GB - 9/18 at CAR - 9/25	No 0 0	Yds 0 0 0	Avg 0.0 0.0 0.0	0	0
OPPONENT at TN - 9/11 vs. GB - 9/18 at CAR - 9/25* vs. NYG - 10/3	No 1 0 1 5	Yds 6 0 8 38	Avg 6.0 0.0 8.0 7.6	Lg 6 0 8 21	0 0 0	OPPONENT at TN - 9/11 vs. GB - 9/18 at CAR - 9/25* vs. NYG - 10/3*	No 0 0 1	Yds 0 0 18 2	Avg 0.0 0.0 18.0 2.0	0 0 18	0 0	OPPONENT at TN - 9/11 vs. GB - 9/18 at CAR - 9/25 vs. NYG - 10/3	No 0 0	Yds 0 0 0	Avg 0.0 0.0 0.0 ACTIVE	0	0
OPPONENT at TN - 9/11 vs. GB - 9/18 at CAR - 9/25* vs. NYG - 10/3 vs. HOU 10/9*	No 1 0 1 5 4	Yds 6 0 8 38 39	Avg 6.0 0.0 8.0 7.6 9.8	Lg 6 0 8 21 15	0 0 0 0	OPPONENT at TN - 9/11 vs. GB - 9/18 at CAR - 9/25* vs. NYG - 10/3* vs. HOU 10/9	No 0 0 1 1	Yds 0 0 18 2 IN	Avg 0.0 0.0 18.0 2.0 ACTIVE	0 0 18 2	0 0 0	OPPONENT at TN - 9/11 vs. GB - 9/18 at CAR - 9/25 vs. NYG - 10/3 vs. HOU 10/9	No 0 0	Yds 0 0 0 IN	Avg 0.0 0.0 0.0 ACTIVE	0 0 0	0 0
OPPONENT at TN - 9/11 vs. GB - 9/18 at CAR - 9/25* vs. NYG - 10/3 vs. HOU 10/9* at PHI - 10/23*	No 1 0 1 5 4 7	Yds 6 0 8 38 39 67	Avg 6.0 0.0 8.0 7.6 9.8 9.6	Lg 6 0 8 21 15	0 0 0 0 1	OPPONENT at TN - 9/11 vs. GB - 9/18 at CAR - 9/25* vs. NYG - 10/3* vs. HOU 10/9 at PHI - 10/23	No 0 0 1 1 1 0 0	Yds 0 0 18 2 IN 0	Avg 0.0 0.0 18.0 2.0 ACTIVE 0.0	0 0 18 2	0 0 0 0	OPPONENT at TN - 9/11 vs. GB - 9/18 at CAR - 9/25 vs. NYG - 10/3 vs. HOU 10/9 at PHI - 10/23	No 0 0 0	Yds 0 0 0 IN IN 0 0	Avg 0.0 0.0 0.0 ACTIVE ACTIVE	0 0 0	0 0 0
OPPONENT at TN - 9/11 vs. GB - 9/18 at CAR - 9/25* vs. NYG - 10/3 vs. HOU 10/9* at PHI - 10/23* at CHI - 10/31	No 1 0 1 5 4 7 3	Yds 6 0 8 38 39 67 36	Avg 6.0 0.0 8.0 7.6 9.8 9.6 12.0	Lg 6 0 8 21 15 15	0 0 0 0 1 1	OPPONENT at TN - 9/11 vs. GB - 9/18 at CAR - 9/25* vs. NYG - 10/3* vs. HOU 10/9 at PHI - 10/23 at CHI - 10/31	No 0 0 1 1 1 0 0 0 0 0 0 0 0 0 0 0 0 0 0	Yds 0 0 18 2 IN 0 0 0	Avg 0.0 0.0 18.0 2.0 ACTIVE 0.0	0 0 18 2	0 0 0 0	OPPONENT at TN - 9/11 vs. GB - 9/18 at CAR - 9/25 vs. NYG - 10/3 vs. HOU 10/9 at PHI - 10/23 at CHI - 10/31	No 0 0 0	Yds 0 0 0 IN IN 0 0	Avg 0.0 0.0 0.0 ACTIVE ACTIVE 0.0	0 0 0	0 0 0
OPPONENT at TN - 9/11 vs. GB - 9/18 at CAR - 9/25* vs. NYG - 10/3 vs. HOU 10/9* at PHI - 10/23* at CHI - 10/31 vs. DET - 11/6*	No 1 0 1 5 4 7 3 6	Yds 6 0 8 38 39 67 36 45	Avg 6.0 0.0 8.0 7.6 9.8 9.6 12.0	Lg 6 0 8 21 15 15 21 13	0 0 0 0 1 1 0	OPPONENT at TN - 9/11 vs. GB - 9/18 at CAR - 9/25* vs. NYG - 10/3* vs. HOU 10/9 at PHI - 10/23 at CHI - 10/31 vs. DET - 11/6	No 0 0 1 1 1 0 0 1	Yds 0 0 18 2 IN 0 0 4	Avg 0.0 0.0 18.0 2.0 ACTIVE 0.0 0.0	0 0 18 2 0 0	0 0 0 0 0	OPPONENT at TN - 9/11 vs. GB - 9/18 at CAR - 9/25 vs. NYG - 10/3 vs. HOU 10/9 at PHI - 10/23 at CHI - 10/31 vs. DET - 11/6	No 0 0 0 0	Yds 0 0 0 IN IN 0 IN 0 IN 0	Avg 0.0 0.0 0.0 ACTIVE 0.0 0.0 ACTIVE	0 0 0 0 0	0 0 0
OPPONENT at TN - 9/11 vs. GB - 9/18 at CAR - 9/25* vs. NYG - 10/3 vs. HOU 10/9* at PHI - 10/23* at CHI - 10/31 vs. DET - 11/6* at WAS - 11/13	No 1 0 1 5 4 7 3 6 3	Yds 6 0 8 38 39 67 36 45 17	Avg 6.0 0.0 8.0 7.6 9.8 9.6 12.0 7.5	Lg 6 0 8 21 15 15 21 13 9	0 0 0 0 1 1 0 0	OPPONENT at TN - 9/11 vs. GB - 9/18 at CAR - 9/25* vs. NYG - 10/3* vs. HOU 10/9 at PHI - 10/23 at CHI - 10/31 vs. DET - 11/6 at WAS - 11/13*	No 0 0 1 1 0 0 1 1 2 2	Yds 0 0 18 2 IN 0 4 8	Avg 0.0 0.0 18.0 2.0 ACTIVE 0.0 0.0 4.0	0 0 18 2 0 0 4 6	0 0 0 0 0	OPPONENT at TN - 9/11 vs. GB - 9/18 at CAR - 9/25 vs. NYG - 10/3 vs. HOU 10/9 at PHI - 10/23 at CHI - 10/31 vs. DET - 11/6 at WAS - 11/13	No 0 0 0 0	Yds 0 0 0 IN IN 0 IN 0 IN 0	Avg 0.0 0.0 0.0 ACTIVE 0.0 0.0 ACTIVE	0 0 0 0 0	0 0 0
OPPONENT at TN - 9/11 vs. GB - 9/18 at CAR - 9/25* vs. NYG - 10/3 vs. HOU 10/9* at PHI - 10/23* at CHI - 10/31 vs. DET - 11/6* at WAS - 11/13 vs. ARI - 11/20*	No 1 0 1 5 4 7 3 6 3 4	Yds 6 0 8 38 39 67 36 45 17 53	Avg 6.0 0.0 8.0 7.6 9.8 9.6 12.0 7.5 5.7	Lg 6 0 8 21 15 15 21 13 9 30	0 0 0 0 1 1 0 0	OPPONENT at TN - 9/11 vs. GB - 9/18 at CAR - 9/25* vs. NYG - 10/3* vs. HOU 10/9 at PHI - 10/23 at CHI - 10/31 vs. DET - 11/6 at WAS - 11/13* vs. ARI - 11/20	No 0 0 1 1 0 0 1 1 2 1 1	Yds 0 0 18 2 IN 0 0 4 8 8 -2	Avg 0.0 18.0 2.0 ACTIVE 0.0 0.0 4.0 4.0	0 0 18 2 0 0 4 6 -2	0 0 0 0 0 0 0	OPPONENT at TN - 9/11 vs. GB - 9/18 at CAR - 9/25 vs. NYG - 10/3 vs. HOU 10/9 at PHI - 10/23 at CHI - 10/31 vs. DET - 11/6 at WAS - 11/13 vs. ARI - 11/20	No 0 0 0 0	Yds	Avg 0.0 0.0 0.0 0.0 ACTIVE 0.0 0.0 ACTIVE 0.0 ACTIVE 0.0 ACTIVE	0 0 0 0 0 0	0 0 0 0
OPPONENT at TN - 9/11 vs. GB - 9/18 at CAR - 9/25* vs. NYG - 10/3 vs. HOU 10/9* at PHI - 10/23* at CHI - 10/31 vs. DET - 11/6* at WAS - 11/13 vs. ARI - 11/20* at DET - 11/24*	No 1 0 1 5 4 7 3 6 3 4 5	Yds 6 0 8 38 39 67 36 45 17 53	Avg 6.0 0.0 8.0 7.6 9.8 9.6 12.0 7.5 5.7 13.3	Lg 6 0 8 21 15 15 21 13 9 30 10	0 0 0 0 1 1 1 0 0	OPPONENT at TN - 9/11 vs. GB - 9/18 at CAR - 9/25* vs. NYG - 10/3* vs. HOU 10/9 at PHI - 10/23 at CHI - 10/31 vs. DET - 11/6 at WAS - 11/13* vs. ARI - 11/20 at DET - 11/24	No 0 0 1 1 0 0 1 1 2 1 1 1	Yds 0 0 18 2 IN 0 0 4 8 8 -2	Avg 0.0 18.0 2.0 ACTIVE 0.0 0.0 4.0 4.0 -2.0	0 0 18 2 0 0 4 6 -2	0 0 0 0 0 0 0 0	OPPONENT at TN - 9/11 vs. GB - 9/18 at CAR - 9/25 vs. NYG - 10/3 vs. HOU 10/9 at PHI - 10/23 at CHI - 10/31 vs. DET - 11/6 at WAS - 11/13 vs. ARI - 11/20 at DET - 11/24	No 0 0 0 0	Yds 0 0 0 IN 0 IN 0 IN 0 0	Avg 0.0 0.0 0.0 0.0 ACTIVE 0.0 0.0 ACTIVE 0.0 ACTIVE 0.0 ACTIVE	0 0 0 0 0 0	0 0 0 0
OPPONENT at TN - 9/11 vs. GB - 9/18 at CAR - 9/25* vs. NYG - 10/3 vs. HOU 10/9* at PHI - 10/23* at CHI - 10/31 vs. DET - 11/6* at WAS - 11/13 vs. ARI - 11/20* at DET - 11/24* vs. DAL - 12/1	No 1 0 1 5 4 7 3 6 3 4 5	Yds 6 0 8 38 39 67 36 45 17 53	Avg 6.0 0.0 8.0 7.6 9.8 9.6 12.0 7.5 5.7 13.3 3.0	Lg 6 0 8 21 15 15 21 13 9 30 10 -	0 0 0 1 1 0 0 0	OPPONENT at TN - 9/11 vs. GB - 9/18 at CAR - 9/25* vs. NYG - 10/3* vs. HOU 10/9 at PHI - 10/23 at CHI - 10/31 vs. DET - 11/6 at WAS - 11/13* vs. ARI - 11/20 at DET - 11/24 vs. DAL - 12/1	No 0 0 1 1 2 1 1 1 - 1 1 - 1 1 - 1 1 - 1 1 1 - 1	Yds 0 0 18 2 IN 0 0 0 4 8 -2 21 -	Avg 0.0 0.0 18.0 2.0 ACTIVE 0.0 0.0 4.0 4.0 -2.0	0 0 18 2 0 0 4 6 -2 21	0 0 0 0 0 0 0 0 0	OPPONENT at TN - 9/11 vs. GB - 9/18 at CAR - 9/25 vs. NYG - 10/3 vs. HOU 10/9 at PHI - 10/23 at CHI - 10/31 vs. DET - 11/6 at WAS - 11/13 vs. ARI - 11/20 at DET - 11/24 vs. DAL - 12/1	No 0 0 0 0 0 0 0 0 0 0 0 0 0 0 0 0 0 0 0	Yds 0 0 0 IN 0 IN 0 IN 0 -	Avg 0.0 0.0 0.0 ACTIVE 0.0 0.0 ACTIVE 0.0 ACTIVE 0.0 ACTIVE	0 0 0 0 0 0 -	0 0 0 0 0
OPPONENT at TN - 9/11 vs. GB - 9/18 at CAR - 9/25* vs. NYG - 10/3 vs. HOU 10/9* at PHI - 10/23* at CHI - 10/31 vs. DET - 11/6* at WAS - 11/13 vs. ARI - 11/20* at DET - 11/24* vs. DAL - 12/1 at JAX - 12/11	No 1 0 1 5 4 7 3 6 3 4 5 -	Yds 6 0 8 38 39 67 36 45 17 53	Avg 6.0 0.0 8.0 7.6 9.8 9.6 12.0 7.5 5.7 13.3 3.0	Lg 6 0 8 21 15 15 21 13 9 30 10 -	0 0 0 1 1 0 0 0	OPPONENT at TN - 9/11 vs. GB - 9/18 at CAR - 9/25* vs. NYG - 10/3* vs. HOU 10/9 at PHI - 10/23 at CHI - 10/31 vs. DET - 11/6 at WAS - 11/13* vs. ARI - 11/20 at DET - 11/24 vs. DAL - 12/1 at JAX - 12/11	No 0 0 1 1 0 0 1 1 1 1 1 1 1 1 1 1 1 1 1	Yds 0 0 18 2 IN 0 0 0 4 8 -2 21 -	Avg 0.0 0.0 18.0 2.0 ACTIVE 0.0 0.0 4.0 4.0 -2.0 21.0	0 0 18 2 0 0 4 6 -2 21	0 0 0 0 0 0 0 0 0	OPPONENT at TN - 9/11 vs. GB - 9/18 at CAR - 9/25 vs. NYG - 10/3 vs. HOU 10/9 at PHI - 10/23 at CHI - 10/31 vs. DET - 11/6 at WAS - 11/13 vs. ARI - 11/20 at DET - 11/24 vs. DAL - 12/1 at JAX - 12/11	No 0 0 0 0 0 0 0 0 0 0 0 0 0 0 0 0 0 0 0	Yds 0 0 0 IN 0 IN 0 IN 0 -	Avg 0.0 0.0 0.0 ACTIVE 0.0 0.0 ACTIVE 0.0 ACTIVE 0.0 ACTIVE	0 0 0 0 0 0 -	0 0 0 0 0
OPPONENT at TN - 9/11 vs. GB - 9/18 at CAR - 9/25* vs. NYG - 10/3 vs. HOU 10/9* at PHI - 10/23* at CHI - 10/31 vs. DET - 11/6* at WAS - 11/13 vs. ARI - 11/20* at DET - 11/24* vs. DAL - 12/1 at JAX - 12/11 vs. IND - 12/18	No 1 0 1 5 4 7 3 6 3 4 5 -	Yds 6 0 8 38 39 67 36 45 17 53 15	Avg 6.0 0.0 8.0 7.6 9.8 9.6 12.0 7.5 5.7 13.3 3.0	Lg 6 0 8 21 15 15 21 13 9 30 10	0 0 0 1 1 1 0 0 0	OPPONENT at TN - 9/11 vs. GB - 9/18 at CAR - 9/25* vs. NYG - 10/3* vs. HOU 10/9 at PHI - 10/23 at CHI - 10/31 vs. DET - 11/6 at WAS - 11/13* vs. ARI - 11/20 at DET - 11/24 vs. DAL - 12/1 at JAX - 12/11 vs. IND - 12/18	No 0 0 1 1 0 1 1 1 1 1 1 1 1 1 1 1 1 1 1	Yds 0 0 18 2 IN 0 0 0 4 4 8 -2 21	Avg 0.0 18.0 2.0 ACTIVE 0.0 4.0 4.0 -2.0 21.0	0 0 18 2 0 0 4 6 -2 21 -	0 0 0 0 0 0 0 0 0 0	OPPONENT at TN - 9/11 vs. GB - 9/18 at CAR - 9/25 vs. NYG - 10/3 vs. HOU 10/9 at PHI - 10/23 at CHI - 10/31 vs. DET - 11/6 at WAS - 11/13 vs. ARI - 11/20 at DET - 11/24 vs. DAL - 12/1 at JAX - 12/11 vs. IND - 12/18	No 0 0 0 0 0 0 0 0 0 0 0 0 0 0 0 0 0 0 0	Yds 0 0 0 IN IN 0 IN 0 IN 0	Avg 0.0 0.0 0.0 ACTIVE 0.0 0.0 ACTIVE 0.0 ACTIVE 0.0 ACTIVE	0 0 0 0	0 0 0 0 0
OPPONENT at TN - 9/11 vs. GB - 9/18 at CAR - 9/25* vs. NYG - 10/3 vs. HOU 10/9* at PHI - 10/23* at CHI - 10/31 vs. DET - 11/6* at WAS - 11/13 vs. ARI - 11/20* at DET - 11/24* vs. DAL - 12/1 at JAX - 12/11 vs. IND - 12/18 at GB - 12/24	No 1 0 1 5 4 7 3 6 3 4 5	Yds 6 0 8 38 39 67 36 45 17 53 15	Avg 6.0 0.0 8.0 7.6 9.8 9.6 12.0 7.5 5.7 13.3 3.0	Lg 6 0 8 21 15 15 21 13 9 30 10	0 0 0 1 1 0 0 0 0	OPPONENT at TN - 9/11 vs. GB - 9/18 at CAR - 9/25* vs. NYG - 10/3* vs. HOU 10/9 at PHI - 10/23 at CHI - 10/31 vs. DET - 11/6 at WAS - 11/13* vs. ARI - 11/20 at DET - 11/24 vs. DAL - 12/1 at JAX - 12/11 vs. IND - 12/18 at GB - 12/24	No 0 0 1 1 0 1 1 1 1 1 1 1 1 1 1 1 1 1 1	Yds 0 0 18 2 IN 0 0 0 4 4 8 -2 21	Avg 0.0 18.0 2.0 ACTIVE 0.0 0.0 4.0 -2.0 21.0	0 0 18 2 0 0 4 6 -2 21 -	0 0 0 0 0 0 0 0 0 0	OPPONENT at TN - 9/11 vs. GB - 9/18 at CAR - 9/25 vs. NYG - 10/3 vs. HOU 10/9 at PHI - 10/23 at CHI - 10/31 vs. DET - 11/6 at WAS - 11/13 vs. ARI - 11/20 at DET - 11/24 vs. DAL - 12/1 at JAX - 12/11 vs. IND - 12/18 at GB - 12/24	No 0 0 0 0 0 0 0 0 0 0 0 0 0 0 0 0 0 0 0	Yds 0 0 0 IN IN 0 IN 0 IN 0	Avg 0.0 0.0 0.0 IACTIVE 0.0 0.0 IACTIVE 0.0 IACTIVE 0.0	0 0 0 0	0 0 0 0 0

GAME-BY-GAME SPECIAL TEAMS STATISTICS



KICK RETURNS

11 · LAQUON TREADWELL · WR											
OPPONENT	No	Yds	Avg	FC	Lg	TD					
at TN - 9/11			DID NOT F	PLAY							
vs. GB - 9/18	0	0	0.0	0	0	0					
at CAR - 9/25			INACTI	VE							
vs. NYG - 10/3	1	0	0.0	0	0	0					
vs. HOU 10/9	0	0	0.0	0	0	0					
at PHI - 10/23			INACTI	VE							
at CHI - 10/31	0	0	0.0	0	0	0					
vs. DET - 11/6	0	0	0.0	0	0	0					
at WAS - 11/13			INACTI	VE							
vs. ARI - 11/20	0	0	0.0	0	0	0					
at DET - 11/24*	0	0	0.0	0	0	0					
vs. DAL - 12/1	-	-	-	-	-	-					
at JAX - 12/11	-	-	-	-	-	-					
vs. IND - 12/18	-	-	-	-	-	-					
at GB - 12/24	-	-	-	-	-	-					
vs. CHI - 1/1/17	-	-	-	-	-	-					
2016 TOTALS	1	0	0.0	0	0	0					
CAREER	1	0	0.0	0	0	0					

	12 · CH	ARLES JOH	INSON · WF	1		
OPPONENT	No	Yds	Avg	FC	Lg	TD
at TN - 9/11	0	0	0.0	0	0	0
vs. GB - 9/18	0	0	0.0	0	0	0
at CAR - 9/25*	0	0	0.0	0	0	0
vs. NYG - 10/3	0	0	0.0	0	0	0
vs. HOU 10/9	1	16	16.0	0	16	0
at PHI - 10/23	0	0	0.0	0	0	0
at CHI - 10/31*	0	0	0.0	0	0	0
vs. DET - 11/6	0	0	0.0	0	0	0
at WAS - 11/13*	0	0	0.0	0	0	0
vs. ARI - 11/20	0	0	0.0	0	0	0
at DET - 11/24	0	0	0.0	0	0	0
vs. DAL - 12/1	-	-	-	-	-	-
at JAX - 12/11	-	-	-	-	-	-
vs. IND - 12/18	-	-	-	-	-	-
at GB - 12/24	-	-	-	-	-	-
vs. CHI - 1/1/17	-	-	-	-	-	-
2016 TOTALS	1	16	16.0	0	16	0
CAREER	1	16	16.0	0	16	0

3!	5 · MA	RCUS SI	IERELS · 0	В		
OPPONENT	No	Yds	Avg	FC	Lg	TD
at TN - 9/11	0	0	0.0	0	0	0
vs. GB - 9/18	0	0	0.0	0	0	0
at CAR - 9/25	1	18	18.0	0	18	0
vs. NYG - 10/3	0	0	0.0	0	0	0
vs. HOU 10/9	1	17	17.0	0	17	0
at PHI - 10/23	0	0	0.0	0	0	0
at CHI - 10/31			INACTI	VE		
vs. DET - 11/6	0	0	0.0	0	0	0
at WAS - 11/13			INACTI	VE		
vs. ARI - 11/20	0	0	0.0	0	0	0
at DET - 11/24			INACTI	VE		
vs. DAL - 12/1	-	-	-	-	-	-
at JAX - 12/11	-	-	-	-	-	-
vs. IND - 12/18	-	-	-	-	-	-
vs. CB - 12/24	-	-	-	-	-	-
at CHI - 1/1/17	-	-	-	-	-	-
2016 TOTALS	2	35	17.5	0	18	0
CAREER	40	1045	26.1	0	78	0

84 · CORDARRELLE PATTERSON · WR

OPPONENT	No	Yds	Avg	FC	Lg	TD
at TN - 9/11	1	61	61.0	0	61	0
vs. GB - 9/18	2	62	31.0	0	37	0
at CAR - 9/25*	2	40	20.0	0	25	0
vs. NYG - 10/3	1	29	29.0	0	29	0
vs. HOU 10/9*	1	17	17.0	0	17	0
at PHI - 10/23*	0	0	0.0	0	0	0
at CHI - 10/31	2	36	18.0	0	21	0
vs. DET - 11/6*	3	87	29.0	0	32	0
at WAS - 11/13	2	44	22.0	0	26	0
vs. ARI - 11/20*	1	104	104.0	0	104t	1
at DET - 11/24*	1	20	20.0	0	20	0
vs. DAL - 12/1	-	-	-	-	-	-
at JAX - 12/11	-	-	-	-	-	-
vs. IND - 12/18	-	-	-	-	-	-
at GB - 12/24	-	-	-	-	-	-
vs. CHI - 1/1/17	-	-	-	-	-	-
2016 TOTALS	16	500	31.3	0	104t	1
CAREER	125	3783	30.3	0	109t	5

PUNT RETURNS

	14 · 5	TEFON D	IGGS · WI	R									
OPPONENT	No	Yds	Avg	FC	Lg	TD							
at TN - 9/11*	0	0	0.0	0	0	0							
vs. GB - 9/18*	0	0	0.0	0	0	0							
at CAR - 9/25*	0	0	0.0	0	0	0							
vs. NYG - 10/3*	0	0	0.0	0	0	0							
vs. HOU 10/9		INACTIVE											
at PHI - 10/23*	0	0	0.0	0	0	0							
at CHI - 10/31*	2	11	5.5	0	7	0							
vs. DET - 11/6*	3	29	9.7	0	19	0							
at WAS - 11/13*	1	5	5.0	1	5	0							
vs. ARI - 11/20	0	0	0.0	0	0	0							
at DET - 11/24			INACTI	VE									
vs. DAL - 12/1	-	-	-	-	-	-							
at JAX - 12/11	-	-	-	-	-	-							
vs. IND - 12/18	-	-	-	-	-	-							
at GB - 12/24	-	-	-	-	-	-							
vs. CHI - 1/1/17	-	-	-	-	-	-							
2016 TOTALS	6	45	7.5	1	19	0							
CAREER	6	45	7.5	1	19	0							

OPPONENT	No	Yds	Avg	FC	Lg	TD
at TN - 9/11	0	0	0.0	0	0	0
vs. GB - 9/18*	0	0	0.0	0	0	0
at CAR - 9/25	0	0	0.0	0	0	0
vs. NYG - 10/3	0	0	0.0	0	0	0
vs. HOU 10/9*	0	0	0.0	0	0	0
at PHI - 10/23*	0	0	0.0	0	0	0
at CHI - 10/31	1	4	4.0	1	4	0
vs. DET - 11/6*	0	0	0.0	0	0	0
at WAS - 11/13	0	0	0.0	0	0	0
vs. ARI - 11/20*	0	0	0.0	0	0	0
at DET - 11/24*	2	0	0.0	2	1	0
vs. DAL - 12/1	-	-	-	-	-	-
at JAX - 12/11	-	-	-	-	-	-
vs. IND - 12/18	-	-	-	-	-	-
at GB - 12/24	-	-	-	-	-	-
vs. CHI - 1/1/17	-	-	-	-	-	-
2016 TOTALS	3	4	1.3	3	4	0
CAREER	6	8	1.3	6	4	0

19 · ADAM THIELEN · WR

35 · MARCUS SHERELS · CB												
OPPONENT	No	Yds	Avg	FC	Lg	TD						
at TN - 9/11	3	10	3.3	1	12	0						
vs. GB - 9/18	0	0	0.0	3	0	0						
at CAR - 9/25	2	58	29.0	1	54t	1						
vs. NYG - 10/3	2	13	6.5	1	8	0						
vs. HOU 10/9	4	100	25.0	1	79t	1						
at PHI - 10/23	2	9	4.5	1	9	0						
at CHI - 10/31			INACTI	VΕ								
vs. DET - 11/6	1	2	2.0	0	2	0						
at WAS - 11/13			INACTI	VΕ								
vs. ARI - 11/20	3	35	11.7	2	23	0						
at DET - 11/24			INACTI	VΕ								
vs. DAL - 12/1	-	-	-	-	-	-						
at JAX - 12/11	-	-	-	-	-	-						
vs. IND - 12/18	-	-	-	-	-	-						
at GB - 12/24	-	-	-	-	-	-						
vs. CHI - 1/1/17	-	-	-	-	-	-						
2016 TOTALS	17	227	13.4	10	79t	2						
CAREER	165	1,734	10.5	125	86t	5						

GAME-BY-GAME SPECIAL TEAMS STATISTICS



PUNTS

18 · JEFF LOCKE · P

OPPONENT	No	Yds	Avg	Ret.	Ret. Yds.	Net Yds.	Net Avg.	TB	120	LG	BL
at TN - 9/11	3	113	37.7	1	14	99	33.0	0	1	51	0
vs. GB - 9/18	7	273	39.0	1	2	271	38.7	0	5	50	0
at CAR - 9/25	7	339	48.4	2	0	319	45.6	1	3	62	0
vs. NYG - 10/3	6	264	44.0	1	0	244	40.7	1	3	53	0
vs. HOU 10/9	5	231	46.2	3	47	184	36.8	0	1	55	0
at PHI - 10/23	4	181	45.3	0	0	181	45.3	0	2	50	0
at CHI - 10/31	7	309	44.1	3	26	263	37.6	1	3	71	0
vs. DET - 11/6	4	146	36.5	0	0	146	36.5	0	3	44	0
at WAS - 11/13	5	217	43.4	2	6	211	42.2	0	2	49	0
vs. ARI - 11/20	4	225	56.3	3	36	189	47.3	0	2	72	0
at DET - 11/24	4	195	48.8	1	3	192	48.0	0	3	57	0
vs. DAL - 12/1	-	-	-	-	-	-	-	-	-	-	-
at JAX - 12/11	_	-	-	-	-	-	-	-	-	-	
vs. IND - 12/18	-	-	-	-	-	-	-	-	-	-	-
at GB - 12/24		-	-	-	-	-	-	-	-	-	-
vs. CHI - 1/1/17	-	-	-	-	-	-	-	-	-	-	-
2016 TOTALS	56	2,493	44.5	17	134	2,299	41.1	3	28	72	0
CAREER	272	11,873	43.7	120	859	10,694	39.3	17	95	72	1

KICKING

	3 · BLAIR WA	LSH · K
1		1

3 · BLAIR WALSH · K															
	1-1	19	20	-29	30-	-39	40	49	50	0+	F	Gs	FG	PA	Ts
OPPONENT	M	Α	M	Α	M	Α	M	Α	M	Α	М	Α	Pct	M	Α
at TN - 9/11	0	0	0	0	2	3	1	1	1	2	4	6	66.7%	1	2
vs. GB - 9/18	0	0	0	0	0	0	1	1	0	0	1	1	100.0%	2	2
at CAR - 9/25	0	0	1	1	1	1	0	0	0	0	2	2	100.0%	0	1
vs. NYG - 10/3	0	0	0	0	0	0	1	2	0	0	1	2	50.0%	3	3
vs. HOU 10/9	_1_	1	0	0	0	0	0	0	0	0	1	1	100.0%	4	4
at PHI - 10/23	0	0	0	0	0	0	1	1	0	0	1	1	100.0%	1	11
at CHI - 10/31	0	0	0	0	1	1	0	0	0	0	1	1	100.0%	1	1
vs. DET - 11/6	0	0	0	0	1	1	0	1	0	0	1	2	50.0%	1	2
at WAS - 11/13	0	0	0	0	0	0	0	0	0	0	0	0	0.0%	2	3
vs. ARI - 11/20							N	IOT WI	ГН ТЕА	М					
at DET - 11/24							- 1	IOT WI	ГН ТЕА	М					
vs. DAL - 12/1		-	-	-	-	-	-	-	-	-	-			-	
at JAX - 12/11	_	-	-	-	-	-	-	-	-	-	-	-	-	-	-
vs. IND - 12/18		-	-	-	-	-	-	-	-	-	-	-		-	-
at GB - 12/24	-	-	-	-	-	-	-	-	-	-	-	-	-	-	-
vs. CHI - 1/1/17		-	-	-	-	-	-	-	-	-	-	-		-	-
2016 TOTALS	1	1	1	1	5	6	4	6	1	2	12	16	75.0%	15	19
CAREER	3	3	31	32	46	52	29	37	24	34	133	158	84.2%	156	165

2 · KAI FORBATH · I

	1-1	19	20	-29	30-	-39	40	-49	50+ FGs		Gs FG		PATs		
OPPONENT	M	Α	М	Α	М	Α	М	Α	M	Α	M	Α	Pct	M	Α
at TN - 9/11							N	IOT WI	ГН ТЕА	М					
vs. GB - 9/18							N	IOT WI	ГН ТЕА	М					
at CAR - 9/25		NOT WITH TEAM													
vs. NYG - 10/3		NOT WITH TEAM													
vs. HOU 10/9							N	IOT WI	ГНТЕА	М					
at PHI - 10/23							N	IOT WI	ГН ТЕА	М					
at CHI - 10/31							N	IOT WI	ГН ТЕА	М					
vs. DET - 11/6							N	IOT WI	ГНТЕА	М					
at WAS - 11/13							N	IOT WI	ГНТЕА	М					
vs. ARI - 11/20	0	0	1	1	0	0	0	0	0	0	1	1	100.0%	3	4
at DET - 11/24	0	0	1	1	1	1	0	0	0	0	2	2	100.0%	1	1
vs. DAL - 12/1	-	-	-	-	-	-	-	-	-	-	-	-	-	-	-
at JAX - 12/11	-	-	-	-	-	-	-	-	-	-	-	-	-	-	-
vs. IND - 12/18	-	-	-	-	-	-	-	-	-	-	-	-	-	-	-
at GB - 12/24			-	-	-		-	-	-		-	-	-	-	-
vs. CHI - 1/1/17	-		-		-		-	-		-	-	-	-	-	-
2016 TOTALS	0	0	2	2	1	1	0	0	0	0	3	3	100.0%	4	5
CAREER	0	0	21	23	22	25	25	30	4	7	72	85	84.7%	128	132

GAME-BY-GAME DEFENSIVE STATISTICS



			y
	20 · MACKENSIE ALEXANDER · CB	22 · HARRISON SMITH · S	23 · TERENCE NEWMAN · CB
OPPONENT	U A T TFL SK QH FF FR INT PD	OPPONENT U A T TEL SK QH FF FR INT PD	OPPONENT U A T TFL SK QH FF FR INT PD
at TN - 9/11	0 0 0 0 0.0 0 0 0 0	at TN - 9/11* 6 3 9 1 0.0 0 0 0 1	at TN - 9/11* 6 1 7 0 0.0 0 0 0 0
vs. GB - 9/18	0 0 0 0 0.0 0 0 0 0	vs. GB - 9/18* 5 3 8 0 0.0 0 0 0 0	vs. GB - 9/18* 2 1 3 0 0.0 0 0 0 2
at CAR - 9/25	0 1 1 0 0.0 0 0 0 0	at CAR - 9/25* 6 0 6 1 1.0 1 0 1 0 0	at CAR - 9/25* 4 1 5 0 0.0 0 0 1 1
vs. NYG - 10/3	0 0 0 0 0.0 0 0 0 0	vs. NYG - 10/3* 6 3 9 0 0.0 0 0 0 0	vs. NYG - 10/3* 3 1 4 0 0.0 0 0 0 0 0
vs. HOU 10/9	1 0 1 0 0.0 0 0 0 1	vs. HOU 10/9* 5 3 8 0 0.0 0 0 0 1	vs. HOU 10/9* 0 0 0 0 0.0 0 0 2
at PHI - 10/23	0 0 0 0 0.0 0 0 0 0	at PHI - 10/23* 4 7 11 0 0.0 0 0 1 0 0	at PHI - 10/23* 1 0 1 0 0.0 0 0 0 0
at CHI - 10/31	0 0 0 0.0 0.0 0 0 0 0	at CHI - 10/31* 4 2 6 0 0.0 0 0 0 0	at CHI - 10/31* 2 0 2 0 0.0 0 0 0 0
vs. DET - 11/6	1 0 1 0.0 0.0 0 0 0 0	vs. DET - 11/6* 5 4 9 0 0.0 1 0 0 0	vs. DET - 11/6* 3 0 3 1 0.0 1 0 0 0 0
at WAS - 11/13 vs. ARI - 11/20	3 0 3 0.0 0.0 0 0 0 0 0 0 0 0 0.0 0.0 0 0 0 0	at WAS - 11/13* 3 3 6 0 0.0 0 0 0 1 vs. ARI - 11/20* 9 1 10 1 1.0 1 0 0 0 0	at WAS - 11/13 vs. ARI - 11/20
at DET - 11/24	0 0 0 0.0 0.0 0 0 0 0 0	at DET - 11/24* 3 4 7 0 0.0 2 0 0 0 0	at DET - 11/24 INACTIVE
vs. DAL - 12/1		vs. DAL - 12/1	vs. DAL - 12/1
at JAX - 12/11		at JAX - 12/11	at JAX - 12/11
vs. IND - 12/18		vs. IND - 12/18	vs. IND - 12/18
at GB - 12/24		at GB - 12/24	at GB - 12/24
vs. CHI - 1/1/17	<u> </u>	vs. CHI - 1/1/17	vs. CHI - 1/1/17
2016 TOTALS	5 1 6 0 0.0 0 0 0 1	2016 TOTALS 56 33 89 3 2.0 5 0 2 0 3	2016 TOTALS 25 6 31 1 0.0 1 0 0 1 6
CAREER	5 1 6 0 0.0 0 0 0 1	CAREER 323 168 491 14 7.5 19 4 4 12 30	CAREER 705 188 893 26 2.0 0 8 11 41 189
	24 · CAPTAIN MUNNERLYN · CB	26 · TRAE WAYNES · CB	27 · JAYRON KEARSE · S
OPPONENT	The state of the s	OPPONENT U A T TFL SK QH FF FR INT PD	OPPONENT U A T TFL SK QH FF FR INT PD
at TN - 9/11	U A T TFL SK QH FF FR INT PD 1 1 2 0 0.0 0 0 0 0 0	at TN - 9/11* 11 1 12 1 0.0 0 0 0 0 2	at TN - 9/11 0 0 0 0 0.0 0 0 0 0 0
vs. GB - 9/18*	2 3 5 1 0.0 0 0 0 0 1	vs. GB - 9/18* 3 2 5 0 0.0 0 0 0 1 2	vs. GB - 9/18 0 0 0 0 0 0 0 0 0 0 0
at CAR - 9/25*	3 3 6 0 0.0 0 0 0 0 0	at CAR - 9/25 6 0 6 0 0.0 0 0 1 1	at CAR - 9/25 0 0 0 0 0.0 0 0 0 0
vs. NYG - 10/3*	7 1 8 0 0.0 0 0 0 0 0	vs. NYG - 10/3 0 0 0 0 0.0 0 0 0 1	vs. NYG - 10/3 0 0 0 0 0.0 0 0 0 0
vs. HOU 10/9	5 1 6 1 0.0 0 0 0 0 1	vs. HOU 10/9 0 0 0 0 0 0 0 0 0 0	vs. HOU 10/9 0 0 0 0 0.0 0 0 0 0
at PHI - 10/23	1 0 1 0 0.0 0 0 0 0	at PHI - 10/23 2 0 2 0 0.0 0 0 0 0	at PHI - 10/23 1 5 6 0 0.0 0 0 0 0 0
at CHI - 10/31	2 0 2 0 0.0 0 0 0 0 0	at CHI - 10/31 1 0 1 0 0.0 0 0 0 0	at CHI - 10/31* 0 1 1 0 0.0 0 0 0 0
vs. DET - 11/6*	1 0 1 0 0.0 0 0 0 0	vs. DET - 11/6 2 0 2 0 0.0 0 0 0 3	vs. DET - 11/6 0 0 0 0 0.0 0 0 0 0
at WAS - 11/13	INACTIVE	at WAS - 11/13* 3 1 4 0 0.0 0 0 0 0	at WAS - 11/13 0 0 0 0 0.0 0 0 0 0
vs. ARI - 11/20	3 1 4 0 0.0 0 1 0 0 0	vs. ARI - 11/20* 6 3 9 0 0.0 0 0 0 1	vs. ARI - 11/20 0 0 0 0 0.0 0 0 0 0
at DET - 11/24*	4 1 5 0 0.0 0 0 0 0	at DET - 11/24* 4 1 5 0 0.0 0 0 0 1	at DET - 11/24 0 0 0 0 0.0 0 0 0 0
vs. DAL - 12/1		vs. DAL - 12/1	vs. DAL - 12/1
at JAX - 12/11 vs. IND - 12/18		at JAX - 12/11	at JAX - 12/11
at GB - 12/24		at GB - 12/24	at GB - 12/24
vs. CHI - 1/1/17		vs. CHI - 1/1/17	vs. CHI - 1/1/17
2016 TOTALS	29 11 40 2 0.0 0 1 0 0 2	2016 TOTALS 38 8 46 1 0.0 0 0 0 2 11	2016 TOTALS 1 6 7 0 0.0 0 0 0 0 0
CAREER	354 108 462 7 6.5 6 6 6 11 54	CAREER 52 13 65 1 0.0 0 0 0 2 16	CAREER 1 6 7 0 0.0 0 0 0 0 0
	29 · XAVIER RHODES · CB	34 · ANDREW SENDEJO · S	35 · MARCUS SHERELS · CB
OPPONENT	U A T TFL SK QH FF FR INT PD	OPPONENT U A T TFL SK QH FF FR INT PD	OPPONENT U A T TFL SK QH FF FR INT PD
at TN - 9/11	U A T TFL SK QH FF FR INT PD INACTIVE	OPPONENT U A T TFL SK QH FF FR INT PD at TN - 9/11* 3 2 5 0 0.0 0 0 1 0 0	OPPONENT U A T TFL SK QH FF FR INT PD at TN - 9/11 0 0 0 0 0 0.0 0 0 0 0 0
at TN - 9/11 vs. GB - 9/18	U A T TFL SK QH FF FR INT PD INACTIVE INACTIVE	OPPONENT U A T TFL SK QH FF FR INT PD at TN - 9/11* 3 2 5 0 0.0 0 0 1 0 0 vs. GB - 9/18* 8 3 11 0 0.0 0 0 1 0 0	OPPONENT U A T TFL SK QH FF FR INT PD at TN - 9/11 0
at TN - 9/11 vs. GB - 9/18 at CAR - 9/25*	U A T TFL SK QH FF FR INT PD INACTIVE	OPPONENT U A T TFL SK QH FF FR INT PD at TN - 9/11* 3 2 5 0 0.0 0 0 1 0 0 vs. GB - 9/18* 8 3 11 0 0.0 0 0 1 0 0 at CAR - 9/25* 4 2 6 0 0.0 0 0 0 0 0 0	OPPONENT U A T TFL SK QH FF FR INT PD at TN - 9/11 0
at TN - 9/11 vs. GB - 9/18 at CAR - 9/25* vs. NYG - 10/3*	U A T TFL SK QH FF FR INT PD INACTIVE	OPPONENT U A T TFL SK QH FF FR INT PD at TN - 9/11" 3 2 5 0 0.0 0 0 1 0 0 vs. GB - 9/18" 8 3 11 0 0.0 0 0 1 0 0 at CAR - 9/25" 4 2 6 0 0.0 0 0 0 0 0 0 vs. NYG - 10/3" 3 1 4 0 0.0 0 0 0 0 0 0	OPPONENT U A T TFL SK QH FF FR INT PD at TN - 9/I1 0
at TN - 9/11 vs. GB - 9/18 at CAR - 9/25* vs. NYG - 10/3* vs. HOU 10/9*	U A T TFL SK QH FF FR INT PD INACTIVE	OPPONENT U A T TFL SK QH FF FR INT PD at TN - 9/II* 3 2 5 0 0.0 0 0 1 0 0 ys. GB - 9/I8* 8 3 11 0 0.0 0	OPPONENT U A T TFL SK QH FF FR INT PD at TN - 9/II 0
at TN - 9/11 vs. GB - 9/18 at CAR - 9/25* vs. NYG - 10/3* vs. HOU 10/9* at PHI - 10/23*	U A T TFL SK QH FF FR INT PD INACTIVE	OPPONENT U A T TFL SK QH FF FR INT PD at TN - 9/11" 3 2 5 0 0.0 0 0 1 0 0 vs. GB - 9/18" 8 3 11 0 0.0 0	OPPONENT U A T TFL SK QH FF FR INT PD at TN-9/II 0 </td
at TN - 9/11 vs. GB - 9/18 at CAR - 9/25* vs. NYG - 10/3* vs. HOU 10/9*	U A T TFL SK QH FF FR INT PD INACTIVE	OPPONENT U A T TFL SK QH FF FR INT PD at TN - 9/11" 3 2 5 0 0.0 0 0 1 0 0 vs. GB - 9/18" 8 3 11 0 0.0 1 1 0 0 0 0 0 0 1 1 1 0 0 0	OPPONENT U A T TFL SK QH FF FR INT PD at TN - 9/11 0
at TN - 9/11 vs. GB - 9/18 at CAR - 9/25* vs. NVG - 10/3* vs. HOU 10/9* at PHI - 10/23* at CHI - 10/31*	U A T TFL SK QH FF FR INT PD INACTIVE	OPPONENT U A T TFL SK QH FF FR INT PD at TN - 9/11* 3 2 5 0 0.0 0 0 1 0 0 ys. GB - 9/18* 8 3 11 0 0.0 0 0 1 0 0 at CAR - 9/25* 4 2 6 0 0.0 1 1 at CHI - 10/31 INACTIVE INACTIVE V INT INACTIVE V INT INT INA	OPPONENT U A T TFL SK QH FF FR INT PD at TN - 9/11 0
at TN - 9/11 vs. GB - 9/18 at CAR - 9/25* vs. NVG - 10/3* vs. HOU 10/9* at PHI - 10/23* at CHI - 10/31* vs. DET - 11/6* at WAS - 11/13* vs. ARI - 11/20*	U A T TFL SK QH FF FR INT PD INACTIVE	OPPONENT U A T TFL SK QH FF FR INT PD at TN - 9/11* 3 2 5 0 0.0 0 0 1 0 0 0 1 0 0 0 1 0 <t< td=""><td>OPPONENT U A T TFL SK QH FF FR INT PD at TN - 9/II 0</td></t<>	OPPONENT U A T TFL SK QH FF FR INT PD at TN - 9/II 0
at TN - 9/11 vs. GB - 9/18 at CAR - 9/25* vs. NVG - 10/3* vs. HOU 10/9* at PHI - 10/23* at CHI - 10/31* vs. DET - 11/6* at WA5 - 11/120* at DET - 11/24*	U A T TFL SK QH FF FR INT PD INACTIVE	OPPONENT U A T TFL SK QH FF FR INT PD at TA - 9/11* 3 2 5 0 0.0 0 0 1 0 0 vs. GB - 9/18* 8 3 11 0 0.0 1 1 1 0 0 0 0 0 0 0 0 0 0 0 0 0 0 0	OPPONENT U A T TFL SK QH FF FR INT PD at TN - 9/II 0
at TN - 9/11 vs. GB - 9/18 at CAR - 9/25* vs. NVG - 10/3* vs. HOU 10/9* at PHI - 10/23* at CHI - 10/31* vs. DET - 11/6* at WAS - 11/13* vs. ARI - 11/20* at DET - 11/24* vs. DAL - 12/1	U A T TFL SK QH FF FR INT PD INACTIVE	OPPONENT U A T TFL SK QH FF FR INT PD at TN - 9/11" 3 2 5 0 0.0.0 0 0 1 1 0 0 0 0 0 0 0 0 0 0 0 0	OPPONENT U A T TFL SK QH FF FR INT PD at TN - 9/11 0
at TN - 9/11 vs. GB - 9/18 at CAR - 9/25* vs. NVG - 10/3* vs. HOU 10/9* at CHI - 10/23* at CHI - 10/23* vs. DET - 11/6* at WAS - 11/13* vs. ARI - 11/20* at DET - 11/24* at DAT - 12/11 at JAX - 12/11	U A T TFL SK QH FF FR INT PD INACTIVE	OPPONENT U A T TFL SK QH FF FR INT PD at TN - 9/11" 3 2 5 0 0.0.0 0 0 1 1 0 0 0 0 0 0 0 0 0 0 0 0	OPPONENT U A T TFL SK QH FF FR INT PD at TN - 9/11 0
at TN - 9/11 vs. GB - 9/18 at CAR - 9/25* vs. NVG - 10/3* vs. HOU 10/9* at PHI - 10/23* at CHI - 10/31* vs. DET - 11/6* at WAS - 11/120* at DET - 11/24* vs. DAL - 12/1 at JAX - 12/11 vs. IND - 12/18	U A T TFL SK QH FF FR NT PD	OPPONENT U A T TFL SK QH FF FR INT PD at TN - 9/11" 3 2 5 0 0.0.0 0 0 1 1 0 0 0 0 0 0 0 0 0 0 0 0	OPPONENT U A T TFL SK QH FF FR INT PD at TN - 9/11 0
at TN - 9/11 vs. GB - 9/18 at CAR - 9/25* vs. NVG - 10/3* vs. HOU 10/3* at PHI - 10/23* at CHI - 10/31* vs. DET - 11/6* at WAS - 11/13* vs. ARI - 11/20* at DET - 11/24* vs. DAL - 12/1 at JAX - 12/11 vs. IND - 12/18 at GB - 12/24	U A T TFL SK QH FF FR INT PD INACTIVE	OPPONENT U A T TFL SK QH FF FR INT PD at TN -9/11" 3 2 5 0 0.0.0 0 0 1 1 0 0 0 0 0 0 0 0 0 0 0 0	OPPONENT U A T TFL SK QH FF FR INT PD at TN - 9/11 0
at TN - 9/11 vs. GB - 9/18 at CAR - 9/25* vs. NVG - 10/3* vs. HOU 10/9* at CHI - 10/23* at CHI - 10/23* at CHI - 10/23* at CHI - 10/23* at CHI - 11/23* at CHI - 10/23* at CHI - 11/24* vs. DAL - 12/1 at DAL - 12/1 vs. IND - 12/18 at GB - 12/24 vs. CHI - 11/177	U A T TFL SK QH FF FR INT PD INACTIVE	OPPONENT U A T TFL SK QH FF FR INT PD at TN - 9/11" 3 2 5 0 0.0.0 0 0 1 0 0 0 0 0 0 0 0 0 0 0 0 0	OPPONENT U A T TFL SK QH FF FR INT PD at TN - 9/II 0
at TN - 9/11 vs. GB - 9/18 at CAR - 9/25* vs. NVG - 10/3* vs. HOU 10/3* at PHI - 10/23* at CHI - 10/31* vs. DET - 11/6* at WAS - 11/13* vs. ARI - 11/20* at DET - 11/24* vs. DAL - 12/1 at JAX - 12/11 vs. IND - 12/18 at GB - 12/24	U A T TFL SK QH FF FR INT PD INACTIVE	OPPONENT U A T TFL SK QH FF FR INT PD at TN -9/11" 3 2 5 0 0.0.0 0 0 1 1 0 0 0 0 0 0 0 0 0 0 0 0	OPPONENT U A T TFL SK QH FF FR INT PD at TN - 9/11 0
at TN - 9/11 vs. GB - 9/18 at CAR - 9/25* vs. NVG - 10/3* vs. HOU 10/9* at PHI - 10/23* at CHI - 10/31* vs. DET - 11/5* at WAS - 11/13* vs. ARI - 11/20* at DET - 11/24* vs. DAL - 12/1 at JAX - 12/1 vs. IND - 12/18 at GB - 12/24 vs. IND - 12/18 at GB - 12/24 vs. IND - 12/18	U A T TFL SK QH FF FR NT PD INACTIVE	OPPONENT U A T TFL SK QH FF FR INT PD at TN - 9/11" at TN - 9/11" 3 2 5 0 0.0 0 0 0 1 0 0 ovs. R9-9/18" 4 2 6 0 0.0 0 0 0 0 0 0 ovs. NYC-10/3" 3 1 4 0 0.0 0 0 0 0 0 0 ovs. NYC-10/3" 3 1 4 0 0.0 0 0 0 0 1 1 at CHI - 10/31 at CHI - 10/31 at CHI - 10/31 ovs. RYC-10/3" 3 1 4 0 0.0 0 0 0 0 1 1 at CHI - 10/31 at CHI - 10/31 ovs. RYC-10/3" 3 1 0 0.0 0 0 0 0 0 0 ovs. RYC-10/3" at CHI - 10/31 at CHI - 10/31 ovs. DET - 11/6" 2 1 3 0 0.0 0 0 0 0 0 0 ovs. ARI - 11/20" at USD. T- 11/24" 3 4 7 0 0.0 0 0 0 0 0 ovs. ARI - 11/20" ovs. DAL - 12/1 ovs. DAL - 12/1 ovs. DAL - 12/1 ovs. DAL - 12/1 ovs. CHI - 11/4" ovs. CHI - 11/4" ovs. CHI - 11/4" ovs. CHI - 11/17/7	OPPONENT U A T TFL SK QH FF FR INT PD at TN - 9/II 0
at TN - 9/11 vs. GB - 9/18 at CAR - 9/25* vs. NVG - 10/3* vs. HOU 10/9* at PHI - 10/23* at PHI - 10/23* at CHI - 10/31* vs. DET - 11/6* at WAS - 11/13* vs. ARI - 11/24* vs. DAL - 12/1 at JAX - 12/11 at JAX - 12/11 at JAX - 12/11 2018 TOTALS CAREER	U A T TFL SK QH FF FR NT PD INACTIVE	OPPONENT at TN - 9/11" 3 2 5 0 0.0 0 0 0 1 0 0 at CAR - 9/12" 4 2 6 0 0.0 0 0 0 0 0 0 0 at CAR - 9/25" 4 2 6 0 0.0 0 0 0 0 0 0 vs. NVC-10/3" 3 1 4 0 0.0 0 0 0 0 0 0 vs. NVC-10/3" 5 1 1 0 0.0 0 0 0 0 0 0 vs. NVC-10/3" 5 1 1 0 0.0 0 0 0 0 0 0 vs. NVC-10/3" 5 1 1 0 0.0 0 0 0 0 0 0 1 1 1 0 0.0 0 0 0 1 1 at PHI - 10/23" 6 1 1 0 0.0 0 0 0 0 1 1 at CHI - 10/31 TINACTIVE vs. DET - 11/6" 5 1 3 0 0.0 0 0 0 0 0 0 ovs. AR1-11/20" 1 3 4 7 0 0.0 0 0 0 0 0 0 ovs. AR1-11/20" 1 3 4 7 0 0.0 0 0 0 0 0 0 ovs. AR1-11/20" 1 3 4 7 1 0.5 1 0 0 0 ovs. AR1-11/20" 1 3 4 7 1 0.5 1 0 0 0 1 vs. DAL - 12/11 vs. DET - 12/18 at GB - 11/2/4 at GB - 11/2/4 at GB - 11/2/4 ovs. CHI - 11/11/7 vs. IND - 12/18 at GB - 12/24 - vs. CHI - 11/11/7 CAREER 167 111 278 5 1.0 4 1 3 4 15	OPPONENT U A T TFL SK QH FF FR INT PD at TN -9/11 O 0 0 0 0 0 0 0 0 0 0 0 0 0 0 0 0 0 0
at TN - 9/11 vs. GB - 9/18 at CAR - 9/25* vs. NVG - 10/3* vs. HOU 10/9* at PHI - 10/23* at CHI - 10/31* vs. DET - 11/5* at WAS - 11/13* vs. ARI - 11/20* at DET - 11/24* vs. DAL - 12/1 at JAX - 12/1 vs. IND - 12/18 at GB - 12/24 vs. IND - 12/18 at GB - 12/24 vs. IND - 12/18	U A T TFL SK QH FF FR NT PD INACTIVE NACTIVE NACTIVE NACTIVE NACTIVE NACTIVE NACTIVE NACTIVE NACTIVE NACTIVE NACTIVE NACTIVE NATIVE NACTIVE NA	OPPONENT U A T TFL SK QH FF FR INT PD at TN -9/III* 3 2 5 0 0.0.0 0 0 1 1 0 0 0 0 0 0 0 0 0 0 0 0	OPPONENT U A T TFL SK QH FF FR INT PD at TN-9/II 0<
at TN - 9/11 vs. GB - 9/18 at CAR - 9/25* vs. NVG - 10/3* vs. HOU 10/9* at PHI - 10/23* at CHI - 10/31* vs. DET - 11/6* at WAS - 11/13* vs. ARI - 11/20* at DET - 11/20* at DE	U A T TFL SK QH FF FR NT PD INACTIVE	OPPONENT U A T TFL SK QH FF FR INT PD at TA - 9/11* 3 2 5 0 0.0 0 0 1 0 0 vs. SG9 -9/18* 8 3 11 0 0.0 0	OPPONENT U A T TFL SK QH FF FR INT PD at TN - 9/II 0
at TN - 9/11 vs. GB - 9/18 at CAR - 9/25* vs. NVG - 10/3* vs. HOU 10/9* at PHI - 10/23* at CHI - 10/31* vs. DET - 11/6* at WAS - 11/13* vs. DAL - 12/1 at JAX - 12/11 at JAX - 12/11 at JAX - 12/11 at JAX - 12/11 condition of the service of the ser	U A T TFL SK QH FF FR INT PD INACTIVE	OPPONENT U A T TFL SK QH FF FR INT PD at TN - 9/11" 3 2 5 0 0 0.0 0 0 0 1 0 0 0 at TAR - 9/18" 8 3 11 0 0.0 0 0 0 0 0 0 0 0 0 at CAR - 9/25" 4 2 6 0 0 0.0 0 0 0 0 0 0 0 0 vs. NVC-10/3" 3 1 4 0 0.0 0 0 0 0 0 0 0 0 0 at PH-10/23" 0 1 1 0 0.0 0 0 0 0 1 1 at PH-10/23" 0 1 1 0 0.0 0 0 0 0 0 1 1 at PH-10/23" 0 1 1 0 0.0 0 0 0 0 0 1 1 at CH1-10/31	OPPONENT U A T TFL SK QH FF FR INT PD at TN - 9/11 0
at TN - 9/11 vs. GB - 9/18 at CAR - 9/25* vs. NVG - 10/3* vs. HOU 10/3* at PHI - 10/23* at CHI - 10/31* vs. DET - 11/6* at WAS - 11/13* vs. ARI - 11/20* at DAL - 12/11 at JAX - 12/11 vs. IND - 12/18 at GB - 12/24 vs. CHI - 11/1/17 2016 TOTALS CAREER OPPONENT at TN - 9/11 vs. GB - 9/18 at CAR - 9/25	U A T TFL SK QH FF FR INT PD INACTIVE	OPPONENT U A T TFL SK QH FF FR INT PD at TA - 9/11" 3 2 5 0 0.0 0 0 1 0 0 at CAR - 9/25" 4 2 6 0 0.0 0<	OPPONENT U A T TFL SK QH FF FR INT PD at TN-9/II 0<
at TN - 9/11 vs. GB - 9/18 at CAR - 9/25* vs. NVG - 10/3* vs. HOU 10/9* at PHI - 10/23* at CHI - 10/31* vs. DET - 11/6* at WAS - 11/3* vs. ARI - 11/20* at DET - 11/20* at DET - 11/20* at JAX - 12/11 vs. IND - 12/18 at JAX - 12/11 vs. IND - 12/18 at GB - 12/24 vs. CHI - 1/1/17 2016 TOTALS CAREER OPPONENT at TN - 9/11 vs. GB - 9/18 at CAR - 9/25 vs. NVG - 10/3	U A T TFL SK QH FF FR INT PD INACTIVE INACTIVE	OPPONENT U A T TFL SK QH FF FR INT PD at TA - 9/11* 3 2 5 0 0.0 0 0 1 0 0 vs. SG9 -9/18* 8 3 11 0 0.0 0	OPPONENT
at TN - 9/11 vs. GB - 9/18 at CAR - 9/25* vs. NVG - 10/3* vs. HOU 10/9* at PHI - 10/23* at CHI - 10/31* vs. DET - 11/6* at WAS - 11/13* vs. DET - 11/6* at UAS - 11/13* vs. DAL - 12/1 at JAX - 12/11 at JAX - 12/11 at JAX - 12/11 vs. IND - 12/18 at GB - 12/24 vs. CHI - 1/1/17 2016 TOTALS CAREER OPPONENT at TN - 9/11 vs. GB - 9/18 at CAR - 9/25 vs. NVG - 10/3 vs. NUG - 10/3	U A T TFL SK QH FF FR INT PD INACTIVE	OPPONENT U A T TFL SK QH FF FR INT PD at TN - 9/11"	OPPONENT otnormal at TN -9/11 otnormal at CAR -9/25 otnormal at CAR -9/
at TN - 9/11 vs. GB - 9/18 at CAR - 9/25* vs. NVG - 10/3* vs. HOU 10/3* at PHI - 10/23* at CHI - 10/31* vs. DET - 11/6* at WAS - 11/13* vs. DET - 11/24* vs. DAL - 12/11 at JAX - 12/11 vs. IND - 12/18 at GB - 12/24 vs. CHI - 11/1/17 2016 TOTALS CAREER OPPONENT at TN - 9/11 vs. GB - 9/18 at CAR - 9/25 vs. NVG - 10/3 vs. HOU 10/9 at PHI - 10/23	U A T TFL SK QH FF FR INT PD INACTIVE	OPPONENT U A T TFL SK QH FF FR INT PD at TN - 9/III* 3 2 5 0 0 0.0 0 0 0 1 0 0	OPPONENT
at TN - 9/11 vs. GB - 9/18 at CAR - 9/25* vs. NVG - 10/3* vs. HOU 10/9* at PHI - 10/23* at CHI - 10/31* vs. DET - 11/5* at WAS - 11/13* vs. ARI - 11/20* at DET - 11/24* vs. DAL - 12/1 at JAX - 12/11 vs. IND - 12/18 at GB - 12/24 vs. CHI - 11/17 2016 TOTALS CAREER OPPONENT at TN - 9/11 vs. GB - 9/18 at CAR - 9/25 vs. NVG - 10/3 vs. HOU 10/9 at PHI - 10/23 at CHI - 10/31	U A T TFL SK QH FF FR INT PD INACTIVE	OPPONENT U A T TFL SK QH FF FR INT PD at TN - 9/11' 3 2 5 0 0.00 0 0 1 1 0 0 0	OPPONENT
at TN - 9/11 vs. GB - 9/18 at CAR - 9/25* vs. NVG - 10/3* vs. HOU 10/3* at PHI - 10/23* at CHI - 10/31* vs. DET - 11/6* at WAS - 11/13* vs. DET - 11/24* vs. DAL - 12/11 at JAX - 12/11 vs. IND - 12/18 at GB - 12/24 vs. CHI - 11/1/17 2016 TOTALS CAREER OPPONENT at TN - 9/11 vs. GB - 9/18 at CAR - 9/25 vs. NVG - 10/3 vs. HOU 10/9 at PHI - 10/23	U A T TFL SK QH FF FR INT PD INACTIVE	OPPONENT U A T TFL SK QH FF FR INT PD at TA - 9/11* 3 2 5 0 0.0 0 0 1 0 0 vs. GB - 9/18* 8 3 11 0 0.0 0	OPPONENT
at TN - 9/11 vs. GB - 9/18 at CAR - 9/25* vs. NVG - 10/3* vs. HOU 10/9* at CHI - 10/23* at CHI - 10/21* vs. DET - 11/6* at WAS - 11/13* vs. ARI - 11/20* at JAX - 12/11 at JAX - 12/11 at JAX - 12/11 at JAX - 12/11 vs. IND - 12/18 at GB - 12/24 vs. CHI - 11/17 2016 TOTALS CAREER OPPONENT at TN - 9/11 vs. GB - 9/18 at CAR - 9/25 vs. HOU 10/9 at PHI - 10/23 at CHI - 10/23 at CHI - 10/31 vs. HOU 10/9 at PHI - 10/23 at CHI - 10/31	U A T TFL SK QH FF FR INT PD INACTIVE INACTIVE	OPPONENT U A T T TFL SK QH FF FR INT PD at TN-9/III* 3 2 5 0 0.0 0 0 0 1 0 0 I 0 0 SKS.GB-9/IB* 8 3 11 0 0.0 0 0 0 0 0 0 II 0 0 SKS.GB-9/IB* 8 3 11 0 0.0 0 0 0 0 0 0 IVS.NVC-10/3* 3 1 4 0 0.0 0 0 0 0 0 0 IVS.NVC-10/3* 0 1 1 0 0.0 0 0 0 0 1 1 At CHI-10/31 TINACTIVE ST. DET-11/6* 2 1 3 0 0.0 0 0 0 0 0 0 INACTIVE SKS.BET-11/2* 1 3 4 7 0 0.0 0 0 0 0 0 0 INACTIVE SKS.BET-11/2* 1 3 4 7 0 0.0 0 0 0 0 0 0 INACTIVE SKS.BET-11/2* 1 3 4 0 0.0 0 0 0 0 0 0 INACTIVE SKS.BET-11/2* 1 3 4 7 0 0.0 0 0 0 0 0 0 INACTIVE SKS.BET-11/2* 1 3 4 7 0 0.0 0 0 0 0 0 0 INACTIVE SKS.BET-11/2* 1 3 4 7 0 0.0 0 0 0 0 0 0 INACTIVE SKS.BET-11/2* 1 3 4 7 1 0.5 1 0 0 0 1 INACTIVE SKS.BET-11/2* 1 3 4 7 1 0.5 1 0 0 0 1 INACTIVE SKS.BET-11/2* 1 3 4 7 1 0.5 1 0 0 0 1 INACTIVE SKS.BET-11/2* 2 5 5 4 1 0.5 1 0 0 2 2 4 INACTIVE SKS.BET-11/2* SKS.BET-11/2* SKS.BET-11/2* 1 5 1 0 0 0 0 0 0 0 0 0 0 INACTIVE SKS.BET-11/2* SKS.BET-11/2* 1 5 1 0 0 0 0 0 0 0 0 0 0 INACTIVE SKS.BET-11/2* SKS.BET-11/2* 1 6 0 0 0 0 0 0 0 0 0 0 0 0 INACTIVE SKS.BET-11/2* SKS.BET-11/2* 1 6 0 0 0 0 0 0 0 0 0 0 0 0 INACTIVE SKS.BET-11/2* 1 6 0 0 0 0 0 0 0 0 0 0 0 0 0 INACTIVE SKS.BET-11/2* 1 6 0 0 0 0 0 0 0 0 0 0 0 0 INACTIVE SKS.BET-11/2* 1 7 0 0 0 0 0 0 0 0 0 0 0 0 0 INACTIVE SKS.BET-11/2* 1 8 0 0 0 0 0 0 0 0 0 0 0 0 0 INACTIVE SKS.BET-11/2* 1 9 0 0 0 0 0 0 0 0 0 0 0 0 0 INACTIVE SKS.BET-11/2* 1 0 0 0 0 0 0 0 0 0 0 0 0 0 0 INACTIVE SKS.BET-11/2* 1 0 0 0 0 0 0 0 0 0 0 0 0 0 0 INACTIVE SKS.BET-11/2* 1 0 0 0 0 0 0 0 0 0 0 0 0 0 0 0 INACTIVE SKS.BET-11/2* 1 0 0 0 0 0 0 0 0 0 0 0 0 0 0 0 INACTIVE SKS.BET-11/2* 1 0 0 0 0 0 0 0 0 0 0 0 0 0 0 0 INACTIVE SKS.BET-11/2* 1 0 0 0 0 0 0 0 0 0 0 0 0 0 0 0 INACTIVE SKS.BET-11/2* 1 0 0 0 0 0 0 0 0 0 0 0 0 0 0 0 INACTIVE SKS.BET-11/2* 1 0 0 0 0 0 0 0 0 0 0 0 0 0 0 0 INACTIVE SKS.BET-11/2* 1 0 0 0 0 0 0 0 0 0 0 0 0 0 0 0 INACTIVE SKS.BET-11/2* 1 0 0 0 0 0 0 0 0 0 0 0 0 0 0 0 INACTIVE SKS.BET-11/2* 1 0 0 0 0 0 0 0 0 0 0 0 0 0 0 0 INACTIVE SKS.BET-11/2* 1 0 0 0 0 0 0 0 0 0 0 0 0 0	OPPONENT U
at TN - 9/11 vs. GB - 9/18 at CAR - 9/25* vs. NVG - 10/3* vs. HOU 10/3* at PHI - 10/23* at CHI - 10/31* vs. DET - 11/6* at WAS - 11/13* vs. DET - 11/24* vs. DAL - 12/1 at JAX - 12/11 vs. IND - 12/18 at GB - 12/24 vs. CHI - 11/1/17 2016 TOTALS CAREER OPPONENT at TN - 9/11 vs. GB - 9/18 at CAR - 9/25 vs. NVG - 10/3 vs. HOU 10/9 at PHI - 10/23 at CHI - 10/31 vs. ET - 11/6 at WAS - 11/16 at WAS - 11/18	U A T TFL SK QH FF FR INT PD INACTIVE 0 0 0 0 0 0 0 0 0 0 0 0 0 0 0 1 2 2 0 2 0 0 0 0 0 0 0 0 0 0 0 1 2 4 0 4 1 0 0 0 1 0 0 0 0 0 0 0 0 4 1 5 0 0 0 0 0 0 0 0 0 0 0 0 0 0 5 2 7 0 0 0 0 0 0 0 0 0 0 0 0 0 2 4 6 0 0 0 0 0 0 0 0 0 0 0 0 2 4 6 0 0 0 0 0 0 0 0 0 0 0 0 2 5 2 7 0 0 0 0 0 0 0 0 0 0 0 0 2 6 4 6 0 0 0 0 0 0 0 0 0 0 0 3 1 4 0 0 0 0 0 0 0 0 0 0 0 4 0 0 0 0 0 0 0 0 0 0 0 0 5 0 0 0 0 0 0 0 0 0 0 0 0 6 0 0 0 0 0 0 0 0 0 0 0 0 7 0 0 0 0 0 0 0 0 0 0 0 0 0 8 0 0 0 0 0 0 0 0 0 0 0 0 9 0 0 0 0 0 0 0 0 0 0 0 0 0 9 0 0 0 0 0 0 0 0 0 0 0 0 0 9 0 0 0 0 0 0 0 0 0 0 0 0 0 0 9 0 0 0 0 0 0 0 0 0 0 0 0 0 0 0 9 0 0 0 0 0 0 0 0 0 0 0 0 0 0 0 0 0 0 0	OPPONENT U A T TFL SK QH FF FR INT PD at TN - 9/II' 3 2 5 0 0 0.0 0 0 0 1 0 0 0 at CAR-9/IS* 8 3 11 0 0.0 0 0 0 0 0 0 0 0 0 at CAR-9/IS* 4 2 6 0 0 0.0 0 0 0 0 0 0 0 0 0 0 0 0 0 0 0	OPPONENT at TN -9/II
at TN - 9/11 vs. GB - 9/18 at CAR - 9/25* vs. NVG - 10/3* vs. HOU 10/9* at PHI - 10/23* at CHI - 10/31* vs. DET - 11/6* at WAS - 11/13* vs. ARI - 11/20* at DET - 11/24* vs. DAL - 12/1 at JAX - 12/1 vs. IND - 12/18 at CB - 12/24 vs. CHI - 11/17 vs. GB - 9/18 at CAR - 9/25 vs. NVG - 10/3 vs. HOU 10/9 at PHI - 10/21 vs. DET - 11/6 at WAS - 11/13 vs. ARI - 11/20	U A T TFL SK OH FF FR INT PD INACTIVE 0 0 0 0 0 0 0 0 0 0 0 0 0 0 0 1 2 2 0 2 0 0 0 0 0 0 0 0 0 0 1 4 0 4 1 0 0 0 1 0 0 0 0 0 0 0 4 1 1 5 0 0 0 0 0 0 0 0 0 0 0 0 5 2 7 0 0 0 0 0 0 0 0 0 0 0 0 2 4 6 0 0 0 0 0 0 0 0 0 0 0 0 2 5 7 0 0 0 0 0 0 0 0 0 0 0 2 6 6 0 0 0 0 0 0 0 0 0 0 0 3 1 3 0 0 0 0 0 0 0 0 0 0 0 4 0 0 0 0 0 0 0 0 0 0 0 0 5 1 0 0 0 0 0 0 0 0 0 0 0 0 6 0 0 0 0 0 0 0 0 0 0 0 0 0 7 1 0 0 0 0 0 0 0 0 0 0 0 8 1 0 0 0 0 0 0 0 0 0 0 0 8 1 0 0 0 0 0 0 0 0 0 0 0 0 9 1 0 0 0 0 0 0 0 0 0 0 0 0 0 9 1 0 0 0 0 0 0 0 0 0 0 0 0 0 9 1 0 0 0 0 0 0 0 0 0 0 0 0 0 0 9 1 0 0 0 0 0 0 0 0 0 0 0 0 0 0 9 1 0 0 0 0 0 0 0 0 0 0 0 0 0 0 0 9 1 0 0 0 0 0 0 0 0 0 0 0 0 0 0 0 0 0 9 1 0 0 0 0 0 0 0 0 0 0 0 0 0 0 0 0 0 0	OPPONENT U A T TFL SK QH FF FR INT PD at TN - 9/III* 3 2 5 0 0 0.0 0 0 1 0 0 0 at CAR-9/IS* 8 3 11 0 0.0 0 0 0 0 0 0 0 0 0 at CAR-9/IS* 4 2 6 0 0 0.0 0 0 0 0 0 0 0 0 0 0 0 0 0 0 0	OPPONENT U A T TFL SK QH FF FR INT PD at TN - 9/II O 0 0 0 0 0 0 0 0 0 0 0 0 0 0 0 0 0 O 0 0 0 0
at TN - 9/11 vs. GB - 9/18 at CAR - 9/25* vs. NVG - 10/3* vs. HOU 10/9* at PHI - 10/23* at CHI - 10/31* vs. DET - 11/6* at WAS - 11/13* vs. ARI - 11/20* at DET - 11/24* vs. DAL - 12/1 at JAX - 12/1 vs. IND - 12/18 at CB - 12/24 vs. CHI - 11/17 2016 TOTALS CAREER OPPONENT at TN - 9/11 vs. GB - 9/18 at CAR - 9/25 vs. NVG - 10/3 vs. HOU 10/9 at PHI - 10/23 at CHI - 10/31 vs. DET - 11/6 at WAS - 11/13 vs. ARI - 11/20 at DET - 11/24	U A T TFL SK QH FF FR INT PD INACTIVE INACTIVE	OPPONENT at TN - 9/11* 3	OPPONENT U
at TN - 9/11 vs. GB - 9/18 at CAR - 9/25* vs. NVG - 10/3* vs. HOU 10/9* at CHI - 10/23* at CHI - 10/23* at CHI - 10/23* vs. DET - 11/6* at WA5 - 11/13* vs. DET - 11/6* at WA5 - 11/13* vs. ARI - 11/20* at DET - 11/24* vs. CAL - 12/1 at JAX - 12/11 vs. IND - 12/18 at GB - 12/24 vs. CHI - 11/17/ 2016 TOTALS CAREER OPPONENT at TN - 9/11 vs. GB - 9/18 at CAR - 9/25 vs. NVG - 10/3 vs. HOU 10/9 at PHI - 10/23 at CHI - 10/31 vs. DET - 11/6 at WA5 - 11/19 vs. DAL - 12/1 at JAX - 12/11 vs. DAL - 12/1	U A T TFL SK QH FF FR INT PD INACTIVE INACTIVE	OPPONENT U A T TFL SK QH FF FR INT PD at TA - 9/11* 3 2 5 0 0.0 0 0 1 0 0 at CAR - 9/12** 4 2 6 0 0.0 0	OPPONENT U A T TFL SK QH FF FR INT PD at TN -9/11
at TN - 9/11 vs. GB - 9/18 at CAR - 9/25* vs. NVG - 10/3* vs. HOU 10/3* at PHI - 10/23* at CHI - 10/23* at CHI - 10/23* at CHI - 10/31* vs. DET - 11/6* at WAS - 11/13* vs. ARI - 11/20* at DAL - 12/11 at JAX - 12/11 vs. IND - 12/18 at GB - 12/24 vs. CHI - 11/1/12 2016 TOTALS CAREER OPPONENT at TN - 9/11 vs. GB - 9/18 at CAR - 9/25 vs. NVG - 10/3 vs. HOU 10/9 at PHI - 10/23 at CHI - 10/31 vs. DET - 11/6 at WAS - 11/13 vs. ARI - 11/20 at DET - 11/24 vs. DAL - 12/11 at JAX - 12/11 st. IND - 12/18 at GB - 12/24	U A T TFL SK QH FF FR INT PD INACTIVE 0 0 0 0 0 0 0 0 0 0 0 0 0 0 0 1 2 2 0 2 0 0.0 0 0 0 0 0 0 1 4 0 4 1 0.0 0 1 0 0 0 0 0 0 0 4 1 1 5 0 0.0 0 0 0 0 0 0 0 0 0 5 2 7 0 0.0 0 0 0 0 0 0 0 0 0 2 4 6 0 0.0 0 0 0 0 0 0 0 0 0 2 5 7 0 0.0 0 0 0 0 0 0 0 0 2 6 6 0 0.0 0 0 0 0 0 0 0 0 2 7 1 3 0 0.0 0 0 0 0 0 0 0 0 2 8 1 3 0 0.0 0 0 0 0 0 0 0 0 3 1 4 0 0.0 0 0 0 0 0 0 0 0 4 0 0 0 0 0 0 0 0 0 0 0 0 5 2 7 0 0.0 0 0 0 0 0 0 0 0 6 0 0 0 0 0 0 0 0 0 0 0 0 0 7 1 1 1 1 1 1 1 1 1 1 1 1 1 1 1 1 1 1 1	OPPONENT U A T TFL SK QH FF FR INT PD at TN - 9/11"	OPPONENT U
at TN - 9/11 vs. GB - 9/18 at CAR - 9/25* vs. NVG - 10/3* vs. HOU 10/9* at PHI - 10/23* at CHI - 10/31* vs. DET - 11/6* at WAS - 11/13* vs. DET - 11/6* at UAS - 11/13* vs. DAL - 12/1 at JAX - 12/11 vs. IND - 12/18 at GB - 12/24 vs. CHI - 11/17 2016 TOTALS CAREER OPPONENT at TN - 9/11 vs. GB - 9/18 at CAR - 9/25 vs. NVG - 10/3 at CHI - 10/23 at CHI - 10/23 at CHI - 11/17 vs. DET - 11/6 at WAS - 11/19 vs. DET - 11/6 at WAS - 11/19 vs. DET - 11/6 at WAS - 11/19 vs. DET - 11/21 vs. DAL - 12/11 vs. IND - 12/18 at GB - 12/24 vs. CHI - 11/17	U A T TFL SK QH FF FR INT PD INACTIVE INACTIVE	OPPONENT U A T TFL SK QH FF FR INT PD at TN - 9/11" at TN - 9/11" 3 2 5 0 0.0 0 0 0 1 0 0 st CAR - 9/12" 4 2 6 0 0.0 0 0 0 0 0 0 vs. NOC - 10/3" 3 1 4 0 0.0 0 0 0 0 0 vs. NOC - 10/3" 3 1 4 0 0.0 0 0 0 0 0 0 1 1 at PH - 10/23" 0 1 1 0 0.0 0 0 0 0 1 1 at PH - 10/23" 1 1 0 0.0 0 0 0 0 0 1 at CH - 10/31 at CH - 10/31 4 0 0.0 0 0 0 0 0 1 1 at PH - 10/23" 1 1 0 0.0 0 0 0 0 0 1 at CH - 10/31 4 0 0.0 0 0 0 0 0 0 1 at CH - 10/31 4 0 0.0 0 0 0 0 0 0 0 at WAS - 11/13" 3 4 7 0 0.0 0 0 0 0 0 0 vs. ARI - 11/20" 1 3 4 0 0.0 0 0 0 0 0 0 vs. ARI - 11/20" 1 3 4 0 0.0 0 0 0 0 0 0 vs. ARI - 11/20" 1 3 4 7 1 0.5 1 0 0 0 1 vs. DAL - 12/1 at GET - 11/24" 3 4 7 1 0.5 1 0 0 0 1 vs. CH - 11/17/7 2 5 6 1.0 4 1 3 4 15 CAREER 167 111 278 5 1.0 4 1 3 4 15 COPPONENT at TN - 9/11 0 0 0 0 0 0 0 0 0 0 0 0 vs. GB - 9/18 0 0 0 0 0 0 0 0 0 0 0 vs. NOC - 10/3 0 0 0 0 0 0 vs. SHOU 10/9 at CH - 10/31 0 0 0 0 0 0 0 0 0 0 0 0 vs. SHOU 10/9 at CH - 10/31 0 0 0 0 0 0 0 0 0 0 0 0 vs. SHOU 10/9 vs. CH - 11/17/7 2 2 4 0 0 0 0 0 0 0 0 0 0 0 0 vs. SHOU 10/9 vs. CH - 11/17/7 2 2 2 4 0 0 0 0 0 0 0 0 0 0 0 0 vs. SHOU 10/9 at CH - 10/31 0 0 0 0 0 0 0 0 0 0 0 0 0 0 0 vs. SHOU 10/9 at CH - 10/31 0 0 0 0 0 0 0 0 0 0 0 0 0 0 0 vs. NOC - 10/3 at CH - 10/31 0 0 0 0 0 0 0 0 0 0 0 0 0 0 0 vs. NOC - 10/3 at CH - 10/31 2 4 0 0 0 0 0 0 0 0 0 0 0 0 0 0 vs. SHOU 10/9 at CH - 10/31 2 4 0 0 0 0 0 0 0 0 0 0 0 0 0 0 vs. SHOU 10/9 at CH - 10/31 2 4 0 0 0 0 0 0 0 0 0 0 0 0 0 0 vs. SHOU 10/9 at CH - 10/31 2 4 0 0 0 0 0 0 0 0 0 0 0 0 0 0 vs. SHOU 10/9 at CH - 10/31 2 5 0 0 0 0 0 0 0 0 0 0 0 0 0 0 vs. SHOU 10/9 at CH - 10/31 2 7 0 0 0 0 0 0 0 0 0 0 0 0 0 0 0 vs. SHOU 10/9 at CH - 10/31 2 7 0 0 0 0 0 0 0 0 0 0 0 0 0 0 0 vs. SHOU 10/9 at CH - 10/31 2 7 0 0 0 0 0 0 0 0 0 0 0 0 0 0 0 vs. SHOU 10/9 at CH - 10/31 2 7 0 0 0 0 0 0 0 0 0 0 0 0 0 0 0 vs. SHOU 10/9 at CH - 10/31 2 7 0 0 0 0 0 0 0 0 0 0 0 0 0 0 0 vs. SHOU 10/9 at CH - 10/31 2 7 0 0 0 0 0 0 0 0 0 0 0 0 0 0 0 0 vs. SHOU 10/9 at CH - 1	OPPONENT U
at TN - 9/11 vs. GB - 9/18 at CAR - 9/25* vs. NVG - 10/3* vs. HOU 10/9* at CHI - 10/23* at CHI - 10/23* vs. DET - 11/6* at WAS - 11/13* vs. DET - 11/6* at WAS - 11/13* vs. ARI - 11/20* vs. DAL - 12/1 at JAX - 12/11 vs. IND - 12/18 at GB - 12/24 vs. CHI - 11/1/17 2016 TOTALS CAREER OPPONENT at TN - 9/11 vs. GB - 9/18 at CAR - 9/25 vs. NVG - 10/3 vs. HOU 10/9 at PHI - 10/23 at CHI - 10/31 vs. ARI - 11/20 at DET - 11/24 vs. DAL - 12/1 at JAX - 12/1 vs. DAL - 12/1 at JAX - 12/1 vs. IND - 12/18 at GB - 12/24 vs. CHI - 10/31 vs. ARI - 11/20 at DET - 11/24 vs. DAL - 12/1 at JAX - 12/11 vs. IND - 12/18 at GB - 12/24 vs. CHI - 11/17 2016 TOTALS	U A T TFL SK QH FF FR INT PD INACTIVE 0 0 0 0 0 0 0 0 0 0 0 0 0 0 0 1 2 2 0 2 0 0 0 0 0 0 0 0 0 0 0 1 2 4 0 4 1 0 0 0 1 0 0 0 0 0 0 0 0 4 1 0 4 1 0 0 0 1 0 0 0 0 0 0 0 5 2 7 0 0 0 0 0 0 0 0 0 0 0 0 0 2 4 6 0 0 0 0 0 0 0 0 0 0 0 0 2 5 4 6 0 0 0 0 0 0 0 0 0 0 0 0 2 7 1 3 0 0 0 0 0 0 0 0 0 0 0 2 8 1 3 0 0 0 0 0 0 0 0 0 0 0 3 1 4 0 0 0 0 0 0 0 0 0 0 0 4 0 0 0 0 0 0 0 0 0 0 0 0 5 2 7 0 0 0 0 0 0 0 0 0 0 0 6 1 3 1 0 0 0 0 0 0 0 0 0 7 1 1 1 1 1 1 1 1 1 1 1 1 1 1 1 1 1 1 1	OPPONENT U A T TFL SK QH FF FR INT PD at TN - 9/III* at TN - 9/III* 3	OPPONENT U
at TN - 9/11 vs. GB - 9/18 at CAR - 9/25* vs. NVG - 10/3* vs. HOU 10/9* at PHI - 10/23* at CHI - 10/31* vs. DET - 11/6* at WAS - 11/13* vs. DET - 11/6* at WAS - 11/13* vs. DAL - 12/1 at JAX - 12/11 vs. IND - 12/18 at GB - 12/24 vs. CHI - 11/1/17 2016 TOTALS CAREER OPPONENT at TN - 9/11 vs. GB - 9/18 at CAR - 9/25 vs. NVG - 10/3 vs. HOU 10/9 at PHI - 10/23 at CHI - 10/13 vs. DET - 11/6 at WAS - 11/13 vs. DET - 11/6 at WAS - 11/13 vs. DET - 11/24 vs. DAL - 12/1 vs. IND - 12/18 at GB - 12/24 vs. LNI - 11/21 vs. IND - 12/18 at GB - 12/24 vs. LNI - 11/21 vs. IND - 12/18 at GB - 12/24 vs. CHI - 11/17/17	U A T TFL SK QH FF FR INT PD INACTIVE INACTIVE	OPPONENT U A T TFL SK QH FF FR INT PD at TN - 9/11" at TN - 9/11" 3 2 5 0 0.0 0 0 0 1 0 0 st CAR - 9/12" 4 2 6 0 0.0 0 0 0 0 0 0 vs. NOC - 10/3" 3 1 4 0 0.0 0 0 0 0 0 vs. NOC - 10/3" 3 1 4 0 0.0 0 0 0 0 0 0 1 1 at PH - 10/23" 0 1 1 0 0.0 0 0 0 0 1 1 at PH - 10/23" 1 1 0 0.0 0 0 0 0 0 1 at CH - 10/31 at CH - 10/31 4 0 0.0 0 0 0 0 0 1 1 at PH - 10/23" 1 1 0 0.0 0 0 0 0 0 1 at CH - 10/31 4 0 0.0 0 0 0 0 0 0 1 at CH - 10/31 4 0 0.0 0 0 0 0 0 0 0 at WAS - 11/13" 3 4 7 0 0.0 0 0 0 0 0 0 vs. ARI - 11/20" 1 3 4 0 0.0 0 0 0 0 0 0 vs. ARI - 11/20" 1 3 4 0 0.0 0 0 0 0 0 0 vs. ARI - 11/20" 1 3 4 7 1 0.5 1 0 0 0 1 vs. DAL - 12/1 at GET - 11/24" 3 4 7 1 0.5 1 0 0 0 1 vs. CH - 11/17/7 2 5 6 1.0 4 1 3 4 15 CAREER 167 111 278 5 1.0 4 1 3 4 15 COPPONENT at TN - 9/11 0 0 0 0 0 0 0 0 0 0 0 0 vs. GB - 9/18 0 0 0 0 0 0 0 0 0 0 0 vs. NOC - 10/3 0 0 0 0 0 0 vs. SHOU 10/9 at CH - 10/31 0 0 0 0 0 0 0 0 0 0 0 0 vs. SHOU 10/9 at CH - 10/31 0 0 0 0 0 0 0 0 0 0 0 0 vs. SHOU 10/9 vs. CH - 11/17/7 2 2 4 0 0 0 0 0 0 0 0 0 0 0 0 vs. SHOU 10/9 vs. CH - 11/17/7 2 2 2 4 0 0 0 0 0 0 0 0 0 0 0 0 vs. SHOU 10/9 at CH - 10/31 0 0 0 0 0 0 0 0 0 0 0 0 0 0 0 vs. SHOU 10/9 at CH - 10/31 0 0 0 0 0 0 0 0 0 0 0 0 0 0 0 vs. NOC - 10/3 at CH - 10/31 0 0 0 0 0 0 0 0 0 0 0 0 0 0 0 vs. NOC - 10/3 at CH - 10/31 2 4 0 0 0 0 0 0 0 0 0 0 0 0 0 0 vs. SHOU 10/9 at CH - 10/31 2 4 0 0 0 0 0 0 0 0 0 0 0 0 0 0 vs. SHOU 10/9 at CH - 10/31 2 4 0 0 0 0 0 0 0 0 0 0 0 0 0 0 vs. SHOU 10/9 at CH - 10/31 2 4 0 0 0 0 0 0 0 0 0 0 0 0 0 0 vs. SHOU 10/9 at CH - 10/31 2 5 0 0 0 0 0 0 0 0 0 0 0 0 0 0 vs. SHOU 10/9 at CH - 10/31 2 7 0 0 0 0 0 0 0 0 0 0 0 0 0 0 0 vs. SHOU 10/9 at CH - 10/31 2 7 0 0 0 0 0 0 0 0 0 0 0 0 0 0 0 vs. SHOU 10/9 at CH - 10/31 2 7 0 0 0 0 0 0 0 0 0 0 0 0 0 0 0 vs. SHOU 10/9 at CH - 10/31 2 7 0 0 0 0 0 0 0 0 0 0 0 0 0 0 0 vs. SHOU 10/9 at CH - 10/31 2 7 0 0 0 0 0 0 0 0 0 0 0 0 0 0 0 vs. SHOU 10/9 at CH - 10/31 2 7 0 0 0 0 0 0 0 0 0 0 0 0 0 0 0 0 vs. SHOU 10/9 at CH - 1	OPPONENT U

^{*} Denotes started game

GAME-BY-GAME DEFENSIVE STATISTICS



ODDONENT	52 · CHAD GREENWAY · LB	54 · ERIC KENDRICKS· LB	55 · ANTHONY BARR · LB
OPPONENT	U A T TFL SK QH FF FR INT PD	OPPONENT U A T TFL SK QH FF FR INT PD	OPPONENT U A T TFL SK QH FF FR INT PD
at TN - 9/11* vs. GB - 9/18	0 0 0 0 0.0 0 0 0 0 0 0 1 2 3 1 0.0 0 0 0 0 0	at TN - 9/11* vs. GB - 9/18* $\frac{5}{3} \frac{2}{2} \frac{7}{1} \frac{1}{0.0} 0 0 0 1 1$	at TN - 9/11*
vs. GB - 9/18 at CAR - 9/25	2 1 3 0 0.0 0 0 0 0 0	at CAR - 9/25* 7 5 12 0 0.0 0 0 0 1	at CAR - 9/25* 9 2 11 1 1.0 2 0 0 0 0
vs. NYG - 10/3	0 0 0 0 0 0 0 0 0 0 0	vs. NYG - 10/3* 6 2 8 0 0.0 0 0 0 1	vs. NYG - 10/3* 3 0 3 0 0.0 0 0 0 1
vs. HOU 10/9*	2 0 2 0 0.0 0 0 0 0 0	vs. HOU 10/9* 5 0 5 0 0.0 0 0 0 0 2	vs. HOU 10/9* 2 1 3 0 0.0 4 0 0 0 0
at PHI - 10/23*	3 1 4 0 0.0 0 0 0 0 0	at PHI - 10/23* 9 3 12 0 0.0 0 0 0 0 0	at PHI - 10/23* 4 1 5 0 0.0 1 0 1 0 0
at CHI - 10/31*	1 1 2 0 0.0 0 0 0 0 0	at CHI - 10/31* 7 2 9 0 0.0 0 0 0 0	at CHI - 10/31* 3 1 4 0 0.0 0 0 0 0
vs. DET - 11/6*	4 2 6 0 0.0 0 0 0 1 1	vs. DET - 11/6 INACTIVE	vs. DET - 11/6* 7 3 10 1 0.0 1 0 0 0
at WAS - 11/13*	3 4 7 1 0.0 0 0 0 0	at WAS - 11/13*	at WAS - 11/13* 6 1 7 1 0.0 0 0 0 1
vs. ARI - 11/20*	0 1 1 0 0.0 0 0 0 0	vs. ARI - 11/20* 3 2 5 1 0.0 0 0 0 1	vs. ARI - 11/20* 4 3 7 0 0.0 0 0 0 0
at DET - 11/24*	4 1 5 0 0.0 0 0 0 0	at DET - 11/24 4 1 5 1 0.0 0 0 0 0	at DET - 11/24* 4 1 5 1 1.0 3 0 0 0 0
vs. DAL - 12/1		vs. DAL - 12/1	vs. DAL - 12/1
at JAX - 12/11		at JAX - 12/11	at JAX - 12/11
vs. IND - 12/18		vs. IND - 12/18	vs. IND - 12/18
at GB - 12/24		at GB - 12/24	at GB - 12/24
vs. CHI - 1/1/17		vs. CHI - 1/1/17	vs. CHI - 1/1/17
2016 TOTALS	20 13 33 2 0.0 0 0 0 1 1	2016 TOTALS 49 20 69 4 0.0 0 1 0 1 9	2016 TOTALS 46 15 61 4 2.0 16 0 1 0 3
CAREER	877 445 1,322 65 18.0 55 10 11 11 46	CAREER 129 45 174 15 4.0 9 1 0 1 11	CAREER 179 61 240 14 9.5 41 5 4 1 13
	57 · AUDIE COLE · LB	59 · EMMANUEL LAMUR · LB	73 · SHARRIF FLOYD · DT
OPPONENT	U A T TEL SK QH FF FR INT PD	OPPONENT U A T TEL SK QH FF FR INT PD	OPPONENT U A T TFL SK QH FF FR INT PD
at TN - 9/11	0 0 0 0 0.0 0 0 0 0	at TN - 9/11 0 0 0 0 0.0 0 0 0 0	at TN - 9/11 0 0 0 0.0 0.0 0 0 0 0 0
vs. GB - 9/18	0 0 0 0 0.0 0 0 0 0 0	vs. GB - 9/18 0 0 0 0 0.0 0 0 0 0	vs. GB - 9/18 INACTIVE
at CAR - 9/25	0 0 0 0 0.0 0 0 0 0 0	at CAR - 9/25 1 0 1 0 0.0 0 0 0 0	at CAR - 9/25 INACTIVE
vs. NYG - 10/3	0 0 0 0 0.0 0 0 0 0	vs. NYG - 10/3 0 0 0 0.0 0 0 0 0	vs. NYG - 10/3 INACTIVE
vs. HOU 10/9	0 0 0 0 0.0 0 0 0 0	vs. HOU 10/9 0 0 0 0 0.0 0 0 0 0	vs. HOU 10/9 INACTIVE
at PHI - 10/23	0 0 0 0 0.0 0 0 0 0	at PHI - 10/23 0 0 0 0 0.0 0 0 0 0	at PHI - 10/23 INACTIVE
at CHI - 10/31	0 0 0 0 0.0 0 0 0 0	at CHI - 10/31 0 0 0 0 0.0 0 0 0 0	at CHI - 10/31 INACTIVE
vs. DET - 11/6	1 0 1 0.0 0.0 0 0 0 0 0	vs. DET - 11/6 1 1 2 0.0 0.0 0 0 0 0	vs. DET - 11/6 INACTIVE
at WAS - 11/13	2 1 3 0.0 0.0 0 0 0 0	at WAS - 11/13 0 0 0 0 0.0 0 0 0 0	at WAS - 11/13 INACTIVE
vs. ARI - 11/20	0 0 0 0 0.0 0 0 0 0	vs. ARI - 11/20 0 0 0 0 0.0 0 0 0	vs. ARI - 11/20 INACTIVE
at DET - 11/24	2 0 2 0.0 0.0 0 0 0 0	at DET - 11/24 0 0 0 0.0 0 0 0 0	at DET - 11/24 INACTIVE
vs. DAL - 12/1		vs. DAL - 12/1	vs. DAL - 12/1
at JAX - 12/11		at JAX - 12/11	at JAX - 12/11
vs. IND - 12/18		USING ILI	13.1160 12,10
at GB - 12/24 vs. CHI - 1/1/17		at GB - 12/24	at GB - 12/24
2016 TOTALS	5 1 6 0 0.0 0 0 0 0 0	2016 TOTALS 2 1 3 0 0.0 0 0 0 0	2016 TOTALS 0 0 0 0 0.0 0 0 0 0 0
CAREER	53 20 73 4 1.0 7 1 0 0 4	CAREER 27 55 82 4 0.5 3 1 1 2 11	CAREER 65 56 121 26 9.5 70 0 0 0 6
OTTLETT	00 20 70 4 1.0 7 1 0 0 4	O/MEEN 27 00 02 4 0.0 0 1 1 2 11	07 121 20 0.0 70 0 0 0
	91 · STEPHEN WEATHERLY · DE	92 · TOM JOHNSON · DT	93 · SHAMAR STEPHEN · DT
OPPONENT	U A T TFL SK QH FF FR INT PD	OPPONENT U A T TFL SK QH FF FR INT PD	OPPONENT U A T TFL SK QH FF FR INT PD
at TN - 9/11	PRACTICE SQUAD	at TN - 9/11 0 0 0 0.0 3 0 0 0 0	at TN - 9/11*
vs. GB - 9/18	PRACTICE SQUAD PRACTICE SQUAD	vs. GB - 9/18 2 3 5 2 1.0 7 0 0 0 0	vs. GB - 9/18* 3 2 5 0 0.0 0 0 1 0 0
at CAR - 9/25	PRACTICE SQUAD	at CAR - 9/25 vs. NYG - 10/3 2 0 2 1 0.0 1 0 0 0 0	at CAR - 9/25*
vs. NYG - 10/3	PRACTICE SQUAD		10
vs. HOU 10/9	PRACTICE SQUAD	vs. HOU 10/9 at PHI - 10/23	
at PHI - 10/23 at CHI - 10/31	PRACTICE SQUAD	at CHI - 10/31 0 0 0 0 0.0 0 0 0 0	at PHI - 10/23* 2 0 2 0 0.0 3 0 0 0 0 at CHI - 10/31* 1 1 2 0 0.0 0 0 0 0
vs. DET - 11/6	PRACTICE SQUAD	vs. DET - 11/6 0 0 0 0.0 0 0 0 0 0	vs. DET - 11/6* 3 1 4 0 0.0 0 0 0 0 0
at WAS - 11/13	PRACTICE SQUAD	at WAS - 11/13 2 3 5 0 0.0 4 0 0 0 0	at WAS - 11/13* 2 4 6 1 0.0 0 0 0 0 0
vs. ARI - 11/20	PRACTICE SQUAD	vs. ARI-11/20 1 0 1 1 0.0 2 0 0 0 0	vs. ARI - 11/20* 1 1 2 0 0.0 1 0 0 0
at DET - 11/24	INACTIVE	at DET - 11/24	at DET - 11/24* 1 2 3 0 0.0 0 0 0 0
vs. DAL - 12/1		vs. DAL - 12/1	vs. DAL - 12/1
at JAX - 12/11		at JAX - 12/11	at JAX - 12/11
vs. IND - 12/18		vs. IND - 12/18	vs. IND - 12/18
at GB - 12/24		at GB - 12/24	at GB - 12/24
vs. CHI - 1/1/17		vs. CHI - 1/1/17	vs. CHI - 1/1/17
2016 TOTALS	0 0 0 0 0.0 0 0 0 0	2016 TOTALS 12 7 19 5 2.0 39 0 0 1 1	2016 TOTALS 17 17 34 1 0.0 9 0 1 0 0
CAREER	0 0 0 0 0.0 0 0 0 0	CAREER 97 74 171 15 19.0 89 2 0 1 2	CAREER 46 43 89 1 0.0 16 0 2 0 0

GAME-BY-GAME DEFENSIVE STATISTICS



94 · JUSTIN TRATTOU · DE											
OPPONENT	U	Α	T	TFL	SK	QH	FF	FR	INT	PD	
at TN - 9/11	0	0	0	0	0.0	0	0	0	0	0	
vs. GB - 9/18	0	0	0	0	0.0	1	0	0	0	0	
at CAR - 9/25	0	0	0	0	0.0	0	0	0	0	0	
vs. NYG - 10/3	0	0	0	0	0.0	0	0	0	0	0	
vs. HOU 10/9	0	0	0	0	0.0	0	0	0	0	0	
at PHI - 10/23	0	0	0	0	0.0	0	0	0	0	0	
at CHI - 10/31	0	0	0	0	0.0	0	0	0	0	0	
vs. DET - 11/6	0	0	0	0	0.0	0	0	0	0	0	
at WAS - 11/13	0	0	0	0	0.0	0	0	0	0	0	
vs. ARI - 11/20	0	0	0	0	0.0	0	0	0	0	0	
at DET - 11/24	0	0	0	0	0.0	0	0	0	0	0	
vs. DAL - 12/1	-	-	-	-	-	-	-	-	-	-	
at JAX - 12/11	-	-	-	-	-	-	-	-	-		
vs. IND - 12/18	-	-	-	-	-	-	-	-	-	-	
at GB - 12/24	-	-	-	-	-	-	-	-	-		
vs. CHI - 1/1/17	-	-	-	-	-	-	-	-	-	-	
2016 TOTALS	0	0	0	0	0.0	1	0	0	0	0	
CAREER	1	3	4	0	0.0	4	0	0	2	2	

2016 TOTALS	0	0	0	0	0.0	1	0	0	0	0	
CAREER	1	3	4	0	0.0	4	0	0	2	2	
		98 ·	LINVA	L JOSE	PH · D	Т					
OPPONENT	U	Α	T	TFL	SK	QH	FF	FR	INT	PD	
it TN - 9/11*	2	6	8	1	1.0	2	1	0	0	0	
rs. GB - 9/18*	5	3	8	3	1.0	5	0	0	0	0	
it CAR - 9/25*	2	5	7	1	1.0	3	0	0	0	0	
s. NYG - 10/3*	2	1	3	0	0.0	1	0	0	0	0	
rs. HOU 10/9*	4	2	6	0	0.0	4	0	0	0	0	
it PHI - 10/23*	1	5	6	0	0.0	0	0	0	0	0	
it CHI - 10/31*	5	1	6	1	0.0	2	0	0	0	0	
s. DET - 11/6*	2	3	5	0	0.0	1	0	0	0	0	
it WAS - 11/13*	3	3	6	0	0.0	5	1	0	0	0	
rs. ARI - 11/20*	4	3	7	0	0.0	0	0	0	0	0	
it DET - 11/24*	1	1	2	0	0.0	2	0	0	0	0	
rs. DAL - 12/1	-	-	-	-	-	-	-	-	-	-	
it JAX - 12/11	-	-	-	-	-	-	-	-	-	-	
rs. IND - 12/18	-	-	-	-	-	-	-	-	-	-	
it GB - 12/24	-	-	-	-	-	-	-	-	-	-	
rs. CHI - 1/1/17	-	-	-	-	-	-	-	-	-	-	
2016 TOTALS	31	33	64	6	3.0	25	2	0	0	0	
CAREER	250	165	415	14	15.0	51	5	3	0	6	

96 · BRIAN ROBISON · DE												
OPPONENT	U	Α	Т	TFL	SK	QH	FF	FR	INT	PD		
at TN - 9/11*	1	1	2	1	0.0	0	0	0	0	1		
vs. GB - 9/18*	1	1	2	1	1.0	1	1	0	0	0		
at CAR - 9/25*	2	1	3	1	1.0	2	0	0	0	0		
vs. NYG - 10/3*	0	0	0	0	0.0	0	0	0	0	0		
vs. HOU 10/9*	2	1	3	3	2.0	8	1	0	0	0		
at PHI - 10/23*	3	0	3	1	0.0	2	0	0	0	0		
at CHI - 10/31*	3	1	4	0	0.0	1	0	0	0	0		
vs. DET - 11/6*	1	1	2	0	0.0	0	0	0	0	0		
at WAS - 11/13*	0	0	0	0	0.0	0	0	0	0	0		
vs. ARI - 11/20*	1	1	2	1	1.0	5	0	0	0	0		
at DET - 11/24*	2	0	2	0	0.0	2	0	0	0	0		
vs. DAL - 12/1	-	-	-	-	-	-	-	-	-	-		
at JAX - 12/11	-	-	-	-	-	-	-	-	-	-		
vs. IND - 12/18	-	-	-	-	-	-	-	-	-	-		
at GB - 12/24	-	-	-	-	-	-	-	-	-	-		
vs. CHI - 1/1/17	-	-	-	-	-	-	-	-	-	-		
2016 TOTALS	16	7	23	8	5.0	21	2	0	0	1		
CAREER	200	109	309	71	53.5	264	12	8	0	22		

99 · DANIELLE HUNTER· DE												
OPPONENT	U	Α	Т	TFL	SK	QH	FF	FR	INT	PD		
at TN - 9/11	3	1	4	1	1.0	5	0	1	0	0		
vs. GB - 9/18	3	1	4	1	1.0	2	1	0	0	0		
at CAR - 9/25	1	4	5	1	1.0	4	0	0	0	0		
vs. NYG - 10/3	2	0	2	0	0.0	0	0	0	0	0		
vs. HOU 10/9	_ 1	2	3	1	1.0	7	0	0	0	1		
at PHI - 10/23	3	2	5	0	0.0	0	0	0	0	0		
at CHI - 10/31	_ 1	1	2	1	0.0	0	0	0	0	0		
vs. DET - 11/6	0	1	1	0	0.0	4	0	0	0	0		
at WAS - 11/13	1	4	5	1	1.0	4	0	0	0	0		
vs. ARI - 11/20	2	0	2	2	2.0	3	0	0	0	0		
at DET - 11/24	0	2	2	0	0.5	5	0	0	0	0		
vs. DAL - 12/1	-	-	-	-	-	-	-	-	-	-		
at JAX - 12/11		-	-	-	-	-	-	-	-	-		
vs. IND - 12/18	-	-	-	-	-	-	-	-	-	-		
at GB - 12/24		-	-	-	-	-	-	-	-	-		
vs. CHI - 1/1/17	-	-	-	-	-	-	-	-	-	-		
2016 TOTALS	17	18	35	8	7.5	34	1	1	0	1		
CAREER	41	28	69	18	13.5	59	2	1	0	2		

	9/	· FA	EKSU	N GR	FFEN					
OPPONENT	U	Α	Т	TFL	SK	QH	FF	FR	INT	PD
at TN - 9/11*	3	0	3	0.0	0.0	5	0	0	0	0
vs. GB - 9/18*	2	1	3	2.0	1.0	5	1	0	0	0
at CAR - 9/25*	3	1	4	3.0	3.0	9	0	0	0	0
vs. NYG - 10/3*	1	0	1	0.0	0.0	0	0	0	0	0
vs. HOU 10/9*	0	4	4	0.0	0.0	11	0	0	0	0
at PHI - 10/23*	2	1	3	0	0.0	2	0	0	0	0
at CHI - 10/31*	5	0	5	1	1.0	3	0	0	0	0
vs. DET - 11/6*	5	2	7	2	1.0	4	0	0	0	0
at WAS - 11/13*	2	4	6	0	0.0	5	0	1	0	0
vs. ARI - 11/20*	1	1	2	0	0.0	3	0	0	0	0
at DET - 11/24*	1	1	2	0	0.0	3	0	0	0	0
vs. DAL - 12/1		-	-	-	-	-	-	-	-	-
at JAX - 12/11	-	-	-	-	-	-	-	-	-	-
vs. IND - 12/18		-	-	-	-	-	-	-	-	-
at GB - 12/24	-	-	-	-	-	-	-	-	-	-
vs. CHI - 1/1/17		-	-	-	-	-	-	-	-	-
2016 TOTALS	25	15	40	8	6.0	50	1	1	0	0
CAREER	155	97	252	69.0	46.0	263	4	4	1	12



Minnesota Vikings CB Xavier Rhodes has been an playmaker in the secondary and a menace to the opposing teams' top receiver. After returning from an knee injury in Week 3, he's accounted for 33 combined tackles, 4 interceptions, 11 passes defensed, 1 forced fumble and 1 tackle for a loss so far this season.

Rhodes has already set his career high in interceptions while also making Vikings history with a 100-yard interception return, longest in team history. It was also the NFL's first interception return touchdown of 100-plus yards since 2013. Thus, leading to his first Defensive Player of the Week honors in Week 11.

* Denotes started game

GAME-BY-GAME SPECIAL TEAMS STATISTICS



	2 · KAI FORBATH · K	12 · CHARLES JOHNSON · WR	18 · JEFF LOCKE · P
OPPONENT	U A T FF FR BK	OPPONENT UATFF FR B	
at TN - 9/11	0 0 0 0 0	at TN - 9/11* 0 0 0 0 0	
vs. GB - 9/18	0 0 0 0 0	vs. GB - 9/18* 0 0 0 0 0 0	
at CAR - 9/25	0 0 0 0 0	at CAR - 9/25 0 0 0 0 0	
vs. NYG - 10/3	0 0 0 0 0	vs. NYG - 10/3 0 0 0 0 0	
vs. HOU 10/9	0 0 0 0 0	vs. HOU 10/9 0 0 0 0 0	
at PHI - 10/23	0 0 0 0 0	at PHI - 10/23 0 0 0 0 0	
at CHI - 10/31	0 0 0 0 0	at CHI - 10/31* 0 0 0 0 0	
vs. DET - 11/6	0 0 0 0 0		vs. DET - 11/6 0 0 0 0 0 0
at WAS - 11/13	0 0 0 0 0	at WAS - 11/13* 0 0 0 0 0	
vs. ARI - 11/20	1 0 1 0 0 0	vs. ARI - 11/20 0 0 0 0 0 0	
at DET - 11/24	0 0 0 0 0	·	at DET - 11/24 0 0 0 0 0 0
vs. DAL - 12/1			vs. DAL - 12/1
at JAX - 12/11		at JAX - 12/11	
vs. IND - 12/18		101111111111111111111111111111111111111	vs. IND - 12/18
at GB - 12/24		at GB - 12/24	
vs. CHI - 1/1/17	- : : : : : : : : : : : : : : : : : : :		vs. CHI - 1/1/17
2016 TOTALS	1 0 1 0 0 0	2016 TOTALS 1 1 2 0 0 0	2016 TOTALS 1 0 1 0 0 0
19	· ADAM THIELEN · WR	20 · MACKENSIE ALEXANDER · CB	21 · JERICK McKINNON · RB
OPPONENT	U A T FF FR BK	OPPONENT U A T FF FR B	· · · · · · · · · · · · · · · ·
at TN - 9/11	2 0 2 0 0 0	at TN - 9/11 0 1 1 0 0 0	
vs. GB - 9/18*	$\frac{2}{0}$ 0 0 0 0 0	vs. GB - 9/18 0 0 0 0 0	
at CAR - 9/25	1 0 1 0 0 0	at CAR - 9/25 0 0 0 0 0	
vs. NYG - 10/3	0 0 0 0 0 0	vs. NYG - 10/3 0 0 0 0 0	
vs. HOU 10/9*	0 0 0 0 0 0	vs. HOU 10/9 0 0 0 0 0	
at PHI - 10/23*	0 0 0 0 0 0	at PHI - 10/23 0 0 0 0 0	
at CHI - 10/31	0 0 0 0 0 0	· · · · · · · · · · · · · · · · · · ·	at CHI - 10/31 INACTIVE
vs. DET - 11/6*	0 0 0 0 0 0	vs. DET - 11/6 0 0 0 0 0	
at WAS - 11/13	0 0 0 0 0 0	at WAS - 11/13 0 0 0 0 0	
vs. ARI - 11/20*	0 0 0 0 0 0		vs. ARI - 11/20*
at DET - 11/24*	0 0 0 0 0	at DET - 11/24 0 0 0 0 0	
vs. DAL - 12/1		vs. DAL - 12/1	
at IAX - 12/11			at AX - 12/11
vs. IND - 12/18		vs. IND - 12/18	
at GB - 12/24			at GB - 12/24
vs. CHI - 1/1/17		vs. CHI - 1/1/17	
2016 TOTALS	3 0 3 0 0 0	2016 TOTALS 0 1 1 0 0 (
	· TRAE WAYNES · CB	27 · JAYRON KEARSE · S	34 · ANDREW SENDEJO · S
OPPONENT	U A T FF FR BK	OPPONENT U A T FF FR B	
at TN - 9/11*	0 0 0 0 0	at TN - 9/11 1 0 1 0 0 0	
vs. GB - 9/18*	0 0 0 0 0	vs. GB - 9/18 0 0 0 0 0	
at CAR - 9/25	0 0 0 0 0	at CAR - 9/25 0 0 0 0 0	
vs. NYG - 10/3	0 0 0 0 0	vs. NYG - 10/3 0 0 0 0 0	
vs. HOU 10/9	1 0 1 0 0 0	vs. HOU 10/9 0 1 1 0 0 0	
at PHI - 10/23	0 0 0 0 0		at PHI - 10/23* 0 0 0 0 0 0
at CHI - 10/31	1 0 1 0 0 0	at CHI - 10/31* 0 0 0 0 0	
vs. DET - 11/6	1 0 1 0 0 0	vs. DET - 11/6 1 0 1 0 0 (
at WAS - 11/13*	1 0 1 0 0 0	at WAS - 11/13 0 0 0 0 0	
vs. ARI - 11/20*	0 0 0 0 0	vs. ARI - 11/20 0 0 0 0 0	
at DET - 11/24*	0 0 0 0 0	at DET - 11/24 0 0 0 0 0 0	
vs. DAL - 12/1		vs. DAL - 12/1	
at JAX - 12/11		at JAX - 12/11	
vs. IND - 12/18		·	vs. IND - 12/18
at GB - 12/24		at GB - 12/24	
vs. CHI - 1/1/17		· · · · · · · · · · · · · · · · · · ·	vs. CHI - 1/1/17
2016 TOTALS	4 0 4 0 0 0	2016 TOTALS 2 1 3 0 0 0	2016 TOTALS 2 2 4 0 0
35 ·	MARCUS SHERELS · CB	40 · KENTRELL BROTHERS · LB	41 · ANTHONY HARRIS · S
OPPONENT	U A T FF FR BK		COPPONENT UAT FF FR B
at TN - 9/11	1 0 1 0 0 0	at TN - 9/11* INACTIVE	at TN - 9/11 0 1 1 0 0
vs. GB - 9/18	0 0 0 0 0	vs. GB - 9/18 INACTIVE	vs. GB - 9/18 1 0 1 0 0 0
at CAR - 9/25	0 0 0 0 0 0	at CAR - 9/25 INACTIVE	at CAR - 9/25 2 0 2 0 0
vs. NYG - 10/3	1 0 1 0 1 0	vs. NYG - 10/3 INACTIVE	vs. NYG - 10/3
vs. HOU 10/9	0 1 1 0 0 0	vs. HOU 10/9 INACTIVE	vs. HOU 10/9 1 0 1 0 0
at PHI - 10/23	0 0 0 0 0	at PHI - 10/23 INACTIVE	at PHI - 10/23 0 0 0 0 0
at CHI - 10/31	INACTIVE	at CHI - 10/31 1 0 1 0 0 0	
vs. DET - 11/6	0 0 0 0 0 0	vs. DET - 11/6 0 0 0 0 0	
at WAS - 11/13	0 0 0 0 0 0	at WAS - 11/13 2 0 2 0 0 0	
vs. ARI - 11/20	0 0 0 0 0	vs. ARI - 11/20 2 0 2 0 0	

vs. ARI - 11/20

at DET - 11/24

vs. DAL - 12/1

at JAX - 12/11

vs. IND - 12/18

at GB - 12/24 vs. CHI - 1/1/17

2016 TOTALS

0 0 0 0 0

0

0

0

0

0

0 0 0 0

0 0 0

0

0

0

vs. ARI - 11/20

at DET - 11/24

vs. DAL - 12/1

at JAX - 12/11

vs. IND - 12/18

at GB - 12/24 vs. CHI - 1/1/17 2016 TOTALS

vs. ARI - 11/20

at DET - 11/24

vs. DAL - 12/1

at JAX - 12/11

vs. IND - 12/18 at GB - 12/24 vs. CHI - 1/1/17 2016 TOTALS 0 0 0 0

0 0

GAME-BY-GAME SPECIAL TEAMS STATISTICS

0

0

0

vs. DAL - 12/1

at JAX - 12/11

vs. IND - 12/18

at GB - 12/24

vs. CHI - 1/1/17 2016 TOTALS



																			—»	,
	48 · ZAC	H LIN	E · FB	1			51 · EC	MOND	ROBII	NSON	·LB				57 ·AUD	E COL	.E· LB			
OPPONENT	U	Α	Т	FF	FR	BK	OPPONENT	U	Α	Т	FF	FR	BK	OPPONENT	U	Α	Т	FF	FR	BK
at TN - 9/11*	0	0	0	0	0	0	at TN - 9/11			INAC	TIVE			at TN - 9/11	0	0	0	0	0	0
vs. GB - 9/18	1	0	1	0	0	0	vs. GB - 9/18			INAC	TIVE			vs. GB - 9/18	0	1	1	0	0	0
at CAR - 9/25	0	0	0	0	0	0	at CAR - 9/25	0	1	1	0	0	0	at CAR - 9/25	0	0	0	0	0	0
vs. NYG - 10/3*	0	0	0	0	0	0	vs. NYG - 10/3	0	0	0	0	0	0	vs. NYG - 10/3	1	0	1	0	0	0
vs. HOU 10/9	0	0	0	0	0	0	vs. HOU 10/9	0	0	0	0	0	0	vs. HOU 10/9	1	0	1	0	0	0
at PHI - 10/23	0	0	0	0	0	0	at PHI - 10/23	0	0	0	0	0	0	at PHI - 10/23	1	0	1	0	0	0
at CHI - 10/31*	0	0	0	0	0	0	at CHI - 10/31	0	1	1	0	0	0	at CHI - 10/31	0	0	0	0	0	0
vs. DET - 11/6	0	0	0	0	0	0	vs. DET - 11/6	1	0	1	0	0	0	vs. DET - 11/6	0	0	0	0	0	0
at WAS - 11/13	0	0	0	0	0	0	at WAS - 11/13	0	0	0	0	0	0	at WAS - 11/13	0	2	2	0	0	0
vs. ARI - 11/20*	0	0	0	0	0	0	vs. ARI - 11/20			INAC	TIVE			vs. ARI - 11/20	0	0	0	0	0	0
at DET - 11/24	0	0	0	0	0	0	at DET - 11/24	0	0	0	0	0	0	at DET - 11/24	0	0	0	0	0	0
vs. DAL - 12/1	_	-	-	_	-	-	vs. DAL - 12/1		-	-	-	-	-	vs. DAL - 12/1	-	-	-	-	-	-
at JAX - 12/11	-	-	-	-	-	-	at JAX - 12/11	-	-	-	-	-	-	at JAX - 12/11	-	-	-	-	-	-
vs. IND - 12/18		-	-	-	-		vs. IND - 12/18		-	-	-	-		vs. IND - 12/18		-	-	-	-	-
at GB - 12/24	-	-	-	-	-		at GB - 12/24	-	-	-	-	-		at GB - 12/24	-	-	-	-		-
vs. CHI - 1/1/17		-	-	-	-		vs. CHI - 1/1/17		-	-	-	-		vs. CHI - 1/1/17		-	-	-	-	-
2016 TOTALS	1	0	1	0	0	0	2016 TOTALS	1	2	3	0	0	0	2016 TOTALS	3	3	6	0	0	0
59 -	EMMAN	UFI L	ΔΜΙΙΡ	·IR			6	1 · JOE I	REDGE	. P · C				84 · COR	DARRELI	FPΔ	TTFR	ON ·	NΡ	
OPPONENT	U	A	T	FF	FR	вк	OPPONENT	. , 0 L.	A	т.	FF	FR	BK	OPPONENT	U	A	T	FF	FR	вк
at TN - 9/11	0	1	1	0	0	0	at TN - 9/11*	0	0	0	0	0	0	at TN - 9/11	0	0	0	0	0	0
vs. GB - 9/18	0	1	1	0	0	0	vs. GB - 9/18*	0	0	0	0	0	0	vs. GB - 9/18	0	0	0	0	0	0
at CAR - 9/25	0	0	0	0	0	0	at CAR - 9/25*	0	0	0	0	0	0	at CAR - 9/25*	1	0	1	0	0	0
vs. NYG - 10/3	0	0	0	0	0	0	vs. NYG - 10/3*	0	0	0	0	0	0	vs. NYG - 10/3	0	0	0	0	0	0
vs. HOU 10/9	1	3	4	0	0	0	vs. HOU 10/9*	0	0	0	0	0	0	vs. HOU 10/9*	1	0	1	0	0	0
at PHI - 10/23	0	0	0	0	0	0	at PHI - 10/23*	0	0	0	0	0	0	at PHI - 10/23*	- 0	0	0	0	0	0
at CHI - 10/31	0	0	0	0	0	0	at CHI - 10/31*	0	0	0	0	0	0	at CHI - 10/31	1	0	1	0	0	0
vs. DET - 11/6	1	0	1	0	0	0	vs. DET - 11/6*	1	0	1	0	0	0	vs. DET - 11/6*	- 0	0	0	0	0	0
at WAS - 11/13	0	0	0	0	0	0	at WAS - 11/13*	0	0	0	0	0	0	at WAS - 11/13	0	0	0	0	0	0
vs. ARI - 11/20	0	0	0	0	0	0	vs. ARI - 11/20*		0	0	0	0	0	vs. ARI - 11/20*	0	0	0	0	0	0
at DET - 11/24	0	0	0	0	0	0	at DET - 11/24*	0	0	0	0	0	0	at DET - 11/24*	0	1	1	0	0	0
vs. DAL - 12/1		U	-	-	-		vs. DAL - 12/1			-	-	-	-	vs. DAL - 12/1		<u>'</u>	<u>'</u>	-	-	-
at IAX - 12/11		-	-		-		at IAX - 12/11		-	-	-	-	<u> </u>	at JAX - 12/11		-	-	-		
vs. IND - 12/18					<u> </u>		vs. IND - 12/18	<u> </u>			-		-	vs. IND - 12/18						
at GB - 12/24		-					at GB - 12/24							at GB - 12/24						
•			-	-	-		•		-	-	-	-		•		-	-	-	-	-
vs. CHI - 1/1/17 2016 TOTALS	2	5	7	- 0	- 0	0	vs. CHI - 1/1/17 2016 TOTALS	1	- 0	1	- 0	- 0	0	vs. CHI - 1/1/17 2016 TOTALS	3	1	4	- 0	- 0	- 0
OPPONENT	5 · RHET1 ∪	A	SUN· ⊤	FF	FR	вк	OPPONENT	JUSTIN ∪	IRAI A	T T	PE FF	FR	BK	OPPONENT	· DANIELI	.E HUI	NIER T	FF	FR	BK
at TN - 9/11	0	0	0	0	0	0	at TN - 9/11	0	0	0	0	0	0	at TN - 9/11	0	1	1	0	0	0
vs. GB - 9/18	0	0	0	0	0	0	vs. GB - 9/18	0	0	0	0	0	0	vs. GB - 9/18	0	0	0	0	0	0
at CAR - 9/25*	0	0	0	0	0	0	at CAR - 9/25	0	0	0	0	0	0	at CAR - 9/25	0	0	0	0	0	0
vs. NYG - 10/3*	0	0	0	0	0	0	vs. NYG - 10/3	1	0	1	0	0	0	vs. NYG - 10/3	0	0	0	0	0	0
vs. HOU 10/9	0	0	0	0	0	0	vs. HOU 10/9	0	1	1	0	0	0	vs. NYG - 10/3 vs. HOU 10/9	0	0	0	0	0	0
at PHI - 10/23		0	0	0	0	0	at PHI - 10/23	0	0	0	0	0	0	vs. HOO 10/9 at PHI - 10/23	0	0	0	0	0	0
at PHI - 10/23 at CHI - 10/31	0	0	0	0	0	0	at PHI - 10/23 at CHI - 10/31	0	0	0	0	0	0	at PHI - 10/23 at CHI - 10/31	0	0	0	0	0	0
					0			0		0			0				0		0	0
vs. DET - 11/6 at WAS - 11/13*	1	0	1	0		0	vs. DET - 11/6 at WAS - 11/13		0		0	0		vs. DET - 11/6	0	0		0		
	0	0	0	0	0	0		0	0	0	0	0	0	at WAS - 11/13	1	0	1	0	0	0
vs. ARI - 11/20	0	0	0	0	0	0	vs. ARI - 11/20 at DET - 11/24	0	0	0	0	0	0	vs. ARI - 11/20 at DET - 11/24	0	0	0	0	0	0
at DET - 11/24 vs. DAI - 12/1		U	U -	U	U	0	at DET - 11/24 vs. ΠΔΙ - 12/1	1		1 -		U	<u>U</u>	at DE1 - 11/24 vs ΠΔΙ - 12/1		U -	U	U -		U
VS. UAL - 1//	_	-	-	-	-	-	VS. LIAL - 1771	-		-	-	-	-	VS. DAL - 1//	_	-	-	_	_	_

vs. DAL - 12/1

at JAX - 12/11

at GB - 12/24

vs. IND - 12/18

vs. CHI - 1/1/17 2016 TOTALS

0

0

* Denotes started game

0

vs. DAL - 12/1

at JAX - 12/11

vs. IND - 12/18

vs. CHI - 1/1/17 2016 TOTALS

at GB - 12/24

THE LAST TIME...(playoff games in italics)

### 155 jour de 1950 jour des Pares Ordens, 124/10 ### 155 jour de 1950 jour de 195	BY THE VIKINGS	CATEGORY	BY AN OPPONENT
State Section Processors Section 2, 177, 178, 178, 178, 178, 178, 178, 178	403 yards, at Oakland, 11/15/15 475 yards, at New Orleans, 1/24/10	400 Yards Total Offense	403 yards, at Chicago, 10/31/16 518 yards, at N.Y. Giants, 1/14/01
Best Farmer J. Deumsku at New Colleges (1) Control (1997) 16 Contr	558 yards, vs. Atlanta, 9/28/14 Has never happened	500 Yards Total Offense	512 yards, at Miami, 12/21/14 518 yards, at N.Y. Giants, 1/14/01
self George, 24 jearth, at \$1, knoth, 1/1600 By A Player deff George, 24 jearth, at \$2, knoth, 1/1600 Syn Tanophila, Malmin, 120/11 bert Form on Politics, 17/70 detailed principles, 17/70 detailed prin	Sam Bradford, 307 yards, at Washington, 11/13/16 Brett Favre, 310 yards, at New Orleans, 1/24/10		Carson Palmer, 310 yards, at Arizona, 12/10/15 Donovan McNabb, 300 yards, vs. Philadelphia, 1/4/08
The Internation Scales, 1777/10	Brett Favre, 446 yards, vs. Arizona, 11/7/10 Jeff George, 424 yards, at St. Louis, 1/16/00		Nick Foles, 428 yards, vs. Philadelphia, 12/15/13 Has never happened
## All Parkers 22 yards, at Rev Orleans 124/10 ## All Parkers 2004 and Rev Descriptor	Teddy Bridgewater, vs. Chicago, 12/20/15 Brett Favre, vs Dallas, 1/17/10		Ryan Tannehill, at Miami, 12/21/14 Kerry Collins (5), at N.Y. Giants, 1/14/01
Has never happened Has Notes Poppened Has Notes Pop	Adrian Peterson, 104 yards, vs N.Y. Giants, 12/27/15 Adrian Peterson, 122 yards, at New Orleans, 1/24/10		David Johnson, 103 yards, vs. Arizona, 11/20/16 Terry Kirby, 120 yards, at San Francisco, 1/3/98
### Action Person, or New Orleans, 1724/10 ### Action Days 149, 407, 407, 407, 407, 407, 407, 407, 407	Adrian Peterson, 203 yards, at Oakland, 11/15/15 Has never happened		Walter Payton, 275 yards, at Chicago, 11/20/77 Has never happened
Semand Seinan, 102 yands, of Medical Chiesna, 1724/10 200 Yards Receiving in A Game By A Player Albhon Jeffrey, 249 yands, vs. (Facina), 1714/10 Albhon Jeffrey, 249 yands, vs. (Facina), 1714/10 Albhon Jeffrey, 249 yands, vs. (Facina), 1717/10 Albhon Selbrine, 1715, 172, vs. Cleveland, 1127/105 Albhon Jeffrey, 249 yands, vs. (Facina), 1717/10 Albhon Selbrine, 1717/11 Albhon	Matt Asiata, vs. Washington, 11/2/14 Adrian Peterson, at New Orleans, 1/24/10		Steven Jackson, vs. St. Louis, 12/31/06 Has never happened
Such Disposed Care (22) yards, of SE, 1,9988 By A Player	Stefon Diggs, 164 yards, at Washington, 11/13/16 Bernard Berrian, 102 yards, at New Orleans, 1/24/10		James Jones, 102 yards, at Green Bay, 1/3/16 Ike Hilliard, 155 yards, at N.Y. Giants, 1/14/01
Side Mar Alsian, vs. Marshawn Lynch, at Seattle 11/17/13 (2 rushing) ATD In A Game By A Player Marshawn Lynch, at Seattle 11/17/13 (2 rushing) Attendar Asian, vs. Marshawn Lynch, at Seattle 11/17/13 (2 rushing) Attendar Asian, vs. Marshawn Lynch, at Seattle 11/17/13 (2 rushing) Attendar Asian, vs. Marshawn Lynch, at Seattle 11/17/13 (2 rushing) Attendar Asian, vs. Marshawn Lynch, at Seattle 11/17/13 (2 rushing) Attendar Asian, vs. Marshawn Lynch, at Seattle 11/17/13 (2 rushing) Attendar Asian, vs. Marshawn Lynch, at Seattle 11/17/13 (2 rushing) Attendar Asian, vs. Marshawn Lynch, at Seattle 11/17/13 (2 rushing) Attendar Asian, vs. Marshawn Lynch, at Seattle 11/17/13 (2 rushing) Attendar Asian, vs. Marshawn Lynch, at Seattle 11/17/13 (2 rushing) Attendar Asian, vs. Marshawn Lynch, at Seattle 11/17/13 (2 rushing) Attendar Asian, vs. Marshawn Lynch, at Seattle 11/17/13 (2 rushing) Attendar Asian, vs. Marshawn Lynch, at Seattle 11/17/13 (2 rushing) Attendar Asian, vs. Marshawn Lynch, at Seattle 11/17/13 (2 rushing) Attendar Asian, vs. Marshawn Lynch, at Seattle 11/17/13 (2 rushing) Attendar Asian, vs. Marshawn Lynch, at Seattle 11/17/13 (2 rushing) Attendar Asian, vs. Marshawn Lynch, at Seattle 11/17/13 (2 rushing) Attendar Asian, vs. Marshawn Lynch, at Seattle 11/17/13 (2 rushing) Attendar Asian, vs. Marshawn Lynch, at Seattle, at Seattle, and a S	Sidney Rice, 201 yards, vs. Baltimore, 10/18/09 Anthony Carter, 227 yards, at S.F., 1/9/88		Alshon Jeffery, 249 yards, vs. Chicago, 12/1/13 Has never happened
Mario Beteson, at New Orleans, 1724/10 (3 rushing) After Din A Game By A Player Steven Jackson, vs. St. Louis 1231/06 (3 rushing). Teceving to the never Inappeared Control (1920) and the Control (1920) and	Marcus Robinson (15, 15, 2), vs. Cleveland, 11/27/05 Sidney Rice, (47, 16, 45), vs. Dallas, 1/17/10	3 TD Catches In A Game By A Player	Jordan Cameron (19,11,7), vs. Cleveland, 9/22/13 Has never happened
Assert happened Assert	Matt Asiata, vs. Washington, 11/2/14 (3 rushing) Adrian Peterson, at New Orleans, 1/24/10 (3 rushing)	3 TD In A Game By A Player	Marshawn Lynch, at Seattle 11/17/13 (2 rushing, 1 receiving) Mario Bates, vs. Arizona, 1/10/99 (3 rushing)
Has never happened Has never happened Has never happened Purt Returned For A TD Milcah Hyde, 93 yards, vs. Green Bay, 10/27/1: Annthony Carler, 84 yards, vs. Houston, 10/9/16 Marcus Sherels, 79 yards, vs. Arizona, 11/20/16 Kickoff Returned For A TD Josh Huff, 98 yards, vs. Arizona, 11/20/16 Kickoff Returned For A TD Josh Huff, 98 yards, vs. Arizona, 11/20/16 Kavier Rhodes, 100 yards, vs. Arizona, 11/20/16 Marcus Sherels, 79 yards, vs. Arizona, 11/20/14 Marcus Sherels, 79 yards, vs. Arizona, 11/20/16 Marcus Sherels, 79 yards, vs. Arizona, 11/20/19 Marcu	Ahmad Rashad, vs. San Francisco, 9/2/79 (4 receiving) Has never happened	4 TD In A Game By A Player	Steven Jackson, vs. St. Louis 12/31/06 (3 rushing, 1 receiving) Has never happened
Anthony Carter, 84 yards, at New Orleans, 17388 Golden Bichards, 63 yards, at Dallas, 12307. Cordarrelle Patterson, 104 yards, vs. Arizona, 11720/16 Kickoff Returned For A TD Josh Huff, 98 yards, at Philadelphia, 10/23/11 Gavier Rhodes, 100 yards, vs. Arizona, 11720/16 Kavier Rhodes, 100 yards, vs. Arizona, 11720/16 Savier Shodes, 100 yards, vs. Arizona, 11720/16 Fumble Returned For A TD Nick Hayden, Recovered in End Zone, at Dallas, 1173/11 Kerl Might, 20 yards, vs. Et. Louis, 1221/74 Adam Thielen and Jasper Brinkley, vs. Carolina, 11730/14 Adam Thielen and Jasper Brinkley, vs. Carolina, 11730/14 Scott Studwell, at L.A. Roms, 12/31/78 Adam Thielen and Jasper Brinkley, vs. Carolina, 11730/14 Scott Studwell, at L.A. Roms, 12/31/78 Adam Thielen, 30 yards and Everson Griffen 43 yards vs. Carolina, 11730/14 Spencer Tillman, at San Francisco, 1/4/98 Adam Thielen, 30 yards and Everson Griffen 43 yards vs. Carolina, 11730/14 Spencer Tillman, at San Francisco, 1/4/98 Adam Thielen, 30 yards and Everson Griffen 43 yards vs. Carolina, 11730/14 Spencer Tillman, at San Francisco, 1/4/98 Adam Thielen, 30 yards and Everson Griffen 43 yards vs. Carolina, 11730/14 Spencer Tillman, at San Francisco, 1/4/98 Adam Thielen, 30 yards and Everson Griffen 43 yards vs. Carolina, 11730/14 Spencer Tillman, at San Francisco, 1/4/99 Punt Blocked For Safety Further Boown, recovered in end zone vs. Altanna, 1/18/39 Punt Blocked For Safety Terrence Fede, at Minni, 12271/1- Safety Recorded st. Francisco, 1/4/99 Punt Blocked For Safety Terrence Fede, at Minni, 12271/1- Ren out of bounds in the end zone vs. Altanna, 1/2/30/36 Safety Recorded st. Actiona, 1/2/36/36 Safety Recorded st. Actional Safety Recorded st. Actional Safety Recorded st. Actional Safety Recorded st. Actional Safety Recorded st. Acti	Darren Sharper, at N.Y. Giants, 11/13/05 Has never happened	3 INTs In A Game By A Player	Deltha O'Neal, at Cincinnati, 9/18/05 Has never happened
Mark New Hoppened Tony Horine, 95 yards, at SL Louis, 171/50 INT Returned For A TD Vincent Rey, 25 yards, at SL Louis, 171/50 Regige Rutilland, 27 yards, at San Francisco, 1998 INT Returned For A TD Vincent Rey, 25 yards, at San Francisco, 1998 Asante Samuel, 44 yards, vs. Philadelphia, 1/400 Asante Samuel, 44 yards, vs. Chicago, 1/1/92 Adam Thielen and Jasper Brinkley, vs. Carolina, 11/30/14 Punt Blocked Terrence Fede, at Miami, 12/21/11 Scott Studwell, at L.A. Rams, 1/23/1/8 Punt Blocked For TD Garrett Wolfe, 17 yds, at Chicago, 10/190 Blocked by Adam Thielen and Jasper Brinkley, respectively) Punt Blocked For TD Garrett Wolfe, 17 yds, at Chicago, 10/190 Blocked by Adam Thielen and Jasper Brinkley, respectively) Punt Blocked For Safety Garrett Wolfe, 17 yds, at Chicago, 10/190 Blocked by Adam Thielen and Jasper Brinkley, respectively) Punt Blocked For Safety Terrence Pede, at Miami, 12/21/1- Hos never happened For Safety Terrence Pede, at Miami, 12/21/1- Hos never happened For Safety Terrence Pede, at Miami, 12/21/1- Hos never happened For Safety Ferrence Pede, at Miami, 12/21/1- Hos never happened For Safety	Marcus Sherels, 79 yards, vs. Houston, 10/9/16 Anthony Carter, 84 yards, at New Orleans, 1/3/88	Punt Returned For A TD	Micah Hyde, 93 yards, vs. Green Bay, 10/27/13 Golden Richards, 63 yards, at Dallas, 12/30/73
Asante Samuel, 44 yards, xs. Philadelphia, 1/400 Danielle Hunter, 24 yards, at Tennessee, 9/11/16 Varte Wright, 20 yards, vs. St. Louis, 12/21/74 Adam Thielen and Jaspee Brinkley, vs. Carolina, 11/30/14 Cort Studwell, at LA Rams, 12/31/78 Adam Thielen and Jaspee Brinkley, vs. Carolina, 11/30/14 Cort Studwell, at LA Rams, 12/31/78 Adam Thielen and Jaspee Brinkley, vs. Carolina, 11/30/14 Cort Studwell, at LA Rams, 12/31/78 Adam Thielen and Jaspee Brinkley, vs. Carolina, 11/30/14 Cort Studwell, at LA Rams, 12/31/78 Adam Thielen and Jaspee Brinkley, vs. Carolina, 11/30/14 Cort Studwell, at LA Rams, 12/31/78 Adam Thielen and Jaspee Brinkley, vs. Carolina, 11/30/14 Cort Studwell, at LA Rams, 12/31/78 Cort Studwell, at LA Rams, 12/31/78 Cort Studwell, at LA Rams, 11/5/89 Punt Blocked For TD Garrett Wolfe, 7.7 vds., at Chicago, 10/19/81 Glocked by Adam Thielen and Jaspee Brinkley, respectively) Punt Blocked For Safety Terrence Fede, at Miami, 12/21/1- India Study of the Cort Study o	Cordarrelle Patterson, 104 yards, vs. Arizona, 11/20/16 Has never happened	Kickoff Returned For A TD	Josh Huff, 98 yards, at Philadelphia, 10/23/16 Tony Horne, 95 yards, at St. Louis, 1/16/00
Wate Wright, 20 yards, vs. St. Louis, 12/21/74 Kevin Miniefield, 48 yards, vs. Chicago, 1/1/92. Adam Thielen and Jasper Brinkley, vs. Carolina, 11/30/14 Punt Blocked Terrence Fede, at Miami, 12/21/17. Adam Thielen, 30 yards and Everson Griffen 43 yards vs. Carolina, 11/30/14 Blocked by Adam Thielen and Jasper Brinkley, respectively) Punt Blocked For TD Garrett Wolfe, 17 yds, at Chicago, 10/19/01 (Blocked by Adam Thielen and Jasper Brinkley, respectively) Punt Blocked by Adam Thielen, 30 yards and Everson Griffen 43 yards vs. Carolina, 11/30/16 Punt Blocked For TD Garrett Wolfe, 17 yds, at Chicago, 10/19/01 (Blocked by Card) Stepter Pervy Brown, recovered in end zone vs. Pittsburgh, 11/32/75 (Blocked by Matt Blain) Punt Blocked For Safety Garrett Wolfe, 17 yds, at Chicago, 10/19/01 (Blocked by Paul Davis Vs. Atlanta, 17/9/38 (Blocked by Paul Davis Vs. Atlanta, 17/9/38) (Blocked by Paul Davis Vs. Atlanta, 17/9/38) (Blocked by Paul Davis Vs. Atlanta, 17/9/38) (Blocked by Paul Davis Vs. Carolina, 17/9/38) (Blocked by Paul Davis Vs. Carolina, 17/9/38) (Blocked For Safety) Terrence Fede, at Miami, 12/21/1-Has never happened Lam Newton sacked in end zone by Danielle Hunter s. Carolina, 17/2/16 Safety Recorded Jeff Locke, at Detroit, 10/25/11-Has never happened Andrew Sendejo, at San Francisco, 19/14/15 Field Goal Blocked Tyrunn Walker, vs. Detroit, 10/16/14-Has never happened Andrew Sendejo, at San Francisco, 9/14/15 Field Goal Blocked Tyrunn Walker, vs. Detroit, 11/16/14-Has never happened	Xavier Rhodes, 100 yards, vs. Arizona, 11/20/16 Reggie Rutland, 27 yards, at San Francisco, 1/9/88	INT Returned For A TD	Vincent Rey, 25 yards, at Cincinnati, 12/22/13 Asante Samuel, 44 yards, vs. Philadelphia, 1/4/08
Spencer Tillman, at San Francisco, 1/6/98 Adam Thielen, 30 yards stand Everson Griffen 43 yards vs. Carolina, 11/30/14 Blocked by Adam Thielen and Jasper Brinkley, respectively) Blocked Por Safety Brunt Blocked For TD Brunt Blocked For Safety Brunt Blocked For Safety Brunt Blocked For Safety Brerence Fede, at Miami, 12/21/11 Has never happened Safety Recorded		Fumble Returned For A TD	Nick Hayden, Recovered in End Zone, at Dallas, 11/3/13 Kevin Miniefield, 48 yards, vs. Chicago, 1/1/95
Blocked by Adam Thielen and Jasper Brinkley, respectively Ferry Brown, recovered in end zone, pages recovered blocked kirk in end zone pages recovered in lock decik in lend zone pages recovered in lock decik in lend zone pages recovered blocked kirk in end zone pages recovered in lock decik in lend zone pages recovered in lock and the sever happened Terrence Fede, at Milami, 1/2/21/1- Has never happened Terrence Fede, at Milami, 1/2/21/1- Has never happened Punt Blocked For Safety	Adam Thielen and Jasper Brinkley, vs. Carolina, 11/30/14 Scott Studwell, at L.A. Rams, 12/31/78	Punt Blocked	Terrence Fede, at Miami, 12/21/14 Spencer Tillman, at San Francisco, 1/6/90
Ann Newton sacked in end zone by Danielle Hunter Safety Recorded Safety Record	Adam Thielen, 30 yards and Everson Griffen 43 yards vs. Carolina, 11/30/14 (Blocked by Adam Thielen and Jasper Brinkley, respectively) Terry Brown, recovered in end zone, vs. Pittsburgh 1/12/75 (Blocked by Matt Blair)	Punt Blocked For TD	Garrett Wolfe, 17 yds, at Chicago, 10/19/08 (Blocked by Craig Steltz) Doug Rogers recovered blocked kick in end zone, vs. Atlanta, 1/9/83 (Blocked by Paul Davis)
Andrew Sendejo, at San Francisco, 9/14/15 Andrew Sendejo, at San Francisco, 9/14/16 Blocked Joseph Syards, 9/14/16 Andrew Sendejo, at San Francisco, 9/14/16 Andrew Sender	Mike Merriweather, vs. L.A. Rams, 11/5/89 Has never happened	Punt Blocked For Safety	Terrence Fede, at Miami, 12/21/14 Has never happened
Antoine Winfield, 59 yards, at New Orleans, 10/6/08 Antoine Winfield, 59 yards, at New Orleans, 10/6/08 Blocked FG Returned For A TD Chandler Jones, 58 yards, vs. New England, 9/14/14 Bobby Bryant, 90 yards, vs. L.A. Rams, 12/26/76 CAI Forbath (blocked), vs. Arizona, 11/20/16 Chuck Nelson, at San Francisco, 1/1/89 Everson Griffen, at New Orleans, 9/21/14 Carl Eller, at Dallas, 1/1/78 Winnesota 50, Jacksonville 10, 12/20/98 Has never happened Winnesota 59, N.Y. Giants, 17, vs. N.Y. Giants, 12/27/15 Winnesota 49, N.Y. Giants, 17, vs. N.Y. Giants, 12/27/15 Winnesota 41, Arizona 21, 1/10/99 Winnesota 13, Detroit 0, 12/5/93 Shutout Scored Green Bay 34, Minnesota 0, 11/11/03 Green Bay 34, Minnesota 0, 11/11/03 Winnesota 21, 5t. Louis 18, 11/8/15 Overtime Victory Detroit 22, Minnesota 16, 11/6/10 Blocked FG Returned For A TD Chandler Jones, 58 yards, vs. New England, 9/14/14 Chandler Jones, 58 yards, vs. New England, 9/14/14 Chandler Jones, 58 yards, vs. New England, 9/14/14 Blocked FG Returned For A TD Chandler Jones, 58 yards, vs. New England, 9/14/14 Blocked FG Returned For A TD Chandler Jones, 58 yards, vs. New England, 9/14/14 PAT Blocked Jason Hanson (kick aborted), at Detroit, 12/19/06 Blocked FG Returned For A TD Chandler Jones, 58 yards, vs. New England, 9/14/14 PAT Blocked (1 pt.) Jason Hanson (kick aborted), at Detroit, 12/19/06 Blocked FG Returned For A TD Chandler Jones, 58 yards, vs. New England, 9/14/14 PAT Blocked Justin Bethel, vs. Arizona, 11/20/14 Has never happened Green Bay 42, Minnesota 7, 12/8/8 Has never happened Winnesota 41, Arizona 21, 1/10/99 Minnesota 21, 5t. Louis 18, 11/8/15 Overtime Victory Detroit 22, Minnesota 28, 1/24/16 Blocked FG Returned For A TD Chandler Jones, 12/9/16 Successful Two-Point Conversion Carson Wentz rush at Philadelphia, 10/24/16	Cam Newton sacked in end zone by Danielle Hunter vs. Carolina, 9/25/16 Ron Jaworski tackled in end zone by Doug Martin and Matt Blair, at Philadelphia, 1/3/81	Safety Recorded	Jeff Locke, at Detroit, 10/25/15 Ran out of bounds in the end zone Fran Tarkenton tackled in end zone, vs. Pittsburgh, 1/12/75
Robby Bryant, 90 yards, vs. L.A. Rams, 12/26/76 Kai Forbath (blocked), vs. Arizona, 11/20/16 Chuck Nelson, at San Francisco, 1/1/89 PAT Missed (1 pt.) Jason Hanson (kick aborted), at Detroit, 12/19/06 Mike Cofer, at San Francisco, 1/6/96 Everson Griffen, at New Orleans, 9/21/14 PAT Blocked Justin Bethel, vs. Arizona, 11/20/16 Carl Eller, at Dallas, 1/1/78 Justin Bethel, vs. Arizona, 11/20/16 Has never happened Minnesota 50, Jacksonville 10, 12/20/98 Has never happened Minnesota 49, N.Y. Giants 17, vs N.Y. Giants, 12/27/15 Minnesota 49, N.Y. Giants 17, vs N.Y. Giants, 12/27/15 Minnesota 41, Arizona 21, 1/10/99 Minnesota 41, Arizona 21, 1/10/99 Minnesota 13, Detroit 0, 12/5/93 Has never happened Minnesota 21, St. Louis 18, 11/8/15 Overtime Victory Detroit 22, Minnesota 16, 11/6/16 New Orleans 31, Minnesota 28, 1/24/16 Detroit 22, Minnesota 28, 1/24/16 Detroit 22, Minnesota 28, 1/24/16 Detroit 25, Minnesota 28, 1/24/16 Detroit Conversion Carson Wentz rush at Philadelphia, 10/24/16	Andrew Sendejo, at San Francisco, 9/14/15 Matt Blair, at Philadelphia, 1/3/81	Field Goal Blocked	Tyrunn Walker, vs. Detroit, 11/6/16 at Green Bay, 1/9/05
Chuck Nelson, at San Francisco, 1/1/89 PAT Blocked Justin Bethel, vs. Arizona, 11/20/16 Carl Eller, at Dallas, 1/1/78 Minnesota 50, Jacksonville 10, 12/20/98 Has never happened Minnesota 49, N.Y. Giants 17, vs N.Y. Giants, 12/27/15 Minnesota 49, N.Y. Giants 17, vs N.Y. Giants, 12/27/15 Minnesota 41, Arizona 21, 1/10/99 Minnesota 13, Detroit 0, 12/5/93 Has never happened Minnesota 21, St. Louis 18, 11/8/15 Overtime Victory Minnesota 18, 11/8/15 Overtime Victory Detroit 22, Minnesota 16, 11/6/16 New Orleans 31, Minnesota 28, 1/24/16 Detroik McKinnon rush, at Carolina, 9/25/16 Successful Two-Point Conversion Miske Cofer, at San Francisco, 1/16/96 Justin Bethel, vs. Arizona, 11/20/16 Ban Francisco, 1/6/96 Justin Bethel, vs. Arizona, 11/20/16 San Francisco 51, Minnesota 7, 12/8/8 And Francisco, 1/6/96 Justin Bethel, vs. Arizona, 11/20/16 Ban Francisco, 1/6/96 San Francisco, 1/6/96 And Green Bay 42, Minnesota 10, at Green Bay, 10/21/4 Minnesota 41, Arizona 21, 1/10/99 Shutout Scored In A Game Green Bay 42, Minnesota 10, at Green Bay, 10/21/4 Minnesota 21, St. Louis 18, 11/8/15 Overtime Victory Detroit 22, Minnesota 16, 11/6/16 New Orleans 31, Minnesota 28, 1/24/16 Detroit 22, Minnesota 28, 1/24/16 Detroit 24, Minnesota 2	Antoine Winfield, 59 yards, at New Orleans, 10/6/08 Bobby Bryant, 90 yards, vs. L.A. Rams, 12/26/76	Blocked FG Returned For A TD	Chandler Jones, 58 yards, vs. New England, 9/14/14 Has never happened
Carl Eller, at Dallas, 1/1/78 Minnesota 50, Jacksonville 10, 12/20/98 Minnesota 49, N.Y. Giants 17, vs N.Y. Giants, 12/27/15 Minnesota 49, N.Y. Giants 17, vs N.Y. Giants, 12/27/15 Minnesota 41, Arizona 21, 1/10/99 Minnesota 41, Arizona 21, 1/10/99 Minnesota 10, at Green Bay, 10/2/14 Minnesota 13, Detroit 0, 12/5/93 Has never happened Minnesota 13, Detroit 0, 12/5/93 Minnesota 21, St. Louis 18, 11/8/15 Overtime Victory Minnesota 21, St. Louis 18, 11/8/15 Detroit 22, Minnesota 16, 11/6/16 New Orleans 31, Minnesota 28, 1/24/16 Detroik McKinnon rush, at Carolina, 9/25/16 Successful Two-Point Conversion Carson Wentz rush at Philadelphia, 10/24/16	Kai Forbath (blocked), vs. Arizona, 11/20/16 Chuck Nelson, at San Francisco, 1/1/89	PAT Missed (1 pt.)	Jason Hanson (kick aborted), at Detroit, 12/19/04 Mike Cofer, at San Francisco, 1/6/90
Has never happened Minnesota 49, N.Y. Giants 17, vs N.Y. Giants, 12/27/15 Minnesota 41, Arizona 21, 1/10/99 Minnesota 41, Arizona 21, 1/10/99 Minnesota 13, Detroit 0, 12/5/93 Has never happened Minnesota 21, St. Louis 18, 11/8/15 Minnesota 21, St. Louis 18, 11/8/15 Merick McKinnon rush, at Carolina, 9/25/16 Minnesota 28, 1/24/10 Minnesota 29, N.Y. Giants 41, Minnesota 10, 11/6/10 Minnesota 21, St. Louis 18, 11/8/15 Merick McKinnon rush, at Carolina, 9/25/16 Minnesota 28, 1/24/10 Minnesota 29, 1/24/10 Minnesota 29, 1/24/10 Minnesota 28, 1/24/10	Everson Griffen, at New Orleans, 9/21/14 Carl Eller, at Dallas, 1/1/78	PAT Blocked	Justin Bethel, vs. Arizona, 11/20/16 Has never happened
Minnesota 41, Arizona 21, 1/10/99 Minnesota 41, Arizona 21, 1/10/99 Minnesota 13, Detroit 0, 12/5/93 Minnesota 13, Detroit 0, 12/5/93 Minnesota 21, St. Louis 18, 11/8/15 Minnesota 21, St. Louis 18, 11/8/15 Merick McKinnon rush, at Carolina, 9/25/16	Minnesota 50, Jacksonville 10, 12/20/98 Has never happened	50 Points Scored In A Game	San Francisco 51, Minnesota 7, 12/8/84 Has never happened
Has never happened M.Y. Giánts 41, Minnesota 0, 1/14/0 Minnesota 21, St. Louis 18, 11/8/15 Mes never happened Overtime Victory Detroit 22, Minnesota 16, 11/6/10 New Orleans 31, Minnesota 28, 1/24/10 Detroit 22, Minnesota 16, 11/6/10 New Orleans 31, Minnesota 28, 1/24/10 Detroit 22, Minnesota 16, 11/6/10 New Orleans 31, Minnesota 28, 1/24/10 Detroit 22, Minnesota 16, 11/6/10 New Orleans 31, Minnesota 28, 1/24/10 Detroit 22, Minnesota 16, 11/6/10 New Orleans 31, Minnesota 28, 1/24/10 Detroit 22, Minnesota 16, 11/6/10 New Orleans 31, Minnesota 28, 1/24/10	Minnesota 49, N.Y. Giants 17, vs N.Y. Giants, 12/27/15 Minnesota 41, Arizona 21, 1/10/99	40 Points Scored In A Game	Green Bay 42, Minnesota 10, at Green Bay, 10/2/14 N.Y. Giants 41, Minnesota 0, 1/14/01
Has never happened New Orleans 31, Minnesota 28, 1/24/10 Ierick McKinnon rush, at Carolina, 9/25/16 Successful Two-Point Conversion Carson Wentz rush at Philadelphia, 10/24/10		Shutout Scored	Green Bay 34, Minnesota 0, 11/11/07 N.Y. Giants 41, Minnesota 0, 1/14/01
lerick McKinnon rush, at Carolina, 9/25/16 Successful Two-Point Conversion Carson Wentz rush at Philadelphia, 10/24/10	Minnesota 21, St. Louis 18, 11/8/15 Has never happened	Overtime Victory	Detroit 22, Minnesota 16, 11/6/16 New Orleans 31, Minnesota 28, 1/24/10
	Jerick McKinnon rush, at Carolina, 9/25/16 Leroy Hoard run, at St. Louis, 1/16/00	Successful Two-Point Conversion	Carson Wentz rush at Philadelphia, 10/24/16 Has never happened



U.S. BANK STADIUM INAUGURAL SEASON

MISCELLANEOUS STATS

- First Downs and Fourth Down Efficiency
 - Red Zone Efficiency
 - Takeaways And Turnovers
 - Scoring Drives
- Individual and Team Single-Game Bests
- Week-by-Week Leaders and Week-by-Week Starters
 - · Vikings Record When
 - · Long Plays
 - · Gameday Inactives
 - Game Summaries

FIRST DOWNS EARNED - 2016 REGULAR SEASON



Total First Downs (First Downs on Third or Fourth Downs) One awarded to passer and receiver on passing plays

PLAYER	RUSHING	RECEIVING	PASSING	TOTAL
Sam Bradford	-	-	116 (41)	116
Stefon Diggs	1	39 (12)	-	39
Kyle Rudolph	-	28 (10)	-	28
Adam Thielen	1	28 (10)	-	28
Matt Asiata	20 (9)	5 (3)	-	23
Cordarrelle Patterson	2	16 (6)	-	18
Jerick McKinnon	14	4 (1)	-	18
Shaun Hill	-	-	12 (5)	12
Ronnie Hillman	4	1	-	5
Adrian Peterson	3 (2)	-	-	3
Rhett Ellison	2 (1)	1	-	3
Charles Johnson	-	2	-	2
Jarius Wright	-	2 (2)	-	2
Zach Line	3 (2)	-	-	2
Laquon Treadwell	-	1 (1)	-	1
Penalty	2 (2)	16 (8)	16 (8)	16
TOTAL	52 (16)	144 (53)	144 (53)	196 (69)*

^{*} Does not include passing first downs

2016 FOURTH DOWN EFFICIENCY AND CHALLENGE SUMMARY



FOURTH DOWN EFFICIENCY

Game	Att.	Quarter	Play/Result/Drive Result
vs. Green Bay (9/18)	4th-and-1	2nd	S. Bradford 4-yd pass to S. Diggs / Success / Touchdown
	4th-and-19	4th	S. Bradford incomplete pass / Fail / End of Game
at Philadelphia (10/23)	4th-and-1	4th	M. Asiata rush for no gain / Fail / T.O.D.
	4th-and-3	4th	S. Bradford incomplete pass to K. Rudolph / Fail / T.O.D
	4th-and-14	4th	S. Bradford 14-yard TD pass to C. Patterson / Success/ TD
at Chicago (10/31)	4th-and-2	4th	S. Bradford 3-yard pass to K. Rudolph / Success / Punt
	4th-and-6	4th	S. Bradford 25-yard TD pass to S. Diggs / Success / TD
vs. Detroit (11/6)	4th-and-1	4th	M. Asiata rush for no gain / Fail / T.O.D.
	4th-and-4	4th	S. Bradford 8-yard pass to S. Diggs / Success / Touchdown
at Washington (11/13)	4th-and-17	4th	S. Bradford sacked / Fail / T.O.D.
vs. Arizona (11/20)	4th-and-3	3rd	S. Bradford incomplete pass to C. Patterson / Fail / T.O.D.
at Detroit (11/24)	4th-and-2	2nd	S. Bradford incomplete pass to A. Thielen / Fail / T.O.D.
vs. Dallas (12/1)	-	-	
at Jacksonville (12/11)	-	-	
vs. Indianapolis (12/18)	-	-	
at Green Bay (12/24)	-	-	
vs. Chicago (1/1/17)	-	-	

TOTAL 5/12

2016 REPLAY CHALLENGES

# Date	Opponent	Quarter	Time on Clock	LOS	Original Play/Challenge	Challenged by	Result	Play Result
10-31	Chicago	2nd	2:27	CHI-3	M. Asiata 1-yd Rush/ First Down	Chicago	Stands	First Down
10-31	Chicago	3rd	14:20	CHI-30	J. Howard Rush/Down by contact	Minnesota	Stands	Down by Contact
11-6	Detroit	4th	8:14	DET-5	J. McKinnon Rush / Ball Spot	Minnesota	Stands	Fourth Down
11-20	Arizona	1st	10:25	ARI-16	A. Thielen Incomplete / Catch	Minnesota	Reversed	Touchdown
11-20	Arizona	2nd	7:16	ARI-1	M. Asiata 1-yd Rush / Touchdown	Minnesota	Reversed	Touchdown
11-20	Arizona	4th	9:19	MIN-42	Incomplete Pass / Fumble	Arizona	Stands	Incomplete Pass
11-24	Detroit	2nd	4:35	DET-48	Pass Not Tipped / Tipped Pass	Detroit	Reversed	Tipped Pass
11-24	Detroit	2nd	2:07	MIN-49	Z. Zenner Rush / Short of Line to Gain	Detroit	Stands	Down Short of Line

Regular Season

Vikings: 2/4 Opponents: 1/4

2016 RED ZONE EFFICIENCY



AT TENNES	SSEE (9	9/11/	16)							VS. DALLAS	(12/1	1/16	5)						8
,,,,,,,,,,,,,,,,,,,,,,,,,,,,,,,,,,,,,,,				4th	ОТ	Poss.	TDs	FGs	PTs					4th	ОТ	Poss.	TDs	FGs	PTs
OFFENSE				1	_	3	0	2	6	OFFENSE -			-	-	-	-	-	-	-
DEFENSE	1	1 () .	1	-	3	2	1	16	DEFENSE -			-	-	-	-	-	-	-
VS. GREEN	-		-			_				AT JACKSON						_			
					OT	Poss.			PTs		1st 2	2nd	3rd	4th	OT	Poss.	TDs	FGs	PTs
OFFENSE	Ŭ			0	-	1	1	0	7	OFFENSE -			-	-	-	-	-	-	-
DEFENSE	1	0 1	1 '	1	-	3	2	0	14	DEFENSE -		•	-	-	-	-	-	-	-
AT CAROL	INIA (O	/a = /1	۱۵۱							VC INDIANA	DOL	IC /1	12/1	10/16	٠,				
AI CAROL	-		-	/lth	ОТ	Poss.	TDc	EGs	PTs	VS. INDIANA						Poss.	TDc	EGs	DTc
OFFENSE		0 1		2	-	3	1	2	13	OFFENSE -		2110	- -	-	-	-	-	-	-
DEFENSE	•	0 (0		1	1	_	7	DEFENSE -			_	_	_	_	_	_	_
DEFENSE	'		, ,	O		'			,	DEFENSE									
VS. NEW Y	ORK G	IANT	ΓS (1	0/3	/16)					AT GREEN BA	AY (1	2/2	4/1	6)					
	1st	2nd 3	3rd 4	4th	ОТ	Poss.	TDs	FGs	PTs		1st 2	2nd	3rd	4th	OT	Poss.	TDs	FGs	PTs
OFFENSE	1	1 () .	1	-	3	3	-	21	OFFENSE -			-	-	-	-	-	-	-
DEFENSE	0	1 () .	1	-	2	1	1	10	DEFENSE -			-	-	-	-	-	-	-
VS. HOUST				4.1	о т	_	то.		DT	VS. CHICAGO	-		-	4.1	о т		то.	F.C	DT
OFFENCE						Poss.			PTs		1st 4	2nd	3rd	4th	ΟI	Poss.	IDS	FGS	PIS
OFFENSE	•			1	-	3	2	1	17	OFFENSE -		•	-	-	-	-	-	-	-
DEFENSE	0	1 ()	1	-	2	1	1	10	DEFENSE -		•	-	-	-	-	-	-	-
AT PHILAD	ELPHI	A (10	0/23	3/16)					SEASON TOT	ALS								
						Poss.	TDs	FGs	PTs		1st 2	2nd	3rd	4th	ОТ	Poss.	TDs	FGs	PTs
OFFENSE	2	0 () ;	2	-	4	1	-	7	OFFENSE (6 8	3	7	11	0	32	15	10	132
DEFENSE	0	1 1	1 .	1	-	3	1	2	13	DEFENSE	7 ′	10	5	7	0	29	15	12	140
AT CHICAG	-0 /10	12414																	
AT CHICAC	-		-	1 + ₀	ОТ	Doss	TDa	ГСа	DT _a	2016 CO	IN	TC	15	5					\
OFFENCE	_				ΟI	Poss.	IDS		PTs		onent			Call	Ac	tual	Result		<u> </u>
OFFENSE	Ŭ			0	-	1	-	1	3	•	ennesse			Tails			TEN win	and rec	eive
DEFENSE	1	2 1	1 (0	-	4	2	2	20	9/18/16 vs. G	ireen B	ay	1	Tails	Tai	ls	GB win	and defe	er
VC DETRO	NT (4.4	1011	- \							9/25/16 at Ca	arolina		1	Tails	Tai	ls	MN win	and defe	er
VS. DETRO				411.	\circ	D	TD.	FC.	DT	10/3/16 vs. N	IY Gian	ts	1	Tails	He	ads	MN win	and defe	er
OFFENCE					_	Poss.		FGS		10/9/16 vs. H	loustor	ı	1	Tails	Tai	ls	HOU wi	n and de	efer
OFFENSE		2 1		2	0	5	2	1	16	10/23/16 at Ph	hiladelı	ohia	1	Tails	Tai	ls	MIN wir	and def	fer
DEFENSE	0	1 () (0	0	1	1	0	7		hicago			Tails		ads		and defe	
AT WASHII	UCTOR	1/11	1121	19.01							etroit	(OT)		Tails	Tai			and def	
AT WASHII					ОТ	Doss	TDa	гс.	DTa		Detroit Vashing			Γails Γails	Tai He	ads		and rec	
OFFENCE	_			_	ΟI	Poss.		FGs	PTs		rizona	ton		Heads	Tai			and def	
OFFENSE DEFENSE	•	0 2		0 1	-	2 4	2	0	13 16		etroit			Tails		ads		and rec	
DLI LINSL	' '	0 2	_	ı	-	4	1	3	10	12/1/16 vs. D	Pallas								
VS. ARIZO	NA (11	/20/	16)								ckson								
				4th	ОТ	Poss.	TDs	FGs	PTs		ndiana _l								
OFFENSE	1	1 1		1	_	4	2	1	16		reen Ba Thicago								
DEFENSE	1	2 ()	1	-	4	2	1	17	1/1/1/ VS. C	.i iicayC	,							
										Regular Season									
AT DETRO						_				Vikings: 2/6									
					OT	Poss.	TDs	FGs	PTs	Opponents 4/6									
OFFENSE	1	0 1	-	1	-	3	1	2	13										
DEFENSE	1	1 () (0	_	2	1	1	10										

2016 TAKEAWAYS AND TURNOVERS



TAKEAWAYS

- 20 Takeaways (12 INT, 8 FR) 7 resulted in 39 Vikings points 2 inside Vikings 20
- 9 First Half Takeaways (5 INT, 4 FR) 3 resulted in 20 Vikings points 2 inside Vikings 20
- 5 1st Quarter Takeaways (2 INT, 3 FR) 1 resulted in 7 Vikings points 0 inside Vikings 20
- 4 2nd Quarter Takeaways (3 INT, 1 FR) 2 resulted in 13 Vikings points 2 inside Vikings 20
- 11 Second Half Takeaways (7 INT, 4 FR) 6 resulted in 29 Vikings points 0 inside Vikings 20
- 5 3rd Quarter Takeaways (5 INT, 0 FR) 4 resulted in 15 Vikings points 0 inside Vikings 20
- 6 4th Quarter Takeaways (2 INT, 4 FR) 2 resulted in 14 Vikings points 0 inside Vikings 20

TURNOVERS

- 8 Turnovers (3 INT, 5 FL)
 - 5 resulted in 19 opponents points
 - 1 inside opponents 20
- 4 First Half Turnovers (1 INT, 3 FL) 1 resulted in 3 opponents points 1 inside opponents 20
- 3 1st Quarter Turnovers (1 INT, 2 FL) 0 resulted in 0 opponents points 1 inside opponents 20
- 1 2nd Quarter Turnover (0 INT, 1 FL) 1 resulted in 3 opponents points 0 inside opponents 20
- 4 Second Half Turnover (2 INT, 2 FL) 4 resulted in 16 opponents points 0 inside opponents 20
- 0 3rd Quarter Turnovers (0 INT, 0 FL) 0 resulted in 0 opponents points 0 inside opponents 20
- 4 4th Quarter Turnovers (2 INT, 2 FL) 4 resulted in 16 opponents points 0 inside opponents 20

4 Turnovers 3 Turnovers

1 Turnover

4 Turnovers 0 Turnovers

4 Turnovers

0 Turnovers

PLUS/MINUS TURNOVER RATIO

First Half	9 Takeaways	First Half
First Quarter	5 Takeaways	First Quarter
Second Quarter	4 Takeaways	Second Quarter
Second Half	11 Takeaways	Second Half
Third Quarter	5 Takeaways	Third Quarter
Fourth Quarter	6 Takeaways	Fourth Quarter
Overtime	0 Takeaways	Overtime

Totals 20 Takeaways Totals 8 Turnovers

KEY

INT = Interception FR = Fumbles Recovered FL = Fumbles Lost +12 Turnover Ratio

2016 TAKEAWAYS AND TURNOVERS BREAKDOWN



TAKEAWAYS - FUMBLE RECOVERIES & INTERCEPTIONS

DATE	OPPONENT	TAKEAWAY	QTR.	YD-LINE	RESULT
9-11	Tennessee	Interception - Kendricks; 77-yard return (TD)	3rd	MIN-23	Touchdown
9-11	Tennessee	Fumble; Recover - Hunter (TD)	4th	TEN-24	Touchdown
9-11	Tennessee	Fumble; Forced- Joseph, Recover - Sendejo	4th	TEN-48	Punt
9-18	Green Bay	Fumble; Forced-Kendricks, Recover-Sendejo	1st	GB-10	Fumble
9-18	Green Bay	Fumble; Forced-Robison, Recover-Stephen	4th	MN-46	Punt
9-18	Green Bay	Interception - Waynes; 4-yd return	4th	MN-45	End of Game
9-25	Carolina	Interception - Waynes; no return	2nd	MN-5	End of Half
9-25	Carolina	Interception - Newman; no return	3rd	CAR-43	Field Goal
9-25	Carolina	Interception - Tom Johnson; 5-yd return	4th	MN-31	Punt
10-3	New York	Fumble; Recover - Sherels	1st	NYG-41	Touchdown
10-3	New York	Interception - Rhodes; 29-yard return	3rd	MN-28	Field Goal
10-9	Houston	Interception - Sendejo; 2-yard return	3rd	MN-49	Punt
10-23	Philadelphia	Interception - Sendejo;16-yard return	1st	PHI-18	Interception
10-23	Philadelphia	Fumble; Aborted, Recover - Barr	1st	PHI-34	Fumble
10-23	Philadelphia	Interception - Rhodes; no return	1st	MIN-39	Punt
10-23	Philadelphia	Fumble; Forced - Rhodes, Recover - H. Smith	4th	MIN-46	Touchdown
11-6	Detroit	Interception - Greenway; 17-yard return	2nd	DET-35	Punt
11-13	Washington	Fumble; Forced - Joseph, Recover - Griffen	2nd	WAS-33	Touchdown
11-20	Arizona	Interception - Rhodes; 100-yard return	2nd	MIN-10	Touchdown
11-20	Arizona	Interception - Rhodes; no return	3rd	MIN-25	Field Goal

TURNOVERS - FUMBLES LOST & HAD INTERCEPTED

DATE	OPPONENT	TURNOVER	QTR.	YD-LINE	RESULT
9-18	Green Bay	Fumble - Sendejo; Forced - Cobb, Recover-Cobb	1st	GB-13	Punt
10-23	Philadelphia	Interception - McLeod; Touchback	1st	PHI (-8)	Fumble
10-23	Philadelphia	Fumble - Bradford; Forced - Barwin, Recover - Jenkins	1st	PHI-25	Interception
10-23	Philadelphia	Fumble - Bradford; Forced - McLeod, Recover - Allen	2nd	PHI-41	Field Goal
10-23	Philadelphia	Fumble - Sherels; Recover - Burton	4th	50	Field Goal
11-13	Washington	Interception - Smith; 22-yard return	4th	WAS-36	Field Goal
11-20	Arizona	Fumble - Bradford; Forced - Jones, Recover - Bucannon	4th	MIN-27	Touchdown
11-24	Detroit	Interception - Slay; 13-yard return	4th	MIN-33	Field Goal

FUMBLE BREAKDOWN

FUMBLE BREAKDOWN				
PLAYER	FUMBLES	LOST		
Sam Bradford	6	2		
Marcus Sherels	1	1		
Andrew Sendejo	1	1		
Adam Thielen	1	0		
Tom Johnson	1	0		
Cordarrelle Patterson	1	0		
TOTAL	11	4		

2016 SCORING DRIVES



		Poss.		Net	How	y .
Opponent	Plays	Time	Quarter	Yards	Acquired	Scoring Play
Tennessee (9/11)	4	1:04	3	2	Kickoff	B. Walsh 50-yard Field Goal
Tennessee (9/11)	11	5:31	3	58	Punt	B. Walsh 33-yard Field Goal
Tennessee (9/11)	10	4:05	4	42	Punt	B. Walsh 45-yard Field Goal
Tennessee (9/11)	7	4:33	4	45	Punt	B. Walsh 30-yard Field Goal
Green Bay 9/18)	10	4:46	2	54	Punt	K. Rudolph 8-yard Touchdown Reception
Green Bay (9/18)	6	2:46	3	87	Downs	S. Diggs 25-yard Touchdown Reception
Carolina (9/25)	10	5:17	3	79	Kickoff	K. Rudolph 15-yard Touchdown Reception
Carolina (9/25)	7	2:46	4	33	Interception	B. Walsh 28-yard Field Goal
Carolina (9/25)	11	5:55	4	49	Punt	B. Walsh 31-yard Field Goal
New York (10/3)	6	2:43	1	41	Fumble	M. Asiata 1-yard Touchdown Run
New York (10/3)	9	4:56	2	75	Punt	K. Rudolph 7-yard Touchdown Reception
New York (10/3)	6	2:16	3	17	Interception	B. Walsh 44-yard Field Goal
New York (10/3)	8	4:18	4	76	Kickoff	J. McKinnon 4-yard Touchdown Run
Houston (10/9)	8	3:37	1	84	Kickoff	A. Thielen 36-yard Touchdown Recepetion
Houston (10/9)	9	3:52	1	55	Punt	M. Asiata 1-yard Touchdown Run
Houston (10/9)	15	6:19	2	58	Downs	B. Walsh 19-yard Field Goal
Houston (10/9)	9	4:42	3/4	65	Downs	C. Patterson 9-yard Touchdown Reception
Philadelphia (10/23)	12	4:57	2	50	Punt	B. Walsh 48-yard Field Goal
Philadelphia (10/23)	11	3:56	4	56	Fumble	C. Patterson 14-yard Touchdown Reception
Chicago (10/31)	15	7:24	2	59	Kickoff	B. Walsh 30-yard Field Goal
Chicago (10/31)	10	3:10	4	83	Punt	S. Diggs 25-yard Touchdown Reception
Detroit (11/6)	12	4:35	2	61	Punt	B. Walsh 33-yard Field Goal
Detroit (11/6)	9	5:33	3	78	Punt	K. Rudolph 1-yard Touchdown Reception
Detroit (11/6)	13	3:51	4	79	Punt	R. Ellison 1-yard Touchdown Run
Washington (11/13)	8	3:52	2	67	Punt	M. Asiata 1-yard Touchdown Run
Washington (11/13)	7	2:40	2	75	Punt	K. Rudolph 20-yard Touchdown Reception
Washington (11/13)	4	0:50	2	33	Fumble	A. Thielen 3-yard Touchdown Reception
Arizona (11/20)	5	2:53	1	44	Punt	A. Thielen 16-yard Touchdown Reception
Arizona (11/20)	5	3:19	2	75	Punt	M. Asiata 2-yard Touchdown Run
Arizona (11/20)	11	5:06	3	75	Interception	K. Forbath 27-yard Field Goal
Detroit (11/24)	12	6:34	1	75	Kickoff	M. Asiata 5-yard Touchdown Run
Detroit (11/24)	5	2:42	3	49	Punt	K. Forbath 30-yard Field Goal
Detroit (11/24)	13	7:36	3/4	76	Punt	K. Forbath 28-yard Field Goal

DEFENSIVE & SPECIAL TEAMS TOUCHDOWNS

Opponent	Quarter	Yards	Scoring Play
Tennessee Titans (9/11/16)	3rd	77	Eric Kendricks 77-yard Interception Return
Tennessee Titans (9/11/16)	4th	24	Danielle Hunter 24-yard Fumble Return
Carolina Panthers (9/25/16)	1st		Danielle Hunter Safety (Cam Newton Sacked)
Carolina Panthers (9/25/16)	2nd	54	Marcus Sherels 54-yard Punt Return
Houston Texans (10/9/16)	2nd	79	Marcus Sherels 79-yard Punt Return
Arizona Cardinals (11/20/16)	2nd	100	Xavier Rhodes 100-yard Interception Return
Arizona Cardinals (11/20/16)	3rd	104	Cordarrelle Patterson 104-yard Kickoff Return

2016 VIKINGS INDIVIDUAL SINGLE-GAME BESTS



VIKINGS OFFENSE

RUSHING Yards Rushing Rushing Attempts TDs Rushing Longest Rush Longest TD Rush	85 20 1 29 5	Jerick McKinnon vs. New York Giants (10/3/16) Jerick McKinnon vs. Houston (10/9/16) 7 times, last Matt Asiata at Detroit (11/24/16) Matt Asiata at Philadelphia (10/23/16) Matt Asiata at Detroit (11/24/16)
PASSING Yards Passing Passing Attempts Passes Completed TDs Passing Longest Pass Longest TD Pass	307 41 31 2 46 36	Sam Bradford at Washington (11/13/16) Sam Bradford at Philadelphia (10/23/16) 3 times, last Sam Bradford at Detroit (11/24/16) 2 times, last Sam Bradford at Washington (11/13/16) Sam Bradford vs. Green Bay (9/18/16) Sam Bradford vs. Houston (10/9/16)
RECEIVING Yards Receiving Receptions Longest Reception TDs Receiving	182 13 46 1	Stefon Diggs vs. Green Bay (9/18/16) 2 times, last Stefon Diggs vs. Detroit (11/6/16) Stefon Diggs from Sam Bradford vs. Green Bay (9/18/16) 9 times, last Adam Thielen vs. Arizona (11/20/16)

VIKINGS DEFENSE

Interceptions	2	Xavier Rhodes vs. Arizona (11/20/16)
Longest Interception Return	100t	Xavier Rhodes vs. Arizona (11/20/16)
Fumble Recoveries	1	7 times, last Everson Griffen at Washington (11/13/16)
Longest Fumble Return	24t	Danielle Hunter at Tennessee (9/11/16)
Forced Fumbles	1	5 times, last Linval Joseph at Washington (11/13/16)
QB Sacks	3	Everson Griffen at Carolina (9/25/16)
Solo Tackles	11	Trae Waynes at Tennessee (9/11/16)
Assisted Tackles	7	Harrison Smith at Philadelphia (10/23/16)
Combined Tackles	12	3 times, last Eric Kendricks at Philadelphia (10/23/16)
TFLs	3	3 times, last Brian Robison vs. Houston (10/9/16)
QB Hurries	11	Everson Griffen vs. Houston (10/9/16)
Passes Defensed	3	2 times, last Trae Waynes vs. Detroit (11/6/16)

VIKINGS SPECIAL TEAMS

Field Goals Made	4	Blair Walsh at Tennessee (9/11/16)
Field Goals Attempted	6	Blair Walsh at Tennessee (9/11/16)
Longest Field Goal	50	Blair Walsh at Tennessee (9/11/16)
Longest Punt	72	Jeff Locke vs. Arizona (11/20/16)
Longest Punt Return	79t	Marcus Sherels vs. Houston (10/9/16)
Longest Kickoff Return	104t	Cordarrelle Patterson vs. Arizona (11/20/16)
PAT Block	-	
Tackles	4	Emmanuel Lamur vs. Houston (10/9/16)
Fumble recoveries	1	2 times, last Charles Johnson at Chicago (10/31/16)

2016 OPPONENTS INDIVIDUAL SINGLE-GAME BESTS



OPPONENTS OFFENSE

RUSHING Yards Rushing Rushing Attempts TDs Rushing Longest Rush Longest TD Rush	153 26 1 69 10	Jordan Howard at Chicago (10/31/16) Jordan Howard at Chicago (10/31/16) 5 times, last David Johnson vs. Arizona (11/20/16) Jordan Howard at Chicago (10/31/16) Aaron Rodgers vs. Green Bay (9/18/16)
PASSING Yards Passing Passing Attempts Passes Completed TDs Passing Longest Pass Longest TD Pass	271 45 25 2 67 38	Marcus Mariota at Tennessee (9/11/16) Eli Manning vs. New York Giants (10/3/16) 2 times, last Eli Manning vs. New York Giants (10/3/16)) 4 times, last Carson Palmer vs. Arizona (11/20/16) Eli Manning vs. New York Giants (10/3/16) Kirk Cousins to Vernon Davis at Washington (11/13/16)

RECEIVING	02	Frie Flygon vs. Detroit (11/6/16)
Yards Receiving	92	Eric Ebron vs. Detroit (11/6/16)
Receptions	11	Golden Tate vs. Detroit (11/6/16)
Longest Reception	67	Paul Perkins from Eli Manning vs. New York Giants (10/3/16)
TDs Receiving	2	DeMarco Murray at Tennessee (9/11/16)

OPPONENTS DEFENSE

	_	
Interceptions	1	3 times, last Darius Slay at Detroit (11/24/16)
Longest Interception Return	22	Preston Smith at Washington (11/13/16)
Fumble recoveries	1	4 times, last Deone Bucannon vs. Arizona (11/20/16)
Longest Fumble Return	10	Beau Allen at Philadelphia (10/23/16)
Forced Fumbles	1	8 times, last Chandler Jones vs. Arizona (11/20/16)
QB Sacks	2	3 times, last Preston Smith at Washington (11/13/16)
Solo Tackles	11	Tahir Whitehead at Detroit (11/24/16)
Assisted Tackles	8	Will Compton at Washington (11/13/16)
Combined Tackles	13	Luke Kuechly at Carolina (9/25/16)
TFLs	4	Jadeveon Clowney vs. Houston (10/9/16)
QB Hurries	5	2 times, last Brandon Graham at Philadelphia (10/23/16)
Passes Defensed	2	4 times, last Calais Campbell vs. Arizona (11/20/16)

OPPONENTS SPECIAL TEAMS

Field Goals Made	4	Dustin Hopkins at Washington (11/13/16)
Field Goals Attempted	4	Dustin Hopkins at Washington (11/13/16)
Longest Field Goal	58	Matt Prater vs. Detroit (11/6/16)
Longest Punt	64	Brett Kern at Tennessee (9/11/16)
Longest Punt Return	32	John Brown vs. Arizona (11/20/16)
Longest Kickoff Return	98t	Josh Huff at Philadelphia (10/23/16)
Field Goal Block	1	Tyrunn Walker vs. Detroit (11/6/16)
PAT Block	1	2 times, last Justin Bethel vs. Arizona (11/20/16)
Tackles	3	Dwayne Harris vs. New York Giants (10/3/16)

2016 VIKINGS & OPPONENTS TEAM SINGLE GAME BEST



VIKINGS OFFENSE

Points	31	vs. Houston (10/9/16)
First Downs	22	4 times, last at Washington (11/13/16)
Total Offense	366	vs. New York Giants (10/3/16)
Net Yards Rushing	104	vs. New York Giants (10/3/16)
Net Yards Passing	286	vs. Green Bay (9/18/16)
Rushing Attempts	37	vs. Houston (10/9/16)
Passing Attempts	41	at Philadelphia (10/23/16)
Passes Completed	31	3 times last at Detroit (11/24/16)

VIKINGS DEFENSE

Points	10	2 times, last vs. New York Giants (10/3/16)
Interceptions	3	at Carolina (9/25/16)
Longest Interception Return	100t	vs. Arizona (11/20/16)
Longest Fumble Return	24t	at Tennessee (9/11/16)
QB Sacks	8	at Carolina (9/25/16)
QB Hurries	44	vs. Houston (10/9/16)
Tackles for Loss	8	at Carolina (9/25/16)
Forced Fumbles	4	vs. Green Bay (9/18/16)
Passes Defensed	10	vs. Houston (10/9/16)
Solo Tackles	54	at Carolina (9/25/16)
Combined Tackles	84	at Carolina (9/25/16)

OPPONENTS OFFENSE

Points	26	at Washington (11/13/16)
First Downs	24	vs. Arizona (11/20/16)
Total Offense	403	at Chicago (10/31/16)
Net Yards Rushing	158	at Chicago (10/31/16)
Net Yards Passing	271	at Tennessee (9/11/16)
Rushing Attempts	29	at Chicago (10/31/16)
Passing Attempts	45	vs. New York Giants (10/3/16)
Passes Completed	25	2 times, last vs. New York Giants (10/3/16)

OPPONENTS DEFENSE

Interceptions	1	3 times, last at Detroit (11/24/16)
Longest Interception Return	22	at Washington (11/13/16)
Longest Fumble Return	10	at Philadelphia (10/23/16)
QB Sacks	6	at Philadelphia (10/23/16)
QB Hurries	12	at Philadelphia (10/23/16)
Tackles for Loss	9	vs. Green Bay (9/18/16)
Forced Fumbles	4	at Philadelphia (10/23/16)
Passes Defensed	9	at Philadelphia (10/23/16)
Solo Tackles	53	at Philadelphia (10/23/16)
Combined Tackles	68	vs. Houston (10/9/16)

2016 WEEK-BY-WEEK LEADERS



OPPONENT	RUSHES	RUSH YDS	RECEPT.	REC. YDS	SACKS	TACKLES
9/11 at Tennessee	A. Peterson (19)	A. Peterson (31)	S. Diggs (7)	S. Diggs (103)	L. Joseph (1.0) D. <u>Hunter (1.0)</u>	T. Waynes (12)
9/18 vs. Green Bay	A. Peterson (12)	A. Peterson (19)	S. Diggs (9)	S. Diggs (182)	B. Robison (1.0) E. Griffen (1.0) L. Joseph (1.0) Tom Johnson (1.0) D. Hunter (1.0)	A. Sendejo (11)
9/25 at Carolina	J. McKinnon (16)	J. McKinnon (45)	K. Rudolph (7)	K. Rudolph (70)	E. Griffen (3.0)	E. Kendricks (12)
10/3 vs. NYG	J. McKinnon (18)	J. McKinnon (85)	K. Rudolph (5) S. Diggs (5 C. Patterson (5)	K. Rudolph (55)	None	H. Smith (9)
10/9 vs. Houston	J. McKinnon (18)	M. Asiata (55)	A. Thielen (7)	A. Thielen (127)	B. Robison (2.0)	H. Smith (8)
10/23 <u>at Philadelphia</u>	M. Asiata (12)	M. Asiata (55)	C. Patterson (7)	C. Patterson (67)	None	E. Kendricks (12)
10/31 at Chicago	M. Asiata (14)	M. Asiata (42)	S. Diggs (8)	S. Diggs (76)	E. Griffen (1.0)	E. Kendricks (9)
11/6 vs. Detroit	M. Asiata (9)	R. Hillman (30)	S. Diggs (13)	S. Diggs (80)	E. Griffen (1.0)	A. Barr (10)
11/13 at Washington	M. Asiata (9)	J. McKinnon (16)	S. Diggs (13)	S. Diggs (164)	D. Hunter (1.0)	A. Barr (7) C. <u>Greenway (7)</u> A. <u>Sendejo (7)</u>
11/20 vs. Arizona	J. McKinnon (16)	J. McKinnon (44)	S. Diggs (6)	A. Thielen (65)	D. Hunter (2.0)	H. Smith (10)
11/24 at Detroit	J. Mckinnon (9)	J. McKinnon (31)	K. Rudolph (9)	K. Rudolph (64)	A. Barr (1.0)	H. Smith (7) A. Sendejo (7)
12/1 vs. Dallas						
12/11 at Jacksonville						
12/18 vs. Indianapolis	5					
12/24 at Green Bay						
1/1/17 vs. Chicago						

2016 GAME-BY-GAME STARTERS



VIKINGS OFFENSE

Date/Opp.	WR	LT	LG	c	RG	RT	TE	WR/TE	QB	RB	FB/TE2/WR3
9/11 at Tennessee	Diggs	Kalil	Boone	Berger	Fusco	A. Smith	Rudolph	Johnson	Hill	Peterson	<u>Line</u>
9/18 vs. Green Bay	Diggs	Kalil	Boone	Berger	Fusco	A. Smith	Rudolph	Johhnson	Bradford	Peterson	Thielen
9/25 at Carolina	Diggs	Clemmings	Boone	Berger	Fusco	A. Smith	Rudolph	Patterson	Bradford	Asiata	Ellison
10/3 vs. NYG	Diggs	Clemmings	Boone	Berger	Fusco	A. Smith	Rudolph	Ellison	Bradford	McKinnon	<u>Line</u>
10/9 vs. Houston	Thielen	Clemmings	Boone	Berger	Fusco	Sirles	Rudolph	Patterson	Bradford	McKinnon	Wright
10/23 at Philadelphia	Thielen	Clemmings	Boone	Berger	Fusco	Sirles	Rudolph	Diggs	Bradford	Asiata	Patterson
10/31 at Chicago	Johnson	Long	Boone	Berger	Fusco	Clemmings	Rudolph	Diggs	Bradford	Asiata	<u>Line</u>
11/6 vs. Detroit	Thielen	Long	Sirles	Berger	Fusco	Clemmings	Rudolph	Diggs	Bradford	Asiata	Patterson
11/13 at Washington	Johnson	Long	Boone	Berger	Fusco	Clemmings	Rudolph	Diggs	Bradford	McKinnon	Ellison
11/20 vs. Arizona	Thielen	Clemmings	Boone	Berger	Fusco	Sirles	Rudolph	Patterson	Bradford	McKinnon	<u>Line</u>
11/24 at Detroit	Thielen	Clemmings	Boone	Berger	Fusco	Sirles	Rudolph	Treadwell	Bradford	McKinnon	Patterson

12/1 vs. Dallas

12/11 at Jacksonville

12/18 vs. Indianapolis

12/24 at Green Bay

VIKINGS DEFENSE

Date/Opp.	LE	DT	NT	RE	SLB	MLB	WLB/DB	LCB	RCB	FS	SS
9/11 at Tennessee	Robison	Stephen	Joseph	Griffen	Barr	Kendricks	Greenway	Newman	Waynes	H. Smith	Sende <u>jo</u>
9/18 vs. Green Bay	Robison	Stephen	Joseph	Griffen	Barr	Kendricks	Munnerlyn	Newman	Waynes	H. Smith	<u>Sendejo</u>
9/25t at Carolina	Robison	Stephen	Joseph	Griffen	Barr	Kendricks	Munnerlyn	Newman	Rhodes	H. Smith	Sendejo
10/3 vs. NYG	Robison	Stephen	Joseph	Griffen	Barr	Kendricks	Munnerlyn	Newman	Rhodes	H. Smith	<u>Sendejo</u>
10/9 vs. Houston	Robison	Stephen	Joseph	Griffen	Barr	Kendricks	Greenway	Newman	Rhodes	H. Smith	<u>Sendejo</u>
10/23 at Philadelphia	a Robison	Stephen	Joseph	Griffen	Barr	Kendricks	Greenway	Newman	Rhodes	H. Smith	<u>Sendejo</u>
10/31 at Chicago	Robison	Stephen	Joseph	Griffen	Barr	Kendricks	Greenway	Newman	Rhodes	H. Smith	<u>Kearse</u>
11/6 vs. Detroit	Robison	Stephen	Joseph	Griffen	Barr	Greenway	Munnerlyn	Newman	Rhodes	H. Smith	<u>Sendejo</u>
11/13 at Washington	Robison	Stephen	Joseph	Griffen	Barr	Kendricks	Greenway	Waynes	Rhodes	H. Smith	Sendejo
11/20 vs. Arizona	Robison	Stephen	Joseph	Griffen	Barr	Kendricks	Greenway	Waynes	Rhodes	H. Smith	<u>Sendejo</u>
11/24 at Detroit	Robison	Stephen	Joseph	Griffen	Barr	Kendricks	Greenway	Waynes	Rhodes	H. Smith	<u>Sendejo</u>

12/1 vs. Dallas

12/11 at Jacksonville

12/18 vs. Indianapolis

12/24 at Green Bay

1/1/17 vs. Chicago

2016 LONG PLAYS

RUSHES OF 15+ YARDS (3)

- Matt Asiata at Philadelphia (10/23/16) 29
- 25 Jerick Mckinnon vs. New York (10/3/16)
- 22 Cordarrelle Patterson at Detroit (11/24/16)

PASSES OF 20+ YARDS (30)

- Sam Bradford to Stefon Diggs vs. Green Bay (9/18/16) 46
- 44 Sam Bradford to Stefon Diggs vs. Green Bay (9/18/16)
- 41 Sam Bradford to Jerick McKinnon at Detroit (11/24/16)
- 40 Sam Bradford to Charles Johnson vs. New York (10/3/16)
- Sam Bradford to Stefon Diggs at Washington (11/13/16) 36
- Sam Bradford to Adam Thielen vs. Houston (10/9/16) 361
- 33 Shaun Hill to Stefon Diggs at Tennessee (9/11/16)
- 32 Sam Bradford to Ronnie Hillman vs. Detroit (11/6/16)
- 31 Sam Bradford to Matt Asiata at Chicago (10/31/16)
- 31 Sam Bradford to Adam Thielen vs. Houston (10/9/16)
- 30 Sam Bradford to Cordarrelle Patterson vs. Arizona (11/20/16)
- 30 Sam Bradford to Charles Johnson vs. New York (10/3/16) 29 Sam Bradford to Adam Thielen vs. Detroit (11/6/16)
- 28 Sam Bradford to Stefon Diggs at Washington (11/13/16)
- Sam Bradford to Adam Thielen at Philadelphia (10/23/16) 27
- Sam Bradford to Stefon Diggs at Chicago (10/31/16) 25t
- Sam Bradford to Adam Thielen at Philadelphia (10/23/16) 25
- 25t Sam Bradford to Stefon Diggs vs. Green Bay (9/18/16)
- Sam Bradford to Stefon Diggs at Washington (11/13/16) 23
- Sam Bradford to Adam Thielen vs. Houston (10/9/16) 23 23 Sam Bradford to Matt Asiata vs. Houston (10/9/16)
- Sam Bradford to Adam Thielen vs. Arizona (11/20/16) 22
- 22 Sam Bradford to Kyle Rudolph at Philadelphia (10/23/16)
- 21 Sam Bradford to Jerick McKinnon at Detroit (11/24/16)
- 21 Sam Bradford to Adam Thielen at Chicago (10/31/16)
- 21 Sam Bradford to Cordarrelle Patterson at Chicago (10/31/16) 21 Sam Bradford to Cordarrelle Patterson vs. New York (10/3/16)
- 21 Sam Bradford to Stefon Diggs vs. New York (10/3/16)
- Shaun Hill to Kyle Rudolph at Tennessee (9/11/16) 21
- Shaun Hill to Adam Thielen at Tennessee (9/11/16)

CATCHES OF 20+ YARDS (30)

- Stefon Diggs from Sam Bradford vs. Green Bay (9/18/16) 44
 - Stefon Diggs from Sam Bradford vs. Green Bay (9/18/16)
- 41 Jerick McKinnon from Sam Bradford at Detroit (11/24/16)
- 40 Charles Johnson from Sam Bradford vs. New York (10/3/16)
- 36 Stefon Diggs from Sam Bradford at Washington (11/13/16) 36t Adam Thielen from Sam Bradford vs. Houston (10/9/16)
- 33 Stefon Diggs from Shaun Hill at Tennessee (9/11/16)
- 32 Ronnie Hillman from Sam Bradford vs. Detroit (11/6/16)
- 31 Matt Asiata from Sam Bradford at Chicago (10/31/16) 31 Adam Thielen from Sam Bradford vs. Houston (10/9/16)
- 30 Cordarrelle Patterson from Sam Bradford vs. Arizona (11/20/16)
- 30 Charles Johnson from Sam Bradford vs. New York (10/3/16)
- 29 Adam Thielen from Sam Bradford vs. Detroit (11/6/16)
- 28 Stefon Diggs from Sam Bradford at Washington (11/13/16)
- 27 Adam Thielen from Sam Bradford at Philadelphia (10/23/16)
- 25t Stefon Diggs from Sam Bradford at Chicago (10/31/16)
- Adam Thielen from Sam Bradford at Philadelphia (10/23/16) 25
- 25t Stefon Diggs from Sam Bradford vs. Green Bay (9/18/16)
- 23 Stefon Diggs from Sam Bradford at Washington (11/13/16)
- 23 Adam Thielen from Sam Bradford vs. Houston (10/9/16)
- 23 Matt Asiata from Sam Bradofrd vs. Houston (10/9/16)
- 22 Adam Thielen from Sam Bradford vs. Arizona (11/20/16)
- 22 Kyle Rudolph from Sam Bradford at Philadelphia (10/23/16)
- 21 21 Rhett Ellison from Sam Bradford at Detroit (11/24/16)
- Adam Thielen from Sam Bradford at Chicago (10/31/16) 21 Cordarrelle Patterson from Sam Bradford at Chicago (10/31/16)
- Cordarrelle Patterson from Sam Bradford vs. New York (10/3/16) 21
- 21 Stefon Diggs from Sam Bradford vs. New York (10/3/16)
- 21 Kyle Rudolph from Shaun Hill at Tennessee (9/11/16)
- Adam Thielen from Shaun Hill at Tennessee (9/11/16)

FUMBLE RETURNS OF 10+ YARDS (1)

24t Danielle Hunter at Tennessee (9/11/16)

RETURNS OF 10+ YARDS (5)

- 100t Xavier Rhodes vs. Arizona (11/20/16)
- 77t Eric Kendricks at Tennessee (9/11/16)
- 29 Xavier Rhodes vs. New York Giants (10/3/16)
- Chad Greenway vs. Detroit (11/6/16)
- Andrew Sendejo at Philadelphia (10/23/16)

LONG FIELD GOALS OF 40+ (5)

- Blair Walsh at Tennessee (9/11/16)
- Blair Walsh at Philadelphia (10/23/16)
- Blair Walsh vs. Green Bay (9/18/16) 45 Blair Walsh at Tennessee (9/11/16)
- Blair Walsh vs. New York Giants (10/3/16)

LONG TDs OF 15+ YARDS (9)

- Cordarrelle Patterson Kickoff Return vs. Arizona (11/20/16) 104
- 100 Xavier Rhodes Interception Return vs. Arizona (11/20/16)
- 77 Eric Kendricks Interception Return at Tennessee (9/11/16) Stefon Diggs from Sam Bradford at Chicago (10/31/16) 25
- 25 Stefon Diggs from Sam Bradford vs. Green Bay (9/18/16)
- 24 Danielle Hunter Fumble Return at Tennessee (9/11/16)
- 20 Kyle Rudolph from Sam Bradford at Washington (11/13/16)
- 16 Adam Thielen from Sam Bradford vs. Arizona (11/20/16) Kyle Rudolph from Sam Bradford at Carolina (9/25/16)

PUNTS OF 50+ YARDS (12)

- Jeff Locke vs. Arizona (11/20/16)
 - Jeff Locke at Chicago (10/31/16) Jeff Locke at Carolina (9/25/16)
- 62 58 Jeff Locke at Carolina (9/25/16)
- 57 Jeff Locke at Detroit (11/24/16) 55 Jeff Locke vs. Houston (10/9/16)
- 53 Jeff Locke at Carolina (9/25/16)
- 53 Jeff Locke vs. New York (10/3/16)
- Jeff Locke vs. New York (10/3/16) 53
- Jeff Locke at Detroit (11/24/16) 52
- Jeff Locke at Tennessee (9/11/16) 51 Jeff Locke vs. Houston (10/9/16)

2016 GAMEDAY INACTIVES



AT TENNESSEE (9/11/16)

LB Kentrell Brothers, C Nick Easton, TE MyCole Pruitt, CB Xavier Rhodes, LB Edmond Robinson, T Jeremiah Sirles, WR Jarius Wright

VS. GREEN BAY (9/18/16)

LB Kentrell Brothers, C Nick Easton, DT Sharrif Floyd, TE MyCole Pruitt, CB Xavier Rhodes, LB Edmond Robinson, WR J. Wright

AT CAROLINA (9/25/16)

LB Kentrell Brothers, C Nick Easton, DT S harrif Floyd, RB Ronnie Hillman, TE MyCole Pruitt, WR Laquon Treadwell

VS. NY Giants (10/3/16)

G Willie Beavers, LB Kentrell Brothers, C Nick Easton, DT Sharrif Floyd, RB Ronnie Hillman, TE David Morgan, WR Jarius Wright

VS. HOUSTON (10/9/16)

LB Kentrell Brothers, WR Stefon Diggs, TE Rhett Ellison, DT Sharrif Floyd, RB Ronnie Hillman, TE David Morgan, T Andre Smith

AT PHILADELPHIA (10/23/16)

G Willie Beavers, LB Kentrell Brothers, C Nick Easton, DT Sharrif Floyd, TE MyCole Pruitt, WR Laquon Treadwell, WR Jarius Wright

AT CHICAGO (10/31/16)

DT Sharrif Floyd, G Zac Kerin, RB Jerick McKinnon, TE MyCole Pruitt, S Andrew Sendejo, CB Marcus Sherels, WR Jarius Wright

VS. DETROIT (11/6/16)

G Alex Boone, DT Sharrif Floyd, LB Eric Kendricks, G Zac Kerin, TE David Morgan, TE MyCole Pruitt, WR Jarius Wright

AT WASHINGTON (11/13/16)

G Willie Beavers, DT Sharrif Floyd, QB Taylor Heinicke, G Zac Kerin, CB Captain Munnerlyn, CB Marcus Sherels, WR Laquon Treadwell

VS. ARIZONA (11/20/16)

DT Sharrif Floyd, QB Taylor Heinicke, T Rashod Hill, G Zac Kerin, TE David Morgan, LB Edmond Robinson, WR Jarius Wright

AT DETROIT (11/24/16)

WR Stefon Diggs, DT Sharrif Floyd, QB Taylor Heinicke, T Rashod Hill, CB Terrence Newman, CB Marcus Sherels, DE Stephen Weatherly

VS. DALLAS (12/1/16)

AT JACKSONVILLE (12/11/16)

VS. INDIANAPOLIS (12/18/16)

AT GREEN BAY (12/24/16)

VS. CHICAGO (1/1/17)



VIKINGS 25, TITANS 16

At Nissan Stadium, September 11, 2016

Attendance – 63,816

VISITOR:	Minnesota Vikings	0	0	12	13	0	25
HOME:	Tennessee Titans	3	7	0	6	0	16

Scoring Plays

Team	Qtr	Time	Play Description (Extra Point) (Drive Info)	Visitor	Home
Titans	1	4:45	R.Succop 28 yd. Field Goal (8-53, 4:24)	0	3
Titans	2	0:41	D.Murray 6 yd. pass from M.Mariota (R.Succop kick) (13-73, 4:14)	0	10
Vikings	3	13:56	B.Walsh 50 yd. Field Goal (4-2, 1:04)	3	10
Vikings	3	5:59	B.Walsh 33 yd. Field Goal (11-58, 5:31)	6	10
Vikings	3	1:24	E.Kendricks 77 yd. interception return (kick failed, wr)	12	10
Vikings	4	11:17	B.Walsh 45 yd. Field Goal (10-42, 4:05)	15	10
Vikings	4	11:03	D.Hunter 24 yd. fumble return (B.Walsh kick)	22	10
Vikings	4	2:36	B.Walsh 30 yd. Field Goal (7-45, 4:33)	25	10
Titans	4	0:28	D.Murray 4 yd. pass from M.Mariota (pass failed) (9-74, 2:08)	25	16

	VIKINGS	TITANS
First Downs	15	19
Rushes/Yards	28/65	22/64
Passing Yards	236	271
Punt Return/Yards	3/19	1/14
KO Return/Yards	1/61	5/118
Passes (A-C-I)	33-18-0	41-25-1
Times Sacked/Yards	0-0	2-19
Punts	3	5
Fumbles/Lost	0-0	2-2
Penalties/Yards	3-39	2-10
Possession Time	29:35	30:25

PASSING

VIKINGS – Hill 18-33-236, 54.5%, 0 TD, 0 INT - 77.3 **TITANS** – Mariota 25-41-271, 61% 2 TD, 1 INT - 86.5

RUSHING

VIKINGS – A. Peterson 19-31, M. Asiata 4-13, S. Hill 2-8, C. Patterson 1-8, J. McKinnon 1-6

TITANS – D. Murray 13-42, M. Mariota 4-19, D. Henry 5-3

RECEIVING

VIKINGS – S. Diggs.7-103, K. Rudolph 4-65, A. Thielen 4-54, C. Patterson 1-6, C. Johnson 1-5, J. McKinnon 1-3

TITANS – T. Sharpe 7-76, D. Murray 5-35, D. Walker 3-42, A. Johnson 3-30, R. Matthews 3-26, D. Henry 2-41, H. Douglas 2-21

SACKS

VIKINGS – L. Joseph 1.0, D. Hunter, 1.0 **TITANS** –None

TACKLES

VIKINGS – T. Waynes 11-1-12, H. Smith 6-3-9, L. Joseph 2-6-8, E. Kendricks 5-2-7, T. Newman 6-1-7, A. Sendejo 3-2-5, D. Hunter 3-1-4, A. Barr 2-1-3, E. Griffen 3-0-3, B. Robison 1-1-2, C. Munnerlyn 1-1-2, S. Stephen 1-0-1 **TITANS** – D. Searcy 8-0-8, A. Williamson 3-3-6, K. Byard 4-0-4, J. Casey 3-1-4, B. McCain 3-0-3, J. McCourty 3-0-3, P. Cox 3-0-3, D. Stafford 3-0-3, R. Johnson 2-1-3, W. Woodyard 2-0-2, K. Klug 2-0-2, A. Woods 2-0-2, S. Spence 1-1-2, A. Blackson 1-1-2, D. Morgan 0-2-2, Au. Johnson 0-1-1

INTERCEPTIONS

VIKINGS – E. Kendricks (1) TITANS – None

- The Vikings are now in 31-24-1 on opening day.
- The duo of Eric Kendricks and Danielle Hunter, each scoring their first career touchdowns, mark the 6th time in team history that one player scored by an interception and one scored by a fumble return.
- 1) 26t Roy Winston (fum), 47t Ed Sharockman (int) vs. Green Bay, 10/13/1963
- 2) 0t Jim Lindsey (fum), 29t Roy Winston (int) vs. Detroit, 12/11/1971
- 3) 25t Carlos Jenkins (fum), 27t Chris Doleman (int) vs. Tampa Bay, 11/8/1992
- 4) 12t Corey Fuller (fum), 45t Orlando Thomas (int) vs. Pittsburgh, 9/24/1995
- 5) 0t Ben Leber (fum), 45t E.J. Henderson (int) vs. Detroit, 10/8/2006
- 6) 24t Danielle Hunter (fum), 77t Eric Kendricks (int) vs. Tennessee, 9/11/2016
- Eric Kendricks 77 yard interception return ranks 6th longest by a linebacker.
- 1) 94t Walker Lee Ashley vs. Chicago, 12/19/1988
- 2) 91t Chad Greenway vs. San Diego, 9/27/2015
- 3) 84t Jack Del Rio @ Chicago, 11/2/1992
- 4) 80t Mike Nattiel vs. Seattle, 12/7/2003
- 5) 78t Jesse Solomon vs. New Orleans, 12/4/1988
- 6) 77t Eric Kendricks @ Tennessee, 9/11/2016
- Kyle Rudolph moved into 4th place all-time among tight ends in career yards.
- 1) 6,307 Steve Jordan, 1982-94
- 2) 2,424 Visanthe Shiancoe, 2007-11
- 3) 1,919 Stu Voigt, 1970-80
- 4) 1,846 Kyle Rudolph, 2011-16
- 5) 1,822 Joe Senser, 1980-84
- Brian Robison becomes only the 5th player in team history to start in 50 consecutive games at defensive end.
- 1) 270 Jim Marshall, 9/17/1961 12/16/1979
- 2) 125 Carl Eller, 9/22/1967 12/20/1975
- 3) 111 Chris Doleman, 12/7/1986 12/31/1993
- 4) 96 Jared Allen, 9/8/2008 12/29/2013
- 5) 50 Brian Robison, 12/30/12 9/11/2016
- The last time the Vikings offense didn't give up a sack or throw an interception in game before today was 9/28/2014, Teddy Bridgewater vs. Atlanta. The last time this happened in a season opener was 9/7/2014 vs. the Rams when Shaun Hill was the QB for St. Louis.



VIKINGS 17, PACKERS 14

At U.S. Bank Stadium, September 18, 2016 Attendance – 66, 813

		1	2	3	4	OI	ıotaı
VISITOR:	Green Bay Packers	7	0	0	7	0	14
HOME:	Minnesota Vikings	0	10	7	0	0	17

	C		Diave
_	SCU	ring	Plays

Team	Qtr	Time	Play Description (Extra Point) (Drive Info)	Visitor	Home
Packers	1	5:39	J.Nelson 1 yd. pass from A.Rodgers (M.Crosby kick) (5-52, 3:08)	7	0
Vikings	2	10:14	K.Rudolph 8 yd. pass from S.Bradford (B.Walsh kick) (10-54, 4:46)	7	7
Vikings	2	0:27	B.Walsh 46 yd. Field Goal (8-59, 4:14)	7	10
Vikings	3	2:11	S.Diggs 25 yd. pass from S.Bradford (B.Walsh kick) (6-87, 2:46)	7	17
Packers	4	12:41	A.Rodgers 10 yd. run (M.Crosby kick) (10-75, 4:30)	14	17
Paid Attendan	ce: 66,81	.3		Tir	me: 3:12

	PACKERS	VIKINGS
First Downs	20	15
Rushes/Yards	23/83	22/30
Passing Yards	180	254
Punt Return/Yards	1/2	0/0
KO Return/Yards	1/21	2/62
Passes (A-C-I)	36-20-1	31-22-0
Times Sacked/Yards	5-33	4-32
Punts	5	7
Fumbles/Lost	4-2	2-1
Penalties/Yards	6-72	13-137
Possession Time	29:42	30:18

PASSING

VIKINGS – Bradford 22-31-286, 71%, 2 TD, 0 INT - 121.2 **PACKERS** – Rodgers 20-36-213, 55.5%, 1 TD, 1 INT - 70.7

RUSHING

VIKINGS – A. Peterson 12-19, M. Asiata 6-14, J. McKinnon 2-2 **PACKERS** – E. Lacy 12-50, A. Rodgers 3-29-1 TD, R. Cobb 1-1

RECEIVING

VIKINGS – S. Diggs 9-182-1 TD, A. Thielen 4-41, K. Rudolph 3-31, C. Johnson 2-15, A. Peterson 2-7, M. Asiata 1-11

PACKERS – J. Nelson 5-73, R. Cobb 5-42, J. Cook 4-31, D. Adams 3-26, R. Rodgers 2-25, J. Starks 1-16

SACKS

VIKINGS – L. Joseph 1.0, D. Hunter 1.0, E. Griffen 1.0, Tom Johnson 1.0, B. Robison 1.0

PACKERS – J. Peppers 1.5, M. Daniels 1.0, C. Matthews 1.0, N. Perry 0.5

TACKLES

VIKINGS – A. Sendejo 8-3-11, H. Smith 5-3-8, L. Joseph 5-3-8, T. Waynes 3-2-5, E. Kendricks 3-2-5, T. Johnson 2-3-5, S. Stephen 3-2-5, D. Hunter 3-1-4, T. Newman 2-1-3, A, Barr 2-1-3, C. Greenway 1-2-3, E. Griffen 2-1-3, B. Robison 1-1-2

PACKERS – L. Gunter 6-0-6, J. Ryan 3-3-6, J. Thomas 5-0-5, B. Martinez 4-1-5, D. Randall 4-0-4, M. Daniels 3-1-4, C. Matthews 3-0-3, H. Clinton-Dix 3-0-3, N. Perry 0-3-3, K. Clark 2-0-2, Q. Rollins 2-0-2, M. Hyde 2-0-2, J. Peppers 1-1-2, L. Guion 1-1-2, D. Jones 1-0-1, K. Fackrell 1-0-1, M. Burnet 0-1-1

INTERCEPTIONS

VIKINGS – T. Waynes 1-4 PACKERS – None

GAME NOTES

- The Vikings are now 18-17 in Sunday Night games and 11-6 at home. Against the Packers, the Vikings are 3-4 on SNF.
- The Vikings improve their record to 51-59-2 vs. the Packers and 27-28 at home. In the month of September, the Vikings are 11-6 vs. Green Bay.
- Jeff Locke tied a team record with 5 punts inside the 20.
 1t) 5 Jeff Locke vs. Green Bay, 9/18/2016
 - 1t) 5 Jeil Locke vs. Green bay, 9/16/2010
- 1t) 5 Chris Kluwe vs. Atlanta, 9/9/2007
- 1t) 5 Mitch Berger @ Indianapolis, 12/24/2000
- 1t) 5 Mitch Berger @ Chicago, 9/15/1996
- 1t) 5 Mike Saxon vs. New Orleans, 11/6/1994
- 1t) 5 Fred Cox vs. Los Angeles, 11/3/1963
- · The Vikings set a new home attendance record.
- 1) 66,813 vs. Green Bay, 9/18/2016
- 2) 64,482 vs. Green Bay, 11/2/2003
- Stefon Diggs becomes only the 3rd receiver to have back to back 100 yard games receiving in weeks one and two and the first since Cris Carter in 1997.
- 1) Gene Washington, 1969 (152, 172)
- 2) Cris Carter, 1997 (121, 107)
- 3) Stefon Diggs, 2016 (103, 182)
- Stefon Diggs receiving yards after two games start of season ranks 2nd most.
- 1) 324 Gene Washington, 1969
- 2) 285 Stefon Diggs, 2016
- 3) 232 Sammy White, 1981
- Sam Bradford set a team record for most passing yards in first game played as Vikings QB.
- 1) 286 Sam Bradford vs. Green Bay, 9/18/2016
- 2) 250 Fran Tarkenton vs. Chicago, 9/17/1961
- 3) 234 Tony Adams vs. Green Bay, 10/4/1987
- The Vikings defense 5 sacks of Aaron Rodgers set a team record for most career opponent QB sacks.
- 1) 52 Aaron Rodgers, Green Bay, 2005-16
- 2) 50 Brett Favre, Green Bay, 1991-2007
- 3) 45 Greg Landry, Detroit, 1969-77
- Kyle Rudolph moved into 4th place all-time among Tight Ends in career receptions.
- 1) 498 Steve Jordan, 1982-94
- 2) 208 Visanthe Shiancoe, 2007-11
- 3) 192 Jim Kleinsasser, 1999-11
- 4) 189 Kyle Rudolph, 2011-16
 - 186 Jermaine Wiggins, 2004-06

5)



ΛТ

VIKINGS 22, PANTHERS 10

At Bank of America Stadium, September 25, 2016 Attendance – 73, 813

			2	3	4	UI	iotai
VISITOR:	Minnesota Vikings	2	6	8	6	0	22
HOME:	Carolina Panthers	10	0	0	0	0	10

-S	coring	Play	/S

Team	Qtr	Time	Play Description (Extra Point) (Drive Info)	Visitor	Home
Panthers	1	10:52	G.Gano 48 yd. Field Goal (7-48, 4:08)	0	3
Panthers	1	5:20	C.Newton 3 yd. run (G.Gano kick) (7-57, 3:51)	0	10
Vikings	1	1:44	C.Newton sacked in end zone by D.Hunter for a Safety	2	10
Vikings	2	3:21	M.Sherels 54 yd. punt return (kick failed, wr)	8	10
Vikings	3	9:43	K.Rudolph 15 yd. pass from S.Bradford (J.McKinnon run) (10-79, 5:17)	16	10
Vikings	4	13:14	B.Walsh 28 yd. Field Goal (7-33, 2:46)	19	10
Vikings	4	5:07	B.Walsh 31 yd. Field Goal (11-49, 5:55)	22	10
Paid Attendar	nce: 73,81	3		Tir	ne: 3:05

	VIKINGS	PANTHERS
First Downs	13	18
Rushes/Yards	24/58	28/105
Passing Yards	153	201
Punt Return/Yards	2/58	2/0
KO Return/Yards	3/58	2/44
Passes (A-C-I)	28-18-0	36-22-3
Times Sacked/Yards	2-18	8-64
Punts	7	4
Fumbles/Lost	1-0	0-0
Penalties/Yards	6-42	10-65
Possession Time	25:08	34:52

PASSING

VIKINGS - S. Bradford 18-28-171, 64.3%, 1 TD, 0 INT - 93.0 **PANTHERS** – C. Newton 21-35-262, 60%, 0 TD, 3 INT - 47.6, D. Anderson 1-1-3, 100%, 0 TD, 0 INT - 79.2

RUSHING

VIKINGS – J. McKinnon 16-45, M. Asiata 6-15 PANTHERS - C. Artis-Payne 12-47, C. Newton 7-26-1 TD, F. Whittaler 5-22, T.

Ginn 2-5, M. Tolbert 2-5

RECEIVING

VIKINGS – K. Rudolph 7-70-1 TD, S. Diggs 4-40, A. Thielen 3-29, R. Ellison 1-18, C. Patterson 1-8, M. Asiata 1-4, J. McKinnon 1-2

PANTHERS – G. Olsen 6-64, F. Whittaker 5-34, C. Brown 4-57, T. Ginn 3-62, M. Tolbert 2-14, E. Dickson 1-23, C. Artis-Payne 1-11

SACKS

VIKINGS – E. Griffen 3.0, H. Smith 1.0, L. Joseph 1.0, A. Barr 1.0, D. Hunter 1.0 B. Robison 1.0

PANTHERS - T. Davis 1.0, L. Edwards 1.0

TACKLES

VIKINGS – E. Kendricks 7-5-12, A. Barr 9-2-11, L. Joseph 2-5-7, T. Waynes 6-0-6, A. Sendejo 4-2-6, H. Smith 6-0-6, C. Munnerlyn 3-3-6, T. Newman 4-1-5, D.Hunter 1-4-5, S. Stephen 1-4-5, E. Griffen 3-1-4, C. Greenway 2-1-3, B. Robison 2-1-3, T. Johnson 3-0-3, E. Lamur 1-0-1, M. Alexander 0-1-1 **PANTHERS** – L. Kuechly 9-4-13, T. Davis 7-3-10, K. Coleman 2-5-7, K. Short 1-4-5, K. Ealy 0-4-4, L. Edwards 2-1-3, J. Bradberry 2-1-3, R. McClain 2-1-3, S. Lotulelei 0-2-2, T. Boston 1-0-1, M. Addison 1-0-1, C. Johnson 1-0-1, V. Butler 0 - 1 - 1

INTERCEPTIONS

VIKINGS – T. Waynes 1-0, T. Newman 1-0, Tom Johnson 1-5 **PANTHERS** - None

GAME NOTES

- The Vikings improve their record to 8-5 vs. Carolina and 2-2 away. In the month of September, the Vikings are 3-2 vs. the Panthers.
- Last time the Vikings were 3-0 was 2009.
- The last time the Vikings had a safety was Jared Allen vs. Denver, 12/4/2011 before Danielle Hunter recorded his career first. This was the first on the road since 10/5/2003 vs. Atlanta.
- Tom Johnson intercepted his first career pass. He becomes the 11th defensive tackle in intercept a pass. He joins Kevin Williams with 5, Keith Millard 2, Tim Newton 2, Henry Thomas 2, Jason Fisk 2, Alan Page 1, Jim Prestel 1, James White 1, Charles Johnson 1, and John Randle with 1.
- Danielle Hunter becomes only the second player in team history to have a safety and fumble returned for a touchdown in the same season.

1t) 1 Jared Allen, 2009 (54t)

1t) 1 Danielle Hunter, 2016 (24t)

- Trae Waynes becomes the first player to have two consecutive games with an interception since Captain Munnerlyn did so back in 10/26/2014 - 11/2/2014.
- Harrison Smith tied Antoine Winfield for 4th place all-time for most QB sacks by a defensive back in a career with 6.5.
- Kyle Rudolph moved into 3rd place all-time among Tight Ends in career receptions.
- 1) 498 Steve Jordan, 1982-94
- 2) 208 Visanthe Shiancoe, 2007-11
- 3) 196 Kyle Rudolph, 2011-16
- 4) 192 Jim Kleinsasser, 1999-11
- Kyle Rudolph moved into 3rd place all-time among tight ends in career yards.
- 1) 6,307 Steve Jordan, 1982-94
- 2) 2,424 Visanthe Shiancoe, 2007-11
- 3) 1,947 Kyle Rudolph, 2011-16
- Kyle Rudolph moved into 2nd place tie all-time among tight ends in career TD's.
- 1) 28 Steve Jordan, 1982-94
- 2t) 24 Kyle Rudolph, 2011-16
- 2t) 24 Visanthe Shiancoe, 2007-11
- Brian Robison passed the 50-sack mark for his career with 50.5 sacks



VIKINGS 24, GIANTS 10

At U.S. Bank Stadium October 3, 2016 Attendance – 66,690

	1	2	3	4	ОТ	Total
New York Giants	0	3	0	7	0	10
Minnesota Vikings	7	7	3	7	0	24

Scoring Plays

Qtr	Time	Play Description (Extra Point) (Drive Info)	Visitor	Home
1	6:28	M.Asiata 1 yd. run (B.Walsh kick) (6-41, 2:42)	0	7
2	7:59	K.Rudolph 7 yd. pass from S.Bradford (B.Walsh kick) (9-65, 4:56)	0	14
2	0:02	J.Brown 40 yd. Field Goal (11-44, 2:44)	3	14
3	7:39	B.Walsh 44 yd. Field Goal (6-17, 2:16)	3	17
4	13:38	O.Darkwa 1 yd. run (J.Brown kick) (5-91, 1:47)	10	17
4	9:20	J.McKinnon 4 yd. run (B.Walsh kick) (8-76, 4:18)	10	24

	GIANTS	VIKINGS
First Downs	18	20
Rushes/Yards	18/78	33/104
Passing Yards	261	262
Punt Return/Yards	1/0	2/13
KO Return/Yards	3/94	2/29
Passes (A-C-I)	45-25-1	36-26-0
Times Sacked/Yards	0-0	0-0
Punts	6	6
Fumbles/Lost	1-1	0-0
Penalties/Yards	8-69	6-37
Possession Time	24:28	35:32

PASSING

VIKINGS – S. Bradford 26-36-262, 72.2%, 1 TD, 0 INT – 101.9 **GIANTS** – E. Manning 25-45-262, 55.5%, 0 TD, 1 INT – 63.3

RUSHING

VIKINGS –J. McKinnon 18-85-1 TD, M. Asiata 6-6-1 TD, S. Bradford 4-6, Z. Line 3-6, C. Patterson 1-2

GIANTS- O. Darkwa 12-48-1 TD, B. Rainey 4-22, P. Perkins 2-8

RECEIVING

VIKINGS – K. Rudolph 5-55-1 TD, S. Diggs 5-47, C. Patterson 5-38, J. McKinnon 3-10, C. Johnson 2-70, A. Thielen 2-21, M. Asiata 2-12, M. Pruitt 1-7, R. Ellison 1-2

GIANTS – B. Rainey 7-43, V. Cruz 5-50, W. Tye 4-43, S. Shepard 4-30, O. Beckham 3-23, P. Perkins 2-72

SACKS

VIKINGS – None GIANTS – None

TACKLES

VIKINGS – H. Smith 6-3-9, C. Munnerlyn 7-1-8, E. Kendricks 6-2-8, A. Sendejo 3-1-4, T. Newman 3-1-4, A. Barr 3-0-3, L. Joseph 2-13, Tom Johnson 2-0-2, X. Rhodes 2-0-2, D. Hunter 2-0-2, E. Griffen 1-0-1, S. Stephen 0-1-1

GIANTS – L. Collins 9-1-10, T. Wade 6-0-6, L. Hall 3-3-6, J. Casillas 3-3-6, K. Robinson 3-3-6, A. Adams 2-4-6, K. Sheppard 2-3-5, D. Harrison 3-1-4, D. Kennard 2-2-4, O. Vernon 3-0-3, J. Pierre-Paul 1-2-3, M. Hunter 2-0-2, J. Jenkins 2-0-2, J. Hankins 1-1-2, J. Bromley 0-1-1, R. Okwara 0-1-1

INTERCEPTIONS

VIKINGS – X. Rhodes 1-29 GIANTS – None

GAME NOTES

- The Vikings improve their record to 16-12 vs. the Giants, 8-5 at home.
- The Vikings improve their MNF record to 27-31 and 14-9 at home. This ends a seven game losing streak and is the Vikings first MNF win since 10/5/2009 vs. Green Bay.
- This was the first Vikings game since 12/2/2001 @ Pittsburgh, where neither team recorded a quarterback sack.
- Kyle Rudolph tied a team record for most consecutive games with a touchdown by a TE.
- 1t) 3 Joe Senser, 11/2/80 11/16/1980
- 1t) 3 Joe Senser, 12/14/80 9/5/1981
- 1t) 3 Joe Senser, 11/15/81 11/29/1981
- 1t) 3 Visanthe Shiancoe, 10/5/09 10/18/2009
- 1t) 3 Kyle Rudolph, 11/11/12 12/2/2012
- 1t) 3 Kyle Rudolph, 9/18/16 10/3/2016
- Sam Bradford's passing completion pct. ranks 3rd highest in a MNF game in team history.
- 1) 78.7 Daunte Culpepper @ Philadelphia, 9/20/2004
- 2) 77.4 Brett Favre vs. Green Bay, 10/5/2009

3) 72.2 Sam Bradford vs. N.Y. Giants, 10/3/2016

- Stefon Diggs receiving yards after 4 games ranks 6th most.
- 1) 434 Randy Moss, 2003
- 2) 397 Gene Washington, 1969
- 3) 393 Sammy White, 1982
- 4) 390 Jake Reed, 1996
- 5) 388 Ahmad Rashad, 1979
- 6) 372 Stefon Diggs, 2016
- Kyle Rudolph becomes the 3rd TE to reach 200 career receptions.
- 1) 498 Steve Jordan, 1982-94
- 2) 208 Visanthe Shiancoe, 2007-11
- 3) 201 Kyle Rudolph, 2011-16
- Kyle Rudolph becomes the 3rd TE to reach 2,000 career yards.
- 1) 6,307 Steve Jordan, 1982-94
- 2) 2,424 Visanthe Shiancoe, 2007-11
- 3) 2,002 Kyle Rudolph, 2011-16
- Kyle Rudolph becomes the 2nd TE to reach 25 career receiving TDs.
- 1) 28 Steve Jordan, 1982-94
- 2) 25 Kyle Rudolph, 2011-16



VIKINGS 31, TEXANS 13

At U.S. Bank Stadium October 9, 2016 Attendance - 66,683

		1	2	3	4	O1	rotai
VISITOR:	Houston Texans	0	6	0	7	0	13
HOME:	Minnesota Vikings	14	10	0	7	0	31

Scoring Plays

Team	Qtr	Time	Play Description (Extra Point) (Drive Info)	Visitor	Home
Vikings	1	11:23	A.Thielen 36 yd. pass from S.Bradford (B.Walsh kick) (8-84, 3:37)	0	7
Vikings	1	6:28	M.Asiata 1 yd. run (B.Walsh kick) (8-55, 3:52)	0	14
Vikings	2	9:58	B.Walsh 19 yd. Field Goal (15-58, 6:19)	0	17
Vikings	2	8:46	M.Sherels 79 yd. punt return (B.Walsh kick)	0	24
Texans	2	5:42	N.Novak 38 yd. Field Goal (8-55, 3:04)	3	24
Texans	2	1:37	N.Novak 30 yd. Field Goal (10-42, 2:04)	6	24
Vikings	4	14:09	C.Patterson 9 yd. pass from S.Bradford (B.Walsh kick) (9-65, 4:42)	6	31
Texans	4	3:46	D.Hopkins 1 yd. pass from B.Osweiler (N.Novak kick) (12-75, 4:29)	13	31

	TEXANS	VIKINGS
First Downs	16	22
Rushes/Yards	14/59	37/96
Passing Yards	155	255
Punt Return/Yards	3/47	4/100
KO Return/Yards	3/68	3/50
Passes (A-C-I)	42-19-1	30-22-0
Times Sacked/Yards	4-29	2-16
Punts	5	5
Fumbles/Lost	1-0	0-0
Penalties/Yards	4-15	9-97
Possession Time	22:32	37:28

PASSING

VIKINGS - S. Bradford 22-30-271, 73.3%, 2 TD, 0 INT - 123.1 TEXANS - B. Osweiler 19-42-184, 45.2%, 1 TD, 1 INT - 56.1

RUSHING

VIKINGS – M. Asiata 14-55, 1 TD, J. McKinnon 20-36, C. Patterson 1-7, S. Bradford 2- (-2)

TEXANS – A. Blue 6-39, L. Miller 8-20

RECEIVING

VIKINGS – A. Thielen 7-127, 1 TD, C. Patterson 4-39, 1 TD, J. Wright 4-32, M. Asiata 3-46, K. Rudolph 2-15, J. McKinnon 1-10, C. Johnson 1-2

TEXANS - D. Hopkins 5-56, 1 TD, J. Strong 5-39, C. Fiedorowicz 4-61, R. Griffin 2-8, B. Miller 1-12, W. Fuller 1-4, L. Miller 1-4

SACKS

VIKINGS – B. Robison 2.0, D. Hunter 1.0, Tom Johnson 1.0

TEXANS – W. Mercilus 1.5, A. Smith 0.5

TACKLES

VIKINGS – H. Smith 5-3-8, A. Sendejo 2-4-6, C. Munnerlyn 5-1-6, L. Jospeh 4-2-6, E. Kendricks 5-0-5, E. Griffen 0-4-4, S. Stephen 2-1-3, B. Robison 2-1-3, D. Hunter 1-2-3, A. Barr 2-1-3, Tom Johnson 2-0-2, X. Rhodes 2-0-2, C. Greenway 2-0-2, M. Alexander 1-0-1

TEXANS – B. McKinney 5-5-10, J. Clowney 7-1-8, C. James 6-1-7, J. Simon 3-3-6, K. Johnson 4-1-5, C. Covington 3-2-5, J. Joseph 3-1-4, B. Cushing 2-2-4, W. Mercilus 2-1-3, A. Bouye 2-0-2, V. Wilfork 1-1-2, K. Dillon 1-1-2, C. Moore 1-1-2, A. Smith 0-2-2, Q. Demps 0-2-2, A. Dent 1-0-1, J. Heath 1-0-1, B. Scarlett 0-1-1, D. Reader 0-1-1

INTERCEPTIONS

VIKINGS – A. Sendejo 1-2

TEXANS - None

GAME NOTES

- The last time the Vikings started 5-0 was 2009. This is their eighth time; 1973, 1974, 1975, 1998, 2000, 2003, 2009, and
- The last time the Vikings won 8 straight regular season games was 2002-03 before today. This is tied for the 6th longest streak in team history.
- 1) 13 12/01/1974 11/23/1975
- 2) 12 09/28/1969 12/14/1969 3) 10 12/20/1999 - 10/22/2000
- 4t) 9 09/16/1973 11/11/1973
- 4t) 9 11/08/1998 09/12/1999
- 8 12/21/1997 10/25/1998 6t) 8 12/15/2002 - 10/19/2003
- 6t) 8 12/20/2015 10/09/2016
- · Marcus Sherels tied a team record for most combined kick return touchdowns in a career.

1t) 5 Percy Harvin, 2009-12 (5 kr, 0 pr)

1t) 5 Marcus Sherels, 2010-16 (0 kr, 5 pr)

- · Marcus Sherels set a team record for most punt return touchdowns in a season.
- 1) 2 Marcus Sherels, 2016

2t) 1 Fourteen (14) times, last time: Marcus Sherels, 2015

- Adam Thielen had his first 100 yard game receiving with 127 yards and career high 7 receptions.
- Marcus Sherels becomes the first player to have two 100 yard punt return games in a career.
- 1) 19 Marcus Sherels @ N.Y. Giants, 10/21/2013
- 107 Charlie West vs. Washington, 11/3/1968
- 101 Leo Lewis vs. Tampa Bay, 10/1/1989
- 4) 100 Marcus Sherels vs. Houston, 10/9/2016
- Sam Bradford has now gone four games without throwing an interception, tied for 2nd best in team history.
- 1) 5 Fran Tarkenton, 10/21/73 11/19/1973
- 2t) 4 Sam Bradford, 9/18/16 10/9/2016
- 2t) 4 Christian Ponder, 9/9/12 9/30/2012
- 2t) 4 Brett Favre, 11/1/09 11/29/2009
- 2t) 4 Randall Cunningham, 9/20/98 10/18/1998
- 2t) 4 Warren Moon, 10/30/95 11/19/1995
- 2t) 4 Tommy Kramer, 9/7/86 9/28/1986
- Marcus Sherels moved into 2nd place all-time for punt return yards.
- 1,812 Leo Lewis, 1981-91 1)
- 2) 1,688 Marcus Sherels, 2010-16
- 3) 1,610 David Palmer, 1994-2000

<u> 2016 SEASON AT A GLANCE - GAME 6</u>



EAGLES 21, VIKINGS 10

At Lincoln Financial Field October 23, 2016 Attendance – 69,596

		1	2	3	4	ОТ	Total
VISITOR:	Minnesota Vikings	0	3	0	7	0	10
HOME:	Philadelphia Eagles	0	11	7	3	0	21

Scoring Plays

Team	Qtr	Time	Play Description (Extra Point) (Drive Info)	Visitor	Home
Vikings	2	9:01	B.Walsh 48 yd. Field Goal (12-50, 4:57)	3	0
Eagles	2	8:48	J.Huff 98 yd. kickoff return (C.Wentz run) (0-0, 0:13)	3	8
Eagles	2	0:07	C.Sturgis 35 yd. Field Goal (10-35, 2:35)	3	11
Eagles	3	5:45	D.Green-Beckham 5 yd. pass from C.Wentz (C.Sturgis kick) (9-77, 5:51)	3	18
Eagles	4	6:09	C.Sturgis 21 yd. Field Goal (9-47, 5:32)	3	21
Vikings	4	0:34	C.Patterson 14 yd. pass from S.Bradford (B.Walsh kick) (11-56, 3:56)	10	21
Paid Attendance: 69.596			ne: 3:09		

Paid Attendance: 69,596

	VIKINGS	EAGLES
First Downs	18	15
Rushes/Yards	27/93	26/101
Passing Yards	189	138
Punt Return/Yards	2/9	0/0
KO Return/Yards	0/0	1/98
Passes (A-C-I)	41-24-1	28-16-2
Times Sacked/Yards	6-35	0-0
Punts	4	4
Fumbles/Lost	5-3	4-2
Penalties/Yards	7-56	7-53
Possession Time	32:08	27:52

PASSING

VIKINGS – S. Bradford 24-41-224, 58.5%, 1 TD, 1 INT - 71.6 **EAGLES** – C. Wentz 16-28-138, 57.1%, 1 TD, 2 INT - 52.4

RUSHING

VIKINGS - M. Asiata 12-55, J. McKinnon 11-43, Z. Line 2-2, S. Bradford 1- (-1), R. Hillman 1- (-6)

EAGLES – R. Mathews 14-56, D. Sproles 3-26, W. Smallwood 4-13, C. Wentz 5-6

RECEIVING

VIKINGS – C. Patterson 7-67-1, M. Asiata 6-25, K. Rudolph 5-55, A. Thielen 2-52, S. Diggs 2-18, J. McKinnon 1-5, R. Hillman 1-2 **EAGLES** – J. Huff 4-39, J. Matthews 3-10, D. Sproles 2-23, N. Agholor

2-10, D. Green-Beckham 2-8-1, R. Mathews 1-27, Z. Ertz 1-14, B. Celek 1-7

SACKS

VIKINGS - None

EAGLES - J. Hicks - 1.0, R. McLeod - 1.0, N. Bradham - 1.0, C. Barwin -1.0, B. Graham - 1.0, S. Means - 1.0

TACKLES

VIKINGS - E. Kendricks 9-3-12, H. Smith 4-7-11, J. Kearse 1-5-6, L. Joseph 1-5-6, A. Barr 4-1-5, D. Hunter 3-2-5, X. Rhodes 4-0-4, C. Greenway 3-1-4, B. Robison 3-0-3, E. Griffen 2-1-3, S. Stephen 2-0-2, T. Waynes 2-0-2, T. Newman 1-0-1, C. Munnerlyn 1-0-1, Tom Johnson 0-1-1, A. Sendejo 0-1-1

EAGLES – J. Hicks 8-3-11, R. McLeod 7-0-7, N. Bradham 6-1-7, N. Carroll 4-1-5, J. Mills 4-0-4, M. Jenkins 4-0-4, C. Barwin 3-1-4, M. Kendricks 3-0-3, B. Graham 2-1-3, B. Allen 2-1-3, F. Cox 2-0-2, J. Watkins 2-0-2, L. McKelvin 2-0-2, M. Smith 2-0-2, S. Means 1-0-1, D. Vaeao 1-0-1

INTERCEPTIONS

VIKINGS – A. Sendejo 1-16, X. Rhodes 1-0 EAGLES - R. McLeod 1-0

- Blair Walsh moved into 7th place all-time in career points scored with 545 surpassing Gary Anderson's 542.
 - 1) 1,365 Fred Cox, 1963-77
 - 2) 670 Cris Carter, 1990-2001
 - 614 Adrian Peterson, 2007-16 3)
 - 633 Ryan Longwell, 2006-11
 - 598 Fuad Reveiz, 1990-95
 - 564 Randy Moss, 1998-04, 2010
 - 7) 545 Blair Walsh, 2012-16
- Kyle Rudolph moved into 2nd place tie all-time in career receptions by a TE.
- 1) 498 Steve Jordan, 1982-94
- 2t) 208 Kyle Rudolph, 2011-16
- 2t) 208 Visanthe Shiancoe, 2007-11
- Joe Berger moved into 2nd place all-time among centers in consecutive games played.
- 1) 240 Mick Tingelhoff, 9/16/1962 12/17/1978
- 2) 83 Joe Berger, 10/2/2011 10/23/2016
- 3) 82 Dennis Swilley, 10/22/1978 12/17/1983
- · Blair Walsh tied a team record for longest FG made vs. Philadelphia.
- 1t) 48 Ryan Longwell, 10/28/2007
- 1t) 48 Blair Walsh, 10/23/2016
- Sam Bradford's 24 completions vs. Philadelphia ranks 3rd most all-time.
- 1) 37 Daunte Culpepper, 9/20/2004
- 2) 30 Fran Tarkenton, 12/3/1978
- 3t) 24 Tommy Kramer, 10/18/1981
- 3t) 24 Sam Bradford, 10/23/2016



BEARS 20, VIKINGS 10

At Soldier Field October 31, 2016 Attendance – 60.422

		1	2	3	4	OT	Total
VISITOR:	Minnesota Vikings	0	3	0	7	0	10
HOME:	Chicago Bears	3	10	7	0	0	20

	Scoring Plays					
Team	Qtr	Time	Play Description (Extra Point) (Drive Info)	Visitor	Home	
Bears	1	8:28	C.Barth 30 yd. Field Goal (7-81, 3:40)	0	3	
Bears	2	12:44	C.Barth 28 yd. Field Goal (8-64, 3:33)	0	6	
Bears	2	7:49	J.Howard 2 yd. run (C.Barth kick) (6-43, 3:36)	0	13	
Vikings	2	0:25	B.Walsh 30 yd. Field Goal (15-59, 7:24)	3	13	
Bears	3	9:52	A.Jeffery 11 yd. pass from J.Cutler (C.Barth kick) (11-75, 5:08)	3	20	
Vikings	4	5:41	S.Diggs 25 yd. pass from S.Bradford (B.Walsh kick) (10-83, 3:10)	10	20	
Paid Attendance: 60,422		Tir	me: 2:56			

	VIKINGS	BEARS
First Downs	15	19
Rushes/Yards	18/57	29/158
Passing Yards	201	245
Punt Return/Yards	3/15	3/26
KO Return/Yards	2/36	1/7
Passes (A-C-I)	37-23-0	31-20-0
Times Sacked/Yards	5-27	1-7
Punts	7	5
Fumbles/Lost	2-0	0-0
Penalties/Yards	1-10	2-20
Possession Time	27:19	32:41

PASSING

VIKINGS – S. Bradford 23-37-228, 62.2%, 1 TD, 0 INT - 88.6 **BEARS** – J. Cutler 20-31-252, 64.5%, 1 TD, 0 INT – 100.5

RUSHING

VIKINGS - M. Asiata 14-42, R. Hillman 4-15

BEARS – J. Howard 26-153-1 TD, K. Carey 2-3, J. Cutler 1-2

RECEIVING

VIKINGS – S. Diggs 8-76-1 TD, K. Rudolph 5-31, A. Thielen 3-40, C. Patterson 3-36, M. Asiata 2-36, R. Hillman 2-9

BEARS – Z. Miller 7-88, A. Jeffery 4-63-1 TD, J. Howard 4-49, C. Meredith 1-24, J. Langford 1-11, B. Braunecker 1-8, L. Paulsen 1-5, J. Bellamy 1-4

SACKS

VIKINGS – E. Griffen 1.0

BEARS – A. Hicks 2.0, P. McPhee 1.0, L. Floyd 1.0, C. Washington 1.0

TACKLES

VIKINGS – E. Kendricks 7-2-9, L. Joseph 5-1-6, H. Smith 4-2-6, E. Griffen 5-0-5, X. Rhodes 4-1-5, B. Robison 3-1-4, A. Barr 3-1-4, A. Harris 2-2-4, T. Newman 2-0-2, C. Munnerlyn 2-0-2, D. Hunter 1-1-2, S. Stephen 1-1-2, C. Greenway 1-1-2, T. Waynes 1-0-1, J. Kearse 0-1-1 BEARS – J. Freeman 5-2-7, T. Porter 6-0-6, D. Trevathan 3-3-6, A. Amos 5-0-5, D. Bausby 4-0-4, A. Hicks 3-1-4, H. Jones-Quartey 3-1-4, C. LeBlanc 3-0-3, L. Floyd 2-0-2, M. Unrein 2-0-2, J. Bullard 2-0-2, P. McPhee 1-0-1, C. Washington 1-0-1, C. Prosinski 0-1-1, W. Sutton 0-1-1, S. Acho 0-1-1

INTERCEPTIONS VIKINGS –None

BEARS - None

- Jeff Locke set a team record for longest punt vs. Chicago. It was Locke's career long.
- **1) 71 Jeff Locke, 10/31/2016** 2) 69 Neil Clabo, 11/20/1977
- Blair Walsh moved into 3rd place tie all-time in consecutive games scoring with 71.
- 1) 151 Fred Cox, 9/15/63 12/1/1973 2) 76 Fuad Reveiz, 9/29/91 - 12/24/1995
- 3t) 71 Blair Walsh, 9/9/12 10/31/2016
- 3t) 71 Ryan Longwell, 11/18/07 1/1/2012
- Kyle Rudolph moved into 2nd place all-time in career receptions by a TE.
- 1) 498 Steve Jordan, 1982-94
- 2) 213 Kyle Rudolph, 2011-16
- 3) 208 Visanthe Shiancoe, 2007-11
- Jeff Locke's 71 yard punt was the longest on the road in team history.
- 1) 84 Harry Newsome vs. Pittsburgh, 12/20/1992
- 2) 77 Miké Mercer vs. Green Bay, 9/16/1962
- 3) 76 Bobby Walden vs. Baltimore, 10/22/1967
- 4) 75 Mitch Berger vs. San Francisco, 10/24/1999
- 5) 73 Greg Coleman vs. Detroit, 9/20/1981
- 6) 73 Bobby Walden vs. Detroit, 10/11/1964
- 7) 71 Jeff Locke @ Chicago, 10/31/2016
- 8t) 70 Greg Coleman @ N.Y. Jets, 10/15/1979
- 8t) 70 Greg Coleman @ N.1. Jets, 10/15/1979 8t) 70 Chris Kluwe @ Kansas City, 9/23/2007
- 8t) 70 Bobby Walden vs. San Francisco, 10/30/1966
- The Vikings have played on Halloween 8 times and have lost both night games.

Date	Opponent	Result Time
10/31/1965	@ Cleveland	Won 27-17
10/31/1971	@ N.Y.Giants	Won 17-10
10/31/1976	@ Chicago	Lost 13-14
10/31/1993	vs. Detroit	Lost 27-30
10/31/1999	@ Denver	Won 23-20
10/31/2004	vs. N.Y.Giants	Lost 13-34
10/31/2010	@ New England	Lost 18-28
10/31/2016	@ Chicago	Lost 10-20



DETROIT 22, VIKINGS 16 (OT)

At U.S. Bank Stadium November 6, 2016 Attendance – 66,807

				3	4	O1	iotai
VISITOR:	Detroit Lions	3	7	0	6	6	22
HOME:	Minnesota Vikings	0	3	6	7	0	16

	——————————————————————————————————————					
Team	Qtr	Time	Play Description (Extra Point) (Drive Info)	Visitor	Home	
Lions	1	7:14	M.Prater 47 yd. Field Goal (9-57, 5:00)	3	0	
Vikings	2	13:20	B.Walsh 33 yd. Field Goal (12-61, 4:35)	3	3	
Lions	2	0:05	A.Boldin 1 yd. pass from M.Stafford (M.Prater kick) (17-84, 9:45)	10	3	
Vikings	3	4:02	K.Rudolph 1 yd. pass from S.Bradford (kick failed, hru) (9-78, 5:33)	10	9	
Lions	4	12:33	M.Prater 53 yd. Field Goal (4-8, 1:08)	13	9	
Vikings	4	0:23	R.Ellison 1 yd. run (B.Walsh kick) (13-79, 3:51)	13	16	
Lions	4	0:00	M.Prater 58 yd. Field Goal (4-35, 0:23)	16	16	
Lions	5	8:21	G.Tate 28 yd. pass from M.Stafford (11-87, 6:39) (11-87, 6:39)	22	16	

	LIONS	VIKINGS
First Downs	18	22
Rushes/Yards	25/97	25/78
Passing Yards	214	259
Punt Return/Yards	0/0	4/31
KO Return/Yards	3/50	3/87
Passes (A-C-I)	36-23-1	40-31-0
Times Sacked/Yards	1-5	2-14
Punts	5	4
Fumbles/Lost	0-0	0-0
Penalties/Yards	6-57	8-54
Possession Time	33:31	33:08

PASSING

VIKINGS – S. Bradford 31-40-273, 77.5%, 1 TD, 0 INT - 103.4 **LIONS** – M. Stafford 23-36-219, 63.8%, 2 TD, 1 INT - 87.6

RUSHING

VIKINGS – M. Asiata 9-27, R. Hillman 7-30, J. McKinnon 7-8, S. Diggs 1-12, R. Ellison 1-1-1 TD

LIONS – T. Riddick 14-70, D. Washington 10-26, G. Tate 1-1

RECEIVING

VIKINGS – S. Diggs 13-80, C. Patterson 6-45, A. Thielen 4-68, M. Asiata 2-14, R. Hillman 1-32, L. Treadwell 1-15, C. Johnson 1-9, S. Bradford 1-5, R. Ellison 1-4, K. Rudolph 1-1-1 TD

LIONS – G. Tate 11-79-1 TD, E. Ebron 7-92, A. Boldin 2-10, A. Roberts 1-27, T. Riddick 1-6, M. Jones 1-5

SACKS

VIKINGS – E. Griffen (1.0) LIONS – K. Hyder (2.0)

TACKLES

VIKINGS – A. Barr 7-3-10, H. Smith 5-4-9, X. Rhodes 5-2-7, E. Griffen 5-2-7, C. Greenway 4-2-6, L. Joseph 2-3-5, S. Stephen 3-1-4, T. Newman 3-0-3, A. Sendejo 2-1-3, T. Waynes 2-0-2, B. Robison 1-1-2, E. Lamur 1-1-2, A. Cole 1-0-1, M. Alexander 1-0-1, C. Munnerlyn 1-0-1, M. White 1-0-1, D. Hunter 0-1-1

LIONS – JT. Whitehead 9-3-12, G. Quin 8-1-9, T. Wilson 8-0-8, J. Bynes 5-1-6, E. Ansah 5-0-5, N. Lawson 4-0-4, J. Bademosi 3-0-3, R. Bush 3-0-3, K. Hyder 2-1-3, Q. Diggs 1-1-2, H. Ngata 0-2-2, A. Robinson 1-0-1, A. Zettel 1-0-1, A. Williams 0-1-1, B. Copeland 0-1-1, K. Thornton 0-1-1

INTERCEPTIONS

VIKINGS - C. Greenway 1-17 **LIONS** – None

- Cordarrelle Patterson becomes the 19th Vikings player to reach 5,000 combined net yards in a career with 5,031.
- Laquon Treadwell caught his 1st NFL pass for 15 yards.
- Rhett Ellison becomes the 3rd TE in team history to have a rushing TD, his career first.
- 1) 1t Stu Voigt vs. Green Bay, 12/10/1972
- 2) 4t Steve Jordan vs. Tampa Bay, 11/4/1984
- 3) 1t Rhett Ellison vs. Detroit, 11/6/2016
- Stefon Diggs set a team record vs. the Lions with 13 receptions and set a career high.
- 1) 13 Stefon Diggs, 11/6/2016
- 2t) 10 Randy Moss, 10/17/1999
- 2t) 10 Percy Harvin, 12/11/2011
- Stefon Diggs set a team record for most receptions in a game in the month of November.
- 1) 13 Stefon Diggs vs. Detroit, 11/6/2016
- 2t) 12 Four times, Last time by Cris Carter vs. New Orleans, 11/19/1995
- Stefon Diggs' 13 receptions is 3rd most in a game all-time.
- 1) 15 Rickey Young @ New England, 12/16/1979
- 2) 14 Cris Carter @ Arizona, 10/2/1994
- 3) 13 Stefon Diggs vs. Detroit, 11/6/2016
- Chad Greenway intercepted his 11th career pass moving him into a tie for 5th place among LBs.
- 1) 16 Matt Blair, 1974-85
- 2t) 12 Roy Winston, 1962-76
- 2t) 12 Rip Hawkins, 1961-65
- 2t) 12 Lonnie Warwick, 1965-72
- 5t) 11 Scott Studwell, 1977-90
- 5t) 11 Jeff Siemon, 1972-82
- 5t) 11 Chad Greenway, 2007-16
- Sam Bradford becomes the seventh Vikings QB to complete a pass to himself. His 5 yard reception is the longest completion to a player catching his own pass. Tommy Kramer holds the record for longest reception for a QB, a 20 yard TD pass from Alfred Anderson @ Philadelphia, 9/9/1984.
- 1) 5 Sam Bradford Detroit, 11/6/2016 (Bradford)
- 2) 3t Brad Johnson vs. Carolina, 10/12/1997 (Johnson)
- 3t) 0 Daunte Culpepper @ Tampa Bay, 10/28/2001 (Culpepper)
- 3t) 0 Rich Gannon @ Phoenix, 10/27/1991 (Gannon)
- 5) -2 Brett Favre @ St. Louis, 10/11/2009 (Favre)
- 6) -3 Randall Cunningham @ Chicago, 9/27/1998 (Cunningham)
- 7) -15 Christian Ponder vs. Detroit, 11/11/2012 (Ponder)
- Brian Robison played in his 150th career game.



REDSKINS 26, VIKINGS 20

At FedExField November 14, 2016 Attendance – 78,216

		1	2	3	4	O1	iotai
VISITOR:	Minnesota Vikings	0	20	0	0	0	20
HOME:	Washington Redskins	7	7	6	6	0	26

Scoring Plays

Team	Qtr	Time	Play Description (Extra Point) (Drive Info)	Visitor	Home
Redskins	1	9:04	J.Crowder 4 yd. pass from K.Cousins (D.Hopkins kick) (10-68, 4:19)	0	7
Redskins	2	14:18	V.Davis 38 yd. pass from K.Cousins (D.Hopkins kick) (9-91, 4:58)	0	14
Vikings	2	5:39	M.Asiata 1 yd. run (B.Walsh kick) (8-67, 3:52)	7	14
Vikings	2	0:58	K.Rudolph 20 yd. pass from S.Bradford (B.Walsh kick) (7-75, 2:40)	14	14
Vikings	2	0:00	A.Thielen 3 yd. pass from S.Bradford (kick failed, wr) (4-33, 0:50)	20	14
Redskins	3	8:53	D.Hopkins 30 yd. Field Goal (12-55, 6:07)	20	17
Redskins	3	0:38	D.Hopkins 37 yd. Field Goal (11-49, 5:16)	20	20
Redskins	4	9:33	D.Hopkins 50 yd. Field Goal (7-60, 3:21)	20	23
Redskins	4	2:31	D.Hopkins 28 yd. Field Goal (8-32, 3:13)	20	26

	VIKINGS	REDSKINS
First Downs	22	23
Rushes/Yards	21/47	28/128
Passing Yards	284	260
Punt Return/Yards	1/5	2/6
KO Return/Yards	2/44	2/49
Passes (A-C-I)	40-31-1	33-22-0
Times Sacked/Yards	3-23	1-2
Punts	5	2
Fumbles/Lost	0-0	1-1
Penalties/Yards	4-35	4-35
Possession Time	30:04	29:56

PASSING

VIKINGS – S. Bradford 31-40-307, 75.6%, 2 TD, 1 INT - 104.9 **REDSKINS** – K. Cousins 22-33-262, 66.7%, 2 TD, 0 INT - 110.9

RUSHING

VIKINGS – J. McKinnon 6-16, M. Asiata 9-13-1 TD, A. Thielen 1-11, Z. Line 1-5, R. Hillman 4-2

REDSKINS – R. Kelley 22-97, C. Thompson 4-25, J. Crowder 1-7, K. Cousins 1-(-1)

RECEIVING

VIKINGS – S. Diggs 13-164, K. Rudolph 5-69, A. Thielen 3-21, J. McKinnon 3-17, C. Patterson 3-17, R. Ellison 2-8, J. Wright 1-9, M. Asiata 1-2 **REDSKINS** – P. Garcon 6-81, J. Crowder 4-37, V. Davis 3-66, M. Harris 3-28, C. Thompson 3-11, J. Reed 2-41, R. Kelley 1-(-2)

SACKS

VIKINGS – D. Hunter 1.0

REDSKINS - P. Smith 2.0, T. Murphy 1.0

TACKLES

VIKINGS – A. Barr 6-1-7, C. Greenway 3-4-7, A. Sendejo 3-4-7, H. Smith 3-3-6, L. Joseph 3-3-6, X. Rhodes 2-4-6, E. Griffen 2-4-6, S. Stephen 2-4-6, Tom Johnson 2-3-5, D. Hunter 1-4-5, T. Newman 3-1-4, T. Waynes 3-1-4, M. Alexander 3-0-3, A. Cole 2-1-3, E. Kendricks 0-1-1,

REDSKINS – M. Foster 6-3-9, W. Compton 1-8-9, D. Whitner 6-2-8, B. Breeland 5-1-6, K. Fuller 4-1-5, S. Cravens 2-3-5, W. Blackmon 3-1-4, P. Smith 2-2-4, T. Murphy 2-1-3, J. Norman 2-1-3, R. Kerrigan 1-2-3, R. Jean-Francois 0-3-3, D. Ihenacho 2-0-2, E. Hood 1-1-2, C. Baker 1-1-2, Q. Dunbar 1-0-1

INTERCEPTIONS

VIKINGS - None

REDSKINS - P. Smith 1-22

- Stefon Diggs set a team record for most receiving yards in the second quarter, 8th overall.
- 1) 130 Randy Moss vs. Chicago, 11/14/1999 (3rd)
- 2) 122 Sammy White vs. Detroit, 11/7/1976 (4th)
- 3) 114 Sammy White vs. Chicago, 12/28/1982 (3rd)
- 4) 110 Randy Moss vs. Pittsburgh, 12/2/2001 (4th)
- 5) 109 Randy Moss vs. Tampa Bay, 10/3/1999 (1st)
- 6) 107 Randy Moss @ Dallas, 11/26/1998 (1st)
- 7) 103 Randy Moss vs. Detroit 12/16/2001 (3rd)
- 8) 102 Stefon Diggs @ Washington, 11/13/2016 (2nd)
- Stefon Diggs set a team record for most receptions in two consecutive weeks.
- 1) 26 Stefon Diggs, 11/6/16 11/13/2016
- 2) 24 Cris Carter, 11/12/95 11/19/1995
- Stefon Diggs set a team record for most receptions vs. the Redskins.
- 1) 13 Stefon Diggs, 11/13/2016
- 2) 11 Percy Harvin, 10/14/2012
- Stefon Diggs' 164 receiving yards ranks 2nd vs. the Redskins.
- 1) 179 Steve Jordan, 11/2/1986
- 2) 164 Stefon Diggs, 11/13/2016
- 3) 159 Leo Lewis, 11/2/1986
- Stefon Diggs became the 1st receiver in NFL history to haul in 13+ receptions in back-to-back games.
- Kyle Rudolph caught his 27th career TD pass.
- Sam Bradford set a team record for most pass completions vs. the Redskins.
- 1) 31 Sam Bradford, 11/13/2016
- 2t) 27 Fran Tarkenton, 11/30/1975
- 2t) 27 Daunte Culpepper, 1/2/2005
- Sam Bradford becomes the 4th Vikings QB to pass for 300 yards vs. Washington. It was his 1st 300 yard game as a Vikings passer.
- 1) 490 Tommy Kramer, 11/2/1986
- 2) 352 Christian Ponder, 10/14/2012
- 3) 347 Fran Tarkenton, 11/30/1975
- 4) 307 Sam Bradford, 11/13/2016
- Adam Thielen caught his 2nd TD of the season a career high, and 3rd of his career.



VIKINGS 30, CARDINALS 24

At U.S. Bank Stadium November 20, 2016 Attendance – 66,808

		_		3	-	O1	iotai
VISITOR:	Arizona Cardinals	7	10	0	7	0	24
HOME:	Minnesota Vikings	7	13	10	0	0	30

Scoring Plays

Team	Qtr	Time	Play Description (Extra Point) (Drive Info)	Visitor	Home
Vikings	1	10:25	A.Thielen 16 yd. pass from S.Bradford (K.Forbath kick) (5-44, 2:54)	0	7
Cardinals	1	4:07	D.Johnson 1 yd. run (C.Catanzaro kick) (11-75, 6:18)	7	7
Cardinals	2	10:04	C.Catanzaro 34 yd. Field Goal (12-78, 6:26)	10	7
Vikings	2	7:16	M.Asiata 2 yd. run (kick blocked) (5-75, 2:48)	10	13
Vikings	2	3:07	X.Rhodes 100 yd. interception return (K.Forbath kick)	10	20
Cardinals	2	0:50	J.Gresham 29 yd. pass from C.Palmer (C.Catanzaro kick) (7-75, 2:17)	17	20
Vikings	3	14:47	C.Patterson 104 yd. kickoff return (K.Forbath kick) (0-0, 0:13)	17	27
Vikings	3	0:04	K.Forbath 27 yd. Field Goal (11-75, 5:06)	17	30
Cardinals	4	7:24	D.Johnson 4 yd. pass from C.Palmer (C.Catanzaro kick) (6-27, 1:46)	24	30

CARDINALS V	/IKINGS
-------------	---------

First Downs	24	16
Rushes/Yards	28/135	24/72
Passing Yards	155	145
Punt Return/Yards	3/36	3/35
KO Return/Yards	1/49	1/104
Passes (A-C-I)	38-20-2	28-20-0
Times Sacked/Yards	4-43	2-24
Punts	5	4
Fumbles/Lost	1-0	1-1
Penalties/Yards	8-96	10-73
Possession Time	31:06	28:52

PASSING

VIKINGS – S. Bradford 20-28-169, 71.4%, 2 TD, 0 INT - 98.7 **CARDINALS** – C. Palmer 20-38-198, 52.6%, 2 TD, 2 INT - 63.3

RUSHING

VIKINGS –J. McKinnon 16-44, M.Asiata 5-20-1 TD, R. Hillman 2-9, S. Bradford 1-(-1)

CARDINALS - D. Johnson 22-103-1 TD, A. Ellington 5-21, C. Palmer 1-11

RECEIVING

VIKINGS – S. Diggs 6-37, A. Thielen 5-65-1 TD, C. Patterson 4-53, K. Rudolph 2-12, M. Asiata 1-7, R. Ellison 1-(-2), J. McKinnon 1-(-3)

CARDINALS – D. Johnson 7-57-1 TD, L. Fitzgerald 6-63, J. Gresham 2-33-1 TD, M. Floyd 2-21, D. Fells 1-22, A. Ellington 1-2, J. Nelson 1-0

SACKS

VIKINGS – D. Hunter 2-23, B. Robison 1-11, H. Smith 1-9 **CARDINALS** – Ch. Jones 1-10, A. Okafor 1-14

TACKLES

VIKINGS –

CARDINALS – H. Smith 9-1-10, T. Waynes 6-3-9, L. Joseph 4-3-7, A. Barr 4-3-7, E. Kendricks 3-2-5, C. Munnerlyn 3-1-4, A. Sendejo 1-3-4, X. Rhodes 2-1-3, D. Hunter 2-0-2, B. Robison 1-1-2, E. Griffen 1-1-2, S. Stephen 1-1-2, T. Newman 1-1-2, Tom Johnson 1-0-1, C. Greenway 0-1-1

INTERCEPTIONS

VIKINGS – Xavier Rhodes 2-100 **CARDINALS** – None

GAME NOTES

- The Vikings improve their record to 16-11-0 vs. Arizona, 10-4 at home. In November 6-2.
- The Vikings tie an NFL record for most 100+ yard plays in a game.
- 1t) 2 Minnesota vs. Arizona, 11/20/2016 (Xavier Rhodes 100t INT/Cordarrelle Patterson 104t KO)

1t) 2 Dallas vs. Philadelphia, 10/14/1962 (Mike Gaechter 100t Interception/Amos Marsh 101t Kickoff)

- The Vikings set a team record for most 100+ yard plays in a game
- 1) 2 vs. Arizona, 11/20/2016 (100t interception, 104t kickoff)
- 2t) 1 vs. Green Bay, 10/27/2013 (109t kickoff)
- 2t) 1 @ Chicago, 9/15/2013 (105t kickoff)
- 2t) 1 @ Detroit, 11/11/2012 (105t kickoff)
- 2t) 1 @ Atlanta, 11/27/2011 (104t kickoff)
- Xavier Rhodes set a team record for longest interception return in team history.
- 1) 100t Xavier Rhodes vs. Arizona, 11/20/2016
- 2) 97t Reggie Rutland vs. L.A. Rams, 12/15/1991
- 3) 94t Walker Lee Ashley vs. Chicago, 12/19/1988
- Brian Robison moves into 10th place all-time in career QB sacks with 53.5 surpassing Keith Millard's 53.
- Harrison Smith moved into 2nd place for most QB Sacks by a defensive back in a career.
- 1) 9.5 Joey Browner, 1983-91
- 2t) 7.5 Harrison Smith, 2012-16
- 2t) 7.5 Robert Griffith, 1994-01
- 2t) 7.5 Karl Kassulke, 1963-72
- Cordarrelle Patterson tied a team record for most kick return touchdowns in a career.
- 1t) 5 Cordarrelle Patterson, 2014-16
- 1t) 5 Percy Harvin, 2009-12
- Chad Greenway becomes only the 7th linebacker in team history to play in 150 career games.
- 1) 202 Scott Studwell, 1977-90
- 2) 190 Roy Winston, 1962-76
- 3) 160 Matt Blair, 1974-85
- 4t) 157 Wally Hilgenberg, 1968-79
- 4t) 157 Fred McNeill, 1974-84
- 6) 156 Jeff Siemon, 1972-82
- 7) 150 Chad Greenway, 2007-16
- Terence Newman becomes the 16th cornerback in NFL history to play in 200 career games.



Total

ΩТ

LIONS 16, VIKINGS 13

At Ford Field November 24, 2016 Attendance – 64,793

		-	_	3	-	0.	iotai
VISITOR:	Minnesota Vikings	7	0	3	3	0	13
HOME:	Detroit Lions	7	3	0	6	0	16

Scoring Plays

Team	Qtr	Time	Play Description (Extra Point) (Drive Info)	Visitor	Home
Lions	1	7:14	A.Boldin 2 yd. pass from M.Stafford (M.Prater kick) (12-75, 7:46)	0	7
Vikings	1	0:40	M.Asiata 5 yd. run (K.Forbath kick) (12-75, 6:34)	7	7
Lions	2	6:45	M.Prater 29 yd. Field Goal (6-59, 3:05)	7	10
Vikings	3	7:03	K.Forbath 30 yd. Field Goal (5-49, 2:42)	10	10
Vikings	4	12:38	K.Forbath 28 yd. Field Goal (13-76, 7:36)	13	10
Lions	4	1:45	M.Prater 48 yd. Field Goal (10-68, 3:17)	13	13
Lions	4	0:00	M.Prater 40 yd. Field Goal (22, 0:30)	13	16

	VIKINGS	LIONS
First Downs	17	18
Rushes/Yards	16/82	19/94
Passing Yards	224	214
Punt Return/Yards	2/0	1/3
KO Return/Yards	1/20	2/49
Passes (A-C-I)	37-31-1	40-23-0
Times Sacked/Yards	0-0	2-18
Punts	4	4
Fumbles/Lost	0-0	0-0
Penalties/Yards	5-40	4-16
Possession Time	31:31	28:29

PASSING

VIKINGS – S. Bradford 31-37-224, 83.7%, 0 TD, 1 INT - 80.6 **LIONS** – M. Stafford 23-40-232, 57.5%, 1 TD, 0 INT

RUSHING

VIKINGS – J. McKinnon 9-31, M. Asiata 5-27, C. Patterson 1-22, Z. Line 1-2 LIONS – T.Riddick 9-45, M. Stafford 4-30, D. Washington 5-19, Z. Zenner1-0

RECEIVING

VIKINGS – K. Rudolph 9-64, A. Thielen 8-53, C. Patterson 5-15, J. McKinnon 3-45, M. Asiata 3-14, C. Johnson 2-12, R. Ellison 1-21

LIONS – A. Boldin 7-69, G. Tate 5-77, T. Riddick 5-13, M. Jones 4-54, A. Roberts 2-19

SACKS

VIKINGS – A. Barr 1.0 LIONS – None

TACKLES

VIKINGS – A. Sendejo 3-4-7, H. Smith 3-4-7, C. Munnerlyn 4-1-5, T. Waynes 4-1-5, E. Kendricks 4-1-5, A. Barr 4-1-5, C. Greenway 4-1-5, X. Rhodes 3-1-4, S. Stephen 1-2-3, A. Cole 2-0-2, B. Robison 2-0-2, E. Griffen 1-1-2, L. Joseph 1-1-2, D. Hunter 0-2-2

LIONS –T. Whitehead 11-1-12, T. Wilson 6-2-8, Q. Diggs 6-0-6, D. Slay 4-0-4, M. Killebrew 4-0-4, J. Bynes 3-1-4, G. Quin 2-2-4, A. Williams 1-3-4, R. Bush 0-3-3, A. Robinson 1-0-1, H. Ngata 1-0-1, N. Lawson 1-0-1, A. Zettel 0-1-1

INTERCEPTIONS

VIKINGS – None LIONS – D. Slay 1-20

GAME NOTES

- Sam Bradford set a NFL record for highest pass completion percentage on a Thanksgiving Day game.
- 1) 83.8 Sam Bradford, Minnesota vs. Detroit, 11/24/2016 2) 82.1 Peyton Manning, Indianapolis vs. Detroit, 11/25/2004
- Sam Bradford set a team record for highest pass completion
- **percentage on a Thanksgiving game. 1) 83.8 Sam Bradford, 11/24/2016**2) 76.2 Wade Wilson, 11/24/1988
- Sam Bradford's passing completion percentage ranks 2nd best vs. the Lions.
- 1) 85.2 Brett Favre, 9/20/2009
- 2) 83.8 Sam Bradford, 11/24/2016
- Sam Bradford set a team record for most pass completions in a season vs. the Lions.
- 1) 62 Sam Bradford, 2016
- 2) 54 Teddy Bridgewater, 2014
- Sam Bradford set a team record for most pass completions on a Thanksgiving game.
- 1) 31 Sam Bradford, 11/24/2016
- 2) 30 Warren Moon, 11/23/1995
- Kyle Rudolph tied a team record for most receptions on a Thanksgiving game.

1t) 9 Kyle Rudolph, 11/24/2016

1t) 9 Amp Lee, 11/23/1995

- · Adam Thielen caught a career high 8 receptions.
- Jeff Locke set a team record for highest punting average on a Thanksgiving game.
- 1) 48.8 Jeff Locke, 11/24/2016
- 2) 45.3 Bob Lee, 11/27/1969
- Jeff Locke set a team record for most punts inside the 20 on a Thanksgiving game.
- 1) 3 Jeff Locke, 11/24/2016
- 2) 1 Mitch Berger, 11/26/1998 last time



UPDATED PLAYER BIOS

- Includes Updated Career Statistics
- · Updated Coach and Player Bios Not Included in Media Guide



MACKENSIE ALEXANDER #20

POSITION: CORNERBACK **HEIGHT/WEIGHT:** 5-10/192 **DOB:** 11-12-93

HOMETOWN: IMMOKALEE, FL

COLLEGE: CLEMSON ACQUIRED: D2 (#54) '16 NFL SEASON: R VIKINGS SEASON: R

2016 GP/GS 11/0 Career GP/GS 11/0 Playoffs GP/GS 0/0

- Semifinalist for the Jim Thorpe Award and selected 2nd-team All-American in 2015.
- Declared for the NFL Draft following his redshirt sophomore season after leading Clemson to a National Championship Game berth against Alabama his final season at Clemson.
- Proud of his Haitian heritage, his parents moved to Florida in 1980 and earned their living in the fruit and citrus fields.

OFF THE FIELD Honored by Collier County, Florida, when June 28, 2016, was recognized as Mackensie Alexander Day to honor his success and charitable works...Twin brother, Mackenro, played at Auburn and Northeast Mississippi Community College before transferring to lowa State, where he currently plays...Born to Haitian immigrants in South Florida who picked tomatoes and oranges to provide for the family...Friends with Raiders 2016 1st-round selection S Karl Joseph and his family who also share the Haitian heritage...Teamed up with Adidas to donate \$10,000 worth of shoes to the Collier County Boys and Girls Club in his hometown just days after being drafted... Majored in parks, recreation and tourism.

PRO Totaled a career-high 3 tackles (all solo) at Washington (11/13/16)...Posted his 1st career PD vs. Houston (10/9/16)... Notched his 1st career tackle at Carolina (9/25/16)...Made his NFL debut at Tennessee (9/11/16)...Selected with the 54th overall pick in the 2016 NFL Draft...Teammates at Clemson in the defensive backfield with Vikings 7th-rounder Jayron Kearse...Was the 2nd of 9 Clemson Tigers to be picked in the 2016 draft, and 7 of the 9 Clemson selections were on the defensive side of the ball, including 3 DBs.

CATCH A TIGER

Mackensie Alexander was the third member of the Clemson draft class in 2016 that saw 9 Tigers get selected, the 2ndmost from a school behind Ohio State's 12. Alexander is the highest-drafted Clemson player by the Vikings in team history, and he marked the 4th time in the past 5 years the Vikings have selected a DB in the 1st or 2nd rounds of the Draft. Alexander was teammates with Vikings 7th-round pick safety Jayron Kearse in the Clemson defensive backfield

2016 DRAFTEES BY COLLEGE

Ohio State12	,
Clemson	i

ALEXANDER'S NFL TOTALS

				Specia						
YearGP/GS	Solo	Asst.	Total	Sacks	INTs	PBU	TFL	QBH	FF/FR	Teams
2016 (Min)11/0	5	1	6	0.0	0	1	0	0	0/0	1
Totals 11/0	5	- 1	6	0.0	n	1	n	n	0/0	1

SINGLE-GAME CAREER HIGHS

Tackle	.3	at Washington, 11/13/16
Solo Tackle	.3	at Washington, 11/13/16
Pass Defensed	. 1	vs. Houston, 10/9/16
Special Teams Tackle	. 1	at Tennessee, 9/11/16

2016 Competed from scrimmage and on special teams at Detroit (11/24)...Saw action on special teams vs. Arizona (11/20)...Set a career high with 3 tackles (all solo) while seeing extended action in the absence of Captain Munnerlyn at Washington (11/13)...Tabbed 1 solo tackle vs. Detroit (11/6)...Saw action on special teams at Chicago (10/31) and at Philadelphia (10/23)...Tallied 1 solo tackle and his 1st career PD vs. Houston (10/9)...Competed on special teams vs. NY Giants (10/3)...Posted his 1st career tackle at Carolina (9/25)... Competed on defense and special teams vs. Green Bay (9/18)... Notched 1 special teams tackle in his NFL debut at Tennessee (9/11).

COLLEGE Declared for the NFL Draft following his redshirt sophomore season...Allowed only 2 TDs in his collegiate career and none in his final 23 games...Key cog on the back end of 2 nationally ranked defenses in 2014 and '15...Named a semifinalist for the Jim Thorpe Award as well as selected 2nd-team All-American by the AP in his final season at Clemson...Recorded 4 tackles in the National Championship game against Alabama (1/11/16) before leaving the game with a hamstring injury... Had 30 tackles and 6 PBUs in his redshirt sophomore season in 2015...Was selected 1st-team freshman All-American by FWAA and Honorable Mention All-ACC by both the media and coaches in 2014...Had 22 tackles, 2 TFL, 6 PBUs and 1 FR in 13 games as a redshirt freshman...Redshirted in 2013 after suffering an injury in the preseason.

PREP Was rated the #4 overall player in the nation and #2 player in Florida by ESPN...Played in the U.S. Army All-American game...1st-team all state selection as a senior... Helped his Immokalee HS team to an 11-4 record and a berth in 5A title game in 2012...Totaled 139 tackles and 10 INTs in his HS career...Also ran track and wrestled...Rated in the top-15 wrestlers in Florida in his weight class.



MATT ASIATA #44

POSITION: RUNNING BACK HEIGHT/WEIGHT: 6-0/219 DOB: 7-24-87 HOMETOWN: SANTA ANA. CA COLLEGE: UTAH
ACQUIRED: FA '12
NFL SEASON: 5
VIKINGS SEASON: 5

2016 GP/GS 11/4 Career GP/GS 69/14 Playoffs GP/GS 2/0

- Worked in an industrial supply warehouse and continued to train and pursue his NFL dreams during 2011 season following his release by Vikings.
- Rushed for 3 TDs on 3 different occasions- vs. Philadelphia (12/15/13), vs. Atlanta (9/28/14) and vs. Washington (11/2/14)-2nd most by a Viking in a career trailing only Adrian Peterson who has accomplished the feat 5 times.

OFF THE FIELD Earned degree in criminal justice...Married to Tangi, couple has 5 children...While out of football for most of 2011, he worked in an industrial supply warehouse in Utah... Brother, Shawn, played RB at Utah.

PRO Has appeared in 69 games and started 14 in his career... Ranks 2nd in Vikings history by rushing for 3 TDs in 3 career games: vs. Philadelphia (12/15/13), vs. Atlanta (9/28/14) and vs. Washington (11/2/14)...Contributed primarily on special teams in 2015, recording a career-high 6 special teams tackles... Led team with 10 TDs (9 rushing, 1 receiving) while rushing for a career-best 570 yards in 2014, serving as the Vikings primary ball carrier in the absence of Adrian Peterson...Had 1st career start against Philadelphia (12/15/13) and rushed for 3 TDs...Ran for career-high 115 yards in the 2013 finale vs. Detroit (12/29/13), the final game played in the Metrodome...Signed by Vikings on 1/12/12...Spent part of opening week of 2011 on Vikings practice squad before his release on 9/7/11...Joined Vikings as a rookie free agent for 2011 training camp and preseason.

2016 Scored a rushing TD in his 3rd consecutive game, the longest streak of his career, finishing the contest with 27 yards on 5 carries and 14 yards on 3 catches at Detroit (11/24)... Capped a 5-play, 75-yard scoring drive with a 2-yard TD plunge, totaling 20 yard on 5 carries and adding a 7-yard reception vs. Arizona (11/20)...Rushed for his 15th career TD, 4th against the Redskins, totaling 13 yards on 9 carries at Washington (11/13)... Carried the ball 9 times for 27 yards and caught 2 passes for 14 yards vs. Detroit (11/6)...Registered 78 scrimmage yards (42 on 14 rushes and 36 on 2 receptions) at Chicago (10/31)...Gained 80 scrimmage yards - 55 on 12 carries and 25 on 6 receptions - at Philadelphia (10/23)...Secured the 2nd most receptions in his career, and the most since 12/14/14 at Detroit, against the Eagles...Notched his 14th career rushing TD, 7th from the 1-yard line, and totaled 55 yards on 14 carries (3.9 average) and 46 yards on 3 receptions (15.3 average) vs. Houston (10/9)...Scored a 1st quarter TD on a 1-yard rush, finishing with 6 yards on 6 carries, vs. NY Giants (10/3)...Recorded 6 carries for 15 yards and 1 reception for 4 yards at Carolina (9/25)...Posted 14 yards on 6 carries and 11 yards on 1 reception vs. Green Bay (9/18)...Gained 13 yards on 4 carries in the season-opener at Tennessee (9/11).

3RD TIME'S A CHARM

Matt Asiata has shown a nose for the end zone, posting 3 career games with 3 rushing TDs. The mark is 2nd best in Vikings history behind backfield mate Adrian Peterson, who has achieved the feat with his feet 5 times in the regular season. Asiata has 17 career rushing TDs on 330 carries, finding the end zone approximately every 19 attempts.

CAREER 3-TD RUSHING GAMES BY VIKINGS

Adrian Peterson	5
Matt Asiata	3
Church Foreman	7

2015 Played in all 16 games for the 2nd time in his career... Saw action in his 2nd career playoff game... A special teams contributor, corralling a career-high 6 special teams tackles... Had 29 carries for 112 yards yards (3.9 avg) and caught 19 passes for 132 yards (6.9 avg)... Tied his season best with 5 carries and had a season-high 28 rushing yards vs. Chicago (12/20/16).

2014 Appeared in 15 games and started a career-high 9...Set career highs and led the team in rushing attempts (164), rushing yards (570) and rushing TDs (9, 3rd in the NFL)...Recorded 3 rushing TDs vs. Atlanta (9/28) and vs. Washington (11/2), both wins...Caught a career-best 7 passes for a career-high 50 receiving yards at Detroit (12/14)...Rushed for a season-high 91 yards on 19 carries in the season finale win vs. Chicago (12/28).

2013 Played an integral part on special teams and filled in at RB late in the season due to injuries...Tied franchise record with 3 rushing T0s in 1st career start against Philadelphia (12/15)... Became the 1st NFL player since Daunte Culpepper (9/3/00) to rush for 3 TDs in his 1st career start...Had 30 carries for 51 yards vs. Philadelphia...Ran for a career-high 115 rushing yards on 14 carries in the season finale vs. Detroit (12/29).

2012 Saw action in all 16 regular season games and Wild Card playoff...Caught 1st career pass and returned a pair of kickoffs in season opener vs. Jacksonville (9/9)...Had 2 rushing attempts vs. Tennessee (10/7)...Made 53-man roster coming out of preseason after being out of football in 2011.

2011 Signed with the Vikings as an undrafted free agent after the lockout lifted and spent training camp and preseason with the club...Signed to practice squad on 9/5 and released from practice squad 2 days later...Spent rest of 2011 out of football.

COLLEGE Ended Utah career ranked 3rd in school history with 24 career rushing TDs...His 26 career TDs tied for 3rd in school history...Had 3 career 100-yard games...Ended tenure at Utah ranked 14th in career rushing yards with 1,748...Scored game-winning 3-yard TD against BYU as a senior...Ran for career-high 156 yards on 36 carries against Utah State in 2009...Ran for 12 TDs in 2008...Had 3 passing completions in 2008, throwing 2 for TDs...Broke leg in collegiate debut against Oregon State in 2007.

PREP Was a standout RB at Hunter High in West Valley, UT... Played basketball and football...Helped team win Utah Class SA state titles in football and basketball as a junior.

ASIATA'S 100-YARD GAME	
GAME	RUSHES-YDS-TDs
vs. Detroit, 12/29/13	14-115-0

ASIATA'S TOUCHDOWNS	
GAME	PLAY
vs. Philadelphia, 12/15/13	1 run, 1 run, 5 run
vs. New England, 9/14/14	25 pass
vs. Atlanta, 9/28/14	3 run, 6 run, 1 run
vs. Washington, 11/2/14	1 run, 7 run, 2 run
at Detroit, 12/14/14	
at Miami, 12/21/14	1 run, 5 run
vs. New York Giants, 10/3/16	1 run
vs. Houston Texans, 10/9/16	1 run
at Washington Redskins, 11/13/16	1 run
vs. Arizona, 11/20/16	2 run
at Detroit, 11/24/16	5 run
Total	18 (17 run, 1 pass)

ASIATA'S NFL TOTALS

		RU	SHING				RE	CEIVING			
YearGP/GS	No.	Yds.	Avg.	Lg	TD	No	Yds	Avg	Lg	TD	STT
2012 (Min)16/0	3	9	3.0	5	0	1	2	2.0	2	0	4
Playoffs1/0	0	0	0.0	0	0	0	0	0.0	0	0	0
2013 (Min)11/1	44	166	3.8	39	3	5	13	2.6	8	0	0
2014 (Min)15/9	164	570	3.5	19	9	44	312	7.1	41	1	1
2015 (Min)16/0	29	112	3.9	19	0	19	132	6.9	22	0	6
Playoffs1/0	0	0	0.0	0	0	1	13	13.0	13	0	0
2016 (Min)11/4	90	287	3.2	29	5	22	171	7.8	31	0	0
Total69/14	330	1,144	3.5	39	17	91	630	6.9	41	1	11
Playoffs2/0	0	0	0.0	0	0	1	13	13.0	13	0	0

Other: 9 KO Returns, 130 yards, 14.4 avg., 22 long

SINGLE-GAME CAREER HIGHS

Rushing Attempts.......... 30..... vs. Philadelphia, 12/15/13

Rushing Yards......115..... vs. Detroit, 12/29/13

Rushing TDs3..... vs. Philadelphia, 12/15/13; vs. Atlanta, 9/28/14; vs. Washington, 11/2/14

Long Rush39.... vs. Detroit, 12/29/13

Receptions......7..... at Detroit, 12/14/14

Long Reception 41..... at New Orleans, 9/21/14

Receiving Yards 50..... at Detroit, 12/14/14

ASIATA CAREER GAME-BY-GAME (*-start)

, , , , , , , , , , , , , , , , , , , ,		RUSHING					RECEIVING		
2012Att.	Yards	Avg.	Long	TD	No.	Yards	Avg.	Long	TD
9/9Jacksonville 0	0	0.0	0	0	1	2	2.0	2	0
10/7 Tennessee2	8	4.0	5	0	0	0	0.0	0	0
12/23 @ Houston1	1	1.0	1	0	0	0	0.0	0	0
Totals GP/GS: 16/0 3	9	3.0	5	0	1	2	2.0	2	0
PLAYOFFS									
1/5/13 @ Green Bay 0	0	0.0	0	0	0	0	0.0	0	0
2013Att.	Yards	Avg.	Long	TD	No.	Yards	Avg.	Long	TD
12/15 Philadelphia* 30	51	1.7	10	3	3	15	5.0	8	0
12/22 @ Cincinnati	INACTIVE								
12/29 Detroit	115	8.2	39	0	2	-2	-1.0	5	0
Totals GP/GS: 11/144	166	3.7	39	3	5	13	2.6	8	0
2014Att.	Yards	Avg.	Long	TD	No.	Yards	Avg.	Long	TD
9/7 @ St. Louis2	10	5.0	5	0	1	5	5.0	5	0
9/14 New England* 13	36	2.8	7	0	5	48	9.6	25t	1
9/21 @ New Orleans* 12	35	2.9	8	0	3	36	12	41	0
9/28 Atlanta*20	78	3.9	12	3	3	22	7.3	12	0
10/2 @ Green Bay*15	72	4.8	11	0	0	0	0.0	0	0
10/12 Detroit2	-5	-2.5	-2	0	1	18	18.0	18	0
10/19 @ Buffalo6	24	4.0	11	0	1	13	13.0	13	0
10/26 @ Tampa Bay 4	1	0.3	5	0	4	26	6.5	10	0
11/210	26	2.6	2.6	3	4	31	7.8	11	0
11/16 @ Chicago1	2	2.0	2	0	3	12	4.0	7	0
11/23 Green Bay	INACTIVE								
11/30 Carolina*14	52	3.7	8	0	4	5	1.3	4	0
12/7 NY Jets*19	54	2.8	8	0	3	10	3.3	6	0
12/14 @ Detroit*11	36	3.3	9	1	7	50	7.1	10	0
12/21 @ Miami*16	58	3.6	10	2	3	19	6.3	9	0
12/2819	91	4.8	19	0	2	17	8.5	10	0
Totals GP/GS: 15/9 164	570	3.5	19	9	44	312	7.1	41	1

	F	RUSHING				R	ECEIVING		
2015Att.	Yards	Avg.	Long	TD	No.	Yards	Avg.	Long	TD
9/14 @ San Francisco 1	4	4.0	4	0	2	28	14.0	21	0
9/202	8	4.0	6	0	0	0	0.0	0	0
9/27 San Diego2	10	5.0	8	0	2	5	2.5	6	0
10/4 at Denver1	3	3.0	3	0	0	0	0.0	0	0
10/185	27	5.4	11	0	1	8	8.0	8	0
10/25 @ Detroit 0	0	0.0	0	0	2	5	2.5	5	0
11/1 @ Chicago1	5	5.0	5	0	3	6	2.0	12	0
11/82	4	2.0	2	0	0	0	0.0	0	0
11/15 @ Oakland2	7	3.5	6	0	2	18	9.0	11	0
11/22 Green Bay 0	0	0.0	0	0	1	9	9.0	9	0
11/29 @ Atlanta1	3	3.0	3	0	3	17	5.7	8	0
12/62	-1	-0.5	3	0	0	0	0.0	0	0
12/10 @ Arizona 0	0	0.0	0	0	2	30	15.0	22	0
12/20 Chicago5	28	5.6	19	0	1	6	6.0	6	0
12/27 NY Giants5	14	2.8	7	0	0	0	0.0	0	0
1/3/16 @ Green Bay 0	0	0.0	0	0	0	0	0.0	0	0
Totals GP/GS: 16/029	112	3.9	19	0	19	132	6.9	22	0
PLAYOFFS									
1/10/16 Seattle 0	0	0.0	0	0	1	13	13.0	13	0
2016Att.	Yards	Avg.	Long	TD	No.	Yards	Avg.	Long	TD
9/11 @ Tennessee 4	13	3.3	6	0	0	0	0.0	0	0
9/186	14	2.3	12	0	1	11	11.0	11	0
9/25 @ Carolina*6	15	2.5	8	0	1	4	4.0	4	0
10/36	6	1.0	4	1	2	12	6.0	7	0
10/9 vs. Houston14	55	3.9	8	1	3	46	15.3	23	0
10/23 @ Philadelphia* 12	55	4.6	29	0	12	55	4.6	29	0
10/31 @ Chicago*14	42	3.0	7	0	2	36	18.0	31	0
11/69	27	3.0	8	0	2	14	7.0	9	0
11/13 @ Washington9	13	1.4	6	1	1	2	2.0	2	0
11/205	20	4.0	9	1	1	7	7.0	7	0
11/24 @ Detroit5	27	5.4	15	1	3	14	4.7	6	0
12/1vs. Dallas									
12/11 @ Jacksonville									
12/18 vs. Indianapolis									
12/24 @ Green Bay									
1/1/17 vs. Chicago									
Totals GP/GS: 10/490	287	3.2	29	5	22	171	7.8	31	0



STERLING BAILEY #95

POSITION: DEFENSIVE TACKLE HEIGHT/WEIGHT: 6-4/300 DOB: 9-13-92 HOMETOWN: GAINESVILLE, GA COLLEGE: GEORGIA ACQUIRED: PS '16 NFL SEASON: R VIKINGS SEASON: R

2016 GP/GS	Career GP/GS	Playoffs GP/GS
PS	0/0	0/0

• Compiled 108 tackles (35 solo), 2.5 sacks and 7 PD in 42 games (19 starts) during his 4-year career at Georgia.

OFF THE FIELD Majored in history at Georgia.

PRO Joined Minnesota's practice squad on 10/25/16 after spending time with Seattle and Indianapolis...Originally signed with the Colts as a rookie free agent on 5/2/16.

2016 Joined the Vikings practice squad on 10/25 following his release from the Seahawks practice squad on 10/18...Signed to Seattle's practice squad on 10/4 after spending the offseason and training camp with Indianapolis...Originally signed by the Colts as a rookie free agent on 5/2.

COLLEGE Competed in 42 games (19 starts) at Georgia, totaling 108 tackles (35 solo), 2.5 sacks and 7 PD...Saw action in 13 games (10 starts) and was a team captain, earning the Coaches' Leadership Award, as a senior in 2015...Finished the season with 46 tackles, 2 TFL and 1 sack...Played in 13 games (1 start) and compiled 27 tackles in 2014...Played in 12 games (9 starts) in 2013, finishing with 34 tackles and 1 sack...Saw action in 3 games in 2012 and redshirted the 2011 campaign.

PREP Attended East Hall High School in Gainesville, Ga, where he was named to the SuperPrep All-America team and All-Dixie teams...Played in the U.S. Army All-American Bowl as a senior and was named to the Atlanta Journal Constitution Top 50... Voted a team captain as a junior and senior...Participated in the 2010 Georgia Olympics (shot put)...Also played basketball and participated in track and field for East Hall.



ANTHONY BARR #55

POSITION: LINEBACKER
HEIGHT/WEIGHT: 6-5/255
DOB: 3-18-92
HOMETOWN: SAN PEDRO, CA

COLLEGE: UCLA
ACQUIRED: D1a (#9) '14
NFL SEASON: 3
VIKINGS SEASON: 3

2016 GP/GS

Career GP/GS 37/37 Playoffs GP/GS 1/1

- 11/11 37/37 1/1

 Started all 37 games in which he has appeared and helped
- lead the NFL's 5th-ranked scoring defense in 2015 (18.9 ppg).

 The 2nd-highest LB drafted by Vikings, behind only Hall of Famer Chris Doleman at #4 in 1985, who later moved to DE.

OFF THE FIELD Majored in business...Launched the Anthony Barr Foundation to benefit single mothers...Collegiate roommate of Vikings LB Eric Kendricks...Father, Tony Brooks, was a 4th-round draft pick RB by the Philadelphia Eagles in 1992 out of Notre Dame...Has 3 uncles who also played in the NFL.

HONOR5 Selected to 2015 **Pro Bowl...**Named **NFC Defensive Player of the Week** for game at Tampa Bay (10/26/14).

PRO Has started all 37 games in which he has appeared...Key cog to a defense that ranked 5th in points allowed (18.9) in 2015...Earned Pro Bowl recognition after posting 80 tackles, 3.5 sacks and 3 FF in 2015...Snared 1st career INT off future Hall of Famer Peyton Manning at Denver (10/4/15)...Ranked 6th in Vikings history for tackles by a rookie with 99 stops...Started 12 games before going on injured reserve (12/27/15), the 3rd-most starts by a rookie LB in team history...Notched the 1st gamewinning FR-TD in OT in club history at Tampa Bay (10/26/14), forcing, recovering and returning the fumble 27 yards for the score on 1st play from scrimmage of the OT period...Selected with the #9 overall pick in 2014 NFL Draft after Minnesota traded from #8 to #9 with Cleveland...The 2nd-highest drafted LB in Vikings history, behind only Chris Doleman at #4 in 1985.

2016 Notched 5 tackles (4 solo), 1 TFL, 1 sack and 3 QBHs at Detroit (11/24)...Led Minnesota's LBs with 7 tackles (4 solo) vs. Arizona (11/20)...Tied a team high with 7 tackles (6 solo), 1 TFL and 1 PD at Washington, (11/13)...Registered a team-high 10 tackles (7 solo), 1 TFL and 1 QBH vs. Detroit (11/6)...Tallied 4 tackles (3 solo) at Chicago (10/31)...Registered 5 tackles (4 solo), 1 QBH and 1 TR - part of 4 Eagles turnovers on the day - at Philadelphia (10/23)...Notched 3 tackles (2 solo) and 4 QBHs vs. Houston (10/9)...Posted 3 tackles (all solo) and 1 PD vs. NY Giants (10/3)...Totaled 11 tackles (9 solo), 1.0 TFL, 1.0 sack and 2 QBHs at Carolina (9/25)...Tallied 3 tackles (2 solo) and 1 QBH vs. Green Bay (9/18)...Recorded 3 tackles (2 solo), 3 QBHs and 1 PD at Tennessee (9/11).

2015 Started 14 games and helped the Vikings defense rank 5th in scoring (18.9)...Named to Pro Bowl...Started the Wild Card playoff game vs. Seattle (1/10/16), recording 4 tackles and a QB hurry in his 1st playoff game...Totaled 80 tackles, 3.5 sacks, 6 TFLs, 12 QB hurries, 3 FFs, 1 INT and 7 PDs in his sophomore campaign...Set a new career best with 12 tackles in Week 1 at San Francisco (9/14)...Registered 1st sack of the season on Philip Rivers in Week 3 vs. San Diego (9/27)...Snagged 1st career INT at Denver (10/4) when grabbing a Peyton Manning pass and returning it 32 yards... Had a half-sack at Detroit (10/25)... Sacked Matt Ryan for the 2nd time in his career and totaled 9 tackles, 2 TFLs, 1.0 sack, 2 FFs and 1 PD at Atlanta (11/29)... Chased down Falcons RB Tevin Coleman and recorded his 1st of a career-high 2 FFs early in the contest on a huge momentumshifting play, punching the ball out from behind that was recovered by S Antone Exum...In the NFC North-clinching win at Green Bay (1/3/16), had 5 tackles, 2 TFLs, 1.0 sack and had a PD on Aaron Rodgers last-second hail mary attempt.

2014 Named to analyst Gil Brandt's NFL.com All-Rookie team...Started season opener at St. Louis (9/7), the lone rookie starter for the Vikings...Placed on injured reserve on 12/27... Ended season ranked 4th on team with 99 tackles, 2nd among Vikings LBs behind Chad Greenway...Started all 12 games he played, the 3rd-most starts in team history by a rookie LB... Scored game-winning TD at Tampa Bay (10/26) with a 27-yard FR TD on the 1st play from scrimmage of OT, marking the 1st time in team history an OT game was won on a defensive TD and only the 4th time in NFL history an OT game was won on a FR...Totaled 9 tackles, 1.0 sack, 3 QB hurries, 1 FF, 1 FR and 1 PD and was named NFC Defensive Player of the Week for game at Tampa Bay...Notched 11 tackles vs. New England (9/14).... Notched 1st career sack at New Orleans (9/21) and had 10 tackles...Sacked Falcons QB Matt Ryan vs. Atlanta (9/28) late in 4th quarter and recorded 10 tackles that game...Had a pair of FRs at Buffalo (10/19), nearly tying the Vikings record of 3 FRs in a game...Notched sack vs. Washington (11/2)....Inactive for game vs. NY Jets (12/7) and at Detroit (12/14) with knee injury.

COLLEGE Started 37 of his 51 career games for Bruins, 10 as a FB early in his career and 27 at LB...Earned All-America praise as a junior and senior...Capped collegiate career with consensus All-America honors as a senior in 2013 and unanimous All-Pac 12 honors...Earned All-America from Walter Camp, AFCA, USA Today, among others...UCLA defensive MVP and team captain...Was a finalist for Butkus, Lombardi and Bednarik Awards as a senior...Ranked 2nd in country with 4 FRs and 5th in country with 5 FFs...Notched 3 FFs against Nebraska in 2013...Was 2nd-Team All-American by Associated Press as a junior in 2012...Named 1st-Team All-Pac 12 as a junior...Ranked 8th in country with 13.5 sacks...Ranked 2nd on team with 83 tackles...Had 8 tackles and 1.5 sacks against Stanford in Pac-12 Championship Game...Had 9 tackles in Holiday Bowl against Baylor...Began his UCLA career as a FB...Started 7 games as a sophomore blocking back and scored his 1st TDs...Started 4 of his 12 games as a freshman, earning the team Rookie of the Year award.

PREP Was ranked the best athlete in the country as a senior at Loyola High (Los Angeles) by Torn Lemming and Max Preps... Selected to US Army All-America game but could not participate...Rivals had him ranked 5th-best athlete and Scout.com ranked him 10th among LBs...Missed majority of senior season with ankle injury...Earned All-State RB honors with 1,890 yards and 20 TDs as a junior...Standout in track.

RAISING THE BARR

Despite only playing 12 games during his rookie campaign, LB Anthony Barr was 5th in franchise history among rookies in tackles with 99. Barr notched the 1st-ever defensive TD to win a game in OT in Vikings history at Tampa Bay in 2014.

MOST TACKLES BY A VIKINGS ROOKIE	TACKLES
Harrison Smith, S, 2012	129
Rip Hawkins, LB, 1961	126
Chris Doleman, LB, 1985	109
Eric Kendricks, LB, 2015	105
Tim Newton, DT, 1985	102
Anthony Barr, LB, 2014	99
SACKS IN A SEASON BY VIKINGS ROOKIE LBs	SACKS
Dwayne Rudd, 1997	5.0
Anthony Barr, 2014	4.0

BARR'S INTERCEPTION		
GAME at Denver, 10/4/15	QB	INT (Yds)
at Denver, 10/4/15	Peyton Manr	ning 1 (32)
Total		1 (32)

BARR'S SACKS		
GAME	QB	SACKS
at New Orleans, 9/21/14	. Drew Brees	1.0
vs. Atlanta, 9/28/14	. Matt Ryan	1.0
at Tampa Bay, 10/26/14	. Mike Glennon	1.0
vs. Washington, 11/2/14	. Robert Griffin III	1.0
vs. San Diego, 9/27/15	. Philip Rivers	1.0
at Detroit, 10/25/15	. Matthew Stafford	0.5
at Atlanta, 11/29/15	. Matt Ryan	1.0
at Green Bay, 1/3/16	. Aaron Rodgers	1.0
at Carolina, 9/25/16	. Cam Newton	1.0
at Detroit, 11/24/16	. Matthew Stafford	1.0
Total		9.5

GIVING BACK TO GIVING MOMS

The Anthony Barr Foundation was launched in spring 2016 as a way to provide support to single mothers through childcare assistance and providing scholarship funds for mothers wishing to continue their education. Barr was raised by his single mother, Lori, and took advantage of his platform as an NFL player to help give back. "As a young child, I witnessed my mother work hard to put herself through college after having me when she was only 19 years old. She worked as a classroom assistant in the morning hours, went to school in the afternoon, and waited tables at night. Even so, she still had to take out student loans to pay for college, loans she is still paying off today."



BARR'S NEL TOTALS

	Tacki	es								Special
YearGP/GS	Solo	Asst.	Total	Sacks	INTs	PBU	TFL	QBH	FF/FR	Teams
2014 12/12	72	27	99	4.0	0	3	4.0	13	2/3	0
201514/14	61	19	80	3.5	1 (32)	7	6.0	12	3/0	0
Playoffs1/1	3	1	4	0.0	0	0	0.0	1	0/0	0
2016 11/11	46	15	61	2.0	0	3	4.0	16	0/1	0
Totals37/37	179	61	240	9.5	1 (32)	13	14.0	41	5/4	0
Playoffs 1/1	3	1	4	0.0	0	0	0.0	1	0/0	0

SINGLE-GAME CAREER HIGHS

Tackles	. 12	. at San Francisco, 9/14/15
Solo Tackles	.10	. at St. Louis, 9/7/14; at San Francisco, 9/14/15
Sack	1.0	. 8x, last at Detroit, 11/24/16
QB Hurries	4	. vs. Houston, 10/9/16
Tackles For Loss	2	vs. Washington, 11/2/14; at Atlanta, 11/29/15; at Green Bay 1/3/16
Pass Defensed	1	. 13x, last at Washington, 11/13/16
Forced Fumbles	2	. at Atlanta, 11/29/15
Fumble Recoveries	2	at Buffalo, 10/19/14
Touchdown	1	. at Tampa Bay, 10/26/14 (27 FR)



The Vikings had 5 players in Hawaii for the Pro Bowl following the 2015 season: QB Teddy Bridgewater, RB Adrian Peterson, LB Anthony Barr, DE Everson Griffen and 5 Harrison Smith. Barr and Bridgewater were both 1st-round draft picks by the Vikings in 2014, while Peterson was a 1st-rounder in 2007, 5mith in 2012 and Griffen was a 4th-rounder in 2010. The Vikings have 11 players (Treadwell, Waynes, Bridgewater, Barr, Patterson, Rhodes, Floyd, Smith, Kalil, Peterson, Greenway) on the 2016 roster who were selected by the club in the 1st round and 4 other players who were 1st-round draft picks by their original clubs (Terence Newman - Dallas, Andre Smith - Cincinnati, Jake Long - Miami and Sam Bradford - St. Louis).



WILLIE BEAVERS #64

POSITION: GUARD HEIGHT/WEIGHT: 6-5/322 DOB: 10-2-93

HOMETOWN: SOUTHFIELD, MI

COLLEGE: WESTERN MICHIGAN ACOUIRED: D4 (#121) '16

NEL SEASON: R VIKINGS SEASON: R

2016 GP/GS Career GP/GS

Plavoffs GP/GS 0/0

- · Shares Western Michigan alma mater with Vikings alums Bob Lurtsema and Greg Jennings.
- · Originally committed to Illinois as a defensive lineman but eventually signed with WMU as offensive lineman.

OFF THE FIELD Majored in business...Grew up a Lions fan in Southfield, MI.

PRO Saw his 1st NFL action on Thanksgiving Day at Detroit (11/24/16)...The lone offensive lineman the Vikings drafted in 2016...2nd Western Michigan player the Vikings have selected in the history of the franchise, joining DE Bill Slater in the 7th round of 1972...Was 1 of 2 Western Michigan players drafted in 2016, joining WR Daniel Braverman (Chicago Bears)...Taken with 4th-round draft pick (#121 overall).

2016 Made his NFL debut at RT for an injured Jeremiah Sirles and played 8 offensive snaps at Detroit (11/24)...Active but did not play vs. Arizona (11/20)...Inactive at Washington (11/13)... Active but did not play vs. Detroit (11/6), at Chicago (10/31) and vs. Houston (10/9)...Inactive at Philadelphia (10/23) and vs. NY Giants (10/3)...Elevated to the Vikings active roster on 9/27... Joined the Vikings practice squad on 9/4.

COLLEGE Full-time starter in his final 3 seasons at Western Michigan, started 40 consecutive games from the end of his redshirt freshman season through his final game...Did not miss a start once he moved into the lineup...Selected to participate in Senior Bowl...Started all 13 games as a senior at LT en route to 1st-Team All-MAC honors...Keved Broncos to an 8-5 mark and a win over Middle Tennessee State in the Bahamas Bowl, the 1st bowl win in Western Michigan program history...Helped pave the way for rushing attack that averaged 204.6 yards per game, 2nd-best mark in the MAC in 2015...Started all 13 games in 2014 as a junior at LT and earned 2nd-Team All-MAC honors...Helped Broncos post an 8-5 mark as a junior and play in Famous Idaho Potato Bowl, falling to Boise State...WMU had the top RB in the MAC with Jarvion Franklin...As a sophomore, started all 12 games...As a redshirt freshman in 2012, played in 8 games and earned 2 starts...Made 1st career start vs. Northern Illinois in 2012...Redshirted in 2011 as a freshman.

PREP Standout at Southfield-Lathrop High School in suburban Detroit...Earned Honorable Mention All-Conference as sophomore, junior and senior...Ranked as #30 recruit in the state by Rivals.com...Consensus 3-star recruit.

VIKINGS ORIGINAL STARTING LINEUP

The Vikings have seen the NFL change dramatically over the years. The players who started the upset win over Chicago in the 1961 opener were a mix of future stars and aging veterans who were embarking on a new adventure with the NFL's fledgling franchise. The team started veteran signal-caller George Shaw instead of rookie phenom Fran Tarkenton, a footnote in history to Tarkenton's Hall of Fame career. Tarkenton came off the bench late in the 1st quarter to spearhead the Vikings to a win over the same Bears club that posted a dominating 30-7 win only two weeks prior in a preseason game played in Cedar Rapids, IA.

Tarkenton thew 4 TD passes and hit on 17-of-23 for 250 yards. The Vikings opened the scoring in the game with a Mike Mercer FG. Tarkenton connected with Bob Schnelker on the 1st TD pass of his career on a 14-yard toss. Tarkenton went on to throw TDs to Jerry Reichow from 29 yards, Hugh McElhenny from a yard out and ran for a 3-yard TD himself on a QB keeper. He rounded out the day with a 2-yard TD pass to Dave Middleton, and the upstart Vikings notched a 37-13 win.

VIKINGS STARTING LINEUP IN 1961 OPENER VS. CHICAGO

Dave Middelton 6-1 190 7th Voar Auburg

VVR Dave Middelton, 6-1, 190, 7th Year, Audurn
LTGrady Alderman, 6-3, 235, 2nd Year, Detroit
LGGerry Huth, 5-11, 228, 4th Year, Wake Forest
CBill Lapham, 6-3, 250, 2nd Year, Iowa
RG Mike Rabold, 6-2, 240, 3rd Year, Indiana
RTFrank Youso, 6-4, 260, 4th Year, Minnesota
TEBob Schnelker, 6-4, 215, 9th Year, Bowling Green
WR Dick Haley, 5-10, 195, 2nd Year, Pittsburgh
QBGeorge Shaw, 6-0, 185, 7th Year, Oregon
HB Hugh McElhenny, 6-1, 190, 10th Year, Washington
FBMel Triplett, 6-1, 215, 7th Year, Toledo
DE Jim Marshall, 6-3, 230, 2nd Year, Ohio State
DE Jim Marshall, 6-3, 230, 2nd Year, Ohio State DT Bill Bishop, 6-4, 250, 10th Year, North Texas State
DT Bill Bishop, 6-4, 250, 10th Year, North Texas State
DT Bill Bishop, 6-4, 250, 10th Year, North Texas State DT Ed Culpepper, 6-1, 255, 4th Year, Alabama
DTBill Bishop, 6-4, 250, 10th Year, North Texas State DTEd Culpepper, 6-1, 255, 4th Year, Alabama DEDon Joyce, 6-3, 255, 11th Year, Tulane
DT Bill Bishop, 6-4, 250, 10th Year, North Texas State DT Ed Culpepper, 6-1, 255, 4th Year, Alabama DE Don Joyce, 6-3, 255, 11th Year, Tulane LB Dick Grecni, 6-1, 230, Rookie, Ohio
DT Bill Bishop, 6-4, 250, 10th Year, North Texas State DT Ed Culpepper, 6-1, 255, 4th Year, Alabama DE Don Joyce, 6-3, 255, 11th Year, Tulane LB Dick Grecni, 6-1, 230, Rookie, Ohio LB Rip Hawkins, 6-3, 230, Rookie, North Carolina
DT Bill Bishop, 6-4, 250, 10th Year, North Texas State DT Ed Culpepper, 6-1, 255, 4th Year, Alabama DE Don Joyce, 6-3, 255, 11th Year, Tulane LB Dick Grecni, 6-1, 230, Rookie, Ohio LB Rip Hawkins, 6-3, 230, Rookie, North Carolina LB Clancy Osborne, 6-3, 217, 3rd Year, Arizona State CB Jack Morris, 6-0, 190, 4th Year, Oregon CB Dick Pesonen, 6-0, 190, 2nd Year, Minnesota-Duluth
DT Bill Bishop, 6-4, 250, 10th Year, North Texas State DT Ed Culpepper, 6-1, 255, 4th Year, Alabama DE Don Joyce, 6-3, 255, 1th Year, Tulane LB Dick Grecni, 6-1, 230, Rookie, Ohio LB Rip Hawkins, 6-3, 230, Rookie, North Carolina LB Clancy Osborne, 6-3, 217, 3rd Year, Arizona State CB Jack Morris, 6-0, 190, 4th Year, Oregon
DT Bill Bishop, 6-4, 250, 10th Year, North Texas State DT Ed Culpepper, 6-1, 255, 4th Year, Alabama DE Don Joyce, 6-3, 255, 11th Year, Tulane LB Dick Grecni, 6-1, 230, Rookie, Ohio LB Rip Hawkins, 6-3, 230, Rookie, North Carolina LB Clancy Osborne, 6-3, 217, 3rd Year, Arizona State CB Jack Morris, 6-0, 190, 4th Year, Oregon CB Dick Pesonen, 6-0, 190, 2nd Year, Minnesota-Duluth





JOE BERGER #61

POSITION: CENTER/GUARD HEIGHT/WEIGHT: 6-5/305 DOB: 5-25-82 HOMETOWN: NEWAYGO, MI COLLEGE: MICHIGAN TECH ACQUIRED: FA '11 NFL SEASON: 12 VIKINGS SEASON: 6

 2016 GP/GS
 Career GP/GS
 Playoffs GP/GS

 11/11
 126/65 (4/0-DAL; 34/20-MIA; 88/45-MIN)
 2/1-MIN

- Vikings senior statesman on offense line, is in his 12th NFL season and 6th with the Vikings in 2016.
- Played his 83rd-consecutive game (now 88) as a Viking at Philadelphia (10/23/16), moving into 2nd place all time among centers in franchise history (Mick Tingelhoff – 240).
- Started all 16 games and the playoff game at center in 2015, his 1st season starting every game.

OFF THE FIELD Earned mechanical engineering degree from Michigan Tech...Married to Abigail, the couple has 4 children and are active supporters of adoption and adoption family causes...Couple has 2 adopted and 2 biological children...Active with *Team Keegan*, a childhood cancer foundation that sends get-well packages to young patients across the country...Enjoys building furniture and woodworking projects along with trap shooting in his free time...Restored a 1953 Studebaker truck... Avid outdoorsman, enjoys hunting and fishing in his free time.

PRO Has appeared in 88 games, making 45 starts, over the past 6 seasons for Vikings...Has started games at RG, LG and C during his Vikings tenure...His 16 regular season starts and playoff start during the Vikings 2015 run to the NFC North title at center were a career-high...Started his 1st career playoff game in Wild Card matchup vs. Seattle (1/10/16) and both career playoffs games he has played in have been with the Vikings...Helped pave the way for Adrian Peterson to lead the NFL in rushing in 2015 with 1,485 yards...Acquired by Vikings on 9/12/11...Competed in 31 games, making 20 starts, from 2009-11 for Miami under Minnesota's current Offensive Line Coach Tony Sparano, who led the Dolphins from 2008-11... Signed as an unrestricted free agent on 2/27/09 by Miami from Dallas... Spent final part of 2006, 2007 and 2008 seasons with Dallas after being claimed off waivers from Miami on 11/24/06... Played in Dallas when Mike Zimmer was Cowboys defensive coordinator...Saw action in final 3 games as a rookie with Miami in 2005 after spending opening 11 games of season inactive... Joined Miami after being signed off Carolina practice squad on 9/7/05...Waived by Carolina on 9/3/05 and signed to Panthers practice squad the following day before being signed by Miami to 53-man roster...Spent training camp and preseason with Carolina in 2005 after being drafted in 6th round (#183).

2016 Started at center for an O-line that did not allow a sack, helping Sam Bradford complete 31 of 37 passes, before leaving the game due to injury at Detroit (11/24)...Started at center vs. Arizona (11/20) and at Washington (11/13)...Started at center and notched 1 special teams tackle vs. Detroit (11/6)...Started at center at Chiacgo (10/31)...Made his 83rd-consecutive start, 2nd all time in franchise history among centers (Mick Tingelhoff – 240), at Philadelphia (10/23)...Started at center vs. Houston (10/9)...Started at center for an O-line that helped total 104 rushing yards and did not allow a sack vs. NY Giants (10/3)... Started at center at Carolina (9/25) and vs. Green Bay (9/18)... Started at center for an O-line that did not permit a sack at Tennessee (9/11).

2015 Stepped into starting lineup at C for all 16 games and the Wild Card Playoffs...Started every game in a season for the 1st time in his career...Helped Adrian Peterson lead the NFL in rushing for the 3rd time in his career, notching 1,485 yards and powering the Vikings to the NFC North title with an 11-5 mark and earning a home Wild Card playoff game...Vikings posted the #4 rushing offense in the NFL...Part of a shuffled offensive line that was hit by preseason injuries, taking regular starters John Sullivan (C) and Phil Loadholt (RT) away for the season... The Vikings line was the only in the NFL to start all 16 games as a unit (Kalil- LT, Fusco-LG, Berger-C, Harris-RG, Clemmings-RT)...The group helped Peterson earn 2015 FedEx Ground Player of the Year after claiming the weekly FedEx Ground award twice during the season: at Oakland (11/15) and at Atlanta (11/29)... Peterson was named NFC Offensive Player of the Month for November when he ran for 634 yards and 5 TDs, setting a club record for most yards rushing in November as the team went 4-1 in the month...Peterson rumbled for 203 yards in a win at Oakland (11/15), the 6th time in his career he broke the 200-yard plateau, tving him with O.I. Simpson for the NFL record.

2014 Started the final 9 games at RG after starter Brandon Fusco was placed on IR...Team went 5-4 in his starts... Appeared in all 16 games...Finished the season having played in 61 consecutive games...Protected QB Teddy Bridgewater on his way to the most productive season by a rookie QB in team history...Blocked for RB Jerick McKinnon's 103-rushing yard effort against one of the NFL's best run defenses at Buffalo (10/19).

2013 Appeared in all 16 games, starting 2, contributing on specials teams and providing depth along the offensive line... Started at LG and RG in place of injured starters Charlie Johnson and Brandon Fusco, respectively, vs. Washington (11/7) and vs. Philadelphia (12/15)...Helped backup RB Matt Asiata tie the Vikings record with a 3-TD rushing day in upset win over playoff-bound Eagles...Vikings won both games he started... Played integral role on kickoff return unit that helped rookie WR/KR Cordarrelle Patterson set team records for return yards, return average and return TDs...Team led the NFL in average starting field position after kickoffs (27.2).

2012 Played in all 16 games and saw his 1st career playoff action in Wild Card game at Green Bay (1/5/13)...Primarily played on special teams but saw action on offensive line vs. Tennessee (10/7) and vs. Detroit (11/11)...Regular on KO return unit that ranked among NFL leaders in KO return average and was tied for 3rd in the NFL with 6 KO returns of 40+ yards.

2011 Saw time in 13 games with 7 starts...Started at C, RG and LG during season, opening 1 game at C, 4 at RG and 2 at LG... Started his 1st game of the season at C vs. Green Bay (10/23), the 1st start of rookie QB Christian Ponder's career...Saw 1st extended action of season at Chicago (10/16), replacing injured starter John Sullivan at C in the 2nd half...Started 4-game span at RG in place of starter Anthony Herrera, the 1st of the 4 games coming at Carolina (10/30)...Started final 2 games of season at LG in place of starter Steve Hutchinson...Signed by Vikings on 9/12, a day after the season opener at San Diego...Spent training camp and preseason with Miami.

2010 Saw time in 15 games with Miami with career-high 14 starts at C...Started opening 9 games of the season...Missed lone game of season vs. Chicago (11/18) with knee injury.

2009 Started final 6 games of season at C for Miami...Earned 1st career start at Buffalo (11/29)...Played in all 16 games.

2008 Saw time on special teams for Dallas in opening 3 games of the season...Inactive for the final 11 games.

2007 Played in 1 game, the regular season finale, at Washington (12/30)...Inactive for 13 games...Dressed but did not play in 2 games...Was inactive for playoff game.

2006 Spent time with Miami and Dallas during season...Was inactive for all 16 games during season between the 2 clubs... Inactive in 11 games with Miami and 5 with Dallas after being claimed off waivers from Miami on 11/24.

STEADY AT CENTER

Joe Berger competed in his 83rd-consecutive game as a Viking at Philadelphia (10/23/16), marking the 2nd longest streak among centers in franchise history. Only Pro Football Hall of Fame inductee and Vikings Ring of Honor member Mick Tingelhoff has played in more consecutive games than Berger with 240.

MOST CONSECUTIVE GAMES PLAYED BY A VIKINGS CENTER

PLAYER. DATE RANGE	CONSECUTIVE GP
Mick Tingelhoff, 9/16/1962 - 12/17/1978	240
Joe Berger, 10/2/2011 - Present	88
Dennis Swilley, 10/22/1978 - 12/17/1983	82

R U D-2?

The Vikings have several key contributors who have been fighting an uphill battle after playing collegiality at smaller Division II institutions. Joe Berger is the Vikings leader among the small-school players with 126 career games and 65 starts.

DIVISION II VIKINGS

PLAYER, SCHOOL	CAREER GP/GS
Joe Berger, C/G, Michigan Tech	126/65
Brandon Fusco, G, Slippery Rock	64/61
Adam Thielen, Minnesota State, Mankato	43/10
Charles Johnson, WR, Grand Valley State	34/14
Edmond Robinson, LB, Newberry	17/2
C.J. Ham, RB, Augustana	Practice Squad

2005 Saw action in 3 games as a rookie with Miami, each of the final 3 contests...Inactive in 12 games for the Dolphins... Signed off Carolina practice squad to Miami's 53-man roster in Week 1 of season on 9/7...Waived following preseason by Carolina and signed to Panthers practice squad the following day on 9/4...Originally drafted in 6th round (#183) by Carolina.

COLLEGE Was a 28-game starter at Michigan Tech at RT... Earned 1st-Team All-Great Lakes Intercollegiate Conference honors as a junior and senior...Earned Jim Langer Award as the top lineman in the Cactus Bowl, the Division II all-star game... Started 3 games as a redshirt freshman in 2001 at LT.

PREP Earned All-Conference honors and Academic All-State as a senior...Played 2 seasons of football at Newaygo High in Michigan...Served as team captain as a senior...Competed in field events on track team.

BERGER'S CAREER GAMES/STARTS	
Year	GP/GS
2005 (Mia)	3/0
2006 (Mia/Dal)	0/0
2007 (Dal)	1/0
2008 (Dal)	
2009 (Mia)	16/6
2010 (Mia)	
2011 (Min)	13/7
2012 (Min)	
Playoffs	1/0
2013 (Min)	
2014 (Min)	16/9
2015 (Min)	
Playoffs	1/1
2016 (Min)	
Totals	126/65
Playoffs	2/1





ALEX BOONE #76

POSITION: GUARD
HEIGHT/WEIGHT: 6-8/310
DOB: 5-4-87
HOMETOWN: LAKEWOOD. OH

COLLEGE: OHIO STATE ACQUIRED: FA '16 NFL SEASON: 7 VIKINGS SEASON: 1

2016 GP/GS

Career GP/GS 87/69 (77/59-SF; 10/10-MIN) Playoffs GP/GS 8/6-SF

- · Started Super Bowl XLVII for 49ers against Baltimore.
- Entered NFL as a rookie free agent with San Francisco in 2009.
- · Active supporter of veterans causes and military charities.

OFF THE FIELD Majored in history at OSU...Married to Dana, the couple has 3 children...Visited the Minneapolis Veterans Affairs Medical Center with teammates in November 2016... The San Francisco Zoo named a rhinoceros Boone in his honor... Sought out mentorship from former NFL lineman and fellow Cleveland native LeCharles Bentley early in his NFL career and continues his offseason training with him in Arizona...Has a brother who served in Marine Corps and has a special affection for military charities and programs.

PRO Joined Vikings as a priority free agent acquisition in 2016...Started in Super Bowl XLVII against Baltimore...Has 86 career games under his belt with 68 starts and has started 6 of the 8 playoff games he has been in, all coming with San Francisco...Did not move into starting lineup until his 4th NFL season, beginning his career in 2009 on 49ers practice squad... Vikings offensive line coach Tony Sparano served as 49ers TES coach in 2015...Boone was teammates with Vikings backup QB Shaun Hill with the 49ers in 2009, his rookie season...Earned San Francisco's Bobb McKittrick Award in 2013, honoring the 49ers lineman who best displays the qualities of the late offensive line goach for the club

2016 Started at LG for an O-line that did not allow a sack, helping Sam Bradford complete 31 of 37 passes, at Detroit (11/24)... Started at LG vs. Arizona (11/20) and at Washington (11/13)...lnactive (concussion/shoulder/knee) vs. Detroit (11/6)...Started at LG a Chicago (10/31), at Philadelphia (10/23) and vs. Houston (10/9)...Started at LG for an offensive line that helped total 104 rushing yards and did not permit a sack vs. NY Giants (10/3)...Started at LG at Carolina (9/25) and vs. Green Bay (9/18)...Started at LG for an O-line that did not permit a sack at Tennessee (9/11).

SUPER MEN

The 2016 Vikings have several players and coaches who have been on the NFL's biggest stage- the Super Bowl. Vikings free agent pickup Alex Boone helped San Francisco win the NFC title in 2012 and advance to Super Bowl XLVII, a thriller vs. Baltimore played in New Orleans. DT Linval Joseph was a starter for the NY Giants when they won Super Bowl XLVI over New England in Indianapolis. Adam Zimmer helped New Orleans claim the Super Bowl XLIV title with a win over Indianapolis following the 2009 season. Zimmer and his father, Head Coach Mike Zimmer, are the rare family with a pair of Lombardi Trophies on the mantle. There are 3 members of the Vikings coaching staff who have played or coached in the big game and 2 who have won the game.

VIKINGS WITH SUPER BOWL EXPERIENCE	
PARTICIPANT, TEAM	SUPER BOWL
Mike Zimmer, Dallas (coach)	XXX vs. Pittsburgh
Hank Fraley, Philadelphia (player) X	XXIX vs. New England
Adam Zimmer, New Orleans (coach)	XLIV vs. Indianapolis
Linval Joseph, NY Giants (player)	XLVI vs. New England
Justin Trattou, NY Giants (player)	XLVI vs. New England
Alex Boone, San Francisco (player)	XLVII vs. Baltimore

2015 Started all 13 games he played...Missed final 3 games of the season, going on injured reserve on 12/26...Season-opening game vs. Minnesota (9/14) was the 2nd game of a Monday Night Football double-header for opening weekend...Helped pave the way for Carlos Hyde to run for 168 yards and 2 TDs in the 20-3 upset win over Minnesota (9/14).

2014 Started 14 games and played in 15 on the season...Squad went 8-8 and fell out of the playoffs after a 3-year streak in the postseason...Helped set a franchise record with 355 yards rushing vs. San Diego (12/20), the highest mark in the NFL since 2007.

2013 Started all 16 regular season games and all 3 playoff contests...Helped 49ers go 12-4 and finish 2nd in the NFC West, and advance to NFC Championship game at Seattle, a narrow 23-17 loss to their division rivals...Team piled up 494 yards in the season opener vs. Green Bay (9/8), 404 through the air... Helped 3 San Francisco RBs into the end zone at St. Louis (9/26)...Helped carve up Falcons defense vs. Atlanta (12/23) for 199 yards rushing on 30 carries, an average of 6.6.

2012 In 1st season starting opened all 16 regular season games and all 3 in playoffs, advancing to face Baltimore in Super Bowl XLVII...Niners won the NFC West with an 11-4-1 mark...Topped Green Bay 45-31 in NFC Divisional Playoff (1/12/13) and won at Atlanta 28-24 in NFC Championship game (1/20/13)...Boone and the San Francisco line were honored as 2012 Madden Most Valuable Protectors of the Year...Made 1st career start in season opener at Green Bay (9/9), helping Frank Gore rush for 112 yards to become 1st Niners back to crack 100 yards in opener since Garrison Hearst...Team set club record with 621 yards of offense vs. Buffalo (10/7), 311 rushing and 310 passing, also setting an NFL mark as the 1st team with 300+ passing and rushing in the same game. QB Alex Smith threw for 300+, WR Michael Crabtree (113) and TE Vernon Davis (106) each had 100+ receiving and Gore (106) ran for 100+ while the line did not allow a sack in the game...Set an NFL playoff record vs. Green Bay (1/12/13) in Divisional Playoff with 2 players rushing for 100+ with Gore (119) and QB Colin Kaepernick (181) and had a 100+ receiver with Crabtree (119), helping set a 49ers playoff record with 579 yards of offense in the game...In an extremely close 34-31 Super Bowl loss, the 49ers offense became the 1st in Super Bowl history to have a 300+ passer- Kaepernick (302), a 100+ rusher- Gore (110) and 2 receivers break 100+ with Crabtree (109) and Davis (104).

BOONE'S CAREER GAMES/STARTS	
Year	GP/GS
2009 (SF)	PS
2010 (SF)	1/0
2011 (SF)	16/0
Playoffs	2/0
2012 (SF)	16/16
Playoffs	3/3
2013 (SF)	16/16
Playoffs	3/3
2014 (SF)	15/14
2015 (SF)	13/13
2016 (Min)	10/10
Totals	87/69
Playoffs	8/6

2011 Played in all 16 regular season games and both playoff contests for the NFC West Champions, posting 13-3 mark... Team won NFC Divisional Playoff game vs. New Orleans 36-32 and advanced to NFC Championship game vs. NY Giants (1/22/12), a 20-17 OT loss to the Giants, who went on to win Super Bowl XLVI...Saw action in short-yardage packages and on special teams...Played extensively at LT when starter Joe Staley left game at Arizona (12/11) with head injury.

2010 Made NFL debut in Week 17 game vs. Arizona (1/2/11), playing at LT...Was inactive each of the opening 15 games of the season...Made 53-man roster following training camp and preseason, his 1st season on the active roster.

2009 Spent rookie campaign on practice squad for all 17 weeks of the season...Released in final roster cuts and then signed to practice squad...Went through training camp and preseason with 49ers...Originally joined San Francisco as a rookie free agent on 4/30/09.

COLLEGE Started 35 of his 46 career games played for Buckeyes...Team went 41-8 during his tenure...Earned All-America honors as a senior...Named 1st-Team All Big Ten as a senior and 2nd-Team as a junior...Regular starter on OSU teams as a sophomore and junior that advanced to the national championship games- losing to Florida as a sophomore and losing to LSU as a junior...Helped Buckeyes to 4 Big Ten titles during his career.

PREP Named All-Ohio as a junior and senior at St. Edward High in Cleveland... A 3-year starter in football...Earned Parade and USA Today All-America honors...Helped football team to state title game as a junior...Competed in track and basketball.



MORITZ BÖHRINGER #81

POSITION: WIDE RECEIVER HEIGHT/WEIGHT: 6-4/225 DOB: 10-16-93 HOMETOWN: Aalen, Germany COLLEGE: NONE
ACQUIRED: D6a (#180) '16
NFL SEASON: R
VIKINGS SEASON: R

2016 GP/GS	Career GP/GS	Playoffs GP/GS
PS	0/0	0/0

- 1st-ever player drafted by an NFL team directly from Europe.
- Started playing competitive American football in 2013.

OFF THE FIELD Was majoring in mechanical engineering at University Aalen with an expected graduation date of 2017 prior to being drafted...Started playing competitive American football in 2013...Inspired to pick up the game by watching highlight videos of Vikings running back Adrian Peterson...Played soccer for DJK Aalen and TSG Hofhernweiler...Father, Guenter, is an engineer and mother, Katrin Fassmeyer, is a museum worker... Has 2 brothers, Paul and Tim, and 1 sister, Ronia.

PRO 1st-ever player to be drafted by an NFL team directly from Europe...Selected in the 6th round (#180) in the 2016 NFL Draft.

2016 Joined the Vikings practice squad on 9/4.

GFL/CLUB Played for the Schwäbisch Hall Unicorns of the German Football League in 2015...Was named the GFL's Rookie of the Year after catching 70 passes for 1,461 yards and 16 TDs in 21 games played...Played for the Crailsheim Titans club team from 2013-14...In 9 games in 2014, totaled 51 receptions for 1,697 yards and 21 TDs...Had 43 catches for 1,169 yards and 20 TDs in 2013 playing in 10 games...Also recorded 6 INTs and returned 3 for TDs during the 2013 season.

PREP Prepped at Schubart-Gymnasium Aalen, where he played soccer.

DECEMBER

BÖHRINGER'S GFL/CLUB TOTALS

		KEU	LIVING	
YearGP	No.	Yds.	Avg.	TD
2013 (Titans)10	43	1,169	27.2	20
2014 (Titans)9	51	1,697	33.3	21
2015 (Unicorns)21	70	1,461	20.9	16
Total40	164	4,327	26.4	57





SAM BRADFORD #8

POSITION: QUARTERBACK **HEIGHT/WEIGHT:** 6-4/224

DOB: 11-8-87

HOMETOWN: OKLAHOMA CITY, OK

COLLEGE: OKLAHOMA ACQUIRED: T (PHI) '16 NFL SEASON: 7 VIKINGS SEASON: 1

2016 GP/GS Career GP/GS Playoffs GP/GS 10/10 73/73 (49/49-STL, 14/14-PHI, 10/10-MIN) 0/0

- Has thrown for 17,205 yards, 90 TDs, 55 INTs and an 83.2 passer rating in his 73 career games (all starts).
- Set Eagles franchise records in completions (346) and completion percentage (65.0) and finished 4th in team history with 3,725 passing yards in his lone season with the club (2015).
- Selected No. 1 overall by the St. Louis Rams in the 2010 NFL Draft and earned NFL Offensive Rookie of the Year and set the league's rookie completion record (354).
- Became just the 2nd underclassman in NCAA history to win the **Heisman Trophy**, leading the Sooners to a 2009 BCS National Championship Game appearance.

OFF THE FIELD Joins teammate Kyle Rudolph on weekly visits to the University of Minnesota Masonic Children's Hospital...Was an honor student and finance major at Oklahoma...Rang the opening bell at the New York Stock Exchange 3 days after winning the Heisman Trophy; the Dow rose 100 points that day...Father, Kent, was a 2-year (1977-78) letterman on the Oklahoma offensive line...Enjoys playing golf and was introduced to the sport by his grandfather at age 5.

HONORS Named the 2010 NFL Offensive Rookie of the Year by the Associated Press...Earned the 2008 Heisman Trophy, becoming just the 2nd underclassman in NCAA history to achieve the honor.

PRO Has registered 17,205 yards, 90 TDs, 55 INTs and an 83.2 passer rating in his 73 career games (all starts) since entering the league in 2010...Totaled 346 completions for a 65.0% completion rate, both Philadelphia single-season franchise records, and finished fourth in team history with 3,725 passing yards in 2015...Set rookie records in completions (354) and attempts (590), ranking 2nd in NFL history among rookies in passing yards (3,512) and earning NFL Offensive Rookie of the Year honors in 2010...Completed 174-consecutive passes without an interception in 2010, also an NFL rookie record... Became just the 4th rookie quarterback to play all of his team's snaps during a 16-game regular season and the only rookie quarterback to do so in 2010.

2016 Ranks 2nd in completion percentage (71.3%) among NFL QBs...1 of 2 QBs in franchise history to throw just 1 INT through Week 9 of a season (Rich Gannon - 1991)...Helped the Vikings become the 2nd team since 1933 (Los Angeles Rams, 1969) to start 5-0 without throwing an INT...Connected on a career-best 83.8% of his passes (31 of 37), the 6th best single-game mark in franchise history, for 224 yards, 1 INT and an 80.6 passer rating at Detroit (11/24)...Threw for 169 yards, 1 TD and a 98.7 passer rating on 20-of-28 passing (71.4%) vs. Arizona (11/20)... Completed 31 of 40 passes (77.5%) for 307 yards (his 13th career 300-yard performance), 2 TDs and 1 INT for a 104.9 rating at Washington (11/13)...Set a single-season career high by posting his 5th 100-plus passer rating against the Redskins... Recorded 273 yards, 1 TD, 0 INTs and a 103.4 passer rating on 31 of 40 attempts (77.5%) vs. Detroit (11/6)...Connected with 10 different receivers against the Lions, including himself, becoming the 7th QB in team history (1st since Christian Ponder - vs. Detroit, 11/11/12) to catch his own pass...Threw for 228 yards, 1 TD and an 88.6 passer rating on 23 of 37 passing (62.2%) at Chicago (10/31)...Totaled 224 yards, 1 TD and 1 INT on 24-of-41 passing (58.5%) for a 71.6 passer rating at Philadelphia (10/23)...Completed 22 of 30 passes (73.3%) for 271 yards, 2 TDs and 0 INTs for a 123.1 passer rating vs. Houston (10/9)... Recorded 262 yards and 1 TD on 26 of 36 passing for a 101.9 rating vs. NY Giants (10/3)...Notched the 3rd best completion percentage (72.2) in a Monday Night Football game in team history against the Giants...Was 18-of-28 passing (64.3%) for 171 yards, 1 TD, 0 INTs and a 93.0 passer rating at Carolina (9/25)... Completed 22 of 31 passes (71.0%) for 286 yards, 2 TDs, 0 INTs and a 121.2 passer rating in the 1st-ever regular season game at U.S. Bank Stadium vs. Green Bay (9/18)...Ranked top-5 in multiple passing categories by a QB a debut game for the Vikings: passing yards (1st), passer rating (5th), completions (2nd)... Was active, but did not play at Tennessee (9/11).

2015 Competed in 14 games (all starts), recording Eagles franchise records in completions (346) and completion percentage (65.0%) while totaling the fourth-most passing yards (3,725) in club history...Set a single-game record with a 78.9% completion rate (30-of-38) by an Eagles quarterback with more than 30 attempts, posting 320 yards, 2 TDs and a 108.3 passer rating at NY Giants (1/3/16)...Tied an Eagles franchise record with 37 completions and threw for a careerbest 380 yards vs. Washington (12/26).

2014 Missed the 2014 campaign, his final season with the Rams, after suffering a season-ending injury (anterior cruciate ligament tear) in a preseason matchup vs. Cleveland (8/23/14).

2013 Ranked 8th in the NFL with 159 completions and tied for 5th with 14 TD passes prior to sustaining a season-ending knee injury vs. Carolina (10/23) and being placed in Injured Reserve (10/23)...Tallied a career-high 134.6 passer rating, completing 12 of 16 passes for 117 yards and 3 TDs (3rd 3-TD performance of the season), at Houston (10/13)... Registered a 105.3 passer rating on 222 yards and 3 TDs vs. Jacksonville (10/6)...Recorded 352 passing yards and 3 TDs at Atlanta (9/15)...Completed 27 of 38 passes (71.1%) for 299 yards and 2 TDs (100.7 passer rating) vs. Arizona (9/8).

2012 Threw for 3,702 yards, 21 TDs (career high) and an 82.6 passer rating in 16 games (all starts)...Connected with TE Lance Kendricks on a career-long 80-yard TD strike at Tampa Bay (12/23)...Completed a 13-yard TD pass to WR Brandon Gibson to cap a 14-play, 84-yard game-winning drive in the 4th quarter at Buffalo (12/9)...Posted 275 yards and 2 TDs on 26-of-29 passing at San Francisco (11/11)...Threw for 315 yards and notched a rushing TD at Miami (10/14)...Completed 26 of 35 passes (74.3%) for 310 yards and 3 TDs vs. Washington (9/16).

2011 Started 10 games, missing 6 due to injury, and totaled 2,164 yards and 6 TDs on 191-0f-357 passing...Registered 321 yards on 28-0f-44 passing at Green Bay (10/16)...Notched a then-career-high 331 passing yards at NY Giants (9/19). 2010 Received NFL Offensive Rookie of the Year accolades by the Associated Press after completing 354 passes on 590 attempts (both league rookie records) for 3,512 yards, 2nd most among rookies in NFL history behind Peyton Manning's 3,739 yards in 1998...Registered the 5th-most passing TDs (18) by a rookie in league history...Completed an NFL-rookie-record 174-consecutive passes without an interceptions...Recorded his 1st-career 300-yard passing game at Den. (11/28), throwing for 308 yards and 3 TDs (113.3 passer rating)...Tallied 253 yards and one touchdown in his first career start, completing 32 of 55 passes, vs. Arizona (9/12).

COLLEGE Became just the 2nd underclassman in NCAA history to win the Heisman Trophy after leading the country in TD passes (50) and passing efficiency (180.84) in 2008...Also won the Davey O'Brien Award, Sammy Baugh Trophy and the Chic Harley Award following the 2008 campaign...Became the program's all-time leader in 15 categories, including passing yards (8,403), passing TDs (88) and completion percentage

(67.6) as a 3-year starter...Eclipsed the 8,000-yard passing mark for the first time in program history as a redshirt junior in 2009...Led the Sooners to the 2008 BCS National Championship Game and became the 1st OU quarterback to win 2 Big 12 titles...Earned Big 12 Offensive Player of the Year and 1st-team All-American honors by the Associated Press and Sporting News after setting school records for passing yards (4,720), total offense (4,767), TDS (50) and 300-yard passing games (12)... Finalist for the Manning Award (nation's top quarterback) as a redshirt freshman after setting an NCAA freshman record with 36 TD passes...Named Sporting News Freshman of the Year and gamered freshman All-American honors from several outlets... Bedshirted as a true freshman in 2008.

PREP Named to the Oklahoma Coaches Association All-State Team and 2nd-team All-State squad by *The Oklahoman* after throwing for 2,422 yards and 19 TDs as a senior at Putnam City North (OK)...Also earned all-city honors as a junior...Was a standout basketball player, averaging 18.4 points and 10.5 rebounds as a senior, and played on the golf team.

83.8

BRADFORD'S NFL TOTALS

YearGP/GS	Att	Comp	Pct	Yds	TD	INT	Lg	Sk/Yds	Rtg	Rush	Yds	TD
2010 (StL)16/16	590	354	60.0%	3,512	18	15	49	34/244	76.5	27	63	1
2011 (StL)10/10	357	191	53.5%	2,164	6	6	68	36/248	70.5	18	26	0
2012 (StL)16/16	551	328	59.5%	3,702	21	13	80t	35/233	82.6	36	124	1
2013 (StL)7/7	262	159	60.7%	1,687	14	4	73	15/97	90.9	15	31	0
2014 (StL)0/0				INJURED RESERVE								
2015 (Phi)14/14	532	346	65.0%	3,725	19	14	78t	28/200	86.4	26	39	0
2016 (Min.)10/10	348	248	71.3%	2,415	12	3	46	26/189	98.3	11	-3	0
Totals 73/73	2,640	1,626	61.6%	17,205	90	55	80t	174/1,211	83.2	133	280	2

Record as Starter: Record as Starter: 30-42-1: 7-9 in 2010. 1-9 in 2011. 7-8-1 in 2012. 3-4 in 2013. 7-7 in 2015. 5-5 in 2016.

SINGLE-GAME CAREER HIGHS

Sam Bradford

Attempts56 vs. Washington, 12/26/15
Completions 37 vs. Washington, 12/26/15
Passing Yards380 vs. Washington, 12/26/15
Passing TDs3 7x, last at Washington 10/4/15
Passer Rating (min. 20) 123.1 vs. Houston, 10/9/16
Completion Percentage . 83.8% at Detroit, 11/24/16
Interceptions3 vs. Arizona, 9/12/10; vs. NY Giants, 10/19/15
Long Pass 80t at Tampa Bay, 12/23/12
2-Point Conversions 1 vs. Arizona, 9/8/13 (Run)
Rushes6 vs. San Diego, 10/17/10
Rush Yards34 at Miami, 10/14/12
Rushing TD

Detroit

ON TARGET ON TURKEY DAY

Sam Bradford connected on a career-high 83.8 percent of his 37 pass attempts at Detroit (11/24/16) during the 7th Thanksgiving Day game in Vikings Franchise history. Only 5 Minnesota QBs have posted a better completion rate, and 5 of the top 7 single-game completion percentages in team history have occurred in November.

SHOLE GALLE COLLECTION LEGISLATE A FINANCE A FINANCE A FINANCE AND A FINANCE								
RK	QB (DATE)	OPPONENT	DATE	ATTEMPTS	COMPLETIONS	PERCENTAGE		
1	Brett Favre	Seattle	11/22/2009	25	22	88.0		
2	Brett Favre	Detroit	9/20/2009	27	23	85.2		
3	Teddy Bridgewater	Chicago	12/20/2015	20	17	85.0		
4	Randall Cunningham	Tampa Bay	11/1/1998	25	21	84.0		
5	Fran Tarkenton	Seattle	11/14/1976	31	26	83.9		

BOUNCE-BACK QUARTERBACK

After missing the 2014 campaign (ACL), Bradford set Eagles single-season records in completions and completion percentage.

11/24/2016

	SINGLE-SEASON COMPLETION PERCENTAGE BY AN EAGLES QB	SINGLE-SEASON COMPLETIONS BY AN EAGLES QB				
RK	QBPCT	RK	QBCOMPLETIONS			
1	Sam Bradford (2015) 65.0	1	Sam Bradford (2015)			
2	Mark Sanchez (2014)64.1	2	Donovan McNabb (2008)345			
3	Nick Foles (2013)64.0	3	Donovan McNabb (2000)330			

BRADFORD'S CAREER GAME-BY-GAME	(*starts: si	ores for g	mes start	ed only	: game	s with 10	00+ nasser ra	ating in bold)			
2010 ST. LOUIS Att.	Comp.	Yards	Pct.	TD.	INT	Lg	Sk/Yds	Rating	Rush	Yds	TD	Score
9/1255	32	253	58.2	1	3	39	2/13	53.1	0	0		L 13-27
9/19@ Oakland*25	14	167	56.0	2	1	36	3/32	86.6	0	0	0	L 14-16
9/26Washington*37	23	235	62.2	1	1	30	1/3	78.1	1	2	0	W 30-16
10/3 Seattle*41	23	289	56.1	2	1	49	4/28	84.3	2	8	0	W 30-3
10/10@ Detroit* 45	23	215	51.1	0	2	30	1/2	46.1	0	0	0	L 6-44
10/17 San Diego* 31	18	198	58.1	1	0	38t	3/15	87.8	6	8	0	W 20-17
10/24@ Tampa Bay* 26	13	126	50.0	2	0	19	1/2	89.6	2	2		L 17-18
10/31 Carolina*32	25	191	78.1	2	0	33	2/7	112.4	5	2	0	W 20-10
11/14@ San Francisco* . 42	30	251	71.4	1	0	25	3/23	94.4	2	11	0	L 20-23
11/21 Atlanta* 42	27	233	64.3	2	1	25t	0/0	84.7	1	17	0	L 17-34
11/28 @ Denver*37	22	308	59.5	3	0	45	2/0	113.3	1	-1	0	W 36-33
12/5@ Arizona* 29	18	187	62.1	0	1	26	2/18	66.3	3	7		W 19-6
12/12 @ New Orleans*32	18	231	56.3	0	2	32	3/40	53	2	5		L 13-31
12/19 Kansas City* 43	21	181	48.8	0	2	25	3/26	40.9	2	2		L 13-27
12/26San Francisco*37	28	292	75.7	1	0	46	1/17	107	0	0	0	W 25-17
1/2/2011 @ Seattle* 36	19	155	52.8	0	1	20	3/18	52.4	0	0	0	L 6-16
Totals590	354	3,512	60.0	18	15	49	34/244	76.5	27	63	1	
2011 ST. LOUIS Att.	Comp.	Yards	Pct.	TD	INT	Lg	Sk/Yds	Rating	Rush	Yds	TD	Score
9/11 Philadelphia* 30	17	188	56.7	0	0	31	4/22	75.4	1	-15	0	L 13-31
9/19@ NY Giants* 46	22	331	47.8	1	0	68	2/23	79.2	3	15	0	L 16-28
9/25 Baltimore*32	16	166	50.0	1	1	34t	5/34	62.8	3	22		L 7-37
10/2 Washington* 43	20	164	46.5	1	0	25	7/37	64.5	0	0	0	L 10-17
10/16@ Green Bay* 45	29	328	64.4	0	1	45	3/22	76.9	2	0	0	L 3-24
10/23@ Dallas D							-,					
10/30 New Orleans D												
11/6 @ Arizona* 36	23	255	63.9	0	1	26	4/22	73.3	1	2	0	L 12-19
	15	155	60.0	1	1	24	1/7	74.6	4	3		W 13-12
11/20 Seattle* 40	20	181	50.0	1	1	30t	5/38	60.5	2	0		L 7-24
	17	203	54.8	1	0	35	2/17	85.8	0	0		L 20-23
12/4@ San Francisco D	ID NOT P	LAY					-					
12/12@ Seattle* 29	12	193	41.4	0	1	50	3/26	49.9	2	-1	0	L 13-30
12/18 Cincinnati D	ID NOT P	LAY					•					
1/1/2012 San Francisco D	ID NOT P	LAY										
Totals 357	191	2,164	53.5	6	6	68	36/248	70.5	18	26	0	
2012 ST. LOUIS Att.	Comp.	Yards	Pct.	TD	INT	Lg	Sk/Yds	Rating	Rush	Yds	TD	Score
9/9@ Detroit*25	17	198	68.0	- 1	0	23t	4/25	105.1	2	2	0	L 23-27
9/16 Washington*35	26	310	74.3	3	1	56	2/9	117.6	3	10	0	W 31-28
9/23@ Chicago*35	18	152	51.4	0	2	30	6/51	39.2	2	14	0	L 6-23
9/30 Seattle* 30	16	221	53.3	0	1	52	2/12	63.3	2	-2	0	W 19-13
10/4 Arizona*21	7	141	33.3	2	1	51t	1/10	69.7	5	0	0	W 17-3
10/14@ Miami*	26	315	66.7	0	0	65	3/15	91.3	4	34	1	L 14-17
10/21 Green Bay* 34	21	255	61.8	1	1	56	3/9	82.4	0	0	0	L 20-30
30 10/288 New England* 30	22	205	73.3	1	1	50t	2/25	88.9	2	0	0	L 7-45
11/11 @ San Francisco*39	26	275	66.7	2	0	36t	2/16	104.1	1	0	0	T 24-24 (OT)
11/18 NY Jets*	23	170	52.3	2	1	36	1/3	67.4	1	7	0	L 13-27
11/25 @ Arizona*17	8	205	47.1	2	1	38	2/11	106.3	2	1	0	W 31-17
12/2 San Francisco* 39	26	221	66.7	0	0	22	2/13	81.3	3	31	0	W 16-13
12/9 @ Buffalo* 39	19	209	48.7	1	1	24	1/2	62.9	4	13	0	W 15-12
12/16 Minnesota*55	35	377	63.6	3	1	26	4/32	94.3	2	9	0	L 22-36
12/23@ Tampa Bay*27	13	196	48.1	2	1	80t	0/0	81.7	2	-1		W 28-13
12/30 @ Seattle* 42	25	252	59.5	1	1	37	0/0	74.7	1	6		L 13-20

HOT-HAND SAM

59.5 21 13 80t 35/233 82.6 36 124 1

328 3,702

Totals551

Sam Bradford has been one of the most efficient quarterbacks in Vikings single-season history, ranking 1st in completion percentage (69.8%) and 4th in passer rating (99.8) in 2016.

	SINGLE-SEASON COMPLETION PERCENTAGE / VIKINGS HISTORY	SINGLE-SEASON PASSER RATING / VIKINGS HISTORY					
RK	QB (SEASON) COMPLETION PERCENTAGE	RK	QB (SEASON) PASSER RATING				
1	Sam Bradford (2016)71.3	1	Daunte Culpepper (2004)110.9				
2	Daunte Culpepper (2004)69.2	2	Brett Favre (2009)107.2				
3	Brett Favre (2009)68.4	3	Randall Cunningham (1998)106.0				
4	Teddy Bridgewater (2015)65.3	4	Sam Bradford (2016)98.3				
5	Daunte Culpepper (2003)65.0	5	Daunte Culpepper (2000) 98.0				

2013 ST. LOUIS Att.	Comp.	Yards	Pct.	TD	INT	Lg	Sk/Yds	Rating	Rush	Yds	TD	Score
9/8 Arizona* 38	27	299	71.1	2	- 1	47	0/0	100.7	2	1	0	W 27-24
9/15@ Atlanta*55	32	352	58.2	3	1	47	0/0	87.8	3	25	0	L 24-31
9/22@ Dallas* 48	29	240	60.4	1	0	29	6/43	80.2	0	0	0	L 7-31
9/26 San Francisco* 41	19	202	46.3	1	1	27	5/32	59.2	3	-4	0	L 11-35
10/6 Jacksonville* 34	19	222	55.9	3	0	31t	2/14	105.3	5	4	0	W 34-20
10/13@ Houston*16	12	117	75.0	3	0	34	0/0	134.6	1	4	0	W 38-13
10/20@ Carolina* 30	21	255	70.0	1	1	73	2/8	93.1	1	1	0	L 15-30
10/28 Seattle DID NOT PLAY												
11/3 Tennessee DID NOT PLAY												
11/10@ Indianapolis DI	D NOT PI	_AY										
11/24 Chicago DI	D NOT PI	_AY										
12/1 @ San Francisco DI	D NOT PI	_AY										
12/8 @ Arizona DI	D NOT PI	_AY										
12/15 New Orleans DID NOT PLAY												
12/22Tampa Bay DID NOT PLAY												
12/29@ Seattle DI	D NOT PL	_AY										
Totals262	159	1,687	60.7	14	4	73	15/97	90.9	15	31	0	

SAM STEPS IN

On Tuesday, August 30, Vikings QB Teddy Bridgewater suffered a season-ending knee injury during a non-contact drill in practice. Four days later (9/3), the Vikings acquired Sam Bradford via trade with the Philadelphia Eagles.

After Shaun Hill led Minnesota to a 25-16 Week 1 victory at Tennessee (9/11), Bradford got the start in the 1st ever regular season game played in U.S. Bank Stadium against divisionrival Green Bay (9/18).

Against the Packers, Bradford set a team record for most passing yards in the 1st game played as the Vikings QB and registered the 5th-best passer rating (121.2) in such contests.

PASSING YARDS IN 1ST GAME AS VIKINGS OB

RK	QB (Opponent)	Yards
1	Sam Bradford (vs. Green Bay, 9/18/2016)	286
2	Fran Tarkenton (vs. Chicago, 9/17/1961)	250
3	Tony Adams (vs. Green Bay, 10/4/1987)	234

PASSER RATING IN 1ST GAME AS VIKINGS OB

RK	QB (Opponent)Passer Rating
1	Gus Frerotte (vs. San Francisco, 9/28/2003)157.2
2	Fran Tarkenton (vs. Chicago, 9/17/1961)148.6
3	Todd Bouman (vs. Tennessee, 12/9/2001)131.5
4	Matt Cassel (vs. Pittsburgh, 9/29/2013) 123.4
5	Sam Bradford (vs. Green Bay, 9/18/2016) 121.2

ATTEMPTS IN 1ST GAME AS VIKINGS QB DI OB (Opponent).

2

1	Spergon Wynn (vs. Jacksonville, 12/23/2001)	39						
2	Warren Moon (at Green Bay, 9/4/1994)	.37						
3	Sam Bradford (vs. Green Bay, 9/18/2016)	.31						
COMPLETIONS IN 1ST GAME AS VIKINGS OB								
RK	OB (Opponent)Completi	ons						

Spergon Wynn (vs. Jacksonville, 12/23/2001) 24 Sam Bradford (vs. Green Bay, 9/18/2016)22

Warren Moon (at Green Bay, 9/4/1994)20

TD PASSES IN 1ST GAME AS VIKINGS QB

RK	QB (Opponent)TD Passes
1	Fran Tarkenton (vs. Chicago, 9/17/1961)4
2t	Sam Bradford (vs. Green Bay, 9/18/2016)2
2t	Matt Cassel (vs. Pittsburgh, 9/29/2013) 2



A QB'S BEST FRIEND

Entering Week 13, the Vikings defense ranks among the NFL's best, allowing the 2nd fewest points (17.5) and 3rd fewest yards (307.0) per game. During his 1st 6 years in the league, Bradford never benefited from a defense that finished the season ranked higher than 12th in yards or points allowed.

SAM RRADEORDI'S DEFENSES BY SEASON

Season (Team)	YPG Allowed	PPG Allowed						
2016 (Min.)	307.0 (3rd)	17.5 (2nd)						
2015 (Phi.)	401.6 (30th)	26.9 (28th)						
2014 (StL)	351.6 (17th)	22.1 (t-16th)						
2013 (StL)	345.0 (15th)	22.8 (13th)						
2012 (StL)	342.6 (14th)	21.8 (t-14th)						
2011 (StL)	358.4 (22nd)	25.4 (26th)						
2010 (StL)	336.8 (19th)	20.5 (12th)						

BULLSEYE BRADFORD

Sam Bradford has been one of the NFL's most efficient QBs in 2016, ranking 1st in completion percentage and 5th in TD/ INT ratio (min. 300 attempts), throwing 12 TDs and 3 INTs.

NFL COMPLETION PERCENTAGE LEADERS / 2016 (MIN. 300 ATTEMPTS)

RK	QB (Team)	Percentage
1	Drew Brees (NO)	71.5
2	Sam Bradford (Min)	71.3
3	Matt Ryan (Atl)	68.9
4	Kirk Cousins (Was)	68.4
5	Dak Prescott (Dal)	67.9

NFL TU/INT RATIO LEADERS / 2016 (MIN. 300 ATTEMPTS)							
RK	QB (Team)	Ratio (TD/INT)					
1	Dak Prescott (Dal)	9.0 (18/2)					
2	Derek Carr (Oak)	4.4 (22/5)					
3	Matt Ryan (Atl)	4.3 (26/6)					
4	Sam Bradford (Min)	4.0 (12/3)					
5	Matthew Stafford (Det)	3.8 (19/5)					

Bradford threw just his 2nd INT of the 2016 season in Week 10 at Washington, his 1st since Week 7 at Philadelphia, Bradford and Rich Gannon are the only 2 QBs in franchise history to throw just 1 INT through Week 9 of a season (min. 100 attempts).

INTERCEPTIONS THROUGH WEEK 9 IN VIKINGS HISTORY (MIN. 100 ATTEMPTS) OR (Concen)

ILIV.	QD (3685011/
1	Sam Bradford (2016) 1
	Rich Gannon (1991)1
3	Daunte Culpepper (2003)2
	Steve Dils (1981)
	Donovan McNahh (2011)

2015 PHILADELPHIAAtt.	Comp.	Yards	Pct.	TD	INT	Lg	Sk/Yds	Rating	Rush	Yds	TD	Score
9/14@ Atlanta*52	36	336	69.2	1	2	25	0/0	77.1	0	0	0	L 24-26
9/20 Dallas*37	23	224	62.2	1	2	32	1/5	65.6	2	9	0	L 10-20
9/27 @ NY Jets* 28	14	118	50.0	1	0	23t	1/10	73.2	3	-2	0	W 24-17
10/4 @ Washington* 28	15	270	53.6	3	0	62t	5/37	122.6	1	14	0	L 20-23
10/11 New Orleans* 45	32	333	71.1	2	2	41t	0/0	88.5	1	3	0	W 39-17
10/19 NY Giants* 38	24	280	63.2	1	3	43	1/10	61.3	5	2	0	W 27-7
10/25 @ Carolina* 46	26	205	56.5	0	1	24	5/33	58.7	3	6	0	L 16-27
11/8 @ Dallas*36	25	295	69.4	1	0	44	1/8	103.4	1	-1	0	W 33-27
11/15 Miami*25	19	236	76.0	1	0	60	4/39	118.1	1	0	0	L 19-20
11/22 Tampa Bay D	ID NOT P	LAY										
11/26 Detroit D	ID NOT P	LAY										
12/6@ New England*24	14	120	58.3	2	0	20	1/0	99.3	1	-1	0	W 35-28
12/13 Buffalo* 38	23	247	60.5	1	1	53t	1/15	77.4	3	3	0	W 23-20
12/20 Arizona*41	28	361	68.3	2	2	78t	2/11	91.6	1	4	0	L 17-40
12/26 Washington* 56	37	380	66.1	1	0	43	5/27	91.4	2	4	0	L 24-28
1/3/16@ NY Giants* 38	30	320	78.9	2	1	60	1/5	108.3	2	-2	0	W 35-30
Totals 532	346	3,725	65.0	19	14	78t	28/200	86.4	26	39	0	
	_											_
2016 MINNESOTA Att.	Comp.	Yards	Pct.	TD	INT	Lg	Sk/Yds	Rating	Rush	Yds	TD	Score
9/11 @ Tennessee D			Pct.	TD	INT	Lg	Sk/Yds	Rating	Rush	Yds	TD	Score
		LAY	Pct.	TD 2	INT O	Lg 46	5k/Yds 4/32	Rating	Rush 1	Yds -3		Score W 17-14
9/11 @ Tennessee D	ID NOT P	LAY 286					•					
9/11@ Tennessee	ID NOT P	LAY 286 171	71.0%	2	0	46	4/32	121.2	1	-3	0	W 17-14
9/11 @ Tennessee D 9/18 vs. Green Bay* 31 9/25 @ Carolina* 28	ID NOT P 22 18	286 171 262	71.0% 64.3%	2	0 0	46 19	4/32 2/18	121.2 93.0	1 2	-3 -2	0	W 17-14 W 22-10
9/11@ Tennessee	ID NOT P 22 18 26	286 171 262 271	71.0% 64.3% 72.2%	2 1 1	0 0 0	46 19 40	4/32 2/18 0/0	121.2 93.0 101.9	1 2 4	-3 -2 6	0 0 0	W 17-14 W 22-10 W 24-10 W 31-13
9/11 @ Tennessee	ID NOT P 22 18 26 22	286 171 262 271 224	71.0% 64.3% 72.2% 73.3%	2 1 1 2	0 0 0	46 19 40 36t	4/32 2/18 0/0 2/16	121.2 93.0 101.9 123.1	1 2 4 2	-3 -2 6 -2	0 0 0	W 17-14 W 22-10 W 24-10 W 31-13 L 10-21
9/11 @ Tennessee D 9/18 vs. Green Bay* 31 9/25 @ Carolina* 28 10/3 vs. NY Giants* 36 10/9 vs. Houston* 30 10/23 @ Philadelphia* 41	ID NOT P 22 18 26 22 24	286 171 262 271 224	71.0% 64.3% 72.2% 73.3% 58.5%	2 1 1 2	0 0 0 0	46 19 40 36t 27	4/32 2/18 0/0 2/16 6/35	93.0 101.9 123.1 71.6	1 2 4 2	-3 -2 6 -2 -1	0 0 0 0	W 17-14 W 22-10 W 24-10 W 31-13 L 10-21
9/11 @ Tennessee D 9/18 vs. Green Bay* 31 9/25 @ Carolina* 28 10/3 vs. NY Giants* 36 10/9 vs. Houston* 30 10/23 @ Philadelphia* 41 10/31 @ Chicago* 37	1D NOT P 22 18 26 22 24 23	286 171 262 271 224 228	71.0% 64.3% 72.2% 73.3% 58.5% 62.2%	2 1 1 2 1	0 0 0 0 1	46 19 40 36t 27 31	4/32 2/18 0/0 2/16 6/35 5/27	93.0 101.9 123.1 71.6 88.6	1 2 4 2 1 0	-3 -2 6 -2 -1 0	0 0 0 0	W 17-14 W 22-10 W 24-10 W 31-13 L 10-21 L 10-20
9/11 @ Tennessee D 9/18 vs. Green Bay* 31 9/25 @ Carolina* 28 10/3 vs. NY Giants* 36 10/9 vs. Houston* 30 10/23 @ Philadelphia* 41 10/31 @ Chicago* 37 11/6 vs. Detroit* 40	ID NOT P 22 18 26 22 24 23 31	286 171 262 271 224 228 273	71.0% 64.3% 72.2% 73.3% 58.5% 62.2% 77.5%	2 1 1 2 1 1	0 0 0 0 1 0	46 19 40 36t 27 31	4/32 2/18 0/0 2/16 6/35 5/27 2/14	121.2 93.0 101.9 123.1 71.6 88.6 103.4	1 2 4 2 1 0	-3 -2 6 -2 -1 0	0 0 0 0 0 0	W 17-14 W 22-10 W 24-10 W 31-13 L 10-21 L 10-20 L 16-22 (OT)
9/11 @ Tennessee D 9/18 vs. Green Bay* 31 9/25 @ Carolina* 28 10/3 vs. NV Giants* 36 10/9 vs. Houston* 30 10/23 @ Philadelphia* 41 10/31 @ Chicago* 37 11/6 vs. Detroit* 40 11/13 @ Washington* 40	ID NOT P 22 18 26 22 24 23 31 31	286 171 262 271 224 228 273 307	71.0% 64.3% 72.2% 73.3% 58.5% 62.2% 77.5%	2 1 1 2 1 1 1 2	0 0 0 0 1 0	46 19 40 36t 27 31 32	4/32 2/18 0/0 2/16 6/35 5/27 2/14 3/23	121.2 93.0 101.9 123.1 71.6 88.6 103.4 104.9	1 2 4 2 1 0 0 0 0	-3 -2 6 -2 -1 0	0 0 0 0 0 0	W 17-14 W 22-10 W 24-10 W 31-13 L 10-21 L 10-20 L 16-22 (OT) L 20-26
9/11 @ Tennessee D 9/18 vs. Green Bay* 31 9/25 @ Carolina* 28 10/3 vs. NV Giants* 36 10/9 vs. Houston* 30 10/23 @ Philadelphia* 41 10/31 @ Chicago* 37 11/6 vs. Detroit* 40 11/13 @ Washington* 40 11/20 vs. Arizona* 28	ID NOT P 22 18 26 22 24 23 31 31	286 171 262 271 224 228 273 307	71.0% 64.3% 72.2% 73.3% 58.5% 62.2% 77.5%	2 1 1 2 1 1 1 2	0 0 0 0 1 0	46 19 40 36t 27 31 32	4/32 2/18 0/0 2/16 6/35 5/27 2/14 3/23	121.2 93.0 101.9 123.1 71.6 88.6 103.4 104.9	1 2 4 2 1 0 0 0 0	-3 -2 6 -2 -1 0	0 0 0 0 0 0	W 17-14 W 22-10 W 24-10 W 31-13 L 10-21 L 10-20 L 16-22 (OT) L 20-26
9/11 @ Tennessee D 9/18 vs. Green Bay* 31 9/25 @ Carolina* 28 10/3 vs. NV Giants* 36 10/9 vs. Houston* 30 10/23 @ Philadelphia* 41 10/31 @ Chicago* 37 11/6 vs. Detroit* 40 11/13 @ Washington* 40 11/20 vs. Arizona* 28 11/24 @ Detroit	ID NOT P 22 18 26 22 24 23 31 31	286 171 262 271 224 228 273 307	71.0% 64.3% 72.2% 73.3% 58.5% 62.2% 77.5%	2 1 1 2 1 1 1 2	0 0 0 0 1 0	46 19 40 36t 27 31 32	4/32 2/18 0/0 2/16 6/35 5/27 2/14 3/23	121.2 93.0 101.9 123.1 71.6 88.6 103.4 104.9	1 2 4 2 1 0 0 0 0	-3 -2 6 -2 -1 0	0 0 0 0 0 0	W 17-14 W 22-10 W 24-10 W 31-13 L 10-21 L 10-20 L 16-22 (OT) L 20-26
9/11 @ Tennessee D 9/18 vs. Green Bay* 31 9/25 @ Carolina* 28 10/3 vs. NY Giants* 36 10/9 vs. Houston* 30 10/23 @ Philadelphia* 41 10/31 @ Chicago* 37 11/6 vs. Detroit* 40 11/13 @ Washington* 40 11/20 vs. Arizona* 28 11/24 @ Detroit 28 11/24 @ Detroit 28	ID NOT P 22 18 26 22 24 23 31 31	286 171 262 271 224 228 273 307	71.0% 64.3% 72.2% 73.3% 58.5% 62.2% 77.5%	2 1 1 2 1 1 1 2	0 0 0 0 1 0	46 19 40 36t 27 31 32	4/32 2/18 0/0 2/16 6/35 5/27 2/14 3/23	121.2 93.0 101.9 123.1 71.6 88.6 103.4 104.9	1 2 4 2 1 0 0 0 0	-3 -2 6 -2 -1 0	0 0 0 0 0 0	W 17-14 W 22-10 W 24-10 W 31-13 L 10-21 L 10-20 L 16-22 (OT) L 20-26
9/11 @ Tennessee D 9/18 vs. Green Bay* 31 9/25 @ Carolina* 28 10/3 vs. NY Giants* 36 10/9 vs. Houston* 30 10/23 @ Philadelphia* 41 10/31 @ Chicago* 37 11/6 vs. Detroit* 40 11/13 @ Washington* 40 11/13 e Washington* 40 11/24 vs. Arizona* 28 11/24 @ Detroit 28 12/11 vs. Dallas 12/11 e Jacksonville	ID NOT P 22 18 26 22 24 23 31 31	286 171 262 271 224 228 273 307	71.0% 64.3% 72.2% 73.3% 58.5% 62.2% 77.5%	2 1 1 2 1 1 1 2	0 0 0 0 1 0	46 19 40 36t 27 31 32	4/32 2/18 0/0 2/16 6/35 5/27 2/14 3/23	121.2 93.0 101.9 123.1 71.6 88.6 103.4 104.9	1 2 4 2 1 0 0 0 0	-3 -2 6 -2 -1 0	0 0 0 0 0 0	W 17-14 W 22-10 W 24-10 W 31-13 L 10-21 L 10-20 L 16-22 (OT) L 20-26
9/11 @ Tennessee D 9/18 vs. Green Bay* 31 9/25 @ Carolina* 28 10/3 vs. NY Giants* 36 10/9 vs. Houston* 30 10/23 @ Philadelphia* 41 10/31 @ Chicago* 37 11/6 vs. Detroit* 40 11/13 @ Washington* 40 11/13 @ Washington* 28 11/24 @ Detroit 21 12/11 vs. Dallas 12/11 @ Jacksonville 12/18 vs. Indianapolis	ID NOT P 22 18 26 22 24 23 31 31	286 171 262 271 224 228 273 307	71.0% 64.3% 72.2% 73.3% 58.5% 62.2% 77.5%	2 1 1 2 1 1 1 2	0 0 0 0 1 0	46 19 40 36t 27 31 32	4/32 2/18 0/0 2/16 6/35 5/27 2/14 3/23	121.2 93.0 101.9 123.1 71.6 88.6 103.4 104.9	1 2 4 2 1 0 0 0 0	-3 -2 6 -2 -1 0	0 0 0 0 0 0	W 17-14 W 22-10 W 24-10 W 31-13 L 10-21 L 10-20 L 16-22 (OT) L 20-26



BRADFORD'S TOUCHDOWNS	
GAME	Play
	15 pass to B. Gibson, 21 pass to K Darby
	5 pass to D. Amendola, 2 pass to M. Hoonmanawanui
	. So pass to M. nooiiiialiawaliui, 2 pass to B. Bajella, 26 pass to Bajella
	3 pass to L. Robinson
vs. Seattle, 11/20/11	
vs. Arizona, 11/27/11	16 pass to B. Lloyd
	1 pass to D. Amendola, 34 pass to B. Gibson, 1 pass to M. Mulligan
	1 run
at Buffalo. 12/9/12	
at Tampa Bay, 12/23/12	
	6 pass to T. Austin, 3 pass to A. Pettis, 10 pass to T. Austin
at Fousion, 10/15/15at Carolina 10/20/13	
	6 pass to I. Matthews
at NY Jets, 9/27/15	
at Washington, 10/4/15	62 pass to R. Cooper,10 pass to B. Celek, 39 pass to M. Austin
	5 pass to Z. Ertz, 10 pass to J. Mathews
VS. BUTTAIO, 12/13/15	
	8 pass to I. Mathews
vs. Green Bay. 9/18/16	
	7 pass to K. Rudolph
	36 pass to A. Thielen, 9 pass to C. Patterson
	14 Pass to C. Patterson
	1 pass to K. Rudolph
	20 pass to K. Rudolph, 3 pass to A. Thielen
10tal	32 (30 passing, 2 rusning)
BRADFORD'S 2-POINT CONVERSIONS	
GAME	Plav
	run
Total	1 (1 rushing)

BRADFORD'S CAREER 4TH-QUARTER/OVERTIME COMEBACK WINS

	Final	Pre Drive		Drive	Drive		Start	Last	Drive	Net	Time
DateOpponent	Score	Score	QTR	Start	End	Scoring Play	LOS	LOS	Plays	Yds	Poss.
11/13/11 @ Cleveland	13-12	10-12	4	0:33 (3)	7:47	Brown 34 FG	CB35	CB16	6	11	7:18
9/16/12 Washington	31-28	23-28	4	1:51 (3)	14:55	Mulligan 1t catch	WR24	WR1	4	24	1:56
12/2/12San Francisco	16-13	13-13	OT	4:11	0:26	Zuerlein 54 FG	SR41	SF37	7	22	3:45
12/9/12@ Buffalo	15-12	7-12	4	4:55	0:48	Gibson 13t catch	SR16	BB13	14	84	4:07
9/8/13 Arizona	27-24	24-24	4	1:45	0:40	Zuerlein 48 FG	SR20	AC30	8	50	1:05



TEDDY BRIDGEWATER #5

POSITION: QUARTERBACK **HEIGHT/WEIGHT:** 6-2/215 **DOB:** 11-10-92

HOMETOWN: MIAMI. FL

COLLEGE: LOUISVILLE
ACQUIRED: D1b (#32) '14
NFL SEASON: 3
VIKINGS SEASON: 3

2016 GP/GS

Career GP/GS 29/28 Playoffs GP/GS 1/1

- Guided Vikings to NFC North title in 2015, going 11-5, and earned a spot in the Pro Bowl.
- Named Pepsi Rookie of the Year, selected as QB on PFWA's All-Rookie team and twice named Pepsi NFL Rookie of the Week for games vs. Atlanta (9/28/14) and vs. Carolina (11/30/14).

OFF THE FIELD Earned bachelor's degree in December 2013, majoring in sports administration...Mother, Rose Murphy, is a breast cancer survivor...Mother took part in Vikings tradition of sounding the Gjallarhorn vs. Detroit (10/12/14) as part of Breast Cancer Awareness Month...Prior to NFL Draft, he followed through on a promise he made his mother as a youngster that he would get her a pink Escalade, presenting the gift to her with the help of Cadillac...Played on the same 7-on-7 team, South Florida Express, as college and current teammate DE B.J. DuBose...Served as Grand Marshall of the 2015 Kentucky Derby and gave the "Riders Up" command at the start of the race... Honored as a Distinguished Alumni by University of Louisville in fall 2015.

STEADY BRIDGEWATER

Teddy Bridgewater has made an impact on the Vikings record book and grown in his role as starting QB. He led the club to the NFC North title with a 11-5 mark while starting all 16 games. His 65.3 completion % in 2015 is the 4th-best in team history, and he notched the 2nd-best passer rating in a game in 2015 win vs. Chicago.

VIKINGS PASSER RATING IN A GAME

Brett Favre.....

OB. GAME

QD, GRI-IL	
Gus Frerotte, vs. San Francisco (9/28/03)	157.2
Teddy Bridgewater, vs. Chicago (12/20/15)	154.4
Warren Moon, vs. New Orleans (11/19/95)	152.9
Fran Tarkenton, vs. Houston (10/13/74)	151.8
VIKINGS COMPLETION % IN A GAME	
QB, GAME	0/2
Brett Favre, vs. Seattle (11/22/09)	
Brett Favre, at Detroit (9/20/09)	
Teddy Bridgewater, vs. Chicago (12/20/15)	
reduy Bridgewater, vs. Cilicago (12/20/15)	63.0 (17-20)
VIKINGS COMPLETION % IN A SEASON	
QB, SEASON	%
Sam Bradford, 2016	. 71.3 (248 - 348)
Daunte Culpepper, 2004,	69.2 (379-548)
Brett Favre, 2009	68.4 (363-531)
Teddy Bridgewater, 2015	65.3 (292-447)
VIKINGS CAREER 100+ PASSER RATING GAMES	
QB	100+ GAMES
Fran Tarkenton	40
Daunte Culpepper	30
Tommy Kramer	16
Brad Johnson	12

 Wade Wilson
 10

 Randall Cunningham
 9

 Teddy Bridgewater
 8

HONORS Selected to Pro Bowl following 2015 season...Named the Pepsi NFL Rookie of the Year...Named to 2014 PFWA All-Rookie tearm...Selected twice as Pepsi NFL Rookie of the Week for games vs. Atlanta (9/28/14) and vs. Carolina (11/30/14)...Named Vikings Rookie of the Year and Offensive Player of the Year.

PRO Tied for 4th in the NFL from Week 13 of 2014 through the 2015 season (21 games) with 14 wins as a starter... Has a 17-11 record as a starter...Posted 11-5 mark and started all 16 games for the Vikings in 2015, winning the NFC North for the 1st time since 2009 and hosting a Wild Card Playoff game... Tied Fran Tarkenton (vs. Chicago, 9/17/61) for Vikings record with 4 TD passes and 1 TD run in a game, posting a career-best 154.4 passer rating (2nd in club history) in 38-17 win vs. Chicago (12/20/15)...Set virtually every Vikings rookie QB record... Posted 6-6 record in his 12 starts in 2014...Ranked among the NFL's top QBs in the month of December 2014 in passer rating and completion percentage...Had 3rd-highest completion percentage by a rookie QB in NFL history and the 7th-highest passer rating by a rookie QB...Matched Vikings season record with 4 comeback wins, the most by a rookie...Drafted #32 overall in 2014 with a choice obtained from Seattle in trade... The 4th QB the Vikings have drafted in the 1st round...The 3rd QB selected in 2014 behind Blake Bortles (#3, Jacksonville) and Johnny Manziel (#22, Cleveland).

2016 Placed on Injured Reserve on 8/31.

2015 Started all 16 games and led team to NFC North title and Wild Card playoff berth...Earned Pro Bowl berth...Notched 11-5 mark as a starter, tied for 2nd-best mark for the team since 2000...After a 2-2 start to the season, the Vikings went 9-3 the

DO CALL IT A COMEBACK

Teddy Bridgewater has shown grace under pressure in leading the Vikings to 5 career comeback wins in the 4th quarter or overtime. His 4 comeback victories as a rookie tied the Vikings record for a season.

VIKINGS 4TH QUARTER/OT COMEBACK WINS IN A SEASON

ŲBW	INS
Teddy Bridgewater, 2014, rookie	4
Daunte Culpepper, 2002, 4th year	4
Daunte Culpepper, 2000, 2nd year	4
Jeff George, 1999, 10th year	4
Brad Johnson, 1997, 6th year	4
Brad Johnson, 1996, 5th year	4
Warren Moon, 1994, 11th year	4
Tommy Kramer, 1985, 9th year	4
Tommy Kramer, 1980, 4th year	4
VIVINCE ATH CHAPTED OT COMEDACY WING IN A CAPEED	

/IKINGS 4TH QUARTER/OT COMEBACK WINS IN A CAREEI

QB	WINS
Fran Tarkenton	
Tommy Kramer	
Daunte Culpepper	
Brad Johnson	
Warren Moon	
Wade Wilson	7
Teddy Bridgewater	5
, ,	

RATING

rest of the year, including a 5-game win streak in games 5-9... The Vikings 5-3 mark in road games was the best for the team since the record-setting 1998 team was 7-1...The NFC North crown was 1st for Vikings since 2009, wrestling the title away from Green Bay in the regular season finale at Lambeau Field (1/3/16)...Notthed 3rd-best single-season completion percentage in Vikings history at 65.3, trailing only Daunte Culpepper's 69.2 in 2004 and Brett Favre's 68.4 in 2009...Had career-best 15.4.4 passer rating in 38-17 win vs. Chicago (12/20), the 2nd-best mark in team history and tied a club record held since the 1st game in team history by Fran Tarkenton (vs. Chicago, 9/17/61) with 4 TD passes and 1 TD run in a game...Had 2 games on the season where he distributed passes to 11 different players, the most different receivers in a game by a lone QB in team history...Keyed comeback in the 4th quarter at Chicago (11/1).

2014 Posted best season by a Vikings rookie QB in team history on his way to being named Pepsi NFL Rookie of the Year... Named to PFWA All-Rookie team...Twice named Pepsi NFL Rookie of the Week during season...Saw 1st game action at New Orleans (9/28) when he came in during the 2nd quarter for injured starter Matt Cassel and hit 12 of 20 passes for 150 yards and ran 6 times for 27 yards...Became the 3rd Vikings rookie QB to win his 1st career start with 41-28 outing vs. Atlanta (9/28), throwing for 317 yards, the most by a Vikings rookie in his 1st start, and running for 1st career TD. Led team back from 4th quarter deficit for the win and connected with TE Rhett Ellison on a 2-point conversion pass en route to Pepsi NFL Rookie of the Week honors...Started 2nd career game and suffered 1st loss vs. Detroit (10/12), throwing 1st INTs of career and was sacked 8 times...Threw 1st career TD to Cordarrelle Patterson on a 4-yard score at Buffalo (10/19)...Won 1st career road game and 2nd game overall at Tampa Bay (10/26), leading team back from 4th quarter deficit to tie game 13-13 as time expired and force OT. Game was won on FR TD by fellow rookie Anthony Barr....Won 2nd consecutive game vs. Washington (11/2), bringing team back from a 4th-quarter deficit for the 3rd time on the season...Threw season-high 2 TDs vs. Green Bay (11/23) to Chase Ford and Greg Jennings...Matched season-best 2 TDs vs. Carolina (11/30), hitting Kyle Rudolph and Jennings for scores in 31-13 win to earn 2nd Pepsi NFL Rookie of the Week honor... Engineered 4th comeback win of the season vs. NY Jets (12/7) to tie team record. Hit Jarius Wright on 87-yard TD pass in OT for 2nd-longest OT game winner in NFL history and the 3rd-longest pass play in Vikings history...Set Vikings rookie record with 31 completions at Detroit (12/14).

BRIDGEWATER ANSWERS THE BELL

Teddy Bridgewater had a career game vs. Chicago (12/20/15), throwing for 4 TDs, posting one of the highest passer raings and completion % marks in Vikings history. He earned a spot in the Vikings record book as a rookie with an 87-yard gamewinning TD in OT over the NY Jets (12/7/14). It stands as the 3rd-longest pass play in team history and is the longest OT game-winning pass play in Vikings history.

LONGEST PASS PLAYS IN VIKINGS HISTORY

PLAY	YDS
G. Frerotte to B. Berrian, vs. Chicago (10/30/08)	99t
F. Tarkenton to C. Ferguson, at Chicago (11/11/62)	89t
T. Bridgewater to J. Wright, vs. NYJ (12/7/14)	87t
G. Frerotte to B. Berrian, vs. Detroit (10/12/08)	86t
W. Moon to Q. Ismail, vs. Detroit (9/10/95)	85t
J. Kapp to G. Washington, vs. St. Louis (10/8/67)	85t
LONGEST GAME-WINNING OT TD PASSES IN VIKINGS HISTORY	

W. Moon to C. Carter, vs. Chicago (12/1/94) VIKINGS OBS WITH 4 PASSING TDs AND 1 RUSHING TD

T. Bridgewater to J. Wright, vs. NYJ (12/7/14).....87t

PLAYER, GAME	
T. Bridgewater vs. Chicago (12/20/15)	
F. Tarkenton, vs. Chicago (9/17/61)	

COLLEGE Helped lead a resurgence at Louisville, winning back-to-back Big East titles (2011-2012) and making 3 bowl appearances, winning 2- the Sugar Bowl over #4-ranked Florida to cap the 2012 season and the Russell Athletic Bowl over Miami in 2013, his final collegiate game...In his final 2 seasons, guided the Cardinals to a 23-3 record...In only 3 seasons at Louisville, left the school tied for the team record with 27 wins (27-9 as a starter), matching the wins of Dave Ragone (27-10)... Set school record with a 68.4% completion percentage and threw only 24 INTs in 1,142 pass attempts...As a junior in 2013, took team to 12-1 mark and win over Miami in bowl game... Only loss of the season came against Central Florida...Named 2nd-Team All-AAC with 1st-Team honors going to fellow 1stround QB Bortles...2012 Big East Offensive Player of the Year as team won 2nd straight Big East title...Named MVP of 2013 Sugar Bowl win over #4-ranked Florida, 33-23...Made 1st start vs. Marshall in 2011...Was 0-3 in 1st 3 starts of his career before notching 1st win over Rutgers...Went 5-2 as a starter for final 7 games of freshman campaign.

PREP 3-year starter at QB for Northwestern (Miami) program...
Ranked as #2 dual-threat QB in the country by Rivals.com...
Selected to US Army All-American Bowl...Guided team to Class
6A state semi as a senior...Named 2nd-Team All-State (6A) as a
junior...Led team to 6A state title game as a sophomore, falling
to Seminole High...Set Dade County record with 7 TD passes in
a game against Hialeah-Miami Lakes.

TEDDY AS SHE GOES

Since finding his groove as the Vikings starter as a rookie, Teddy Bridgewater has continued to improve statistically and win games, many in comeback fashion. His victories rank among the NFL leaders and his poise is ahead of his years.

NFL OB WINS - 2014 WEEK 13 THROUGH 2015 (21 GMS)

ŲB	WIN5
Cam Newton, Carolina	
Tom Brady, New England	15
Russell Wilson, Seattle	15
Teddy Bridgewater, Minnesota	14
Aaron Rodgers, Green Bay	14

NFL COMPLETION % - 2014 WEEK 13 THROUGH 2015 (21 GMS)

QB	COMP %
Kirk Cousins, Washington	
Drew Brees, New Orleans	67.8
Teddy Bridgewater, Minnesota	67.0
Ben Roethlisberger, Pittsburgh	67.0

TOUGH IN THE CLUTCH

The 2015 Vikings won the final 3 regular season games to finish 11-5 and claim the NFC North title with a win at Lambeau Field, snapping the Packers 4-season run as champs. It was the 1st Vikings win at Green Bay since 2009, also the last season the Vikings won the NFC North.

2015 NFL 3RD-DOWN PASSER RATING - WEEKS 14-17

QB	RATING
Kirk Cousins	140.5
Teddy Bridgewater	134.4

2015 NFL 3RD-DOWN COMPLETION % - WEEKS 14-17

UB	
Alex Smith	
Russell Wilson	78.4 (29-37)
Teddy Bridgewater	76.5 (26-34)
lay Cutler	76.5 (26-34)



BRIDGEWATER'S NFL TOTALS												
YearGP/GS	Att	Comp	Pct	Yds	TD	INT	Lg	Sk/Yds	Rtg	Rush	Yds	TD
2014 (Min) 13/12	402	259	64.4	2,919	14	12	87t	39/249	85.2	47	209	1
2015 (Min)16/16	447	292	65.3	3,231	14	9	52	44/307	88.7	44	192	3
Playoffs1/1	24	17	70.8	146	0	0	24	3/21	86.5	3	0	0
2016 (Min)0/0			INJ	URED RESI	ERVE							
Totals29/28	849	551	64.9	6,150	28	21	87t	83/556	87.0	91	401	4
Playoffs 1/1	24	17	70.8	146	0	0	24	3/21	86.5	3	0	0

Record as Starter (regular/playoffs): 17-11/0-1; 6-6 in 2014, 11-5/0-1 in 2015.

SINGLE-GAME CAREER HIGHS

Attempts...... 42.....at Tampa Bay, 10/26/14; vs. Washington, 11/2/14

Long Pass 87tvs. NY Jets, 12/7/14

Rushes...... 6.....at New Orleans, 9/21/14; vs. Chicago, 12/28/14; vs. Detroit, 9/20/15

Rush Yards...... 43....vs. Green Bay, 11/22/15

Rushing TD......1..... 1..... vs. Atlanta, 9/28/14; vs. Detroit, 9/20/15; vs. St. Louis, 11/8/15; vs. Chicago, 12/20/15

BRIDGEWATER'S CAREER GAME-BY-GAME (* starts; scores for games started only; games with 100+ passer rating in bold)

2014 MINNESOTA Att.	Comp.	Yards	Pct.	TD	INT	Lg	Sk/Yds	Rating	Rush	Yds	TD	Score
9/7 @ St. Louis DI	D NOT P	LAY										
9/14 New England DI	D NOT P	LAY										
9/21@ New Orleans 20	12	150	60.0	0	0	41	2/15	83.3	6	27	0	
9/28 Atlanta* 30	19	317	63.3	0	0	52	0/0	98.9	5	27	1	W 41-28
10/2@ Green Bay IN	IACTIVE											
10/12 Detroit*37	23	188	62.1	0	3	18	8/45	41.3	3	11	0	L 3-17
10/19@ Buffalo* 26	15	157	57.7	1	2	38	5/39	56.1	1	7	0	L 16-17
10/26@ Tampa Bay* 42	24	241	57.1	1	0	28	1/6	81.5	1	3	0	W 19-13(OT)
11/2 Washington* 42	26	268	61.9	1	0	22	2/16	88.2	3	20	0	W 29-26
11/16@ Chicago* 28	18	158	64.2	1	1	24	2/11	76.2	4	2	0	L 13-21
11/23Green Bay*37	21	210	56.8	2	1	23	2/14	79.8	5	32	0	L 21-24
11/30 Carolina*21	15	138	71.4	2	0	35	3/20	120.7	2	12	0	W 31-13
12/7 NY Jets*27	19	309	70.3	2	1	87t	3/12	117.7	3	7	0	W 30-24(OT)
12/14@ Detroit41	31	315	75.6	1	2	40	4/31	84.9	3	30	0	L 14-16
12/21@ Miami* 26	19	259	73.1	2	1	40	4/12	114.1	5	13	0	L 35-37
12/28Chicago*25	17	209	68.0	1	1	44t	3/19	90.2	6	18	0	W 13-9
Totals402	259	2,919	64.4	14	12	87t	39/249	85.2	47	209	1	

2015 MINNESOTA Att.	Comp.	Yards	Pct.	TD	INT	Lg	Sk/Yds	Rating	Rush	Yds	TD	Score
9/14@ San Francisco*32	23	231	71.9	0	1	27	5/64	79.0	3	16	0	L 3-20
9/20 Detroit*18	14	153	77.8	1	0	49	1/2	120.6	6	21	1	W 26-16
9/27 San Diego*24	13	121	54.4	0	1	19	0/0	50.9	1	-1	0	W 31-14
10/4 @ Denver* 41	27	269	65.9	1	0	25	7/57	92.4	3	23	0	L 20-23
10/18 Kansas City* 31	17	249	54.8	1	2	52	2/12	65.1	3	-5	0	W 16-10
10/25@ Detroit*35	25	316	71.4	2	0	49	4/31	118.0	3	1	0	W 28-19
11/1 @ Chicago* 30	17	187	56.7	1	1	40t	1/7	72.5	2	21	0	W 23-20
11/8 St. Louis*21	13	144	61.9	0	1	30	0/0	62.4	3	17	1	W 21-18 OT
11/15@ Oakland*22	14	140	63.6	1	0	37	4/18	96.8	2	13	0	W 30-14
11/22 Green Bay*37	25	296	67.6	1	0	47t	6/48	100.7	4	43	0	L 13-30
11/29 @ Atlanta* 28	20	174	71.4	0	1	23	0/0	72.6	4	-3	0	W 20-10
12/6 Seattle* 28	17	118	60.7	0	1	25	4/24	55.4	1	2	0	L 7-38
12/10 @ Arizona*36	25	335	69.4	1	0	41	3/18	108.0	1	3	0	L 20-23
12/20 Chicago* 20	17	231	85.0	4	0	34	1/10	154.4	4	17	1	W 38-17
12/27NY Giants*25	15	168	60.0	1	0	28t	3/18	93.4	2	12	0	W 49-17
1/3 @ Green Bay* 19	10	99	52.6	0	1	22	3/8	45.7	2	2	0	W 20-13
Totals447	292	3,231	65.3	14	9	52	44/307	88.7	44	192	3	
PLAYOFFS												
1/10 Seattle* (WC)24	17	146	70.8	0	0	24	3/21	86.5	3	0	0	L 9-10

BRIDGEWATER'S CAREER 4TH-QUARTER/OVERTIME COMEBACK WINS

	Final	Pre Drive		Drive	Drive		Start	Last	Drive	Net	Time
DateOpponent	Score	Score	QTR	Start	End	Scoring Play	LOS	LOS	Plays	Yds	Poss.
9/28/14 vs. Atlanta	41-28	27-28	4	14:41	10:50	Asiata 1 run	MV22	AF1	9	78	3:51
10/26/14 at Tampa Bay^	19-13	10-12	4	2:02	0:00	Walsh 38 FG	MV20	TB19	9	61	2:02
11/2/14 vs. Washington	29-26	21-26	4	9:01	3:27	Asiata 1 run; 2 pt run	MV27	WR1	12	73	5:34
12/7/14vs. NY Jets	30-24	24-24	OT	12:00	10:21	Wright 87t catch	MV8	MV13	3	82	1:39
11/1/15 at Chicago*	23-20	13-20	4	4:55	1:49	Diggs 40t catch	MV16	CB40	7	84	3:06
	23-20	20-20	4	1:00	0:00	Walsh 36 FG	MV34	CB18	4	48	1:00

^{^-} Bridgewater led drive to tie game in 4th Qtr, which was won in OT on a Vikings defensive TD

^{*-} Bridgewater led drives to tie game and then win game in 4th Qtr

BRIDGEWATER'S TOUCHDOWNS	
GAME	Play
vs. Atlanta, 9/28/14	13 run
@ Buffalo, 10/19/14	4 pass to C. Patterson
@ Tampa Bay, 10/26/14	17 pass to G. Jennings
vs. Washington, 11/2/14	20 pass to C. Ford
@ Chicago, 11/16/14	7 pass to R. Ellison
vs. Green Bay, 11/23/14	22 pass to C. Johnson, 5 pass to G. Jennings
vs. Carolina, 11/30/14	4 pass to K. Rudolph, 17 pass to G. Jennings
vs. Jets, 12/7/14	56 pass to C. Johnson, 87 pass to J. Wright
@ Detroit, 12/14/14	8 pass to G. Jennings
@ Miami, 12/21/14	21 pass to G. Jennings, 8 pass to J. Wright
vs. Chicago, 12/28/14	
vs. Detroit, 9/20/15	5 pass to K. Rudolph, 1 run
at Denver, 10/4/15	4 pass to M. Wallace
vs. Kansas City, 10/18/15	4 pass to K. Rudolph
at Detroit, 10/25/15	1 pass to K. Rudolph, 36 pass to S. Diggs
at Chicago, 11/1/15	40 pass to S. Diggs
vs. St. Louis, 11/8/15	6 run
at Oakland, 11/15/15	11 pass to R. Ellison
vs. Green Bay, 11/22/15	
at Arizona, 12/10/15	7 pass to M. Wallace
vs. Chicago, 12/20/1515 pass to S. Di	iggs, 17 pass to J. McKinnon, 33 pass to S. Diggs, 21 run, 4 pass to Z. Line
vs. NY Giants, 12/27/15	28 pass to K. Rudolph
Total	
BRIDGEWATER'S 2-POINT CONVERSIONS	
GAME	Play
vs. Atlanta, 9/28/14	pass to R. Ellison
	pass to C. Johnson
vs. St. Louis, 11/8/15	run (scored TD on 6-yd run and scored 2-pt conversion on same drive)
Total	



KENTRELL BROTHERS #40

POSITION: LINEBACKER HEIGHT/WEIGHT: 6-1/242 DOB: 2-8-93 HOMETOWN: EDMOND, OK COLLEGE: MISSOURI ACQUIRED: D5 (#160) '16 NFL SEASON: R VIKINGS SEASON: R

2016 GP/GS	Career GP/GS	Playoffs GP/GS
5/0	5/0	0/0

- Led the NCAA with 152 tackles as a senior.
- Helped Guthrie High to 3 state titles, 2 in basketball and 1 in football during prep career.

OFF THE FIELD Earned degree in arts and sciences at Missouri in December 2015...Active with Boys and Girls Club events...Aspires to a career in counseling or coaching following football...Has never been to an NFL game as a spectator...Mom is a nurse and step-dad is a health care provider.

PRO Totaled a career-high 2 special teams tackles vs. Arizona (11/20/16) and at Washington (11/13/16)...Made his NFL debut at Chicago (10/31/16)...The lone LB the Vikings drafted in 2016... Trained with fellow Vikings 2016 draftee DE Stephen Weatherly during the pre-draft process in Atlanta...Selected in the 5th round (#160 overall)...1st Missouri player drafted by the Vikings since DT C.J. Mosley in 2005.

2016 Saw action on special teams at Detroit (11/24)... Matched a career high with 2 special teams stops vs. Arizona (11/20)...Tallied 2 special teams stops at Washington (11/13)... Competed on special team vs. Detroit (11/6)...Notched 1 special teams tackle in his NFL debut at Chicago (10/31)...Inactive at Philadelphia (10/24), vs. Houston (10/9), vs. NY Giants (10/3), at Carolina (9/25), vs. Green Bay (9/18) and at Tennessee (9/11).

COLLEGE Ended career at Mizzou with 358 tackles, 4.5 sacks and 5 INTs...Helped Tigers win consecutive SEC East titles in 2013 and 2014...Defeated Minnesota Golden Gophers in Citrus Bowl to end 2014 season and helped defeat Oklahoma State in Cotton Bowl to end 2013...Capped productive college career with 1st-Team All-SEC honors for the Tigers after notching 2nd-Team All-SEC as a junior...Named Mizzou MVP as a senior along with LB of the Year for the squad and claimed the "Mo Award"...Led the nation in tackles with 152...Named SEC Defensive Player of the Week for game vs. Arkansas State as a senior when he had 16 tackles and 2 INTS...Posted 7 straight games with 10+ tackles during senior campaign...Had careerbest 17 stops at Georgia as a senior...Led squad in tackles as a junior with 122...Forced 3 fumbles to lead team...Notched season-best 14 tackles vs. Alabama in the SEC title game...Had 11 stops and forced a fumble that sealed the win over Arkansas with 2:13 left in the game...Stepped into starting lineup as a sophomore in 2013 and started every game, the only Tigers LB to do so...Ranked 4th on team with 70 tackles and ranked 2nd on squad with 3 INTs...Had season-high 10 tackles and snared an INT late in the game during win at #7 Georgia...Saw action in 11 games as a redshirt freshman in 2012...Notched season-high 5 tackles in season finale at Texas A&M...Competed in spring practice after being sidelined with injury for all of his true freshman season in 2011...Redshirted as true freshman with leg injury suffered in preseason scrimmage.

PREP Standout WR and LB at Guthrie High in Guthrie, OK... Ranked #9 overall prospect in Oklahoma...Helped team to 2007 Class 5A state title in football...Played guard on basketball team that won 2 state championships...Played tennis in high school.

BROTHERS' NFL TOTALS

	Tacki	es	s								
YearGP/GS	Solo	Asst.	Total	Sacks	INTs	PBU	TFL	QВН	FF/FR	Teams	
2016 (Min)5/0	0	0	0	0.0	0	0	0.0	0	0/0	5	
Totals5/0	0	0	0	0.0	0	0	0.0	0	0/0	5	

SINGLE-GAME CAREER HIGHS

Special Teams Tackles2..... at Washington, 11/13/16; vs. Arizona (11/20)



SEC SUCCESS

The Vikings selected 3 players from the Southeastern Conference in 2016: Laquon Treadwell, Kentrell Brothers and Stephen Weatherly. The Vikings trio marked 3 of the 51 SEC players drafted in 2016, marking the 10th consecutive season that the SEC has led all conferences in the number of draft picks. SEC power Alabama has won 4 of the past 7 college football national championships, in 2015 edging Clemson in a tight game featuring 2 Vikings draftees.

2016 DRAFTEES BY CONFERENCE

SEC	51
Big Ten	
Pac-12	32
ACC	26
Big 12	26



T.J. CLEMMINGS #68

POSITION: TACKLE
HEIGHT/WEIGHT: 6-5/309
DOB: 11-18-91
HOMETOWN: TEANECK. N.I.

COLLEGE: PITTSBURGH ACQUIRED: D4 (#110) '15 NFL SEASON: 2 VIKINGS SEASON: 2

2016 GP/GS

Career GP/GS 26/25 Playoffs GP/GS 1/1

- Started every game at RT as a rookie, only the 3rd Vikings rookie OT (Matt Kalil, 2012, and Todd Steussie, 1994) to start all 16 games in a season.
- Helped Adrian Peterson lead the NFL in rushing en route to the NFC North title and a Wild Card playoff berth.
- Did not play offensive line until his redshirt junior season at Pittsburg, having played D-line up to that point.

OFF THE FIELD Earned his degree in administration of justice...Has three sisters...Turned down several Division I basketball scholarships to pursue his football career at Pittsburgh....Full name is Trevor Anthony Clemmings, Jr.

PRO Started all 16 games and Wild Card playoff contest in 2015...Helped tie a team record when 6 rookies started in a game at Arizona (12/10/15)...Helped Peterson lead NFL in rushing with 1,485 yards and posted #4-ranked rushing attack in the NFL...Selected in the 4th round (#110 overall)...Was the 1st of 3 offensive linemen selected by Minnesota in the 2015 draft... Was the 10th offensive tackle selected in the 2015 draft...Early in college career as a defensive lineman at Pittsburgh, played alongside DT Aaron Donald, who was selected by the St. Louis Rams in the 1st round (#13 overall) in the 2014 NFL Draft.

2016 Started at LT for an 0-line that did not allow a sack, helping Sam Bradford complete 31 of 37 passes, at Detroit (11/24)...Started at LT vs. Arizona (11/20)...Started at RT at Washington (11/13), vs. Detroit (11/6) at Chicago (10/31).. Started at LT at Philadelphia (10/23) and vs. Houston (10/9)... Started at LT for an 0-line that helped total 104 rushing yards and did not allow a sack vs. NY Giants (10/3)...Started at LT at Carolina (9/18)...Competed on special teams vs. Green Bay (9/18)...Was active, but did not play at Tennessee (9/11).

2015 Part of offensive line that started every game as a unit, the only group in the NFL that did so in 2015...Paved way for Peterson to lead the NFL in rushing with 1,485 yards...Helped club go 11-5 and earn 1st NFC North title since 2009...One of two (TB's Donovan Smith) rookie OTs to start all 16 regular season games in 2015...Joined fellow rookies WR Stefon Diggs, LB Edmond Robinson, LB Eric Kendricks, CB Trae Waynes and S Anthony Harris to tie a Vikings record with 6 rookies starting a game when they all opened the Thursday Night Football matchup at Arizona (12/10)...Cleared way for Peterson to run for 203 yards at Oakland (11/15), his 6th career 200-yard performance, tying 0,1. Simpson for the NFL record...Stepped into starting lineup at RT during preseason when veteran regular Phil Loadholt was lost to injury for the season.

COLLEGE Named 2nd-Team All-American by Football Writers of America in 2014...First-Team All-ACC by media and coaches in 2014...3-time ACC Offensive Lineman of the Week (Boston College, Virginia Tech, Duke)...5tarted all 13 games at RT as a junior and senior...Selected to play in the Senior Bowl... Offensive captain for the 2014 season...4-year letterman... Made the switch to offensive line as a redshirt junior in 2013... Spent the 2010-12 seasons as a DE...As a DE in 2012, played in 8 games and started 6...Recorded 20 tackles and 1 TFL on the year...Career-high 8 tackles at Buffalo in 2012...Redshirted in 2011...Lettered as a true freshman in 2010.

PREP Excelled in basketball at Paterson Catholic in Teaneck, NJ...Turned down basketball scholarship offers from Providence and Seton Hall to attend Pittsburgh on a football scholarship...Only played 2 seasons of football but was named the top prospect in New Jersey and the nation's 6th-ranked DE by Scout...Named SuperPrep All-American...Named All-New Jersey and North Jersey Defensive Player of the Year as a senior...Led his team to back-to-back Non-Public Group 1 State Championships...The Cougars went 11-0 his senior season.

CLEMMINGS' CAREER GAMES/STARTS	
Year	GP/GS
2015 (Min)	16/16
Playoffs	1/1
2016 (Min)	9/8
Totals	25/24
Totals Playoffs	1/1





AUDIE COLE #57

POSITION: LINEBACKER **HEIGHT/WEIGHT:** 6-5/248

DOB: 6-1-89

HOMETOWN: MONROE, MI

COLLEGE: NORTH CAROLINA STATE
ACQUIRED: D7a (#210) '12
NFL SEASON: 5
VIKINGS SEASON: 5

2016 GP/GS 11/0 Career GP/GS 52/7 Playoffs GP/GS 1/0

- Has stepped into starting lineup 7 times in 2013-16 for the Vikings, 6 starts at MLB in 2013 and '15 and 1 at WLB in 2014.
- · Involved in Golden Gloves boxing as a youth.

OFF THE FIELD Cut his trademark long hair during 2013 and 2015 offseasons and donated to charity program benefitting youth fighting cancer- Children With Hair Loss- in Michigan... Took part in 2013, 2015 and 2016 Minnesota Governor's Fishing Opener, helping youth get involved in outdoor activities and promote outdoors programs through Minnesota Department of Natural Resources...Graduated from NCSU in 2011 with a parks, recreation and tourism degree...A Golden Gloves winner in boxing...Enjoys waterfowl and deer hunting along with walleye fishing.

PRO Has played in 52 games making 7 starts...Tallied 2 tackles, 1 FR and 4 special teams stops in 2015 before being placed on injured reserve on 11/10/15...Started 1 game in 2014, contributing mostly on special teams...Has led the team in tackles twice in his 6 career starts...Started 5 games in 2013 after playing in 5 as a rookie in 2012...Was released on 11/7/13 prior to the Washington game and re-signed after clearing waivers on 11/9/13...Made his 1st career start at Green Bay (11/24/13) and had 1st sack when he led team with season-best 18 tackles, 2 TFLs and 1.0 sack... Selected in 7th round (#210) by Vikings in 2012.

2016 Posted 2 solo stops on defense and played 17 special teams snaps at Detroit (11/24)...Saw action on special teams vs. Arizona (11/20)...Notched 3 tackles (2 solo) on defense and 2 stops on special teams in his 50th career game at Washington (11/13)...Saw extended action on defense in the absence of Eric Kendricks, posting 1 solo stop, his 1st defensive statistic of the season, vs. Detroit (11/6)...Competed on special teams at Chicago (10/31)...Tallied 1 special teams tackle at Philadelphia (10/23), vs. Houston (10/9) and vs. NY Giants (10/3)...Name special teams captain at Carolina (9/25)...Notched 1 special teams tackle vs. Green Bay (9/18)...Competed on special teams at Tennessee (9/11).

2015 Played in 7 games and started 1 before being sidelined by leg injury...Started game vs. St. Louis (11/8), replacing injured Eric Kendricks at MLB before leaving game with an injury himself...Recovered fumble on a muffed punt at San Francisco (9/14) in season opener, the 1st of his career...Had a pair of special teams tackles vs. Detroit (9/20)...Placed on injured reserve on 11/10.

2014 Saw action in all 16 games while starting 1, the season finale vs. Chicago (12/28)...Was 2nd on the team in special teams tackles with 12...Started in place of injured Chad Greenway at WLB vs. Chicago (12/28) and led the team with 14 tackles in regular season finale...Totaled 16 tackles on defense along with 1 TFL and 1 PBU...Had a career-best 2 special teams tackles on 4 occasions - vs. Atlanta (9/28), vs. Washington (11/2), at Chicago (11/16) and vs. NY lets (12/7).

2013 Appeared in 13 games while starting 5...Was released on 11/7 prior to the Washington game and re-signed after clearing waivers on 11/9...Played mainly on special teams until his 1st career start at Green Bay (11/24) when he had a team season-best 18 tackles, 2 TFLs and 1.0 sack...Started 5 straight games at MLB...Registered 12 tackles at Chicago (12/1) and at Baltimore (12/8)...Totaled 49 tackles, 3.0 TFLs, 1.0 sack and 3 PBUs in limited time...Also added 3 special teams tackles...Was injufred at Cincinnati (12/22) and placed on IR on 12/27.

2012 Earned spot on special teams as a rookie...Saw time in 5 regular season games and in the Wild Card playoff contest at Green Bay (1/5/13)...Made NFL debut vs. San Francisco (9/23)...A longshot to make the team as a 7th-round draft pick, he cracked the 53-man roster with a strong preseason performance, returning a pair of INTs for TDs against Buffalo on back-to-back defensive plays.

COLLEGE Finished his career at N.C. State ranked 12th in school history with 328 tackles...His 32.5 TFLs rank 13th and his 15 sacks rank him 10th in school history...Led the team in tackles in his final 3 seasons at State...A semi-finalist for the 2011 Butkus Award after he led the team with 132 tackles... Started every game at MLB in 2011 after moving to the position during spring drills...Recorded a career-high 16 tackles at Cincinnati and vs. Georgia Tech in 2011...Tied for the team lead in tackles with 97 in 2010 and led the defense with 809 defensive snaps...Led the team with 12 tackles and nabbed his 1st INT at Central Florida in 2010 and was named ACC Defensive Player of the Week by the league for his performance...Team's leading tackler in 2009 with 85 stops while making all 12 starts...Recipient of the team's Al Michaels Award for selfless play...Redshirted in 2007.

PREP Attended Monroe HS in Monroe, MI, where he played QB, S and LB...Threw for 3,285 yards and 23 TDs in his career... Named All-League as a senior...3-year starter at QB and played defense as a senior...Lettered in baseball and basketball, in addition to football.



		Tackles								Special
YearGP/GS	Solo	Asst.	Total	Sacks	INTs	PBU	TFL	QBH	FF/FR	Teams
2012 (Min)5/0	0	0	0	0.0	0	0	0.0	0	0/0	0
Playoffs1/0	0	0	0	0.0	0	0	0.0	0	0/0	0
2013 (Min)13/5	33	16	49	1.0	0	3	3.0	6	1/0	4
2014 (Min)16/1	13	3	16	0.0	0	1	1.0	1	0/0	12
2015 (Min)7/1	2	0	2	0.0	0	0	0.0	0	0/1	4
2016 (Min)11/0	5	1	6	0.0	0	0	0.0	0	0/0	6
Totals52/7	53	20	73	1.0	0	4	4.0	7	1/1	26
Playoffs1/0	0	0	0	0	0	0	0.0	0	0/0	0

SINGLE-GAME CAREER HIGHS

Tackles	18	at Green Bay, 11/24/13	G
Solos	13	at Green Bay, 11/24/13	G. a To
Pass Defensed	2	vs. Chicago, 12/1/13	Ľ
Tackle for Loss	2	at Green Bay, 11/24/13	
Sack	1.0	at Green Bay, 11/24/13	
Forced Fumbles	1	vs. Chicago, 12/1/13	
Fumble Recovery	1	at San Francisco, 9/14/15	
Special Teams Tackles	2	5x, last at Washington, 11/13/	16

COLE'S SACK		
GAME	QB	SACK
at Green Bay, 11/24/13	Scott Tolzien	1.0
Total		1.0



SCOTT CRICHTON #95

POSITION: DEFENSIVE END HEIGHT/WEIGHT: 6-3/273 DOB: 10-30-91 HOMETOWN: TACOMA, WA COLLEGE: OREGON STATE ACQUIRED: D3a (#72) '14 NFL SEASON: 3 VIKINGS SEASON: 3

2016 GP/GS IR Career GP/GS 21/0 Playoffs GP/GS 0/0

- Family hails from Western Samoa. Scott and his siblings are the 1st generation of his family born in the United States.
- Was the 1st Oregon State player drafted by VIkings since WR

OFF THE FIELD Majored in human development and family sciences...Father, Lucky, and mother, Malama, are both natives of Western Samoa...Father lost his leg due to health issues but continues to work in a warehouse...The youngest of 4 children.

PRO Regular part of the Vikings defensive line rotation in his 2nd season in 2015...Played in 6 of the final 8 games of his rookie season in 2014 after being inactive for 6 of the opening 8 contests...1 of 3 of the Vikings opening 5 draft picks in 2014 coming from the Pac-12, joining LB Anthony Barr (UCLA, 1st round) and C David Yankey (Stanford, 5th round)...The 1st Oregon State player drafted by the Vikings since 1967 when WR Bob Grim was taken in the 2nd round...Was 1 of 2 OSU players drafted in 2014, joining Saints 1st-round WR Brandin Cooks...Declared early for NFL Draft...Selected in 3rd round (#72 overall).

2016 Placed on Injured Reserve on 8/31.

2015 Saw action in 12 games before being placed on injured reserve for the final 4 games of the regular season...Had season-high 2 tackles in the opening 3 games of the season each...Notched 5 special teams tackles on the season, 1 each in 5 games during the year...Suffered injury at Arizona (12/10) and was placed on injured reserve on 12/19.

2014 Contributed on special teams and saw limited time on defense as a rookie...Playing time increased later in the season, seeing time in 6 of the last 8 games, including the final 3 contests...Saw action in season opener at 5t. Louis (9/7), notching a tackle for loss and 2 QB hurries...Played in 2nd career game and notched a tackle at Buffalo (10/19)...Played vs. Washington (11/2) and vs. Green Bay (11/23)...Posted special teams tackle vs. Green Bay (11/23)...

COLLEGE Started 38 of the 39 games he played, missing only 1 start in 2012...Declared for NFL Draft following junior season...Set school record with 10 FFs, ranks 3rd all-time at OSU with 22.5 sacks and his 51.0 TFLs are 4th in school history...While playing at OSU in 2013, his 22.5 sacks ranked 11th among all active FBS players nationwide...Helped squad to Hawaii Bowl against Boise State as a junior and Alamo Bowl as a sophomore, facing Texas...Earned 1st-Team All-Pac 12 honors as a sophomore, 2nd-Team All-Pac 12 as a junior and was an honorable mention choice as a freshman in 2011...Selected to Freshman All-America teams in 2011 by College Football News, Sporting News, among others...Named a semi-finalist in 2012 for the Ted Hendricks Award, awarded annually to the top collegiate DE...Notched career-best 9.0 sacks in 2012...As a sophomore, was 1 of 2 Pac-12 underclassmen on the 1st-Team honors unit...Led the Beavers in sacks each of his 3 seasons... Had career-high 74 tackles as a redshirt freshman in 2011 and led team with 6.0 sacks...Redshirted in 2010 and earned scout team defensive co-MVP accolades.

PREP Tabbed as Class 4A All-State as a senior at Henry Foss HS in Tacoma, WA...A 3-star recruit by Rivals.com, ranked as the 44th-best De prospect in the country...Standout 3-year starter at LB and DE...Earned Narrows League Defensive MVP... Threw shot put and discus and played a season of volleyball.

CRICHTON'S NFL TOTALS

Tackles										Special		
YearGP/GS	Solo	Asst.	Total	Sacks	INTs	PBU	TFL	QBH	FF/FR	Teams		
2014 (Min)8/0	1	1	2	0.0	0	0	1.0	3	0/0	2		
2015 (Min)13/0	6	3	9	0.0	0	0	0.0	0	0/0	5		
2016 (Min)0/0			IN	JURED RESI	ERVE							
Total21/0	7	4	11	0.0	0	0	1.0	3	0/0	7		

SINGLE-GAME CAREER HIGHS

Solo Tackles......2.....2 vs. Detroit, 9/20/15; vs. San Diego, 9/27/15



STEFON DIGGS #14

POSITION: WIDE RECEIVER **HEIGHT/WEIGHT:** 6-0/191 **DOB:** 11-29-93

HOMETOWN: GAITHERSBURG, MD

COLLEGE: MARYLAND ACQUIRED: D5b (#146) '15 NFL SEASON: 2 VIKINGS SEASON: 2

2016 GP/GS 9/9 Career GP/GS 22/18 Playoffs GP/GS 1/1

- Ranks 4th in receptions (67) and 8th in receiving yards per game (84.0) in the NFL in 2016.
- Ranks 3rd in Vikings history for catches by a rookie (52) and 5th in receiving yards by a rookie (720) in a season.
- 1st Vikings rookie to lead the team in receptions.
- · Named to PFWA All-Rookie team in 2015.

OFF THE FIELD Younger brother, Trevon Diggs, is a freshman on the Alabama football team in 2016, joining the defending national champion Crimson Tide as a consensus 4-star recruit... Majored in American studies at Maryland...College WRs coach in 2014 was former NFL WR Keenan McCardell...Took part in several community outreach events during his rookie season, including the Vikings Winter Blast in Duluth, MN, an offseason event celebrating winter activities in conjunction with Minnesota-based Polaris...Helped dedicate field along with US Bank Places to Play program, bringing new or refurbished fields, courts and playgrounds to under-funded areas of Minnesota.

HONORS Earned NFC Offensive Player of the Week for game vs. Green Bay (9/18/16)...Named All-Rookie by PFWA in 2015... Pepsi Rookie of the Week vs. Kansas City (10/18/15)...Selected as Vikings Vikings Children's Fund Rookie of the Year.

PRO Became the 1st player in NFL history to record 13 receptions in consecutive games: 13 vs. Detroit (11/6/16) and 13 at Washington (11/13/16)...Made huge impact on Vikings passing game despite not playing in the opening 3 games of the 2015 season...Led team with 52 receptions, the 1st rookie in team history to achieve the feat...Earned All-Rookie honors from PFWA....Joined 5 other Vikings rookie classmates to tie a team record with 6 rookies starting in a game at Arizona (12/10/15)... Selected in the 5th round (#146) of the 2015 NFL Draft...The 20th WR drafted in 2015...Was the 1st Terrapin selected by the Vikings since TE Jeff Dugan (7th round, #220) in 2004... Played final college game where he began his NFL career, Levi's Stadium, where he was inactive for the 2015 season opener vs. the 49ers.

2016 Ranks 4th in receptions (67) and 8th in receiving yards per game (84.0) in the NFL...Inactive (knee) at Detroit (11/24)... Recorded 37 yards on a team-high 6 receptions vs. Arizona (11/20)...Matched his career-high 13 receptions for 164 yards at Washington (11/13), becoming the 1st player in NFL history to reach 13 catches in consecutive weeks and setting a Vikings franchise record for total receptions in back-to-back games (26)...Totaled a career-high 13 receptions for 80 yards, posted a 12-vard rush and returned 3 punts for 29 vards vs. Detroit (11/6)...Caught 8 passes (game high) for 76 yards and returned 2 punts for 11 yards at Chicago (10/31)...Secured 2 receptions for 18 yards and 2 1st downs at Philadelphia (10/23)...Inactive (groin) vs. Houston (10/9)...Gained 47 yards on 5 receptions, including 3 for 1st downs, vs. NY Giants (10/3)...Netted 40 yards on 4 receptions at Carolina (9/25)...Registered an NFL-high 182 receiving yards on 9 catches (both career highs), including a career-long 46-yarder and 1 TD, vs. Green Bay (9/18)...Posted game highs with 7 receptions and 103 yards, 5th most among NFC wideouts in Week 1, at Tennessee (9/11)...3rd Vikings WR with back-to-back 100-yard receiving games in Weeks 1 and 2 (1st since Cris Carter in 1997) and 2nd-most receiving yards by a Vikings WR after Weeks 1 and 2 in franchise history (Gene Washington, 324 in 1969).

2015 Became 1st Vikings rookie to lead the team in receptions en route to All-Rookie honors from the PFWA...Ranked 3rd in team history in rookie receptions with 52 and 5th in rookie receiving yards with 720...Became 1st Vikings rookie WR since Randy Moss in 1998 to post consecutive 100-yard games- 129 vs. Kansas City (10/18) and 108 at Detroit (10/25)...Caught 1st career TD pass on a diving 36-yarder from Teddy Bridgewater at Detroit (10/25), earning Pepsi Rookie of the Week honors for the game...Had season-best 2 TD catches vs. Chicago (12/20)... Had 6 catches for 87 yards in his NFL debut at eventual Super Bowl 50 champion Denver, tying a Vikings record for most catches by a player in his debut game and ranking 3rd in club history for most yards receiving in a debut...Joined fellow rookie classmates OT T.I. Clemmings, LB Edmond Robinson, LB Eric Kendricks, CB Trae Waynes and S Anthony Harris to tie a Vikings record with 6 rookies starting a game when they all opened the Thursday Night Football matchup at Arizona (12/10)...His season-long 40-yard TD catch with 1:49 left in game at Chicago (11/1) tied the game 20-20 and set the stage for K Blair Walsh to win the game with a FG as time expired... His 720 receiving yards and 13 catches of 20+ yards on the season ranked 2nd among NFL rookies behind Oakland's Amari Cooper...Caught a pass in every game he played...Helped team to NFC North title and Wild Card playoff berth.

COLLEGE Started 24 of his 28 career games at Maryland... Ended college career with 150 receptions, 2,227 yards and 14 TDs in 28 games...Had 62 receptions for 792 yards and 5 TDs as a junior, his final year at Maryland...Named 2nd-Team All-Big Ten by the league's coaches in 2014...Caught 10 passes totalling 138 yards in the Foster Farms Bowl vs. Stanford (12/30/14)... Led the team in receptions his freshman and junior seasons and had his sophomore campaign cut short due to injury... Had 1,896 all-purpose yards his freshman season, 2nd most in school history.

PREP 1 of the top recruits in the nation and a consensus 5-star recruit at Good Counsel HS in Gaithersburg, MD...Decided to stay in his home state of Maryland after considering offers from Florida, USC and Auburn...Selected 2012 U.S. Army All-

DIGG THIS

Entering Week 13, Stefon Diggs ranks 4th in receptions (67) and 8th in receiving yards per game (84.0) in the NFL. The 2nd-year standout became just the 3rd wideout in franchise history to tally back-to-back 100-yard receiving games in Weeks 1 and 2 (1st since Cris Carter in 1997).

BACK-TO-BACK 100-YARD RECEIVING GAMES IN WEEKS 1 AND 2 / VIKINGS PLAYER, SEASON RECEIVING VARDS Gene Washington, 1969 152, 172 Cris Carter, 1997 121, 107 Stefon Diggs, 2016 103, 182

Only 1 player in team history totaled more receiving yards after the 1st 2 weeks of the season than Diggs.

RECEIVING YARDS AFTER 2 GAMES / VIKINGS

RK	PLAYER, SEASON	RECEIVING YARDS
1	Gene Washington, 1969	324
2	Stefon Diggs, 2016	
	Sammy White, 1981	

In Week 2, Diggs chased the single-game record for most receiving yards against the Packers by a Vikings WR, helping elevate Minnesota to victory in the 1st-ever game at U.S. Bank Stadium.

RECEIVING YARDS AGAINST GREEN BAY / VIKINGS

RK	PLAYER. DATE	RECEIVING YARDS
1	Randy Moss, 10/5/1998	
-	Stefon Diggs, 9/18/2016	
3	Randy Moss. 11/22/1998	

DIGGS AGAINST THE DIVISION

In his young career, Stefon Diggs has produced big games against divisional opponents, totaling 52 receptions for 670 yards (12.9 average) and 6 TDs in 8 games in the NFC North.

Diggs' single-game career highs in receptions (13), receiving yards (182) and receiving TDs (2) have come against the Lions (11/6/16), Packers (9/18/16) and Bears (12/20/15), respectively.

DIGGS CAREER GAME-BY-GAME / AGAINST NFC NORTH

OPPONENT	REC.	YARDS	AVG.	LG.	TD
at Detroit (10/25/15)	6	108	18.0	36t	1
at Chicago (11/1/15)	6	95	15.8	40t	1
vs. Green Bay (11/22/15)	6	66	11.0	17	0
vs. Chicago (12/20/15)	3	55	18.3	33t	2
at Green Bay (1/3/16)	1	8	8.0	8	0
vs. Green Bay (9/18/16)	9	182	20.2	46	1
at Chicago (10/31/16)	8	76	9.5	25t	1
vs. Detroit (11/6/16)	13	80	6.2	12	0
TOTAL	52	670	12.9	46	6



DIGGS DOES IT AGAIN

Stefon Diggs secured a career-high 13 receptions vs. Detroit in Week 9 of the 2016 season and matched that effort the following week at Washington (11/13/16). Diggs' 13-catch performances rank 3rd in team history and tied for 2nd in the NFL this season.

Prior to Diggs, the last Viking to cross the dozen mark was Pro Football Hall of Fame inductee Cris Carter, who totaled 14 against the Cardinals in Sun Devil Stadium on 10/2/94.

SINGLE-GAME RECEPTIONS / VIKINGS HISTORY

PLAYER (OPPONENT, DATE)	RECEPTIONS
Rickey Young (New England, 12/16/79)	15
Cris Carter (Arizona, 10/2/94)	14
Stefon Diggs (Washington, 11/13/16	13
Stefon Diggs (Detroit, 11/6/16)	13

2016 SINGLE-GAME RECEPTIONS / NFL

PLAYER (OPPONENT, DATE)	RECEPTIONS
Antonio Brown (Dallas, 11/13/16)	14
Stefon Diggs (Washington, 11/13/16)	13
Stefon Diggs (Detroit, 11/6/16)	13
Davante Adams (Chicago, 10/20/16)	

GETTIN' DIGGY WITH IT

Stefon Diggs made an impact on the Vikings passing game and became the 1st rookie in club history to lead the team in receptions, and his 52 catches are the 3rd most by a Vikings rookie in team history. He ranked 2nd in the NFL among rookie WRS with 720 yards receiving, despite only playing 13 games, and earned All-Rookie accolades.

RECEPTIONS BY VIKINGS ROOKIES

PLAYER, SEASON	RECEPTIONS
Randy Moss, 1998	69
Percy Harvin, 2009	60
Stefon Diggs 2015	52

100+ YARD RECEIVING GAMES BY VIKINGS ROOKIES

PLAYER, SEASON	100+ GAMES
Randy Moss, 1998	4
Sammy White, 1976	3
Hassan Jones, 1986	
Stefon Diggs, 2015	
Paul Flatley, 1963	
Ray Poage, 1963	

RECEIVING YARDS BY 2015 NFL ROOKIES

I EALER	
Amari Cooper, Oakland	16/1,070/14.9/72
Stefon Diggs, Minnesota	13/720/13.8/52

CMC (VADDC (AVC (DEC

RECEPTIONS OF 20+ YARDS BY 2015 NFL ROOKIES

PLAYER20+ CATCHES/TOTA	AL CATCHES
Amari Cooper, Oakland	16/72
Stefon Diggs, Minnesota	13/52

		RECE	VING		RUSHING					
Year GP/GS	No.	Yds.	Avg.	Lg	TD	No.	Yds.	Avg.	Lg	TD
2015 (Min)13/9	52	720	13.8	40t	4	3	13	4.3	10	0
Playoffs 1/1	4	26	6.5	9	0	1	6	6.0	6	0
2016 (Min)9/9	67	747	11.1	46	2	3	10	3.3	12	0
Total22/18	119	1,467	12.3	46	6	6	23	3.8	12	0
Playoffs 1/1	4	26	6.5	9	0	1	6	6.0	6	0

RECEIVING

Other: 6 punt returns, 45 yards, 7.5 avg., 19 long; 1 kickoff return, 22 yards, 22.0 avg., 22 long

		HIGHS

PLAY
36 pass from T. Bridgewater
40 pass from T. Bridgewater
15, 33 pass from T. Bridgewater
25 pass from S. Bradford
25 pass from S. Bradford
6 (6 receiving)

RUSHING

2015 MINNESOTA No.	Yards	Avg.	Long	TD	Att.	Yards	Avg.	Long	TD
9/14 @ San Francisco	-		_				-	_	
9/20 Detroit	INACTIVE								
9/27 San Diego	IN	ACTIVE							
10/4 at Denver6	87	14.5	25	0	0	0	0.0	0	0
10/18 Kansas City* 7	129	18.4	31	0	0	0	0.0	0	0
10/25 @ Detroit* 6	108	18.0	36t	1	1	9	9.0	9	0
11/1@ Chicago*6	95	15.8	40t	1	0	0	0.0	0	0
11/83	42	14.0	30	0	0	0	0.0	0	0
11/15 @ Oakland*2	46	23.0	37	0	1	10	10.0	10	0
11/226	66	11.0	17	0	0	0	0.0	0	0
11/29 @ Atlanta* 4	31	7.8	16	0	0	0	0.0	0	0
12/62	22	11.0	14	0	1	-6	-6.0	-6	0
12/10 @ Arizona*2	12	6.0	7	0	0	0	0.0	0	0
12/20 Chicago3	55	18.3	33t	2	0	0	0.0	0	0
12/27 NY Giants 4	19	4.8	10	0	0	0	0.0	0	0
1/3/16 @ Green Bay*1	8	8.0	8	0	0	0	0.0	0	0
Totals GP/GS: 13/9 52	720	13.8	40t	4	3	13	4.3	10	0
PLAYOFFS									
1/10/16 Seattle* 4	26	6.5	9	0	1	6	6.0	6	0
	RECEIVING					RUSHING			
2016No.	RECEIVING Yards	Avg.	Long	TD	Att.	RUSHING Yards	Avg.	Long	TD
2016No. 9/11@ Tennessee*		Avg. 14.7	Long 33	TD O	Att.		Avg. -1.0	Long -1	TD O
	Yards	-	-			Yards	-	-	
9/11 @ Tennessee* 7	Yards 103	14.7	33	0	1	Yards -1	-1.0	-1	0
9/11 @ Tennessee* 7 9/18 vs. Green Bay* 9	Yards 103 182	14.7 20.2	33 46	0 1	1 0	Yards -1 0	-1.0 0.0	-1 0	0
9/11 @ Tennessee*	Yards 103 182 40 47	14.7 20.2 10.0	33 46 16 21	0 1 0	1 0 0	Yards -1 0 0	-1.0 0.0 0.0	-1 0 0	0 0 0
9/11@ Tennessee*	Yards 103 182 40 47	14.7 20.2 10.0 9.4	33 46 16 21	0 1 0	1 0 0	Yards -1 0 0	-1.0 0.0 0.0	-1 0 0	0 0 0
9/11 @ Tennessee* .7 9/18 vs. Green Bay* .9 9/25 @ Carolina* .4 10/3 vs. NY Giants* .5 10/9 vs. Houston	Yards 103 182 40 47 IN	14.7 20.2 10.0 9.4 ACTIVE (0	33 46 16 21 GROIN)	0 1 0 0	1 0 0	Yards -1 0 0 -1	-1.0 0.0 0.0 -1.0	-1 0 0 -1	0 0 0
9/11 @ Tennessee* 7 9/18 vs. Green Bay* 9 9/25 @ Carolina* 4 10/3 vs. NY Giants* 5 10/9 vs. Houston 10/23 @ Philadelphia* 2	Yards 103 182 40 47 IN 18	14.7 20.2 10.0 9.4 ACTIVE (0	33 46 16 21 GROIN)	0 1 0 0	1 0 0 1	Yards -1 0 0 -1	-1.0 0.0 0.0 -1.0	-1 0 0 -1	0 0 0 0
9/11	Yards 103 182 40 47 IN 18 76	14.7 20.2 10.0 9.4 ACTIVE (0 9.0 9.5	33 46 16 21 GROIN) 14 25t	0 1 0 0	1 0 0 1	Yards -1 0 0 -1 0 0	-1.0 0.0 0.0 -1.0	-1 0 0 -1	0 0 0
9/11 @ Tennessee* 7 9/18 vs. Green Bay* 9 9/25 @ Carolina* 4 10/3 vs. NY Giants* 5 10/9 vs. Houston 1 10/23 @ Philadelphia* 2 2 10/31 @ Chicago* 8 11/6 vs. Detroit* 13	Yards 103 182 40 47 IN 18 76	14.7 20.2 10.0 9.4 ACTIVE (0 9.0 9.5 6.2	33 46 16 21 GROIN) 14 25t	0 1 0 0	1 0 0 1	Yards -1 0 0 -1 0 0 12	-1.0 0.0 0.0 -1.0 0.0 0.0 12.0	-1 0 0 -1 0 0 0	0 0 0 0 0 0
9/11 @ Tennessee*	Yards 103 182 40 47 IN 18 76 80 164	14.7 20.2 10.0 9.4 ACTIVE (0 9.0 9.5 6.2 12.6	33 46 16 21 GROIN) 14 25t 12 36 13	0 1 0 0 0	1 0 0 1	Yards -1 0 0 -1 0 0 12	-1.0 0.0 0.0 -1.0 0.0 0.0 12.0	-1 0 0 -1 0 0 12	0 0 0 0
9/11 @ Tennessee* 7 9/18 vs. Green Bay* 9 9/25 @ Carolina* 4 10/3 vs. NV Giants* 5 10/9 vs. Houston 10/23 @ Philadelphia* 2 10/31 @ Chicago* 8 11/6 vs. Detroit* 13 11/13 @ Washington* 13	Yards 103 182 40 47 IN 18 76 80 164	14.7 20.2 10.0 9.4 ACTIVE (0 9.0 9.5 6.2 12.6 3.2	33 46 16 21 GROIN) 14 25t 12 36 13	0 1 0 0 0	1 0 0 1	Yards -1 0 0 -1 0 0 12	-1.0 0.0 0.0 -1.0 0.0 0.0 12.0	-1 0 0 -1 0 0 12	0 0 0 0
9/11 @ Tennessee* 7 9/18 vs. Green Bay* 9 9/25 @ Carolina* 4 10/3 vs. NY Giants* 5 10/9 vs. Houston 10/23 @ Philadelphia* 2 10/31 @ Chicago* 8 11/6 vs. Detroit* 13 11/13 @ Washington* 13 11/20 vs. Arizona* 6 11/24 @ Detroit.	Yards 103 182 40 47 IN 18 76 80 164	14.7 20.2 10.0 9.4 ACTIVE (0 9.0 9.5 6.2 12.6 3.2	33 46 16 21 GROIN) 14 25t 12 36 13	0 1 0 0 0	1 0 0 1	Yards -1 0 0 -1 0 0 12	-1.0 0.0 0.0 -1.0 0.0 0.0 12.0	-1 0 0 -1 0 0 12	0 0 0 0
9/11 @ Tennessee* 7 9/18 vs. Green Bay* 9 9/25 @ Carolina* 4 10/3 vs. NY Giants* 5 10/9 vs. Houston 10/23 @ Philadelphia* 2 10/31 @ Chicago* 8 11/6 vs. Detroit* 13 11/13 @ Washington* 13 11/20 vs. Arizona* 6 11/24 @ Detroit 12/1 vs. Dallas	Yards 103 182 40 47 IN 18 76 80 164	14.7 20.2 10.0 9.4 ACTIVE (0 9.0 9.5 6.2 12.6 3.2	33 46 16 21 GROIN) 14 25t 12 36 13	0 1 0 0 0	1 0 0 1	Yards -1 0 0 -1 0 0 12	-1.0 0.0 0.0 -1.0 0.0 0.0 12.0	-1 0 0 -1 0 0 12	0 0 0 0
9/11 @ Tennessee* 7 9/18 vs. Green Bay* 9 9/25 @ Carolina* 4 10/3 vs. NY Giants* 5 10/9 vs. Houston 10/23 @ Philadelphia* 2 10/31 @ Chicago* 8 11/6 vs. Detroit* 13 11/13 @ Washington* 13 11/20 vs. Arizona* 6 11/24 @ Detroit. 12/1 vs. Dallas 12/11 @ Jacksonville	Yards 103 182 40 47 IN 18 76 80 164	14.7 20.2 10.0 9.4 ACTIVE (0 9.0 9.5 6.2 12.6 3.2	33 46 16 21 GROIN) 14 25t 12 36 13	0 1 0 0 0	1 0 0 1	Yards -1 0 0 -1 0 0 12	-1.0 0.0 0.0 -1.0 0.0 0.0 12.0	-1 0 0 -1 0 0 12	0 0 0 0
9/11	Yards 103 182 40 47 IN 18 76 80 164	14.7 20.2 10.0 9.4 ACTIVE (0 9.0 9.5 6.2 12.6 3.2	33 46 16 21 GROIN) 14 25t 12 36 13	0 1 0 0 0	1 0 0 1	Yards -1 0 0 -1 0 0 12	-1.0 0.0 0.0 -1.0 0.0 0.0 12.0	-1 0 0 -1 0 0 12	0 0 0 0



B.J. DuBOSE #90

POSITION: DEFENSIVE END HEIGHT/WEIGHT: 6-4/284 DOB: 1-19-92 HOMETOWN: OAKLAND PARK, FL COLLEGE: LOUISVILLE
ACQUIRED: D6b (#193) '15
NFL SEASON: 1
VIKINGS SEASON: 1

2016 GP/GS

Career GP/GS 0/0 Playoffs GP/GS 0/0 2016 Was waived/injured on 5/31.

 Signed from Vikings practice squad to 53-man roster for Wild Card Playoff game vs. Seattle (1/10/16).

 College teammates at Louisville with Teddy Bridgewater and played youth football with him in Miami, suiting up for the South Florida Express in 7-on-7 league.

OFF THE FIELD Graduated in the fall of 2014 with a communications degree...Played TE and LB on the same 7-on-7 team, South Florida Express, as college and current teammate QB Teddy Bridgewater.

PRO Placed on injured reserve in spring 2016 after suffering injury in OTA practice...Made move to 53-man roster for week of Wild Card Playoff game vs. Seattle as a rookie...Spent entire regular season of rookie campaign on Vikings practice squad... Selected in the 6th round (#193 overall) in the 2015 NFL Draft... Was the 2nd of 2 DEs drafted by the Vikings in 2015.

2015 Signed from Vikings practice squad to the 53-man roster for the Wild Card Playoff game vs. Seattle (1/10/16) and was active for the game but did not play...Spent entire regular season on the club's practice squad...Competed in preseason and throughout training camp for a roster spot before being waived on 9/5 in final roster cuts and signed to practice squad on 9/6.

COLLEGE Appeared in 44 games at Louisville, making 20 starts...Was a member of the same recruiting class as Teddy Bridgewater and also played on the same 7-on-7 team, South Florida Express...Had a career year as a senior earning Honorable Mention All-ACC honors and starting all 13 games totaling 41 tackles, 4.0 sacks and 7.5 TFLs, all career bests.... Totaled 94 tackles, 7.5 sacks and 15.5 TFLs in his 4-year career... Started his 1st career game as a freshman at Cincinnati.

PREP Was named the Fort Lauderdale Sun-Sentinel Broward County Defensive Player of the Year in 2010 at Northeast High... As a senior, led school to its best record in nearly 30 years, finishing 9-4 and reaching the 6A Regional final.

50 GREATEST VIKINGS HONORED DURING VIKINGS 50TH SEASON

The 50 Greatest Vikings were recognized as the pinnacle of a season-long celebration of the club's 50th season in 2010. The Vikings legends took part in a weekend of activities leading up to the regular season home finale vs. Chicago on 12/20/10.

50 GREATEST VIKINGS	
PLAYER, POSITION	SEASONS
Grady Alderman, T	
Jared Allen, DE	
Matt Birk, C	1998-2008
Matt Blair, LB	1974-85
Bill Brown, RB	
Joey Browner, S	1983-91
Bobby Bryant, CB	1967-80
Anthony Carter, WR	1985-93
Cris Carter, WR	1990-2001
Fred Cox, K	
Daunte Culpepper, QB	1999-2005
Chris Doleman, DE	1985-93, '99
Carl Eller, DE	
Chuck Foreman, RB	
John Gilliam, WR	
Bud Grant, Head Coach	
Wally Hilgenberg, LB	
Steve Hutchinson, G	2006-11
Tim Irwin, T	
Steve Jordan, TE	
Tommy Kramer, QB	
Paul Krause, S	
Gary Larsen, DT	1965-74
Carl Lee, CB	
lim Marshall, DT	1961-79

Randall McDaniel, G	1988-99
Keith Millard, DT	1985-91
Randy Moss, WR	1998-2004, '10
Dave Osborn, RB	1965-75
Alan Page, DT	
Adrian Peterson, RB	2007-present
John Randle, DT	
Ahmad Rashad, WR	1976-82
Ed Sharockman, CB	1962-72
Jeff Siemon, LB	
Robert Smith, RB	
Scott Studwell, LB	
Doug Sutherland, DT	1971-81
Fran Tarkenton, QB	1961-66, '72-78
Henry Thomas, DT	1987-94
Mick Tingelhoff, C	1962-78
Stu Voigt, TE	1970-80
Gene Washington, WR	
Ed White, G	
Sammy White, WR	1976-86
Kevin Williams, DT	2003-13
Antoine Winfield, CB	2004-12
Roy Winston, LB	
Ron Yary, T	
Gary Zimmerman, T	1986-92





NICK EASTON #62

POSITION: CENTER HEIGHT/WEIGHT: 6-3/303 DOB: 6-16-92

HOMETOWN: LENOIR, N.C.

COLLEGE: HARVARD ACOUIRED: T (SF) '15 NFL SEASON: 2 VIKINGS SEASON: 2

2016 GP/GS 6/0

Career GP/GS 6/N

Playoffs GP/GS 0/0

- · Joined Vikings in a trade from San Francisco in October 2015.
- · Part of Harvard's undefeated season as a senior.

OFF THE FIELD Majored in economics...Joins former Vikings standout C Matt Birk as former Harvard players to suit up for the Vikings...Teammates in San Francisco with fellow lineman Alex Boone and played for 49ers when current Vikings offensive line coach Tony Sparano was tutoring the Niners TEs.

PRO Made his NFL debut, blocking on Matt Asiata's 1-yard TD run, vs. Houston (10/9/16)...Joined Vikings from San Francisco in trade during 2015 bye week...Inactive for each game with Vikings in 2015...Was traded twice during his rookie campaign, sent from Baltimore to San Francisco on 9/5/15 and from San Francisco to Minnesota on 10/6/15...Originally signed as a rookie free agent by Baltimore on 5/8/15.

2016 Saw extended action at center for an injured Joe Berger, competing on 43 offensive snaps, at Detroit (11/24)...Part of an O-line that did not allow a sack, helping Sam Bradford complete 31 of 37 passes, against the Lions...Compete from scrimmage vs. Arizona (11/20)...Played 10 offensive snaps, including Adam Thielen's 3-yard TD reception, at Washington (11/13)... Was on the field for both Vikings TDs - 1-yard pass to Kyle Rudolph and 1-yard rush by Rhett Ellison - vs. Detroit (11/6)... Saw action from scrimmage at Chicago (10/31)...Competed on 13 offensive snaps in his NFL debut, including a 1-yard TD run by Matt Asiata, vs. Houston (10/9)...Inactive at Philadelphia (10/23), vs. NY Giants (10/3), at Carolina (9/25), vs. Green Bay (9/18) and at Tennessee (9/11).

2015 Spent final 12 regular season games and the Wild Card playoff week with Vikings on the 53-man roster but was inactive for each game...Joined Vikings in trade on 10/6...Was active for 49ers for a pair of games but did not see game action... Active for 1st career game as a member of 49ers at Arizona (9/27), but did not play...Active but did not play vs. Green Bay (10/4)...Traded to San Francisco from Baltimore on 9/5...Joined Ravens as a rookie free agent following the 2015 NFL Draft where he competed in training camp and preseason.

COLLEGE Part of Ivy League championship at Harvard as a senior, posting an undfeated record...Honored as a 3rd-Team AP FCS All-American as a senior...Earned 1st-Team All-Ivv as a junior and senior...Started all 10 games as a senior in 2014.

PREP Was named All-State as a senior in football at Hibriten HS in Lenoir, NC...Team captain as a senior...Helped football squad to 1st-ever undefeated season as a senior...All-Conference and All-County as a junior and senior in football... Standout in discus, earning conference and county titles.

EASTON'S CAREER GAMES/STARTS	
Year	GP/GS
2015 (Min/SF)	0/0
Playoffs	0/0
2016 (Min)	6/0
Totals	6/0
EASTON'S CAREER GAMES/STARTS Year	0/0



RHFTT FILLISON #85

POSITION: TIGHT END HEIGHT/WEIGHT: 6-5/250 DOB: 10-3-88

HOMETOWN: PORTOLA VALLEY, CA

COLLEGE: SOUTHERN CALIFORNIA ACOUIRED: D4b (#128) '12 NFL SEASON: 5 VIKINGS SEASON: 5

2016 CP/CS 10/3

Career GP/GS 68/38

Playoffs GP/GS 1/0

- · Father, Riki, was a 3-time Super Bowl champ and 10-year LB with San Francisco (1983-89) and the LA Raiders (1990-92).
- · Spent 3 years in his father's homeland, attending school and playing rugby and cricket in Christchurch, New Zealand, and returned for a visit with his father during the 2015 offseason.

OFF THE FIELD Married to Raina in spring 2016...Earned bachelor's degree in international relations in spring 2011 and master's degree in communication management in 2013 offseason...Father, Riki, was a USC standout at LB from 1978-82, helping the Trojans to the 1978 National Championship. and played for the Trojans when Vikings offensive coordinator Nory Turner served on coaching staff...Riki went on to a 10-year NFL career with San Francisco (1983-89) and LA Raiders (1990-92)... Sister, Wesley, played water polo at Michigan and continues to work in the UM athletic department...Father was the 1st New Zealander to play in the NFL, and Rhett lived in New Zealand from age 4-7...Returned to visit New Zealand and the famous All Blacks rugby team during the 2015 offseason...Has family ties to the Twin Cities and his mother grew up in Edina...Uncle, Dave Maley, played in the NHL.

PRO Became the 3rd TE in franchise history to score a rushing TD when he carried his 1st career rush across the goal line vs. Detroit (11/6/16)...Recorded a career-long 41-yard reception from QB Teddy Bridgewater at Arizona (12/10/15)...Caught his 1st NFL TD on a 12-yard pass from Christian Ponder at Green Bay (11/24/13).

2016 Snagged a leaping, 21-yard reception cross midfield at Detroit (11/24)...Tabbed 1 reception for a 2-yard loss vs. Arizona (11/20)...Started and gained 8 yards on 2 receptions at Washington (11/13)...Scored on his 1st career carry, becoming the 3rd TE in franchise history to record a rushing TD, vs. Detroit (11/6)...Also notched a 4-yard receptions and 1 special teams tackle against the Lions...Competed from scrimmage and on special teams at Chicago (10/31) and at Philadelphia (10/23)... Inactive (knee) vs. Houston (10/9)...Started and secured 1 reception for 2 yards vs. NV Giants (10/3)...Started and posted an 18-yard reception at Carolina (9/25)...Subbed and competed on offense and special teams vs. Green Bay (9/18) and in the season opener at Tennessee (9/11).

2015 Valuable part of the Vikings running game as a blocker and capable receiver...Had season cut short by knee injury suffered at Green Bay (1/3/16) in regular season finale...Helped Vikings claim NFC North title with 11-5 mark, winning division crown in final game of the regular season at Green Bay, snapping the 4-season streak the Packers had held...Placed on injured reserve on 1/6/16 and missed Wild Card playoff game... Helped Adrian Peterson lead the NFL in rushing with 1,485 yards on the ground...Caught lone TD of season at Oakland (11/15) on an 11-yarder from Teddy Bridgewater...Helped pave way for Peterson to earn 1st-Team Associated Press All-Pro honors, a Pro Bowl berth and win FedEx Ground Player of the Year...Peterson broke the 100-yard mark in 7 games and cracked the 200-yard plateau at Oakland (11/15), for the 6th time in his career, to tie the NFL record with 0.1. Simpson.

2014 Had a breakout season in 2014 in his 1st year in Offensive Coordinator Norv Turner's system, setting career highs in receptions (19), receiving yards (208), long receptions (40) and starts (13)...Doubled his career receptions, receiving yards and TDs in his 3rd NFL season...Saw more time as a pass-catching TE after spending most of his opening 2 seasons as a blocker and special teams player...Caught a career-best 4 passes from rookie QB Teddy Bridgewater in the Vikings win vs. Washington (11/2), helping the offense also rush for 3 TDs...Caught his 2nd career TD on a 7-yard pass from Bridgewater when the Vikings visited Chicago (11/16)...Hauled in a career-high 47 receiving yards, along with a career-long 40-yard catch at Miami (12/21).

2013 Appeared in 11 games, starting 6 of them during his 2nd NFL season...Started the season opener at Detroit (9/8), serving as the lead blocker on Adrian Peterson's 78-yard TD run on the Vikings 1st play from scrimmage...Hauled in his 1st career TD on a 12-yard pass from Christian Ponder at Green Bay (11/24)...Had a season-best 2 catches at Cincinnati (12/22)...2 separate injuries held him out of 5 games throughout the course of the season...Spent time on special teams, recording 3 tackles on the season...Had 4 of his 5 receptions result in 1st downs for the Vikings.

2012 Started 7 games as a rookie, playing in all 16 regular season games and the Wild Card playoff at Green Bay...Regular on special teams units, ranked 3rd on team with 13 special teams tackles...Had season-best 2 catches with a long of 29 vs. Tennessee (10/7)...Hauled in 16-yard catch at Washington (10/14)...Played as an in-line TE and out of the backfield, paving the way for 2012 NFL MVP Adrian Peterson to rush for 2,097 yards, the 2nd-best season in NFL history...Started 1st career game at Detroit (9/30).

COLLEGE Started 31 career games...Versatile performer who saw time at TE and FB while excelling on special teams as well...Was a full-time starter as a sophomore and junior before moving to FB as a senior...Started all 25 games over his final 2 seasons...Served as a team captain as a senior...Garnered 15t-Team All-Pac 12 honors as a special teamer as a senior in 2011...Earned Honorable Mention All-Pac 10 as a junior... Named USC's Co-Lifter of the Year as a junior and won team's Leadership Award...Scored final collegiate TD in final game as a Trojan against UCLA in 2011...Had career-high 45 yards receiving at Minnesota as a junior in 2010...Scored career-best 3 TDs in 2010, catching TDs against Hawaii, Arizona and UCLA...Scored 1st career TD against San Jose State in 2009.

PREP Standout TE and LB at St. Francis High in Mountain View, CA...Earned SuperPrep All-Far West and Prep Star All-West honors as a senior.

ELLISON'S NFL TOTALS

	RECEIVING						RUSHING							
Year	GP/GS	No.	Yds.	Avg.	Lg	TD	No.	Yds.	Avg.	Lg	TD	2 PT	STT	
2012 (Min)	16/7	7	65	9.3	29	0	0	0	0.0	0	0	0	13	
Playoffs	1/0	0	0	0.0	0	0	0	0	0.0	0	0	0	0	
2013 (Min)	11/6	5	61	12.2	17	1	0	0	0.0	0	0	0	3	
2014 (Min)	16/13	19	208	10.9	40	1	0	0	0.0	0	0	1 (rec)	7	
2015 (Min)	15/9	11	124	11.3	41	1	0	0	0.0	0	0	0	2	
2016 (Min)	10/3	7	51	7.3	21	0	1	1	1.0	1t	1	0	1	
Total 6	57/38	49	509	10.4	41	3	1	1	1.0	1t	1	1	26	
Playoffs	1/0	n	п	0.0	n	n	n	n	0.0	п	п	n	п	

SINGLE-GAME CAREER HIGHS

Receptions 4 vs. Washington, 11/2/14
Receiving Yards47 at Miami, 12/21/14
Long Reception 41 at Arizona, 12/10/15
Receiving Touchdowns 1 3x, last at Oakland, 11/15/15
Rushing Attempt1 vs. Detroit, 11/6/16
Rushing Yard1 vs. Detroit, 11/6/16
Rushing TD1 vs. Detroit, 11/6/16
Long Rush1tvs. Detroit, 11/6/16
2-Point Conversion1 vs. Atlanta, 9/28/14 (receiving)
Forced Fumble1 vs. Arizona, 10/21/12
Special Teams Tackles 2 By last vs St Louis 11/8/15

ELLISON'S TOUCHDOWNS	
Game	Play
@ Green Bay, 11/24/13	12 pass from C. Ponder
@ Chicago, 11/16/14	7 pass from T. Bridgewater
@ Oakland, 11/15/15	11 pass from T. Bridgewater
vs. Detroit, 11/6/16	1 run
Total	4 (3 receiving 1 rushing)



ANTONE EXUM, JR. #32

POSITION: SAFETY HEIGHT/WEIGHT: 6-0/219 DOB: 2-27-91

HOMETOWN: GLEN ALLEN, VA

COLLEGE: VIRGINIA TECH ACQUIRED: D6a (#182) '14 NFL SEASON: 3 VIKINGS SEASON: 3

2016 GP/GS

Career GP/GS 27/2 Playoffs GP/GS 0/0

- Active with Vikings breast cancer awareness causes.
- Started 1st career game at Atlanta (11/29/15).

OFF THE FIELD Graduated with a degree in finance and is completing coursework for a 2nd degree in marketing...Mother, a breast cancer survivor, served as the Honorary Captain for the team's game vs. Detroit (10/12/14).

PRO Earned a pair of starts in 2015, opening games at Atlanta and vs. Seattle...Played in 12 games before going on injured reserve (12/18/15)...Saw time in 15 games in 2014, the 2nd most by a Vikings rookie behind DT Shamar Stephen, who played in every game...Saw time on defense in regular season opener win at St. Louis (9/7/14)...1st 5 drafted by the Vikings since Harrison Smith (29th overall in 2012)...Highest selection of the 3 DBs picked in the Vikings 2014 draft class.

2016 Placed on Injured Reserve on 8/31.

2015 Started 2 of the 12 games he played...Placed on injured reserve 12/8...Made 1st career start at Atlanta (11/29) and followed it a week later vs. Seattle (12/5)...Replaced injured Harrison Smith in 1st start and injured Andrew Sendejo in the 2nd...Notched career-high 9 tackles to lead the team at Atlanta, including 6 solo stops, a tackle for loss and recovered a fumble after LB Anthony Barr made a big play down the field to strip the Falcons ballcarrier and negate a big gain...Forced and recovered the fumble on same play vs. Seattle (12/6), stripping RB Thomas Rawls on the opening drive of the game.

2014 Tied for 5th on team with 7 special teams tackles...Had 3 special teams tackles in the final 4 games of the season... Saw action in season opener at St. Louis (9/7)...Played in 1st home game vs. New England (9/14)...Had 1 special teams tackle vs. Detroit (10/12)...lnactive for game vs. Washington (11/2)...Notched season-high 2 special teams tackles vs. NY Jets (12/7)...Had tackle on defense at Detroit (12/14).

COLLEGE Started the final 30 games he appeared in, totaling 35 starts in 44 games played...Versatile player who saw time at multiple positions while at Virginia Tech, playing 5 and nickel in 2010, 5 and rover in 2011, CB in 2012 and 5 in 2013...Named 2nd-Team All-ACC and SI Honorable Mention All-American in 2012 after recording a career-high 5 INTs and 48 tackles...Named 2012 Russell Athletic Bowl MVP after snaring an INT in the win over Rutgers.

PREP Was an offensive standout at Deep Run HS in Glen Allen, VA, accounting for 2,357 yards and 30 TDs during his senior year...Excelled on both sides of the ball and was ranked the No. 38 athlete prospect in the nation by Rivals...Named to PrepStar's All-Atlantic Region Team as a QB as well as a 1st-Team All-Metro selection as a defender by the Richmond Times-Dispatch.



Antone Exum, the son of a breast cancer survivor, helps raise awareness of the disease through the Crucial Catch campaign and the Vikings luncheon honoring women each October.

EXUM'S NFL TOTALS

	Tacki	es								Special
Year GP/GS	Solo	Asst.	Total	Sacks	INTs	PBU	TFL	QВН	FF/FR	Teams
2014 (Min)15/0	2	0	2	0.0	0	0	0.0	0	0/0	7
2015 (Min)12/2	12	4	16	0.0	0	0	1.0	0	1/2	6
2016 (Min)0/0 INJURED RESERVE										
Totals 27/2	14	4	18	00	0	0	1.0	0	1/2	13

SINGLE-GAME CAREER HIGHS

Tackles 9 9 at Atlanta, 11/29/15	
Solo Tackles 6 6 at Atlanta, 11/29/15	
Forced Fumble1 vs. Seattle, 12/6/15	
Fumble Recovery1 at Atlanta, 11/29/15; vs. Seattle, 12/6/15	5
Special Teams Tackles2 vs. NY Jets, 12/7/14; at Oakland, 11/15/15	5



SHARRIF FLOYD #73

POSITION: DEFENSIVE TACKLE HEIGHT/WEIGHT: 6-3/311 **DOB:** 5-28-91 HOMETOWN: PHILADELPHIA. PA

ACQUIRED: D1a (#23) '13 NFL SEASON: 4

2016 GP/GS Career GP/GS 1/0 44/74

Playoffs GP/GS 1/1

VIKINGS SEASON: 4

COLLEGE: FLORIDA

. The 1st of 3 players drafted in the 1st round by the Vikings

in 2013, only the 2nd time the Vikings have had 3 picks in the 1st round and 1st time by an NFL team since St. Louis in 2001.

OFF THE FIELD Visited and spoke to Gainesville elementary students while at Florida...Position coach at Florida was former NFL All-Pro DT Bryant Young...Majored in social and behavioral sciences...Switched jersey to #73 for the 2014 season, going back to his high school and college number after wearing #95 for his rookie NFL campaign...Visits St. Croix with teammate Linval Joseph, a native of the island, during offseason.

PRO Regular starter at DT and teamed with NT Linval Joseph to give the Vikings a tough interior tandem...Started 12 of the 13 games he played in regular season and started Wild Card Playoff game in 2015...Took over as a starter in 2nd season in 2014, making 11 starts in 14 appearances...Appeared in all 16 games during rookie season...Made 1st career start vs. Washington (11/7/15), finishing with 3 tackles...Selected #23 overall in 2013, the 3rd DT selected overall... Shared 1st NFL sack with Jared Allen during International Series game vs. Pittsburgh in London (9/29/13)...Was the 1st DT selected by the Vikings in the 1st round since 2003 when the club drafted Kevin Williams 9th overall...The 1st of 3 players drafted by the Vikings in the 1st round of 2013, marking only the 2nd time in team history the team had 3 picks in the 1st round and the 1st time for an NFL team since St. Louis did it in 2001... Was 1 of 8 Gators selected in the 2013 NEL Draft

2016 Inactive Weeks 3-12 after undergoing knee surgery on 9/22...Inactive (knee) vs. Green Bay (9/18)...Part of a deep D-line rotation in the season opener at Tennessee (9/11).

2015 Helped Vikings defense climb from #25 in the NFL in rushing defense in 2014 to #17 in 2015...Part of defense that keyed Vikings 11-5 regular season mark that won the NFC North for the 1st time since 2009...Vikings ranked #13 in the NFL in total defense...Started 12 of the 13 games he played in and started Wild Card Playoff game vs. Seattle (1/10/16)....Missed 3 straight games mid-season with knee injury...Notched season-

FIRST ROUND FOCUS

The Vikings feature 15 players who entered the NFL as a 1stround draft choices, 11 of which were selected by the Vikings.

VIKINGS 1ST-ROUND TALENTS

PLAYER, SCHOOL, POS., TEAM	. SEASON, SELECTION
Terence Newman, Kansas State, CB, Dallas	2003, #5
Chad Greenway, Iowa, LB, Minnesota	2006, #17
Adrian Peterson, Oklahoma, RB, Minnesota	2007, #7
Jake Long, Michigan, T, Miami	2008, #1
Andre Smith, Auburn, T, Cincinnati	2009, #6
Sam Bradford, Oklahoma, QB, St. Louis	2010, #1
Matt Kalil, USC, T, Minnesota	2012, #4
Harrison Smith, Notre Dame, S, Minnesota	2012, #29
Sharrif Floyd, Florida, DT, MInnesota	2013, #23
Xavier Rhodes, Florida State, CB, Minnesota	2013, #25
Cordarrelle Patterson, Tennessee, WR, Minneson	ta2013, #29
Anthony Barr, UCLA, LB, Minnesota	2014, #9
Teddy Bridgewater, Louisville, QB, Minnesota	2014, #32
Trae Waynes, Michigan State, CB, MInnesota	2015, #11
Laquon Treadwell, Mississippi, WR, Minnesota.	2016, #23

high 7 tackles in 3 different games...Posted 2.5 sacks on the season...Sacked Aaron Rodgers in regular season finale at Lambeau Field (1/3/16) en route to wrestling NFC North title away from Packers after 4-season hold on the crown.

2014 Served as a regular starter during his 2nd NFL season... Part of a defense that, under 1st year Head Coach Mike Zimmer, was the most improved in the NFL in 2014, allowing 7.1 fewer points per game than in 2013...Recorded career highs in tackles (55), sacks (4.5), TFLs (11), and QB pressures (43)...Set career highs in tackles (9) and solo tackles (5) in the Vikings OT victory at Tampa Bay (10/26)...Recorded his 1st sack of the season on Thursday Night Football at Green Bay (10/2)...Had 3 straight games with at least 0.5 sack (at Buffalo, at Tampa Bay, vs. Washington)...Sacked Panthers QB Cam Newton on the 1st series of the Vikings 31-13 victory over Carolina, 1 of his 4.5 sacks on the season...Missed 2 games with a knee injury (vs. Green Bay, 11/23; at Detroit, 12/14).

2013 Saw action in all 16 games, including 1 start, during his rookie season...Recorded the 1st sack of his career when he and Jared Allen shared a sack on Pittsburgh's Ben Roethlisberger during the NFL International Series in London (9/29)...Notched 1st full sack vs. Carolina (10/13) when he wrapped up Panthers QB Cam Newton...Tipped a pass at the line of scrimmage vs. Cleveland (9/22) that resulted in an Erin Henderson INT, a turnover that resulted in a Viking score...Recorded a season-best 4 tackles at Baltimore (12/8)...Finished with 3 tackles in his 1st NFL start at Washington (11/7)...1 of 10 Vikings rookies to see action during the 2013 season.

COLLEGE Played in 37 career games, making 26 starts as a Gator...Declared for the NFL Draft following his junior season... Had 115 career tackles, 26.0 TFL, 4.5 sacks, a pass breakup, 3 blocked FGs and 1 FF...His 3 career kick/punt blocks is tied for 5th in school history...Appeared in and started all 13 games during the 2012 season and was named 1st-Team Defense AP All-SEC (DT), 1st-Team Defense Coaches' All-SEC (DL), Sporting News All-American, Phil Steele Postseason All-SEC 1st-Team (DL) 1st DL at Florida since 2001 to earn All-America honors Recorded 46 tackles on the season and led the team with 13.0 TFL, added 1 forced fumble and 2 blocked kicks during his junior season...Recorded 5 tackles, including 2.0 sacks for a loss of 12 yards and blocked a field goal against his current Vikings teammate Teddy Bridgewater and Louisville in the Sugar Bowl... Started the final 11 games of the season at DE after being suspended for the 1st 2 games by the NCAA in 2011...Totaled 46 tackles, 6.5 TFL, 1.5 sacks, a pass breakup and a blocked kick during his sophomore campaign...Named to the 2010 Coaches' Freshman All-SEC Team...Had 23 tackles, 13 assisted and 10 solo, with 6.5 for loss in 2010...Was 1 of 7 true freshmen to make a start in 2010...Earned a starting spot and contributed 2 tackles, including 1 for loss, in the Gators' win over Penn State in the Outback Bowl.

PREP Was ranked the No. 1 DT by Scout.com and selected the Maxwell Football Club's National High School Player of the Year in 2009...Attended Philadelphia's George Washington High School...Garnered Public League Player of the Year accolades and was named to the All-City squad by the Daily News his senior year...Also named to the Daily News All-Decade Team as well as naming him the Public League Player of the Decade... Graduated with a 3.0 GPA.

Tackles

YearGP/GS	Solo	Asst.	Total	Sacks	INTs	PBU	TFL	QBH	FF/FR
2013 (Min)16/1	17	12	29	2.5	0	4	7.5	7	0/0
2014 (Min)14/11	27	28	55	4.5	0	1	11.0	43	0/0
2015 (Min)13/12	21	16	37	2.5	0	1	7.0	20	0/0
2016 (Min)1/0	0	0	0	0.0	0	0	0.0	0	0/0
Totals44/24	65	56	121	9.5	0	6	25.5	70	0/0

SINGLE-GAME CAREER HIGHS

Tackles	9	at Tampa Bay, 10/26/14
Solo Tackles	6	vs. Seattle, 12/6/15
Sack	1.0	7x, last at Green Bay, 1/3/16
Passes Defensed	1	6x, vs. Chicago, 12/20/15
QB Pressures	6	at Buffalo, 10/19/14;
		vs. Washington, 11/2/14;
		vs. Chicago, 12/28/14

FL	OYD'S SACKS		
G/	ME	QB	SACK
VS	. Pittsburgh, 9/29/13	. Ben Roethlisberger	.0.5
VS	. Carolina, 10/13/13	. Cam Newton	1.0
VS	. Chicago, 12/1/13	. Josh McCown	1.0
at	Green Bay, 10/2/14	. Aaron Rodgers	1.0
@	Buffalo, 10/19/14	. Kyle Orton	1.0
@	Tampa Bay, 10/26/14	. Mike Glennon	1.0
VS	. Washington, 11/2/14	. Robert Griffin III	0.5
VS	. Carolina, 11/30/14	. Cam Newton	1.0
VS	. San Diego, 9/27/15	. Philip Rivers	0.5
VS	. Kansas City, 10/18/15	. Alex Smith	0.5
VS	. Chicago, 12/20/15	. Jay Cutler	0.5
@	Green Bay, 1/3/16	. Aaron Rodgers	1.0
To	tal		9.5





KAI FORBATH #2

POSITION: KICKER
HEIGHT/WEIGHT: 5-11/197
DOB: 9-2-87
HOMETOWN: SANTA MONICA, CA

COLLEGE: UCLA
ACQUIRED: FA '16
NFL SEASON: 5
VIKINGS SEASON: 1

2016 GP/GS

Career GP/GS 53/0 (41/0 -WAS; 10/0 -NO; 2/0-MIN) Playoffs GP/GS 1/0-WAS

- Signed as a free agent by the Vikings on 11/16/16.
- Teammates at UCLA with fellow Vikings specialists P Jeff Locke and LS Kevin McDermott. All 3 were at UCLA together from 2008-10.
- 2nd all-time in Redskins history for career FG percentage (min 50 att.) after going 60-of-69 (87.0%) on FGs during his 41 games with Washington.

OFF THE FIELD Full name is Kai August Forbath...History

HONORS Named NFC Special Teams Player of the Week at Dallas (10/27/14).

PRO Is 72-of-85 (84.7%) on FGs, including 6 game-winners, and 128-of-132 (97.0%) on PATs...Kicked for the New Orleans Saints for the final 10 games of 2015...Went 9-of-13 (69.2%) on FGs and 33-of-34 (97.1%) on PATs as a Saint...Made a career-best 2 FGs from 50+ yards in 2015 with New Orleans, including a 50-yard game-winner as time expired vs. NY Giants (11/1/15) and a career-long 57-yarder vs. Houston (11/29)... Released by New Orleans on 9/6/16 as a part of final cuts... First signed with the Saints on 10/19/15 before re-signing with them on 3/10/16...Kicked for the Redskins in Week 1 of the 2015 season going 1-of-2 on FGs and 1-of-1 on PATs before being cut 9/14/15...With Washington in 2014, connected on a career-high 24-of-27 (88.9%) FGs and 31-of-32 (96.9%) PATs while appearing in all 16 games for the only time in his career... Appeared in 13 games in 2013, missing 3 due to a groin injury... Went 18-of-22 (81.8%) on FGs and 26-of-26 PATs in 2013 with the Redskins...Signed with the Redskins on 10/9 during Week 6 of the 2012 season and had a record setting-setting first season...Made his 1st 17 career FG attempts, setting an NFL record, which has since been tied, for consecutive makes to start a career...Finished 17-of-18 (94.4%) on FGs and 33-of-34 (97.1%) on PATs in 2012...Spent the 2012 offseason and training camp with Tampa Bay before being released during final cuts on 8/31/12...Claimed by the Buccaneers on 4/17/12 after being waived by Dallas...Originally signed with Dallas as an undrafted free agent following the lock out in 2011 (8/2) and was placed on the NFI (Non-football injury) list (8/30) where he spent the entire 2011 season

2016 Was perfect on 3 kicks - 2 FGAs (30 and 28 yards) and 1 PAT - at Detroit (11/24)...and Connected on 3 of 4 PATs and his lone FGA (27 yards), adding 1 special teams tackle, in his Vikings debut vs. Arizona (11/20)...Also yielded a career-high-tying 5 TBs on 6 KOs against the Cardinals...Signed with the Vikings on 11/16...Spent the 2016 offseason and training camp with New Orleans before being released on 9/6 during final cuts.

2015 Kicked in 1 game for Washington going 1-of-2 on FGs and 1-of-1 on PATs before being released on 9/14...Signed with New Orleans on 10/21...Led the team with 60 points after going 9-of-13 on FGs and 33-of-34 on PATs in 10 games...Recorded 21 TBs on 49 kickoffs...Converted both FG attempts, including a 30-yard game-winner in the season finale at Atlanta (1/3/16)... Connected on 2-of-2 FGs, including a career-long 57-yard boot, the 3rd longest in Saints history, at Houston (11/29)...Made all 7 of his PAT attempts, a career best, and kicked the gamewinning 50-yard FG vs. NY Giants (11/1)...Was 3-of-4 on PATs in 1st game as a Saint at Indianapolis (10/25).

2014 Played in all 16 games for the only time in his career...Had the 3rd-highest single season percentage in team history going 24-of-27 (88.9) on FGs, trailing only Mark Moseley (95.2%, 1992) and his own mark in 2012 (94.4%)...Scored careerhigh 103 points...Pushed his career-long streak of consecutive FGs made, extending back to 2013, to 18 before missing at Philadelphia (9/21)...Made career-high 4 FGs, including a gamewinning 22-yard kick as time expired vs. Tennessee (10/19)... Kicked game-winning FGs vs. Dallas (10/27) - a 40-yarder in OT

- and vs. Philadelphia - a 26-yarder with 5 seconds remaining.

2013 Missed the 3 games early in the season due to a groin injury...Went 18-of-22 (81.8%) on FGs and a perfect 26-of-26 on PATs in 13 games...Connected on his 2nd career 50-yard FG at Kansas City (12/8).

2012 After being waived by Dallas and claimed by Tampa Bay on 4/17, he spent the 2012 offseason and training camp with the Buccaneers but was released on 8/31...Joined Redskins in Week 6 and set an NFL record, which has since been tied, for consecutive FGs made to start a career with 17...Finished 17-of-18 (94.4%) on FGs and 33-of-34 (97.1%) on PATs on the season... Missed his last FG attempt of the season, a 37-yarder that bounced off the right upright, narrowly missing a perfect 18-of-18 season...Made his NFL debut vs. Minnesota (10/14) where he connected on his 1st career FG attempt - a 50-yarder - and hit 5-of-5 PATs...Connected on both PAT attempts in playoff loss vs. Seattle (1/6/13).

2011 Signed with Dallas after the lock out on 8/2 and was placed on the Non-Football Injury (NFI) list on 8/30 where he remained the entire season.

COLLEGE Was at UCLA from 2006-10 after redshiting his 1st year on campus...Was ranked 2nd in school history with a career 84.2 FG percentage and tied for 1st on the career list with 85 FGs when he left school...Won the Lou Groza Award (Top Kicker) in 2009 and was a semifinalist in 2010...Earned several 1st team All-American honors in 2009...Named 2nd team All-Pac 10 by the AP in 2009...Selected by the coaches as 1st team All-Pac 10 in 2009 and 2nd team All-Pac 10 in 2009 and 2nd team All-Pac 10 in 2008 and 2010.

PREP Attended Notre Dame HS in Sherman Oaks, CA...Helped his team win 3 CIF Championships and post an overall 35-1 record...Had a 57-yard long...Named 1st team All-American by USA Today and rated the #1 kicker in his class by ESPN.com.

FORBATH'S NFL TOTALS SCORING											
					P.II	VP	VDA			P.II	
Year GP	FG	FG/		Lg	Blk	XP	XPA		Pct	Blk	Pts
2012 (Was)11	17	18		50	0	33	34		97.1	1	84
Playoffs1	0	C				2	2	1	0.00	0	2
2013 (Was)13	18	22	81.8	50	2	26	26	1	0.00	0	80
2014 (Was)16	24	27	7 88.9	49	0	31	32		96.9	1	103
2015 (Was)1	1	2	50.0	45	0	1	1	1	0.00	0	4
(NO)10	9	13		57	2	33	34		97.1	0	60
Totals11	10	15		57	2	34	35		97.1	0	64
2016 (Min)2	3			30	0	4	5		80.0	1	13
	72	85			4					3	
Totals52 Playoffs	0		5 84.7 <i>7</i>	57 		128 <i>2</i>	132 <i>2</i>		97.0 <i>100.0</i>	<i>0</i>	344 <i>2</i>
FIELD GOALS											
Year1-19	Pct	20-2	9 Pct	30-39	Pct	40-49	Pct		50+	Pct	
2012 (Was) 0/0		3/	3 100.0	2/3	66.6	11/11	100.0		1/1	100.0	
Playoffs0/0		0/0		0/0		0/0			0/0		
2013 (Was)0/0		3/4		10/10	100.0	4/6	66.7		1/2	50.0	
2014 (Was) 0/0		11/1		6/7	85.7	7/8	87.5		0/1	0.0	
2015 (Was) 0/0		0/0		0/0		1/2	50.0		0/0		
(NO)0/0		2/		3/4	75.0	2/3	66.6		2/3	66.6	
Totals 0/0		2/	3 66.7	3/4	75.0	3/5	60.0		2/3	66.6	
2016 (Min) 0/0		2/3	2 100.0	1/1	100.0	0/0			0/0		
Totals0/0		21/2		22/25	88.0	25/30	83.3		4/7	57.1	
Playoffs0/0		0/		0/0		0/0			0/0		
SINGLE-GAME CAREER HIGHS											
FG Attempts 4.	at Da	llas, 10/1	13/13; vs. Tenne	ssee, 10	/19/14						
FG Made4.	vs. Te	nnessee	, 10/19/14								
Long FG57.	at Ho	uston, 11	1/29/15								
PAT Attempts7.	at NY	Giants,	11/1/15								
PAT Made7.											
Kickoff Touchbacks5.				Arizona	11/20/16						
Points13.	-				,, 20, 10						
FORBATH'S CAREER GAME-BY-GAME			, .0/15/17	201	4 WASHIN	ICTON	DAT	FG	PTS	FGs (missed)	
2012 WASHINGTON PAT	FG	PTS	FGs (missed)		7 @ Hou			0-0	0	rus (IIIIsseu)	
10/14 Minnesota5-5	1-1		50		5 vs. Jac			2-2	11	36, 42	
10/21@ NY Giants 2-2	3-3		20, 43, 45		21 @ Phil			2-3	10	49, 44, (33))
10/28 . @ Pittsburgh 0-1	2-2		48, 45		25 vs. NY			0-0	2	.5,, (55,	
11/4 Carolina1-1	2-2		47, 25		6 vs. Sea			1-1	5	27	
11/18 Philadelphia4-4	1-1		25		12 @ Ariz			2-2	8	28, 43	
11/22 @ Dallas 5-5	1-1		48		19 vs. Ter			4-4	13	31, 31, 27, 2	2
12/3 NY Giants 2-2	1-1		33		27 @ Dall			2-2	8	44, 40	
12/9 Baltimore 2-2	3-3		48, 49, 34		2 @Minr			2-2	8	36, 26	
12/16@ Cleveland5-5	1-1		44		16 vs. Tar			0-2	1	(47), (50)	
12/23 @ Philadelphia 3-3	2-2	9 .	45, 42		23 @ San			2-2	7	27, 46	
12/30 . Dallas4-4	0-1	4	(37)		30 @ Indi			2-2	9	25, 29	
TOTALS33-34	17-18	84			7 vs. St.			0-0	0		
PLAYOFFS					14@ NY (2-2	7	35, 38	
1/6/13Seattle 2-2	0-0	2			20 . vs. Phi			2-2	9	25, 26	
					28 vs. Dal			1-1	5	25	
2013 WASHINGTON PAT	FG	PTS	FGs (missed)		ALS			24-27	103		
9/9vs. Philadelphia 3-3	0-1		(40)								
10/13@ Dallas1-1	3-4		20, 32, 33, (49)	201	5 WAS/NO)	PAT	FG	PTS	FGs (missed)	
	1.1		38		3 vs. Mia			1-2	4	45, (46)	
10/20 . vs. Chicago 6-6	1-1			10/	25 @ India	napolis	3-4	0-0	3		
	0-0	3				'	77	1-1		50	
10/20 .vs. Chicago 6-6 10/27. @ Denver 3-3 11/3 vs. San Diego 3-3	0-0 1-3	6	25, (59), 47		1 vs. NY				10		
10/20 . vs. Chicago 6-6 10/27. @ Denver 3-3	0-0	6 9	25, (59), 47 20, 40		1 vs. NY 8 vs. Ter			0-1	4	(46)	
10/20 .vs. Chicago 6-6 10/27. @ Denver 3-3 11/3 vs. San Diego 3-3	0-0 1-3	6		11/		nessee	4-4				
10/20 . vs. Chicago 6-6 10/27. @ Denver 3-3 11/3 vs. San Diego 3-3 11/7 @ Minnesota 3-3	0-0 1-3 2-2	6 9 0 6		11/ 11/	8 vs. Ter	nnessee hington.	4-4 2-2	0-1	4		
10/20 . vs. Chicago	0-0 1-3 2-2 0-0	6 9 0 6	20, 40	11/ 11/ 11/	8 vs. Ter 15 @ Was	nessee hington. ston	4-4 2-2 0-0	0-1 0-0	4	(46)	
10/20 . vs. Chicago	0-0 1-3 2-2 0-0 2-2	6 9 0 6 5	20, 40 36, 35	11/ 11/ 11/ 12/	8 vs. Ter 15 @ Was 29 @ Hou	nessee hington. ston olina	4-4 2-2 0-0	0-1 0-0 2-2	4 2 6	(46) 30, 57	
10/20 .vs. Chicago	0-0 1-3 2-2 0-0 2-2 1-1 1-1 2-2	6 9 0 6 5 4 8	20, 40 36, 35 33 50 33, 37	11/ 11/ 11/ 12/ 12/	8 vs. Ter 15 @ Was 29 @ Hou 6 vs. Car 13 @ Tam 21 vs. Det	nnessee shington. ston olina pa Bay troit	4-4 2-2 0-0 4-4 3-3	0-1 0-0 2-2 0-1 1-1 2-2	4 2 6 4 6 9	(46) 30, 57 (38) 23 45, 22	
10/20 vs. Chicago	0-0 1-3 2-2 0-0 2-2 1-1 1-1 2-2 3-3	6 9 0 6 5 4 8	20, 40 36, 35 33 50 33, 37 36, 22, 47	11/ 11/ 11/ 12/ 12/ 12/ 12/	8 vs. Ter 15 @ Was 29 @ Hou 6 vs. Car 13 @ Tam 21 vs. Det 27 vs. Jac	nnessee shington. ston rolina pa Bay troit ksonville	4-4 2-2 0-0 4-4 3-3 3-3	0-1 0-0 2-2 0-1 1-1 2-2 1-3	4 2 6 4 6 9	(46) 30, 57 (38) 23 45, 22 37, (52), (28)	3)
10/20 .vs. Chicago	0-0 1-3 2-2 0-0 2-2 1-1 1-1 2-2 3-3 2-2	6 9 0 6 5 4 8 11 6	20, 40 36, 35 33 50 33, 37	11/ 11/ 11/ 12/ 12/ 12/ 12/	8 vs. Ter 15 @ Was 29 @ Hou 6 vs. Car 13 @ Tam 21 vs. De 27 vs. Jac 716 @ Atla	nnessee shington. ston olina pa Bay troit ksonville nta	4-4 2-2 0-0 4-4 3-3 3-3 5-5	0-1 0-0 2-2 0-1 1-1 2-2 1-3 2-2	4 2 6 4 6 9 8	(46) 30, 57 (38) 23 45, 22	3)
10/20 vs. Chicago	0-0 1-3 2-2 0-0 2-2 1-1 1-1 2-2 3-3 2-2	6 9 0 6 5 4 8	20, 40 36, 35 33 50 33, 37 36, 22, 47	11/ 11/ 11/ 12/ 12/ 12/ 12/	8 vs. Ter 15 @ Was 29 @ Hou 6 vs. Car 13 @ Tam 21 vs. Det 27 vs. Jac	nnessee shington. ston olina pa Bay troit ksonville nta	4-4 2-2 0-0 4-4 3-3 3-3 5-5	0-1 0-0 2-2 0-1 1-1 2-2 1-3	4 2 6 4 6 9	(46) 30, 57 (38) 23 45, 22 37, (52), (28)	3)

2016 MINNESOTA PAT	FG	PTS	FGs (missed)
11/20 vs. Arizona3/4	1/1	6	27
11/24 @ Detroit 1/1	2/2	7	30, 28
12/1 vs. Dallas			
12/11@ Jacksonville			
12/18vs. Indianapolis			
12/24 @ Green Bay			
1/1/17 . vs. Chicago			
TOTALS 4/5	3/3	13	

FORBATH'S GAME WINNERS (6)			
DATE	.FG.	TIME	FINAL
12/9/12vs. Baltimore	.34	11:37 OT	31-28
10/19/14vs. Tennessee	.22	0:00	19-17
10/27/14at Dallas	40	9:43 OT	20-17
12/20/14vs. Philadelphia	.26	0:05	. 27-24
11/1/15vs. New York Giants	50	0:00	.52-49
1/3/16at Atlanta	30	0:00	20-17

FORBATH'S 50-YARDERS (4)		
DATE	FG	FINAL
10/14/12vs. Minnesota	50	W, 38-26
12/8/13at Kansas City	50	L, 10-45
11/1/15vs. NY Giants	50	W, 52-49
11/29/15at Houston	57	L, 6-24



ISAAC FRUECHTE #15

POSITION: WIDE RECEIVER
HEIGHT/WEIGHT: 6-3/210
DOB: 3-7-91
HOMETOWN: CALEDONIA. MN

COLLEGE: MINNESOTA ACQUIRED: UDFA '15 NFL SEASON: 1 VIKINGS SEASON: 1

2016 GP/GS

Career GP/GS

Playoffs GP/GS

- Spent the entire 2015 season on the Vikings practice squad after signing as undrafted free agent after the 2015 NFL Draft.
- Played collegiately at University of Minnesota and Rochester Community College as well as high school in-state at Caledonia in rural SE Minnesota.

OFF THE FIELD Majored in recreation, parks and leisure...Has completed student-teaching duties and aspires to a career in coaching and teaching after football...Avid outdoorsman, enjoys hunting and fishing in his free time along with golf...Father, Carl Fruechte, is state championship-winning high school coach at his alma mater, Caledonia HS...Has 2 sisters, 1 older and 1 younger, who competed collegiately in volleyball at Minnesota State, Mankato and Winona State, respectively...The Vikings honored Caledonia High in spring 2016 for their state title in 2015 and consistent success as Minnesota High School Football Program of the Year with a special 2-day Town Takeover.


PRO Spent entire rookie season, regular season and playoffs, on Vikings practice squad...Joins CB Marcus Sherels (Rochester John Marshall), WR Adam Thielen (Detroit Lakes), TE Brian Leonhardt (Spring Lake Park), WR Terrell Sinkfield (Hopkins), OT Carter Bykowski (Eden Prairie) and C.J. Ham (Duluth Denfeld) as former Minnesota high school products on the Vikings roster...Shares hometown with Tennessee Titans DT Karl Klug, who played for Fruechte's father at Caledonia HS...The Caledonia tandem faced each other in the final preseason game of 2015 with a large crowd from their hometown in Nashville

2016 Joined the Vikings practice squad on 9/27 after brief stint on Detroit's practice squad.

2015 Spent season on Vikings practice squad...Caught 6 passes for 49 yards in preseason action for the Vikings... Competed in training camp and preseason for roster spot... Originally joined Vikings as a rookie free agent following Vikings rookie camp.

COLLEGE Played 3 seasons at Minnesota after transferring from Rochester Community College following his freshman season...Started 18 of the 38 games he played for the Cophers...Reeled in 18 passes for 292 yards and a TD as a senior...Earned UM's Wide Receiver of the Year as a senior and in 2011 as a sophomore...Had career-best 105 yards receiving at Illinois as a senior and scored his lone TD of the year...Caught 2 TD passes as a sophomore, his 1st vs. New Hampshire and 2nd at lowa...Posted career-high 19 catches as sophomore in 2012 at Minnnesota...Had 805 yards and 9 TDs at RCC as a freshman.

PREP Standout on perennial state power Caledonia where he helped Warriors to the 2007 and 2008 state championships in Class 2A, 3 section titles, 3 titles in the 3 Rivers Conference... Named Honorable Mention Associated Press All-State as a junior and senior...Earned berth in state track and field meet 4 times during prep career.



BRANDON FUSCO #63

POSITION: GUARD HEIGHT/WEIGHT: 6-4/306 DOB: 7-26-88

HOMETOWN: CRANBERRY TOWNSHIP, PA

COLLEGE: SLIPPERY ROCK ACQUIRED: D6c (#172) '11 NFL SEASON: 6 VIKINGS SEASON: 6

2016 GP/GS

Career GP/GS 64/61 Playoffs GP/GS 2/2

- The highest-drafted player from Slippery Rock in school history and 1st to be invited to Senior Bowl and Combine.
- High school teammates with Packers G/T Don Barclay at Seneca Valley High and remains close friends.
- Part of Vikings OL in 2012 that started all 16 games as a unit, paving the way for Adrian Peterson to earn NFL MVP honors and rush for 2,097 yards, the 2nd-best total in NFL history.

OFF THE FIELD Majored in safety and environmental management at SRU, earning degree in December 2010...Has a twin brother, Josh, who played rugby at Clarion University...High school honor roll student...Helped teach kids about outdoor activities and fishing at the annual Lake Minnetonka Crappie Contest in 2013, sponsored by Minnesota Bound TV...High school tearmmates with Packers G/T Don Barclay at Seneca Valley High and remains close friends...Had his jersey #74 retired at Slippery Rock in Spring 2016 and was inducted into SRU Athletics Hall of Fame.

PRO Moved from RG to LG for 2015 and started every game for the NFC North champions...Helped Adrian Peterson lead the NFL in rushing for the 3rd time in Peterson's career in 2015... Signed a contract extension with the Vikings prior to the 2014 opener...Started the opening 3 games of the 2014 season before being placed on injured reserve with pectoral injury suffered at New Orleans (9/21/14)...Started all 15 games he appeared in during 2013, missing only the game vs. Philadelphia (12/15/13) due to a knee injury...Helped the Vikings rush for an NFL-best 23 TDs during 2013...Started all 16 games and Wild Card playoff game in 2012 at RG...Helped Peterson lead the NFL in rushing for the 2nd time in his career, the only Vikings player who has led the League in rushing...Saw time in 3 games during rookie season...Spent 13 weeks of his rookie season as an inactive player or did not play as he learned the NFL game...Became the 5th overall player and the highest-drafted player selected from Slippery Rock at #172 overall...Was the 1st SRU player to earn invites to the Senior Bowl and to the Scouting Combine.

2016 Started at RG for an O-line that did not allow a sack, helping Sam Bradford complete 31 of 37 passes, at Detroit (11/24)... Started at RG vs. Arizona (11/20) and at Washington (11/13), vs. Detroit (11/6), at Chicago (10/31) and at Philadelphia (10/23)... Started at RG and played 8 offensive snaps before leaving the game in the 1st quarter with a concussion...Started at RG for an O-line that helped total 104 rushing yards and did not allow a sack vs. NY Giants (10/3)...Started at RG for an Offensive line that did not permit a sack at Tennessee (9/11).

2015 Moved from RG to LG and started every game, helping Adrian Peterson lead the NFL in rushing for the 3rd time in his career and for the 2nd time with Fusco in the starting lineup... The Vikings line started every game as a unit for the NFC North champions, the only line in the NFL to do so in 2015...Part of an offensive line that paved the way for the #4-ranked rushing attack...Peterson amassed 1,485 yards and 11 TDs en route to 1st-Team All-Pro honors, a Pro Bowl berth and winning the FedEx Ground Player of the Year...Peterson broke the 100-yard mark 7 times on the season and had a season-best 203 yards at Oakland (11/15).

2014 Started the 1st 3 games of the season before suffering a season-ending injury at New Orleans (9/21)...Placed on injured reserve on 9/24...Signed a contract extension just prior to the beginning of the season...Part of an OL unit that didn't allow a sack in the 1st game of the season at St. Louis (9/7), just 1 of 5 teams to do so...Aided the Vikings rushing attack as they went for 186 rushing yards on the day...Protected rookie QB Teddy Bridgewater in his 1st appearance, at New Orleans (9/21), before suffering an injury that sidelined him for the season.

2013 Made 15 starts during his 2nd season as a full-time starter at RG...Part of an offensive line that helped the Vikings finish 8th in the NFL in total rushing yards (2,081) and 1st in rushing TDs (23)...Helped pave the way for Adrian Peterson's 79-yard TD run on the Vikings 1st offensive play of the season vs. Detroit (9/8)...Helped the team set a season-high 232 total rushing yards in a tie at Green Bay (11/24)...Blocked for Adrian Peterson's season-best 211 rushing yards on a career-high 35 carries vs. Chicago (12/1)...In the final game of the season and at Mall of America Field at HHH Metrodome vs. Detroit (12/29) helped Matt Asiata to rush for a career-high 115 yards.

2012 Stepped into starting lineup at RG in his 2nd season... Part of Vikings offensive line that started all 16 games and the Wild Card playoff game as a unit... Started 1st career game in season opener vs. Jacksonville (9/9)... Helped Peterson bounce back from severe knee injury to rush for 2,097 yards, the 2nd-best single-season performance in NFL history, en route to earning NFL MVP honors... Peterson matched his own team record with 10 games of 100+ yards on the season.

2011 Saw action in 3 games...Made NFL debut vs. Green Bay (10/23), getting time at RG in place of injured Anthony Herrera...Helped Adrian Peterson rush for season-high 175 yards in Packers game...Played at RG at Washington (12/24).

COLLEGE Ended career as one of the most decorated players in Slippery Rock history...Recognized by SRU in a 2016 ceremony in which his jersey number (74) was retired, just the 3rd such honor in program history...1st player in SRU history to be invited to NFL Scouting Combine and play in the Senior Bowl... Winner of the Gene Upshaw Award (top Division II offensive lineman) and the Division II Rimington Award (top centers in college football)...Earned All-America honors as a senior from AFCA, Daktronics and earned a spot on Associated Press Little All-America team honor non-Division I players...Named All-Pennsylvania State Athletic Conference - Western Division as a sophomore, junior and senior...Named Offensive MVP as a junior...Moved from OT to C during spring practice of his redshirt freshman season...Redshirted in 2006.

PREP Standout OT at Seneca Valley High in Harmony, PA... Named to All-WPIAL Class AAA-1 team as a senior and was honorable mention Quad North All-Star as a junior...High school teammate of Green Bay Packers offensive lineman Don Barclay.

FUSCO'S CAREER GAMES/STARTS	
Year	GP/GS
2011 (Min)	3/0
2012 (Min)	
Playoffs	1/1
2013 (Min)	15/15
2014 (Min)	3/3
2015 (Min)	16/16
Playoffs	
2016 (Min)	11/11
Totals	64/61
Playoffs	





CHAD GREENWAY #52

POSITION: LINEBACKER
HEIGHT/WEIGHT: 6-3/237
DOB: 1-12-83
HOMETOWN: MT. VERNON, S.D.

COLLEGE: IOWA
ACQUIRED: D1 (#17) '06
NFL SEASON: 11
VIKINGS SEASON: 11

2016 GP/GS Career GP/GS Playoffs GP/GS 11/8 151/143 5/5

- · Ranks 4th in team history with 1,322 career tackles.
- Honored as 2015 Byron "Whizzer" White Award winner by NFL Players Association and named Vikings Community Man of the Year in 2011, 2014 and 2015.
- Vikings Defensive MVP in 2010, 2012 and 2013.

OFF THE FIELD Recognized as 2015 Vikings Community Man of the Year for his generosity and charity in the Twin Cities and his home state of South Dakota, his 3rd time earning the honor...Has donated several "Chad's Lockers" to hospitals throughout the Upper Midwest, giving patients and their families a resource to find games and books...Works through his Lead The Way Foundation to enhance education and health opportunities for children...Honing his business accumen by partnering with locally owned Aspire Beverage company, joining the company in winter 2016...Raised on a farm in South Dakota and still involved in farming today, he has been active with the ANF- America Needs Farmers- efforts that have been re-kindled with the Iowa football program and Iowa Farm Bureau in recent years...Named 2015 Byron "Whizzer" White Award winner from the NFLPA, the honor given by the players association, for his work in the community...Donated funds to build a new track at his alma mater, Mt. Vernon High School... Made generous donation of \$100,000 to Sanford Hospital in Sioux Falls, SD in spring 2008 to help children's cancer patients and families...Recognized by teammates as the 2007 winner of the Ed Block Courage Award for his dedication and effort coming back from season-ending knee injury as a rookie... Graduated with a degree in communication studies from lowa... Married in July 2006 to Jennifer Capista, a former track and field athlete at Iowa...Couple has daughters Maddyn, Beckett and Blakely...Joins his wife in hosting the annual Greenway Gridiron Gallop 5K fun run on Father's Day...Grew up on a hog and crop farm in Mount Vernon, SD, which has a population under 400... Played 9-man football in high school...Had his high school iersev. #8. retired in a winter 2009 event at Mt. Vernon High.

HONORS 2012 Associated Press 2nd Team All-Pro...Earned Pro Bowl berths in 2011 and 2012...Named by NFLPA as the 2015 recipient of the Byron "Whizzer" White Award for his

efforts off the field...Recognized as 2012 Korey Stringer Good Guy Award winner...Selected as 2011, 2014 and 2015 Vikings Community Man of the Year...Named Vikings Defensive MVP in 2010, 2012 and 2013 by teammates...NFC Defensive Player of the Week at Detroit (9/20/09)...Voted by Vikings teammates as the Ed Block Courage Award winner in 2007.

PRO Ranks 4th in Vikings history with 1,322 career defensive tackles (not including special teams), trailing only Scott Studwell (1,928), Matt Blair (1,404) and Jeff Siemon (1,375)... Ranks 4th in team history for starts by a LB with 143, trailing only Studwell (160), Roy Winston (160) and Siemon (149)...Has 220 career yards on INT returns, 2nd most by a Vikings LB in team history, trailing only Rip Hawkins (232)...Ranks 3rd in team history by a LB with 18.0 career sacks, trailing Blair (23) and Ed McDaniel (20.5)... Earned consecutive Pro Bowl berths in 2011 and 2012, the 1st Vikings LB to achieve the feat since Scott Studwell in 1987-88...Voted by teammates as Defensive MVP in 2010, 2012 and 2013...Led Vikings in tackles in 2008-2013 and ranked 2nd in 2007...Posted career-best 191 tackles in 2012... Tied Scott Studwell for the Vikings franchise record by leading the team in tackles for 6 straight seasons (2008-13)...Set a career high with 22 tackles vs. Oakland (11/20/11), the 2nd-most in Vikings history behind Studwell's 24 at Detroit in 1985... Since spending his rookie season on injured reserve with a preseason knee injury, he played in 115 consecutive games before missing his 1st action in 8 seasons vs. Atlanta (9/28/14)...Has started 136 of the 142 career games he has played and all 5 playoff contests...From 2007-13, his 11 FRs ranks tied for 2nd in the NFL...Notched 6 takeaways in each 2007 and 2009... Named NFC Defensive Player of the Week for game at Detroit (9/20/09) when he had 3 takeaways (2 INT, 1 FR) and recovered an onside kick...Tied for NFL lead with 4 FRs in 2007 and tied for 2nd in 2009 with 3...Scored 1st career TD on a 37-vard INT return at NY Giants (11/25/07), part of a record-setting day against Giants as the Vikings returned 3 INTs for TDs...Helped Vikings tie team record with 6 INT-return TDs in 2007, matching the mark of the 1992 team...Helped Vikings rank #1 in the NFL against the run in 2007 and 2008...Is the only lowa LB ever selected in the 1st round of the NFL Draft...Selected #17 overall in the 2006 NFL Draft and was the 3rd LB taken, behind only A.J. Hawk (#5) and Ernie Sims (#9).

2016 Posted 5 tackles (4 solo) at Detroit (11/24)...Notched 1 tackle in his 150th career game vs. Arizona (11/20)...Tallied 7 tackles (3 solo), including 1 TFL, at Washington (11/13)... Recorded 6 tackles (4 solo) and his 11th career INT, tying for 5th among LBs in franchise history, vs. Detroit (11/6)...Registered 2 tackles (1 solo) at Chicago (10/31)...Posted 4 tackles (3 solo) at Philadelphia (10/23)...Tallied 2 solo stops vs. Houston (10/9)... Notched 3 tackles (2 solo) at Carolina (9/25)...Recorded 3 tackles (1 solo), including 1 TFL, vs. Creen Bay (9/18)...Started his 141st-career game at Tennessee (9/11).

2015 Helped Vikings rank #13 in total defense in NFL en route to winning the NFC North title for the 1st time since 2009... Started in Wild Card Playoff game vs. Seattle (1/10/16), his 5th career playoff game and start...Earned Vikings Community Man of the Year (2nd consecutive and 3rd overall)...Notched the longest INT-return TD of his career (91-yards) vs. San Diego (9/27), the 5th-longest INT return in Vikings history and the 6th-longest by a LB in NFL history...Made 1st career start at MLB at Oakland (11/15), filling in for injured rookie Eric Kendricks.

2014 Helped lead the most-improved defense in the NFL as the most experienced player on the defensive side of the ball... Was 1 of 3 returning starters on the Vikings defense in 2014, joining DE Brian Robison and S Harrison Smith...Sat out his 1st game (vs. Atlanta, 9/28) since the 2007 season with a rib injury, missing 4 total on the season...Despite playing in just 12 games, finished 2nd on the team with 115 (78 solo)...Recorded lone sack of the season vs. Washington (11/2), tying him for 4th in franchise history among Vikings LBs with 15.5 sacks in his career...Forced the 10th career fumble of his career at Buffalo (10/19)...Recorded 10+ tackles 7 times during the season, including a season-high 15 at Chicago (11/16)...Missed the final game of the season after suffering an injury at Miami (12/21).

2013 Played in all 16 games for the 6th consecutive season... Led the team in tackles (167) for the 6th straight season, tying former LB Scott Studwell's franchise record...Was voted by teammates as Vikings Defensive MVP for the 2nd-consecutive season and 3rd time overall...Appeared in his 100th career game when the Vikings faced the Steelers in the NFL International Series in London (9/29)...The 7th Vikings player to record 1,000 career tackles when he tallied 7 at Dallas (11/3).

2012 Named Associated Press 2nd-Team All-Pro...Earned 2nd straight Pro Bowl berth...Selected by teammates as Vikings Defensive MVP...Helped key Vikings defensive effort that jumped from #21 overall to #16 in total defense...Led team with a career-best 191 tackles...Posted 10+ tackles in 11 games in regular season...Led team with 14 tackles in Wild Card Playoff game at Green Bay (1/5/13)...Had career-high 2.0 sacks in win San Francisco (9/23), catching Alex Smith twice.

PICKIN' AND GRINNIN'

Chad Greenway owns 11 career INTs, tied for 5th in Vikings history by a LB, and ranks 3rd among LBs with 18.0 sacks.

VIKINGS CAREER SACKS BY LINEBACKERS

PLAYER	SACKS
Matt Blair	23.0
Ed McDaniel	20.5
Chad Greenway	18.0
•	

VIKINGS CAREER INTERCEPTIONS BY LINEBACKERS

PLATER	IN15
Matt Blair	16
Lonnie Warwick	12
Roy Winston	12
Rip Hawkins	
Chad Greenway	
Scott Studwell	
leff Siemon	

2011 Selected to Pro Bowl for the 1st time in his career...Led team with a then-career-best 174 tackles...Shattered his previous career-high tackles of 150 set in 2008...Set career-high and notched 2nd-best mark in team history with 22-tackle day vs. Oakland (11/20)...Notched 10+ tackles in 9 games.

2010 Recognized by teammates as Vikings Defensive MVP... Helped Vikings defense rank in NFL's top-10 for 3rd straight season...Led team in tackles for 3rd straight season with 149, just shy of his career-best 150...Notched 10+ tackles in 6 games during the season...Notched a sack vs. Arizona (11/7)... Recovered a Lions fumble on punt coverage vs. Detroit (9/26) that led to a Vikings TD...Posted 14 tackles vs. Detroit.

2009 Led team in tackles for 2nd straight season...Posted team-high 6 takeaways (3 INTs, 3 FRS) which was tops for NFL LBs...Only the 3rd Vikings LB to have a 3-takeaway game at Detroit (9/20) with 2 INTs and a FR, returning an INT 36 yards for his season long...Earned 1st career NFC Defensive Player of the Week honor at Detroit...Key part of the Vikings defense that finished ranked #6 in the NFL for total defense for the 2nd straight year...Led team in tackles during NFC Championship game with 9...Posted 1st career playoff sack vs. Dallas in Divisional Playoff game against Tony Romo.

2008 Led the team in tackles with 150 and posted the 4thbest total by a Vikings LB in team history with 5.5 sacks...Key part of the Vikings ranking #1 in the NFL against the run for the 3rd straight season...Helped Vikings rank #6 in the NFL in total defense, the highest rank since 1994...Had sacks in 3 straight games...Had 10+ tackles in 6 games...Led team with 10 tackles in Wild Card playoff game vs. Philadelphia (1/4/09).

2007 Bounced back from knee injury that cost him his rookie year to lead the team in takeaways with 6...Led the team with 4FS and finished 2nd in tackles with 130...Part of record-setting defensive effort that matched the Vikings record with 6 INT-return TDs and posted team-best 3 INT-return TDs in a game at NY Giants (11/25), joining Darren Sharper and Dwight Smith scoring on returns...The 3 INT-return TDs tied for the 2nd-most in an NFL game...Scored 1st career TD on a 37-yard INT return at NY Giants (11/25) off Eli Manning, his 2nd straight week with an INT after picking Daunte Culpepper the week before.

TOPS IN STOPS

Chad Greenway continues to make a mark on the Vikings record book with his prolific performances, ranking 4th in franchise history in career tackles.

TACKLES

VIKINGS CAREER TACKLES

DIAVED CAMES

PLAYER, GAMES IAUKLE	٥
Scott Studwell, 202	
Matt Blair, 160	
Jeff Siemon, 156	
Chad Greenway, 1511,322	
Alan Page, 160 1,118	
TACKLES BY A VIKING IN A GAME	
PLAYER, GAME TACKLES	
Scott Studwell, at Detroit (11/17/85) 24	
Chad Greenway, vs. Oakland (11/20/11) 22	
Scott Studwell, at Pittsburgh (9/24/89)21	
Ed McDaniel, at Green Bay (9/4/94)21	
CONSECUTIVE SEASONS LEADING VIKINGS IN TACKLES	
PLAYER, SEASONSCONSECUTIVE SEASONS	
Scott Studwell, 1980-85 6	
Chad Greenway, 2008-13 6	ı
CAREER GAMES STARTED BY VIKINGS LBs	
PLAYERSTARTS	
Scott Studwell (1977-90)160	
Roy Winston (1962-76)160	
Jeff Siemon (1972-82)149	
Chad Greenway (2006-Present)142	

Matt Blair (1974-85)......130

2006 Suffered torn ACL in left knee on kickoff coverage in the preseason opener vs. Oakland (8/14)...Placed on injured reserve on 8/17, ending his rookie season.

COLLEGE A 2-time All-Big Ten selection who finished his career ranked 5th in lowa history with 416 tackles...Started 38 of the 45 games he played in and recorded 10+ tackles in a game 25 times...lowa's Co-MVP as a senior...His 156 tackles as a senior in '05 rank 3rd in school history...Earned 2nd-Team All-Big Ten honors as a sophomore...Redshirted in 2001.

PREP A 1st-Team All-State selection as a junior and senior and 3rd-Team as a sophomore at Mount Vernon (SD) High...Played 9-man football in high school...Led team to back-to-back state titles as a QB and FS...Named Gatorade Player of the Year for the state...Team captain in football for 3 straight years...Also lettered in basketball, baseball, and track...Won 4 events at the 2000 state track meet, including the triple jump.

GREENWAY'S NFL TOTALS

	Tackles									Special
YearGP/GS	Solo	Asst.	Total	Sacks	INTs	PBU	TFL	QBH	FF/FR	Teams
2006 (Min)INJU	JRED RES	ERVE								
2007 (Min)16/16	83	47	130	0.0	2 (37)	5	3.0	7	4/4	8
2008 (Min)16/15	103	47	150	5.5	0	8	8.0	11	3/0	2
Playoffs1/1	9	1	10	0.0	0	1	1.0	1	0/0	1
2009 (Min)16/16	88	39	127	0.0	3 (49)	7	4.0	4	1/3	1
Playoffs2/2	12	5	17	1.0	0	2	1.0	1	0/0	0
2010 (Min)16/16	106	43	149	1.0	0	2	10.0	1	1/1	5
2011 (Min)16/16	104	70	174	2.0	0	5	13.0	4	0/1	0
2012 (Min)16/16	121	70	191	3.0	1 (3)	7	7.0	6	0/2	0
Playoffs1/1	9	5	14	0.0	0	1	0.0	0	0/0	0
2013 (Min)16/16	113	54	167	3.0	3 (23)	7	10.0	11	0/0	0
2014 (Min)12/12	78	37	115	1.0	0	3	4.0	6	1/0	0
2015 (Min)16/12	61	25	86	2.5	1 (91t)	1	4.0	4	0/0	0
Playoffs1/1	4	0	4	0.0	0	0	0.0	0	0/0	0
2016 (Min)10/7	20	13	33	0.0	1 (17)	1	2.0	0	0/0	0
Total151/143	877	445	1,322	18.0	11 (220)	46	65.0	54	10/11	16
Plavoffs5/5	34	11	45	1.0	0	4	2.0	2	0/0	1

SINGLE-GAME CAREER HIGHS

GREENWAY'S INTERCEPTIONS	GREENWAY'S SACKS (*Playoffs)
GAME	GAMESACKS
vs. Oakland, 11/18/07 Daunte Culpepper 1 (0)	vs. Carolina, 9/21/08
@ NY Giants, 11/25/07 Eli Manning	vs. Houston, 11/2/08 Matt Schaub 1.0
@ Detroit, 9/13/09 Matthew Stafford2 (49)	vs. Green Bay, 11/9/08 Aaron Rodgers 1.0
vs. NY Giants, 1/3/10 Eli Manning1 (0)	@ Tampa Bay, 11/16/08 Jeff Garcia 1.0
vs. Detroit, 11/11/12 Matthew Stafford 1 (3)	@ Arizona, 12/14/08 Kurt Warner1.0
vs. Cleveland, 9/22/13 Brian Hoyer 1 (23)	vs. NY Giants, 12/28/08 David Carr
vs. Pittsburgh, 9/29/13 Ben Roethlisberger 1 (0)	vs. Dallas, 1/17/10* Tony Romo 1.0
@ Baltimore, 12/8/13 Joe Flacco	vs. Arizona, 11/7/10 Derek Anderson 1.0
vs. San Diego, 9/27/15 Philip Rivers	vs. Oakland, 11/20/11 Carson Palmer 1.0
vs. Detroit, 11/6/16 Matthew Stafford 1 (17)	vs. Chicago, 1/1/12 Josh McCown 1.0
Total11 (220)	vs. San Francisco, 9/23/12 Alex Smith2.0
	@ St. Louis, 12/16/12 Sam Bradford
GREENWAY'S TOUCHDOWNS	vs. Pittsburgh, 9/29/13 Ben Roethlisberger 1.0
GAME	vs. Green Bay, 10/27/13 Aaron Rodgers 1.0
@ NY Giants, 11/25/07	vs. Chicago, 12/1/13
vs. San Diego, 9/27/15	vs. Washington, 11/2/14
Total	@ Detroit, 10/25/15 Matthew Stafford 1.0
	vs. Chicago, 12/20/15
	Total
1	13.0



EVERSON GRIFFEN #97

POSITION: DEFENSIVE END HEIGHT/WEIGHT: 6-3/273 **DOB**: 12-22-87

HOMETOWN: AVONDALE, AZ

COLLEGE: SOUTHERN CALIFORNIA ACQUIRED: D4 (#100) '10 NFL SEASON: 7 VIKINGS SEASON: 7

2016 GP/GS 11/11

Career GP/GS 101/43

Playoffs GP/GS 2/1

- Earned 1st career Pro Bowl berth in 2015.
- Scored 2nd career TD on a 43-vard blocked punt return vs. Carolina (11/30/14), a day the team set a record with 2 blocked punt return TDs.
- Ranks 5th in the NFL since 2014 with 28.5 sacks.
- · Attended same high school, Agua Fria in Avondale, AZ, as Vikings Hall of Famer Randall McDaniel.

OFF THE FIELD Spearheaded the Bowl with the Vikings fundraiser for the Vikings Children's Fund during the 2015 season... Active in the Leaders of Tomorrow program that makes meals available for school-age kids in Minnesota...Married, has 2 sons, Greyson and Ellis... Takes part in the annual Vikings blood drive and community events with teammates...Has adopted a family during Holiday season to help spread some Christmas cheer...Majored in sociology at USC...Enjoys being on the water in his free time, with boating, wave runners and water skiing among his favorite activities...Enjoys fishing...Looked up to Vikings legend Randall McDaniel as a young athlete.

HONORS Named NFC Defensive Player of the Week for game at Carolina (9/25/16)...Earned Pro Bowl honors in 2015... Named NFC Defensive Player of the Week for game at Green Bay (1/3/16)...Named NFC Defensive Player of the Month in October 2014...2014 Vikings Defensive MVP.

PRO Named to 1st Pro Bowl following 2015 season...Led Vikings with 10.5 sacks in 2015...Earned NFC Defensive Player of the Week in 2015 regular season finale when team clinched NFC North title on Packers home field, taking the title away after a 4-year streak of Green Bay holding it... Has 8.0 career sacks against rival Aaron Rodgers of the Packers, including playoffs, including 3 in 2015...Has scored 2 career TDs, 1 on an INT return at St. Louis (12/16/12) and the 2nd on a blocked punt return vs. Carolina (11/30/14)...Named the Vikings 2014 Defensive MVP...Re-signed with Vikings prior to the opening of free agency in 2014 offseason...Named NFC Defensive Player of the Month in October 2014 after recording 6.0 sacks and a FF in 4 contests...Recorded 5.5 sacks in 2013, including 2.5 in the

GRIFFEN GRINDING

Everson Griffen ranks 5th in the NFL since 2014 with 28.5 sacks, trailing only J.J. Watt among DEs. Since taking over as the starter in 2014, he has notched 10+ sacks each complete season: 12.0 in 2014 and 10.5 in 2015.

2014-16 NEL SACKS

PLAYER	SACKS
J.J. Watt, Houston, DE	39.5
Von Miller, Denver, LB	37.5
Justin Houston, Kansas City, LB	32.5
Ryan Kerrigan, Washington, LB	32.0
Everson Griffen, Minnesota, DE	28.5
Carlos Dunlap, Cincinnati, DE	28.0
Khalil Mack, Oakland, DE	28.0
Cameron Wake, Miami, DE	27.0
Chandler Jones, Arizona, LB	26.5
Aaron Donald, Los Angeles, DT	26.0
Connor Barwin, Philadelphia, LB	25.5

last 2 games of season...Had 1st FF of his career vs. Pittsburgh in the NFL International Series in London (9/29/13)...Made impact on Vikings defense in 2012, ranking 3rd on team with 8.0 sacks...Scored 1st career TD on 1st career INT at St. Louis (12/16/12), taking back a Sam Bradford pass 29 yards for a TD... Posted career-best 3.0 sacks vs. Green Bay (12/30/12) in regular season finale, a must-win game that gave the Vikings a playoff berth...Ranked 4th on team in 2011 with 4.0 sacks despite not starting a game...Notched 18 special teams tackles in 2011 (2nd on team)...Carved out role on special teams to get playing time as a rookie, seeing action in final 11 games of season...Burst onto scene with 5 tackles in his 1st career game at Green Bay (11/21/10)...Selected with the 2nd pick in the 4th round of the 2010 NFL Draft (100th overall)...Declared for draft as a junior.

2016 Posted 2 tackles (1 solo) and 3 QBHs at Detroit (11/24)... Notched 2 tackles (1 solo) and 3 QBHs in his 100th career game vs. Arizona (11/20)...Tallied 6 tackles (2 solo), 5 QBHs and 1 FR, which led to a Minnesota TD 4 plays later, at Washington (11/13)...Tied for 6th in the NFL among defensive linemen with 6 sacks...Posted a season-high 7 stops (5 solo), 2 TFL, 1 sack and 4 QBHs vs. Detroit (11/6)...Recorded 5 tackles (all solo), including 1 sack, at Chicago (10/31)...Registered 3 tackles (2 solo) and 2 QBHs at Philadelphia (10/23)...Notched 4 stops and a career-high 11 QBHs vs. Houston (10/9)...Recorded 1 solo stop vs. NY Giants (10/3)...Registered 4 tackles (3 solo), 3 TFL, 3 sacks and 9 QBHs at Carolina (9/25)...Totaled 3 tackles (2 solo), including 2 TFL and 1 sack, 5 QBHs and 1 FF vs. Green Bay (9/18)...Tallied 3 tackles (all solo) and 5 QBHs at Tennessee (9/11).

2015 Keyed Vikings run to NFC North title and playoff berth by leading team in sacks with 10.5... Earned Pro Bowl honors for the 1st time in his career and was tabbed NFC Defensive Player of the Week at Green Bay (1/3/16)...Helped Vikings defense rank #13 in total defense...Earned NFC honors for Green Bay game when he had 6 tackles, 2 sacks and forced a fumble on a sack that was returned 55 yards for a TD by Captain Munnerlyn to help win at Lambeau Field for the 1st time since 2009 and wrestle the NFC North title away from the Packers after 4 years...Started playoff game vs. Seattle (1/10/16) and notched a sack on Russell Wilson...Had 3-game streak with a sack in middle of season, at Oakland, vs. Green Bay and at Atlanta... Had season-high 6 tackles at Green Bay (1/3/16) and in Wild Card playoff game vs. Seattle (1/10/16).

2014 Had a breakout season in his 1st year as a full-time starter, helping the Vikings defense have the most improved defense in the NFL in 2014... 2014 Vikings Defensive MVP... Recorded a career-best 12.0 sacks on the season in 16 contests...Started 16 games after entering the season after posting 1 start in his opening 4 seasons...Named NFC Defensive Player of the Month in October after recording 6.0 sacks and a FF in 4 games...Returned a Jasper Brinkley blocked punt 43 yards vs. Carolina (11/30) for the longest blocked punt return TD in franchise history and the 2nd Vikings blocked punt return TD on the day, a franchise record and tying an NFL record for 2 blocked punt return TDs by the same team in 1 game...Recorded a sack in 5 consecutive games, a career-long streak...Had career day at Buffalo (10/19) when he recorded a career-high 9 tackles and tied a career-high with 3.0 sacks...Notched multiple sacks in 3 games, including the season-opening win at St. Louis.

2013 Finished with 5.5 sacks, including 2.5 in the final 2 games of the season...Recorded the game-winning strip-sack against Pittsburgh in the NFL International Series in London (9/29), the 1st FF of his career...Tipped a Jay Cutler pass at Chicago (9/15) that led to a Kevin Williams interception in the endzone for a touchback...Recorded sacks in back-to-back games twice during the season...Had a career-best 6 tackles and tied a career high with 3.0 TFLs at Clincinnati (12/22).

2012 Came on strong late in season, posting 5.0 sacks, 1 INT, 1TD and 16 QB hurries in the final 7 games...Had a sack in his playoff debut at Green Bay (1/5/13) in NFC Wild Card game... Posted career-best 3.0 sacks vs. Green Bay (12/30) in regular season finale win over Packers that gave the Vikings a playoff berth...Started 1st career game at Houston (12/23)...Scored 1st career TD on 1st career INT at St. Louis (12/16/12), taking back a Sam Bradford pass 29 yards for a TD...His 29-yard INT return TD ranks as the 4th-longest in Vikings history by a defensive lineman...Posted a 22-yard sack against Andrew Luck at Indianapolis (9/16), the 3rd-longest sack in team history.

2011 Played in all 16 games, notching 4.0 sacks (4th on team)...Ranked 2nd on team with 18 special teams tackles... Posted 1st career sack vs. Tampa Bay (9/18) when he caught Josh Freeman...Notched career-best 3 special teams tackles at Kansas City (10/2) and vs. Green Bay (10/23)...Versatile special teamer played as a gunner on punt coverage at times as well as serving as a regular on return units...Contributed to the Vikings 50.0 sacks on the season, tied for 1st in the NFL...Helped Vikings special teams unit set a then team record with 26.9 kickoff return average for the season and tied for 1st in the NFL with 4 kickoff returns of 50+ vards.

2010 Played in final 11 games after being inactive for the opening 5 contests...Notched career-high 5 tackles vs. Green Bay (11/21)...Had 5 QB hurries in a 5-game span with a season-high 2 vs. Buffalo (12/5)...Posted 8 special teams tackles, notching season-high 2 at Chicago (11/14) and at Detroit (1/2/11).

COLLEGE Helped USC win or tie for PAC 10 titles in 2007 and 2008...Trojans won Rose Bowl as a freshman and sophomore, topping Illinois as a freshman and Penn State as a sophomore... USC won Emerald Bowl over Boston College as a junior...Earned 2nd-Team All-Pac 10 honors as a junior...Burst onto the scene as a true freshman, starting 2 games...Started 2007 opener vs. Idaho as a true freshman, becoming the 1st USC true freshman to start an opener since Tim Ryan in 1986...Notched career-high 3.5 sacks vs. Oregon State as a true freshman.

PREP Attended Agua Fria High in Avondale, AZ...Named Super Prep and Scout.com Player of the Year in Arizona...Consensus All-America...Gatorade Circle of Champions Player of the Year for Arizona...Had 16.0 sacks on defense and ran for 1,251 yards and 20 TDs on offense as a senior...Earned 1st-Team All-Region in basketball...Competed as a shot putter...Played AAU hoops.

·	
GRIFFEN'S SACKS (*Playoffs) GAME	OR SALAS
vs. Tampa Bay, 9/18/11	
@ Kansas City, 10/2/11	
vs. Green Bay, 10/13/11	
@ Atlanta, 11/27/11	_
@ Indianapolis, 9/16/12	
@ Detroit, 9/30/12	
vs. Detroit, 11/11/12	
vs. Chicago, 12/9/12	
vs. Green Bay, 12/30/12	
@ Green Bay, 1/5/13*	
vs. Pittsburgh, 9/29/13	
@ Dallas, 11/3/13	
vs. Washington, 11/7/13	
@ Cincinnati, 12/22/13	
vs. Detroit, 12/29/13	
@ St. Louis, 9/7/14	
@ Green Bay, 10/2/14	
vs. Detroit, 10/12/14	
@ Buffalo, 10/19/14	
@ Tampa Bay, 10/26/14	
vs. Washington, 11/2/14	
vs. Carolina, 11/30/14	
vs. NY Jets, 12/7/14	
@ San Francisco, 9/14/15	Colin Kaepernick0.5

vs. Detroit, 9/20/15	Matthew Stafford 1.0
vs. San Diego, 9/27/15	Philip Rivers1.5
at Detroit, 10/25/15	Matthew Stafford1.5
at Oakland, 11/15/15	Derek Carr 1.0
vs. Green Bay, 11/22/15	Aaron Rodgers 1.0
at Atlanta, 11/29/15	Matt Ryan1.0
at Arizona, 12/10/15	Carson Palmer 1.0
at Green Bay, 1/3/16	Aaron Rodgers2.0
vs. Seattle, 1/10/16*	Russell Wilson1.0
vs. Green Bay, 9/18/16	Aaron Rodgers 1.0
at Carolina, 9/25/16	Cam Newton3.0
at Chicago, 10/31/16	Jay Cutler 1.0
vs. Detroit, 11/6/16	Matthew Stafford 1.0
Total	46.0
GRIFFEN'S INTERCEPTION	
GAME	
@ St. Louis, 12/16/12	Sam Bradford1 (29t)
Total	1 (29t)
GRIFFEN'S TOUCHDOWNS	
GAME	PLAY
@ St. Louis, 12/16/12	
vs. Carolina, 11/30/14	43 BP Return
Total2 (1 interception return, 1 blocked punt)

CDIECEN'S NEI TOTALS

	Tackles									Special
YearGP/GS	Solo	Asst.	Total	Sacks	INTs	PBU	TFL	QBH	FF/FR	Teams
2010 (Min)11/0	5	2	7	0.0	0	0	0	5	0/0	8
2011 (Min) 16/0	12	3	15	4.0	0	2	4.0	8	0/1	18
2012 (Min)16/1	21	15	36	8.0	1 (29t)	3	10.0	27	0/2	7
Playoffs 1/0	3	1	4	1.0	0	0	1.0	1	0/0	0
2013 (Min)16/0	19	11	30	5.5	0	1	9.0	27	1/0	2
2014 (Min)16/16	46	29	75	12.0	0	2	21.0	70	1/0	0
2015 (Min)15/15	27	22	49	10.5	0	4	17.0	76	1/0	0
Playoffs1/1	4	2	6	1.0	0	0	2.0	9	0/0	0
2016 (Min) 11/11	25	15	40	6.0	0	0	8.0	50	1/1	0
Total101/43	155	97	252	46.0	1 (29t)	12	68.0	263	4/4	35
Playoffs2/1	7	3	10	2.0	0	0	3.0	10	0/0	0

SINGLE-GAME CAREER HIGHS

SHOLL GAPIL CARLER HIGHS
Tackles8at Buffalo, 10/19/14
Solo Tackles7 7 Buffalo, 10/19/14
Sack3.0vs. Green Bay, 12/30/12; at Buffalo, 10/19/14; at Carolina, 9/25/16
Interception11 5t. Louis, 12/16/12
Long INT Return 29tat St. Louis, 12/16/12
$Fumble\ Recovery1vs.\ New\ Orleans, 12/18/11;\ vs.\ San\ Francisco, 9/23/12;\ at\ Houston, 12/23/12;\ at\ Washington, 11/13/16, and the same of the sam$
Forced Fumble
QB Hurries11vs. Houston, 10/9/16
Special Teams Tackles 3at Kansas City, 10/2/11; vs. Green Bay, 10/23/11



C.J. HAM #30

POSITION: RUNNING BACK HEIGHT/WEIGHT: 5-11, 235 DOB: 7-22-93

HOMETOWN: DULUTH, MN

COLLEGE: AUGUSTANA (SD) ACQUIRED: UDFA '16 NFL SEASON: R VIKINGS SEASON: R

2016 GP/GS PS Career GP/GS 0/0 Playoffs GP/GS

2016 Joined the Vikings practice squad on 9/4.

 Played at Division II Augustana College in Sioux Falls, SD, helping the Vikings advance to the NCAA playoffs, and led the Northern Sun Conference in rushing yards and TDs.

 Notched career-high 1,097 rushing yards as a senior and 16 TDs, matching the school record in rushing TDs, and becoming only 4th Augustana RB to top the 1,000-yard plateau.

OFF THE FIELD Earned degree in physical education and health in spring 2016... Aspires to a career in mentoring youth and working with non-profit organizations... Grandfather was a Golden Gloves boxer and a Navy veteran.

PRO Signed to Minnesota's practice squad on 9/4/16 after being released by the team on 9/3/16...Joined Vikings on May 10, 2016, following Vikings rookie camp, signing with the team as a free agent after competing in the rookie camp on a tryout basis...Joins fellow Minnesota high school products Thielen (Detroit Lakes) and Marcus Sherels (Rochester John Marshall).

COLLEGE Played at Division II Augustana College in Sioux Falls, SD, helping the Vikings advance to the NCAA playoffs, and led the Northern Sun Conference in rushing yards and TDS... Notched career-high 1,097 rushing yards as a senior and 16 TDs, matching the school record in rushing TDs, and becoming only 4th Augustana RB to top the 1,000-yard plateau...Started all 12 games as a senior and had career-high 160 yards on the ground against Southwest Minnesota State...Ran for 2,662 yards in his career and 29 rushing TDs along with 96 catches for 949 yards and 6 TDs in 43 career games...Played in NSIC along with fellow Vikings TE Brian Leonhardt (Bemidji State), DE Zach Moore (Concordia-5t. Paul) and WR Adam Thielen (Minnesota State, Mankato).

PREP Twice named All-Conference and rushed for more than 1,800 yards combined as a junior and senior at Duluth Denfeld High School.



ANTHONY HARRIS #41

POSITION: SAFETY
HEIGHT/WEIGHT: 6-1/192
DOB: 10-9-91
HOMETOWN: CHESTERFIELD. VA

COLLEGE: VIRGINIA ACQUIRED: UDFA '15 NFL SEASON: 2 VIKINGS SEASON: 2

2016 GP/GS	Career GP/GS	Playoffs GP/G
11/0	15/2	1/0

- Joined 5 other Vikings rookie classmates to set a team record with 6 rookies starting a game at Arizona (12/10/15).
- Only 2015 Vikings rookie undrafted free agent to start a game.

OFF THE FIELD Earned degree in sociology in December 2014.

PRO Moved from Vikings practice squad to the 53-man roster for the game at Arizona (12/10/15) on Thursday Night Football and started the contest...Only Vikings rookie free agent in 2015 to start a game...Spent opening 12 games of the season on Vikings practice squad...Originally joined Vikings as a rookie free agent following the 2015 Draft.

2016 Notched 1 special teams stop at Detroit (11/24)...Saw action on special teams vs. Arizona (11/20)...Notched a special teams tackle at Washington (11/13)...Tallied 1 solo stop vs. Detroit (11/6)...Saw extended action on defense in the absence of starter Andrew Sendejo and recorded a season-high 4 tackles (2 solo) at Chicago (10/31)...Competed mostly on special teams at Philadelphia (10/23), vs. Houston (10/9), vs. NV Giants (10/3), at Carolina (9/25), vs. Creen Bay (9/18) and at Tennessee (9/11), notching 4 special teams stops.

2015 Started 2 games and played in the final 4 of the regular season and the playoff game vs. Seattle (1/10/16)...Moved from practice squad to 53-man roster due to injuries in defensive backfield and started the 1st game he played in, at Arizona (12/10), matching a Vikings team record with 6 rookies starting in the game (T Clemmings, WR Diggs, CB Waynes, LB Kendricks, LB Robinson, S Harris)...Notched career-high 10 tackles in Arizona game...Started again vs. Chicago (12/20) in place of injured Harrison Smith...Joined only QB Taylor Heinicke as Vikings rookie free agents to make the 53-man roster during the season...Competed during training camp and preseason for roster spot but was released in final roster cuts on 9/5, signed to practice squad on 9/6.

COLLEGE Started 35 of his 49 career games played at Virginia... Ended career ranked 10th in school history with 11 INTs...Named 1st-Team All-ACC as a junior and earned 2nd-Team Walther Camp All-America honors when he had career-high 8 INTs...His 8 picks were most by a Cavalier since Ronde Barber in 1994...Set school record as a junior with an INT in 5 straight games...As a senior, earned 3rd-Team All-ACC when he posted career-high 108 tackles and started all 12 games...Ended college career with 289 tackles, 2.0 sacks, 11 INTs. 2 FFs.

PREP Standout at QB, WR and DB at Lloyd C. Bird High in Chesterfield, VA...Earned All-State honors as junior and senior at DB...Notched over 1,000 passing yards and 800 rushing yards as a junior OB...Starter on the basketball team.

HARRIS' NFL TOTALS

	Tackles									Special
YearGP/GS	Solo	Asst.	Total	Sacks	INTs	PBU	TFL	QBH	FF/FR	Teams
2015 (Min)4/2	11	7	18	0.0	0	2	0.0	0	0/0	0
Playoffs 1/0	0	0	0	0.0	0	0	0.0	0	0/0	0
2016 (Min)11/0	3	2	5	0.0	0	0	0.0	0	0/0	6
Total15/2	14	9	23	0.0	0	2	0.0	0	0/0	6
Playoffs1/0	0	0	0	0.0	0	0	0.0	0	0/0	0

SINGLE-GAME CAREER HIGHS





MIKE HARRIS #79

POSITION: GUARD HEIGHT/WEIGHT: 6-5/338 DOB: 12-5-88

HOMETOWN: DUARTE, CA

COLLEGE: UCLA
ACQUIRED: W (SD) '14
NFL SEASON: 5
VIKINGS SEASON: 3

 2016 GP/GS
 Career GP/GS
 Playoffs GP/GS

 NFI
 48/33 (20/12-SD; 28/21-MIN)
 1/1

- Played rookie season under Vikings Offensive Coordinator Norv Turner in San Diego in 2012 when Turner was Chargers head coach, starting 9-of-15 games.
- · Started every game, at RG in 2015 for the Vikings.

OFF THE FIELD Earned degree in history from UCLA in 2011... Spoke at the 2013 Rookie Symposium after not being invited as an undrafted free agent in 2012...Father is a career U.S. Army soldier now working in recruiting.

PRO Stepped into full-time starting job at RG in 2015 for the Vikings, opening all 16 games and playoff contest...Helped Adrian Peterson lead the NFL in rushing in 2015 with 1,485 yards, earn 1st-Team All-Pro, Pro Bowl honors and FedEx Ground Player of the Year...Started final 5 games of 2014 for the Vikings in his 1st season with the club...Started 1st career game on Monday Night Football at Oakland on 9/10/12...Spent final 11 games of the 2013 season on injured reserve with an ankle injury...Played for Chargers Head Coach Norv Turner as a rockie in 2012

2016 Placed on Reserve/Non-Football Illness List on 8/30.

2015 Started every game at RG for a unit that paced the #4 rushing attack in the NFL and started every game as a unit, the only line in the NFL to achieve the feat during the season... Helped Adrian Peterson lead the NFL in rushing with 1,485 yards, his 3rd time leading the NFL in rushing in his career... Peterson went on to earn 1st-Team All-Pro, Pro Bowl and FedEx Ground Player of the Year honors.

2014 Started 5 games, appearing in 12, during his 1st season with the Vikings...Started final 5 games of season at RT, replacing regular starter Phil Loadholt after he was placed on injured reserve...Helped club go 3-2 in his 5 starts...Made his 1st career appearance at guard, filling in for an injured Vlad Ducasse, at Buffalo (10/19), when Ducasse left game with injury...Started the final 5 games of the season at RT, protecting rookie QB Teddy Bridgewater...Spent training camp and preseason with San Diego before being claimed off waivers by Vikings on 8/31.

2013 Appeared in the opening 2 games of the season...Started games 3-5 at both LT and RT, replacing King Dunlap and rookie D.J. Fluker...Missed final 11 games with an ankle injury.

2012 Opened 9 of 15 games as an undrafted free agent... Played rookie season under Vikings Offensive Coordinator Norv Turner, who served as San Diego's head coach...Started sts career game in season opener on *Monday Night Football* at Oakland on 9/10/12...In 2nd career start helped San Diego rush for a season-high 148 yards and 2 TDs in a win over Tennessee.

COLLEGE Started 42 career games at RT for UCLA...Helped team to Pac-12 South title as a senior, finishing collegiate career with an appearance in the Kraft Fight Hunger Bowl...Earned Brown Memorial Award as team's most improved player in 2008...Named to Athletic Director's Honor Roll during redshirt season in 2007.

PREP CIF Southern Section Mid-Valley Team and Lineman of Year in Montview League in final season at Duarte (CA) High School...Played basketball for 4 seasons and participated in track and field in the shot put and discus.

HARRIS' CAREER GAMES/STARTS	
Year	GP/GS
2012 (SD)	15/9
2013 (SD)	5/3
2014 (Min)	12/5
2015 (Min)	16/16
Playoffs 2016 (Min)	1/1
2016 (Min)	NFI
Totals	48/33
Playoffs	1/1

U.S. BANK STADIUM SIGNATURE ITEMS

With plenty of space inside the 1.75 million-square foot building, the Vikings turned to local artists to create a collection that will cover otherwise barren walls. Approximately 40 artists were commissioned following a selection process to create hundreds of pieces of art including 350 original pieces of work, 250 photographs and 12,000 square feet of wall graphics. Included in the stadium's art collection are three former players – Matt Blair (photography), Carl Eller (sculpture) and Jim Marshall (drawing).







TAYLOR HEINICKE #6

POSITION: QUARTERBACK
HEIGHT/WEIGHT: 6-1/210
DOB: 3-15-93
HOMETOWN: SUWANEF GA

COLLEGE: OLD DOMINION ACQUIRED: UDFA '15 NFL SEASON: 2 VIKINGS SEASON: 2

2016 GP/GS 0/0 Career GP/GS 0/0 Playoffs GP/GS 0/0

- Joined only S Anthony Harris as Vikings 2015 rookie free agents to make the 53-man roster during their rookie season.
- Won Walter Payton Award in 2012 as the FCS Player of the Year along with AP and Walter Camp All-America honors.

OFF THE FIELD Majored in mechanical engineering at ODU... Late father, Brett, was a collegiate golfer at Hawaii.

PRO Spent entire rookie campaign on Vikings 53-man roster but did not dress for a game...Lone Vikings rookie free agent to make 53-man roster after preseason and was joined on regular roster later in season by S Anthony Harris...Competed during training camp and preseason for roster spot...Like Vikings backup QB Shaun Hill, entered the NFL as an undrafted rookie.

2016 Inactive at Detroit (11/24), vs. Arizona (11/20) and at Washington (11/13)...Elevated to the 53-man roster from the reserve/non-football injury list on 11/8...Returned to the practice field on 10/19...Placed on Reserve/Non-Football Injury List on 9/3.

2015 Did not dress for a game during regular season or playoffs, inactive for every game...Made the 53-man roster following preseason action...Had 279-yard passing performance with 2 TDs in preseason finale at Tennessee (9/3)...Spent training camp and preseason competing for roster spot...Originally joined Vikings as an undrafted rookie following the 2015 Draft.

COLLEGE Started 44 of the 46 games he played at 0DU as the school transitioned from FCS to FBS affiliation...Ended collegiate career ranked 4th in FBS history with 132 TD passes and ranked 6th with 14,959 yards passing...Ran for 22 TDs in his career...Played in East-West Shrine All-Star Game to cap his career...Player of the Year as well as All-America honors from Associated Press and Walter Camp...As a sophomore, he led the nation with 5,076 yards passing and 44 TD passes along with 11 rushing TDS...Posted 9 games with 300+ yards passing in record-setting sophomore campaign.

PREP Named Old Spice Player of the Year in Georgia as a senior, guiding Collins Hill to state semi-finals...Went on to earn MVP honors in Georgia North-South All-Star game.



SEAN HICKEY #66

POSITION: TACKLE
HEIGHT/WEIGHT: 6-5/305
DOB: 9/29/91
HOMETOWN: MURRYSVILLE. PA

COLLEGE: SYRACUSE ACQUIRED: FA '16 NFL SEASON: 1 VIKINGS SEASON: 1

2016 GP/GS

Career GP/GS

Playoffs GP/GS

- Joined Vikings as a free agent in July 2016.
- Spent time on the Saints' and Patriots' practices squads before signing with the Jets in January 2016
- Only offensive lineman to start every game for the Orange in 2014, earning Third-Team All-ACC by Coaches and *Phil Steele*

OFF THE FIELD Majored in supply chain management.

PRO Joined Vikings as a free agent entering training camp in 2016...Spent time on New Orleans' and New England's practice squads during his rookie campaign...Originally signed as a rookie free agent by New Orleans on 5/4/15.

2016 Resigned to the Vikings practice squad on 11/27... Rejoined the Vikings practice squad in 9/27 after spending training camp with Minnesota.

2015 Signed with the Jets in January after spending time on the Saints' and Patriots' practice squads during his rookie year.

COLLEGE Started all 38 games in which he played at Syracuse, earning three letters and Third-Team All-ACC by league coaches and Phil Steele in 2014 as a redshirt senior...Only offensive lineman to start every game (12) for the Orange in 2014...Started all 13 games at left tackle in 2013 and opened 4 games at left tackles and 9 games at right tackle in 2012...Made his college debut against Northwestern in 2012...Missed the entire 2011 campaign with a lower-body injury.

PREP Tallied 20 tackles (17 solo) and 1 sack for the Western Pennsylvania Interscholastic Athletic League champions as a senior captain...2-time (2008 and 2009) all-state and All-WPIAL selection...Set school record for pancake blocks.



RASHOD HILL #69

POSITION: TACKLE
HEIGHT/WEIGHT: 6-6/303
DOB: 1/12/92
HOMETOWN: IACKSONVILLE, FL

COLLEGE: SOUTHERN MISS ACQUIRED: PS (JAX) '16 NFL SEASON: R VIKINGS SEASON: R

2016 GP/GS 0/0 Career GP/GS 0/0 Playoffs GP/GS 0/0

- 0/0
- Signed to the Vikings' 53-man roster from Jacksonville's practice squad on 11/15/16.
- \bullet Joined his hometown team, the Jacksonville Jaguars, as a rookie free agent on 5/2/16.
- 4-year letterman and 3-year starter at Southern Miss, where he received 2015 2nd-team All-Conference USA honors.

OFF THE FIELD Majored in criminal justice at Southern Miss...Full name is Rashod Demontary Hill.

PRO Joined the Vikings 53-man roster from Jacksonville's practice squad on 11/15/16...Dressed but did not see the field vs. Baltimore (9/25/16) after being activated from the Jaguars' practice squad on 9/24/16...Joined his hometown team as a rookie free agent on 5/2/16.

2016 Inactive at Detroit (11/24) and vs. Arizona (11/20)... Signed to Minnesota's active roster from the Jaguars' practice squad on 11/15...Was active but did not play vs. Baltimore (9/25) after being elevated to the Jaguars' 53-man roster from the practice squad on 9/24...Originally signed with Jacksonville as a rookie free agent on 5/2.

COLLEGE 4-year letterman and 3-year starter at LT for the Golden Eagles...Helped lead the nation's 12th-ranked offense, averaging 509.5 yards per game (329.7 passing yards), as a senior in 2015...Earned 2015 2nd-team All-Confernec USA recognition...Started all 12 games for an offense that gained 3,231 passing yards and 1,149 rushing yards as a junior in 2014.

PREP Attended Ed White High School in Jacksonville, FL, where he led the Commanders to the 2010 District 4-4A championship...2-star recruit by *Rivals.com* and *Scout.com*.



SHAUN HILL #13

POSITION: QUARTERBACK HEIGHT/WEIGHT: 6-3/230 DOB: 1-9-80

HOMETOWN: PARSONS, KS

COLLEGE: MARYLAND ACQUIRED: FA '15 NFL SEASON: 15 VIKINGS SEASON: 6

2016 GP/GS 1/1 Career GP/GS 47/35 (5/1-MIN; 18/16-SF; 15/10-DET; 9/8-STL) Playoffs GP/GS 0/0

- Started a career-high 10 games with Detroit in 2010 for an injured Matthew Stafford, finishing with 2,686 yards and 16 TDs.
- Originally joined Vikings as a rookie free agent from 2002-05, being allocated to Amsterdam of NFL Europa for 2003 season and returning to Minnesota in 2015.

OFF THE FIELD Earned Kinesiology degree from Maryland...
Works with causes in his hometown through his Shaun
Hill PASS (Parsons Area Support System) and the Parsons
Community Foundation...Enjoys fishing in his free time...
Married to Ashton and the couple has 2 children.

HONORS Earned NFC Offensive Player of the Week (San Francisco vs. St. Louis, 11/16/08)...2011 Detroit Lions Ed Block Courage Award winner.

PRO Returned to Minnesota in 2015, where he began his NFL career as a rookie free agent from 2002-05...Played in the final game of the Metrodome as a member of the Lions (12/29/13)...Started 14 straight games for San Francisco over 2 seasons (2008-09)...Played in NFL Europa as a member of the Amsterdam Admirals in 2003...Teammates with current Vikings Youth Football Manager E.J. Henderson at Maryland (2000-01) and with the Vikings (2003-05).

2016 Active but did not play Weeks 2-12...Claimed a win in his 1st start as a Viking, completing 18 of 33 passes for 236 yards, at Tennessee (9/11)...Ran for 8 yards on 2 carries against the Titans.

2015 Returned to Vikings, where he spent the opening 4 seasons of his career, and saw action in 3 games...Most extensive action came against his former team, vs. St. Louis (11/8), when starter Teddy Bridgewater left game with injury...Helped lead Vikings down the field on game-winning FG drive in OT to give Vikings win over the Rams...Went 2-of-6 with 15 yards passing in his 21 offensive plays against St. Louis...Came into game vs. Green Bay (11/22) when Bridgewater left for a play due to injury and attempted 1 pass...Sealed win vs. NY Giants (12/27) in victory formation.

2014 Started 8 games, making 9 appearances in his lone season in St. Louis...Finished the season 145-of-229 passing for 1,657 yards, 8 TDs, 7 INTs and an 83.9 passer rating...Named the starting QB for the season opener vs. Minnesota (9/7) in place of injured Sam Bradford, completing 8-of-13 passes for 81 yards before injuring his quad and leaving game for the 2nd half...Started the final 7 games of the regular season, posting 4 games with a 100.0+ passer rating...In his 1st start back, led the Rams to a 22-7 victory over the eventual AFC West Champions vs. Denver (11/16).

2013 Saw 2 snaps, taking kneel-downs in the final seconds, in the Lions victory vs. Green Bay (11/28)...Final game as a Lion came in the final game of the Metrodome at Minnesota (12/29).

2012 Played in 1 game for the Lions, leading a come-from-behind win after entering the game in the final 2 minutes...Became the 1st QB in NFL history to throw 2 TDs in the final 18 seconds to either take the lead or send the game to OT at Tennessee (9/23), he connected with Calvin Johnson on a 3-yard score before a 46-yard Hail Mary pass to Titus Young to extend the game...Finished the game 10-of-13 for 172 yards, 2 TDs and a 157.9 passer rating.

2011 Recognized by Lions teammates with Ed Block Courage Award...Saw action late in 2 victories as the Lions backup QB...A member of the Lions 1st playoff team since the 1999 season... Completed 2-of-3 attempts for 33 yards over the course of the 2 contests...Backed up starter Matthew Stafford, who threw for 5,038 yards, at the time the 5th most in NFL history.

2010 Started 10 games for Detroit, replacing injured Stafford, after being traded from San Francisco for a 7th-round pick during the offseason...Threw for a career-best 2,686 yards on 257-of-416 passing with 16 TDs and 12 INTs...Replaced Stafford in the 3rd quarter of the regular season opener at Chicago (9/12) and started the next 5 games...Involved in a controversial play in the season opener when he threw what was originally a go-ahead TD to Calvin Johnson in the final minute of the game but was later ruled an incomplete pass...Threw for a career-high 335 yards in his 1st game as a starter with the Lions, including a career-long 75-yard TD pass to RB Jahvid Best vs. Philadelphia (9/19)...Motched wins as a starter in back-to-back games to close the regular season...Threw for 300+ yards 3 times during the season.

2009 Started the opening 6 games of the regular season in his final season in San Francisco...Completed 87-67-155 passes for 943 yards, 5 TDs and 2 INTs helping the 49ers to a 3-3 record...Posted his lone 100+ passer rating (104.9) in a win vs. St. Louis (10/4)... Rushed for a career-high 53 yards vs. Atlanta (10/11).

2008 Started the final 8 games of the season for the 49ers, leading the club to a 4-4 record...Saw 1st game action in the 2nd half vs. Seattle (10/26), interim Head Coach Mike Singletary's 1st game...Led the 49ers to a 4-1 record in their final 5 games... Named NFC Offensive Player of the Week after posting a careerbest 142.3 passer rating in his 1st win of the season, vs. St. Louis (11/16), becoming the 1st starting QB in 49ers history to have a perfect passer rating in a half...Recorded his 1st 300+ yard game when he finished 21-of-33 for 303 at Dallas (11/21)...Completed passes to 10 different receivers in win vs. NY Jets (12/7)...Led come-from-behind victory vs. St. Louis (12/21) after completing 10-of-15 passes for 127 yards and 2 TDs in the 4th quarter.

2007 Saw 1st true game action of career after Trent Dilfer suffered a concussion vs. Minnesota (12/9), facing his old teammates...Started for the 1st time in his career when he led the 49ers to victories in back-to-back weeks...Made 1st career start, leading the 49ers to a 20-13 victory over Cincinnati (12/15) and scored 1st career TD when he rushed from 3 yards out for the opening score of the game...Completed 11-of-24 passes in his 2nd start vs. Tampa Bay (12/23), throwing for 123 yards, 3 TDs and 1 INT in his final action of the season.

2006 Served as the 49ers 3rd QB for the entire season...Played under Vikings Offensive Coordinator Norv Turner in his 1st year in San Francisco...Helped tutor former #1 overall pick Alex Smith in his 2nd NFL season...Did not see game action during the season in his 1st campaign in San Francisco.

2005 The Vikings 3rd QB for the entire season in his final year in Minnesota...Backed up Brad Johnson and Daunte Culpepper...Saw 1st career action when he took 2 kneel-downs in the season finale vs. Chicago (1/1/06).

2004 A member of the Vikings squad that advanced to the Divisional round of the playoffs after earning a Wild Card berth... Inactive for all 16 regular season games and both playoff contests...Backed up Culpepper during his All-Pro season.

2003 The Vikings 3rd QB for 15 games and backup for at Atlanta (10/5)...Allocated to NFL Europa where he played for the Amsterdam Admirals...Twice named NFL Europa's Offensive Player of the Week...Led NFL Europa with 2,256 passing yards.

2002 Inactive for all 16 games in his rookie season in the NFL... Joined the Vikings as an undrafted free agent and spent the entire year on the club's active roster.

COLLEGE Helped lead a turnaround in Terrapin football fortunes... Earned 2nd-Team All-Conference while leading Maryland to its 1st Atlantic Coast Conference title since 1985 as a senior in 2001...School finished #10 in the country and made an appearance in the Orange Bowl in his final year...Lettered in final 2 years after transferring from Hutchinson (KS) Community College...Finished 2 seasons at Maryland with 3,158 passing yards and 19 touchdowns...Earned All-Jayhawk Conference honorable mention as a sophomore at Hutchinson CC... All-Jayhawk Conference choice and an honorable mention NJCAA All-American as a freshman.

PREP A 3-year starter at QB and 2-year starter at S at Parsons (KS) HS...2-time 1st-Team All-Southeast Kansas selection...All-State honorable mention as a senior...Lettered in basketball, baseball and track...A 3-time All-State selection in baseball...State qualifier in track as a senior.

SWEET HOME MINNESOTA

Shaun Hill, who enters his 15th NFL season, returned to Minnesota in 2015 after beginning his professional football career with the Vikings as a rookie free agent in 2002. Hill served as a backup during his first Vikings tenure (2002-05) before moving on to San Francisco, Detroit and St. Louis, where he started 34 combined games. Hill was allocated to Amsterdam of NFL Europa for the 2003 season to hone his skills and thrived when given the opportunity to start. In 2015, Hill saw action in 3 games while backing up 3rd-year QB Teddy Bridgewater, including a game-winning FG drive in OT to lift the Vikings over his former team, St. Louis. While undrafted, Hill's work ethic and ability to adjust have helped him outlast the QBS drafted in 2002.

TEAM DOLLNID CELECTION

QBs DRAFTED IN 2002

PLATER, CULLEGE	. IEAM, KUUND, SELECTION
David Carr, Fresno State	Houston, 1, #1
Joey Harrington, Oregon	
Patrick Ramsey, Tulane	Washington, 1, #32
Josh McCown, Sam Houston State	
David Garrard, East Carolina	Jacksonville, 4, #108
Randy Fasani, Stanford	Carolina, 5, #137
Kurt Kittner, Illinois	Atlanta, 5, #158
Brandon Doman, Brigham Young !	San Francisco, 5, #163
Craig Nall, Northwestern State	Green Bay, 5, #164
J.T. O'Sullivan, California-Davis	New Orelans, 6, #186
Seth Burford, Cal Poly-SLO	San Diego, 7, #216
Jeff Kelly, Southern Mississippi	Seattle, 7, #232
Ronald Curry, North Carolina	Oakland, 7, #235
Wes Pate, Stephen F. Austin	Baltimore, 7, #236



HILL'S NFL TOTALS

PASSING

YearGP/GS	Att.	Comp.	Pct.	Yards	Yds/Att	TD	INT	LG	Sk/Yds	Rating
2005 (Min)1/0	0	0	0.0	0	0.0	0	0	0	0/0	0.0
2007 (SF) 3/2	79	54	68.4	501	6.3	5	1	26	6/31	101.1
2008 (SF)9/8	288	181	62.8	2,046	7.1	13	8	48t	23/148	87.5
2009 (SF)6/6	155	87	56.1	843	6.1	5	2	61	18/107	79.6
2010 (Det)11/10	416	257	61.8	2,686	6.5	16	12	75t	17/113	81.3
2011 (Det)2/0	3	2	66.7	33	11.0	0	0	28	0/0	103.5
2012 (Det)1/0	13	10	76.9	172	13.2	2	0	46t	0/0	157.9
2013 (Det)1/0	0	0	0.0	0	0.0	0	0	0	0/0	0.0
2014 (StL)9/8	229	145	63.3	1,657	7.2	8	7	63t	18/116	83.9
2015 (Min)3/0	7	2	28.6	15	2.1	0	0	9	1/11	39.6
2016 (Min)1/1	33	18	54.5	236	7.2	0	0	33	0/0	77.3
Totals 47/35	1,190	738	62.0	8,053	6.8	49	30	75t	83/526	85.2

Record as Starter (regular/playoffs): 16-18; 2-0 in 2007, 5-3 in 2008, 3-3 in 2009, 3-7 in 2010, 3-5 in 2014, 1-0 in 2016.

RUSHING

YearAtt.	Yards	Avg.	LG	TD
2005 (Min)2	-2	-1.0	-1	0
2007 (SF)12	14	1.2	12	1
2008 (SF)24	115	4.8	24	2
2009 (SF)8	70	8.8	22	0
2010 (Det)22	123	5.6	40	0
2011 (Det)1	-1	-1.0	-1	0
2012 (Det)1	-1	-1.0	-1	0
2013 (Det)2	-2	-1.0	-1	0
2014 (St. L) 10	10	1.0	9	1
2015 (Min)4	-5	-1.3	-1	0
2016 (Min)2	8	4.0	9	0
Totals 86	321	3.7	40	4

SINGLE-GAME CAREER HIGHS

Attempts 54 54 at Green Bay, 10/3/10
Completions 34 at Green Bay, 10/3/10
Passing Yards335 vs. Philadelphia, 9/19/10
Long Pass 75t vs. Philadelphia, 9/19/10
Highest QB Rating 142.3 vs. St. Louis, 11/16/08
Passing TDs3 vs. Tampa Bay, 12/23/07; vs. St. Louis, 10/10/10
Interceptions3 at St. Louis, 12/21/08
Rushing Attempts 6 vs. Tampa Bay, 12/23/07
Rushing Yards53 vs. Atlanta, 10/11/09; at Green Bay, 10/3/10
Long Rush 40 at Green Bay, 10/3/10



HILL'S CAREER GAME-BY-GAME (* start												
2005 MINNESOTA Att.	Comp.	Yards	Pct.	TD	INT	Lg	Sk/Yds	Rating	Rush	Yds	TD	Score
1/2/06@ Chicago0	0	0	0.0	0	0	0	0/0	0.0	2	-2	0	
Totals0	0	0	0.0	0	0	0	0/0	0.0	2	-2	0	
2007 SAN FRANCISCO Att.	Comp.	Yards	Pct.	TD	INT	Lg	Sk/Yds	Rating	Rush	Yds	TD	Score
12/9 Minnesota27	22	181	81.5	1	0	26	2/8	106.9	1	3	0	
12/15 Cincinnati* 28	21	197	75.0	- 1	0	19	2/16	105.8	5	12	1	W 20-13
12/22Tampa Bay*24	11	123	45.8	3	1	23t	2/7	83.9	6	-1	0	W 21-19
Totals79	54	501	68.4	5	1	26	6/31	101.3	12	14	1	
2008 SAN FRANCISCO Att.	Comp.	Yards	Pct.	TD	INT	Lg	Sk/Yds	Rating	Rush	Yds	TD	Score
10/26 Seattle23	15	173	65.2	- 1	0	33	2/11	102.3	2	20	0	
11/10@ Arizona* 40	19	217	47.5	2	2	31t	0/0	60.1	2	12	0	L 24-29
11/16 St. Louis* 20	15	213	75.0	2	0	42	2/14	142.3	3	5	1	W 35-16
11/23@ Dallas*33	21	303	63.6	2	1	47	4/25	100.9	1	0	0	L 35-22
11/30@ Buffalo*23	14	161	60.9	1	0	20	3/28	96.5	4	0	0	W 10-3
12/7 NY Jets* 39	28	285	71.8	2	1	31	2/10	98.8	1	8	0	W 24-14
12/14 @ Miami* 46	30	233	65.2	0	0	20	5/27	77.5	3	17	0	L 9-14
12/21@ St. Louis* 34	18	216	52.9	2	3	48t	4/26	52.9	4	45	0	W 17=16
12/28 Washington* 30	21	245	70.0	1	1	29	1/7	91.7	4	8	1	W 27-24
Totals288	181	2,046	62.8	13	8	48t	23/148	87.5	24	115	2	
2009 SAN FRANCISCO Att.	Comp.	Yards	Pct.	TD	INT	Lg	Sk/Yds	Rating	Rush	Yds	TD	Score
9/13 @ Arizona* 31	18	209	58.1	1	0	50	4/27	89.3	0	0	0	W 20-16
9/20 vs. Seattle* 26	19	144	73.1	0	0	17	4/21	86.1	1	17	0	W 23-10
9/27@ Minnesota*25	15	195	60.0	2	1	31	1/7	94.6	0	0	0	L 24-27
10/4 vs. St. Louis* 24	14	152	58.3	2	0	24t	4/20	104.9	2	-2	0	W 35-0
10/11 vs. Atlanta* 38	15	198	39.5	0	1	61	3/19	45.7	4	53	0	L 10-45
10/25@ Houston*11	6	45	54.5	0	0	18	2/13	64.6	1	2	0	L 21-24
Totals155	87	943	56.1	5	2	61	18/107	79.6	8	70	0	
2010 DETROIT Att.	Comp.	Yards	Pct.	TD	INT	Lg	Sk/Yds	Rating	Rush	Yds	TD	Score
9/12 @ Chicago	9	88	47.4	0	1	24	1/9	38.9	3	-4	0	
9/19 Philadelphia* 45	25	335	55.6	2	2	75t	2/6	75.7	3	16	0	L 32-35
9/26@ Minnesota* 43	29	237	67.4	1	2	24	1/5	69.6	2	4	0	L 10-24
10/3 @ Green Bay* 54	34	331	63.0	2	2	25	3/23	77.0	4	53	0	L 26-28
10/10 vs. St. Louis*32	21	227	65.6	3	0	29	1/5	117.6	2	9	0	W 44-6
10/17 @ NY Giants* 15	9	91	60.0	1	0	22	0/0	99.6	0	0	0	L 20-28
11/14 @ Buffalo* 50	29	323	58.0	1	1	29	1/9	75.7	1	1	0	L 12-14
11/21@ Dallas*47	32	289	68.1	2	1	58	3/26	89.8	0	0	0	L 19-35
11/25 vs. New England* . 46	27	285	58.7	1	2	34	2/8	65.9	4	23	0	L 24-45
12/26@ Miami* 26	14	222	53.8	2	0	53t	2/14	108.2	1	10	0	W 34-27
1/2/11 Minnesota* 39	28	258	71.8	1	1	33	1/8	87.3	2	11	0	W 20-13
Totals 416	257	2,686	61.8	16	12	75t	17/113	81.3	22	123	0	
2011 DETROIT Att.	Comp.	Yards	Pct.	TD	INT	Lg	Sk/Yds	Rating	Rush	Yds	TD	Score
9/18 Kansas City1	1	28	100.0	0	0	28	0/0	118.8	0	0	0	
10/30@ Denver 2	1	5	50.0	0	0	5	0/0	56.3	1	-1	0	
Totals 3	2	33	66.7	0	0	28	0/0	103.5	1	-1	0	
2012 DETROIT Att.	Comp.	Yards	Pct.	TD	INT	Lg	Sk/Yds	Rating	Rush	Yds	TD	Score
9/23 @ Tennessee13	10	170	76.9	2	0	46t	0/0	157.9	1	-1	0	
Totals 13	10	170	76.9	2	0	46t	0/0	157.9	1	-4	0	
2013 DETROIT Att.	Comp.	Yards	Pct.	TD	INT	Lg	Sk/Yds	Rating	Rush	Yds	TD	Score
A						_		•				500.0
11/28 vs. Green Bay 0	0	0	0.0	0	0	0	0/0	0.0	2	-2	0	

2014 ST.LOUIS Att.	Comp.	Yards	Pct.	TD	INT	Lg	Sk/Yds	Rating	Rush	Yds	TD	Score
9/7 Minnesota* 13	8	81	61.5	0	1	23	1/6	47.3	1	-1	0	L 6-34
11/2 @ San Francisco 0	0	0	0.0	0	0	0	0/0	0.0	0	0	0	
11/16 vs. Denver* 29	20	220	69.0	- 1	0	63t	3/14	102.7	0	0	0	W 22-7
11/23@ San Diego*35	18	198	51.4	1	2	27	1/7	54.2	1	0	0	L 24-27
11/30 vs. Oakland*22	13	183	59.1	2	0	35t	1/7	116.3	2	1	1	W 52-0
12/7@ Washington*22	16	213	72.7	2	0	41	4/15	133.3	2	-1	0	W 24-0
12/11vs. Arizona* 39	20	229	51.3	0	1	38	2/18	58.6	3	11	0	L 6-12
12/21 vs. NY Giants*32	24	290	75.0	2	- 1	47t	2/9	110.2	1	0	0	L 27-37
12/28@ Seattle*37	26	243	70.3	0	2	20	4/40	65.5	0	0	0	L 6-20
Totals229	145	1,657	63.3	8	7	63t	18/116	83.9	10	10	1	
2015 MINNESOTA Att.	Comp.	Yards	Pct.	TD	INT	Lg	Sk/Yds	Rating	Rush	Yds	TD	Score
11/8 vs. St. Louis 6	2	15	33.3	0	0	9	1/11	42.4	1	-1	0	
11/221	0	0	0.0	0	0	0	0/0	39.6	0	0	0	
12/27vs. NY Giants 0	0	0	0.0	0	0	0	0/0	0.0	3	-4	0	
Totals7	2	15	28.6	0	0	9	1/11	39.6	4	-5	0	
2016 MINNESOTA Att.	Comp.	Yards	Pct.	TD	INT	Lg	Sk/Yds	Rating	Rush	Yds	TD	Score
9/11@ Tennessee*33	18	236	54.5	0	0	33	0/0	77.3	2	8	0	W 25-16
9/18 vs. Green Bay D	ID NOT P	LAY										
9/25 @ Carolina D	ID NOT P	LAY										
10/3 vs. NY Giants D												
10/9 vs. Houston D												
10/23@ Philadelphia D	ID NOT P	LAY										
10/31@ Chicago D	ID NOT P	LAY										
11/6 vs. Detroit D	ID NOT P	LAY										
11/13@ Washington D	ID NOT P	LAY										
11/20 vs. Arizona D												
11/24 @ Detroit D	ID NOT P	LAY										
12/1vs. Dallas												
12/11@ Jacksonville												
12/18 vs. Indianapolis												
12/24@ Green Bay												
1/1/17 vs. Chicago												
Totals33	18	236	54.5	0	0	33	0/0	77.3	2	8	0	
HILL'S TOUCHDOWNS GAME vs. Minnesota, 12/9/07										5 p	ass to	Play A. Battle

HILL'S TOUCHDOWNS	
GAME	Play
vs. Minnesota, 12/9/07	5 pass to A. Battle
vs. Cincinnati, 12/15/07	17 pass to V. Davis, 3 run
vs. Tampa Bay, 12/23/07	21 pass to D. Jackson, 5 pass to V. Davis, 23 pass to Gore
vs. Seattle, 10/26/08	
@ Arizona, 11/10/08	31 pass to J. Morgan, 18 pass to V. Davis
vs. St. Louis, 11/16/08	2 pass to V. Davis, 2 pass to B. Johnson, 1 run
@ Dallas, 11/23/08	
	12 pass to I. Bruce
vs. New York Jets, 12/7/08	4 pass to F. Gore, 3 pass to B. Johnson
@ St. Louis, 12/21/08	3 pass to I. Bruce, 48 pass to J. Morgan
	2 run, 9 pass to J. Hill
	3 pass to F. Gore
	5 pass to V. Davis, 20 pass to V. Davis
	13 pass to V. Davis, 24 pass to J. Morgan
	75 pass to J. Best, 19 pass to C. Johnson
	5 pass to T. Scheffler
	23 pass to C. Johnson, 21 pass to C. Johnson
	1 pass to C. Johnson, 3 pass to B. Pettigrew, 26 pass to N. Burleson
	14 pass to N. Burleson
	20 pass to C. Johnson
	9 pass to N. Burleson, 14 pass to C. Johnson
vs. New England, 11/25/10	19 pass to C. Johnson
	20 pass to B. Pettigrew, 53 pass to J. Best
	3 pass to C. Johnson, 46 pass to T. Young
	7 pass to S. Bailey
	35 pass to T. Mason, 4 pass to C. Harkey, 2 run
	35 pass to J. Cook, 1 pass to J. Cook
	23 pass to L. Kendricks, 47 pass to C. Givens
Total	



DANIELLE HUNTER #99

POSITION: DEFENSIVE END HEIGHT/WEIGHT: 6-5/252 DOB: 10-29-94 HOMETOWN: KATY, TX COLLEGE: LSU
ACQUIRED: D3 (#88) '15
NFL SEASON: 2
VIKINGS SEASON: 2

2016 GP/GS 11/0 Career GP/GS 25/1 Playoffs GP/GS 1/0

- · Earned spot on PFWA All-Rookie team in 2015.
- · Ranked 2nd in the NFL among 2015 rookies with 6.0 sacks.
- · Born in Jamaica, moved to the United States at age 8.

OFF THE FIELD Name is pronounced Duh-neal...Parents are of Jamaican descent; the family moved to the United States when Danielle was 8 years old...Majored in sports administration at LSU...Enjoys flying his Inspire 1 drone...During 2016 NFL Draft, he announced the Vikings 4th-round pick, Willie Beavers from Western Michigan, during a community event at Mall of America...Enjoys motor sports and is a Mopar enthusiast.

HONORS Named to 2015 PFWA All-Rookie team.

PRO Posted his 1st 2-sack performance vs. Arizona (11/20/16)... Scored his 1st-career TD on a 24-yard fumble recovery at Tennessee (9/11/16), pairing with LB Eric Kendricks (77-yard INT-TD) to mark the 6th time in team history TDs were scored by INT and fumble returns in a single game...Gained playing time late in his rookie campaign, posting 3.5 sacks in the final 4 regular season games...Selected to Pro Football Writers of America All-Rookie team in 2015...Was the youngest player in the NFL in 2015, born 10/29/94, celebrating his 21st birthday 3 days before notching his 1st career full sack at Chicago (11/1) against Jay Cutler...The 3rd of 3 defensive players drafted by the Vikings with their opening 3 picks in 2015...The last LSU player drafted by the Vikings was DT Henry Thomas in 3rd round (#72) of 1987 draft, the beginning of a standout career... Played 5 seasons of football, 2 as a prep and 3 in college, before being selected in the NFL...Drafted in 3rd round (#88) in 2015.

2016 Owns a career-high 7.5 sacks on the season...Paired with S Andrew Sendejo to take down Lions QB Matthew Stafford in the 4th quarter, adding 2 tackles and 5 QBHs, at Detroit (11/24)...Totaled 2 tackles, 2 sacks, 2 TFL and 3 QBHs, his 1st career 2-sack performance, vs. Arizona (11/20)...Dropped Cardinals QB Carson Palmer on 4th-and-6 with 44 second remaining on the game clock to seal a Minnesota Victory... Posted 5 tackles (1 solo), 1 TFL, 1 sack, 4 QBHs and 1 special teams stop at Washington (11/13)...Tabbed 1 tackle and 4 QBHs vs. Detroit (11/6)...Recorded 2 tackles (1 solo), including 1 TFL, at Chicago (10/31)...Notched 5 tackles (3 solo) at Philadelphia (10/23)...Recorded 3 tackles (1 solo), 1 sack, 1 TFL, 1 PD and a career-high-tying 7 QBHs vs. Houston (10/5)...Tallied 2 solo stops vs. NY Giants (10/3)...Posted 5 tackles (1 solo), 1.0 TFL, 1.0 sack and 4 QBHs at Carolina (9/25)...Dropped QB Cam Newton in the Panthers end zone for the Vikings' 1st safety since 12/4/2011 (Jared Allen vs. Denver) and the 1st on the road since 10/5/03 (at Atlanta)...Became the 2nd player in team history (Jared Allen, 2009) to produce a safety (Week 3) and return a fumble for a TD (Week 1) in the same season...Recorded 4 tackles (3 solo), including 1TFL and 1 sack, 2 QBHs and 1 FF vs. Green Bay (9/18)...Scored his 1st-career TD on a 24-yard fumble recovery at Tennessee (9/11)...Paired with LB Eric Kendricks (77-yard INT-TD) to mark the 6th time in team history TDs were scored by INT and fumble returns in a single game...Also recorded 4 tackles (3 solo), 1 sack, 1 TFL and 5 QBHs against the Titans.

2015 Continued to develop throughout his rookie season, playing his best in the final month of the season...Earned spot on PFWA All-Rookie team...Was 1 of 7 Vikings rookies to start during the season...Ranked 2nd in the NFL for sacks by a rookie with 6.0, trailing only Washington LB Preston Smith...Started 1st career game vs. Kansas City (10/18) and notched 1st shared sack of his career, teaming with Sharrif Floyd to sack Alex Smith...Had season-best 6 tackles and 1.5 sacks vs. Chicago (12/20)...Had 3-game streak late in the regular season when he had a sack in each contest- at Arizona (12/10), vs. Chicago (12/20) and vs. NY Giants (12/27)...Played in 1st career playoff game vs. Seattle (1/10/16), notching 4 tackles in Wild Card Playoff game...Was inactive for a pair of games- vs. Detroit (9/20) and vs. San Diego (9/27).

COLLEGE Full-time starter for the Tigers as a sophomore and junior...Played in 38 games with 23 starts, capping his career with 23 consecutive starts...Had 4.5 sacks and 21.0 tackles for loss in his career along with 142 tackles...Started all 13 games as a junior...Scored Ione career TD vs. Mississippi State when he picked up a QB Dak Prescott fumble and rumbled 25 yards for the score on the 1st play of the 2nd half...Led LSU with 13.0 tackles for loss and ranked 10th in the SEC...Keved Tigers defense that led the SEC with 316.8 yards allowed, 164.2 passing yards allowed and ranked #2 in the conference in points allowed at 17.5 points per game...Notched career-best 12 tackles against Auburn...Helped in upset win over #3 Ole Miss with 9 tackles and 2 tackles for loss in the 10-7 victory... Capped college career with 9 tackles against Notre Dame in Music City Bowl...Started 10 of the 13 games he played as a sophomore...Earned 1st start in 4th game of sophomore season against Auburn and never let go of the job...In 1st career start, had 8 tackles against eventual National Champion runner-up Auburn...Had 4 tackles and a sack in Outback Bowl win over lowa...Saw action in 12 games as a freshman...Played primarily on special teams as a freshman.

PREP 4-star recruit at Morton Ranch High in Katy, TX...Helped school earn 1st Class 5A state playoff appearance.

HUNTER'S SACKS		
GAME	QB	SACK
vs. Kansas City, 10/18/15	. Alex Smith	0.5
@ Chicago, 11/1/15	. Jay Cutler	1.0
@ Oakland, 11/15/15	. Derek Carr	1.0
@ Arizona, 12/10/15	. Carson Palmer	1.0
vs. Chicago, 12/20/15	. Jay Cutler	1.5
vs. NY Giants, 12/27/15	. Eli Manning	1.0
at Tennessee, 9/11/16	. Marcus Mariota	1.0
vs. Green Bay, 9/18/16	. Aaron Rodgers	1.0
at Carolina, 9/25/16	. Cam Newton	1.0
vs. Houston, 10/9/16	. Brock Osweiler	1.0
at Washington, 11/13/16	. Kirk Cousins	1.0
vs. Arizona, 11/20/16	. Carson Palmer	2.0
at Detroit, 11/24/16	. Matthew Stafford	0.5
Total		. 13.5

HUNTER'S NFL TOTALS

	Tackles									Special
YearGP/GS	Solo	Asst.	Total	Sacks	INTs	PBU	TFL	QBH	FF/FR	Teams
2015 (Min)14/1	24	10	34	6.0	0	1	10.0	25	1/0	5
Playoffs1/0	2	2	4	0.0	0	0	0.0	8	0/0	0
2016 (Min)10/0	17	18	35	7.5	0	1	8.0	34	1/1	2
Total24/1	41	28	69	13.5	0	2	18.0	59	2/1	7
Playoffs1/0	2	2	4	0.0	0	0	0.0	8	0/0	0

SINGLE-GAME CAREER HIGHS

Tackles 6 vs. Chicago, 12/20/15
Solo Tackles5 vs. Chicago, 12/20/15
Sacks 2.0 vs. Arizona, 11/20/16
Tackles For Loss 2.0 vs. Chicago, 12/20/15; vs. Arizona, 11/20/16
Forced Fumble1 2x, last vs. vs. Green Bay 9/18/16
Fumble Recovery1 at Tennessee, 9/11/16
QB Hurries7 vs. NY Giants, 12/27/15; vs. Houston, 10/9/16





CHARLES JOHNSON #12

POSITION: WIDE RECEIVER HEIGHT/WEIGHT: 6-2/217 DOB: 2-27-89 HOMETOWN: ERLANGER, KY COLLEGE: GRAND VALLEY STATE ACQUIRED: PS (CLE) '14 NFL SEASON: 4 VIKINGS SEASON: 3

 2016 GP/GS
 Career GP/GS
 Playoffs GP/GS

 11/4
 33/13 (PS-GB,CLE; 33/14-MIN)
 0/0

- \bullet Emerged late in the season for the Vikings in 2014, leading primary receivers with 15.3 yards per catch.
- Had 1st career 100-yard game in the OT victory vs. NY Jets (12/7/14).

OFF THE FIELD Earned degree in biology in December 2012... Active with youth outreach programs... Aspires to a coaching career after his playing days are over... Brother played WR at Kentucky... Enjoys traveling in his free time and is trying to learn guitar... Helped Vikings honor the small Minnesota town of Caledonia and their CHS Warriors as the top football town in the state after another state title in 2015... Visited fans during the 2015 Minnesota State Fair.

PRO Led the Vikings WRs with a 15.3 yard-per-catch average during the 2014 season...Caught his 1st career TD pass on a 22-yard pass from rookie OB Teddy Bridgewater against the team that drafted him - vs. Green Bay (11/23/14)...Originally drafted by the Packers in the 7th round (#216 overall) in the 2013 NFL Draft...Went through training camp and the preseason with the Packers before being signed to their practice squad on 9/2/13...Signed to the Cleveland Browns active roster 10/12/13...Placed on Cleveland's reserve/non-football injury list on 10/16/13...Spent the 2014 preseason with Cleveland before being signed to the Vikings active roster on 9/20/14.

2016 Secured 2 receptions for 12 yards, adding 1 special teams stop, at Detroit (11/24)...Saw action from scrimmage and on special teams at vs. Arizona (11/20) and Washington (11/13)... Grabbed a 9-yard reception vs. Detroit (11/6)...Saw action from scrimmage and on special teams at Chicago (10/31) and at Philadelphia (10/23)...Posted a 2-yard reception and 16-yard kickoff return vs. Houston (10/9)...Totaled 70 yards on 2 receptions (35.0 average), including a 40-yard grab that set up a Jerick McKinnon 4-yard TD rush on the next play, vs. NY Giants (10/3)...Gained 15 yards on 2 catches vs. Green Bay (9/18)... Secured 1 reception for 5 yards at Tennessee (9/11).

2015 Saw action in 11 games with 4 starts...Had a long of 35 on key drive at Chicago (11/1)...Started season opener at San Francisco (9/14)...Had season-high 3 catches vs. Detroit (9/20) in Vikings 1st win of the season...Had 3-game stretch with a catch of 20+ yards at Detroit (10/25), at Chicago (11/1) and vs. St. Louis (11/8) with a 21-yarder, 35-yarder and 25-yarder, respectively...Was inactive for final 3 games of the season and Wild Card Playoff game vs. Seattle (1/10/16).

JOHNSON'S NFL TOTALS

	RECEIVING								
YearGP/GS	No.	Yds.	Avg.	Lg	TD				
2014 (Min) 11/6	31	475	15.3	56t	2				
2015 (Min)11/4	9	127	14.1	35	0				
2016 (Min)11/4	9	113	12.6	40	0				
Total33/14	49	715	14.6	56t	2				

SINGLE-GAME CAREER HIGHS

Receptions	6 vs.	Chicago,	11/16/14
Receiving Yards	. 103 vs.	NY Jets,	12/7/14
Long Reception	. 56t vs.	NY Jets,	12/7/14

Touchdown1..... 1..... vs. Green Bay, 11/23/14; vs. NY Jets, 12/7/14

2014 Had breakout 1st season on the field after spending the entire 2013 season on practice squads (Green Bay and Cleveland) and reserve/non-football injury list (Cleveland)... Signed by the Vikings to the 53-man roster off Cleveland's practice squad on 9/20 and was inactive on game day for opening 2 contests...Appeared in 1st career NFL game against the team that drafted him at Green Bay (10/2)...Started 6 games, appearing in 11 during 1st season seeing the field...Caught 1st career TD in 1st start vs. Green Bay (11/23)...Had lone career 100-yard game in Vikings OT victory vs. NY Jets (12/7), ending day with 103 yards on 4 catches with a career-long 56-yard TD from Bridgewater.

2013 Drafted in the 7th round of the 2013 NFL Draft by the Green Bay Packers...Spent the preseason with the Packers before being signed to the practice squdad on 9/2/13...Signed to Cleveland's 53-man roster on 10/12/13 4 days before being placed on reserve/non-football injury.

COLLEGE Earned 2nd-Team All-American honors in his 2nd and final season at Grand Valley State (MI)...Caught 128 passes for 2,229 yards and 31 TDs during time at Grand Valley State... Spent 2007 season at Eastern Kentucky...Spent a season playing at Antelope Valley College (2008) before sitting out of football in 2009.

PREP Attended Lloyd Memorial High in Elsmere, KY... Standout in 3 sports- football, basketball and track...Earned All-State honors in football...Placed 3rd and 4th, respectively, at state track meet as a senior in the 200m and 100m sprints.



JOHNSON'S TOUCHDOWNS
GamePlay
vs. Green Bay, 11/23/14 22 pass from Bridgewater
vs. NY Jets, 12/7/1456 pass from Bridgewater
Total2 (2 receiving)

JOHNSON'S 100 YARD GAME	
Game	Yds/Rec/TD
vs. NY Jets, 12/7/14	103/4/1

JOHNSON	I'S CAREER GAME-BY-GAME (*-	starts)				2015	MINNESOTA No.	Yards	Avg.	Long	TD
2014	MINNESOTA No.	Yards	Avg.	Long	TD	9/14	@ San Francisco* 2	27	13.5	18	0
9/7	@ St. LouisN	OT WITH	TEAM			9/20	vs. Detroit*3	20	3.3	4	0
9/14	vs. New England N	OT WITH	TEAM			9/27	vs. San Diego*1	9	9.0	9	0
9/21	@ New Orleans IN	NACTIVE				10/4	@ Denver IN	ACTIVE			
9/28	vs. Atlanta IN	NACTIVE				10/18	vs. Kansas City IN	ACTIVE			
10/2	@ Green Bay1	7	7.0	7	0	10/25	@ Detroit1	21	21.0	21	0
10/12	vs. Detroit2	22	11.0	15	0	11/1	@ Chicago1	35	35.0	35	0
10/19	@ Buffalo IN	NACTIVE				11/8	vs. St. Louis1	25	25.0	25	0
10/26	@ Tampa Bay2	18	9.0	12	0	11/15	@ Oakland0	0	0.0	0	0
11/2	vs. Washington1	13	13.0	13	0	11/22	vs. Green Bay0	0	0.0	0	0
11/16	@ Chicago6	87	14.5	24	0	11/29	@ Atlanta0	0	0.0	0	0
11/23	vs. Green Bay*3	52	17.3	22	1	12/6	vs. Seattle*0	0	0.0	0	0
11/30	vs. Carolina*2	41	20.5	24	0	12/10	@ Arizona0	0	0.0	0	0
12/7	vs. NY Jets*4	103	25.8	56t	1	12/20	vs. Chicago IN	ACTIVE			
12/14	@ Detroit*5	72	14.4	40	0	12/27	vs. NY Giants IN	ACTIVE			
12/21	@ Miami*3	38	12.7	25	0	1/3/16	@ Green Bay IN	ACTIVE			
12/28	vs. Chicago*2	22	11.0	18	0	Totals	GP/GS: 11/49	127	14.1	35	0
Totals	GP/GS: 11/631	475	15.3	56t	2	PLAY0	FFS				
						1/10/16	vs. SeattleIN	ACTIVE			

U.S. BANK STADIUM SIGNATURE ITEMS

Minnesota's largest public works project kept most of the work confined within the state's border. During the duration of the 31-month construction period, more than 300 Minnesota businesses contributed to U.S. Bank Stadium construction with approximately 90% of the construction dollars, or more than \$700 million going back to Minnesotans. Mortenson Construction, based out of Golden Valley, Minn., built the stadium that broke ground on December 3, 2013.



2016 MINNESOTANo.	Yards	Avg.	Long	TD
9/11 @ Tennessee*1	5	5.0	5	0
9/18vs. Green Bay*2	15	7.5	10	0
9/25 @ Carolina 0	0	0.0	0	0
10/3 vs. NY Giants2	70	35.0	40	0
10/9 vs. Houston1	2	2.0	2	0
10/23@ Philadelphia0	0	0.0	0	0
10/31@ Chicago*0	0	0.0	0	0
11/6 vs. Detroit1	9	9.0	9	0
11/13@ Washington*0	0	0.0	0	0
11/20vs. Arizona0	0	0.0	0	0
11/24 @ Detroit2	12	6.0	9	0
12/1vs. Dallas				
12/11@ Jacksonville				
12/18 vs. Indianapolis				
12/24@ Green Bay				
1/1/17 vs. Chicago				
Totals GP/GS: 11/49	113	12.6	40	0



TOBY JOHNSON #69

POSITION: DEFENSIVE TACKLE **HEIGHT/WEIGHT:** 6-4/325 **DOB:** 9-1-91

DOD: 3-1-31

HOMETOWN: COLLEGE PARK, GA

COLLEGE: GEORGIA ACQUIRED: PS '15 NFL SEASON: 1 VIKINGS SEASON: 1

2016 GP/GS

Career GP/GS 0/0 Playoffs GP/GS

- Spent 1st week as a Viking on the practice squad for the playoff game vs. Seattle.
- Teammates at Hutchinson Community College with Vikings WR Cordarrelle Patterson.

OFF THE FIELD Majored in sociology at Georgia and is 1 class away from his degree...Hopes to pursue a career in criminal justice following football...Born in Moorhead, MS and moved to College Park, GA as a youngster...Played drums in his church.

PRO Joined Vikings for playoff week on practice squad, signing with club on 1/6/16...Spent time on practice squad with 3 teams during his rookie season: Jacksonville, Chicago and Minnesota...Originally signed with Tennessee as a rookie free agent, spending training camp and preseason with the Titans.

2016 Joined the Vikings practice squad on 9/4.

2015 Finished season on Vikings practice squad during playoff week vs. Seattle, joining club on 1/6/16...Vikings were the 3rd team he was part of practice squad with during his rookie campaign...Spent 1 week with Chicago practice squad during Week 16 of NFL season, signing on 12/15 and released on 12/22...Signed to Jacksonville practice squad for opening week of season, added to Jaguars roster on 9/7 and released on 9/15... Originally signed by Tennessee as a rookie free agent following the 2015 Draft, going through preseason and training camp with Titans before his release on 9/1.

COLLEGE Saw action in 23 career games in his 2 seasons at UCA...Played for 2 seasons at Georgia after transferring from Hutchinson CC...Made 34 tackles and 5 TFLs at Georgia...Piled up 87 tackles, 17 TFLs, 5.0 sacks, 9 PBUs, 1 FF, 1 FR and blocked 2 kicks during his junior college career at Hutchinson.

PREP Attended Banneker High in suburban Atlanta...Earned All-State honors as a TE and All-Region recognition as a DE... Standout in basketball and football.



TOM JOHNSON #92

POSITION: DEFENSIVE TACKLE HEIGHT/WEIGHT: 6-3/288 DOB: 8-30-84 HOMETOWN: MOSS POINT, MS COLLEGE: SOUTHERN MISSISSIPPI ACQUIRED: FA '14 NFL SEASON: 6 VIKINGS SEASON: 3

2016 GP/GS 11/0 Career GP/GS 83/10 (40/0-NO; 43/10-MIN) Playoffs GP/GS 5/0 (1/0-MIN; 4/0-N0)

- Played in NFL Europa, Arena Football League and Canadian Football League before landing a roster spot in 2011 with New Orleans, 5 seasons after his rookie season in 2006.
- Started career-high 8 games in 2015 for the Vikings, with all 10 career starts coming as a Viking in the past 2 seasons.
- Ranked 5th among NFC DTs with 6.5 sacks on the 2014 season, his career high in sacks for his career.

OFF THE FIELD Majored in coaching and sport administration...Aspires to a career in real estate when his football playing days are over...Has started a non-profit in his hometown of Moss Point, MS that promotes youth education...Has a daughter, Autumn Celeste Johnson...Father works as an electrician in the local shipyards in Mississippi.

PRO Ranks 10th in the NFL among interior linemen since 2014 with 14.0 sacks, the highest total by an undrafted DT in that span...Played in 5th career playoff game when Vikings hosted Seattle in Wild Card matchup (1/10/16)...Has found a home on the Vikings line, notching best 2 seasons (2014-15) of his career in Minnesota...Re-signed with the Vikings during the 2015 offseason...Signed with the Vikings as a free agent in 2014 and had a career year, recording 6.5 sacks after entering the season with 5.0 sacks in 40 previous career games...Career took a winding path before finally earning a roster spot with New Orleans, playing in NFL Europa, the Arena Football League and Canadian Football League from 2007-10... Notched his 1st NFL sack against the Vikings in 2011...Originally entered NFL as a rookie free agent with Indianapolis in 2006, the same year Chad Greenway was a 1st-round pick by the Vikings, but did not see action in an NFL regular season game until 2011.

2016 Notched 1 solo stop, dropping Cardinals RB David Johnson for a 1-yard loss, and 2 QBHs vs. Arizona (11/20)... Totaled 5 tackles (2 solo) and 4 QBHs at Washington (11/13)... Subbed at DT vs. Detroit (11/6) and at Chicago (10/31)...Notched 1 tackle and 2 QBHs at Philadelphia (10/23)...Tallied 2 solo tackles, 1 sack, 1 TFL and a career-high-tying 10 QBHs vs. Houston (10/9)...Recorded 2 tackles, 1 TFL and 1 QBH vs. VY Giants (10/3)...Posted 3 tackles (all solo) and his 1st career INT, becoming the 11th Vikings DT to notch a pick and the 1st since Kevin Williams (9/15/13 at Chi.), at Carolina (9/25)...Compiled 5 tackles (2 solo), including 2 TFL and 1 sack, and 7 QBHs vs. Green Bay (9/18)...Registered 3 QBHs at Tennessee (9/11).

2015 Started career-high 8 games and played in all 16 along with Wild Card Playoff game...Helped Vikings claim NFC North title, winning the crown in the regular season finale at Green Bay (1/3/16), snapping the Packers' 4-year streak...Notched 5.5 sacks on the season, trailing only his career-high 6.5 set in his 2014 Vikings debut...Started 8 games at DT when Sharrif Floyd would shift to NT in place of injured Linval Joseph...Posted 1st career multi-sack game vs. NY Giants (12/27) when he caught Eli Manning twice...Had career-high 7 tackles vs. St. Louis (11/8), helping hold rookie phenom Todd Gurley in check during Vikings OT victory.

2014 Had a breakout season as a reserve with the Vikings after signing as a free agent with the club during the 2014 offseason...Had streak of 4 straight weeks with at least 0.5

sack in a game- vs. Detroit (10/12), at Buffalo (10/19), at Tampa Bay (10/26) and vs. Washington (11/2)...Ranked 5th in NFC for sacks by a DT with 6.5...Started 1st career game against his old teammates at New Orleans (9/21) and later started at Detroit (12/14)...Recorded 6.5 sacks in 16 appearances after entering the season with 5.0 sacks in 40 career games in his 1st 3 seasons...Played a key role in the Vikings defensive transformation, the most improved defense in the NFL in 2014...Started the season with a strip-sack and 2 tackles in opener at St. Louis (9/7)...Notched career-high 5 tackles vs. Carolina (11/30).

2013 Played in 12 games as Saints went 11-5 and earned Wild Card berth in the playoffs...Saw action in Wild Card Playoff win at Philadelphia (1/4/14) and Divisional Game loss to eventual Super Bowl champions Seattle (1/11/14)... Had season-high 4 tackles at Seattle (12/4)...Had a pair of games with a sack- at New England (10/13) and vs. Dallas (11/10).

2012 Had career-high 33 tackles during the season and 2.0 sacks...Had season-high 4 tackles vs. Carolina (12/30)... Notched sacks at Oakland (11/18) and at Dallas (12/23).

2011 Made debut on an NFL regular-season roster for Saints club that went 13-3 and advanced to the NFC Divisional Playoffs...Played in both New Orleans playoff games, a win over Detroit in Wild Card round and loss at San Francisco in Divisional Round...Posted 1st career sack when he caught Christian Ponder at Minnesota (12/18).

2010 Played for Calgary in CFL...Helped Stampeders go 13-5 in regular season before losing in West Final to Saskatchewan... Had 4.0 sacks and 39 tackles.

2009 Saw action in 6 games for Calgary in his CFL debut season, starting all 6 games...Notched 3.0 sacks and 13 tackles... Club advanced to West Final before losing to Saskatchewan.

2008 Played in the Arena Football League with Philadelphia Soul and Grand Rapids Rampage.

2007 Allocated by Colts to NFL Europa's Cologne Centurions...

Notched 2.5 sacks...Returned to the United States to go to training camp with Colts...Released on 8/28 in roster cutdown.

2006 Joined Colts as a rookie free agent on 5/9 and waived following preseason on 9/3...Was out of football for rest of

2006 season.

COLLEGE Played final 2 seasons with 12 starts at Southern Miss after transferring from Gulf Coast CC...Named 2nd-Team All-Conference USA as a senior at Southern Miss...Helped Golden Eagles to consecutive 7-5 seasons in 2004 and 2005, capping each season with victory in New Orleans Bowl, over North Texas and Arkansas State respectively...In 1st career game with Southern Miss, helped upset Nebraska in Lincoln 21-17 in 2004 season opener...Notched 54 tackles as a senior... Earned 2nd-Team NJCAA All-America honors in 2003 at Gulf Coast CC and was team's Defensive Line MVP both seasons

PREP Helped Moss Point (MS) High to Class 5A state title in 2000... Played football as a junior and senior, earning All-State and All-Coast honors as a senior... Invited to play in Mississippi state all-star game... Did not play football until junior year.

JOHNSON'S NFL TOTALS

	Tackle	is .							
YearGP/GS	Solo	Asst.	Total	Sacks	INTs	PBU	TFL	QBH	FF/FR
2011 (NO)13/0	11	14	25	1.0	0	1			1/0
Playoffs2/0	0	1	1	0.0	0	0			0/0
2012 (NO)15/0	21	12	33	2.0	0	0			0/0
2013 (NO) 12/0	6	9	15	2.0	0	0			0/0
Playoffs2/0	0	1	1	0.0	0	0			0/0
2014 (Min)16/2	21	11	32	6.5	0	0	8.0	30	1/0
2015 (Min)16/8	26	21	47	5.5	0	0	10.0	50	0/0
Playoffs 1/0	1	1	2	0.0	0	0	0.0	1	0/0
2016 (Min)11/0	12	7	19	2.0	1	1	5.0	39	0/0
Totals83/10	97	74	171	19.0	1	2			2/0
Playoffs5/0	1	3	4	0.0	0	0		4	0/0

SINGLE-GAME CAREER HIGHS

Tackles7 vs. St. Louis, 11/8/15	
Solo Tackles4 vs. NY Giants, 12/27/15	
Sacks2.0 vs. NY Giants, 12/27/15	
Interception1	
Pass Break Up1	
Tackles For Loss2.0 2x, last vs. Green Bay, 9/18/16	
QB Hurries10 at Carolina, 9/25/16; vs. Houston, 10/9/16	

Forced Fumble........... 2x, last at St. Louis, 9/7/14

SUPERIOR INTERIOR

Vikings DT Tom Johnson has enjoyed the top 3 seasons of his career since joining the Vikings and helped the club rebuild the defense in the sound, disciplined image Head Coach Mike Zimmer wants. The 2016 Vikings have allowed the 2nd fewest points per game (17.5) and 3rd fewest yards per game (307.0) in the NFL. Johnson is tied for 10th among DTs with 14.0 sacks since 2014.

2014-16	NFL SACKS	BY DTs
---------	------------------	--------

PLAYER, TEAM	SACKS
Aaron Donald, Los Angeles	26.0
Gerald McCoy, Tampa Bay	23.0
Ndamukong Suh, Miami	19.5
Geno Atkins, Cincinnati	18.5
Fletcher Cox, Philadelphia	
Kawann Short, Carolina	
Marcell Dareus, Buffalo	15.5
Calais Campbell	15.0
Jurrell Casey, Tennessee	
Tom Johnson, Minnesota	
Timmy Jernigan, Baltimore	
Malik Jackson, Jacksonville	

JOHNSON'S SACKS	
GAME	QB SACK
@ Minnesota, 12/18/11	Christian Ponder 1.0
@ Oakland, 11/189/12	Carson Palmer 1.0
@ Dallas, 12/23/12	Tony Romo 1.0
@ New England, 10/13/13	Tom Brady 1.0
vs. Dallas, 11/10/13	Tony Romo 1.0
@ St. Louis, 9/7/14	Shaun Hill 1.0
vs. New England, 9/14/14	
vs. Detroit, 10/12/14	Matthew Stafford 1.0
@ Buffalo, 10/19/14	Kyle Orton1.0
@ Tampa Bay, 10/26/14	Mike Glennon 1.0
vs. Washington, 11/2/14	Robert Griffin III0.5
@ Miami, 12/21/14	Ryan Tannehill 1.0
vs. San Diego, 9/27/15	Philip Rivers1.0
@ Detroit, 10/25/15	Matthew Stafford 1.0
vs. Chicago, 12/20/15	Jay Cutler 1.0
vs. NY Giants, 12/27/15	
@ Green Bay, 1/3/16	Aaron Rodgers 0.5
vs. Green Bay, 9/18/16	Aaron Rodgers 1.0
vs. Houston, 10/9/16	Brock Osweiler 1.0
Total	





LINVAL JOSEPH #98

POSITION: DEFENSIVE TACKLE HEIGHT/WEIGHT: 6-4/329 DOB: 10-10-88 HOMETOWN: GAINESVILLE, FL COLLEGE: EAST CAROLINA ACQUIRED: FA '14 NFL SEASON: 7 VIKINGS SEASON: 3

2016 GP/GS 11/11 Career GP/GS 92/85 (53/46-NYG; 39/39-MIN) Playoffs GP/GS 5/5 (1/1-MIN, 4/4-NYG)

- Veteran DT earned Super Bowl XLVI title as a starter with NY Giants in win over New England to cap the 2011 season.
- Named **NFC Defensive Player of the Week** for game vs. St. Louis (11/8/15).
- Was born in the Virgin Islands and moved with his family to Florida when he was 10 years old.

OFF THE FIELD Born in the Virgin Islands and moved to the U.S. at age 10, settling with his family in Florida...Has a daughter, Elani...Active with Open Door Ministry in his home town of Gainesville, FL...Visited his home islands with Sharrif Floyd... Floyd and Joseph have become friends as Joseph grew up in Gainesville, where Floyd attended UF...Majored in communications at ECU...Has a Maltese-Yorkie cross named Lucky...Was a state-champion weightlifter as a junior in high school...Had his #76 retired at Santa Fe HS during the 2015 offseason.

PRO Named NFC Defensive Player of the Week vs. St. Louis (11/8/15), only the 3rd time in Vikings history a DT has been presented the award and the 1st time in his career earning the honor...Signed with the Vikings as an unrestricted free agent in 2014...Starter on Giants run to Super Bowl XLVI title after the 2011 season when the team went from a 9-7 regular season to the Super Bowl win, including road wins in the NFC Divisional Round (at Green Bay) and NFC Championship Game (at San Francisco)...Durable player with 62 starts in 69 career games and has missed only 1 game from 2011-14...Originally selected in 2nd round (#46) by Giants in 2010.

HONORS Selected as 2015 Vikings Defensive MVP...Named NFC Defensive Player of the Week vs. St. Louis (11/8/15).

2016 Ranked 2nd in total tackles (50) and 4th in solo stops (28) among NFL DTs, according to league statistics...Tallied 2 tackles (1 solo) and 2 QBHs at Detroit (11/24)...Led Minnesota's D-linemen with 7 tackles (4 solo) vs. Arizona (11/20)...Totaled 6 tackles (3 solo), 5 QBHs and 1 FF, which led to a Minnesota TD 4 plays later, at Washington (11/13)...Tabbed 5 tackles (2 solo) and 1 QBH vs. Detroit (11/6)...Lined up in the backfield on both Minnesota TDs against the Lions - a 1-yard reception by Kyle Rudolph and a 1-yard rush by Rhett Ellison...Tallied 6 tackles (5 solo), 1 TFL and 2 QBHs at Chicago (10/31)... Notched 6 tackles (1 solo) at Philadelphia (10/23)...Registered 6 tackles (4 solo) and 4 QBHs vs. Houston (10/9)...Tallied 3 tackles (2 solo) and 1 QBH vs. NY Giants (10/3)...Posted 7 tackles (2 solo), 1 TFL, 1 sack and 3 QBHs at Carolina (9/25)...Recorded 8 tackles (5 solo), 1 sack, a career-high-tying 3 TFL and 5 QBHs vs. Green Bay (9/18)... Totaled 8 tackles (6 solo), 1 TFL, 1 sack, 2 QBHs and 1 FR at Tennessee (9/11).

2015 Had strong season hampered by injuries, but helped lead Vikings stifling defense that keyed run to NFC North title... Played big role in Vikings ranking #5 in the NFL in scoring defense, allowing 18.9 points per game and ranking #13 in total defense...Named NFC Defensive Player of the Week for performance vs. St. Louis (11/8), the 1st time in his career being selected for the honor...Had a pair of 9-tackle games at Oakland (11/15) and vs. Green Bay (11/22)...Missed 4 games during the regular season but returned to start Wild Card Playoff game vs. Seattle (1/10/16), his 5th career playoff start.

2014 1 of 3 new starters along the Vikings defensive line in 2014...Started all 16 games after signing with the club as an unrestricted free agent during the offseason...Finished 2nd along the defensive line with 73 tackles, trailing only Everson Griffen (75)... Made his Vikings debut, which included 6 tackles, 1TFL, 1.0 sack and 4 QB hurries, in the season opening win at St. Louis (9/7)... Helped the Vikings defense become the NFL's most improved in 2014, allowing 7.1 less offensive points per game than in 2013...1 of 8 new defensive starters for the Vikings in 2014.

2013 Started 15 games...Part of NYG defense that ranked #12 in the NFL in total defense...Posted career-high 10 tackles at Carolina (9/22)...Notched 7 tackles and a sack against eventual Super Bowl champion vs. Seattle (12/15)...Missed 1 game with injury, inactive vs. Philadelphia (10/6)...Notched sack in a game at Philadelphia (10/27) when he caught Matt Barkley...Shared sack on Cowboys' Tony Romo at Dallas (9/8).

2012 Started all 16 games for 1st time in career...Ranked 5th on team with 72 tackles...Notched career-high 4.0 sacks... Posted career-best 2.0 sacks at Dallas (10/28)...Had FF and FR vs. Washington (10/21).

2011 Moved into full-time starter role with 15 starts and played in 16 games...Opened all 4 playoff games en route to Super Bowl XLVI title...Had career-high 9 solo tackles vs. Green Bay (12/4)...Had a tackle and tackle for loss in Super Bowl... Had 3 tackles each in opening 3 playoff games of run to the title...Notched 1st career sack on Dolphins QB Matt Moore vs. Miami (10/30/11).

2010 Saw time in 6 games as a rookie, inactive for 10...Had season-best 5 solo stops at Green Bay (12/26)...Played in 1st NFL game vs. Chicago (10/3).

LINVAL LEADS THE WAY

The Vikings defense paved the way for the club to go 11-5, win the NFC North and rank #5 in the NFL in scoring defense, largely because of the efforts up front led by Linval Joseph. In his 2nd season with the Vikings, Joseph earned his 1st career NFC Defensive Player of the Week for his breakout game vs. St. Louis in 2015 and was honored by the team as its Defensive MVP at the end of the season. Joseph became only the 3rd Vikings DT to earn the Defensive Player of the Week, joining some elite company in Hall of Famer John Randle and Vikings legend Keith Millard. Joseph is coached by Vikings defensive line mentor Andre Patterson, who also coached Randle during some of his most productive seasons with the Vikings in 1998-99 when Randle was an All-Pro and Pro Rowler?

VIKINGS DTs NAMED NFC DEFENSIVE PLAYER OF THE WEEK PLAYER, GAME

COLLEGE Started 27 of his 41 career games at ECU, opening 9 at NT and 18 at RDE...Earned 1st-Team All-Conference USA as a senior in 2009...Earned Honorable Mention All-Conference USA as a junior...Scored a rushing TD in 2009 for the Pirates on a 1-yard carry.

PREP Twice named Class AAA All-State and lettered 4 times in football...Earned state title in weightlifting as a junior... Competed in shot put and discus as team advanced to state meet...Holds the school record in the shot put and discus.

JOSEPH'S SACKS		
GAME	QB	SACK
vs. Miami, 10/30/11	. Matt Moore	1.0
@ San Francisco, 11/13/11	. Alex Smith	1.0
vs. Dallas, 9/5/12	. Tony Romo	1.0
@ San Francisco, 10/14/12	. Alex Smith	1.0
@ Dallas, 10/28/12	. Tony Romo	2.0
@ Dallas, 9/8/13	. Tony Romo	0.5
@ Philadelphia, 10/27/13	. Matt Barkley	1.0
vs. Dallas, 11/24/13		
vs. Seattle, 12/15/13	. Russell Wilson	1.0
@ St. Louis, 9/7/14	. Austin Davis	1.0
vs. Detroit, 10/12/14		
@ Buffalo, 10/19/14	. Kyle Orton	1.0
vs. Chicago, 12/28/14	. Jay Cutler	0.5
vs. St. Louis, 11/8/15	. Nick Foles	0.5
at Tennessee, 9/11/16	. Marcus Mariota	1.0
vs. Green Bay, 9/18/16	. Aaron Rodgers	1.0
at Carolina, 9/25/16	. Cam Newton	1.0
Total		15.5

JOSEPH'S NFL TOTALS

	Tackle	es							
YearGP/GS	Solo	Asst.	Total	Sacks	INTs	PBU	TFL	QBH	FF/FR
2010 (NYG)6/0	8	3	11	0.0	0	0			0/0
2011 (NYG)16/15	34	15	49	2.0	0	3			0/0
Playoffs4/4	6	5	11	0.0	0	0			0/0
2012 (NYG)16/16	39	33	72	4.0	0	0			1/2
2013 (NYG)15/15	51	24	75	3.0	0	0			1/1
2014 (Min)16/16	44	29	73	3.0	0	1	7.0	27	0/0
2015 (Min)12/12	43	28	71	0.5	0	2	8.0	26	1/0
Playoffs1/1	4	2	6	0.0	0	0	0.0	1	0/0
2016 (Min)11/11	31	33	64	3.0	0	0	6.0	24	2/0
Totals92/85	250	165	415	15.5	0	6			5/3
Playoffs5/5	10	7	17	0.0	0	0			0/0

SINGLE-GAME CAREER HIGHS

Tackles	10 at Carolina, 9/22/13
Solo Tackles	9 vs. Green Bay, 12/4/11
Sacks	2.0 at Dallas, 10/28/12
Tackles for Loss	3 vs. St. Louis, 11/8/15; vs. Green Bay, 9/18/16
Forced Fumble	1 5x, last at Washington, 11/13/16

Fumble Recovery......1....... vs. Washington, 10/21/12; vs. N.O., 12/9/12; vs. Washington, 12/29/13



INTERIOR FORCE

Linval Joseph has been a dominant force on the Vikings' defensive line, ranking 2nd total tackles (50) and 4th in solo stops (28) among NFL DTs in 2016, according to league statistics, this season.

	TOTAL TACKLES / NFL DTs		SOLO TACKLES / NFL DTs			
RK	PLAYER (TEAM)TOTAL TACKLES	RK	PLAYER (TEAM)SOLO TACKLES			
1	Ndamukong Suh (Mia)51	1	Kyle Williams (Buf)30			
2	Linval Joseph (Min)50	2	Aaron Donald (LA)29			
3	DeForest Buckner (SF)49		Ndamukong Suh (Mia)29			
4	Kyle Williams (Buf) 46	4	Linval Joseph (Min)28			



MATT KALIL #75

POSITION: TACKLE
HEIGHT/WEIGHT: 6-7/317
DOB: 7-6-89
HOMETOWN: CORONA. CA

COLLEGE: SOUTHERN CALIFORNIA ACQUIRED: D1a (#4) '12 NFL SEASON: 5 VIKINGS SEASON: 5

2016 GP/GS 2/2 Career GP/GS 66/66 Playoffs GP/GS 2/2

- The 2nd-highest drafted offensive lineman in Vikings history behind Hall of Famer and fellow USC star Ron Yarv. #1 in 1968.
- Brother, Ryan, is a Pro Bowl C for Carolina and father, Frank, was signed by Buffalo as a C before playing in the USFL.
- Had not missed a game in his opening 5 NFL seasons with 66 consecutive regular season starts and 2 in the playoffs prior to being played on Injured Reserve on 9/23/16.

OFF THE FIELD Strong football family includes father, Frank, who played C at Arkansas and Arizona before being signed by Buffalo (1982) and going on to play in the USFL with the Arizona Wranglers (1983) and Houston Camblers (1984). Brother, Ryan, is a Pro Bowl C for Carollina Panthers...Mother, Cheryl, was Miss California 1981...Sister, Danielle, has performed the National Anthem at NFL games, including Vikings-Carollina game in 2013 when her brothers were playing against each other for the 1st time in their careers...Majored in sociology...Owns several locations of Pieology Pizzeria in California and Minnesota...Married to Haley in 2016 offseason...Active in the Twin Cities through the Minnesota Coalition for Battered Women...Has worked to raise funds for the Cancer Research Center at the University of Minnesota.

HONORS Named to 2012 Pro Bowl...Earned 2012 All-Rookie honors from PFW/PFWA.

PRO Has started all 66 regular season games and 2 playoff games through his opening 5 years in the NFL before being placed on injured reserve (9/23/16)...Helped Adrian Peterson run to 2nd-best rushing season in NFL history with 2,097 yards in 2012 en route to earning MVP honors...Honored with a Pro Bowl berth and All-Rookie honors in 2012...Stepped into starting lineup at LT as a rookie in 2012, opening all 16 games and Wild Card playoff...Joined Todd Steussie in 1994 as the only OTs to start all 16 games of their rookie campaigns in team history (now includes T.J. Clemmings in 2015)...Was the #4 overall pick in 2012 Draft and the highest-selected offensive lineman... Became the 8th offensive lineman drafted by the Vikings in the 1st round in team history...The 2nd-highest drafted O-lineman in Vikings history behind Hall of Famer and fellow USC OT Ron Yary, the #1 overall pick in 1968... Becomes the 3rd USC OT the Vikings have drafted in the 1st round, joining Yary and Steve Riley, #25 in 1974...Was the highest-drafted Vikings player since Hall of Fame DE Chris Doleman was #4 pick in the 1985 Draft...Declared for the NFL Draft following his junior season.

2016 Placed on Injured Reserve (hip) on 9/23...Started at LT vs. Green Bay (9/18)...Started at LT for an offensive line that did not permit a sack at Tennessee (9/11).

2015 Cleared the way for Adrian Peterson to lead the NFL with 1,485 yards rushing, the 3rd time in his career leading the NFL in rushing...Helped Vikings to 11-5 mark and NFC North championship, the 1st time since 2009 winning the Division and earning a playoff berth for the 2nd time in his career...Provided Vikings consistency at LT as rest of the line was shuffled due to injury, Kalil was the only lineman in 2015 to return to his same position from 2014...Part of offensive line that started every game as a unit, the only 2015 NFL line to do so...Started every game for the 4th consecutive season, including playoff contest vs. Seattle (1/10/16)...Part of a disciplined line unit that committed 30 penalties as an offense, the fewest by an offense in the NFL.

2014 Started all 16 games at LT for 3rd straight season...In the Vikings opening win at St. Louis (9/7), Kalil anchored the left side of the offensive line that paved the way for Cordarrelle Patterson to run for 102 yards, the highest rushing output by a WR in team history...Started all 16 games for the 3rd consecutive season...Anchored the left side of the offensive line that saw 8 different starters and 5 different starting offensive line combinations...Paved the way for 3 different leading rushers in the 1st 4 games of the 2014 campaign...Protected QB Teddy Bridgewater on his way to being named Pepsi Rookie of the Year...Cleared the way for rookie RB Jerick McKinnon to surpass to 100-yard rushing mark twice (vs. Atlanta, 9/28 and at Buffalo, 10/19)...Was the only Vikings OL to play every offensive snap of the season.

2013 Started all 16 games for the 2nd consecutive season... Joins John Sullivan as the only 2 offensive linemen to start in every game over the past 2 seasons...Played a major role in Adrian Peterson eclipsing the 1,000 yard rushing mark with 10+ rushing TDs for the 2nd consecutive season...Paved the way for 3rd-string RB Matt Asiata to tie Vikings record with 3 rushing TDs in a game vs. Philadelphia (12/15) and 2 in the final game played at Mall of America Field...Helped the Vikings offense put up a franchise-record 48 offensive points in the Metrodome vs. Philadelphia (12/15/13)...The Vikings rushing attack ranked 8th in the NFL and led the NFL with 23 rushing TDs as a team.

2012 Part of Vikings line that started all 16 games and the Wild Card playoff game as a unit...Helped Adrian Peterson set franchise record and post the 2nd-best season in NFL history with 2,097 yards en route to earning NFL MVP honors...Tabbed as an All-Rookie choice...Named to Pro Bowl roster as a late injury replacement...Paved the way for Peterson to tie his own Vikings record with 10 games over the 100-yard mark and tied his own team record with 2 games of 200+ yards during the season.

COLLEGE Consensus All-American as a junior in 2011...Joined brother, Ryan, as only the 3rd set of brothers in USC history to each earn 1st-Team All-America honors, joining Marlin and Mike McKeever and Clay and Bruce Matthews...Started his final 26 games at USC at LT along with his 1st career start coming at RT in the 2009 Emerald Bowl...Won the Morris Trophy as a junior, presented to the Pac 12's top offensive lineman, joining brother, Ryan, in winning the award in 2006, the only brother duo to earn the honor...As a junior, notched a pair of blocked PATs and FGs...Tabbed as 1st-Team All-Pac 12 as a sophomore and junior...Started 13 games as junior and 13 games as a sophomore at LT...Started 1st career game at RT in 2009 vs. Boston College in Emerald Bowl...Redshirted in 2008.

PREP Standout at Servite High in Anaheim...Earned consensus All-America honors from Parade, Super Prep and Prep Star...Named 2nd-Team *USA Today* All-USA honoree...Tabbed as Ist-Team All-State player as a sophomore, junior and senior...Selected as All-Trinity League Co-Lineman of the Year as a senior...A 5-star recruit by Rivals.com.

KALIL'S CAREER GAMES/STARTS	
Year	GP/GS
2012 (Min)	
Playoffs	
2013 (Min)	16/16
2014 (Min)	16/16
2015 (Min)	
Playoffs	1/1
2016 (Min)	2/2
Totals	66/66
Playoffs	2/2



JAYRON KEARSE #27

POSITION: SAFETY **HEIGHT/WEIGHT:** 6-4/215 **DOB:** 2-11-94

HOMETOWN: FORT MYERS, FL

COLLEGE: CLEMSON ACQUIRED: D7b (#244) '16 NFL SEASON: R VIKINGS SEASON: R

 2016 GP/GS
 Career GP/GS
 Playoffs GP/GS

 11/1
 11/1
 0/0

- Nephew of former NFL standout DE Jevon Kearse.
- Played on youth football teams in South Florida with future Clemson and Vikings teammate Mackensie Alexander.

OFF THE FIELD Related to former NFL players DE Jevon Kearse (uncle) and CB Phillip Buchanon (cousin), both 1st-round selections...Majored in communication studies at Clemson... Has a daughter, Ja'riah.

PRO Tallied 1 tackle in his 1st career start at Chicago (10/31/16)... Registered a career-high 6 tackles (1 solo) at Philadelphia (10/23/16)...Notched a special teams tackles in his NFL debut at Tennessee (9/11)...Selected in the 7th round (#244) of the 2016 NFL Draft after declaring after his junior year...Clemson's 9 players drafted in 2016 trailed only Ohio State's 12.

2016 Competed from scrimmage and on special teams at Detroit (11/24)...Saw action on special teams vs. Arizona (11/20) and at Washington (11/13)...Recorded 1 special teams tackle vs. Detroit (11/6)...Made his 1st career start, notching 1 tackle, at Chicago (10/31)...Subbed for an injured Andrew Sendejo and recorded his 1st career defensive statistics, 6 tackles (1 solo), at Philadelphia (10/23)...Posted 1 special teams tackle vs. Houston (10/9)...Competed on special teams vs. Houston (10/9), vs. NV Giants (10/3), at Carolina (9/25) and vs. Green Bay (9/18)...Tallied 1 special teams tackle in his NFL debut at Tennessee (9/11).

COLLEGE A 2-year starter at SS, appearing in 40 games with 29 starts at Clemson...Earned 1st-team All-American honors from the AP in 2015, totaling 87 tackles, 6.5 TFLs, 1 INT and 8 PBUs...Shared Player of the Game honors after setting a careerbest with 3 TFLs vs. Georgia Tech (10/10/15)...Had 10 tackles in the Capital One Orange Bowl vs. Oklahoma (12/31/15)... Recorded 3 tackles in the National Championship Game against Alabama (1/11/16)...Had 67 tackles, 5 TFLs, 3.0 sacks, 2 INTs and 7 PBUs in 2014...Collected 4 tackles and 1 INT at #1 Florida State (9/20/14)...Had 4 tackles and 1 FR in the Russell Athletic Bowl vs. Oklahoma (12/29/14)...Totaled 55 tackles, 0.5 TFLs and a career-high 4 INTs in 2013...Had 9 tackles and a key INT vs. Ohio State (1/13/14) in the Orange Bowl.

PREP Was rated the #16 athlete in the nation by Rivals. com...Named the area Defensive Player of the Year at South Fort Myers HS...Helped his team to an 11-2 record as a senior... Scored 10 total TDs on offense as a senior...Had 1,600 rushing yards and 17 TDs as a junior...Attended the same HS as Bills WR Sammy Watkins, who also played at Clemson...Played in the Offense-Defense Bowl in Houston.

KEARSE'S NFL TOTALS

Tackles										Special
YearGP/GS	Solo	Asst.	Total	Sacks	INTs	PBU	TFL	QBH	FF/FR	Teams
2016 (Min)11/1	1	6	7	0.0	0	0	0	0	0/0	2
Totals11/1	1	6	7	0.0	0	0	0	0	0/0	2
SINGLE-GAME CAREER HIGH	IS (* play	offs)								

Tackles...... 6..... at Philadelphia, 10/23/16





nation in solo tackles (101) in 2014.

ERIC KENDRICKS #54

POSITION: LINEBACKER HEIGHT/WEIGHT: 6-0/232 **DOB:** 2-29-92 HOMETOWN: FRESNO, CA

COLLEGE: UCLA ACQUIRED: D2 (#45) '15 NFL SEASON: 2 VIKINGS SEASON: 2

2016 GP/GS

Playoff GP/GS

Career GP/GS 10/9 24/20 1/1 · The 2nd Vikings rookie to lead team in tackles in team history and

the 1st since 1961 expansion season when Rip Hawkins led the club. · UCLA's all-time leading tackler with 481 career stops. Led the

OFF THE FIELD Earned his degree in political science... Father, Horace, was a RB at UCLA and went on to play in the Canadian Football League...Brother, Mychal, attended California and was drafted by the Philadelphia Eagles in the

2nd round (#46 overall) in the 2012 NFL Draft, 1 pick lower than little brother Eric would go 3 years later...The Kendricks brothers will face each other during the 2016 regular season when the Vikings visit Philadelphia...Named to the Athletic Director's Honor Roll each year from 2011-14..."Leap Year" baby born on 2/29/92 in Clovis, CA....1 of 8 siblings.

HONORS Named NFC Defensive Player of the Week for game at Tennessee (9/11/16)...Named to PFWA All-Rookie Team for 2015...Earned NFC Defensive Rookie of the Month for October 2015.

PRO Scored his 1st-career TD, returning an INT 77 yards, at Tennessee (9/11/16)...Paired with DE Danielle Hunter (24-yard FR-TD) to mark the 6th time in team history TDs were scored by INT and fumble returns in a single game...Took over regular starting role for Vikings at MLB as a rookie in 2015...Became the 2nd Vikings rookie to lead team in tackles when he posted 105 in 2015 (Rip Hawkins, 1961)... Selected in the 2nd Round with the #45 overall pick in 2015 NFL Draft...College roommate and teammate of 2014 1st-round selection, Anthony Barr.

2016 Posted 5 tackles (4 solo), including 1 TFL, at Detroit (11/24)...Recorded 5 tackles (3 solo), including 1 TFL, and 1 PD vs. Arizona (11/20)...Tabbed 1 tackle and 1 PD before leaving the game with a hip injury in the 1st quarter at Washington (11/13)... Inactive (concussion) vs. Detroit (11/6)...Notched a game-high 9 tackles (7 solo) at Chicago (10/31)...Led the team with 12 tackles (9 solo) at Philadelphis (10/23)...Competed against his brother, Eagles LB Mychal Kendricks, for just the 2nd time and 1st since college when Eric's UCLA Bruins played Mychal's Cal Bears... Posted 5 solo stops and 2 PD vs. Houston (10/9)...Led Vikings LBs with 8 tackles (6 solo), adding 1 PD, at NY Giants (10/3)... Recorded 12 tackles (7 solo) and 1 PD at Carolina (9/25)...Posted 5 stops (3 solo), including 1 TFL, 1 FF (recovered by S Andrew Sendejo) and 1 PD vs. Green Bay (9/18)...Scored his 1st-career TD, returning an INT 77 yards, to give the Vikings its 1st lead of the day in the season opener at Tennessee (9/11)...Paired with DE Danielle Hunter (24-yard FR-TD) to mark the 6th time in team history TDs were scored by INT and fumble returns in a single game...Also posted 7 tackles (5 solo), including 1 TFL, against the Titans.

2015 Stepped into starting role early in rookie campaign and went on to lead team in tackles with 105, the 2nd time in team history a rookie led the team in stops...Honored in postseason with spot on the PFWA/PFW All-Rookie Team...Selected as NFC Defensive Rookie of the Month for October 2015 when he had 25 tackles and 4 sacks in a 3-game span...Ranked tied for 2nd in Vikings history with 4.0 sacks by a rookie LB and ranks tied for 4th in club history for starts by a rookie LB... Helped Vikings to an 11-5 mark and NFC North title, winning the Division for the 1st time since 2009 and snapping a 4-year streak by Green Bay, winning the crown at Lambeau Field in the regular season finale...Part of rookie group that tied a team record by starting 6 players in a game when Kendricks joined T T.J. Clemmings, WR Stefon Diggs, LB Edmond Robinson, CB Trae Waynes and S Anthony Harris in the starting lineup at Arizona (12/10)...Notched season-best 13 tackles vs. Kansas City (10/18)...Had season-high 2.0 sacks at Detroit...Took over starting duties at MLB at eventual Super Bowl champion Denver (10/4), a narrow 23-20 loss, and notched 1st career sack when he hauled down future Hall of Famer Peyton Manning... Missed 2 games, vs. St. Louis (11/8) and at Oakland (11/15) with injury...Had 3-game streak with a sack- at Denver, vs. Kansas City and at Detroit.

COLLEGE All-time leading tackler in UCLA history with 481 tackles...Started 42 career games for the Bruins...Became UCLA's 1st Butkus Award winner in 2014...Won the Lott IMPACT Trophy, the 2nd straight season a Bruin won that award (Anthony Barr, 2013)...Earned All-American praise as a senior... Led UCLA in tackles each season from 2012-14...INT return for TD vs. Virginia, 3rd TD of his career...Co-Captain in 2014...Presented at team banquet with Best Leadership Award, Heart Award and Most Valuable Player Award...Co-Captain in 2013 earning honorable mention all-conference and all-academic team...Started all 14 games as a sophomore and earned honorable mention All-Pac-12 and academic all-conference as sophomore...Started 3 of his 14 contests as a freshman and ranked 2nd on the team in tackles (76), earning the Bruins Rookie of the Year award... Honorable mention as freshman All-American and Pac-12 allacademic team...Took a redshirt in 2010 and was named the team's Outstanding Scout Team Player.

PREP 3-year letter winner at Herbert Hoover High School in Fresno, CA...Saw action at LB, QB, RB, K and P...Served as team captain during his junior and senior seasons...Notched 117 tackles and 2 INTs as a senior...Scored 14 TDs on offense...Named 1st-Team All-League defense by the Fresno Bee during junior and senior campaigns...Standout in basketball and baseball... Team captain and 1st-Team All-League in 2009 in basketball... First-Team All-League in 2009-10 in baseball...Named 2010 male Tri-Athlete of the Year at Herbert Hoover HS.

BIG-PLAY BACKER

Vikings LB Eric Kendricks scored his 1st career TD on a 77-yard INT return in Week 1 at Tennessee (9/11/16), marking the longest INT return by a LB in an NFL season opener.

LONGEST INT DETIIDNS BY LRS IN SEASON ODENED

PLAYER, TEAM, DATE	INT RETURN
Eric Kendricks, Minnesota, 9/11/2016	77t
Derrick Johnson, Kansas City, 9/13/2009	70t
Terry Wooden, Seattle, 9/4/1994	69t
Gary Guyton, New England, 9/12/2010	59t
Wilber Marshall, Chicago, 9/7/1986	58t
Scott Brantley, Tampa Bay, 9/7/1986	57
John Johnson, San Francisco, 9/6/1992	56t
Chuck Howley, Dallas, 9/19/1971	53
Michael Boley, N.Y. Giants, 9/5/2012	51
Elijah Alexander, Indianapolis, 8/31/1997	43t

KENDRICKS' NFL TOTALS

	Tackles								
YearGP/GS	Solo	Asst.	Total	Sacks	INTs	PBU	TFL	QBH	FF/FR
2015 (Min)14/11	80	25	105	4.0	0	2	11.0	9	0/0
Playoffs1/1	4	4	8	0.0	0	2	0.0	0	0/0
2016 (Min)10/9	49	20	69	0.0	1	9	4.0	0	1/0
Totals24/20	129	45	174	4.0	1	11	15.0	9	1/0
Playoffs1/1	4	4	8	0.0	0	2	0.0	0	0/0

SINGLE-GAME CAREER HIGHS

Tackles	13	. vs. Kansas City, 10/18/15
Solo Tackles	11	. vs. Kansas City, 10/18/15
Sacks	2.0	. at Detroit, 10/25/15
Tackles for Loss	3.0	. 2x, last at Green Bay, 1/3/16
QB Hurries	4	. at Detroit, 10/25/15
Interception	1	. at Tennessee, 9/11/16
Long INT Return	77t	. at St. Louis, 9/7/14
INT Return TDs	1	. at Tennessee, 9/11/16

Passes Defensed2....... vs. Kansas City, 10/18/15; vs. Houston, 10/9/16

ROOKIE TOPS IN TACKLES

Vikings LB Eric Kendricks became only the 2nd rookie in team history to lead the club in tackles, a feat not accomplished since the inaugural season in 1961 when LB Rip Hawkins notched 126. Kendricks also ranked 2nd in Vikings history for sacks in a season by a rookie LB with 4.0 and tied for 4th for most starts in a season by a rookie LB with 11.

TACKLES IN A SEASON BY VIKINGS ROOKIES

PLAYER, SEASON, TEAM RANK	TACKLES
Harrison Smith, S, 2012, #2	129
Rip Hawkins, LB, 1961, #1	126
Chris Doleman, DE, 1985, #3	109
Eric Kendricks, LB, 2015, #1	105

KENDRICKS' INTERCEPTION		
GAME	QB	INT (YDS)
@ Tennessee, 9/11/16	Marcus Mariota	1 (77t)

KENDRICKS' TOUCHDOWN	
GAME	PLAY
@ Tennessee, 9/11/16	77 INT

KENDRICKS' SACKS		
GAME	QB	SACK
@ Denver, 10/4/15	Peyton Manning	1.0
vs. Kansas City, 10/18/15	Alex Smith	1.0
@ Detroit, 10/25/15	Matthew Stafford	2.0
Total		4.0



Eric Kendricks and Chad Greenway showed their artistic talents during the Vikings 11th Annual Playground Build in 2016 at Linwood Monroe Arts School in St. Paul.



ZAC KERIN #67

POSITION: GUARD HEIGHT/WEIGHT: 6-5/305 **DOB:** 8-13-91 HOMETOWN: LEWIS CENTER, OH COLLEGE: TOLFDO ACOUIRED: UDFA '14 NEL SEASON: 2 VIKINGS SEASON: 2

2016 GP/GS

Career GP/GS 8/0

1/0

Playoff GP/GS

4/0 · Signed as an undrafted free agent following the 2014 NFL Draft.

• Made NFL debut vs. St. Louis (11/8/15).

OFF THE FIELD Will receive bachelor's degree in civil engineering from Toledo upon completion of an internship...Enjoys fishing and paintball...Father is a police officer and mother is an accountant.

PRO Saw action in 4 regular season games and the Wild Card Playoff in 2015...Began 2015 on Vikings 53-man roster but did not play in a game until his debut vs. St. Louis (11/8/15)...Entered the league as an undrafted free agent following the 2014 NFL Draft... Continued to develop throughout rookie season in 2014 spending all 16 weeks on the Vikings practice squad.

2016 Saw action on 1 offensive snap, blocking on Zach Line's 2-yard 1st down run in the 4th quarter, at Detroit (11/24)...Inactive (hand) vs. Arizona (11/20), at Washington (11/13) and vs. Detroit (11/6)...Inactive at Chicago (10/31)...Competed from scrimmage and on special teams at Philadelphia (10/23)...Subbed at RG for an injured Brandon Fusco vs. Houston (10/9)...Competed on offense and special teams vs. NY Glants (10/3)...Was active, but did not play at Carolina (9/25), vs. Green Bay (9/18) and at Tennessee (9/11).

2015 Spent season as backup and played on special teams... Made NFL game debut vs. St. Louis (11/8) when he replaced injured G Brandon Fusco for 1 play...Played on special teams in final 3 straight regular season games and playoff game...Saw time on career-high 10 special teams snaps vs. NY Giants (12/27) on Sunday Night Football.

2014 Was 1 of 4 Vikings to earn a place on the Vikings practice squad throughout his entire rookie season...Released in roster cuts on 8/30 and signed to practice squad on 8/31 where he remained for rest of rookie campaign...Saw preseason action with Vikings at C and on special teams...Joined Vikings on 5/13 as a rookie free agent.

COLLEGE Selected to the All-MAC team 3 consecutive seasons, 2013 (2nd-Team), 2012 (1st-Team), 2011 (2nd-Team)...Appeared in 50 games, earning 38 career starts. Did not miss a game over the final 3 years of his collegiate career... Anchored an offensive line that allowed only 5 sacks during the 2013 campaign, which ranked 1st nationally.

PREP Named 1st-Team All-District and special mention All-State at Olentangy (OH) HS... Selected to play in the North-South All-Star Game...Played OL and DL.

LONDON CALLING

The NFL has raised the profile of the game internationally in recent years, and in 2013, the Vikings experienced the 1st regular season game on international soil in club history, a 34-27 victory over the Pittsburgh Steelers. The Vikings have a proud history of playing internationally and were among the groundbreaking teams in the NFL to play overseas- playing the 1st NFL game in London and the 1st NFL game in Sweden.



VIKINGS INTERNATIONAL GAMES (PRESEASON)

8/6/83 London, England ... Minnesota 28, St. Louis 10 8/14/88 .. Goteborg, Sweden Minnesota 28, Chicago 21 8/7/93 Berlin, Germany Minnesota 20. Buffalo 6 8/6/94.... Tokyo, Japan Minnesota 17, Kansas City 9





EMMANUEL LAMUR #59

POSITION: LINEBACKER **HEIGHT/WEIGHT:** 6-4/245

DOB: 6-8-89 NFL SEASON: 5
HOMETOWN: WEST PALM BEACH, FL VIKINGS SEASON: 1

COLLEGE: KANSAS STATE
ACQUIRED: FA '16
NFL SEASON: 5

2016 GP/GS 11/0 Career GP/GS 50/15 (29/15-CIN; 11/0-MIN) Playoffs GP/GS 2/1-CIN

- Originally joined the Bengals as a rookie free agent and went on to start 15 career games.
- Played in Cincinnati under Mike Zimmer in 2012-13 when he was the Bengals Defensive Coordinator.

OFF THE FIELD Works closely with charities in Haiti and Florida, especially with the Mission of Grace orphanage in Haiti...Returns to Haiti each offseason to do mission work... Joined on 2016 Vikings by rookie CB Mackensie Alexander, who also has Haitian roots...Twin brother, Samuel, was his teammate at Kansas State and spent time with Tampa Bay... Majored in sociology...Name is pronounced luh-MUHR.

PRO Started career-best 13 games at SLB in 2014 with Bengals and ranked 3rd on team with 90 tackles...Has 2 career INTs, both coming off Joe Flacco in 2014, 1 each in the road game and home game against Baltimore...Originally joined Cincinnati as a rookie free agent in 2012, moving from practice squad to regular roster and played in 9 regular season games...Was a rookie minicamp tryout player for the Bengals in 2012 and went on to start in the Wild Card Playoff game at Houston that postseason.

2016 Saw action on special teams at Detroit (11/24)... Competed from scrimmage and on special teams at vs. Arizona (11/20) and Washington (11/13)...recorded 2 tackles (1 solo) on defense and 1 solo stop on special teams vs. Detroit (11/6)...Competed on special teams at Chicago (10/31) and at Philadelphia (10/23)...Totaled 4 special teams stop vs. Houston (10/9)...Tallied 1 solo stop, his 1st as a Viking, at Carolina (9/25)...Notched 1 special teams tackle vs. Green Bay (9/18) and in his Vikings debut at Tennessee (9/11).

2015 Started 2 games and played in all 16 for the AFC North champion Bengals...Suffered knee injury in regular season finale that kept him out of the playoffs...Started games vs. Kansas City (10/4) and at Buffalo (10/18)...Notched 1st sack of career when he shared a sack when he and Carlos Dunlap teamed to wrangle Russell Wilson down vs. Seattle (10/11)... Recovered a fumble vs. San Diego (9/20) when he jumped on a muffed punt to set up a Bengals TD...Notched season-high 6 tackles at Buffalo (10/18).

2014 Had best season of his career, starting 13 of his 14 games played and ranking 3rd on team with 90 tackles...Had a pair of INTs on season, the first of his career...Started 1st career game in season opener at Baltimore (9/7), posted team-high 10 tackles and snared 1st career INT when he grabbed a Joe Flacco pass...Had 2nd INT of career later in season vs. Baltimore (10/26) when he picked off Flacco agaim...Had career-best 11 tackles vs. Cleveland (11/6)...Had 6 tackles in Wild Card Playoff at Indianapolis (1/4/15).

2013 Placed on injured reserve on 8/31 with shoulder injury suffered in preseason...Injured shoulder in preseason game vs. Indianapolis (8/29)...Played in 3 preseason games.

2012 Moved from rookie minicamp tryout player to earning spot on practice squad to moving to 53-man roster and eventually starting in playoff game at Houston (1/5/13)...Moved from practice squad to regular roster and played in 9 regular season games...Played in final 9 straight regular season games... Saw action in 1st career game vs. Denver (11/4)...Ranked 5th on team with 8 special teams tackles despite only playing in 9 games on season...Notched season-high 5 tackles vs. Baltimore (12/30).

COLLEGE Saw action in 37 games for K-State after spending 2008 at Independence Community College...Voted by teammates as a team captain in 2010 and 2011...Played safety early in college career before moving to LB as a junior...Named Honorable Mention All-Big 12 as a senior.

PREP Standout at King's Academy in West Palm Beach, FL... Selected to Honorable Mention All-State squad and All-Palm Beach County as a senior...Competed in track and field.



	Tackles									
YearGP/GS	Solo	Asst.	Total	Sacks	INTs	PBU	TFL	QBH	FF/FR	STT
2012 (Cin)9/0	12	7	19	0.0	0	2			0/0	
Playoffs1/1	3	1	4	0.0	0	0			0/0	
2013 (Cin)			INJ	URED RESE	RVE					
2014 (Cin)14/13	52	38	90	0.0	2 (6)	7			0/0	
Playoffs1/0	6	0	6	0.0	0	0			0/0	
2015 (Cin)16/2	20	12	32	0.5	0	3			1/0	
Playoffs			INA	ACTIVE - IN	JURED					
2016 (Min)11/0	2	1	3	0.0	0	0	0.0	0	0/0	7
Totals 50/15	86	58	144	0.5	2 (6)	12			1/0	
Playoffs2/1	9	1	10	0.0	0	0			0/0	

SINGLE-GAME CAREER HIGHS

Tackles	11	vs. Cleveland, 11/6/14
Sack	۰ 0.5	vs. Seattle, 10/11/15
Fumble Recovery	1	vs. San Diego, 9/20/15
Interception	1	2x, last vs. Baltimore, 10/26/14
Special Teams Tackles .	4	vs. Houston, 10/9/16

LAMUR'S INTERCEPTIONS GAME @ Baltimore, 9/7/14vs. Baltimore, 10/26/14 Total		1 (5)
LAMUR'S SACK GAME vs. Seattle, 10/11/15	QB . Russell Wilson	SACK 0.5



ZACH LINE #48

POSITION: FULLBACK
HEIGHT/WEIGHT: 6-1/233
DOB: 4-26-90
HOMETOWN: OXFORD. MI

COLLEGE: SMU ACQUIRED: UDFA '13 NFL SEASON: 4 VIKINGS SEASON: 4

2016 GP/GS

Career GP/GS 31/10 Playoffs GP/GS 1/0

- Tied with Eric Dickerson for rushing TDs at SMU with 47, 2nd in SMU history with 4,185 rushing yards, trailing only the Hall of Famer.
- Conference USA Offensive Player of the Year in 2012.

OFF THE FIELD Received bachelor's degree in sport management...Married to McKenzie, couple has a daughter, Blake... Prior to game at Detroit in 2013 season opener, was inducted into his high school hall of fame at nearby Oxford, Ml...Younger brother, Prescott, is a RB at SMU.

PRO Had best season as a pro in 2015, scoring 3 TDs on 12 offensive touches and helped pave the way for Adrian Peterson to lead the NFL in rushing with 1,485 yards...Played in 1st career game at Detroit (9/8/13) and scored 1st career vs. Detroit (9/20/15) against his home town team he grew up rooting for... Went from rookie free agent to making his 1st career start in his 3rd career game vs. Cleveland (9/22/13)...Made his NFL debut on 9/8/13 at Detroit, caught 1 pass for 8 yards...Signed with the Vikings as an undrafted free agent on 5/3/13...Recorded the longest offensive play in the 2013 preseason with a 61-yard TD reception against Houston (8/9/13).

2016 Rushed for 2 yards on 3rd-and-1 in the 4th quarter and competed on special teams at Detroit (11/24)...Saw action from scrimmage and on special teams vs. Arizona (11/20)...Recorded a 5-yard carry at Washington (11/13)...Saw action on offense and special teams vs. Detroit (11/6)...Played from scrimmage and on special teams at Chicago (10/31)...Posted 2 carries for 2 yards at Philadelphia (10/23)...Cained 6 yards on 3 carries vs. NY Giants (10/3)...Competed from scrimmage and on special teams vs. Houston and at Carolina (9/25)...Notched 1 special teams tackle vs. Green Bay (9/18).

2015 Scored 3 TDs, 2 by rushing and 1 receiving, on only 12 offensive touches...Key blocker for Adrian Peterson as he led the NFL with 1,485 yards rushing and ran for 11 TDs en route to All-Pro and Pro Bowl honors along with being named FedEx Ground Player of the Year honors...Played in all 16 games with 5 starts and played in Wild Card Playoff...His 3 TDs were tied for 3rd in the NFL among FBs...Started 1st career game and scored 1st career TD on a 1-yard run vs. Detoit (9/20), his hometown team he rooted for as a kid...Hauled in career-long 49-yard reception at Detroit (10/25), the 2nd-longest Vikings pass play of the season behind Jarius Wright's 52-yarder...Scored 1st career receiving TD on a 4-yard pass from Teddy Bridgewater vs. Chicago (12/20)...Caught 2 passes in Wild Card Playoffs vs. Seattle (1/10/16) for 7 yards.

2014 Played in 1 game for the Vikings during the 2014 campaign...Finished the season with 1 assisted special teams tackle in his 1st game active during the 2014 season, the season finale against Chicago (12/28)...Was inactive for 12 games, spent 2 weeks on the practice squad and 1 week not with the team... Assisted on 1 special teams tackle against Chicago (12/28),

which was his 1st NFL tackle.

2013 Appeared on offense in his NFL debut at Detroit (9/8) and caught 1 pass for 8 yards...Made his 1st NFL start vs. Cleveland (9/22)...Filled in at FB while regular starter Jerome Felton was serving NFL suspension...Placed on IR with an ankle injury on 9/23...Had impressive start to his NFL career when he caught a 61-yard TD in his 1st preseason action vs. Houston (8/9).

COLLEGE Totaled 4,185 rushing yards, which is 2nd in school history behind Eric Dickerson, and added 47 rushing TDs, which is tied for the most in school history with Dickerson, in 50 career games, including 41 starts...Only player in SMU history to have 3 seasons of 1,200+ rushing yards...Had 4,784 career all-purpose yards (2nd at SMU) and 282 career points (3rd at SMU)...Named the Conference USA Offensive Player of the Year after rushing for 1,278 yards and 13 TDs in 2012...Selected 1st-Team All-C-USA 3 straight seasons (2010-12).

PREP Attended Oxford HS in Michigan where he was an All-State selection after rushing for 1,723 yards and 17 TDs...Threw for 3 TDs as a senior...Recorded 154 tackles, forced 8 fumbles and recovered 4 fumbles while playing defense...Finished 3rd at state in wrestling...Inducted into the Oxford HS Hall of Fame prior to the 2013 NFL season.

LINE'S NFL TOTALS

	RUSHING				RECEIVING							
Year GP/GS	No.	Yds.	Avg.	Lg	TD	No.	Yds.	Avg.	Lg	TD	STT	
2013 (Min)3/1	0	0	0.0	0	0	1	8	8.0	8	0	0	
2014 (Min)1/0	0	0	0.0	0	0	0	0	0.0	0	0	1	
2015 (Min)16/5	6	10	1.7	3	2	6	95	15.8	49	1	2	
Playoffs1/0	0	0	0.0	0	0	2	7	3.5	11	0	1	
2016 (Min)11/4	7	15	2.1	5	0	0	0	0	0	0	1	
Total31/10	7	15	2.1	5	0	7	103	14.7	49	1	4	
Playoffs 1/0 0 0.0 0					0	2	7	3.5	11	0	1	

SINGLE-GAME CAREER HIGHS

Receptions17x, last vs. Chicago, 12/20/
Receiving Yards 49 at Detroit, 10/25/15
Long Reception 49 at Detroit, 10/25/15
Receiving TD1 vs. Chicago, 12/20/15
Rushes3 vs. NY Giants, 10/3/16
Rushing Yards 6 vs. NY Giants, 10/3/16
Long Rush5 at Washington, 11/13/16

LINE'S TOUCHDOWNS	
GamePlay	
vs. Detroit, 9/20/151 run	
vs. San Diego, 9/27/151 run	
vs. Chicago, 12/20/154 pass from T. Bridgewater	
Total3 (2 rushing, 1 receiving)	





JEFF LOCKE #18

POSITION: PUNTER
HEIGHT/WEIGHT: 6-0/195
DOB: 9-27-89
HOMETOWN: GLENDALE, AZ

COLLEGE: UCLA
ACQUIRED: D5 (#155) '13
NFL SEASON: 4
VIKINGS SEASON: 4

2016 GP/GS 11/0 Career GP/GS 59/0 Playoffs GP/GS 1/0

- Set a Vikings rookie record with 75 punts, ranked 2nd with 23 punts inside the 20, 2nd with a 44.2 gross punting average and 3rd in team history with a 39.2 net average in 2013.
- \bullet Was born in Germany while his father was stationed there with the U.S. Air Force.

OFF THE FIELD Takes an active role in helping give back to U.S. military veterans, frequently visiting the VA hospital... Makes weekly visits to a local children's hospital... Took part in Longest Day of Golf through Tee It Up for the Troops to benefit the troops in 2015 and 2016, playing 70 and 85 holes respectively... Appeared on the UCLA honor roll each year from 2008-2012... Was a 3-year representative on UCLA's student-athlete advisory council... Graduated with a degree in economics... Has interest in going back to school to earn his MBA and run his own business... Earned 1st-Team All-Pac 12 academic honors in 2012, was named 2nd-Team twice... Presented with the Athletic Director's Academic Excellence Award in 2012. Selected as UCLA's 2011-12 Male Student-Athlete of the Year... Enjoys military history books... Was born in Frankfurt, Germany, and has lived in Kansas and Arizona.

PRO Holds Vikings career record with 39.1 net punting average and ranks 3rd in team history with a 43.7 gross average...Has only had 17 career touchbacks on 272 punts, a touchback mark of 6.3%, the lowest in club history (min. 100 punts)...Ranked 2nd in Vikings rookie history with a 44.2 gross punting average in 2013 and ranked 3rd in team history with a 39.2 net average...Selected in 5th round (#155 overall), the highest-selected punter in Vikings history...Joins several former UCLA teammates with Vikings...The 1st P/K selected in the 2013 NFL Draft.

2016 Ranks 2nd in the NFL with 28 punts downed inside the 20-yard line and tied for 3rd with 22 punts of 50-plus yards Downed 3 punts inside the Lions 20-yard line and booted 3. kicks 50-plus yards, averaging 48.8 and netting 48.0 yards, at Detroit (11/24)...Drilled a career-long 72-yarder, dropped 2 kicks inside the 20-yard line, grossed 56.3 yards and netted 47.3 yards on 4 punts, adding his 1st career special teams tackle, vs. Arizona (11/20)...Registered 43.4 gross and 42.2 net averages, dropping 2 kicks inside the 20-yard line, on 5 punts at Washington (11/13)...Dropped 3 kicks inside the Lions 20-yard line and posted 36.5-yard gross and net averages on 4 punts vs. Detroit (11/6)...Booted a then-career-long 71-yard punt (6th longest in franchise history) to the Bears 5-yard line, finishing with a 44.1 gross average, 37.6 net average, 3 punts inside the 20-yard line and 1 TB, at Chicago (10/31)...Posted a 45.3-yard gross and net average on 4 punts, dropping 2 inside the 20-yard line, at Philadelphia (10/23)...Tallied a 46.2 gross average, 36.8 net average and 1 punt inside the 20-yard line vs. Houston (10/9)...Registered a 44.0 gross average, 40.7 net average and 3 boots inside the 20-yard line on 6 punts vs. NY Giants (10/3)... Yielded a 48.4-yard gross average, a 45.6-yard net average, 3 boots inside the 20-yard line and a season-long 62-yarder on 7 punts at Carolina (9/25)...Matched a franchise record with 5 punts inside the 20-yard line, including a 50-yarder to the Packers' 9, vs. Green Bay (9/18)...Punted 3 times, downing a 51-yarder on the Titans' 14-yard line, while not allowed a TB... Held for K Blair Walsh, who tied his own team record with 4 FGM in a season opener.

2015 Punted 66 times on the season and handled all holding duties on FGs and PATs for the NFC North champions...Held for K Blair Walsh as he led the NFL with 34 FGs made on the season...Had season-best 44.0 net average vs. Detroit (9/20)... Season-high 47.7 gross average came at Oakland (11/15)... Booted season-long 61-yarder vs. St. Louis...Played in 1st career playoff action in Wild Card game vs. Seattle (1/10/16).

2014 Punted and handled holding duties on FGs and PATs for all 16 games...Booted a season-long 62-yard punt against Atlanta (9/28)...Recorded a 504 yard punt in 14 of his 16 games for the 2nd-consecutive season...Kicked the exact same number of punts as his rookie campaign...Placed 21 kicks inside the 20-yard line, recorded 20 punts of 50+ yards and posted 2 boots of 60+ yards.

2013 Punted and handled holding duties on FGs and PATs for all 16 games as a rookie...Registered at least 1 50-yard punt in 14 of his 16 games and had 24 punts of 50+ for the season...Held on Blair Walsh's NFL-record 12th consecutive FG of 50+ yards at Wembley Stadium vs. Pittsburgh (9/29) during International Series game, a 54-yarder...Handled kickoff duties for Blair Walsh vs. Carolina (10/13)...Ranked 2nd in team rookie history with a 44.2 gross punting average...Finished 3rd in team rookie history with a 39.2 net average.

COLLEGE Appeared in 53 games at UCLA...Won back-to-back Pac-12 South Division Championships (2011-12)...Served as a special teams co-captain in 2012...Handled punting and kicking duties for UCLA...Ranks 2nd in UCLA history in punts (275), yardage (12,163) and punting average (44.23)...1st-Team All-Pac-12 in 2009, '10...Selected to play in the Senior Bowl...Named to The Sporting News All-Freshman team...As a senior, led Pac 12 punters with 35 punts inside the 20 (21 at or inside the opponent's 10-yard line)...Ranked 5th in the nation in gross punting average (44.3) in 2011...Earned the UCLA Tommy Prothro award in '11 for the Outstanding Special Teams Player, also shared the honor in 2009, '10...In 2010, ranked 1st in the Pac-10 and 4th in the NCAA in punting average...Recorded a career-long 81-yard punt at Arizona in 2009...Did not play in 2008 as a redshirt.

PREP A 4-year letterman at Mountain Ridge HS in Glendale, AZ...Played WR, K and P...Was a Parade All-American, EA Sports 1st-Team All-American and ranked as the #1 kicker coming out of HS by ESPN.com...Appeared in the Under Armour All-American Game...As a senior, was selected All-Arizona and 1st-Team All-State...Team captain as a senior and named 5A all-state as a K...Standout in soccer...Named All-Region in soccer in the 3 years that he participated...Selected as 2nd-Team All-State as a junior and Region Player of the Year.

BIG LEG LOCKE

Jeff Locke ties for 3rd in the NFL with 22 50-plus yard punts in 2016 and is 2 such kicks shy of matching his career best.

MOST 50-PLUS YARD PUNTS / 2016	
PLAYER (TEAM)	50+ PUNTS
Marquette King (Oak)	25
Brad Wing (NYG)	23
Jeff Locke (Min)	
Sam Martin (Det)	22

LOCKE'S NEL TOTALS Year.....GP/GS No Yds Gr Avg Net Avg Long IN20 50+ TBs STT 2013 (Min)......16/0 75 3,316 44.2 39.2 23 23 3 65 Ω 2014 (Min)......16/0 38.7 62 75 3,318 44.2 21 74 6 Π 61 5 2015 (Min)......16/0 66 2,746 41.6 37.8 23 10 Ω 47 0 1 Playoffs..... 1/0 5 172 34.4 32.4 0 Ω 2016 (Min).....11/0 56 2,493 44.5 72 28 22 41.1 3 1 2/2 11,873 43.7 39.1 5 172 34.4 32.4 272 11,873 43.7 79 Totals59/0 72 95 17 1

Playoffs1/0 SINGLE-GAME CAREER HIGHS

Punts9 9 at Baltimore, 12/8/13
Punting Yards 397 at Baltimore, 12/8/13
Punting Average 56.7 at Chicago, 9/15/13
Net Average 50.3 at Miami, 12/21/14
Long Punt72 vs. Arizona, 11/20/16
Inside 20-Yd line 5 vs. Green Bay, 9/18/16
50+ Yd Punts 4 at Carolina, 9/25/16; vs. Arizona, 11/20/16
Kickoffs 3 vs. Carolina, 10/13/13
Special Teams Tackle1 vs. Arizona, 11/20/16

LOCKED IN

47

Jeff Locke holds the franchise record for career net punting average with a 39.1-yard mark (min. 100 punts) and ranks 3rd in team history with a 43.7 gross average (min. 100 punts). With 272 career punts, Locke has only yielded 17 touchbacks, a touchback mark of 6.3%, the lowest in club history (min. 100 punts).

VIKINGS CAREER NET PUNTING AVERAGE (MIN. 100 PUNTS)

RK	PLAYER (SEASONS)	.NET AVERAGE
1	Jeff Locke (2013-16)	39.1
2	Chris Kluwe (2005-12)	37.2
3	Harry Newsome (1990-93)	35.1
4	Mitch Berger (1996-2001)	35.0
5	Mike Saxon (1994-95)	34.7

VIKINGS CAREER GROSS PUNTING AVERAGE (MIN. 100 PUNTS)

RK	PLAYER (SEASONS)	GROSS AVERAGE
1	Chris Kluwe (2005-12)	44.4
2	Harry Newsome (1990-93)	
3	Jeff Locke (2013-16)	43.7
4	Mitch Berger (1996-2001)	
5	Bobby Walden (1964-67)	

0

1

n

n

U.S. BANK STADIUM SIGNATURE ITEMS

Fans will have no shortage of entry points to Vikings home games at U.S. Bank Stadium, but without a doubt the most popular will be the Legacy Gate that is made up of the world's five largest doors on the stadium's west side. The doors are each 55 feet wide and will welcome fans in a larger-than-life way as they step inside U.S. Bank Stadium. The five glass doors stand between 75 and 95 feet tall and weigh 57,000 pounds each. Although the unique factor of the doors is the ability to pivot open, there are 10 smaller doors located within each larger door.





PINNIN' 'EM DEEP

Jeff Locke has dropped 28 punts inside the opponents' 20-yard line, 2nd most in the NFL. Locke has totaled 95 career kicks in the red zone, the 4th best mark in team history.

MOST PUNTS INSIDE THE 20-YARD LINE / 2016	
PLAYER (TEAM)	IN 20
Johnny Hekker (LA)	35
Jeff Locke (Min)	28
Dustin Colquitt (KC)	27
*	
MOST PUNTS INSIDE THE 20-YARD LINE / VIKINGS HI	ISTORY
PLAYER (SEASONS)	IN 20
Chris Kluwe (2005-12)	198
Greg Coleman (1978-87)	155

Mitch Berger (1996-2001).....109 Jeff Locke (2013-16).......95





JAKE LONG #72

POSITION: TACKLE
HEIGHT/WEIGHT: 6-7/312
DOB: 5-9-85
HOMETOWN: LAPPER, MI

COLLEGE: MICHIGAN ACQUIRED: FA '16 NFL SEASON: 9 VIKINGS SEASON: 1

2016 GP/GS 4/3 Career GP/GS 104/99 Playoffs GP/GS 1/1

- Played with current teammates Sam Bradford (2013-14) and Shaun Hill (2014) in St. Louis and Joe Berger (2009-10) in Miami.
- Vikings Offensive Line Coach Tony Sparano was the Dolphins head coach for each of Long's 4 Pro Bowl seasons in Miami.
- 3rd OT drafted No. 1 overall in NFL history, the 1st being 2001
 Pro Football Hall of Fame inductee, Vikings Ring of Honor member and 1968 Minnesota draft pick Ron Yary.
- 4th No. 1 overall pick since 1970 to earn **Pro Bowl** honors as a rookie and the 1st since 1981 (RB George Rogers NO).

OFF THE FIELD Has a 2-year-old daughter with his wife Jackie...Hiked Mt. Tallac near Lake Tahoe with Jackie and her father this offseason...Hosted a fundraiser for North Star Reach, which provides life-changing camp experiences to children with serious health challenges and their families free of charge, in Ann Arbor during the offseason...Younger brother, Joe, spent time with the Rams (2012), Steelers (2012-13), Bears (2013) and Lions (2014)...Older brother, John, is a teacher and football coach at Corunna (MI) High School...Majored in general studies at Michigan.

Honors Named First-Team All-Pro by the AP, The Sporting News, Sports Illustrated (Peter King) and the PFWA in 2010... Tabbed First-Team All-Pro by The Sporting News and Second-Team All-Pro by the AP in 2009... Received Pro Bowl honors in each of his 1st 4 seasons (2008-11) in the league.

PRO Has started 99 of 104 career games with the Dolphins, Rams and Falcons...Earned 4-consecutive (2008-11) Pro Bowl nods, First Team All-Pro honors (2010) and Second Team All-Pro accolades (2009)...Received the Dolphins Ed Block Courage Award in 2011.

2016 Placed on injured reserve (Achilles) on 11/15...Started at LT and played all but 1 offensive snap before leaving the field with an Achilles injury in the final drive at Washington (11/13)...Started at LT vs. Detroit (11/6)...Stepped into the Vikings starting lineup (LT) for the 1st time at Chicago (10/31)... Made his Vikings debut, competing on 13 offensive snaps, at Philadelphia (10/23)...Joined the Vikings as a free agent on 10/11.

2015 Saw action in 4 games with Atlanta after signing with the team on 9/15.

2014 Appeared in 7 games (all starts) before being placed on injured reserve (10/28)...Helped produce 4 100-yard rushing games during the 7 games in which he played before suffering a season-ending knee injury at Kansas City (10/26)...Started for an offensive line that did not allow a sack and helped generate 102 rushing yards vs. Seattle (10/19)...Started for an offensive line that did not permit a sack and helped gain 448 total net yards (327 passing and 121 rushing) vs. Dallas (9/21).

2013 Started 15 games for an offensive line that surrendered the NFL's 8th-fewest sacks (36) and led the way for 9 100-yard rushing games, including 8 consecutive (Week 8-16)...Placed on injured reserve (12/25)...Started for an offensive line that helped gain 258 rushing yards vs. Chicago (11/24) and 200 rushing yards vs. Seattle (10/28).

2012 Started 12 games before being placed on injured reserve (12/4) after suffering a torn triceps vs. New England (12/2)... Started at LT and helped gain 185 rushing yards while not permitting a sack vs. NY Jets (9/23)...Started at LT on an offensive line that allowed just 1 sack and helped produce 452 total net yards (189 passing and 263 rushing) vs. Oakland (9/16).

2011 Earned his 4th-consecutive Pro Bowl nod after starting 14 games at LT on an offensive line that helped Reggie Bush rush for 1,086 yards...Dolphins ranked 11th in the NFL with 1,987 rushing yards for a 4.2 yards-per-carry average...Placed on injured reserve (12/28).

2010 Started all 16 games at LT for the 3rd straight season and earned Pro Bowl accolades for the 3rd straight year... Earned First-Team All-Pro by the AP, The Sporting News, Sports Illustrated (Peter King) and the PFWA...Played the last 7 games of the season with a shoulder harness after injuring his left shoulder vs. Tennessee (11/14)...Part of offensive line that helped the team rush for 186 yards at Oakland (11/28).

2009 Started all 16 games at left tackle for the 2nd straight season...Named a starter on the AFC Pro Bowl squad...Became the 1st Dolphins offensive lineman to be selected to consecutive Pro Bowls since Richmond Webb was named to 7 straight (1990-96)...Named First-Team All-Pro by The Sporting News and Second-Team All-Pro by the AP...Anchored offensive line that paved the way for the NFL's 4th-ranked rushing attack... Played a key role as Dolphins gained 250 yards on the ground vs. Buffalo (10/4)...Member of an offensive line that did not allow a sack vs. Tampa (11/15) and at Carolina (11/19).

2008 Started all 16 games at LT and became the 4th No. 1 overall pick since 1970 to receive **Pro Bowl** recognition as a rookie and the 1st since 1981 (RB George Rogers, NO)....Joined Rogers, Houston Oilers RB Earl Campbell (1978) and Detroit Lions RB Billy Sims (1980) as top picks to earn Pro Bowl honors as rookies...Made his playoff debut in a starting role at left tackle in AFC Wild Card game vs. Baltimore (1/4/09)...Made his NFL debut in a starting role vs. NY. Jets (9/7).

COLLEGE 4-year (2004-07) letterman at Michigan, where he started 40 games, including his last 26 at LT...Was a 2-time team captain and the 1st Wolverine to receive Big Ten Offensive Lineman of the Year honors in consecutive seasons... Earned consensus first-team All-America honors...Finished second in the voting for the Lombardi Award and Outland Trophy...Was a unanimous First-Team All-Big Ten selection and named the league's Offensive Lineman of the Year for the 2nd straight season...Added Academic All-Big Ten honors. Earned first-team All-America accolades from The NFL Draft Report, American Football Coaches Association, Walter Camp Football Foundation, Football Writers Association of America, AP, Rivals.com and Sports Illustrated...Named the Big Ten's Offensive Lineman of the Year...Saw action in 12 games, starting the final 10 contests at right offensive tackle, as a redshirt freshman in 2004...Earned second-team All-Big Ten honors from the league's coaches and honorable mention from the media...Redshirted as a freshman in 2003, performing on the scout team.

PREP Attended Lapeer (Mich.) East High School, where he was a 3-year starter on the offensive line...Became the first player in school history to earn first-team all-state honors...Did not allow a quarterback sack in 3 seasons as a starter...Recorded 213 tackles, 11 sacks, 38 TFL and 9 FF...Rushed for 4 TDS...Also lettered in baseball, setting the school single-season home run and RBI records as a junior...Was also the starting center on the basketball team and broke the single-season record for shooting percentage during his junior year (62.3%).

LONG'S CAREER GAMES/STARTS	
Year	GP/GS
2008 (Mia)	16/16
Playoffs	1/1
2009 (Mia)	16/16
2010 (Mia)	16/16
2011 (Mia)	14/14
2012 (Mia)	
2013 (StL)	15/15
2014 (StL)	
2015 (Atl)	4/0
2016 (Min)	4/3
Totals	
Playoffs	1/1





KEVIN McDERMOTT #47

POSITION: LONG SNAPPER HEIGHT/WEIGHT: 6-5/240 DOB: 1-12-90 HOMETOWN: NASHVILLE TN

NFL SEASON: 4
E. TN VIKINGS SEASON: 2

2016 GP/GS 11/0 Career GP/GS 50/0 (16/0-SF; 7/0-BAL; 27/0-MIN) Playoffs GP/GS 4/0 (1/0- MIN, 3/0-SF)

- Handled all snapping duties since joining the Vikings in 2015.
- Played in all 16 regular season games for the 49ers and 3 playoff games in 2013, advancing to the NFC Championship.
- College teammates with P Jeff Locke and K Kai Forbath at UCLA and was the primary long snapper for Locke in 2011 and 2012

OFF THE FIELD Political science major at UCLA...Has 1 brother, Conor, a standout OT at UCLA...Enjoys fishing and watching movies in free time...Has a white lab named Cash... Was a 3-sport athlete at Ensworth HS, competing in football, basketball and lacrosse...Got married during the 2015 offseason...Met his wife, Lauren, in college.

PRO Helped Vikings win NFC North title for first time since 2009 in his 1st season with Minnesota, taking over snapping duties for the entire regular season and Wild Card Playoff game...Joined Vikings on 4/6/15...Was teammates with 2016 Vikings free agent pickup Alex Boone in San Francisco...Played in 23 career games, including 16 as a rookie with the 49ers in 2013...Helped the 49ers advance to the NFC Championship eame in 2013. while appearing in all 3 playoff contests.

2016 Played in the 50th game of his career (27th with Minnesota) at Detroit (11/24)...Held for Kai Forbath in his Vikings debut as he went 1-of-1 on FGs and 3-of-4 on PATs... Handled all snapping duties thus far in 2016...Helped Jeff Locke set a new career-high with a 71-yard punt at Chicago (10/31)... Helped punt unit and Jeff Locke tie the team record for punts inside the 20 (5) vs. Green Bay (9/18)...Helped Blair Walsh connect on an NFL-best 4 FGs in Week 1 at Tennessee (9/11).

2015 Took over long snapping duties during training camp and handled job throughout entire regular season and playoff game for the NFC North Champions...Snapped on Blair Walsh's NFL-leading 34 FGS during the season...Delivered snap on a pair of

Walsh's game-winning FGs in consecutive games- a 36-yarder at Chicago (11/1) as time expired and a 40-yarder in OT vs. St. Louis (11/8)...Reunited during 2015 with college punter Jeff Locke, who serves as the Vikings holder.

COLLEGE: UCLA

ACOUIRED: FA '15

2014 Signed by Baltimore (10/20), after Morgan Cox tore his ACL...Played in 7 games for the Ravens from 10/26 to 12/14.

2013 Appeared in all 16 regular season and 3 playoff games for the 49ers during rookie campaign...Helped San Francisco advance to the NFC Championship Game at Seattle (1/19/14).

COLLEGE Appeared in 28 games as the long snapper in his final 2 seasons at UCLA...Snapped to Vikings P Jeff Locke during the 2011 and 2012 campaigns, was teammates with Locke all 5 years the duo attended UCLA...Saw action in all 14 games in 2012, working as the snapper on all kicks during the season... Received honorable mention Academic All-Pac-12 team for the 2nd-consecutive year, selected to play in the Casino del Sol Collegiate All-Star Game as a senior....Saw action in all 14 games during the 2011 campaign, working as the snapper on all kicks during the season named honorable mention Academic All-Pac-12 team...Served as a reserve long snapper/TE as a redshirt freshman and sophomore after not seeing any game action as a true freshman in 2008.

PREP Played 4 seasons at Ensworth HS in Nashville, TN... Was team captain his senior year and a 3-time team captain for his basketball team...Was the 6th-ranked long snapper in the 2008 class by ProKicker.com...Was named to the TSSAA Basketball All-Region Tournament Team in 2008...Also played lacrosse for 3 seasons.

McDERMOTT'S CAREER GAMES	
Year	GP
2013 (SF)	16
Playoffs 2014 (Bal)	3
2014 (Bal)	7
2015 (Min)	16
Playoffs	
Playoffs	10
Totals	49
Playoffs	4

VIKINGS CARVE UP OPPONENTS ON THANKSGIVING

For the 4th time in team history the Vikings traveled to Detroit for a contest on Thanksgiving Day. The Vikings fell to Detroit, 16-13, and are now 5-2 overall on games played on the holiday. The Vikings have not been featured on Thanksgiving Day since the 2000 season and have not been to the Motor City for Turkey Day since 1995, the only other loss in the holiday series. The Vikings offense ruled the day in the 2000 game when Randy Moss, Robert Smith, Cris Carter and Daunte Culpepper all celebrated the win with a drumstick.

VIKINGS THANKSGIVING DAY GAMES

at Detroit, 11/27/69	W, 27-0
at Dallas, 11/26/87	W, 44-38 (OT)
at Detroit, 11/24/87	W, 23-0
at Detroit, 11/23/95	L, 38-44
at Dallas, 11/26/98	W, 46-36
at Dallas, 11/23/00	W, 27-15
at Detroit, 11/24/16	L, 13-16





JERICK McKINNON #21

POSITION: RUNNING BACK HEIGHT/WEIGHT: 5-9/205 DOB: 5-3-92 HOMETOWN: MARIETTA, GA

NFL SEASON: 3
VIKINGS SEASON: 3

COLLEGE: GEORGIA SOUTHERN

ACOUIRED: D3b (#96) '14

2016 GP/GS 10/5 Career GP/GS 37/11 Playoffs GP/GS 1/0

- Vikings leading rusher in 2016 with 316 yards on 106 carries (3.0 avg) filling in for an injured Adrian Peterson.
- Notched 1st career 2-TD performance vs. NY Giants (12/27/15), scoring on runs of 7 and 68 yards.
- Hauled in a career-long 41-yard recepetion at Detroit on Thanksgiving day (11/24/16).

OFF THE FIELD Nicknamed "Jet"....Majored in general studies and is a semester shy of earning his bachelor's degree...Actively involved with the Vikings Community Relations efforts...Took part in February 2016 Vikings Winterfest in Duluth, MN, visiting fans in Northern Minnesota...Led Minnesota Wild fans in the "Let's play hockey" chant on 2/7/15 vs. the Colorado Avalanche at the Xcel Energy Center...Brother, Lester Norwood, was a DB at Florida from 1998-2002...Changed jersey from #31 to #21 during 2016 offseason to honor his mom.

PRO Surpassed the career 1,000-rushing yard mark at Philadelphia (10/23/16)...Started 6 of the 11 games he played as rookie...Became the 7th Vikings rookie RB to run for 100+yards twice in a season...His 135 yards rushing vs. Atlanta (9/28/14) is the 6th most by a Vikings rookie in team history... Started 1st career game vs. Detroit (10/12/14), joining fellow rookie Teddy Bridgewater as the 1st QB/RB rookie starting tandem since 1961 for the Vikings when Fran Tarkenton and Tommy Mason opened the Detroit game on 11/19/61...Selected with the Vikings 2nd pick in the 3rd round of the 2014 Draft, the #96 overall selection...The pick was obtained as part of the Percy Harvin trade to Seattle in 2013.

2016 Rushed the ball 9 times for 31 yards and caught 3 passes for 45 yards, including a career-long 41-yard reception at Detroit (11/24)...Racked up 44 yards on 16 carries vs. Arizona (11/20)... Carried the ball 6 times for 16 yards and hauled in 3 catches for 17 yards at Washington (11/13)...Gained 8 yards on 7 carries vs. Detroit (11/6)...Inactive with an ankle injury in Week 8...Totaled 43 rushing yards on 11 carries and had 1 catch for 5 yards at Philadelphia (10/23)...Career-high 20 rushing attempts for 36 yards vs. Houston (10/9)...Season-high 85 rushing yards on 18 attempts while scoring his 1st TD of the season vs. NY Giants (10/3)...Also caught 3 passes for 10 yards against the Giants...16 carries for 45 yards at Carolina (9/25) in his first significant playing time of the season on offense after Adrian Peterson was placed in IR...Carried the ball twice for 2 yards and caught 1 pass for -1 yard vs. Green Bay (9/18)...Tied for the team lead with 2 special teams tackles, caught 1 pass for 3 yards and had 1 carry for 6 yards at Tennessee (9/11).

2015 Played in all 16 games and saw action in his 1st career playoff game...Had most productive games late in the season with season-high 76 yards receiving vs. Chicago (12/20) and season-high 89 rushing yards vs. NV Giants (12/27)...Ran for career-high 2 TDs vs. NV Giants, scoring on a 7-yard rush and career-long 68-yard run...Scored 1st career TD on a 17-yard pass from Teddy Bridgewater in win over Chicago (12/20) and hauled in a career-long 30-yard pass in the game, ending the day with 4 catches for 76 yards...Averaged 5.2 yards per carry on his 52 rushing attempts for the season...In final 3 regular season games he had 24 offensive touches for 231 yards and 3 TDs, an average of 9.6 yards per touch (14-114-2 rushing, 17).

9-117-1 receiving).

2014 Led team with a 4.8 yards-per-carry average and ranked 2nd on team in rushing yards despite only playing in 11 games with 6 starts...Had promising rookie campaign cut short by back injury, placed on injured reserve on 12/6...Ran for a pair of 100-yard games...Ranked 3rd in the NFC in rushing yards by a rookie and 8th in the NFL with 538...Posted 5th-longest run by a rookie RB in the NFL in 2014, a 55-yard scamper vs. Atlanta (9/28)...Tied for 7th-most starts by rookie RB in team history...Missed game vs. Carolina (11/30) with back injury and went on injured reserve on 12/6...Played in season opener at St. Louis (9/7) and caught 1st career pass from Matt Cassel, a 1-yarder...Had 1st career game with rushing attempt and reception vs. New England (9/14)...Had most productive day of his career with 135 yards rushing on 18 carries with a long of 55 vs. Atlanta (9/28), posting the 6th-most rushing yards in a game by a Vikings rookie...His 55-yard jaunt is the 4th longest by a Vikings rookie in team history and he became the 1st Vikings rookie to break the 100-yard mark since Adrian Peterson in 2007...Started 1st career game vs. Detroit (10/12) and led team in rushing and receiving, with 40 yards on 11 carries and 42 yards on 6 receptions...Ran for 103 yards on 19 carries against Bills #1-ranked NFL rush defense at Buffalo (10/19), his 2nd game of 100+ yards in 4 weeks.

COLLEGE Dynamic player who lined up at multiple positions during his 47-game collegiate career with 31 starts...Started at QB, WR, RB and CB during his tenure at Georgia Southern... Notched 17 career games with 100+ rushing yards...Ran for 3,899 career yards and 42 rushing TDs...Threw for 12 career TDs and caught 1 TD pass...As a sophomore, had 2 INTs at CB... Led team in rushing as a junior and senior...Named team MVP as a junior and senior...Scored winning TD as a senior as GSU won their 1st game over a BCS team at Florida, rushing for 125 yards on 9 carries against the Gators... As a junior, had 3rd-best single-season rushing mark in school history with 1,817 yards, trailing former Chicago Bear Adrian Peterson's school record by 115 yards...During sophomore season in 2011, started 7 of the 13 games he played in...Ended 2011 season with 705 all-purpose yards and 9 TDs, catching his lone career TD...Played in 10 games as a true freshman, seeing most action at QB and WR... Selected to play in 2014 Senior Bowl.

PREP Earned All-State honors at QB from Atlanta Journal-Constitution and from Georgia Sportwriters as an athlete after his senior season at Sprayberry High in Marietta, GA...Earned Region VII AAAA Player of the Year...Threw for 1,500 yards and ran for 1,300 as a senior...Standout in track, running 100m, 200m, 4x100 relay and competed in long jump.

McKINNON'S NFL TOTALS

	RUSHING				RECEIVING					
Year GP/GS	No.	Yds.	Avg.	Lg	TD	No.	Yds.	Avg.	Lg	TD
2014 (Min)11/6	113	538	4.8	55	0	27	135	5.0	17	0
2015 (Min) 16/0	52	271	5.2	68t	2	21	173	8.2	30	1
Playoffs 1/0	2	7	3.5	6	0	3	22	7.3	9	0
2016 (Min)10/5	106	316	3.0	25	1	15	88	5.9	41	0
Total 37/11	262	1,094	4.2	68t	3	63	396	6.3	41	1
Playoffs 1/0	2	7	3.5	6	0	3	22	7.3	9	0

RUSHING

Avg.

5.2

3.5

-0.5

TD

Long

1 0

> 4 0 0

1

Yards

1

7

-1

SINGLE-GAME CAREER HIGHS

2014.....Att.

9/14 vs. New England2

9/21...... @ New Orleans...........2

Rushing Attempts	20 vs. Houston, 10/9/16
Rushing Yards	135 vs. Atlanta, 9/28/14
Long Rush	68t vs. NY Giants, 12/27/15
Rushing TDs	2 vs. NY Giants, 12/27/15
Receptions	6 vs. Detroit, 10/12/14
Receiving Yards	76 vs. Chicago, 12/20/15
Long Catch	41 at Detroit, 11/24/16
Receiving TD	1 vs. Chicago, 12/20/15

McKINNON'S TOUCHDOWNS	i
GAME	PLAY
vs. Chicago, 12/20/15	17 pass from T. Bridgewater
vs. NY Giants, 12/27/15	7 run, 68t run
vs. NY Giants, 10/3/16	4 run
Total	4 (3 rushing, 1 receiving)

MCKINNON S 100-YARD ROSHING GAMES	
GAME	Att/Yds/TD
vs. Atlanta, 9/28/14	18/135/0
@ Buffalo, 10/19/14	19/103/0

Yards

0

5 9

No.

0

2

2

RECEIVING

Avg.

0.0

2.5

4.5

TD

Long

0 0

3 0

7 0

9/21 @ New Orleans2	-1	-0.5	1	0	2	9	4.5	7	0
9/2818	135	7.5	55	0	1	17	17.0	17	0
10/27	24	3.4	10	0	3	22	7.3	8	0
10/1211	40	3.6	9	0	6	42	7.0	13	0
10/19 @ Buffalo*19	103	5.4	29	0	2	-2	-1.0	4	0
10/26 @ Tampa Bay* 16	83	5.2	28	0	1	-1	-1	-1	0
11/2 vs. Washington* 14	54	3.9	15	0	3	14	4.7	15	0
11/16 @ Chicago* 8	38	4.8	23	0	4	20	5.0	14	0
11/23 vs. Green Bay*15	54	3.6	10	0	3	9	3.0	8	0
11/30 vs. Carolina IN	ACTIVE								
12/7vs. NY JetsINJI	JRED RES	ERVE							
12/14 @ DetroitINJI	JRED RES	ERVE							
12/21 @MiamiINJI	JRED RES	ERVE							
12/28 vs. ChicagoINJI	JRED RES	ERVE							
Totals GP/GS: 11/6 113	538	4.8	55	0	27	135	5.0	17	0
		RUSHING				RI	ECEIVING		
2015Att.	Yards	Avg.	Long	TD	No.	Yards	Avg.	Long	TD
9/14 @ San Francisco3	20	6.7	15	0	2	8	4.0	10	0
9/20 Detroit3	6	2.0	3	0	0	0	0.0	0	0
9/276	18	3.0	9	0	0	0	0.0	0	0
10/4 at Denver1	6	6.0	6	0	0	0	0.0	0	0
10/181	2	2.0	2	0	0	0	0.0	0	0
10/25 @ Detroit9	36	4.0	9	0	1	1	1.0	1	0
11/1 @ Chicago2	18	9.0	16	0	0	0	0.0	0	0
11/8 St. Louis 0	0	0.0	0	0	2	11	5.5	9	0
11/15 @ Oakland 0	0	0.0	0	0	1	7	7.0	7	0
11/22 Green Bay 0	0	0.0	0	0	2	15	7.5	13	0
11/29 @ Atlanta5	33	6.6	10	0	0	0	0.0	0	0
12/6 Seattle 4	18	4.5	12	0	3	6	2.0	7	0
12/10 @ Arizona 0	0	0.0	0	0	1	8	8.0	8	0
12/207	10	1.4	4	0	4	76	19.0	30	1
12/277	89	12.7	68t	2	2	8	4.0	7	0
1/3/16 @ Green Bay 4	15	3.8	10	0	3	33	11.0	15	0
Totals GP/GS: 16/0 52 PLAYOFFS	271	5.2	68t	2	21	173	8.2	30	1
1/10/16 Seattle2	7	3.5	6	0	3	22	7.3	9	0

RUSHING						RECEIVING						
2016Att.	Yards	Avg.	Long	TD	No.	Yards	Avg.	Long	TD			
9/11 @ Tennessee 1	6	6.0	6	0	1	3	3.0	3	0			
9/182	2	1.0	2	0	1	-1	-1.0	-1	0			
9/25 @ Carolina16	45	2.8	14	0	1	2	2.0	2	0			
10/3 vs. NY Giants*16	85	4.7	25	1	3	10	3.3	6	0			
10/9vs. Houston*20	36	1.8	8	0	1	10	10.0	10	0			
10/23 @ Philadelphia11	43	3.9	9	0	1	5	5.0	5	0			
10/31 @ Chicago	INACTIVE											
11/67	8	1.1	4	0	0	0	0.0	0	0			
11/13 @ Washington6	16	2.7	13	0	3	17	5.7	12	0			
11/20 vs. Arizona16	44	2.8	12	0	1	-3	-3.0	-3	0			
11/24 @ Detroit9	31	3.4	10	0	3	45	15.0	41	0			
12/1vs. Dallas												
12/11@ Jacksonville												
12/18 vs. Indianapolis												
12/24 @ Green Bay												
1/1/17 vs. Chicago												
Totals GP/GS: 10/5106	316	3.0	25	1	15	88	5.9	41	0			



DAVID MORGAN #89

POSITION: TIGHT END HEIGHT/WEIGHT: 6-4/265 DOB: 5-19-93 HOMETOWN: MARBLE FALLS, TX COLLEGE: TEXAS-SAN ANTONIO ACQUIRED: D6b (#188) '16 NFL SEASON: R VIKINGS SEASON: R

2016 GP/GS Career GP/GS Playoffs GP/GS 7/0 6/0 0/0

- Contributor on offense and special teams during rookie campaign 2016.
- The 1st player ever drafted to the NFL in UTSA history, a football program that began in 2010.

OFF THE FIELD Earned business management degree and played final season of college ball as a graduate...Enjoys hunting and fishing...Father played football at Shippensburg... Aspires to a career in high school coaching...Is 2nd cousins with former PCA golfer Gil Morgan, a member of 2 Ryder Cup teams...UTSA played its home games at the Alamodome.

PRO The 1st player drafted from Texas-San Antonio in the history of the fledgling football program...Invited to 2016 Scouting Combine and to play in East-West Shrine Game but did not compete in game...Selected with Vikings 2nd choice in the 6th round (#188 overall)

2016 Active and appeared on special teams on Thanksgiving day at Detroit (11/24)...Contributed on offense and special teams at Chicago (10/31)...Saw action on special teams at Washington (11/13), at Philadelphia (10/23)...Inactive vs. Arizona (11/20)...vs. Detroit (11/6), vs. Houston (10/9) and vs. NY Giants (10/3)...Appeared in his first NFL game at Tennessee (9/11)...Contributed on offense and special teams at Tennessee (9/11), vs Green Bay (9/18) and at Carolina (9/25).

COLLEGE Capped standout career at UTSA with best season as a senior...Hauled in 45 passes for 566 yards and 5 TDs as a senior...Earmed 2nd-Team All-America honors from USA TODAY...Named 2nd-Team All-Conference USA as a senior and honorable mention as a junior...Set then school records with 9 receptions in a game, achieving the feat twice, at Arizona and vs. Louisiana Tech in 2015...Set school record with 2 TD receptions in a game vs. Louisiana Tech in 2015...Had career-high 109 receiving yards against Arizona...Started all 12 games he played in 2015...Opened 6 of the 9 games he played as a junior... Caught his lone TD of the season vs. Arizona and had season-

best 5 receptions...Started 2 of the 11 games he played in 2013 after being sidelined for 2012 season by injury...Missed season opener as a sophomore in 2013 due to lingering injury...Caught 7 passes on the season...Redshirted in 2012 with season-ending injury...Saw action in all 10 games and started 2 as a true freshman...Made 1st career start at Sam Houston State... Hauled in career-long reception with 63-yard catch-and-run in season opener vs. Northeastern State...Scored 1st career TD on 10-varder at Southern Utah.

PREP Earned 2nd-Team Class 4A All-State honors as a senior at Marble Falls (TX) High...Named 1st-Team All-CenTex and All-District 25-4A as a WR...Reeled in 14 TDs as a senior and 8 as a junior...All-District hoice as a junior...Named Academic All-District 3 times and named Honoable Mention Academic All-State...Played basketball and soccer in high school.

MORGAN'S CAREER GAME-BY-GAME

2016No	Yards	Avg.	Lg	TD
9/11 @ Tennessee 0	0	0.0	0	0
9/18 vs. Green Bay 0	0	0.0	0	0
9/25 @ Carolina 0	0	0.0	0	0
10/3 vs. NY Giants IN	NACTIVE			
10/9 vs. Houston IN	NACTIVE			
10/23 @ Philadelphia 0	0	0.0	0	0
10/31 @ Chicago 0	0	0.0	0	0
11/6vs. DetroitII	VACTIVE			
11/13 @ Washington0	0	0.0	0	0
11/20 vs. Arizona IN	NACTIVE			
11/24 @ Detroit 0	0	0.0	0	0
12/1vs. Dallas				
12/11 @ Jacksonville				
12/18 vs. Indianapolis				
12/24 @ Green Bay				
1/1/17 vs. Chicago				
Totals GP/GS: 7/0 0	0	0.0	0	0



CAPTAIN MUNNERLYN #24

POSITION: CORNERBACK HEIGHT/WEIGHT: 5-9/195 DOB: 4-10-88 HOMETOWN: MOBILE. AL COLLEGE: SOUTH CAROLINA ACQUIRED: FA '14 NFL SEASON: 8 VIKINGS SEASON: 3

2016 GP/GS 10/5 Career GP/GS 119/76 (77/50-CAR: 41/26-MIN) Playoffs GP/GS 2/1 (1/0-MIN, 1/1-CAR)

- · Serves as the Vikings slot corner in nickel packages.
- Signed with the Vikings 1 day after DT Linval Joseph, becoming the 1st free agents to sign with Minnesota under Mike Zimmer.
- Holds Carolina Panthers career INT return TD record with 5 and twice tied for single-season record with 2, achieved in both 2012 and 2013

OFF THE FIELD Active with March of Dimes charities, a cause close to his heart as he was a premature baby himself...Majored in criminal justice at South Carolina...Was college teammates and roommates with former Viking LB Jasper Brinkley...Named after his great grandfather-Captain Moore...Married to Lakisha and has 2 sons, Captain and Champ, and daughter, Eden...Has hosted youth football camps in Mobile each season he's been in the NFL...Owns a trucking company, L4R Trucking...Is in the process of getting his real estate license.

PRO In his 1st season in purple, helped the Vikings defense improve from 31st to 7th in pass yards allowed during the 2014 campaign...Joined Minnesota as a free agent on 3/13/14...Joined DT Linval Joseph as the 1st free agents to sign with the Vikings under Coach Zimmer...Has returned 5 of his 11 career INTs for TDs...Zored for NEt from 2010-14 with 5 INT return TDs...Scored 6th career TD, 1st by FR, in 2015 regular season finale at Green Bay (1/3/16)...Holds Panthers career INT return TD record with 5 and is tied for the club single-season record with 2, a feat he achieved in 2012 and in 2013, the only Panthers player to have multiple INT return TDs in a season twice...Helped Panthers win NFC South title in 2013 and earn #2 seed in NFC playoffs... Originally Joined Panthers as a 7th-round (#216) pick in the 2009 NFL Draft.

HONORS Named **2015 Korey Stringer Good Guy Award** winner by media covering the Vikings.

2016 Totaled 5 tackles (4 solo) vs. Detroit (11/24)...Returned from injury vs. Arizona (11/20) and contributed 4 tackles and forced a fumble...Snapped a streak of 72 consecutive games played when inactive at Washington (11/13)...Made 1 tackle at Detroit before leaving the game with an ankle injury...Tallied 2 tackles at Chicago (10/31)...Had 1 tackle at Houston (10/23)... Had 6 tackles (5 solo), 1 TFL and 1 pass defensed vs. Houston (10/9)...Started vs. NY Giants (10/3) and totaled 8 tackles... Started at nickel at Carolina (9/25), his former team, and had 6 tackles... Started at nickel and had 5 tackles, 1 TFL and 1 PD vs Green Bay (9/18)...Totaled 2 tackles at Tennessee (9/11).

2015 Settled into nickel back role, playing in all 16 games and playoff game with 5 starts...Had 2 INTs on the season and scored 1st career FR TD on a 55-yarder at Green Bay (1/3/16)... Helped Vikings rank #5 in the NFL in defensive points allowed at 18.9 ppg, a key element in the Vikings winning the NFC North title for the 1st time since 2009 and hosting a Wild Card Playoff game...Started games at Denver (10/4), at Oakland (11/15), vs. Green Bay (11/22), vs. Seattle (12/6) and vs. NY Giants (12/27)... Had season-best 7 tackles at Oakland (11/15) and at Arizona (12/20)...Snared INTs at Atlanta (11/29) and vs. NY Giants (12/27)... Posted 1st sack as a Viking vs. Green Bay (11/22) when he corralled Aaron Rodgers...Forced a fumble vs. Detroit (9/20) and had a FR vs. San Diego (9/27) and at Green Bay (1/3/16).

2014 Matched a career-high 16 starts in his 1st season as a Viking...Began his Viking career against St. Louis (9/7) in the

season opener with 5 unassisted tackles in his 1st start as a Viking, helping the team to a 34-6 win...Recorded INTs in back-to-back weeks against Mike Glennon (TB) and Robert Griffin III (Was.) 10/26 and 11/2, respectively...Finished the season tied for 4th on the team with 7 PDs...9th on the team with 69 total tackles...Helped the Vikings defense improve from 31st in passing yards per game in 2013 to 7th during the 2014 campaign...Helped increase the INT total among all Viking DBs from 6 in 2013 to 12 in 2014.

2013 Started all 16 regular season games and NFC Divisional Playoff game vs. San Francisco, his 1st career playoff game... Started all 16 games for 1st time in his career...Scored TDs on both INTs during the season, matching the team record for a single season, a mark he also tied in 2012...Helped Panthers defense rank #3 in the NFL in total defense...Ranked 3rd on team with 86 tackles and led club with 13 passes defensed... Led Panthers with 86 INT return yards...Had career-best 3.5 sacks...Scored TDs on INTs vs. St. Louis (10/20) and vs. NY lets (12/15)...Scored on INT vs. Rams on 1st play of the game, notching the 2nd-fastest score in Panthers franchise history, a mere :21 seconds into the game...Added a career-high 2.0 sacks along with the INT-return TD vs. NY Jets...Notched career-best 13 tackles at Miami (11/24)...Had 1.5 sacks on Drew Brees vs. New Orleans (12/22)...Forced a fumble on Adrian Peterson at Vikings (10/13).

2012 Started 11 of his 16 games during the season...Tied team record with 2 INT return TDs, taking back both INTs on the season for TDs...Notched 66 tackles for Panthers defense that ranked #10 in the NFL in total defense...Started 11 of the final 12 games of the season...Led team with 14 punt returns... Scored on 33-yard INT return TD vs. Seattle (10/7) and took back a Josh Freeman pass 74 yards for a score vs. Tampa Bay (11/18)...Had season-high 7 tackles vs. Denver (11/11) and at New Orleans (12/30).

2011 Started all 14 games he played...Notched 55 tackles and a pair of sacks, the first 2 sacks of his career...Missed final 2 games of season with hamstring injury, going on injured reserve on 12/23...Posted 1st career sack vs. New Orleans (10/9) when he caught Drew Brees on a blitz...Caught Vikings QB Christian Ponder vs. Minnesota (10/30) and later in the game had a FF and FR on the same play against WR Percy Harvin.

2010 Played in all 16 and started 5 games...Led team with 10 passes defensed and tied for 2nd on club with 3 INTs... Scored 1st INT return TD at Cleveland (11/28), returning a Jake Delhomme pass 30 yards for the score...Notched 1st career INT vs. Cincinnati (9/26) off Bengals QB Carson Palmer...Returned a pair of kickoffs during the season.

2009 Saw action in 15 games and made 4 starts...Averaged 9.0 yards per return on 31 punt returns during the season... Notched 1st career start vs. Buffalo (10/25)...Posted 1st career FR at New England (12/13)...Had a FF on Eli Manning at NY Giants (12/27)...Made NFL debut in season opener vs. Philadelphia (9/13)...Drafted in 7th round (#216) by Carolina.

COLLEGE Started 28 of his 36 career games at South Carolina... Declared for NFL Draft after his junior season...Had career 127 tackles, 5 INTs, 2.0 sacks and 19 PBU...Scored TD on an 81-yard blocked FG return vs. Kentucky as a junior in 2008 and also had 84-yard KOR during game...Named 1st-Team All-SEC in 2007.

PREP Standout at Murphy HS in Mobile, AL...Earned All-State as a senior and was All-Region 3 times...Helped team to a 10-2 mark as a senior and finished as regional runner-up...Won Class 6A state title in the 100m as a junior in high school.

MUNNERLYN'S NFL TOTALS

		Tackles								Special
YearGP/GS	Solo	Asst.	Total	Sacks	INTs	PBU	TFL	QBH	FF/FR	Teams
2009 (Car)15/4	35	8	43	0.0	0	2			1/1	4
2010 (Car)16/5	41	6	47	0.0	3 (37)	10			1/0	0
2011 (Car)14/14	36	19	55	2.0	0	7			1/1	6
2012 (Car)16/11	51	15	66	0.0	2 (107)	6			0/0	2
2013 (Car)16/16	60	26	86	3.5	2 (86)	13		3	1/1	0
Playoffs1/1	4	0	4	0.0	0	0		0	0/0	0
2014 (Min)16/16	54	15	69	0.0	2 (1)	7	1	0	0/1	1
2015 (Min)16/5	48	8	56	1.0	2 (30)	7	4	3	1/2	0
Playoffs1/0	2	0	2	0.0	0	0	0	0	0/0	0
2016 (Min)10/5	29	11	40	0.0	0	2	2	0	1/0	0
Totals119/76	354	108	462	6.5	11 (261)	54	7	6	6/6	13
Playoffs2/1	6	0	6	0.0	0	0		0	0/0	0

SINGLE-GAME CAREER HIGHS

Tackles	9	3x, last vs. New Orleans, 12/22/13
Solo Tackles	8	at Miami, 11/24/13
Passes Defensed	3	at Seattle, 12/5/10
Forced Fumble	1	5x, last vs. Arizona, 11/20/16
Fumble Recovery	1	8x, last @ Green Bay, 1/3/16
Long Fumble Return	55t	at Green Bay, 1/3/16
Sacks	2.0	vs. NY Jets, 12/15/13
Interception	1	11x, last vs. NY Giants, 12/27/15
Long INT Return	74t	vs. Tampa Bav. 11/18/12

MUNNERLYN'S SACKS GAMEvs. New Orleans, 10/9/11		
GAME	QB	SACK
vs. New Orleans, 10/9/11	. Drew Brees	1.0
vs. Minnesota, 10/30/11	. Christian Ponder	1.0
vs. NY Jets, 12/15/13	. Geno Smith	2.0
vs. New Orleans, 12/22/13vs. Green Bay, 11/22/15	. Drew Brees	1.5
vs. Green Bay, 11/22/15	. Aaron Rodgers	1.0
Total		6.5

MUNNERLYN'S TOUCHDOWNS GAME at Cleveland, 11/28/10 vs. Seattle, 12/5/10 vs. Tampa Bay, 11/18/12 vs. St. Louis, 10/20/13 vs. NY Jets, 12/15/13 at Green Bay, 1/3/16	
at Cleveland, 11/28/10	37-yd INT return
vs. Seattle, 12/5/10	33-yd INT return
vs. Tampa Bay, 11/18/12	74-yd INT return
vs. St. Louis, 10/20/13	45-yd INT return
vs. NY Jets, 12/15/13	41-yd INT return
at Green Bay, 1/3/16	55-yd FR return
Total	6 (5 INTs, 1 FR)

MUNNERLYN'S INTERCEPTIONS	
GAME	QB INT (YDS)
vs. Cincinnati, 9/26/10	. Carson Palmer 1 (2)
at Cleveland, 11/28/10	
at Seattle, 12/5/10	
vs. Seattle, 10/7/12	
vs. Tampa Bay, 11/18/12	. Josh Freeman1 (74t)
vs. St. Louis, 10/20/13	
vs. NY Jets, 12/15/13	
at Tampa Bay, 10/26/14	
vs. Washington, 11/2/14	
at Atlanta, 11/29/15	
vs. NY Giants, 12/27/15	. Eli Manning 1 (32)
Total	11 (261)



Captain Munnerlyn, who was born 3 months premature and spent the 1st full year of his life in the hospital, hosted a family impacted by premature birth at the team's facility during the 2016 offseason. Becca Hillstead introduced Munnerlyn to her twin daughters, Olivia and Layla, then 22 months old. At the time of their birth, Layla weighed 2.2 pounds and Olivia weighed just 13 ounces, about the size of a smart phone. Because of his personal experience, Munnerlyn said premature bables have a special place in his heart, which is why he's active with March of Dimes, a leading nonprofit organization for pregnancy and baby health.



TERENCE NEWMAN #23

POSITION: CORNERBACK HEIGHT/WEIGHT: 5-10/197 DOR: 9-4-78 HOMETOWN: SALINA, KS

COLLEGE: KANSAS STATE ACOUIRED: FA '15 NEL SEASON: 14 VIKINGS SEASON: 2

2016 GP/GS

Career GP/GS 200/196 (133/131-DAL;42/42-CIN; 26/24-MIN)

Playoffs GP/GS 8/7 (5/5-DAL; 2/1-CIN; 1/1-MIN)

- · The Vikings most-senior defender, enters his 14th season. Played in his 200th career game vs. Arizona (11/20/16)
- · Played for Mike Zimmer in Dallas from 2003-06 and in Cincinnati from 2012-13 before joining the Vikings in 2015.
- 2-time Pro Bowler ranks 1st among active DBs with 198 games played and 2nd among active NFL players with 41 career INTs.

OFF THE FIELD Active in community service throughout his career in both Dallas and Cincinnati, supporting many causes including Children's Cancer Fund, Leukemia and Lymphoma Society, American Diabetes Association and Salvation Army... Avid golfer...Started "Breakfast Buddies," a program similar to Big Brothers Big Sisters, in his hometown.

HONORS Pro Bowler in 2007 and 2009... Selected All-Rookie in 2003 by Pro Football Weekly...Named NFC Defensive Player of the Week after recording 3 INTs at Washington (12/14/03)... Named NFC Defensive Player of the Week after recording 2 INTs at Oakland (11/15/15).

PRO Has played in 200 games, starting 196... Twice named NFC Defensive Player of the Week in his career, once as a rookie and again in his 13th season...Drafted by Dallas in the 1st round (#5 overall) of the 2003 NFL draft...2-time Pro Bowl honoree (2007, 2009), has 40 career INTs...Has played more games than any other active NFL DB...Played for Vikings Head Coach Mike Zimmer in Dallas from 2003-06 and in Cincinnati from 2012-13...Played for Vikings LBs Coach Adam Zimmer when he was the Assistant DBs coach for the Bengals during the 2013 season...Helped Dallas rank in the top-10 in total defense 5 times in his 9 years as a Cowboy and aided Cincinnati to top-10 rankings 2 out of 3 years...Has been on 8 playoff teams, including 3 division-winning squads (Dallas - 2007, 2009; Minnesota 2015)...Has played in 8 career playoff games, starting 7... Appeared in 133 games with 131 starts recording 33 INTs with the Cowbovs from 2003-11...Released by Dallas on 3/14/12 and signed with Cincinnati on 4/13/12...Grabbed 5 INTs and started all 41 games he appeared in with the Bengals over the 2013-14 seasons...Signed with the Vikings on 3/27/15.

2016 Inactive for the first time as a Vikings with a neck injury at Detroit (11/24)...Posted 2 tackles in the 200th game of his career ... Collected 4 tackles (3 solo) at Washington (11/20), the first regular season game he has played in where he was not a starter since 2007 ... Registered 3 tackles, a TFL and a pass defensed vs. Detroit (11/6)...Totalled 2 tackles at Chicago (10/31)...Had 1 tackle at Philadelphia (10/23)...Posted 2 passes defensed vs. Houston (10/9), helping limit Will Fuller to 1 catch for 4 yards...Had 4 tackles (3 solo) vs. NY Giants (10/3)... Registered his 41st career INT and 5 tackles at Carolina (9/25)... Had 3 tackles and 2 PDs vs. Green Bay (9/18)...Corralled 7 tack-

PICK KINGS

Terence Newman is ranked 2nd among all active NFL players with 41 INTs, 20 of which have come with Mike Zimmer as his defensive coordinator or head coach (12 in DAL, 4 in CIN. 4 in MIN).

INTERCEPTION LEADERS AMONG ACTIVE PLAYERS

1) DeAngelo Hall, CB, Washington (IR)....... 2) Terence Newman, CB, Minnesota41 3) Antonio Cromartie, CB, Free Agent31 les (6 solo) at Tennessee (9/11).

2015 Snared 3 INTs, his most since 2011 with Dallas...Started every game, including Wild Card Playoff...Opened 15 regular season games at LCB and 1 at S due to injuries in the defensive backfield, his 1st career start at S...Earned NFC Defensive Player of the Week after a 2-INT day in the win at Oakland (11/15), the 2nd time in his caerer winning the award and the 1st since 2003...Grabbed his 40th career INT at Atlanta (11/29)... Helped the Vikings rank #5 in the NFL in defensive points allowed at 18.9...Led Vikings with 3 INTs...His 76 tackles are his most since 2010 in Dallas when he posted 81...Had 12 tackles, matching his career high, at Chicago (11/1)...Notched 6th career multi-INT game at Oakland (11/15).

2014 Started all 13 games he appeared in...Led Cincinnati with 14 PDs...Added 71 tackles, 5th on the team...Recorded 1 INT on the season, picking off Josh McCown at Tampa Bay (11/30)... Had season highs in tackles (10) and PDs (3) and recorded his lone special teams tackle of the year vs. Atlanta (9/14)...Did not start and had 3 tackles and 1 PD in the Wild Card playoff loss at Indianapolis (1/4/15).

2013 Played in and started 13 games...Logged 51 tackles and 2 INTs...Ranked 2nd on the team with 14 PDs...Had a seasonhigh 6 tackles, 1 INT and returned a fumble 58 yards for the game winning TD vs. Green Bay (9/22)...Was inactive due to injury for the final 3 regular season games and for the Wild Card loss vs. San Diego.

2012 Started all 15 games he appeared in...Had 75 tackles, 2 INTs and a team-leading 14 PDs...Snared both INTs on the season and tied a career high with 4 PDs against Peyton Manning when hosting the Broncos (11/4)...His 2-INT output marked his 5th career multi-INT game in his career...Started in the Wild Card playoff loss at Houston (1/5/13) tallying 7 tackles and 1 PD.

2011 Missed the 1st 2 games of the season with an injury and started the remaining 14 games...Tied for the team lead with 4 INTs and 10 PDs...Corralled 57 tackles...Intercepted 2 passes vs. Buffalo (11/13), including one returned 43 yards for a TD.

2010 Started all 16 games...Totaled career highs in tackles (81) and INTs (5)...Had 2 INTs at Philadelphia (1/2/11) in the season finale, his 3rd multi-INT game of this career.

2009 Started all 16 games en route to his 2nd Pro Bowl nod... Had 68 tackles, 3 INTs and a career-high 21 PDs helping the Cowboys to an 11-5 record and the NFC East crown...Forced a career-best 3 fumbles...Returned an INT 27 yards for a TD vs. Carolina (9/28)...Started both playoff contests, a Wild Card victory vs. Philadelphia (1/9/10) and a Divisional Round loss at Minnesota (1/17/10).

2008 Appeared and started in 10 games, missing time due to groin and abdominal injuries...Had 39 tackles, 4 INTs and 13 PDs for the NFL's 5th ranked passing defense...Intercepted Eli Manning 2 times vs. the NY Giants (12/14).

2007 Earned 1st Pro Bowl selection helping Dallas secure the NFC East with a 13-3 record...Played in 13 games and started 11...Tallied 62 tackles with 4 INTs...Recorded a career high with 129 INT return yards on the season, including a 70-yard return at Buffalo (10/8) and a 50-yard TD, his 1st career INT TD, vs. NY lets (11/22)...Had an INT in 3 consecutive games picking off passes vs. Washington (11/18), vs. NY Jets (11/22) and vs. Green Bay (11/29)...Cowboys defense finished 9th in total defense... Started Divisional Round loss vs. NY Giants (1/13/08).

2006 Started all 16 games for the 4th consecutive season... Had 66 tackles and 1 INT...Helped Dallas to a 9-7 record and a Wild Card berth...Had most prolific season as a punt returner averaging 10.1 yards on 20 returns, including a 56-yard TD vs. Detroit (12/31)...Started the Wild Card loss at Seattle (1/6/07) and totaled 6 tackles and 2 PDs in his 2nd playoff appearance.

2005 Started all 16 games...Recorded 70 tackles, 3 INTs, 15 PDs and 1 sack...Returned 10 punts for 55 yards...Recorded 2nd career sack bringing down Donovan McNabb vs. Philadelphia (10/9).

2004 Started all 16 games...Totaled 66 tackles and set a career high with 12 tackles vs. Pittsburgh (10/17)...Led the team with 4 INTs becoming the 1st Cowboy since Everson Walls (1981-82) to lead the team outright in consecutive seasons.

2003 Started all 16 games for the NFL's top-ranked defense, earning All-Rookie honors by Pro Football Weekly...Recorded 80 tackles and 4 lNTs helping Dallas rank 1st in pass defense for the 3rd time in team history...Had a career day picking off Tim Hasselbeck 3 times at Washington (12/14) and was named NFC Defensive Player of the Week...Helped Dallas to 10-6 record

and a playoff berth...Started 1st playoff game in the Wild Card loss at Carolina (1/3/04).

COLLEGE Played 4 seasons (1999-2002) at Kansas State... Redshirted in 1998...A consensus All-America selection and the 1st Kansas State player to win the Jim Thorpe Award as nation's top DB...Named the Big 12 Defensivie Player of the Year as a senior...Holds career totals of 133 tackles, 10 INTs and 32 PDs...Was teammates with former Vikings LB Ben Leber at Kansas State from 1999-2001...Also participated in track, setting a school record in the 100-meter dash (10.20 seconds) and winning 2 Big 12 100-meter championships.

PREP Helped Central HS in Salinas, KS capture the 1996 football State Championship vs. Liberal HS...Lettered twice in football, 3 times in track, 3 times in basketball and once in baseball for the Mustangs...State champion in the 100, 200, 400 and 2nd in the long jump...Was heavily recruited for track, receiving offers from nearly every top program.

NEWMAN'S NFL TOTALS

NEWMAN S NEL TOTALS										
		Tackles								Special
Year GP/GS	Solo	Asst.	Total	Sacks	INTs	PBU	TFL	QBH	FF/FR	Teams
2003 (Dal)16/16	69	11	80	1.0	4	14	2.5	-	0/1	0
Playoffs1/1	5	0	5	0.0	0	0	0.0	-	0/0	0
2004 (Dal)16/16	61	5	66	0.0	4	13	1.0	-	2/0	0
2005 (Dal)16/16	55	15	70	1.0	3	15	1.0	-	1/4	0
2006 (Dal)16/16	54	12	66	0.0	1	12	1.0	-	0/0	1
Playoffs1/1	5	1	6	0.0	0	1	0.0	-	0/0	0
2007 (Dal)13/11	51	11	62	0.0	4	15	0.0	-	1/0	0
Playoffs1/1	0	0	0	0.0	0	0	0.0	-	0/0	0
2008 (Dal)10/10	31	8	39	0.0	4	13	3.0	-	0/1	0
2009 (Dal)16/16	54	14	68	0.0	3	21	2.0	-	3/0	0
Playoffs2/2	8	2	10	0.0	0	1	0.0	-	0/0	0
2010 (Dal)16/16	67	14	81	0.0	5	14	2.0	-	0/1	0
2011 (Dal)14/14	40	17	57	0.0	4	10	1.0	-	0/1	0
2012 (Cin)15/15	49	26	75	0.0	2	14	4.0	-	1/2	2
Playoffs1/1	7	0	7	0.0	0	1	0.0	-	0/0	0
2013 (Cin)13/13	44	7	51	0.0	2	14	4.0	-	0/1	0
PlayoffsInactive										
2014 (Cin)13/13	47	24	71	0.0	1	14	0.0	-	0/0	0
Playoffs1/0	3	0	3	0.0	0	1	0.0	-	0/0	0
2015 (Min)16/16	58	18	76	0.0	3	14	3.0	-	0/0	0
Playoffs1/1	1	0	1	0.0	0	0	0.0	-	0/0	0
2016 (Min)10/8	25	6	31	0.0	1	6	1.0	1	0/0	0
Totals 200/196	705	188	893	2.0	41	189	25.5	1	8/11	3
Playoffs 8/7	29	3	<i>32</i>	0.0	0	4	0.0	-	0/0	0

	PUNT RETURNS								
Year GP/GS	No.	Yds.	Avg.	Lg	TD				
2004 (Dal)16/16	2	13	6.5	7	0				
2005 (Dal)16/16	10	55	5.5	26	0				
2006 (Dal)16/16	20	202	10.1	56t	1				
Playoffs 1/1	1	17	17.0	17	0				
2007 (Dal)13/11	4	26	6.5	13	0				
2009 (Dal)16/16	2	-11	-5.5	0	0				
Total16/16	38	285	7.5	56t	1				
Playoffs1/1	1	17	17.0	17	0				

SINGLE-GAME CAREER HIGHS

SINGLE-GAME CAREER H	IUHS	
Tackles	12vs. Pittsburgh, 10/17/04	
Solo Tackles	11vs. Pittsburgh, 10/17/04	
Passes Defensed	5 at Oakland, 11/15/15	7
Forced Fumble	1 8x, last vs. Cleveland, 9/16/	12
Fumble Recovery	2vs. Denver, 11/24/05	
Sacks	.1.0vs. Arizona, 10/5/03	
	vs. Philadelphia, 10/9/05	
Interception	3 at Washington, 12/14/03	
Long INT Return	70 at Buffalo 10/8/07	10
Punt Returns	34x, last vs. NY Jets, 11/22/0	7
Punt Return Yards	56vs. Detroit, 12/31/06	
Long Punt Return	56tvs. Detroit, 12/31/06	
Punt Return Avg	13.3vs. Washington, 9/17/06 (m	iin. 3 returns)

Punt Return TD1....vs. Detroit, 12/31/06



NEWMAN'S INTERCEPTIONS GAMEOB	INT
at NY Giants, 9/15/03 Kerry Collins	
at Washington, 12/14/03 Tim Hasselbeck	
vs. Cleveland, 9/19/04 Jeff Garcia	
vs. Chicago, 11/25/04 Jonathan Quinn	
at Philadelphia, 12/19/04 Donovan McNabb	
vs. Washington, 12/26/04 Patrick Ramsey	
vs. Washington, 9/19/05 Mark Brunell	
at Seattle, 10/23/05 Drew Bledsoe	1 (0)
vs. Denver, 11/24/05 Jake Plummer	
vs. NY Giants, 10/23/06 Eli Manning	
at Buffalo, 10/8/07 Trent Edwards	
vs. Washington, 11/18/07 Jason Campbell	
vs. NY Jets, 11/22/07 Kellen Clemens	
vs. Green Bay, 11/29/07 Brett Favre	
at Washington, 11/16/08. Jason Campbell	
vs. Seattle, 11/27/08 Matt Hasselbeck	1 (0)
vs. NY Giants, 12/14/08 Eli Manning	2 (2)
vs. Carolina, 9/28/09 Jake Delhomme	1 (27)
vs. San Diego, 12/13/09 Philip Rivers	
at Washington, 12/27/09 Jason Campbell	
vs. NY Giants, 10/25/10 Eli Manning	
vs. Detroit, 11/21/10 Shaun Hill	
vs. Washington, 12/19/10 Rex Grossman	
at Philadelphia, 1/2/11 Kevin Kolb	
at New England, 10/16/11 Tom Brady	
at New Lingianu, 10/10/11 Totti brauy	1 (1)

GAME	QB	INT
vs. Seattle, 11/6/11	Ťarvaris Jackson	1 (17)
vs. Buffalo, 11/13/11		
vs. Denver, 11/4/12		
at Baltimore, 11/10/13		
vs. Green Bay, 9/22/13	Aaron Rodgers	1 (-1)
at Tampa Bay, 11/30/14.		
at Oakland, 11/15/15		
at Atlanta, 11/29/15		
at Carolina, 9/25/16		
Total		41 (348)
NEWMAN'S SACKS		
GAME	QB	SACKS
vs. Arizona, 10/5/03		
vs. Philadelphia, 10/9/05		
Total		2.0
NEWMAN'S TOUCHDOWNS		
GAME		DLAV
vs. Detroit, 12/31/06		
vs. NY Jets, 11/22/07		
vs. Carolina, 9/28/09		
vs. Buffalo, 11/13/11		
vs. Green Bay, 9/22/13		
13. G.CC Day, 3/22/13	ya raini	uiii



CORDARRELLE PATTERSON #84

POSITION: WIDE RECEIVER HEIGHT/WEIGHT: 6-2/220 **DOB:** 3-17-91

HOMETOWN: ROCK HILL, SC

COLLEGE: TENNESSEE ACQUIRED: D1c (#29) '13 NFL SEASON: 4 VIKINGS SEASON: 4

2016 GP/GS Career GP/GS Playoffs GP/GS 11/6 58/20

- · Set Vikings record and tied NFL mark with 109-yard KO return on opening kickoff vs. Green Bay (10/27/13), setting mark for longest NFL KO return and tying the longest play in NFL history.
- Tied for Vikings team record with 2 KOR TDs in a season (2013, 2015) and is tied for the Vikings career KOR TD record (5).
- · Earned 2013 1st-Team AP All-Pro honors and Pro Bowl berth, only the 3rd Vikings rookie to earn 1st-Team honors from the AP

OFF THE FIELD Majored in communications at UT and returned to campus in 2014 offseason...Has a daughter. Cienna...Threw out 1st pitch at Twins game vs. Kansas City in April 2014...Active in the local sports scene, regularly attending Wild, Timberwolves and Twins games...Responded to a 1st-grader's request for a visit to a Maple Grove, MN school in May 2014...Shares hometown of Rock Hill, SC, with fellow NFL 1st-rounders ladeveon Clowney and Stephon Gilmore...lunior college teammate with Vikings DT Toby Johnson at Hutchinson CC and a fellow Blue Dragon alum with Vikings QB Shaun Hill.

HONORS Named 1st-Team All-Pro by PFWA in 2015...Named 1st-Team All-Pro by Associated Press in 2013...Selected to Pro Bowl in 2013...Voted Vikings Special Teams MVP and Vikings Children's Fund Rookie of the Year by teammates in 2013...NFC Special Teams Player of the Month in September 2013...NFC Special Teams Player of the Week vs. Green Bay (10/27/13)... NFL Offensive Rookie of the Month in December 2013.

PRO Earned 1st-Team All-Pro honors from Associated Press and selected to Pro Bowl in 2013...Only the 3rd Vikings rookie to be 1st-Team AP All-Pro in team history, joining Randy Moss (1998) and Blair Walsh (2012)...Scored 9 TDs, 4th most by a rookie in Vikings history...Scored a TD in each of the final 5 games of rookie season...Scored 3 different ways during his rookie season- rushing, receiving and return- only the 6th player in team history to achieve the feat and the 1st rookie...Scored 1st career TD in his 2nd career game with a 105-yard KO return TD at Chicago (9/15/13)...Scored 2nd career TD with a 109-yard KO return vs. Green Bay (10/27/13), setting Vikings record for longest play in team history, matching team record for most KO return TDs in a season with 2 and tied an NFL record for the longest play in league history...Both kickoff return TDs as a rookie were on the opening kickoff of the game...Set NFL record for most rushing yards in a single game by a WR with 102 at St. Louis (9/7/14)...67-vard rushing TD was a career long and the longest scoring rush by a WR in team history...1st WR in the NFL to have a 35+ yard TD rush in 3 consecutive games (35t at Cin., 12/22/13, 50t vs. Det., 12/29/13, 67t at StL, 9/7/14)...1st WR in NFL history with 50+ yard TD rushes in back-to-back games (50t vs. Det., 12/29/13, 67t at StL, 9/7/14)...Has 4 career rushing TD, which ties Percy Harvin for most rushing TDs in team history by a WR...Acquired with #29 overall pick in 2013 Draft after a trade with New England, giving the Vikings 3 picks in the 1st round for only the 2nd time in franchise history, the last coming in 1967...Was the 3rd WR drafted in 2013...Scored the final 2 TDs in the Metrodome scoring twice in the finale vs. the Lions (12/29/13), a 50-yard rush and an 8-yard reception.

2016 Tallied 5 receptions for 15 yards, 1 carry for a seasonlong 22 yards and 1 assisted tackle on special teams at Detroit (11/24)...Opened the 2nd half with a 104-vard KOR TD vs. Arizona (11/20), his first of 2016 and 5th of his careerr, tying Percy Harvin for most as a Viking. Also caught 4 passes for 53 yards...Hauled in 3 catches for 17 yards and 2 kickoff returns for 44 yards at Washington (11/13)...Started and registered six catches for 45 yards vs. Detroit (11/6)...Caught 3 passes for 36 vards and tallied 2 KR for 36 vards at Chicago (10/31)....Started and caught a TD at Philadephia (10/23), giving him recieving TDs in consecutive games for the 1st time since Week 15 of 2013...Totaled 67 yards on a season-high 7 catches against the Eagles...Started and had 4 receptions for 39 yards and 1 TD vs. Houston (10/9), his 1st receiving TD since 10/19/14 at Buffalo... Added 1 rush for 7 yards, 1 KR for 17 yards and 1 special teams tackle against the Texans...Caught 5 passes for 38 yards and had 1 rush for 2 yards vs. NY Giants (10/3)...Started his 1st game of the season at Carolina (9/25)...Had 1 catch for 8 yards and saw his 1st career action as a gunner on the punt unit, recording 1 tackle and downing a punt at the 2-yard line against the Panthers...Returned 2 kicks for 62 yards, inculding a 37-yarder, and had 1 carry for -2 yards vs. Green Bay (9/18)...Returned a kick 61 yards to open the 3rd quarter at Tennessee (9/11)...
Caught 1 pass for 6 yards, had 1 carry for 8 yards and returned a
punt for 9 yards after PR Marcus Sherels handed him the ball on
a reverse...Touched the ball in 4 different ways (rush, reception,
PR, KR) for the 1st time in NFL career.

2015 Moved his career KO return TDs total to 4, matching the Vikings club record with 2 on the season...His 2 KDR TDs on the season match his own total from 2013 and Percy Harvin in 2009...Named to PFWA All-Pro team after leading the NFL with a 31.8 KOR avg on the season...Led NFL with 2 KOR TDs... Is 1 career KOR TD shy of Vikings franchise record held by Percy Harvin (5)...His 31.8 KOR avg. was 2nd in team history behind his own 32.4 set in 2013...Has led the NFL in KOR avg. 2 times in his career, the only Vikings player to achieve the feat once...Had KOR TDs of 101t vs. Seattle (12/6) and 93t at Oakland (11/15).

2014 Set NFL record for most rushing yards in a single game by a WR with 102 at St. Louis (9/7)...67-yard rushing TD was a career-long and the longest scoring rush by a WR in team history...Has 4 career rushing TDs, which ties Percy Harvin for most rushing TDs in team history by a WR...Finished the season with 384 receiving yards on 33 receptions and 1 TD (at Buffalo, 10/19)...Season-high 6 receptions and 84 receiving yards at Tampa Bay (10/26)...Rushed 10 times for 117 yards with 1 TD for the season...Finished 6th in the NFL, 2nd in NFC, with a 25.6 kick return average...Long kick return on the season was 51 yards at Detroit (12/14).

2013 Led NFL and set Vikings record with 32.4-yard average on KO returns...Set team record with 1,393 kickoff return yards in a season, a mark held by Buster Rhymes since 1985...Tied longest play in NFL history and set longest KO return with 109-yarder vs. Green Bay (10/27) and took opening kickoff at Chicago (9/15) back 105 yards for a TD in his 2nd career game...Tied Vikings record with 2 KO return TDs in a season...Scored TDs 3 different ways during season- rushing, receiving and returning- only the

6th Viking to do so and the 1st rookie in team history...The 1st NFL player with a 100+ KO return TD, a 75+ receiving TD and a 50+ rushing TD...Scored 9 TDs on the season, the 4th-most by a rookie in team history...Notched career-high 141 receiving yards, the 2nd-most by a 2013 rookie, and hauled in 79-yard TD from Matt Cassel at Baltimore (12/8), the 3rd-longest reception by a Vikings rookie in team history...Posted longest rushing TD and 2nd-longest rush by a Vikings WR with a 50-yarder vs. Detroit (12/29) in the final game at the Metrodome and caught an 8-yard TD, scoring the final 2 TDs in Dome history...Set an NFL record since the 1970 merger and a Vikings record for most rushing TDs by a WR in a season with 3...Caught 1st career pass from Christian Ponder for 10-yard gain at Detroit (9/8) in season opener.

COLLEGE In his lone season of Division I football, earned All-SEC honors and started all 12 games for Tennessee...Tabbed as 1st-Team All-SEC by Associated Press as an All-Purpose Player...Earned 1st-Team All-SEC All-Purpose Player by conference coaches and 2nd-Team Return Specialist by the coaches... Set UT record with 1,858 all-purpose yards, breaking record set by Reggie Cobb in 1987...Became 1st player in NCAA to score a TD 4 different ways in a season since 2008 (receiving, rushing, PR, KOR)...Was rated the #1 JUCO WR recruit coming out of Hutchinson CC and #4 overall JUCO prospect...Earned NJCAA All-America honors both seasons at Hutchinson CC...Ran on Hutch track team...Teammates with current Vikings DT Toby Johnson at Hutchinson CC during 2011 season.

PREP Standout WR at Northwestern High in Rock Hill, SC... Helped lead team to Class 4A Division II state title game as a senior in 2008...Named All-State as a senior...High school teammate with future UT teammate QB Justin Worley... Attended North Carolina Tech Christian Academy in 2010.

PATTERSON'S NFL TOTALS

		RECE	IVING		R	USHING				
Year GP/GS	No.	Yds.	Avg.	Lg	TD	No.	Yds.	Avg.	Lg	TD
2013 (Min)16/6	45	469	10.4	79t	4	12	158	13.2	50t	3
2014 (Min)16/7	33	384	11.6	28	1	10	117	11.7	67t	1
2015 (Min)16/1	2	10	5.0	9	0	2	15	7.5	9	0
Playoffs 1/0	0	0	0.0	0	0	0	0	0.0	0	0
2016 (Min)11/6	39	324	8.3	30	2	5	37	7.4	22	0
Total 59/20	119	1,187	10.0	79t	7	29	327	11.3	67t	4
Playoffs 1/0	0	0	0.0	0	0	0	0	0.0	0	0

	KICKOFF RETURNS											
Year	GP/GS	No.	Yds.	Avg.	Lg	TD						
2013 (Min)	16/6	43	1,393	32.4	109t	2						
2014 (Min)	16/7	34	871	25.6	51	0						
2015 (Min)	16/1	32	1,019	31.8	101t	2						
Playoffs	1/0	3	65	21.7	34	0						
2016 (Min)	11/6	16	500	31.3	104t	1						
Total	. 59/20	125	3,783	30.3	109t	5						
Playoffs	1/0	3	65	21.7	34	0						

SINGLE-GAME CAREER HIGHS

Long Reception 79t	. at Baltimore, 12/8/13
Receiving TD1	. 7x, last at Philadelphia, 10/23/16
Rushing Attempts3	. at Cincinnati, 12/22/13; at St. Lou
Rushing Yards102	. at St. Louis, 9/7/14
Long Rush 67t	. at St. Louis, 9/7/14
Rushing TD1	. 4x, last at St. Louis, 9/7/14
Kickoff Returns5	. 3x, last vs. Seattle, 12/6/15
Kickoff Return Yards228	. vs. Green Bay, 10/27/13
Long Kickoff Return 109t	. vs. Green Bay, 10/27/13

Kickoff Return Avg.......49.7..... at Chicago, 9/15/13 (min. 3)

PATTERSON'S TOUCHDOWN	IS
GAME	PLAY
@ Chicago, 9/15/13	105 KO Return
vs. Green Bay, 10/27/13	109 KO Return
	2 pass from Ponder
vs. Chicago, 12/1/13	33 run
	79 pass from Cassel
	5 pass from Cassel
@ Cincinnati, 12/22/13	35 run
vs. Detroit, 12/29/13	50 run, 8 pass from Cassel
@ St. Louis, 9/7/14	67 run
@ Buffalo, 10/19/14	4 pass from Bridgewater
@ Oakland, 11/15/15	93 KO Return
vs. Seattle, 12/6/15	101 KOR Return
vs. Houston, 10/9/16	9 pass from Bradford
@ Philadelphia, 10/23/16	14 pass from Bradford
vs. Arizona, 11/20/16	104 KO Return
Total16	(5 KOR, 7 receiving, 4 rushing)
17/14	

Special Teams Tackle 1..... 3x, at Carolina, 9/25/16; vs. Houston, 10/9/16, at Chicago 10/31/16

PATTERSON'S CAREER GAME-BY-GAME (* S	Starts; 100-yard	l games bold)						
	RECEIVING					RUSHING			
2013 MINNESOTA No.	Yards	Avg.	Long	TD	Att.	Yards	Avg.	Long	TD
9/8 @ Detroit1	10	10	10	0	0	0	0	0	0
9/15@ Chicago2	14	7	14	0	0	0	0	0	0
9/222	49	24.5	37	0	1	0	0	0	0
9/291	9	9	9	0	0	0	0	0	0
10/132	3	1.5	5	0	0	0	0	0	0
10/21 @ NY Giants3	22	7.3	15	0	1	2	2	2	0
10/27 Green Bay2	26	13	17	0	0	0	0	0	0
11/3 @ Dallas3	13	4.3	5	0	0	0	0	0	0
11/72	22	11	20	1	0	0	0	0	0
11/17 @ Seattle*3	28	9.3	15	0	0	0	0	0	0
11/24 @ Green Bay 8	54	6.8	21	0	0	0	0	0	0
12/11	4	4	4	0	2	27	13.5	33t	1
12/8 @ Baltimore* 5	141	28.2	79t	1	1	6	6	6	0
12/15 Philadelphia*5	35	7.9	11	1	2	15	7.5	12	0
12/22 @ Cincinnati*3	8	2.7	11	0	3	54	18	35t	1
12/29 Detroit*2	31	15.5	23	1	2	54	27	50t	1
Totals GP/GS: 16/645	469	10.4	79t	4	12	158	13.2	50t	3
	RECEIVING					RUSHING			
2014No.	Yards	Avg.	Long	TD	Att.	Yards	Avg.	Long	TD
9/7 @ St. Louis* 3	26	8.7	13	0	3	102	34	67t	1
9/14 New England* 4	56	14	26	0	0	0	0	0	0
9/21 @ New Orleans 4	61	15.3	28	0	1	-7	-7	-7	0
9/28 Atlanta*2	38	19	22	0	0	0	0	Ó	0
10/2 @ Green Bay*2	8	4	6	0	0	0	0	0	0
10/12 Detroit*2	15	7.5	9	0	1	2	2	2	0
10/19 @ Buffalo2	9	4.5	5	1	1	3	3	3	0
10/26 @ Tampa Bay*6	86	14.3	28	0	1	10	10	10	0
11/2 Washington* 1	9	9	9	0	0	0	0	0	0
11/16 @ Chicago2	24	12	17	0	1	3	3	3	0
11/23 Green Bay2	18	9	10	0	0	0	0	0	0
11/30 Carolina 0	0	0	0	0	0	0	0	0	0
12/7 New York Jets 0	0	0	0	0	1	6	6	6	0
12/14 @ Detroit2	16	8	9	0	0	0	0	0	0
12/21 @ Miami 1	18	18	18	0	1	-2	-2	-2	0
12/28 Chicago 0	0	0	0	0	0	0	0	0	0
Totals GP/GS: 16/7 33	384	11.6	28	1	10	117	11.7	67t	1
204F MININESOTA AM	RECEIVING Yards	A		TD	N-	RUSHING		1	TD
2015MINNESOTAAtt. 9/14 @ San Francisco 1		Avg.	Long	TD	No.	Yards	Avg.	Long	TD
	1 0	1.0	1 0	0	0	0	0.0	0 0	0
9/20 Detroit 0	0	0.0		0	1	9	0.0	9	0
9/27 San Diego 0 10/4 at Denver* 1		0.0	0 9				9.0		
10/18 Kansas City	9	9.0	0	0	0	0	0.0	0	0
10/15 @ Detroit 0	0	0.0			0	0	0.0	0	
.,		0.0	0	0		0	0.0		0
11/1 @ Chicago 0	0	0.0	0	0	0	0	0.0	0	0
11/8 St. Louis 0	0	0.0	0	0	0	0	0.0	0	0
11/15 @ Oakland 0	0	0.0	0	0	1	6	6.0	6	0
11/22 Green Bay 0	0	0.0	0	0	0	0	0.0	0	0
11/29 @ Atlanta 0	0	0.0	0	0	0	0	0.0	0	0
12/6 Seattle 0	0	0.0	0	0	0	0	0.0	0	0
12/10 @ Arizona 0	0	0.0	0	0	0	0	0.0	0	0
12/20 Chicago 0	0	0.0	0	0	0	0	0.0	0	0
12/27 NY Giants 0	0	0.0	0	0	0	0	0.0	0	0
1/3/16 @ Green Bay 0	0	0.0	0	0	0	0	0.0	0	0
Totals GP/GS: 16/12	10	5.0	9	0	2	15	7.5	9	0
PLAYOFFS	•		_	^	•	•		_	_
1/10/16 Seattle 0	0	0.0	0	0	0	0	0.0	0	0

	RECE	EIVING					RUSHING			
2016MINNESOTAAt		Yards	Avg.	Long	TD	No.	Yards	Avg.	Long	TD
9/11 @ Tennessee		6	6.0	6	0	1	8	8.0	8	0
9/18 vs. Green Bay		0	0.0	0	0	1	-2	-2.0	2	0
9/25 @ Carolina*		8	8.0	8	0	0	0	0.0	0	0
10/3 vs. NY Giants		38	7.6	21	0	1	2	2.0	2	0
10/9 vs. Houston*		39	9.8	15	1	1	7	7.0	7	0
10/23 @ Philadelphia*		67	9.6	15	1	0	0	0.0	Ó	0
10/31 @ Chicago		36	12.0	21	0	0	0	0.0	0	0
11/6vs. Detroit		45	7.5	13	0	0	0	0.0	0	0
11/13 @ Washington		45 17	7.5 5.7	9	0	0	0	0.0	0	0
11/20 vs. Arizona		53	13.3	30	0	0	0	0.0	0	0
11/24 @ Detroit		15	3.0	10	0	1	22	22.00	22	0
12/1vs. Dallas										
12/11 @ Jacksonville										
12/18 vs. Indianapolis										
12/24 @ Green Bay										
1/1/17 vs. Chicago										
Totals GP/GS: 11/6 3	9	324	8.3	30	2	5	37	7.4	22	0
KICKOFF RETURNS						THE COF	DARRE	LLE DE	AL	
2013No	Yards	Avg.	Lg	TD	Cordarrel	le Patterson ha				hook
9/8 @ Detroit 2	54	27.0	30	0		f return prowes			ings record	DOOK
9/15 @ Chicago 3	149	49.7	105t	1		•				
9/22 Cleveland 2	59	29.5	30	0		REER KO RETURN			,	'De
9/29 Pittsburgh 5	144	28.8	42	0		Patterson				
10/13 Carolina 0	0	0.0	0	0		rvin				
10/21 @ NY Giants1	69	69.0	69	0	11 others	tied with				1
10/27 Green Bay 5	228	45.6	109t	1	VIKINGS SII	NGLE-SEASON KO I	RETURN TDs			
11/3 @ Dallas 4	105	26.3	45	0	PLAYER, GA	AME				
11/7 Washington 2	37	18.5	23	0		Patterson, 2015 (
11/17 @ Seattle* 4	117	29.3	35	0		Patterson, 2013 (rvin, 2009 (101t				
11/24 @ Green Bay 4	126	31.5	57	0						. 2
12/1 Chicago* 0	0	0.0	0	0		O RETURNS IN VIK				
12/8 @ Baltimore* 4	111	27.8	42	0		AME Patterson, vs. Gre				
12/15 Philadelphia* 0	143	0.0	0 48	0		Patterson, at Chic				
12/22 @ Cincinnati* 4 12/29 Detroit* 3	143	35.8 17.0	48 23	0	Percy Hai	rvin, at Detroit,	9/30/12		10	5t
Totals43	51 1,393	32.4	109t	2	Cordarrelle	Patterson, vs. Ari	zona, 11/20/1	6	10)4t
10tals43	1,555	32.4	1091	- 2	LONGEST P	LAYS IN NFL HISTO	IRY			
2014No	Yards	Avg.	Lg	TD	PLAYER, GA	AME				
9/7@ St. Louis* 2	48	24.0	29	0		Patterson, Minn v				
9/14 New England*1	23	23.0	23	0		romartie, SD at I tied at				
9/21 @ New Orleans 4	120	30.0	43	0	J Others	tieu at				Ot.
9/28 Atlanta* 2	86	43.0	49	0		RETURN AVERAG				
10/2 @ Green Bay* 3	59	19.7	27	0		ASON Patterson, 2013				
10/12 Detroit*1	15	15.0	15	0		Pattesron, 2015				
10/19 @ Buffalo 3	40	13.3	24	0		lle Patterson, 2				
10/26 @ Tampa Bay* 3	79	26.3	31	0	Aundrae	Allison, 2007			28	3.7
11/2 Washington* 3	70	23.3	32	0	NFL KO RE	TURN AVERAGE IN	A SEASON SIN	CE 1970 ME	RGER	
11/16 @ Chicago1	21	21.0	21	0		ASON				
11/23 Green Bay 2	75	37.5	42	0		an, Baltimore,				
11/301	28	28.0	28	0		vn, LA Rams, 19 ner, Chicago, 19				
12/7 New York Jets 4	86	21.5	29	0		Patterson, 2013				
12/14 @ Detroit 2	74	37.0	51	0) RETURN AVERAG				
12/21 @ Miami 2	47	23.5	29	0		ASON			,	VC.
12/28 Chicago 0	0	0.0	0	0		Patterson				
Totals34	871	25.6	51	0		rvin				
						REER KO RETURN				
						Patterson				
					שווווווווווווווווווווווווווווווווווווו	elson			3,t	כוו
						REER 50+ YARD K				
						Dattoron				
						Patterson				
					2.29					_

2015No	Yards	Avg.	Lg	TD	
9/14 @ San Francisco 1	21	21.0	21	0	RUNN
9/20 Detroit 2	62	31.0	33	0	Cordarrelle Patters
9/27 San Diego 2	53	26.5	32	0	at any time during
10/4 @ Denver* 2	34	17.0	20	0	record since the 193 2013 and has tied
10/18 Kansas City 2	51	25.5	33	0	by a WR with 4. In
10/25 @ Detroit 4	107	26.8	30	0	at St. Louis (9/7/1
11/1 @ Chicago 2	43	21.5	26	0	history. A big-play Patterson has etch
11/8 St. Louis 3	75	25.0	42	0	book and looks to b
11/15 @ Oakland1	93	93.0	93t	1	Dook and looks to b
11/22 Green Bay 3	103	34.4	52	0	RUSHING TDs IN A SEAS
11/29 @ Atlanta 0	0	0.0	0	0	PLAYER Cordarrelle Patterson, 2
12/6 Seattle 5	198	39.6	101t	1	Jerry Rice, 1994
12/10 @ Arizona 3	93	31.0	41	0	Percy Harvin, 2011
12/20 Chicago 0	0	0.0	0	0	,
12/271	16	16.0	16	0	CAREER RUSHING TDs B
1/3/16 @ Green Bay1	70	70.0	70	0	PLAYER Cordarrelle Patterson
Totals32	1,019	31.8	101t	2	Percy Harvin
PLAYOFFS					,
1/10/16 Seattle 3	65	21.7	34	0	LONGEST RUSHES BY VI
					PLAYER, GAME Cordarrelle Patterson, 6
2016No	Yards	Avg.	Lg	TD	Bob Grim, at NY Gia
9/11 @ Tennessee 1	61	61.0	61	0	Cordarrelle Patterson, v
9/18 vs. Green Bay 2	62	21.0	37	0	CAREER DUCUME VARR
9/25 @ Carolina* 2	40	20.0	25	0	CAREER RUSHING YARD PLAYER, GAME
10/31	29	29.0	29	0	1) Percy Harvin, 200
10/91	17	17.0	17	0	2) Cordarrelle Patterson
10/23 @ Philadelphia* 0	0	0.0	0	0	3) Anthony Carter, 1
10/31 @ Chicago 2	36	18.0	21	0	
11/6 vs. Detroit 3	87	29.0	32	0	0161
11/13 @ Washington 2	44	22.0	26	0	Only 6 players in merger, have scored
11/20 vs. Arizona1	104	104.0	104t	1	ing TDs, including 0
11/24 @ Detroit1	20	20.0	20	0	3 , 3
12/1vs. Dallas					PLAYER, YEARS
12/11 @ Jacksonville					Ollie Matson, 1952- Bobby Mitchell, 195
12/18 vs. Indianapolis					Timmy Brown, 1959-
12/24 @ Green Bay					Gale Sayers, 1965-71
1/1/17 vs. Chicago					Percy Harvin, 2009-1
Totals16	500	31.3	104t	1	Cordarrelle Patterson, 2

NING DOWN A DREAM

son proved he is a threat to score any way his first 3 years in the NFL. He set an NFL 970 merger with 3 rushing TDs by a WR in the Vikings career record for rushing TDs n 2014, his opening day 67-yard rushing TD 14) was the longest by a WR in franchise y threat during his opening 3 seasons, ned his name throughout the Vikings record build on his resume in 2016.

DIICUING	TDe IN	A CEACON	DV	WRs SINCE	1070	MEDCED	
KUSHING	I DS IN	A SEASUN	ВТ	WKS SINLE	13/0	MERGER	

PLAYERTD	s
Cordarrelle Patterson, 2013	3
Jerry Rice, 1994	
Percy Harvin, 2011	

BY VIKINGS WRs

PLAYER	TDs
Cordarrelle Patterson	4
Percy Harvin	4

IKINGS WRs

PLAYER, GAME	YDS
Cordarrelle Patterson, @ St. Louis, 9/7/14	67t
Bob Grim, at NY Giants , 10/31/71	54
Cordarrelle Patterson, vs. Detroit, 12/29/13	50t

DS BY VIKINGS WRS

PLAYER, GAME	YDS
1) Percy Harvin, 2009-12	
2) Cordarrelle Patterson, 2013	
3) Anthony Carter, 1985-93	

TRIPLE THREAT

the history of the NFL, and 3 since the ed 4+ KR TDs, 4+ rushing TDs and 6+ receiv-Cordarrelle Patterson.

-66.....72 (40 rush, 23 rec, 6 KOR, 3 PR) 158-68......91 (65 rec, 18 rush, 5 KOR, 3 PR) -68 64 (31 rush, 26 rec, 5 KOR, 1 PR, 1 pass) 71 57 (39 rush, 9 rec, 6 KOR, 2 PR, 1 pass)





ADRIAN PETERSON #28

POSITION: RUNNING BACK HEIGHT/WEIGHT: 6-1/220 DOB: 3-21-85 HOMETOWN: PALESTINE. TX COLLEGE: OKLAHOMA ACQUIRED: D1 (#7) '07 NFL SEASON: 10 VIKINGS SEASON: 10

2016 GP/GS 2/2 122/115

Playoffs GP/GS 5/5

- In 2012 became 3rd Vikings player to earn NFL MVP honors, joining Alan Page (1971) and Fran Tarkenton (1975).
- Has led the NFL in rushing 3 times and posted the 2nd-best rushing yardage season in NFL history in 2012 at 2,097 yards.
- Set NFL single-game rushing record with 296 yards vs. San Diego in 2007, the 8th game of his career.

OFF THE FIELD Recently opened O Athletik, a 35,000-squarefoot gym, where he trains in the offseason, in Houston...Has taken mission trips to Africa in recent offseasons, working with Starkey Hearing to provide hearing aids to disadvantaged children and adults, joining other NFL stars on the trips... Addressed crowd following game vs. Detroit (12/29/13) as part of the closing ceremonies at Mall of America Field following the final game at the stadium...Works with youth through his All Day Foundation, with the motto "Giving Back Every Day, All Day"...Has hosted Special Olympics of Minnesota Punt, Pass and Kick events at Winter Park...Comes from an athletic family as mother. Bonita lackson, was a track and field star and father, Nelson Peterson, was a collegiate basketball player at Idaho State...His uncle, Ivory Lee Brown, was an NFL player and suited up for the Vikings in 1993...Majored in sociology...Active yearly around Holiday season through "Shop With A Viking" program...Sponsors an AAU girl's basketball team in Texas-the AD Elite team...Married to wife, Ashley.

HONORS Named 2012 NFL MVP...Selected 2012 NFL Offensive Player of the Year...2008, 2009, 2012, 2015 Associated Press All-Pro 1st Team and 2nd-Team honoree in 2007 and 2013...2008 and 2012 Bert Bell Player of the Year Award winner by Maxwell Club...Named to 50 Greatest Vikings team as part of 50th season celebration in 2010...Named to Vikings All-Mall of America Field Team in 2013 in honoring the final season in the Dome...2008, 2015 FedEx Ground Player of the Year...2007, 2008, 2009, 2012, 2015 Pro Bowl starter, 2010 and 2013 Pro Bowl selection but not a starter...Pro Bowl MVP as a rookie...2007 Associated Press Offensive Rookie of the Year...2007 Diet Pepsi NFL Rookie of the Year...2007, 2008, 2010, 2012 and 2013 Vikings Offensive MVP as voted by teammates...2007 Pro Football Weekly All-Rookie Team...NFL Rookie of the Month in September 2007 and October 2007.... NFC Offensive Player of the Month in November 2015...NFC Offensive Player of the Week at Chicago (10/14/07), vs. San Diego (11/4/07), vs. Green Bay (11/9/08), vs. Detroit (9/26/09), vs. Arizona (10/9/11)...FedEx Ground Player of the Week at Chicago (10/14/07), vs. San Diego (11/4/07), vs. Arizona (10/9/11), vs. Arizona (10/21/12), vs. Pittsburgh (9/29/13), vs. Chicago (12/1/13), at Oakland (11/29/15), at Atlanta (11/29/15).

PRO Bounced back in 2015 from nearly a year hiatus to lead the NFL in rushing for the 3rd time in his career with 1,485 yards on the ground...In 9 NFL seasons, he has posted 7 of the top 10 single-season rushing yardage marks in Vikings history... Moved into 9th in NFL history with 97 career rushing TDs and moved to 16th in NFL history with 11,706 career rushing yards.... Tied NFL record held by O.J. Simpson with 6 career games with 200+ rushing yards...Notched 2nd-best single-season rushing mark in NFL history with 2,097 yards in 2012...Set team record with 10 games of 100+ rushing in 2008 and 2012...Holds Vikings career record with 97 rushing TDs...Posted 10+ rushing Vikings career record with 97 rushing TDs...Posted 10+ rushing

TDs in 8 NFL seasons, joining only LaDainian Tomlinson as the only players who have achieved the feat in NFL history... Holds Vikings career rushing yardage record at 11,675...Ranks 1st in team history for career 100-yard rushing games with 49, passing Robert Smith's 29...Set Vikings record with 18 rushing TDs in 2009 and ranks 2nd in team history for total TDs in a season, trailing Chuck Foreman's 22 in 1975...Holds Vikings record with 20 career runs of 50+ yards...Became the 1st Viking to lead the NFL in rushing in 2008...Tabbed by the Maxwell Club as the Bert Bell Award winner as the Player of the Year in 2008 and 2012...Rewrote the Vikings rookie record book with one of the biggest debut seasons in NFL history en route to the NFL Offensive Rookie of the Year and Diet Pepsi NFL Rookie of the Year awards...Set NFL single-game rushing mark with 296 yards vs. San Diego (11/4/07)...Came to the Vikings as the 10th RB selected by the team in the 1st round...The only Vikings RBs selected as high or higher were Tommy Mason (#1, 1961), Clinton Iones (#2, 1967) and Darrin Nelson (#7, 1982).

2016 Placed on Injured Reserve on 9/23...Had 12 carries for 19 yards before leaving with a torn meniscus vs. Green Bay (9/18)... Totaled 31 yards on 19 rushing attempts at Tennessee (9/11).

2015 Led NFL in rushing for the 3rd time in his career, posting 1,485 yards on the ground...Earned consensus 1st-Team All-Pro honors and Pro Bowl berth...Named FedEx Ground Player of the Year...Ran for season-best 203 yards at Oakland (1/15), his 6th career game over the 200-yard plateau, tied with 0,J. Simpson for the most in NFL history...His 1,485 yards is the 3rd-highest mark of his career and the 4th-best single-season mark in Vikings history...Broke the 100-yard mark in 7 games, the 4th-best total in Vikings history...Tied for NFL lead with 11 rushing TDs on the season...Ranked 3rd in NFL in total yards from scrimmage with 1,707 (1,485 rushing, 222 receiving).

2014 Appeared in 1 game during the season due to being placed on the Commissioner's Exempt List along with a suspension...Started at St. Louis (9/7) and rushed for 75 yards on 21 carries and caught 2 passes for 18 yards.

2013 Earned 2nd-Team Associated Press All-Pro honors, his 5th time being 1st or 2nd-team in his 7-year career...Selected to Pro Bowl but did not play due to injury...Ran for 1,000+ yards for 6th time in his 7 seasons...Notched 7th straight season with 10+ rushing TDs...Set career high with 35 carries vs. Chicago (12/1) and season-high 211 yards rushing, his 5th career game with 200+...Surpassed 10,000 career rushing yards vs. Chicago (12/1)...Had 146 yards at Green Bay (11/24) and notched a rushing TD...Rushed for 140 yards at Dallas (11/3)...Ran for 2 TDs vs. Washington (11/7)...Notched a pair of rushing TDs and ran for 140 yards in International Series game vs. Pittsburgh (9/29) in London, scoring on runs of 60 and 7 yards...Ran for 100 yards at Chicago (9/15)...Took the 1st offensive play of the season for the Vikings for a 78-yard TD run at Detroit (9/8), matching Robert Smith's team record for longest opening-day run and setting an NFL record for the longest TD run on a player's first carry in a season since the 1970 merger...Tied career high with 3 TDs in opener at Detroit, scoring 2 rushing TDs and 1 receiving score.

2012 Earned NFL MVP, Offensive Player of the Year and 1st-Team All-Pro honors by Associated Press following offseason knee surgery...Became only the 3rd Vikings player to take home NFL MVP, joining Alan Page in 1971 and Fran Tarkenton

in 1975...Ran for 2,097 yards, the 2nd-best mark in NFL history behind Eric Dickerson's 2,105...Tied his own team record with 10 games of 100+ yards on the season and 2 games of 200+ on the season...Matched NFL record held by Earl Campbell in 1980 with 7 games with 150+ yards...Tied NFL record with 7 runs of 50+ yards on the season, matching Barry Sanders in 1997... Broke Vikings career rushing yardage record in season opener vs. Jacksonville (9/9)...Set NFL record for rushing yards in a month when he amassed 861 yards during December...Posted career-long 82-yard TD run in a pair of games, at Green Bay (12/2) and at 5t. Louis (12/16).

2011 Ran for 970 yards in 12 games during the season, falling just 66 yards shy of the Vikings career rushing yards record... Broke the Vikings career rushing TDs record vs. Tampa Bay (9/18) with his 53rd career score on a 1-yard run in the 1st quarter...Missed 3 games following ankle injury suffered vs. Oakland (11/20)...Had season cut short by knee injury at Washington (12/24), going on injured reserve before the season finale...Ended season with 12 rushing TDs, giving him 64 for his career...Ranked 3rd in NFL with 12 rushing TDs...Broke the 100-yard mark 3 times during the season, moving his career total to 27...Tied Vikings record and career-best with 3 rushing TDs vs. Arizona (10/9) in the 1st win of the season...Named NFC Offensive Player of the Week and FedEx Ground Player of the Week vs. Arizona...Posted season-best 175 yards on the ground vs. Green Bay (10/23).

2010 Earned 4th trip to Pro Bowl...Rushed for 1,298 yards, the 6th-best total in team history...Tied for Vikings career rushing TDs record with 52, matching total of Chuck Foreman and Bill Brown...Tied for the 5th-best mark in Vikings history with 12 rushing TDs...Notched career-long rush with 80-yard TD burst vs. Detroit (9/26)...Moved into 3rd place in team history for career rushing yards with 5,782...Had 5 games with 100+ yards rushing, giving him 24 games over the 100-yard mark for his career...Notched his 4th career 3-rushing TD game vs. Buffalo (12/5)...Had a streak of 350 offensive touches without a fumble (11/29/09-12/28/10), the 2nd-longest streak in Vikings history.

2009 Earned 1st-Team Associated Press All-Pro and selected to the Pro Bowl...Set Vikings record with 18 rushing TDs and led all NFL non-kickers in scoring...Posted the 4th-highest single-season rushing total in team history...Teamed with Sidney Rice to form the NFC's top rushing-receiving tandem with a combined 2,695 yards (1,383 rushing/1,312 receiving)... Moved into tie for 3rd in team history with 40 career rushing TDs...Moved into 2nd in Vikings history with 19 career 100-yard rushing games...Ranked 2nd in the NFC in rushing yards...Had career-best 43 receptions for 436 yards...Ran for 3 TDs to set a team playoff record and tied a team playoff record with 3 total TDs with his performance at New Orleans (1/24/10) in NFC Championship game...His 122 rushing yards at New Orleans are the 3rd most in a playoff game in Vikings history...Set a Vikings opening-day record with 180 yards rushing at Cleveland (9/13).

2008 Led NFL in rushing and set a then-Vikings single-season record with 1,760 yards, becoming the 1st Vikings RB to lead the League in rushing yards...Recognized by Maxwell Club with the Bert Bell Player of the Year award, 1st-Team Associated Press All-Pro honoree, Pro Bowl starter and voted by teammates as Vikings Offensive MVP...Tied for 2nd in Associated Press voting for Offensive Player of the Year and finished 4th in AP polling for NFL MVP...Set Vikings record with 10 games over the 100-yard mark...Set team record for rushing attempts with 363, breaking the old record held by Chester Taylor in 2006 by 60 carries...Set then-Vikings record for yards rushing per game at 110.0...Ran for 192 yards vs. Green Bay (11/9)...Named the NFC Offensive Player of the Week for his performance vs. Green Bay (11/9) along with FedEx Ground Player of the Week... Earned FedEx Ground Player of the Week honors for games vs. Houston (11/2) and at Arizona (12/14).

2007 Burst onto the NFL scene with a record-breaking rookie season...Earned Offensive Rookie of the Year honors from Associated Press and Diet Pepsi Rookie of the Year...Named a starter in the Pro Bowl and earned MVP of the game...Led the NFC with 1,341 rushing yards, ranked 2nd in the NFL and had the 5th-best single season in Vikings history, 2nd-best at the time...Set an NFL single-game record with 296 rushing yards vs. San Diego (11/4), breaking the old record of 295 by Jamal Lewis...Set the #1 and #2 single-game rushing totals in Vikings history with the 296 vs. San Diego and 224 at Chicago (10/14)...Teamed with Chester Taylor to set a Vikings record for combined rushing yards with 2,185...The Vikings set a team rushing record with 2,634 yards and helped team rank #1 in the NFL in rushing offense...Led the NFL in rushing yards per game with 95.8...Set then-Vikings record with an average of 5.6 yards per carry...Set then-Vikings record with 4 rushes of 50+ yards during the season and tied a Vikings record with 7 plays of 50+ yards (4 runs, 1 reception, 2 kickoff returns).

COLLEGE A 3-time All-Big 12 1st-Team honoree...2004 Heisman Trophy runner-up...2004 AP ist-Team All-America, the 1st OU true freshman to earn the honor and the 1st true freshman on the team since 1996 (Dre Bly)...Played 31 games over 3 seasons...Set the school record with 1,925 yards as a freshman in 2004, breaking Billy Sims' record of 1,896 in 1978... Broke Ron Dayne's NCAA freshman rushing record...Ranks 3rd in OU history with 4,045 yards and 4th with 41 rushing TDs... The only OU RBs with more career yards are Billy Sims and Joe Washington...Broke the 100-yard mark 22 times in 31 games.

PREP Was the consensus National Player of the Year as a senior at Palestine (TX) High...Broke the 2,000-yard mark as a junior and senior, going for 2,051 as a junior and 2,960 as a senior with 22 TDs as a junior and 32 as a senior...Named to Army All-America Game and given Hall Trophy as Army National Player of the Year...Competed in basketball and track...Finished 2nd in 100m at state meet.



Adrian Peterson bounced back in 2015 from nearly a year hiatus to lead the NFL in rushing for the 3rd time in his career with 1,485 yards on the ground. Peterson capped off his 2015 season by helping lead the Vikings to a NFC North Title with a victory at Lambeau Field in Week 17.

	RUSHING			RECEIVING						
Year GP/GS	No.	Yds.	Avg.	Lg	TD	No.	Yds.	Avg.	Lg	TD
2007 (Min)14/9	238	1,341	5.6	73t	12	19	268	14.1	60t	1
2008 (Min)16/15	363	1,760	4.8	67t	10	21	125	6.0	16	0
Playoffs 1/1	20	83	4.2	40t	2	0	0	0.0	0	0
2009 (Min)16/15	314	1,383	4.4	64t	18	43	436	10.1	63	0
Playoffs2/2	51	185	3.6	27	3	3	33	11.0	19	0
2010 (Min) 15/15	283	1,298	4.6	80t	12	36	341	9.5	34	1
2011 (Min) 12/12	208	970	4.7	54	12	18	139	7.7	22	1
2012 (Min)16/16	348	2,097	6.0	82t	12	40	217	5.4	20	1
Playoffs 1/1	22	99	4.5	18	0	1	8	8.0	8	0
2013 (Min)14/14	279	1,266	4.5	78t	10	29	171	5.9	22	1
2014 (Min)1/1	21	75	3.6	17	0	2	18	9.0	9	0
2015 (Min)16/16	327	1,485	4.5	80t	11	30	222	7.4	49	0
Playoffs 1/1	23	45	2.0	13	0	2	13	6.5	8	0
2016 (Min)2/2	31	50	1.6	9	0	2	7	3.5	7	0
Total 122/115	2,412	11,725	4.9	82t	97	240	1,944	8.1	63	5
Playoffs 5/5	116	412	3.6	40t	5	6	54	9.0	19	0

VICUOEE	RETURNS
KICKOFF	RETURNS

Year No.	Yds.	Avg.	Lg	TD
2007 (Minn) 16	412	25.8	53	0
2008 (Minn)1	16	16.0	16	0
Playoffs1	20	20.0	20	0
Total 17	428	25.2	53	0
Playoffs 1	20	20.0	20	0

SINGLE-GAME CAREER HIGHS

Rushing Attempts35 vs. Chicago, 12/1/13
Rushing Yards296 vs. San Diego, 11/4/07
Long Rush 82t at GB, 12/2/12; at St.L , 12/16/12
Rushing TDs35x, last vs. Arizona, 10/9/11
Receptions7 at Washington, 10/14/12
Receiving Yards76 at Carolina, 10/30/11
Receiving TD15x, last at Detroit, 9/8/13
Long Reception63 at Carolina, 12/20/09
Kickoff Returns 4 at Chicago, 10/14/07
Kickoff Return Yds 128 at Chicago, 10/14/07
Long Kickoff Return53 at Chicago, 10/14/07

CARRYING THE LOAD

Adrian Peterson's 96.1 yards per game and his yards per carry ranks among all-time leaders with a minimum of 1,000 attempts.

NFL CAREER YARDS PER CARRY (MIN. 1,000 ATT	EMPTS)
PLAYER, ATT/YDS	AVG
Jamaal Charles, 1,332 att/7,260 yds	5.45
Jim Brown, 2,539 att/12,312 yds	5.22
Barry Sanders, 3,062 att/15,269 yds	4.99
Adrian Peterson, 2,412 att/11,725 yds	4.86

BIG-PLAY POTENTIAL

Adrian Peterson has showcased his ability to change games by running the ball, catching passes and fielding returns.

PETERSON'S LONGEST PLAYS (& Int'l S	eries)
OPPONENT	PLAY
@ St. Louis, 12/16/12	82t rush
@ Green Bay, 12/2/12	82t rush
vs. Detroit, 9/26/10	80t rush
@ Oakland, 11/15/15	80t rush
@ Detroit, 9/8/13	78t rush
@ Detroit, 10/25/15	75 rush
@ Seattle, 11/4/12	74 rush
at Chicago, 10/14/07	73t rush
vs. NY Giants, 12/28/08	67t rush
at Chicago,10/14/07	67t rush
vs. Tampa Bay, 10/25/12	64t rush
at Cleveland, 9/13/09	
vs. San Diego, 11/4/07	64t rush
at Carolina, 12/20/09	63 reception
vs. Detroit, 11/11/12	61t rush
vs. Atlanta, 9/9/07	60t reception
vs. Pittsburgh, 9/29/13 &	60t rush
vs. Chicago, 11/30/08	59 rush
vs. Baltimore, 10/18/09	58 rush
vs. Green Bay, 9/30/07	55 rush
at Chicago, 10/19/08	54t rush
vs. Green Bay, 10/23/11	54 rush
at Chicago, 10/14/07	.53 kickoff return
@ St. Louis, 12/16/12	52 rush
@ Dallas, 11/1/13	52 rush
vs. Chicago, 12/9/12	
vs. Green Bay, 9/30/07	. 51 kickoff return

A.D. FOR THE TD

Adrian Peterson cracked the NFL's top-10 all time in career rushing TDs with 97. He's poised to rush for his 100th career TD in 2016, a feat accomplished by only 8 NFL players.

NFL CAREER RUSHING TDs

TDs
164
145
123
110
106
104
100
100
99
97
91
91

RACKING UP THE RECORDS

Adrian Peterson has notched 6 games of 200+ yards, a feat only achieved once by any other Viking.

, , , , , , , , , , , , , , , , , , , ,
VIKINGS SINGLE-GAME RUSHING YARDS
PLAYER, GAMEYARDS
Adrian Peterson, vs. San Diego, 11/4/07296
Adrian Peterson, at Chicago, 10/14/07 224
Adrian Peterson, at St. Louis, 12/16/12212
Adrian Peterson, vs. Chicago, 12/1/13
Adrian Peterson, at Green Bay, 12/2/12210
Adrian Peterson, at Oakland, 11/15/15203
Chuck Foreman, at Philadelphia, 10/24/76200
Adrian Peterson, vs. Green Bay, 12/30/12199
* * * *
PETERSON'S RUSHING YARDS/NFL RANK
SEASONYARDS/NFL RANK
2007
2008
2009
2010
2011970/#18
20122,097/#1
2013 1 266/#5

PETERSON'S 100+ RUSHING GAMES (49 Reg S	ieason, 1 Playoff)
GAME (+-starts; *-playoffs; &-Int'l Series)	YARDS-ATT-TD
vs. Atlanta, 9/9/07	103-19-0
@ Kansas City, 9/23/07+	102-25-1
vs. Green Bay, 9/30/07	112-12-0
@ Chicago, 10/14/07+	224-20-3
vs. San Diego, 11/4/07+	296-30-3
vs. Detroit, 12/2/07+	116-15-2
@ Green Bay, 9/8/08+	
vs. Indianapolis, 9/14/08+	160-29-0
vs. Detroit, 10/12/08+	111-25-0
@ Chicago, 10/19/08+	
vs. Houston, 11/2/08+	139-25-1
vs. Green Bay, 11/9/08+	
vs. Chicago, 11/30/08+	
@ Detroit, 12/7/08+	105-22-0
@ Arizona, 12/14/08+	
vs. NY Giants, 12/28/08+	
@ Cleveland, 9/13/09+	
vs. Baltimore, 10/18/09+	
vs. Detroit, 11/15/09+	
@ New Orleans, 1/24/10*+	
vs. Miami, 9/19/10+	
vs. Detroit, 9/26/10+	
@ Green Bay, 10/24/10+	
vs. Buffalo, 12/5/10+	
@ Philadelphia, 12/28/10+	
vs. Tampa Bay, 9/18/11+	
vs. Arizona, 10/9/11+	
vs. Green Bay, 10/23/11+	
@ Detroit, 9/30/12+	
vs. Arizona, 10/21/12+	
vs. Tampa Bay, 10/25/12+	
@ Seattle, 11/4/12+	
vs. Detroit, 11/11/12+	
@ Chicago, 11/25/12+	
@ Green Bay, 12/2/12+	
vs. Chicago, 12/9/12+	
@ St. Louis, 12/16/12+	
vs. Green Bay, 12/30/12+	
@ Chicago, 9/15/13+vs. Pittsburgh, 9/29/13+ &	
@ Dallas, 11/3/13+	
@ Green Bay, 11/24/13+	
vs. Chicago, 12/1/13+	
vs. Detroit, 9/20/15+	
vs. San Diego, 9/27/15+	
@ Chicago, 11/1/15+	
vs. St. Louis, 11/8/15+	
@ Oakland, 11/15/15+	
@ Atlanta, 11/29/15+	
vs. NY Giants, 12/27/15+	
v3. (v) Gialit3, (2/2// IJT	22-104-1

PETERSON'S TOUCHDOWNS
Game (*playoffs, &International Series in London) Play
vs. Atlanta, 9/9/07
@ Kansas City, 9/23/07
@ Chicago, 10/14/07 67 run, 73 run, 35 run
@ Dallas, 10/21/0720 run
vs. San Diego, 11/4/071 run, 64 run, 46 run
vs. Detroit, 12/2/0716 run, 13 run
vs. Chicago, 12/17/071 run, 8 run
@ Green Bay, 9/8/08
@ Tennessee, 9/28/0828 run, 3 run
@ Chicago, 10/19/081 run, 54 run
vs. Houston, 11/2/081 run
vs. Green Bay, 11/9/0829 run
@ Jacksonville, 11/23/0816 run
vs. Chicago, 11/30/081 run
vs. NY Giants, 12/30/08 67 run
vs. Philadelphia, 1/4/09*40 run, 3 run
@ Cleveland, 9/13/091 run, 1 run, 64 run
@ Detroit, 9/20/09
vs. Green Bay, 10/5/091 run
@ St. Louis, 10/11/095 run, 7 run
@ Pittsburgh, 10/25/09
@ Green Bay, 11/1/091 run
vs. Detroit, 11/15/0922 run, 1 run
vs. Chicago, 11/29/095 run
vs. Cincinnati, 12/13/091 run, 3 run
@ Carolina, 12/20/094 run
@ Chicago, 12/28/091 run, 1 run
vs. NY Giants, 1/3/101 run
@ New Orleans, 1/24/10*19 run, 1 run, 2 run
vs. Miami, 9/19/101 run
vs. Detroit 9/26/10 6 run, 80 run
vs. Dallas, 10/17/101 run
@ Green Bay, 10/24/101 run
@ New England, 10/31/101 run
vs. Arizona, 11/7/1012 pass from B. Favre, 4 run
@ Washington, 11/28/10 5 run
vs. Buffalo, 12/5/102 run, 3 run, 43 run
@ Philadelphia, 12/28/101 run
vs. Tampa Bay, 9/18/11 1 run, 9 run
vs. Detroit, 9/25/11
vs. Arizona, 10/9/114 run, 24 run, 14 run
@ Chicago, 10/16/114 run
vs. Green Bay, 10/23/111 run
@ Carolina, 10/30/11 19 pass from C. Ponder, 9 run
@ Green Bay, 11/14/11 3 run
vs. Oakland, 11/20/1112 run
@ Washington, 12/24/111 run
vs. Jacksonville, 9/9/123 run, 2 run
vs. Arizona, 10/21/1213 run
vs. Tampa Bay, 10/25/1264 run
@ Seattle, 11/4/121 run, 4 run
vs. Detroit, 11/11/1261 run
@ Green Bay, 12/2/12
vs. Chicago, 12/9/12
@ St. Louis, 12/16/1282 run
vs. Green Bay, 12/30/127 run, 2 pass from Ponder
@ Detroit, 9/8/13 78 run, 4 run, 4 pass from Ponder
vs. Cleveland, 9/22/132 run
vs. Pittsburgh, 9/29/13660 run, 7 run
vs. Green Bay, 10/27/138 run
@ Dallas, 11/3/13
vs. Washington, 11/7/1318 run, 1 run
@ Green Bay, 11/24/131 run
vs. San Diego, 9/27/152 run, 43 run
@ Denver, 10/4/1548 run
vs. St. Louis, 11/8/15 6 run
@ Oakland, 11/15/15
vs. Green Bay, 11/22/15
@ Atlanta, 11/29/151 run, 35 run
@ Arizona, 12/10/15 9 run
vs. NY Giants, 12/27/152 run
@ Green Bay, 1/3/16 3 run
Total107 (102 regular season- 97 rushing, 5 receiving)

TETERSON'S CRITECH GRIPLE DT GRIPLE (SE		RUSHING				VING				
2007Att.	Yards	Avg.	Long	TD	No.	Yards	Avg.	Long	TD	
9/9Atlanta19	103	5.4	15	0	1	60	60.0	60t	1	
9/16 @ Detroit*20	66	3.3	11	0	4	52	13.0	24	0	
9/23 @ Kansas City* 25	102	4.1	16	1	3	48	16.0	35	0	
9/3012	112	9.3	55	0	1	6	6.0	6	0	
10/14@ Chicago*20	224	11.2	73t	3	1	9	9.0	9	0	
10/21 @ Dallas	63	5.3	20t	1	1	12	12.0	12	0	
10/28 Philadelphia*20	70	3.5	17	0 3	0 1	0 19	0.0	0	0	
11/4 San Diego*	296 45	9.9 4.1	64t 12	0	3	14	19.0 4.7	19 11	0 0	
11/18 Oakland		4.1	12	U	3	14	4.7	- 11	U	
11/25 @ NY Giants										
12/2Detroit*15	116	7.7	28	2	1	10	10.0	10	0	
12/9 @ San Francisco 14	3	0.2	4	0	0	0	0.0	0	0	
12/17 Chicago*20	78	3.9	28	2	1	17	17.0	17	0	
12/23 Washington*9	27	3.0	18	0	2	21	10.5	14	0	
12/30 @ Denver11	36	3.3	8	0	0	0	0.0	0	0	
Totals GP/GS: 14/9 238	1,341	5.6	73t	12	19	268	14.1	60t	1	
2008Att.	Yards	Avg.	Long	TD	No.	Yards	Avg.	Long	TD	
9/8@ Green Bay*19	103	5.4	34	1	1	11	11.0	11	0	
9/14 Indianapolis* 23	160	5.5	29	0	4	20	5.0	13	0	
9/21 Carolina* 17	77	4.5	14	0	0	0	0.0	0	0	
9/28 @ Tennessee* 18	80	4.4	28t	2	4	21	5.3	8	0	
10/6 @ New Orleans* 21	32	1.5	7	0	1	9	9.0	9	0	
10/12 Detroit*	111	4.4	13	0	1	-5	-5.0	-5	0	
10/19@ Chicago*	121	5.5	54t	2	1	9	9.0	9	0	
11/2 Houston*	139	5.6	40	1	0	0	0.0	0	0	
11/9 Green Bay*	192	6.4	29t	1 0	3 1	33 3	11.0	16 3	0	
11/16 @ Tampa Bay* 19 11/23 @ Jacksonville 17	85 80	4.5 4.7	22 21	1	0	0	3.0 0.0	0	0	
11/30 Chicago*	131	4.7	59	1	2	- 1	-0.5	1	0	
12/7@ Detroit*22	105	4.8	25		1	15	15.0	15	0	
12/14 @ Arizona*	165	5.9	32	0	0	0	0.0	0	0	
12/21 Atlanta*22	76	3.5	17	0	2	16	8.0	11	0	
12/3012	103	4.9	67t	1	0	0	0.0	0	0	
Totals GP/GS: 16/15 363	1,760	4.8	67t	10	21	125	6.0	16	0	
PLAYOFFS										
1/4/09 Philadelphia20	83	4.2	40t	2	0	0	0.0	0	0	
2009Att.	Yards	Avg.	Long	TD	No.	Yards	Avg.	Long	TD	
9/13@ Cleveland*25	180	7.2	64t	3	1	18	18.0	18	0	
9/20 @ Detroit* 15	92	6.1	27t	1	4	24	6.0	11	0	
9/27 San Francisco* 19	85	4.5	35	0	2	14	7.0	9	0	
10/5 Green Bay*25	55	2.2	12	1	1	0	0.0	0	0	
10/11 @ St. Louis*	63	4.5	15	2	2	6	3.0	9	0	
10/18 Baltimore*	143	6.5	58	0	4	23	5.8	10	0	
10/25 @ Pittsburgh	69 97	3.8 3.9	19 33	1 1	4 1	60 44	15.0 44.0	29 44	0	
11/15Detroit*18	133	7.4	43	2	2	10	5.0	11	0	
11/22 Seattle*24	82	3.4	16	0	4	16	4.0	11	0	
11/29 Chicago*25	85	3.4	15	1	2	18	9.0	14	0	
12/6 @ Arizona*13	19	1.5	11	0	6	46	7.7	21	0	
12/13 Cincinnati*26	97	3.7	15	2	3	40	13.3	28	0	
12/20 @ Carolina* 12	35	2.9	10	1	3	73	24.3	63	0	
12/28@ Chicago*24	94	3.9	10	2	3	43	14.3	16	0	
1/3/10 NY Giants*9	54	6.0	23	1	1	1	1.0	1	0	
Totals GP/GS: 16/15314	1,383	4.4	64t	18	43	436	10.1	63	0	
PLAYOFFS				_			46.5		_	
1/17/10 Dallas*26	63	2.4	11	0	1	19	19.0	19	0	
1/24/10 @ New Orleans* 25	122	4.9	27	3	2	14	7.0	11	0	
Totals GP/GS: 2/251	185	3.6	27	3	3	33	11.0	19	0	

		RUSHING					RECEIV	VING	
2010Att.	Yards	Avg.	Long	TD	No.	Yards	Avg.	Long	TD
9/9 @ New Orleans* 19	87	4.6	14	0	3	14	4.7	11	0
9/19 Miami* 28	145	5.2	23	1	5	41	8.2	16	0
9/26 Detroit* 23	160	7.0	80t	2	5	30	6.0	17	0
10/11 @ NY Jets*18	88	4.9	30	0	1	20	20.0	20	0
10/17 Dallas*24	73	3.0	15	1	1	-2	-2.0	-2	0
10/24@ Green Bay* 28	131	4.7	17	1	2	41	20.5	26	0
10/31 @ New England*25	92	3.7	9	1	5	50	10.0	25	0
11/7 Arizona*	81	5.4	30	1	4	63	15.8	33	1
11/14 @ Chicago*	51	3.0	20	0	4	24	6.0	8	0
11/2114	72	5.1	25	0	1	16	16.0	16	0
11/28 @ Washington*6	36	6.0	14	0 3		34	34.0	34	0
12/5Buffalo*16 12/13NY Giants*14	107	6.7	43t 7	0	1 0	1 0	1.0	1 0	0
12/20 Chicago	26	1.9	,	U	U	U	0.0	U	U
12/28@ Philadelphia* 22	118	5.4	27	1	1	11	11.0	11	0
1/2/11 @ Detroit*14	31	2.2	10	0	2	-2	-1.0	6	0
Totals GP/GS: 15/15 283	1,298	4.6	80t	12	36	341	9.5	34	1
Totals 203	1,230	4.0	001	12	30	341	5.5	34	
2011Att.	Yards	Avg.	Long	TD	No.	Yards	Avg.	Long	TD
9/11 @ San Diego* 16	98	6.1	46	0	2	6	3.0	4	0
9/18 Tampa Bay* 25	120	4.8	19	2	2	21	10.5	10	0
9/25 Detroit*17	78	5.0	43	1	4	19	4.8	7	0
10/2 @ Kansas City*23	80	3.5	14	0	1	3	3.0	3	0
10/9 Arizona* 29	122	4.2	24	3	0	0	0.0	0	0
10/16 @ Chicago*12	39	3.3	8	1	1	0	0.0	0	0
10/23 Green Bay*24	175	7.3	54	1	1	0	0.0	0	0
10/30@ Carolina*20	83	4.1	15	1	5	76	15.2	22	1
11/1414	51	3.6	13	1	0	0	0.0	0	0
11/20 Oakland*6	26	4.3	12t	1	0	0	0.0	0	0
11/27 @ Atlanta 12/4 Denver									
12/11 @ Detroit									
12/18 New Orleans*10	60	6.0	39	0	0	0.0	0	0	0
12/24 @ Washington* 12	38	3.2	12	1	2	14	7.0	9	0
1/1/12 Chicago					-		7.0	,	J
Totals GP/GS: 12/12 208	970	4.7	54	12	18	139	7.7	22	1
2042						w 1			
2012MINNESOTAAtt. 9/9	Yards	Avg.	Long	TD	No.	Yards	Avg.	Long	TD
9/16 @ Indianapolis* 16	84 60	4.9 3.8	20 6	2 0	1 3	3 20	3.0 6.7	3 20	0
9/23 San Francisco*25	86	3.4	20	0	2	21	10.5	12	0
9/30@ Detroit*21	102	4.9	18	0	4	20	5.0	9	0
10/7 Tennessee*	88	5.2	34	0	3	15	5.0	10	0
10/14 @ Washington* 17	79	4.6	32	0	7	50	7.1	18	0
10/21 Arizona*	153	6.7	27	1	2	6	3.0	4	0
10/25 Tampa Bay* 14	123	8.2	64t	1	1	4	4.0	4	0
11/4 @ Seattle*17	182	10.7	74	2	3	11	3.7	5	0
11/11 Detroit* 27	171	6.3	61t	1	3	5	1.7	6	0
11/25 @ Chicago*18	108	6.0	23	0	6	30	5.0	9	0
12/2@ Green Bay*21	210	10.0	82t	1	1	10	10.0	10	0
12/9Shicago*31	154	5.0	51	2	2	16	8.0	14	0
12/16@ St. Louis*24	212	8.8	82t	1	0	0	0.0	0	0
12/23@ Houston*25	86	3.4	21	0	1	4	4.0	4	0
12/30 Green Bay*34	199	5.9	28	1	1	2	2.0	2t	1
Totals GP/GS: 16/16 348	2,097	6.0	82t	12	40	217	5.4	20	1
PLAYOFFS									
1/5/13@ Green Bay*22	99	4.5	18	0	1	8	8.0	8	0

		RUSHING					RECEIVING		
2013Att.	Yards	Avg.	Long	TD	No.	Yards	Avg.	Long	TD
9/8 @ Detroit*	93	5.2	78t	2	4	18	4.5	9	1
9/15 @ Chicago*	100	3.8	36	0	1	7	7.0	7	0
9/22Cleveland*25	88	3.5	9	1	6	27	4.5	7	0
9/29 Pittsburgh*	140	6.1	60t	2	0	0	0.0	Ó	0
10/13 Carolina*10	62	6.2	31	0	3	21	7.0	11	0
10/21 @ NY Giants*	28	2.2	8	0	2	28	14.0	22	0
10/27 Green Bay*13	60	4.6	17	1	3	23	7.7	13	0
11/3 @ Dallas* 25	140	5.6	52	1	3	37	12.3	19	0
11/7 Washington*20	75	3.8	18	2	2	2	1.0	5	0
11/17 @ Seattle*	65	3.0	13	0	0	0	0.0	0	0
11/24 @ Green Bay* 32	146	4.6	22	1	1	2	2.0	2	0
12/1 Chicago*	211	6.0	23	0	2	0	0.0	2	0
12/8 @ Baltimore*7	13	1.9	4	0	1	4	4.0	4	0
12/15 Philadelphia		1.5	4	U	'	4	4.0	4	U
12/15 Prinauerpina	45	4.1	11	0	1	2	2.0	2	0
		4.1	11	0	1	2	2.0	2	0
12/29 Detroit		4.5	704	10	20	474			
10tals GP/GS: 14/14 2/9	1,266	4.5	78t	10	29	171	5.9	22	1
2014Att.	Yards	Avg.	Long	TD	No.	Yards	Avg.	Long	TD
9/7 @ St. Louis* 21	75	3.6	17	0	2	18	9.0	9	0
9/14 New England	INACTIVE								
9/21-12/7	EXEMPT/CO	OMMISION	IERS PERM	IISSION	l				
12/14-12/28	SUSPENDE	ס							
Totals GP/GS: 1/121	75	3.6	17	0	2	18	9.0	9	0
		RUSHING					RECEIVING		
2015Att.	Yards	Avg.	Long	TD	No.	Yards	Avg.	Long	TD
9/14 @ San Francisco* 10	31	3.1	9	0	3	21	7.0	17	0
9/20 Detroit*	134	4.6	25	0	2	58	29.0	49	0
9/27 San Diego* 20	126	6.3	43t	2	0	0	0.0	0	0
10/4 at Denver* 16	81	5.1	48t	1	4	13	3.3	9	0
10/18 Kansas City*26	60	2.3	23	0	1	-3	-3.0	-3	0
10/25 @ Detroit* 19	98	5.2	75	0	3	12	4.0	11	0
11/1@ Chicago*20	103	5.2	12	0	2	6	3.0	5	0
11/8 St. Louis* 29	125	4.3	15	1	2	18	9.0	9	0
11/15 @ Oakland*26	203	7.8	80t	1	2	13	6.5	16	0
11/22 Green Bay* 13	45	3.5	11	1	2	16	8.0	10	0
11/29 @ Atlanta*29	158	5.4	35t	1	2	29	14.5	18	0
12/6 Seattle* 8	18	2.3	5	0	4	6	1.5	3	0
12/10 @ Arizona*23	69	3.0	21	1	1	17	17.0	17	0
	63	3.5	10	0	0	0	0.0	0	0
12/27 NY Giants* 22	104	4.7	39	1	1	15	15.0	15	0
1/3/16 @ Green Bay*	67	3.5	10	1	1	1	1.0	1	0
Totals GP/GS: 16/16327	1,485	4.5	80t	11	30	222	7.4	49	0
PLAYOFFS	.,	-			30				-
1/10/16 Seattle*23	45	2.0	13	0	2	13	6.5	8	0

	F	USHING				RI	CEIVING		
2016Att.	Yards	Avg.	Long	TD	No.	Yards	Avg.	Long	TD
9/11 @ Tennessee* 19	31	1.6	9	0	0	0	0.0	0	0
9/18 vs. Green Bay*12	19	1.6	5	0	2	7	3.5	7	0
9/25@ CarolinaINJU	JRED RES	ERVE							
10/3vs. NY GiantsINJU	JRED RES	ERVE							
10/9vs. HoustonINJU	JRED RES	ERVE							
10/23 @ PhiladelphiaINJU	JRED RES	ERVE							
10/31 @ Chicago									
11/6vs. Detroit									
11/13 @ Washington									
11/20 vs. Arizona									
11/24 @ Detroit									
12/1vs. Dallas									
12/11 @ Jacksonville									
12/18 vs. Indianapolis									
12/24 @ Green Bay									
1/1/17 vs. Chicago									
Totals GP/GS: 2/231	50	1.6	9	0	2	7	3.5	7	0

PETERSON POWERS ON

Adrian Peterson continues to move up the NFL's all-time rushing yardage list and passing players he admired and watched as a youngster. Peterson currently ranks 16th all-time

RB, SEASUNS	YAKUS
1) Emmitt Smith, 1990-2004 (15)	18,355
2) Walter Payton, 1975-87 (13)	16,726
3) Barry Sanders, 1989-98 (10)	
4) Curtis Martin, 1995-2005 (11)	14,101
5) LaDainian Tomlinson, 2001-11 (11)	13,684
6) Jerome Bettis, 1993-2005 (13)	13,662
7) Eric Dickerson, 1983-93 (11)	13,259
8) Tony Dorsett, 1977-88 (12)	12,739
9) Frank Gore, 2005-2016* (12)	12,710
10) Jim Brown, 1957-65 (9)	12,312
11) Marshall Faulk, 1994-2005 (12)	12,279
12) Edgerrin James, 1999-2009 (11)	12,246
13) Marcus Allen, 1982-97 (16)	12,243
14) Franco Harris, 1972-84 (13)	12,120
15) Thurman Thomas, 1988-2000 (13)	12,074
16) Adrian Peterson, 2007-16* (10)	11,725
17) Fred Taylor, 1998-2010 (13)	11,695
18) Steven Jackson, 2004-15 (12)	11,438
19) John Riggins, 1971-85 (14)	11,352
20) Corey Dillon, 1997-2006 (10)	11,241

PLOWING UP THE RECORD BOOK

Adrian Peterson's 102 career TDs ranks 20th in NFL history and he is closing in on the Vikings franchise TD record of 110 held by Pro Football Hall of Famer Cris Carter.

NFL CAREER TDs

NEL CAREER 105	
Player, Years	TDs (rush/rec/return)
1) Jerry Rice	208 (10/197/1)
2) Emmitt Smith	175 (164/11/0)
3) LaDainian Tomlinson	162 (145/17/0)
4) Randy Moss	157 (0/156/1)
5) Terrell Owens	
6) Marcus Allen	145 (123/21/0)
7) Marshall Faulk	
8) Cris Carter	131 (0/131/0)
9) Marvin Harrison	128 (0/128/0)
10) Jim Brown	126 (106/20/0)
11) Walter Payton	125 (110/15/0)
12) John Riggins	116 (104/12/0)
13) Lenny Moore	113 (63/48/2)
14) Shaun Alexander	112 (100/12/0)
15) Tony Gonzalez	111 (0/111/0)
16t) Antonio Gates	109 (0/109/0)
16t) Barry Sanders	109 (99/10/0)
18t) Tim Brown	
18t) Don Hutson	105 (3/99/3)
20) Adrian Peterson	102 (97/5/0)



The annual Vikings Children's Fund golf outing at The Meadows at Mystic Lake in June 2016 featured a star-studded lineup. Adrian Peterson was surrounded by fellow Vikings legends (L-R) John Randle, Keith Millard, Scott Studwell, Greg Coleman, Henry Thomas, Doug Sutherland and Chris Doleman.



JABARI PRICE #25

POSITION: CORNERBACK **HEIGHT/WEIGHT:** 5-11/200 **DOB:** 8-31-92

HOMETOWN: POMPANO BEACH, FL

COLLEGE: NORTH CAROLINA ACQUIRED: D7c (#225) '14 NFL SEASON: 3 VIKINGS SEASON: 3

2016 GP/GS

Career GP/GS 14/0 Playoffs GP/GS 0/0

- Did not see game action in 2015, placed on injured reserve on 10/27/15.
- High school teammate with Arizona Cardinals standout Patrick Peterson at Ely High in Pompano Beach, FL.

OFF THE FIELD Took part in "The Walk of Hearts" in June 2016, a 1,000+ mile walk from Pompano Beach, FL to Washington, DC to help end childhood obesity...Majored in exercise and sport science, earning his degree in December 2013...High school teammates with Arizona Cardinals standout Patrick Peterson...Attended same high school as former Golden Gophers and Vikings DB Tyrone Carter.

PRO Placed on Injured Rerserve on 9/3/16 after suffering an injury in the final preseason game vs. Los Angeles (8/28/16)... Placed on Vikings injured reserve on 10/27/15, ending his season...The final pick of the Vikings 2014 Draft class...Was 1 of 3 DBs drafted by the Vikings in 2014 as the club used 7 of its 10 draft picks on the defensive side of the ball...The 1st North Carolina CB drafted since 2004...Selected with 225th overall selection, a pick obtained in trade of draft picks with Carolina.

2016 Placed on Injured Reserve on 9/3.

2015 Did not see game action during his 2nd NFL season... Spent opening 2 weeks on suspened list and the next 4 weeks inactive for game day...Suffered injury and went on injured reserve on 10/27, ending his season. 2014 Saw action in 14 games during his rookie season... Played in season opener at St. Louis (9/7) on defense and special teams and had season-high 4 tackles... Notched 2 tackles at New Orleans (9/21)...Had career-best 2 ST stops at Buffalo (10/19)...Had a special teams stop at Detroit (12/14).

COLLEGE Started final 24 games of his career at LCB for the Heels...Named Honorable Mention All-ACC as a senior...Started all 13 games at LCB as a senior...Ranked 4th on team in 2013 with 80 tackles...Notched career-high 10 tackles against Miami as a senior...Started all 11 games at LCB as a junior and ranked 3rd on team with 76 tackles...Had lone career sack and 8 tackles in win over East Carolina as a junior, earning ACC Defensive Back of the Week for the game...Played in all 13 games as a true freshman and started the final 4 games at RCB.

PREP Honored as 2nd-Team All-State Class 5A and earned All-Broward County honors as a senior at Ely High in Pompano Beach...Helped squad advance to the Class 5A regionals where the team nearly upset national #1 team 5t. Thomas Aquinas... Standout at CB and S...Ran track, excelling in 400m and 4x100 relay...Helped team win 4x100 state championship as a senior.

PRICE'S NFL TOTALS

							Special			
YearGP/GS	Solo	Asst.	Total	Sacks	INTs	PBU	TFL	QВН	FF/FR	Teams
2014 (Min)14/0	6	0	6	0.0	0	0	0.0	0	0/0	7
2015 (Min)0/0	INJURED RESERVE									
2016 (Min)0/0	IN	INJURED RESERVE								
Total14/0	6	0	6	0.0	0	0	0.0	0	0/0	7

SINGLE-GAME CAREER HIGHS

Tackles	4	at !	St. Louis	5, 9/7/14
Solo Tackles	4	at !	St. Louis	5, 9/7/14
Special Teams Tackles	.2	at	Buffalo,	10/19/14



MyCOLE PRUITT #83

POSITION: TIGHT END **HEIGHT/WEIGHT:** 6-2/258

DOB: 3-24-92

HOMETOWN: ST. LOUIS, MO

Playoffs GP/GS

COLLEGE: SOUTHERN ILLINOIS ACQUIRED: D5a (#143) '15 NFL SEASON: 2 VIKINGS SEASON: 2

2016 GP/GS2/0

Career GP/GS
18/3

season with Vikings in 2015.

2/0 18/3 1/1
• Started 3 times and played in every game during rookie

The 1st player from Southern Illinois the Vikings have drafted in franchise history.

OFF THE FIELD Earned degree in industrial technology in December 2014...Attended same high school, Kirkwood High, as NFL WR Jeremy Maclin...Was a 4-year honor roll student in high school...Shares the same college alma mater as Vikings General Manager Rick Spielman.

PRO Made 3 starts during rookie campaign with Vikings in 2015...The 1st player drafted by the Vikings from Southern Illinois...Highest-drafted SIU player since NY Giants selected Brandon Jacobs in the 4th round of the 2005 Draft...Selected by Vikings with their 1st pick in the 5th round (#143) in 2015.

2016 Cut from the active roster on (11/8) and added to the practice squad on (11/10)...Inactive vs. Detroit (11/6), at Chicago (10/31) and at Philadelphia (10/23)...Left game vs. Houston (10/9) with a knee injury...Saw his 1st action of the season vs. NY Giants (10/3) and caught his 1st pass of the season for 7 yards...inactive at Tennessee (9/11), vs. Green Bay (9/18) and at Carolina (9/25)...

2015 Played in every game, including Wild Card Playoff, as a rookie for Vikings as the club won the NFC North for the 1st time since 2009...Started 1st career game at Oakland (11/15)... Caught 1st career pass at Detroit (10/25), a 13-yarder from Teddy Bridgewater...Had season-high 2 catches in 3 games on the season: at Chicago (11/1), at Oakland (11/15) and at Arizona (12/10)...Notched season-high 36 receiving yards at Arizona (12/10), including a season-long 32-yarder.

COLLEGE Capped record-setting career at SIU as a 2-time consensus 1st-Team All-America choice and 3-time 1st-Team All-MVFC choice...Set SIU record for career receptions (221),

single-season record for receptions (81) and ranks 2nd in school history in receiving yards (2,601) and receiving TDs (25)... Caught a pass in 43 of 44 career games...Set Missouri Valley Football Conference record for a TE in catches, receiving yards and TDs...Earned spot as the best TE in MVFC history as part of the 30-year conference anniversary...As a senior, set SIU school record with 81 catches...Earned 1st-Team All-America by Associated Press, AFCA and Walter Camp...Led MVFC with 81 catches and had 13 TDs en route to 2nd-straight 1st-Team All-Conference honors...Named 1st-Team All-America by Associated Press and AFCA as a junior...Missed final 2 games of junior season with broken leg...Started all 11 games as a sophomore in 2012...Named Honorable Mention All-Conference in 2011 and earned spot on MVFC All-Newcomer Team... Redshirted in 2010.

PREP Standout DE and TE at Kirkwood High in St. Louis...
Named All-Conference 3 times at DE and as a senior at TE...
Helped team advance to state playoffs as a sophomore and
junior...Played on basketball and volleyball teams...Helped
basketball team to 2008-09 district title.

PRUITT'S NFL TOTALS

	RECEIVING							
Year GP/GS	No.	Yds.	Avg.	Lg	TD			
2015 (Min)16/3	10	89	8.9	32	0			
Playoffs1/1	2	22	11.0	18	0			
2016 (Min)2/0	1	7	7.0	7	0			
Totals18/3	11	96	8.7	32	0			
Playoffs 1/1	2	22	11 0	18	п			

SINGLE-GAME CAREER HIGHS



MyCole Pruitt and teammates joined to pack meals for Second Harvest Heartland in a program almed at reducing hunger among senior citizens in the Twin Cities community.

PRUITT'S CAREER GAME BY GAM	IES							
2015 MINNESOTA No.	Yards	Avg.	Long	TD	2016 MINNESOTA No. Yards	Avg.	Long	TD
9/14 @ San Francisco 0	0	0.0	0	0	9/11 @ Tennessee INACTIVE			
9/20 Detroit 0	0	0.0	0	0	9/18 vs. Green Bay INACTIVE			
9/27 San Diego 0	0	0.0	0	0	9/25 @ Carolina INACTIVE			
10/4 at Denver 0	0	0.0	0	0	10/3 vs. NY Giants 7	7.0	7	0
10/18 Kansas City 0	0	0.0	0	0	10/9 vs. Houston 0 0	0.0	0	0
10/25 @ Detroit1	13	13.0	13	0	10/23 @ Philadelphia INACTIVE			
11/1 @ Chicago 2	15	7.5	9	0	10/31 @ Chicago			
11/81	6	6.0	6	0	11/6 vs. Detroit			
11/15 @ Oakland* 2	7	3.5	4	0	11/13 @ Washington			
11/22 Green Bay1	8	8.0	8	0	11/20 vs. Arizona			
11/29 @ Atlanta 0	0	0.0	0	0	11/24 @ Detroit			
12/61	4	4.0	4	0	12/1 vs. Dallas			
12/10 @ Arizona 2	36	18.0	32	0	12/11 @ Jacksonville			
12/20 Chicago* 0	0	0.0	0	0	12/18 vs. Indianapolis			
12/27 NY Giants*0	0	0.0	0	0	12/24 @ Green Bay			
1/3/16 @ Green Bay* 0	0	0.0	0	0	1/1/17 vs. Chicago			
Totals GP/GS: 16/310	89	8.9	13	0	Totals GP/GS: 2/0 7	7.0	7	0
PLAYOFFS								
1/10/16Seattle*2	22	11.0	18	0				



XAVIER RHODES #29

POSITION: CORNERBACK HEIGHT/WEIGHT: 6-1/218 DOB: 6-19-90 HOMETOWN: MIAMI, FL COLLEGE: FLORIDA STATE ACQUIRED: D1b (#25) '13 NFL SEASON: 4 VIKINGS SEASON: 4

2016 GP/GS	Career GP/GS	Playoffs GP/GS
9/9	54/47	1/1

- Has already set a new career high with 4 INTs through 8games in 2016, including 2 vs. Arizona, 11/20/16
- Set Vikings rookie record with 23 passes defensed in 2013, the 2nd-most passes defensed in a season in team history.

PRO Has 4 career INTs...Finished 4th in the NFL, 2nd in the NFC, with 18 passes defensed in 2014...Led team in PBUs during 2013-14 seasons...Started all 16 games as a 2nd-year player...1st NFL interception at Chicago (11/16/14) off Jay Cutler...Started 6 of the 13 games he played as a rookie, missing the final 3 games with ankle injury...Set Vikings rookie record with 23 passes defensed in 2013...Part of the Vikings 3-member 1st-round draft class in 2013, only the 2nd time in team history the team has had 3 picks in the 1st round, the other coming in 1967...Selected #25 overall in 2013 by the Vikings...Declared for NFL Draft after his junior season at FSU...Was the 4th DB in team history selected in the 1st round and the 2nd CB among the 4, joining 2012 pick Harrison Smith in consecutive seasons at DB in 1st round.

2016 Totaled 4 tackles (3 solo) at Detroit (11/24)...Had the best performance of his young career vs. Arizona when he tallied 2 INTS, including 1 returned 100 yards fora score while also contributing 3 total tackles...Posted 6 tackles (2 solo) at Washington (11/13)...Totaled 7 tackles (5 solo) at Detroit (11/6)...Tallied 5 tackles (4 solo) as well as a season-high 3 passes defensed at Chicago (10/31)...1 of 2 players (Yannick Ngakoue, JAX) to have an INT, FF and TFL in the same game in 2016 after totaling 4 tackles, 1 TFL, 1 FF, 1 INT and 2 passes defensed at Philadelphia (10/23)...Had 2 tackles and a pass

defensed vs. Houston (10/9)...Caught 1st INT of the season and helped limit Odell Beckham Jr. to a career low 23 receiving yards on 3 catches vs. NY Giants (10/3)...Started at Carolina (9/25) and had 1 PBU in his return from a knee injury...Inactive at Tennessee (9/11) and vs. Green Bay (9/18).

2015 Started every game in regular season and Wild Card playoff game for NFC North champions...Snared INT off Aaron Rodgers in end zone of game at Lambeau (1/3/16) in regular season finale that gave Vikings the Division title...Helped Vikings rank #5 in NFL in points allowed per game and rank #12 in NFL in passing defense...Part of Vikings defensive backfield that featured 4 players who were 1st-round draft picks- Harrison Smith, Tre Waynes, Terence Newman and Rhodes...Notched season-high 7 tackles at San Francisco (9/14) in season opener and had season-high 3 passes defensed at Arizona (12/10).

2014 Started all 16 games in a breakout season for the 2nd year CB...Worked closely with Head Coach Mike Zimmer and DB coach Jerry Gray...Finished the season with a team-high 18 passes defensed, ranked 4th in the NFL and 2nd in the NFC...A major part in the Vikings pass defense improving to 7th overall in the NFL after being ranked 31st in 2013...Recorded his 1st NFL interception off Jay Cutler at Chicago (11/16)...Tied careerhigh with 4 passes defensed vs. Atlanta (9/28)...Posted 4 games with multiple passes defensed.

2013 Set Vikings rookie record with 23 passes defensed, the 2nd most in team history...Started 6 games and saw action in 13, missing final 3 with ankle injury...Opened game at Green Bay (11/24), ended with season-high 9 tackles and 4 passes defensed...Started consecutive games at Dallas (11/3) and vs. Washington (11/7)...Started NFL debut in season opener at Detroit (9/8) when team opened in nickel defense...Notched season-high 8 tackles, a TFL and PD vs. Green Bay (10/27).

COLLEGE Appeared in 43 games at Florida State, making 38 starts...Was part of teams that went 38-16 during his FSU career...Won the ACC Atlantic Division in 2010 and 2012...Won the ACC Championship in 2012...4-0 in bowl games at FSU with wins at the Gator Bowl, Chick-Fil-A Bowl, Champs Sports

Bowl and the BCS Orange Bowl...Earned 1st-Team All-ACC honors following his junior season...ACC Defensive Rookie of the Year in 2010.

PREP Attended Norland High in Miami, playing RB and WR... Led Norland in both rushing and receiving as a senior, earned Miami Herald All-Dade honors on both offense and defense.

RHODES' NFL TOTALS

	Tacki	les								Special
YearGP/GS	Solo	Asst.	Total	Sacks	INTs	PBU	TFL	QBH	FF/FR	Teams
2013 (Min)13/6	48	13	61	0.0	0	23	2	0	1/0	1
2014 (Min)16/16	43	10	53	0.0	1 (0)	18	3	0	0/0	0
2015 (Min)16/16	55	13	68	0.0	1 (0)	13	6	0	1/0	0
Playoffs1/1	3	0	3	0.0	0	2	0	0	0/0	0
2016 (Min)9/9	24	9	33	0.0	4 (129)	11	1	0	1/0	0
Totals53/46	170	45	215	0.0	6 (129)	65	12	0	3/0	1
Playoffs 1/1	3	0	3	0.0	0	2	0	0	0/0	0

SINGLE-GAME CAREER HIGHS

Tackles	9 at Green Bay, 11/24/13
Solo Tackles	7 3x, last vs. Chicago, 12/1/13
Interception	2 vs. Arizona, 11/20/16
Passes Defensed	4 4x, last vs. Atlanta, 9/28/14
Tackle For Loss	1 13x, last at Detroit, 11/24/16
Forced Fumble	1 3x, last at Philadelphia, 10/23/16
ST Tackle	1 vs. Pittsburgh. 9/29/13

RHODES' INTERCEPTIONS		
GAME	QB	INTs (Yds)
@ Chicago, 11/16/14	Jay Cutler	1 (0)
@ Green Bay, 1/3/16	Aaron Rodgers	1 (0)
vs. NY Giants, 10/3/16	Eli Manning	1 (29)
@ Philadelphia, 10/23/16	Carson Wentz.	1 (0)
vs. Arizona, 11/20/16	Carson Palmer	2 (100)
Total		6 (129)



Xavier Rhodes hosted a Strikes For Kids bowling event in the Twin Cites to raise money to aid education costs for under priveledged college-bound high school seniors. Several Vikings teammates joined in on the cause and for a successful night of fundraising and enjoyment.

U.S. BANK STADIUM SIGNATURE ITEMS

Vikings fans won't have to look far from the field in order to catch instant replays at U.S. Bank Stadium. The stadium boasts two of the best-positioned LED video boards in the NFL. Located in both the east and west end zones, the video boards have been strategically placed as low as possible to eye level to ensure fans can simply shift their eyes from the field to the boards without head movement.

It will be hard for Vikings fans to not notice the video boards as soon as they enter the stadium. The larger of the two boards – manufactured by Daktronics in Redwood Falls, Minn. – measures 120x68, or 8,160 square feet. Placed on the west side of the stadium just beyond the five large pivoting glass doors, the board is 13 times larger than the Metrodome video boards.



NORTH 6 SOUTH METRODOME BOARDS 646 SQ FT NEW STADIUM EAST BOARD 4.400 SQ FT



TRE ROBERSON #36

POSITION: CORNERBACK
HEIGHT/WEIGHT: 6-0/200
DOB: 10-22-92
HOMETOWN: INDIANAPOLIS. IN

COLLEGE: ILLINOIS STATE ACQUIRED: UDFA '16 NFL SEASON: R VIKINGS SEASON: R

2016 GP/GS

Career GP/GS 0/0 Playoffs GP/GS 0/0

- Signed to the Vikings practice squad after being released during final cuts.
- · Making the transition from college QB to CB with the Vikings.

OFF THE FIELD Majored in kinesiology/health and aspires to a career in athletic strength and conditioning....Grandfather, Larry Highbaugh, played DB and ran track at Indiana (1968-71), where he won the Big Ten 100, 220, long jump and sprint relay at the conference meet before going on to briefly play with the Dallas Cowboys before going on to a CFL Hall of Fame career with Edmonton.

PRO Signed as an UDFA following the 2016 NFL Draft...Joined the Vikings practice squad after being released during final cuts and has been let go and brought back multiple times.

2016 Member of the Vikings practice squad.

COLLEGE Played final 2 college seasons at Illinois State (FCS) after transferring from Indiana (2011-13)...Helped Illinois State climb to national prominence, guiding team to 2014 FCS National Championship game as a junior in his 1st season on campus, facing NDSU in the title game, throwing for 3 TDs and rushing for another in the 29-27 loss...Named 1st-Team All-Missouri Valley Conference as a senior in 2015, accounting for 29 total TDs (18 passing, 11 rushing)...Started 12 of 13 games at QB as a senior and led the FCS in yards per completion (18.7), finishing season with 2,225 passing yards and 777 rushing yards...Tabbed as MVC Newcomer of the Year in 2014 and earned 1st-Team All-Conference honors...Tallied 3,221 yards on 208-of-359 attempts (57.9%) with 30 TDs and 10 INTs and ran for 1,029 yards with 11 TDs...Had career-high 382 yards passing and 4 TDs in 2nd-round FCS playoff game vs. Northern Iowa... Started 4 times at QB for Indiana in 2013 and ranked 2nd in the Big Ten with a 158.9 pass efficiency mark.. Earned Big Ten Player of the Week in 2013 vs. Purdue when he tossed 6 TDs to tie a school record, throwing for 273 yards and rushing for 151 to end day with 424 total yards...Granted medical redshirt in 2012 when he broke his leg in the 2nd game of the season... Became 1st true freshman QB in Hoosiers history to start, opening 5 of the 9 games he played, making 1st career start at lowa and earned Big Ten Freshman of the Week.

PREP Named Indiana's Mr. Football as a senior at Lawrence Central High in Indianapolis and named Class SA All-State while guiding team to 1st SA state title game...All-State choice as a junior and lettered in basketball twice.





EDMOND ROBINSON #51

POSITION: LINEBACKER HEIGHT/WEIGHT: 6-3/245 DOB: 2-23-92

1/0

HOMETOWN: WADMALAW ISLAND, S.C. VIKINGS SEASON: 2

COLLEGE: NEWBERRY ACQUIRED: D7b (#232) '15 NFL SEASON: 2

Playoffs GP/GS 2016 GP/GS Career GP/GS 8/0

- The 1st player from Division II Newberry drafted since 1974.
- Joined 5 other VIkings rookies in start at Arizona (12/10/15), matching a Vikings franchise record.

OFF THE FIELD Received bachelor's degree in business administration in December 2014...Volunteers at the Emanuel African Methodist Episcopal Church in Charleston...Plays the drums at church...Volunteers with Special Olympics.

PRO Lowest-drafted rookie to start a game for the Vikings in 2015...Joined 5 other rookies starting game at Arizona (12/10/15), to tie team record with 6 rookies opening a game... The 10th of 10 players drafted by the Vikings in 2015...Drafted in the 7th round (#232 overall) of the 2015 NFL Draft...The 1st NCAA Division II player taken in the 2015 NFL Draft.

2016 Contributed on special teams at Detroit (11/24), at Washington (11/13)...Tallied a special teams tackle vs. Detroit (11/6) Played on special teams at Chicago (10/31), at Philadelphia (10/23), vs. Houston (10/9) and vs. NY Giants (10/3)...Active for the first time at Carolina and secured 1 special teams tackle...Inactive vs. Arizona (11/20), Green Bay (9/18), at Tennessee (9/11).

2015 Started 2 games during rookie campaign...Opened games at Arizona (12/10) and vs. Chicago (12/27), filling in for injured Anthony Barr at SLB...Played in final 4 games of regular season, amassing all his defensive snaps on the season in those game...Part of Vikings team-record-tying 6 rookies to start in a game at Arizona (12/10), 4 of those on defense (Clemmings, OT; Diggs, WR; Kendricks, LB; Waynes, CB; Harris, S; Robinson, LB)...Played in 1st career game vs. Kansas City (10/18) and had 2 special teams stops...Had season-high 4 tackles vs. NY Giants (12/27)...Played in 1st career playoff game vs. Seattle (1/10/16).

COLLEGE Newberry's leading tackler during the 2015 season with 68 tackles, 7.5 TFLs, 5 PBUs and 2 FRs during the 2014 campaign...A 1st team all-South Atlantic Conference selection and East-West Shrine Game participant following senior season...Earned 1st team All-SAC honors for 2 consecutive years and was also a Daktronics 1st team all-Super Region 2 honoree as a junior in 2013...Played in a total of 41 games.

PREP Attended St. John's HS in John's Island, SC...A 4-year starter on the varsity basketball team...Named All-Region VI in basketball...Received All-State honors on both the hardwood and the gridiron as a junior and a senior.

ROBINSON'S NFL TOTALS

	Tacki	es								Special
YearGP/GS	Solo	Asst.	Total	Sacks	INTs	PBU	TFL	QBH	FF/FR	Teams
2015 (Min)9/2	5	4	9	0.0	0	1	0.0	0	0/0	8
Playoffs 1/0	0	0	0	0.0	0	0	0.0	0	0/0	0
2016 (Min)8/0	0	0	0	0.0	0	0	0.0	0	0/0	2
Totals 17/2	5	4	9	0.0	0	1	0.0	0	0/0	10
Playoffs1/0	0	0	0	0.0	0	0	0.0	0	0/0	0

SINGLE-GAME CAREER HIGHS

Tackles...... 4..... vs. NY Giants, 12/27/15 Solo Tackles......3.... vs. NY Giants, 12/27/15 Passes Defensed 1..... vs. Chicago, 12/20/15

THE EVOLVING SYMBOL OF THE NFL

The NFL shield, one of the most recognizable symbols in the sports world, underwent a stylistic upgrade during the 2008 offseason. The new font and design changes pay homage to the history of the League and the logo while turning an eye forward on the future. As the NFL enters its 97th season in 2016 the new shield symbolizes the progress of the league over those decades and the excellence that has laid the foundation for the modern NFL.

Adjustments to the logo include 8 stars representing the 8 Divisions in the NFL and the design of the football reflects the design of the football atop the Vince Lombardi Trophy. The blue color is darker and bolder than past shields and the shape has been refined over past versions.











BRIAN ROBISON #96

POSITION: DEFENSIVE END HEIGHT/WEIGHT: 6-3/259 DOB: 4-27-83 HOMETOWN: SPLENDORA, TX **COLLEGE: TEXAS** ACQUIRED: D4 (#102) '07 NFL SEASON: 10 VIKINGS SEASON: 10

2016 GP/GS 11/11

Career GP/GS 153/97

5/3

Playoffs GP/GS

- · Works through his Reel 'Em In Foundation, which in 2016 partnered with K9s4Cops, an organization that provides K9s to law enforcement and education.
- · Goes down in history as the last Viking to sack Brett Favre in game vs. Green Bay (9/30/07).
- · Moved into 10th place in the Vikings record books with 53.5 career sacks.

OFF THE FIELD Majored in liberal arts at Texas...Father played on the Ranger (TX) Junior College team that won a national title...Wife, Jayme Miller, is an accomplished rodeo barrel racer...Couple has a daughter, Madelyn, and son, Parker... Competed in shot put during 2009 offseason, re-kindling his track and field skills as an unattached thrower...Avid fisherman, especially bass, spends his free time prowling the waters in Texas and Minnesota...Has fished in pro-am tournaments throughout 2014 and 2015 offseasons and competes in the Texas Team Trail Bass Championships...Works through his Reel 'Em In Foundation, which in 2016 partnered with K9s4Cops, an oranization that provides K9s to law enforcement and education...2014 Korey Stringer Media Good Guy Award recipient.

HONORS 2014 Korey Stringer Good Guy Award winner...2013 USA Today All-Joe Team...2007 Pro Football Weekly All-Rookie Team.

PRO Has a career 53.5 sacks, 10th in team history...Ranks 4th in Vikings history by a DE with 152 career games played and can climb into 3rd in team history by playing majority of games in 2016... Has only missed 2 games entering his 10th NFL season... Set career high for a season with 9.0 sacks in 2013 after posting 2.0 vs. Philadelphia (12/15/13)...Scored 1st career TD on a 61-yard return of a Jay Cutler fumble forced by Jared Allen on a sack at Chicago (9/15/13)...His 8 passes defensed in 2012 are tied for the 2nd-most by a Vikings defensive lineman behind Kevin Williams' 10 in 2004...Posted sacks on back-to-back plays at Dallas (11/3/13) on Tony Romo, marking the 1st time since Kevin Williams vs. San Francisco (9/28/03) had sacks on consecutive plays and 1 play shy of the team record held by Gary Larsen vs. Detroit (10/6/68)...Became only the 7th Vikings DE to appear in 100+ career games during 2013 season...Signed contract extension in-season in 2013...Notched 8.5 sacks in 2012...Had career-best 3.5 sack day vs. Arizona (10/21/12)... Helped Vikings amass 50 sacks in 2011 to tie for the NFL lead... Signed contract extension in 2011 offseason...Was the last Viking to sack Packers QB Brett Favre.

2016 Tallied 2 solo tackles at Detroit (11/24)...Contributed 2 total tackles and a sack vs. Arizona (11/20), the sack moved his career total to 53.5, good for 10th place all-time in Vikings history...Played in his 151st game at DE for the Vikings, tying Mark Mullaney for 4th-most in team history...Credited with 2 tackles (1 solo) vs. Detroit (11/6)...Posted 4 tackles and a QBH vs Chicago (10/31)....Had 3 tackles and 1 TFL at Philadelphia (10/23)...Posted 3 tackles, 2.0 sacks, 3 TFLs and a FF vs. Houston (10/9)...Started vs. NY Giants (10/3)... Registered 3 tackles and 1.0 sack at Carolina, aiding the Vikings defense to 8 total sacks on the day... Corraled a momentum changing strip-sack recovered by DT Shamar Stephen in the win vs. Green Bay (9/18)... Totaled 2 tackles, 1 TFL, 1.0 sack and 1 FF in Week 2...Had 2 tackles, TFL and 1 pass defensed at Tennessee (9/11).

2015 Opened every game, including playoffs, for NFC North champions...Completed 5th season as full-time starter at LDE...Notched 4.0 sacks in the final 5 regular season games as the team went on a 3-game win streak to end 11-5 with NFC North title...Sacked both Peyton and Eli Manning during the season...Had 2.0 sacks of Russell Wilson vs. Seattle (12/6)... His 4 passes defensed were his most since 2012 with 8... Played in 5th career playoff game with 3rd start vs. Seattle (1/10/16) in Wild Card game...Notched season-best 6 tackles vs. Detroit (9/20).

2014 Tallied 4.5 sacks, his 6th consecutive season with at least that many sacks...His 4.5 sacks came in a 8-week span... Split a sack of Matthew Stafford vs. Detroit (10/12), brought down Mike Glennon at Tampa Bay (10/26), leveled Robert Griffin III vs. Washington (11/2), chased down Aaron Rodgers vs. Green Bay (11/23) and met Geno Smith in the backfield vs. NY Jets (12/7)...Set a career-high with 45 QB pressures, 2nd on the team...Started all 16 games for the 3rd time in his career.

2013 Started all 16 games for 2nd time in his career...Earned spot on USA Today's All-loe Team, honoring the unsung players in the NFL...Led team with 40 QB hurries and notched career-high 9.0 sacks, ranking 2nd on team...Notched careerhigh 14 TFLs...Had sacks in 5 consecutive games from at Seattle (11/17) to vs. Philadelphia (12/15)...Had sacks on consecutive plays at Dallas (11/3), 1 play short of the Vikings team record of 3 straight plays with a sack...Had season-high 2.0 sacks in a pair of games- at Dallas (11/3) and vs. Philadelphia (12/15)... Posted a sack against Packers QB Scott Tolzien at Green Bay (11/24)...Notched 1st sack of season vs. Cleveland (9/22)... Posted the 3rd-longest FR by a Vikings DL at Chicago (9/15) with a 61-yard score, his 1st career TD.

2012 Spent 2nd season as full-time starter at LDE...Started all 15 games he played in regular season and started Wild Card playoff game...Had 8.5 sacks and ranked 2nd on team behind Jared Allen...Posted career-high 8 passes defensed, tied for the 2nd-most in team history by a defensive lineman in a season... Ranked tied for 2nd on team with 3 FFs...Set career-best with 3.5 sacks vs. Arizona (10/21)...Notched 3 passes defensed vs. Tampa Bay (10/25)...Notched career-best 11 tackles vs. Arizona (10/21) and tied career-high with 6 QB hurries during game.

2011 Took over as full-time starter at LDE in 2011, posting then career-best 8.0 sacks, ranking 2nd on team...Helped Vikings tie for NFL lead with 50 sacks as a team, the 3rd-most in Vikings history...Part of defensive line that produced 40.5 of the 50 team sacks...Started opposite Jared Allen as he set the Vikings single-season record with 22.0 sacks and led the NFL...Ranked 2nd on team with 40 QB hurries...Started season fast with 4.5 sacks in opening 5 games.

2010 Helped Vikings defense rank #8 in the NFL, the 3rd straight season with a top-10 ranking in the League...Started a pair of games at LDE in place of Ray Edwards, vs. Buffalo (12/5) and vs. NY Giants (12/13)...Saw action in all 16 games... Notched 1st sack of season when he caught Shaun Hill vs.

LEGENDARY ENDS

Brian Robison's consistency and durability has moved him into elite company in Vikings history. He ranks 4th in club history for career games played by a DE with 153 and is poised to move into 3rd if he competes in the majority of the games this season.

VIKINGS CAREER GAMES PLAYED BY DES

PLAYER	GAMES
Jim Marshall	270
Carl Eller	209
Chris Doleman	154
Brian Robison	153

Detroit (9/26)...Recovered a pair of fumbles vs. Buffalo (12/5)... Replaced Edwards in the 2nd half of game at Washington (11/28) where he notched a sack of Donovan McNabb.

2009 Tied a then career-best with 4.5 sacks on the season... Posted sacks in 3 of the final 4 regular season games...Played in all 16 games and both playoff contests...Ranked 4th on team with 13 QB hurries...Had 1.5 of the Vikings 8.0 sacks against Green Bay (10/5), which was 1 sack shy of the Vikings team record in a game...Posted 3 tackles at Arizona (12/6).

2008 Saw action in 15 games as Jared Allen's primary backup... Had a team-best 7 OB hurries in the Wild Card Playoffs vs. Philadelphia (1/4/09), also registering 2 solo tackles, and a tackle for a loss...Started Wild Card game in place of injured Ray Edwards, his lone start of the season...Notched his 2nd sack and 1st FF of the year when he knocked the ball free from Kurt Warner at Arizona (12/14).

2007 Earned spot on Pro Football Weekly's All-Rookie Team and started 5 games...Opened the final 4 straight games at RDE and started 1st career game at Detroit (9/16) at LDE... Ranked 3rd in the NFL for sacks among rookies with 4.5... Had 2.0 sacks in the regular season opener vs. Atlanta (9/9)... Sacked Favre (9/30) on the day he broke NFL TD passes record.

COLLEGE His 6 career blocked kicks set a UT record, and his 4 blocks in 2003 tied a single-season record...2006 NCAA runnerup in shot put as a junior and won Big 12 shot put title in 2005 and 2006...Won Big 12 shot put and discus titles in 2006... Holds the school record in the shot put at 68-4.25 and ranks 3rd in UT history with a discus mark of 195-10...Helped Longhorns win 2005 national championship with Rose Bowl win over USC.

PREP All-State in football and track at Splendora (TX) High... Won Class 3A discus title as a junior and senior and shot title as a senior...Had best throws in all Texas classes as a senior at 215-2 in the discus and 66-2 in the shot.

ROBISON'S NFL TOTALS

	Tackl	es								Special
YearGP/GS	Solo	Asst.	Total	Sacks	INTs	PBU	TFL	QBH	FF/FR	Teams
2007 (Min)16/5	15	10	25	4.5	0	0	6	14	1/0	2
2008 (Min)15/0	12	8	20	2.5	0	1	3	19	1/0	0
Playoffs1/1	2	0	2	0.0	0	0	1	7	0/0	0
2009 (Min)16/0	10	2	12	4.5	0	0	2	13	1/0	1
Playoffs2/0	1	0	1	0.0	0	0	0	2	0/0	0
2010 (Min)16/2	14	4	18	2.0	0	1	2	15	0/2	0
2011 (Min)16/16	33	21	54	8.0	0	1	10	40	3/2	0
2012 (Min)15/15	26	26	52	8.5	0	8	8	21	3/1	0
Playoffs1/1	0	0	0	0.0	0	0	0	0	0/0	0
2013 (Min)16/16	32	11	43	9.0	0	3	14	40	0/1	0
2014 (Min)16/16	18	10	28	4.5	0	3	7	45	0/0	0
2015 (Min)16/16	24	10	34	5.0	0	4	11	36	1/2	0
Playoffs1/1	2	1	3	0.0	0	0	0	3	0/0	0
2016 (Min)11/11	14	7	21	5.0	0	1	8	21	2/0	0
Totals153/97	200	109	309	53.5	0	22	71	264	12/8	3
Playoffs5/3	5	1	6	0.0	0	0	1.0	12	0/0	0

SINGLE-GAME CAREER HIGHS

Tackles	11 vs. Arizona, 10/21/12
Sacks	3.5 vs. Arizona, 10/21/12
Forced Fumble	1 10x, last vs. Chicago, 12/10/15
Fumble Recoveries .	2 vs. Buffalo, 12/5/10
Long Fumble Ret	61t at Chicago, 9/15/13
QB Pressures	6 4x, last at Green Bay, 11/24/13
Tackles For Loss	3.0 vs. Arizona, 10/21/12
Passes Defensed	3 vs. Tampa Bay, 10/25/12

ROBISON'S TOUCHDOWN GAME © Chicago, 9/15/13	
GAME	PLAY
@ Chicago, 9/15/136	1t Fumble Return
Total	1 (1 FR)

ROBISON'S SACKS		
GAME	QB	SACKS
vs. Atlanta, 9/9/07	Joey Harrington	2.0
vs. Green Bay, 9/30/07	Brett Favre	1.0
@ Dallas, 10/21/07	Tony Romo	0.5
vs. Oakland, 11/18/07	Daunte Culpepper	1.0
vs. Green Bay, 11/9/08	Aaron Rodgers	1.0
vs. Chicago, 11/30/08	Kyle Orton	0.5
@ Arizona, 12/14/08	Kurt Warner	1.0
vs. Green Bay, 10/5/09	Aaron Rodgers	1.5
vs. Cincinnati, 12/13/09	Carson Palmer	1.0
@ Chicago, 12/28/09	Jay Cutler	1.0
vs. NY Giants, 1/3/10	Eli Manning	1.0
vs. Detroit, 9/26/10	Shaun Hill	1.0
@ Washington, 11/28/10	Donovan McNabb.	1.0
@ San Diego, 9/11/11	Philip Rivers	0.5
vs. Detroit, 9/25/11	Matthew Stafford	2.0
vs. Arizona, 10/9/11	Kevin Kolb	2.0
vs. Oakland, 11/20/11	Carson Palmer	1.0
@ Detroit, 12/11/11	Matthew Stafford	0.5
@ Washington, 12/24/11	Rex Grossman	1.0
vs. Chicago, 1/1/12	Josh McCown	1.0
vs. Tennessee, 10/7/12	Matt Hasselbeck	1.0
vs. Arizona, 10/21/12	John Skelton	3.5
@ Seattle, 11/4/12		

vs. Chicago, 12/9/12	. Sam Bradford
vs. Chicago, 12/20/15	Jay Cutler1.0
vs Green Bay, 9/18/16	Cam Newton1.0 Brock Osweiler2.0
Total	



KYLE RUDOLPH #82

POSITION: TIGHT END
HEIGHT/WEIGHT: 6-6/265
DOB: 11-9-89
HOMETOWN: CINCINNATI. OH

COLLEGE: NOTRE DAME ACQUIRED: D2 (#43) '11 NFL SEASON: 6 VIKINGS SEASON: 6

2016 GP/GS 11/11 Career GP/GS 75/67 Playoffs GP/GS 2/2

- Became 5th Viking to earn Pro Bowl MVP honors and is only the 4th Vikings TE selected to play in the all-star game.
- The 1st TE selected in the 2011 NFL Draft, #43 overall selection, the 2nd-highest drafted TE in Vikings history behind Hal Bedsole (#19) in 1964.
- Highly-recruited basketball player in high school declined scholarship offers from ACC powers to pursue football.

OFF THE FIELD Married Jordan during 2016 offseason, and the couple had their 1st children, twin girls - Andersyn and Finley - born in early October...Working with University of Minnesota Masonic Children's Hospital to develop Kyle Rudolph's End Zone, a play area of children receiving treatment and their families...Majored in management-consulting at Notre Dame and is 2 semesters shy of earning his degree... Member of National Honor Society at Cincinnati's Elder High... Active with the Vikings Fuel Up To Play 60 initiative with the Vikings and Midwest Dairy Association, a program that works with local schools to raise awareness about proper diet and physical fitness...Has worked closely with the Minnesota Muscular Dystrophy Association "Muscle Team."

HONORS Selected for 2012 Pro Bowl...Named 2012 Pro Bowl
MVP...Earned All-Rookie honors from Pro Football Weekly and
National Football Post.

PRO Selected to 2012 Pro Bowl and named Pro Bowl MVP, an honor only won by 4 other Vikings- Fran Tarkenton, Ahmad Rashad, Randy Moss and Adrian Peterson...Ranks 2nd for most career TDs by a TE (26) in club histoy...Has caught a TD from 5 different Viking starting QBs since 2011 (Christian Ponder, Joe Webb, Matt Cassel, Teddy Bridgewater and Sam Bradford)...In 2012, scored 9 TDs, the 2nd most in a season by a Vikings TE and tied for the 2nd-most by an NFL TE in 2012...Tied Vikings record for TDs in a game by a TE with 2 vs. San Francisco (9/23/12)...Scored all 3 of his TDs in the final 7 games of his rookie year...Was the 1st TE selected in the 2011 NFL Draft... Selected #43 overall, the 2nd-highest drafted TE in Vikings history behind Hal Bedsole (#19 overall) in 1964.

2016 Hauled in a game-high 9 catches for 64 yards at Detroit (11/24)...Caught 2 passes for 12 yards vs. Arizona (11/20)... Totaled 5 receptions for 69 yards and a TD at Washington (11/13) his second consecutive game with a TD, giving him 5 TD receptions this seasona and 27 in his career, one shy of tying Steve Jordan for most all-time by a Vikings TE...Hauled in his 4th TD reception of the year vs. Detroit (11/6)...Moved into 2nd place all-time for most receptions by a TE in Vikings history with 213 career grabs with 5 catches for 31 yards at Chicago (10/31)...Had 5 catches for 55 yards at Philadelphia (10/23)... Hauled in 2 passes for 15 yards vs. Houston (10/9)...Registered his 3rd consecutive game with a TD after hauling in 5 passes for 55 yards, including a 7-yard TD vs NY Giants (10/9)...Recorded season highs in receptions (7) and yards (70) while catching his 2nd TD of the year at Carolina (9/25)...Had 3 receptions for 31 yards and his 1st TD of the season vs. Green Bay (9/18)...Caught 4 passes for 65 yards at Tennessee (9/11).

2015 Played in every game, including Wild Card Playoff, starting every contest...Helped team win NFC North title for 1st time in his career...Earned 2nd career playoff berth...Cleared way for Adrian Peterson to lead the NFL in rushing with 1,485 yards on the ground...Had career-high 495 yards receiving and had 2nd-best totals of his career in receptions (49) and TDs (5)... Set single-game career high with 106 yards receiving vs. Green Bay (11/22), including a career-long 47-yard TD...Caught seasonhigh 7 passes in win at Atlanta (11/29).

2014 Opened the season with a 7-yard TD reception from Matt Cassel in win at St. Louis (9/7)...Hampered by sports hernia and ankle injuries that would hold him out 7 weeks during the season...Had season-high 7 receptions and 69 receiving yards at Detroit (12/14)...2nd TD of the season came vs. Carolina (11/30) on the opening drive on a 4-yard TD toss from Teddy Bridgewater...Appeared in 9 games, making 8 starts.

2013 Had promising season cut short by injury after 30 catches and 3 TDs in the opening 8 games of the season...Placed on injured reserve on 12/9...Inactive for 5 games after foot injury suffered at Dallas...Caught 31-yard TD at Dallas (11/3), his longest play of the season, and injured foot on play...Hauled in 1st TD of the season on 20-yarder from Ponder at Chicago (9/15)... Started season opener at Detroit (9/8) and caught 2 passes... Hauled in career-best 9 catches for career-best 97 yards and a 23-yard TD vs. Carolina (10/13)...Led team with 4 catches for 51 yards vs. Green Bay (10/27).

2012 Tabbed as Pro Bowl MVP after a 5-reception, 122-yard 1-TD effort in the all-star game...Late addition to Pro Bowl roster for NFC...Had breakout season with 9 TDs, the 2nd-most by a Vikings TE in a season in team history...His 9 TD catches were tied for 2nd-most by a TE in the NFL in 2012...Had career-best 2 TD catches vs. San Francisco (9/23), matching the Vikings single-game best by a TE...Caught a TD pass and 2-point conversion pass at Washington (10/14)...Hauled in 6-yard TD pass with :31 remaining in game at Indianapolis (9/16) to tie game 20-20 after being down 20-6 entering the 4th quarter of game that Colts won on late FC 23-20...Pulled in career-high 7 catches vs. Detroit (11/11) and had a then career-best 67 yards vs. Jacksonville (9/9) in the season opener.

2011 Earned All-Rookie honors from Pro Football Weekly and National Football Post...Assumed larger role in offense as season progressed, catching all 3 of his TDs in the final 7 games of the season...Started 8 games and played in 15...Snared season-long 41-yard pass at Kansas City (10/2)...Had season-high 3 catches in 5 games...Scored 1st career TD on 1-yard pass from fellow rookie Christian Ponder vs. Oakland (11/20)...Hauled in TDs vs. Denver (12/4) and at Washington (12/24).

COLLEGE Ended 3-season Notre Dame career ranked among the all-time leading TEs in school history...Set ND record for receiving yards in a game by a TE vs. Michigan in 2010 with 164 yards...Ranks 2nd for receptions in a game by an Irish TE with 8 catches vs. Michigan and at Michigan State in consecutive games in 2010...Hauled in the 2nd-longest pass play in Notre Dame history with a 95-yard TD vs. Michigan in 2010...Was just shy of the school-record 96-yard pass play...Became the 1st Irish true freshman TE to start a season opener in 2008.

PREP Productive in 2 sports at Cincinnati's Elder High... Selected to play in US Army All-America game...Earned 1st Team All-America honors by USA Today as a senior TE...Named All-State by AP...Named conference basketball player of the year 3 times as a prep...Ended high school career as the 2ndleading scorer in Elder High history and the 2nd player to break the 1,000-point mark.

ROBOLFII 3 III E TOTALS							
		RECE	IVING				
Year GP/GS	No.	Yds.	Avg.	Lg	TD		
2011 (Min)15/8	26	249	9.6	41	3		
2012 (Min)16/16	53	493	9.3	29	9		
Playoffs1/1	3	42	14.0	23	0		
2013 (Min)8/8	30	313	10.4	31t	3		
2014 (Min)9/8	24	231	9.6	23	2		
2015 (Min)16/16	49	495	10.1	47t	5		
Playoffs1/1	1	24	24.0	24	0		
2016 (Min)11/11	48	468	9.8	22	5		
Totals75/67	230	2,249	9.8	47t	27		
Playoffs 2/2	4	66	16.5	24	0		
SINGLE-GAME CAREER HIGHS							

Receptions 9	2x, last at Detroit, 11/24/16
Receiving Yards106	vs. Green Bay, 11/22/15
Long Reception 47t	vs. Green Bay, 11/22/15
Long TD Reception 47t	vs. Green Bay, 11/22/15
TD Receptions2	vs. San Francisco, 9/23/12
2-Point Conversion1	at Washington, 10/14/12

RUDOLPH'S CAREER GAME-BY-GAME (* starts)

2011 MINNESOTA No.	Yards	Avg.	Long	TD
9/11 @ San Diego0	0	0.0	0	0
9/18 Tampa Bay1	15	15.0	15	0
9/25 Detroit3	39	13.0	20	0
10/2 @ Kansas City 3	44	14.7	41	0
10/9 Arizona0	0	0.0	0	0
10/16@ Chicago2	20	10.0	18	0
10/23 Green Bay0	0	0.0	0	0
10/30 @ Carolina 2	15	7.5	13	0
11/14 Green Bay3	37	12.3	21	0
11/20 Oakland 3	7	2.3	4	1
11/27 @ Atlanta IN	ACTIVE			
12/4 Denver1	19	19.0	19t	1
12/11 @ Detroit1	0	0.0	0	0
12/18 New Orleans 2	15	7.5	8	0
12/24 @ Washington 2	23	11.5	17t	1
1/1/12 Chicago3	15	5.0	9	0
Totals GP/GS: 15/826	249	9.6	41	3
2012 MINNESOTA No.	Yards	Avg.	Long	TD
9/9 Jacksonville*5	67	13.4	29	0
9/16 @ Indianapolis* 3	35	11.7	15	1
9/23 San Francisco* 5	36	7.2	16	2
9/30 @ Detroit*2	8	4.0	7	0
10/74	23	5.8	15t	1
10/14 @ Washington* 6	56	9.3	18	1
10/21 Arizona*0	0	0.0	0	0
10/25 Tampa Bay* 2	17	8.5	12	0
11/4 @ Seattle*0	0	0.0	0	0
11/11 Detroit*7	64	9.1	20t	1
11/25 @ Chicago*5	55	11.0	25	1
12/2 @ Green Bay*6	51	8.5	21	1
12/9 Chicago*0	0	0.0	0	0
12/16 @ St. Louis* 3	22	7.3	14	0
12/23 @ Houston*3	39	13.0	27	1
12/30 Green Bay*2	20	10.0	10	0
Totals GP/GS: 16/16 53	493	9.3	29	9
PLAYOFFS				
1/5/13 @ Green Bay3	42	14.0	23	0

RUDOLPH'S TOUCHDOWNS
GAMEPLAY
vs. Oakland, 11/20/111 pass from C. Ponder
vs. Denver, 12/4/1119 pass from C. Ponder
@ Washington, 12/24/11 17 pass from J. Webb
@ Indianapolis, 9/16/12 6 pass from C. Ponder
vs. San Francisco, 9/23/121 pass, 2 pass from C. Ponder
vs. Tennesssee, 10/7/1215 pass from C. Ponder
@ Washington, 10/14/12 1 pass from C. Ponder
vs. Detroit, 11/11/1220 pass from C. Ponder
@ Chicago, 11/25/122 pass from C. Ponder
@ Green Bay, 12/2/127 pass from C. Ponder
@ Houston, 12/23/12 pass from C. Ponder
@ Chicago, 9/15/13 20 pass from C. Ponder
vs. Carolina, 10/13/1323 pass from C. Ponder
@ Dallas, 11/3/1331 pass from C. Ponder
@ St. Louis, 9/7/147 pass from M. Cassel
vs. Carolina, 11/30/144 pass from T. Bridgewater
vs. Detroit, 9/20/15 5 pass from T. Bridgewater
vs. Kansas City, 10/18/15 4 pass from T. Bridgewater
@ Detroit, 10/25/151 pass from T. Bridgewater
vs. Green Bay, 11/22/1547 pass from T. Bridgewater
vs. NY Giants, 12/27/1528 pass from T. Bridgewater
vs. Green Bay, 9/18/168 pass from S. Bradford
at Carolina, 9/25/16 15 pass from S. Bradford
vs. NY Giants, 10/3/167 pass from S. Bradford
vs. Detroit,11/6/16 1 pass from S. Bradford
vs. Washington, 11/13/1620 pass from S. Bradford
Total27 (27 receiving)

2013 MINNESOTA No.	Yards	Avg.	Long	TD
9/8 @ Detroit*	27	13.5	21	n
9/15 @ Chicago*3	42	14.0	20t	1
9/22 Cleveland*5	28	5.6	9	0
9/29 Pittsburgh*2	6	3.0	6	0
10/13 Carolina*9	97	10.8	23t	1
10/21 @ NY Giants*		9.0	231	0
10/27 Green Bay*4	27 51	9.0 12.8	21 17	0
				-
11/3 @ Dallas*	35	17.5	31t	1
11/7 Washington INA				
11/17 @ Seattle INA				
11/24 @ Green Bay INA				
12/1 Chicago INA				
12/8 @ Baltimore INA				
12/15 Philadelphia INJL				
12/22 @ Cincinnati INJL				
12/29 Detroit INJL	IRED RE	SERVE		
Totals GP/GS: 8/830	313	10.4	31t	3
2014 MINNESOTA No.	Yards	Avg.	Long	TD
2014No. 9/7 @ St. Louis* 2	Yards 16	Avg. 8.0	Long 9	TD 1
		-	-	
9/7 @ St. Louis* 2	16	8.0	9	1
9/7 @ St. Louis* 2 9/14 New England* 5	16 53 27	8.0 10.6	9 17	1 0
9/7@ St. Louis*	16 53 27 CTIVE	8.0 10.6	9 17	1 0
9/7 @ St. Louis*	16 53 27 CTIVE	8.0 10.6	9 17	1 0
9/7 @ St. Louis* 2 9/14 New England* 5 9/21 @ New Orleans* 3 9/28 Atlanta INA 10/2 @ Green Bay INA 10/12 Detroit INA	16 53 27 CTIVE	8.0 10.6	9 17	1 0
9/7 @ St. Louis* 2 9/14 New England* 5 9/21 @ New Orleans* 3 9/28 Atlanta INA 10/2 @ Green Bay INA 10/12 Detroit INA 10/19 @ Buffalo INA	16 53 27 CCTIVE CCTIVE	8.0 10.6	9 17	1 0
9/7 @ St. Louis* 2 9/14 New England* 5 9/21 @ New Orleans* 3 9/28 Atlanta	16 53 27 CTIVE CTIVE CTIVE	8.0 10.6	9 17	1 0
9/7 @ St. Louis* 2 9/14 New England* 5 9/21 @ New Orleans* 3 9/28 Atlanta INA 10/2 @ Green Bay INA 10/19 @ Buffalo INA 10/26 @ Tampa Bay INA 11/2 Washington INA	16 53 27 CTIVE CTIVE CTIVE	8.0 10.6	9 17	1 0
9/7 @ St. Louis* 2 9/14 New England* 5 9/21 @ New Orleans* 3 9/28 Atlanta INA 10/2 @ Green Bay INA 10/12 Detroit INA 10/26 @ Tampa Bay INA 11/2 Washington INA 11/16 @ Chicago 0	16 53 27 CCTIVE CCTIVE CCTIVE CCTIVE CCTIVE	8.0 10.6 9.0	9 17 10	1 0 0
9/7 @ St. Louis* 2 9/14 New England* 5 9/21 @ New Orleans* 3 9/28 Atlanta INA 10/2 @ Green Bay INA 10/19 @ Buffalo INA 10/19 @ Buffalo INA 11/2 Washington INA 11/16 @ Chicago 0 11/23 Green Bay* 3	16 53 27 CTIVE CTIVE CTIVE CTIVE	8.0 10.6 9.0	9 17 10	1 0 0
9/7 @ St. Louis* 2 9/14 New England* 5 9/21 @ New Orleans* 3 9/28 Atlanta INA 10/2 @ Green Bay INA 10/19 @ Buffalo INA 10/19 @ Buffalo INA 11/2 Washington INA 11/2 Washington INA 11/16 @ Chicago 0 11/23 Green Bay* 3 11/30 Carolina* 2	16 53 27 CCTIVE CCTIVE CCTIVE CCTIVE CCTIVE CCTIVE CCTIVE CCTIVE 7	8.0 10.6 9.0 0.0 16.7	9 17 10 0 23 4t	1 0 0
9/7 @ St. Louis* 2 9/14 New England* 5 9/21 @ New Orleans* 3 9/28 Atlanta INA 10/2 @ Green Bay INA 10/12 Detroit INA 10/19 @ Buffalo INA 10/19 @ Tampa Bay INA 11/2 Washington INA 11/16 @ Chicago 0 11/23 Green Bay* 3 11/30 Carolina* 2 12/7 NY Jets* 2	16 53 27 CCTIVE CCTIVE CCTIVE CCTIVE CCTIVE CCTIVE CCTIVE 0 50 7	8.0 10.6 9.0 0.0 16.7 3.5 4.5	9 17 10 0 23 4t 6	1 0 0
9/7 @ St. Louis* 2 9/14 New England* 5 9/21 @ New Orleans* 3 9/28 Atlanta INA 10/12 @ Green Bay INA 10/19 @ Buffalo INA 10/19 @ Tampa Bay INA 11/2 Washington INA 11/16 @ Chicago 0 11/16 @ Chicago 0 11/23 Green Bay* 3 11/30 Carolina* 2 12/7 NY Jets* 2 12/14 @Detroit* 7	16 53 27 CCTIVE	8.0 10.6 9.0 0.0 16.7 3.5	9 17 10 0 23 4t	1 0 0
9/7 @ St. Louis* 2 9/14 New England* 5 9/21 @ New Orleans* 3 9/28 Atlanta INA 10/2 @ Green Bay INA 10/19 @ Buffalo INA 10/26 @ Tampa Bay INA 11/2 Washington INA 11/2 Washington INA 11/16 @ Chicago 0 11/23 Green Bay* 3 11/30 Carolina* 2 12/7 NY Jets* 2 12/14 @ Detroit* 7 12/21 @ Miami INA	16 53 27 CCTIVE CCTIVE CCTIVE CCTIVE CCTIVE 0 50 7 9 69 CCTIVE	0.0 16.7 3.5 4.5 9.9	9 17 10 0 23 4t 6 21	1 0 0
9/7 @ St. Louis* 2 9/14 New England* 5 9/21 @ New Orleans* 3 9/28 Atlanta INA 10/2 @ Green Bay INA 10/12 Detroit INA 10/19 @ Buffalo INA 10/26 @ Tampa Bay INA 11/2 Washington INA 11/2 Washington INA 11/16 @ Chicago 0 11/23 Green Bay* 3 11/30 Carolina* 2 12/7 NY Jets* 2 12/14 @ Detroit* 7 12/21 @ Miami INA 12/28 Chicago* 0	16 53 27 CCTIVE CCTIVE CCTIVE CCTIVE CCTIVE 0 50 7 9 69 CCTIVE 0	0.0 16.7 3.5 4.5 9.9	9 17 10 0 23 4t 6 21	1 0 0
9/7 @ St. Louis* 2 9/14 New England* 5 9/21 @ New Orleans* 3 9/28 Atlanta INA 10/2 @ Green Bay INA 10/19 @ Buffalo INA 10/26 @ Tampa Bay INA 11/2 Washington INA 11/2 Washington INA 11/16 @ Chicago 0 11/23 Green Bay* 3 11/30 Carolina* 2 12/7 NY Jets* 2 12/14 @ Detroit* 7 12/21 @ Miami INA	16 53 27 CCTIVE CCTIVE CCTIVE CCTIVE CCTIVE 0 50 7 9 69 CCTIVE	0.0 16.7 3.5 4.5 9.9	9 17 10 0 23 4t 6 21	1 0 0

2015 MINNESOTA No.	Yards	Avg.	Long	TD
9/14 @ San Francisco* 5	53	10.6	19	0
9/20 Detroit* 5	30	6.0	11	1
9/27 San Diego* 2	14	7.0	10	0
10/4 at Denver* 2	7	3.5	6	0
10/18 Kansas City* 2	9	4.5	5	1
10/25 @ Detroit* 2	10	5.0	9	1
11/1 @ Chicago* 2	22	11.0	16	0
11/8 St. Louis* 2	30	15.0	15	0
11/15 @ Oakland*1	7	7.0	7	0
11/22 Green Bay* 6	106	17.7	47t	1
11/29 @ Atlanta*7	53	7.6	13	0
12/6 Seattle* 3	13	4.3	6	0
12/10 @ Arizona* 6	67	11.2	17	0
12/20 Chicago* 2	21	10.5	12	0
12/27 NY Giants* 2	53	26.5	28t	1
1/3/16 @ Green Bay* 0	0	0.0	0	0
Totals GP/GS: 16/16 49	495	10.1	47t	5
PLAYOFFS				
1/10/16 Seattle*1	24	24.0	24	0
2016 MINNESOTA No.	Yards	Avg.	Long	TD
9/11 @ Tennessee* 4	65	16.3	21	0
9/18 vs. Green Bay* 3	31	10.3	19	1
9/25@ Carolina*7	70	10.0	18	1
10/3 vs. NY Giants* 5	55	11.0	16	1
10/9 vs. Houston* 2	15	7.5	14	0
10/23 @ Philadelphia* 5	55	11.0	22	0
10/31 @ Chicago 5	31	6.2	11	0
11/6 vs. Detroit1	1	1.0	1	1
11/13 @ Washington 5	69	13.8	20	1
11/20 vs. Arizona 2	12	6.0	8	0
11/24 @ Detroit 9	64	7.1	18	0
12/1 vs. Dallas				
12/11 @ Jacksonville				
12/18 vs. Indianapolis				
12/24 @ Green Bay				
1/1/17 vs. Chicago				
Totals GP/GS: 11/11 48	468	9.8	22	5

HAWAIIN DELIGHT

Kyle Rudolph joined rare company when he was named the MVP of the 2012 Pro Bowl, a feat achieved for only the 5th time in Vikings history. Rudolph is 1 of 4 Vikings TEs to earn a Pro Bowl berth in Vikings history and earned MVP accolades in the 2012 contest after hauling in 5 catches for 122 yards and a TD from Eli Manning in the 62-35 NFC victory. He gifted the complimentary car that comes with MVP to his father.

VIKINGS PRO BOWL TE	5
PLAYER	SEASON
loe Senser	1981
	1986, '87, '88, '89, '90, '91
Byron Chamberlain	2001
Kyle Rudolph	2012
,	
VIKINGS PRO BOWL MV	/Ps
PLAYER	SEASON
Fran Tarkenton	1964
Ahmad Rashad	1978
Randy Moss	1999
	2007
	2012

RUDOLPH THE END ZONE REINDEER

Kyle Rudolph has been a scoring threat since entering the NFL in 2011, highlighted by his 9-TD season in 2012. He continues to climb the Vikings record book in 2016.

VIKINGS CAREER TD RECEPTIONS BY TES	
PLAYER	TDs
Steve Jordan	
Kyle Rudolph	
Visanthe Shiancoe	
VISALILIE SILIALICUE	24
VIKINGS SINGLE-SEASON TO RECEPTIONS BY TES	
PLAYER, YEAR	TDs
Visanthe Shiancoe, 2009	
Kyle Rudolph, 2012	
Joe Senser, 1981	8
, oc 501301, 1501	
VIKINGS CAREER RECEPTIONS BY TES	
PLAYER	REC
Steve Jordan	498
Kyle Rudolph	
Visanthe Shiancoe	



ANDREW SENDEJO #34

HEIGHT/WEIGHT: 6-1/210 DOB: 9-9-87 Hometown: San Antonio, TX

POSITION: SAFETY

COLLEGE: RICE ACQUIRED: FA '11 NFL SEASON: 6 VIKINGS SEASON: 5

2016 GP/GS Career GP/GS Playoffs GP/GS 10/10 73/33 (2/0-DAL; 71/33-MIN) 2/1 (2/1-MIN)

• Started career-high 13 games in 2015.

- Had career-best 17 tackles vs. Washington (11/7/13).
- Began pro career with UFL's Sacramento Mountain Lions.

OFF THE FIELD Took part in the Over The Edge challenge to raise funds and awareness for Make-A-Wish® Central and South Texas during the 2016 offseason...Took part in Vikings annual Arctic Blast snowmobile rally during the 2014 offseason...Teammates at Rice with Corey Frazier, son of former Vikings Head Coach Leslie Frazier...Earned sports management degree from Rice...Plays guitar and piano...Has extensive background in martial arts and his father was an instructor.

HONORS Vikings Special Teams Player of the Year in 2014.

PRO Had career-best 17 tackles to lead team in win vs. Washington (11/7/13) on Thursday Night Football...Earned 1st career starts in 2013, starting 10 of the career-high 16 games he played on the season- 9 in

place of Harrison Smith and 1 in place of Jamarca Sanford...Played in 13 games and the Wild Card playoff in 2012...Regular contributor on special teams...Led the team in special teams tackles in 2014 with 13...Saw action in 3 games for the Vikings in 2011...Played 2 games as a rookle in 2010 for Dallas...Began pro career with UFL's Sacramento Mountain Lions in 2010 under Dennis Great

2016 Posted 7 tackles (3 solo), 1 TFL, 1 pass defensed and the 2nd half-sack of his career at Detroit (11/24)...Tallied 4 tackles (1 solo) and a pass defensed vs. Arizona (11/20)...Contributed a team-high 7 tackles (3 solo) at Washington (11/13)...Returned from injury vs. Detroit (11/6) and registered 3 tackles (2 solo)... Inactive with an ankle injury at Chicago (10/31)....Had an INT at Philadelphia (10/23) giving him picks in back to back games... Left game against Eagles with an ankle injury...Snagged his 1st INT of the season and had 6 tackles vs. Houston (10/9)...Had 4 tackles vs. NY Giants (10/3) and 6 tackles at Carolina (9/25)... Led the Vikings with 11 tackles and recovered a fumble for the 2nd straight game vs Green Bay (9/18)...Registered 5 tackles 3

solo) and recovered a fumble he returned 2 yards at Tennessee (9/11)...Tied for team lead with 2 special teams tackles against the Titans.

2015 Ranked 2nd on team with 100 tackles despite missing 3 games on the season...Helped Vikings rank #5 in NFL in offensive points allowed...Notched 1st career sack when he shared one with Linval Joseph vs. St. Louis (11/8) on QB Nick Foles...Started 1st career playoff game in Wild Card vs. Seattle (1/10/16)...Posted season-best 14 tackles at Green Bay (1/3/16) in game that sealed NFC North title for the Vikings and wrestled crown away from Packers after 4 year stretch of winning division...Had 10+ tackles in 5 games on season...Scooped up 1st career FR and had 28-yard return vs. Detroit (9/20), gathering a Lance Moore fumble forced by fellow DB Captain Munnerlyn.

2014 Led the team with 13 special teams tackles...Appeared in all 16 games, making 3 starts...Forced his 1st career fumble close to the goal line vs. NY Jets (12/7) that was recovered by Captain Munnerlyn and kept the Jets out of the end zone...Season-high 10 tackles at Detroit (12/14)...Had 3 games with multiple special teams tackles.

2013 Ranked 3rd on team and led Vikings DBs with 104 tackles despite not starting a game until the 4th week of the season and 3rd on team with 13 special teams stops...Led team with 12 tackles at Seattle (11/17)...Had 4 games with 10+ tackles...Snared 1st career INT at Baltimore (12/8)...Started and had career-high 17 tackles vs. Washington (11/7) on Thursday Night...Started on Sunday Night vs. Green Bay (10/27) and had 13 tackles...Started 1st NFL game vs. Pittsburgh (9/29) in International Series game at London...Started on Monday Night at NY Giants (10/21) in place of injured Smith...Replaced Sanford mid-game following injury vs. Cleveland (9/22).

2012 Ranked 4th on team with 11 special teams tackles...Played in career-best 13 games and played in 1st career playoff game in

Wild Card matchup at Green Bay (1/5/13)...Missed a pair of games with ankle injury in Weeks 4-5 but bounced back to play in final 11 regular season games...Had a pair of special teams stops in Wild Card playoff eame.

2011 Played in 3 games with the Vikings and was inactive for 2... Played in 1st game for Vikings in his 2nd week with the team at Detroit (12/11)...Saw time in the final 2 games of season at Washington (12/24) and vs. Chicago (1/1/12)...Signed by Vikings on 11/29...Spent preseason with Dallas, released before regular season...Joined NY Jets on 9/4 and was inactive for season opener vs. Dallas (9/11)... Released by Jets and signed to their practice squad on 9/14 before his release on 9/27.

2010 Made NFL debut as a rookie with Dallas...Moved from Dallas practice squad to 53-man roster on 11/29...Played in a pair of games, notching a special teams tackle vs. Washington (12/19)...Played in 1st career game vs. Philadelphia (12/12)...Spent time with Sacramento Mountain Lions of the UFL...Tied for 2nd in UFL in tackles.

COLLEGE Ended collegiate career as an honorable mention All-Conference USA choice as a junior and senior...Left Rice ranked tied for 7nd in career tackles and tied for 7th in career INTs...Promising senior season was cut short by injury, playing in only 7 games...Notched 318 tackles, 9 INTs, 2 sacks and 7 FFs...Started all 12 games as a true freshman en route to Freshman Alf-...Evance 11 and 12 pages 12 pages 13 pages 13 pages 14 pages

PREP Standout in football, track and soccer at Smithson Valley High in Spring Branch, TX...Named honorable mention All-State as a junior and senior...Earned county Defensive Player of the Year as a senior.

SENDEJO'S NFL TOTALS

	Tackl	es								Special
YearGP/GS	Solo	Asst.	Total	Sacks	INTs	PBU	TFL	QBH	FF/FR	Teams
2010 (Dal)2/0	0	0	0	0.0	0	0	0	0	0/0	1
2011 (Min)3/0	0	0	0	0.0	0	0	0	0	0/0	3
2012 (Min)13/0	0	0	0	0.0	0	0	0	0	0/0	11
Playoffs 1/0	0	0	0	0.0	0	0	0	0	0/0	2
2013 (Min)16/10	67	37	104	0.0	1 (1)	4	4	1	0/0	13
2014 (Min)16/3	14	6	20	0.0	0	1	0	1	1/0	13
2015 (Min)13/13	57	43	100	0.5	1 (9)	6	0	1	0/1	2
Playoffs1/1	3	0	3	0.0	0	2	0	0	0/0	0
2016 (Min)10/10	29	25	54	0.5	2 (18)	4	1	1	0/2	2
Totals72/32	167	111	278	1.0	3 (28)	15	5	4	1/3	45
Playoffs2/1	3	0	3	0.0	0	2	0	0	0/0	2

SINGLE-GAME CAREER HIGHS

Tackies1/ 1/ vs. wasnington, 11///13
Solo Tackles16 vs. Washington, 11/7/13
Interception1 4x, last at Philadelphia, 10/23/16
Passes Defensed at Baltimore, 12/8/13
Forced Fumble1 vs. New York Jets, 12/7/14
Fumble Recovery1 3x, vs. Detroit, 9/20/15; at Tennessee, 9/11/16; vs. Green Bay, 9/18/16
Tackles for Loss1 5 times, last at Detroit, 11/24/16
Special Teams Tackles3 vs. Chicago, 12/9/12; vs. Green Bay, 10/27/13

SENDEJO'S INTERCEPTIONS		INT
@ Baltimore, 12/8/13	Joe Flacco	1 (1)
vs. NY Giants, 12/27/15	Eli Manning	1 (9)
vs. Houston, 10/9/16	Brock Osweiler	1 (2)
@ Philadelphia, 10/23/16	Carson Wentz	1 (16)
Total		4 (28)



AUSTIN SHEPHERD #74

POSITION: TACKLE
HEIGHT/WEIGHT: 6-4/327
DOB: 5-28-92
HOMETOWN: BUFORD. GA

COLLEGE: ALABAMA ACQUIRED: D7a (#228) '15 NFL SEASON: 2 VIKINGS SEASON: 2

2016 GP/GS

Career GP/GS 14/N Playoffs GP/GS 1/1

- Started 1st career playoff game when Vikings opened with extra lineman in special package vs. Seattle (1/10/16)
- Helped Alabama to back-to-back national titles as a freshman and sophomore.

OFF THE FIELD Married to wife, Jenna...Proposed during the 2014 season at the Children's Hospital in Birmingham...Founder of the Austin Shepherd Foundation, which focuses on monthly visits to Children's hospitals as well as other various community events...Earned undergrad degree in marketing and pursued a master's degree in marketing in his 5th year at Alabama.

PRO Played in 14 regular season games and the playoff game during rookie campaign...Got 1st career start in Wild Card Playoff vs. Seattle (1/10/16) when Vikings opened in heavy package...Stepped in on offense during the season to spell RT T.J. Clemmings at Chicago (11/1/15) and LT Matt Kalil vs. NY Giants (12/27/15)...Selected in the 7th round (#228 overall) of the 2015 NFL Draft...1 of 4 Alabama players ever drafted by the Vikings, the 1st since Dwayne Rudd in 1997...1-of-3 OL drafted by the Vikings on the 3rd day of the 2015 NFL Draft.

2016 Signed to the Vikings practice squad on 10/25.

2015 Saw time in 14 games during regular season and the Wild Card Playoff vs. Seattle (1/10/16)...Made 1st career start in Wild Card playoff when team opened with an extra offensive lineman in a heavy formation...Played primarily on special teams and in goal-line situations that called for an extra blocker...

Stepped in on offensive line for fellow rookie T.J. Clemmings when he was sidelined due to injury, filling in at RT for 6 plays... Replaced LT Matt Kalil for 9 plays vs. NY Giants (12/27) when he left game with injury briefly...Part of offensive line that helped pave way for Adrian Peterson to lead the NFL in rushing with 1.485 yards.

COLLEGE Started 27 career games at RT for Alabama...Helped Alabama to back-to-back National Titles following the 2011 and 2012 seasons...As a 2-year starter, allowed only 2 sacks...All 27 starts came in final 2 years at Alabama, allowed just 1 sack during the 2014 season en route to earning 2nd-Team All-SEC honors...Earned SEC Offensive Lineman of the Week and Alabama Offensive Player of the Week honors for his efforts in the 2014 Iron Bowl, a 55-44 victory over Auburn, the Crimson Tide amassed 539 yards, including 227 rushing yards (11/29/14)... As a junior, started all 13 games at RT and did not allow a sack until the Sugar Bowl, a 45-31 loss to Oklahoma (1/2/14)... 14 -year playing career, helped Alabama to a 48-6 overall record.

PREP 3-year starter at North Gwinnett High School in Suwanee, GA, an Atlanta Suburb...Helped the Bulldogs to a 24-2 record as a junior and senior.



MARCUS SHERELS #35

POSITION: CORNERBACK HEIGHT/WEIGHT: 5-10/175 DOB: 9-30-87

HOMETOWN: ROCHESTER, MN

COLLEGE: MINNESOTA ACQUIRED: UDFA '10 NFL SEASON: 6 VIKINGS SEASON: 6

2016 GP/GS 8/0 Career GP/GS 89/7 Playoffs GP/GS 2/0

- Holds Vikings career record with 5 career punt return TDs.
- Local product attended Rochester John Marshall High and University of Minnesota. His brother, Mike, is LBs coach at the University of Minnesota, and the brothers were teammates with the Golden Gophers.

OFF THE FIELD Earned bachelor's degree in political science in spring 2010...Aspires to attend law school after his playing career...Older brother, Mike, played LB for the Gophers from 2004-07 and captained the team as a junior and senior. He was invited to Vikings rookie mini camp for a tryout in 2008... Brother, Mike, now serves on Gophers coaching staff, coaching LBs...Earned Academic All-Big Ten as a sophomore.

HONORS Named NFC Special Teams Player of the Week for game at Chicago (11/1/15).

PRO Holds Vikings record with 5 career PR TDs, passing career marks of 2 held by Mewelde Moore and David Palmer...Ranks 2st in the NFL in both punt return yards (1,411) and PR TDs (5) since 2012...Started career-high 4 games in 2013...Set Vikings single-season record with a 15.2 PR avg, breaking the previous mark of 13.2 set by David Palmer in 1995...Ranks 1st in Vikings history with a 10.6 career punt return avg. (159 for 1,688)... Holds team record with 7 career PRs of 50+ and set team mark with 2 PRs of 50+ in a season in 2013 and 2016...Notched the 3rd-longest PR TD in club history with 86-yarder at NY Giants (10/21)...Set Vikings single-game record with 119 punt return yards on Monday Night Football at NY Giants (10/21)...Became the 10th player in Vikings history to return a punt for a TD with

a 77-yard return for a score at Detroit (9/30/12), the 7th-longest punt return in team history and the 6th-longest PR TD in team history...Set Vikings preseason record with a 109-yard KOR TD vs. Tennessee in the 2013 preseason finale at MOA Field... Climbed from rookie free agent to seeing game action in 2010 regular season finale at Detroit (1/2/11)...Signed as a rookie free agent on 5/4/10 after performance in Vikings rookie camp where he participated on a tryout basis.

2016 Inactive due to injury at Detroit (11/24)...Returned from injury and returned 3 punts for 35 yards...Inactive with an ankle injury at Washington (11/13)...Contributed on special teams vs. Detroit (11/6)...Inactive with a wrist injury at Chicago (10/31).... 2 punt returns for 9 yards at Philadelphia (10/23)...Returned his 5th career punt for a TD on a 79-yard return vs. Houston (10/9), extending his team career record...Finished with 4 PRs for 100 yards against and 1 special teams tackle against the Texans... Recovered a muffed punt early in the game vs. NY Giants (10/3) to gain momentum...Also added 1 special teams tackle and returned 2 punts for 13 yards against the Giants... Returned a punt 54 yards for a score at Carolina (9/25), the 4th of his career...Recorded his 1st PBU and returned his 1st KO of the season 18 yards vs. the Panthers...Had 3 fair catches vs. Green Bay (9/18)...Returned 3 punts for 10 yards (3.3 avg) and had 1 special teams tackle at Tennessee (9/11).

2015 Scored his Vikings-record 3rd career punt return TD, notching a 65-yard TD return at Chicago (11/1), helping break an 8-game losing streak at Soldier Field...Set Vikings record with his 5th career punt return of 50+ yards...Earned 1st career NFC Special Teams Player of the Week honors for game at Chicago (11/1)...Jumped on a 49ers FG blocked by teammate Andrew Sendejo at San Francisco (9/14) in season opener and returned it 44 yards...Ranked 5th on team with 8 special teams tackles.

2014 Became the franchise leader in career punt return average with a 10.5 (114 for 1,196) average...11.0 punt return average on the season...Tied for 6th in the NFL, 3rd in the NFC, in punt return average...Longest punt return came at Detroit (12/14) with a 35-yard return...Returned 4 kickoffs for 110 yards a 27.5 average and a long return of 46 yards at Green Bay (10/2)...4th on the team with a career-high 11 special teams tackles while adding 1 forced fumble...Appeared in all 16 games.

2013 Set team record with a 15.2 avg on PRs for the season6breaking the previous mark by 2 yards per return (David Palmer, 13.2 in 1995)...Tied Vikings career record with his 2nd career PR TD, an 86-yard score at NY Giants (10/21)...Set team record for single-game PR yards with 119 at NY Giants (10/21).

MANY HAPPY RETURNS

PUNT RETURN TDs IN VIKINGS HISTORY
Marcus Sherels, vs. Houston (10/9/16)79t
Marcus Sherels, at Carolina (9/25/16)54t
Marcus Sherels, at Chicago (11/1/15)65t
Marcus Sherels, at NY Giants (10/21/13)86t
Marcus Sherels, at Detroit (9/30/12)77t
Bernard Berrian, at Arizona (12/14/08)82t
Mewelde Moore, vs. New England (10/30/06)71t
Mewelde Moore, at NY Giants (11/13/05)71t
Nate Burleson, at Indianapolis (11/8/04)
Randy Moss, at Kansas City (12/12/99)64t
David Palmer, at NY Giants (9/29/96)69t
David Palmer, at Detroit (11/23/95)74t
Leo Lewis, vs. Atlanta (11/22/87)78t
Charlie West, vs. Washington (11/3/68)98t
Billy Butler, vs. San Francisco (9/29/63)60t
Hugh McElhenny, at Chicago (12/17/61) 81t
LONGEST PUNT RETURNS IN VIKINGS HISTORY
Charlie West, vs. Washington (11/3/68)98t
Nate Burleson, at Indianapolis (11/8/04) 91t
Marcus Sherels, at NY Giants (10/21/13)86t
Bernard Berrian, at Arizona (12/14/08)82t
Bob Grim, vs. NY Giants (11/5/67)81
Hugh McElhenny, at Chicago (12/17/61) 81t
Marcus Sherels, vs. Houston (10/9/16)79t
Leo Lewis, vs. Atlanta (11/22/87)78t
Marcus Sherels, at Detroit (9/30/12)77t

Set Vikings mark with 2 PRs of 50+ yards on season and is tied for club's career record with 4 PRs of 50+ for his career...Snared 1st career INT at Baltimore (12/8)...Had a pair of 8-tackle games during season, at Dallas (11/3) and at Cincinnati (12/22)... Notched 4 tackles at Green Bay (11/24)...Started at RCB for International Series game in London vs. Pittsburgh (9/29)... Stepped in for injured Chris Cook vs. Cleveland (9/22) and tied for team-high with career-best 10 tackles, including 9 solos and led team with 4 passes defensed...Had 2 tackles and a TFL vs. Green Bay (10/27) on Monday Night Football.

2012 Handled all punt return duties and tied for team-high in kickoff returns with 16...Ranked 7th in NFC in PR average at 9.0 yards per...Scored 1st career TD on a 77-yard punt return at Detroit (9/30), helping match a Vikings record with a punt return and KO return in the same game when Percy Harvin also scored on a 105-yard KOR TD...The Vikings set an NFL record by posting their 3rd all-time game with a PR TD and KO return TD in the same game in club history...His 77-yard PR TD was the 1st since 2008 for the Vikings and ranks as the 7th-longest PR in team history...Returned 16 kickoffs during the season, tied with Percy Harvin for the team-lead.

2011 Moved from special teams role to start 3 games as a CB or nickel back as injuries took their toll on the Vikings backfield... Handled all punt return duties and tied for 2nd on team with 16 kickoff returns...Earned 1st career start vs. Arizona (10/9), the 1st win of the season...Notched the Vikings longest punt return of season with 53-yarder vs. Detroit (9/25) and the 3rd-longest kickoff return with a 78-yarder at Carolina (10/30)...Helped Vikings post a team-record 26.9-yard kickoff return average as a team...Started other 2 games of season vs. New Orleans (12/18) and at Washington (12/24)...Notched 1st career sack against Aaron Rodgers vs. Creen Bay (10/23).

2010 Impressed the Vikings coaches enough to earn a spot on the 2010 practice squad...Released on 9/28/10 but was re-signed to the practice squad 10/13/10...Spent a total of 15 weeks on practice squad in 2010...Signed to the Vikings' active roster on 12/31/10 and made his NFL debut in Detroit on 1/2/11...Originally joined Vikings as a rookie free agent.

COLLEGE Worked his way from walk-on to full-time starter as a junior and senior at CB for the Gophers...Excelled on special teams during career as a return man and in coverage...Had a pair of INTs as a junior and senior...Notched an 88-yard fumble return as a senior.

PREP Earned Honorable Mention All-State as a senior RB at Rochester John Marshall...Standout in basketball.

ACTIONS SPEAK LOUDER THAN WORDS

Marcus Sherels has made a splash in the Vikings record book for average and TDs in his 5 seasons as the primary punt return man.

VIKINGS SINGLE-SEASON PUNT RETURN AVERAGE PLAYER, SEASON, RETS/YDSAVG

Marcus Sherels, 2013, 22/335	. 15.2
Marcus Sherels, 2016, 17/227	.13.4
David Palmer, 1995, 26/342	. 13.2
VIKINGS CAREER PUNT RETURN AVERAGE	
PLAYER, RETS/YDS	.AVG
Marcus Sherels (161/1,697)	.10.5
Mewelde Moore (74/768)	.10.4
David Palmer (162/1,610)	9.9
Billy Butler (55/545)	9.9
CAREER PUNT RETURN TDs IN VIKINGS HISTORY	
Marcus Sherels	5

David Palmer
Mewelde Moore
VIKINGS CAREER PUNT RETURNS OF 50+ YARDS
PLAYER 50+ RETURNS
Marcus Sherels

David Palmer

SHERELS' NFL TOTALS

	Tackl	les								Special
YearGP/GS	Solo	Asst.	Total	Sacks	INTs	PBU	TFL	QBH	FF/FR	Teams
2010 (Min)1/0	0	0	0	0.0	0	0	0	0	0/0	0
2011 (Min)16/3	20	4	24	1.0	0	3	0	0	0/0	6
2012 (Min)16/0	2	3	5	0.0	0	2	0	0	0/0	6
Playoffs1/0	0	0	0	0.0	0	0	0	0	0/0	1
2013 (Min)16/4	39	7	46	0.0	1 (0)	14	2.0	0	1/0	7
2014 (Min)16/0	0	0	0	0.0	0	0	0	0	0/0	11
2015 (Min)16/0	1	0	1	0.0	0	0	0	0	0/0	8
Playoffs1/0	0	0	0	0.0	0	0	0	0	0/0	0
2016 (Min)8/0	0	0	0	0.0	0	1	0	0	0/0	3
Totals89/7	62	14	76	1.0	1 (0)	20	2.0	0	1/0	41
Playoffs 2/0	0	0	0	0.0	0	0	0	0	0/0	1
		unt Retui						ckoff Ret		
Year PR	FC	Yds	Avg	Long	TD	KOR	Yds	Avg	Long	TD
2011 (Min)33	20	277	8.4	53	0	16	445	27.8	78	0
2012 (Min)32	27	287	9.0	77t	1	16	422	26.4	41	0
Playoffs3	5	25	8.3	17	0	2	60	30.0	<i>37</i>	0
2013 (Min)22	26	335	15.2	86t	1	0	0	0.0	0	0
2014 (Min)27	26	297	11.0	35	0	4	110	27.5	46	0
2015 (Min)34	15	311	9.1	65t	1	2	33	16.5	21	0
Playoffs2	0	7	3.5	10	0	0	0	0.0	0	0
2016 (Min)17	10	227	13.4	79t	2	2	35	17.5	18	0
Totals165	125	1,734	10.5	86t	5	40	1,045	26.1	78	0
Playoffs 5	5	32	6.4	17	0	2	60	30.0	37	0

SINGLE-GAME CAREER	HIGHS
--------------------	-------

Punt Returns	6 at Houston, 12/23/12
Punt Return Yards	119 at NY Giants, 10/21/13
Long Punt Return	86t at NY Giants, 10/21/13
Punt Return TD	1 5x, last vs. Houston, 10/9/16
Kickoff Returns	5 vs. Denver, 12/4/11
Kickoff Return Yards	124 vs. Green Bay, 12/30/12
Long Kickoff Return	78 at Carolina, 10/30/11
Tackles	10 vs. Cleveland, 9/22/13
Sack	1.0 vs. Green Bay, 10/23/11
Tackle For Loss	1.0 2x, last vs. Green Bay, 10/27/13
Interception	1 at Baltimore, 12/8/13
Pass Defensed	4 vs. Cleveland, 9/22/13

SHERELS' TOUCHDOWNS GAMEPLAY
@ Detroit, 9/30/1277-yd punt return
@ NY Giants, 10/21/1386-yd punt return
@ Chicago, 11/1/1565-yd punt return
@ Carolina, 9/25/1654-yd punt return
vs. Houston, 10/9/1679-yd punt return
Total
SHERELS' SACK GAME QB SACK vs. Green Bay, 10/23/11
SHERELS' INTERCEPTION GAME
@ Baltimore, 12/8/13





JEREMIAH SIRLES #78

POSITION: TACKLE
HEIGHT/WEIGHT: 6-6/315
DOB: 8-8-91
HOMETOWN: LAKEWOOD. CO

COLLEGE: NEBRASKA ACQUIRED: T (SD) '15 NFL SEASON: 3 VIKINGS SEASON: 2

2016 GP/GS 9/5 Career GP/GS 11/6 (2/1-SD. 9/5-MIN) Playoffs GP/GS 0/0

• Went from undrafted rookie free agent in 2014 to starting by end of his rookie campaign in San Diego.

• Played his senior season at Nebraska as a grad student.

OFF THE FIELD Married to Emma during 2016 offseason... Active with charity efforts through Team Jack, Tyson's Treasure Chest and fighting pediatric brain cancer...Earned degree in management in May 2012 from Nebraska and played his senior year as a grad student...Named 2nd-Team Academic All-Big 12 in 2010...Earned 3 spots on Nebraska Scholar-Athlete Honor Roll and 2-time Big 12 Commissioners Honor Roll selection... Named to Nebraska's Brook Berringer Citizenship team in 2012 and 2013...Active in community outreach programs throughout collegiate and pro career.

PRO Started his first game as a Viking vs. Houston (10/9) at RT...Acquired by Vikings via trade with San Diego on 9/6/15... Did not play in a game for Vikings in 2015, either inactive on game day or dressed but did not play...Moved from practice squad to 53-man roster in San Diego as a rookie in 2014...Played in 2 games and started 1 late in 2014 season...Signed with San Diego as a rookie free agent on 5/31/14.

2016 Started at RT at Detroit (11/24), vs. Arizona (11/20)... Contributed on offense and special teams at Washington (11/13)...Started at LG for injured Alex Boone vs. Detroit (11/6)... Contributed on offense and special teams at Chicago (10/31).... Started at RT for the 2nd straight game at Philadelphia (10/23)...Started at RT, marking his 1st career start as a Viking, vs. Houston (10/9/16)...Played in the absence of injured RT Andre Smith vs. New York Giants (10/3)...Played in the absence of injured G Alex Boone at Carolina (9/25)...Active but did not play vs. Green Bay (9/18)...Saw 1st action as a Viking at Tennessee (9/11).

2015 Inactive for 14 regular season games and Wild Card playoff matchup...Dressed for the 46-man game day roster but did not play vs. San Diego (9/27) and vs. Kansas City (10/18)...

Acquired in trade from San Diego in final roster moves following preseason on 9/6...Went to training camp and through preseason with Chargers.

2014 Played in 2 games and started 1 in his rookie season... Made 1st career start at Kansas City (12/28) at RG...Filled in for injured Johnnie Troutman at RG in 3rd quarter of game at San Francisco (12/20) in a 38-35 OT win for the Chargers on a Saturday night CBS national game, capping a furious 21-point comeback win, matching a team record for deficit overcome... Moved from practice squad to 53-man roster and was active but did not play for 3 weeks...Spent opening 11 weeks of season on Chargers practice squad...Released at the end of preseason and signed the following day to practice squad...Joined San Diego originally as a rookie free agent on 5/31, going through training camp and preseason.

COLLEGE Started 41 of his 53 career games played...Huskers moved to Big Ten in 2011, his sophomore season...All-Big Ten Honorable Mention as senior and 2nd-Team as a junior... Academic All-Big Ten as a senior...2013 Recipient of Nebraska's Guy Chamberlain Award, honoring the player who contributes to betterment of the University on and off the field...Started opening 8 games of senior year at LT and final 5 at RT...Started every game as a junior for Big Ten's top total offense...Did not start as sophomore after coming off spring shoulder injury... Started every game as redshirt freshman in 2010 at LT for Big 12 North champs...Redshirted in 2009.

PREP Earned All-Colorado honors as a junior and senior at Bear Creek High in the Denver suburb of Lakewood...Competed in basketball and track...Helped lead team to state basketball tournament as a senior.

SIRLES' CAREER GAMES/STARTS	
Year	GP/GS
Year	2/1
2015 (Min)	በ/በ
Playoffs	0/0
2016 (Min)	9/5
Totals	11/6
Totals Playoffs	0/0

VIKINGS RANK AMONG NFL'S ALL-TIME LEADERS

The Vikings 26 all-time playoff berths and 17 Division titles since the 1970 merger rank among the NFL's all-time leaders with only Pittsburgh and Dallas making more trips to the playoffs than the Vikings and only Pittsburgh, San Francisco and Dallas have more Division titles than the Vikings 17. The Vikings have 397 wins since the 1970 merger, good for 7th in the league in that span and trailing only Dallas (413) and San Francisco (400) in the NFC.

NFL DIVISION TITLES SINCE THE 1970 MERGER	
Pittsburgh	2
San Francisco	
Dallas	18
Minnesota	1
New England	1

NFL PLAYOFF BERTHS SINCE THE 1970 MERGER	
Pittsburgh	28
Dallas	27
Minnesota	26
San Francisco	24



ANDRE SMITH #71

POSITION: TACKLE HEIGHT/WEIGHT: 6-4/325 DOB: 1-25-87 HOMETOWN: BIRMINGHAM, AL COLLEGE: ALABAMA ACQUIRED: FA '16 NFL SEASON: 8 VIKINGS SEASON: 1

2016 GP/GS 4/4 Career GP/GS 86/77 (82/73-CIN, 4/4-MIN) Playoffs GP/GS 5/4-CIN

- Joined Vikings as a free agent in the 2016 offseason and started the 1st 4 games before being placed on IR on 10/11/16 wtih a tricep injury.
- Spent opening 5 seasons of his NFL career with Bengals while Mike Zimmer was Defensive Coordinator for the club.
- Winner of 2008 Outland Trophy as top lineman in college football during his junior season at Alabama.

OFF THE FIELD Majored in general studies...Brother, Christian, played WR/DB at Hampton University...Enjoys fishing in his free time...A motorsports enthusiast, enjoys NASCAR and NHRA racing...Is the oldest of 4 children in his family... Family has dealt with fighting breast cancer...Active in community causes that benefit children and the homeless...Was with Bengals when the club was featured on HBO's Hard Knocks, a behind-the-scenes look at training camp with an NFL team, during the 2009 and 2013 seasons- both times the club won the AFC North title...Cousin of 2005 Kansas City Chiefs 5thround draft pick Alphonso Hodge, a DB who played collegiately at Ohio University

PRO Joined Vikings as a free agent in the 2016 offseason and started the 1st 4 games befrore being placed on IR on 10/11/16 with a triceps injury....Spent opening 7 seasons of NFL career with Cincinnati where he was the #6 overall draft pick in 2009... Tearmates in Cincinnati with Vikings CB Terence Newman and LB Emmanuel Lamur...Over the past 5 seasons (2011-15), he has started every game he has played...Part of Bengals AFC North championship teams in 2009, 2013 and 2015...Helped Cincinnati advance to playoffs in 6 of his 7 seasons with the club...Has been part of 10+ win teams 5 times in his 7 seasons. Originally joined Bengals as #6 overall pick in 2009 Draft, the 2nd OT selected in the Draft behind Jason Smith of Baylor going to St. Louis at #2.

2016 Placed on Injured Rerserve on 10/11...Started but left the game with an elbow injury vs NY Giants (10/3)...Started vs. Green Bay (9/18) and at Carolina (9/25)...Started his 1st game for the Vikings at Tennessee (9/11) and helped keep QB Shaun Hill unscathed, giving up 0 sacks as a team.

2015 Started 14 games and the Wild Card Playoff matchup against Pittsburgh...Helped Bengals to 12-4 mark, the best record posted in his 7 seasons in Cincinnati...Missed 2 games at midseason with concussion suffered at Pittsburgh (11/1), inactive for games vs. Cleveland (11/5) and vs. Houston (11/16)... Protected QB Andy Dalton as he posted 106.3 passer rating, was sacked only 20 times in 386 attempts and threw for 25 TDs and 7 INTs...Dalton ranked #2 in the NFL in passer rating behind only Russell Wilson, and his 106.3 was Dalton's career high by 18 points...Bengals running game had 2 RBs with 700+ rushing yards- Jeremy Hill with 794 and Giovanni Bernard with 730, ranking #13 and #18 in the NFL in rushing respectively...Hill tied for the NFL lead with 11 rushing TDs...Helped Dalton throw for career-high 383 yards at Baltimore (9/27)...Team rallied in 4th quarter to score 17 points to erase a 24-7 deficit and racked up 419 total yards vs. Seattle (10/11).

2014 Started all 9 games he played...Battled injuries in preseason and again throughout the year, landing on injured reserve on 11/25...Bengals went 10-5-1 to finish as AFC North runners-up...Helped team rank #3 in NFL in sacks allowed with only 23...Squad did not allow a sack in the opening 3 games of the season...Did not play in preseason as he came back from concussion but did start season opener...Missed games 9 and

10 on the season with ankle injury, returning to play in 11th game of the year where he suffered a triceps injury...Threw key block on Bernard's 89-yard TD run vs. Carolina (10/12), the 2nd-longest run in team history...Helped Bengals post the #6 rushing offense in the NFL with an average of 134.2 yards per game...Helped Dalton earn Pro Bowl honors.

2013 Started 15 games in regular season and the Wild Card Playoff contest for the AFC North champions...Helped Dalton to his best statistical season of his career en route to setting team records in passing yards (4,293), passing TDs (33) and post 5 games of 300+ passing yards...Helped lead Cincinnati offense to rank #10 in the NFL in total offense with an average of 368.2 yards per game...Protected Dalton as he found WR A.J. Green for 98 receptions and 1,426 yards with 11 receiving TDs to earn Pro Bowl honors for the 3rd straight season...Green posted 6 games with 100+ receiving yards to set a Bengals record... Helped WR Marvin Jones set a Bengals record with 4 receiving TDs in a game vs. NY Jets (10/27).

2012 Started all 16 games and Wild Card Playoff...Helped key a rally in the 2nd half of the season that propelled the club to a 10-6 record, bouncing back from a 3-5 start to the season to go 7-1 down the stretch, the only loss a 20-19 nail-biter vs. Dallas (12/9)...The Bengals offense featured Dalton throwing for 3,669 yards and 27 TDS, RB BenJarvus Green-Ellis rushing for 1,094 and Green hauled in 97 passes for 1,350 yards and 11 TDs...Green set a franchise record by scoring at least 1 TD in 9 straight games.

2011 In his 1st season as a full-time starter, opened all 14 games he played in and started in Wild Card Playoff game... Bengals bounced back from a 4-12 outing in 2010 to go 9-7 and earn Wild Card Playoff berth, finishing 3rd in the AFC North...Started games 1-12 and 15-16, missing 2 games with ankle injury...Team ranked #4 in the NFL for fewest sacks allowed with 25...Helped rookie QB Dalton earn Pro Bowl berth and saw the Bengals offense post a 1,000-yard RB (Cedric Benson-1,067) and 1,000-yard WR (Green-1,057)...Dalton threw for 3,398 yards and 20 TDs in his rookie campaign, despite not being able to spend time with the team during the NFL lock-out...Dalton's emergence allowed the Bengals to trade veteran QB Carson Palmer, who had been in a contract holdout...Dalton and Green became the 1st rookie WR/QB duo to each earn Pro Bowl berths in NFL history.

2010 Earned starting spot at RT in his 2nd season but was sidelined with broken bone in foot, going on injured reserve on 11/13... Team struggled to 4-12 record, including a 10-game losing streak... Benson rushed for 1,111 yards and Terrell Owens led team with 983 yards on 72 catches in Palmer's last season as starting QB for the Bengals.

2009 Saw action in final 6 games of season and earned 1 start...Earned 1st NFL start at Minnesota (12/13), opening game at RT...Due to injury and contract impasse, did not play in a game until the 11th game of his rookie season...Made NFL debut vs. Cleveland (11/29)...Bengals went 10-6 and won AFC North, advancing to Wild Card Playoffs...Missed most of preseason during contract negotiation and injured foot on 9/1 in his 1st week of practice with the team...Was on roster exemption for season opener vs. Denver (9/13)...Added to regular roster on 9/14 and was inactive for games 2-10...Played in games 11-16...Helped set Bengals playoff record when Benson ran for 169 yards in Wild Card loss to NY Jets (1/9/10).

COLLEGE Regular starter in his 3 seasons for the Tide... Started 38 career games at LT...Consensus All-America as a junior in 2008 and won the Outland Trophy...Shared the SEC's

Jacobs Blocking Trophy as the best offensive lineman in the league in 2008...Named 1st-Team All-SEC as a sophomore and junior...Became only 7th Alabama true freshman to start his 1st game in the program and the 4th true freshman OL to start, opening all 13 games in his debut season in 2006...Named to Freshman All-America team...Played under Mike Shula as a freshman before Nick Saban took over program in 2007.

PREP Standout at Huffman High in Birmingham...Consensus top-ranked OL in the nation as a senior...Became 1st OL to win Alabama's Mr. Football award...Earned USA Today All-America and was selected to US Army All-America Game...Earned All-State honors as a junior and senior and Class 6A Lineman of the Year in 2005

SMITH'S CAREER GAMES/STARTS	
Year	GP/GS
2009 (Cin)	6/1
Playoffs	
2010 (Cin)	7/4
2011 (Cin)	14/14
Playoffs	1/1
2012 (Cin)	16/16
Playoffs	1/1
2013 (Cin)	16/15
Playoffs	1/1
2014 (Cin)	9/9
Playoffs	IR
2015 (Cin)	14/14
Playoffs	1/1
2016 (Min)	4/4
Totals	86/77
Playoffs	5/4



HARRISON SMITH #22

POSITION: FREE SAFETY HEIGHT/WEIGHT: 6-2/214 DOB: 2-2-89 HOMETOWN: KNOXVILLE, TN COLLEGE: NOTRE DAME ACQUIRED: D1b (#29) '12 NFL SEASON: 5 VIKINGS SEASON: 5

2016 GP/GS 11/11 Career GP/GS 64/63 Playoffs GP/GS 2/2

- · Named to Pro Bowl in 2015 for 1st time in his career.
- Earned All-Rookie honors in 2012 and tied for Vikings rookie record with a pair of INT return TDs on the season.
- Set Vikings record in 2015 with his 4th career INT return TD, returning 4 of his 12 INTs for scores in his 4 NFL seasons.

OFF THE FIELD Graduated with a managent-entrepreneurship degree in 2011 and was enrolled in graduate studies program during his senior season...His aunt, Elaine Hendrix, is an actress and has appeared in such films and shows as *Friends, NCIS,* and *The Parent Trap.*..Active with hospital visits to the U of M Masonic Children's Hospital and assisted with the Greenway Gridiorn Gallop 5k race on Father's Day... Hosts annual Kickin' It With Harrison kickball event at Vikings Winter Park headquarters that welcomes participants from Big Brothers Big Sisters of the Twin Cities, an organization he supports year round.

HONORS Named to Pro Bowl in 2015...Named All-Rookie in 2012 by Pro Football Weekly/PFWA and National Football Post...Voted by teammates as Vikings Children's Fund Rookie of the Year in 2012.

PRO Signed contract extension in 2016 offseason...Garnered 1st career Pro Bowl berth following 2015 season...Set Vikings record by returning his 4th career INT TD vs. NY Giants (12/27/15), breaking old mark of 3 shared by 8 players...Ranks tied for 4th in team history for career sacks by a DB with 6.5... Ranks 6th in Vikings history with 276 career INT return yards... Led the team in tackles and interceptions in 2014... Tied for 3rd in the NFL with 5 INTs and 2nd in INT return yards with 150 in 2014...Only player in the NFL in 2014 with at least 3 sacks and 3 INTs...Career-long INT return at St. Louis (9/7/14) when taking an Austin Davis pass 81 yards for a TD...4 career INT return TDs is Vikings franchise record...His 3 INT returns of 50+ yards is a Vikings record...5 INTs in 2014 is most by a Vikings safety since Darren Sharper snagged 9 in 2005...Earned All-Rookie honors in 2012...Tied Vikings rookie record with 2 INT return TDs on the season and was 1 shy of the team record for a season... Returned 2 of his opening 3 NFL INTs for TDs...Became 1st Vikings rookie safety to start all 16 games in a season...Selected #29 overall in 2012 by the Vikings...Became just the 3rd Notre Dame player and 3rd DB chosen by the Vikings in the 1st round in team history.

2016 Totaled 7 tackles (3 solo) at Detroit (11/24)...Posted his 2nd double-digit tackle performance of the season, tallying 10 total tackles (9 solo) and his 2nd sack of the year vs. Arizona (11/20) Smith is now 2 sacks shy of setting the Vikings all-time record for sacks by a defensive back...Had 6 tackles (3 solo) and a pass defensed at Washington (11/13)...Contributed 9 tackles (5 solo) vs. Detroit (11/6)...Tallied 6 tackles at Chicago (10/31).... Posted 11 tackles and recovered his 4th career fumble at Philadelphia (10/3)...Led the Vikings in tackles for the 2nd consecutive game, totaling 8 tackles and 1 pass defensed vs. Houston (10/9)...Led the Vikings in tackles with 9 vs. NY Giants (10/3)...Helped lead a defense that held the No. 1 scoring offense to only 10 points at Carolina (9/25)... Had 6 tackles. and the 1st sack of the season at Carolina (9/25), giving him 6.5 for his career, tied for 4th most in Vikings history among DBs with Antoine Winfield...Tallied 8 tackles vs. Green Bay (9/18)... Had 9 tackles (6 solo), 1 TFL and 1 pass defensed at Tennessee (9/11), the 1st game in his home state since high school...Had INT called back after a roughing the passer penalty against the Titans

2015 Named to Pro Bowl for 1st time in his career...Key part of Vikings defense that set the tone for NFC North Champions, ranking #5 in the NFL in scoring defense and jumped to #12 in the NFL in passing defense, #13 in total defense...Set Vikings record with 4th career INT return TD on his 12th career pick... Snared INTs off both Peyton and Eli Manning during the season...Started all 13 regular season games he played and Wild Card Playoff...Missed 3 games with injury...Sacked Matthew Stafford at Detroit (10/25) and shared sack of Aaron Rodgers at Green Bay (1/3/16) with DT Tom Johnson...Notthed season-high 11 tackles vs. San Diego (9/27) and had season-high 8 solo stops vs. San Diego (9/27) and at Oakland (11/15).

2014 Led the team with a career-high 5 INTs, that ranked tied for 3rd in the NFL and tied for 2nd in the NFC...His 150 INT return yards was 2nd best in the NFL...Led the team in tackles for the 1st time in his career...Career highs in tackles (120), solo tackles (82), sacks (3.0), TFLs (4.0) and INTs (5)...Was the only player in the NFL to have at least 3 INTs and 3 sacks...His 5 INTs were the most by a Vikings safety since Darren Sharper had 9 in 2005...Played a major role in improving the Vikings pass defense from 31st in 2013 to 7th in 2014...Career-long INT return for a TD Week 1 at 5t. Louis (9/7) when taking back an Austin Davis pass 81 yards for a TD, 9th longest INT return in team history...He is tied for the franchise record with 3 INTs returned for TD...His 3 INT returns of 50+ yards is a team record...Set a

career-high in tackles vs. New England (9/14) with 13...His 2 TFLs vs. Carolina (11/30) was a career-high...3 passes defensed against Drew Brees at New Orleans (9/21) was a career-high... Started all 16 games.

2013 Averaged over 8 tackles per game, notching 66 in 8 games played...Returned to the field for the final 3 games of regular season, coming back vs. Philadelphia (12/15) in upset win over playoff-bound Eagles...Vikings went 2-1 in final 3 games of season...Missed 8 games as he recovered from injury yet finished 5th on team in tackles...Suffered injured toe vs. Carolina (10/13) and was placed on injured reserve for recall... Grabbed 2nd INT in consecutive games vs. Cleveland (9/22)... Snagged 1st INT of season at Chicago (10/15) when he picked off Jay Cutler...Started season opener at Detroit (9/8) and led DBs with 10 tackles...Intercepted multiple passes (2) for the 2nd time in his career, finishing 2nd on the team.

2012 Impact rookie had record-setting debut...Started all 16 games and Wild Card playoff game...Tied Vikings rookie record with 2 INT-return TDs and was 1 shy of overall club record for a season...Ranked tied for 3rd in NFL with pair of INT-return scores and ranked 2nd among NFL rookies...Led all NFL safeties with 2 INT's return TDs...Ranked 2nd on team with 129 tackles and led team with 87 yards on INT returns while matching the team-high with 3 INTs...Set Vikings record with 16 starts by a

rookie safety, passing previous high of 14 by Chuck Lamson in 1962...Ranks 3rd in INT return yards by a Vikings rookie...Had 10+ tackles in 5 games on the season and season-high 12 stops at Green Bay (12/2) and at St. Louis (12/16)...Notched lone sack at Houston (12/23), catching Matt Schaub.

COLLEGE Started in 47 of his 51 collegiate contests...Is the only player in Irish history to register more than 200 tackles (309), 15 TFLs (18.5) and 15 pass breakups (28) in a career...Was the lone captain of the 2011 Fighting Irish, an honor that has only been bestowed on 4 players at Notre Dame in the past 40 years...Split time at Notre Dame at outside linebacker and safety....Made 15 starts at LB before making the full-time switch to safety 6 games into the 2009 season...Started final 38 games... Ranks 2nd in ND history with 28 career pass breakups...Is 9th all-time with 309 career tackles...Had 3 INTs vs. Miami in 2010 Sun Bowl, setting ND single-game record.

PREP Named the Gatorade Player of the Year in Tennessee in 2006...Attended Knoxville Catholic High School...Honored as 2006 American General Tennessee Mr. Football Back of the Year after rushing for 1,340 yards and 19 TDs...Named 2006 Tennessee Class 3A All-State DB...East Tennessee HS Player of the Year in 2007...Earned Tennessee Class 3A 1st-team All-State honors as a junior...Played basketball.

SMITH'S NFL TOTALS

	Tackl	es								Special
YearGP/GS	Solo	Asst.	Total	Sacks	INTs	PBU	TFL	QВН	FF/FR	Teams
2012 (Min)16/16	79	50	129	1.0	3 (87)	13	2	5	1/1	9
Playoffs1/1	7	1	8	0.0	0	0	2	0	0/0	0
2013 (Min)8/7	50	16	66	0.0	2 (4)	3	2	0	1/1	5
2014 (Min)16/16	82	38	120	3.0	5 (150)	9	4	3	1/0	1
2015 (Min)13/13	56	31	87	1.5	2 (35)	2	3	6	1/0	0
Playoffs1/1	3	1	4	0.0	0	1	1	0	0/0	0
2016 (Min) 11/11	56	33	89	2.0	0	3	3	5	0/2	0
Totals64/63	323	168	491	7.5	12 (276)	30	14	19	4/4	15
Playoffs2/2	10	2	12	0.0	0	1	3	0	0/0	0

SINGLE-GAME CAREER HIGHS

Tackles 13vs. New England, 9/14/14
Solo Tackles102x, last vs. Washington, 11/2/14
Interception
Long INT Return 81tat St. Louis, 9/7/14
INT Return TDs 14x, last vs. NY Giants, 12/27/15
Sack 1.07x, last vs. Arizona, 11/20/16
Tackles For Loss2.0vs. Carolina, 11/30/14
QB Hurries4at Houston, 12/23/12
Passes Defensed32x, last at New Orleans, 9/21/14
Forced Fumble 14x, last vs. Detroit, 9/20/15
Fumble Recovery 14x, last at Philadelphia, 10/23/16



Harrison Smith hosts an annual "Kickin' it with Harrison" kickball game at the team's Winter Park facility for the Twin Cities chapter of the Big Brothers Big Sisters program. The event brings smiles to young people and those a little older who provide mentorship and friendship for their "little" brothers and sisters.

SMITH'S TOUCHDOWNS	
GAME	PLAY
vs. Arizona, 10/21/12	31 INT return
vs. Chicago, 12/9/12	56 INT reutrn
@ St. Louis, 9/7/14	81 INT return
vs. NY Giants, 12/27/15	35 INT return
Total	4 (4 INTs)
SMITH'S INTERCEPTIONS	
	QBINT (Yds)
	John Skelton1 (31t)
@ Green Bay, 12/2/12	Aaron Rodgers 1 (0)
vs. Chicago, 12/9/12	Jay Cutler1 (56t)
@ Chicago, 9/15/13	Jay Cutler 1 (0)
vs. Cleveland, 9/22/13	Brian Hoyer1 (4)
@ St. Louis, 9/7/14	Austin Davis1 (81t)
vs. Atlanta, 9/28/14	Matt Ryan 1 (1)
@ Green Bay, 10/2/14	Matt Flynn1 (5)
@ Chicago, 11/16/14	Jay Cutler1 (52)
@ Miami, 12/21/14	Ryan Tannehill1 (11)
@ Denver, 10/4/15	Peyton Manning 1 (0)
vs. NY Giants, 12/27/15	Eli Manning 1 (35t)
Total	12 (276)
SMITH'S SACKS	
	QBSACK
	Matt Schaub1.0
@ St. Louis, 9/7/14	Austin Davis1.0
vs. Carolina, 11/30/14	Cam Newton1.0
vs. New York Jets, 12/7/14	Geno Smith1.0
@ Detroit, 10/25/15	Matthew Stafford1.0
@ Green Bay, 1/3/16	Aaron Rodgers 0.5
@ Carolina, 9/25/16	Cam Newton1.0
vs. Arizona, 11/20/16	Carson Palmer1.0
Total	

BACKFIELD TO THE FRONT

Harrison Smith was the 3rd DB drafted in the 1st round in Vikings history and is the 2nd-highest drafted safety.

VIKINGS ALL-TIME 1ST ROUND PICK DEFENSIVE BACKS
PLAYER, SCHOOL YEAR, PICK
Joey Browner, S, USC1983, #19
Dewayne Washington, CB, North Carolina St1994, #18
Harrison Smith, S, Notre Dame2012, #29
Xavier Rhodes, CB, Florida State2013, #25
Trae Waynes, CB. Michigan State

HARASSIN' SMITH

Safety Harrison Smith set a Vikings record with his 4th career INT return TD, snapping the mark of 3 that was shared by 8 players. Smith's nose for the end zone has made him one of the top big-play defenders in the NFL since he entered the league in 2012. Smith is part of a defensive backfield that features 4 former 1st-round draft picks in 2016, a talented group with experience playing together.

VIKINGS CAREER INTERCEPTIONS RETURNED	
PLAYER	
Harrison Smith	4/12
Darren Sharper	3/18
Jimmy Hitchcock	3/9
Dewayne Washington	3/10
Audray McMilliam	3/19
Joey Browner	3/37
Bobby Bryant	3/51
Ed Sharockman	3/40
Rip Hawkins	3/12

TERCEPTIONS RETURNED FOR TDs
TDs
38 3
52
2
n, 19942
42
92 2
2 2
5

VIKINGS CAREER INT RETURNS OF 50	+ YARDS
PLAYER, YEARS	50+ RETURNS
Harrison Smith, 2012-15	3 (56t, 81t, 52)
Charlie West, 1968-73	3 (89, 54, 50)

VIKINGS CAREER INT RETURN YARDS

PLAYER	YARDS
Paul Krause	852
Ed Sharockman	804
Bobby Bryant	749
Joey Browner	465
Darren Sharper	359
Harrison Smith	276

VIKINGS SINGLE-SEASON SACKS BY DEFENSIVE B	
Robert Griffith, 1999	4
Harrison Smith, 2014	3
Brian Williams, 2003	3
Joey Browner, 1990	3
Tommy Hannon, 1979	3

VIKINGS CAREER SACKS BY DEFENSIVE BACK	(S
PLAYER	SACKS
Joey Browner	9.5
Harrison Smith	7.5
Robert Griffith	7.5
Karl Kassulke	7.5
Antoine Winfield	6.5





SHAMAR STEPHEN #93

POSITION: DEFENSIVE TACKLE **HEIGHT/WEIGHT:** 6-5/310 **DOB:** 2-25-91

HOMETOWN: WESTBURY, N.Y.

Playoffs GP/GS only

0/0

COLLEGE: CONNECTICUT ACQUIRED: D7a (#220) '14 NFL SEASON: 3

VIKINGS SEASON: 3

2016 GP/GS Career **GP/GS** 11/11 32/14

- · Has started a career-high 11 games in 2016.
- Notched 51 tackles, 2nd only to LB Anthony Barr among Vikings rookie defenders in 2014.

OFF THE FIELD Received bachelor's degrees in economics and sociology...Father served in US Air Force...Participates in many Vikings community outreach efforts...Surname pronounced STEF-an.

PRO Saw action in all 16 games and started 3 during rookie season...Drafted in the 7th round (#220 overall) in the 2014 NFL Draft...The 1st player from UConn drafted by the Vikings since RB Vince Clements (1971)...First of 3 Vikings 7th-round selections in 2014...One of the Vikings 7 defensive selections in 2014...

2016 Recorded 3 tackles (1 solo) at Detroit (11/24)... Contributed 2 total tackles (1 solo) and a QB hurry vs. Arizona (11/20)...Posted 6 tackles (2 solo) and the first TFL of his career at Washington (11/13)...Tallied 4 tackles (3 solo) vs. Detroit... Posted 2 tackles at Chicago (10/31)...Registered 3 QB hurries and 2 tackles at Philadelphia (10/23)...Recorded 3 tackles vs. Houston (10/9)...Had 1 tackle vs. NY Giants (10/3)...Had 5 tackles and a career-high 5 QB hurries on a defense that held the No. 1 scoring offense to only 10 points at Carolina (9/25)... Started and had 5 tackles and a fumble recovery vs Green Bay (9/18)...Made his 4th career start at Tennessee Titans (9/11) and had 1 tackle.

2015 Saw action in 5 games before being sidelined with toe injury that placed him on injured reserve...Played in each of opening 5 games of the season...Recovered 1st career fumble vs. Detroit (9/20), scooping up a Theo Riddick fumble forced by Harrison Smith...Had season-best 2 tackles vs. San Diego (9/27) in season-high 20 defensive snaps.

2014 Only 1st-round LB Anthony Barr was more productive among Vikings rookie defenders...Played in all 16 games, the

only Vikings rookie to do so, and started 3 times...Had a tackle in every game...Started 2nd career game vs. Carolina (11/30) and notched career-best 10 tackles, with 5 solo stops...Had season-high 4 QB hurries at Miami (12/21)...Played in season opener at 5t. Louis (9/7) and notched 2 tackles....Had 3 tackles and a QB hurry vs. New England (9/14)...Had season-high 4 tackles at New Orleans (9/21)...Matched season-high with 4 tackles vs. Detroit (10/12)...Made 1st career start vs. Green Bay (11/23), replacing Shariff Floyd at DT against the Packers, matching his career-best with 4 tackles in the game...Started vs. NY Jets (12/7) and had 4 tackles with a QB hurry...Posted 2 tackles at Detroit (12/14).

COLLEGE Started 30-of-46 games, including the final 22 games...Named Jand-Team All-American Athletic Conference after recording 60 tackles, 3 sacks and 10 TFLs as a senior... Named Team MVP for 2013 season after being named Team Captain heading into the campaign...Participated in the 2014 Senior Bowl...Started final 10 games of 2012 season after missing the first 2 due to an injury...Registered 26 tackles, 4 passes defensed and 2 TFLs as a junior...Earned Honorable Mention Freshman All-American honors as a redshirt freshman in 2010, recording 27 tackles, 4 TFLs and 2.0 sacks...Helped UConn to an 8-5 record and a berth in the Tostitos Fiesta Bowl in 2010... Named Defensive Scout Team Player of the Week during redshirt season in 2009...Faced Teddy Bridgewater 3 times during collegiate career, finishing with a 1-2 record.

PREP Two-sport standout at Long Island Lutheran (Brookville, NY) High School, playing football and basketball...Earned All-American Lutheran Team honors after guiding school to 7-2 record as a senior...Finished final prep year with 57 tackles, 12.0 sacks and 2 blocked kicks...Played one season of basketball with current Detroit Pistons player Tobias Harris.

STEPHEN'S NFL TOTALS

	Tack	les								Special
YearGP/GS	Solo	Asst.	Total	Sacks	INTs	PBU	TFL	QBH	FF/FR	Teams
2014 (Min)16/3	28	23	51	0.0	0	0	0	7	0/0	0
2015 (Min)5/0	1	3	4	0.0	0	0	0	0	0/1	0
2016 (Min)11/11	17	17	34	0.0	0	0	1	9	0/1	0
Totals32/14	46	43	89	0.0	0	0	1	16	0/2	0

SINGLE-GAME CAREER HIGHS

Tackles	10 vs. Carolina, 11/30/14
Solo Tackles	5 vs. Carolina, 11/30/14
QB Hurries	5 at Carolina, 9/25/16
Fumble Recovery	1 vs. Detroit, 9/20/15
Tackles for Loss	1 at Washington 11/13/16



ADAM THIELEN #19

POSITION: WIDE RECEIVER
HEIGHT/WEIGHT: 6-2/200
DOB: 8-22-90
HOMETOWN: DETROIT LAKES. MN

COLLEGE: MINNESOTA STATE ACQUIRED: UDFA '13 NFL SEASON: 3 VIKINGS SEASON: 3

2016 GP/GS 11/5 Career GP/GS 43/9 Playoffs GP/GS 1/0

- Named the NFC Special Teams Player of the Week for his performance against Carolina (11/30/14).
- 1st NFL TD came by way of a blocked punt returned for a score.
- Played collegiate football at Minnesota State, the annual site of Vikings training camp.

OFF THE FIELD Majored in management and earned bachelor's degree from MSU...Married to college sweetheart Caitlin in May of 2015 and the couple had their first child, Asher, born in October of 2016...Joins Isaac Fruechte (Caledonia), C.J. Ham (Duluth), Brian Leonhardt (Spring Lake Park) and Marcus Sherels (Rochester) as Minnesotans on the Vikings roster in 2016...Avid golfer, spent time golfing in Arizona in the offseason...A Detroit Lakes, MN native, was a 4-sport standout athlete in HS for the Lakers (football, basketball, baseball, golf)...Helped his team to a state championship on the golf course...Active in Vikings community relations efforts including work with the Humane Society with his wife, as well as attending the annual Vikings Arctic Blast in Thief River Falls and Winterfest in Duluth...Hosts youth football camps in the Twin Cities and his hometown Detroit Lakes...Opened a gym, ETS Elite Thielen during the 2016 offseason in Lakeville, MN, iust south of the Twin Cities.

HONORS 2015 Vikings Special Teams Player of the Year... NFC Special Teams Player of the Week vs. Carolina (11/30/14).

PRO Significant contributor on offense and most phases of special teams...Started and set new career highs in receptions (7) and receiving yards (127), as well as scoring his 3rd career TD vs Houston (10/9/16)...Played in all 16 games for the Vikings during the 2014 and 2015 campaigns, including starts vs. NY Giants (12/27/2015), vs. Chicago (12/20/2015), at Buffalo (10/19/14) and at New Orleans (9/21/14)...Named Vikings Vikings Special Teams Player of the Year... Earned NFC Special Teams Player of the Week honors after scoring his first NFL TD against the Carolina Panthers (11/30/14), blocking a Brad Nortman punt and returning it 30 yards for a TD ... Became the 4th player to block a punt and return it for a TD in Vikings history...Hauled in his 1st receiving TD week 17 against Chicago (12/28/14), a 44-yard pass from Teddy Bridgewater, marking the game's only TD...Continued to develop throughout 2013 season and spent all 16 weeks on Vikings practice squad... Earned invitation to continue with team following 2013 Vikings rookie camp and earned rookie free agent contract...Competed in scouting regional in Chicago and Dallas that led to his invite to the Vikings rookie camp in 2013.

2016 Set a career-high with 8 receptions for 53 yards at Detroit (11/24)...Totaled 65 yards on 5 catches, including his career-best 3rd receiving TD of the year vs. Arizona (11/20)...Hauled in 3 catches for 21 yards and a TD at Washington (11/13)...Caught 4 passes for 68 yards vs. Detroit including 3 passes for 52 yards on the final drive of the 4th quarter...Tallied 3 receptions for 40 yards at Chicago (10/31)...Caught 2 passes for 52 yards at Philadelphia (10/23)...Started and set new career highs in receptions (7) and receiving yards (127), as well as scoring his

3rd career TD vs Houston (10/9)...Caught 2 passes for 21 yards, including an 18-yarder vs. NY Giants (10/3)...Caught 3 passes for 29 yards at Carolina (9/25), including a diving, 1-handed, 19-yard reception in the 4th quarter converting on a key 3rd down...Also had 1 special teams stop against the Panthers... Caught 4 passes for 41 yards vs Green Bay (9/18)......Tied for the team lead with 2 special teams tackles and caught 4 passes for 54 yards at Tennessee (9/11).

2015 Took over leadership role on special teams and played in every phase...Honored as Vikings Special Teams Player of the Year...Ranked tied for 2nd in special teams tackles with 10...Notched 1st career rushing attempts, posting best offensive day in regular season finale at Green Bay (1/3/16) when the Vikings clinched NFC North title at Lambeau Field, wrestling the crown away from the Packers after a 4-year run as champs...Ran for 67 yards on 2 carries, with a long of 41 on a fake punt, at Green Bay and added a 16-yard catch, ranking tied for 2nd in Vikings history for rushing yards in a game by a WR with the effort...Hauled in career-high 6 passes for 70 yards at eventual Super Bowl champions Denver (10/4)...Had season-long 30-yard catch at Detroit (10/25).

2014 Earned a spot on the 53-man roster to start the 2014 campaign...Made NFL debut at St. Louis (9/7)...A special teams ace, finished tied for 2nd in special teams tackles, totaling 12 on the season...Named NFC Special Teams Player of the Week after blocking a punt against Carolina (11/30) and returning it 30 yards to paydirt, at the time was the longest blocked punt returned for a TD in team history, a record that was broken in the same game by DE Everson Griffen...1st NFL reception came at Green Bay (10/2), led the team in receiving that game finishing with 4 receptions for 57 yards...Recorded 1st NFL receiving TD Week 17 vs. the Bears (12/28), a 44-yard strike from QB Teddy Bridgewater, marking the game's only TD.



2013 Earned practice squad position throughout entire season...Saw preseason action with Vikings at WR and on special teams...Was signed on 5/6 to rookie free agent contract following Vikings rookie camp when unsigned rookies are invited to practice with draft choices and rookie free agent signings to showcase their ability...Released on 8/31 and signed on 9/1 to the Vikings practice squad for the remainder of the season.

COLLEGE Started 37 of his 46 career games at Minnesota State...Ended college career ranked #2 in school history in receptions (198), 3rd in receiving yards (2,802), 3rd in receiving TDs (20), 3rd in punt return yards (582) and 3rd in punt returns (57)...Had 74 receptions for 1,176 yards and 8 TDs as a senior...Named 1st-Team All-Northern Sun Conference South

Division as a senior and 2nd-Team as a junior...Helped lead the Mavericks to a 13-1 record and a national semi-final berth as a senior...7th MSU Alumni to play in the NFL, joining Bob Bruer (1979-80 with San Francisco; 1980-83 with Minnesota) and Tywan Mitchell (2000-01 with Arizona) as the only 3 former Mavericks to play in a non-lockout NFL regular season.

PREP 4-sport standout at Detroit Lakes High in northern Minnesota, competing in football, basketball, golf and baseball...Helped team to a 9-1 mark as a senior and named All-State...Member of Lakers state champs golf team...Played basketball for the Lakers and considered playing collegiality.

THIELEN'S NFL TOTALS

		RUS	HING				REC	EIVING			
Year GP/GS	No.	Yds.	Avg.	Lg	TD	No.	Yds.	Avg.	Lg	TD	STT
2014 (Min)16/2	0	0	0.0	0	0	8	137	17.1	44t	1	12
2015 (Min)16/2	4	89	22.3	41	0	12	144	12.0	30	0	10
Playoffs 1/0	0	0	0.0	0	0	0	0	0.0	0	0	0
2016 (Min) 11/5	1	11	11.0	11	0	45	571	12.7	36t	3	3
Total43/9	5	100	20.0	41	0	65	852	13.1	44t	4	25
Playoffs 1/0	0	0	0.0	0	0	0	0	0.0	0	0	0

SINGLE-GAME CAREER HIGHS

Receiving Yards 127 vs. Houston, 10/9/16	
Long Reception44t vs. Chicago, 12/28/14	
TD Receptions1 3x, vs. Chicago, 12/28/14; vs. Ho	ouston, 10/9/16; at Washington, 11/13/16; vs. Arizona, 11/20/16
Rushes2 at Green Bay, 1/3/16	
Rushing Yards67 at Green Bay, 1/3/16	THIELEN'S TOUCHDOWNS
Long Rush41 at Green Bay, 1/3/16	Vs. Carolina, 11/30/1430-yard blocked punt return
Special Teams Tackles3 at Chicago, 11/16/14	vs. Chicago, 12/28/1444-yard catch from Bridgewater
Blocked Punt Return 1 vs. Carolina, 11/30/14	vs. Houston, 10/9/1636-yard catch from Bradford
Long Blocked Punt Return30t vs. Carolina, 11/30/14	at Washington, 11/13/161-yard catch from Bradford
Kickoff Return 1 2x, last vs. Green Bay, 11/23/14	vs. Arizon, 11/20/16 16-yard catch from Bradford Total 5 (1 BPR, 4 receiving)
Long Kickoff Return 21 vs. Green Bay, 11/23/14	, occurring,

Receptions...... 8..... at Detroit, 11/24/16

THIELEN'S TOUCHDOWNS	
GAME	PLAY
vs. Carolina, 11/30/14	30-yard blocked punt return
vs. Chicago, 12/28/1444	
vs. Houston, 10/9/16	
at Washington, 11/13/16	
vs. Arizon, 11/20/16	16-yard catch from Bradford
Total	5 (1 BPR, 4 receiving)

FOURS SCORE IN RECENT YEARS

The Vikings have had success finding talent in the 4th round of the NFL Draft in recent seasons, and the current roster features several 4th-rounders who have become key contributors to the squad.

RECENT VIKINGS 4TH-ROUND PICKS

2015 ... T.J. Clemmings, T, Pittsburgh (4, #110) 2012 ... Jarius Wright, WR, Arkansas (4b, #118) 2012 ... Rhett Ellison, TE, USC (4c, #128)

2010 ... Everson Griffen, DE, USC (4a, #100) 2007... Brian Robison, DE, Texas (4a, #102)





THIELEN'S CAREER GAME-BY-GAME (*-starts)

RE	RECEIVING							
2014 MINNESOTANo.	Yards	Avg.	Long	TD				
9/7@ St. Louis0	0	0	0	0				
9/14 New England0	0	0	0	0				
9/21 @ New Orleans*0	0	0	0	0				
9/28Atlanta0	0	0	0	0				
10/2 @ Green Bay4	57	14.3	17	0				
10/12 Detroit0	0	0	0	0				
10/19@ Buffalo*0	0	0	0	0				
10/26 @ Tampa Bay0	0	0	0	0				
11/2 Washington0	0	0	0	0				
11/16@ Chicago0	0	0	0	0				
11/23 Green Bay0	0	0	0	0				
11/30 Carolina0	0	0	0	0				
12/7 New York Jets0	0	0	0	0				
12/14 @ Detroit0	0	0	0	0				
12/21@ Miami1	12	12.0	12	0				
12/28Chicago3	68	22.6	44t	1				
Totals GP/GS: 16/28	137	17.1	44t	1				

RECEIVING RUSHING 2015 MINNESOTA No. **Yards** Avg. Long TD Att. Yards Avg. Long TD 9/14 @ San Francisco 0 Λ n n Π Λ Π Π nη Π n 9/20...... Detroit..... 0 nη 0 Λ Π Π Π Π nη Π 9/27 San Diego2 16 8.0 11 0 0 0.0 10/4 at Denver......6 70 11.7 18 0 0 0 0.0 0 0 10/18...... Kansas City 0 0 Π nη Π Π Π nη Π n 10/25 @ Detroit 1 0 0 Λ 30 30.0 30 Ω 0.0 Π 11/1...... @ Chicago...... 0 0 0.0 0 0 0 0 0.0 0 0 11/8 St. Louis 0 0 nη 0 Π 0 0 0 11/15...... @ Oakland...... 0 Ω 0.0 Ω Ω 1 14 14.0 14 Ω 11/22 Green Bay...... 0 Λ nη Π Π Π Π nη Π Λ 11/29 @ Atlanta 0 Π nη Π Π 0 Π nη Π n 12/6...... Seattle 0 Ω 0 0.0 0 0.0 Ω 12/10 @ Arizona 1 7 7.0 7 0 0.0 0 Π Π n 12/20...... Chicago*...... 0 nη Π 1 8 8 N 8 Π Π Π 12/27...... NY Giants*......1 5 5.0 5 0 0 0 0.0 0 Ω 1/3/16 @ Green Bay 1 16 16.0 16 0 2 67 33.5 41 4 Totals GP/GS: 16/212 144 12.0 30 22.3 **PLAYOFFS**

Π Π

RECE	IVING			
2016 MINNESOTA No.	Yards	Avg.	Long	TD
9/11 @ Tennessee4	54	13.5	21	0
9/18 vs. Green Bay*4	41	10.3	15	0
9/25@ Carolina3	29	9.7	19	0
10/3vs. NY Giants2	21	10.5	18	0
10/9 vs. Houston*7	127	18.1	36t	1
10/23@ Philadelphia*2	52	26.0	27	0
10/31@ Chicago3	40	13.3	21	0
11/6 vs. Detroit4	68	17.0	29	0
11/13@ Washington3	21	7.0	11	1
11/20 vs. Arizona5	65	13.0	22	1
11/24@ Detroit8	53	6.6	10	0
12/1 vs. Dallas				
12/11@ Jacksonville				
12/18 vs. Indianapolis				
12/24@ Green Bay				
1/1/17 vs. Chicago				
Totals GP/GS: 11/5 45	571	12.7	36t	3

Π

0.0

1/10/16..... Seattle 0

0 **CAN'T FIGHT THIS THIELEN ANYMORE**

n n

Λ 0

YARDS

0

LONGEST RUSHES BY VIKINGS WRs

PLAYER, GAME

THIELEN GOOD Adam Thielen has taken another stride in 2016 as a playmaker for the Vikings offense and has consistently shown up in his

Stefon Diggs......9

Stefon Diggs...... 3 (at Ten, vs. GB, at Was) Adam Thielen......1 (vs. Hou)

Stefon Diggs......39 Adam Thielen28 Kyle Rudolph28

20+ RECEPTIONS

100+ RECIEVING YARD GAMES

1ST DOWN RECEPTIONS

3rd season in the NFL. VIKINGS CATCHES OF 20+ YARDS IN 2016

VIKINGS GAMES WITH 100+ RECEIVING YARDS

VIKINGS RECEPTIONS FOR 1ST DOWN

PI AVER

PLAYER.

Adam Thielen.....

Adam Thielen has shown a knack for making big plays in big situations during his Vikings career. He has excelled on special teams, receiving and rushing the ball.

on at Ct Louis 0/7/14

Lordarrelle Patterson, at St. Louis, 9///14	
Adam Thielen, at Green Bay, 1/3/1667	
Percy Harvin, at Kansas City, 10/2/1167	
LONGEST VIKINGS FAKE PUNTS	
PLAYER, GAME YARDS	
Andrew Sendejo, at Chicago, 9/7/14	
Bobby Walden, vs. San Francisco, 10/30/6645 run	
Adam Thielen, at Green Bay, 1/3/1641 run	
LONGEST BLOCKED PUNT RETURN TDs BY VIKINGS	
PLAYER, GAME YARDS	
Everson Griffen, vs. Carolina, 11/30/1443t	
Adam Thielen, vs. Carolina, 11/30/1430t	
Nate Allen, vs. NY Giants, 10/17/7628t	



CEDRIC THOMPSON #31

POSITION: SAFETY
HEIGHT/WEIGHT: 6-0/208
DOB: 2-10-93
HOMETOWN: CALIPATRIA. MN

COLLEGE: MINNESOTA ACQUIRED: FA '16 NFL SEASON: 1 VIKINGS SEASON: 1

2016 GP/GS

Career GP/GS

Playoffs GP/GS 0/0

OFF THE FIELD Earned degree in business and sports marketing from the University of Minnesota. Earned Academic All-Big Ten Honors as both a sophomore and a senior. Earned Minnesota's Richard "Pinky" McNamara Student Athlete Achievement Award as well as the NCAA's Wilmar Rudolph Student Athlete Achievement Award.

PRO Drafted in the 5th round (151st overall) by the Miami Dolphins. Spent the 2015 season on the Dolphins practice squad before being picked up by the New England Patriots for their practice squad.

2016 Signed to the Vikings practice squad on 10/25. Spent the 2016 offseason with the New England Patriots before being waived in August.

2015 Spent 2015 Training Camp with the Miami Dolphins before spending the regular season on their practice squad.... Signed to the New England Patriots practice squad (1/12/16) for the 2015 plavoffs.

COLLEGE Started 32 of 46 career games played at Minnesota... tallied 220 career tackles, 5 interceptions, 3 forced fum-

bles and two fumble recoveries...earned Minnesota's Big Ten Sportsmanship honor and was named Academic All-Big Ten as a senior in 2014.

PREP Graduated from Calipatria High School and earned first team All-Pacific League Honors after he rushed for 1,808 yards and 27 touchdowns on 157 carries during his senior campaign...

Also added 41 tackles, 3 sacks and 4 interceptions on defense in 2010....Rushed for 1,445 yards and 14 touchdowns during his junior season. His brother, Tedric, is a senior defensive back at Colorado.

DUNGY, FAVRE ENTER PRO FOOTBALL HALL OF FAME

A pair of 2016 Pro Football Hall of Fame inductees have strong Vikings ties and earn their busts in the hallowed ground of Canton, Ohio on August 6. The following night, the 2016 NFL season will kick off with the Hall of Fame game between the clubs that Dungy and Favre are most recognized with-Indianapolis and Green Bay.

Tony Dungy has a long history with Minnesota, beginning as a QB for the Golden Gophers from 1973-76 and eventually on to serving as Defensive Coordinator for the Vikings from 1992-95. The 1993 Vikings ranked #1 in total defense and the 1994 squad finished #1 in rush defense during Dungy's tenure. Dungy was tabbed by Tampa Bay to take over as head coach in 1996 after he had solidified his reputation as an innovative coach with great leadership skills during his 4 seasons with the Vikings. Dungy would go on to lead the Buccaneers out of decades of futility to make them a contender and later lead Indianapolis to the Super Bowl XLI crown. Dungy inherited a Tampa Bay club that had suffered 10+ losses in 12 of the previous 13 seasons before his arrival in 1996. In his 6 seasons with the Bucs he took the club to the playoffs 4 times. He went on to coach Indianapolis from 2002-08, winning 12+ games in each of his final 6 seasons and became the 1st African-American head coach to win a Super Bowl. His combined regular season and playoff record as a head coach was 148-79.

Brett Favre built his Hall of Fame career with the Vikings fierce Division rival Packers from 1992-2007 but played one of his finest seasons with the Vikings in 2009. The ironman of QBs, Favre played in 299 consecutive games and re-wrote the NFL record book during his career. He was a 3-time NFL MVP (1995, '96, '97), played in a pair of Super Bowls and won the title in Super Bowl XXXI to cap the 1996 campaign. An 11-time Pro Bowler, he played 20 seasons in the NFL with Atlanta, Green Bay, NY Jets and Vikings. Favre had 71,838 yards, 508 TDs, had 62 games over 300 yards and had a 186-112 record as a starter in the regular season. Favre's 107.2 passer rating in 2009 with the Vikings was the highest of his career and he threw his 500th career TD pass with the Vikings in 2010.







JUSTIN TRATTOU #94

POSITION: DEFENSIVE END HEIGHT/WEIGHT: 6-4/258 DOB: 8-28-88 HOMETOWN: RAMSEY, N.I. **COLLEGE:** FLORIDA ACOUIRED: FA '13 NFL SEASON: 5 VIKINGS SEASON: 3

2016 GP/GS Career GP/GS Playoffs GP/GS 11/0 32/0 (11/0-NYG, 21/0-MIN)

• Tied Vikings record for a DL with 2 INTs in a season in 2015.

title and a Super Bowl victory.

- 1/0
- · Achieved the rare feat of winning a HS national title (2009 USA Today and National Prep Ranking), a collegiate national

OFF THE FIELD Earned degree in sports management at Florida...Twice named to SEC's academic honor roll at UF... Attended Don Bosco Prep with NFL OB Matt Simms, the son of former NY Giants QB Phil Simms...Was teammates with linemate Sharrif Floyd at Florida...A member of the Super Bowl XLVI champion NY Giants with fellow defensive linman. Linval Joseph...Grandfather, Frank Casella, was combat wounded WWII veteran in Europe and went on to drive a cab in NYC for decades after

PRO Played in 5 games with Vikings in 2015, his most with the club...Tied for 2nd on team with 2 INTs on 2015 season and matched a Vikings record by a defensive lineman with 2 INTs in a season...Spent the opening 13 weeks of the 2014 campaign on the Vikings practice squad before joining the active roster for the final 4 contests...Assisted in 1 tackle against NY Jets (12/7/14)... Recorded 2 OBH on Matthew Stanford and the Lions (12/14/14)...Originally joined Vikings during Week 6 of 2013 as a free agent as Vikings prepared to play Carolina...Played in opening 5 games of 2013 season with Giants...Posted 4 ST tackles and 1 defensive tackle in his 11 games with New York... Spent 2012 on Giants injured reserve...Saw time in 6 games as a rookie free agent with the Super Bowl XLVI-champion Giants... Originally joined Giants as a rookie free agent on 7/28/11.

2016 Registered a special teams tackle at Detroit (11/24)...Saw action vs. Arizona (11/20), at Washington (11/13), vs. Detroit (11/6), at Philadelphia (10/23) and at Chicago (10/31) on special teams...Had 1 special teams tackle vs. Houston (10/9)...Served as the special teams captain against his former team vs. NY Giants (10/3) and had 1 special teams tackle...Appeared in each of the 1st 3 games - at Tennessee (9/11), vs. Green Bay (9/18) and at Carolina (9/25).

2015 Saw action in 5 games, including playing in the final 3 regular season games and the Wild Card Playoff matchup vs. Seattle (1/10/16)...Tied for 2nd on team with 2 INTs, leading

all Vikings linemen, snaring picks vs. Detroit (9/20) and vs. Chicago (12/20)...Returned 1st career INT off Matthew Stafford vs. Detroit (9/20) for 11 yards...Took INT off Jay Cutler vs. Chicago (12/20) back 3 yards...Tied Vikings record for a defensive lineman with 2 INTs in a season.

2014 Spent a majority of the 2014 campaign on the Vikings practice squad before being promoted to the 53-man roster on 12/6 for the final 4 games of the season...Was cut on 8/30 and added to the practice squad on 8/31...Recorded 1 assisted tackle in his season debut vs. NYJ (12/7)...Posted 1 solo tackle and 2 OBH at Detroit (12/14)...Added a special teams tackle at Miami (12/21).

2013 Saw action in 1st game with Vikings vs. Detroit (12/29) in the final game played at Mall of America Field... Saw time in the opening 5 games of the season for NY Giants...Notched 3 special teams stops vs. Denver (9/15)...Waived by Giants on 10/8 and signed by Vikings on 10/9...Inactive for a pair of games with Vikings vs. Carolina (10/13) and at NY Giants (10/21)...Spent 6 weeks on Vikings practice squad, moving to 53-man roster for game at Cincinnati (12/22) where he was inactive...Played in opening 5 games of season with Giants...Went to training camp and competed in preseason with NY Giants.

2012 Placed on injured reserve after suffering ankle injury during preseason...Waived/injured on 8/16 and placed on injured reserve on 8/31

2011 Saw time in 6 games as a rookie...Inactive for all 4 playoff games as team ran to Super Bowl XLVI title over New England... Played in 1st NFL game in season opener at Washington (9/11) and notched a tackle...Notched special teams stop vs. Washington (12/18).

COLLEGE Started 31 of 52 career games played at UF...Served as a team captain as a senior....Helped Gators to the 2008 BCS National Championship over Oklahoma...Started all 13 games as a senior and ranked 4th on team with 57 tackles and led team with 12.0 tackles for loss...Scored on a 35-yard INT return against South Florida in 2010.

PREP Helped Don Bosco Prep to a 12-0 mark and state title as a senior...Part of team that went to state championship game as a junior...Ranked #4 prospect in New Jersey as a senior... Played in US Army All-America game.

TRATTOU'S NFL TOTALS

Year	2010	ASST.	lotal	Sacks	INIS	PRO	IFL	ÁВН	FF/FR	511
2011 (NYG)6/0	0	1	1	0.0	0	0	0	0	0/0	1
2012 (NYG)INJ	URED RESI	ERVE								
2013 (NYG)5/0	0	0	0	0.0	0	0	0	0	0/0	3
(Min)1/0	0	0	0	0.0	0	0	0	0	0/0	1
2014 (Min)4/0	1	1	2	0.0	0	0	0	2	0/0	1
2015 (Min)5/0	0	1	1	0.0	2 (14)	2	0	1	0/0	2
Playoffs1/0	0	0	0	0.0	0	0	0	0	0/0	0
2016 (Min)11/0	0	0	0	0.0	0	0	0	1	0/0	3
Totals32/0	1	3	4	0.0	2 (14)	2	0	4	0/0	11
Playoffs1/0	0	0	0	0.0	0	0	0	0	0/0	

SINGLE-GAME CAREER HIGHS

Tackles	1 4x, last vs. Detroit, 9/20/15
Interception	1 2x, last vs. Chicago, 12/20/15
QB Hurries	2 at Detroit, 12/14/14
Special Teams Tackles	3 vs. Denver, 9/15/13

TRATTOU'S INTERCEPTIONS		
GAME	QB	.INT (Yds)
vs. Detroit, 9/20/15	Matthew Stafford	1 (11)
vs. Chicago, 12/20/15	lav Cutler	1 (3)
Total		2 (14)



LAQUON TREADWELL #11

POSITION: WIDE RECEIVER HEIGHT/WEIGHT: 6-2/215 DOB: 6-14-95 HOMETOWN: CRETE, IL COLLEGE: MISSISSIPPI ACQUIRED: D1 (#23) '16 NFL SEASON: R VIKINGS SEASON: R

2	U 10 GP/G3	L	areer ur/us	Pidyuii	5 uP/u3
	7/0		7/0	0,	/0
_	Deserded	a first day	on his first	 rocontion	against

- Recorded a first down on his first career reception against Detroit on 11/6/16 on third down.
- Holds 12 University of Mississippi records, including singleseason receptions (82), single-season receiving yards (1,153), single-season receiving TDs (11) and career catches (202).
- The 1st Ole Miss WR drafted in the 1st round in school history and the 2nd Mississippi player drafted in 1st round by Vikings.
- Led the SEC with 11 receiving TDs and 1,153 yards in 2015.

OFF THE FIELD Hosted his 1st football camp before the 2016 NFL Draft in Oxford, MS, with the proceeds providing scholarships to low-income and underprivileged players...Stayed up until 2 a.m. following his Sugar Bowl victory, his final collegiate game, to sign autographs for every kid and fan at team hotel...Spoke at 3 Chicago-area schools: Crete-Monee, Balmoral Elementary and Cottage Grove Upper Grade Center prior to the NFL Draft to encourage and thank the students...Close with his mother, Tami, who raised him along with 3 brothers and 2 sisters...Has a daughter, Madison, who attended the NFL Draft in his hometown of Chicago and went on stage with him when selected...Enjoys fishing and cooking and would like to start his own business.

PRO Selected with the 23rd pick in the 2016 NFL draft...
Declared for the NFL draft as a junior...Was the 2nd of 3 Ole
Miss players to be selected in the 1st round of 2016...4th WR
chosen in the 1st round of 2016... 1st Mississippi WR drafted
in the 1st round in school history...Formed a bond with Vikings
2nd-year WR Stefon Diggs, who offered guidance and support
leading up to the NFL Draft.

2016 Contributed on offense and special teams at Detroit (11/24), vs. Arizona (11/20)...Inactive with a hamstring injury at Washingoth (11/13)...Hauled in his first career reception for 15 yards vs. Detroit (11/6)...Contributed on special teams at Chicago (10/31)...Played in 8 snaps on offense and 6 on special teams vs. Houston (10/9)...Appeared in 2 snaps on offense and 3 on special teams vs. NY Giants (10/3)...Was inactive at Philadelphia and at Carolina (9/25)...Played 2 snaps on offense vs. Green Bay (9/18)...Was active but did not play at Tennessee (9/11).

COLLEGE Appeared in 35 games, making 31 starts during his Mississippi career...Caught at least 2 passes in all 35 games... Had career highs in receptions (82), receiving yards (1,153) and TDs (11) as a junior...Biletnikoff Award finalist for best WR in

the nation...All-American honors from multiple national outlets...All-SEC 1st-Team as voted on by the coaches...Midseason Comeback Player of the Year award from ESPN.com...Led SEC with 1,153 receiving yards and 2nd with 82 receptions...6 games with 100+ yards and 6-consecutive games with 1+ TD, both are single-season school records...Caught 5 passes for 80 yards and 1 TD while winning at #2 Alabama (9/19)...Career highs in receptions (14) and receiving yards (144) at #22 Memphis (10/17) and threw a 68-yard TD pass...Shined in the Sugar Bowl victory over Oklahoma State with 6 catches for 71 yards and a careerhigh 3 TDs...All-SEC 2nd-Team as a sophomore after having his season cut short due to a severe leg/ankle injury...Played in 9 games with 8 starts while totaling 48 receptions, 632 receiving yards and 5 TDs...Appeared in 13 games, making 12 starts at slot receiver as a true freshman...Named SEC Freshman of the Year by league coaches... 1st player in school history to win the award...1st-Team freshman All-American by 3 national outlets...Established freshman records at Ole Miss in receptions (72), receiving yards (608) and TDs (5). The 72 catches were 2nd most in team history at the time

PREP Led Crete-Monee to its 1st-ever Illinois Class 6A state title...All-American selection by numerous national outlets...#1 WR prospect by various recruiting websites...Named Illinois Male Athlete of the Year by the NWI Times along with Chicago Player of the Year...1st-Team All-State as a junior and senior... As a senior, produced 81 catches for 1,424 yards and 16 TDs while rushing for 257 yards and 7 TDs while adding 56 tackles and 6 INTs on defense...Played DE and complied 45 tackles, 10 TFLs and 8.0 sacks as a junior....Recorded 75 catches for 1,391 yards and 18 TDs....Also played basketball at Crete-Monee.

TREADWELL'S CAREER GAME-BY-GAME (*-starts)

REC	EIVING			
2016 MINNESOTANo.	Yards	Avg.	Long	TD
9/11@ TennesseeDID	NOT P	LAY		
9/18 vs. Green Bay0	0	0.0	0	0
9/25@ CarolinaINA	CTIVE			
10/3 vs. NY Giants0	0	0.0	0	0
10/9 vs. Houston0	0	0.0	0	0
10/23 @ PhiladelphiaINA	CTIVE			
10/31@ Chicago0	0	0.0	0	0
11/6 vs. Detroit1	15	15.0	15	0
11/13@ WashingtonINA	CTIVE			
11/20vs. Arizona0	0	0.0	0	0
11/24@ Detroit0	0	0.0	0	0
12/1vs. Dallas				
12/11@ Jacksonville				
12/18 vs. Indianapolis				
12/24@ Green Bay				
1/1/17 vs. Chicago				
Totals (GP/GS: 7/0)1	15	15.0	15	0



TRAE WAYNES #26

POSITION: CORNERBACK HEIGHT/WEIGHT: 6-0/190 DOB: 7-25-92 HOMETOWN: KENOSHA, WI COLLEGE: MICHIGAN STATE ACQUIRED: D1 (#11) '15 NFL SEASON: 2 VIKINGS SEASON: 2

2016 GP/GS	Career GP/GS	Playoffs GP/GS
11/4	26/5	1/0

- Is the highest-drafted DB in Vikings history and the 5th DB selected in the 1st round
- Has been friends since boyhood with Chargers RB Melvin Gordon, a fellow 1st-round pick in 2015, going 4 choices later at #15 overall. The high school friends met on the field in Week 3 of their rookie campaigns when San Diego visited the Vikings and the duo will face each other again in the opening game at U.S. Bank Stadium on 8/28/16, the first-ever NFL game at the new Vikings home and the 3rd game of the 2016 preseason.

OFF THE FIELD Majored in psychology at Michigan State... Brother, Mason, runs track at Eastern Michigan...Son of Ron and Erin Waynes, who both work as guidance counselors... Both parents were track and field student-athletes at Kansas State University...Celebrated 23rd birthday the day the Vikings reported for 2015 Training Camp in Mankato, MN, as a rookie.

PRO Started 1 of the 15 games he played in as a rookie in 2015 for the NFC North champions...Grabbed 1st career INT in Wild Card Playoff vs. Seattle (1/10/16)...Selected with the 11th pick in the 2015 NFL draft, passing Dewayne Washington (#18 in 1994) as the highest drafted DB in Vikings history...Declared for the NFL draft as a redshirt junior...Joined CB Terence Newman, S Harrison Smith and CB Xavier Rhodes as former 1st-round picks in the Vikings 2015 secondary...Became the 3rd DB selected by Vikings in the 1st round from 2012-15 and 5th overall DB drafted by the team in the 1st round.

2016 Totaled 5 tackles (4 solo) and a pass defensed at Detroit (11/24)...Had 4 tackles (3 solo) at Washington (11/13)... Registered 2 tackles (2 solo) and 3 passes defensed vs. Detroit (11/6)...Tallied 1 tackle on defense and 1 special teams tackle at Chicago (10/31)...Posted 2 tackles at Philadelphia (10/23)... Played on defense and special teams and posted 1 special teams tackle vs. Houston (10/9)...Had 1 PBU vs. NY Giants (10/3)... Caught his 2nd INT in as many weeks when he picked off Cam Newton and totaled 6 tackles at Carolina (9/25) Snagged his 1st career regular season INT vs. Green Bay (9/18) to help seal the victory...Also had 5 tackles and 2 PBUs against the Packers in Week 2...Started his 2nd career game at Tennessee (9/11) and led the Vikings with 12 tackles (11 solo)... Added 2 PBUs and 1 TFL at Tennessee (9/11)...

2015 Saw time in 15 games during rookie campaign and Wild Card Playoff vs. Seattle (1/10/16)...Led Vikings with 14 special teams tackles...Started 1st career game at Arizona (12/10), a game when 6 rookies started the contest, matching a Vikings team record, joining T Clemmings, WR Diggs, LB Robinson, LB Kendricks and S Harris...Started game at Arizona (12/10) at LCB, taking over for regular starter Terence Newman, who moved to S for the game with the Vikings defensive backs decimated by injuries...Snared 1st career INT in Wild Card Playoff vs. Seattle (1/10/16), picking off Russell Wilson...Notched season-high 4 tackles in a pair of games, vs. San Diego (9/27) and at Arizona (12/10)...Posted a pair of passes defensed vs. San Diego (9/27) and at Arizona (12/10)...Had season-best 4 special teams tackles vs. NY Giants (12/27).

COLLEGE Appeared in 36 games at Michigan State, making 27 starts...Was a major part of a stingy Spartan defense that ranked in the top 10 in total defense the past two seasons while serving as a full-time starter...Recorded a career 101 tackles, 6 INTs-3 each in 2013 and 2014- and 13 pass break ups...Snagged 1st career INTs vs. Minnesota (11/30/13), collecting 2 in the contest...Won the Big Ten Championship in 2013, defeating Ohio State, and went on to beat Stanford in the 2014 Rose Bowl that same season...Helped team win 2015 Cotton Bowl taking down Baylor...Spartans were 4-0 in bowl games during tenure winning the 2012 Outback Bowl, 2012 Buffalo Wild Wings Bowl, 2014 Rose Bowl and 2015 Cotton Bowl...Earned 2nd-Team All-American and 1st-Team All-Big Ten as a junior in 2014...Was a 2014 Thorpe Award finalist...Recipient of the MSU's Tommy Love Award (most improved player) in 2013 and the Jim Adams Award (unsung hero: defense) in 2014...Redshirted his 1st year at Michigan State in 2011.

PREP Attended Mary D. Bradford HS in Kenosha, Wl... Teammates with Chargers RB Melvin Gordon in HS...Excelled in baseball and track in addition to football for the Red Devils...1st-Team All-state and All-Region as a senior by the Wisconsin Football Coaches Association despite missing 3 games due to injury...Earned 1st-Team All-County honors in baseball 2010 as an outfielder, leading his team in home runs (3) and finishing 2nd in batting average (.452, 28-of-62)...Finished 3rd in the 100 (10.7) at the 2011 Division I state track and field championships.



a picture after playing against each other in Week 3 of the 2015 season.

WAYNES' NFL TOTALS

	Tackl	es								Special
YearGP/GS	Solo	Asst.	Total	Sacks	INTs	PBU	TFL	QBH	FF/FR	Teams
2015 (Min)15/1	14	5	19	0.0	0	5	0	0	0/0	14
Playoffs1/0	1	0	1	0.0	1 (24)	3	0	0	0/0	2
2016 (Min)11/4	38	8	46	0.0	2 (4)	11	1	0	0/0	4
Totals26/5	52	13	65	0.0	2 (4)	16	1	0	0/0	18
Playoffs1/0	1	0	1	0.0	1 (24)	3	0	0	0/0	2

SINGLE-GAME CAREER HIGHS (* playoffs)

Tackles12 12 at T	ennessee, 9/11/16
Solo Tackles11 at To	ennessee, 9/11/16
Passes Defensed3 vs. [Detroit, 11/6/16
Interception1 3 tir	nes, last at Carolina, 9/25/16
Special Teams Tackles 4 vs. N	NY Giants, 12/27/15

WAYNES' INTERCEPTIO	N (* playoffs)	
GAME	QB	INT (Yds)
vs. Seattle, 1/10/16*	Russell Wilson	1 (24)
vs. Green Bay, 9/18/16	Aaron Rodgers	1 (4)
at Carolina, 9/25/16	Cam Newton	1 (0)
Total		2 (28)



WR Stefon Diggs, QB Sam Bradford and CB Trae Waynes pictured with Michele Tafoya of NBC's Sunday Night Football following the Vikings 17-14 win over the Green Bay Packers in the inaugural game at U.S. Bank Stadium. Diggs set career highs in receptions (9) and receiving yards (182), while Bradford posted a 121.2 passer rating (3rd best of his career) and Waynes secured a game-sealing interception, the first regular season pick of his career.



STEPHEN WEATHERLY #91

POSITION: DEFENSIVE END HEIGHT/WEIGHT: 6-5/265 DOB: 3-19-94 HOMETOWN: SNELLVILLE, GA

Playoffs GP/GS

0/0

COLLEGE: VANDERBILT ACQUIRED: D7a (#227) '16 NFL SEASON: R VIKINGS SEASON: R

2016 GP/GS0/0

Career GP/GS
0/0

0/0

 Eleavted to the active roster following Week 11 after spending the start of the season on the practice squad.

- · Only 2nd Vanderbilt player drafted by the Vikings.
- Middle name, Dian, is a tribute to his grandmother, a Harvard and MIT graduate.

OFF THE FIELD Majored in sociology at Vanderbilt...Active with the One Love Foundation, dedicated to eliminating relationship violence through education and empowerment on college campuses and worked closely with Vanderbilt's Project Safe Center while in school...Traveled through Germany as a teen with the Fulton County Youth Commission...Part of his high school's robotics team...Has a musical side, having learned to play 9 instruments: flute, clarinet, trumpet, trombone, baritone, tuba, tenor sax, steel drums and piano...Aspires to a career in high school coaching following his playing days... Played in 2014 and 2015 at Vanderbilt under former Vikings assistant defensive backs coach Derek Mason, who took over Vandy head coaching job in 2014.

PRO The 2nd Vanderbilt player ever drafted by the Vikings, joining DT James Manley in 1996 (2nd round, #45)...The lone defensive lineman selected by Vikings in 2016...The 3rd of 3 SEC players drafted by the Vikings, joining WR Laquon Treadwell (1st round) and LB Kentrell Brothers (5th round)...Selected with 1st of 2 picks by Vikings in the 7th round (#227 overall)...

Signed as an UDFA following the 2016 NFL Draft...Signed to the Vikings practice squad on 9/4/16.

2016 Inactive at Detroit (11/24)...Elevated to the active roster on 11/20...Joined the Vikings practice squad on 9/4/16 after being released during final cuts.

COLLEGE Started 21 of the 36 career games he played at Vanderbilt...Started all 12 games as a junior in 2015 at OLB... Ended collegiate career with streak of 17 straight starts... Notched season-high 8 tackles against Georgia...Vandy capped 2016 season with a 4-8 mark...Had career-best 4.5 sacks and 12.5 tackles for loss in 2014...Started 9 games at OLB as team moved to 3-4 defensive scheme...Started final 5 games of the season...Set school record with 5 tackles for loss vs. Tennessee...Set career-high at Missouri with 2.0 sacks... Notched career-best with 12 tackles vs. Mississippi State... Started 1st career game vs. Temple...Saw action in 12 of possible 13 games as a redshirt freshman in 2013...Helped squad post 9-4 mark and advance to the Compass Bowl where the Commodores topped Houston 41-24...The bowl win was the 1st for Vandy since the 1982 Hall of Fame Bowl...Had 3 tackles and 1.5 sacks in win over rival Tennessee to cap the regular season... Redshirted in 2012.

PREP As a senior, attended Shiloh High after spending freshman-junior seasons at North Atlanta...Earned All-Area honors as a senior...Competed in Gwinnett County All-Star Game following senior season.

U.S. BANK STADIUM SIGNATURE ITEMS

U.S.Bank Stadium will cut an impressive figure against the downtown Minneapolis skyline and serve as the state-of-theart home of the Minnesota Vikines beginning in summer 2016.

The most unique design feature of U.S. Bank Stadium will have frans thinking they are sitting outdoors, even on a cold Minnesota afternoon. The 248,000-sqaure foot ethylene-tetra-fluoro-ethylene (ETFE) roof provides a compromise of an open-air stadium. The transparent material that makes up 60% of the stadium's roof is designed to let light in but is lighter and more economical than glass. The material will allow fans to experience an outdoor view in a climate-controlled environment.

The design of the roof is built to withstand even the worst winters Minnesota has to offer. The downward slopes that go east and west and north to south allows the stadium's roof to shed snow in a timely fashion. The material combined with the natural heat rise from the inside of the building helps the snow melt and shed off the roof into diverters along the edges of the roof.



U.S. BANK STADIUM INAUGURAL SEASON





JARIUS WRIGHT #17

POSITION: WIDE RECEIVER HEIGHT/WEIGHT: 5-10/191 DOB: 11-25-89 HOMETOWN: WARREN, AR COLLEGE: ARKANSAS ACQUIRED: D4a (#118) '12 NFL SEASON: 5 VIKINGS SEASON: 5

2016 GP/GS 4/0 Career GP/GS 59/14 Playoffs GP/GS 2/0

Had career-bests in starts (7), receptions (42), receiving yards
(798), wishing yards (73) and all purpose yards (750) in 3014.

(588), rushing yards (71) and all-purpose yards (659) in 2014.Had the 2nd-longest reception of the 2014 NFL season, an

87-yard game-winning TD in OT vs. NY Jets (12/7/14).

• Caught 2 longest passes by a Viking in 2012 as a rookie.

OFF THE FIELD Studied sociology at Arkansas and was named to the Razorbacks Honor Roll in the fall of 2011 based on his performance in the classroom...Sponsors an AAU basketball team in his hometown...Avid outdoorsman, enjoys fishing, hiking and boating...Father is a retired Arkansas state trooper and Army reservist.

PRO Signed contract extension in-season in 2015...Recorded longest game-winning TD in Vikings history against the NY Jets (12/7/14), an 87-yard TD from Teddy Bridgewater in OT... Started a career-best 7 games during the 2014 campaign...Had 2 longest catches by Vikings during his rookie season in 2012 with 65- and 54-yarders...Helped set Vikings record (since broken) when 5 rookies started game vs. Chicago (12/9/12), Wright joined T Matt Kalil, TE Rhett Ellison, CB Josh Robinson and S Harrison Smith...Selected in 4th round (#134 overall) in 2012... Joined former college and high school teammate Greg Childs in the Vikings 2012 draft class...Was the 1st of 3 Vikings picks in the 4th Round of the 2012 NFL Draft.

2016 Contributed on offense at Detroit (11/24)...Saw his 1st playing time of the season vs. Houston (10/9) and caught 4 passes for 32, including 2 for 1st downs...Inactive vs. NY Giants (10/3)...Contributed on offense and special teams at Carolina (9/25)...Inactive vs. Arizona (11/20), vs Detroit (11/6), at Chicago (10/31), at Philadelphia (10/23), vs. Green Bay (9/18) and at Tennessee Titans (9/11).

2015 Played in all 16 games and Wild Card Playoff with 3 starts during season...Caught a pass in all but 1 game...Hauled in season-long 52-yarder vs. Kansas City (10/18)...Started games at San Francisco (9/14), vs. Kansas City (10/18) and at Detroit (10/25)...Posted career-long rush vs. Detroit (9/20) with a 29-yarder...Had season-best 5 receptions in Thursday Night game at Arizona (12/10)...Topped 50 yards receiving in a game 4 times on the season...Had 3 catches for 57 yards vs. NY Giants (12/27).

2014 Played in all 16 games, starting 7...Posted a career-best 588 receiving yards and 71 rushing yards, amassing 659 all-purpose yards and 2 receiving TDs...Became the 1st Viking to record multiple 100-yard receiving games in a single season since Percy Harvin in 2012...524 of Wright's 588 yards and both TDs came from Bridgewater...Scored the game-winning TD in OT against NV Jets (127), when he took a screen pass from Bridgewater 87 yards to paydirt, giving the Vikings the 30-24 win...Finished with 123 yards and 1 TD against NV Jets (127), paired with Charles Johnson's 103 yards and 1 TD, becoming the 1st Vikings WR duo to both amass 100 yards in the same game since Nate Burleson (134) and Randy Moss (102) at Detroit (12/19/04).

2013 Scored career-high 3 TDs in his 2nd season...Hauled in season-best 95 receiving yards vs. Philadelphia (12/15) in upset win over the playoff-bound Eagles...Lone catch at Cincinnati (12/22) was a 36-yard TD from Matt Cassel...Started season finale game vs. Detroit (12/29), the final game at Mall of America Field...Reeled in a career-best pair of TD catches at Seattle (11/17), a 38-yarder from Christian Ponder and a 21-yarder from Matt Cassel, also started game in place of

injured Greg Jennings...Caught 28-yard pass vs. Washington (11/7)...Had season-high 3 catches vs. Cleveland (9/22)...Hauled in 21-yard pass at Chicago (9/15), his 1st catch of the season... Saw action in season opener at Detroit (9/8).

2012 Hauled in 2 TDs on the season to lead Vikings rookies... Played in final 7 regular season games and the Wild Card playoff at Green Bay with 1 start in regular season vs. Chicago (12/9)...Reeled in the 2 longest passes on the Vikings season with 65-yarder vs. Green Bay (12/30) and 54-yarder vs. Detroit (11/11)...His 1st NFL reception in his 1st game, a 54-yard strike from Christian Ponder vs. Detroit (11/11)...Had career-high 7 catches in his 2nd career game at Chicago (11/25)...Scored 1st career TD on 3-yarder from Ponder vs. Detroit (11/11)...Hauled in 8-yard score vs. Green Bay (12/30) in season finale.

COLLEGE Appeared in 50 games during his Arkansas career, making 44 starts...Missed only 1 game during his career, in 2011 vs. Troy...Left Arkansas ranked 1st in program history in receptions (168) and receiving yards (2,934)...Ranks 5th all-time in SEC history in receiving yards...His 24 career receiving TDs rank 2nd in school history and tied for 15th in SEC history... Wright had 9 100+ yard games, which is tied for 2nd in program history...Set single-season records for Arkansas in 2011 with 66 receptions, 1,117 yards and 12 TDs despite missing 1 game...SEC Co-Offensive Player of the Week after torching Texas A6M in 2011 with 13 receptions for 281 yards and 2 TDs, the 281 yards was 2nd in SEC history and an Arkansas single-game record.

PREP Named to the 2007 All-State team at Warren High School in Warren, AR and the 2007 All-Arkansas team by the Arkansas Democrat-Gazette...Earned a spot on the AP Super Team...Racked up 58 receptions for 1,350 yards and 15 TDs as a senior...Had 3 returns (1 KR, 2 PR) for TDs during the '07 season...All-State choice during his junior season when he finished with 51 receptions, 1,086 yards and 15 TDs to go with 5 return TDs (3 KR, 2 PR).

JARIUS GOES AGAIN

Jarius Wright has shown the uncanny ability to get get deep in his 4 seasons with the Vikings and has made his mark on the team record book in doing so. Wright has the 3rd-longest TD catch in team history, longest OT game-winner by a Viking and the 2rd-longest in NFL history.

LONGEST TD PASSES IN VIKINGS HISTORY
PLAYER PLAY
Bernard Berrian from Gus Frerotte, vs. Chicago, 10/30/0899t
Charley Ferguson from Fran Tarkenton, at Chicago, 11/11/62 89t
Jarius Wright from Teddy Bridgewater, vs. NYJets, 12/7/1487t
LONGEST GAME-WINNING PASSES IN VIKINGS HISTORY
PLAYERS, GAME (*-Overtime Game Winner) PLAY
Jarius Wright from Teddy Bridgewater,vs. NYJets, 12/7/14 87t*
Sammy White from Tommy Kramer, vs. San Francisco, 12/4/7769t
John Gilliam from Fran Tarkenton, at LA Rams, 11/19/72 66t
Cris Carter from Warren Moon, vs. Chicago, 12/1/94 65t*

WRIGHT'S NFL TOTALS

WKIGHT SINE TOTALS												
		RECE	IVING			RUSHING						
Year GP/GS	No.	Yds.	Avg.	Lg	TD	No.	Yds.	Avg.	Lg	TD		
2012 (Min)7/1	22	310	14.1	65	2	2	11	5.5	8	0		
Playoffs 1/0	2	13	6.5	8	0	0	0	0.0	0	0		
2013 (Min)16/3	26	434	16.7	38t	3	0	0	0.0	0	0		
2014 (Min)16/7	42	588	14.0	87t	2	5	71	14.2	27	0		
2015 (Min)16/3	34	442	13.0	52	0	1	29	29.0	29	0		
Playoffs 1/0	1	9	9.0	9	0	0	0	0.0	0	0		
2016 (Min)4/0	5	41	8.2	11	0	0	0	0.0	0	0		
Total59/14	129	1,815	14.1	87t	7	8	111	13.9	29	0		
Playoffs 2/0	3	22	7.3	9	0	0	0	0.0	0	0		

SINGLE-GAME CAREER HIGHS

Receptions	8 vs. Atlanta, 9/28/14
Receiving Yards	132 vs. Atlanta, 9/28/14
Long Reception	87t vs. New York Jets, 12/7/14
Receiving TD	2 at Seattle, 11/7/13
Rushing Attempts	1 8x, last vs. Detroit, 9/20/15
Rushing Yards	29 vs. Detroit, 9/20/15
Long Rush	27 vs. Miami, 12/21/14

WRIGHT'S 100-YARD GAMES	
WRIGHT'S 100-YARD GAMES Game	Yds/Rec/TD
9/28/14 vs. Atlanta	132/8/0
9/28/14 vs. Atlanta 12/7/14 vs. NY Jets	123/4/1

WRIGHT'S TOUCHDOWNS (* den	
Game	
vs. Detroit, 11/11/12	3 pass from Ponder
vs. Green Bay, 12/30/12	8 pass from Ponder
@ Seattle, 11/17/1338 pass fror	n Ponder, 21 pass from Cassel
@ Cincinnati, 12/22/13	36 pass from Cassel
vs. New York Jets, 12/7/14	87 pass from Bridgewater*
@ Miami, 12/21/14	8 pass from Bridgewater
Total	7 (7 receiving)

WRIGHT'S 50+YARD RECEPTIONS	
Game	Play
9/28/14 vs. Atlanta	52 yards
10/18/15 vs. Kansas City	52 yards
11/11/12 vs. Detroit	54 yards
12/30/12 vs. Green Bay	65 yards
12/7/14 vs. NY Jets	87-yard TD
Total	5

WRIGHT'S GAME-BY-GAME (* start)

,,	R	ECEIVING					RUSHING		
2012No	Yards	Avg.	Long	TD	Att	Yards	Avg.	Long	TD
11/113	65	21.7	54	1	1	3	3.0	3	0
11/25 @ Chicago7	49	7.0	12	0	0	0	0.0	0	0
12/2 @ Green Bay1	13	13.0	13	0	0	0	0.0	0	0
12/92	29	14.5	16	0	0	0	0.0	0	0
12/16 @ St. Louis	11	11.0	11	0	0	0	0.0	0	0
12/23 @ Houston5	53	10.6	21	0	1	8	8.0	8	0
12/30 Green Bay3	90	30.0	65	1	0	0	0.0	0	0
Totals GP/GS: 7/1 22	310	14.1	65	2	2	11	5.5	8	0
PLAYOFFS									
1/5/13 @ Green Bay2	13	6.5	8	0	0	0	0.0	0	0
2013 No	Yards	Avg.	Long	TD	Att.	Yards	Avg.	Long	TD
9/8 @ Detroit 0	0	0.0	0	0	0	0	0.0	0	0
9/15 @ Chicago*1	21	21.0	21	0	0	0	0.0	0	0
9/22 Cleveland3	35	11.7	20	0	0	0	0.0	0	0
9/291	6	6.0	6	0	0	0	0.0	0	0
10/132	10	5.0	8	0	0	0	0.0	0	0
10/21 @ NY Giants1	13	13.0	13	0	0	0	0.0	0	0
10/27 Green Bay 0	0	0.0	0	0	0	0	0.0	0	0
11/3 @ Dallas3	31	10.3	13	0	0	0	0.0	0	0
11/72	34	17.0	28	0	0	0	0.0	0	0
11/17 @ Seattle*3	69	23.0	38t	2	0	0	0.0	0	0
11/24 @ Green Bay 0	0	0.0	0	0	0	0	0.0	0	0
12/13	53	17.7	24	0	0	0	0.0	0	0
12/8 @ Baltimore 0	0	0.0	0	0	0	0	0.0	0	0
12/15 Philadelphia 4	95	23.8	42	0	0	0	0.0	0	0
12/22 @ Cincinnati1	36	36.0	36t	1	0	0	0.0	0	0
12/29 Detroit*2	31	15.5	19	0	0	0	0.0	0	0
Totals GP/GS: 16/326	434	16.7	38t	3	0	0	0.0	0	0

2014No	Yards	Avg.	Long	TD	Att.	Yards	Avg.	Long	TD
9/7 @ St. Louis	25	12.5	15	0	0	0	0.0	0	0
9/141	12	12.0	12	0	1	-5	-5.0	-5	0
9/21 @ New Orleans* 0	0	0.0	0	0	0	0	0.0	0	0
9/288tlanta8	132	16.5	52	0	0	0	0.0	0	0
10/2 @ Green Bay 3	27	9.0	18	0	0	0	0.0	0	0
10/124	17	4.3	6	0	1	21	21.0	21	0
10/19 @ Buffalo*4	60	15.0	28	0	0	0	0.0	0	0
10/26 @ Tampa Bay2	13	6.5	17	0	0	0	0.0	0	0
11/22	29	14.5	21	0	0	0	0.0	0	0
11/16 @ Chicago 0	0	0.0	0	0	0	0	0.0	0	0
11/23 Green Bay0	0	0.0	0	0	0	0	0.0	0	0
11/302	40	20.0	35	0	1	5	5.0	5	0
12/7 New York Jets4	123	30.8	87t	1	1	23	23.0	23	0
12/14 @ Detroit4	49	12.3	16	0	0	0	0.0	0	0
12/21 @ Miami3	38	12.7	20	1	1	27	27.0	0	0
12/283	23	7.7	11	0	0	0	0.0	0	0
Totals GP/GS: 16/7 42	588	14.0	87t	2	5	71	8.0	27	0
2015No.	Yards	Avg.	Long	TD	Att.	Yards	Avg.	Long	TD
9/14 @ San Francisco* 1	27	27.0	27	0	0	0	0.0	0	0
9/201	17	17.0	17	0	1	29	29.0	29	0
9/27 San Diego3	28	9.3	17	0	0	0	0.0	0	0
10/4 at Denver 0	0	0.0	0	0	0	0	0.0	0	0
10/18 Kansas City*2	69	34.5	52	0	0	0	0.0	0	0
10/25 @ Detroit*	31	10.3	16	0	0	0	0.0	0	0
11/1 @ Chicago	8	8.0	8	0	0	0	0.0	0	0
11/8 St. Louis	12 2	12.0	12 2	0	0	0	0.0	0	0
11/22 Green Bay 4	50	2.0 12.5	18	0	0	0	0.0	0	0
11/29 @ Atlanta2	13	6.5	8	0	0	0.0	0.0	0	U
12/6 Seattle	24	12.0	17	0	0	0.0	0.0	0	0
12/10@ Arizona5	51	10.2	22	0	0	0	0.0	0	0
12/20 Chicago*3	32	10.7	15	0	0	0	0.0	0	0
12/27 NY Giants*3	57	19.0	2	0	0	0	0.0	0	0
1/3/16 @ Green Bay3	21	10.5	11	0	0	0	0.0	0	0
Totals GP/GS: 16/334 PLAYOFFS	442	13.0	52	0	1	29	29.0	29	0
1/10/16 Seattle	9	9.0	9	0	0	0	0.0	0	0
2016No.	Yards	Avg.	Long	TD	Att.	Yards	Avg.	Long	TD
9/11@ Tennessee	INACTIVE		3					3	
9/18 vs. Green Bay									
9/25 @ Carolina 0	0	0.0	0	0	0	0	0.0	0	0
10/3 vs. NY Giants	INACTIVE								
10/9 vs. Houston 4	32	8.0	11	0	0	0	0.0	0	0
10/23 @ Philadelphia	INACTIVE								
10/31 @ Chicago									
11/6 vs. Detroit									
11/13 @ Washington 1	9	9.0	9	0	0	0	0.0	0	0
11/20 vs. Arizona 0	INACTIVE 0	0.0	0	0	0	0	0.0	0	0
11/24 @ Detroit	U	0.0	U	U	U	U	U.U	U	U
12/11 @ Jacksonville									
12/18 vs. Indianapolis									
12/24 @ Green Bay									
1/1/17 vs. Chicago									
Totals GP/GS: 4/05	41	8.2	11	0	0	0	0.0	0	0



LAST WEEK'S PLAY-BY-PLAY

National Football League Game Summary

NFL Copyright © 2016 by The National Football League. All rights reserved. This summary and play-by-play is for the express purpose of assisting media in their coverage of the game; any other use of this material is prohibited without the written permission of the National Football League. Updated: 11/25/2016 Start Time: 12:41 PM EST Date: Thursday, 11/24/2016 **Minnesota Vikings at Detroit Lions** at Ford Field, Detroit **Game Day Weather** – Game Weather: Controlled Climate Temp: 68° F (20.0° C) Humidity: 70%, Played Indoors on Turf: Field Turf Outdoor Weather: 44 deg F, Winds W at 9mph, Humidity 95%, Officials -Referee: Cheffers, Carl (51) Umpire: Fowler, Ruben (71) Head Linesman: Payne, Kent (79) Line Judge: Podraza, Tim (47) Side Judge: Novak, Scott (1) Field Judge: Freeman, Brad (88) Back Judge: Quirk, Jim (63) Replay Official: Stewart, Charles () Lineups Minnesota Vikings **Detroit Lions** Offense Offense Defense Defense WR 19 A.Thielen LE 96 B.Robison WR 15 G.Tate DE 98 D.Taylor LT 68 T.Clemmings 93 S.Stephen ΙT 68 T.Decker DT 91 A.Robinson 76 A.Boone 98 L.Joseph 60 G.Glasgow 92 H.Ngata NT 97 E.Griffen DE 94 E.Ansah С 61 J.Berger RF C 64 T.Swanson RG 63 B.Fusco WLB 52 C.Greenway RG 75 L.Warford 28 Q.Diggs RT 78 J.Sirles LCB 26 T.Waynes RT 71 R.Reiff MLB 59 T.Whitehead TE 82 K.Rudolph SI B 55 A.Barr TF 85 E.Ebron OLB 57 J.Bvnes WR 11 L.Treadwell CB 24 C.Munnerlyn WR 11 M.Jones CB 23 D.Slay OB 8 S.Bradford RCB 29 X.Rhodes WR 80 A.Boldin 24 N.Lawson WR 84 C.Patterson SS 34 A.Sendejo QB 9 M.Stafford SS 32 T.Wilson HB 21 J.McKinnon FS 22 H.Smith RB 25 T.Riddick FS 27 G.Quin

Substitutions — Substitutions

K 2 K.Forbath, WR 12 C.Johnson, WR 17 J.Wright, P 18 J.Locke, CB 20 M.Alexander, S 27 J.Kearse, LB 40 K.Brothers, S 41 A.Harris, RB 44 M.Asiata, LS 47 K.McDermott, FB 48 Z.Line, LB 51 E.Robinson, LB 54 E.Kendricks, LB 57 A.Cole, LB 59 E.Lamur, C 62 N.Easton, G 64 W.Beavers, G 67 Z.Kerin, TE 85 R.Ellison, TE 89 D.Morgan, DT 92 Tom.Johnson, DE 94 J.Trattou, DE 99 D.Hunter

K 5 M.Prater, P 6 S.Martin, WR 12 A.Roberts, CB 29 J.Bademosi, S 31 R.Bush, RB 34 Z.Zenner, S 35 M.Killebrew, RB 36 D.Washington, CB 38 A.Barnes, DB 39 J.Banks, FB 46 M.Burton, LS 48 D.Muhlbach, LB 50 T.Armbrister, DE 51 B.Copeland, LB 52 A.Williams, DE 61 K.Hyder, DL 69 A.Zettel, T 70 C.Robinson, G 72 L.Tomlinson, TE 82 M.Mulligan, TE 84 C.Harbor, DT 93 T.Walker, DT 96 S.Charles

QB 13 S.Hill QB 8 D.Orlovsky

Not Active Not Active

QB 6 T.Heinicke, WR 14 S.Diggs, CB 23 T.Newman, CB 35 M.Sherels, T 69 R.Hill, DT 73 S.Floyd, DE 91 S.Weatherly

QB 14 J.Rudock, S 26 D.Carey, RB 30 J.Forsett, LB 54 D.Levy, OL 66 J.Dahl, T 77 C.Lucas, DT 99 K.Thornton

		Fie	eld Goals (made () & misse	d)				
K.Forbath		(30) (28)	M.Prater			(29) (48) (40))	
			1	2	3	4	ОТ	Total
VISITOR:	Minnesota Vikings		7	0	3	3	0	13
HOME:	Detroit Lions		7	3	0	6	0	16

Scoring Plays

Team	Qtr	Time	Play Description (Extra Point) (Drive Info)	Visitor	Home
Lions	1	7:14	A.Boldin 2 yd. pass from M.Stafford (M.Prater kick) (12-75, 7:46)	0	7
Vikings	1	0:40	M.Asiata 5 yd. run (K.Forbath kick) (12-75, 6:34)	7	7
Lions	2	6:45	M.Prater 29 yd. Field Goal (6-59, 3:05)	7	10
Vikings	3	7:03	K.Forbath 30 yd. Field Goal (5-49, 2:42)	10	10
Vikings	4	12:38	K.Forbath 28 yd. Field Goal (13-76, 7:36)	13	10
Lions	4	1:45	M.Prater 48 yd. Field Goal (10-68, 3:17)	13	13
Lions	4	0:00	M.Prater 40 yd. Field Goal (22, 0:30)	13	16

Paid Attendance: 63,793 Time: 2:57

Final Individual Statistics

	Mini	nesota	a Viki	ngs									Detroi	t Lior	ıs			
RUSHING			ATT	YDS	AVG	ì	LG	TD	RUSH	ING				ATT	YDS	AVG	LG	TD
J.McKinnon			9	31	3.4	1	10	0	T.Ridd	lick				9	45	5.0	12	0
M.Asiata			5	27	5.4	ŀ	15	1	M.Staf	ford				4	30	7.5	15	0
C.Patterson			1	22	22.0)	22	0	D.Was	hingto	on			5	19	3.8	8	0
Z.Line			1	2	2.0)	2	0	Z.Zeni	ner				1	0	0.0	0	0
Total			16	82	5.1		22	1	Total					19	94	4.9	15	0
PASSING	ATT	СМР	YDS	SK/YD	TD	LG	IN	RT	PASS	ING		ATT	СМР	YDS	SK/YD	TD L	.G IN	RT
S.Bradford	37	31	224	0/0	0	41	1	80.6	M.Staf	ford		40	23	232	2/18	1 '	41 0	82.5
Total	37	31	224	0/0	0	41	1	80.6	Total			40	23	232	2/18	1 '	41 0	82.5
PASS RECEIVING		TAR	REC	YDS	AVG	ì	LG	TD	PASS	RECE	IVING		TAR	REC	YDS	AVG	LG	TD
K.Rudolph		10	9	64	7.1		18	0	A.Bold	in			9	7	69	9.9	29	1
A.Thielen		11	8	53	6.6	<u>, </u>	10	0	G.Tate	2			7	5	77	15.4	41	0
C.Patterson		5	5	15	3.0)	10	0	T.Ridd	lick			5	5	13	2.6	11	0
J.McKinnon		3	3	45	15.0)	41	0	M.Jon	es			11	4	54	13.5	20	0
M.Asiata		3	3	14	4.7	7	6	0	A.Rob	erts			4	2	19	9.5	14	0
C.Johnson		2	2	12	6.0)	9	0	E.Ebro	n			1	0	0	0.0	0	0
R.Ellison		2	1	21	21.0)	21	0										
Total		36	31	224	7.2	2	41	0	Total				37	23	232	10.1	41	1
INTERCEPTIONS			NO	YDS	AVG	ì	LG	TD	INTE	RCEP	TIONS			NO	YDS	AVG	LG	TD
									D.Slay					1	13	13.0	13	0
Total			0	0	0)	0	0	Total					1	13	13.0	13	0
PUNTING	NO	YDS	AVG	NET	ТВ	I	N20	LG	PUNT	ING		NO	YDS	AVG	NET	ТВ	IN20	LG
J.Locke	4	195	48.8	48.0	0)	3	57	S.Mart	in		4	168	42.0	42.0	0	2	51
Total	4	195	48.8	48.0	0)	3	57	Total			4	168	42.0	42.0	0	2	51
PUNT RETURNS		NO	YDS	AVG	FC	:	LG	TD	PUNT	RET	JRNS		NO	YDS	AVG	FC	LG	TD
A.Thielen		2	0	0.0	2	<u> </u>	1	0	A.Rob	erts			1	3	3.0	2	3	0
									[OUT	OF BC	UNDS]		1	0	0.0	0	0	0
Total		2	0	0.0	2	2	1	0	Total				1	3	3.0	2	3	0
KICKOFF RETURNS		NO	YDS	AVG	FC	:	LG	TD	KICK	OFF R	ETURNS		NO	YDS	AVG	FC	LG	TD
C.Patterson		1	20	20.0	0)	20	0	A.Rob	erts			2	49	24.5	0	25	0
[TOUCHBACK]		3	0	0.0	0)	0	0	[TOUC	CHBAC	K]		2	0	0.0	0	0	0
Total		1	20	20.0	0)	20	0	Total				2	49	24.5	0	25	0
Minnesota Vik	ings			FUM		CT.	014	AN DEC	VDC	TD	FORCER	ODD	DEC	VDC	TD	OUT	BDC	
FUMBLES Total				FUM	LOS		OV	VN-REC 0			FORCED	UPP	P-REC	YDS 0	TD	OUT-		
Total				U	'	0		U	U	0	0		0	U	0		0	
Detroit Lions FUMBLES				FUM	LOS	ST	OV	/N-REC	YDS	TD	FORCED	OPP	-REC	YDS	TD	OUT-	BDS	
 Total				0		0		0	0	0	0		0	0	0		0	

Final Team Statistics

TOTAL FIRST DOWNS 177 18 By Rushing 7 5 By Passing 8 13 By Penalty 2 0 THIRD DOWN EFFICIENCY 210-20% 61-44-43% FOURTH DOWN EFFICIENCY 0-10-20% 6-14-43% TOUTAL NET YARDS 306 308 TOTAL NET YARDS (inc. times thrown passing) 53 61 Average gain per offensive play 58 5.0 NET YARDS RUSHING 82 94 Total Rushing Plays 16 19 Average ain per ushing play 51 4.9 Tackles for a loss-number and yards 14 0-0 NET YARDS PASSING 224 214 Times thrown - yards lost attempting to pass 20 24 Goss yards passing 224 232 PASS ATTEMPT'S-COMPLETIONS-HAD INTERCEPTED 37-31-1 40-23-0 Avig gain per pass play (inc.# thrown passing) 6.1 5.1 KICKOFFS Number-in End Zone-Touchbacks 4-4-2 4-4-3 HAIS Blocked		Visitor Vikings	Home Lions
By Rushing 7 5 By Passing 3 13 By Panelly 2 0 THIRD DOWN EFFICIENCY 21-020% 61-14-3% FOURTH DOWN EFFICIENCY 21-020% 61-14-3% FOURTH DOWN EFFICIENCY 3 0 TOTAL NET YARDS 308 308 TOTAL INSTANCIAN 53 61 Average gain per densive play 53 61 Average gain per trushing Play 16 19 Average gain per unshing play 51 4.9 Average gain per unshing play 51 4.9 Average T class-number and yards 11 4.9 Tackles for a lass-number and yards 12 2.1 Times thrown - yards lost attempting to pass 224 2.1 Gross yards passing 224 2.1 App Spatisful Files The Mark of the more passing? 6 1.5 KICKOFFS Number-in End Zone-Touchbacks 4.42 4.4-3 PUNTS Number and Average 4.9 4.2 Had Blocked 0	TOTAL FIRST DOWNS		
by Passing 8 13 By Penalty 2 0 THIRD DOWN EFFICIENCY 2-10-20% 6-14-13% FOURTH DOWN EFFICIENCY 0-1-0% 0-2-0% TOTAL NET YARDS 306 308 TOTAL NET YARDS (in, times thrown passing) 53 6-16.1 Average gain per offensive play 58 5.0 NET YARDS RUSHING 32 94 Total Rushing Plays 61 19 Average gain per rushing play 5.1 4.9 Total Rushing Plays 5.1 4.9 Total Rushing Plays 6.1 4.9 Tackes for a loss-number and yards 1.4 0.0 NET YARDS PASSING 224 2.14 Times thrown - yards lost attempting to pass 6.0 2.18 Gross yards passing 224 2.24 PASS ATTEMPTS-COMPLETIONS-HAD INTERCEPTED 37-31 4.02-2 AVEX TYPE AND AVERAGE 4.4-2 4.4-3 PUNTS Number-In End Zone-Touchbacks 4.4-2 4.4-3 PUNTS Number and Lot <			_
By Penalty 2 0 THIRD DOWN EFFICIENCY 2-10-20% 6-14-43% FOURTH DOWN EFFICIENCY 0-1-10% 6-14-43% TOTAL NET YARDS 300 300 TOTAL NET YARDS 303 6-10 Average gain per offensive play 58 5.0 NET YARDS RUSHING 38 5.0 NET YARDS RUSHING 16 19 Average gain per urushing play 1.4 0.0 Tackles for a loss-number and yards 1.4 0.0 NET YARDS PASSING 224 2214 Times thrown -yards lost attempting to pass 2.0 2.1 Gross yards passing 2.4 2.22 PASS ATTEMPTS-COMPLETIONS-HAD INTERCEPTED 37-31-1 40-23-0 Ay gain per pass play (inc.if thrown passing) 6.1 4-2-2 PGS - PATS Had Blocked 0.0 0.0 Holl Blocked 0.0 0.0 FGS - PATS Had Blocked 0.0 0.0 No. and Yards burker burker 0.0 0.0 FOS - PATS Had Blocked <	· · · ·		
THIRD DOWN EFFICIENCY 2-10-20% 6-14-43% FOURTH DOWN EFFICIENCY 0-1-0% 0-2-20% TOTAL NET YARDS 308 308 Average gain per offensive play 558 5-50 NET YARDS SUSHING 58 5-50 NET YARDS SUSHING 58 5-50 NET YARDS SUSHING 51 4-8 Total Rushing play 16 4-9 Average gain per rushing play 15.1 4-8 Tackles for a loss-number and yards 15.1 4-8 Tackles for a loss-number and yards 2-1 4-9 Image: Transport of a loss-number and yards 2-2 2-2 Image: Transport of a loss-number and yards 2-2 4-2 Gross yards passing 2-2 4-2 2-2 Goss yards passing 2-2 4-2 2-2 Aygain per pass play (inc.# thrown passing) 6-1 6-2 3-3 1- 4-2-2 PSS ATTEMPTS-COMPLETIONS-HAD INTERCEPTED 37-31-1 4-2-2 4-2-2 4-2-2 4-2-2 4-2-2 4-2-2	, -		
FOURTH DOWN EFFICIENCY 0-1-0% 0-2-0% TOTAL NET YARDS 306 308 Total Offensive Plays (inc. times thrown passing) 558 651 Average gain per offensive play 558 550 NET YARDS RUSHING 82 94 Total Rushing Plays 51 4.9 Average gain per rushing play 51 4.9 Tackles for a loss-number and yards 114 0-0 NET YARDS PASSING 224 214 Times thrown - yards lost attempting to pass 20 2-14 Gross yards passing 224 2-23 PASS ATTEMPTS-COMPLETIONS-HAD INTERCEPTED 37-31-1 40-23-0 Aveg gain per pass play (in.e.# thrown passing) 61 5-15 KICKOFFS Number-in End Zone-Touchbacks 4-42 4-4-3 PUNTS Number and Average 4-48 4-42.0 Had Blocked 0 0 FGs - PATS Had Blocked 0 0 No. and Yards Punt Returns 2 1-3 No. and Yards Punt Returns 5-2 1-3			_
TOTAL NET YARDS 306 308 Total Offensive Plays (inc. times thrown passing) 53 61 Average gain per offensive play 58 50 NET YARDS RUSHINO 82 94 Total Rushing Plays 16 19 Average gain per rushing play 51 4.9 Tackles for a loss-number and yards 14 0.0 NET YARDS PASSING 224 214 Times thrown - yards lost attempting to pass 0.0 2-18 Gross yards passing 224 2-218 Gross yards passing 37-31-1 40-23-0 Avg gain per pass play (inc.# thrown passing) 6.1 5.1 KICKOFFS Number-In End Zone-Touchbacks 4-4-2 4-4-3 PUNTS Number and Average 4-43 4-4-2 PUNTS Number and Average 4-43 4-2 Had Blocked 0 0 No. and Yards Purt Returns 20 1-3 No. and Yards Purt Returns 20 1-3 No. and Yards Interception Returns 5-4 1-4 <			
Total Offensive Plays (inc. times thrown passing) 68 60 Average gain per offensive play 5.8 5.0 NET YARDS RUSHING 88 90 Total Rushing Plays 16 19 Average gain per rushing play 5.1 4.9 Tackles for a loss-number and yards 1.4 0.0 NET YARDS PASSING 224 214 Times thrown - yards lost attempting to pass 0.0 2.18 Gross yards passing 224 232 PASS ATTEMPTS-COMPLETIONS-HAD INTERCEPTED 37-31 40-23-0 Avg gain per pass play (inc.# thrown passing) 6.1 5.1 KICKOFFS Number-in End Zone-Touchbacks 4-42 4-4-3 PUNTS Number and Average 44.8 4-4-2 Had Blocked 0.0 0.0 FGS - PATS Had Blocked 0.0 0.0 FOTAL RETURN YARDAGE (Not Including Kickoffs) 0.0 0.0 No. and Yards Kickoff Returns 1.0 0.0 No. and Yards Interception Returns 5.0 0.0 FUNDALTIES Number and Lost 1			
Average gain per offensive plays 5.8 5.0 NET YARDS RUSHING 36 94 Total Rushing Plays 6.1 4.9 Average gain per rushing play 5.1 4.9 Tackles for a loss-number and yards 2.4 2.0 NET YARDS PASSING 224 2.24 Gross yards lost attempting to pass 2.2 2.2 PASS ATTEMPTS-COMPLETIONS-HAD INTERCEPTED 37.31.1 40-23.0 Ayg gain per pass play (inc.# thrown passing) 6.1 5.1 KICKOFFS Number-in End Zone-Touchbacks 4.42 4.43 PUNTS Number and Average 4.48 4.42 PUNTS Number and Average 4.48 4.42 FGS - PATS Had Blocked 0.0 0.0 FG - PATS Had Blocked 0.0 0.0 FD - PATS Had Blocked (Not Including Kickoffs) 1.0 1.6 No. and Yards Punt Returns 2.0 1.3 No. and Yards kickoff Returns 0.0 0.0 No. and Yards Interception Returns 0.0 0.0 FUNDLES Number and Lost 0.1			
NET YARDS RUSHING 62 94 Total Rushing Plays 16 19 Average gain per rushing play 5.1 4.9 Tackles for a loss-number and yards 1.4 0.00 NET YARDS PASSING 224 214 Times thrown - yards lost attempting to pass 0.0 2-18 Gross yards passing 224 232 PASA ATTEMPTS-COMPLETIONS-HAD INTERCEPTED 37-31-1 4-23-2 Avg gain per pass play (inc.# thrown passing) 6.1 5.1 KICKOFFS Number-In End Zone-Touchbacks 4-4-2 4-4-3 PUNTS Number and Average 4-48.8 4-4-2.0 Had Blocked 0.0 0 FGs - PATs Had Blocked 0.0 0 No. and Yards Punt Returns 2.0 1.3 No. and Yards Punt Returns 2.0 1.3 No. and Yards Kickoff Returns 1.2 2.4 No. and Yards Kickoff Returns 1.2 2.4 No. and Yards Kickoff Returns 1.0 1.0 FUMBLES Number and Lost 0.0 0			
Total Rushing Plays 16 19 Average gain per rushing play 5.1 4.9 Tackles for a loss-number and yards 5.1 0.0 NET YARDS PASSING 224 2144 Times thrown - yards lost attempting to pass 0.0 2-18 Gross yards passing 224 242 PASS ATTEMPTS-COMPLETIONS-HAD INTERCEPTED 37-31 40-23-0 Avg gain per pass play (inc.# thrown passing) 6.1 5.11 KICKOFFS Number-in End Zone-Touchbacks 4-42 4-4-3 PUNTS Number and Average 4-48.8 4-42.0 Had Blocked 0.0 0.0 FGs - PATS Had Blocked 0.0 0.0 FGs - PATS Had Blocked (Not Including Kickoffs) 4.8 4-42.0 No. and Yards Punt Returns 2.0 1.2 No. and Yards Kickoff Returns 1.2 2.4 No. and Yards Kickoff Returns 1.2 2.4 No. and Yards Interception Returns 1.0 1.1 PENALTIES Number and Lost 1.0 1.1 TOUCHDOWNS 1 1			
Average gain per rushing play 5.1 4.8 Tackles for a loss-number and yards 1-4 0.0 NET YARDS PASSING 224 214 Times thrown - yards lost attempting to pass 6.0 2.24 Gross yards passing 224 2.32 PASS ATTEMPTS-COMPLETIONS-HAD INTERCEPTED 37-31-1 40-23-0 Ayg gain per pass play (inc.# thrown passing) 6.1 5.1 KICKOFFS Number-In End Zone-Touchbacks 4-4-2 4-4-3 PUNTS Number and Average 4-48.8 4-4-2.0 Had Blocked 0 0 0 FGS - PATS Had Blocked 0 0 0 0 FG - PATS Had Blocked 0 <t< td=""><td>Total Rushing Plays</td><td>16</td><td>19</td></t<>	Total Rushing Plays	16	19
Tackles for a loss-number and yards 1.4 0.0 NET YARDS PASSING 224 214 Times thrown - yards lost attempting to pass 0.0 2.18 Gross yards passing 224 232 PASS ATTEMPT'S-COMPLETIONS-HAD INTERCEPTED 37-311 40-23-0 Avg gain per pass play (inc.# thrown passing) 6.1 5.1 KICKOFFS Number-in End Zone-Touchbacks 4-4-2 4-4-3 PUNTS Number and Average 4-48.8 4-4-2.0 Had Blocked 0 0 0 FGs - PATS Had Blocked 0 0 0 FGs - PATS Had Blocked 0 0 0 FGs - PATS Had Blocked 0 0 0 No. and Yards Punt Returns 0 0 0 No. and Yards Kickoff Returns 1-2 0 1-3 No. and Yards Interception Returns 0 0 1-3 PENALTIES Number and Yards 5-4 0 0 TUBLIES Number and Lost 0 0 0 TUBLIS Number and Yards <t< td=""><td></td><td></td><td></td></t<>			
NET YARDS PASSING 224 214 Times thrown - yards lost attempting to pass 0-0 2-18 Gross yards passing 224 232 PASS ATTEMPTS-COMPLETIONS-HAD INTERCEPTED 37-31-1 40-23-0 Avg gain per pass play (inc.# thrown passing) 6-1 5-1 KICKOFFS Number-In End Zone-Touchbacks 4-4-2 4-4-3 PUNTS Number and Average 4-48.8 4-4-2.0 Had Blocked 0 0 FGs - PATS Had Blocked 0 0 FGs - PATS Had Blocked 0 0 No. and Yards Blocked 0 0 No. and Yards Plut Returns 2 0 No. and Yards Plut Returns 2-0 1-3 No. and Yards Rickoff Returns 1-2 0 No. and Yards Interception Returns 5-40 1-1 PENALTIES Number and Yards 5-40 1-1 FUBURIES Number and Yards 5-4 1-1 FUBURIES Number and Yards 1 1-1 FUBURIES Number and Yards 1-1 1-1 FUBU			
Times thrown - yards lost attempting to pass 0-0 2-18 Gross yards passing 224 232 PASS ATTEMPTS-COMPLETIONS-HAD INTERCEPTED 37-31-1 40-23-0 Ayg gain per pass play (inc.# thrown passing) 6.1 5.1 KICKOFFS Number-In End Zone-Touchbacks 4-4-2 4-4-3 PUNTS Number and Average 4-48.8 4-42.0 Had Blocked 0 0 0 FGS - PATS Had Blocked 0 0 0 No. putting Average 48.0 42.0 4.0 No. and Yards Plont Returns 0 16 6.0 No. and Yards Evertures 2-0 1-3 3 No. and Yards Kickoff Returns 2-0 1-3 4 No. and Yards Interception Returns 0-0 1-1 1-1 PENALTIES Number and Yards 5-40 4-16 FUMBLES Number and Yards 5-40 4-16 FUMBLES Number and Lost 0 0 0 Passing 1 1-1 1-1 EXTRA POINTS Made-Attempts	·		
Gross yards passing 224 232 PASS ATTEMPTS-COMPLETIONS-HAD INTERCEPTED 37-31-1 40-23-0 Ayg gain per pass play (inc.# thrown passing) 6.1 5.1 KICKOFFS Number-In End Zone-Touchbacks 4-42 4-4-3 PUNTS Number and Average 4-48.8 4-42.0 Had Blocked 0 0 0 FGs - PATS Had Blocked 0 0 0 Ne Punting Average 48.0 42.0 No. and Yards Punt Returns 0 16 No. and Yards Nickoff Returns 20 1-3 No. and Yards Interception Returns 0 1-13 PENALTIES Number and Yards 5-40 4-16 FUMBLES Number and Lost 0 1-13 TOUCHDOWNS 1 0 0 Rushing 1 0 1 Passing 1 0 1 EXTRA POINTS Made-Attempts 1-1 1 1-1 Kicking Made-Attempts 1-2 3 1-2-50 GOAL TO GO EFFICIENCY 1-3-	Times thrown - vards lost attempting to pass		
PASS ATTEMPTS-COMPLETIONS-HAD INTERCEPTED 37-31-1 40-23-0 Avg gain per pass play (inc.# thrown passing) 6.1 5.1 KICKOFFS Number-In End Zone-Touchbacks 4-4-2 4-4-3 PUNTS Number and Average 4-4-8.0 4-4-8.0 Had Blocked 0-0 0 FGS - PATS Had Blocked 0-0 0 No. Punting Average 48.0 42.0 No. and Yards Punt Returns 2-0 1.3 No. and Yards Punt Returns 2-0 2-49 No. and Yards Rickoff Returns 1-2 2-49 No. and Yards Interception Returns 0-0 1-13 PENALTIES Number and Lost 0-0 1-13 FUMBLES Number and Lost 0-0 0-0 TOUCHDOWNS 1 1 1-1 Rushing 0-0 0-0 0-0 Passing 1-1 1-1 1-1 EXTRA POINTS Made-Attempts 1-1 1-1 Kicking Made-Attempts 2-2 3-3 RED ZONE EFFICIENCY 1-3-33% 1-2-50%			_
Avg gain per pass play (inc.# thrown passing) 6.1 5.1 KICKOFFS Number-In End Zone-Touchbacks 4-4-2 4-4-3 PUNTS Number and Average 4-48.8 4-42.0 Had Blocked 0 0 0 FGS - PAT's Had Blocked 0 0 0 No. Putting Average 48.0 42.0 TOTAL RETURN YARDAGE (Not Including Kickoffs) 20 16.0 No. and Yards Kickoff Returns 2-0 1-3 No. and Yards Kickoff Returns 1-2 2-4 No. and Yards Interception Returns 0 1-13 PENALTIES Number and Yards 5-40 1-13 FUMBLES Number and Yards 5-40 1-10 FUMBLES Number and Lost 0 1-1 FUNCHDOWNS 1 1 1-1 Rushing 1 1 1-1 Passing 1 1 1-1 EXTRA POINTS Made-Attempts 1-1 1-1 Kicking Made-Attempts 2-2 3-3 RED ZONE EFFICIENCY 1-3-33% 1-2-50% GOAL TO GO EFFICIENCY 1-3-33% 1-2-50%		37-31-1	
KICKOFFS Number-In End Zone-Touchbacks 4-4-2 4-4-3 PUNTS Number and Average 4-48.8 4-42.0 Had Blocked 0 0 0 FGS - PATS Had Blocked 0-0 0 0 0 Net Punting Average 48.0 42.0 1 0 16.0 16.0 16.0 16.0 1.0 16.0 16.0 1.0 <t< td=""><td></td><td></td><td></td></t<>			
Had Blocked 0 0 FGs - PATs Had Blocked 0-0 0 Net Punting Average 48.0 42.0 TOTAL RETURN YARDAGE (Not Including Kickoffs) 0 16 No. and Yards Punt Returns 2-0 1-3 No. and Yards Kickoff Returns 1-20 2-49 No. and Yards Interception Returns 0-0 1-13 PENALTIES Number and Yards 5-40 4-16 FUMBLES Number and Lost 0-0 0-0 TOUCHDOWNS 1 1 Rushing 1 0 1 Passing 0 1 1 EXTRA POINTS Made-Attempts 1-1 1-1 1-1 Kicking Made-Attempts 1-1 1-1 1-1 FIELD GOALS Made-Attempts 2-2 3-3 RED ZONE EFFICIENCY 1-3-33% 1-2-50% GOAL TO GO EFFICIENCY 1-2-50% 1-1-100% SAFETIES 0 0 0 INAL SCORE 1-1 1-1 1-1		4-4-2	4-4-3
Had Blocked 0 0 FGs - PATs Had Blocked 0-0 0 Net Punting Average 48.0 42.0 TOTAL RETURN YARDAGE (Not Including Kickoffs) 0 16 No. and Yards Punt Returns 2-0 1-3 No. and Yards Kickoff Returns 1-20 2-49 No. and Yards Interception Returns 0-0 1-13 PENALTIES Number and Yards 5-40 4-16 FUMBLES Number and Lost 0-0 0-0 TOUCHDOWNS 1 1 1 Rushing 1 0 1 Passing 1 0 1 EXTRA POINTS Made-Attempts 1-1 1-1 Kicking Made-Attempts 1-1 1-1 FIELD GOALS Made-Attempts 2-2 3-3 RED ZONE EFFICIENCY 1-3-33% 1-2-50% GOAL TO GO EFFICIENCY 1-3-30% 1-1-100% SAFETIES 0 0 0 INIMAL SCORE 1-1 1-1 1-1 1-1	PUNTS Number and Average	4-48.8	4-42.0
FGs - PATS Had Blocked 0.0 0.0 Net Punting Average 48.0 42.0 TOTAL RETURN YARDAGE (Not Including Kickoffs) 0 16 No. and Yards Punt Returns 2.0 1.3 No. and Yards Kickoff Returns 1-2 2.449 No. and Yards Interception Returns 0.0 1.13 PENALTIES Number and Yards 5-40 4.16 FUMBLES Number and Lost 0.0 0.0 TOUCHDOWNS 1 1 1 Rushing 1 0 1 Passing 1 0 1 EXTRA POINTS Made-Attempts 1-1 1 1 Kicking Made-Attempts 1-1 1 1 RED ZONE EFFICIENCY 1-3-33% 1-2-50% GOAL TO GO EFFICIENCY 1-2-50% 1-1-100% SAFETIES 0 0 FINAL SCORE 13 0	-	0	
TOTAL RETURN YARDAGE (Not Including Kickoffs) 0 16 No. and Yards Punt Returns 2-0 1-3 No. and Yards Kickoff Returns 1-20 2-49 No. and Yards Interception Returns 0-0 1-13 PENALTIES Number and Yards 5-40 4-16 FUMBLES Number and Lost 0-0 0-0 TOUCHDOWNS 1 1 1 Rushing 1 0 1 Passing 0 1 1-1 EXTRA POINTS Made-Attempts 1-1 1-1 1-1 Kicking Made-Attempts 1-1 1-1 1-1 FIELD GOALS Made-Attempts 2-2 3-3 3-2-50% GOAL TO GO EFFICIENCY 1-2-50% 1-1-100% 3-1-100% SAFETIES 0 0 0 FINAL SCORE 13 3-1-2-50%		0-0	0-0
TOTAL RETURN YARDAGE (Not Including Kickoffs) 0 16 No. and Yards Punt Returns 2-0 1-3 No. and Yards Kickoff Returns 1-20 2-49 No. and Yards Interception Returns 0-0 1-13 PENALTIES Number and Yards 5-40 4-16 FUMBLES Number and Lost 0-0 0-0 TOUCHDOWNS 1 1 Rushing 1 0 1 Passing 0 1 1 EXTRA POINTS Made-Attempts 1-1 1-1 1-1 Kicking Made-Attempts 1-1 1-1 1-1 FIELD GOALS Made-Attempts 2-2 3-3 RED ZONE EFFICIENCY 1-3-33% 1-2-50% GOAL TO GO EFFICIENCY 1-2-50% 1-1-100% SAFETIES 0 0 0 FINAL SCORE 13 0 0	Net Punting Average	48.0	42.0
No. and Yards Punt Returns 2-0 1-3 No. and Yards Kickoff Returns 1-20 2-49 No. and Yards Interception Returns 0-0 1-13 PENALTIES Number and Yards 5-40 4-16 FUMBLES Number and Lost 0-0 0-0 TOUCHDOWNS 1 1 Rushing 1 0 Passing 0 1 EXTRA POINTS Made-Attempts 1-1 1-1 Kicking Made-Attempts 1-1 1-1 FIELD GOALS Made-Attempts 2-2 3-3 RED ZONE EFFICIENCY 1-3-33% 1-2-50% GOAL TO GO EFFICIENCY 1-2-50% 1-1-100% SAFETIES 0 0 FINAL SCORE 13 0		0	16
No. and Yards Interception Returns 0-0 1-13 PENALTIES Number and Yards 5-40 4-16 FUMBLES Number and Lost 0-0 0-0 TOUCHDOWNS 1 1 1 Rushing 1 0 1 0 Passing 0 1 1 1-1 </td <td></td> <td>2-0</td> <td>1-3</td>		2-0	1-3
PENALTIES Number and Yards 5-40 4-16 FUMBLES Number and Lost 0-0 0-0 TOUCHDOWNS 1 1 1 Rushing 1 0 1 Passing 0 1 1 EXTRA POINTS Made-Attempts 1-1 1-1 1-1 Kicking Made-Attempts 1-1 1-1 1-1 FIELD GOALS Made-Attempts 2-2 3-3 3-3 RED ZONE EFFICIENCY 1-3-33% 1-2-50% GOAL TO GO EFFICIENCY 1-2-50% 1-1-100% SAFETIES 0 0 FINAL SCORE 13 3	No. and Yards Kickoff Returns	1-20	2-49
PENALTIES Number and Yards 5-40 4-16 FUMBLES Number and Lost 0-0 0-0 TOUCHDOWNS 1 1 1 Rushing 1 0 1 Passing 0 1 1 EXTRA POINTS Made-Attempts 1-1 1-1 1-1 Kicking Made-Attempts 1-1 1-1 1-1 FIELD GOALS Made-Attempts 2-2 3-3 3-3 RED ZONE EFFICIENCY 1-3-33% 1-2-50% GOAL TO GO EFFICIENCY 1-2-50% 1-1-100% SAFETIES 0 0 FINAL SCORE 13 3	No. and Yards Interception Returns	0-0	1-13
TOUCHDOWNS 1 1 1 Rushing 1 0 0 Passing 0 1 1 EXTRA POINTS Made-Attempts 1-1 1-1 1-1 Kicking Made-Attempts 1-1 1-1 1-1 FIELD GOALS Made-Attempts 2-2 3-3 RED ZONE EFFICIENCY 1-3-33% 1-2-50% GOAL TO GO EFFICIENCY 1-2-50% 1-1-100% SAFETIES 0 0 FINAL SCORE 13 3		5-40	4-16
Rushing 1 0 Passing 0 1 EXTRA POINTS Made-Attempts 1-1 1-1 Kicking Made-Attempts 1-1 1-1 FIELD GOALS Made-Attempts 2-2 3-3 RED ZONE EFFICIENCY 1-3-33% 1-2-50% GOAL TO GO EFFICIENCY 1-2-50% 1-1-100% SAFETIES 0 0 FINAL SCORE 13 15	FUMBLES Number and Lost	0-0	0-0
Passing 0 1 EXTRA POINTS Made-Attempts 1-1 1-1 Kicking Made-Attempts 1-1 1-1 FIELD GOALS Made-Attempts 2-2 3-3 RED ZONE EFFICIENCY 1-3-33% 1-2-50% GOAL TO GO EFFICIENCY 1-2-50% 1-1-100% SAFETIES 0 0 FINAL SCORE 13 16	TOUCHDOWNS	1	1
EXTRA POINTS Made-Attempts 1-1 1-1 Kicking Made-Attempts 1-1 1-1 FIELD GOALS Made-Attempts 2-2 3-3 RED ZONE EFFICIENCY 1-3-33% 1-2-50% GOAL TO GO EFFICIENCY 1-2-50% 1-1-100% SAFETIES 0 0 FINAL SCORE 13 16	Rushing	1	0
EXTRA POINTS Made-Attempts 1-1 1-1 Kicking Made-Attempts 1-1 1-1 FIELD GOALS Made-Attempts 2-2 3-3 RED ZONE EFFICIENCY 1-3-33% 1-2-50% GOAL TO GO EFFICIENCY 1-2-50% 1-1-100% SAFETIES 0 0 FINAL SCORE 13 16	Passing	0	1
Kicking Made-Attempts 1-1 1-1 FIELD GOALS Made-Attempts 2-2 3-3 RED ZONE EFFICIENCY 1-3-33% 1-2-50% GOAL TO GO EFFICIENCY 1-2-50% 1-1-100% SAFETIES 0 0 FINAL SCORE 13 16	-	1-1	1-1
FIELD GOALS Made-Attempts 2-2 3-3 RED ZONE EFFICIENCY 1-3-33% 1-2-50% GOAL TO GO EFFICIENCY 1-2-50% 1-1-100% SAFETIES 0 0 FINAL SCORE 13 16	•	1-1	1-1
RED ZONE EFFICIENCY 1-3-33% 1-2-50% GOAL TO GO EFFICIENCY 1-2-50% 1-1-100% SAFETIES 0 0 FINAL SCORE 13 16			
GOAL TO GO EFFICIENCY 1-2-50% 1-1-100% SAFETIES 0 0 FINAL SCORE 13 16			
SAFETIES 0 0 FINAL SCORE 13 16			
FINAL SCORE 13 16			

Ball Possession And Drive Chart

Minnesota	Vikings
-----------	---------

#	Time Recd	Time Lost		How Ball Obtained	Drive Began	# Play	Yds Gain	Yds Pen	Net Yds	1st Down	Last Scrm	How Given Up
1	7:14	0:40		Kickoff	MIN 25	12	65	10	75	7	* DET 5	Touchdown
2	11:54	9:50		Punt	MIN 12	3	8	0	8	0	MIN 20	Punt
3	6:45	3:40	3:05	Kickoff	MIN 18	6	36	5	41	2	DET 41	Downs
4	2:00	1:06	0:54	Downs	MIN 49	3	1	0	1	0	50	Punt
5	15:00	11:54	3:06	Kickoff	MIN 25	4	23	-10	13	1	MIN 38	Punt
6	9:45	7:03		Punt	MIN 39	5	49	0	49	1	* DET 12	Field Goal
7	5:14	12:38	7:36		MIN 14	13	91	-15	76	5	* DET 10	Field Goal
8	9:17	5:02	4:15	Punt	MIN 20	6	25	-5	20	1	MIN 40	Punt
9	1:45	0:30	1:15	Kickoff	MIN 25	3	8	-5	3	0	MIN 28	Interception

(227) Average MIN 25

	oit		

#	Time Recd	Time Lost	_	How Ball Obtained	Drive Began	# Play	Yds Gain	Yds Pen	Net Yds	1st Down	Last Scrm	How Given Up
1	15:00	7:14		Kickoff	DET 25	12	75	0	75	6	* MIN 2	Touchdown
2	0:40	11:54		Kickoff	DET 20	9	38	0	38	2	MIN 42	Punt
3	9:50	6:45	3:05	Punt	DET 30	6	59	0	59	2	* MIN 11	Field Goal
4	3:40	2:00	1:40	Downs	DET 42	4	9	0	9	0	MIN 49	Downs
5	1:06	0:00	1:06	Punt	DET 14	8	37	0	37	3	MIN 49	Downs
6	11:54	9:45	2:09	Punt	DET 13	3	1	0	1	0	DET 14	Punt
7	7:03	5:14		Kickoff	DET 22	4	12	0	12	1	DET 34	Punt
8	12:38	9:17		Kickoff	DET 25	6	11	5	16	1	DET 41	Punt
9	5:02	1:45	3:17	Punt	DET 2	10	68	0	68	3	MIN 30	Field Goal
10	0:30	0:00	0:30	Interception	MIN 20	2	-2	0	-2	0	MIN 22	Field Goal

(273) Average DET 27

^{*} inside opponent's 20

Time of	Possession by Quarter	1st	2nd	3rd	4th	ОТ	Total
Visitor	Minnesota Vikings	6:34	6:03	11:02	7:52		31:31
Home	Detroit Lions	8:26	8:57	3:58	7:08		28:29

Kickoff Drive No.-Start AverageVikings: 4 - MIN 23
Lions: 4 - DET 23

Final Defensive Statistics

Minnesota Vikings			Re	egular	Defens	ive Pl	ays					S	Special '	Team	ıs			Misc		
	TKL	AST	СОМВ	SK	/ YDS	TFL	Q	IN	PD	FF	FR	TKL	AST	FF	FR	BL	TKL	AST	FF	FR
A.Sendejo	2	6	8	0.5	5	0	1	0	1	0	0	0	0	0	0	0	0	0	0	0
H.Smith	6	0	6	0	0	0	0	0	0	0	0	0	0	0	0	0	0	0	0	0
T.Waynes	4	1	5	0	0	0	0	0	1	0	0	0	0	0	0	0	0	0	0	0
E.Kendricks	4	1	5	0	0	1	0	0	0	0	0	0	0	0	0	0	0	0	0	0
C.Munnerlyn	4	1	5	0	0	0	0	0	0	0	0	0	0	0	0	0	0	0	0	0
A.Barr	4	0	4	1	8	1	1	0	0	0	0	0	0	0	0	0	0	0	0	0
C.Greenway	3	1	4	0	0	0	0	0	0	0	0	0	0	0	0	0	0	0	0	0
X.Rhodes	3	0	3	0	0	0	0	0	0	0	0	0	0	0	0	0	0	0	0	0
B.Robison	2	0	2	0	0	0	0	0	0	0	0	0	0	0	0	0	0	0	0	0
L.Joseph	1	1	2	0	0	0	2	0	0	0	0	0	0	0	0	0	0	0	0	0
D.Hunter	0	2	2	0.5	5	0	2	0	0	0	0	0	0	0	0	0	0	0	0	0
A.Cole	1	0	1	0	0	0	0	0	0	0	0	0	0	0	0	0	0	0	0	0
S.Stephen	1	0	1	0	0	0	0	0	0	0	0	0	0	0	0	0	0	0	0	0
E.Griffen	0	1	1	0	0	0	1	0	0	0	0	0	0	0	0	0	0	0	0	0
Tom.Johnson	0	0	0	0	0	0	1	0	0	0	0	0	0	0	0	0	0	0	0	0
J.Trattou	0	0	0	0	0	0	0	0	0	0	0	1	0	0	0	0	0	0	0	0
C.Johnson	0	0	0	0	0	0	0	0	0	0	0	1	0	0	0	0	0	0	0	0
A.Harris	0	0	0	0	0	0	0	0	0	0	0	1	0	0	0	0	0	0	0	0
C.Patterson	0	0	0	0	0	0	0	0	0	0	0	0	1	0	0	0	1	0	0	0
Total	35	14	49	2	18	2	8	0	2	0	0	3	1	0	0	0	1	0	0	0

TKL = Tackle AST = Assist COMB = Combined QH=QB Hit IN = Interception PD = Pass Defense FF = Forced Fumble FR = Fumble Recovery

Detroit Lions		Regular Defensive Plays										5	pecial '	Team	ıs			Misc		
	TKL	AST	СОМВ	SK	/ YDS	TFL (QH	IN	PD	FF	FR	TKL	AST	FF	FR	BL	TKL	AST	FF	FR
T.Whitehead	11	1	12	0	0	1	0	0	0	0	0	0	0	0	0	0	0	0	0	0
T.Wilson	6	2	8	0	0	0	0	0	0	0	0	0	0	0	0	0	0	0	0	0
Q.Diggs	6	0	6	0	0	0	0	0	0	0	0	0	0	0	0	0	0	0	0	0
D.Slay	4	0	4	0	0	0	0	1	1	0	0	0	0	0	0	0	0	0	0	0
M.Killebrew	4	0	4	0	0	0	0	0	0	0	0	1	0	0	0	0	0	0	0	0
J.Bynes	3	1	4	0	0	1	0	0	1	0	0	0	0	0	0	0	0	0	0	0
G.Quin	2	2	4	0	0	0	0	0	0	0	0	0	0	0	0	0	0	0	0	0
A.Williams	1	3	4	0	0	0	0	0	0	0	0	0	0	0	0	0	0	0	0	0
R.Bush	0	3	3	0	0	0	0	0	0	0	0	0	0	0	0	0	0	0	0	0
A.Robinson	1	0	1	0	0	0	0	0	1	0	0	0	0	0	0	0	0	0	0	0
H.Ngata	1	0	1	0	0	0	0	0	1	0	0	0	0	0	0	0	0	0	0	0
N.Lawson	1	0	1	0	0	0	0	0	0	0	0	0	0	0	0	0	0	0	0	0
A.Zettel	0	1	1	0	0	0	0	0	0	0	0	0	0	0	0	0	0	0	0	0
E.Ansah	0	0	0	0	0	0	2	0	0	0	0	0	0	0	0	0	0	0	0	0
K.Hyder	0	0	0	0	0	0	1	0	0	0	0	0	0	0	0	0	0	0	0	0
T.Armbrister	0	0	0	0	0	0	0	0	0	0	0	1	0	0	0	0	0	0	0	0
A.Barnes	0	0	0	0	0	0	0	0	0	0	0	1	0	0	0	0	0	0	0	0
D.Muhlbach	0	0	0	0	0	0	0	0	0	0	0	0	1	0	0	0	0	0	0	0
Total	40	13	53	0	0	2	3	1	4	0	0	3	1	0	0	0	0	0	0	0

First Half Summary

PERIOD SCORES	TIME OF POSSESSION

 Vikings
 7 0 = 7
 Vikings
 12:37

 Lions
 7 3 = 10
 Lions
 17:23

 Scoring Plays

Punts-Number and Average

Penalties-Number and Yards

16

13

93

7.2

21

Fumbles-Number and Lost

Red Zone Efficiency

Total

Team	Qtr	Time	Play Description (Extra Point) (Drive Info)		Visitor	Home				
Lions	1	7:14	A.Boldin 2 yd. pass from M.Stafford (M.Prater kick) (12-75, 7:46)		0	7				
Vikings	1	0:40	M.Asiata 5 yd. run (K.Forbath kick) (12-75, 6:34)		7	7				
Lions	2	6:45	M.Prater 29 yd. Field Goal (6-59, 3:05)		7	10				
				Minnesota Vikings	Detroit	Lions				
TOTAL FIR	ST DOWN	S		9		13				
First D	owns Rusl	ning-Pass	sing-by Penalty	3 - 4 - 2	3 -	10 - 0				
THIRD DO	VN EFFICI	ENCY		0-3-0%	4-8	3-50%				
TOTAL NE	T YARDS			110		218				
Total	Offensive P	lays		24		38				
NET YARD	S RUSHIN	G		17		64				
NET YARD	S PASSING	3		93		154				
Gross	Yards Pas	sing	93		154					
Times	Times thrown-yards lost attempting to pass 0-0									
Pass Atten	ass Attempts-Completions-Had Intercepted 17 - 13 - 0									

1 - 30

3 - 15

0 - 0

1-2-50%

2 - 43

0 - 0

0 - 0

1-1-100%

23

15

10.3

154

41

1

Average Drive Start											MIN 2	6				DET :	26
	Mi	nnesot	a Vikin	gs						I	Detroit	Lions					
RUSHING			ATT	YDS	AVC	3	LG	TD	RUSHING			ATT	YDS	AV	G	LG	TD
J.McKinnon			6	12	2.0	0	7	0	T.Riddick			5	30	6.	0	12	0
M.Asiata			1	5	5.0	0	5	1	D.Washington			4	17	4.	3	8	0
									M.Stafford			2	17	8.	5	11	0
									Z.Zenner			1	0	0.	0	0	0
Total			7	17	2.4	4	7	1	Total			12	64	5.	3	12	0
PASSING	ATT	СМР	YDS	SK/YD	TD	LG	IN	RT	PASSING	ATT	СМР	YDS	SK/YD	TD	LG	IN	RT
S.Bradford	17	13	93	0/0	0	21	0	88.6	M.Stafford	26	15	154	0/0	1	41	0	87.7
Total	17	13	93	0/0	0	21	0	88.6	Total	26	15	154	0/0	1	41	0	87.7
PASS RECEIVING		TAR	REC	YDS	AVC	3	LG	TD	PASS RECEIVING		TAR	REC	YDS	AV	G	LG	TD
K.Rudolph		5	4	37	9.3	3	18	0	A.Boldin		5	4	21	5.	3	8	1
A.Thielen		6	4	27	6.8	8	8	0	G.Tate		5	3	63	21.	0	41	0
C.Patterson		3	3	2	0.7	7	5	0	M.Jones		6	3	39	13.	0	20	0
R.Ellison		1	1	21	21.0	0	21	0	T.Riddick		3	3	12	4.	0	11	0
M.Asiata		1	1	6	6.0	0	6	0	A.Roberts		3	2	19	9.	5	14	0
									E.Ebron		1	0	0	0.	0	0	0

Minnesota Vikings			Re	egular	Defens	ive Pl	ays					Spe	ecial Te	ams				Misc		
	TKL	AST	СОМВ	SK	/ YDS	TFL	Q	IN	PD	FF	FR	TKL	AST	FF	FR	BL	TKL	AST	FF	FR
H.Smith	5	0	5	0	0	0	0	0	0	0	0	0	0	0	0	0	0	0	0	0
C.Greenway	3	0	3	0	0	0	0	0	0	0	0	0	0	0	0	0	0	0	0	0
T.Waynes	2	1	3	0	0	0	0	0	1	0	0	0	0	0	0	0	0	0	0	0
A.Barr	2	0	2	0	0	0	0	0	0	0	0	0	0	0	0	0	0	0	0	0
Total	12	1	13	0	0	0	0	0	1	0	0	0	0	0	0	0	0	0	0	0

0 Total

First Half Summary

Detroit Lions			R	egular	Defensi	ive Pla	ays					S	pecial '	Team	ıs			Misc		
	TKL	AST	СОМВ	SK	/ YDS	TFL	QН	IN	PD	FF	FR	TKL	AST	FF	FR	BL	TKL	AST	FF	FR
T.Wilson	4	1	5	0	0	0	0	0	0	0	0	0	0	0	0	0	0	0	0	0
Q.Diggs	3	0	3	0	0	0	0	0	0	0	0	0	0	0	0	0	0	0	0	0
T.Whitehead	3	0	3	0	0	1	0	0	0	0	0	0	0	0	0	0	0	0	0	0
J.Bynes	2	0	2	0	0	1	0	0	1	0	0	0	0	0	0	0	0	0	0	0
Total	12	1	13	0	0	2	0	0	1	0	0	0	0	0	0	0	0	0	0	0

Play By Play First Quarter 11/24/2016

DET wins toss, elects to Receive, and MIN elects to defend the West goal.

K.Forbath kicks 65 yards from MIN 35 to end zone, Touchback.

Detroit Lions at 15:00

1-10-DET 25	(15:00) (Shotgun) M.Stafford pass short left to G.Tate to DET 29 for 4 yards (C.Greenway).	
2-6-DET 29	(14:25) T.Riddick up the middle to DET 32 for 3 yards (A.Cole).	
3-3-DET 32	(13:44) (Shotgun) M.Stafford pass short left to A.Boldin to DET 37 for 5 yards (E.Kendricks) [E.Griffen].	P1
1-10-DET 37	(13:05) T.Riddick left tackle to DET 39 for 2 yards (A.Barr).	
2-8-DET 39	(12:20) (Shotgun) T.Riddick up the middle to MIN 49 for 12 yards (H.Smith).	R2
<u>1-10-MIN 49</u>	(11:37) M.Stafford pass short left to M.Jones pushed ob at MIN 29 for 20 yards (H.Smith) [L.Joseph].	Р3
<u>1-10-MIN 29</u>	(11:03) (Shotgun) D.Washington left tackle to MIN 24 for 5 yards (A.Barr).	
2-5-MIN 24	(10:20) (Shotgun) M.Stafford pass short right to M.Jones to MIN 17 for 7 yards (X.Rhodes).	P4
<u>1-10-MIN 17</u>	(9:35) (Shotgun) T.Riddick up the middle to MIN 16 for 1 yard (S.Stephen).	
2-9-MIN 16	(8:53) (Shotgun) M.Stafford scrambles left tackle to MIN 10 for 6 yards (C.Greenway).	
3-3-MIN 10	(8:04) (Shotgun) M.Stafford pass short middle to A.Boldin to MIN 2 for 8 yards (A.Sendejo).	P5
<u>1-2-MIN 2</u>	(7:20) (Shotgun) M.Stafford pass short right to A.Boldin for 2 yards, TOUCHDOWN.	P6
	M.Prater extra point is GOOD, Center-D.Muhlbach, Holder-S.Martin.	

MIN 0 DET 7, 12 plays, 75 yards, 7:46 drive, 7:46 elapsed

S.Martin kicks 65 yards from DET 35 to end zone, Touchback.

Minnesota Vikings at 7:14

1-10-MIN 25	(7:14) (Shotgun) S.Bradford pass short right to K.Rudolph to MIN 30 for 5 yards (J.Bynes).	
2-5-MIN 30	(6:41) J.McKinnon up the middle to MIN 35 for 5 yards (A.Robinson).	R1
<u>1-10-MIN 35</u>	(6:03) (Shotgun) S.Bradford pass short left to C.Patterson to MIN 40 for 5 yards (Q.Diggs).	
2-5-MIN 40	(5:24) (Shotgun) S.Bradford pass short right to A.Thielen to MIN 48 for 8 yards (T.Wilson).	P2
<u>1-10-MIN 48</u>	(4:52) (Shotgun) S.Bradford pass short middle to K.Rudolph to DET 34 for 18 yards (Q.Diggs) [K.Hyder].	P3
1-10-DET 34	(4:20) (Shotgun) J.McKinnon up the middle to DET 33 for 1 yard (T.Wilson).	
2-9-DET 33	(3:41) (Shotgun) S.Bradford pass short right to A.Thielen to DET 27 for 6 yards (T.Wilson).	
3-3-DET 27	(3:00) (Shotgun) S.Bradford pass incomplete short left to K.Rudolph [E.Ansah].	
	PENALTY on DET-N.Lawson, Defensive Holding, 5 yards, enforced at DET 27 - No Play.	X4
1-10-DET 22	(2:55) J.McKinnon up the middle to DET 20 for 2 yards (H.Ngata).	
2-8-DET 20	(2:13) (Shotgun) S.Bradford sacked at DET 26 for -6 yards (E.Ansah). FUMBLES (E.Ansah) [E.Ansah], RECOVERED by DET-H.Ngata at DET 30. H.Ngata to DET 45 for 15 yards (A.Boone).	
3-8-DET 20	The Replay Official reviewed the fumble ruling, and the play was REVERSED. (Shotgun) S.Bradford pass incomplete short left [E.Ansah]. (2:10) (Shotgun) S.Bradford pass short right intended for L.Treadwell INTERCEPTED by G.Quin (D.Slay) at DET 10. G.Quin pushed ob at MIN 19 for 71 yards (M.Asiata). PENALTY on DET-D.Slay, Defensive Pass Interference, 5 yards, enforced at DET 20 - No Play.	X5
<u>1-10-DET 15</u>	(1:57) N.Easton reported in as eligible. J.McKinnon right tackle to DET 14 for 1 yard (T.Wilson; A.Williams).	
2-9-DET 14	(1:17) (Shotgun) S.Bradford pass short left to K.Rudolph pushed ob at DET 5 for 9 yards (Q.Diggs).	P6
<u>1-5-DET 5</u>	(:44) M.Asiata left tackle for 5 yards, TOUCHDOWN.	R7
	K.Forbath extra point is GOOD, Center-K.McDermott, Holder-J.Locke.	

MIN 7 DET 7, 12 plays, 75 yards, 2 penalties, 6:34 drive, 14:20 elapsed

K.Forbath kicks 70 yards from MIN 35 to DET -5. A.Roberts to DET 20 for 25 yards (J.Trattou).

Detroit Lions at 0:40, (1st play from scrimmage 0:33)

1-10-DET 20 (:33) (Shotgun) M.Stafford pass short right to A.Roberts to DET 25 for 5 yards (T.Waynes). MIN-T.Waynes was injured during the play.

END OF QUARTER		Time	First Downs				Efficiencies		
	Score	Poss	R	P	X	T	3 Down	4 Down	
Minnesota Vikings	7	6:34	2	3	2	7	0/0	0/0	
Detroit Lions	7	8:26	1	5	0	6	2/2	0/0	

	Socond Organian	
Play By Play Detroit Lions contin	Second Quarter	11/24/2016
2-5-DET 25	(15:00) D.Washington right tackle to DET 27 for 2 yards (L.Joseph).	
3-3-DET 27	(14:17) (Shotgun) M.Stafford pass short middle to G.Tate pushed ob at DET 45 for 18 yards (A.Sendejo).	P7
1-10-DET 45	(13:39) (Shotgun) M.Stafford pass incomplete short left to G.Tate.	
2-10-DET 45	(13:33) (Shotgun) M.Stafford pass incomplete short middle to M.Jones [L.Joseph].	
3-10-DET 45	(13:29) (Shotgun) M.Stafford scrambles left end ran ob at MIN 44 for 11 yards (H.Smith).	R8
1-10-MIN 44	(12:52) D.Washington left tackle to MIN 42 for 2 yards (B.Robison).	
2-8-MIN 42	(12:11) (Shotgun) M.Stafford pass incomplete short right. Ball thrown away.	
3-8-MIN 42	(12:06) (Shotgun) M.Stafford pass incomplete deep left to M.Jones [Tom.Johnson].	
4-8-MIN 42	(12:01) S.Martin punts 30 yards to MIN 12, Center-D.Muhlbach, fair catch by A.Thielen.	
Minnesota Vikings	at 11:54	
1-10-MIN 12	(11:54) (Shotgun) S.Bradford pass short left to A.Thielen to MIN 18 for 6 yards (A.Williams).	
2-4-MIN 18	(11:15) J.McKinnon left tackle to MIN 14 for -4 yards (J.Bynes).	
3-8-MIN 14	(10:32) (Shotgun) S.Bradford pass short left to M.Asiata to MIN 20 for 6 yards (T.Whitehead).	
4-2-MIN 20	(9:59) J.Locke punts 50 yards to DET 30, Center-K.McDermott, fair catch by A.Roberts.	
Detroit Lions at 9:	50	
1-10-DET 30	(9:50) (Shotgun) M.Stafford pass deep left to G.Tate to MIN 29 for 41 yards (H.Smith).	P9
<u>1-10-MIN 29</u>	(9:03) T.Riddick up the middle to MIN 17 for 12 yards (T.Waynes; L.Joseph).	R10
<u>1-10-MIN 17</u>	(8:21) (Shotgun) M.Stafford pass short right to T.Riddick to MIN 17 for no gain (C.Greenway).	
2-10-MIN 17	(7:38) (Shotgun) M.Stafford pass short left to A.Boldin to MIN 11 for 6 yards (C.Munnerlyn).	
3-4-MIN 11	(6:54) (Shotgun) M.Stafford pass incomplete short left to M.Jones (T.Waynes).	
4-4-MIN 11	(6:49) M.Prater 29 yard field goal is GOOD, Center-D.Muhlbach, Holder-S.Martin.	
	MIN 7 DET 10, 6 plays, 59 yards, 3:05 drive, 8:15 elapsed	
S.Martin kicks 67 y	ards from DET 35 to MIN -2. C.Patterson to MIN 18 for 20 yards (T.Armbrister).	
Minnesota Vikings	at 6:45, (1st play from scrimmage 6:39)	
1-10-MIN 18	(6:39) (Shotgun) PENALTY on DET, Defensive 12 On-field, 5 yards, enforced at MIN 18 - No Play.	
1-5-MIN 23	(6:39) (Shotgun) J.McKinnon up the middle to MIN 30 for 7 yards (D.Slay).	R8
<u>1-10-MIN 30</u>	(5:54) (Shotgun) S.Bradford pass deep left to R.Ellison to DET 49 for 21 yards (T.Wilson).	P9
1-10-DET 49	(5:00) (Shotgun) S.Bradford pass short right to C.Patterson to DET 48 for 1 yard (D.Slay).	
2-9-DET 48	(4:35) (No Huddle, Shotgun) S.Bradford pass incomplete short middle to K.Rudolph.	
	PENALTY on DET-T. Whitehead, Defensive Pass Interference, 7 yards, enforced at DET 48 - No Play.	
3-9-DET 48	Detroit challenged the pass was not tipped ruling, and the play was REVERSED. (No Huddle, Shotgun) S.Bradford pass incomplete short middle to K.Rudolph (A.Robinson). (4:30) (Shotgun) S.Bradford pass short left to A.Thielen to DET 41 for 7 yards (T.Whitehead).	
4-2-DET 41	(3:45) (Shotgun) S.Bradford pass incomplete short left to A.Thielen (H.Ngata).	
Detroit Lions at 3:	40	
1-10-DET 42	(3:40) Ball re-spotted due to ball flip. D.Washington up the middle to 50 for 8 yards (H.Smith).	
2-2-50	(2:57) (Shotgun) M.Stafford pass incomplete deep left to A.Roberts.	
3-2-50	(2:51) (Shotgun) M.Stafford pass short left to T.Riddick to MIN 49 for 1 yard (E.Kendricks).	
	Timeout #1 by DET at 02:07.	
4-1-MIN 49	(2:07) C.Robinson reported in as eligible. Z.Zenner up the middle to MIN 49 for no gain (B.Robison). Detroit challenged the short of the line to gain ruling, and the play was Upheld. The ruling on the field stands. (Timeout #2 at 02:00.)	
Two-Minute Warni		
Minnesota Vikings		
1-10-MIN 49	(2:00) (Shotgun) S.Bradford pass short left to C.Patterson to MIN 45 for -4 yards (T.Whitehead).	
2-14-MIN 45	(1:26) (Shotgun) S.Bradford pass incomplete short left to A.Thielen (J.Bynes).	
3-14-MIN 45	(1:20) (Shotgun) S.Bradford pass short left to K.Rudolph to 50 for 5 yards (M.Killebrew). Timeout #3 by DET at 01:13.	
4-9-50	(1:13) J.Locke punts 36 yards to DET 14, Center-K.McDermott, fair catch by A.Roberts.	
Detroit Lions at 1:	06	
1-10-DET 14	(1:06) (Shotgun) M.Stafford pass short middle to T.Riddick to DET 25 for 11 yards (C.Munnerlyn).	P11
1-10-DET 25	(:49) (No Huddle, Shotgun) M.Stafford pass short left to M.Jones to DET 37 for 12 yards (T.Waynes).	P12

1-10-DET 37	(:31) (No Huddle) M.Stafford spiked the ball to stop the clock.
2-10-DET 37	$(:\!31) \ (Shotgun) \ M. Stafford \ pass \ short \ right \ to \ A. Roberts \ to \ MIN \ 49 \ for \ 14 \ yards \ (X. Rhodes).$
<u>1-10-MIN 49</u>	(:15) M.Stafford spiked the ball to stop the clock.
2-10-MIN 49	(:15) (Shotgun) M.Stafford pass incomplete deep left to E.Ebron.
3-10-MIN 49	(:10) (Shotgun) M.Stafford pass incomplete short right to A.Boldin.
4-10-MIN 49	(:05) (Shotgun) M.Stafford pass incomplete deep right to G.Tate (A.Sendejo).

END OF QUARTER	Time			irst D	owns		Efficiencies	
	Score Poss	R	P	\mathbf{X}	T	3 Down	4 Down	
Minnesota Vikings	7	6:03	1	1	0	2	0/3	0/1
Detroit Lions	10	8:57	2	5	0	7	2/6	0/2

P13

Third Quarter Play By Play 11/24/2016

MIN elects to Receive, and DET elects to defend the West goal.

S.Martin kicks 65 yards from DET 35 to end zone, Touchback.

willings a	13.00	
1-10-MIN 25	(15:00) (Shotgun) S.Bradford pass short right to A.Thielen to MIN 35 for 10 yards (T.Whitehead).	P10
<u>1-10-MIN 35</u>	(14:24) J.McKinnon right tackle to MIN 37 for 2 yards (N.Lawson; A.Williams).	
	PENALTY on MIN-K.Rudolph, Offensive Holding, 10 yards, enforced at MIN 35 - No Play.	
1-20-MIN 25	(13:53) (Shotgun) S.Bradford pass short left to K.Rudolph to MIN 29 for 4 yards (T.Whitehead).	
2-16-MIN 29	(13:19) (Shotgun) J.McKinnon left end to MIN 36 for 7 yards (R.Bush; A.Williams).	
3-9-MIN 36	(12:47) (Shotgun) S.Bradford pass short left to J.McKinnon to MIN 38 for 2 yards (M.Killebrew).	
4-7-MIN 38	(12:07) J.Locke punts 52 yards to DET 10, Center-K.McDermott. A.Roberts to DET 13 for 3 yards (C.Johnson, C.Patterson).	
Detroit Lions at 11:5	54	

2-8-DET 15 (11:11) (Shotgun) M.Stafford sacked at DET 7 for -8 yards (A.Barr).

3-16-DET 7 (10:28) (Shotgun) M.Stafford pass short left to G.Tate to DET 14 for 7 yards (C.Munnerlyn; A.Sendejo).

4-9-DET 14 (9:53) S.Martin punts 47 yards to MIN 39, Center-D.Muhlbach, fair catch by A.Thielen.

Minnesota Vikings at 9:45

4-2-DET 12	(7:07) K.Forbath 30 yard field goal is GOOD, Center-K.McDermott, Holder-J.Locke.	
3-5-DET 15	(7:48) (Shotgun) S.Bradford pass short middle to M.Asiata to DET 12 for 3 yards (M.Killebrew).	
2-8-DET 18	(8:28) (Shotgun) S.Bradford pass short left to C.Johnson to DET 15 for 3 yards (Q.Diggs).	
1-10-DET 20	(9:08) (Shotgun) J.McKinnon up the middle to DET 18 for 2 yards (T.Whitehead).	
1-10-MIN 39	(9:45) (Shotgun) S.Bradford pass short right to J.McKinnon pushed ob at DET 20 for 41 yards (T.Wilson).	P

P14

R16

MIN 10 DET 10, 5 plays, 49 yards, 2:42 drive, 7:57 elapsed

K.Forbath kicks 67 yards from MIN 35 to DET -2. A.Roberts to DET 22 for 24 yards (A.Harris).

Detroit Lions at 7:03, (1st play from scrimmage 6:57)

1-10-DET 22	(6:57) (Shotgun) M.Stafford pass short middle to A.Boldin to DET 32 for 10 yards (C.Munnerlyn).
<u>1-10-DET 32</u>	(6:19) T.Riddick left end to DET 34 for 2 yards (E.Griffen; A.Sendejo).
2-8-DET 34	(5:35) (Shotgun) M.Stafford pass incomplete short right to A.Boldin.
3-8-DET 34	(5:31) (Shotgun) M.Stafford pass incomplete short left to M.Jones.
4-8-DET 34	(5:27) S.Martin punts 51 yards to MIN 15, Center-D.Muhlbach. A.Thielen to MIN 14 for -1 yards (M.Killebrew, D.Muhlbach).

N

1-10-DET 25

4-6-DE1 34	(3.27) S. Maitin punts 31 yards to Min 13, Center-D. Municoen. A. Inicien to Min 14 for -1 yards (M. Kinebiew, D. Municoen).	
Minnesota Vikings a	nt 5:14	
1-10-MIN 14	(5:14) M.Asiata up the middle to MIN 17 for 3 yards (Q.Diggs).	
2-7-MIN 17	(4:32) Direct snap to J.McKinnon. J.McKinnon left end to MIN 27 for 10 yards (T.Whitehead).	R12
1-10-MIN 27	(3:57) S.Bradford pass short right to A.Thielen to MIN 30 for 3 yards (Q.Diggs).	
2-7-MIN 30	(3:20) S.Bradford pass incomplete short left to R.Ellison.	
	Timeout #1 by MIN at 03:14.	
3-7-MIN 30	(3:14) (Shotgun) S.Bradford pass short left to C.Patterson to MIN 40 for 10 yards (M.Killebrew).	P13
1-10-MIN 40	(2:36) M.Asiata left tackle to MIN 44 for 4 yards (T.Wilson; A.Zettel).	
2-6-MIN 44	(1:53) (Shotgun) S.Bradford pass short right to A.Thielen to DET 47 for 9 yards (D.Slay).	P14
1-10-DET 47	(1:13) C.Patterson left end to DET 25 for 22 yards (G.Quin, R.Bush). Double reverse.	R15

END OF QUARTER		Time	First Downs				Efficiencies	
	Score	Poss	R	P	X	T	3 Down	4 Down
Minnesota Vikings	10	11:02	3	4	0	7	1/3	0/0
Detroit Lions	10	3:58	0	1	0	1	0/2	0/0

(:32) M.Asiata up the middle to DET 10 for 15 yards (R.Bush; G.Quin).

Fourth Quarter Play By Play 11/24/2016

Minnesota	Vikinos	continued

1-10-DET 10	(15:00) (Shotgun) Direct snap to J.McKinnon. J.McKinnon right end to DET 10 for no gain (T.Whitehead).
	PENALTY on MIN-T.Clemmings, Chop Block, 15 yards, enforced at DET 10 - No Play.
1-25-DET 25	(14:34) (Shotgun) S.Bradford pass short middle to A.Thielen to DET 21 for 4 yards (T.Whitehead).
2-21-DET 21	(13:54) (Shotgun) S.Bradford pass short left to M.Asiata pushed ob at DET 16 for 5 yards (G.Quin).
3-16-DET 16	(13:21) (Shotgun) S.Bradford pass short middle to K.Rudolph to DET 10 for 6 yards (T.Whitehead).
4-10-DET 10	(12:41) K.Forbath 28 yard field goal is GOOD, Center-K.McDermott, Holder-J.Locke.

MIN 13 DET 10, 13 plays, 76 yards, 7:36 drive, 2:22 elapsed

K.Forbath kicks 65 yards from MIN 35 to end zone, Touchback.

Detroit	Lions	at	12:38
---------	-------	----	-------

1-10-DET 25	(12:38) M.Stafford sacked at DET 15 for -10 yards (sack split by A.Sendejo and D.Hunter).	
2-20-DET 15	(11:52) (Shotgun) PENALTY on MIN-E.Griffen, Neutral Zone Infraction, 5 yards, enforced at DET 15 - No Play.	
2-15-DET 20	(11:26) (Shotgun) M.Stafford pass incomplete deep right to A.Roberts.	
3-15-DET 20	(11:16) (Shotgun) M.Stafford scrambles right end ran ob at DET 35 for 15 yards (H.Smith).	R15
<u>1-10-DET 35</u>	(10:47) T.Riddick up the middle to DET 38 for 3 yards (A.Barr).	
2-7-DET 38	(10:09) (Shotgun) M.Stafford pass incomplete short left to M.Jones.	
3-7-DET 38	(10:05) (Shotgun) T.Riddick up the middle to DET 41 for 3 yards (A.Sendejo; E.Kendricks).	
4-4-DET 41	(9:26) S.Martin punts 40 yards to MIN 19, Center-D.Muhlbach. A.Thielen to MIN 20 for 1 yard (A.Barnes).	

Minnesota Vikings at 9:17

1-10-MIN 20	(9:17) S.Bradford pass short right to C.Johnson to MIN 29 for 9 yards (N.Lawson).	
2-1-MIN 29	(8:38) (Shotgun) M.Asiata up the middle to MIN 29 for no gain (T.Whitehead). MIN-J.Sirles was injured during the play.	
3-1-MIN 29	(8:10) Z.Kerin reported in as eligible. Z.Line left tackle to MIN 31 for 2 yards (A.Williams; G.Quin).	R17
<u>1-10-MIN 31</u>	(7:23) (Shotgun) PENALTY on MIN-S.Bradford, Delay of Game, 5 yards, enforced at MIN 31 - No Play.	
1-15-MIN 26	(7:01) (Shotgun) S.Bradford pass short right to K.Rudolph pushed ob at MIN 28 for 2 yards (T.Wilson).	
2-13-MIN 28	(6:28) (Shotgun) S.Bradford pass short left to K.Rudolph pushed ob at MIN 38 for 10 yards (T.Whitehead).	
3-3-MIN 38	(5:57) (Shotgun) S.Bradford pass short left to J.McKinnon to MIN 40 for 2 yards (J.Bynes).	
4-1-MIN 40	(5:13) J.Locke punts 57 yards to DET 3, Center-K.McDermott, out of bounds.	

Detroit Lions at 5:02

Detroit Lions at 3.02		
1-10-DET 2	(5:02) (Shotgun) M.Stafford pass short right to G.Tate to DET 9 for 7 yards (X.Rhodes).	
2-3-DET 9	(4:29) T.Riddick right tackle to DET 16 for 7 yards (A.Sendejo; D.Hunter).	R16
<u>1-10-DET 16</u>	(3:51) (Shotgun) M.Stafford pass short right to T.Riddick to DET 18 for 2 yards (E.Kendricks).	
2-8-DET 18	(3:08) (Shotgun) M.Stafford pass incomplete deep right to M.Jones.	
3-8-DET 18	(3:03) (Shotgun) M.Stafford pass short left to A.Boldin to DET 47 for 29 yards (C.Munnerlyn) [D.Hunter].	P17
	Penalty on MIN-C.Munnerlyn, Defensive Holding, declined.	
<u>1-10-DET 47</u>	(2:56) (Shotgun) M.Stafford pass short middle to M.Jones to MIN 38 for 15 yards (T.Waynes).	P18
<u>1-10-MIN 38</u>	(2:13) (Shotgun) M.Stafford pass short right to A.Boldin to MIN 29 for 9 yards (T.Waynes).	
Two-Minute Warning		
2-1-MIN 29	(2:00) (Shotgun) M.Stafford pass incomplete deep right to M.Jones.	
2 1 MIN 20	(1:54) (Shotgun) M Stafford page short right to T Diddigk to MIN 20 for 1 yards (E Vandricks)	

4-2-MIN 30

2-1-MIIN 29	(2:00) (Snotgun) M. Stafford pass incomplete deep right to M. Jones.
3-1-MIN 29	(1:54) (Shotgun) M.Stafford pass short right to T.Riddick to MIN 30 for -1 yards (E.Kendricks).
	Timeout #2 by MIN at 01:49.

(1:49) M.Prater 48 yard field goal is GOOD, Center-D.Muhlbach, Holder-S.Martin.

PENALTY on DET-A.Williams, Offensive Holding, 1 yard, enforced at DET 3.

MIN 13 DET 13, 10 plays, 68 yards, 3:17 drive, 13:15 elapsed

S.Martin kicks 65 yards from DET 35 to end zone, Touchback.

Minnesota Vikings at 1:45

1-10-MIN 25	(1:45) (Shotgun) S.Bradford pass short right to K.Rudolph to MIN 30 for 5 yards (T.Whitehead; J.Bynes).
2-5-MIN 30	(1:21) (No Huddle, Shotgun) S.Bradford pass short left to C.Patterson to MIN 33 for 3 yards (D.Slay) [E.Ansah].
3-2-MIN 33	(:43) (Shotgun) S.Bradford pass short left to J.McKinnon ran ob at MIN 40 for 7 yards (J.Bynes).
	PENALTY on MIN-C.Patterson, Illegal Formation, 5 yards, enforced at MIN 33 - No Play.
3-7-MIN 28	(:38) (Shotgun) S.Bradford pass short right intended for A.Thielen INTERCEPTED by D.Slay at MIN 33. D.Slay to MIN 20 for 13 yards (C.Patterson).

Timeout #3 by MIN at 00:30.

Detroit Lions at 0:30

1-10-MIN 20 $\,$ (:30) M.Stafford kneels to MIN 22 for -2 yards.

Timeout #1 by DET at 00:04.

2-12-MIN 22 (:04) M.Prater 40 yard field goal is GOOD, Center-D.Muhlbach, Holder-S.Martin.

MIN 13 DET 16, 2 plays, -2 yards, 0:30 drive, 15:00 elapsed									
END OF QUARTER Time First Downs Efficiencies									
	Score	Poss	R	P	\mathbf{X}	T	3 Down	4 Down	
Minnesota Vikings	13	7:52	1	0	0	1	1/4	0/0	
Detroit Lions	16	7:08	2	2	0	4	2/4	0/0	

Miscellaneous Statistics Report

Minnesota Vikings vs Detroit Lions 11/24/2016 at Ford Field

Ten Longest Plays for Minnesota Vikings

Yards	Qtr	Play Start	Play Description
41	3	1-10-MIN 39	(9:45) (Shotgun) S.Bradford pass short right to J.McKinnon pushed ob at DET 20 for 41 yards (T.Wilson).
22	3	1-10-DET 47	(1:13) C.Patterson left end to DET 25 for 22 yards (G.Quin, R.Bush). Double reverse.
21	2	1-10-MIN 30	(5:54) (Shotgun) S.Bradford pass deep left to R.Ellison to DET 49 for 21 yards (T.Wilson).
18	1	1-10-MIN 48	(4:52) (Shotgun) S.Bradford pass short middle to K.Rudolph to DET 34 for 18 yards (Q.Diggs) [K.Hyder].
15	3	1-10-DET 25	(:32) M.Asiata up the middle to DET 10 for 15 yards (R.Bush; G.Quin).
10	3	1-10-MIN 25	(15:00) (Shotgun) S.Bradford pass short right to A.Thielen to MIN 35 for 10 yards (T.Whitehead).
10	3	2-7-MIN 17	(4:32) Direct snap to J.McKinnon. J.McKinnon left end to MIN 27 for 10 yards (T.Whitehead).
10	3	3-7-MIN 30	(3:14) (Shotgun) S.Bradford pass short left to C.Patterson to MIN 40 for 10 yards (M.Killebrew).
10	4	2-13-MIN 28	(6:28) (Shotgun) S.Bradford pass short left to K.Rudolph pushed ob at MIN 38 for 10 yards (T.Whitehead).
9	1	2-9-DET 14	(1:17) (Shotgun) S.Bradford pass short left to K.Rudolph pushed ob at DET 5 for 9 yards (Q.Diggs).

Ten Longest Plays for Detroit Lions

Yards	Qtr	Play Start	Play Description
41	2	1-10-DET 30	(9:50) (Shotgun) M.Stafford pass deep left to G.Tate to MIN 29 for 41 yards (H.Smith).
29	4	3-8-DET 18	(3:03) (Shotgun) M.Stafford pass short left to A.Boldin to DET 47 for 29 yards (C.Munnerlyn) [D.Hunter].
20	1	1-10-MIN 49	(11:37) M.Stafford pass short left to M.Jones pushed ob at MIN 29 for 20 yards (H.Smith) [L.Joseph].
18	2	3-3-DET 27	(14:17) (Shotgun) M.Stafford pass short middle to G.Tate pushed ob at DET 45 for 18 yards (A.Sendejo).
15	4	3-15-DET 20	(11:16) (Shotgun) M.Stafford scrambles right end ran ob at DET 35 for 15 yards (H.Smith).
15	4	1-10-DET 47	(2:56) (Shotgun) M.Stafford pass short middle to M.Jones to MIN 38 for 15 yards (T.Waynes).
14	2	2-10-DET 37	(:31) (Shotgun) M.Stafford pass short right to A.Roberts to MIN 49 for 14 yards (X.Rhodes).
12	1	2-8-DET 39	(12:20) (Shotgun) T.Riddick up the middle to MIN 49 for 12 yards (H.Smith).
12	2	1-10-MIN 29	(9:03) T.Riddick up the middle to MIN 17 for 12 yards (T.Waynes; L.Joseph).
12	2	1-10-DET 25	(:49) (No Huddle, Shotgun) M.Stafford pass short left to M.Jones to DET 37 for 12 yards (T.Waynes).

Touchdown S	Scoring Information	Offense	Defense	Special Teams	
VISITOR	Minnesota Vikings	1	0	0	
HOME	Detroit Lions	1	0	0	
Player Scoring Information					

Club	Player	TD	Rush TD	Rec K TD	O TD	Punt In TD	t TD	Fum TD	Misc TD	FG	XP		2Pt Rec	-	Points
MIN	K.Forbath	0	0	0	0	0	0	0	0	2	1	0	0	0	7
MIN	M.Asiata	0	1	0	0	0	0	0	0	0	0	0	0	0	6
DET	M.Prater	0	0	0	0	0	0	0	0	3	1	0	0	0	10
DFT	A.Boldin	0	0	1	0	0	0	0	0	0	0	0	0	0	6

Possession Detail	First H	alf	Second	Half	Game		
	Visitor	Home	Visitor	Home	Visitor	Home	
Largest Lead	0	7	3	3	3	7	
Drives Leading	0	2	1	1	1	3	
Time of Possession Leading	0:00	2:46	4:15	2:09	4:15	4:55	
Largest Deficit	-7	0	-3	-3	-7	-3	
Drives Trailing	3	0	2	2	5	2	
Time of Possession Trailing	10:33	0:00	5:48	6:38	16:21	6:38	
Times Score Tied Up		1		2		3	
Lead Changes		2		2		4	

Playtime Percentage

Percent of playtime per player on offense, defense and special teams

	Percent of playtime per player on offense, defense and special teams Minnesota Vikings Detroit Lions										
	Offense Defense		Defense	Special Teams				Offense	Defense	efense Special Teams	
A Boone	G	59 100%		3	13%	R Reiff	Т	61 100%		4	17%
B Fusco	G	59 100%		3	13%	L Warford	G	61 100%		4	17%
T Clemmings	Т	59 100%		3	13%	T Swanson	С	61 100%		4	17%
S Bradford	QB	59 100%				T Decker	Т	61 100%		4	17%
A Thielen	WR	56 95%		4	17%	M Stafford	QB	61 100%			
K Rudolph	TE	52 88%		3	13%	M Jones	WR	59 97%			
J Sirles	Т	51 86%		3	13%	G Tate	WR	51 84%			
N Easton	С	43 73%		2	9%	E Ebron	TE	49 80%			
J McKinnon	RB	37 63%				T Riddick	RB	48 79%			
C Patterson	WR	34 58%		8	35%	A Boldin	WR	45 74%			
L Treadwell	WR	34 58%		3	13%	G Glasgow	С	34 56%		4	17%
R Ellison	TE	24 41%		3	13%	L Tomlinson	G	27 44%		4	17%
M Asiata	RB	23 39%		6	26%	M Mulligan	TE	19 31%		8	35%
C Johnson	WR	22 37%		15	65%	A Roberts	WR	16 26%		8	35%
J Berger	С	17 29%		1	4%	D Washington	RB	13 21%			
W Beavers	G	8 14%				M Burton	FB	2 3%		4	17%
Z Line	FB	6 10%		11	48%	Z Zenner	RB	1 2%		16	70%
J Wright	WR	5 8%				C Harbor	TE	1 2%		13	57%
Z Kerin	G	1 2%				C Robinson	Т	1 2%		4	17%
A Sendejo	SS		61 100%	9	39%	T Whitehead	LB		59 100%	3	13%
T Waynes	CB		61 100%	8	35%	G Quin	FS		59 100%	3	13%
A Barr	LB		61 100%	5	22%	D Slay	СВ		59 100%	2	9%
H Smith	FS		61 100%	4	17%	N Lawson	СВ		51 86%	6	26%
X Rhodes	CB		60 98%	5	22%	T Wilson	SS		42 71%	4	17%
E Griffen	DE		55 90%	5	22%	J Bynes	LB		39 66%	7	30%
C Munnerlyn	CB		51 84%			H Ngata	DT		39 66%	3	13%
B Robison	DE		50 82%	4	17%	K Hyder	DE		39 66%		13 70
D Hunter	DE		39 64%	1	4%	Q Diggs	СВ		37 63%	8	35%
T Johnson	DT		35 57%	4	17%	E Ansah	DE		35 59%	Ü	3370
L Joseph	NT		33 54%	2	9%	D Taylor	DE		34 58%	3	13%
E Kendricks	LB		32 52%			R Bush	SS		33 56%	8	35%
S Stephen	NT		30 49%	7	30%	A Robinson	DT		30 51%	3	13%
C Greenway	LB		29 48%	5	22%	T Walker	DT		20 34%	3	13%
A Cole	LB		10 16%	17	74%	S Charles	DT		20 31%	3	13 70
J Kearse	SS		2 3%	15	65%	A Zettel	DE		18 31%	4	17%
M Alexander	СВ		1 2%	7	30%	A Williams	LB		16 27%	11	48%
K Brothers	LB			15	65%	M Killebrew	SS		9 15%	19	83%
A Harris	FS			15	65%	B Copeland	DE		7 12%	16	70%
J Trattou	DE			13	57%	J Banks	СВ		4 7%	10	4%
E Robinson	LB			11	48%				7 770		
E Lamur	LB			8	35%	T Armbrister J Bademosi	LB CB			19 16	83% 70%
J Locke	P			7	30%		СВ				
K McDermott	LS			7	30%	A Barnes	Р			13	57%
K Forbath	K			7	30%					12	52% 25%
D Morgan	TE			4	17%	D Muhlbach	LS			8	35%

M Prater K 4 17%