



WEDNESDAY, DECEMBER 28

Media Check-In at Blue Gate and 8:15 a.m. Media Workroom Opens 9:00-9:15 a.m. **Bill Belichick Press Conference** 12:00-12:45 p.m. Player Availability (Open Locker Room) Tom Brady Media Availability Devin McCourty Media Availability Approx. 1:05 p.m. Media Availability at Practice **Dolphins Conference Calls** 11:40 a.m. Adam Gase TRD **Dolphins Player**

THURSDAY, DECEMBER 29

11:00 a.m. Media Check-In at Blue Gate and Media Workroom Opens 11:45 am.-12:30 p.m. Player Availability (Open Locker Room) Approx. 12:45 p.m. Media Availability at Practice

FRIDAY, DECEMBER 30

Media Check-In at Blue Gate and 8:30 a.m. Media Workroom Opens 9:15-9:30 a.m. **Bill Belichick Press Conference** Media Availability at Practice Approx. 11:35 a.m. Player Availability (Open Locker Room) Approx. 1:30 p.m.

SATURDAY, DECEMBER 31

Team Travel to Miami - No Media Availability

SUNDAY, JANUARY 1

1:00 p.m.

2016 PATRIOTS SCHEDULE

Patriots at Miami Dolpjins

REGULAR SEASON (13-2)		
Sun., Sept. 11	at Arizona	23-21	W
Sun., Sept. 18	Miami	31-24	W
Thu., Sept. 22	Houston	27-0	W
Sun., Oct. 2	Buffalo	0-16	L
Sun., Oct. 9	at Cleveland	33-13	W
Sun., Oct. 16	Cincinnati	35-17	W
Sun., Oct. 23	at Pittsburgh	27-16	W
Sun., Oct. 30	at Buffalo	41-25	W
Sun., Nov. 6	BYE WEEK		
Sun., Nov. 13	Seattle	24-31	L
Sun., Nov. 20	at San Francisco	30-17	W
Sun., Nov. 27	at N.Y. Jets	22-17	W
Sun., Dec. 4	Los Angeles	26-10	W
Mon., Dec. 12	Baltimore	30-23	W
Sun., Dec. 18	at Denver	16-3	W
Sat., Dec 24	N.Y. Jets	41-3	W
Sun., Jan. 1	at Miami	1:00 p.m.	CBS

*Game time and network subject to possible flexible scheduling adjustment

2016 AFC EAST STANDINGS

TEAM	W	L	Т	PCT.	PF	PA			
Y-NEW ENGLAND	13	2	0	.867	406	236			
X-Miami Dolphins	10	5	0	.667	349	345			
Buffalo Bills	7	8	0	.467	389	348			
New York Jets	4	11	0	.267	245	399			
Y-Clinched Division X-Clinched Playoff Spot									

GILLETTE STADIUM • ONE PATRIOT PLACE • FOXBOROUGH, MA 02035

TEL: 508-384-9105 • FAX: 508-543-9053 PATRIOTS.COM • HTTP://MEDIA.PATRIOTS.COM Dallas New England 2001 San Francisco 1990 1989 San Francisco San Francisco 1984

FK LIGHTS

PAGE 25: The New England Patriots have compiled the NFL's best intra-division record since 2001.

- PAGE 33: Bill Belichick looks for his NFL-record extending fifth 14-win season
- PAGE 36: In Miami, Tom Brady can pass Dan Marino for fourth place on the NFL's all-time passing yards list.

MEDIA CONTACTS

PATRIOTS MEDIA RELATIONS OFFICE: 508-384-4203

Stacey James, Vice President of Media Relations, staceyj@patriots.com, 508-326-6868 Aaron Salkin, Director of Media Relations, aarons@patriots.com, 508-326-6870 Michael Jurovaty, Asst. Director of Media Relations, mjurovaty@patriots.com, 508-326-6187 Cecily Faenza, Social Media Manager, cecilyf@patriots.com, 774-254-7917 Mark Robbins, Media Relations Coordinator, markr@patriots.com, 508-431-7175



MOST NO. 1 SEEDS OVERALL (SINCE 1975)

GAME SUMMARY NEW ENGLAND PATRIOTS (13-2) at MIAMI DOLPHINS (10-5)

Sunday Jan. 1, 2017 • Hard Rock Stadium (64,500) • 1:00 p.m. ET

The New England Patriots can clinch the top seed in the AFC playoff field with a victory this Sunday over Miami or a loss by the Oakland Raiders. The Patriots have earned five number one seeds (2014, 2011, 2010, 2007 and 2003). They are currently tied with Denver (5) with the most top seeds since the current playoff format was instituted in 1990.

New England enters this week with a 7-0 road record and will be looking to finish with a perfect road record for the second time in team history. The 2007 Patriots team finished with an 8-0 road record.

BROADCAST INFORMATION

TELEVISION: This week's game will be broadcast by CBS and can be seen locally on WBZ-TV Channel 4 in Boston. Ian Eagle will handle play-by-play duties with Dan Fouts as the color analyst. Evan Washburn will work the sidelines. The game will be produced by Mark Wolff and directed by Bob Fishman.

LOCAL RADIO: 98.5 FM, The Sports Hub, is the flagship station for the Patriots Radio Network. Play-by-play broadcaster Bob Socci will call the action along with former Patriots quarterback Scott Zolak, who will provide color analysis. Produced by Marc Cappello.

PATRIOTS SEEK TOP SEED IN THE AFC

The Patriots have earned five number one seeds (2014, 2011, 2010, 2007 and 2003) in the postseason since 1990. The NFL began playoff seeding in 1975 and the current playoff format was instituted in 1990.

MOST NO. 1 SEEDS IN THE PLAYOFF FIELD

season with a perfect 8-0 mark in road games.

Team

St. Louis

New England Denver Pittsburah San Francisco Dallas

PATS

(SINCE 1990) 5 5 4

4

4

New England enters Week 17 with a 7-0 record on the road. With a win at Miami on Sunday, the Patriots will become just the seventh team in NFL history to finish the regular

NFL TEAMS THAT HAVE FINISHED WITH AN 8-0 ROAD RECORD

San Francisco Denver Dallas Pittsburah New England

> 2014 2007

Oakland

TAKE AIM AT PERFECT ROAD RECORD



2016 OFFENSIVE STATISTICS

WON 13, LOST 2			* RUSHING	No. Yds Avg Long TD
09/11 W 23-21	at Arizona		Blount	285 1110 3.9 44 17
09/18 W 31-24 09/22 W 27- 0	Miami Houston	66,829	J. White	53 235 4.4 15 0 37 157 4.2 16 0
10/02 L 0-16	Buffalo		Brissett	16 83 5.2 27t 1
10/09 W 33-13	at Cleveland	67,431		27 58 2.1 15 0
10/16 W 35-17	Cincinnati		Edelman	11 51 4.6 9 0
10/23 W 27-16	at Pittsburgh		Foster	7 24 3.4 7 0
10/30 W 41-25	at Buffalo	70,442	Bennett	2 10 5.0 6 0
11/13 L 24-31	Seattle	66,829	Hogan	3 9 3.0 6 0
11/20 W 30-17	at San Francisc		Garoppolo	10 6 0.6 10 0
11/27 W 22-17	at New York Jet		Slater	1 5 5.0 5 0
12/04 W 26-10	Los Angeles		Bolden	1 4 4.0 4 0
12/12 W 30-23	Baltimore	66,829		453 1752 3.9 44 18 345 1342 3.9 45 6
12/18 W 16- 3 12/24 W 41- 3	at Denver		OPPONENTS * RECEIVING	
12/24 W 41- 3 01/01	New York Jets at Miami	00,029	- RECEIVING Edelman	No. Yds Avg Long TD 90 955 10.6 35 2
01/01	N.E.	000	J. White	56 530 9.5 61 5
TOTAL FIRST DOWN		Opp. 278	Bennett	52 668 12.8 58 6
Rushing	101	78	Hogan	34 653 19.2 79t 4
Passing	191	177	Floyd LG	34 452 13.3 39 4
Penalty	37	23	Floyd TM	1 6 6.0 6 0
3rd Down: Made		69/194	Mitchell	32 401 12.5 56t 4
3rd Down Pct.	45.1	35.6	R. Gronkowski	25 540 21.6 53t 3
4th Down: Made	/Att 8/12	7/18	Amendola	23 243 10.6 32 4
4th Down Pct.	66.7	38.9	Lewis	15 90 6.0 16 0
POSSESSION AVG.	31:13	28:47	Blount	7 38 5.4 16 0
TOTAL NET YARDS	5784	4943	Develin	3 18 6.0 13 0
Avg. Per Game	385.6	329.5	Whalen LG	2 22 11.0 12 0
Total Plays	993	941	Bolden	2 15 7.5 13 0
Avg. Per Play	5.8	5.3	Lengel LG	1 18 18.0 18t 1
NET YARDS RUSHIN		1342	Lengel TM	1 18 18.0 18t 1
Avg. Per Game	116.8	89.5	Garoppolo	1 3 3.0 3 0
Total Rushes	453	345	Foster	1 2 2.0 2 0
NET YARDS PASSIN		3601 240.1	TEAM OPPONENTS	343 4180 12.2 79t 29 344 3828 11.1 66 19
Avg. Per Game	268.8			
Sacked/Yards L		34/227	* INTERCEPTIONS	No. Yds Avg Long TD
Gross Yards	4180 ns 516/343	3828	Butler	$\begin{array}{cccccccccccccccccccccccccccccccccccc$
Att./Completio		562/344	Collins TM	$\begin{array}{cccccccccccccccccccccccccccccccccccc$
Completion Pct Had Intercepte		61.2 12	Ryan Chung	1 40 40.0 40 0 1 4 4.0 4 0
PUNTS/AVERAGE	69/44.5	75/45.8	Harmon	1 0 0.0 0 0
NET PUNTING AVG.	69/41.3	75/41.1	McCourty	1 0 0.0 0 0
PENALTIES/YARDS	86/755	104/857	Rowe	1 0 0.0 0 0
FUMBLES/BALL LOS		23/9	Van Noy LG	1 0 0.0 0 0
TOUCHDOWNS	47	25	Van Noy TM	1 0 0.0 0 0
Rushing	18	6	TEAM	12 109 9.1 46 0
Passing	29	19	OPPONENTS	2 16 8.0 14 0
Returns	0	0	* PUNTING	No. Yds Avg Net TB In Lg B
* SCORE BY PERIC	DS Q1 Q2 Q3	Q4 OT PTS	Allen	69 3071 44.5 41.3 5 23 57 0
TEAM	116 106 99	85 0 406	TEAM	69 3071 44.5 41.3 5 23 57 0
OPPONENTS	32 70 54	80 0 236	OPPONENTS	75 3433 45.8 41.1 2 24 76 0
	D-Ru-Pa-Rt K-PAT		* PUNT RETURNS	Ret FC Yds Avg Long TD
		25/29 0 118		· · ·
				18 7 121 6.7 30 0
	7 17 0 0		Edelman	18 7 121 6.7 30 0 14 5 135 9.6 23 0
	6 0 6 0	0 36	Edelman C. Jones	18 7 121 6.7 30 0 14 5 135 9.6 23 0 11 3 46 4.2 13 0
J. White	6060 5050	0 36 0 30	Edelman C. Jones Chung	18 7 121 6.7 30 0 14 5 135 9.6 23 0 11 3 46 4.2 13 0 1 1 7 7.0 7 0
J. White Amendola	6 0 6 0 5 0 5 0 4 0 4 0	0 36 0 30 0 24	Edelman C. Jones Chung TEAM	$\begin{array}{cccccccccccccccccccccccccccccccccccc$
J. White Amendola Floyd LG	6 0 6 0 5 0 5 0 4 0 4 0 4 0 4 0	0 36 0 30 0 24 0 24	Edelman C. Jones Chung TEAM OPPONENTS	$\begin{array}{cccccccccccccccccccccccccccccccccccc$
J. White Amendola Floyd LG Hogan	$\begin{array}{cccccccccccccccccccccccccccccccccccc$	0 36 0 30 0 24 0 24 0 24	Edelman C. Jones Chung TEAM OPPONENTS * KICKOFF RETURNS	18 7 121 6.7 30 0 14 5 135 9.6 23 0 11 3 46 4.2 13 0 1 1 7 7.0 7 0 44 16 309 7.0 30 0 25 19 120 4.8 18 0 No. Xds Avg Long TD
J. White Amendola Floyd LG Hogan Mitchell	$\begin{array}{cccccccccccccccccccccccccccccccccccc$	0 36 0 30 0 24 0 24 0 24 0 24	Edelman C. Jones Chung TEAM OPPONENTS * KICKOFF RETURNS C. Jones	18 7 121 6.7 30 0 14 5 135 9.6 23 0 11 3 46 4.2 13 0 1 1 7 7.0 7 0 44 16 309 7.0 30 0 25 19 120 4.8 18 0 No. Yds Avg Long TD 8 180 22.5 43 0
J. White Amendola Floyd LG Hogan Mitchell R. Gronkowski	$\begin{array}{cccccccccccccccccccccccccccccccccccc$	0 36 0 30 0 24 0 24 0 24 0 24 0 24 0 24	Edelman C. Jones Chung TEAM OPPONENTS * KICKOFF RETURNS C. Jones Amendola	18 7 121 6.7 30 0 14 5 135 9.6 23 0 11 3 46 4.2 13 0 1 1 7 7.0 7 0 44 16 309 7.0 30 0 25 19 120 4.8 18 0 No. Yds Avg Long TD 8 180 0 5 129 25.8 73 0 0 5 129 25.8 73 0
J. White Amendola Floyd LG Hogan Mitchell R. Gronkowski Edelman	$\begin{array}{cccccccccccccccccccccccccccccccccccc$	0 36 0 30 0 24 0 24 0 24 0 24 0 24 0 18 0 12	Edelman C. Jones Chung TEAM OPPONENTS * KICKOFF RETURNS C. Jones Amendola Whalen LG	$\begin{array}{cccccccccccccccccccccccccccccccccccc$
J. White Amendola Floyd LG Hogan Mitchell R. Gronkowski Edelman Brissett	$\begin{array}{cccccccccccccccccccccccccccccccccccc$	0 36 0 30 0 24 0 24 0 24 0 24 0 24 0 24 0 18 0 12 0 6	Edelman C. Jones Chung TEAM OPPONENTS * KICKOFF RETURNS C. Jones Amendola	18 7 121 6.7 30 0 14 5 135 9.6 23 0 11 3 46 4.2 13 0 1 1 7 7.0 7 0 44 16 309 7.0 30 0 25 19 120 4.8 18 0 No. Yds Avg Long TD 8 180 22.5 43 0 5 129 25.8 73 0 0 120 13 0
J. White Amendola Floyd LG Hogan Mitchell R. Gronkowski Edelman Brissett Lengel LG	$\begin{array}{cccccccccccccccccccccccccccccccccccc$	$\begin{array}{cccc} 0 & 36 \\ 0 & 30 \\ 0 & 24 \\ 0 & 24 \\ 0 & 24 \\ 0 & 24 \\ 0 & 18 \\ 0 & 12 \\ 0 & 6 \\ 0 & 6 \end{array}$	Edelman C. Jones Chung TEAM OPPONENTS ★ KICKOFF RETURNS C. Jones Amendola Whalen LG Edelman	$ \begin{array}{cccccccccccccccccccccccccccccccccccc$
J. White Amendola Floyd LG Hogan Mitchell R. Gronkowski Edelman Brissett Lengel LG Lengel TM		$\begin{array}{cccc} 0 & 36 \\ 0 & 30 \\ 0 & 24 \\ 0 & 24 \\ 0 & 24 \\ 0 & 24 \\ 0 & 18 \\ 0 & 12 \\ 0 & 6 \\ 0 & 6 \\ 0 & 6 \end{array}$	Edelman C. Jones Chung TEAM OPPONENTS * KICKOFF RETURNS C. Jones Amendola Whalen LG Edelman Slater	$\begin{array}{cccccccccccccccccccccccccccccccccccc$
J. White Amendola Floyd LG Hogan Mitchell R. Gronkowski Edelman Brissett Lengel LG Lengel TM M. Brown		$\begin{array}{cccc} 0 & 36 \\ 0 & 30 \\ 0 & 24 \\ 0 & 24 \\ 0 & 24 \\ 0 & 24 \\ 0 & 18 \\ 0 & 12 \\ 0 & 6 \\ 0 & 6 \\ 0 & 6 \\ 1 & 2 \end{array}$	Edelman C. Jones Chung TEAM OPPONENTS KICKOFF RETURNS C. Jones Amendola Whalen LG Edelman Slater Develin	$\begin{array}{cccccccccccccccccccccccccccccccccccc$
J. White Amendola Floyd LG Hogan Mitchell R. Gronkowski Edelman Brissett Lengel LG Lengel TM M. Brown Hightower		$\begin{array}{cccc} 0 & 36 \\ 0 & 30 \\ 0 & 24 \\ 0 & 24 \\ 0 & 24 \\ 0 & 24 \\ 0 & 18 \\ 0 & 12 \\ 0 & 6 \\ 0 & 6 \\ 0 & 6 \\ 1 & 2 \end{array}$	Edelman C. Jones Chung TEAM OPPONENTS * KICKOFF RETURNS C. Jones Amendola Whalen LG Edelman Slater Develin McCourty J. White	$\begin{array}{cccccccccccccccccccccccccccccccccccc$
J. White Amendola Floyd LG Hogan Mitchell R. Gronkowski Edelman Brissett Lengel LG Lengel TM M. Brown Hightower TEAM 4 OPPONENTS 2	$\begin{array}{cccccccccccccccccccccccccccccccccccc$	$\begin{array}{cccccccccccccccccccccccccccccccccccc$	Edelman C. Jones Chung TEAM OPPONENTS * KICKOFF RETURNS C. JONES Amendola Whalen LG Edelman Slater Develin McCourty J. White Foster	$\begin{array}{cccccccccccccccccccccccccccccccccccc$
J. White Amendola Floyd LG Hogan Mitchell R. Gronkowski Edelman Brissett Lengel LG Lengel LG Lengel TM M. Brown Hightower TEAM 4 OPPONENTS 2 2-Pt Conv: TM 0-		$\begin{array}{ccccccc} 0 & 36 \\ 0 & 30 \\ 0 & 24 \\ 0 & 24 \\ 0 & 24 \\ 0 & 24 \\ 0 & 18 \\ 0 & 12 \\ 0 & 6 \\ 0 & 6 \\ 0 & 6 \\ 1 & 2 \\ 1 & 2 \\ 25/29 & 3 & 406 \\ 21/29 & 0 & 236 \end{array}$	Edelman C. Jones Chung TEAM OPPONENTS KICKOFF RETURNS C. Jones Amendola Whalen LG Edelman Slater Develin McCourty J. White Foster Lewis TEAM	$ \begin{array}{cccccccccccccccccccccccccccccccccccc$
J. White Amendola Floyd LG Hogan Mitchell R. Gronkowski Edelman Brissett Lengel LG Lengel TM M. Brown Hightower TEAM 4 OPPONENTS 2 2-Pt Conv: TM 0- SACKS: Flowers 7		0 36 0 30 0 24 0 24 0 24 0 18 0 12 0 6 0 6 1 2 25/29 3 406 21/29 0 236 4,	Edelman C. Jones Chung TEAM OPPONENTS * KICKOFF RETURNS C. Jones Amendola Whalen LG Edelman Slater Develin McCourty J. White Foster Lewis TEAM OPPONENTS	$\begin{array}{cccccccccccccccccccccccccccccccccccc$
J. White Amendola Floyd LG Hogan Mitchell R. Gronkowski Edelman Brissett Lengel LG Lengel TM M. Brown Hightower TEAM 4 OPPONENTS 2 2-Pt Conv: TM 0- SACKS: Flowers 7 Ninkovich 4, M.	6 0 6 0 5 0 5 0 4 0 4 0 4 0 4 0 4 0 4 0 4 0 4 0 2 0 2 0 1 1 0 0 1 0 1 0 1 0 1 0 1 0 1 0 0 0 0 0 7 18 29 0 43/46 5 6 19 0 21/22 1, OPP 1-3 , Sheard 5, Long Brown 3, Hightow	0 36 0 30 0 24 0 24 0 24 0 18 0 12 0 6 0 6 1 2 2 5/29 3 406 21/29 0 236 4, er 2.5,	Edelman C. Jones Chung TEAM OPPONENTS * KICKOFF RETURNS C. Jones Amendola Whalen LG Edelman Slater Develin McCourty J. White Foster Lewis TEAM OPPONENTS * FIELD GOALS	18 7 121 6.7 30 0 14 5 135 9.6 23 0 11 3 46 4.2 13 0 11 3 46 4.2 13 0 11 1 7 7.0 7 0 44 16 309 7.0 30 0 25 19 120 4.8 18 0 No. Yds Avg Long TD 8 180 22.5 43 0 5 129 25.8 73 0 4 56 14.0 25 0 3 44 14.7 19 0 3 52 17.3 19 0 2 20 10.0 14 0 2 9 4.5 9 0 2 28 14.0 18 0 1 30 30.0 30 0 1 30 30.0 23 0
J. White Amendola Floyd LG Hogan Mitchell R. Gronkowski Edelman Brissett Lengel LG Lengel TM M. Brown Hightower TEAM 4 OPPONENTS 2 2-Pt Conv: TM 0- SACKS: Flowers 7 Ninkovich 4, M.		0 36 0 30 0 24 0 24 0 24 0 18 0 12 0 6 0 6 1 2 2 5/29 3 406 21/29 0 236 4, er 2.5,	Edelman C. Jones Chung TEAM OPPONENTS * KICKOFF RETURNS C. Jones Amendola Whalen LG Edelman Slater Develin McCourty J. White Foster Lewis TEAM OPPONENTS * FIELD GOALS	$ \begin{array}{c ccccccccccccccccccccccccccccccccccc$
J. White Amendola Floyd LG Hogan Mitchell R. Gronkowski Edelman Brissett Lengel LG Lengel TM M. Brown Hightowr TEAM 4 OPPONENTS 2 2-Pt Conv: TM 0- SACKS: Flowers 7 Ninkovich 4, M. Branch 1, 5, Butl McClellin 1, Rya	6 0 6 0 5 0 5 0 4 0 4 0 1 0 1 0 1 0 0 1 0 0 1 0 1 0 1 0 0 1 0 1 0 1 0 1 0 0 1 0 1 0 1 0 1 0 0 1 0 0 1 0 1 0 1 0 0 0 0 0 0	0 36 0 30 0 24 0 24 0 24 0 24 0 18 0 12 0 6 0 6 0 6 1 2 25/29 3 406 21/29 0 236 4, er 2.5, ollins TM 1,,	Edelman C. Jones Chung TEAM OPPONENTS * KICKOFF RETURNS C. Jones Amendola Whalen LG Edelman Slater Develin McCourty J. White Foster Lewis TEAM OPPONENTS * FIELD GOALS Gostkowski	$ \begin{array}{cccccccccccccccccccccccccccccccccccc$
J. White Amendola Floyd LG Hogan Mitchell R. Gronkowski Edelman Brissett Lengel LG Lengel TM M. Brown Hightower TEAM 4 OPPONENTS 2 2-Pt Conv: TM 0- SACKS: Flowers 7 Ninkovich 4, M. Branch 1.5, Butl McClellin 1, Rya	6 0 6 0 5 0 5 0 4 0 4 0 4 0 4 0 4 0 4 0 4 0 4 0 2 0 2 0 1 1 0 0 1 0 1 0 1 0 1 0 1 0 1 0 1 0 1 0 7 18 29 0 43/46 5 6 19 0 21/22 1, OPP 1-3 , Sheard 5, Long Brown 3, Hightow er 1, Chung 1, C n Noy TM 1, TM 3	0 36 0 30 0 24 0 24 0 24 0 18 0 12 0 6 0 6 1 2 25/29 3 406 21/29 0 236 4, er 2.5, ollins TM 1, , 4, OPP 24	Edelman C. Jones Chung TEAM OPPONENTS * KICKOFF RETURNS C. Jones Amendola Whalen LG Edelman Slater Develin McCourty J. White Foster Lewis TEAM OPPONENTS * FIELD GOALS Gostkowski TEAM OPPONENTS	$\begin{array}{c ccccccccccccccccccccccccccccccccccc$
J. White Amendola Floyd LG Hogan Mitchell R. Gronkowski Edelman Brissett Lengel LG Lengel TM M. Brown Hightower TEAM 4 OPPONENTS 2 2-Pt Conv: TM 0- SACKS: Flowers 7 Ninkovich 4, M. Branch 1.5, Butl McClellin 1, Rya Van Noy LG 1, Va FUM/LOST: Brady	6 0 6 0 5 0 5 0 4 0 4 0 4 0 4 0 4 0 4 0 3 0 3 0 2 0 2 0 1 1 0 0 1 0 1 0 1 0 0 1 0 0 1 0 0 1 0 1 0 1 0 1 0 0 1 0 1 0 1 0 1 0 1 0 1 0 1 0 0 1 0 1 0 1 0 1 0 1 0 1 0 1 0 1 0 1 0 1 0 1 0 0 1 0 1 0 1	0 36 0 30 0 24 0 24 0 24 0 24 0 18 0 12 0 6 0 6 1 2 1 2 25/29 3 406 21/29 0 236 4, er 2.5, ollins TM 1, , 4, OPP 24 1,	Edelman C. Jones Chung TEAM OPPONENTS * KICKOFF RETURNS C. Jones Amendola Whalen LG Edelman Slater Develin McCourty J. White Foster Lewis TEAM OPPONENTS Gostkowski TEAM OPPONENTS Gostkowski: (476,533	$\begin{array}{c ccccccccccccccccccccccccccccccccccc$
J. White Amendola Floyd LG Hogan Mitchell R. Gronkowski Edelman Brissett Lengel LG Lengel TM M. Brown Hightowr TEAM 4 OPPONENTS 2 2-Pt Conv: TM 0- SACKS: Flowers 7 Ninkovich 4, M. Branch 1.5, Butl McClellin 1, Rya Van Noy LG 1, Va FUM/LOST: Brady	6 0 6 0 5 0 5 0 4 0 4 0 1 0 1 0 1 0 0 0	0 36 0 30 0 24 0 24 0 24 0 24 0 18 0 6 0 6 1 2 25/29 3 406 21/29 0 236 4, er 2.5, ollins TM 1, , 4, OPP 24 1, man 3/2,	Edelman C. Jones Chung TEAM OPPONENTS KICKOFF RETURNS C. Jones Amendola Whalen LG Edelman Slater Develin McCourty J. White Foster Lewis TEAM OPPONENTS FIELD GOALS Gostkowski TEAM OPPONENTS Gostkowski (47G,53 Gostkowski (47G,53 Gostkowski (47G,53) Gostkowski	$\begin{array}{c ccccccccccccccccccccccccccccccccccc$
J. White Amendola Floyd LG Hogan Mitchell R. Gronkowski Edelman Brissett Lengel LG Lengel TM M. Brown Hightower TEAM 4 OPPONENTS 2 2-Pt Conv: TM 0- SACKS: Flowers 7 Ninkovich 4, M. Branch 1.5, Butl McClellin 1, Rya Van Noy LG 1, Va Fundy LOST: Brady Amendola 3/1, Br	6 0 6 0 5 0 5 0 4 0 4 0 2 0 2 0 1 1 0 0 1 0 1 0 1 0 1 0 1 0 1 0 1 0 1 0 7 18 29 0 43/46 5 6 19 0 21/22 1, OPP 1-3 , Sheard 5, Long Brown 3, Hightow er 1, Chung 1, C n, Valentine 1 n Noy TM 1, TM 3 5/0, C. Jones 5/ issett 3/1, Edel ppolo 2/1, Slate	0 36 0 30 0 24 0 24 0 24 0 24 0 18 0 6 0 6 1 2 25/29 3 406 21/29 0 236 4, er 2.5, ollins TM 1, , 4, OPP 24 1, man 3/2,	Edelman C. Jones Chung TEAM OPPONENTS * KICKOFF RETURNS C. Jones Amendola Whalen LG Edelman Slater Develin McCourty J. White Foster Lewis TEAM OPPONENTS * FIELD GOALS Gostkowski TEAM OPPONENTS Gostkowski (476,533 (50N,31G) (466,31G) (296,466,455) (506,41G) (286,466,455) (506,41G) (286,466,455) (507,41G) (286,466,455) (507,41G) (286,466,455) (507,41G) (286,486,455) (507,51G) (507,51G) (507,	$\begin{array}{cccccccccccccccccccccccccccccccccccc$
J. White Amendola Floyd LG Hogan Mitchell R. Gronkowski Edelman Brissett Lengel LG Lengel TM M. Brown Hightowr TEAM 4 OPPONENTS 2 2-Pt Conv: TM 0- SACKS: Flowers 7 Ninkovich 4, M. Branch 1.5, Butl McClellin 1, Rya Van Noy LG 1, Va FUM/LOST: Brady	6 0 6 0 5 0 5 0 4 0 4 0 2 0 2 0 1 1 0 0 1 0 1 0 1 0 1 0 1 0 1 0 1 0 1 0 7 18 29 0 43/46 5 6 19 0 21/22 1, OPP 1-3 , Sheard 5, Long Brown 3, Hightow er 1, Chung 1, C n, Valentine 1 n Noy TM 1, TM 3 5/0, C. Jones 5/ issett 3/1, Edel ppolo 2/1, Slate	0 36 0 30 0 24 0 24 0 24 0 18 0 12 0 6 0 6 1 2 1 2 25/29 3 406 21/29 0 236 4, er 2.5, ollins TM 1, , 4, OPP 24 1, man 3/2, r 2/1,	Edelman C. Jones Chung TEAM OPPONENTS * KICKOFF RETURNS C. Jones Amendola Whalen LG Edelman Slater Develin McCourty J. White Foster Lewis TEAM OPPONENTS Gostkowski TEAM OPPONENTS Gostkowski: (47G,53 (50N,31G) (46G,31G) (29G,41G) (28G,48G,48 22G) OPF: (47N) (27G	$\begin{array}{c ccccccccccccccccccccccccccccccccccc$
J. White Amendola Floyd LG Hogan Mitchell R. Gronkowski Edelman Brissett Lengel LG Lengel TM M. Brown Hightower TEAM 4 OPPONENTS 2 2-Pt Conv: TM 0- SACKS: Flowers 7 Ninkovich 4, M. Branch 1.5, Butl McClellin 1, Rya Van Noy LG 1, Va Fundy LOST: Brady Amendola 3/1, Br	6 0 6 0 5 0 5 0 4 0 4 0 2 0 2 0 1 1 0 0 1 0 1 0 1 0 1 0 1 0 1 0 1 0 1 0 7 18 29 0 43/46 5 6 19 0 21/22 1, OPP 1-3 , Sheard 5, Long Brown 3, Hightow er 1, Chung 1, C n, Valentine 1 n Noy TM 1, TM 3 5/0, C. Jones 5/ issett 3/1, Edel ppolo 2/1, Slate	0 36 0 30 0 24 0 24 0 24 0 18 0 12 0 6 0 6 0 6 1 2 25/29 3 406 21/29 0 236 4, er 2.5, ollins TM 1, , 4, OPP 24 1, man 3/2, r 2/1, (42N,	Edelman C. Jones Chung TEAM OPPONENTS KICKOFF RETURNS C. Jones Amendola Whalen LG Edelman Slater Develin McCourty J. White Foster Lewis TEAM OPPONENTS Gostkowski TEAM OPPONENTS Gostkowski: (476,533 (50N,31G) (286,486,45 22G) OPP: (47N) (236	$\begin{array}{cccccccccccccccccccccccccccccccccccc$
J. White Amendola Floyd LG Hogan Mitchell R. Gronkowski Edelman Brissett Lengel LG Lengel TM M. Brown Hightower TEAM 4 OPPONENTS 2 2-Pt Conv: TM 0- SACKS: Flowers 7 Ninkovich 4, M. Branch 1.5, Butl McClellin 1, Rya Van Noy LG 1, Va Fundy LOST: Brady Amendola 3/1, Br	6 0 6 0 5 0 5 0 4 0 4 0 2 0 2 0 1 1 0 0 1 0 1 0 1 0 1 0 1 0 1 0 1 0 1 0 7 18 29 0 43/46 5 6 19 0 21/22 1, OPP 1-3 , Sheard 5, Long Brown 3, Hightow er 1, Chung 1, C n, Valentine 1 n Noy TM 1, TM 3 5/0, C. Jones 5/ issett 3/1, Edel ppolo 2/1, Slate	0 36 0 30 0 24 0 24 0 24 0 18 0 12 0 6 0 6 0 6 1 2 25/29 3 406 21/29 0 236 4, er 2.5, ollins TM 1, , 4, OPP 24 1, man 3/2, r 2/1, (42N,	Edelman C. Jones Chung TEAM OPPONENTS KICKOFF RETURNS C. Jones Amendola Whalen LG Edelman Slater Develin McCourty J. White Foster Lewis TEAM OPPONENTS Gostkowski TEAM OPPONENTS Gostkowski: (476,533 (50N,31G) (286,486,45 22G) OPP: (47N) (236	$\begin{array}{c ccccccccccccccccccccccccccccccccccc$

* PASSING	Att	Cmp	Yds	Cmp%	Yds/Att	TD	TD%	Int	Int%	Long	Sack/Los	t Rating
Brady	399	266	3278	66.7	8.22	25	6.3	2	0.5	79t	15/ 87	110.7
Garoppolo	62	43	502	69.4	8.10	4	6.5	0	0.0	37t	3/ 15	115.1
Brissett	55	34	400	61.8	7.27	0	0.0	0	0.0	58	6/ 46	83.9
TEAM	516	343	4180	66.5	8.10	29	5.6	2	0.4	79t	24/ 148	108.3
OPPONENTS	562	344	3828	61.2	6.81	19	3.4	12	2.1	66	34/ 227	83.8



2016 DEFENSIVE STATISTICS

Tackle Statistics based on Play-by-Play

PLAYER	T/	ACKLES	5		SACKS		IN	TERCE	PTIO	NS		FUM	BLES		SP. TEAMS				
Name	TT	UT	Α	S	Yds	QH	Int	Yds	TD	PD	FF	FR	Yds	TD	π	UT	Α	FF	FR
Logan Ryan	85	67	18	1.0	12.0	3	1	46	0	10	1	0	0	0	0	0	0	0	0
Patrick Chung	84	47	37	1.0	12.0	1	1	4	0	4	0	0	0	0	4	4	0	0	0
Devin McCourty	71	58	13	0.0	0.0	0	1	0	0	6	0	1	3	0	5	3	2	0	0
Dont'a Hightower	64	30	34	2.5	21.5	6	0	0	0	2	1	0	0	0	0	0	0	0	0
Malcolm Butler	57	45	12	1.0	0.0	1	4	28	0	17	1	2	0	0	0	0	0	0	0
Malcom Brown	47	22	25	3.0	28.0	5	0	0	0	0	1	0	0	0	0	0	0	0	0
Alan Branch	46	23	23	1.5	0.5	2	0	0	0	2	1	0	0	0	0	0	0	0	0
Jamie Collins	43	30	13	1.0	8.0	3	2	31	0	3	1	0	0	0	0	0	0	0	0
Trey Flowers	41	19	22	7.0	45.0	10	0	0	0	1	0	2	0	0	0	0	0	0	0
Elandon Roberts	38	19	19	0.0	0.0	1	0	0	0	0	1	0	0	0	1	0	1	0	0
Shea McClellin	36	14	12	1.0	7.0	3	0	0	0	0	0	0	0	0	2	0	2	0	0
Chris Long	34	21	13	4.0	24.0	9	0	0	0	2	1	1	0	0	0	0	0	0	0
Jabaal Sheard	31	19	12	5.0	34.0	10	0	0	0	4	0	0	0	0	0	0	0	0	0
Rob Ninkovich	29	16	13	4.0	24.0	5	0	0	0	1	1	0	0	0	0	0	0	0	0
Duron Harmon	27	22	5	0.0	0.0	0	1	0	0	1	1	0	0	0	1	1	0	0	1
Kyle Van Noy	26	8	18	1.0	8.0	1	1	0	0	2	1	0	0	0	1	1	0	0	0
Eric Rowe	24	18	6	0.0	0.0	0	1	0	0	7	0	0	0	0	0	0	0	0	0
Vincent Valentine	18	10	8	1.0	3.0	1	0	0	0	0	0	0	0	0	0	0	0	0	0
Jonathan Freeny	10	6	4	0.0	0.0	0	0	0	0	0	1	0	0	0	0	0	0	0	0
Anthony Johnson	9	5	4	0.0	0.0	2	0	0	0	0	0	0	0	0	0	0	0	0	0
Justin Coleman	8	8	0	0.0	0.0	0	0	0	0	S	0	0	0	0	0	0	0	0	0
Cyrus Jones	7	3	4	0.0	0.0	0	0	0	0	0	0	0	0	0	0	0	0	0	0
Jonathan Jones	6	5	1	0.0	0.0	1	0	0	0	1	0	0	0	0	7	4	3	0	1
Woodrow Hamilton	4	2	2	0.0	0.0	0	0	0	0	0	0	0	0	0	0	0	0	0	0
Barkevious Mingo	4	4	0	0.0	0.0	0	0	0	0	0	0	0	0	0	7	5	2	0	0
Geneo Grissom	1	0	1	0.0	0.0	0	0	0	0	0	0	0	0	0	4	2	2	0	0
Brandon King	1	1	0	0.0	0.0	0	0	0	0	0	0	0	0	0	9	6	3	0	0
Joe Cardona	0	0	0	0.0	0.0	0	0	0	0	0	0	0	0	0	3	1	2	0	0
Matthew Slater	0	0	0	0.0	0.0	0	0	0	0	0	0	0	0	0	5	3	2	0	0
Jordan Richards	0	0	0	0.0	0.0	0	0	0	0	0	0	0	0	0	3	1	2	0	1
Julian Edelman	0	0	0	0.0	0.0	0	0	0	0	0	0	0	0	0	1	1	0	0	0
Brandon Bolden	0	0	0	0.0	0.0	0	0	0	0	0	0	0	0	0	4	4	0	1	0
James Develin	0	0	0	0.0	0.0	0	0	0	0	0	0	0	0	0	1	0	1	0	0
Nate Ebner	0	0	0	0.0	0.0	0	0	0	0	0	0	0	0	0	18	12	6	1	0
	851	522	319	34.0	227.0	64	12	109	0	66	12	6	3	0	76	48	28	2	3

FUMBLES - LOST (27-9)									
			Own						
	No.	Lost	Rec	O.B.					
Danny Amendola	3	1	2	0					
LeGarrette Blount	2	1	0	1					
Brandon Bolden	0	0	1	0					
Tom Brady	5	0	4	0					
Jacoby Brissett	3	1	1	0					
Patrick Chung	0	0	1	0					
Nate Ebner	0	0	1	0					
Julian Edelman	3	2	0	1					
Jimmy Garoppolo	2	1	0	0					
Chris Hogan	1	1	0	0					
Cyrus Jones	5	1	2	0					
Dion Lewis	1	0	1	0					
Shea McClellin	0	0	1	0					
Matthew Slater	2	1	0	0					
Joe Thuney	0	0	1	0					
James White	0	0	1	0					
	27	9	16	2					

TT-Total Tackles
UT-Unassisted Tackles
▲-Assisted Tackles

KEY Int/Yds-Interceptions/Yards Returned PD-Passes Defensed

FF-Forced Fumbles

BLOCKED KICKS Ρ ΧР FG Ō Alan Branch 0 1 Shea McClellin 1 1 0 2 0 Totals 1

MISC. OFFENSIVE STATS											
	Tkl	Ast	FF	FR							
Danny Amendola	1	0	0	0							
Marcus Cannon	2	0	0	0							
Chris Hogan	2	0	0	0							
Malcolm Mitchell	1	0	0	0							
Joe Thuney	1	0	0	0							
	7	0	0	0							

NEW ENGLAND PATRIOTS 2016 STATS PACK PATRIOTS PARTICIPATION

V	Re	egular	Seas	on																
Player	GP	GS	DNP	INA	t ARZ	MIA	пон	BUF	t CLE	CIN	t PIT	t BUF	SEA	t SF	E NYJ	Γ	BAL	t DEN	CYN	t MIA
Allen, Ryan	15	0	0	0	s ub	sub	sub	sub	ta sub	sub	te sub	te sub	sub	ta sub	sub	sub	sub	ta sub	sub	at
Amendola, Danny	12	4	0	3	sub	sub	sub	WR	sub	sub	sub	sub	WR	sub	WR	WR	X	X	X	
Andrews, David	15	15	0	0	С	С	С	С	С	С	С	С	С	С	С	С	С	С	С	
Bennett, Martellus	15	11	0	0	TE	TE	TE	TE	sub	TE	TE	TE	sub	TE	sub	sub	TE	TE	TE	
Blount, LeGarrette	15	8	0	0	RB	RB	RB	RB	RB	RB	RB	sub	sub	sub	sub	sub	RB	sub	sub	
Bolden, Brandon	13	0	0	2	sub	sub	sub	sub	Х	Х	sub	sub	sub	sub	sub	sub	sub	sub	sub	
Brady, Tom	11	11	0	0			_		QB	QB	QB	QB	QB	QB	QB	QB	QB	QB	QB	
Branch, Alan	15	15	0	0	DT	DT	DT	DT	LE	DT	DT	DT	LE	LE	DT	LE	LE	LE	LE	
Brissett, Jacoby	3	2	1	1	dnp	sub	QB	QB		I		1		1	1	ľ	1		Х	
Brown, Malcom	15	13	0	0	DT	DT	DT	DT	DT	DT	sub	DT	DT	DT	RE	DT	DT	DT	sub	
Butler, Malcolm	15	15	0	0	LCB	LCB	LCB	LCB	LCB	LCB	LCB	LCB	LCB	LCB	LCB	LCB	LCB	LCB	LCB	
Cannon, Marcus	14	14	0	1	RT	RT	RT	RT	X	RT	RT	RT	RT	RT	RT	RT	RT	RT	RT	
Cardona, Joe	15	0	0	0	sub	sub	sub	sub	sub	sub	sub	sub	sub	sub	sub	sub	sub	sub	sub	
Chung, Patrick	15 9	15 1	0	0	S sub	S DB	S sub	S	S X	S X	S sub	S sub	S sub	S X	S X	S X	S	S sub	S X	
Coleman, Justin Collins, Jamie	7	6	0	0	LB	LB	LB	sub LB	LB	X	LB	sub	Sub	^	^	^	sub	Sub	^	
Cooper, Jonathan	0	0	0	4	X	X	X	X	LD	^	LD	Sub								
Derby, AJ	4	0	0	3	sub	X	X	sub	sub	sub	X									
Develin, James	15	4	0	0	sub	sub	sub	sub	sub	sub	sub	sub	sub	FB	sub	sub	FB	FB	FB	
Ebner, Nate	15	0	0	0	sub	sub	sub	sub	sub	sub	sub	sub	sub	sub	sub	sub	sub	sub	sub	
Edelman, Julian	15	12	0	0	WR	WR	WR	WR	WR	WR	WR	WR	WR	WR	WR	WR	sub	sub	sub	
Fleming, Cameron	15	5	0	0	LT	TE	TE	sub	RT	sub	sub	sub	sub	sub	sub	sub	TE	sub	sub	
Flowers, Trey	15	7	0	0	sub	sub	sub	sub	sub	sub	sub	sub	RE	RE	LE	RE	RE	RE	RE	
Floyd, Michael	1	0	0	1						1								Х	sub	
Foster, D.J.	3	0	0	12	Х	sub	Х	Х	sub	sub	Х	Х	Х	Х	Х	Х	Х	Х	Х	
Freeny, Jonathan	5	4	0	0	LB	LB	LB	LB	sub											
Gaffney, Tyler	0	0	0	1								Х				_				
Garoppolo, Jimmy	5	2	8	2	QB	QB	Х	Х	sub	dnp	dnp	sub	dnp	dnp	dnp	dnp	dnp	dnp	sub	
Gostkowski, Stephen	15	0	0	0	sub	sub	sub	sub	sub	sub	sub	sub	sub	sub	sub	sub	sub	sub	sub	
Grissom, Geneo	10	0	0	0		-	-	-		sub	sub	sub	sub	sub	sub	sub	sub	sub	sub	
Gronkowski, Rob	8	6	0	3	Х	Х	sub	sub	TE	TE	TE	TE	TE	Х	TE					
Harbor, Clay	3	0	0	1	Х	sub	sub	sub							1.14					
Hamilton, Woodrow	2	1	0	8					DT	sub	X	X	X	X	X	X	X	X		
Harmon, Duron	15	4	0	0	sub	sub	DB	sub	sub	DB	sub	sub	DB	sub	sub	sub	sub	sub	DB	
Hightower, Dont'a	12	12	0	3	LB	Х	X	LB	LB	LB	LB	LB	LB	LB	LB	LB	LB	LB	X	
Hogan, Chris	14 4	13	0	1	WR sub	WR X	WR	WR	WR	WR	WR DT	WR	WR	Х	WR	sub	WR	WR	WR	
Johnson, Anthony	4	1	0	5	sub	sub	sub sub	sub	sub	sub X	X	X	sub	sub	X	sub	DB	X	sub	
Jones, Cyrus Jones, Jonathan	15	1	0	0	sub	sub	sub	sub	sub	sub	sub	sub	sub	sub	sub	sub	sub	DB	sub	
Karras, Ted	15	1	0	0	RG	sub	sub	sub	sub	sub	sub	sub	sub	sub	sub	sub	sub	sub	sub	
Kilgo, Darius	0	0	0	1	KO	500	545	500	500	500	500	545	500	500	500	X	500	500	500	
King, Brandon	15	0	0	0	sub	sub	sub	sub	sub	sub	sub	sub	sub	sub	sub	sub	sub	sub	sub	
Lengel, Matt	5	0	0	2	545	545	040	040	040	040	000	040	X	sub	X	sub	sub	sub	sub	
Lewis, Dion	6	4	0	1									X	RB	sub	RB	sub	RB	RB	
Long, Chris	15	7	0	0	LE	LE	LE	LE	sub	LE	LE	LE	sub	sub	sub	sub	sub	sub	sub	
Mason, Shaq	15	14	0	0	sub	RG	RG	RG	RG	RG	RG	RG	RG	RG	RG	RG	RG	RG	RG	
McClellin, Shea	13	4	0	2	sub	sub	sub	sub	Х	Х	sub	sub	sub	LB	sub	LB	LB	sub	LB	
McCourty, Devin	15	15	0	0	S	S	S	S	S	S	S	S	S	S	S	S	S	S	S	
Mingo, Barkevious	15	0	0	0	sub	sub	sub	sub	sub	sub	sub	sub	sub	sub	sub	sub	sub	sub	sub	
Mitchell, Malcolm	14	6	0	1	WR	sub	sub	sub	WR	sub	sub	Х	sub	WR	sub	WR	sub	WR	WR	
Ninkovich, Rob	11	10	0	0			1 .		LB	sub	LB	LB	LB	LB	LB	LB	LB	LB	LB	
Richards, Jordan	11	0	0	4	sub	sub	sub		sub	sub	X	sub	sub	sub	sub	X	X	Х	sub	
Roberts, Elandon	12	4	1	2	X	sub	dnp	X	sub	LB	sub	LB	LB	sub	sub	sub	sub	LB	sub	
Rowe, Eric	8	6	0	7	X	Х	X	X	Х	sub	RCB		X	DB	DB	DB	X	sub	RCB	
Ryan, Logan	15	12	0	0	RCB	ксв	RCB		RCB	RCB	sub	sub	RCB	ксв	RCB	RCB	RCB	RCB	sub	
Scruggs, Greg	0	0	0	2	DE	РГ	DE	X	X	DE	DE	DE	cub	V	Cub	cu b	CUL	cub	C. J. b.	
Sheard, Jabaal	14 12	8 0	0	1	RE	RE	RE	RE	RE	RE	RE	RE	sub	X	sub X	sub X	sub	sub	sub	
Slater, Matthew	12		0		sub x	sub IT	SUD	sub	sub	SUD	sub	SUD	sub			X	sub	sub	sub LT	
Solder, Nate	14	14 15	0	1	X LG	LT LG	LT LG	LT LG	LT LG	LT LG	LT LG	LT LG	LT LG	LT LG	LT LG	LT LG	LT LG	LT LG	LI	
Thuney, Joe	12	15	0	0 3	sub	sub	sub	sub	X	X	X	sub	sub	sub	sub	sub	sub	sub	DT	
	12	1 1	0		Sub	Sub	Jour	Sub				X	X	sub	LB	sub	sub	sub	LB	
Valentine, Vincent Van Nov, Kyle	6	2	Ω	2										. auth	LD	่วนป				
Van Noy, Kyle	6	2	0	2	sub	Y	Y	Y	sub	Y	Y									
Van Noy, Kyle Waddle, LaAdrian	2	0	0	13	sub	Х	X	X	sub	X	Х	X	X	X	X	Х	Х	X	Х	
Van Noy, Kyle			-		sub sub	X	X	1		X	X									

X - inactive / CAPS - starters / sub - played / dnp - did not play / PS - Practice Squad KEY:



NEW ENGLAND PATRIOTS 2016 STATS PACK GAME-BY-GAME STARTERS

						2016 OFFEN	SIVE STARTE	RS BY GAME					
Date	Орр	onent	WR	LT	LG	С	RG	RT	TE	WR	QB	RB	TE
	09/11 at	Arizona	C. Hogan	C. Fleming	J. Thuney	D. Andrews	T. Karras	M. Cannon	M. Bennett	J. Edelman	J. Garoppolo	L. Blount	M. Mitchell (WR)
	09/18	Miami	C. Hogan	N. Solder	J. Thuney	D. Andrews	S. Mason	M. Cannon	M. Bennett	J. Edelman	J. Garoppolo	L. Blount	C. Fleming
	09/22	Houston	C. Hogan	N. Solder	J. Thuney	D. Andrews	S. Mason	M. Cannon	M. Bennett	J. Edelman	J. Brissett	L. Blount	C. Fleming
	10/02	Buffalo	C. Hogan	N. Solder	J. Thuney	D. Andrews	S. Mason	M. Cannon	M. Bennett	J. Edelman	J. Brissett	L. Blount	D. Amendola (WR)
	10/09 at	Cleveland	C. Hogan	N. Solder	J. Thuney	D. Andrews	S. Mason	C. Fleming	R. Gronkowski	J. Edelman	T. Brady	L. Blount	M. Mitchell (WR)
	10/16	Cincinnati	C. Hogan	N. Solder	J. Thuney	D. Andrews	S. Mason	M. Cannon	R. Gronkowski	J. Edelman	T. Brady	L. Blount	M. Bennett
	10/23 at	Pittsburgh	C. Hogan	N. Solder	J. Thuney	D. Andrews	S. Mason	M. Cannon	R. Gronkowski	J. Edelman	T. Brady	L. Blount	M. Bennett
	10/30 at	Buffalo	C. Hogan	N. Solder	J. Thuney	D. Andrews	S. Mason	M. Cannon	R. Gronkowski	J. Edelman	T. Brady	J. White	M. Bennett
	11/13	Seattle	C. Hogan	N. Solder	J. Thuney	D. Andrews	S. Mason	M. Cannon	R. Gronkowski	J. Edelman	T. Brady	J. White	D. Amendola (WR)
	11/20 at	San Francisco	M. Mitchell	N. Solder	J. Thuney	D. Andrews	S. Mason	M. Cannon	M. Bennett	J. Edelman	T. Brady	D. Lewis	J. Develin (FB)
	11/27 at	N.Y. Jets	C. Hogan	N. Solder	J. Thuney	D. Andrews	S. Mason	M. Cannon	R. Gronkowski	J. Edelman	T. Brady	J. White	D. Amendola (WR)
	12/04	Los Angeles	M. Mitchell	N. Solder	J. Thuney	D. Andrews	S. Mason	M. Cannon	D. Lewis (RB)	J. Edelman	T. Brady	J. White	D. Amendola (WR)
	12/12	Baltimore	C. Hogan	N. Solder	J. Thuney	D. Andrews	S. Mason	M. Cannon	M. Bennett	C. Fleming (TE)	T. Brady	L. Blount	J. Develin (FB)
	12/18 at	Denver	C. Hogan	N. Solder	J. Thuney	D. Andrews	S. Mason	M. Cannon	M. Bennett	M. Mitchell	T. Brady	D. Lewis	J. Develin (FB)
	12/24	N.Y. Jets	C. Hogan	N. Solder	J. Thuney	D. Andrews	S. Mason	M. Cannon	M. Bennett	M. Mitchell	T. Brady	D. Lewis	J. Develin (FB)
	01/01 at	Miami											
							SIVE STARTE						
Date		oonent	LE	DT	DT	RE	LB	LB	LB	LCB	RCB	S	S
	09/11 at	Arizona	C. Long	A. Branch	M. Brown	J. Sheard	J. Collins	D. Hightower	J. Freeny	M. Butler	L. Ryan	P. Chung	D. McCourty
	09/18	Miami	C. Long	A. Branch	M. Brown	J. Sheard	J. Collins	J. Freeny	J. Coleman (DB)	M. Butler	L. Ryan	P. Chung	D. McCourty
	09/22	Houston	C. Long	A. Branch	M. Brown	J. Sheard	J. Collins	J. Freeny	D. Harmon (DB)	M. Butler	L. Ryan	P. Chung	D. McCourty
	10/02	Buffalo	C. Long	A. Branch	M. Brown	J. Sheard	J. Collins	D. Hightower	J. Freeny	M. Butler	L. Ryan	P. Chung	D. McCourty
	10/09 at	Cleveland	A. Branch	W. Hamilton	M. Brown	J. Sheard	J. Collins	D. Hightower	R. Ninkovich	M. Butler	L. Ryan	P. Chung	D. McCourty
	10/16	Cincinnati	C. Long	A. Branch	M. Brown	J. Sheard	D. Hightower	E. Roberts	D. Harmon (DB)	M. Butler	L. Ryan	P. Chung	D. McCourty
	10/23 at	Pittsburgh	C. Long	A. Branch	A. Johnson	J. Sheard	J. Collins	D. Hightower	R. Ninkovich	M. Butler	E. Rowe	P. Chung	D. McCourty
	10/30 at	Buffalo	C. Long	A. Branch	M. Brown	J. Sheard	D. Hightower	E. Roberts	R. Ninkovich	M. Butler	E. Rowe	P. Chung	D. McCourty
	11/13	Seattle	A. Branch	M. Brown	T. Flowers (RE)	D. Hightower (LB)	R. Ninkovich	E. Roberts	D. Harmon (DB)	M. Butler	L. Ryan	P. Chung	D. McCourty
	11/20 at	San Francisco	A. Branch	M. Brown	T. Flowers (RE)	D. Hightower (LB)	R. Ninkovich	S. McLellin	E. Rowe (DB)	M. Butler	L. Ryan	P. Chung	D. McCourty
	11/27 at	N.Y. Jets	T. Flowers	A. Branch	M. Brown (RE)	D. Hightower (LB)	R. Ninkovich	K. Van Noy	E. Rowe (DB)	M. Butler	L. Ryan	P. Chung	D. McCourty
	12/04	Los Angeles	A. Branch	M. Brown	T. Flowers (RE)	D. Hightower (LB)	R. Ninkovich	S. McLellin	E. Rowe (DB)	M. Butler	L. Ryan	P. Chung	D. McCourty
	12/12	Baltimore	A. Branch	M. Brown	T. Flowers (RE)	D. Hightower (LB)	R. Ninkovich	S. McLellin	C. Jones (DB)	M. Butler	L. Ryan	P. Chung	D. McCourty
	12/18 at	Denver	A. Branch	M. Brown	T. Flowers (RE)	D. Hightower (LB)	R. Ninkovich	E. Roberts	J. Jones (DB)	M. Butler	L. Ryan	P. Chung	D. McCourty
	12/24	N.Y. Jets Miami	A. Branch	V. Valentine	T. Flowers (RE)	S. McClellin (LB)	K. Van Noy	R. Ninkovich	D. Harmon (DB)	M. Butler	E. Rowe	P. Chung	D. McCourty
	01/01 at												



2016 New England Patriots Roster AS OF DECEMBER 27, 2016

ALPHABETICAL ROSTER											
#	NAME	POS	HT	WT	BORN	YR		H.S. HOMETOWN			
6	Allen, Ryan	Р	6-2	220	2/28/1990	4	Louisiana Tech	Salem, Ore.			
80	Amendola, Danny	WR	5-11	190	11/2/1985	8	Texas Tech	The Woodlands, Texas			
60	Andrews, David	С	6-3	295	7/10/1992	2	Georgia	Johns Creek, Ga.			
88	Bennett, Martellus	TE	6-6	275	3/10/1987	9	Texas A&M	Taylor, Texas			
29	Blount, LeGarrette	RB	6-0	250	12/5/1986	7	Oregon	Perry, Fla.			
38	Bolden, Brandon	RB	5-11	220	1/26/1990	5	Mississippi	Baton Rouge, La.			
12	Brady, Tom	QB	6-4	225	8/3/1977	17	Michigan	San Mateo, Calif.			
97	Branch, Alan	DL	6-6	350	12/29/1984	10	Michigan	Rio Ranch. N.M.			
7	Brissett, Jacoby	QB	6-4	235	12/11/1993	R	North Carolina State	West Palm Beach, Fla.			
90	Brown, Malcom	DL	6-2	320	2/2/1994	2	Texas	Brenham, Texas			
21	Butler, Malcolm	CB	5-11	190	3/2/1990	3	West Alabama	Vicksburg, Miss.			
61	Cannon, Marcus	OL	6-5	335	5/6/1988	6	Texas Christian	Odessa, Texas			
49	Cardona, Joe	LS	6-3	245	4/16/1992	2	Navy	El Cajon, Calif.			
23	Chung, Patrick	S	5-11	215	8/19/1987	8	Oregon	Rancho Cucamonga, Calif.			
22	Coleman, Justin	DB	5-11	190	3/27/1993	2	Tennessee	Brunswick, Ga.			
46	Develin, James	FB	6-3	255	7/23/1988	4	Brown	Gilbertsville, Pa.			
43	Ebner, Nate	DB	6-0	220	12/14/1988	5	Ohio State	Dublin, Ohio			
11	Edelman, Julian	WR	5-10	200	5/22/1986	8	Kent State	Redwood City, Calif.			
71	Fleming, Cameron	OL	6-6	320	9/3/1992	3	Stanford	Houston, Texas			
98	Flowers, Trey	DL	6-2	265	8/16/1993	2	Arkansas	Huntsville, Al.			
14	Floyd, Michael	WR	6-2	220	11/27/1989	5	Notre Dame	St. Paul, Minn.			
27	Foster, D.J.	RB	6-0	195	11/22/1993	R	Arizona State	Scottsdale, Ariz.			
10	Garoppolo, Jimmy	QB	6-2	225	11/2/1991	3	Eastern Illinois	Arlington, III.			
3	Gostkowski, Stephen	К	6-1	215	1/28/1984	11	Memphis	Madison, Miss.			
92	Grissom, Geneo	DL	6-4	265	6/4/1992	2	Oklahoma	Hutchinson, Kan.			
30	Harmon, Duron	DB	6-1	205	1/24/1991	4	Rutgers	Magnolia, Del.			
54	Hightower, Dont'a	LB	6-3	265	3/12/1990	5	Alabama	Lewisburg, Tenn.			
15	Hogan, Chris	WR	6-1	210	10/24/1988	4	Monmouth	Wykoff, N.J.			
24	Jones, Cyrus	CB	5-10	200	11/29/1993	R	Alabama	Baltimore, Md.			
31	Jones, Jonathan	DB	5-10	190	9/20/1993	R	Auburn	Carrollton, Ga.			
75	Karras, Ted	G	6-4	305	3/15/1993	R	Illinois	Indianapolis, Ind.			
36	King, Brandon	DB	6-2	220	6/8/1993	2	Auburn	Alabaster, Ala.			
82	Lengel, Matt	TE	6-7	266	12/27/1990	1	Eastern Kentucky	Mechanicsburg, Pa.			
33	Lewis, Dion	RB	5-8	195	9/27/1990	5	Pittsburgh	Blairstown, N.J.			
95	Long, Chris	DE	6-3	270	3/28/1985	9	Virginia	Charlottesville, Va.			
69	Mason, Shaq	OL	6-1	310	8/28/1993	2	Georgia Tech	Columbia, Tenn.			
58	McClellin, Shea	LB	6-3	250	8/1/1989	5	Boise State	Marsing, Idaho			
32	McCourty, Devin	DB	5-10	195	8/13/1987	7	Rutgers	Montvale, N.J.			
51	Mingo, Barkevious	LB	6-4	240	10/4/1990	4	LSU	West Monroe, La.			
19	Mitchell, Malcolm	WR	6-1	200	7/20/1993	R	Georgia	Valdosta, Ga.			
50	Ninkovich, Rob	LB	6-2	260	2/1/1984	11	Purdue	Blue Island, Ill.			
37	Richards, Jordan	DB	5-11	200	1/21/1993	2	Stanford	Folsom, Calif.			
52	Roberts, Elandon	LB	6-0	235	4/22/1994	R	Houston	Port Arthur, Texas			
25	Rowe, Eric	DB	6-1	205	10/3/1992	2	Utah	Klein, Texas			
25	Ryan, Logan	CB	5-11	195	2/9/1991	4	Rutgers	Voorhees, N.J.			
20 93	Sheard, Jabaal	DL	6-3	265	5/10/1989	6	Pittsburgh	Hollywood, Fla.			
93 18	Slater, Matthew	WR	6-0	205	9/9/1985	9	UCLA	Anaheim, Calif.			
77	Solder, Nate	T	6-8	325	4/12/1988	9 6	Colorado	Buena Vista, Colo.			
62	Thuney, Joe	OL	6-8 6-5	325 305	4/12/1988 11/18/1992	ь R	North Carolina State	Centerville, Ohio			
62 99								,			
53	Valentine, Vincent	DT LB	6-3 6-3	320	2/23/1994	R	Nebraska Brigham Young	Edwardsville, Ill.			
53 68	Van Noy, Kyle	OL		243	3/26/1991	3	Brigham Young	Reno, Nev.			
	Waddle, LaAdrian		6-6	315	7/21/1991	4 3	Texas Tech	Columbus, Texas			
28	White, James	RB	5-10	205	2/3/1992	3	Wisconsin	Ft. Lauderdale, Fla.			

#	NAME	POS
	PRACTICE SQUAD	
99	Vincent Valentine	DT
98	Trey Flowers	DL
97	Alan Branch	DL
95	Chris Long	DE
93	Jabaal Sheard	DL
92	Geneo Grissom	DL
90	Malcom Brown	DL
88	Martellus Bennett	TE
82	Matt Lengel	TE
80	Danny Amendola	WR
77	Nate Solder	Т
75	Ted Karras	G
71	Cameron Fleming	OL
69	Shaq Mason	OL
68	LaAdrian Waddle	OL
62	Joe Thuney	OL
61	Marcus Cannon	OL
60	David Andrews	С
58	Shea McClellin	LB
54	Dont'a Hightower	LB
53	Kyle Van Noy	LB
52	Elandon Roberts	LB
51	Barkevious Mingo	LB
50	Rob Ninkovich	LB
49	Joe Cardona	LS
46	James Develin	FB
43	Nate Ebner	DB
38	Brandon Bolden	RB
37	Jordan Richards	DB
36	Brandon King	DB
33	Dion Lewis	RB

NUMERICAL ROSTER

Stephen Gostkowski

PO

Р

QB

QB

WR

OB

WR WR

WR

WR

CB

DB

s

СВ

DB СВ

RB

RB

RB

DB

DB

DB

WR

WR

RB

LB

FB

OL

OL

OL

DL

DI

NAME

Ryan Allen

Tom Brady

Michael Flovd

Chris Hogan

Matthew Slater

Malcolm Butler

Justin Coleman

Patrick Chung

Cyrus Jones

Eric Rowe

Logan Ryan

James White

LeGarrette Blount

Duron Harmon

Jonathan Jones

Devin McCourty

D.J. Foster

Malcolm Mitchell

Jacoby Brissett

Jimmy Garoppolo Julian Edelman

#

6

7

10

11 12

14

15

18

19 21

22

23

24

25

26 27

28

29

30

31

32

16

17

35

44

47

64 65

66

74

96

	PRACTICE SQUAD							
#	NAME	POS	HT	WT	BORN	YR	COLLEGE	H.S. HOMETOWN
64	Barker, Chris	OL	6-2	275	8/3/1990	2	Nevada	Etiwanda, Calif.
44	Bates, Trevor	LB	6-2	247	8/28/1993	R	Maine	Westbrook, Maine
65	Douglas, Jamil	OL	6-4	308	2/28/1992	2	Arizona State	Cypress, Calif.
66	Farris, Chase	OL	6-4	295	4/8/1993	R	Ohio State	Elyria, Ohio
35	Gaffney, Tyler	RB	6-0	220	4/20/1991	3	Stanford	San Diego, Calif.
47	Gronkowski, Glenn	FB	6-3	234	3/25/1993	R	Kansas State	Williamsville, N.Y.
74	Hamilton, Woodrow	DL	6-3	315	12/20/1992	R	Mississippi	Raleigh, Miss.
96	Kilgo, Darius	DL	6-3	319	12/14/1991	2	Maryland	Matthews, N.C.
16	Lucien, Devin	WR	6-2	200	6/26/1993	R	Arizona State	Encino, Calif.
17	White, DeAndrew	WR	6-0	192	10/16/1991	2	Alahama	Houston, Texas

BORN

12/14/1992

7/10/1984

RESERVE/P.U.P.

Devin Lucien

Tyler Gaffney

Trevor Bates

Jamil Douglas

Chase Farris

Darius Kilgo

DeAndrew White

Glenn Gronkowski Chris Barker

Woodrow Hamilton

#	NAME	POS
63	Tre' Jackson	G
76	Sebastian Vollmer	Т

RESERVE/INJURED LIST

F	RESERVE/INJURED LI	R	ESERVE/INJURED	LIST							
	NAME	POS	HT	wт	BORN	YR	COLLEGE	H.S. HOMETOWN	#	NAME	POS
	Freeny, Jonathan	LB	6-2	255	6/15/1989	5	Rutgers	Coconut Creek, Fla.	55	Jonathan Freeny	LB
	Gronkowski, Rob	TE	6-6	265	5/14/1989	7	Arizona	Pittsburgh, Pa.	83	Greg Scruggs	TE
	Scruggs, Greg	TE	6-3	277	8/17/1990	5	Louisville	Cincinnati, Ohio	87	Rob Gronkowski	TE

H.S. HOMETOWN

Kaarst, Germany

Jesup, Ga.

HEAD COACH: BILL BELICHICK

RESERVE/P.U.P

POS

G

т

ΗT WΤ

6-4

6-8

320

320

NAME

Jackson, Tre

Vollmer, Sebastian

#

#

55 87

83

63

76

ASSISTANTS: Steve Belichick, Safeties; Josh Boyer, Cornerbacks; Moses Cabrera, Head Strength and Conditioning; Brian Daboll, Tight Ends; Brendan Daly, Defensive Line; Ivan Fears, Running Backs; Brian Flores, Linebackers; James Hardy, Assistant Strength and Conditioning; Joe Judge, Special Teams; Josh McDaniels, Offensive Coordinator/Quarterbacks; Chad O'Shea, Wide Receivers; Matt Patricia, Defensive Coordinator; Dante Scarnecchia, Offensive Line; Jerry Schuplinski, Assistant Quarterbacks; Ray Ventrone, Asst. Special Teams.

YR COLLEGE

2 8 Houston

Florida State

2016 NUMERICAL ROSTER

December 27, 2016										
#	NAME	POS	HT	WT	AGE	YR	COLLEGE	HOW ACQ.		
3	Stephen Gostkowski	К	6-1	215	32	11	Memphis	D4b-06		
6	Ryan Allen	Р	6-2	220	26	4	Louisiana Tech	FA-13		
7	Jacoby Brissett	QB	6-4	235	23	R	North Carolina State	D3b-16		
10	Jimmy Garoppolo	QB	6-2	225	25	3	Eastern Illinois	D2-14		
11	Julian Edelman	WR	5-10	200	30	8	Kent State	D7a-09		
12	Tom Brady	QB	6-4	225	39	17	Michigan	D6b-00		
14	Michael Floyd	WR	6-2	220	27	5	Notre Dame	CW (ARI)-16		
15	Chris Hogan	WR	6-1	210	28	4	Monmouth	RFA (BUF)-16		
18	Matthew Slater	WR	6-0	205	31	9	UCLA	D5-08		
19	Malcolm Mitchell	WR	6-1	200	23	R	Georgia	D4-16		
21	Malcolm Butler	CB	5-11	190	26	3	West Alabama	FA-14		
22	Justin Coleman	DB	5-11	190	23	2	Tennessee	FA-15		
23	Patrick Chung	S	5-11	215	29	8	Oregon	FA-13		
24	Cyrus Jones	CB	5-10	200	23	R	Alabama	D2-16		
25	Eric Rowe	DB	6-1	205	24	2	Utah	TR (PHI)-16		
26	Logan Ryan	CB	5-11	195	25	4	Rutgers	D3a-13		
27	D.J. Foster	RB	6-0	195	23	R	Arizona State	FA-16		
28	James White	RB	5-10	205	24	3	Wisconsin	D4b-14		
29	LeGarrette Blount	RB	6-0	250	30	7	Oregon	FA-14		
30	Duron Harmon	DB	6-1	205	25	4	Rutgers	D3b-13		
31	Jonathan Jones	DB	5-10	190	23	R	Auburn	FA-16		
32	Devin McCourty	DB	5-10	195	29	7	Rutgers	D1-10		
33	Dion Lewis	RB	5-8	195	26	5	Pittsburgh	FA-15		
36	Brandon King	DB	6-2	220	23	2	Auburn	FA-15		
37	Jordan Richards	DB	5-11	210	23	2	Stanford	D2-15		
38	Brandon Bolden	RB	5-11	220	26	5	Mississippi	FA-12		
43	Nate Ebner	DB	6-0	220	28	5	Ohio State	D6-12		
46	James Develin	FB	6-3	255	28	4	Brown	FA-12		
49	Joe Cardona	LS	6-3	245	24	2	Navy	D5-15		
50	Rob Ninkovich	LB	6-2	260	32	11	Purdue	FA-09		
51	Barkevious Mingo	LB	6-4	240	26	4	Louisiana State	TR (CLE)-16		
52	Elandon Roberts	LB	6-0	235	22	R	Houston	D6b-16		
53	Kyle Van Noy	LB	6-3	243	25	3	Brigham Young	TR (DET)-16		
54	Dont'a Hightower	LB	6-3	265	26	5	Alabama	D1b-12		
58	Shea McClellin	LB	6-3	250	27	5	Boise State	UFA (CHI)-16		
60	David Andrews	C	6-3	295	24	2	Georgia	FA-15		
61	Marcus Cannon	OL	6-5	335	28	6	Texas Christian	D5a-11		
62	Joe Thuney	OL	6-5	305	20	R	North Carolina State	D3a-16		
68	LaAdrian Waddle	OL	6-6	315	25	4	Texas Tech	CW (DET)-15		
69	Shaq Mason	OL	6-1	310	23	2	Georgia Tech	D4c-15		
71	Cameron Fleming	OL	6-6	320	23	3	Stanford	D4c-14		
75	Ted Karras	G	6-4	305	23	R	Illinois	D6c-16		
77	Nate Solder	Т	6-8	325	28	6	Colorado	D1-11		
80	Danny Amendola	WR	5-11	190	31	8	Texas Tech	UFA (STL)-13		
82	Matt Lengel	TE	6-7	266	25	1	Eastern Kentucky	FA-16		
88	Martellus Bennett	TE	6-6	200	29	9	Texas A&M	TR (CHI)-16		
90	Malcom Brown	DL	6-2	320	22	2	Texas	D1-15		
92	Geneo Grissom	DL	6-4	265	24	2	Oklahoma	D3-15		
93	Jabaal Sheard	DL	6-3	265	27	6	Pittsburgh	UFA (CLE)-15		
95	Chris Long	DE	6-3	205	31	9	Virginia	FA-16		
97	Alan Branch	DL	6-6	350	31	10	Michigan	FA-14		
98	Trey Flowers	DL	6-2	265	23	2	Arkansas	D4a-15		
99	Vincent Valentine	DT	6-3	320	22	R	Nebraska	D3c-16		
			0.5	520	~~	IX.		236 10		

#	NAME	POS	HT	WT	AGE	YR	COLLEGE	HOW ACQ.
16	Devin Lucien	WR	6-2	200	23	R	Arizona State	D7-16
17	DeAndrew White	WR	6-0	192	25	2	Alabama	FA-16
35	Tyler Gaffney	RB	6-0	220	25	3	Stanford	CW (CAR)-14
44	Trevor Bates	LB	6-2	247	23	R	Maine	FA-16
47	Glenn Gronkowski	FB	6-3	235	23	R	Kansas State	FA-16
64	Chris Barker	OL	6-2	275	26	2	Nevada	FA-16
65	Jamil Douglas	OL	6-4	308	24	2	Arizona State	FA-16
66	Chase Farris	OL	6-4	295	23	R	Ohio State	FA-16
74	Woodrow Hamilton	DL	6-3	315	24	R	Mississippi	FA-16
96	Darius Kilgo	DL	6-3	319	25	2	Maryland	CW (DEN)-16)

RESERVE/P.U.P.										
#	NAME	POS	HT	WT	AGE	YR	COLLEGE	HOW ACQ.		
63	Tre' Jackson	G	6-4	320	24	2	Florida State	D4b-15		
76	Sebastian Vollmer	Т	6-8	320	32	8	Houston	D2d-09		

RESE	RVE/INJURED LIST							
#	NAME	POS	HT	WT	AGE	YR	COLLEGE	(IR DATE)
55	Jonathan Freeny	LB	6-2	255	27	5	Rutgers	(10/15/2016)
83	Greg Scruggs	TE	6-3	277	26	5	Louisville	(10/15/2016)
87	Rob Gronkowski	TE	6-6	265	27	7	Arizona	(12/03/2016)



2016 POSITIONAL ROSTER

	v				December 27,	2016		
					DEFENSE (2	25)		
#	NAME	POS	HT	WT	BORN	YR	COLLEGE	H.S. HOMETOWN
	ISIVE LINE (7)							
97	Branch, Alan	DL	6-6	350	12/29/1984	10	Michigan 	Rio Rancho, N.M.
90	Brown, Malcom	DL	6-2	320	2/2/1994	2	Texas	Brenham, Texas
98	Flowers, Trey	DL	6-2	265	8/16/1993	2 2	Arkansas	Huntsville, Ala.
92 95	Grissom, Geneo Long, Chris	DL DE	6-4 6-3	265	6/4/1992	2	Olklahoma	Hutchinson, Kan. Charlottesville, Va.
93	Sheard, Jabaal	DE	6-3	275 265	3/28/1985 5/10/1989	6	Virgina Pittsburgh	Hollywood, Fla.
99	Valentine, Vincent	DL	6-3	320	2/23/1994	R	Nebraska	Edwardsville, Ill.
	ACKER (6)	DI	05	520	2/23/1551	ix.	Nebrusitu	Edwardsville, III.
54	Hightower, Dont'a	LB	6-3	265	3/12/1990	5	Alabama	Lewisburg, Tenn.
58	McClellin, Shea	LB	6-3	250	8/1/1989	5	Boise State	Marsing, Idaho
51	Mingo, Barkevious	LB	6-4	240	10/4/1990	4	Louisiana State	West Monroe, La.
50	Ninkovich, Rob	LB	6-2	260	2/1/1984	11	Purdue	Blue Island, Ill.
52	Roberts, Elandon	LB	6-0	235	4/22/1994	R	Houston	Port Arthur, Texas
53	Van Noy, Kyle	LB	6-3	243	3/26/1991	3	Brigham Young	Reno, Nev.
	ISIVE BACK (12)							
21	Butler, Malcolm	CB	5-11	190	3/2/1990	3	West Alabama	Vicksburg, Miss.
23	Chung, Patrick	S	5-11	215	8/19/1987	8	Oregon	Rancho Cucamonga, Calif.
22	Coleman, Justin	DB	5-11	190	3/27/1993	2	Tennessee	Brunswick, Ga.
43	Ebner, Nate	DB	6-0	220	12/14/1988	5	Ohio State	Dublin, Ohio
30	Harmon, Duron	DB	6-1	205	1/24/1991	4	Rutgers	Magnolia, Del.
24 31	Jones, Cyrus Jones, Jonathan	CB DB	5-10 5-10	200 190	11/29/1993 0/20/1993	R R	Alabama Auburn	Baltimore, Md. Carrollton, Ga.
31	King, Brandon	DB	6-2	220	9/20/1993 6/8/1993	к 2	Auburn	Alabaster, Ala.
30	McCourty, Devin	DB	5-10	195	8/13/1993	7	Rutgers	Montvale, N.J.
37	Richards, Jordan	DB	5-10	210	1/21/1993	2	Stanford	Folsom, Calif.
25	Rowe, Eric	DB	6-1	205	10/3/1992	2	Utah	Klein, Texas
26	Ryan, Logan	CB	5-11	195	2/9/1991	4	Rutgers	Voorhees, N.J.
	, , ,				OFFENSE (2	25)	5	,
#	NAME	POS	HT	WT	BORN	YR	COLLEGE	H.S. HOMETOWN
OFFEN	ISIVE LINE (8)							
60	Andrews, David	С	6-3	295	7/10/1992	2	Georgia	Johns Creek, Ga.
61	Cannon, Marcus	OL	6-5	335	5/6/1988	6	Texas Christian	Odessa, Texas
71	Fleming, Cameron	OL	6-6	320	9/3/1992	3	Stanford	Houston, Texas
75	Karras, Ted	G	6-4	305	3/15/1993	R	Illinois	Indianapolis, Ind.
69	Mason, Shaq	OL	6-1	310	8/28/1993	2	Georgia Tech	Columbia, Tenn.
77	Solder, Nate	Т	6-8	325	4/12/1988	6	Colorado	Buena Vista, Co.
62	Thuney, Joe	OL	6-5	305	11/18/1992	R	North Carolina State	Centerville, Ohio
68 OLIAP	Waddle, LaAdrian FERBACK (3)	OL	6-6	315	7/21/1991	4	Texas Tech	Columbus, Texas
12	Brady, Tom	QB	6-4	225	8/3/1977	17	Michigan	San Mateo, Calif.
7	Brissett, Jacoby	QB	6-4	235	12/11/1993	R	North Carolina State	West Palm Beach, Fla.
10	Garoppolo, Jimmy	QB	6-2	225	11/2/1991	3	Eastern Illinois	Arlington Heights, Ill.
	RECEIVER (6)	-			, _,	-		· · · · · · · · · · · · · · · · · · ·
80	Amendola, Danny	WR	5-11	190	11/2/1985	8	Texas Tech	The Woodlands, Texas
11	Edelman, Julian	WR	5-10	200	5/22/1986	8	Kent State	Redwood City, Calif.
14	Floyd, Michael	WR	6-2	220	11/27/1989	5	Notre Dame	St. Paul, Minn.
15	Hogan, Chris	WR	6-1	210	10/24/1988	4	Monmouth	Wykoff, N.J.
19	Mitchell, Malcolm	WR	6-1	200	7/20/1993	R	Georgia	Valdosta, Ga.
18	Slater, Matthew	WR	6-0	205	9/9/1985	9	UCLA	Anaheim, Calif.
	ING BACK (6)							
29	Blount, LeGarrette	RB	6-0	250	12/5/1986	7	Oregon	Perry, Fla.
38	Bolden, Brandon	RB	5-11	220	1/26/1990	5	Mississippi	Baton Rouge, La.
46	Develin, James	FB	6-3	255	7/23/1988	4	Brown	Gilbertsville, Pa.
27 33	Foster, D.J. Lewis, Dion	RB RB	6-0 5-8	195 195	11/22/1993 9/27/1990	R 5	Arizona State Pittsburgh	Scottsdale, Ariz. Blairstown, N.J.
28	White, James	RB	5-8 5-10	205	2/3/1990	э 3	Wisconsin	Ft. Lauderdale, Fla.
	END (2)	KD	J-10	205	2/3/1992	J	WISCONSIT	Tt. Lauderdale, Tla.
88	Bennett, Martellus	TE	6-6	275	3/10/1987	9	Texas A&M	Taylor, Texas
82	Lengel, Matt	TE	6-7	266	12/27/1990	1	Eastern Kentucky	Mechanicsburg, Pa.
	5, 1, 1, 1, 1, 1, 1, 1, 1, 1, 1, 1, 1, 1,		-		SPECIALISTS		···· /	
#	NAME	POS	НТ	wт	BORN	YR	COLLEGE	H.S. HOMETOWN
SPECI	ALISTS (3)							
6	Allen, Ryan	Р	6-2	220	2/28/1990	4	Louisiana Tech	Salem, Ore.
49	Cardona, Joe	LS	6-3	245	4/16/1992	2	Navy	El Cajon, Calif.
3	Gostkowski, Stephen	K	6-1	215	1/28/1984	11	Memphis	Madison, Miss.
					RESERVE/PU			
#		POS	HT	WT	BORN	YR	COLLEGE	H.S. HOMETOWN
	VE/PUP (2)	~	<i>c</i> .	220	13/14/1003	~	Elorido Ctoto	Josup Ca
63 76	Jackson, Tre' Vollmer, Sebastian	G T	6-4 6-8	320 320	12/14/1992	2 8	Florida State Houston	Jesup, Ga. Kaarst Germany
70	Vollmer, Sebastian		0-0	320	7/10/1984 RESERVE/INJU			Kaarst, Germany
#	NAME	POS	HT	WT	BORN	YR	, COLLEGE	H.S. HOMETOWN
	VE/INJURED (3)	105			DOKN	IK	0.011101	
55	Freeny, Jonathan	LB	6-2	255	6/15/1989	5	Rutgers	Coconut Creek, Fla.
87	Gronkowski, Rob	TE	6-6	265	5/14/1989	7	Arizona	Pittsburgh, Pa.
83	Scruggs, Greg	TE	6-3	277	8/17/1990	5	Louisville	Cincinnati, Ohio
-				-				



How The Patriots Were Built

UPDATED: December 27, 2016

DATED	: December 27, 2016			
<u>YEAR</u> 2000	DRAFTEES (27) Tom Brady (6b)	<u>VETERAN FREE AGENTS (10</u>	WAIVERS (2) / <u>) TRADES (4)</u>	ROOKIE AND FIRST-YEAR <u>FREE AGENTS (10)</u>
2006	Stephen Gostkowski (4b)			
2008	Matthew Slater (5)			
009	Julian Edelman (7a)	Rob Ninkovich (5) (NO)		
2010	Devin McCourty (1)			
2011	Nate Solder (1) Marcus Cannon (5a)			
2012	Dont'a Hightower (1b) Nate Ebner (6)			Brandon Bolden (fa) James Develin (fa) (CIN)
2013	Logan Ryan (3a) Duron Harmon (3b)	Danny Amendola (fa) (DAL)		Ryan Allen (fa)
2014	Jimmy Garoppolo (2) James White (4b) Cameron Fleming (4c)	LeGarrette Blount (fa) (TEN) Alan Branch (2) (ARI) Patrick Chung (2) (NE)		Malcolm Butler (fa)
2015	Malcom Brown (1) Jordan Richards (2) Geneo Grissom (3) Trey Flowers (4a) Shaq Mason (4c) Joe Cardona (5)	Dion Lewis (5) (PHI) Jabaal Sheard (2) (CLE)	LaAdrian Waddle (fa) CW (DET)	David Andrews (fa) Justin Coleman (fa) (MIN) Brandon King (fa)
2016	Cyrus Jones (2) Joe Thuney (3a) Jacoby Brissett (3b) Vincent Valentine (3c) Malcolm Micthell (4) Elandon Roberts (6b) Ted Karras (6c)	Chris Hogan (fa) (SF) Chris Long (1) (STL) Shea McClellin (1) (CHI)	Martellus Bennett (2) (tr-CHI) Michael Floyd (1) CW (ARI) Barkevious Mingo (1) (tr-CLE) Eric Rowe (2) (tr-PHI) Kyle Van Noy (2) (tr-DET)	D.J. Foster (fa) Jonathan Jones (fa) Matt Lengel (fa) (CIN)
TE: Tea	am in parenthesis is the play	er's prior team	RESERVE/PUP: (2)	RESERVE/INJURED (3)

(#) - indicates round drafted

(fa) - indicates non-drafted free agents

RESERVE/PUP: (2) Tre' Jackson (4b) Sebastian Vollmer (2d)

RESERVE/INJURED (3) Jonathan Freeny (fa) (MIA) Rob Gronkowski (2a)

Rob Gronkowski (2a) Greg Scruggs (7) (SEA)



10

UNOFFICIAL DEPTH CHART

Unofficial depth chart compiled by Patriots media relations

			FENSE	
WR:	15 Chris Hogan	80 Danny Amendola	18 Matthew Slater	
LT:	77 Nate Solder	68 LaAdrian Waddle		
LG:	62 Joe Thuney	69 Shaq Mason		
C:	60 David Andrews	<u>75</u> Ted Karras		
RG:	69 Shaq Mason	75 Ted Karras		
RT:	61 Marcus Cannon	71 Cameron Fleming		
TE:	88 Martellus Bennett	82 Matt Lengel		
WR:	11 Julian Edelman	19 Malcolm Mitchell	14 Michael Floyd	
QB:	12 Tom Brady	10 Jimmy Garoppolo	7 Jacoby Brissett	
RB:	28 James White	33 Dion Lewis	46 James Develin	
RB:	29 LeGarrette Blount	38 Brandon Bolden	<u>27</u> D.J. Foster	
LE:	95 Chris Long	92 Geneo Grissom	FENSE	
DT:	97 Alan Branch	99 Vincent Valentine		
DT:	90 Malcom Brown	<u>99</u> <u>Vincent Valentine</u>		
RE:	98 Trey Flowers	93 Jabaal Sheard		
LB:	58 Shea McClellin	51 Barkevious Mingo	52 Elandon Roberts	
LB:	54 Dont'a Hightower	53 Kyle Van Noy		
LB:	50 Rob Ninkovich	58 Shea McClellin		
RCB:	26 Logan Ryan	25 Eric Rowe	24 Cyrus Jones	
LCB:	21 Malcolm Butler	22 Justin Coleman	31 Jonathan Jones	
S:	23 Patrick Chung	30 Duron Harmon	37 Jordan Richards	
S:	32 Devin McCourty	43 Nate Ebner	36 Brandon King	
K:	3 Stephen Gostkowski		AL TEAMS	
P:	6 Ryan Allen			
H:	6 Ryan Allen			
PR:	80 Danny Amendola	24 Cyrus Jones	11 Julian Edelman	
KR:	24 Cyrus Jones	80 Danny Amendola	18 Matthew Slater	27 D.J. Foster
LS:	49 Joe Cardona			
Denni			IATION GUIDE	don-TAY
	y Amendola rette Blount	am-men-DOLE-uh LUH-gare-et BLUNT	Dont'a Hightower Ted Karras	CARE-us
	y Brissett	briss-ETTE	Matt Lengel	LENG-guhl
	ardona	car-DOAN-a	Barkevious Mingo	bar-KEY-vee-us
•	en Gostkowski o Grissom	gost-COW-ski GEE-no	Jabaal Sheard Joe Thuney	juh-BALL SHEERD TOO-nee
Gene			Jue muney	



2016 TRANSACTIONS

UPDATED: December 27, 2016

J

OF DATED. DO	2010	
JANUARY, 20		
1/25/2016	Barker, Chris	Signed to a future contract
1/25/2016 1/25/2016	Carter, DeAndre Iosefa, Joey	Signed to a future contract Signed to a future contract
1/25/2016	Melvin, Rashaan	Signed to a future contract
1/25/2016	Milton, Keavon	Signed to a future contract
1/25/2016	Thompson, Cedric	Signed to a future contract
1/25/2016	Vaughters, James	Signed to a future contract
1/25/2016 1/26/2016	Vereen, Brock Vellano, Joe	Signed to a future contract Signed to a future contract
1,20,2010	Venano, see	
FEBRUARY, 20		Released
2/17/2016	Johnson, Leonard	Released
MARCH, 2016		
3/2/2016	Chandler, Scott	Released
3/2/2016 3/4/2016	LaFell, Brandon Fleming, Darius	Released Released
3/9/2016	Humber, Ramon	Signed
3/9/2016	Fletcher, Dane	Released
3/11/2016	Hogan, Chris	Signed
3/11/2016 3/15/2016	Kearse, Frank Ebner, Nate	Signed Re-signed
3/15/2016	Cooper, Jonathan	Acquired Via Trade (Arizona)
3/15/2016	Jones, Chandler	Traded to Arizona
3/17/2016	Bennett, Martellus	Acquired Via Trade (Chicago)
3/18/2016 3/18/2016	Brown, Donald Long, Chris	Signed Signed
3/18/2016	McClellin, Shea	Signed
3/24/2016	Washington, Nate	Signed
3/30/2016	Biggers, E.J.	Signed
APRIL, 2016		
4/4/2016	Harbor, Clay	Signed
4/4/2016	Knighton, Terrance	Signed
4/7/2016 4/11/2016	Kuhn, Markus Gaffney, Tyler	Signed Released
4/12/2016	Blount, LaGarrette	Signed
4/12/2016	Coleman, Justin	Signed
4/12/2016	King, Brandon	Signed
4/13/2016 4/14/2016	Easley, Dominique Gaffney, Tyler	Released Signed
4/15/2016	Jones, Chris	Released
4/15/2016	Kitchen, Ishmaa'ily	Released
4/22/2016	Steward, Tony	Signed
4/22/2016 4/29/2016	Yount, Christian Jones, Cyrus	Signed Drafted
4/29/2016	Thuney, Joe	Drafted
4/29/2016	Brissett, Jacoby	Drafted
4/29/2016	Valentine, Jacoby	Drafted
4/30/2016 4/30/2016	Mitchell, Malcolm Grugier-Hill, Kamu	Drafted Drafted
4/30/2016	Roberts, Elandon	Drafted
4/30/2016	Karras, Ted	Drafted
4/30/2016	Lucien, Devin	Drafted
MAX 2016		
MAY, 2016 5/2/2016	Melvin Rashaan	Released
5/2/2016	Vaughters, James	Released
5/6/2016	Jones, Cyrus	Signed/Draft Choice
5/6/2016	Thuney, Joe Valentine, Vincent	Signned/Draft Choice
5/6/2016 5/6/2016	Mitchell, Malcolm	Signed/Draft Choice Signed/Draft Choice
5/6/2016	Grugier-Hill, Kamu	Signed/Draft Choice
5/6/2016	Roberts, Elandon	Signed/Draft Choice
5/6/2016 5/6/2016	Karras, Ted Lucien, Devin	Signed/Draft Choice Signed/Draft Choice
5/6/2016	Bentley, V'Angeloa	Signed
5/6/2016	Foster, D.J.	Signed
5/6/2016	Hamilton, Woodrow	Signed
5/6/2016	Johnson, D.J.	Signed
5/6/2016 5/6/2016	Jones, Jonathan LeBlanc, Cre'von	Signed Signed
5/6/2016	Scheu, Steven	Signed
5/6/2016	Williams, Bryce	Signed
5/6/2016	Iosefa, Joey	Released
5/9/2016 5/9/2016	Johnson, Anthony Bostic, Jonathan	Signed Traded to Detroit
5/11/2016	Steward, Tony	Released
5/13/2016	Iosefa, Joey	Signed
JUNE, 2016		
6/10/2016	Williams, Michael	Released
6/16/2016	Discott Jacoby	Cigned/Droft Chaise

JULY, 2016		
7/21/2016	Johnson, C.J.	Released
7/21/2016	Yount, Christian	Released
7/24/2016	Kerbyson, Kyler	Signed
7/24/2016	Sunseri, Vinnie	Signed
7/27/2016 7/27/2016	Halapio, Jon Pascoe, Bear	Signed Signed
//2//2010		Signed
AUGUST, 20		
8/14/2016 8/16/2016	Kerbyson, Kyler Vereen, Brock	Released Released
8/22/2016	Bentley, V'Angelo	Released
8/22/2016	Pascoe, Bear	Released
8/22/2016	Thompson, Cedric	Released
8/23/2016	Biggers, E.J.	Released
8/23/2016 8/23/2016	Brown, Donald Kearse, Frank	Released Released
8/24/2016	Washington, Nate	Released
8/25/2016	Mingo, Barkevious	Acquired
8/29/2016	Knighton, Terrance	Released
8/29/2016 8/29/2016	Strork, Bryan	Released Placed on
8/30/2016	Jackson, Tre' Humber, Ramon	Released
8/30/2016	Milton, Keavon	Released
8/30/2016	Scheu, Steven	Released
8/30/2016	Lewis, Dion	Placed on
8/30/2016	Vollmer, Sebastian	Placed on
SEPTEMBER	, 2016	
9/3/2016	Barker, Chris	Released
9/3/2016	Carter, DeAndre	Released
9/3/2016 9/3/2016	Dobson, Aaron Gaffney, Tyler	Released Released
9/3/2016	Grissom, Geneo	Released
9/3/2016	Grugier-Hill, Kamu	Released
9/3/2016	Halapio, Jon	Released
9/3/2016 9/3/2016	Hamilton, Woodrow Harper, Chris	Released Released
9/3/2016	Iosefa, Joey	Released
9/3/2016	Johnson, Rufus	Released
9/3/2016	Kuhn, Markus	Released
9/3/2016	LeBlanc, Cre'von	Released
9/3/2016 9/3/2016	Lucien, Devin Martin, Keshawn	Released Released
9/3/2016	Roberts, Darryl	Released
9/3/2016	Snyder, Kevin	Released
9/3/2016	Sunseri, Vinnie	Released
9/3/2016 9/3/2016	Vellano, Joe Williams, Bryce	Released Released
9/4/2016	Barker, Chris	Signed to
9/4/2016	DeBord, Clay	Signed to
9/4/2016	Grissom, Geneo	Signed to
9/4/2016 9/4/2016	Hamilton, Woodrow	Signed to Signed to
9/4/2016	Johnson, Rufus Lucien, Devin	Signed to
9/5/2016	Sankey, Bishop	Signed to
9/5/2016	Street, Devin	Signed to
9/6/2016	Hilton, Mike	Signed to
9/6/2016	Sunseri, Vinnie	Signed to
9/7/2016	Rowe, Eric	Acquired Released
9/7/2016 9/7/2016	Kline, Josh Gause, Quentin	Signed to
9/7/2016	Johnson, Rufus	Released
9/13/2016	Hilton, Mike	Released
9/14/2016	White, DeAndrew	Signed to
9/15/2017 9/15/2017	Silberman, Ian DeBord, Clay	Signed to Released
9/26/2017	Johnson, Anthony	Released
9/27/2016	Hughes III, John	Signed
9/27/2016	Brown, Da'Ron	Signed to
9/28/2016 9/28/2016	Johnson, Anthony Silberman, Ian	Signed to Released
5,20,2010	choermany fan	Keleuseu
OCTOBER, 2		Cienced
10/1/2016 10/1/2016	Scruggs, Greg Gronkowski, Glenn	Signed Signed to
10/1/2016	Hughes III, John	Released
10/1/2016	Brown, Da'Ron	Released
10/3/2016	Harbor, Clay	Released
10/5/2016	Farris, Chase	Signed to
10/5/2016	Gause, Quentin	Released

10/5/2016

10/7/2016

10/8/2016

10/8/2016

10/11/2016

10/12/2016

10/12/2016

Gause, Quentin

Brissett, Jacoby

Hamilton, Woodrow

Cooper, Jonathan

Silberman, Ian

Evans, Shaquelle

Gronkowski, Glenn

ased ased ased ased ased ased ased ased ased uired Via Trade (Cleveland) ased ased ed on Reserve/P.U.P. ased ased ased ed on Reserve/P.U.P. ed on Reserve/P.U.P. ased ased ased

ased ased ased ased ased ased ased ased ased ased ased ased ased ased ased ased ased ed to the practice squad uired Via Trade (Philadelphia) ased ed to the practice squad ased from the practice squad ased from the practice squad ed to the practice squad ed to the practice squad ased from the practice squad ased ed ed to the practice squad ed to the practice squad ased from the practice squad

ed to the practice squad ased ased from the practice squad Released Signed to the practice squad Released from the practice squad Placed on Reserve/Injured Signed from the practice squad Released Signed to the practice squad Signed to the practice squad Released from the practice squad

J

6/10/2016	williams, Michael
6/16/2016	Bissett, Jacoby



2016 TRANSACTIONS

OCTOBER, 2016 (continued)

10/15/2016	Grissom, Geneo
10/15/2016	Johnson, Anthony
10/15/2016	Freeny, Jonathan
10/15/2016	Scruggs, Greg
10/17/2016	Gaffney, Tyler
10/17/2016	Gronkowski, Glenn
10/18/2016	Douglas, Jamil
10/18/2016	Silberman, Ian
10/20/2016	Reilly, Trevor
10/20/2016	Evans, Shaquelle
10/24/2016	Johnson, Anthony
10/24/2016	Sunseri, Vinnie
10/25/2016	Van Noy, Kyle
10/25/2016	Derby, AJ
10/25/2016	Gary, Shamiel
10/26/2016	Johnson, Anthony
10/26/2016	Farris, Chase
10/29/2016	Gaffney, Tyler
10/31/2016	Collins, Jamie

NOVEMBER, 2016

to the liberty a	
11/1/2016	Farris, Chase
11/1/2016	Traylor, Austin
11/2/2016	Lengel, Matt
11/7/2016	Bates, Trevor
11/7/2016	Gronkowski, Glenn
11/10/2016	Gaffney, Tyler
11/12/2016	Lewis, Dion
11/12/2016	Backman, Kennard
11/12/2016	Gaffney, Tyler
11/12/2016	Traylor, Austin
11/15/2016	Backman, Kennard
11/16/2016	Gronkowski, Glenn
11/26/2016	Gary, Shamiel
11/28/2016	Foster, D.J.
11/28/2016	Kiilgo, Darius
11/29/2016	Backman, Kennard
11/30/2016	Foster, D.J.
11/30/2016	Gronkowski, Glenn

DECEMBER, 2016

12/2/2016	Gronkowski, Glenn
12/2/2016	Backman, Kennard
12/3/2016	Gronkowski, Rob
12/3/2016	Foster, D.J.
12/8/2016	Kilgo, Darius
12/9/2016	Whalen, Griff
12/10/2016	Kilgo, Darius
12/15/2016	Floyd, Michael
12/15/2016	Whalen, Griff
12/21/2016	Brissett, Jacoby
12/21/2016	Hamilton, Woodrow
12/23/2016	Hamilton, Woodrow

Signed from the practice squad Signed from the practice squad Placed on Reserve/Injured Placed on Reserve/Injured Signed from the practice squad Signed from the practice squad Signed to the practice squad Released from the practice squad Signed to the practice squad Released from the practice squad Released Released from the practice squad Acquired Via Trade (Detroit) Traded to Denver Signed to the practice squad Signed to the practice squad Released from the practice squad Signed from the practice squad Traded to Cleveland

Signed to the practice squad Signed to the practice squad Signed from Cincinnati practice squad Released from the practice squad Released Activated to the 53-man roster Signed to the practice squad Signed to the practice squad Released from the practice squad Released from the practice squad Signed to the practice squad

Releases from the practice squad Released Claimed off Waivers (Denver) Signed to the practice squad Signed to the practice squad Released from the practice squad

Signed to the practice squad Released from the practice squad Placed on Reserve/Injured Signed from the practice squad Released Signed to the practice squad Claimed off Waivers (Arizona) Released Activated to the 53-man roster Released

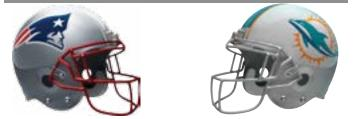
Signed to the practice squad

1	9	
l	L.	





SERIES HISTORY



The New England Patriots and Miami Dolphins will square off for the 103rd time, including three playoff games, in their 51st year as division foes and for the for the second of two meetings in 2016. The Patriots beat Miami, 31-24, on Sept. 18 at Gillette Stadium.

The Patriots will be playing against Miami in the final regular game of the season for the second straight year and for the 14th time overall. Of those 14 games, seven of them were played in Miami, including the final game of the 2015 season. The Patriots and Dolphins are tied at 7-7 in those games but New England is 3-4 in those games at Miami.

The only other time the two teams played met on New Year's Day was on Jan. 1, 2006 in the final game of the 2005 season, a 28-26 win by Miami.

The Patriots have lost on their last three visits to Miami.

The Patriots and Dolphins have split the annual series for the last three seasons with both teams winning their home contests and losing on the road.

The Patriots have had the upper hand at home against Miami, holding a 33-17 record in games played in New England in the regular-season, including a 13-2 record at Gillette Stadium. But the Patriots are only 15-36 all-time in Miami, including two postseason games. Miami beat the Patriots at Gillette Stadium for the first time in the final game of the 2005 season, 28-26, when Patriots starting QB Tom Brady was pulled out of action after the first quarter. Miami also beat the Patriots, 38-13, at Gillette Stadium, on Sept. 21, 2008

The Dolphins and Patriots met for the first time in 1966 and began playing twice a year during the regular season in 1967, except in 1982 during the strike year. The Patriots swept the series nine times.

The two have played three times in the postseason with New England holding a 2-1 advantage.

SERIES BREAKDOWN

MIAMI 53, NEW ENGLAND 49

(Including New England 2, Miami 1 in Playoffs)

*-A Miami home game was	s played in Tampa in 1969
-------------------------	---------------------------

Record in New England	. 34-17 (Incl. 1-0 in playoffs)
Record in Foxborough	
Record in Boston	
Record in Miami	. 15-36 (Incl. 1-1 in playoffs)
Record at Dolphins / Pro Player / Joe Robbie	/ Sun Life 11-18
Record at Orange Bowl	
Record in Tampa*	
Seasonal Sweeps	Patriots 9, Dolphins 13
Seasonal Splits	26 (Most recent 2015)
Bill Belichick vs. Miami 21-	14 (21-12 with New England)

QUICK HITS

★ Since Bill Belichick became Patriots head coach in 2000, New England is 21-12 (.636) against the Miami Dolphins.

★ Since 2000, the Patriots are 74-27 (.733) against AFC East opponents. The Patriots are 21-12 against the Dolphins over that span and are 24-10 against the New York Jets and 29-4 against the Buffalo Bills in that time. The Patriots were 3-1 against Indianapolis from 2000 through 2001 when they were in the AFC East.

 \star The Patriots have not been swept in their season series with a divisional opponent since 2000, when they lost both games to Miami and also to the New York Jets.

TALE OF	THE TAPE	
2016 Regular Season	New England	Miami
Record	13-2	10-5
Divisional Standings	1st	2nd
Total Yards Gained	5,784	5,044
Total Offense (Rank)	385.6 (5)	336.3 (22)
Rush Offense	116.8 (8)	116.6 (9)
Pass Offense	268.8 (4)	219.7 (26)
Points Per Game	27.1 (5)	23.3 (16)
Touchdowns Scored	47	43
Third Down Conversion Pct.	45.1	35.2
Team Passer Rating	108.3	95.7
Total Yards Allowed	4,943	5,726
Total Defense (Rank)	329.5 (8)	381.7 (30)
Rush Defense	89.5 (3)	141.8 (30)
Pass Defense	240.1 (14)	229.9 (13)
Points Allowed/Game	15.7 (1)	23.0 (14)
Touchdowns Allowed	25	39
Third Down Defense (Pct.)	35.6	34.8
Field Goals Made/Attempted	25/29	16/21
Possession Avg.	31:13	28:22
Sacks Allowed/Yards Lost	24/148	30/216
Sacks Made/Yards	34/227	33/226
Passing TD/Int. (Off.)	29/2	25/14
Passing TD/Int. (Def.)	19/12	27/16
Penalties Against/Yards	86/755	116/1068
Punts/Avg.	69/41.3	85/44.5
Takeaway/Giveaway Ratio	+10 (3t)	+4 (10t)

PATRIOTS VS. MIAMI IN THE LAST GAME

This week's game will be the 15ht time the two teams have played against each other in the final game of the season. It also marks the second straight season the Patriots will end the regular season at Miami.

DATE	SCORE	W/L	OPPONENT
12/17/67	32-41	L	at Maimi
12/15/74	27-34	L	at Miami
12/18/78	3-23	L	at Miami
12/22/86	34-27	W	at Miami
12/28/87	24-10	W	at Miami
12/27/92	13-16	L	vs. Miami (OT)
01/02/94	33-27	W	vs. Miami (OT)
12/22/97	14-12	W	at Miami
12/24/00	24-27	L	vs. Miami
12/29/02	27-24	W	vs. Miami (OT)
01/01/06	26-28	L	vs. Miami
01/02/11	38-7	W	vs. Miami
12/30/12	28-0	W	vs. Miami
01/03/16	10-20	L	at Miami





2016 MEETING #1: PATRIOTS 31, DOLPHINS 24

October 29, 2015 ★ Gillette Stadium

	1	2	3	4	Final
Miami Dolphins	0	3	7	14	- 24
New England Patriots	14	10	7	0	— 31

The New England Patriots got off to a hot start, taking a 31-3 lead in the third quarter before hanging on for a 31-24 win over the Miami Dolphins to improve to a 2-0 start to the season.

Miami trimmed the Patriots lead to 31-24 with 6:06 left to play. The Patriots moved to the Miami 21-yard line but K Stephen Gostkowski's 39-yard field goal attempt sailed wide right, allowing the Dolphins to get the ball back with 1:04 to play. The Dolphins reached the 29-yard line with nine seconds to play and attempted a pass into the end zone that was intercepted by DB Duron Harmon to secure the win.

Garoppolo started the game, and led the Patriots on three straight scoring drives for a 21-0 lead before being forced to leave the game late in the second quarter with a shoulder injury. He finished the game 18-of-27 for 234 yards with three touchdowns.

TE Martellus Bennett and RB LeGarrette Blount both had big games. Bennett had five receptions for 114 yards, including a 20-yard touchdown pass and a 37-yard pass from backup QB Jacoby Brissett to help set up a third-quarter touchdown run. Blount finished with 123 yards on 29 attempts for a 4.2-yard average and scored on a 9-yard touchdown run in the third quarter.

Garoppolo capped an 8-play, 75-yard drive with a 12-yard touchdown pass to WR Danny Amendola on the first possession of the game. A 19-yard pas and a 24-yard pass from Garoppolo to WR Chris Hogan helped get in position for his 20-yard touchdown to TE Martellus Bennett for a 14-0 first quarter lead. Garoppolo finished a 12-play, 76-yuard drive with a 10-yard touchdown pass to Amendola to go up 21-0 early in the second quarter.

Miami, who ran just six plays in the first quarter, finally got on the board as time expired in the first half with a field goal that made it 24-3 at the break.

On the Patriots first offensive play in the third quarter, Brissett completed his first pro pass, a 37-yard gain to Bennett to get into Miami territory. A 14-yard pass to RB James White followed by a 15-yarer to Bennett helped get into position for Blount's 9-yard touchdown run for a 31-3 third quarter lead.

Miami scored on their next three offensive drives behind two touchdown throws from QB Ryan Tannehill and a 7-yard touchdown run by RB Kenyan Drake to close the gap to 31-24 late in the fourth quarter. Tannehill completed 20-of-21 passes to start the second half.

The Patriots possessed the ball for 36:46 compared to Miami's 23:14.

BRADY VS. MIAMI

Tom Brady is scheduled to start at quarterback against Miami for the 29th time and has compiled a 19-9 record in his previous 28 starts against the Dolphins. Brady is 69-18 in his career as a starter in the regular-season against AFC East opponents, with nine of the 18 losses coming to the Dolphins. One of those losses was in the final game of the 2005 season when Brady was pulled after the first quarter.

TOM BRADY VS. MIAMI DOLPHINS (19-9)
(REGULAR SEASON)

Date	H∕A	Α	С	Yd	%	TD	<u> </u>	Rating	W/L	<u>Score</u>
10/07/01	А	24	12	86	.500	Ο	Ο	58.7	L	10-30
12/22/01	Н	19	11	108	.579	1	Ο	91.6	W	20-13
10/06/02	А	31	17	240	.548	2	2	74.7	L	13-26
12/29/02	Н	44	25	221	.568	1	1	68.5	W	27-24
10/19/03	А	34	24	283	.706	2	Ο	115.2	W	19-13
12/07/03	Н	31	16	163	.516	Ο	Ο	67.0	W	12-0
10/10/04	Н	19	7	76	.368	2	1	62.6	W	24-10
12/20/04	А	29	18	171	.621	З	4	73.3	L	28-29
11/13/05	А	36	21	275	.583	2	2	77.9	W	23-16
01/01/06*	Ή	8	З	37	.375	1	1	52.6	L	26-28
10/08/06	Н	29	16	140	.552	2	Ο	91.2	W	20-10
12/10/06	А	25	12	78	.480	0	0	55.1	L	0-21
10/21/07	А	25	21	354	.840	6	Ο	158.3	W	49-28
12/23/07	Н	33	18	215	.545	З	2	79.7	W	28-7
11/08/09	н	37	25	332	.676	1	1	93.5	W	27-17
12/06/09	А	29	19	352	65.5	2	2	101.5	L	21-22
10/04/10	А	24	19	153	.792	1	0	107.1	W	41-14
01/02/11	Н	16	10	199	.625	2	0	145.6	W	38-7
09/12/11	А	48	32	517	.667	4	1	121.6	W	38-24
12/24/11	Н	46	27	304	.587	1	0	85.8	W	27-24
12/02/12	А	40	24	238	.600	1	1	74.8	W	23-16
12/30/12	Н	36	22	284	.611	2	0	104.4	W	28-0
10/27/13	Н	22	13	116	.591	1	1	69.5	W	27-17
12/14/13	А	55	34	364	.618	2	1	85.7	L	20-24
09/07/14	А	56	29	249	.518	1	0	69.7	L	20-33
12/14/14	Н	35	21	287	.600	2	1	93.4	W	41-13
10/29/15	Н	38	26	456	.684	4	0	133.2	W	36-7
<u>01/03/16</u>	А	21	12	134	.571	0	0	76.3	L	10-20
Totals	8	890	534 (6,332	.600	49	21	90.2		19-9

*-Played only the first quarter





CONNECTIONS

NEW ENGLAND TIES

★ Dolphins LB Kiko Alonso was born in Newton, Mass.

★ Miami **special teams coordinator/assistant head coach Darren Rizzi** played at the University of Rhode Island from 1988-91 and later returned to the school to coach, in addition to stints at New Haven and Northeastern.

★ Dolphins defensive backs coach Lou Anarumo was the assistant head coach/defensive backs/special teams at Harvard from 1995-2000.

★ Miami tight ends coach Shane Day coached the quarterbacks at Connecticut from 2012-13.

★ Dolphins assistant wide receivers coach Ben Johnson worked at Boston College from 2009-11.

★ Miami defensive quality control coach Rusty McKinney coached at Bentley College in Waltham, Mass. for five seasons and also spent time working at St. Anselm College in Manchester, N.H.

SOUTH FLORIDA TIES

- ★ Patriots **QB Jacoby Brissett** is from West Palm Beach, Fla.
- ★ Patriots **DL Jabaal Sheard** is from Hollywood, Fla.
- ★ Patriots RB James White is from Ft. Lauderdale, Fla.

FORMER PATRIOTS

★ Miami wide receivers coach Shawn Jefferson played for the Patriots from 1996-99.

★ Dolphins LB Trevor Reilly spent much of the 2016 season on the New England practice squad before he was signed by Miami on December 19.

FORMER DOLPHINS

★ Patriots tight ends coach Brian Daboll was the Dolphins offensive coordinator in 2011.

FORMER NFL TEAMMATES

 Miami S Isa Abdul-Quddus played with New England OL LaAdrian Waddle at the Detroit Lions.

- ★ Dolphins T Branden Albert played in Kansas City when Patriots tight ends coach Brian Daboll was the offensive coordinator for the Chiefs.
- Miami LB Kiko Alonso, C/G Kraig Urbik and DE Mario Williams played with Patriots DL Alan Branch and WR Chris Hogan at the Buffalo Bills.
- Miami OL Jermon Bushrod played with Patriots TE Martellus Bennett and LB Shea McClellin at the Chicago Bears.

CONNECTIONS (CONTINUED)

 Dolphins TE MarQueis Gray played with Patriots RB Dion Lewis and DL Jabaal Sheard at the Cleveland Browns.

★ Gray also played with Patriots WR Chris Hogan at the Buffalo Bills.

 Miami DE Jason Jones was teammates with New England DL Alan
 Branch at the Seattle Seahawks and OL LaAdrian Waddle at the Detroit Lions.

★ Dolphins CB Byron Maxwell also played with Branch the Seahawks.

★ Dolphins DT Ndamukong Suh and Patriots OL LaAdrian Waddle were teammates at the Detroit Lions.

★ Miami head coach Adam Gase was the wide receivers coach at the Broncos when Patriots offensive coordinator Josh McDaniels was the head coach in Denver.

★ Gase also coached Patriots TE Martellus Bennett when he was the offensive coordinator for the Chicago Bears in 2015.

★ Miami quarterbacks coach Bo Hardegree was an offensive assistant for the Bears when Patriots TE Martellus Bennett and LB Shea McClellin played in Chicago.

★ Dolphins offensive quality control coach Chris Kuper played for the Broncos when Patriots offensive coordinator Josh McDaniels was the head coach in Denver. Kuper played for the team from 2006-13 and was an offensive co-caption in 2010 under McDaniels.

FORMER COLLEGE TEAMMATES

★ Miami special teams coordinator/assistant head coach Darren Rizzi worked at Rutgers when Patriots DB Devin McCourty played for the Scarlet Knights.

★ Dolphins defensive backs coach Lou Anarumo coached at Syracuse with Patriots running backs coach Ivan Fears in 1990.

★ Dolphins senior defensive assistant Jim Washburn worked with Patriots offensive line coach Dante Scarnecchia at Southern Methodist University in 1976.

Miami LB Kiko Alonso and LB Spencer Paysinger played with Patriots
 RB LeGarrette Blount and S Patrick Chung at Oregon.

★ Dolphins S Michael Thomas and Patriots DL Cameron Fleming were teammates at Stanford.

★ Miami T Ja'Wuan James played with Patriots DB Justin Coleman at the University of Tennessee.

★ Miami **T Branden Albert** and New England **DE Chris Long** played together at Virginia.





PATRIOTS 41, JETS E

December 24, 2016 ★ Gillette Stadium

	1	2	3	4	Final
New York Jets	0	0	0	3	— 3
New England Patriots	10	17	7	7	— 41

The New England Patriots improved to a 13-2 record and inched one step closer to securing the top seed in the AFC playoff field. A win in the season-finale against Miami will give the Patriots the top seed.

QB Tom Brady threw three touchdown passes to help lead the Patriots to a 41-3 victory over the New York Jets for the Patriots 17th series sweep in the annual series. The patriots jumped to a 27-0 first half lead and held the jets to just eight pass completions.

The Patriots defense forced four turnovers with two interceptions by CB Malcolm Butler, one by DB Eric Rowe and a forced fumble by rookie LB Elandon Roberts that was recovered by Butler. The Patriots scored 24 points off the four turnovers. The Patriots defense was stellar on third down, holding the Jets to just one conversion on 11 attempts.

After stopping the Jets on three straight plays to start the game, the Patriots drove 42-yards in nine plays before settling for a 29-yard field goal by K Stephen Gostkowski. Butler picked off Jets QB Bryce Petty on the ensuing series to give the Patriots the ball at midfield. A 22-yard pass from Brady to WR Chris Hogan on third down helped get in position for Brady's 5-yard touchdown pass to TE Martellus Bennett for a 10-0 first quarter lead.

The Patriots scored 17 unanswered points in the second quarter. Roberts forced a fumble on a hit to Jets RB Khiry Robinson that was recovered by Butler at the Jets 28-yard line early in the second quarter. That helped lead to a 22-yard field goal and a 13-0 lead.

Rowe had his first interception of his Patriots career later in the quarter when he picked off a QB Ryan Fitzpatrick pass at the New England 46-yard line. Fitzpatrick was forced into the game following an injury to Petty. A 35-yard pass from Brady to WR Julian Edelman later in e series helped set up Brady's 18-yard touchdown pass to WR Matt Lengel, his first career reception. The Patriots got the ball back with 1:30 left and a 47-vard pass interference penalty moved the ball to the Jets 25-yard line to set up Brady's 25-yard touchdown pass to RB James White for a 27-0 halftime lead.

RB Legarrette Blount scored on back-to-back drives with a 1-yard touchdown run in the third quarter and a 1-yard touchdown run in the fourth quarter to make it 41-0.

The Jets finally got on the board with a field goal midway through the fourth quarter



PATS WIN 13 GAMES

The win over the Jets was the Patriots 13th win of the season. The Patriots have now won 13 or games in a season six times, tied with Denver for the second most in NFL history. PATRIOTS 13-WIN SEASONS

13 13-77117 30
2003-14-2
2004-14-2
2007-16-0
2010-14-2
2011-13-3
2014-13-2

MOST SEASONS WITH 13 OR MORE WINS <u>win seasons</u> 9

9
6
6
5
5
5

DIVISIONAL DOMINANCE

The New England Patriots own a 75-22 (.773) record in regular season AFC East games since the beginning of the 2001 season, compiling the best intra-division record of any team in the NFL

NEL'S TOP DIVISIONAL RECORDS SINCE 2001

Team	W	L	т	Pct.
New England	75	22	0	.773
Indianapolis	69	28	0	.711
Green Bay	67	28	1	.703
Pittsburah	67	31	0	.684

AFC EAST DIVISIONAL RECORDS SINCE 2001

Team	W	L	Т	Pct.	Div. Titles	Years
New England	75	22	0	.773	14	2001, 03-07, 09-16
N.Y. Jets	44	53	0	.454	1	2002
Miami	40	56	0	.417	1	2008
Buffalo	35	61	0	.365	0	-

PATS AIM FOR ANOTHER NO. SEED

The Patriots can clinch the top seed. The Patriots have earned five number one seeds (2014, 2011, 2010, 2007 and 2003) in the postseason since 1990, the most in the NFL under that system. The NFL began playoff seeding in 1975 and the current playoff format was instituted in 1990.

MOST NO. 1 SEEDS IN THE PLAYOFF FIELD (SINCE 1990)

New Lingianu	5	
Denver	5	
Dallas	4	
Pittsburgh	4	
San Francisco	4	
		MOST NO. 1 SEEDS OVERALL (SINCE 1975)
San Francisco	8	
Denver	8	
Pittsburgh	6	
Dallas	6	
	-	
New England	5	
Oakland	5	

Now England

DEFENSE HOLDS JETS TO 8 COMPLETIONS

The Patriots defense held the New York Jets to just eight completions. It is the 26th time the Patriots defense has held its opponent under 10 completions in a game and the first since holding Tennessee to two completions on Oct. 18, 2009.

LOW INTERCEPTION MARK

The 2016 Patriots have thrown just two interceptions in 2016 through the first 16 weeks of the season with 516 pass attempts, the fewest interceptions thrown by any team though the first 16 weeks of the season since the 1970 merger. Prior to the Patriots, the fewest interceptions through the first 16 weeks of the season were five interceptions. The 2016 Dallas Cowboys and the 2016 Minnesota Vikings have thrown just four interceptions.

CLOSING ON NFL PICK RECORD

The Patriots have thrown just two interceptions in 2016. The NFL record for fewest interceptions thrown in a season by an NFL team since the 1970 merger is five. The Patriots had just five passes intercepted in 2010, tying the NFL mark for fewest interceptions in a single season. New England attempted 507 passes in 2010, with just five resulting in interceptions. The Patriots are the only team of that group to have only five interceptions with over 500 pass attempts. The 2016 Patriots have 516 pass attempts and just two interceptions

	FEWEST INTERCEPTIONS IN A SEASON		
Year	Team	Int.	Pass Attempts
2010	New England	5	507
2011	San Francisco	5	451
1990	Kansas City	5	449
1990	NY Giants	5	398
1966	Green Bay	5	318
1960	Cleveland	5	264



PATRIDI ast Gam

ANOTHER UNDEFEATED MONT

The Patriots finished the month of December with a 4-0 record for the second undefeated month of the 2016 season. The Patriots finished the month of September with a 3-0 record. The Patriots have 23 undefeated months since the 2000 season, the most in the NFL during that time period. Indianapolis is second with 15 undefeated months during that time.

PATRIOTS UNDEFEATED MONTHS SINCE THE 2000 SEASON (NOT INCLUDING JANUARY)

- 2001 December
- 2003 October, November, December
- 2004 September, November
- 2005 December
- 2006 October
- 2007 September, October, November, December
- 2008 December
- 2010 October, December 2011 - December
- 2012 November
- 2013 September
- 2014 October
- 2015 September, October 2016 - September, December

STINGY DEFENSE

The Patriots defense has 10 seasons holding opponents under 20 points per game since 2001, including in each of the last two seasons. The 2016 Patriots have allowed just 15.7 points per game, the best in the NFL in 2016. The Patriots defense has held it opponent under 20 points in ten games in 2016. The Patriots held their opponents under 20 points 11 times in 2001 and 2006, the most under Bill Belichick. The only other time the Patriots have led the NFL in this category was in 2003 when they finished by allowing just 14.9 points per dame

SEASONS ALLOWING 20 POINTS PER GAME OR FEWER SINCE 2001

leam	Seasons	Years
New England	10	2001, 2003-04, 2006-10, 2014-15
Baltimore	10	2001, 2003-06, 2008-11, 2014
Pittsburgh	10	2001, 2004-08, 2010-12, 2015
Miami	8	2001-03, 2005-06, 2008, 2011-12



BELICHICK'S 13-WIN SEASONS

Bill Belichick is the first head coach in NFL history with 13 or more wins in six different seasons. 2003-14-2

2004-14-2 2007-16-0 2010-14-2 2011-13-3 2016-13-2

BELICHICK REACHES 200 PATS WINS

Bill Belichick now has 200 career regular-season wins with the Patriots, and is the fifth head coach to reach 200 regular-season wins with one team. NFL Head Coaches with the Most wins with one team

George Halas (Chicago) – 318-148 Don Shula (Miami) – 257-133-2 Tom Landry (Dallas)- 250-162 Curly Lambeau (Green Bay) - 209-104-21 Bill Belichick (Patriots) – 200-71 Chuck Noll (Pittsburgh) – 193-148-1

BRADY BIG IN DECEMBER

Tom Brady is 54-10 (.844) in December, the second-best winning percentage in December among quarterbacks in the Super Bowl era. Roger Staubach is first (17-3, .850). Brady has 54 wins in December, which is two more than the 52 by Brett Favre for the most among all NFL quarterbacks. Peyton Manning is next with 49 wins.

BRADY GOOD AGAINST THE JETS

Tom Brady has 23 regular-season wins against the New York Jets as a starter and joins Brett Favre as the only quarterbacks with at least 23 wins against two opponents

MOST WINS BY A STARTING QUARTERBACK AGAINST AN OPPONENT

<u>Player</u>	Wins
Tom Brady	26 wins against Buffalo
Brett Favre	26 wins against Detroit
Tom Brady	23 wins against NY Jets
Brett Favre	23 wins against Chicago
Dan Marino	22 wins against Indianapolis

GOSTKOWSKI DRILLS 300TH FG

K Stephen Gostkowski's 29-yard field goal in the first quarter was his 300th career field goal. He is the 30th NFL player to reach 300 career field goals. His 300 field goals are fifth among active NFL players.

Most Field Goals Among Active NFL kickers 538 Adam Vinatieri

Sebastian Janikowski	414
Phil Dawson	478
Matt Bryant	329
Stephen Gostkowski	301

BUTLER HAS FIST TWO-PICK GAME

CB Malcolm Butler had his first career two-interception game. It is the first time a Patriots player has had two picks in a game since CB Logan Ryan had two interceptions at Baltimore on Dec. 22, 2013.

THE BUTLER DID IT - THREE TIMES

Butler had three total takeaways with two interceptions and a fumble recovery in the second quarter. It is the first time that a Patriots player has had three and an interception at N.Y. Jets (11/22/12).

BRADY TAKES AIM AT INTERCEPTION MARK

Tom Brady has thrown just two interceptions in 399 pass attempts in 2016. Brady's lowest interception total during his career was in 2010 when he threw just four interceptions

,	NFL INTERCEPTION PERCENTAGE (150	MIN ATTEMPTS)
Rank	Player	Int. Pct.
1.	Damon Huard (KC) 2006 (244-1)	0.41
2.	Josh McCown (CHÍ) 2013 (224-1)	0.45
З.	David Garrard (JAC) 2005 (168-1)	0.60
4.	Nick Foles (PHI) 2013 (317-2)	0.63
5.	Joe Ferguson (BÚF) 1976 (151-1)	0.66
6.	Tom Brady (NE) 2010 (492-4)	0.81
7.	Steve DeBerg (KC) 1990 (444-4)	0.90

BLOUNT KEEPS SCORING

RB LeGarrette Blount scored on a 1-yard touchdown run in the third quarter and a 1-yard touchdown in the fourth quarter for his 16th and 17th touch-downs of the season. His 17 rushing touchdowns lead the NFL. He can become the third Patriots player to lead the league in rushing touchdowns. Jim Nance led the AFL in rushing touchdowns in 1966 with 11 and 1967 with 7. Blount's 17 rushing touchdowns are the most since LeSean McCoy had 17 for Phila-delphia in 2011.

MOST RUSHING TOUCHDOWNS/SEASON IN PATRIOTS HISTORY

17	LeGarrette Blount, 2016
14	Curtis Martin, 1996
14	Curtis Martin, 1995
13	BenJarvus Green-Ellis, 2010
13	Corey Dillon, 2006
12	Stevan Ridley, 2012
12	Corey Dillon, 2005
12	Corey Dillon, 2004
12	Antowain Smith, 2001
12	Steve Grogan, 1976
11	BenJarvis Green-Ellis. 2011
11	Horace Ivory,1978
11	Jim Nance, 1966
10	Tony Collins, 1983



PATRIOTS

BLOUNT TIES MARTIN FOR 3RD-MOST TDS

Blount now had 17 touchdowns in 2016, tied with Curtis Martin (17 in 1996) for the third-most touchdowns in a single season for the Patriots

PATRIOTS RECORD FOR MOST OVERALL TOUCHDOWNS IN A SEASON 23 Randy Moss, 2007 [23 receiving]

18 Rob Gronkowksi, 2011 (17 receiving and 1 rushing)

- 17 LeGarrette Blount, 2016 (17 rushing) 17 Curtis Martin, 1996 (14 rushing and 3 receiving)
- 15 Curtis Martin, 1995 (14 rushing and 3 receiving)

BLOUNT NEARING 20 TDS

Blount has 17 rushing touchdowns and needs three in the final to become the 11th running back to reach 20 rushing touchdowns in a single season.

NFL PLAYERS WITH 20 OR MORE RUSHING TDS IN A SEASON

Player	Rushing Touchdowns
LaDainian Tomlinson (San Diego in 2006)	28
Shaun Alexander (Seattle in 2005)	27
Priest Holmes (Kansas City in 2003	27
Emmitt Smith (Dallas in 1995)	25
John Riggins (Washington in 1983)	24
Terry Allen (Washington in 1996)	21
Terrell Davis (Denver in 1998)	21
Priest Holmes (Kansas City in 2002)	21
Joe Morris (NY Giants in 1985)	21
Emmitt Smith (Dallas in 1994)	21
Larry Johnson (Kansas City in 2002)	20

BLOUNT NETS ANOTHER MULTI-TD GAME

Blount had his fourth multiple touchdown game of the 2016 season. He had three vs. Seattle on Nov. 13, two at Pittsburgh on Oct 23 and two vs. Houston Sept. 22. It was the 10th multi-score game of his career.

UNDRAFTED PLAYERS IN A RUSH

Blount added 50 yards to push his career total to 5,071 yards. He is ranked sixth among all-time rookie free agents since the 1970 merger and needs 53 yards to move past Kevin Mack (5,123) into fifth place.

MOST RUSHING YARDS BY AN UNDRAFTED PLAYER (SINCE THE 1970 MERGER)

Player	Yards
Priest Holmes	8,172
Arian Foster	6,527
Fred Jackson	5,746
Willie Parker	5,378
Kevin Mack	5,123
LeGarrette Blount	5,071

BRADY CHASING WINS MARK

Tom Brady has the most wins by an NFL quarterback with 204 career wins. His 204 wins are the fifth most among all players.

	MOST WINS BY AN NFL PLAY
layer	Wins
dam Vinationi	Ποσ

Adam Vinatieri	220
George Blanda	218
Gary Anderson	212
Jerry Rice	210
Tom Brady	204

Р

18

EDELMAN CLOSE TO 100 REC. & 1,000 YDS.

WR Julian Edelman finished with five receptions for 89 yards to push his 2016 totals to 90 receptions for 955 yards. He needs 10 receptions and 45 yards for his second 100-reception and 1,00-yard season. He can join Wes Welker [5 times] as the only Patriots to have at least two seasons with 100 receptions and 1,000 yards. Nineteen NFL players have at least two seasons of 100 receptions and 1,000 yards.

Player	Receptions	Yards
Troy Brown (2001)	101	1,199
Wes Welker (2007)	112	1,175
Wes Welker (2008)	111	1,165
Wes Welker (2009)	123	1,348
Wes Welker (2011)	122	1,569
Wes Welker (2012)	118	1,354
Julian Edelman (2013)	105	1,056

EBNER SETS CAREER HIGH

DB Nate Ebner finished with two special teams tackles to give him 18 for the season, a single-season career high. He had 17 special teams tackles as a rookie in 2012.

BENNETT TIES CAREER TD MARK

TE Martellus Bennett caught a 6-yard touchdown pass from QB Tom Brady in the first quarter for his sixth touchdown of the 2016 season to match his single-season career-high. He had six touchdowns in 2014 with the Chicago Bears.

ROBERTS FORCES THE ISSUE

Rookie LB Elandon Roberts forced a fumble on a hit to Jets RB Khiry Robinson in the second quarter that was recovered by CB Malcolm Butler. The turnover was converted into a field goal. He also led the defense with 11 tackles.

ROWE SNAGS FIRST PATS PICK

CB Eric Rowe picked off a Ryan Fitzpatrick pass in the second quarter for his first interception as a member of the Patriots.

LENGEL CAREER FIRSTS

TE Matt Lengel caught an 18-yard touchdown on his very first NFL reception. It is the first time that has occurred for the Patriots since WR Aaron Dobson caught 39-yard touchdown for his first NFL reception vs. the New York Jets on Sept. 12, 2013.

BRADY SPREADS THE LOVE

Tom Brady connected with TE Matt Lengel on an 18-yard touchdown pass in the second quarter. Brady has now thrown touchdown passes to 64 different players in the regular season, behind Vinny Testaverde who had 70. Most Touchdown Taraets by an NFL Guarterback

Vinny Testaverde 70	כ
Tom Brady 64	-
Steve DeBerg 62	-
Brett Favre 6'	1

WHITE SETS CAREER HIGH

RB James White's 25-yard touchdown reception in the second quarter was his fifth receiving touchdown of the 2016 season to set a single-season high. He had four receiving touchdowns in 2015. The Patriots record for most receiving touchdowns by a running back is seven by Larry Garron in 1964. Billy Lott had six in 1961.

LINEUP NOTES

NEWLY ACQUIRED WR MICHAEL FLOYD MAKES HIS PATRIOTS DEBUT

★ Newly acquired WR Michael Floyd played in his first game with the Patriots He caught a 6-yard pass from QB Jimmy Garoppolo in the fourth quarter.

LB KYLE VAN NOY STARTS IN PLACE OF LB DONT'A HIGHTOWER

★ LB Kyle Van Noy made his second start as a member of the Patriots in place of LB Dont'a Hightower, who was inactive. Van Noy made his first start as a Patriot at San Francisco on Nov. 20.

2016 THIRD-ROUND PICK DL VINCENT VALENTINE MAKES FIRST NFL START

 \star 2016 third-round draft pick \mbox{DL} Vincent Valentine made his first NFL start.



PATRIOTS

*The Patriots can pass the Oakland Raiders (1973-1977) as the only team to advance to six straight Conference Championship games.

*The Patriots have won eight straight division titles (2009-16) to move past the Los Angeles Rams (7-1973-79) for the most consecutive division titles in NFL history. .

*The Patriots have 16 straight winning seasons to tie the San Francisco 49ers (1983-98) and the Dallas Cowboys (1970-85) for the most consecutive winning seasons since the 1970 merger.

*The Patriots have qualified for the playoffs for eight straight seasons and will become the fifth team in NFL history to play in a postseason game in at least eight consecutive seasons in 2016.

*The Patriots have advanced in the postseason for five straight seasons and need to advance in the postseason in 2016 to match the record of six straight seasons of postseason advancement by the Dallas Cowboys (1991-96).

BILL BELICHICK

*Bill Belichick (6) needs to reach one more Super Bowl as a head coach to break a tie with Don Shula (6) for the most conference titles.

*Belichick has four Super Bowl wins as a head coach to match Pittsburgh's Chuck Noll for the most wins. With one more Super Bowl win, Belichick will have the most wins by a head coach in Super Bowl history.

*Belichick won his 14th division title to move past Tom Landry and Don Shula (13) to set the record for most among all head coaches.

*Bill Belichick now has 236 regular seasons wins. He is behind Don Shula (328), George Halas (318) and Tom Landry (250).

*Belichick's Patriots teams have twice recorded five straight years of playoff advancement (2003-07 and 2011-15), tying the NFL record. If the Patriots advance in 2016, they will set the NFL record. John Harbaugh (2008-12), Mike Holmgren (1993-97), John Madden (1973-77) and Andy Reid (2000-04) also won a playoff game in five consecutive seasons.

TOM BRADY

*Tom Brady has 204 wins overall (182 in the regular season and 22 in the postseason) and passed Peyton Manning (200: 186 in the regular season and 14 in the postseason) to become the all-time leader for most wins by an NFL quarterback.

* Brady (182) is just the third NFL quarterback with 180 career regular-season wins, joining Brett Favre (186) and Peyton Manning (186).

*If Brady reaches 30 or more touchdowns passes in 2016, he will become just the fourth player in NFL history with 30 or more touchdown passes in seven seasons, joining Brett Favre (9), Peyton Manning (9) and Drew Brees (9).

*Brady is tied with Peyton Manning with four seasons with 35 or more touchdowns and needs to reach 35 touchdowns in 2016 for his fifth season with 35 or more touchdowns to become the all-time leader in this category.

* Brady became the fifth NFL quarter to reach 60,000 passing yards in the win at the NY Jets 911/27/16}. he now has 61,306 passing yards.

*Brady has passed for 4,000 yards eight times in his career. He needs one more 4,000-yard season to be the third player to reach nine seasons with 4,000 yards, joining Peyton Manning (14) and Drew Brees (11).

*Brady led the NFL with 36 touchdowns passes in 2015, his fourth time leading the NFL in touchdowns. He tied Drew Brees, Len Dawson, Brett Favre, Peyton Manning, Johnny Unitas and Steve Young for most seasons leading the NFL in touchdown passes.

*Brady is in his 17th season in 2016 and became the longest tenured Patriots player, surpassing the 16 seasons by Steve Grogan (1975-90).

*Brady's 17 seasons with one team are tied for the most by an NFL quarterback with John Brodie (San Francisco) and Dan Marino (Miami).

STEPHEN GOSTKOWSKI

*If Stephen Gostkowski leads the NFL in scoring in 2016, he will set the NFL mark for most seasons leading the NFL in scoring with six, moving past Don Hutson (5) and Gino Cappelletti (5). Gostkowski has led the NFL in scoring in 2008 and 2012-15.

*Stephen Gostkowski has led the NFL in scoring in each of the last four seasons (2012-15). He can become just the second player to lead the NFL in scoring in five straight seasons in 2016, joining Don Hutson (1940-44).

 * In 2015, Gostkowski became the first NFL player with four seasons of 150 or more points and can add to that in 2016.

*Gostkowski has the second-best field goal percentage in NFL history from 50 yards or more (76.0 percent (19-of-25).

 * Gostkowski (4) needs one more 30-field goal season to tie David Akers and John Carney for the most in NFL history with five seasons of 30 or more field goals.

*Gostkowski has led the NFL in field goals three times (2008, 2013 and 2014). If he leads the NFL in field goals in 2016, he will join Lou Groza (5), Jack Manders (4), Ward Cuff (4) and Mark Moseley (4) as the only NFL players to lead the NFL in field goals in at least four seasons.

INDIVIDUAL S. TEAM NOTES





Since Robert Kraft purchased the team in 1994, the Patriots have experienced one of the most dramatic turnarounds in the history of sports. Now in his 23rd season of ownership, Kraft has transformed one of the league's least successful clubs into what observers view as a model NFL franchise. In the five seasons immediately preceding his purchase (1989-93), the Patriots were a moribund team, winning just 19 of 80 games (.238 pct.) and logaring the weat preceding the NE logging the worst record in the NFL over that span. When he bought the franchise on Jan. 21, 1994, Kraft announced his intention to bring a championship to New England, a tall



News

OBERT

2

order considering the team's previous success rate. But under Kraft's order considering the team's previous success rate. But under Kratt's leadership, the Patriots have won more division titles [16], conference crowns (7] and Super Bowl championships (4) than any other NFL team. Super Bowl XLIX was the seventh Super Bowl appearance since Kraft purchased the team, a period during which no other team has earned more than four berths. In Kraft's 23 seasons, the Patriots have qualified for the playoffs 18 times, more than doubling the franchise's accomplishments during its first 34 seasons. In 2016, Kraft earned his 20th winning season in 23 years of owning the franchise.

Pre-Kraft <u>1960-93</u>	Pre-Kraft <u>1989-93</u>	Kraft Era <u>1994-16</u>
225-276-9	19-61	279-126
.450	.238	.689
0	0	4
1	0	7
3	0	16
6	0	18
4-6	-	25-13
1	0	21
D-1	-	18-3
	<u>1960-93</u> 225-276-9 .450 0 1 3 6 4-6 1	1960-93 1989-93 225-276-9 19-61 .450 .238 0 0 1 0 3 0 6 0 4-6 - 1 0

A CHAMPIONSHIP TRADITION

MULTIPLE LEAGUE CHAMPIONSHIPS SINCE 2001

TEAM	LEAGUE	TITLES	
Los Angeles Galaxy	MLS		
New England Patriots	NFL	<mark>4</mark>	
Los Angeles Lakers	NBA		
San Antonio Spurs	NBA		
Boston Red Sox	MLB		
HIGHEST WINNIN	G PERCENTAGE IN MA	JOR PROFESSIONAL	
SPORTS SINCE 1994 (Regular Season)			
TEAM	LEAGUE	PCT	
San Antonio Spurs	NBA		

New England Patriots	NFL	<mark>692</mark>
Detroit Red Wings	NHL	
Green Bay Packers	NFL	
Pittsburgh Steelers	NFL	
		608

249 GAME SELLOUT STREAK

In the early 1990's, the Patriots seemed destined for relocation until Robert Kraft's purchase of the team rejuvenated local interest. In 1991, the season ticket base was just 17,635, barely enough to support the club. Now, the season tickets are capped and more than 50,000 fans are on a season ticket waiting list. The Patriots have sold out 249 consecutive home games, including playoff and preseason games (dating back to the 1994 season opener).

SINCE ROBERT KRAFT PURCHASED **THE TEAM IN 1994**

IUIAL VICIORIES SINCE 1994 (Regular Season)	
New England Patriots	
Green Bay Packers	235
Pittsburgh Steelers	
Denver Broncos	
Indianapolis Colts	
TOTAL VICTORIES SINCE 1994 (Incl. Postseason)	
New England Patriots	
Green Bay Packers	
Pittsburgh Steelers	
Denver Broncos	237
Indianapolis Colts	234
Philadelphia Eagles	
Seattle Seahawks	

MOST HOME VICTORIES SINCE 1994 (Incl. Postseason)

Notes

		9
		0
		2
		8
		0
		0
•	••••••••••••••••••••••••••••••••••••••	

WINNING PERCENTAGE SINCE 1994 (Incl. Postseason)

IEAM W L I PEI PEI New England Patriots 279 126 0 689 Green Bay Packers 253 146 1 634 Pittsburgh Steelers 249 147 1 629 Derver Broncos 237 153 0 609 Baltimore Ravens 196 161 1 .549 SUPER BOWL CHAMPIONSHIPS SINCE 1994 New England Patriots. 4			-	stseasonj	DOT
Green Bay Packers 253 146 1 .634 Pittsburgh Steelers 249 147 1 .628 Indianapolis Colts 234 162 0 .591 Baltimore Ravens 196 161 1 .549 New England Patriots 4	TEAM	W	T		PCT.
Pitsburgh Steelers 249 147 1 628 Denver Broncos 237 153 0 509 Baltimore Ravens 196 161 1 .549 SUPER BOWL CHAMPIONSHIPS SINCE 1994 Mew England Patriots. 4 Denver Broncos					
Derver Broncos 237 153 0 608 Indianapolis Colts 234 152 0 .591 Baltimore Ravens 196 161 1 .549 New England Patriots 4 0 .549 New England Patriots 4 0 .549 SUPER BOWL CHAMPIONSHIPS SINCE 1994 4 0 .549 Mew England Patriots 2 .7 .7 Pittsburgh Steelers .2 .7 .7 Pittsburgh Steelers .4 .7 .7 Mew England Patriots .7 .7 .7 NUS GION CHAMPIONSHIPS SINCE 1994 .7 .7 Mew England Patriots .3 .3 .3 Denver Broncos .10 .7 .7 Ditsburgh Steelers .10 .7 .7 Pittsburgh Steelers .10 .7 .7 Ditsburgh Steelers .10 .7 .7 Pittsburgh Steelers .18 .7 .7					
Indianapolis Colts 234 162 0 .591 Baltimore Ravens 196 161 1 .549 SUPER BOWL CHAMPIONSHIPS SINCE 1994 New England Patriots. 4 Derver Broncos 3 Baltimore Ravens 2 Green Bay Packers. 2 Pittsburgh Steelers 2 NY, Giants 7 Pittsburgh Steelers 4 Derver Broncos 4 Green Bay Packers. 3 NY, Giants 3 Seattle Seahawks 3 DIVISION CHAMPIONSHIPS SINCE 1994 New England Patriots. Mew England Patriots. 16 Pittsburgh Steelers 12 Green Bay Packers 11 Indianapolis Colts 10 PLAYOFF VICTORIES SINCE 1994 New England Patriots. New England Patriots. 16 Green Bay Packers 18 Baltimore Ravens 15 Derver Broncos 14 Indianapolis Colts 14 San Francisco 49ers 12 PLAYOFF GAMES PLA					
Baltimore Ravens 196 161 1 .549 SUPER BOWL CHAMPIONSHIPS SINCE 1994 New England Patriots. 4 Deriver Broncos 3 Baltimore Ravens 2 Green Bay Packers 2 Pittsburgh Steelers 2 NY. Giants 2 CONFERENCE CHAMPIONSHIPS SINCE 1994 7 Pittsburgh Steelers 4 Deriver Broncos 4 Green Bay Packers 3 Scattle Seahawks 3 Seattle Seahawks 10 PLAYOFF VICTORIES SINCE 1994 1 Mew England Patriots. 25 Pittsburgh Steelers 18 Green Bay Packers 18 Baltimore Ravens 15 Deriver Broncos 14 Indianapolis Colts 14 San Francisco 49ers 12 PLAYOFF GAMES PLAYED SINCE 1994					
SUPER BOWL CHAMPIONSHIPS SINCE 1994 New England Patriots. 4 Denver Broncos 3 Baltimore Ravens 2 Green Bay Packers 2 NY. Giants 2 Denver Broncos 4 Denver Broncos 2 NY. Giants 2 Derver Broncos 4 Derver Broncos 4 Derver Broncos 4 Green Bay Packers 3 Seattle Seahawks 3 Seattle Seahawks 3 Seattle Seahawks 3 Baltimore Ravens 16 Pittsburgh Steelers 17 Indianapolis Colts 10 PLAYOFF VICTORIES SINCE 1994 New England Patriots. Mew England Patriots. 25 Pittsburgh Steelers 18 Green Bay Packers 18 Baltimore Ravens 12 Seattle Seahawks 12			-		
New England Patriots. 4 Derwer Broncos 3 Baltimore Ravens 2 Green Bay Packers 2 NY. Giants 2 CONFERENCE CHAMPIONSHIPS SINCE 1994 New England Patriots. 7 Pittsburgh Steelers 4 Denver Broncos 4 Green Bay Packers. 3 Seattle Seahawks 10 PLAYOFF VICTORIES SINCE 1994 10 New England Patriots. 25 Pittsburgh Steelers 18 Baltimore Ravens 15 Derver Broncos 14 Indianapolis Colts 14 San Francisco 49ers 36 Green Bay Packers 30 Indianapolis Colts 12 PLAYOFF SEASONS SINCE 1994 14 Mew England Patriots. 12 Seattle Seahawks 12 Seattle Seahawks 12			-		.549
Deriver Broncos 3 Baltimore Ravens 2 Green Bay Packers 2 NY. Giants 2 CONFERENCE CHAMPIONSHIPS SINCE 1994 New England Patriots. 7 Pittsburgh Steelers 3 NY. Giants 3 Seattle Seahawks 3 DiVISION CHAMPIONSHIPS SINCE 1994 10 PLAYOFF VICTORIES SINCE 1994 10 PLAYOFF VICTORIES SINCE 1994 14 New England Patriots. 25 Pittsburgh Steelers 18 Baltimore Ravens 12 Seattle Seahawks 12 Deriver Broncos 14 San Francisco 49ers 36 Green Bay Packers 30 Indianapolis Colts 14 San Francisco 49ers 23 <					
Baltimore Ravens 2 Green Bay Packers 2 NY. Giants 2 Derver Broncos 4 Green Bay Packers 3 Seattle Seahawks 3 Seattle Seahawks 3 DIVISION CHAMPIONSHIPS SINCE 1994 New England Patriots. Mew England Patriots. 16 Pittsburgh Steelers 12 Green Bay Packers 11 Indianapolis Colts 10 PLAYOFF VICTORIES SINCE 1994 New England Patriots. Mew England Patriots. 25 Pittsburgh Steelers 18 Green Bay Packers 18 Baltimore Ravens 15 Denver Broncos 14 Indianapolis Colts 14 Indianapolis Colts 14 San Francisco 49ers 12 Seattle Seahawks 12 Seattle Seahawks 12 Seattle Seahawks 12 Denver Broncos 13 Phitaburgh Steelers 33 Pittsburgh Steelers 33 Pittsburgh Steelers 33 <					
Green Bay Packers 2 Pittsburgh Steelers 2 CONFERENCE CHAMPIONSHIPS SINCE 1994 New England Patriots. 7 Pittsburgh Steelers 4 Denver Broncos 4 Green Bay Packers 3 Seattle Seahawks 3 Seattle Seahawks 3 Seattle Seahawks 3 DiVISION CHAMPIONSHIPS SINCE 1994 10 New England Patriots. 10 PLAYOFF VICTORIES SINCE 1994 10 New England Patriots. 25 Pittsburgh Steelers 18 Baltimore Ravens 15 Denver Broncos 14 Indianapolis Colts 14 San Francisco 49ers 12 Seattle Seahawks 12 Denver Broncos 33 Ortsburgh Steelers 33 Batimore Ravens 15 Denver Broncos 34 San Francisco 49ers 33 Phitsburgh Steelers 33 Phitsburgh Steelers 33 Batimore Ravens 23 Denver Broncos					
Pittsburgn Steelers 2 N.Y. Giants 2 CONFERENCE CHAMPIONSHIPS SINCE 1994 New England Patriots. 7 Pittsburgh Steelers 4 Denver Broncos 4 Green Bay Packers 3 Seattle Seahawks 3 DIVISION CHAMPIONSHIPS SINCE 1994 16 New England Patriots. 16 Pittsburgh Steelers 12 Green Bay Packers 11 Indianapolis Colts 10 PLAYOFF VICTORIES SINCE 1994 16 New England Patriots. 25 Pittsburgh Steelers 18 Green Bay Packers 18 Baltimore Ravens 15 Denver Broncos 14 Indianapolis Colts 14 Indianapolis Colts 14 Indianapolis Colts 14 San Francisco 49ers 33 Pittsburgh Steelers 33 Pittsburgh Steelers 33 Denver Broncos 23 Baltimore Ravens 23 Denver Broncos 23 Baltimore Ravens					
N.Y. Giants 2 CONFERENCE CHAMPIONSHIPS SINCE 1994 New England Patriots. 7 Pittsburgh Steelers 4 Denver Broncos 4 Green Bay Packers. 3 Seattle Seahawks 3 DIVISION CHAMPIONSHIPS SINCE 1994 16 New England Patriots. 16 Pittsburgh Steelers 12 Green Bay Packers. 11 Indianapolis Colts 10 PLAYOFF VICTORIES SINCE 1994 New England Patriots. Mew England Patriots. 25 Pittsburgh Steelers 18 Green Bay Packers. 18 Baltimore Ravens 15 Denver Broncos 14 Indianapolis Colts 14 San Francisco 49ers 12 PLAYOFF GAMES PLAYED SINCE 1994 New England Patriots. New England Patriots. 38 Green Bay Packers 39 Phitabelphia Eagles 33 Baltimore Ravens 22 San Francisco 49ers 12 PLAYOFF SEASONS SINCE 1994 New England Patriots. Mew En	,				
CONFERENCE CHAMPIONSHIPS SINCE 1994 New England Patriots. 7 Pittsburgh Steelers 4 Denver Broncos 3 NY, Giants 3 Seattle Seahawks 3 Division CHAMPIONSHIPS SINCE 1994 10 New England Patriots. 16 Pittsburgh Steelers 12 Green Bay Packers 11 Indianapolis Colts 10 PLAYOFF VICTORIES SINCE 1994 10 New England Patriots. 25 Pittsburgh Steelers 18 Baltimore Ravens 15 Denver Broncos 14 Indianapolis Colts 14 Indianapolis Colts 14 San Francisco 49ers 12 Seattle Seahawks 12 Seattle Seahawks 12 Denver Broncos 33 Indianapolis Colts 34 Indianapolis Colts 14 Indianapolis Colts 29 Philadelphia Eagles 23 Baltimore Ravens 23 Seattle Seahawks 22 San Francisco 4	6				
New England Patriots. 7 Pittsburgh Steelers 4 Derver Broncos 4 Green Bay Packers. 3 Seattle Seahawks 3 DIVISION CHAMPIONSHIPS SINCE 1994 16 New England Patriots. 16 Pittsburgh Steelers 12 Green Bay Packers. 11 Indianapolis Colts 10 PLAYOFF VICTORIES SINCE 1994 New England Patriots. New England Patriots. 25 Pittsburgh Steelers 18 Green Bay Packers. 18 Green Bay Packers. 18 Baltimore Ravens 15 Denver Broncos 14 Indianapolis Colts 14 San Francisco 49ers 12 PLAYOFF GAMES PLAYED SINCE 1994 New England Patriots. New England Patriots. 38 Green Bay Packers 30 Indianapolis Colts 29 Baltimore Ravens 23 Denver Broncos 23 Seattle Seahawks 22 San Fra					
Pittsburgh Steelers 4 Derver Broncos 4 Green Bay Packers 3 NY. Giants 3 Seattle Seahawks 3 DIVISION CHAMPIONSHIPS SINCE 1994 New England Patriots. New England Patriots 16 Pittsburgh Steelers 12 Green Bay Packers 11 Indianapolis Colts 10 PLAYOFF VICTORIES SINCE 1994 New England Patriots. Mew England Patriots. 25 Pittsburgh Steelers 18 Green Bay Packers 18 Green Bay Packers 18 Baltimore Ravens 15 Denver Broncos 14 Indianapolis Colts 14 Indianapolis Colts 14 San Francisco 49ers 33 Pittsburgh Steelers 33 Pittsburgh Steelers 33 Philadelphia Eagles 23 Baltimore Ravens 23 Denver Broncos 23 San Francisco 49ers 21 PLAYOFF SEASONS SINCE 1994 New England Patriots Maidelphia Eagles <t< td=""><td></td><td></td><td></td><td></td><td></td></t<>					
Denver Broncos 4 Green Bay Packers. 3 N.Y. Giants 3 Seattle Seahawks 3 DIVISION CHAMPIONSHIPS SINCE 1994 16 New England Patriots. 16 Pittsburgh Steelers 12 Green Bay Packers. 11 Indianapolis Colts 10 PLAYOFF VICTORIES SINCE 1994 10 New England Patriots. 25 Pittsburgh Steelers 18 Baltimore Ravens 15 Denver Broncos 14 Indianapolis Colts 14 Indianapolis Colts 14 San Francisco 49ers 12 PLAYOFF GAMES PLAYED SINCE 1994 12 PLAYOFF GAMES PLAYED SINCE 1994 14 Indianapolis Colts 29 Philadelphia Eagles 23 Baltimore Ravens 24					
Green Bay Packers. 3 N.Y. Giants 3 Seattle Seahawks 3 DIVISION CHAMPIONSHIPS SINCE 1994 New England Patriots. 16 Pittsburgh Steelers 12 Green Bay Packers. 11 Indianapolis Colts 10 PLAYOFF VICTORIES SINCE 1994 New England Patriots. New England Patriots. 25 Pittsburgh Steelers 18 Green Bay Packers. 18 Baltimore Ravens 15 Denver Broncos 14 Indianapolis Colts 14 San Francisco 49ers 12 PLAYOFF GAMES PLAYED SINCE 1994 New England Patriots. New England Patriots. 38 Green Bay Packers 30 Indianapolis Colts 29 Philadelphia Eagles 23 Baltimore Ravens 23 Denver Broncos 23 Seattle Seahawks 22 San Francisco 49ers 21 PLAYOFF SEASONS SINCE 1994 New England Patriots. Mew England Patriots. 18 Green Bay Packers	0				
N.Y. Giants 3 Seattle Seahawks 3 DIVISION CHAMPIONSHIPS SINCE 1994 New England Patriots. 16 Pittsburgh Steelers 12 Green Bay Packers. 11 Indianapolis Colts 10 PLAYOFF VICTORIES SINCE 1994 New England Patriots. Mew England Patriots. 25 Pittsburgh Steelers 18 Baltimore Ravens 15 Denver Broncos 14 Indianapolis Colts 14 San Francisco 49ers 12 PLAYOFF GAMES PLAYED SINCE 1994 New England Patriots. Mew England Patriots. 38 Green Bay Packers 33 Pittsburgh Steelers 30 Indianapolis Colts 29 Philadelphia Eagles 23 Baltimore Ravens 23 Beattimore Ravens 23 Beatter Seahawks 22 San Francisco 49ers 21 PLAYOFF SEASONS SINCE 1994 New England Patriots Mew England Patriots 18 Green Bay Packers 17 Indianapolis Colts <td></td> <td></td> <td></td> <td></td> <td></td>					
Seattle Seahawks	,				
DIVISION CHAMPIONSHIPS SINCE 1994 New England Patriots. 16 Pittsburgh Steelers 12 Green Bay Packers. 11 Indianapolis Colts 10 PLAYOFF VICTORIES SINCE 1994 10 New England Patriots. 25 Pittsburgh Steelers 18 Green Bay Packers. 18 Baltimore Ravens 15 Denver Broncos 14 Indianapolis Colts 14 Indianapolis Colts 14 San Francisco 49ers 12 Seattle Seahawks 12 PLAYOFF GAMES PLAYED SINCE 1994 New England Patriots. Mew England Patriots. 38 Green Bay Packers 33 Pittsburgh Steelers 30 Indianapolis Colts 23 Baltimore Ravens 23 Baltimore Ravens 23 Seattle Seahawks 22 San Francisco 49ers 11 PLAYOFF SEASONS SINCE 1994 New England Patriots Mew England Patriots 18 Green Bay Packers 15 Philadelphia Eagles </td <td></td> <td></td> <td></td> <td></td> <td></td>					
New England Patriots 16 Pittsburgh Steelers 12 Green Bay Packers 11 Indianapolis Colts 10 PLAYOFF VICTORIES SINCE 1994 New England Patriots 25 Pittsburgh Steelers 18 Green Bay Packers 18 Baltimore Ravens 15 Denver Broncos 14 Indianapolis Colts 14 San Francisco 49ers 12 Seattle Seahawks 12 Seattle Seahawks 12 Seattle Seahawks 12 PLAYOFF GAMES PLAYED SINCE 1994 New England Patriots New England Patriots 38 Green Bay Packers 33 Pittsburgh Steelers 30 Indianapolis Colts 29 Philadelphia Eagles 23 Baltimore Ravens 23 Denver Broncos 23 Seattle Seahawks 22 San Francisco 49ers 17 Indianapolis Colts 16 PLAYOFF SEASONS SINCE 1994 New England Patriots Mew England Patriots 18 <t< td=""><td></td><td></td><td></td><td></td><td></td></t<>					
Pittsburgh Steelers 12 Green Bay Packers 11 Indianapolis Colts 10 PLAYOFF VICTORIES SINCE 1994 New England Patriots New England Patriots 25 Pittsburgh Steelers 18 Green Bay Packers 18 Baltimore Ravens 15 Denver Broncos 14 Indianapolis Colts 14 San Francisco 49ers 12 Seattle Seahawks 12 PLAYOFF GAMES PLAYED SINCE 1994 New England Patriots 38 Green Bay Packers 33 Pittsburgh Steelers 30 Indianapolis Colts 29 Philadelphia Eagles 23 Baltimore Ravens 23 Denver Broncos 23 Seattle Seahawks 22 San Francisco 49ers 11 Denver Broncos 23 Seattle Seahawks 22 San Francisco 49ers 12 PLAYOFF SEASONS SINCE 1994 14 New England Patriots 18 Green Bay Packers 17 Indianapo					
Green Bay Packers 11 Indianapolis Colts 10 PLAYOFF VICTORIES SINCE 1994 New England Patriots 25 Pittsburgh Steelers 18 Green Bay Packers 18 Baltimore Ravens 15 Denver Broncos 14 Indianapolis Colts 14 San Francisco 49ers 12 Seattle Seahawks 12 PLAYOFF GAMES PLAYED SINCE 1994 New England Patriots 38 Green Bay Packers 33 Pittsburgh Steelers 30 Indianapolis Colts 29 Philadelphia Eagles 23 Baltimore Ravens 23 Derver Broncos 23 Seattle Seahawks 22 San Francisco 49ers 23 Baltimore Ravens 23 Seattle Seahawks 22 San Francisco 49ers 17 Indianapolis Colts 18 Green Bay Packers 17 Indianapolis Colts 16 Pittsburgh Steelers 15 Philadelphia Eagles 12					
Indianapolis Colts 10 PLAYOFF VICTORIES SINCE 1994 New England Patriots. 25 Pittsburgh Steelers 18 Green Bay Packers 18 Baltimore Ravens 15 Denver Broncos 14 Indianapolis Colts 14 Indianapolis Colts 14 San Francisco 49ers 12 PLAYOFF GAMES PLAYED SINCE 1994 New England Patriots. New England Patriots. 38 Green Bay Packers 33 Pittsburgh Steelers 30 Indianapolis Colts 29 Philadelphia Eagles 23 Baltimore Ravens 23 Denver Broncos 23 Seattle Seahawks 22 San Francisco 49ers 21 PLAYOFF SEASONS SINCE 1994 New England Patriots Mew England Patriots 18 Green Bay Packers 17 Indianapolis Colts 16 Pittsburgh Steelers 15 Philadelphia Eagles 12 Denver Broncos 12 Denver Broncos 12 <t< td=""><td>-</td><td></td><td></td><td></td><td></td></t<>	-				
PLAYOFF VICTORIES SINCE 1994New England Patriots.25Pittsburgh Steelers18Green Bay Packers18Baltimore Ravens15Denver Broncos14Indianapolis Colts14San Francisco 49ers12Seattle Seahawks12PLAYOFF GAMES PLAYED SINCE 1994New England Patriots.38Green Bay Packers33Pittsburgh Steelers30Indianapolis Colts29Philadelphia Eagles23Baltimore Ravens23Denver Broncos23Seattle Seahawks22San Francisco 49ers21Denver Broncos23Seattle Seahawks22San Francisco 49ers11Denver Broncos23Seattle Seahawks22San Francisco 49ers15PLAYOFF SEASONS SINCE 1994New England Patriots18Green Bay Packers17Indianapolis Colts16Pittsburgh Steelers15Philadelphia Eagles12Denver Broncos12Seattle Seahawks12Denver Broncos12Seattle Seahawks12Denver Broncos12Seattle Seahawks12Denver Broncos12Seattle Seahawks12Denver Broncos12Seattle Seahawks12Denver Broncos12Seattle Seahawks12Denver Broncos12 <t< td=""><td>-</td><td></td><td></td><td></td><td></td></t<>	-				
New England Patriots. 25 Pittsburgh Steelers 18 Green Bay Packers. 18 Baltimore Ravens 15 Denver Broncos 14 Indianapolis Colts 14 Indianapolis Colts 14 San Francisco 49ers 12 Seattle Seahawks 12 PLAYOFF GAMES PLAYED SINCE 1994 New England Patriots. Mew England Patriots. 38 Green Bay Packers 30 Indianapolis Colts 29 Philadelphia Eagles 23 Baltimore Ravens 23 Denver Broncos 23 Seattle Seahawks 22 San Francisco 49ers 21 PLAYOFF SEASONS SINCE 1994 New England Patriots 18 Green Bay Packers 17 Indianapolis Colts 16 Pittsburgh Steelers 15 Philadelphia Eagles 12 Denver Broncos 12 Denver Broncos 12 Denver Broncos 12 Denver Bronco				10	
Pittsburgh Steelers 18 Green Bay Packers 18 Baltimore Ravens 15 Denver Broncos 14 Indianapolis Colts 14 San Francisco 49ers 12 Seattle Seahawks 12 PLAYOFF GAMES PLAYED SINCE 1994 New England Patriots 38 Green Bay Packers 33 Pittsburgh Steelers 30 Indianapolis Colts 29 Philadelphia Eagles 23 Baltimore Ravens 23 Denver Broncos 23 Denver Broncos 23 Denver Broncos 23 Seattle Seahawks 22 San Francisco 49ers 21 PLAYOFF SEASONS SINCE 1994 New England Patriots New England Patriots 18 Green Bay Packers 17 Indianapolis Colts 16 Pittsburgh Steelers 15 Philadelphia Eagles 12 Denver Broncos 12 Seattle Seahawks 12 Denver Broncos 12 Seattle Seahawks					
Green Bay Packers. 18 Baltimore Ravens 15 Denver Broncos 14 Indianapolis Colts 14 San Francisco 49ers 12 Seattle Seahawks 12 PLAYOFF GAMES PLAYED SINCE 1994 New England Patriots. 38 Green Bay Packers. 33 Pittsburgh Steelers 30 Indianapolis Colts 29 Philadelphia Eagles. 23 Baltimore Ravens 23 Denver Broncos 23 Denver Broncos 23 Denver Broncos 23 Seattle Seahawks 22 San Francisco 49ers 21 PLAYOFF SEASONS SINCE 1994 New England Patriots. New England Patriots. 18 Green Bay Packers. 17 Indianapolis Colts 16 Pittsburgh Steelers 15 Philadelphia Eagles. 12 Denver Broncos 12 Seattle Seahawks 12 Denver Broncos 12 Seattle Seahawks 12 PLAYOFF WINNING PERCENTAGE					
Baltimore Ravens 15 Denver Broncos 14 Indianapolis Colts 14 San Francisco 49ers 12 Seattle Seahawks 12 PLAYOFF GAMES PLAYED SINCE 1994 New England Patriots 38 Green Bay Packers 33 Pittsburgh Steelers 30 Indianapolis Colts 29 Philadelphia Eagles 23 Baltimore Ravens 23 Denver Broncos 23 Seattle Seahawks 22 San Francisco 49ers 21 PLAYOFF SEASONS SINCE 1994 New England Patriots New England Patriots 18 Green Bay Packers 17 Indianapolis Colts 16 Pittsburgh Steelers 15 Philadelphia Eagles 12 Denver Broncos 12 Seattle Seahawks 12 Denver Broncos 12 Denver Broncos 12 Denver Broncos 12 Denver Broncos 12 Seattle Seahawks 12 Denver Broncos 12	0				
Denver Broncos 14 Indianapolis Colts 14 San Francisco 49ers 12 Seattle Seahawks 12 PLAYOFF GAMES PLAYED SINCE 1994 New England Patriots. 38 Green Bay Packers. 33 Pittsburgh Steelers 30 Indianapolis Colts 29 Philadelphia Eagles. 23 Baltimore Ravens 23 Denver Broncos 23 Seattle Seahawks 22 San Francisco 49ers 21 PLAYOFF SEASONS SINCE 1994 New England Patriots. New England Patriots 18 Green Bay Packers 17 Indianapolis Colts 16 Pittsburgh Steelers 15 Philadelphia Eagles 12 Denver Broncos 12 Seattle Seahawks 12 PLAYOFF WINNING PERCENTAGE SINCE	,				
Indianapolis Colts 14 San Francisco 49ers 12 Seattle Seahawks 12 PLAYOFF GAMES PLAYED SINCE 1994 New England Patriots. 38 Green Bay Packers 33 Pittsburgh Steelers 30 Indianapolis Colts 29 Philadelphia Eagles 23 Baltimore Ravens 23 Denver Broncos 23 Seattle Seahawks 22 San Francisco 49ers 21 PLAYOFF SEASONS SINCE 1994 New England Patriots New England Patriots 18 Green Bay Packers 17 Indianapolis Colts 16 Pittsburgh Steelers 15 Philadelphia Eagles 12 Denver Broncos 12 Denver Broncos 12 Denver Broncos 12 PLAYOFF WINNING PERCENTAGE SINCE 1994 TEAM W V V PLAYOFF WINNING PERCENTAGE SINCE 1994					
San Francisco 49ers 12 Seattle Seahawks 12 PLAYOFF GAMES PLAYED SINCE 1994 New England Patriots 38 Green Bay Packers 33 Pittsburgh Steelers 30 Indianapolis Colts 29 Philadelphia Eagles 23 Baltimore Ravens 23 Denver Broncos 23 Seattle Seahawks 22 San Francisco 49ers 21 PLAYOFF SEASONS SINCE 1994 New England Patriots New England Patriots 18 Green Bay Packers 17 Indianapolis Colts 16 Pittsburgh Steelers 15 Philadelphia Eagles 12 Denver Broncos 12 Denver Broncos 12 Denver Broncos 12 Denver Broncos 12 PLAYOFF WINNING PERCENTAGE SINCE 1994 TEAM W Vect PCT. New England Patriots 25 Seattle Seahawks 12					
Seattle Seahawks 12 PLAYOFF GAMES PLAYED SINCE 1994 New England Patriots. 38 Green Bay Packers. 33 Pittsburgh Steelers 30 Indianapolis Colts 29 Philadelphia Eagles. 23 Baltimore Ravens 23 Denver Broncos 23 Seattle Seahawks 22 San Francisco 49ers 21 PLAYOFF SEASONS SINCE 1994 New England Patriots. New England Patriots. 18 Green Bay Packers. 17 Indianapolis Colts 16 Pittsburgh Steelers 15 Philadelphia Eagles 12 Denver Broncos 12 PLAYOFF WINNING PERCENTAGE SINCE 1994 TEAM W V PLAYOFF WINNING PERCENTAGE SINCE 1994					
PLAYOFF GAMES PLAYED SINCE 1994New England Patriots.38Green Bay Packers.33Pittsburgh Steelers30Indianapolis Colts29Philadelphia Eagles.23Baltimore Ravens.23Denver Broncos23Seattle Seahawks22San Francisco 49ers.21PLAYOFF SEASONS SINCE 1994New England Patriots.18Green Bay Packers.17Indianapolis Colts16Pittsburgh Steelers15Philadelphia Eagles.12Denver Broncos12Seattle Seahawks12PLAYOFF WINNING PERCENTAGE SINCE 1994TEAMWLPCTNew England Patriots.Denver Broncos12Seattle Seahawks12Denver Broncos13CESANCE SINCE 1994					
New England Patriots.38Green Bay Packers.33Pittsburgh Steelers30Indianapolis Colts29Philadelphia Eagles.23Baltimore Ravens23Denver Broncos23Seattle Seahawks22San Francisco 49ers21PLAYOFF SEASONS SINCE 1994New England Patriots.18Green Bay Packers.17Indianapolis Colts16Pittsburgh Steelers15Philadelphia Eagles.12Denver Broncos12Seattle Seahawks12PLAYOFF WINNING PERCENTAGE SINCE 1994TEAMWLPCT.New England Patriots.23					
Green Bay Packers. 33 Pittsburgh Steelers 30 Indianapolis Colts 29 Philadelphia Eagles 23 Baltimore Ravens 23 Denver Broncos 23 Seattle Seahawks 22 San Francisco 49ers 21 PLAYOFF SEASONS SINCE 1994 New England Patriots. 18 Green Bay Packers 17 Indianapolis Colts 16 Pittsburgh Steelers 15 Philadelphia Eagles 12 Denver Broncos 12 Denver Broncos 12 Pettsburgh Steelers 15 Philadelphia Eagles 12 Denver Broncos 12 Denver Broncos 12 Denver Broncos 12 PLAYOFF WINNING PERCENTAGE SINCE 1994 TEAM W V V PCT. New England Patriots 25 13 658					
Pittsburgh Steelers 30 Indianapolis Colts 29 Philadelphia Eagles 23 Baltimore Ravens 23 Denver Broncos 23 Seattle Seahawks 22 San Francisco 49ers 21 PLAYOFF SEASONS SINCE 1994 New England Patriots 18 Green Bay Packers 17 Indianapolis Colts 16 Pittsburgh Steelers 15 Philadelphia Eagles 12 Denver Broncos 12 Denver Broncos 12 PLAYOFF WINNING PERCENTAGE SINCE 1994					
Indianapolis Colts 29 Philadelphia Eagles 23 Baltimore Ravens 23 Denver Broncos 23 Seattle Seahawks 22 San Francisco 49ers 21 PLAYOFF SEASONS SINCE 1994 New England Patriots 18 Green Bay Packers 17 Indianapolis Colts 16 Pittsburgh Steelers 15 Philadelphia Eagles 12 Denver Broncos 12 Seattle Seahawks 12 PLAYOFF WINNING PERCENTAGE SINCE 1994 TEAM W L PCT. New England Patriots	•				
Philadelphia Eagles 23 Baltimore Ravens 23 Denver Broncos 23 Seattle Seahawks 22 San Francisco 49ers 21 PLAYOFF SEASONS SINCE 1994 New England Patriots Green Bay Packers 17 Indianapolis Colts 16 Pittsburgh Steelers 15 Philadelphia Eagles 12 Denver Broncos 12 Seattle Seahawks 12 PLAYOFF WINNING PERCENTAGE SINCE 1994 TEAM V V Denver Broncos 12 PLAYOFF WINNING PERCENTAGE SINCE 1994 Team Mage 10 W	0				
Baltimore Ravens 23 Denver Broncos 23 Seattle Seahawks 22 San Francisco 49ers 21 PLAYOFF SEASONS SINCE 1994 New England Patriots Green Bay Packers 17 Indianapolis Colts 16 Pittsburgh Steelers 15 Philadelphia Eagles 12 Denver Broncos 12 Seattle Seahawks 12 PLAYOFF WINNING PERCENTAGE SINCE 1994 TEAM V V TEAM V V PLAYOFF WINNING PERCENTAGE SINCE 1994 TEAM V V PLAYOFF WINNING PERCENTAGE SINCE 1994 Team V PLAYOFF WINNING PERCENTAGE SINCE 1994					
Denver Broncos 23 Seattle Seahawks 22 San Francisco 49ers 21 PLAYOFF SEASONS SINCE 1994 New England Patriots Green Bay Packers 17 Indianapolis Colts 16 Pittsburgh Steelers 15 Philadelphia Eagles 12 Denver Broncos 12 Seattle Seahawks 12 PLAYOFF WINNING PERCENTAGE SINCE 1994 TEAM W VEXYOFF WINNING PERCENTAGE SINCE 1994	1 0				
Seattle Seahawks 22 San Francisco 49ers 21 PLAYOFF SEASONS SINCE 1994 New England Patriots 18 Green Bay Packers 17 Indianapolis Colts 16 Pittsburgh Steelers 15 Philadelphia Eagles 12 Denver Broncos 12 Seattle Seahawks 12 PLAYOFF WINNING PERCENTAGE SINCE 1994 TEAM W L PCT. New England Patriots 25 13 .658					
San Francisco 49ers 21 PLAYOFF SEASONS SINCE 1994 New England Patriots 18 Green Bay Packers 17 Indianapolis Colts 16 Pittsburgh Steelers 15 Philadelphia Eagles 12 Denver Broncos 12 Seattle Seahawks 12 PLAYOFF WINNING PERCENTAGE SINCE 1994 TEAM W L PCT. New England Patriots 25 13 .658					
PLAYOFF SEASONS SINCE 1994 New England Patriots. 18 Green Bay Packers. 17 Indianapolis Colts 16 Pittsburgh Steelers 15 Philadelphia Eagles. 12 Denver Broncos 12 Seattle Seahawks 12 PLAYOFF WINNING PERCENTAGE SINCE 1994 TEAM W L PCT. New England Patriots. 25 13 .658					
New England Patriots. 18 Green Bay Packers. 17 Indianapolis Colts 16 Pittsburgh Steelers 15 Philadelphia Eagles 12 Denver Broncos 12 Seattle Seahawks 12 PLAYOFF WINNING PERCENTAGE SINCE 1994 TEAM W L PCT. New England Patriots 25 13 .658					
Green Bay Packers. 17 Indianapolis Colts 16 Pittsburgh Steelers 15 Philadelphia Eagles 12 Denver Broncos 12 Seattle Seahawks 12 PLAYOFF WINNING PERCENTAGE SINCE 1994 TEAM W L PCT. New England Patriots				18	
Indianapolis Colts 16 Pittsburgh Steelers 15 Philadelphia Eagles 12 Denver Broncos 12 Seattle Seahawks 12 PLAYOFF WINNING PERCENTAGE SINCE 1994 TEAM W PCT. New England Patriots 25 13					
Pittsburgh Steelers 15 Philadelphia Eagles 12 Denver Broncos 12 Seattle Seahawks 12 PLAYOFF WINNING PERCENTAGE SINCE 1994 TEAM W L PCT. New England Patriots Sessen 25 13	,				
Philadelphia Eagles 12 Denver Broncos 12 Seattle Seahawks 12 PLAYOFF WINNING PERCENTAGE SINCE 1994 TEAM W L PCT. New England Patriots 658					
Denver Broncos 12 Seattle Seahawks 12 PLAYOFF WINNING PERCENTAGE SINCE 1994 TEAM W L PCT. New England Patriots 658					
Seattle Seahawks 12 PLAYOFF WINNING PERCENTAGE SINCE 1994 TEAM W L PCT. New England Patriots 25 13 658	, .				
PLAYOFF WINNING PERCENTAGE SINCE 1994 TEAM W L PCT. New England Patriots					
TEAM W L PCT. New England Patriots2513658					
New England Patriots					PCT.

New England Patriots	25	13	<mark>658</mark>
Baltimore Ravens	15	8	
N.Y. Giants			
Denver Broncos	14	9	
Pittsburgh Steelers	18		
St. Louis Rams	6	4	
New Orleans Saints	7	5	



ROBERT **KRAFT** Chairman & CEO

ESTABLISHING A WINNING TRADITION

Kraft's winning percentage with the Patriots (.689) since taking over the team in 1994 is the highest among all owners/ownership groups with at least 200 wins (regular and postseason) with one team. He is just one of five owners with at least 200 wins and a winning percentage over 600

OWNER	TEAM	YEARS	WINNING PCT.	
Robert Kraft	Patriots	1994-present	.689	
Eddie DeBartalo, Jr.	49ers	1977-1999	.636	
Clint Murchison, Jr.	Cowboys	1960-1983	.634	
Pat Bowlen	Denver	1984-present	.609	
Joe Robbie	Dolphins	1966-1989	.609	

ALL-TIME POSTSEASON WINS BY AN OWNER

Robert Kraft has 25 career postseason wins, which is the third-most in NFL history.

···	
WINS	OWNERSHIP
34	The Rooney Family, Pittsburgh (1933-present)
32	Green Bay Packers (1919-present)
25	Robert Kraft, New England (1994-present)
24	the Mara Family, N.Y. Giants (1925-present)
22	Eddie DeBartalo, Jr., San Francisco (1977-1999)
21	Al Davis, Oakland/Los Angeles (1972-2011)
21	Bowlen Family, Denver (1984-present)

QB STABILITY

Since 1994, the Patriots have had 15 quarterbacks on their active roster. Of this group, only four quarterbacks have started a regular-season or postseason game for the club, the fewest total of any team in the NFL. Only Drew Bledsoe, Tom Brady and Jimmy Garoppolo have started on Opening Weekend for New England.

Team	Starting QBs since 1994	Opening Day QBs since 1996
New England	5	3
Green Bay	5	2 6 7
N.Y. Giants	7	6
Pittsburgh	12	
San Diego	12	6
Cincinnati	13	7
Houston * *	14	5
Indianapolis	14	4
New Orleans	14	6
Seattle	15	6
Carolina	15	7
Kansas City	16	7
Atlanta	16	6
Jacksonville	16	8
Detroit	17	7
Buffalo	18	10
San Francisco	18	8
Philadelphia	18	10
Tennessee	18	7
Tampa Bay	18	10
Baltimore*	19	9
Denver	19	7
N.Y. Jets	20	8
Miami	20	8
Minnesota	21	11 11
Washington Dallas	21 22	6
Arizona	22	11
	23	8
Los Angeles Oakland	25	11
Chicago	26	8
Cleveland	29	14
Gicvelaliu	ĘIJ	14

A MODEL OF CONSISTENCY

With Bill Belichick in his 17th season as head coach, the Patriots have had just three head coaches since 1994, the fewest number by far of any AFC East team.

AFC EAST TEAM	HEAD COACHES SINCE 1994
New England	3
N.Y. Jets	8
Buffalo	9
Miami	11

COACHING CONSISTENCY

Since Kraft took ownership of the team in 1994, the Patriots have had just three head coaches - Bill Parcells (1994-1996), Pete Carroll (1997-1999) and current head coach Bill Belichick (2000-present). The only team with fewer head coaches since 1994 is the Pittsburgh Steelers, who have had two - Bill Cowher (1992-2006) and Mike Tomlin (2007-present).

EAD COACHES SINCE 1994	
2	
3	
3	
	EAD COACHES SINCE 1994 2 <mark>3</mark> 3

 NFL Average of new head coaches per team since 1994
 Patriots

 6.3
 3

TWO DECADES OF WINNING

Robert Kraft has earned 20 winning seasons in 23 years of owning the New England Patirots.

MILESTONE WIN FOR KRAFT

The victory over the New York Jets (12/21/14) was the 250th win under Robert Kraft. His 250 wins in his first 368 total games tied Chicago's George Halas for the fastest an owner has reached 250 victories.

CONTINUITY BREEDS SUCCESS

New England is the second team (1970s Pittsburgh Steelers) in NFL history – and first in 35 years – to win four Super Bowls with the same owner (Robert Kraft), head coach (Bill Belichick) and quarterback (Tom Brady).

KRAFT PRODUCES MORE WINS THAN EV-ERY OTHER PATRIOTS OWNER COMBINED

The Patriots have 279 wins overall under Robert Kraft. He has produced more victories than every other Patriots owner combined. Under Kraft, the Patriots are 279-126 overall since he purchased the team in 1994. Kraft's predecessors in the owner's office went 225-276-9 in the 34 years prior to his purchase of the team.








As the calendar pages turn to 2017, the Patriots will look to close out the 2016 regular season victoriously while they take on the Dolphins in Miami this New Year's Day.

As the clock strikes midnight on Sunday and the calendar starts anew, the Patriots will look to ring in the New Year on a high note and close out the 2016 regular season with a win. New England was able to do just that the last time they played a game on January 1. On the first day of the year 2012, the Pats handed a 49-21 loss to Buffalo at home. The team has only played on New Year's Day three times in its history with the first instance coming during a 20-13 loss to Cleveland in the Wild Card round of the 1994 playoffs before a Jan. 1, 2006 regular season loss to Miami. There's no question New England will have its sights set on the task at hand when 2017 arrives this weekend, but with the 2016 postseason still fast-approaching, there is one New Year's resolution sure to atop the Patriots' list.



NEW YEAR'S DAY MATCHUPS IN PATRIOTS HISTORY				
SCORING S	SUMMARY - PATRIOTS AT BROWNS, 1/1/95 - WILD CARD RO	CIF		
1 Browns 2 Patriots 2 Browns 2 Patriots 3 Browns 4 Browns 4 Patriots	DetailNEMatt Stover 30 yard field goal0Leroy Thompson 13 yard pass from Drew Bledsoe [Matt Bahr kick]7Mark Carrier 5 yard pass from Vinny Testaverde [Matt Stover kick]7Matt Bahr 23 yard field goal10Leroy Hoard 10 yard rush [Matt Stover kick]10Matt Stover 21 yard field goal10Matt Bahr 33 yard field goal13	3 3 10 10 17 20 20		
	RING SUMMARY - PATRIOTS VS. MIAMI, JANUARY 1, 2006	NE		
OtrTm1Dolphins1Patriots2Dolphins2Dolphins2Patriots3Dolphins3Patriots3Dolphins4Dolphins4Patriots4Dolphins4Patriots4Patriots4Patriots4Patriots4Patriots	DetailVIIARicky Williams 2 yard rush (Olindo Mare kick)7Deion Branch 11 yard pass from Tom Brady (Adam Vinatieri kick)7Olindo Mare 36 yard field goal10Olindo Mare 38 yard field goal13Adam Vinatieri 49 yard field goal13Olindo Mare 41 yard field goal16Adam Vinatieri 33 yard field goal16Safety18Marty Booker 15 yard pass from Gus Frerotte (Olindo Mare kick)25Tim Dwight 9 yard pass from Matt Cassel (Doug Flutie kick)28Ben Watson 9 yard pass from Matt Cassel (pass failed)28	0 77 70 10 13 13 20 20 20		
Qtr Tm	ING SUMMARY - PATRIOTS VS. BUFFALO JANUARY 1, 2012	NE		
1Bills1Bills1Bills2Patriots2Patriots3Patriots3Patriots3Patriots4Patriots4Patriots4Patriots4Patriots4Patriots	Tashard Choice 4 yard rush (Brandon Coutu kick)7Steve Johnson 18 yard pass from Ryan Fitzpatrick (Brandon Coutu kick)14C.J. Spiller 15 yard pass from Ryan Fitzpatrick (Brandon Coutu kick)21BenJarvus Green-Ellis 1 yard rush (Stephen Gostkowski kick)21Aaron Hernandez 39 yard pass from Tom Brady (Stephen Gostkowski kick)21Stephen Gostkowski 47 yard field goal21Rob Gronkowski 17 yard pass from Tom Brady (Danny Woodhead run)21BenJarvus Green-Ellis 3 yard rush (Stephen Gostkowski kick)21Stephen Gostkowski 20 yard field goal21Rob Gronkowski 17 yard pass from Tom Brady (Danny Woodhead run)21BenJarvus Green-Ellis 3 yard rush (Stephen Gostkowski kick)21Rob Gronkowski 7 yard pass from Tom Brady (Stephen Gostkowski kick)21Sterling Moore 21 yard interception return (Stephen Gostkowski kick)21	0 0 7 14 17 208 352 49		

PATRIOTS 2016 Pro Bowl Selections

FOUR PATRIOTS SELECTED TO NFL PRO BOWL SQUAD



Tom Brady 12th Selection



Dont'a Hightower 1st Selection



Devin McCourty 3rd Selection



Matthew Slater 6th Selection

Four members of the New England Patriots have been selected to the 2017 NFL Pro Bowl. Quarterback Tom

Brady, LB Dont'a Hightower, DB Devin McCourty and WR Matthew Slater (special teams) have been selected to represent the New England Patriots in the 2017 NFL Pro Bowl on Sun., Jan. 29, 2017, at Camping World Stadium in Orlando, Fla. All four players that have been selected are team captains. The Patriots have now had at least four players selected to the Pro Bowl in each of the last eight seasons - (2009-5, 2010-8, 2011-8, 2012-7, 2013-5, 2014-7, 2015-7 and 2016-5).

Brady was named to the Pro Bowl for a franchise record 12th time in his 17-year career and this is Brady's eighth consecutive selection to the all-star game. He was voted to the Pro Bowl after each of the following seasons: 2001, 2004, 2005, 2007, 2009, 2010, 2011, 2012, 2013, 2014, 2015 and now, 2016. He has tied G John Hannah (1978-85) for most consecutive Pro Bowl selections

in franchise history. Brady heads into this week with 25 touchdown passes, a quarterback rating of 110.7, highest in the AFC and second in the NFL and has thrown a league-low two interceptions among starting quarterbacks. Brady became the NFL's all-time winningest quarterback in 2016 and is the fifth quarterback in NFL history to reach 60,000 passing yards. He also guided the Patriots to their 14th division title of his career, the most by a quarterback in NFL history, including eight straight, also an NFL record.

Hightower was named to his first Pro Bowl. A first-round draft pick out of Alabama in 2012, Hightower has started 63-of-66 games in his five-year career and was selected by his teammates as a captain for the first time in 2016. He is fourth on the team with 64 total tackles, has 2½ sacks, one forced fumble and two passes defensed despite missing three games due to injury.

McCourty is headed to his third career Pro Bowl. The seven-year veteran defensive back has started all 15 games at safety this season and is currently third on the team with 71 tackles. He leads all current Patriots with 19 career interceptions. McCourty has earned Pro Bowl honors as a cornerback as a rookie in 2010 and as a safety in 2014.

Slater earned his sixth consecutive Pro Bowl selection as a special teams player. The former fifth-round draft pick out of UCLA earned a roster position with the Patriots as a rookie in 2008 with his contributions on special teams. Entering the 2011 season, teammates elected him as their special teams captain. That year, he was also selected to his first Pro Bowl. Since then, he has earned special teams captain honors to start each season and been voted to the Pro Bowl at season's end. He has led the Patriots in special teams tackles for five of his first eight seasons and enters this week with five special teams tackles.









DECADE OF DOMINANCE

The Patriots regular-season record of 147-44 (.770) over the past 10 seasons is the best in the NFL. Over the past 10 years, only five NFL teams have posted a winning percentage of .600 or better. The Patriots are the only team over .700.

DEGT REGOR		2005	
W	L	Т	Pct.
147	44	0	.770
125	66	0	.654
121	70	0	.634
117	73	1	.615
115	76	0	.602
110	80	1	.579
110	81	0	.576
109	82	0	.571
106	85	0	.555
106	85	0	.555
	147 125 121 117 115 110 110 109 106	147 44 125 66 121 70 117 73 115 76 110 80 110 81 109 82 106 85	147 44 0 125 66 0 121 70 0 117 73 1 115 76 0 110 80 1 110 81 0 109 82 0 106 85 0

DIVISIONAL DOMINANCE

The New England Patriots own a 75-22 (.773) record in regular-season AFC East games since the beginning of the 2001 season, compiling the best intra-division record of any team in the NFL.

NFL'S TOP DIVISIONAL RECORDS SINCE 2001

Team	W	L	т	Pct.
New England	75	22	0	.773
Indianapolis	69	28	0	.711
Green Bay	68	28	1	.706
Pittsburgh	68	31	0	.687

AFC EAST DIVISIONAL RECORDS SINCE 2001

Team	W	L	Т	Pct.	Div. Titles	Years
New England	75	22	0	.773	14	2001, 03-07, 09-16
N.Y. Jets	44	53	0	.454	1	2002
Miami	41	56	0	.423	1	2008
Buffalo	35	62	0	.361	0	

The New England Patriots have won 13 division titles and have 13 playoff berths since realignment in 2002, most in the NFL.

MOST DIVISION TITLES SINCE 2002 REALIGNMENT

Team	Division Titles	Playoff Berths
New England	13	13
Indianapolis	9	12
Seattle	8	11
Green Bay	8	11
Pittsburgh	7	10
Philadelphia	6	8

ROAD WARRIORS

Since the start of the 1994 season when Robert Kraft purchased the team, the Patriots have the best regular-season road record in the NFL. New England is currently 7-0 on the road in 2016, and looking to match 2007's perfect road record.

TEAM	RECORD	PCT.
New England	113-70	617
Pittsburgh	101-83	.549
Indianapolis	98-86	.533
Green Bay	95-88	.519
Denver	94-90	.511

WINNING THE CLOSE ONES

Since 2001, the New England Patriots own the NFL's best record (including postseason) in games decided by three points or fewer. The Patriots are the only team with a winning percentage above .700 in those games. New England is 7-2 in those close games in the playoffs, the only defeats are a 17-14 loss to the N.Y. Giants in Super Bowl XLII and a 20-18 loss in the 2015 AFC Championship game at Denver.

BEST RECORD IN GAMES DECIDED BY 3 POINTS OR FEWER (SINCE 2001; Playoffs Included)

Team	W	L	Т	Win Pct
New England Patriots	39	16	0	.709
Indianapolis Colts	40	20	0	.667
Denver Broncos	36	24	0	.600
Chicago Bears	30	23	Ο	.566
Atlanta Falcons	35	28	1	.556

1ST AFL TEAM TO REACH 500

The Patriots have the most overall wins among the original eight AFL teams. They are the first original AFL team to reach 500 victories.

OVERALL VICTORY TOTAL OF ORIGINAL AFL TEAMS (REGULAR AND POSTSEASON)

DI COICEA		
W	L	T
504	402	9
487	412	10
481	418	11
	W 504 487	504 402 487 412

A DOZEN W'S

The Patriots have won at least 12 games 11 times in team history, including seven straight from 2010-16. San Francisco owns the NFL record with thir-teen 12-win seasons since the NFL merger.

CONSECUTIVE 12-WIN S	EASONS SINCE 1970 MERGER
New England Patriots	7 (2010-16)

New England Patriots	7 (2010-16)
Indianapolis Colts	7 (2003-09)
Dallas Cowboys	4 (1992-95)

12-WIN SEASONS SINCE 1970 MERGER

1. San Francisco	13
2. Dallas	12
St. New England	11
3t. Denver	11
5. Pittsburgh	9
6. Indianapolis	8

11-WIN SEASONS

The Patriots have at least 13 games in 2016. It is the 18th time in team history that the team has won at least 11 games in a season and the seventh straight season with at least 11 wins. The Patriots have had 11 or more wins 14 times in Robert Kraft's 23 seasons of ownership after having only four 11-win seasons prior to Kraft purchasing the team (1976, 1978, 1985, 1986).

PATRIOTS WIN 11 GAMES FOR 7TH STRAIGHT SEASON

<u>Team</u>	Years	<u>Consecutive Seasons with 11+ Wins</u>
New England	2010-2016	7
Indianapolis	2003-2009	7
Dallas	1976-1981	6
San Francisco	1994-1998	5





BOUNCE BACK PATS

Since the beginning of 2003, the Patriots are 42-6 (.875) in regular-season games following a loss. They have dropped back-to-back regular season games in 2006, 2009, 2011, 2012 and 2015 (twice). As a starter in his career, Tom Brady is 42-10 in games following a loss.

STRONG SECOND HALF

Since Robert Kraft purchased the franchise in 1994, the New England Patriots own the NFL's best record in the second half of the season. The Patriots are the only team with a winning percentage over .700 over that span.

MOST WINS IN THE SECOND HALF SINCE 1994

(REGULAR SEASON ONLY)					
Team	G	W	L	Т	Pct.
New England	183	133	50	0	.727
Green Bay	183	122	60	1	.669
Pittsburgh	183	117	65	1	.642
Indianapolis	183	112	71	0	.612
Denver	183	107	76	0	.585
Seattle	183	104	79	0	.568

DECEMBER REIGN

The Patriots have the best record in the NFL in the month of December since 2001.

BST WINNING PERCENTAGE IN NOVEMBER SINCE 2001

Team	w	L	Т	Pct.	
New England Patriots	58	10	0	.853	
Pittsburgh Steelers	50	19	0	.725	
Green Bay Packers	48	20	0	.706	
Indianapolis Colts	45	25	0	.643	
Carolina Panthers	44	25	0	.638	
Philadelphia Eagles	44	25	0	.638	
Seattle Seahawks	43	27	0	.614	
San Diego Chargers	40	31	0	.563	

STELLAR INTER-CONFERENCE RECORD

The New England Patriots own a 48-12 (.800) record vs. NFC teams since realignment in 2002, the best inter-conference record in the NFL during that time.

Team	W	L	Т	Pct.
New England	48	12	Q	.800
Pittsburgh	40	19	1	.675
Indianapolis	39	21	0	.650
Denver	37 35	23	0	.617
Cincinnati		23 22	3	.608
Tennessee	35	25	0	.583
Baltimore	35 34	25 25	0	.583
Philadelphia	34	25	1	.575
Atlanta	34	25	1	.575
Dallas	34	26	Ó	.567

PROTECTING THE BALL

Since 2008, the Patriots lead the NFL with 58 games without turning the ball over. The Patriots are 53-5 in those games. ZERO TURNOVER GAMES [SINCE 2008]

Team	Zero-Turnover Games
New England	58
	51
Kansas City	46
San Francisco	46
Indianapolis	39
Baltimore	38
	New England Green Bay Kansas City San Francisco Indianapolis

UNDEFEATED MONTHS

The Patriots finished the month of September with a 3-0 record and the month of December with a 4-0 record and now have 23 undefeated months since 2000, the most in the NFL during that time period. Indianapolis is second with 15 undefeated months during that time. PATRIOTS UNDEFEATED MONTHS SINCE THE 2000 SEASON

(NOT INCLUDING JANUARY)

- 2001 December
- 2003 - October, November, December 2004 - September, November
- 2005 December
- 2006 October
- 2007 September, October, November, December 2008 December
- 2010 October, December
- 2011 December 2012 November

- 2013 September 2014 October 2015 September, October 2016 September, December
 - DEFENS

STINGY DEFENSE SHINES AGAIN

The Patriots defense allowed 19.7 points per game in 2015, marking the 10th season since 2001 that the team kept opponents under 20 points per game, tied with Baltimore and Pittsburgh for the most in the NFL over that span. The Patriots enter this week holding opponents to an NFL low 15.7 points per game.

SEASONS ALLOWING 20 POINTS PER GAME OR FEWER SINCE 2001

Seasons	Years
10	2001, 2003-04, 2006-10, 2014-15
10	2001, 2003-06, 2008-11, 2014
10	2001, 2004-08, 2010-12, 2015
8	2001-03, 2005-06, 2008, 2011-12
	10 10 10

MOST SACKS UNDER BELICHICK

58 57

55

51

49

The Patriots recorded 49 sacks in 2015, the sixth-most in team history. MOST SINGLE SEASON SACKS IN PATRIOTS HISTORY

1. Boston Patriots, 1963	66
2. New England Patriots, 1977	58
3 New England Patriots 1979	57

- 4. New England Patriots, 1984 5. New England Patriots, 1985
- 6. New England Patriots, 2015 Bold & Highlighted- NFL leader

LOW POINT MARK

The Patriots have Allowed a NFL-low 236 points through the first 15 games.

FEWEST POINTS ALLOWED BY THE PATRIOTS IN A SEASON

157 in 1982 (9 games) 217 in 1977 236 in 1976 237 in 2006

238 in 2003





RUSH DEFENSE HOLDS STRONG

New England held Cleveland (10/9/16) to just 27 yards rushing for a 1.2-yard average after they entered the game first in the NFL in rushing with an average of 149.3 yards per game. Browns RB Isaiah Crowell entered the game third in the NFL in rushing yards and was held to 22 yards on 13 carries for a 1.7-yard average. The Patriots have held the opponent under 30 yards rushing 17 times in team history.

FEWEST RUSHING YARDS ALLOWED IN PATRIOTS HISTORY				
DATE	OPP	ATT	YDS	AVG.
12/17/61	SD	16	2	O.1
10/11/98	KC	11	14	1.3
12/11/05	BUF	12	14	1.2
10/29/15	MIA	13	15	1.2
11/1/63	HOU	12	19	1.6
11/16/14	IND	16	19	1.2
12/4/88	SEA	19	20	1.1
9/9/12	TEN	16	20	1.3
9/22/63	OAK	10	24	2.4
12/11/77	MIA	19	25	1.3
10/9/16	CLE	22	27	1.2
12/9/61	OAK	10	27	2.7
11/17/68	KC	26	27	1.0
11/4/84	DEN	18	28	1.6
10/2/66	NYJ	18	29	1.6
11/15/70	SD	28	29	1.0
9/22/96	JACK	11	29	2.6

A SAFETY FIRST

The Patriots recorded a safety in back-to-back games for the first time in team history. LB Dont'a Hightower dropped Cincinnati (10/16/16) QB Andy Dalton in the end zone for an 8-yard sack for a safety. At Cleveland (10/9/16) the previous week, Browns QB Cody Kessler fumbled the ball out of the end zone for a safety, forced by a strong rush by Dont'a Hightower. The Patriots recorded their team-record third safety of the 2016 season when DL Malcom Brown registered a tackle in the end zone vs. Baltimore on Dec. 12.

BLOCK PARTY

LB Shea McClellin blocked a first-quarter field goal attempt vs. Baltimore on Dec. 12, 2016 for the Patriots third blocked kick of the 2016 season. McClellin blocked an extra point attempt vs. Seattle on Nov. 13 and DL Alan Branch blocked a field goal at the New York Jets on Nov. 27. The block was the first miss of the 2016 season by Baltimore K Justin Tucker. The Patriots three blocked kicks are the most blocked kicks New England has recorded since 2014 when the team recorded five on the year (4 field goals and 1 punt) The Patriots' record for most kicks blocked in a season sits at six in 1975 (2 extra points, 3 field goals and 1 punt), while they have tallied five in season on two occasions (2014 and 1973) and four in a season four times (1974, 1977, 1986, 2002).

DEFENSE NETS THIRD SAFETY

DL Malcom Brown registered the Patriots third safety of the season when he dropped Baltimore RB Kenneth Dixon in the end zone in the first quarter on Dec. 12, 2016 The Patriots three safeties in 2016 are a team mark. The Patriots registered safeties sin back-to-back games – at Cleveland (10/9) when QB Cody Kessler fumbled out of the end zone and when LB Dont'a Hightower registered one in the win vs. Cincinnati (10/16) when he sacked QB Andy Dalton in the end zone. The Patriots had two safeties in a season six previous times (1963, 1965, 1967, 1969, 1978 and 1985). The NFL record for most safeties in a season is 4 by many teams.



TAKING CARE OF BALL PAYS OFF

Since 2002, the Patriots are an NFL-best 114-16 when throwing no interceptions.

TEAM GAMES W	ITH O INTS	W-L-T	WIN PCT.
New England	130	114-16-0	.877
Kansas City	116	75-41-0	.647
San Francisco	108	74-33-1	.690
Jacksonville	105	63-42-0	.600
Philadelphia	104	73-31-0	.702
Indianapolis	103	87-16-0	.845
Denver	99	76-23-0	.768
San Diego	98	73-25-0	.745
Tennessee	97	70-27-0	.722
Baltimore	95	78-17-0	.821

RECORD LOW PICK RATE

The 2016 Patriots have thrown just two interception in 516 pass attempts. The Patriots had just five passes intercepted in 2010, tying the NFL mark for fewest interceptions in a single season. New England attempted 507 passes in 2010, with just five resulting in interceptions. The other teams to have only five interceptions in a season were the 1960 Cleveland Browns, the 1966 Green Bay Packers, the 1990 Kansas City Chiefs and the 1990 New York Giants. The Patriots are the only team of that group to have only five interceptions with over 500 pass attempts.

FEWEST INTERCEPTIONS IN A SEASON

<u>Year</u>	Team	Int.	Pass Attempts
2010	New England	5	507
2011	San Francisco	5	451
1990	Kansas City	5	449
1990	NY Giants	5	398
1966	Green Bay	5	318
1960	Cleveland	5	264

OFFENSE DROPS 30

The Patriots scored 30 points against the top ranked Baltimore defense on Dec. 12, 2016. The Ravens entered the game tied for first with the Patriots, allowing just 17.3 points per game.





SCORING PACE

The Patriots finished third in the NFL with 465 points in 2015, the sixth most in team history. They finished third in the NFL with 52 touchdowns in 2015, tied for the fifth-most in team history. The 2016 Patriots are 4th in the NFL with 406 points and tied for fourth with 47 overall touchdowns.

MOST PATRIOTS TD/SEASON	MOST PATRIOTS PTS / SEASON
75 in 2007	589 in 2007
67 in 2012	557 in 2012
65 in 2010	518 in 2010
61 in 2011	513 in 2011
52 in 2014	468 in 2014
52 in 2015	465 in 2015
52 in 1980	444 in 2013
52 in 1961	
50 in 2009	

RECORD SCORING STREAK

The Patriots set an NFL record by scoring in 38 consecutive quarters from Week 1 to Week 11 in 2015.

THE MOST CONSECUTIVE REGULATION QUARTERS WITH AT LEAST ONE POINT:

Team	Year(s)	Consec. quarters with points scored
New England	2015	38
St. Louis	1999-2000	31
Indianapolis	2005	31
New England	1993-94	27
Kansas City	2002	27
Oakland	2002	27

RUSH TO VICTORY

Since 2000, New England is 45-1 in the regular season when a Patriot eclipses 100 yards rushing. The only loss during the Bill Belichick era came at Miami on Dec. 20, 2004, when Corey Dillon rushed for 121 yards on 26 carries and the Patriots lost to the Dolphins, 29-28. Since then, New England is 32-0 with a 100-yard rusher.

TOP-10 TEAM

The 2016 Patriots are ranked 5th in offense and 8th in defense. It will be the 9th time in team history and the second straight season that both the offense and defense have finsihed in the top ten.

PATRIOTS SEASONS WITH A TOP 10 OFFENSE AND TOP 10 DEFENSE (SINCE 1970 MERGER)

2016	Offense-5	Defense-8
2015	Offense-6	Defense-9
2008	Offense-5	Defense-10
2007	Offense-1	Defense-4
2004	Offense-7	Defense-9
1985	Offense-9	Defense-7
1980	Offense-10	Defense-8
1979	Offense-8	Defense-3
1978	Offense-1	Defense-9

TWO 100-YARD RECEIVERS

TE Rob Gronkowski (109) and WR Chris Hogan (114) both went over 100 yards receiving at Cleveland (10/09/16). It is 35th time in team history that has occurred and the first time since Oct. 26, 2014, vs. Chicago – Gronkowski (149) and Brandon LaFell (124).

PATS SET INT RECORD

The 2016 Patriots set an NFL record by going 258 pass attempts to start the season without an interception to surpass the 2008 Washington Redskins, who went 251 pass attempts without an interception to start the season. Jacoby Brissett (55), Jimmy Garoppolo (60) and Tom Brady (143) combined for the record.

MOST PASS ATTEMPTS TO START A SEASON WITHOUT AN INTERCEPTION

Team	Pass Attempts
New England Patriots (2016)	258
Washington Redskins (2008)	251

NOT GETTING PICK-ED APART

The 2016 Patriots have thrown just two interceptions in 2016 through the first 15 games of the 2016 season, the fewest interceptions thrown by any team though the first 15 games of the season since the 1970 merger.

INT STREAK ENDS

The Patriots threw their first interception of the season in the second quarter, vs. Seattle (11/13/16) falling one game shy of the NFL record for most games without an interception to start a season.

MOST CONSECUTIVE GAMES TO START A SEASON WITHOUT AN INTERCEPTION 9 1960 Cleveland Browns

- 8 2016 New England Patriots
- 8 2008 Washington Redskins



TEAM

Notes

PATRIUTS

lnterest

o f

PATRIOTS 2016 CAPTAINS

The Patriots 2016 team captains were elected by their teammates. OFFENSE

★ QB Tom Brady and TE Rob Gronkowski

DEFENSE ★ LB Dont'a Hightower and DB Devin McCourty SPECIAL TEAMS

★ Matthew Slater

Brady was selected captain for the 15th time. McCourty and Slater were elected captains for a sixth time, while Gronkowski and Hightower are first-time team captains.

2016 HONORS & AWARDS

P RYAN ALLEN

★ AFC Special Teams Player of the Week (Wk. 3 vs. Houston) **RB LEGARRETTE BLOUNT**

★ AFC Defensive Player of the Month (September)

QB TOM BRADY

- MFL Pro Bowl (12th selection)
- ★ AFC Offensive Player of the Week (Wk 5 at Clev. and Wk 11 SF)
- ★ AFC Offensive Player of the Month (October)
- <u>K STEPHEN GOSTKOWSKI</u>
- ★ AFC Special Teams Player of the Week (Wk. 1 at Ari. and Week13 vs. LA) LB DONT'A HIGHTOWER
- ★ NFL Pro Bowl (1st selection)
- ★ AFC Defensive Player of the Week (Week 6 vs. Cincinnati)
- DB DEVIN MCCOURTY

★ NFL Pro Bowl (3rd selection)

- ST MATTHEW SLATER
- ★ NFL Pro Bowl (6th selection)

EIGHT STRAIGHT DIV. TITLES

The Patriots have won eight straight AFC East titles, the longest streak in NFL history. The Patriots have won 14 of the last 16 AFc East division crowns.

Team	Division	Titles	Years
New England Patriots	AFC East	8	2009-16
Los Angeles Rams	NFC West	7	1973-79
Pittsburgh Steelers	AFC Central	6	1974-79
Minnesota Vikings	NFC Central	6	1973-78
Dallas Cowboys	NFL Capitol/NFC East	6	1966-71
Cleveland Browns	American/Eastern Conf.	6	1950-55
New England Patriots	AFC East	5	2003-07
Denver Broncos	AFC West	5	2011-15
Indianapolis Colts	AFC South	5	2003-07
Dallas Cowboys	NFC East	5	1992-96
San Francisco 49ers	NFC West	5	1986-90
Chicago Bears	NFC Central	5	1984-88
Oakland Raiders	AFC West	5	1972-76

SUCCESS WITH BALL SECURITY

In 2014, the Super Bowl champion Patriots and the NFC North champion Packers had only 13 giveaways, tied for the third fewest giveaways in a 16-game season in NFL history. The 2015, Patriots again had the fewest giveaways in the NFL with 14. The Patriots joined Seattle (2014), Indianapolis (2013), Washington (2012), Green Bay (2011), Kansas City (2010) and the New York Giants (1990) with only 14 turnovers in a 16-game season. The 2016 Patriots have just 11 giveaways (2 interceptions and 9 fumbles).

FEWEST GIVEAWAYS IN 16-GAME SEASON

2011 San Francisco	10
2010 New England	10
2014 Green Bay	13
2014 New England	13
2008 Miami	13
2008 New York Giants	13

BILL BELICHICK

1ST-TIME QBS 6-0 UNDER BELICHICK

Under head coach Bill Belichick, quarterbacks are now 6-0 in their first career starts after QB Jacoby Brissett picked up a 27-0 win in his first start.

QB	Game	<u>Score</u>
Todd Philcox	Cleveland at LA Rams (9/20/93)	28-16 (W)
Eric Zeier	Cleveland at Cincinnati (10/29/95)	29-26 (W)
Tom Brady	Patriots vs. Indianapolis (9/30/01)	44-13 (W)
Matt Cassel	Patriots at NY Jets (9/14/08)	19-10 (W)
Jimmy Garoppolo	Patriots at Arizona (9/11/16)	23-21 (W)
Jacoby Brissett	Patriots vs. Houston (9/22/16)	27-0 (W)

TOM BRADY

MOST CONSEC. DIV. TITLES

Tom Brady has an NFL record by leading the Patriots to their eight straight division title.

NFL RECORD FOR MOST CONSECUTIVE DIVISION TITLES BY A STARTING QB

<u>Player</u>	Team	Consecutive Division Titles
Tom Brady	Patriots	8 (2009-2016)
Terry Bradshaw	Steelers	6 (1974-1979)
Fran Tarkenton	Vikings	6 (1973-1978)

PLAYER OF THE WEEK

Brady (27) needs one more AFC Offensive Player of the Week honors to break a tie with Peyton Manning (27) for the most player of the week honors in NFL history.

STEPHEN GOSTKOWSKI

KICKING INTO THE RECORD BOOKS

Gostkowski became the Patriots all-time scoring leader, passing Adam Vinatieri (1,158), with a 35-yard field goal vs. Miami (12/14/14).

PATRIOTS ALL-TIME LEADING SCORERS

1. Stephen Gostkowski	<mark>1,448</mark>
2. Adam Vinatieri	1,158
3. Gino Cappelletti	1,130
4. John Smith	692
5. Tony Franklin	442
6. Rob Gronkowski	414

NFL SCORING LEADER

Stephen Gostkowski led the NFL with 151 points in 2015, the ninth highest total in NFL history. He is the first NFL player to have four seasons of 150 or more points - 158 in 2013, 156 in 2014, 153 in 2012 and 151 in 2015.



PATRIOTS Sustaining Success

PATRIOTS ARE MOST FREQUENT SUPER BOWL TEAM OVER LAST 32 YEARS

The Patriots have won eight conference championships since the 1984 season and have more conference titles than any other team over the last 32 years (since 1984). Additionally, the Patriots' seven conference titles over the last 27 years are two more than the next closest team and New England's six conference titles over the last 17 years are more than any other team.

Most Super Bowl Wins

in Last 12 Seasons (2004-2015)									
New England									
Pittsburgh									
N.Y. Giants									
6 Other Teams									

Most Super Bowl Wins

in Last 22 Seasons (1994-2015)										
New England										
Denver										
Pittsburgh										
Green Bay										
N.Y. Giants										
Baltimore										
7 Other Teams										

Most Super Bowl Wins

in Last 32 Seasons (1984-2015)											
New England											
N.Y. Giants											
San Francisco											
Dallas											
Denver											
4 Other Teams											

Most Conference Championships in Last 9 Seasons (2007-2015)

			•				•					
New England								 			. 3	3
Denver											. 2	2
Pittsburgh											. 2	2
N.Y. Giants												
Seattle											. 2	2
7 Other Team	s										. 1	

Most Conference Championships in Last 12 Seasons (2004-2015)

New England										
Pittsburgh										
Seattle										
Denver										
Indianapolis										
N.Y. Giants										
8 Other Teams										

Most Conference Championships

in Last 17 Seasons (1999-2015)										
New England	3									
Pittsburgh	3									
N.Y. Giants	3									
Seattle	3									
5 other teams	2									

Most Conference Championships in Last 22 Seasons (1994-2015)

New England	7									
Pittsburgh	4									
Denver	4									
Green Bay	3									
N.Y. Giants	3									
Seattle	3									
5 Other Teams	2									

Most Conference Championships

In Last 27 Seasons (1989-2015)																				
																			. 7	'
																			. 5	5
																			. 4	ł
																			. 4	ł
																			. 4	ł
S	•	•	•		•	•		•	•		•	•	•	•			•	•	. 3	3
	•	••• ••• •••	•••••	•••••	· · · · · · · · · · · · · · · · · · ·	· · · · · · · · · · · · · · · · · · ·	· · · · · · · · · · · · · · · · · · ·	· · · · · · · · · · · · · · · · · · ·	· · · · · · · · · · · · · · · · · · ·	· · · · · · · · · · · · · · · · · · ·	· · · · · · · · · · · · · · · · · · ·	· · · · · · · · · · · · · · · · · · ·	••••••	•••••••••••••••	•••••••••••••••••••••••••••••••••••••••	••••••	· · · · · · · · · · · · · · · · · · ·	· · · · · · · · · · · · · · · · · · ·	•••••••••••••••••••••••••••••••••••••••	asons (1989-2015) 7

Most Conference Championships

in Last 32 Seasons (1984-2015)											
New England											
Denver											
N.Y. Giants											
San Francisco											
Buffalo											
Pittsburgh											
3 Other Teams											

WHAT HAVE YOU DONE FOR ME LATELY?

Since the 2011 season, the Patriots have maintained their spot atop the NFL in terms of regular season winning percentage and regular season points scored. Since the beginning of the 2011, 2012 and 2013 season, the Patriots have the NFL's highest winning percentage and scored the most points in the NFL.

HIGHEST WINNING PERCENTAGE SINCE 2011

TEAM	W	L	Т	PCT. PF	PA
New England	74	21	0	0.779 2853	<u>1875</u>
Denver	66	29	0	0.695 2542	2019
Green Bay	65	29	1	0.689 2665	2158
Seattle	62	32	1	0.658 2296	1591
Pittsburgh	59	35	1	0.626 2271	1901
Cincinnati	57	36	2	0.611 2247	1876
Carolina	53	41	1	0.563 2321	2100
San Francisco	51	44	0	0.537 2013	1956

HIGHEST WINNING PERCENTAGE SINCE 2012

TEAM	W	L	Т	PCT. PF	PA
New England	61	18	0	0.772 2340	1533
Denver	58	21	0	0.734 2233	1629
Seattle	55	23	1	0.703 1975	1276
Green Bay	50	28	1	0.639 2105	1799
Cincinnati	48	29	2	0.620 1903	1553
Indianapolis	48	31	0	0.608 1926	1872
Carolina	47	31	1	0.601 1915	1671
Arizona	45	33	1	0.576 1802	1649

HIGHEST WINNING PERCENTAGE SINCE 2013

TEAM	W	L	Т	PCT.	PF	PA
New England	49	14	0	0.778	1783	1202
Denver	45	18	0	0.714	1752	1340
Seattle	44	18	1	0.706	1563	1031
Arizona	40	22	1	0.643	1552	1292
Carolina	40	22	1	0.643	1558	1308
Cincinnati	39	22	2	0.635	1512	1233

MOST POINTS SCORED SINCE 2011

Team	Points
New England	. 2853
New Orleans	. 2668
Green Bay	. 2665
Denver	. 2542
Dallas	. 2334
Carolina	.2321
Philadelphia	. 2309
Seattle	
Cincinnati	. 2247

MOST POINTS SCORED SINCE 2012

Team	Points
New England	. 2340
Denver	2233
New Orleans	2121
Green Bay	
Seattle	1975
Carolina	
Philadelphia	
Cincinnati	1903

MOST POINTS SCORED SINCE 2013

Team																							Ρ	o	ints	5
New England																										
Denver																										
Green Bay																										
New Orleans.																										
Philadelphia .																										
Pittsburgh																										
Seattle	•	·	·	·	·	·	·	·	·	·	•	·	·		·	•	·	·	·	•	•	·		1	563	3





BY THE NUMBERS

The Patriots forced two fumbles on kickoffs in the 27-0 win vs. Houston on Sept. 22, 2016.

WR Chris Hogan caught two 40-yard passes (63 and 43) at Cleveland (10/9/16) to become the first Patriots player to do so in a game since Rob Gronkowski (50 and 49) at Washington (12/11/11). **3**

James White is third in the NFL among running backs with 56 receptions in 2016.

 $\begin{array}{c} \underline{4}\\ \text{Stephen Gostkowski executed a successful onside kick vs. Washington (11/08/15) and vs. Philadelphia (12/06/15). It was his third (Cleveland - 12/08/13 and the fourth in team history. The first came when Jim Lee Hunt recovered a Gino Cappelletti kick at the end of the first half in a 26-10 win vs. the NY Jets (9/27/64). \\ \end{array}$

TE Martellus Bennett had his fifth career 100-yard game and his third of the 2016 season after finishing with 7 receptions for 102 yards vs. Seattle (11/13/16).

The Patriots became the first team in $\widetilde{\text{NFL}}$ history in 2014 to earn five straight first-round byes and extended that record with their seventh straight bye in 2016. Dallas and San Francisco earned four straight byes from 1992 through 1995 and Denver earned four straight from 2012-15.

The Patriots are the only team that has made the playoffs in each of the last eight seasons (2009-2016).

14 The Patriots have now had at least one rookie free agent make the team in 13 straight seasons (D.J. Foster and Jonathan Jones), the second-longest streak to 17 by Indianapolis.

 $\frac{16}{100}$ The Patriots have gone 16 straight seasons without being swept by a division opponent after beating each of the AFC East teams in 2016, extending the longest such streak since the 1970 NFL merger. $\frac{16}{16}$

The Patriots have won nine or more games in 16 straight seasons, the most seasons of 9 or more wins since 2001 in the NFL.

RB Legarrette Blount leads the NFL with17 rushing otuchdowns in 2016, a Patriots team record.

 $\frac{17}{1}$ The Patriots have held their opponent under 30 yards rushing a total of 17 times after holding Cleveland (10/9/16) to just 27 yards rushing. $\frac{18}{18}$

Nate Ebner is second in the NFL, behind Michael Thomas (19) with a career-best 18 special teams tackles.

<u>19.2</u> The Patriots WR Chris Hogan leads the NFL with a 19.2-yard average. <u>20</u>

The Patriots have scored in the final possession of the first half and the opening possession of the second half 20 times since 2009, first in the NFL. New Orleans is second with 14 such scoring drives.

23

Following a 3-0 record in September and a 4-0 recor din December in 2016, the Patriots now have 23 undefeated months since 2000, the most in the NFL. Indianapolis is second with 15.

<u>24</u>

The Patriots have won 24 straight home games against non-division AFC opponents. Their last loss to a non-division AFC team was a 33-10 loss vs. Pittsburgh on Nov. 30, 2008.

<u>67</u>

Rob Gronkowski and Tom Brady have connected on 67 touchdown passes. It is the second-most connections between a quarterback and a tight end in NFL history and is sixth overall.

<u>87</u>

The Patriots have won 87 straight home games when leading at halftime, adding to their NFL record. The last time the Patriots lost at home after leading at halftime was on Dec. 24, 2000, vs. Miami when they lost 27-24 after leading 21-17 at halftime.

TOM BRADY BY THE NUMBERS

Brady won his sixth conference title to pass John Elway (5) for most Super Bowl appearances by a quarterback and matched DL Mike Lodish for the most Super Bowls played. Lodish played in six (four with Buffalo and two with Denver).

TOM BRADY BY THE NUMBERS (continued)

Brady joined Terry Bradshaw and Joe Montana as the only QBs with four Super Bowl wins. Only Hall of Fame DL Charles Haley (5) has more in NFL history.

<u>B</u> Brady has six seasons with 30 or more touchdown passes.

<u>10</u> Brady played in his 10th conference championship game in 2015 to match Gene Upshaw and George Blanda for the most conference championship game appearances.

<u>14</u>

The number of division championships won by Tom Brady, the most division titles ever by a quarterback. Peyton Manning is second with 12. **16**

Brady set a Super Bowl record with 16 straight pass completions in Super Bowl XLVI vs. the New York Giants.

<u>19</u> ass completion

The longest streak of consecutive pass completions by Brady in a regular season game (Sept. 10, 2015 vs. Pittsburgh), a team record.

<u>90.6</u>

The percent of quarterback keepers converted by Brady (106 of 117) for first downs (80-of-87 on third-and-2 or less and 26-of-30 on fourth-and-2 or less). **182**

Brady has 182 career regular-season wins with the Patriots, the most wins by a starting quarterback with one team. Brett Favre is second with 160 with Green Bay.

THE KRAFT ERA 4

The number of Super Bowl championships the Patriots have won since Robert Kraft purchased the team in 1994. That mark is the highest total in the NFL over that span.

<u>Z</u>

The number of conference championships the Patriots have won since Robert Kraft purchased the team in 1994, setting a new NFL record for most conference championships as an owner.

<u>16</u>

The number of division championships won by the Patriots since Kraft purchased the team in 1994.

<u>18</u>

The number of playoff seasons earned by the Patriots in the 23 seasons since Robert Kraft purchased the team.

<u>38</u>

The number of playoff games the Patriots have appeared in since 1994, the most in the NFL. Green Bay has the second most with 33.

<u>249</u>

The number of consecutive home games that have been sold out, including all playoff and preseason games dating back to the 1994 season opener.

<u>279</u>

The number of games the Patriots have won since Robert Kraft purchased the franchise in 1994. Prior to Kraft's ownership, the team had won 225 total games in its entire 34-year history from 1960-93.

THE BELICHICK ERA

<u>4</u>

Bill Belichick has won four Super Bowls as a head coach to match Chuck Noll for the most Super Bowl wins by a head coach in NFL history. $\underline{4}$

Bill Belichick is the first coach to lead his team to four 500-point seasons (2007, 2010-12).

<u>4</u> Bill Belichick (259 wins) passed Curly Lambeau (229 wins) for sole possession of fourth place on the NFL wins list.

Super Bowl XLIX was Belichick's ninth Super Bowl overall, including six as a head coach and three as an assistant coach.

<u>14</u>

The number of 11-win seasons by Bill Belichick, the most among all NFL coaches.





22ND SEASON AS HEAD COACH • 42ND NFL SEASON

Overall Record: 259-125 [.674] • Regular Season: 236-115 [.672] • Postseason: 23-10 [.697] With Patriots overall (2000-16): 222-80 (.735)

Super Bowl Titles: 6 [86, 90, 01, 03, 04, 14] • Conf. Titles: 9 [86, 90, 96, 01, 03, 04, 07, 11, 14] Division Titles: 21 (75, 78, 86, 89, 90, 96, 98, 01, 03, 04, 05, 06, 07, 09, 10, 11, 12, 13, 14, 15, 16)

Bill Belichick is the only head coach in NFL history to win three Super Bowl titles in a four-year span. He won more regular season games (123) and more games overall (136) during a 10-year stretch (2002-11) than any other coach in NFL history. In the 2007 season, Belichick led the Patriots to the fourth undefeated and untied regular season in NFL history and the first since the NFL established a 16-game schedule in 1978. His 42 consecutive years as an NFL coach are second in NFL history to 44 by Tennessee's Dick LeBeau.



AMONG THE GREAT

Bill Belichick has recorded 259 career wins, which is fourth in NFL history. Belichick owns a career winning percentage of .674 which is second all-time, behind George Halas (.682).

TOP WINNING PERCENTAGE AMONG HEAD COACHES WITH AT LEAST 160 WINS (INCL. POSTSEASON)

HEAD COACH	TEAM(S)	YEARS	W	L	Т	PCT.
George Halas	CHI	1920-29,33-41,46-55,58-67	324	151	31	.682
BILL BELICHICK	CLE/NE	1991-95,00-16	259	125	0	.674
Don Shula	BAL/MIA	1963-95	347	173	6	.666
Curly Lambeau	GB/CHI/WAS	1921-53	229	134	22	.630

NOTE: Winning percentage calculated using current NFL rules, counting a tie as a half-win, half-loss.

MOVING ON UP

Bill Belichick is in fourth place on the NFL wins list with 258 career wins. Ν 5

NOST	WINS	NFL	COAC	HES
VIUSI	WINS	NFL	CUAC	HES

HEAD COACH	TEAM(S)	YEARS	w	L	T
Don Shula	BAL/MIA	1963-95	347	173	6
George Halas	CHI	1920-29, 33-41, 46-55, 58-67	324	151	31
Tom Landry	DAL	1960-88	270	178	6
BILL BELICHICK	CLE/NE	1991-95,00-16	259	125	0
Curly Lambeau	GB/CHI/W	AS1921-53	229	134	22

NOTE: Winning percentage calculated using current NFL rules, counting a tie as a half-win, half-loss.

Bill Belichick has won four Super Bowls, matching Chuck Noll for the most by a head coach. He is the only coach to win four Super Bowls in the post-1993 salary cap era.

,	MOST	SUPER BOW	L VICTORIES

HEAD COACH	TEAM	TITLES	SEASONS		
Bill Belichick	New England	4	2001, 2003, 2004, 2014		
Chuck Noll	Pittsburgh	4	1974, 1975, 1978, 1979		
Joe Gibbs	Washington	3	1982, 1987, 1991		
Bill Walsh	San Francisco	3	1981, 1984, 1988		
NOTE: Sorted by most recent championship. Super Bowls have determined NFL champion since 1966.					

MOST CONSEC. DIVISION

Bill Belichick is the first NFL coach to lead his team to eight consecutive division titles. Paul Brown (1950-55), Tom Landry (1966-71), Bud Grant (1973-78) and Chuck Noll (1974-79) led their teams to six straight titles.

NFL COACHES WITH THE MOST CONSECUTIVE DIVISION TITLES

<u>Head Coach</u>	Teams	Consecutive Division Titles
Bill Belichick	Patriots	8 (2009-2016)
Paul Brown	Cleveland	6 (1950-1955)
Tom Landry	Dallas	6 (1966-1971)
Bud Grant	Minnesota	6 (1973-1978)
Chuck Noll	Pittsburgh	6 (1974-1979)

32

ELITE COMPANY

Bill Belichick is one of five NFL head coaches to win four or more championships since the league began postseason play in 1933, but the only one to win three in four years. Belichick joined an exclusive club in which each of the four other members has been enshrined in the Pro Football Hall of Fame.


HEAD COACHES WITH FOUR OR MORE NFL TITLES (Listed alphabetically) HEAD COACH CHAMPIONSHIP TEAM(S)

Bill Belichick George Halas Curly Lambeau Vince Lombardi Chuck Noll

Patriots (SB XXXVI, XXXVIII, XXXIX, XLIX) Chicago Bears (1921, 33, 40, 41, 46, 63) Green Bay Packers (1929, 30, 31, 36, 39, 44) Green Bay Packers (1961, 62, 65, SB I, II) Pittsburgh Steelers (SB IX, X, XIII, XIV)

3X COACH OF THE YEAR

The Associated Press named Bill Belichick the NFL's Coach of the Year in 2010, the third time that Belichick earned the honor. He was also named Coach of the Year following the 2003 and 2007 seasons, joining Don Shula (4-time winner) and Chuck Knox as the only three-time winners.







200 WINS WITH PATS

Bill Belichick now has 200 career regular season wins with the Patriots, becoming the fifth NFL coach to reach 200 regular season wins with one team.

NFL HEAD COACHES WITH THE MOST WINS WITH ONE TEAM

George Halas (Chicago) - 318-148 Don Shula (Miami) - 257-133-2 Tom Landry (Dallas) - 250-162 Curly Lambeau (Green Bay) - 209-104-21 **Bill Belichick (Patriots) - 200-71** Chuck Noll (Pittsburgh) - 193-148-1

CAREER MILESTONE FOR BELICHICK

Belichick (236) is just the sixth NFL head coach to reach 200 career regular-season victories, joining Don Shula (328), George Halas (318), Tom Landry (250), Curly Lambeau (226) and Marty Schottenheimer (200).

NUMBER OF GAMES TO 200 REGULAR-SEASON WINS

282 Don Shula 288 George Halas 300 Curly Lambeau **306 Bill Belichick** 319 Tom Landry

327 Marty Schottenheimer

Head Coach	Teams	<u>N-L-T (regular season)</u>
Don Shula	Colts/Dolphins	328-156-6
George Halas	Bears	318-148-6
Tom Landry	Cowboys	250-162-6
Bill Belichick	Browns/Patriots	236-115-0
Curly Lambeau	Packers/Cardinals/Reds	kins 226-132-22

BETTER THAN AVERAGE

Bill Belichick has led the Patriots to 16 straight winning seasons (2001-2016), second all-time, behind 20 by Tom Landry (1966-85).

MOST CONSECUTIVE SEASONS WITH A WINNING RECORD

HEAD COACH	TEAM	YEARS
Tom Landry	Dallas	20 - 1966-1985
Bill Belichick	New England	16 - 2001-2016
Curly Lambeau	Green Bay	14 - 1934-1947
Curly Lambeau	Green Bay	12 - 1921-1932
George Halas	Chicago	10 - 1933-1942
John Madden	Oakland	10 - 1969-1978

10-WIN SEASONS

Bill Belichick has coached the Patriots to 14 straight seasons with 10 or more wins, adding to his NFL record streak. In 2011, Belichick became the first coach in NFL history with nine straight seasons with at least 10 victories. George Seifert has the second most consecutive 10-win seasons with eight from 1989-1996 for San Francisco.

11 ON 14

Bill Belichick passed Don Shula [13] for most 11-win seasons in NFL history after leading the Patriots to 11 wins in 2016, his 14th 11-win season. Belichich has thirteen11-win seasons with New England and one with Cleveland.

NFL HEAD COACHES WITH THE MOST 11-WIN SEASON

Bill Belichick	14
Don Shula	13
Tom Landry	10

<u>A DOZEN TIMES 11</u>

Bill Belichick owns the NFL record among head coaches with 11 seasons of 12 or more wins. He owns the record with seven consecutive 11-win seasons (2010-2016).

NFL HEAD	COACHES WITH 1	THE MOST 12-WIN SEASONS
Head Coach	Team(s)	12-win Seasons

<u>Head Coach</u>	<u>Team(s)</u>	12-win Season
Bill Belichick	NE	11
Don Shula	BAL, MIA	8
Tony Dungy	IND	6
Tom Landry	DAL	6
Marty Schottenheimer	CLE, KC, SD	5

FIRST WITH 14 WINS IN 4 SEASONS

Bill Belichick guided the Patriots to an NFL-best 14-2 record in 2010, becoming the first head coach ever to win at least 14 regular-season games in four separate seasons. Only four other coaches — San Francisco's George Seifert (3), Washington's Joe Gibbs (2), Chicago's Mike Ditka (2) and Miami's Don Shula (2) — have more than one 14-win season.

BELICHICK'S DIVISIONAL SUCCESS HEAD COACHES WITH THE HIGHEST WINNING PERCENTAGE AGAINST DIVISION OPPONENTS

(SINCE 1970 - MINIMUM 60 GAMES)				
Head Coach	Teams	W-L-T	Win Pct.	
Mike McCarthy	Green Bay	47-17-1	.730	
George Allen	LA Rams, Washington	42-18-2	.700	
Bud Grant	Minnesota	69-31-1	.688	
Tom Landry	Dallas	101-46-0	.687	
Bill Belichick	Cleveland/Patriots	92-45-0	.672	
Marty Schottenheim	er CLE/KC/SD/WAS	95-51-0	.651	
THE HEAD COACHES W	ITH THE MOST WINS AGAINST	DIVISION OPPONEN	ITS SINCE 1970	
Head Coach	Teams	Wins vs. Div.	Opponents	
Don Shula	Miami		132	
Tom Landry	Dallas		101	
Dan Reeves	DEN/NYG/ATL		95	
Marty Schottenheimer	CLE/KC/SD/WAS		95	
Bill Belichick	CLE/Patriots		92	

GOOD IN DECEMBER

Bill Belichick is 60-12 (.833) in December with New England, the best record in December among head coaches with one team in NFL history (min. 25 games). George Seifert is second (27-6, .818).





DIVISION TITLES RECORD

Bill Belichick guided the Patriots to the AFC East title in 2016. His 14 division titles are the most by a head coach since the 1970 merger. Don Shula is second with 11 division titles since the merger. Overall, Belichicks 14 division titles are the most in NFL history among NFL head coaches with Shula and Tom Landry second with 13 titles.

BELICHICK'S PATRIOTS RENAISSANCE

Once head coach Bill Belichick implemented his coaching design on the Patriots, his approach has given him the best record of any NFL head coach who has coached over 40 games since 2001 (including the postseason).

NFL COACHES' RECORDS SINCE 2001

COACH	TEAM	W	L	Т	PCT.
Bill Belichick	New England	217	69	0	.759
Tony Dungy	Tampa Bay/Indianapolis	101	41	0	.711
Jim Harbaugh	San Francisco	49	22	1	.688
Bill Cowher	Pittsburgh	70	35	1	.665
Mike McCarthy	/ Green Bay	121	68	1	.639
Mike Tomlin	Pittsburgh	108	62	0	.635
Pete Carroll	Seattle	77	45	1	.630
Bruce Arians	Arizona	41	24	1	.629
Mike Martz	St. Louis	46	29	0	.613
John Harbaugh	Baltimore	96	62	0	.607
Chuck Pagono	Indianapolis	51	34	0	.600

ABOVE THE CENTURY MARK

Bill Belichick has an overall record of 259-125. He joins Don Shula and George Halas as the only coaches with 100 more wins than losses.

	MOST WINS NFL COACHES	
HEAD COACH	TEAM(S)	RECORD
Don Shula	BAL, MIA	347-173-6
George Halas	Chicago	324-151-31
Bill Belichick	CLE, NE	259-125-0

500+ FOR THREE STRAIGHT YEARS

Bill Belichick is the first head coach in NFL history to lead a team to three straight 500-point seasons (2010-12). The Patriots are the first franchise in NFL history to score 500 or more points in four seasons (2007-589, 2010-518, 2011-513 and 2012-557). St. Louis is the only other team to have done it three times (1999-526, 2000-540, 2001-503).

POSTSEASON PROWESS

BEST POSTSEASON RECORDS IN NFL HISTORY

	(minimum of 1	IO games)		
COACH	TEAM(S)	W	L	PCT.
Vince Lombardi	GB/WAS	9	1	.900
Tom Flores	Oakland	8	З	.727
Bill Walsh	San Francisco	10	4	.714
Joe Gibbs	Washington	17	7	.708
Bill Belichick	CLE/NE	23	10	.697
Jimmy Johnson	DAL/MIA	9	4	.692

MOST POSTSEASON GAMES AS A HEAD COACH

HEAD COACH	GAMES
Tom Landry (Dallas)	36
Don Shula (Baltimore/Miami)	36
Bill Belichick (Cleveland/New England)	33

PLAYOFF SUCCESS

MOST	PLAYOFF WINS BY AN NFL HEAD	соасн
HEAD COACH	. TEAM(S)	WINS
Bill Belichick	. Cleveland Browns, NE Patriots	23
Tom Landry	. Dallas Cowboys	20
Don Shula	. Baltimore Colts, Miami Dolphins .	19
Joe Gibbs	. Washington Redskins	17
Chuck Noll	. Pittsburgh Steelers	16

NINE SB APPEARANCES ARE A RECORD

Super Bowl XLIX was Bill Belichick's ninth Super Bowl in his career, the most appearances by an NFL coach in history.

MOST SUPER BOWL APPEARANCES AS A HEAD COACH OR ASSISTANT

HEAD COACH	SUPER BOWLS
Bill Belichick	9 (six as a head coach)
Dan Reeves	7 (four as a head coach)
Don Shula	6 (six as head coach)
Tom Landry	5 (five as a head coach)
Chuck Noll	5 (four as a head coach)
Marv Levy	5 (four as a head coach)

10 CONFERENCE CHAMPIONSHIP GAMES

 Bill Belichick reached his 10th conference championship game as a head

 coach in 2015, to match the 10 by Tom Landry since the 1970 merger.

 Head Coach
 Conference Championships

Bill Belichick	10
Tom Landry	10
Don Shula	7
Chuck Noll	7
John Madden	6
Bill Cowher	6








CAREER NOTES

Tom Brady has guarterbacked the Patriots to victories in 182 of his 234 career regular season starts, compiling a .778 winning percentage and giving him the best record of any quarterback in the Super Bowl era (since 1966). Brady's 155 career wins in his first 200 starts are the most in NFL history. Peyton Manning is second with 136 wins in his first 200 career starts.





RECORDING SUCCESS

TOP WINNING PERCENTAGE IN SUPER BOWL ERA

(Since 1966, Minimum 50 Starts, Regular Season Only)						
PLAYER	TEAM(S)	YEARS	W	L	Т	PCT.
TOM BRADY	NE	2000-16	182	52	0	.778
Roger Staubach	DAL	1969-79	85	29	0	.746
Joe Montana	SF/KC	1979-94	117	47	0	.713
Russell Wilson	SEA	2012-16	55	23	1	.703

ACTIVE QUARTERBACKS WINNING PERCENTAGE

Minimum 32 Starts (two full seasons), Regular Season Only					
QUARTERBACK	TEAM(S)	W	L	Т	PCT.
TOM BRADY	NE	182	52	0	.778
Russell Wilson	SEA	55	23	1	.703
Ben Roethlisberger	PIT	123	60	0	.672
Aaron Rodgers	GB	89	45	0	.664
Tony Romo	DAL	78	49	0	.614
Andrew Luck	IND	42	27	0	.609
Andy Dalton	CIN	55	35	2	.609
Joe Flacco	BAL	83	54	0	.606
Matt Ryan	ATL	84	57	0	.596
Alex Smith	SF/KC	78	56	1	.581
Cam Netwon	CAR	51	39	1	566

TEN AFC CHAMPIONSHIP GAME APPEARANCES

The Patriots have reached 10 conference championship game in the Tom Brady - Bill Belichick era (since 2001 with Brady starting at QB). By omitting the season Brady missed due to injury in 2008, the Patriots have made 10 title games in the 14 seasons with Brady as the starter.

BRADY ALL-TIME LEADER

MOST CAREER WINS BY AN NFL QUATERBACK

(REGULAR SEASON AND POSTSEASON)

Wins

Quarterback Tom Brady Peyton Manning Brett Favre John Elway

204 (182 reg. season/22 postseason) NE IND/DEN ATL/GB/NYJ/MIN DEN

Teams

200 (186 reg. season/14 postseason) 199 (186 reg. season/13 postseason) 162 [148 reg. season/14 postseason]

SIX 30-TD SEASONS

Brady has six 30-touchdown seasons overall. The only other Patriots quarterback to have a 30-touchdown season was Vito "Babe" Parilli in 1964 when he led the AFL with 31. Brady is one of five quarterback in NFL history to have 30 or more touchdown passes in at least six seasons and one of six quarterback in NFL history with three or more straight seasons with 30 or more touchdowns.

MOST SEASONS WITH 30-PLUS

TOODTDOWNTAFAGGEG	
Brett Favre	9
Peyton Manning	9
Drew Brees	9
TOM BRADY	6
Aaron Rodgers	6
Philip Rivers	5
Dan Marino	4
Tony Romo	4
Eli Manning	З
Kurt Warner	

THREE-PLUS STRAIGHT 30
TOUCHDOWN SEASONS
Drew Brees
Brett Favre 5 (1994-98)
Peyton Manning5 (2009-10, 12-14)
TOM BRADY 3 (2010-2012)
Dan Marino
Aaron Rodgers 3 (2014-2016)
5 (,

_....

PILING UP THE WINS

Brady is one of three NFL guarterbacks with at least 180 career wins.

(Regular season only)				
NAME	W	L	Т	PCT.
Brett Favre	186	112	0	.624
Peyton Manning	186	79	0	.702
Tom Brady	182	52	0	.778
John Elway	148	82	1	.643
Dan Marino	147	93	0	613
Drew Brees	131	100	0	.567
Fran Tarkenton	124	109	6	.531
Ben Roethlisberger	123	60	0	.672
Johnny Unitas	119	64	4	.647
Joe Montana	117	47	0	.713
Terry Bradshaw	107	51	0	.677
Eli Manning	107	91	0	.540
Warren Moon	102	101	0	.510
	NAME Brett Favre Peyton Manning Tom Brady John Elway Dan Marino Drew Brees Fran Tarkenton Ben Roethlisberger Johnny Unitas Joe Montana Terry Bradshaw Eli Manning	NAMEWBrett Favre186Peyton Manning186Tom Brady182John Elway148Dan Marino147Drew Brees131Fran Tarkenton124Ben Roethlisberger123Johnny Unitas119Joe Montana117Terry Bradshaw107Eli Manning107	NAME W L Brett Favre 186 112 Peyton Manning 186 79 Tom Brady 182 52 John Elway 148 82 Dan Marino 147 93 Drew Brees 131 100 Fran Tarkenton 124 109 Ben Roethlisberger 123 60 Johnny Unitas 119 64 Joe Montana 117 47 Terry Bradshaw 107 51 Eli Manning 107 91	W L T Brett Favre 186 112 0 Peyton Manning 186 79 0 Tom Brady 182 52 0 John Elway 148 82 1 Dan Marino 147 93 0 Drew Brees 131 100 0 Fran Tarkenton 124 109 6 Ben Roethlisberger 123 60 0 Johnny Unitas 119 64 4 Joe Montana 117 47 0 Terry Bradshaw 107 51 0 Eli Manning 107 91 0

FOUR 35-TD SEASONS

Brady, who led the NFL in 2015 with 36 touchdowns, is one of four NFL guarterbacks with at least 35 touchdowns passes in four different seasons. **QBS WITH THE MOST 35+ PASSING TOUCHDOWNS IN NFL HISTORY**

PLAYER	35+ TD SEASONS
Tom Brady	4 (50-2007, 36-2010, 39-2011, 36-2015)
Peyton Manning	4 (49-2004, 37-2012, 55-2013, 39-2014)
Drew Brees	4 (46-2011, 43-2012, 39-2013, 35-2016)
Aaron Rodgers	4 (45-2011, 39-2012, 38-2014, 36-2016).
Brett Favre	3 (38-1995, 39-1996, 35-1997)





BRADY ONE OF 11

NFL PLAYERS TO AVG. 250 YARDS PER GAME

(Minimum 50 Games)					
PLAYER	TEAM	YARDS/GAME			
Drew Brees	SD/NO				
Matthew Stafford	ÓET				
Peyton Manning	IND/DEN				
Mátt Ryan	ÁTL				
Kurt Warner					
Tom Brady					
Aaron Rodgers					
Philip Rivers	SD				
Dan Marino					
Ben Roethlisberger.	PIT				
Carson Palmer					

BRADY AT 4,000

Brady reached 4,000 passing yards for the eighth time in his career in 2015. ALL-TIME 4,000 YARD PASSING SEASONS

ALL-TII	VIE 4,000 TARD PAS	SING SEASUNS
1	4 Peyton Mannin	Ig
1	1 Drew Brees	-
	8 Tom Brady	
	7 Philip Rivers	
	6 Dan Marino	
	6 Brett Favre	
	6 Matt Ryan	
	6 Aaron Ŕodgers	3
		r, Eli Manning and
	Matthew Staff	
PATE	RIOTS TOP PASSING '	YARDS/SEASON
Yard	ls Player	Year
5,23		2011
4,82	7 Tom Brady	2012
4,80	6 Tom Brady	2007
4,77	O Tom Brady	2015
4,55	5 Drew Bledsoe	1994
4,39	8 Tom Brady	2009
4,34	3 Tom Brady	2013
4,11	0 Tom Brady	2005
4,10		2014
4,08		1996
26 CARE	ER 4-TD	GAMES

Brady has thrown four or more touchdowns in 26 games - 21 four-TD games, three five-TD games and two six-TD games. The Patriots are 25-1 when Brady throws four or more TD passes. He has two 4-TD games in 2016

MOST GAMES WITH 4+ TOUCHDOWN PASSES

PLAYER	4+ TD GAMES		
1. Peyton Manning	35		
2. Drew Brees	31		
3. Tom Brady	26		
4. Brett Favre	23		
5. Dan Marino	21		
6. Aaron Rodgers	19		
MOST GAI	VIES WITH 4+ TDS AND NO INTERCEPTIONS		
PLAYER	GAMES		
Tom Brady	21		
Drew Brees	21		
Peyton Manning	18		
Aaron Rodgers	14		
Brett Favre	12		

SIX FOR SIX-PLUS

Brady has thrown six touchdowns in a game two times and is one of eight NFL players to have thrown at least six touchdowns in a game two times. Brady threw six touchdowns at Miami (10/21/07) and vs. Tennessee (10/18/09).

NFL PLAYERS WITH AT LEAST TWO 6+TD GAMES	

PLAYER	6+ TU GAIVIES
Peyton Manning	3 (Two 6 TD games and one 7 TD Game)
George Blanda	2 games with 7 touchdowns
Y.A. Tittle	2 (1 game with 7 and 1 with 6 TDs)
Drew Brees	2 (1 game with 7 and 1 with 6 TDs)
Tom Brady	2 games with 6 touchdowns
Charley Johnson	2 games with 6 touchdowns
Ben Roethlisberger	2 games with 6 touchdowns
Aaron Rodgers	2 games with 6 touchdowns



60,000 YARDS

Tom Brady (61,306 became the fifth NFL player to reach 60,000 passing yards after reaching the miletone at the New York Jets on Nov. 27, 2016. Brady needs 56 yards to move past Dan Marino into fourth place.

<u>Player</u>	Passing yards
1. Peyton Manning	71,940
2. Brett Favre	71,838
3. Drew Brees	65,761
4. Dan Marino	61,361
5. Tom Brady	61,306
6. John Elway	51,475
7. Warren Moon	49,325
8 .Eli Manning	48,034
9. Fran Tarkenton	47,003
10. Ben Roethlisberger	46,814

A GOOD RATIO

Brady ranks first in touchdown-to-interception ratio among quarterbacks with 400 career TD passes. He ranks third in TD-to-INT ratio overall, behind only Aaron Rodgers and Russell Wilson.

BRADY TOPS 400 CLUB IN TD/INT RATIO

	NFL All-Time Rank in Parentheses		
<u>Player</u>	Touchdowns	Interceptions	<u>Ratio</u>
Tom Brady	453 (4)	152 (57)	2.98 (2)
Peyton Manning	539 (1)	251 (9)	2.15 (7)
Drew Brees	463 (3)	219 (20)	2.11 (8)
Dan Marino	420 (5)	252 (8)	1.67 (26)
Brett Favre	508 (2)	336 (1)	1.51 (34)
	100		

400-TD CLUB

Tom Brady is one of five NFL players with at least 400 career touchdowns. MOST CAREER TOUCHDOWN PASSES

	(regular season only) Bold i	ndicates active players
RANK	NAME	TOUCHDOWNS
1.	Peyton Manning	539
2.	Brett Favre	508
З.	Drew Brees	463
<mark>4.</mark> 5.	Tom Brady	453
5.	Dan Marino	420
6.	Fran Tarkenton	342
7.	Eli Manning	320
8.	Philip Rivers	312
9.	Ben Roethlisberger	301
10.	John Elway	300

ONE OF THREE WITH 500 TOTAL TDS;

HAS RECORD FOR TD PASSES WITH ONE TEAM

Brady is third in NFL history in all-time touchdown passes (regular season and playoffs) and ranks first for most touchdowns with one team.

ALL-TIME TOUCHDOWN PASS LEADERS (INCLUDING PLAYOFFS)								
<u>Player</u>	Years	Team(s)	Total T	D Reg. Season	Playoffs			
Peyton Manning	1998-Present	IND/DEN	579	539	40			
Brett Favre	1991-2010	ATL/GB/NYJ/MIN	552	508	44			
Tom Brady	2000-Present	NE	509	453	56			
Drew Brees	2001-present	SD/NO	487	463	24			
Dan Marino	1983-1999	MIÁ	452	420	32			
Fran Tarkenton	1961-1978	MIN/NYG	353	342	11			
Eli Manning	2004-present	NYŚ	337	320	17			
John Elway	1983-1998	DEN	327	300	27			
Ben Roethlisberger	2004-present	PIT	323	301	22			

MOST TOUCHDOWN PASSES WITH ONE TEAM (INCLUDING PLAYOFFS)

<u>Player</u>	Years	Team(s)	Total TD	Req. Season	<u>Playoffs</u>
Tom Brady	2000-Present	NE	509	453	56
Brett Favre	1992-2007	GB	481	442	39
Dan Marino	1983-1999	MIA	452	420	32
Peyton Manning	1998-2010	IND	428	399	29

36





ECLIPSING 3K

Brady (3,278) once again reached 3,000 yards in 2016 for his 14th 3,000-yard season.

NFL RECORD FOR MOST 3,000-YARD SEASONS

- 18 Brett Favre
- 16 Peyton Manning 14 Tom Brady
- 14 Drew Brees
- 13 Dan Marino
- 12 John Elway

FRANCHISE LEADING PASSER

PATRIOTS ALL-TIME LEADING PASSERS						
PLAYER	YEARS	ATT	COMP	YARDS		
Tom Brady	2000-16	8,191	5,219	<mark>61,306</mark>		
Drew Bledsoe	1993-01	4,518	2,544	29,657		
Steve Grogan	1975-90	3,593	1,879	26,886		

NFL FRANCHISE WINS LEADER

Tom Brady has 182 career regular-season wins with the Patriots, the most by a starting quarterback with one team. Brady made his 208th career start against Pittsburgh (9/10/15) when he won his 161st game. It took Brett Favre 253 starts to reach 160 wins with Green Bay.

MOST WINS AS A STARTING QUARTERBACK FOR ONE TEAM

Player	Wins	Team
Tom Brady	182	New England
Brett Favre	160	Green Bay
John Elway	148	Denver
Dan Marino	147	Miami
Peyton Manning	141	Indianapolis

BRADY RACKS UP PASSING YARDS

Brady has 76 NFL games with 300 or more yards passing and the Patriots are 63-13 in those games. He is one of three players with 70 300-yard games. NFL QUARTERBACK 300-YARD GAMES (*ACTIVE)

PLAYER 300-YARD GAMES

Drew Brees*	105
Peyton Manning	93
Tom Brady*	76
Dan Marino	63
Brett Favre	62
Kurt Warner	52
Dan Fouts	51
Philip Rivers*	51

Brady had a career-best eleven 300-yard games in the 2011 season, tied for third in NFL history behind Drew Brees (13 in 2011) and Peyton Manning (12 in 2013). He had seven 300-yard games in 2015.

TOP QB HO SINCE	DME STA 1970 M					RTS)
PLAYER	TEAM(S)	W	L	Т	PCT.	
Tom Brady	NE	116	19	0	.859	
Terry Bradshaw	PIT	75	14	0	.843	
John Elwav	DEN	104	25	0	.806	

40 GAME-WINNING DRIVES

Brady has 40 game-winning drives in the fourth quarter or overtime in the regular season.

MOST GAME WINNING DRIVES IN THE FOURTH QUARTER OR OVERTIME				
	(Regular S	leason since 1970)		
PLAYER	TEAMS	4TH QTR GAME-W	NNING DRIVES	
1. Peyton Manning	IND/DEN	54		
2. Dan Marino	Miami	47		
3. Brett Favre	GB/NYJ/MIN	43		
4t. Tom Brady	New England	40		
4t. John Elway	Denver	40		
6. Drew Brees	SD/NO	38		
7. Warren Moon	HOU/MIN/SE	A/KC 35		
BRADY'S COMEBACKS				

Brady has engineered 50 career game-winning performances to lead his team to a victory from a fourth-quarter deficit or tie.

to a victory from a fourth-quarter deficit or tie. TIME REMAINING PASSING STATISTICS										
DATE		OPP.	SCORE	IN REG.	ATT	CMP	YDS	TD	INT	FINAL
11/27/16	at	NYJ	13-17	10:17	15	10	132	1	0	22-17
11/15/15	at	NYG	17-23	15:00	18	11	193	1	1	27-26
10/25/15	au	NYJ	16-17	15:00	17	14	150	2	Ó	30-23
02/01/15		SEA**	14-24	15:00	15	13	124	2	Ō	28-24
01/10/15		BAL*	28-28	15:00	8	9	72	1	Ő	35-31
12/21/14	ot	NYJ	10-13	15:00	6	3	26	Ö	1	17-13
12/07/14	at	SD	13-14	15:00	8	7	112	1	0 U	23-14
12/08/13	aı	CLE	3-19	15:00	20	16	142	2	0	27-26
	*	HOU	21-24	15:00	20 12	8	87	2	0	27-20 34-31
12/01/13	dl	DEN	21-24	15:00	19	12	100	1	0	
11/24/13										(ot) 34-31
10/13/13		NO	23-27	1:13	5	7 7	70	1	0	30-27
09/08/13	at	BUF	20-21	4:31	7		36	0	0	23-21
10/21/12		NYJ	23-26	1:37	9	13	95	0	0	(ot) 29-26
09/30/12	at	BUF	21-21	15:00	7	4	78	2	0	52-28
01/22/12		BAL*	16-20	15:00	6	3	20	0	1	23-20
12/24/11		MIA	17-17	15:00	11	8	120	0	0	27-24
10/16/11		DAL	13-16	5:13	9	11	87	1	0	20-16
12/19/10		GB	21-27	13:49	6	5	82	1	0	31-27
11/25/10	at	DET	24-24	15:00	5	5	86	2	0	45-24
10/17/10		BAL	10-20	14:53	24	16	156	1	1	(ot) 23-20
09/14/09		BUF	13-24	5:32	13	11	112	2	0	25-24
12/29/07	at	NYG	23-28	15:00	12	8	130	1	0	38-35
12/03/07	at	BAL	17-24	14:25	17	7	113	1	0	27-24
11/25/07		PHI	24-28	15:00	16	11	109	0	0	31-28
11/04/07	at	IND	10-20	9:42	10	8	144	2	0	24-20
01/14/07	at	SD*	13-21	8:35	14	9	122	1	1	24-21
12/03/06		DET	13-21	13:07	15	14	101	0	0	28-21
11/26/06		CHI	10-10	14:46	7	6	98	1	0	17-13
09/10/06		BUF	14-17	15:00	6	3	58	0	1	19-17
11/13/05	at	MIA	15-16	2:53	2	2	76	1	0	23-16
10/30/05		BUF	7-16	10:07	4	4	69	0	0	21-16
10/09/05	at		28-28	3:52	2	2	17	0	0	31-28
09/25/05	at	PIT	10-13	14:19	12	12	167	Ō	Ō	23-20
02/06/05		PHI**	14-14	15:00	4	2	33	Ō	Ō	24-21
10/03/04	at	BUF	17-17	15:00	4	2	8	1	Ō	31-17
02/01/04		CAR**	29-29	1:08	5	4	47	Ó	Ō	32-29
01/10/04		TEN*	14-14	15:00	11	6	27	Ō	Ō	17-14
11/30/03	at	IND	31-31	10:21	6	3	31	1	Ő	38-34
11/23/03	at	HST	13-20	3:11	14	10	133	1	-	(ot) 23-20
11/03/03	at	DEN	23-26	2:51	4	5	58	1	Ō	30-26
10/19/03	at	MIA	13-13	15:00	10	7	147	1	0	(ot) 19-13
	dl	TEN	24-27	4:40	1	1	147	Ö	0	38-30
10/05/03 12/29/02		MIA	13-24	4:40	13	8	69	1	0	(ot) 27-24
, ,	*									
11/10/02	at	CHI	19-30	5:16	14	9	116	2	0	33-30
09/22/02		KC	38-38	0:00	5	4	46	0	0	(ot) 41-38
02/03/02		STL**	17-17	1:21	8	5	53	0	0	20-17
01/19/02		OAK*	3-13	15:00	27	20	138	0	0	(ot) 16-13
12/16/01		BUF	6-9	5:57	13	9	116	0	0	(ot) 12-9
12/02/01	at	NYJ	14-16	15:00	7	6	56	0	0	17-16
10/14/01		SD	16-26	8:48	18	13	130	1		(ot) 29-26
^-Statistics a	are fi	rom the t	ume noted u	intil the end o	t the ga	me * Divi	sional Pla	ayotts	r * Supe	er Bowl

37





LATE GAME WINNER

Brady now has seven career games in which he threw a game-winning touchdown pass in the final minute of the game to turn a Patriots deficit into a Patriots win. 11/10/02 at Chicago* W 33-30

The Patriots trailed 30-25 when Brady threw a 20-yard touchdown to David Patten with 21 seconds left to give the Patriots a 33-30 win. *-Champaign, III.

<u>11/3/03 at Denver W 30-26</u>

The Patriots trailed 26-23 when Brady threw an 18-yard touchdown to David Givens with 30 seconds left to give the Patriots a 30-26 win.

<u>12/3/07 at Baltimore W 27-24</u>

The Patriots trailed 24-20 when Brady threw an 8-yard touchdown to Jabar Gaffney with 44 seconds left to give the Patriots a 27-24 win.

<u>9/14/09 vs. Buffalo W 25-24</u>

The Patriots trailed 24-19 when Brady threw a 16-yard touchdown to Ben Watson with 50 seconds left to give the Patriots a 25-24 win.

10/16/11 vs. Dallas W 20-16

The Patriots trailed 16-13 when Brady threw an 8-yard touchdown pass to Aaron Hernandez with 22 seconds left to give the Patriots a 20-16 win.

10/13/13 vs. New Orleans W 30-27

The Patriots trailed 27-23 when Brady threw a 17-yard touchdown pass to Kenbrell Thompkins with five seconds left to give the Patriots a 30-27 win.

12/08/13 vs. Cleveland W 27-26

The Patriots trailed 26-21 when Brady threw a 1-yard touchdown pass to Danny Amendola with 31 seconds left to give the Patriots a 27-26 win.

THREE TD; NO INT

Tom Brady is second in NFL history with 50 games with three or more touchdowns and no interceptions. The Patriots are 48-2 (.960) in such games.

PLAYER MOST GAMES WITH 3+ TD PASSES AND 0 INT.

Peyton Manning	51
Tom Brady	50
Drew Brees	41
Aaron Rodgers	38
Brett Favre	36

TOM BRADY'S RECORD AS A STARTER

	REG. SEASON	PLAYOFFS	TOTAL
	182-52	22-9	204-61
Home:	101-16.		116-19
Road:			
By Yardage Tota	I		
Less than 200:			40-17
200-299:			
300 or more:	63-13.		70-16
Other Records			
On Artificial Turf:.	114-17.		125-22
Temp Below 40:.			
Thanksgiving or la	ater:68-17.		
Leading at Halftin	ne: 141-16.		156-20
Leading after 3 G	trs:151-9.		165-12
Overtime:		1-0.	
Passer rating >1(*-Includes six Super B		11-0.	114-6

RECORD TITLE HOLDER

Tom Brady earned his NFL record 14th division championship in 2016. QUARTERBACK CAREER DIVISION TITLES

Book Instance CAREER Division Tom Brady 14 Peyton Manning 12 Joe Montana 9

12-WIN SEASONS

Since entering the NFL in 2000, Tom Brady's teams have reached 12 regular-season wins in 11 different seasons, tied with Peyton Manning for the most. STARTING QBS WITH THE MOST 12-WIN REGULAR SEASONS IN NFL HISTORY

PLAYER	SEASONS
Tom Brady	11
Peyton Manning	11
Brett Favre	6
John Elway	4
Jim Kelly	4

BRADY BIG IN DECEMBER

Tom Brady is 54-10 (.844) in December, the second-best winning percentage in December among quarterbacks in the Super Bowl era. Roger Staubach is first (17-3, .850). Among active quarterbacks, Cam Newton is second with a 19-5 record (.792). Brady has 54 wins in December, the most in NFL history, followed by 52 by Brett Favre and 49 by Peyton Manning.

MOST WINS IN 200 STARTS

Brady had 155 career regular-season wins in his first 200 regular-season starts (.775 win pct.). Peyton Manning is second with 136 victories in his first 200 starts.

MOST WINS BY A STARTING QB THROUGH 200 REGULAR SEASON STARTS

Wins Through 200 Starts
155
136
125
124

FOURTH TO REACH 5,000 COMPLETIONS

Tom Brady had 28 completions at Cleveland (10/9/16) to move past Dan Marino for the fourth-most completions by an NFL quarterback, He had 29 completions vs. Cincinnati (10/16/16) to become the fourth player with 5,000 completions.

MOST PASS COMPLETIONS IN NFL HISTORY

1. Brett Favre	6,300
2. Peyton Manning	6,125
3. Drew Brees	5,807
4. Tom Brady	5,219
5. Dan Marino	4,967
6. John Elway	4,123
7. Eli Manning	4,055

THIRD-BEST QB RATING

PLAYER	YEARS	TEAM	RATING
Aaron Rodgers	2005-16	Green Bay	104.0
Russell Wilson	2012-16	Seattle	99.6
Tom Brady	2000-16	Patriots	97.1
Tony Romo	2004-15	Dallas	97.1
Steve Young	1985-99	TB/SF	96.8
Peyton Manning	1998-15	IND/DEN	96.5
Drew Brees	2001-16	SD/NO	96.4
Philip Rivers	2004-16	SD	94.9





MOST TD THROWS COACH/QB TANDEM

Tom Brady has thrown 453 career touchdowns under head coach Bill Belichick, the most touchdowns among any head coach/starting quarterback tandem.

MOST IDS/QB TANDEMS		
(Regular Season Only)		
Team	<u>Touchdowns</u>	
NE	<mark>453</mark>	
MIA	352	
NO	340	
NYG	294	
	Season (Team NE MIA NO	

BRADY UNDEFEATED AGAINST 7

Brady is undefeated against seven teams – Atlanta (4-0), Chicago (4-0), Dallas (4-0), Detroit (4-0), Jacksonville (5-0), Minnesota (4-0) and Tampa Bay (3-0). Brady is most successful against Buffalo, with a 26-3 career record and the non-divisional team he has beaten the most is Indianapolis (9-3).

NO PLACE LIKE HOME

Tom Brady made his 100th career home start against Chicago on Oct. 26, 2014. The win over Chicago gave Brady an 87-13 home record in his first 100 home starts, the best in NFL history since the merger for a quarterback with at least 50 starts.

BEST HOME REGULAR SEASON STARTING RECORDS (MINIMUM 40 STARTS)

<u>Player</u>	Record
Tom Brady	101-16 (.863)
Terry Bradshaw	67-12 (.848)
Roger Staubach	49-10 (.831)
John Elway	95-23 (.805)
Aaron Rodgers	53-14(.791)
Joe Flacco	53-16 (.768)

BEST HOME REGULAR SEASON STARTING RECORD IN FIRST 100 STARTS

<u>Player</u>	Record
Tom Brady	87-13 (.870)
Brett Favre	82-18 (.820)
John Elway	77-23 (.770)
Peyton Manning	74-26 (.740)

WINNINGEST COACH/QB TANDEM

Bill Belichick and Tom Brady have the best winning percentage and most wins for a head coach/starting quarterback tandem since the 1970 merger.

WINNINGEST COACH/QB TANDEMS SINCE 1970					
(Regular Season Only – by winning percentage)					
<u>Quarterback/Head Coach</u>	Team	W	L	<u> </u>	Pct.
Tom Brady/Bill Belichick	NE	182	52	0	.778
Peyton Manning/Tony Dungy	IND	85	27	0	.759
Ken Stabler/John Madden	OAK	60	19	1	.756
Jim McMahon/Mike Ditka	CHI	46	15	0	.754
WINNINGEST COA	CH/QB TANI	DEMS S	SINCE	197	0
	eason Only - b				
Quarterback/Head Coach	Team	Ŵ	Ĺ	Т	Pct.
Tom Brady/Bill Belichick	NE	182	52	0	.778
Terry Bradshaw/Chuck Noll	PIT	107	51	0	.677
Dan Marino/Don Shula	MIA	116	68	0	.630
WINNINGEST COACH/QB TANDEMS					
(Notable Combinations)					
Quarterback/Head Coach	Wins	Playo	ff App	s	NFL Titles
Tom Brady/Bill Belichick	182		4		4
Dan Marino/Don Shula	116		7		0
Terry Bradshaw/Chuck Noll	107		10		4
Roger Staubach/Tom Landry	85	,	10		2
Bart Starr/Vince Lombardi	77		6		5
Joe Montána/Bill Walsh	75		7		3

BRADY EXTENDS DIV. TITLE MARK

Tom Brady extended his NFL record by leading the Patriots to their eighth straight division title.

NFL RECORD FOR MOST	CONSECUTIV	E DIVISION TITLES BY A STARTING QB
Plaver	Team	Consecutive Division Titles

Player	Team	<u>Consecutive Division Titl</u>
Tom Brady	Patriots	8 (2009-2016)
Terry Bradshaw	Steelers	6 (1974-1979)
Fran Tarkenton	Vikings	6 (1973-1978)

NFL RECORD FOR MOST DIVISION TITLES

Player	Career Division Titles	
Tom Brady	14	
Peyton Manning	12	
Joe Montana	9	
Brett Favre	8	
Terry Bradshaw	7	
John Elway	7	
FRIE	NDLY CONFINE	5
	· · · · · · · · · · · · · · · · · · ·	

Brady is 51-1 at home against the AFC since 2007. His only loss at home against an AFC opponent since 2007 was the season-finale in 2014 when the Patriots lost to Buffalo, 17-9, on Dec. 28. 2014.

Since 2007, Brady is 64-6 overall at home in the regular season. That is more wins than six teams have (home and away) combined during that span. Detroit-63

Tampa Bay - 62 Oakland – 60

Jacksonville - 53

Cleveland - 48

Los Angeles Rams - 46

MOST STARTS UNDER ONE HC

Tom Brady made his 185th career start at Carolina on Nov. 18, 2013, all under Bill Belichick. It is the most starts by a quarterback under one head coach in NFL history. Brady surpassed Dan Marino, who had 184 career starts under head coach Don Shula. Brady now has 234 career starts under Belichick.

14 GAMES WITH 300 YARDS, 4 TDS & 0 INTS

Tom Brady had his 14th NFL game with 300 yards, four touchdowns and no interceptions at Buffalo (10/30/16), second in NFL history to the 18 such games by Drew Brees.

NFL RECORD FOR ATTEMPTS BETWEEN INTS

Tom Brady attempted 358 consecutive regular-season passes without an interception, a streak spanning from Oct. 17, 2010-Sept. 1, 2011. Brady eclipsed Bernie Kosar's record on Dec. 26, 2010 at Buffalo.

MOST CONSECUTIVE PASS ATTEMPTS WITHOUT AN INTERCEPTION

358	Tom Brady (Patriots)	2010-11
312	Alex Smith (Kansas City)	2015
308	Bernie Kosar (Cleveland)	1990-91
294	Bart Starr (Green Bay)	1964-65
279	Jeff George (IND/ATL)	1993-94
277	Rich Gannon (Oakland)	2001
271	Jason Campbell (Washington)	2007-08

TIED FOR FIRST IN DISTINCT HONOR

Tom Brady has earned 27 AFC Player of the Week honors, to tie Peyton Manning for the most in NFL history. Brady was named AFC Offensive Player of the Week for Week 5 and Week 10 in 2016. Brady was named Offensive Player of the Month for October in 2016. It is his 9th Player of the Month award, surpassing Peyton Manning (8) for the most in NFL history. CAREER PLAYER OF THE WEEK AWARDS

Career	Team I	POW Awards
2000-present	Patriots	27
1998-present	Colts/Broncos	27
1983-1999	Dolphins	18
1991-2010	Packers, Jets, Vikin	gs 16
1983-1998	Broncos	15
	2000-present 1998-present 1983-1999 1991-2010	2000-presentPatriots1998-presentColts/Broncos1983-1999Dolphins1991-2010Packers, Jets, Vikin





MOST GAMES PLAYED AS A PATRIOT

Tom Brady passed Bruce Armstrong at Dallas (10/11/15) with his 213th game played in a Patriot uniform.

<u>Player</u>	Games Played
Tom Brady	236
Bruce Armstrong	212
Julius Adams	206

SECOND PATRIOT WITH 200 STARTS

Tom Brady (234) is the second New England Patriots player to start in at least 200 games. Patriots Hall of Fame OL Bruce Armstrong started in 212 games during his career.

200-PLUS STARTS

Tom Brady is one of nine NFL quarterbacks with at least 200 career starts in the regular season.

MOST	NFL STARTS BY AN NFL	QUARTERBACK
<u>Player</u>	<u>Starts</u>	
Brett Favre	298	
Peyton Manning	265	
Dan Marino	240	
Fran Tarkenton	239	
Tom Brady	234	
John Elway	231	
Drew Brees	231	
Vinny Testaverde	214	
Warren Moon	203	

ELITE COMPANY

Tom Brady (234 starts in the regular season and 30 postseason starts) and Pro Football Hall of Famer Jerry Rice (284 regular season starts and 29 postseason starts) are the only NFL players with at least 200 regular-season starts and at least 25 postseason starts.

MOST VALUABLE PLAYERS

MOST ASSOCIATED PRESS NFL MVP AWARDS Peyton Manning 5 Brett Favre 3

Tom Brady 2* (2007 and 2010)

Joe Montana 2 Aaron Rodgers 2* Johnny Unitas 2 Kurt Warner 2 Steve Young 2 *Active

4N

BRADY BEATS BUFFALO

Tom Brady owns a 26-3 record against the Buffalo Bills. He has more wins against Buffalo than any other NFL team. The New York Jets are second with 23 wins on Brady's list. Brady's 26 wins against Buffalo are the tied with Brett Favre (26 wins against Detroit) for the most against a single opponent.

MOST WINS BY A STARTING QUARTERBACK AGAINST AN OPPONENT (REGULAR SEASON)

	(
<u>Player</u>	Wins
Tom Brady	26 wins against Buffalo
Brett Favre	26 wins against Detroit
Tom Brady	23 wins against New York Jets
Brett Favre	23 wins against Chicago
Dan Marino	22 wins against Indianapolis



BRADY HAS LOW INTERCEPTION PCT.

Tom Brady has thrown just two interceptions in 399 pass attempts in 2016. Brady's lowest interception total during his career was in 2010 when he threw just four.

louii	NFL INTERCEPTION PERCENTAGE (150 MIN AT	TEMPTS)
Rank	Player	Int. Pct.
1.	Damon Huard (KC) 2006 (244-1)	0.41
2.	Josh McCown (CHI) 2013 (224-1)	0.45
З.	David Garrard (JAC) 2005 (168-1)	0.60
4.	Nick Foles (PHI) 2013 (317-2)	0.63
5.	Joe Ferguson (BUF) 1976 (151-1)	0.66
6.	Tom Brady (NE) 2010 (492-4)	0.81
7.	Steve DeBerg (KC) 1990 (444-4)	0.90
	BRADY GOES LONG	

Brady owns eight of the 10 4,000-yard passing seasons in Patriots history.

PATRIOTS TOP PASSING YARDS/SEASON

I AIIIIOIO IOI	TAGOING TAILDO/	DLADO
YARDS	PLAYER	YEAR
5,235	Tom Brady	2011
4,827	Tom Brady	2012
4,806	Tom Brady	2007
4,770	Tom Brady	2015
4,555	Drew Bledsoe	1994
4,398	Tom Brady	2009
4,343	Tom Brady	2013
4,110	Tom Brady	2005
4,109	Tom Brady	2014
4,086	Drew Bledsoe	1996

BRADY WINS TOUCHDOWN CROWN

Tom Brady finished the 2015 season with an NFL-leading 36 touchdowns. Brady has led the league in touchdown passes four times in his career (2002-28 tds, 2007-50 tds, 2010-36-tds and 2015-36-tds) and ties Drew Brees, Len Dawson, Brett Favre, Peyton Manning, Johnny Unitas and Steve Young for the most seasons leading the league in touchdown passes with four.

CAREER HIGH COMPLETIONS

Tom Brady set a career high in completions in 2015 with 402. Brady's previous best was 401 completions in 2011 and 2012. Brady (3) joins Drew Brees (7), Peyton Manning (3) and Matt Ryan (3) for the most seasons with 400 completions.



BRADY THROWS FOR SECOND-HIGHEST TOTAL

Tom Brady threw for 466 yards at Buffalo (9/20/15), the second-highest single-game mark of his career and the most ever against Buffalo, eclipsing the 464 yards by George Blanda in 1961.

MOST PASSING YARDS IN A GAME IN PATRIOTS HISTORY							
Player	Date	Opp	Att	Cmp	Yds	TD	Int
Tom Brady	9/12/11	MIA	48	32	517	4	1
Tom Brady	9/20/15	BUF	59	38	466	З	0
Tom Brady	12/16/12	SF	65	36	443	1	2
Tom Brady	11/03/13	PITT	33	23	432	4	0
Drew Bledsoe	11/13/94	MIN	70	45	426	З	0
Drew Bledsoe	11/23/98	MIA	54	28	423	2	2
Tom Brady	9/18/11	SD	40	31	423	3	0





50-YARD DOUBLE DOWN

Brady has thrown at least two 50-yard passes in the same game 11 times in his career. His career best came in 2009 with three 50-yard strikes in one

^{game.} BRADY'S GAMES WITH AT LEAST TWO 50-YARD PASSES

10/9/05 @ Atlanta

- -55t (3Q) Bethel Johnson -51 (1Q) Deion Branch
- 1/14/06
 Denver *AFC Divisional Playoff Round -73 (4Q) Deion Branch -51 (2Q) Andre' Davis
- 12/31/06 @ Tennessee -62t (3Q) Reche Caldwell -52 (1Q) Corey Dillon
- 12/9/07 vs. Pittsburgh -63t (2Q) Randy Moss -56t (3Q) Jabar Gaffney >Flea-flicker w/R. Moss
- 11/15/09 @ Indianapolis -63t (2Q) Randy Moss -55 (1Q) Randy Moss
- **12/06/09 @ Miami** -58t (1Q) Randy Moss -58 (2Q) Wes Welker -81t (3Q) Sam Aiken
- 11/22/12 @ NY Jets -83t (2Q) Shane Vereen -56t (2Q) Julian Edelman
- 11/03/13 vs. Pittsburgh -57 (2Q) Danny Amendola -81t(4Q) Aaron Dobson
- 11/15/15 at New York Giants -76t (4Q) Rob Gronkowski -54(4Q) Brandon LaFell
- 10/30/16 at Buffalo -53t (1Q) Chris Hogan -53t(2Q) Rob Gronkowskil
- 12/04/16 vs. Baltimore -61 (2Q) James White

-79t (4Q) Chris Hoganl

PASSING YARD PACE

Tom Brady owns one of the eight 5,000-yard passing seasons in NFL history.

MOST PASSING YARDS IN A SEASON

Player	Yards
Peyton Manning (2013)	5,477
Drew Brees (2011)	5,476
Tom Brady (2011)	5,235
Drew Brees (2012)	5,177
Drew Brees (2013)	5,162
Dan Marino (1984)	5,084
Drew Brees (2008)	5,069
Matthew Stafford (2011)	5,038

SPREADING THE WEALTH

Brady completed passes to 10 different receivers in the win at Buffalo (10/12/14). It was the 10th time in his career he has completed passes to 10 different receivers in a game and the first time since 12/8/13 vs. Cleveland.

BRADY TD PASS RATE

Tom Brady threw for 50 touchdown passes in 2007.

QUARTERBACKS WITH 40 OR MORE TOUCHDOWN PASSES IN A SEASON

<u>Player</u>	Touchdown Passes
Peyton Manning (2013)	55
Tom Brady (2007)	50
Peyton Manning (2004)	49
Dan Marino (1984)	48
Drew Brees (2011)	46
Aaron Rodgers (2011)	45
Dan Marino (1986)	44
Drew Brees (2012)	43
Matthew Stafford (2011)	41
Kurt Warner (1999)	41
Andrew Luck (2014)	40

THE	BRADY	SIX
-----	-------	-----

Tom Brady was the seventh quarterback selected in the 2000 NFL Draft QUARTERBACKS TAKEN IN THE 2000 NFL DRAFT

Rd	Pick	Player	Taken By
1	18	Chad Pennington	NY Jets
3	65	Giovanni Carmazzi	San Francisco
3	75	Chris Redman	Baltimore
5	163	Tee Martin	Pittsburgh
6	168	Marc Bulger	New Orleans
6	183	Spergon Wynn	Cleveland
6	199	Tom Brady	New England

BRADY HANGS 50

Brady and the Patriots knocked off Jacksonville, 51-17, on Sept. 27, 2015, the eighth time that New England scored at least 50 points in a game started by Brady, the most in NFL history. Pro Football Hall of Famer Len Dawson (6) is second. Brady's eight 50-point games are more than 20 current teams have in their entire history.

Date	Opponent	Score
10/28/07	vs. Washington	52-7
11/18/07	at Buffalo	56-10
10/18/09	vs. Tennessee	59-0
9/30/12	at Buffalo	52-28
11/18/12	vs. Indianapolis	59-24
11/03/13	vs. Pittsburgh	55-31
10/26/14	vs. Chicago	51-23
9/27/15	vs. Jacksonville	51-17

300 IN A HALF

Brady had his fourth 300-yard half and his third 300-yard second half after throwing for 323 yards in the second half vs. Cleveland on Dec. 8, 2013.

YARDS	GAME	HALF
367	vs. San Francisco (12-16-12)	2nd half
345	vs. Tennessee (10-18-09)	1st half
323	vs. Cleveland (12-08-13)	2nd half
306	at Miami (9-12-11)	2nd half



TOM BRADY

BRADY MOVES UP POSTSEASON LISTS

Tom Brady threw three touchdown passes in the 2014 AFC Divisional Playoff game vs. Baltimore (01/10/15) to move past Joe Montana (45) for the most touchdown passes in the postseason with 46. Brady had a franchise record of 367 yards against the Ravens. He became the all-time postseason passing leader in the AFC title win.

NFL ALL-TIME LEADERS: POSTSEASON TOUCHDOWN PASSES						
PLAYER		TEAM	TOUCHDOWNS			
Tom Brady		New England	56			
Joe Montana		San Fran./Kansas City Green Bay/Minnesota Indianapolis/Denver Miami	45			
Brett Favre		Green Bay/Minnesota	44			
Pevton Manning		Indianapólis/Denver	40			
Peyton Manning Dan Marino		Miami	32			
Kurt Warner		St. Louis/Arizona	32 31			
Terry Bradshaw		Pittsburgh	30			
,		5				
NFL ALL-TIME	NFL ALL-TIME LEADERS: POSTSEASON TD PASSES, SINGLE GAME					
PLAYER	TEAM	GAME	TOUCHDOWNS			
Tom Brady	NE	AFC-D: NE vs. DEN '11	6			
Daryle Lamonica	OAK	AFC-D: OAK vs. HOU '69	6 6 6			
Daryle Lamonica Steve Young	SF	SB: SF vs. SD '94	6			
U						

NFL ALL-TIME LEADERS: POSTSEASON PASSING YARDS

PLAYER	TEAM	YARDS
Tom Brady	New England	7,957
Peyton Manning	Indianapolis/Denver	7,339
Brétt Favre	Green Bay/Minnesota	5,855
Joe Montana	San Fran./Kansas City	5,772
John Elway	Dénver	4,964
Dan Marino	Miami	4,510

NFL ALL-TIME LEADERS: POSTSEASON COMPLETIONSPLAYERTEAMCOMPLETIONSTom BradyNew England738Peyton ManningIndianapolis/ Denver649Brett FavreGreen Bay/ Minnesota481Joe MontanaSan Fran./ Kansas City460

NFL ALL-TIME LEADERS: POSTSEASON COMP. PCT., SINGLE GAMEPLAYERTEAMGAMECOMP PCT.Tom BradyNEAFC-D: NE vs. JAX '0792.9 (26-28)Phil SimmsNYGSB: NYG vs. DEN, '8688.0 (22-25)Kurt WarnerARINFC-WC: ARI vs. GB '0987.9 (29-33)

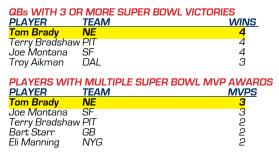
MOST 300-YARD GAMES, POSTSEASON HISTORY PLAYER TEAM 300-YARD GAMES Tom Brady New England 10

Torri Drauy	New England	10
Peyton Manning	Indianapolis/ Denver	9
Joé Montana	SF/Kansas City	6
Kurt Warner	STL/Arizona	ĥ
Drew Brees	San Diego/New Orleans	ă
Dan Fouts	Con Diogo	5
Dan Fouls	San Diego	U
NFL ALL-TIME LEADER	RS: POSTSEASON TD PASSES	CONSECUTIVE GAMES
PLAYER	TEAM	GAMES
Brett Favre	GB/MIN	20 (1995-2009)
Tom Brady	ŃE	18 (2001-2011)

dy	ŃE	18 (2001-2011)
no	MIA	13 (1983-1995)

BRADY IN POSTSEASON

With the win in Super Bowl XLIX and another MVP Award, Brady is now tied for most Super Bowl wins as a QB and most Super Bowl MVP awards.



BRADY HAS MOST PLAYOFF WINS

MOST PLAYOFF WINS BY STARTING QB IN NFL HISTORY					
PLAYER	TEAM			PLAYOFF WINS	
Tom Brady	New England	d		22	
Joe Montana	San Fran./K.(С.		16	
Terry Bradshaw	Pittsburgh			14	
John Elway	Denver			14	
Peyton Manning	Indianapolis/De	nver		14	
Brett Favre	Green Bay			13	
Troy Aikman	Dallas			11	
Roger Staubach	Dallas			11	
Ben Roethlisberger	Pittsburgh			11	
HIGHEST PLAYOFF WIN PCT. BY STARTING QB IN NFL HISTORY					
	(Minimum 10 S	tarts)			
PLAYER	TEAM	W	L	PCT	
Bart Starr	Green Bay	9	1	.900	
Jim Plunkett	Oak./L.A. Raiders	8	2	.800	
Terry Bradshaw	Pittsburgh	14	5	.737	
Troy Aikman	Dallas	11	4	.733	
Eli Manning	NY Giants	8	3	.727	
Tom Brady	New England	22	9	.710	
Joe Montana	San Fran./K.C.	16	7	.696	
Kurt Warner	St. Louis/Arizona	9	4	.692	
John Elway	Denver	14	7	.667	

Ben Roethlisberger Pittsburgh 11 6 MOST PLAYOFF STARTS BY A QUARTERBACK

PLAYER	TEAM	STARTS
Tom Brady	New England	31
Peyton Manning	Indianapolis/Denver	27
Brett Favre	Green Bay/Minnesota	24
Joe Montana	San Fran./Kansas City	23
John Elway	Denver	21

.647

VI, X, XII, XIII

BRADY IN THE SUPER BOWL

Brady is the all-time leader in Super Bowl passing yards (1,605) and touchdown passes (13). Brady's six Super Bowl starts are also the most among all quaterbacks in NFL history.

SUPER BOWL PASSING YARDS					
PLAYER	ATT	COMP	YARDS		
Tom Brady	247	164	1,605		
Kurt Warner	132	83	1,156		
Joe Montana	122	83	1,142		
John Elway	152	76	1,128		
Peyton Manning	155	103	1,001		
Terry Bradshaw	84	49	932		
SUPER BOWL PASSING TOUCHDOWNS					

SUPER BOWL PASSING TOUCHDOWINS					
PLAYER	APP	PEARA	NCES TDS		
Tom Brady		6	<mark>13</mark>		
Joe Montana		4	11		
Terry Bradshaw		4	9		
Roger Staubach		4	8		
Kurt Warner		З	6		
Steve Young		2	6		
SUPER BOWL STARTS BY A QUARTERBACK					
STARTING QB	TEAM	#	APPEARANCES		
Tom Brady	NE	6	XXXVI, XXXVIII, XXXIX, XLII,		
			XLVI, XLIX		
John Elway	DEN	5	XXI, XXII, XXIV, XXXII, XXXIII		
Terry Bradshaw	PIT	4	IX, X, XIII, XIV		
Jim Kelly	BUF	4	XXV, XXVI, XXVII, XXVIII		
Peyton Manning	IND/DEN	4	XLI, XLIV, XLVIII, 50		
Joe Montana	SF	4	XVI, XIX, XXIII, XXIV		

4

DAL

Roger Staubach

Dan Marir





BRADY'S SIX CONFERENCE TITLES ARE THE MOST OF ANY STARTING QB IN SUPER BOWL ERA

The 2014 AFC Championship was Tom Brady's sixth conference title as a starting quarterback, passing John Elway for the most conference titles in NFL history during the Super Bowl Era (since 1966).

MOST CONFERENCE CHAMPIONSHIPS AS A STARTING QUARTERBACK IN SUPER BOWL ERA

STARTING QB	TEAM	#	SEASONS	SUPER BOWL APPEARANCES
Tom Brady	New England	6	2001, 2003, 2004, 2007, 2011, 2014	XXXVI, XXXVIII, XXXIX, XLII,
	_			XLVI, XLIX
John Elway	Denver	5	1986, 1987, 1989, 1997, 1998	XXI, XXII, XXIV, XXXII, XXXIII
Terry Bradshaw	Pittsburgh	4	1974, 1975, 1978, 1979	IX, X, XIII, XIV
Jim Ќelly	Buffalo	4	1990, 1991, 1992, 1993	XXV, XXVI, XXVII, XXVIII
Joe Montana	San Francisco	4	1981, 1984, 1988, 1989	XVI, XIX, XXIII, XXIV
Roger Staubach	Dallas	4	1971, 1975, 1977, 1978	VI, X, XII, XIII
Peyton Manning	Indianapolis/Denver	4	2006, 2009, 2013, 2015	XLI, XLIV, XLVIII, 50
Troy Aikman	Dallas	З	1992, 1993, 1995	XXXVII, XXXVIII, XXX
Bob Griese	Miami	З	1971, 1972, 1973	VI, VII, VIII
Ben Roethlisberger	Pittsburgh	З	2005, 2008, 2010	XL, XLIII, XLV
Fran Tarkenton	Minnesota	З	1973, 1974, 1976	VII, IX, XI
Kurt Warner	St. Louis/Arizona	З	1999, 2001, 2008	XXXIV, XXXVI, XLIII
	•			· ·

SUPER COMBINATION

New England head coach Bill Belichick and quarterback Tom Brady won their sixth conference championship together in 2014, Three other coach/ quarterback duos have qualified for four Super Bowls - Dallas' Tom Landry and Roger Staubach; Buffalo's Marv Levy and Jim Kelly; and Pittsburgh's Chuck Noll and Terry Bradshaw.

MOST CONFERENCE CHAMPIONSHIPS BY A HEAD COACH-QUARTERBACK TANDEM

QUARTERBACK	HEAD COACH	TEAM	CONFERE	INCE TITLES YEARS
Tom Brady	Bill Belichick	New England	6	2001, 2003, 2004, 2007, 2011, 2014
Roger Staubach	Tom Landry	Dallas	4	1971, 1975, 1977, 1978
Jim Kelly	Marv Levy	Buffalo	4	1990, 1991, 1992, 1993
Terry Bradshaw	Cuck Noll	Pittsburgh	4	1974, 1975, 1978, 1979

DIVISION



Tom Brady added to his NFL record with his 14th division championship in 2016 Peyton Manning has the second-most with 12 division titles.

Quarterback	Career Division Titles
Tom Brady	14
Peyton Manning	12
Joe Montana	9
Brett Favre	8
Terry Bradshaw	7
John Elway	7

BRADY SETS NFL RECORD FOR MOST CONSECUTIVE DIVISION TITLES

Tom Brady set an NFL record by leading the Patriots to their eighth straight division title in 2016.

<u>Player</u>	Team	Cons. Division Titles
Tom Brady	Patriots	8 (2009-16)
Terry Bradshaw	Steelers	6 (1974-79)
Fran Tarkenton	Vikings	6 (1973-78)

BRADY SET NFL RECORD FOR MOST CONSECUTIVE COMPLETIONS IN SUPER BOWL HISTORY

In Super Bowl XLVI, Brady completed a record 16 straight passes to set a new Super Bowl record. The previous record was held by Joe Montana, who had 13 straight completions in Super Bowl XXIV.

BRADY TIES NFL RECORD WITH HIS 10TH CONFERENCE CHAMPIONSHIP

Tom Brady appeared in his 10th conference championship game in 2015 to tie Gene Upshaw and George Blanda for the most conference championship game appearances.

BRADY POSTSEASON GAMES

The 2015 playoff game vs. Denver was Tom Brady's 31th postseason game, the most in NFL history.

Player	Teams	Postseason Games
Tom Brady	Patriots	31
Adam Vinatieri	NE/IND	30
Jerry Rice	SF/OAK/SEA	29
D.D. Lewis	Dallas	27
Peyton Manning	IND/DEN	27

GOOD THINGS COME IN THREES

Tom Brady threw for three or more touchdowns in all three 2014 postseason games with three vs. Baltimore, three vs. Indianapolis and four in the Super Bowl vs. Seattle. Brady now has eight postseason games with three or more touchdown passes. Only Joe Montana has more three TD-pass playoff games since the merger than Tom Brady's seven. Brady is 8-0 in those games.

Most 3 Pass TD Playoff Games - Since Merger

Joe Montana	9
Tom Brady	8
Peyton Manning	6
Brett Favre	6







FOOTBALL FAMILY

David Andrews is the nephew of long-time NFL head coach and player Dan Reeves

Andrews said the bond between the two is still strong and he still seeks Reeves' advice.

"Not many people in my family know what it's like to play in the NFL," he told the Boston Globe. "So he's kind of the only one I can bounce things off or someone who might understand what it's like, so it's definitely cool."



WEARING TROY BROWN'S #80 JERSEY

When Danny Amendola joined the Patriots in the 2013 offseason, he was assigned jersey #80, the same number worn by Patriots' Hall of Famer Troy Brown, who finished his career as the team's all-time leading receiver and is punt returner.

Said Amendola on wearing Brown's jersey #80: "I talked to (Troy Brown) a little bit before I came here. I told him he's one of the greatest ever, and it's an honor to wear No. 80. I'm going to try to represent it the best I can."



BENNETT GETS CREATIVE

Martellus, who prefers to go by 'Marty," is known for his sense of humor, creativity and charismatic personality.

Bennett has a spot in his home that he calls the "Imagination Lounge." In this area, he develops creative projects including an animated feature film and a children's book series, "Hey A.J.!" featuring a character based on his daughter, Jett.

He credits Tim Burton, Dr. Seuss, Pixar and Dreamworks as his creative inspirations.

Martellus keeps a journal on his nightstand so he can record his never-ending flow of imaginative thoughts. He told Chicago Magazine, "My mind is like a theme park, because it's fun and there's lots of cool stuff and you can take rides '

BENNETT GOES OVER 100 AGAIN

TE Martellus Bennett set a single-season best with his third 100-yard game of the 2016 season after finishing with 102 yards on seven receptions. He had 114 vs. Miami on Sept. 18 and 109 vs. Buffalo on Oct. 2. He had two 100-yard games in 2014. Overall, Bennett now has five career 100-yard games.



BLOUNT-FORCED TRAUMA

RB LeGarrette Blount gained 105 yards rushing against Houston (9/22), a week after gaining 123 yards vs. Miami (9/18) in 2016. He has now rushed for over 100 yards in back-to-back games three times.

<u>10 Tampa Bay</u>

12/19/10 vs. Detroit - 110 yards 12/26/10 vs. Seattle - 164 yards

011 Tampa Bay

11/20/11 at Green Bay - 107 yards 11/27/11 at Tennessee - 103 yards

2016 Patriots

09/18/16 vs. Miami - 123 yards 09/22/16 vs. Houston - 105 yards

BLOUNT SETS RUSHING RECORD

RB LeGarrette Blount has an NFL-leading 17 rushing touchdowns so far in 2016, a Patriots single season record. Blount can join Jim Nance (11 in 1966 and 7 in 1966) as the only Patriots to lead the NFL in rushing touchdowns. MOST RUSHING TOUCHDOWNS/SEASON IN PATRIOTS HISTORY

17 LeGarrette Blount, 2016

- 14 Curtis Martin, 1996
- 14 Curtis Martin, 1995
- 13 BenJarvus Green-Ellis, 2010
- 13 Corey Dillon, 2006
- 12 12 Stevan Ridley, 2012
- Corey Dillon, 2005
- 12 Corey Dillon, 2004
- 12 12 Antowain Smith, 2001
- Steve Grogan, 1976
- 11 BenJarvis Green-Ellis, 2011
- Horace Ivory,1978 Jim Nance, 1966 11 11
- 10
 - Tony Collins, 1983

BLOUNT IN A RUSH

Blount has rushed for a career-high, 1,110 yards in 2016. It is the 15th time in team history and first since 2012 that the Patriots would have a 1,000-yard rusher in a season. Blount had 1,007 yards as a rookie with Tampa Bay in 2010

PATRIOTS WITH 1.000 YARDS RUSHING IN A SEASON

I Allioto III		
<u>Player</u>	Yards	Year
LeGarrette Blount	1,110	2016
Stevan Ridley	1,263	2012
BenJarvus Green-Ellis	1,008	2010
Corey Dillon	1,635	2004
Antowain Smith	1,157	2001
Robert Edwards	1,115	1998
Curtis Martin	1,160	1997
Curtis Martin	1,152	1996
Curtis Martin	1,487	1995
Leonard Russell	1,088	1988
Craig James	1,227	1985
Tony Collins	1,049	1983
Sam Cunningham	1,015	1977
Jim Nance	1,216	1967
Jim Nance	1,458	1966

MOST YARDS RUSHING IN A SEASON IN PATRIOTS HISTORY

- 1,635 Corey Dillon, 2004
- 1,487 Curtis Martin, 1995
- 1,458 Jim Nance, 1966
- 1,263 Stevan Ridley, 2012
- 1,227 Craig James, 1985
- 1,216 Jim Nance, 1967
- 1,168 John Stephens, 1988



PATRIOTS FNSI

BLOUNT TIES MARTIN FOR 3RD-MOST TDS

Blount now had 17 touchdowns in 2016, tied with Curtis Martin (17 in 1996) for the third-most touchdowns in a single season for the Patriots

PATRIOTS RECORD FOR MOST OVERALL TOUCHDOWNS IN A SEASON 23 Randy Moss, 2007 (23 receiving) 18 Rob Gronkowksi, 2011 (17 receiving and 1 rushing)

17 LeGarrette Blount, 2016 (17 rushing)

17 Curtis Martin, 1996 (14 rushing and 3 receiving) 15 Curtis Martin, 1995 (14 rushing and 1 receiving)

UNDRAFTER PLAYERS IN A RUSH

Blount added 50 yards to push his career total to 5,071 yards. He is ranked sixth among all-time rookie free agents since the 1970 merger and needs 53 yards to move past Kevin Mack (5,123) into fifth place.

MOST RUSHING YARDS BY AN UNDRAFTED PLAYER (SINCE THE 1970 MERGER)

Player	Yards
Priest Holmes	8,172
Arian Foster	6,527
Fred Jackson	5,746
Willie Parker	5,378
Kevin Mack	5,123
LeGarrette Blount	5,071



BETTER THAN AVERAGE

RB Brandon Bolden's 8.6-yard average at Buffalo (9/30/12) is tied for the third highest ever in a single game for the Patriots among running backs with at least 15 rushing attempts. Bolden earned the FedEx Ground Player of the Week for his performance.

HIGHEST RUSHING AVERAGE/SINGLE GAME (MIN. 15 RUSHING ATTEMPTS) **Player Average** 9.6 (17-164 vs. Washington, Oct. 13, 1996) Curtis Martin 9.2 (23-212 vs. N.Y. Jets, Sept. 18, 1983) Tony Collins Sammy Morris 8.6 (16-138 vs. Denver, Oct. 20, 2008) Jim Nance 8.6 (17-146 at Houston, Dec. 11, 1966) Brandon Bolden 8.6 (16-137 at Buffalo, Sept. 30, 2012) Stevan Ridlev 8.5 (15-127 at St. Louis, Oct. 28, 2012)

BOLDEN FORCES THE ISSUE

RB Brandon Bolden forced a fumble on a first-quarter kickoff vs. Houston (9/22/16) that was recovered by S Duron Harmon. It was Bolden's third career forced fumble on a kickoff.

He forced a fumble on a kickoff vs. Cincinnati (10/5/14) that was returned 9-yards for a touchdown by DB Kyle Arrington. He also forced a fumble on a kickoff at the New York Giants (11/15/15).

FOOTBALL FAMILY TRADITION

Bolden's grandfather, Frank Pitts, played 10 years in the NFL (1965-74) as a receiver for Kansas City, Cleveland and Oakland. He was with Kansas City for two Super Bowls, losing Super Bowl I and winning Super Bowl IV. Said Bolden about his grandfather, "I remember being six years old, him popping in a highlight film of Super Bowl I and IV. I've seen that tape at least 500 times."

BOLDEN BLOCK PARTY

Brandon Bolden blocked his first NFL punt in the win at San Diego (12/7/14) to give the Patriots a first down at the Chargers 25-yard line. It was the Patriots first blocked punt since Patrick Chung blocked a punt at Miami on Oct. 4, 2010.



OVERCOMING ADVERSITY


On April 20, 2011, just days before Texas Christian offensive line prospect Marcus Cannon was to enter the NFL Draft, he was diagnosed with non-Hodgkin's lymphoma, a treatable form of cancer found in lymph tissue. A little more than one week later, the Patriots selected Cannon in the fifth round (138th overall) of the draft with the knowledge of his illness. The Patriots placed Cannon on the Reserve/Non Football Injury list to start the 2011 season while he received treatment and recovered. Cannon was activated to the 53-man roster later that year and is now in his fifth season with the team. Cannon made a full recovery and was named the Patriots 2011 Ed Block Courage Award winner - an annual award presented to select players in the National Football League who are voted by their teammates as role models of inspiration, sportsmanship and courage.



EDELMAN VERY RECEPTIVE

Julian Edelman has 348 receptions over the last four seasons (2013-16) i

<u>Player</u>	Receptions
Antonio Brown (PIT)	481
Demaryius Thomas (DEN)	394
Julio Jones (ATL)	357
Larry Fitzgerald (ARI)	356
Julian Edelman (NE)	348
Golden Tate (SEA/DET)	332
Brandon Marshall (DEN/MIA/CHI/N	yj) 329
Pierre Garcon (IND/WAS)	328
Emanuel Sanders (PIT/DEN)	323



RECORD RETURNER

WR Julian Edelman set a franchise record with his fourth career punt returned for a touchdown when he returned a punt 84 yards for a touchdown vs. Denver on Nov. 2, 2014. He set a franchise record with a 94-yard punt returned for a touchdown vs. Miami (1/2/11). The previous longest punt return was an 89yard touchdown return by Mike Haynes vs. Buffalo (11/7/76). Edelman also returned punts for touchdowns vs. Kansas City (11/21/11-72 yards) and vs. Indianapolis (11/18/12 - 68 yards). Edelman is now tied for third-most punt return touchdowns in the NFL since 2010.

Most Punt Return Touchdowns/Patriots Career

4 Julian Edelman

3 Troy Brown

3 Irving Fryar 2 Mike Haynes

MOST PUN	T RETURN TOUCHDO	WNS IN	THE NFL SINCE 2010
evin Hester	CHI/ATL/BAL	7	
		E	

Devin Hester	CHI/AIL/BAL	
Darren Sproles	SD/NÓ/PHI	5
Marcus Sherels	MIN	5
Julian Edelman	NE	4
Patrick Peterson	ARZ	4
Antonio Brown	PIT	4
Tavon Austin	LA	З
Ted Ginn, Jr.	SF/CAR/ARZ	З
Dexter McCluster	KC/TEN/SD	З
Leodis McKelvin	ÉBUF∕PHI	3 3
Micah Hyde	GB	З
Travis Benjamin	CLE/SD	3
Dwayne Harris	ŃYG	З



PATRIOTS FENSIV

ANOTHER TEAM RECORD

Edelman had a 47-yard run in the fourth quarter vs. Indianapolis (11/18/12). It is the longest run ever by a Patriots receiver, topping Troy Brown's 35-yard run vs. Tampa Bay on (9/3/00).

EDELMAN'S BIG RETURN

Edelman owns 13 career punt returns of 30 yards or more.

MOST 30-YARD PUNT RETURNS IN PATRIOTS HISTORY

<u>Player</u>	30-yard returns
Troy Brown	14
<mark>Julian Edelman</mark>	13
Irving Fryar	13
Mike Haynes	13

FROM STANDOUT QB TO WR

Edelman began his college football career with a year at the College of San Mateo (Calif.) before transferring to Kent State where as a senior he completed 56 percent of his passes (153 of 275 passes for 1,820 yards) with 13 touchdowns. He was also the leading rusher, gaining 1,551 yards on 215 attempts (an average of 7.5 yards per carry) and scoring 13 touchdowns. His offensive numbers broke Kent State's single-season record for total offense set by Joshua Cribbs in 2003. Said head coach Bill Belichick on the versatility of Edélman: "He played the quarterback position in college at Kent State and all the positions really that he's played in the NFL - covering kicks, returning kicks, slot receiver, outside receiver, slot defender - he didn't do any of those things in college. I think that really speaks to his versatility and how much he's grown as a player and how many things he's learned how to do that he really didn't have much experience with in college. I'd say that's pretty unusual, especially to be as competent in them as he is."

EDELMAN CLOSE TO 100 REC. & 1,000 YDS

WR Julian Edelman has 90 receptions for 955 yards so far in 2016 He needs 10 receptions and 45 yards for his second 100-reception and 1,00-yard season. He can join Wes Welker (5 times) as the only Patriots to have at least two seasons with 100 receptions and 1,000 yards. Nineteen NFL players have at least two seasons of 100 receptions and 1,000 yards.

Player	Receptions	Yards
Troy Brown (2001)	101	1,199
Wes Welker (2007)	112	1,175
Wes Welker (2008)	111	1,165
Wes Welker (2009)	123	1,348
Wes Welker (2011)	122	1,569
Wes Welker (2012)	118	1,354
Julian Edelman (2013)	105	1,056

NOT YOUR AVERAGE RETURNER

Edelman has returned 156 punts for 1,832 yards during his career and is second in team history and tied for ninth in NFL history with a 11.7 average.

HIGHEST PUNT RETURN AVERAGE, PATRIOTS CAREER

(20 Returns)			
Player	Punt Rt Avg.	Year	
	12.0	1973-75 (74-888)	
Julian Edelman	11.7	2009-16 (156-1,832)	
Carl Garrett	11.3	1969-72 (43-487)	
Wes Welker	10.4	2007-12 (114-1,185)	
HIGHEST PUN	FRETURN AVER	AGE IN THE NFL	
	(75 Returns)		
<u>Player</u>	Punt Rt Avg.	Year	
George McAfee (Chicago)	12.8 (112-1,43	1) (1940-41, 1945-1950)	
Jack Christiansen (Detroit)	12.8 (85-1,084) (1951-58)	
Claude Gibson (SD/OAK)	12.6 (110-1,38	1) (1961-65)	
Bill Dudley (PITT/DEN/WAS)	12.2 (124-1,51	5) (1942-53)	
Rick Upchurch (DEN)	12.1 (248-3,00	8) (1975-83)	
Travis Benjamin (CLE/SD)	11.9 (77-916)	2012-present)	
Desmond Howard (WAS/JAC/GB/OAK/DET	11.9 (244-2,89	5) (1992-2002)	
Billy Johnson (HOU/ATL/WAS	j [°] 11.8 (282-3,31	7) (1974-88)	
Julian Edelman (NE)	11.7 (156-1,83	32) (2009-present)	
Devin Hester (CHI/ATL/BAL)	11.7 (315-3,69		
Mark Herron (NE/ATL)	11.7 (84-982)	(1973-75)	

BEST PUNT RETURN AVERAGE IN A SEASON

Edelman has the two best punt return averages in a single season in New England history. In 2010, Edelman led the AFC and finished second in the NFL with a 15.3 punt return average. Chicago's Devin Hester led the NFL with a 17.1-yard average.

PATRIOTS BEST PUNT RETURN AVERAGE/SEASON		
	(MIN. 15 RETURNS)	
PLAYER	PR AVG.	YEAR
Julian Edelman	15.5	2012
Julian Edelman	15.3	2010
Mack Herron	14.8	1974
Troy Brown	14.2	2001



OFFENSIVE

RETURNS PILING UP

Julian Edelman is third place in team history with 156 punt returns.

MOST PUNT RETURNS I	N PATRIOTS HISTORY
Player	Punt Returns
1. Troy Brown	252
2. Irving Fryar	206
3. Julian Edelman	156
4. David Meggett	142
5. Wes Welker	114
6. Mike Haynes	111

Edelman is in third place in team history with 1,832 punt return yards.

MOST PUNT RETURN YARD	OS IN PATRIOTS HISTORY
Player	Punt Return Yards
1. Troy Brown	2,625
2. Irving Fryar	2,055
3. Julian Edelman	1,832
4. David Meggett	1,438
5. Wes Welker	1,185

EDELMAN ECLIPSES 1,000-YARDS

Edelman finished the 2013 season with 1,056 receiving yards to become the 10th Patriots player to register a 1,000-yard season. He finished the 2014 season with 972 yards despite missing the final two games.

1,000-YARD	RECEIVING SEASONS I	N PATRIOTS HISTOR
Player	Yards	Season
Wes Welker	1,569	2011
Randy Moss	1,493	2007
Stanley Morgan	1,491	1986
Wes Welker	1,354	2012
Wes Welker	1,348	2009
Rob Gronkowski	1,327	2011
Randy Moss	1,264	2009
Troy Brown	1,199	2001
Rob Gronkowski	1,176	2015
Wes Welker	1,175	2007
Ben Coates	1,174	1994
Wes Welker	1,165	2008
Terry Glenn	1,147	1999
Terry Glenn	1,132	1996
Rob Gronkowski	1,124	2014
Julian Edelman	1,056	2013
Stanley Morgan	1,029	1981
Irving Fryar	1,014	1991
Harold Jackson	1,013	1979
Randy Moss	1,008	2008
Stanley Morgan	1,002	1979

EDELMAN IN A RUSH

WR Julian Edelman has 38 rushing attempts for 251 yards, ths most rushing attempts and rushing yards by a Patriots wide receiver.

Yards

MOST RUSHING ATTEMPTS BY A PATRIOTS WIDE RECEIVER Player Rushes Julian Edelman 38

Player I	Rus
Julian Edelman 🗧 🕄	<mark>38</mark>
	35
	29
	28
Stanley Morgan	21

MOST RUSHING YARDS BY A PATRIOTS WIDE RECEIVER

Player	Rushing
Julian Edelman	251
Darryl Stingley	244
Irving Fryar	188
Troy Brown	178

EDELMAN TAKES HIS FATHER'S ADVICE

If there is one thing Julian Edelman has never lacked, it's athletic ability. A dual-threat quarterback at Kent State and former baseball standout in high school, Edelman once wowed Toronto Blue Jays players with his impressive footwork while fielding ground balls in an appearance at batting practice in 2011.

Edeman once wowed for onto blue Jays players with his impressive footwork while fielding ground balls in a appearance at batting practice in 2011. This natural ability may have been overlooked by NFL scouts, who let him fall to the Patriots in the seventh round of the 2009 NFL Draft. Edelman remains focused on the lessons his father, Frank Edelman, taught him at a young age. "I'm still constantly trying to learn," Edelman told *The Bostan Herald*. "My dad always put it in my head, when you're green, you're growing, when you're ripe, you're lost. When you're done learning, you're done."



GAROPPOLO MAKES FIRST START

Jimmy Garoppolo became just the fifth quarterback in the last 30 years to make his first regular-season start in a season-opening night game (Sept. 11, 2016 vs. Cardinals). Aaron Rodgers was the last (2008, win vs. Minnesota), with Philip Rivers (2006), David Carr (2002) and Brian Griese (1999) before him. Garoppolo finished 24-of-33 for 264 yards with one touchdown.



PATRIOTS OFFENSIVE NOTES



UNCONVENTIONAL JOUNEY

Despite a successful three-year lacrosse career at Penn State, Hogan, also a standout football player in high school, said that playing college football was always in the back of his mind. Having redshirted his sophomore year of lacrosse, Hogan had an extra year of athletic eligibility following his fourth academic year at Penn State. As the football itch still lurked in the back of his mind, Chris played his final year of eligibility with the Monmouth football team, and at the end of the season, joined in on some workouts with teammates who were training for the NFL Combine.

"I honestly didn't know if I had what it took to play in the NFL," Hogan wrote in the Tribune. "Still, it was one of those things where I didn't want to look back in five years and be like, 'Man, I wish I would've tried.""

Chris did not get invited to compete in that year's Combine, but turned heads during a Pro Day held at Fordham. Later that summer, he signed with the San Francisco 49ers as an undrafted free agent.



LIKE FATHER LIKE SON

Matthew Slater is one of 10 sons of Hall of Fame members to be drafted in NFL history.

HALL OF FAME FATHERS WITH SONS DRAFTED IN THE NFL

Jackie Slater (class of 2001) - son, Matthew Slater (NE)

Bobby Bell (class of 1983) – son, Bobby Bell (NYJ) Tony Dorsett (class of 1994) – son, Anthony Dorsett (HOU) Bob Griese (class of 1990) – son, Brian Griese (DEN) Russ Grimm (class of 2010) – son, Cody Grimm (TB) Howie Long (class of 2000) – son, Chris Long (STL) son, Kyle Long (CHI) Bruce Matthews (class of 2007) – son, Jake Matthews (ATL)

Don Shula (class of 1997) – son, Mike Shula (TB) Kellen Winslow (class of 1995) – son, Kellen Winslow (CLE)

ALL-STAR COMBINATION

Matthew Slater was voted to his sixth straight Pro Bowl in 2016. His father, Jackie Slater, went to seven Pro Bowls. The Slater family's 13 combined Pro Bowls are the second most among father-son contingents to have been voted to at least one Pro Bowl each.

MOST FATHER AND SON PRO BOWL SELECTIONS

Players	Pro Bowls
Archie (2), Peyton (14) and Eli Manning (3)	19
Jackie (7) and Matthew Slater (6)	<mark>13</mark>

ELECTED TEAM LEADER

Patriots wide receiver Matthew Slater has been named to six straight Pro Bowls (2011-16) for his special teams work, but perhaps more revealing of his value to New England is the fact that he was elected a captain by his teammates for the sixth straight season in 2016.

The special teams ace was willing to share his advice on being a great captain with high school football players in a story published by *The Boston Globe.* "I think first and foremost, you have to be able to put others before yourself. Being a captain and leadership is about serving, and to me, that means a great deal of sacrifice – putting aside personal agendas for the greater common goal. Leadership is equated with sacrifice. I think you have to be willing to do whatever it takes for the unit to succeed. I think you need to lead by example. A lot of times, it's about what you do, not what you say."

SLATER'S EMERGENCE WAS SPECIAL

Bill Belichick acknowledged Matthew Slater's role as a gunner on special teams: "Matt is one of the best in the league," Belichick said. "Any time the punt return team has to double somebody, that makes it one less guy they can use somewhere else in the return. He almost always draws two guys out there unless they're in an eight-man rush. Most of the time, there's two guys out there — fourth-and-short, where they're trying to protect the box — but he draws a lot of double teams, and deservedly so. He does an outstanding job of covering punts."



WHITE HAS CAREER DAY

James White set career highs with 10 receptions and 115 receiving yards vs. Philadelphia (12/6/15). White's 115 receiving yards are the second-highest such total for a Patriots running back since the 1970 AFL-NFL merger, trailing only Shane Vereen's team-record 153 receiving yards vs. Cleveland on Dec. 8, 2013. White's 10 catches are the third highest such total of the Bill Belichick era for a running back (since 2000), trailing only Shane Vereen's club record 12 catches vs. Cleveland on Dec. 8, 2013, and Kevin Faulk's 11 catches vs. Tampa Bay on Sept. 3, 2000.

PATRIOTS HISTORY / MOST RECEIVING YARDS IN A GAME BY A RUNNING BACK

<u>Player</u>	Date	Орр	Rec
Shane Vereen	12/8/2013	Cle	153
Dick Christy	11/4/1960	Oak	124
Joe Johnson	11/25/1960	Hou	123
James White	12/6/2015	Phi	115
Larry Garron	12/11/1966	Hou	113
Tony Collins	10/27/1985	TB	109
Kevin Faulk	11/10/2002	Chi	109
Kevin Faulk	11/23/2003	Hou	108
Billy Lott	10/22/1961	Buf	108

PATRIOTS HISTORY / MOST RECEPTIONS IN A GAME BY A RUNNING BACK

<u>Player</u>	Date	Орр	Rec
Shane Vereen	12/8/2013	CLV	12
Tony Collins	11/29/1987	PHI	11
Kevin Faulk	9/3/2000	TB	11
Leroy Thompson	11/13/1994	MIN	11
James White	12/6/2015	PHI	10
Tony Collins	11/16/1986	LA Rams	10
Tony Collins	9/28/1986	DEN	9
Kevin Faulk	12/29/2002	MIA	9







WHAT'S IN A NAME

During his rookie season in 2014, Malcolm Butler was nicknamed "Strap" by former teammate Jamie Collins, alluding to his ability to so closely cover receivers on the field. Last year, some teammates started calling him "Scrap" for his scrappy style of play, giving Butler two unique, albeit similar-sounding, nicknames..



MAKING THE OLYMPICS



On July 18, Nate Ebner was selected to the 2016 U.S. Olympic Rugby squad and after he was given an excused leave of absence from his football obligations in Foxboro, suited up for Team USA in Rio de Janeiro in August. The Dublin, Ohio native was introduced to the sport of rugby around the age of six and developed a passion and a talent that stemmed from his father and role model, Jeff Ebner, who played the game at the University of Minnesota. Nate did not play football in high school but was a two-time MVP of the USA Rugby team at the Junior World Cup and a standout on the U19 and U20 national teams.

Although his parents were divorced, Nate and his father remained very close. "We were super tight," Nate told the Boston Globe. "I would put my father-son relationship against anyone's. He taught me how to be a man." The two often spent time working together at the family's auto reclamation business, Ebner & Sons in Springfield, Ohio, and would also train in the gym together behind the motto, "Finish Strong," - a message Jeff always preached to his son.

Nate played rugby at Ohio State during his first two years of college, but as an All-American on the school's club team, he decided to walk on to the Buckeyes football team and finish his career with his sights set on reaching the NFL.

WON CHAMPIONSHIP/OLYMPIANS			
Player	Olympics	Event/ Results	Pro Football Champs.
Jim Thorpe	Stockholm 1912	Pentathlon, decathlon 2x Gold Medal	1916, 17, 1919 w/ Canton Bulldogs
Jack Torrance	Berlin 1936	Shot put. Placed 5th	1940 w/ Chicago Bears
Clyde Scott	London 1948	110 hurdles, Silver Medal	1948, 1949 w/ Philadelphia
Bob Hayes	1964 Tokyo	100m, 4x100m relay 2xew Gold Medal	1971 Super Bowl w/ Dallas
<mark>Michael Carter</mark>	1984 Los Angeles	Shot put, Silver Medal	1985, 1989, 1990 SBs w/ San Francisco
James Trapp	1992 Barcelona	4x100, alternate	2000 SB w/ Baltimore
Nate Ebner	2016 Rio	U.S. Rugby team	2014 SB w/ New England

SPECIAL TEAMS LEADER

Nate Ebner has a team-leading and career-high 18 special teams tackles in 2016, which is second in the NFL to Miami's Michael Thomas (19). Ebner has had 10 or more tackles in each of his five NFL seasons. (2012-17, 2013-11, 2014-11, 2015-11 and 2016-18).



FLOWERS DOUBLES UP AGAIN

DL Trey Flowers has had three games in 2016 with two sacks after finishing with two at Denver (12/18). He had his second straight two-sack game after finishing with two sacks for 15 yards vs. Seattle (11/13). He had a 7-yard sack in the first quarter and an 8-yard sack in the third quarter. Flowers registered his first two career sacks in the win at Buffalo on Oct. 20.

Most Sacks Since Week 8 of 2016

Cameron Wake	8.5
Danielle Hunter	8
Khalil Mack	8
Vic Beasley, Jr.	8
Oliver Vernon	7.5
Trey Flowers	7



WEARING BRUSCHI'S JERSEY #54

As a first round draft pick, Dont'a Hightower is used to high expectations. Hightower went to training camp with jersey #45 but was switched to jersey #54 prior to the start of his rookie year in 2012. Former LB Tedy Bruschi wore #54 for 13 seasons.



Hightower understands the importance of the number and hopes to live up to its legacy. "I definitely feel honored to be able to wear this number," Hightower said. "I've read that Tedy didn't want it to be retired and he hoped another

linebacker would come in and be able to wear this number and be able to play as well. I feel honored. Tedy was a great player, and he means a lot to this organization. I'm definitely proud to be able to wear this number."

HIGHTOWER HAS A CAREER FIRST

LB Dont'a Hightower registered his first career two-sack game at Minnesota [09/14/14].

HIGHTOWER SETS CAREER HIGH

LB Dont'a Hightower registered a 9-yard sack of Green Bay QB Aaron Rodgers [11/30/14] in the second quarter to set a career high with $4\frac{1}{2}$ sacks in 2014. He finished the year with six. His previous best was four sacks as a rookie in 2012.







THE SKINNY ON LONG

★ In 2013, Long climbed Mt. Kilamanjaro with former teammate James Hall. While on the trip, Chris noticed the horrible water conditions facing the children and natives to Tanzania. Through his charitable organization, the Chris Long Foundation, Long started the Waterboys Initiative to help raise money and build wells in East Africa that could provide a source of clean water in poor areas.

★ Chris's brother, two-time Pro Bowler Kyle Long, plays for the Chicago Bears, while his father, a Charlestown, Mass. Native, Pro Football Hall of Famer and eight-time Pro Bowler, Howie Long, played 13 seasons for the Oakland Raiders. Long's youngest brother, Howie Jr., is a personnel assistant for the Raiders.



DOUBLE TROUBLE: DB DEVIN McCOURTY

After being selected by the Patriots in the first round of the 2010 NFL Draft, DB Devin McCourty became part of a select group in league history. McCourty's identical twin brother, Jason, is a cornerback with Tennessee, selected in the sixth round of the 2009 NFL Draft. The two are the 12th set of twins to play in the NFL. Devin redshirted for the 2005 season and therefore was a year behind his brother in eligibility. McCourty is the second twin to suit up for the Patriots, after CB Kato Serwanga was a member of the team from 1998-2000. His twin brother, Wasswa, played for San Francisco and Minnesota from 1999-2001. According to McCourty's mother, the two can only be told apart by tiny scars on their faces left by chickenpox. The McCourty twins are one of two active sets of twins playing in the NFL.

Current Twins Playing in the NFL

Devin (NE) and Jason McCourty (TEN)

Maurkice (PIT) and Mike Pouncey (MIA)

McCOURTY GOES LONG

Devin McCourty had a 104-yard kickoff return for a touchdown vs. N.Y. Jets (10/21/12), the second longest kickoff return in team history. Ellis Hobbs has the longest in team history with a 108-yard return for a touchdown at N.Y. Jets on Sept. 9, 2007. He was named AFC Special Teams Player of the Week for his performance.

Longest Kickoff return in Patriots History

Ellis Hobbs	108TD at New York Jets (9-9-07)
Devin McCourty	104TD vs. New York Jets (10-21-12)

IN GOOD COMPANY

Devin McCourty earned Associated Press All-Pro Second Team honors at safety in 2013. He also earned Second Team All-Pro Honors as a rookie in 2010 when he played cornerback. McCourty joins Pro Football Hall of Famers Rod Woodson and Ronnie Lott as the only NFL players to earn All-Pro honors at both safety and cornerback.



A NOSE FOR THE FOOTBALL



Ninkovich has more opponent fumble recoveries [14] over the last seven seasons (2010-2016) than any other NFL player. J.J. Watt is second during that time with 13 opponent fumble recoveries.

WHERE DID HE COME FROM?

Rob Ninkovich's journey to the Patriots was not easy. He entered the league as a fifth-round pick by the Saints in 2006 and was waived four times by New Orleans and Miami before landing in New England on Aug. 2, 2009. He spent the 2009 offseason trying to make the New Orleans team as a long snapper. Before coming to the Patriots, he had appeared in just eight games over three seasons. He doubled that total in his first year in New England, appearing in 15 games in 2009 and his role on the team has grown since, earning a starting role at linebacker in 2010 and 2011 before moving to a starting role on the defensive line in 2011.

CAREER DAY IN BUFFALO

Ninkovich finished with a three-sack game for the first time in his career in the win at Buffalo (10/12/14), He has had two two-sack performances - vs. Miami (1/2/11) and at Carolina (11/18/13).

CRAZY EIGHTS

Ninkovich had eight sacks in three consecutive seasons from 2012-14, becoming the first Patriots player to have at least eight sacks in three consecutive seasons since Pro Football Hall of Famer Andre Tippett achieved the feat from 1985-87 (1985, 16½, 1986, 9½ and 1987, 12½).



PATRIOTS DEFENSIVE NOTES

NINKOVICH SCORED AS A TE IN COLLEGE

Ninkovich played some at tight end in college at Purdue and caught two touchdown passes with a 2-yard touchdown pass from Buffalo QB Kyle Orton and a 1-yard touchdown pass from former New York Giants and Indianapolis QB Curtis Painter.

DB LOGAN RYAN AND DB DURON HARMON

CLASSMATES REUNITE IN NEW ENGLAND

Defensive backs Logan Ryan and Duron Harmon are used to working together. Ryan and Harmon began their college football careers together as members of the same recruiting class at Rutgers University and developed a close friendship during their four years in Piscataway, N.J. As fate would have it, Ryan and Harmon would begin their NFL journeys together as well when the Patriots selected the two defensive backs just eight picks apart in the third round of the 2013 NFL Draft.

Reunited once again, the former Scarlet Knights are excited and eager to make their mark, just as they did at Rutgers. "We talked before the draft and said how good it would be to play on the same team again, and for it to happen again, it's exciting and it's a blessing," Harmon told *The Boston Globe.* "It's great [we're contributing], because at the end of the day you want to play, and to contribute to a team like this, it's fun."

RYAN RETURNS... TO SCHOOL

When Logan Ryan decided to leave Rutgers and enter the NFL Draft after his redshirt junior season in 2012, he made a promise to his parents that after his rookie year, he would return to school and earn his degree.

Ryan kept his promise and graduated in the spring of 2014 with a degree in labor relations and a minor in psychology.

"I committed to Rutgers, not only as a football player, but as a student, so I was going to make sure I finished that end too," Ryan told NJ.com.

"It's a big accomplishment in my life. I held my word to my parents and stuck with it and I'm fortunate. It took a lot of work, but I was able to go back and finish and walk in graduation."

RYAN'S FIRST PICK FOR SIX

Ryan returned his first NFL interception 79 yards for a touchdown N.Y. Jets on Oct. 20, 2013. The last Patriots player to return their first career interception for a touchdown was Kyle Arrington in 2010. The last rookie Patriots player to return their first career interception for a touchdown was James Sanders in 2005:

PATRIOTS PLAYERS TO RETURN THEIR FIRST CAREER INT FOR A TD

Season	Player	INT TD Yds
2013	Logan Ryan	<mark>79</mark>
2010	Gary Guyton	59
2010	Kyle Arrington	36
2005	James Sanders	39
2003	Asante Samuel	55
1999	Andy Katzenmoyer	59
1996	Willie McGinest	46
1992	Chris Singleton	82
1967	John Charles	35
1963	Jim Hunt	78
1961	Don Webb	27

LOGAN RYAN THE BALL HAWK

Logan Ryan has the seventh-most interceptions by a cornerback since 2013.

MOST INTERCEPTIONS BY A CORNERBACK SINCE 2013

<u>Player</u>	Interceptions
Richard Sherman	18
Brent Grimes	16
Trumaine Johnson	14
Aqib Talib	14
Marcus Peters	13
Stephon Gilmore	13
Logan Ryan	12
Dominque Rodgers-Cromartie	12
Patrick Peterson	11



SPECIAL TEAMS



FRANCHISE SCORING LEADER

K Stephen Gostkowski became the Patriots alltime leader in points, passing Adam Vinatieri in 2014.

Player	Points
Stephen Gostkowski	1,448
Adam Vinatieri	1,158
Gino Cappelletti	1,130



TEAM FG RECORD

Stephen Gostkowski moved past Adam Vinatieri (263) to become the Patriots all-time leader with 301 career field goals.

MOST	FIELD GOAI	S IN PATR	IOTS HISTOR

MOOT TIELD GOALD IN TATHIOTOT		
Stephen Gostkowski	301	
Adam Vinatieri	263	
Gino Cappelletti	176	
John Smith	128	

EVEN STEPHEN

Gostkowski has connected on 87.2 percent of his regular-season field goal attempts in his career, the best percentage in Patriots history. Additionally, Gostkowski's 87.2 field goal percentage is third-best among NFL kickers all-time. [Minimum 100 field goals]

PATRIOTS ALL-TIME LEADERS / FIELD GOAL PCT.

	(Minimum 50 Attempts)			
Player	Years	FGM	FGA	Pct.
Stephen Gostkowski	2006-16	301	345	.872
Adam Vinatieri	1996-05	263	321	.819
Matt Bahr	1993-95	55	72	.764

NFL ALL-TIME LEADERS / FIELD GOAL PCT.

	(Minimum 50 Attempts)			
<u>Player</u>	Years	FGM	FGA	Pct.
Justin Tucker	2012-16	167	186	89.8
Dan Bailey	2011-16	169	189	89.4
Stephen Gostkowski	2006-16	301	345	87.2
Steven Hauschka	2008-16	187	215	87.0
Mike Vanderjagt	1998-06	230	266	86.5
Nate Kaeding	2004-12	181	210	86.2
Robbie Gould	2005-16	284	331	85.8
Rob Bironas	2005-13	239	279	85.7
Matt Bryant	2002-16	333	389	85.6
Shayne Graham	2001-15	277	324	85.5

CONSECUTIVE EXTRA POINTS

Stephen Gostkowski is first in NFL history for most consecutive extra points made in the regular season.

Most Consecutive (Kicking) PATS

52

<mark>478</mark>	Stephen Go	stkowski, NE, 2006-2016

422	Matt Stover, BAL, IND1996-2009
371	Jason Elam, DEN, 1993-2002
371	Jeff Wilkins, STL, 1999-2007
071	

360	Jay Feely, ATL, NYG, MIA, NYJ, ARZ, CHI, 2002-14
-----	--------------------------------------------------

DISTANCE



Stephen Gostkowski has made 76.0 percent of his field goals (19-for-25) from 50 yards or more, converting the second highest percentage of 50-plus yard field goal attempts in NFL history (minimum 15 attempts).

HIGHEST FIELD GOAL PERCENTAGE FROM 50 YARDS

Player	FGM	FGA	PCL				
Matt Prater	35	44	79.5				
Stephen Gostkowski	19	25	76.0				
Robbie Gould	23	31	74.2				
Jeff Wilkins	26	36	72.2				

NFL SCORING LEADER

Stephen Gostkowski finished first in the NFL in 2015 with 151 points. Gostkowski has led the NFL in scoring for four straight seasons and is the first NFL player with four seasons of 150 or more points.

Patriots Record for Most Points in a Season

- 158 Stephen Gostkowski, 2013
- 156 Stephen Gostkowski, 2014
- 155 Gino Cappelletti, 1964 (includes 7 TDs)
- 153 Stephen Gostkowski, 2012
- 151 Stephen Gostkowski, 2015
- 148 Stephen Gostkowski, 2008
- 147 Gino Cappelletti, 1961
- 143 Stephen Gostkowski, 2011

NFL Record for Most Points by a Kicker

- 166 David Akers (SF) in 2011
- 164 Gary Anderson (MIN) in 1998
- 163 Jeff Wilkins (STL in 2003
- 161 Mark Moseley (WAS) in 1983
- 158 Stephen Gostkowski (NE) in 2013
- 157 Mike Vanderjagt (Indianapolis) in 2003
- 156 Stephen Gostkowski (NE) in 2014
- 153 Stephen Gostkowski (NE) in 2012
- 151 Stephen Gostkowsk (NE) in 2015

1,000-POINT BENCHMARK

Stephen Gostkowski (1,448) reached the 1,000 point mark in only his 119th career game. He is the only kicker in NFL history to reach 1,000 career points in less than 120 career games played.

Player	Points	Games
Stephen Gostkowski	1,009	<mark>119</mark>
Mike Vanderjagt	1,004	126
Jason Elam	1,003	132
Ryan Longwell	1,002	136
Jan Stenerud	1,002	136

GOSTKOWSKI HAS TEAM MARK

Gostkowski scored at least one point in 142 straight games, a franchise record. He set the new record in a win vs. Denver on Nov. 24, 2013. The record ended in the shutout loss vs. Buffalo on Oct. 2, 2016.

Patriots Record for Most Consecutive Games Scored 142 Stephen Gostkowski (12/17/06-10/02/16)

- 101 Adam Vinatieri (11/24/96-12/29/02)
- 101 John Smith (09/28/75-10/02/80)
- U1 John Smith (U9/28/75-10/02/8



SPECIAL TEAMS

FIVE-TIME LEAGUE LEADER

Gostkowski led the NFL in scoring for the fourth straight season in 2015. He led the NFL with 151 points in 2015,156 points in 2014, 158 points in 2013, 153 points in 2012 and 148 points in 2008. He joins Don Hutson and Gino Cappelletti as the only players to lead the NFL in scoring five times.

NFL Record for Most Seasons Leading the League in Scoring

5 Stephen Gostkowski (2008, 2012-15)

- 5 Don Hutson Green Bay (1940-44)
- 5 Gino Cappelletti Patriots (1961, 1963-66) 3 Earl Clark, Portsmouth (1932), Detroit (1935-36)
- 3 Earl Clark, Portsmouth (1932), Detroit (1933-36 3 Pat Harder, Chicago Cardinals (1947-49)
- 3 Paul Hornung, Green Bay (1959-61)

GOSTKOWSKI GAME WINNERS

Gostkowski has seven career regular-season game-winning kicks and one in the playoffs.

GOSTKOWSKI'S CAREER GAME-WINNING FIELD GOALS

TIME LEFT	DISTANCE	FINAL SCORE	OPP	DATE
3:44 4th	32	23-21	ARI	09/11/2016
0:01 4th	54	27-16	NYG	11/15/2015
3:12 4th	53	34-31	HOU	12/01/2013
1:56, OT	31	34-31	DEN	11/24/2013
0:05, 4th	35	23-21	BUF	09/08/2013
1:56, OT	35	23-20	BAL	10/17/2010
11:02 OT	48	29-26	NYJ	10/21/2012
1:10, 4th	31	24-21	SD	01/14/2007*
*Postseason				

GOSTKOWSKI BREAKS HIS OWN TEAM RECORD

Gostkowski set a Patriots franchise record with 38 field goals in 2013 and now owns the top four field goal seasons in team history.

MOST FIELD GOALS MADE IN A SEASON/PATRIOTS

<u>Player</u>	Field Goals	Year
Stephen Gostkowski	38	2013
Stephen Gostkowski	36	2008
Stephen Gostkowski	35	2014
Stephen Gostkowski	33	2015
Tony Franklin	32	1986
Adam Vinatieri	31	2004
Adam Vinatieri	31	1998
Auarri vinaueri	31	1990

ON THE MARK

Gostkowski made 94.6 percent of his field goals in 2014 (35-of-37), setting a new team record for field goal percenatge in a single season.

PATRIOTS BEST FIELD GOAL PCT./SEASON

	(Minimum 30 Attempts)			
<u>Player</u>	Years	FGM	FGA	Pct.
Stephen Gostkowski	2014	35	37	.946
Adam Vinatieri	2004	31	33	.939
Stephen Gostkowski	2013	38	41	.927
Stephen Gostkowski	2015	33	36	.917
Stephen Gostkowski	2008	36	40	.900
Adam Vinatieri	2002	27	30	.900

GOSTKOWSKI KICKS CAREER-LONG FG

Gostkowski connected on a career-long 57-yard field goal at Dallas on Oct. 11, 2015 to tie a franchise record. Adam Vinatieri kicked a 57-yarder at Chicago on Nov. 10, 2002. Gostkowski's previous long was a 54-yader vs. New Orleans (10/13/13).

30-PLUS FIELD GOAL SEASONS

Stephen Gostkowski is on of seven players in NFL history to make 30 or more field goals in at least four different seasons after reaching 30 field goal for the third straight season in 2015.

Player	Team	Years		5	Geasons
John Carney	NYG/NO/SD	1993-9	94, 1999, 20)02, 08	5
David Akers	SF/PHI	2002, 1	2008-11		5
<mark>Stephen Gostkowski</mark>	i NÉ	2008,	2013-15		4
Adam Vinatieri	IND/NE	1998, 1	2004, 2013	-14	4
Jay Feely	ARI/NYJ/NYG/ATL	2002, 1	05, 09, 13		4
Matt Stover	BAL		01, 03, 05		4
Justin Tucker	BAL	2012-1	13, 2015-16		4
FIFTH-	MOST FG	is in		4SO	N
MOST	FIELD GOALS MA	ADE IN A	SEASON/N	IFL	
<u>Player</u>	Field C	Goals	Year		
David Akers (San Fra	ncisco) 44	1	2011		
Neil Rackers (Arizona	a) 40	כ	2005		
Olindo Mare (Miami)	39	9	1999		
Jeff Wilkins (St. Louis		-	2003		
<mark>Stephen Gostkowsk</mark> i	i (Patriots) 38	3	2013		
Justin Tucker (Baltim	iore) 38	3	2013		
MOST 50-YA	RD FIELD G	OALS	IN TEAM	1 HIS1	ORY
Gostkowski has the n	nost 50-yard field (goals in N	New England	history.	
PATRIOTS	RECORD FOR MO	<u>אכר 50 אכר סו</u>	ARD FIELD	GOALS	
<u>Player</u>	Years	FGM	FGA	Pct.	
<mark>Stephen Gostkowsk</mark> i	2006-16	19	25	<mark>76.0</mark>	
Adam Vinatieri	1996-2005	8	17	47.1	

MOST 50-YARD FGS IN A SEASON

З

1984-87

Tony Franklin

6

500

Gostkowski was 5-of-6 on 50 yard field goals in 2013, the most by a Patriots player in a single season and was 4-of-5 from 50 yards in 2015. The NFL record for most successful 50-yard field goals in a season is 10 by Blair Walsh in 2012 with Minnesota.

KICKING A CAREER HIGH

Stephen Gostkowski made five field goals vs. Cincinnati (10/5/14), setting a new single-game career high. Gostkowski's five field goals tied the second highest single-game total in Patriots history, trailing only Gino Cappelletti's six successful field goals on Oct. 4, 1964. The last time a Patriots player had five field goals in a game was on Nov.14, 2004, when Adam Vinatieri had five field goals vs. Buffalo.

TWO FROM 50-PLUS

Gostkowski drilled a 51-yard field goal and a 53-yarder vs. Arizona (9/16/12) and connected on two 53-yard field goals at Houston on (12/1/13). He is the first Patriots player to have two 50-yard field goals in the same game.

RYAN COMES UP BIG

P Ryan Allen had six of his seven punts downed inside the 20-yard line and helped hold Houston (9/22/16) to no punt return yards. He landed punts at the 11, 10, 10 14, 5 and 4. His only punt that did not land inside the 20, was downed at the 20-yard line. Ryan's previous best was five punts inside the 20-yard line on Oct. 6, 2013 at Cincinnati. He was named AFC Special Teams Player of the Week for his performance.



REFERENCE NOTES

ANNUAL ACHIEVEMENT

The Patriots have won more than half of their games for 16 consecutive seasons; the first team to win more than half of their games in 16 straight seasons since free agency began in 1993. Additionally, the Patriots are the only team in the NFL to have recorded nine or more wins in each of the last 16 seasons. **MOST CONSECUTIVE WINNING SEASONS (SINCE 1970 MERGER)**

_
6
3
3
1

MOST CONSECUTIVE WINNING SEASONS ALL-TIME

Dallas (1966-85)	20
New England (2001-16)	16
San Francisco (1983-98)	16
Oakland (1965-80)	16
Chicago (1930-44)	15
Green Bay (1934-47)	14
Cleveland (1957-69)	13

MOST SEASONS OF 9+ WINS SINCE 2001

New England	16
Indianapolis	12
Pittsburgh	12
Green Bay	12
Seattle	11
Philadelphia	10
Baltimore	10

CONSECUTIVE PLAYOFF SEASONS

The Patriots have have made the playoffs for eight consecutive seasons, one behind the NFL record held by Dallas and Indianapolis

	MOST CONSECUTIVE PLAYOFF SEASONS/NFL HISTORY
9	Dallas Cowboys (1975-83)

0	Indianapolis Colts (2002-10
8	New England Patriots (2009-16)
7	Pittsbudrgh Steelers (1972-79) Los Angeles Rams (1973-80) Dallas (1966-73) San Francisco (1983-90) Green Bay Packers (2009-15) Houston Oilers (1987-93)
	San Francisco 49ers (1992-98)

MODEL OF CONSISTENCY

The Patriots have 31 winning seasons since the 1970 merger.

IVIUUI	VVIIVIVIVO JL		
1. Pittsburgh	34		
2t. New England	31		
2t. Dallas	31		
4. Miami	29		

4. Miami	29
5t. Denver	28
5t. Minnesota	28
7. San Francisco	26

PATRIOTS REACH DOUBLE-DIGIT W'S

New England reached at least 10 regular-season wins for 14 consecutive seasons, joining San Francisco (16) as the only teams to accomplish the feat. Team Years Consecutive Seasons with 10+ Wins

San Fran	icisco	1983-1998	16	
New Eng	Jland	2003-2016	14	
Indianapo	olis	2002-2010	9	
Dallas		1975-1981	7	

DIVISIONAL DOMINANCE I

The Patriots have the highest winning percentage vs. division opponents from November until the end of the season since 2002.

Team	W	L	Т	Pct.
New England	37	11	0	.771
Indianapolis	38	13	0	.745
Green Bay	39	16	1	.709
Pittsburgh	41	18	0	.695
Seattle	33	17	Ο	.660

STRONG IN THE SECOND HALF

Since 2001, the Patriots have done a remarkable job of finishing the season strong, compiling an NFL-best 94-27 (.777) record in games on or after Thanksgiving.

PAT	RIOTS BEFORE AND AFTER	THANKSGIVING SIN	CE 2001
Season	Pre-Thanksgiving	Post-Thanksgiving	overall
2001	5-5 (.500)	9-0 (1.000)	14-5*
2002	6-5 (.545)	3-2 (.600)^	9-7
2003	9-2 (818)	8-0 (1.000)	17-2*
2004	9-1 (.900)	8-1 (.889)	17-2*
2005	6-4 (.600)	5-3 (.625)	11-7*
2006	7-3 (.700)	7-2 (.777)	14-5*
2007	10-0 (1.000)	8-1 (.889)	18-1*
2008	7-4 (.636)	4-1 (.800)	11-5
2009	7-3 (.700)	3-4 (.429)	10-7*
2010	8-2 (.800)	6-1 (.857)^	14-3*
2011	7-3 (.700)	8-1 (.889)	15-4*
2012	7-3 (.700)	6-2 (.750)^	13-5*
2013	8-3 (.727)	5-2 (.833)	13-5*
2014	9-2 ((.818)	6-2 (.750)	15-4*
2015	10-0 (1.000)	3-5 (.375)	13-5*
<u>2016</u>	8-2 (.800)	<u>5-0 (1.000)</u>	<u> </u>
Totals	123-42 (.745)	94-27 (.777)	204-67

*-Includes playoffs ^Includes games played on Thanksgiving

BEST RECORDS ON OR AFTER THANKSGIVING SINCE 2001 (Includes regular-season and playoff games)

Includes	regular-9	season	and playo
W	Ĺ	Т	Pct.
94	27	0	.777
77	35	0	.688
71	41	0	.634
70	44	0	.614
66	45	Ο	.595
	W 94 77 71 70	W L 94 27 77 35 71 41 70 44	77 35 0 77 35 0 71 41 0 70 44 0

NFL'S BEST AT HOME

Since Gillette Stadium opened in 2002, the Patriots own the NFL's best record at home overall. The Patriots own an overall record of 101-19 (.842) at home in regular season games and a 115-22 (.839) record including playoffs. The Patriots are an NFL-best 159-46 at home since 1994 when Robert Kraft purchased the team.

BEST HOME RECORDS SINCE 2002 (including playoffs) <u>Team</u> New England 115 22 Π 839 Seattle 94 36 0 .723 Indianapolis 93 37 0 .715 Pittsburgh 91 36 1 .715 Baltimore 90 34 0 .726 Green Bay 89 39 1 .694 Denver 86 42 0 .672 76 76 Minnesota 46 0 .623 48 0 .613 San Diego

48

53

75 75

Arizona

Philadelphia

SHARP AT GILLETTE

1

0

.609

.586

The Patriots concluded a 20-game home winning streak with a 24-20 loss to the New York Giants on Nov. 6, 2011. It was the longest home win streak in team history. The Patriots own an overall record of 101-19 (.842) at Gillette Stadium in regular season games. The NFL record for most consecutive home victories is 27, achieved by Miami from 1971-74.

HIGHEST HOME WINNING PCT. SINCE 1970 (MINIMUM 25 GAMES):

Team	Stadium	W-L-T	WIN PCT.
New England	Gillette Stadium	101-19-0	.842
Miami	Orange Bowl	101-22-1	.819
Minnesota	Metropolitan Stadiur	n 64-23-1	.733
Pittsburgh	Heinz Field	92-34-1	.728
LA Rams	Memorial Coliseum	53-20-2	.726
LONGEST HOME	WINNING STREAK	PATRIOTS H	STORY (REG. SEASON)
Streak	First Win	Last Win	
20	Dec. 12, 2008	Oct. 16, 2	2011
18	Dec. 29, 2002	Sept. 8, 2	005
16	Dec. 30, 2012	Dec. 28,	2014
12	Nov. 26, 2006	Sept. 7, 2	008
10	Sept. 18, 1976	Oct. 30, 1	
	•		



PATRIOTS REFERENCE NOTES

FORCING THE ISSUE

The Patriots lead the NFL with a +179 turnover margin since the 1994 season.

	NFL TURNOVER MARGIN SINCE 1994		
<u>Rank</u>	Team	Turnover Margin	
1.	New England	+186	
2.	Kansas City	+122	
З.	Green Bay	+100	

WHAT'S THE POINT?

During the past 17 seasons, the Patriots defense has always ranked higher in points allowed than in yards allowed except for 2007, when both ranked fourth and in 2015.

	Avg. Points Allowed	Avg. Yds Allowed
2016	16.7 (1)	329.5 (8)
2015	19.7 (10)	339.4 (9)
2014	19.5 (8)	344.1 (13)
2013	21.1 (10)	373.1 (26)
2012	20.7 (9t)	373.3 (25)
2011	21.4 (15)	411.1 (31)
2010	19.6 (8)	365.5 (25)
2009	17.8 (5)	320.2 (11)
2008	19.3 (8)	309.0 (10)
2007	17.1 (4)	288.3 (4)
2006	14.8 (2)	294.4 (6)
2005	21.1 (17)	330.2 (26)
2004	16.3 (2t)	310.6 (9)
2003	14.9 (1)	291.6 (7)
2002	21.6 (17)	336.1 (23)
2001	17.0 (6)	334.5 (24)
2000	21.1 (17)	334.6 (20)

TOP 10 OFFENSE

Since the 1970 merger, the Patriots offense has finished in the top 10 a total of 20 times, including 10 times under Bill Belichick.

Year	Rank
2016	5 (385.6)
2015	6 (374.4)
2013	7 (384.5)
2012	1 (427.9)
2011	2 (428.0)
2010	8 (363.8)
2009	3 (397.3)
2008	5 (365.4)
2007	1 (411.3)
2005	7 (352.0
2004	7 (411.3)

TOP OFFENSE

The Patriots had finished in the top-10 in offense for seven straight seasons (2007-13), second only to the nine straight by New Orleans (2006-14). The NFL record for the most consecutive seasons finishing in the top-10 in offense since the merger in 1970 is the San Francisco 49ers with 15 (1982-96).

IN A RUSH FOR THE END ZONE

Since 2003, the Patriots and Kansas City are the only teams to average more than one rushing touchdown per game. The Patriots have 243 rushing touchdowns in 223 games.

RUSHING TOUCHDOWNS SINCE 2003			
(REGULAR SEASON)			
New England	243 243		
Kansas City	224		
Minnesota	212		
Philadelphia	211		
San Diego	210		
Carolina	210		
Atlanta	202		
New Orleans	200		

HISTORIC SCORING CLIP

The Patriots had a historic scoring output over a three-game span in October and November 2014. New England tied a team record by scoring 40 or more points in three consecutive games from Oct. 26 to Nov. 16. The Patriots also scored 40 or more in three straight games in 2007. The Patriots have scored 40 or more points 62 times in team history, including 35 times since Bill Belichick became head coach in 2000, and 19 times since 2010.

PATRIOTS HISTORY / MOST CONSECUTIVE GAMES WITH 40+ POINTS

Gm	Year	Game 1	Game 2	Game 3
3	2014	10/26/14 (51-23 v. CHI)	11/02/14 (43-21 v. DEN)	11/16/14 (42-20 @ IND)
3	2007	10/14/07 (48-27 @ DAL)	10/21/07 (49-28 @ MIA)	10/28/07 (52-7 v. WAS)
2	1962	09/21/62 (41-16 v. DEN)	10/06/62 (43-14 @ NYT)	
2	2002	09/15/02 (44-7 @ NYJ)	09/22/02 (41-38 v. KC)	
2	2008	12/14/08 (49-26 @ OAK)	12/21/08 (47-7 v. ARZ)	
2	2010	11/25/10 (45-24 @ DET)	12/06/10 (45-3 v. NYJ)	
2	2012	11/18/12 (59-24 v. IND)	11/22/12 (49-19 @ NYJ)	
2	2015	09/20/15 (40-32 @ BUF)	09/27/15 (51-17 vs. JAĆK)	

SCORING FLURRY

The Patriots scored three touchdowns in a 57-second span during the final two minutes of the first half against Chicago on Oct. 26, 2014 to turn a 17-7 lead into a 38-7 cushion. It was the fastest three-touchdown flurry in the NFL since the Patriots had three touchdowns in 52 seconds against the New York Jets on Nov. 22, 2012. The Patriots are one of three teams to score three touchdowns in under a minute since the 1970 merger, and are the only team to have achieved the feat twice.

NFL TEAMS TO SCORE THREE TDS IN LESS THAN 1 MINUTE

2014 New England Patriots vs. Chicago Bears (10-26-14) 2012 New England Patriots at New York Jets (11-22-12) 2002 Seattle Seahawks vs. Minnesota Vikings (9-29-02) 1998 Atlanta Falcons vs. Carolina Panthers (10-4-98)

HOW THE PATRIOTS SCORED THREE TOUCHDOWNS IN 57 SECONDS:

★ Rob Gronkowski got the scoring started by hauling in a 2-yard touchdown pass from Tom Brady with 1:57 left in the first half to make the score 24-7 and cap off a 10-play, 80-yard drive.

★ After the Patriots defense forced a quick three-and-out, a 42-yard Julian Edelman punt return gave New England possession at the Chicago 9-yard line, and Brady found Brandon LaFell for a 9-yard touchdown on the next play to give the Patriots a 31-7 lead with 1:07 left in the first half.

 \star On the Bears' first play following the LaFell touchdown, Zach Moore forced a Jay Cutler fumble that was recovered by Rob Ninkovich and returned for a 15-yard touchdown and a 38-7 Patriots lead with 55 seconds left in the first half.

A COMEBACK FOR THE AGES

The Patriots came back from a 24-point deficit to defeat the Broncos, 34-31, in overtime in a Sunday Night Football matchup on Nov. 24, 2013, marking the largest comeback win in team history, after trailing 24-0 at halftime.

New England's previous best comeback win was from a 23-0 deficit to win, 38-23, vs. Seattle (9/16/84). The Patriots also came back from 22 points down to win at the New York Giants, 23-22 (12/21/96). The Patriots have come from 21 points down to win four times, most recently vs. Buffalo (1/1/12).



PATRIOTS PLAYOFF NOTES

PATRIOTS IN THE PLAYOFFS

The Patriots have qualified for the playoffs 24 times in their 57-year history. Eighteen of those playoff berths have come in the 23 seasons since Robert Kraft purchased the team in 1994, a dramatic contrast to the six total playoff berths the team earned in its first 34 years of existence. The Patriots have won 19 division crowns, including 14 in the last 16 seasons, and have qualified as a Wild Card team four times (1976, 1985, 1994 and 1998). The Patriots also qualified for the playoffs in 1982 during the strike season.

PATRIOTS PLAYOFF SEASONS (24)					
Year	How Qualified	Seed	Record	Result	
2016	Division Champions	??	??	` .``	
2015	Division Champions	2	1-1	AFC Championship Game	
2014	Division Champions	1	3-0	Super Bowl Champions	
2013	Division Champions	2	1-1	AFC Championship Game	
2012	Division Champions	2	1-1	AFC Championship Game	
2011	Division Champions	1	2-1	AFC Champions	
2010	Division Champions	1	O-1	AFC Divisional Round	
2009	Division Champions	З	O-1	Wild Card Round	
2007	Division Champions	1	2-1	AFC Champions	
2006	Division Champions	4	2-1	AFC Championship Game	
2005	Division Champions	4	1-1	AFC Divisional Round	
2004	Division Champions	2	3-0	Super Bowl Champions	
2003	Division Champions	1	3-0	Super Bowl Champions	
2001	Division Champions	2	3-0	Super Bowl Champions	
1998	Wild Card	6	O-1	Wild Card Round	
1997	Division Champions	3	1-1	AFC Divisional Round	
1996	Division Champions	2	2-1	AFC Champions	
1994	Wild Card	5	O-1	Wild Card Round	
1986	Division Champions	3	O-1	AFC Divisional Round	
1985	Wild Card	5	3-1	AFC Champions	
1982*	16-Team Format	7	O-1	First Round	
1978	Division Champions	2	0-1	AFC Divisional Round	
1976	Wild Card	4	0-1	AFC Divisional Round	
<u>1963</u>	Division Champions	-	1-1	AFL Championship Game	
*-Strike Year		2	9-19 Reco	Ird	

*-Strike Year

29-19 Record

MOST PLAYOFF WINS IN A DECADE

The Patriots won 14 playoff games in the decade from 2000-09, tying the 1970s Pittsburgh Steelers and Dallas Cowboys for the most playoff victories by any NFL team in either the 1930s, 1940s, 1950s, 1960s, 1970s, 1980s, 1990s or 2000s.

MOST PLAYOFF VICTORIES IN A DECADE

Team	Decade	Playoff Wi	ns Championships
New England	2000s	14	2001, 2003, 2004
Dallas	1970s	14	1971, 1977
Pittsburgh	1970s	14	1974, 1975, 1978, 1979
San Francisco	1980s	13	1981, 1984, 1988, 1989
Dallas	1990s	12	1992, 1993, 1995
Washington	1980s	11	1982, 1987
Buffalo	1990s	10	-
Pittsburgh	2000s	10	2005, 2008
Green Bay	1960s	9 '	1961, 1962, 1965, 1966, 1967
Green Bay	1990s	9	1996

TITLE TOWN

The Patriots have now won the AFC East for eight straight seasons, besting the five straight the team won from 2003-07 for the longest streak in AFC East division history. The Patriots have won 14 of the last 16 division crowns. The Patriots have won 16 division titles in the 23 seasons since Robert Kraft bought the team in 1994.

MOST CONSECUTIVE AFC EAST TITLES				
<u>Team</u>	Streak	Years		
New England Patriots	8	2009-16		
New England Patriots	5	2003-07		
Buffalo Bills	4	1988-91		
Miami Dolphins	4	1981, 1983-85*		
Miami Dolphins	4	1971-74		
Baltimore Colts	3	1975-77		
Buffalo Bills	З	1964-66@		

*Due to 1982 strike, the NFL played just a nine-game season and the standings were not divided into divisions that season. @AFL

The Patriots past the Los Angeles Rams (1973-79) as the only team to win eight straight division titles.

MOST CONSECUTIVE DIVISION TITLES			
<u>Team</u>	Division	Titles	Years
New England Patriots	AFC East	8	2009-16
Los Angeles Rams	NFC West	7	1973-79
Pittsburgh Steelers	AFC Central	6	1974-79
Minnesota Vikings	NFC Central	6	1973-78
Dallas Cowboys	NFL Capitol/NFC East	6	1966-71
Cleveland Browns	American/Eastern Conf.	6	1950-55
New England Patriots	AFC East	5	2003-07
Denver Broncos	AFC West	5	2011-15
Indianapolis Colts	AFC South	5	2003-07
Dallas Cowboys	NFC East	5	1992-96
San Francisco 49ers	NFC West	5	1986-90
Chicago Bears	NFC Central	5	1984-88
Oakland Raiders	AFC West	5	1972-76

HOME DOMINANCE

The Patriots have an 18-4 (.818) all-time record in home playoff games. The Patriots' .818 winning percentage at home in the postseason is second among teams with at least 10 home playoff games.

TEAM	RECORD	PCT.
Seattle	11-2	.846
New England	18-4	.818
Oakland	19-5	.792
Green Bay	17-5	.773
Denver	17-5	.773
Buffalo	10-3	.769
Washington	13-5	.722
Dallas	20-8	.714



PATRIOTS PLAYOFF NOTES

ALL-TIME PLAYOFF RESULTS

The Patriots have compiled a 29-19 record in their 48 playoff games and their .604 playoff winning percentage is tied for the second-best in NFL history among teams that have played at least 15 playoff games. **PATRIOTS PLAYOFF RECORD BY ROUND**

TRIOTS PLAYOFF RECORD BY ROUND			
Round	Record		
First Round*	0-1		
Wild Card Round	4-3		
Divisional Round	13-6		
AFC Championship	8-4		
AFL Championship	D-1		
Super Bowl	4-4		
Total	29-19		
*1982 Strike Season			

ALL-TIME BEST NFL PLAYOFF RECORDS (Minimum 15 Postseason Games)

	(Minimum 15 Postseason Games)								
Team		Wins	Losses	Win Pct.					
Baltimore Ravens		15	8	.652					
<mark>New England/Bo</mark>	ston Patriots	29	19	.604					
Green Bay Packer	S	32	21	.604					
San Francisco 49	ers	30	20	.600					
Carolina Panthers	3	9	6	.600					
Pittsburgh Steeler	rs	34	23	.596					
Oakland/L.A. Raid	lers	25	18	.581					
Dallas Cowboys		34	26	.567					
	MOST POSTSEA		IS ALL-TIME						
	<u>Team</u>		Wins						
	Dallas Cowboys		34						
	Pittsburgh Steel	ers	34						
	Green Bay Pack	ers	32						
	San Francisco 4	9ers	30						
	New England Pa	atriots	29						
	Oakland Raiders		25						

A GOOD PLAYOFF RUN

Teams to win at least one playoff game in five consecutive postseasons

	(since the 1970 merger)					
Team	Consecuitve seasons	Years	Wins			
Dallas	6	1991-96	12			
Patriots	5	2011-15	8			
Patriots	5	2003-07	11			
Baltimore	5	2008-12	9			
Philadelphia	5	2000-04	7			
Green Bay	5	1993-97	9			
Oakland	5	1973-77	7			

2015 AFC EAST CHAMPIONS

The Patriots claimed the AFC East Division title for the eighth consecutive season and for the 16th time under Robert Kraft.

DIVISION CHAMPIONSHIPS SINCE 1	994
New England Patriots	.16
Pittsburgh Steelers	.12
Green Bay Packers	
Indianapolis Colts	.10

FIVE STRAIGHT CONFERENCE CHAMPIONSHIP GAMES

The Patriots advanced to the AFC Championship for the fifth striaght season in 2015, joining Oakland as the only teams to reach five straight conference championship games.

NFL TEAMS WITH AT LEAST THREE CONSECUTIVE CONFERENCE CHAMPIONSHIP GAME APPEARANCES SINCE 1970 MERGER

leam	Years	Results
New England Patriots	(5) 2011-2015	(2-3) W, L, L,W, L
Oakland Raiders	(5) 1973-1977	[1-4] L, L, L, W, L
Philadelphia Eagles	(4) 2001-2004	(1-3) L, L, L, W
Buffalo Bills	(4) 1990-1993	(4-0) W, W, W, W
Dallas Cowboys	(4) 1970-1973	(2-2) W, W, L, L
Dallas Cowboys	(4) 1992-1995	(3-1) Ŵ, W, L, W
San Francisco 49ers	(3) 2011-2013	(1-2) L, W, L
Dallas Cowboys	(3) 1980-1982	(0-3) L, L, L
Green Bay Packers	(3) 1995-1997	(2-1) L, W, W
Miami Dolphins	(3) 1971-1973	(3-0) W, W, W
Pittsburgh Steelers	(3) 1974-1976	(2-1) W, W, L
San Francisco 49ers	(3) 1992-1994	(1-2) L, L, W
San Francisco 49ers	(3) 1988-1990	(2-1) Ŵ, W, L
St. Louis Rams	(3) 1974-1976	Č(Ó-3) L, L, L

ALL-TIME SUPER BOWL BERTHS

New England advanced to its eighth Super Bowl in franchise history in 2014, a total that is tied with Dallas, Denver and Pittsburgh for the most Super Bowl berths.

TEAM	5	31	J	P	EF	R	В	0	V	VI	_S
New England Patriots .											.8
Dallas Cowboys											8
Denver Broncos											8
Pittsburgh Steelers											
San Francisco 49ers											
GB, NYG, OAK, WAS, MIA											5



PATRIOTS Network

The Patriots Football Network (PFN) is the full portfolio of media offerings from the three-time Super Bowl Champion New England Patriots. PFN provides Patriots content produced both in-house and with media partners spanning print, television, radio and the Internet.

PATRIOTS ALL ACCESS

The Emmy Award-winning "Patriots All-Access" airs weekly throughout the season on WBZ-TV Channel 4 in Boston and regional affiliates in Hartford, Providence and Springfield, MA, Burlington, VT Portland and Bangor ME. "Patriots All-Access" features exclusive behind-the-scenes access and in-depth weekly features on Patriots players and personnel. Hosted by WBZ's Steve Burton, the show features weekly sit-downs with Bill Belichick including the popular "Belestrator" segment where the coach breaks down upcoming opponents with Scott Zolak. The program airs Fridays from 7 p.m.-8 p.m. on WBZ-TV and Sunday from 9 a.m.-10 a.m. on myTV38 in Boston. Check local listings for airtime.



"Patriots All-Access" airs Fridays from 7-8 p.m. on WBZ-TV and Sunday from 9-10 a.m. on myTV38 in Boston. Check local listings for airtime. Check your local listings for airtime.

TOTALLY PATRIOTS



Totally Patriots is a unique, one-of-a-kind Patriots show aimed for the next generation of Patriots fans. This weekly, youth-oriented football show allows school-aged fans unprecedented access to their favorite players, enabling them to ask questions in a relaxed informal setting.

TODAY AND PATRIOTS THIS WEEK PATRIOTS

PATRIOTS TODAY: Available daily at Patriots.com.

PATRIOTS THIS Week: Insider information. Passionate debate. Timely analysis. That's what "Patriots This Week" delivers. The show, hosted by Bob Socci with former Patriots Scott Zolak and Matt Chatham, is a fastpaced, half-hour of football talk. From breaking down the previous contest to game planning the next opponent, there's no better way to get ready for football than "Patriots This Week" - every Friday night at 10:30 p.m. on Comcast SportsNet

PATRIOTS.COM

NEWS

Patriots.com features daily updates and exclusive content from the writers of Patriots Football Weekly, offering everything from breaking news to player features and the popular "Ask PFW" postings.

VIDEO

The first professional sports team website to offer streaming video provides Patriots fans with a variety of exclusive video content. Visitors can choose their channel and watch exclusive video from news to cheerleaders. Patriots.com also features video of every Patriots press conference, including postgame press conferences and Coach Belichick's weekday media updates.

AUDIO

Patriots Web Radio programming is available exclusively on Patriots. com beginning at noon each day, Monday through Friday. Kicking off the programming lineup is PFW In Progress, a daily online program that features candid commentary from the writers of Patriots Football Weekly. Following PFW In Progress is Patriots Playbook, hosted by John Rooke, featuring items from around the NFL. Fantasy Football Champs and Football Nation round out the Patriots.com radio lineup. Patriots. com also offers streaming audio of every Patriots press conference, as well as archives of Patriots.com Radio shows and exclusive podcasts.

PATIROTS MONDAY ON WEEL

WEEI Sports Radio broadcasts Patriots Monday each week, offering fans unique insight and analysis from Coach Belichick and Tom Brady in addition to other Patriots players. WEEI will broadcast Patriots Monday live from Gillette Stadium each Monday, kicking off with Dennis & Callahan at 6 a.m.

PATRIOTS FRIDAY ON WAAF

WAAF broadcasts Patriots Friday each week, offering fans a look ahead at the weekend's game, match ups and rivalries. Various Patriots players will be featured on air.WAAF will broadcast Patriots Fridays each week throughout the season with Greg Hill from the Hill-Man Morning Radio Show.

98.5 THE SPORTS HUB PATRIOTS **RADIO NETWORK**

98.5 The Sports Hub is the Patriots' flagship station, broadcasting every Patriots game across its FM radio network and featuring broadcasting duo Bob Socci and Scott Zolak. Three hours prior to kickoff, during halftime and after the game, Marc Bertrand and Chris Gasper will be serving up all the pregame and postgame news and notes, including live sound from the postgame press conferences.



FLAGSHIP STATION								
WBZ-FMBoston	98.5 FM							
Massachuset	ts							
WBZ-FMBoston	98.5 FM							
WAQYSpringfield	102.1 FM							
WBEC Pittsfield	1420 AM							
WPKZFitchburg	1280 AM							
WNAWNorth Adams	1230 AM							
WBSM New Bedford	1420 AM							
WPVQGreenfield	95.3 FM							
WSARFall River	1480 AM							
WWFX Worcester	100.1 FM							
WXTK Hyannis	95 1 FM							
WMRC Milford	1490 AM							
Maine								
WBLMPortland	102.9 FM							

VBLIVII	Portiand	102.9 FIVI
VEBB	Augusta	98.5 FM
VezqI	Bangor	92.9 FM
VEGP I	Presque Isle	1390 AM

Connecticut

601	IIICCUCUL	
WTICHart	ford 1	080 AM
WINYPutn	am 1	350 AM
WMOS New	London 1	02.3 FM
WGCHGree	nwich 1	490 AM
WINEBroo	kfield	940 AM

lew I	Ha	mp	shi	re

Ν

WHTK Rochester

	cw numpon		
'FNQN	ashua .	106.3	FM
'PKQN	orth Conway	103.7	FM
SAKH	ampton	102.1	FM
'SHKPa	ortsmouth/Dove	r105.3	FM
'NNHC	oncord	99.1	FM
LNHLa	aconia	98.3	FM
ΈMJLá	aconia	1490	AM
'INQK	eene	98.7	FM
′ΧΧΚ Le	ebanon	100.5	FM

Vermont

Vermone	
WCPVBurlington	101.3 FM
WDVT Rutland	94.5 FM
WIKE Newport	1490 AM
WKVT Brattleboro	92.7 FM
WRFK Barre/Montpelier	
WSTJ St. Johnsbury	1340 AM
Rhode Islan WPROProvidence WEANProvidence	d 630 AM 99.7 FM
New York	
WINU Albany	104.9 FM
WENUGlens Falls	1410 AM

1280 AM

WINNINGEST PRO SPORTS TEAM SINCE 1994

PATRIOTS ARE SECOND WINNINGEST PRO SPORTS FRANCHISE SINCE 1994

Since the 1994 season, the Patriots have won 69.2 percent of their regular season games (254-113), the second highest winning percentage in major American professional sports over that period. Since 1994, there have been 145 franchises that have fielded teams in the five major American sports leagues (NFL, MLB, NBA, NHL and MLS).

SECOND HIGHEST WINNING PERCENTAGE IN MAJOR AMERICAN PROFESSIONAL SPORTS, 1994-PRESENT

(Regular Season – Includes National Football League, Major League Baseball, National Basketball Association, National Hockey League and Major League Soccer)

Records updated through games of December 26, 2016

<u>Rk</u>	Records since 1994	Lg.	W	L	T/OT	
1	San Antonio Spurs	NBA	1238	549	0	0.693
2	New England Patriots	NFL	254	113	0	0.692
3	Detroit Red Wings	NHL	978	473	237	0.650
4	Green Bay Packers	NFL	235	131	1	0.642
5	Pittsburgh Steelers	NFL	231	135	1	0.631
6	Denver Broncos	NFL	223	144	0	0.608
7	Indianapolis Colts	NFL	220	147	0	0.599
8	New Jersey Devils	NHL	885	572	231	0.593
9	Los Angeles Lakers	NBA	1056	734	0	0.590
10	Dallas Stars	NHL	877	579	233	0.588
11	New York Yankees	MLB	2141	1514	0	0.586
12	Philadelphia Flyers	NHL	848	570	259	0.583
13	Seattle Sounders FC	MLS	123	81	60	0.580
14	Utah Jazz	NBA	1031	756	0	0.577
15	Colorado Avalanche/Quebec Nordiques	NHL	865	612	210	0.575
16	St. Louis Blues	NHL	850	601	237	0.574
17	Oklahoma City/Seattle Thunder	NBA	1026	761	0	0.574
18	Los Angeles Galaxy	MLS	307	216	139	0.569
19	Pittsburgh Penguins	NHL	858	626	204	0.569
20	Dallas Mavericks	NBA	1014	773	0	0.567
21	Miami Heat	NBA	1007	770	0	0.567
22	San Jose Sharks	NHL	843	621	224	0.566
23	Boston Bruins	NHL	826	608	256	0.564
24	Houston Rockets	NBA	1002	786	0	0.560
25	Washington Capitals	NHL	828	629	228	0.559
26	Atlanta Braves	MLB	2040	1617	0	0.558
27	Indiana Pacers	NBA	988	799	0	0.553
28	Ottawa Senators	NHL	818	640	230	0.553
29	Phoenix Suns	NBA	985	802	0	0.551
30	Vancouver Canucks	NHL	813	639	237	0.552
31 32	Nashville Predators Boston Red Sox	NHL MLB	660 1996	534 1664	189 0	0.546
32 33					0 234	0.545
33 34	Anaheim Ducks	NHL	803	652	234 1	0.545
34 35	Philadelphia Eagles	NFL NHL	199 793	166 644	1 244	0.545
35 36	Chicago Blackhawks St. Louis Cardinals	MLB	793 1984	644 1673	244 0	0.544 0.543
37	New York Rangers	NHL	813	669	208	0.543
37 38	Baltimore Ravens	NFL	181	153	208	0.543
39	Montreal Canadiens	NFL	798	661	229	0.542
40	Dallas Cowboys	NFL	198	168	0	0.541
40	Minnesota Wild	NFL	579	477	173	0.541
42	Seattle Seahawks	NFL	197	169	1/5	0.541
43	Portland TrailBlazers	NFL	963	826	0	0.538
44	Los Angeles Dodgers	MLB	1953	1706	0	0.538
45		NFL	1955	1700	1	0.530
45 46	Minnesota Vikings Buffalo Sabres	NFL	772	685	230	0.530
46 47	Cleveland Indians	MLB	1922		230	0.526
47		MLB	1922	1733 1737	0	0.526
48 49	Los Angeles/Anaheim/CA Angels Calgary Flames	NHL	1924 754	668	0 232	0.526
49 50	San Francisco Giants	MLB	1917	1742	232 0	0.526
		FILD				

NOTES: This analysis uses NFL rules when calculating winning percentage, counting ties as a half-win and a half-loss. For NHL teams, overtime losses (OTL) and ties from 2001-2004 (the NHL abolished ties in 2005-2006 and instituted a shootout system) are counted as ties when calculating winning percentage. **The Miami Fusion were contracted following the 2001 MLS season.*

HIGHEST WINNING PERCENTAGE AMONG BOSTON-AREA MAJOR PROFESSIONAL SPORTS TEAMS, 1994-PRESENT

(Rankings listed below are each team's overall ranking among the 145 major American pro sports teams)

Records updated through games of December 26, 2016

Rank	Team	Lg.	w	L	T/OTL	Pct.
2	New England Patriots	NFL	254	113	0	0.692
23	Boston Bruins	NHL	826	608	253	0.564
32	Boston Red Sox	MLB	1996	1664	0	0.545
84	Boston Celtics	NBA	885	901	0	0.496
102	New England Revolution	MLS	250	281	132	0.477