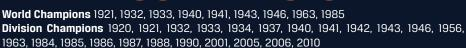




CHICAGO BEARS

FOOTBALL CLUB





2016 REGULAR SEASON SCHEDULE

<u>Date</u>	<u>Opponent</u>	Results
S11	Houston Texans	L 14-23
S19	PHILADELPHIA EAGLES	L 14-29
S25	② Dallas Cowboys	L 17-31
02	DETROIT LIONS	W 17-14
09	② Indianapolis Colts	L 23-29
016	JACKSONVILLE JAGUARS	L 16-17
020	@ Green Bay Packers	L 10-26
031	MINNESOTA VIKINGS	W20-10
N6	BYE WEEK	
N13	② Tampa Bay Buccaneers	L 10-36
N20	New York Giants	L 16-22
N27	TENNESSEE TITANS	L 21-27
D4	SAN FRANCISCO 49ERS	W 26-6
D11	② Detroit Lions	L 17-20
D18	GREEN BAY PACKERS	L 27-30
D24	WASHINGTON REDSKINS	L 21-41
J1	Minnesota Vikings	Noon FOX

FOOTBALL STAFF

Head Coach: John Fox (named 1/16/2015) Record at Chicago: 9-22 (2nd Season) Career Record: 128-111 (15th Season) **Assistant Coaches**

Defensive Coordinator	Vic Fangio
Offensive Coordinator	Dowell Loggains
Special Teams Coordinator	Jeff Rodgers
Defensive Quality Control	Sean Desai
Defensive Backs	Ed Donatell
Running Backs	Stan Drayton
Assistant Defensive Backs	Sam Garnes
Strength and Conditioning	Jason George
Assistant Special Teams	Richard Hightower
Outside Linebackers	Clint Hurtt
Wide Receivers	Curtis Johnson
Offensive Line	Dave Magazu
Offensive Assistant	Kevin Mawae
Offensive Assistant	Ben McDaniels
Asst. Strength and Conditioning.	Pierre Ngo
Asst. Strength and Conditioning.	Rick Perry
Linebackers	Glenn Pires
Quarterbacks	Dave Ragone
Defensive Line	Jay Rodgers
Tight Ends	Frank Smith
Assistant Offensive Line	Ben Wilkerson

Bears Media Relations

VP of Communications: Brandon Faber Media Relations Manager: Jim Christman Media Relations Coordinator: lared Ellerson Communications Assistant: Sharon Lehner Media Relations Seasonal: Aaron Clark Email: First Name.Last Name@Bears.NFL.Net Media Relations Phone Number: 847-295-9657



Chicago Bears (3-12) at Minnesota Vikings (7-8) Sunday, January 1, 2017, Noon CT Minneapolis, MN, U.S. Bank Stadium (UBU Speed Series S5-M)

BEARS END 2016 SEASON AGAINST DIVISION RIVAL, MINNESOTA VIKINGS; **WEEK 17. GAME 16**

THIS WEEK: The Chicago Bears (3-12) travel to Minnesota to take on the Vikings (7-8) in the 2016 season finale at U.S. Bank Stadium on Sunday, January 1. Sunday's game will be the Bears first in the Vikings new stadium since they moved into U.S. Bank Stadium at the beginning of the 2016 season after playing two seasons at the University of Minnesota's TCF Bank Stadium. The Vikings new home is built on the site where the H.H.H. Metrodome stood, a building where the Bears owned a 11-20 record. With a win on Sunday, Chicago will improve to 3-3 vs. NFCN opponents, their best divisional record since 2012 (3-3).

TELEVISION: FOX will televise the game with Dick Stockton calling play-by-play, David Diehl providing analysis and Kristina Pink on the sidelines.

RADIO: Coverage begins at 9a on WBBM Radio (780 AM & 105.9 FM) and across the Bears Radio Network at 9a with Jeff Joniak

CHICAGO

BEARS

(3-11, 2-3 NFCN) Last Game: L, WAS 41-21 Streak. Lost 3 Road: **Points Scored** 17.9 (28) 358.7 (13) Total Off **Rushing Off** 103.5 (19) Passing Off 253.3 (13) Points Allowed 24.1 (19t) Total Def 344.9 (12) **Rushing Def** 121.7 (27) **Passing Def** 223.2 (6)



MINNESOTA

VIKINGS

(7-8, 1-4 NFCN)

Last Game: L, GB 25-38 Streak. Lost 2 Home: 4-3 Points Scored 19.3 (26) Total Off 311.1 (30) **Rushing Off** 72.1 (32) Passing Off 239.1 (18) 19.8 (8) **Points Allowed Total Def** 314.3 (2) **Rushing Def** 101.9 (16) **Passing Def** 212.5 (4) **Turnover Ratio**

providing play-by-play, Tom Thayer with analysis and Zach Zaidman on the sidelines. Bears Spanish radio broadcasts are available on WVIV-FM 93.5/103.1 & WRTO-AM 1220 with Hector Lozano (play-by-play) and Omar

Turnover Ratio

BEARS-VIKINGS SERIES: The Bears and Vikings will meet for the 112th time Sunday with Minnesota holding a 57-52-2 edge in the series which dates back to 1961. In their last meeting, the Bears defeated the Vikings 20-10 at Soldier Field on Halloween.

CHICAGO BEARS MEDIA AVAILABILITY DECEMBER 28 - JANUARY 4

Wednesday, December 28

9:45a.....Head Coach Mike Zimmer conference call 11:00a.....Anthony Barr conference call 11:15a.....Practice open until team activities

Post-practice (media room podium)

Head Coach John Fox Defensive Coordinator Vic Fangio Special Teams Coord. Jeff Rodgers 2-2:45pOpen Locker Room

Thursday, December 29

11:15a.....Practice open until team activities Post-practice (media room podium)

Head Coach John Fox Offensive Coord. Dowell Loggains 2-2:45p Open Locker Room

Friday, December 30

11:15a.....Practice open until team activities

Post-practice (media room podium)

Head Coach John FoxOpen Locker Room

Saturday, December 31

-16 (30t)

No Availability

Sunday, January 1

BEARS at VIKINGS (NOON CT)

Monday, January 2

10:00a......Halas Hall opens to mediaOpen Locker Room 2:00pHalas Hall closed to media

Tuesday, January 3

No Availability

Wednesday, January 4

10:00a......Halas Hall opens to media 11:00a......Pace/Fox available in the media room 2:00pHalas Hall closed to media

- All practices held at Halas Hall unless noted
- Times/availability are subject to change
- All times are CT

2016 MINNESOTA VIKINGS

Team Colors: Purple, Gold and White 9520 Viking Drive, Eden Prairie, MN 55344 Telephone: (952) 828-6500 www.vikings.com

Head Coach: Mike Zimmer (named 1/15/2014) **Career Record:** 25-222 (3rd Season)

Assistant Coaches

CHICAGO BEARS RADIO NETWORK

The Bears Radio Network consists of at least 25 stations across Illinois and the Midwest

Market	Station	Frequency
Chicago	WBBM-AM/WCFS	
Aurora	WBIG-AM	1280
Bloomington	WJBC-AM/FM	1230/93.7
Danville-Savoy	WYXY-FM	99.1
Decatur	WDZ-AM	1050
Galesburg	WLSR-FM	92.7
Gibson City	WGCY-FM	106.3
Carbondale	WXLT-FM	103.5
Kankakee	WVLI-FM	92.7
Peoria	WGLO-FM	95.5
Rochelle	WRHL-AM	1060
Springfield	WFMB-AM	1450
Virginia, IL	WVIL-FM	101.3
Watseka	WIVR-FM	101.7
Burlington, IA	KCPS-AM	1150
Cedar Rapids	WMT-AM	600
Davenport, IA	KJOC-FM	93.5
Des Moines	KPSZ-AM	940
Duburque, IA	KIYX-FM	106.1
Marion, IN	WBAT-AM	1400
Peru, IN	WARU-AM/FM	1600/101.9
South Bend	WTRC-FM	1340
Warsaw, IN	WRSW-AM	1480
Rensselaer, IN	WRIN-AM	1560
-night games on	WLQI-FM 97.7	
Gassville, AK	KRZP-FM	92.7

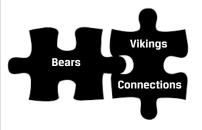
CHICAGO BEARS - MINNESOTA VIKINGS SERIES W-52 L-57 T-2

Last 54 meetings...

(Full list on Pg. 444 of Bears 2016 Media Guide)

1990 –	BEARS, 19-16 (S);		Vikings, 48-22 (M) sn		Vikings, 20-13 (M) mnf
	Vikings, 41-13 (M)	1999 —	BEARS, 24-22 (M);	2008 –	BEARS, 48-41 (S);
1991 —	BEARS, 10-6 (S);		Vikings, 27-24 (S) +		Vikings, 34-14 (M) mnf
	BEARS, 34-17 (M) mnf	2000 –	Vikings, 30-27 (M);	2009 –	Vikings, 36-10 (M);
1992 –	Vikings, 21-20 (M);		Vikings, 28-16 (S)		BEARS, 36-30 (S) + mnf
	Vikings, 38-10 (S) mnf	2001 –	BEARS, 17-10 (S);	2010 –	BEARS, 27-13 (S);
1993 —	Vikings, 10-7 (M);		BEARS, 13-6 (M)		BEARS, 40-14 (TCF) mnf
	Vikings, 19-12 (S) mnf	2002 –	BEARS, 27-23 (IL);	2011 –	BEARS, 39-10 (S);
1994 –	Vikings, 42-14 (S);		Vikings, 25-7 (M)		BEARS, 17-13 (M)
	Vikings, 33-27 (M)+thu;	2003 –	Vikings, 24-13 (M);	2012 –	BEARS, 28-10 (S);
	BEARS, 35-18 (M) FR		BEARS, 13-10 (S)		Vikings, 21-14 (M)
1995 —	BEARS, 31-14 (S);	2004 –	Vikings, 27-22 (M);	2013 –	BEARS, 31-30 (S);
	BEARS, 14-6 (M) mnf		BEARS, 24-14 (S)		Vikings, 23-20 (M) +
1996 —	Vikings, 20-14 (S);	2005 –	BEARS, 28-3 (S);	2014 –	BEARS, 21-13 (S);
	BEARS, 15-13 (M) mnf		Vikings, 34-10 (M)		Vikings, 13-9 (TCF)
1997 —	Vikings, 27-24 (S);	2006 –	BEARS, 19-16 (M);	2015 –	Vikings, 23-20 (S);
	Vikings, 29-22 (M)		BEARS, 23-13 (S)		Vikings, 38-17 (TCF)
1998 —	Vikings, 31-28 (S);	2007 –	Vikings 34-31 (S);	2016 –	BEARS, 20-10 (S);
		I		I	

KEY: MN: Metropolitan Stadium; W: Wrigley Field; S - Soldier Field; M - Metrodome; IL - Memorial Stadium; Univ. of Illinois, TCF - TCF Bank Stadium; Univ. of Minnesota, + Overtime, mnf - Monday Night Football; sn - Sunday night; thu - Thursday Night; FR - First Round



Vikings with connections to Illinois: -Head Coach Mike Zimmer played collegiately at Illinois State from 1974-77 and special teams coordinator Mike Priefer coached defensive tackles and special teams at Northern Illinois from 2000-01.

-WR Laquon Treadwell played collegiately at Crete-Monee High School.

Bears who are former Vikings:

-TE MyCole Pruitt was drafted in the 5th round (143rd overall) by the Vikings in the 2015 draft. He spent the 2015 season and 2 games in 2016 in Minnesota, appearaing in 19 games (3 starts) and recording 11 receptions for 96 yards.

College Connections:

-Vikings OL Willie Beavers and Bears WR Daniel Braverman were teammates at Western Michigan.

-Vikings LB Audie Cole and Bears LB Willie Young were teammates at NC State.

-Vikings C Nick Easton and Bears TE Ben Braunecker were teammates at Harvard.

-Vikings players Rhett Ellison and Everson Griffen were teammates with Bears OB Matt Barkley at USC.

-Vikings K Kai Forbath and Bears TE Logan Paulsen were teammates at UCLA.

- -Vikings DE Toby Johnson and Bears LB Leonard Floyd were teammates at Georgia.
- -Vikings DT Linval Joseph and Bears DL CJ Wilson were teammates at East Carolina.
- -Vikings CB Xavier Rhodes and Bears LB Christian Jones were teammates at Florida State.
- -Vikings DE Justin Trattou and Bears WR Deonte Thompson were teammates at Florida.
- -Vikings CB Trae Waynes and Bears RB Jeremy Langford were teammates at Michigan State. $\label{eq:cbc} % \begin{subarray}{l} \end{subarray} % \begin{subarray$

Coaching Connections:

-From 2004-06, Bears defensive backs coach Ed Donatell was the defensive coordinator for the Atlanta Falcons while Vikings wide receivers coach George Stewart held his same position.

-From 2005-07, Bears linebackers coach Glenn Pires was the assistant linebackers coach for the Miami Dolphins while Vikings defensive coordinator George Edwards was the linebackers coach.

-From 2012-13, Bears offensive coordinator Dowell Loggains was the offensive coordinator for the Tennessee Titans while Vikings assistant defensive backs coach Jonathan Gannon was the defensive quality control coach. Vikings defensive backs coach Jerry Gray was also on that staff as the defensice coordinator.

2016 NFC NORTH STANDINGS

Regular Season Standings

Team	W	L	Pct.	Div	Streak
Detroit	9	5	.643	3-2	Lost 1
Green Bay	9	6	.600	4-1	Won 5
Minnesota	7	8	.467	1-4	Lost 2
CHICAGO	3	12	.200	2-3	Lost 3

WEEK 17

Sunday, January 1, 2017
New Orleans at Atlanta Noon
Baltimore at Cincinnati Noon
Jacksonville at Indianapolis Noon
New England at Miami Noon
Chicago at Minnesota Noon
Buffalo at N.Y. Jets Noor
Dallas at Philadelphia Noon
Cleveland at Pittsburgh Noor
Carolina at Tampa Bay Noon
Houston at Tennessee Noon
N.Y. Giants at Washington Noon
Oakland at Denver 3:25p
Arizona at Los Angeles 3:25p
Kansas City at San Diego 3:25p
Seattle at San Francisco 3:25p
Green Bay at Detroit7:30r

BEARS OUTREACH

Chicago Bears, Leo Catholic High School and The Chicago Police Department's 6th District Partner for Community Holiday Celebration to Benefit Chicago Public Schools in Auburn Gresham Neighborhood: Members of the Bears organization, including several players, Leo Catholic High School student and staff volunteers, and Chicago Police Department's 6th District personnel attended a Holiday party on Monday, December 19 for families from the Auburn Gresham neighborhood attending Chicago Public Schools.

BEARS ALL-TIME PLAYERS OF THE WEEK

Bears DE Akiem Hicks was named NFC Defensive Player of the Week following the Bears win over San Francisco (12/4). Hicks recorded 10 tackles, two sacks, two QB hits and two TFLs while the Bears defense limited the 49ers to six net yards passing while collecting six sacks. Hicks is the second Bears player to be named POW in 2016 (Jordan Howard, Week 8), complete list below:

seco	nd B	Bears player to be	named	l POW in 2016 (
YEAR	wĸ	PLAYER	POS	CATEGORY
1984	1	Fencik, Gary		
1984	2	Payton, Walter		
1984	10	Dent, Richard		
1984	16	McMichael, Steve		
1985	1	McMahon, Jim	QB	.Offense
1985	2	Singletary, Mike	LB	.Defense
1985	9	Payton, Walter	RB	.Offense
1985	11	Wilson, Otis	LB	.Defense
1986	2	Payton, Walter	RB	.Offense
1986	16	Wilson, Otis	LB	.Defense
1987	5	McInerney, Sean	DE	.Defense
1987	12	Harris, Al	DE	.Defense
1987	16	Dent, Richard		I
1988	1	Anderson, Neal		
1988	11	Jackson, Vestee		
1989	1	Hampton, Dan		
1989	4	Tomczak, Mike		
1990	3	Dent, Richard		
1990	8	Offensive Line		
1990	9	Carrier, Mark		
1990	10	Dent, Richard		
1990	11	Singletary, Mike		
1991	2	Roper, John		
1991	16	Dent, Richard		
1993	6	Dent, Richard		
1993	13	Armstrong, Trace		
1993	14	Jones, Dante		
1994	13	Butler, Kevin		
1995	8	Butler, Kevin		
1996	5	Jaeger, Jeff		
1997	9	Jaeger, Jeff		
1998	5	Flanigan, Jim		
1998	7	Jaeger, Jeff		
1999 1999	5 9	Minter, Barry Robinson, Bryan		
1999	9 15	Robinson, Marcus.		
2000	17	McQuarters, R.W		
2000	17	Edinger, Paul		
2001	4	Urlacher, Brian		
2001	7	Matthews, Shane		
2001	8	Brown, Mike	-	I
2001	12	Brown. Mike		I
2001	14	Thomas, Anthony		
2001	15	Urlacher, Brian		
2002	2	Urlacher, Brian		
2003	5	Edinger, Paul		
2003	8	Azumah, Jerry	KR	Special Teams
2003	12	Edinger, Paul	K	Special Teams
2004	2	Urlacher, Brian	LB	.Defense
2004	8	Urlacher, Brian	LB	.Defense
2004	9	Brown, Alex	DE	.Defense
2005	2	Wade, Bobby		
2005	8	Tillman, Charles		
2005	9	Gould, Robbie		
2005	10	Vasher, Nathan		
2005	11	Vasher, Nathan		
2005	12	Brown, Alex		
2005	15	Berrian, Bernard		
2006	2	Harris, Tommie		
2006	4	Harris, Tommie		
2006	10	Hester, Devin		
2006	13	Hester, Devin		
2006	14	Hester, Devin	PK-KR.	. speciai leams

YEAR	wĸ	PLAYER	POS	CATEGORY
2006	15	Grossman, Rex	QB	.Offense
2006	16	Gould, Robbie	K	.Special Teams
2007	2	Hester, Devin	PR-KR	.Special Teams
2007	6	Hester, Devin	PR-KR	.Special Teams
2007	7	Griese, Brian	QB	.Offense
2007	12	Hester, Devin	PR-KR	.Special Teams
2007	16	Maynard, Brad		
2007	17	Hester, Devin	PR-KR	.Special Teams
2008	1	Ogunleye, Adewale	.DE	.Defense
2008	7	Bowman, Zackary	S	.Special Teams
2008	15	Manning, Danieal	KR-S	.Special Teams
2009	3	Briggs, Lance		
2009	4	Knox, Johnny	KR-WF	Special Teams
2009	16	Cutler, Jay	-	
2010	1	Forte, Matt	RB	.Offense
2010	10	Hester, Devin		
2010	11	Peppers, Julius		
2010	12	Cutler, Jay		
2010	15	Hester, Devin		
2011	1	Urlacher, Brian		
2011	4	Hester, Devin		
2011	6	Hester, Devin		
2011	7	Briggs, Lance		
2011	10	Hester, Devin		
2012	5	Tillman, Charles		
2012	7	Tillman, Charles		
2012	9	Urlacher, Brian		
2012	9	McManis, Sherrick		
2012	16	Peppers, Julius		
2013	2	Hester, Devin		
2013	9	McClellin, Shea		
2013	14	McCown, Josh	-	
2014	2	Fuller, Kyle		
2015	4	Gould, Robbie		•
2016	8	Howard, Jordan		
2016	13	Hicks, Akiem	. DT	. Defense



BEARS NOTES

DEFENSIVE IMPROVEMENT

The Bears have shown improvement in a number of defensive categories in their second season under defensive coordinator Vic Fangio, among them are total defense (14th to 12th) and sacks per pass attempt (12th to 5th). Below are the Bears rankings in key defensive categories over the past four seasons.

	TYds/G	RYds/G	PYds/G	Sack/PP	1D/Gm	Pts/Gm
2013	394.6 (30)	161.4 (32)	233.1 (15)	6.11 (26)	22.1 (28t)	29.9 (30t)
2014	377.1 (30)	112.7 (17)	264.4 (30)	7.12 (16)	20.3 (20)	27.6 (31)
2015	345.4 (14)	120.9 (22t)	224.6 (4)	6.84 (12)	19.2 (10t)	24.8 (20)
2016	344.9 (12)	121.7 (27)	223.2 (6)	7.46 (5)	20.1 (13)	24.1 (19t)

BEARS RANK 2ND IN THE NFL IN YARDS AFTER CATCH ALLOWED

The Bears defense has allowed an average of 4.2 YAC, 2nd fewest in the NFL.

	Team	YAC/Rec
1	NE	4.1
2	СНІ	4.2
3	DAL	4.6
4	SEA	4.8
5	DEN	4.9

EXPLOSIVE OFFENSE

The Bears offense has recorded 216 plays of 10+ yards which ranks 5th in the NEI

	Team	Big Runs	Big Rush TDs	Big Passes	Big Pass TDs	Big Plays	Big Play TDs
1	ATL	49	5	182	20	231	25
2	ARI	46	5	183	10	229	15
3	TB	31	1	190	16	221	17
4	WAS	44	6	175	17	219	23
5	СНІ	47	0	169	9	216	9

BEARS RANK 8TH IN THE NFL IN RUSHING YARDS PER ATTEMPT

The Bears offense ranks 8th in the league in rushing yards per attempt (4.52). They finished last season ranked 19th (3.96).

	Team	RYPA
1	BUF	5.52
2	DAL	4.83
3	CLE	4.67
4	TEN	4.66
5	SF	4.58
6	MIA	4.58
7	WAS	4.56
8	ARI	4.49
8	CHI	4.52
9	GB	4.51
10	ATL	4.36

BEARS AT NEW STADIUMS

On Sunday, the Bears travel to Minnesota to take on the Vikings at U.S. Bank Stadium for the first time. Chicago owns a 4-1 record in their first game at stadiums that have opened since 2006.

Stadium	Орр	Date	Result
University of Phoenix Stadium	ARI	10/16/06	W, 24-3
Lucas Oil Stadium	IND	9/7/08	W, 29-13
AT&T Stadium	DAL	9/19/10	W, 27-20
MetLife Stadium	NYG	10/3/10	L, 3-17
Levi's Stadium	SF	9/14/14	W, 28-20
U.S. Bank Stadium	MIN	1/1/17	555

BEARS WIN AT LEAST ONE GAME WITH THREE DIFFERENT OBS

QB Matt Barkley is the third Bears QB to record a victory this season (Brian Hoyer, 10/2 vs. DET; Jay Cutler, 10/31 vs. MIN; Matt Barkley, 12/4 vs. SF). The last time the Bears had three different starting QBs win a game in a single season was in 2007 (Kyle Orton, Brian Griese and Rex Grossman).

BEARS ONE OF TWO TEAMS WITH THREE PLAYERS WITH 7+ SACKS

The Chicago Bears and Minnesota Vikings are the only two teams in the NFL with at least three players tallying 7+ sacks.

Player	Team	Sacks
Danielle Hunter	MIN	12
Everson Griffen	MIN	8
Willie Young	CHI	7.5
Leonard Floyd	CHI	7
Akiem Hicks	CHI	7
Brian Robison	MIN	7



BEARS ARE THE ONLY TEAM IN THE NFL TO HAVE TWO ROOKIES RECORD DEFENSIVE TDs

The Bears are the only team in the league this season to have two rookies record scores on defense.

Player	Date	Орр	TDs
Leonard Floyd	10/20	at GB	1
Cre'Von LeBlanc	12/11	at DFT	1

BEARS ON PACE FOR 217 1ST DOWNS PASSING

The Bears are on pace for 217 1st downs passing which would rank 1st in Bears annals. Chicago currently has 203.

	1stDwns	Season
1	215	2013
2t	203	1999
2t	203	2016

BEARS ON PACE FOR 4,084 NET PASSING YARDS

The Bears are on pace for 4,084 net passing yards which would rank 3rd in franchise history. Chicago currently has 3,829 and would need 308 net passing yards to move into 2nd all time.

	NetYds	Seasor
1	4,281	2013
2	4,136	1999
3	3 829	2016



BEARS NOTES

HOWARD ON PACE TO SET BEARS ROOKIE SEASON RUSH RECORD

With 1,178 yards through Week 16, RB Jordan Howard is on pace for 1,262 rushing yards which would set a new Bears record for most rushing yards by a rookie in a single season. He needs 61 yards to pass Matt Forte and become the Bears rookie season rushing record holder.

Player	GP	GS	Att	Yds	Avg	TDs
Matt Forte	16	16	316	1,238	3.9	8
Anthony Thomas	14	10	278	1,183	4.3	7
Jordan Howard	14	12	229	1.178	5.1	6

HOWARD WITH SIX 100+ YARD RUSHING GAMES

RB Jordan Howard posted his 6th 100-yard rushing performance this season when he tallied 119 rushing yards on 18 attempts vs. WAS (12/24). He is the first Bears rookie running back to rush for six 100-yard games in his rookie season.

Opponent	Date	Yards
vs. DET	10/2	111
at IND	10/9	118
vs. MIN	10/31	153
at TB	11/13	100
vs. SF	12/4	117
vs. WAS	12/24	119

HOWARD REACHES 1,000 YARDS

RB Jordan Howard's 90 yard effort vs. GB (12/18) helped him eclipse the 1,000 yard mark this season. He owns 1,178 yards on 229 attempts and 6 TDs in 14 games this season. He is the 5th rookie in franchise history to reach 1,000 yards rushing (Forte, 2008; Thomas, 2001; Salaam, 1995; Feathers, 1934) and the second youngest in team history (since at least 1956).

Bears 1,000 Yard Rushers by Age

Rashaan Salaam	21 years, 2 months, 16 days
Jordan Howard	22 years, 1 month, 16 days
Walter Payton	22 years, 3 months, 20 days
Matt Forte	22 years, 11 months, 30 days

HOWARD TIED FOR 3RD FASTEST BEAR TO REACH 1.000 YARDS

RB Jordan Howard reached 1,000 yards rushing in 13 career games, which is tied for 3rd fastest in Bears history. Gale Sayers reached that feat in his 16th game and Walter Payton in his 17th game.

	Player	Games
1	Beattie Feathers	11
2	Matt Forte	12
3t	Anthony Thomas	13
3t	Jordan Howard	13

HOWARD TALLIES 3 RUSHING TOUCHDOWNS

RB Jordan Howard's 3 rushing TDs vs. SF (12/4) ranks tied for second most by a Bears rookie in a single game in franchise history. Gale Sayers rushed for 4 TDs vs. SF (12/12/65).



HOWARD 7TH IN THE NFL RUSH YARDS

RB Jordan Howard ranks 7th in the league in rushing yards with 1,178.

	Player	Team	Yards
1	Ezekiel Elliott	DAL	1,631
2	Le'Veon Bell	PIT	1,268
3	DeMarco Murray	TEN	1,266
4	LeSean McCoy	BUF	1,257
5	David Johnson	ARI	1,233
6	Jay Ajayi	MIA	1,213
7	Jordan Howard	СНІ	1,178
8	LeGarrette Blount	NE	1,110
6	Lamar Miller	HOU	1,073
10	Melvin Gordon	SD	997

HOWARD RANKS 4TH IN THE NFL IN RUSH YARDS SINCE WEEK 4

Since becoming the Bears starting RB in Week 4, Jordan Howard has rushed for 1,111 yards which ranks 4th in the NFL in that time frame.

	Player	Team	Yards
1	Ezekiel Elliott	DAL	1,357
2	Le'Veon Bell	PIT	1,268
3	Jay Ajayi	MIA	1,171
4	Jordan Howard	CHI	1,111
5	LeSean McCov	BuF	1.030

HOWARD 2ND AMONG ROOKIES IN RUSH YARDS

RB Jordan Howard ranks 2nd among NFL rookies in rush yards with 1,059 yards on the ground.

	Player	Team	Yards
1	Ezekiel Elliott	DAL	1,631
2	Jordan Howard	СНІ	1,178
3	Robert Kelley	WAS	671
4	Devontae Booker	DEN	555
5	Jalen Richard	OAK	488

HOWARD 3RD AMONG ROOKIES IN YARDS PER CARRY

RB Jordan Howard has carried the ball 229 times for 1,178 yards (5.1 avg), checking in at 3rd among rookie RBs in ypc (minimum 70 carries).

	Player	Team	Att	Yards	YPC
1	Jalen Richard	OAK	80	488	6.1
2	DeAndre Washington	OAK	80	424	5.3
3	Jordan Howard	CHI	229	1,178	5.1
4	Ezekiel Elliott	DAL	322	1,631	5.1
5	Robert Kellev	WAS	95	425	4.5

HOWARD 2ND AMONG ROOKIES IN YARDS FROM SCRIMMAGE

RB Jordan Howard has totaled 1,476 yards from scrimmage (1,178 rushing and 298 receiving), which ranks 2nd among rookie RBs.

	Player	Team	RshYds	RecYards	YScm
1	Ezekiel Elliott	DAL	1,631	363	1,994
2	Jordan Howard	CHI	1,178	298	1,476
3	Devontae Booker	DEN	555	213	768
4	Robert Kelley	WAS	671	82	753
5	Jalen Richard	OAK	488	199	687

BEARS NOTES

BARKLEY RANKS 3RD IN FRANCHISE HISTORY IN SINGLE-GAME PASS ATTEMPTS

QB Matt Barkley attempted 54 passes vs. TEN (11/27), which ranks 3rd all-time in Bears single-game history.

	Date	Орр	Player	Attempts
1	11/16/97	vs. NYJ	Erik Kramer	60
2	10/25/64	at WAS	Bill Wade	57
3	11/27/16	vs. TEN	Matt Barkley	54
4t	11/12/09	at SF	Jay Cutler	52
4t	9/30/07	at DET	Brian Griese	52
4t	10/23/49	at NYG	Johnny Lujack	52

FLOYD FIRST BEARS ROOKIE TO SCORE A DEFENSIVE TD SINCE 2013

LB Leonard Floyd scored a TD off a fumble recovery at GB (10/20). He is the first Bears rookie to score a defensive TD since David Bass did so against BAL (11/17/13).

BEARS DEFENSIVE ROOKIE SCORES (since 1960)

Player	Орр	Date
Virgil Livers	NO	12/21/75
Todd Bell	DET	11/22/81
Myron Baker	TB	9/26/93
Michael Lowery	STL	12/08/96
Mike Brown	NO	10/8/00
Lance Briggs	GB	12/7/03
Zack Bowman	MIN	10/19/08
David Bass	BAL	11/17/13
Leonard Floyd	GB	10/20/16
Cre'Von LeBlanc	DET	12/11/16

FLOYD MULTI-SACK GAMES

LB Leonard Floyd owns 3 career multi-sack games: 2 vs. SF (12/4), 2 at GB (10/20) and 1.5 at TB (11/13).

Date	Орр	Sacks
12/4	vs. SF	2
10/20	at GB	2
11/13	at TB	1.5



FLOYD RANKS TIED FOR 2ND AMONG ROOKIES IN SACKS

LB Leonard Floyd owns 7.0 sacks which ranks 2nd among all rookies.

	Player	Team	Sacks
1	Joey Bosa	SD	7.5
2t	Leonard Floyd	CHI	7.0
2t	Yannick Ngakoue	JAX	7.0
4t	DeForest Buckner	SF	6.0
4t	Emmanual Ogbah CLE	6.0	

FLOYD RANKS 3RD IN SACKS BY A BEARS ROOKIE

LB Leonard Floyd's 7.0 sacks rank 3rd among Bears rookies (since sacks became an official stat in 1982).

	Player	Year	Games	Sacks
1	Mark Anderson	2006	16	12.0
2	Brian Urlacher	2000	16	8.0
3	Leonard Floyd	2016	11	7.0
4	Sean McInerney	1987	3	6.5
5	Trace Armstrong	1989	15	5.0

YOUNG MULTI-SACK PERFORMANCES

LB Willie Young tallied a career-high 3 sacks at IND (10/9) and 2 sacks vs. JAX (10/16), giving him 5 multi-sack games in his career, all with the Bears.

Date	Орр	Sacks
10/9/16	at IND	3
9/14/14	at SF	2
10/12/14	at ATL	2
10/16/16	vs. JAX	2
12/6/15	vs. SF	1.5

ACHO WALTER PAYTON MAN OF THE YEAR NOMINEE

LB Sam Acho was announced as the Bears 2016 Walter Payton NFL Man of the Year nominee. The Walter Payton NFL Man of the Year Award presented by Nationwide is the only NFL award which recognizes a player for his community service activities as well as his excellence on the field. The award, which was established in 1970 and renamed in 1999 after the late Hall of Fame Chicago Bears running back, Walter Payton, is considered the league's most prestigious honor. Each team nominates one player who has had a significant positive impact on his community to be considered for the national award.



HOMETOWN BREAKDOWN



Florida (10)

Josh Bellamy Daniel Braverman Deon Bush Christian Jones Cre'Von LeBlanc Pernell McPhee Pat O'Donnell Josh Sitton **Deonte Thompson** Willie Young

St. Petersburg

Winter Park

Palm Beach

Lake Worth

Pensacola

Belle Glade

Salinas

Oakland

Dallas

Cypress

Lancaster

Wilmington

Bellhaven

Shelby

Waco

Elk Grove

Northridge

Long Beach

Missouri City

Corpus Christi

Newport Beach

Palm Beach Gardens

Pahokee

Miami

Miami

California (6)

Matt Barkley **David Fales** Akiem Hicks Charles Leno, Jr. Logan Paulsen John Timu

Texas (6)

Sam Acho **Bralon Addison** Jonathan Anderson Bryce Callahan Jerrell Freeman **Demontre Hust**

North Carolina (3)

Connor Barth Jonathan Bullard CJ Wilson

Virginia (3)

Windsor Daniel Brown DeAndre Houston-Carson Woodford **Bobby Massie** Lynchburg Alabama (2)

Jordan Howard Matt McCants

Georgia (2)

Cornelius Washington

Illinois (2)

Sherrick McManis Cameron Meredith

Indiana (2)

Ben Braunecker MyCole Pruitt

Pennsylvania (2)

Eric Kush Nick Kwiatkoski

Other States (13)

Adrian Amos Johnthan Banks Ka'Deem Carey Deiondre' Hall Alshon Jeffery Harold Jones-Quartey Jeremy Langford Ted Larsen Tracy Porter Chris Prosinski Patrick Scales Mitch Unrein Cody Whitehair

Other Territories (1)

Paul Lasike Auckland, New Zealand

Leonard Floyd

Atlanta Hephzibah

Peoria Westchester

> Ferdinand, IN South Bend

Birmingham

Mobile

Bridgeville **Bethel Park**

Wichita, KS

Buffalo, WY

Louisville, KY Eaton, CO

Kearney, NE

Port Allen, LA

BEARS TENURE 1.....26 players 216 players Baltimore, MD 3.....6 players Maben, MS 4.....2 players Tuscon, AZ 5.....2 players Blue Springs, MO St. Matthews, S.C. Columbus, OH Wayne, MI

EXPERIENCE

AGE

DRAFT ROUND

1st	1 player
2nd	4 players
3rd	2 players
4th	10 players
5th	5 players
6th	7 players
7th	4 players
Undrafted	19 players

ROSTER BREAKDOWN BY...

21-2312 players

24-26.....18 players

27-2917 players

30+5 players

R-1.....12 players

2-319 players

4-5 9 players

6-7.....8 players

8-9.....4 players

QUARTERBACKS

<u>Matt Barkley (NFL Career):</u> In his 4th NFL season, completing 149-of-252 passes for 1,786 yards with 8 TDs and 16 interceptions in 10 games (5 starts) with the Philadelphia Eagles (2013-15), Arizona Cardinals (2016) and Chicago Bears (2016)

• Completed 30-of-50 pass attempts for 300 yards and 4 interceptions in 4 games with the Eagles (2013-14)

(2016 Season):

- Completed 119/202 pass attempts for 1,486 yards, 8 TDs and 12 INTs
- Promoted to the Bears active roster 9/22
- Made first career start vs. TEN (11/27)
- Threw his first career TD pass vs. TEN (11/27)
- His 54 pass attempts vs. TEN (11/27) rank 3rd in Bears single-game history
- Threw for a career-high 362 yards vs. GB (12/18)
- Did not play games 3-6

<u>David Fales (NFL Career):</u> In his 3rd NFL season, without appearing in a regular season game with the Chicago Bears (2014-16). Also spent time on the Bears (2014-15) and Baltimore Ravens (2016) practice squads.

(2016 Season):

Signed to the Bears active roster from the Baltimore Ravens practice squad on 11/23

RUNNING BACKS

<u>Bralon Addison (NFL Career):</u> In his 1st professional season after entering the NFL as an undrafted free agent with the Denver Broncos

(College): Appeared in 39 games with 24 starts, totaling 146 catches for 1,937 yards (13.3 avg) with 20 TDs at Oregon. Added 2 rushing Tds and 3 PR TDs.

(2016 Season):

- Appeared in 1 game, tallying 1 punt return for 3 yards and 1 kickoff return for 18 yards
- Signed to the Bears practice squad 12/5
- Signed to the Bears active roster 12/20

<u>Ka'Deem Carey (NFL Career):</u> In his 3rd NFL season appearing in 37 games (1 start), posting 111 carries for 443 yards (4.0 ypc) and 2 TDs

- Added 13 receptions for 131 yards (10.1 ypr) and 1 TD
- On special teams, owns 4 kickoff returns for 76 yards
- Selected by Chicago in the fourth round (117th overall) of the 2014 NFL Draft

- Rushed 32 times 126 125 yards (3.9 avg)
- Added 5 catches for 55 yards (11.0 avg)
- Returned 2 kickoffs for 38 yards
- Inactive with a hamstring injury vs. DET (10/2)

<u>Jordan Howard (NFL Career):</u> In his 1st professional season after being selected by the Chicago Bears in the 5th round (150th overall) of the 2016 NFL Draft

(College): Appeared in 32 career games over three seasons with UAB (2013-14) and Indiana (2015), compiling 3,681 rushing yards on 647 attempts (5.7avg) and 24 rushing touchdowns, with 24 receptions for 261 yards (10.9) and 3 receiving touchdowns

- Earned first team all-Big Ten (2015), first team all-CUSA (2014) and CUSA all-Freshman team (2013) honors
- Set UAB's single-season rushing yards record in the football program's final season (2014) with 1,587 yards

(2016 Season):

- Owns 1,178 rush yards on 229 attempts (5.1 avg) and 6 TDs
- Added 29 receptions for 289 yards (10.3 avg) and 1 TD
- First rookies in Bears history to rush for 100+ yards in 6 contests
- Became the first Bears rookie to rush for 100+ yards in his first two starts (111 vs. DET 10/2; 118 at IND 10/9)
- Posted a career-high 153 yards on the ground vs. MIN (10/31)
- Scored 3 TDs vs. SF (12/4) which ranks tied for second most by a Bears rookie in a game
- Ranks 7th in the NFL in rush yards
- Ranks 2nd among rookies in rush yards (Ezekiel Elliott, 1,631)
- Ranks 3rd among rookie RBs in YPC (minimum of 70 attempts) (Jalen Richard, 6.1; DeAndre Washington, 5.3)
- Ranks 2nd among rookie RBs in yards from scrimmage (Ezekiel Elliott, 1,994)
- Week 8 NFC Offensive Player of the Week
- Week 8 FedEx Ground Player of the Week award Winner
- Wore cleats to support the Pulmonary Fibrosis Foundation Week 13 as part of the NFL's My Cleats initiative

<u>Jeremy Langford (NFL Career):</u> In his 2nd professional season appearing in 27 games (5 starts), rushing 200 times for 711 yards (3.6 avg) and 10 TDs

- Added 38 catches for 380 yards (10.0 avg) and 1 TD
- Selected by Chicago in the 4th round (106th overall) of the 2015 NFL Draft

(2016 Season):

- Owns 174 rush yards on 52 attempts (3.3 avg) and 4 TDs
- Added 16 receptions for 101 yards (6.3 avg)
- Left the game at DAL (9/25) early with an ankle injury
- Inactive with an ankle injury games 4-7

<u>Paul Lasike (NFL Career):</u> In his 1st professional season appearing in 10 games (3 starts), rushing 3 times for 8 yards

Added 1 catch for 3 yards

(2016 Season):

Gained 8 yards on 3 rush attempts and 3 yards on 1 reception in 10 games (3 starts)

WIDE RECEIVERS

<u>Joshua Bellamy (NFL Career):</u> In his 5th NFL season, appearing in 43 games (5 starts) with Kansas City (2012), Washington (2013) and Chicago (2014-16), hauling in 38 receptions for 506 yards (13.3 avg) and 3 touchdowns.

- Has 6 kickoff returns for 128 yards (21.3 ypr), 17 special teams tackles and 1 opponent fumble recovery on a muffed punt
- Rushed 2 times for 19 yards

(2016 Season):

- Started 2-of-15 games, posting 19 catches for 282 yards (14.8 avg) and 1 TD
- Added 2 rushes for 19 yards on offense and 4 STTs
- Posted a career-high 93 receiving yards vs. SF (12/4)
- Scored his first TD of the season vs. GB (12/18)

<u>Daniel Braverman (NFL Career):</u> In his rookie season after being selected by the Chicago Bears in the 7th round (230th overall) of the 2016 NFL Draft

(College): Started 27-of-37 games over three seasons at Western Michigan (2012, '14-15), hauling in 213 passes for 2,509 yards (11.8 avg) and 19 touchdowns

- Added 76 yards on 12 rush attempts (6.3 avg)
- On special teams, posted 24 punt returns for 109 yards (4.5 avg) and 15 kickoff returns for 312 yards (20.8 avg)

(2016 Season):

- Appeared as a sub games 12-14
- Signed to the active roster 11/29

Alshon Jeffery (NFL Career): In his 5th NFL season, hauling in 303 receptions for 4,539 yards (15.0 ypc) and 26 TDs.

- Ranks 3rd in Bears annals in receiving yards
- Has 13 career 100-yard receiving games rank 5th most in franchise history
- Has added 138 rushing yards on 22 carries (6.3 ypc)
- Earned first Pro Bowl nod and named PFWA's Most Improved Player after 2013 season.
- Finished with 1,421 receiving yards in 2013 (2nd most in single-season franchise history) and 1,133 receiving yards in 2014 (8th most).
- Had compiled 2 consecutive 1,000-yard receiving season ('13-14) becoming 4th Bears player to accomplish that feat: (M. Booker '01 &'02, C. Conway '95 & '96 and B. Marshall '12 & '13) and 5th Bears player with multiple 1,000-yard receiving seasons (H. Hill '54 & '56)

- Owns 811 receiving yards on 51 catches (15.6 avg) and 2 TDs
- Named team captain for the first time in his career
- Missed four games due to suspension

<u>Cameron Meredith (NFL Career)</u>: In his 2nd season, posting 73 receptions for 947 yards (13.0 avg) and 4 TDs in 24 games (9 starts) after signing as an undrafted free agent with the Bears out of Illinois State (2016 Season):

- Leads the Bears with 62 catches for 827 yards (13.1 avg) and 4 TDs in 13 games (9 starts)
- Inactive games 1-2
- Led the team in receptions (11) and receiving yards (113) vs. JAX (10/16), also led the Bears in those categories at IND (10/9). Posted 20 catches for 243 yards (12.2 avg) in those two contests.
- Caught 1 TD pass from three different QBs (Brian Hoyer, Jay Cutler and Matt Barkley)

<u>Deonte Thompson (NFL Career):</u> In his 5th NFL season, appearing in 36 games (5 starts) with Baltimore (2012-13), Buffalo (2014) and Chicago (2015), grabbing 39 receptions for 477 yards (12.2 ypr) and 2 TDs

• Added 68 kickoff returns for 1,696 yards (24.9ypr)

(2016 Season):

- Owns 32 kickoff returns for 697 yards (21.8 avg) and 22 catches for 249 yards (11.3 avg) and 2
 TDs in 15 games (5 starts)
- Scored his first career TD vs. TEN (11/27)
- Tallied his first career STT vs. SF (12/4)
- Posted his first career 100-yard receiving game when he posted a career-high 110 yards vs. GB (12/18)

TIGHT ENDS

Ben Braunecker (NFL Career): In his rookie season after signing with the Bears as an undrafted free agent out of Harvard

(College): Registered 68 receptions for 1,168 (17.2 avg) and 10 touchdowns in 25 games over four seasons at Harvard (2012-15)

(2016 Season):

- Appeared in 12 games with 2 starts, totaling 4 catches for 41 yards
- Added 4 STTs
- Signed to the active roster 10/1

<u>Daniel Brown (NFL Career):</u> In his 2nd NFL season, posting 20 receptions for 170 yards (8.5 ypr) and 1 TD in 13 games (3 starts) with the Baltimore Ravens (2015-16) and Chicago Bears (2016)

(2016 Season):

- Owns 14 receptions for 106 yards (7.6 avg) and 1 TD
- Scored his first career TD vs. TEN (11/27)
- Appeared in 2 games with BAL
- Acquired off waivers by the Bears 10/24
- Inactive games 8-10

<u>Logan Paulsen (NFL Career):</u> In his 7th professional season, appearing in 90 games with 54 starts for the Washington Redskins (2010-15) and Chicago Bears (2016), recording 82 receptions for 816 yards (10.0 avg) and 6 TDs

- Owns 3 catches for 15 yards (5.0 avg) in 13 games with 11 starts
- Adds 1 STT

OFFENSIVE LINE

<u>Eric Kush (NFL Career):</u> In his 3rd professional season, appearing in 17 games with 5 starts for the Kansas City Chiefs (2013), St. Louis Rams (2015) and Chicago Bears (2016)

(2016 Season):

- Inactive games 1-6, 9
- Started at LG games 7-8, 11-12
- Appeared as a sub at LG game 10

<u>Ted Larsen (NFL Career)</u>: In his 7th NFL season, starting 64-of-101 career contests for the Tampa Bay Buccaneers (2010-13), Arizona Cardinals (2014-15) and Chicago Bears (2016)

• Started 34 games at left guard, 20 games at right guard and 10 games at center during his NFL career in the regular season

(2016 Season):

Started 7-of-15 games at RG

<u>Charles Leno, Jr. (NFL Career):</u> In his 3rd NFL season with Chicago, seeing action in 37 contests with 29 starts

- 28 starts at LT and 1 start as a sixth eligible lineman
- Selected by the Bears in the seventh round (246th overall) of the 2014 NFL Draft out of Boise State

(2016 Season):

- Started at LT games 1-15
- One of two Bears to start every game on offense this season (Cody Whitehair)

<u>Bobbie Massie (NFL Career):</u> In his 5th NFL season, appearing in 68 games with 60 starts in four seasons with the Arizona Cardinals (2012-15) and Chicago Bears (2016)

- Part of an offensive line that allowed just 27 sacks in in 2015 (tied for 4th fewest in the NFL) and 28 sacks in 2014 (tied for the 6th fewest in the NFL)
- Helped the Cardinals gain 6,692 yards from scrimmage in 2015, which ranked 2nd in the NFL and 2nd in franchise history.

(2016 Season):

- Started at RT games 1-9, 11-15
- Left the game early with a concussion at TB (11/13)
- Inactive with a concussion at NYG (11/20)

Matt McCants (NFL Career): In his 4th NFL season, seeing action in 29 contests with 3 starts with the Oakland Raiders (2013-16) and Chicago Bears (2016)

• 26 starts at LT and 1 start as a sixth eligible lineman

(2016 Season):

Appeared in 2 games with Oakland and 1 with Chicago

<u>Josh Sitton (NFL Career)</u>: In his 9th professional season, appearing in 133 games with 123 starts (64 at RG, 58 at LG and 1 at LT) with the Green Bay Packers (2008-15) and Chicago Bears (2016)

- 2010 Offensive Lineman of the Year (NFL Alumni Association), first-team all-Pro (Sporting News 2014), first-team all-NFL (PFWA, 2014), second-team all-Pro (AP, 2013-15) and was named a Pro Bowl alternate in 2010-11 and '13
- Helped the Packers offense rank first in the NFL in scoring (30.4), sixth in yards per game (386.1) and tied for first in giveaways with a franchise-record low 13 in 2014
- Part of an offensive line that tied for ninth in the league in sacks allowed with 30 in 2014
- Part of an offense that set Green Bay records in points (560), total net yards (6,482) and total net passing yards (4,924) in 2011

(2016 Season):

- Started at LG games 1-6, 9-10, 13-15
- Appeared as a sub vs. SF (12/4) when Whitehair sustained an ankle injury
- Left the game early with an ankle injury at NYG (11/20)
- Inactive with an ankle injury games 7-8, 11

<u>Cody Whitehair (NFL Career):</u> In his rookie season after being selected by Chicago in the 2nd round (56th overall) of the 2016 NFL Draft.

(College): Four-time all-Big 12 honoree (2012-15) who started 51-of-52 career games, including 41 straight to end his college career at Kansas State.

 Helped the Wildcats compile a 34-18 record en route to a Big 12 Championship (2012) and four bowl berths (2012-15).

- Started at C games 1-15
- One of two Bears to start every game on offense this season (Charles Leno, Jr.)

(all stats based on press box stats)

DEFENSIVE LINE

<u>Jonathan Bullard (NFL Career):</u> In his rookie season after being selected in the 3rd round (72nd overall) of the 2016 NFL Draft

(College): Started 36-of-50 career contests at Florida, posting 178 tackles, 12 sacks, 33.5 TFLs and 5 pass breakups

- Earned All-America and all-SEC honors following his senior season
- 17.5 TFLs in 2015 were the most by a Gator since former Bears DE Alex Brown notched 18 in 1999

(2016 Season):

- Owns 17 tackles, 1 sack and 3 TFLs in 13 games (1 start)
- Posted his first career sack at IND (10/9)
- Started his first game at TB (11/13)
- DNP vs. DET (10/2)
- Inactive vs. SF (12/4)

<u>Akiem Hicks (NFL Career)</u>: In his 5th professional season, starting 48-of-76 contests with 192 tackles, 16.5 sacks, 32 TFLs, 3 forced fumbles, 2 fumble recoveries and 3 pass breakups with the New Orleans Saints (2012-15), New England Patriots (2015) and Chicago Bears (2016)

- His 119 tackles with New Orleans ranked 2nd among defensive linemen on the Saints from 2012-15
- Led the Saints d-line in tackles in 2013 (56) and was 2nd in 2014 (41)
- Ranked 4th on the Saints in sacks from 2012-15 (6.5)
- 3 sacks ranked tied for 3rd among Patriots defensive linemen in 2015

- In 15 games (15 starts), owns 52 tackles, 10 TFLs, 7 sacks, 2 FF and 1 FR
- Added 1 blocked FG on special teams at GB (10/20)
- Recorded his first sack as a Bear vs. DET (10/2)
- Tied his career single-game high for sacks (2) twice (vs. MIN, 10/31; vs. SF, 12/4)
- Posted a career-high 10 tackles vs. SF (12/4)
- Owns a career-high 6 sacks
- Leads the Bears d-line in tackles (45) and sacks (7)
- Week 13 NFC Defensive Player of the Week

(all stats based on press box stats)

<u>Mitch Unrein (NFL Career)</u>: Appeared in 82 games with 15 starts over seven seasons with Denver (2011-14), San Diego (2015) and Chicago (2015-16), recording 91 tackles – including 3 TFLs and 2 sacks – and 1 fumble recovery

- Saw action in 6 postseason contests with Denver, recording 6 tackles including 1 TFL
- Occasionally lines up on offense in the red zone. Recorded 1 reception for a 1-yard score from Peyton Manning while with the Broncos

(2016 Season):

- Notched 24 tackles, 1 sack and 1 TFL in 10 games with 6 starts
- Inactive with a back injury games 9-11

<u>Cornelius Washington (NFL Career):</u> In his 4th season, seeing action in 30 games (2 starts), recording 25 tackles, 3 sacks, 5 TFLs, 1 pass breakup and 3 special teams stops with Chicago (2013-16)

Recorded first career sack on November 23, 2014 versus Tampa Bay

(2016 Season):

- Tallied 19 tackles, 2 sacks, 1 pass breakup and 2 TFLs in 14 games (2 starts)
- Made his first career start at NYG (11/20)
- Inactive vs. PHI (9/1)

LINEBACKERS

<u>Sam Acho (NFL Career):</u> In his 6th pro season, appearing in 81 games with 44 starts with the Arizona Cardinals (2011-14) and Chicago Bears (2015-16), producing 167 tackles, 14 sacks, 20 TFLs, 3 interceptions, 10 pass breakups, 9 forced fumbles and 3 fumble recoveries (2 defensive and one of his own teammate's on special teams)

- Has added 23 tackles on special teams
- In 1 postseason contest with the Cardinals, registered 7 tackles including a strip-sack that was recovered by Arizona's defense

(2016 Season):

- Owns 23 tackles, 3 TFLs, 1 PBU, 1 sack and 1 FF in 15 games (5 starts)
- Added 3 STTs
- Chicago Bears 2016 Art Rooney Sportsmanship Award Nominee
- Chicago Bears 2016 Walter Payton Man of the Year Nominee
- Wore cleats to support Living Hope Ministries Week 13 as part of the NFL's My Cleats initiative

<u>Jonathan Anderson (NFL Career)</u>: In his 2nd NFL season, appearing in 18 games with 3 starts, tallying 36 tackles, 1 interception, 2 pass breakups and 1 TFL

- Saw action in 6 games, posting 2 tackles on defense and 1 on special teams
- Added 2 STTs
- Waived 9/27
- Signed to the Bears practice squad 9/29
- Signed to the Bears active roster 11/23

(all stats based on press box stats)

<u>Leonard Floyd (NFL Career)</u>: In his rookie season after being selected by the Bears in the 1st round (9th overall) of the 2016 NFL Draft

(College): Started 32-of-38 career games for Georgia, posting 184 tackles, 17 sacks, 28.5 TFLs, 5 forced fumbles, 2 fumble recoveries and 4 pass breakups

- Following his junior year, named second-team all-SEC and was Sports Illustrated honorable mention All-America.
- Won Charley Trippi Most Versatile Award and was a Butkus Award finalist.

(2016 Season):

- Owns 33 tackles, 7.0 sacks, 6 TFLs, 2 PBUs, 1 forced fumble and 1 fumble recovery for a TD in 11 games with 11 starts
- Added a safety vs. SF (12/4)
- 7.0 sacks ranks tied for 2nd among NFL rookies
- First Bears rookie since 2009 to record a sack in Week 1
- Owns 3 multi-sack performances (2 at GB, 10/20; 2 vs. SF, 12/4; 1.5 at TB, 11/13)
- Scored a TD off a fumble recovery at GB (10/20). He is the first Bears rookie to score a defensive TD since David Bass in 2013
- Tallied 8 points in 2016 which are the most points by a Bears defensive rookie dating back to 1960
- Ranks 3rd in Bears history for sacks by a rookie (Mark Anderson, 12; Brian Urlacher, 8)
- Inactive with a calf injury games 5-6
- Left the game early with a concussion at NYG (11/20)
- Inactive with a concussion vs. TEN (11/27)
- Left the game early with a concussion vs. WAS (12/24)

<u>Jerrell Freeman (NFL Career):</u> In his 5th professional season, starting all 68 career games he's appeared in with the Indianapolis Colts (2012-15) and Chicago Bears (2016)

- Owns 578 career tackles, 12 sacks, 28 TFLs, 4 interceptions (2 returned for touchdowns), 20 pass breakups, 8 forced fumbles and 3 fumble recoveries
- 6 forced fumbles in 2013 ranked tied for 3rd in the NFL and set a Colts franchise record
- 145 tackles in 2012 ranked 4th in the NFL and 2nd among rookies
- 112 tackles ranked 2nd on the team while 3 sacks ranked tied for 3rd on the Colts in 2015
- Started his professional career in the CFL, totaling 144 tackles, 13 sacks, 3 interceptions, 4
 fumble recoveries and 1 defensive touchdown over three seasons with the Saskatchewan
 Roughriders (2009-11)

(2016 Season):

• Started 11-of-11 games, posting 93 tackles, 7 TFLs and 3 pass breakups

<u>Christian Jones (NFL Career):</u> In his 3rd season with the Bears, appearing in 46 contests with 20 starts, recording 152 tackles - including 2 sacks and 5 additional TFLs - 2 FRs and 6 PBUs

- Added 17 special teams tackles
- Finished third on the Bears in both defensive tackles (98) and special teams tackles (11) in 2014 rookie season and second in defensive tackles (98) in 2015

(2016 Season):

Owns 5 tackles and 1 pass breakup on defense and 11 tackles on special teams

(all stats based on press box stats)

<u>Nick Kwiatkoski (NFL Career):</u> In his rookie season after being selected by Chicago in the 4th round (113th overall) of the 2016 NFL Draft

(College): Appeared in 48 games with 37 starts in four seasons (2012-15) for West Virginia, notching 303 tackles, 28 TFLs, 6 interceptions, 2 sacks, 3 forced fumbles and 3 pass breakups

• Earned first-team all-Big 12 following his senior season

(2016 Season):

- In 13 games (6 starts), produced 38 tackles, 1 sack, 2 PBUs, 3 TFLs and 1 FF
- Inactive games 1-2
- Started his first career game in which he appeared at DAL (9/25)

<u>Pernell McPhee (NFL Career):</u> In his 6th season, appearing in 83 games with the Ravens (2011-14) and Bears (2015), starting 18 contests, posting 161 tackles, 27 sacks, 1 interception, 10 pass breakups, 38 TFLs, 5 forced fumbles and 1 fumble recovery

- Added 1 blocked field goal on special teams
- Helped Ravens to Super Bowl Championship after 2012 season, posting 4 tackles and 1 sack, 2
 PBUs, 1 FF and 1 FR during playoff run

(2016 Season):

- Owns 16 tackles, 4 sacks, 5 TFLs and 1 FF
- Appeared as a sub games 7-12
- Elevated to the active roster from PUP 10/20
- Recorded 2 sacks vs. GB (12/18), which ties a career high

<u>John Timu (NFL Career):</u> In his 2nd season, appearing in 17 contests with 7 starts, recording 40 tackles, 1 PBU, 5 TFLs and 2 FRs

Adds 2 tackles on special teams

(2016 Season):

- In 10 games (4 starts), tallied 17 tackles, 1 PBU and 4 TFLs
- Added 1 tackle on special teams
- Signed to the active roster 9/28
- Inactive games 9-10

<u>Willie Young (NFL Career)</u>: In his 6th NFL season, totaling 176 tackles, 30.0 sacks, 1 INT, 13 PBUs, 41 TFLs, 2 FF and 2 FRs in 92 career games, including 41 starts, with the Detroit Lions (2010-13) and Chicago Bears (2014-16)

- Led team with career-high 10 sacks in 2014, adding 6.5 sacks in 2015, after having just 6 sacks total in previous 4 NFL seasons (2010-13)
- Became 1-of-3 Bears players with a sack in 5-straight games in 2015 (Games 9-14) along with Brian Urlacher (2000) and Steve McMichael (1983 & 1991) since sacks became an official NFL statistic in 1982

- Started 11-of-15 contests, recording 35 tackles, 7.5 sacks, 1 FF, 2 PBUs and 7 TFLs
- Leads the team in sacks (7.5)
- Leads the team in TFLs (8)

(all stats based on press box stats)

DEFENSIVE BACKS

<u>Adrian Amos (NFL Career):</u> In his 2nd NFL season starting 29-of-30 games, notching 125 tackles, 1 sack, 4 TFLs, 1 FF, 1 FR and 6 PBUs

- In 2015, became first Bears rookie to lead the team in defensive tackles (108 based on coaches review) since Brian Urlacher in 2000
- Selected by the Bears in the fifth round (142nd overall) of the 2015 NFL Draft

(2016 Season):

- In 14 games (13 starts), owns 59 tackles, 2 TFLs, 4 PBUs, 1 forced fumble and 1 fumble recovery
- Added 3 STTs
- Left the game early with a concussion vs. PHI (9/19)
- Inactive with a foot injury vs. SF (12/4)

<u>Johnthan Banks (NFL Career)</u>: In his 4th NFL season, appearing in 53 games (38 starts), posting 133 tackles, 7 interceptions – including 1 returned for a TD – 17 PBUs and 2 TFLs (2016 Season):

- Appeared in 7 games (5 with TB and 2 with DET) posting 2 tackles
- Played in 1 game with the Bears, tallying 1 tackle and 1 PBU
- Signed with Bears 12/5
- Inactive games 13-14

<u>Deon Bush (NFL Career):</u> In his rookie season after being selected by Chicago in the 4th round (124th overall) of the 2016 NFL Draft

(College): Three-time all-ACC honoree (2013-15) who started 32-of-45 career games in four seasons (2012-15) with Miami

• Totaled 168 tackles, 10 TFLs, 5 sacks, 9 forced fumbles, 3 fumble recoveries, 13 pass breakups and 4 interceptions

(2016 Season):

- Owns 21 tackles and 1 PBU on defense and 1 STT in 11 games (6 starts)
- Inactive Games 1-2 & 4-5
- Appeared as a sub Games 3, 6-9
- Made first career start at NYG (11/20)

<u>Bryce Callahan (NFL Career):</u> In his 2nd NFL season appearing in 20 contests (13 starts), collecting 52 tackles - including 4 TFLs and 1 sack - and 8 PBUs

- Posted 31 tackles and 5 PBUs in 11 games with 10 starts
- Added 1 STT, 1 punt return for 8 yards and 2 kickoff returns for 17 yards on special teams
- Left the game early with a concussion vs. PHI (9/19)
- Inactive game 3 with a concussion, games 8-9 with a hamstring injury and game 14 with a knee injury

(all stats based on press box stats)

<u>Deiondre' Hall (NFL Career):</u> In his rookie season with the Bears after being selected in the 4th round (127th overall) of the 2016 NFL Draft

(College): Played in 51 games over four seasons (2012-15) for UNI, posting 13 interceptions, including 4 interception return touchdowns, 242 tackles, 16 TFLs, 3 forced fumbles, 3 sacks and 15 pass breakups

- Added 15 kickoff returns for 313 yards (20.9 avg) and 5 punt returns for 39 yards (7.8 avg) on special teams
- Also posted 2 receptions for 45 yards (22.5 avg) on offense

(2016 Season):

- Tallied 6 tackles, 1 interception and 3 pass breakups in 7 games
- Added 2 STTs
- Recorded his first INT vs. DET (10/2)
- Inactive with an ankle injury games 5-12

<u>DeAndre Houston-Carson (NFL Career):</u> In his rookie season after being selected in the 6th round (185th overall) of the 2016 NFL Draft by the Bears

(College): Started every game in which he appeared (45) over four seasons at William & Mary (2012-15)

- Finished his career with 293 tackles, 11.5 TFLs, 34 pass breakups, 1 forced fumble, 2 fumble recoveries and 2 sacks
- Also tallied 10 interceptions with 1 returned for a touchdown
- On special teams, notched 9 blocked kicks and 4 punt returns for 11 yards
- Following his senior season, became the third player in the program's history to earn consensus first-team All-America honors and was named Colonial Athletic Association co-Defensive Player of the Year

(2016 Season):

- Owns 2 STTs in 7 games
- Inactive games 6-11, 13-15

<u>Demontre Hurst (NFL Career):</u> In his 3rd NFL season appearing in 31 contests (4 starts), collecting 45 tackles, 1 sack, 2 interceptions, 3 PBUs, 2 TFLs and 1 FF

(2016 Season):

- Appeared in 9 games (1 start), tallying 9 tackles, 1 sack, 1 interception, 2 PBUs 1 TFL and 1 STT
- Posted his first career sack vs. GB (12/18)

<u>Harold Jones-Quartey (NFL Career):</u> In his 2nd NFL season starting 15-of-28 contests with Chicago (2015-16), tallying 88 defensive tackles, 2 INTs, 2 TFLs, 5 PBUs and 1 forced fumble to go along with 9 special teams stops

- In 15 games (11 starts), produced 67 tackles, 1 INT, 3 PBUs and 2 TFLs
- Added 4 STTs

(all stats based on press box stats)

<u>Cre'Von LeBlanc (NFL Career):</u> Acquired from waivers by the Bears prior to the start of the regular season. Originally entered the NFL as an undrafted free agent with the New England Patriots (College): Appeared in 44 games in four seasons at FAU (2012-15), totaling 180 tackles (133 solo), 3 TFLs, 6 interceptions and 23 pass breakups on defense

 Added 30 kick returns for 671 yards (22.4 avg) and 8 punt returns for 38 yards (4.8 avg) on special teams

(2016 Season):

- Owns 42 tackles, 1 interception (returned for a score) and 9 PBUs in 12 contests (8 starts)
- Returned his first career INT for a TD at DET (21/11)
- Inactive games 1-2
- Left the game early with a concussion at NYG (11/20)
- Inactive vs. WAS (12/24)

<u>Sherrick McManis (NFL Career):</u> In his 7th professional season, appearing in 93 contests (5 starts) with Houston (2010-11) and Chicago (2012-16), recording 26 tackles and 1 interception

• Has added 65 special teams stops, 1 blocked punt (which was returned by the Bears for a TD), 1 forced fumble and 2 fumble recoveries on special teams

(2016 Season):

- Owns 3 tackles in 15 games on defense and adds 12 STTs
- Leads the Bears in STTs (12)
- Saw action at DB at NYG (11/20)
- Named team captain

<u>Tracy Porter (NFL Career)</u>: In his 9th NFL season, collecting 369 tackles, 13 interceptions - with 3 returned for touchdowns - 72 pass breakups, 2.5 sacks, 17 TFLs, 6 forced fumbles and 3 fumble recoveries in 97 career contests (88 starts) with the New Orleans Saints (2008-11), Denver Broncos (2012), Oakland Raiders (2013), Washington Redskins (2014) and Chicago Bears (2015-16)

- Started 6 postseason contests, including Super Bowl XLIV where he sealed the Saints victory over the Colts when he returned a Peyton Manning interception 74-yards for a score
- One of four players in NFL history to record a 4th quarter interception in the conference title game and the Super Bowl in the same season (vs. MIN, 1/24/10; at IND, 2/7/10).
- Including the playoffs, 11 of his 13 career INTs have come in the fourth quarter

(2016 Season):

- Tallied 46 tackles, 2 interceptions, 9 pass breakups and 1 forced fumble in 15 games (15 starts)
- 2 INTs are a his most since 2013

<u>Chris Prosinski (NFL Career):</u> Has appeared in 84 games with 15 starts over six seasons with Jacksonville (2011-14), Philadelphia (2014) and Chicago (2015-16) collecting 114 tackles, 1 sack, 2 TFLs, 1 interception, 1 forced fumble and 7 pass breakups

• On special teams has recorded 39 tackles and 2 fumble recoveries

- In 15 games with 1 start, owns 18 tackles, 1 pass breakup and 1 TFL
- Added 7 STTs
- Rushed 1 time for 2 yards on a fake punt

Bears One-Liners: Special Teams

PLACE KICKERS (1)

<u>Connor Barth (NFL Career)</u>: In his 9th NFL season appearing in 98 games for the Kansas City Chiefs (2008), Tampa Bay Buccaneers (2009-13 & 2015), Denver Broncos (2014) and Chicago Bears (2016), converting 156-of-186 field goal attempts (83.9 pct.) and 204-of-206 extra points (99.0 pct.)

• Owns 672 career points

(2016 Season):

• Converted 30/31 extra points and is 17/22 on FG attempts

PUNTERS (1)

<u>Pat O'Donnell (NFL Career):</u> In his 3rd campaign with Chicago after being selected in the 6th round (191st overall) of the 2014 NFL Draft, hitting 206 punts for 9,055 yards (44.0 gross avg), landing 71 punts inside-the-20 with 12 touchbacks, 2 blocked punts and 769 return yards for a net average of 38.7

- Named to Mel Kiper's ESPN All-Rookie team in 2014
- In Bears single-season annals, ranked 2nd in net punting average (since 1976), 4th in gross punting average & tied for 6th in punts-inside-the-20 (since 1976) in 2015

(2016 Season):

- Punted 65 times for 2,851 yards (43.9 avg), with 23 punts downed inside the opponents 20-yard line and 237 return yards for a net average of 38.7
- O'Donnell has allowed the 2nd fewest returns out of any punter in the NFL (minimum 50 punts)

LONG SNAPPERS (1)

<u>Patrick Scales (NFL Career):</u> Appeared in 22 contests as a long snapper for the Ravens (2014) and Bears (2015-16) during the regular season, posting 1 STT

Also appeared in 2 postseason contests as Ravens long snapper

- Appeared as a sub games 1-15
- Tallied 1 STT
- Wore cleats to support Colleen's Dream Foundation Week 13 as part of the NFL's My Cleats initiative

CHICAGO BEARS 2016 ALPHABETICAL ROSTER Current with 52 players; Last updated December 26, 2016

No. Name	Pos	Ht	Wt	Age	Exp	College	Hometown
49 Acho, Sam	LB	6-3	260	28	6	Texas	Dallas, Texas
45 Addison, Bralon	RB	5-9	197	23	Ř	Oregon	Missouri City, Texas
38 Amos, Adrian	DB	6-0	214	23	2	Penn State	Baltimore, Md.
58 Anderson, Jonathan	LB	6-1	235	25	2	TCU	Corpus Christi, Texas
35 Banks, Johnthan	DB	6-2	185	27	4	Mississippi State	Maben, Miss.
12 Barkley, Matt	QB	6-2	227	26	4	USC	Newport Beach, Calif.
4 Barth, Connor	K	5-11	200	30	9	North Carolina	Wilmington, N.C.
11 Bellamy, Joshua	WR	6-0	211	27	2	Louisville	St. Petersburg, Fla.
84 Braunecker, Ben	TE	6-4	255	22	R	Harvard	Ferdinand, Ind.
83 Braverman, Daniel	WR	5-10	185	23	R	Western Michigan	Miami, Fla.
85 Brown, Daniel	TE	6-5	243	24	2	James Madison	Windsor, Virginia
74 Bullard, Jonathan	DL	6-3	290	23	R	Florida	Shelby, N.C.
26 Bush, Deon	DB	6-0	200	23	R	Miami (Fla.)	Miami, Fla.
37 Callahan, Bryce	DB	5-9	191	25	2	Rice	Cypress, Texas
25 Carey, Ka'Deem	RB	5-10		24	3	Arizona	Tuscon, Ariz.
9 Fales, David	QB	6-1	212	26	2	San Jose State	Salinas, Calif.
94 Floyd, Leonard	LB	6-4	240	24	R	Georgia	Atlanta, Ga.
50 Freeman, Jerrell	LB	6-0	236	30	5	Mary Hardin-Baylor	Waco, Texas
32 Hall, Deiondre'	DB	6-2	201	22	R	Northern Iowa	Blue Springs, Mo.
96 Hicks, Akiem	DL	6-5	336	27	5	Regina	Elk Grove, Calif.
36 Houston-Carson, DeAndre	DB	6-1	203	23	R	William & Mary	Woodford, Va.
24 Howard, Jordan	RB	6-0	222	22	R	Indiana	Birmingham, Ala.
30 Hurst, Demontre	DB	5-10		25	3	Oklahoma	Lancaster, Texas
17 Jeffery, Alshon	WR	6-3	218	26	5	South Carolina	St. Matthews, S.C.
52 Jones, Christian	LB	6-3	251	25	3	Florida State	Winter Park. Fla.
29 Jones-Quartey, Harold	DB	5-11	210	23	2	Findlay	Columbus, Ohio
64 Kush, Eric	OL	6-4	313	27	3	California (PA)	Bridgeville, Penn.
44 Kwiatkoski, Nick	LB	6-2	242	23	R	West Virginia	Bethel Park, Penn.
33 Langford, Jeremy	RB	6-0	211	25	2	Michigan State	Wayne, Mich.
62 Larsen, Ted	OL	6-2	315	29	7	NC State	Wichita, Kan.
47 Lasike, Paul	FB	5-11	258	26	1	BYU	Auckland, Auckland
22 LeBlanc, Cre'Von	DB	5-11	190	22	R	Florida Atlantic	Palm Beach, Fla.
72 Leno, Jr., Charles	OL	6-3	305	25	3	Boise State	Oakland, Calif.
70 Massie, Bobby	OL	6-6	320	27	5	Mississippi	Lynchburg, Va.
68 McCants, Matt	OL	6-6	310	27	4	UAB	Mobile, Ala.
27 McManis, Sherrick	DB	6-1	192	29	7	Northwestern	Peoria, III.
92 McPhee, Pernell	LB	6-3	273	28	6	Mississippi State	Pahokee, Fla.
81 Meredith, Cameron	WR P	6-3 6-4	207 217	24 25	2	Illinois State	Westchester, III.
16 O'Donnell, Pat	TE	6-5	268	29	3 7	Miami (Fla.)	Lake Worth, Fla.
82 Paulsen, Logan	DB	5-11	200	30	9	UCLA Indiana	Northridge, Calif. Port Allen, La.
21 Porter, Tracy							
31 Prosinski, Chris	DB	6-1	213	29	6	Wyoming	Buffalo, Wyo.
80 Pruitt, MyCole	TE	6-2	258	24	2	Southern Illinois	South Bend, Ind.
48 Scales, Patrick	LS	6-4	242	28	2	Utah State	Louisville, Ky.
71 Sitton, Josh	OL	6-3	318	30	9	UCF	Pensacola, Fla.
14 Thompson, Deonte	WR	6-0	205	27	4	Florida	Belle Glade, Fla.
53 Timu, John	LB	6-0	245	24	2	Washington	Long Beach, Calif.
98 Unrein, Mitch	DL	6-4	299	29	6	Wyoming	Eaton, Colo.
98 Unrein, Mitch 90 Washington, Cornelius	DL DL	6-4 6-4	299 292	29 27	6 4	Wyoming Georgia	Eaton, Colo. Hephzibah, Ga.
98 Unrein, Mitch90 Washington, Cornelius65 Whitehair, Cody	DL DL OL	6-4 6-4 6-4	299 292 310	29 27 24	6 4 R	Wyoming Georgia Kansas State	Eaton, Colo. Hephzibah, Ga. Kearney, Neb.
98 Unrein, Mitch 90 Washington, Cornelius 65 Whitehair, Cody 69 Wilson, CJ	DL DL OL DL	6-4 6-4 6-4 6-3	299 292 310 290	29 27 24 29	6 4 R 7	Wyoming Georgia Kansas State East Carolina	Eaton, Colo. Hephzibah, Ga. Kearney, Neb. Belhaven, N.C.
98 Unrein, Mitch90 Washington, Cornelius65 Whitehair, Cody	DL DL OL	6-4 6-4 6-4	299 292 310	29 27 24	6 4 R	Wyoming Georgia Kansas State	Eaton, Colo. Hephzibah, Ga. Kearney, Neb.
98 Unrein, Mitch 90 Washington, Cornelius 65 Whitehair, Cody 69 Wilson, CJ 97 Young, Willie	DL DL OL DL LB	6-4 6-4 6-3 6-4	299 292 310 290 258	29 27 24 29 31	6 4 R 7 7	Wyoming Georgia Kansas State East Carolina NC State	Eaton, Colo. Hephzibah, Ga. Kearney, Neb. Belhaven, N.C. Palm Beach Gardens, Fla.
98 Unrein, Mitch 90 Washington, Cornelius 65 Whitehair, Cody 69 Wilson, CJ 97 Young, Willie	DL DL OL DL	6-4 6-4 6-4 6-3	299 292 310 290	29 27 24 29	6 4 R 7	Wyoming Georgia Kansas State East Carolina	Eaton, Colo. Hephzibah, Ga. Kearney, Neb. Belhaven, N.C.
98 Unrein, Mitch 90 Washington, Cornelius 65 Whitehair, Cody 69 Wilson, CJ 97 Young, Willie NON-FOOTBALL ILLNESS 45 Robertson-Harris, Roy	DL DL OL DL LB	6-4 6-4 6-3 6-4	299 292 310 290 258	29 27 24 29 31	6 4 R 7 7	Wyoming Georgia Kansas State East Carolina NC State	Eaton, Colo. Hephzibah, Ga. Kearney, Neb. Belhaven, N.C. Palm Beach Gardens, Fla.
98 Unrein, Mitch 90 Washington, Cornelius 65 Whitehair, Cody 69 Wilson, CJ 97 Young, Willie NON-FOOTBALL ILLNESS 45 Robertson-Harris, Roy RESERVE / INJURED	DL DL OL DL LB	6-4 6-4 6-3 6-4 6-7	299 292 310 290 258	29 27 24 29 31	6 4 R 7 7	Wyoming Georgia Kansas State East Carolina NC State UTEP	Eaton, Colo. Hephzibah, Ga. Kearney, Neb. Belhaven, N.C. Palm Beach Gardens, Fla. Oakland, Calif.
98 Unrein, Mitch 90 Washington, Cornelius 65 Whitehair, Cody 69 Wilson, CJ 97 Young, Willie NON-FOOTBALL ILLNESS 45 Robertson-Harris. Roy RESERVE / INJURED 76 Adams, Mike	DL DL DL LB	6-4 6-4 6-3 6-4 6-7	299 292 310 290 258 268	29 27 24 29 31 23	6 4 R 7 7 R	Wyoming Georgia Kansas State East Carolina NC State UTEP Ohio State	Eaton, Colo. Hephzibah, Ga. Kearney, Neb. Belhaven, N.C. Palm Beach Gardens, Fla. Oakland, Calif. Farrell,, Penn.
98 Unrein, Mitch 90 Washington, Cornelius 65 Whitehair, Cody 69 Wilson, CJ 97 Young, Willie NON-FOOTBALL ILLNESS 45 Robertson-Harris. Rov RESERVE / INJURED 76 Adams, Mike 71 Becton, Nick	DL DL OL DL LB	6-4 6-4 6-3 6-4 6-7 6-7 6-6	299 292 310 290 258 268 323 322	29 27 24 29 31 23 26 26	6 4 R 7 7 R 8	Wyoming Georgia Kansas State East Carolina NC State UTEP Ohio State Virginia Tech	Eaton, Colo. Hephzibah, Ga. Kearney, Neb. Belhaven, N.C. Palm Beach Gardens, Fla. Oakland, Calif. Farrell,, Penn. Wilmington, N.C.
98 Unrein, Mitch 90 Washington, Cornelius 65 Whitehair, Cody 69 Wilson, CJ 97 Young, Willie NON-FOOTBALL ILLNESS 45 Robertson-Harris, Rov RESERVE / INJURED 76 Adams, Mike 71 Becton, Nick 22 Boykin, Brandon	DL DL OL DL LB LB	6-4 6-4 6-3 6-4 6-7 6-7 6-6 5-10	299 292 310 290 258 268 323 322 185	29 27 24 29 31 23 26 26 26 26	6 4 R 7 7 R 8 5 3 5	Wyoming Georgia Kansas State East Carolina NC State UTEP Ohio State Virginia Tech Georgia	Eaton, Colo. Hephzibah, Ga. Kearney, Neb. Belhaven, N.C. Palm Beach Gardens, Fla. Oakland, Calif. Farrell,, Penn. Wilmington, N.C. Fayetteville, Ga.
98 Unrein, Mitch 90 Washington, Cornelius 65 Whitehair, Cody 69 Wilson, CJ 97 Young, Willie NON-FOOTBALL ILLNESS 45 Robertson-Harris, Rov RESERVE / INJURED 76 Adams, Mike 71 Becton, Nick 22 Boykin, Brandon 6 Cutler, Jay	DL DL OL LB LB OL OL DB QB	6-4 6-4 6-3 6-4 6-7 6-7 6-6 5-10 6-3	299 292 310 290 258 268 323 322 185 231	29 27 24 29 31 23 26 26 26 33	6 4 R 7 7 R 5 3 5	Wyoming Georgia Kansas State East Carolina NC State UTEP Ohio State Virginia Tech Georgia Vanderbilt	Eaton, Colo. Hephzibah, Ga. Kearney, Neb. Belhaven, N.C. Palm Beach Gardens, Fla. Oakland, Calif. Farrell,, Penn. Wilmington, N.C. Fayetteville, Ga. Santa Claus, Ind.
98 Unrein, Mitch 90 Washington, Cornelius 65 Whitehair, Cody 69 Wilson, CJ 97 Young, Willie NON-FOOTBALL ILLNESS 45 Robertson-Harris, Rov RESERVE / INJURED 76 Adams, Mike 71 Becton, Nick 22 Boykin, Brandon 6 Cutler, Jay 95 Ferguson, Ego	DL DL OL LB LB OL OL OB QB DL	6-4 6-4 6-3 6-4 6-7 6-7 6-6 5-10 6-3 6-2	299 292 310 290 258 268 323 322 185 231 300	29 27 24 29 31 23 26 26 26 33 25	6 4 7 7 7 R 5 3 5 11 3	Wyoming Georgia Kansas State East Carolina NC State UTEP Ohio State Virginia Tech Georgia Vanderbilt LSU	Eaton, Colo. Hephzibah, Ga. Kearney, Neb. Belhaven, N.C. Palm Beach Gardens, Fla. Oakland, Calif. Farrell,, Penn. Wilmington, N.C. Fayetteville, Ga. Santa Claus, Ind. Miami, Fla.
98 Unrein, Mitch 90 Washington, Cornelius 65 Whitehair, Cody 69 Wilson, CJ 97 Young, Willie NON-FOOTBALL ILLNESS 45 Robertson-Harris. Roy RESERVE / INJURED 76 Adams, Mike 71 Becton, Nick 22 Boykin, Brandon 6 Cutler, Jay 95 Ferguson, Ego 23 Fuller, Kyle	DL DL OL DL LB LB OL OL DB QB DL DB	6-4 6-4 6-3 6-4 6-7 6-7 6-6 5-10 6-3 6-2 5-11	299 292 310 290 258 268 323 322 185 231 300 190	29 27 24 29 31 23 26 26 26 33 25 24	6 4 R 7 7 R 5 3 5 11 3	Wyoming Georgia Kansas State East Carolina NC State UTEP Ohio State Virginia Tech Georgia Vanderbilt LSU Virginia Tech	Eaton, Colo. Hephzibah, Ga. Kearney, Neb. Belhaven, N.C. Palm Beach Gardens, Fla. Oakland, Calif. Farrell,, Penn. Wilmington, N.C. Fayetteville, Ga. Santa Claus, Ind. Miami, Fla. Baltimore, Md.
98 Unrein, Mitch 90 Washington, Cornelius 65 Whitehair, Cody 69 Wilson, CJ 97 Young, Willie NON-FOOTBALL ILLNESS 45 Robertson-Harris, Rov RESERVE / INJURED 76 Adams, Mike 71 Becton, Nick 22 Boykin, Brandon 6 Cutter, Jay 95 Ferguson, Ego 23 Fuller, Kyle 91 Goldman, Eddie	DL DL OL DL LB LB OL OL DB QB DL DB DL	6-4 6-4 6-3 6-4 6-7 6-7 6-6 5-10 6-3 6-2 5-11 6-4	299 292 310 290 258 268 323 322 185 231 300 190 320	29 27 24 29 31 23 26 26 26 26 33 25 24 22	6 4 R 7 7 R 5 3 5 11 3	Wyoming Georgia Kansas State East Carolina NC State UTEP Ohio State Virginia Tech Georgia Vanderbilt LSU Virginia Tech Florida State	Eaton, Colo. Hephzibah, Ga. Kearney, Neb. Belhaven, N.C. Palm Beach Gardens, Fla. Oakland, Calif. Farrell,, Penn. Wilmington, N.C. Fayetteville, Ga. Santa Claus, Ind. Miami, Fla. Baltimore, Md. Washington, D.C.
98 Unrein, Mitch 90 Washington, Cornelius 65 Whitehair, Cody 69 Wilson, CJ 97 Young, Willie NON-FOOTBALL ILLNESS 45 Robertson-Harris, Rov RESERVE / INJURED 76 Adams, Mike 71 Becton, Nick 22 Boykin, Brandon 6 Cutler, Jay 95 Ferguson, Ego 23 Fuller, Kyle 91 Goldman, Eddie 55 Grasu, Hroniss	DL DL OL DL LB LB OL OL DB QB DL DB DL OL	6-4 6-4 6-3 6-4 6-7 6-7 6-6 5-10 6-3 6-2 5-11 6-4 6-3	299 292 310 290 258 268 323 322 185 231 300 190 320 303	29 27 24 29 31 23 26 26 26 26 33 25 24 22 25	6 4 R 7 7 R 5 3 5 11 3 2 2	Wyoming Georgia Kansas State East Carolina NC State UTEP Ohio State Virginia Tech Georgia Vanderbilt LSU Virginia Tech Florida State Oregon	Eaton, Colo. Hephzibah, Ga. Kearney, Neb. Belhaven, N.C. Palm Beach Gardens, Fla. Oakland, Calif. Farrell,, Penn. Wilmington, N.C. Fayetteville, Ga. Santa Claus, Ind. Miami, Fla. Baltimore, Md. Washington, D.C. Northridge, Calif.
98 Unrein, Mitch 90 Washington, Cornelius 65 Whitehair, Cody 69 Wilson, CJ 97 Young, Willie NON-FOOTBALL ILLNESS 45 Robertson-Harris, Rov RESERVE / INJURED 76 Adams, Mike 71 Becton, Nick 22 Boykin, Brandon 6 Cutler, Jay 95 Ferguson, Ego 23 Fuller, Kyle 91 Goldman, Eddie 55 Grasu, Hroniss 99 Houston, Lamarr	DL DL OL DL LB LB OL OL DB QB DL DB DL OL LB	6-4 6-4 6-3 6-4 6-7 6-7 6-6 5-10 6-3 6-2 5-11 6-4 6-3 6-3	299 292 310 290 258 268 323 322 185 231 300 190 320 303 274	29 27 24 29 31 23 26 26 26 26 33 25 24 22 25 29	6 4 R 7 7 7 R S 5 3 5 11 3 3 2 2 7	Wyoming Georgia Kansas State East Carolina NC State UTEP Ohio State Virginia Tech Georgia Vanderbilt LSU Virginia Tech Florida State Oregon Texas	Eaton, Colo. Hephzibah, Ga. Kearney, Neb. Belhaven, N.C. Palm Beach Gardens, Fla. Oakland, Calif. Farrell,, Penn. Wilmington, N.C. Fayetteville, Ga. Santa Claus, Ind. Miami, Fla. Baltimore, Md. Washington, D.C. Northridge, Calif. San Francisco. Calif.
98 Unrein, Mitch 90 Washington, Cornelius 65 Whitehair, Cody 69 Wilson, CJ 97 Young, Willie NON-FOOTBALL ILLNESS 45 Robertson-Harris. Rov RESERVE / INJURED 76 Adams, Mike 71 Becton, Nick 22 Boykin, Brandon 6 Cutler, Jay 95 Ferguson, Ego 23 Fuller, Kyle 91 Goldman, Eddie 55 Grasu, Hroniss 99 Houston, Lamarr 2 Hoyer, Brian	DL DL DL LB CDL DL DD D	6-4 6-4 6-3 6-4 6-7 6-6 5-10 6-3 6-2 5-11 6-4 6-3 6-3 6-2	299 292 310 290 258 268 323 322 185 231 300 190 320 303 274 215	29 27 24 29 31 23 26 26 26 26 26 25 22 25 29 31	6 4 R 7 7 7 R 5 3 5 11 3 2 2 7 8	Wyoming Georgia Kansas State East Carolina NC State UTEP Ohio State Virginia Tech Georgia Vanderbilt LSU Virginia Tech Florida State Oregon Texas Michigan State	Eaton, Colo. Hephzibah, Ga. Kearney, Neb. Belhaven, N.C. Palm Beach Gardens, Fla. Oakland, Calif. Farrell,, Penn. Wilmington, N.C. Fayetteville, Ga. Santa Claus, Ind. Miami, Fla. Baltimore, Md. Washington, D.C. Northridge, Calif. San Francisco, Calif. North Olmsted, Ohio
98 Unrein, Mitch 90 Washington, Cornelius 65 Whitehair, Cody 69 Wilson, CJ 97 Young, Willie NON-FOOTBALL ILLNESS 45 Robertson-Harris, Rov RESERVE / INJURED 76 Adams, Mike 71 Becton, Nick 22 Boykin, Brandon 6 Cutter, Jay 95 Ferguson, Ego 23 Fuller, Kyle 91 Goldman, Eddie 55 Grasu, Hroniss 99 Houston, Lamarr 2 Hoyer, Brian 75 Long, Kyle	DL DL OL LB COL DB QB DL OL LB COL DB OL COL COL COL COL COL COL COL COL COL	6-4 6-4 6-3 6-4 6-7 6-6 5-10 6-3 6-2 5-11 6-4 6-3 6-3 6-2 6-6	299 292 310 290 258 268 268 323 322 185 300 190 320 320 327 4215 320	29 27 24 29 31 23 26 26 26 26 25 24 22 25 29 31 28	6 4 R 7 7 7 R S 5 3 5 5 111 3 2 2 2 7 8 4	Wyoming Georgia Kansas State East Carolina NC State UTEP Ohio State Virginia Tech Georgia Vanderbilt LSU Virginia Tech Florida State Oregon Texas Michigan State Oregon	Eaton, Colo. Hephzibah, Ga. Kearney, Neb. Belhaven, N.C. Palm Beach Gardens, Fla. Oakland, Calif. Farrell., Penn. Wilmington, N.C. Fayetteville, Ga. Santa Claus, Ind. Miami, Fla. Baltimore, Md. Washington, D.C. Northridge, Calif. San Francisco. Calif. North Olmsted, Ohio lvy, Va.
98 Unrein, Mitch 90 Washington, Cornelius 65 Whitehair, Cody 69 Wilson, CJ 97 Young, Willie NON-FOOTBALL ILLNESS 45 Robertson-Harris, Rov RESERVE / INJURED 76 Adams, Mike 71 Becton, Nick 22 Boykin, Brandon 6 Cutler, Jay 95 Ferguson, Ego 23 Fuller, Kyle 91 Goldman, Eddie 55 Grasu, Hroniss 99 Houston, Lamarr 2 Hoyer, Brian 75 Long, Kyle 43 Mason, Danny	DL DL OL LB OL OL DB QB DL OL LB OL LB OL LB OL LB	6-4 6-4 6-3 6-4 6-7 6-6 5-10 6-3 6-2 5-11 6-4 6-3 6-3 6-6 6-3	299 292 310 290 258 268 323 322 185 231 300 190 320 303 303 274 215 320 235	29 27 24 29 31 23 26 26 26 26 33 25 24 22 25 29 31 28 26	6 4 R 7 7 7 R 5 3 5 5 11 3 2 2 7 8 4 1	Wyoming Georgia Kansas State East Carolina NC State UTEP Ohio State Virginia Tech Georgia Vanderbilt LSU Virginia Tech Florida State Oregon Texas Michigan State Oregon Texas A&M-Commerce	Eaton, Colo. Hephzibah, Ga. Kearney, Neb. Belhaven, N.C. Palm Beach Gardens, Fla. Oakland, Calif. Farrell,, Penn. Wilmington, N.C. Fayetteville, Ga. Santa Claus, Ind. Miami, Fla. Baltimore, Md. Washington, D.C. Northridge, Calif. San Francisco, Calif. North Olmsted, Ohio lvy, Va. Louisville, Ky.
98 Unrein, Mitch 90 Washington, Cornelius 65 Whitehair, Cody 69 Wilson, CJ 97 Young, Willie NON-FOOTBALL ILLNESS 45 Robertson-Harris. Rov RESERVE / INJURED 76 Adams, Mike 71 Becton, Nick 22 Boykin, Brandon 6 Cutler, Jay 95 Ferguson, Ego 23 Fuller, Kyle 91 Goldman, Eddie 55 Grasu, Hroniss 99 Houston. Lamarr 2 Hoyer, Brian 75 Long, Kyle 43 Mason, Danny 86 Miller, Zach	DL DL DL LB LB OL OL DB DL DB DL LB DL CD LB CD DB DL CD LB CD	6-4 6-4 6-3 6-4 6-7 6-6 6-7 6-6 6-3 6-3 6-2 6-3 6-3 6-5	299 292 310 290 258 268 323 322 231 300 190 320 303 274 215 225 225 243	29 27 24 29 31 23 26 26 26 33 25 24 22 25 29 31 28 26 32	6 4 R 7 7 7 R 8 5 3 5 5 111 3 2 2 2 7 8 8 4 1 7 7	Wyoming Georgia Kansas State East Carolina NC State UTEP Ohio State Virginia Tech Georgia Vanderbilt LSU Virginia Tech Florida State Oregon Texas Michigan State Oregon Texas Texas A&M-Commerce Nebraska-Omaha	Eaton, Colo. Hephzibah, Ga. Kearney, Neb. Belhaven, N.C. Palm Beach Gardens, Fla. Oakland, Calif. Farrell,, Penn. Wilmington, N.C. Fayetteville, Ga. Santa Claus, Ind. Miami, Fla. Baltimore, Md. Washington, D.C. Northridge, Calif. San Francisco. Calif. North Olmsted, Ohio lvy, Va. Louisville, Ky. Wahoo, Neb.
98 Unrein, Mitch 90 Washington, Cornelius 65 Whitehair, Cody 69 Wilson, CJ 97 Young, Willie NON-FOOTBALL ILLNESS 45 Robertson-Harris. Rov RESERVE / INJURED 76 Adams, Mike 71 Becton, Nick 22 Boykin, Brandon 6 Cutler, Jay 95 Ferguson, Ego 23 Fuller, Kyle 91 Goldman, Eddie 55 Grasu, Hroniss 99 Houston, Lamarr 2 Hoyer, Brian 75 Long, Kyle 43 Mason, Danny 86 Miller, Zach 19 Royal, Eddie	DL DL OL DL LB COL DB DB DL DB DL COL LB QB OL LB QR COL LB QR COL LB COL	6-4 6-4 6-3 6-7 6-7 6-6 6-3 6-2 5-11 6-4 6-3 6-2 6-6 6-3 6-5 5-10	299 292 310 290 258 268 323 322 185 231 300 190 303 274 215 320 235 243 190	29 27 24 29 31 23 26 26 33 25 24 22 25 29 31 28 32 30	6 4 R 7 7 7 R S 5 3 5 5 111 3 2 2 7 8 4 1 7 9	Wyoming Georgia Kansas State East Carolina NC State UTEP Ohio State Virginia Tech Georgia Vanderbilt LSU Virginia Tech Florida State Oregon Texas Michigan State Oregon Texas A&M-Commerce Nebraska-Omaha Virginia Tech	Eaton, Colo. Hephzibah, Ga. Kearney, Neb. Belhaven, N.C. Palm Beach Gardens, Fla. Oakland, Calif. Farrell,, Penn. Wilmington, N.C. Fayetteville, Ga. Santa Claus, Ind. Miami, Fla. Baltimore, Md. Washington, D.C. Northridge, Calif. San Francisco. Calif. North Olmsted, Ohio Ivy, Va. Louisville, Ky. Wahoo, Neb. Alexandria, Va.
98 Unrein, Mitch 90 Washington, Cornelius 65 Whitehair, Cody 69 Wilson, CJ 97 Young, Willie NON-FOOTBALL ILLNESS 45 Robertson-Harris, Rov RESERVE / INJURED 76 Adams, Mike 71 Becton, Nick 22 Boykin, Brandon 6 Cutter, Jay 95 Ferguson, Ego 23 Fuller, Kyle 91 Goldman, Eddie 55 Grasu, Hroniss 99 Houston, Lamarr 2 Hoyer, Brian 75 Long, Kyle 43 Mason, Danny 86 Miller, Zach 19 Royal, Eddie 8 Shaw, Connor	DL DL OL LB COL DB QB DL OL LB COL DB COL LB DB DL COL LB COL	6-4 6-4 6-3 6-7 6-6 5-10 6-3 6-2 6-3 6-3 6-2 6-6 6-3 6-5-10 6-1	299 292 310 290 258 268 268 323 322 185 231 300 190 320 323 274 215 320 235 243 190 210	29 27 24 29 31 23 26 26 26 26 26 33 25 22 22 22 22 22 31 28 26 32 30 31 25 25 25 26 31 25 25 26 31 31 25 25 26 31 31 26 31 31 26 31 31 31 31 31 31 31 31 31 31 31 31 31	6 4 R 7 7 7 R S 5 3 5 5 11 3 2 2 7 8 4 1 7 9 2	Wyoming Georgia Kansas State East Carolina NC State UTEP Ohio State Virginia Tech Georgia Vanderbilt LSU Virginia Tech Florida State Oregon Texas Michigan State Oregon Texas A&M-Commerce Nebraska-Omaha Virginia Tech South Carolina	Eaton, Colo. Hephzibah, Ga. Kearney, Neb. Belhaven, N.C. Palm Beach Gardens, Fla. Oakland, Calif. Farrell,, Penn. Wilmington, N.C. Fayetteville, Ga. Santa Claus, Ind. Miami, Fla. Baltimore, Md. Washington, D.C. Northridge, Calif. San Francisco. Calif. North Olmsted, Ohio lvy, Va. Louisville, Ky. Wahoo, Neb. Alexandria, Va. Flowery Branch, Ga.
98 Unrein, Mitch 90 Washington, Cornelius 65 Whitehair, Cody 69 Wilson, CJ 97 Young, Willie NON-FOOTBALL ILLNESS 45 Robertson-Harris, Rov RESERVE / INJURED 76 Adams, Mike 71 Becton, Nick 22 Boykin, Brandon 6 Cutter, Jay 95 Ferguson, Ego 23 Fuller, Kyle 91 Goldman, Eddie 55 Grasu, Hroniss 99 Houston, Lamarr 2 Hoyer, Brian 75 Long, Kyle 43 Mason, Danny 86 Miller, Zach 19 Royal, Eddie 8 Shaw, Connor 93 Sutton, Will	DL DL DL DL DL DL DB DD DL DB DD	6-4 6-4 6-3 6-7 6-7 6-6 5-10 6-3 6-3 6-3 6-5 5-10 6-3 6-5 6-6 6-3 6-5 5-10 6-3 6-6 6-3 6-6 6-3 6-6 6-1 6-1 6-1 6-1 6-1 6-1 6-1 6-1 6-1	299 292 310 290 258 268 323 322 185 320 320 323 327 4215 320 235 243 190 297	29 27 24 29 31 23 26 26 26 26 26 27 25 29 31 28 26 32 32 25 26 32 25 26 26 32 25 26 26 26 26 31 27 27 27 27 27 27 27 27 27 27 27 27 27	6 4 R 7 7 7 R 8 5 3 5 111 3 2 2 2 7 8 4 1 7 7 9 2 3	Wyoming Georgia Kansas State East Carolina NC State UTEP Ohio State Virginia Tech Georgia Vanderbilt LSU Virginia Tech Florida State Oregon Texas Michigan State Oregon Texas A&M-Commerce Nebraska-Omaha Virginia Tech South Carolina Arizona State	Eaton, Colo. Hephzibah, Ga. Kearney, Neb. Belhaven, N.C. Palm Beach Gardens, Fla. Oakland, Calif. Farrell., Penn. Wilmington, N.C. Fayetteville, Ga. Santa Claus, Ind. Miami, Fla. Baltimore, Md. Washington, D.C. Northridge, Calif. San Francisco. Calif. North Olmsted, Ohio Ivy, Va. Louisville, Ky. Wahoo, Neb. Alexandria, Va. Flowery Branch, Ga. Corona, Calif.
98 Unrein, Mitch 90 Washington, Cornelius 65 Whitehair, Cody 69 Wilson, CJ 97 Young, Willie NON-FOOTBALL ILLNESS 45 Robertson-Harris. Rov RESERVE / INJURED 76 Adams, Mike 71 Becton, Nick 22 Boykin, Brandon 6 Cutler, Jay 95 Ferguson, Ego 23 Fuller, Kyle 91 Goldman, Eddie 55 Grasu, Hroniss 99 Houston. Lamarr 2 Hoyer, Brian 75 Long, Kyle 43 Mason, Danny 86 Miller, Zach 19 Royal, Eddie 8 Shaw, Connor 93 Sutton, Will 59 Trevathan, Danny	DL DL DL DL LB LB OL OL DB DL DB DL LB DL LB QB DL LB QB DL LB DB DL DB DL LB DB DL DB	6-4 6-3 6-3 6-4 6-7 6-6 5-10 6-3 6-2 5-11 6-4 6-3 6-3 6-5 5-10 6-1	299 292 310 290 258 268 323 322 185 231 300 274 215 223 235 243 190 297 239	29 27 24 29 31 23 26 26 26 26 25 29 31 28 26 32 30 32 52 52 52 52 52 52 52 52 52 52 52 52 52	6 4 R 7 7 7 R 5 3 3 5 11 3 2 2 2 7 8 4 1 7 7 9 2 3 5 5	Wyoming Georgia Kansas State East Carolina NC State UTEP Ohio State Virginia Tech Georgia Vanderbilt LSU Virginia Tech Florida State Oregon Texas Michigan State Oregon Texas A&M-Commerce Nebraska-Omaha Virginia Tech South Carolina Arizona State Kentucky	Eaton, Colo. Hephzibah, Ga. Kearney, Neb. Belhaven, N.C. Palm Beach Gardens, Fla. Oakland, Calif. Farrell,, Penn. Wilmington, N.C. Fayetteville, Ga. Santa Claus, Ind. Miami, Fla. Baltimore, Md. Washington, D.C. Northridge, Calif. San Francisco. Calif. North Olmsted, Ohio lvy, Va. Louisville, Ky. Wahoo, Neb. Alexandria, Va. Flowery Branch, Ga. Corona, Calif. Youngstown, Ohio
98 Unrein, Mitch 90 Washington, Cornelius 65 Whitehair, Cody 69 Wilson, CJ 97 Young, Willie NON-FOOTBALL ILLNESS 45 Robertson-Harris. Rov RESERVE / INJURED 76 Adams, Mike 71 Becton, Nick 22 Boykin, Brandon 6 Cutler, Jay 95 Ferguson, Ego 23 Fuller, Kyle 91 Goldman, Eddie 55 Grasu, Hroniss 99 Houston, Lamarr 2 Hoyer, Brian 75 Long, Kyle 43 Mason, Danny 86 Miller, Zach 19 Royal, Eddie 8 Shaw, Connor 93 Sutton, Will 59 Trevathan, Danny 13 White, Kevin	DL DL OL DL LB COL DB DB DL DB DL COL LB QB OL LB QB OL LB WR QB DL LB WR	6-4 6-4 6-3 6-4 6-7 6-6 6-5-10 6-3 6-2 5-11 6-4 6-3 6-2 6-6 6-3 6-5 5-10 6-1 6-1 6-1 6-1 6-3	299 292 310 290 258 268 323 332 185 231 300 190 320 320 215 243 190 210 297 219 219	29 27 24 29 31 23 26 26 26 26 33 25 24 22 25 29 31 28 30 25 26 32 32 32 32 32 32 32 32 32 32 32 32 32	6 4 R 7 7 7 R 5 3 3 5 11 3 2 2 7 8 4 1 7 9 2 2 3 5 5 2	Wyoming Georgia Kansas State East Carolina NC State UTEP Ohio State Virginia Tech Georgia Vanderbilt LSU Virginia Tech Florida State Oregon Texas Michigan State Oregon Texas A&M-Commerce Nebraska-Omaha Virginia Tech South Carolina Arizona State Kentucky West Virginia	Eaton, Colo. Hephzibah, Ga. Kearney, Neb. Belhaven, N.C. Palm Beach Gardens, Fla. Oakland, Calif. Farrell,, Penn. Wilmington, N.C. Fayetteville, Ga. Santa Claus, Ind. Miami, Fla. Baltimore, Md. Washington, D.C. Northridge, Calif. San Francisco. Calif. North Olmsted, Ohio Ivy, Va. Louisville, Ky. Wahoo, Neb. Alexandria, Va. Flowery Branch, Ga. Corona, Calif. Youngstown, Ohio Plainfield, N.J.
98 Unrein, Mitch 90 Washington, Cornelius 65 Whitehair, Cody 69 Wilson, CJ 97 Young, Willie NON-FOOTBALL ILLNESS 45 Robertson-Harris. Rov RESERVE / INJURED 76 Adams, Mike 71 Becton, Nick 22 Boykin, Brandon 6 Cutler, Jay 95 Ferguson, Ego 23 Fuller, Kyle 91 Goldman, Eddie 55 Grasu, Hroniss 99 Houston. Lamarr 2 Hoyer, Brian 75 Long, Kyle 43 Mason, Danny 86 Miller, Zach 19 Royal, Eddie 8 Shaw, Connor 93 Sutton, Will 59 Trevathan, Danny	DL DL DL DL LB LB OL OL DB DL DB DL LB DL LB QB DL LB QB DL LB DB DL DB DL LB DB DL DB	6-4 6-3 6-3 6-4 6-7 6-6 5-10 6-3 6-2 5-11 6-4 6-3 6-3 6-5 5-10 6-1	299 292 310 290 258 268 323 322 185 231 300 274 215 223 235 243 190 297 239	29 27 24 29 31 23 26 26 26 26 25 29 31 28 26 32 30 32 52 52 52 52 52 52 52 52 52 52 52 52 52	6 4 R 7 7 7 R 5 3 3 5 11 3 2 2 2 7 8 4 1 7 7 9 2 3 5 5	Wyoming Georgia Kansas State East Carolina NC State UTEP Ohio State Virginia Tech Georgia Vanderbilt LSU Virginia Tech Florida State Oregon Texas Michigan State Oregon Texas A&M-Commerce Nebraska-Omaha Virginia Tech South Carolina Arizona State Kentucky	Eaton, Colo. Hephzibah, Ga. Kearney, Neb. Belhaven, N.C. Palm Beach Gardens, Fla. Oakland, Calif. Farrell,, Penn. Wilmington, N.C. Fayetteville, Ga. Santa Claus, Ind. Miami, Fla. Baltimore, Md. Washington, D.C. Northridge, Calif. San Francisco. Calif. North Olmsted, Ohio lvy, Va. Louisville, Ky. Wahoo, Neb. Alexandria, Va. Flowery Branch, Ga. Corona, Calif. Youngstown, Ohio
98 Unrein, Mitch 90 Washington, Cornelius 65 Whitehair, Cody 69 Wilson, CJ 97 Young, Willie NON-FOOTBALL ILLNESS 45 Robertson-Harris, Rov RESERVE / INJURED 76 Adams, Mike 71 Becton, Nick 22 Boykin, Brandon 6 Cutter, Jay 95 Ferguson, Ego 23 Fuller, Kyle 91 Goldman, Eddie 55 Grasu, Hroniss 99 Houston, Lamarr 2 Hoyer, Brian 75 Long, Kyle 43 Mason, Danny 86 Miller, Zach 19 Royal, Eddie 8 Shaw, Connor 93 Sutton, Will 59 Trevathan, Danny 13 White, Kevin 10 Wilson, Marquess	DL DL OL DL LB COL DB DB DL DB DL COL LB QB OL LB QB OL LB WR QB DL LB WR	6-4 6-4 6-3 6-4 6-7 6-6 6-5-10 6-3 6-2 5-11 6-4 6-3 6-2 6-6 6-3 6-5 5-10 6-1 6-1 6-1 6-1 6-3	299 292 310 290 258 268 323 332 185 231 300 190 320 320 215 243 190 210 297 219 219	29 27 24 29 31 23 26 26 26 26 33 25 24 22 25 29 31 28 30 25 26 32 32 32 32 32 32 32 32 32 32 32 32 32	6 4 R 7 7 7 R 5 3 3 5 11 3 2 2 7 8 4 1 7 9 2 2 3 5 5 2	Wyoming Georgia Kansas State East Carolina NC State UTEP Ohio State Virginia Tech Georgia Vanderbilt LSU Virginia Tech Florida State Oregon Texas Michigan State Oregon Texas A&M-Commerce Nebraska-Omaha Virginia Tech South Carolina Arizona State Kentucky West Virginia	Eaton, Colo. Hephzibah, Ga. Kearney, Neb. Belhaven, N.C. Palm Beach Gardens, Fla. Oakland, Calif. Farrell,, Penn. Wilmington, N.C. Fayetteville, Ga. Santa Claus, Ind. Miami, Fla. Baltimore, Md. Washington, D.C. Northridge, Calif. San Francisco. Calif. North Olmsted, Ohio Ivy, Va. Louisville, Ky. Wahoo, Neb. Alexandria, Va. Flowery Branch, Ga. Corona, Calif. Youngstown, Ohio Plainfield, N.J.
98 Unrein, Mitch 90 Washington, Cornelius 65 Whitehair, Cody 69 Wilson, CJ 97 Young, Willie NON-FOOTBALL ILLNESS 45 Robertson-Harris. Roy RESERVE / INJURED 76 Adams, Mike 71 Becton, Nick 22 Boykin, Brandon 6 Cutler, Jay 95 Ferguson, Ego 23 Fuller, Kyle 91 Goldman, Eddie 55 Grasu, Hroniss 99 Houston, Lamarr 2 Hoyer, Brian 75 Long, Kyle 43 Mason, Danny 86 Miller, Zach 19 Royal, Eddie 8 Shaw, Connor 93 Sutton, Will 59 Trevathan, Danny 13 White, Kevin 10 Wilson, Marquess	DL DL DL LB LB OL OL DB DL DB DL LB QB DL LB QB UL LB WR QB UL LB WR QB UL UB WR	6-4 6-4 6-3 6-4 6-7 6-6-5-10 6-3 6-2 5-11 6-4 6-3 6-5 5-10 6-1 6-1 6-1 6-3 6-4	299 292 310 258 268 323 322 185 231 320 323 322 215 320 227 4215 225 243 190 297 297 216 206	29 27 24 29 31 23 26 26 26 26 26 22 25 31 28 26 29 31 28 26 26 26 26 26 26 26 26 26 26 26 26 26	6 4 R 7 7 7 R S 5 3 5 5 111 3 2 2 7 7 8 4 1 7 7 9 2 2 3 5 5 2 4	Wyoming Georgia Kansas State East Carolina NC State UTEP Ohio State Virginia Tech Georgia Vanderbilt LSU Virginia Tech Florida State Oregon Texas Michigan State Oregon Texas A&M-Commerce Nebraska-Omaha Virginia Tech South Carolina Arizona State Kentucky West Virginia Washington State	Eaton, Colo. Hephzibah, Ga. Kearney, Neb. Belhaven, N.C. Palm Beach Gardens, Fla. Oakland, Calif. Farrell,, Penn. Wilmington, N.C. Fayetteville, Ga. Santa Claus, Ind. Miami, Fla. Baltimore, Md. Washington, D.C. Northridge, Calif. San Francisco. Calif. North Olmsted, Ohio Ivy, Va. Louisville, Ky. Wahoo, Neb. Alexandria, Va. Flowery Branch, Ga. Corona, Calif. Youngstown, Ohio Plainfield, N.J. Tulare, Calif.
98 Unrein, Mitch 90 Washington, Cornelius 65 Whitehair, Cody 69 Wilson, CJ 97 Young, Willie NON-FOOTBALL ILLNESS 45 Robertson-Harris. Rov RESERVE / INJURED 76 Adams, Mike 71 Becton, Nick 22 Boykin, Brandon 6 Cutler, Jay 95 Ferguson, Ego 23 Fuller, Kyle 91 Goldman, Eddie 55 Grasu, Hroniss 99 Houston, Lamarr 2 Hoyer, Brian 75 Long, Kyle 43 Mason, Danny 86 Miller, Zach 19 Royal, Eddie 8 Shaw, Connor 93 Sutton, Will 59 Trevathan, Danny 13 White, Kevin 10 Wilson, Marquess PRACTICE SQUAD INJURED LIST 88 Anderson, Busta	DL DL DL LB DL DL LB QB DL LB QB DL LB QB DL LB QB TE WR QB TE WR TE TE	6-4 6-4 6-3 6-4 6-7 6-6 5-10 6-3 6-2 6-6 6-3 6-3 6-3 6-1 6-1 6-1 6-3 6-4 6-3 6-4	299 292 310 290 258 268 323 322 185 231 190 320 320 323 327 215 320 210 297 239 216 206 206	29 27 24 29 31 23 26 26 26 26 25 25 22 25 29 31 28 26 26 25 24 22 25 25 25 26 26 26 27 27 27 27 27 27 27 27 27 27 27 27 27	6 44 R 7 7 7 R 8 5 3 5 5 11 3 3 2 2 2 7 7 8 4 1 1 7 7 9 2 3 5 5 2 4 4 2 2	Wyoming Georgia Kansas State East Carolina NC State UTEP Ohio State Virginia Tech Georgia Vanderbilt LSU Virginia Tech Florida State Oregon Texas Michigan State Oregon Texas A&M-Commerce Nebraska-Omaha Virginia Tech South Carolina Arizona State Kentucky West Virginia Washington State	Eaton, Colo. Hephzibah, Ga. Kearney, Neb. Belhaven, N.C. Palm Beach Gardens, Fla. Oakland, Calif. Farrell,, Penn. Wilmington, N.C. Fayetteville, Ga. Santa Claus, Ind. Miami, Fla. Baltimore, Md. Washington, D.C. Northridge, Calif. San Francisco. Calif. North Olmsted, Ohio Ivy, Va. Louisville, Ky. Wahoo, Neb. Alexandria, Va. Flowery Branch, Ga. Corona, Calif. Youngstown, Ohio Plainfield, N.J. Tulare, Calif.
98 Unrein, Mitch 90 Washington, Cornelius 65 Whitehair, Cody 69 Wilson, CJ 97 Young, Willie NON-FOOTBALL ILLNESS 45 Robertson-Harris. Roy RESERVE / INJURED 76 Adams, Mike 71 Becton, Nick 22 Boykin, Brandon 6 Cutler, Jay 95 Ferguson, Ego 23 Fuller, Kyle 91 Goldman, Eddie 55 Grasu, Hroniss 99 Houston, Lamarr 2 Hoyer, Brian 75 Long, Kyle 43 Mason, Danny 86 Miller, Zach 19 Royal, Eddie 8 Shaw, Connor 93 Sutton, Will 59 Trevathan, Danny 13 White, Kevin 10 Wilson, Marquess	DL DL DL LB LB OL OL DB DL DB DL LB QB DL LB QB UL LB WR QB UL LB WR QB UL UB WR	6-4 6-4 6-3 6-4 6-7 6-6-5-10 6-3 6-2 5-11 6-4 6-3 6-5 5-10 6-1 6-1 6-1 6-3 6-4	299 292 310 258 268 323 322 185 231 320 323 322 215 320 227 4215 225 243 190 297 297 216 206	29 27 24 29 31 23 26 26 26 26 26 22 25 31 28 26 29 31 28 26 26 26 26 26 26 26 26 26 26 26 26 26	6 4 R 7 7 7 R S 5 3 5 5 111 3 2 2 7 7 8 4 1 7 7 9 2 2 3 5 5 2 4	Wyoming Georgia Kansas State East Carolina NC State UTEP Ohio State Virginia Tech Georgia Vanderbilt LSU Virginia Tech Florida State Oregon Texas Michigan State Oregon Texas A&M-Commerce Nebraska-Omaha Virginia Tech South Carolina Arizona State Kentucky West Virginia Washington State	Eaton, Colo. Hephzibah, Ga. Kearney, Neb. Belhaven, N.C. Palm Beach Gardens, Fla. Oakland, Calif. Farrell,, Penn. Wilmington, N.C. Fayetteville, Ga. Santa Claus, Ind. Miami, Fla. Baltimore, Md. Washington, D.C. Northridge, Calif. San Francisco. Calif. North Olmsted, Ohio Ivy, Va. Louisville, Ky. Wahoo, Neb. Alexandria, Va. Flowery Branch, Ga. Corona, Calif. Youngstown, Ohio Plainfield, N.J. Tulare, Calif.
98 Unrein, Mitch 90 Washington, Cornelius 65 Whitehair, Cody 69 Wilson, CJ 97 Young, Willie NON-FOOTBALL ILLNESS 45 Robertson-Harris, Rov RESERVE / INJURED 76 Adams, Mike 71 Becton, Nick 22 Boykin, Brandon 6 Cutter, Jay 95 Ferguson, Ego 23 Fuller, Kyle 91 Goldman, Eddie 55 Grasu, Hroniss 99 Houston, Lamarr 2 Hoyer, Brian 75 Long, Kyle 43 Mason, Danny 86 Miller, Zach 19 Royal, Eddie 8 Shaw, Connor 93 Sutton, Will 59 Trevathan, Danny 13 White, Kevin 10 Wilson, Marquess PRACTICE SQUAD INJURED LIST 88 Anderson, Busta 87 Perillo, Justin	DL DL DL LB DL DL LB QB DL LB QB DL LB QB DL LB QB TE WR QB TE WR TE TE	6-4 6-4 6-3 6-4 6-7 6-6 5-10 6-3 6-2 6-6 6-3 6-3 6-3 6-1 6-1 6-1 6-3 6-4 6-3 6-4	299 292 310 290 258 268 323 322 185 231 190 320 320 323 327 215 320 210 297 239 216 206 206	29 27 24 29 31 23 26 26 26 26 25 25 22 25 29 31 28 26 26 25 24 22 25 25 25 26 26 26 27 27 27 27 27 27 27 27 27 27 27 27 27	6 44 R 7 7 7 R 8 5 3 5 5 11 3 3 2 2 2 7 7 8 4 1 1 7 7 9 2 3 5 5 2 4 4 2 2	Wyoming Georgia Kansas State East Carolina NC State UTEP Ohio State Virginia Tech Georgia Vanderbilt LSU Virginia Tech Florida State Oregon Texas Michigan State Oregon Texas A&M-Commerce Nebraska-Omaha Virginia Tech South Carolina Arizona State Kentucky West Virginia Washington State	Eaton, Colo. Hephzibah, Ga. Kearney, Neb. Belhaven, N.C. Palm Beach Gardens, Fla. Oakland, Calif. Farrell,, Penn. Wilmington, N.C. Fayetteville, Ga. Santa Claus, Ind. Miami, Fla. Baltimore, Md. Washington, D.C. Northridge, Calif. San Francisco. Calif. North Olmsted, Ohio Ivy, Va. Louisville, Ky. Wahoo, Neb. Alexandria, Va. Flowery Branch, Ga. Corona, Calif. Youngstown, Ohio Plainfield, N.J. Tulare, Calif.
98 Unrein, Mitch 90 Washington, Cornelius 65 Whitehair, Cody 69 Wilson, CJ 97 Young, Willie NON-FOOTBALL ILLNESS 45 Robertson-Harris. Roy RESERVE / INJURED 76 Adams, Mike 71 Becton, Nick 22 Boykin, Brandon 6 Cutler, Jay 95 Ferguson, Ego 23 Fuller, Kyle 91 Goldman, Eddie 55 Grasu, Hroniss 99 Houston, Lamarr 2 Hoyer, Brian 75 Long, Kyle 43 Mason, Danny 86 Miller, Zach 19 Royal, Eddie 8 Shaw, Connor 93 Sutton, Will 59 Trevathan, Danny 13 White, Kevin 10 Wilson, Marquess PRACTICE SQUAD INJURED LIST 88 Anderson, Busta 87 Perillo, Justin	DL DL DL LB DL DB DL LB QB DL LB WR QB DL LB WR TE TE	6-4 6-4 6-3 6-4 6-7 6-6-5-10 6-3 6-2 5-11 6-4 6-3 6-1 6-1 6-3 6-4 6-3	299 292 310 290 258 268 323 322 185 231 320 323 322 215 320 235 224 215 297 216 206 246 250	29 27 24 29 31 23 26 26 26 26 25 22 25 31 28 26 29 31 28 26 26 26 26 27 29 29 31 20 20 20 20 20 20 20 20 20 20 20 20 20	6 4 R 7 7 7 R S 5 3 5 5 11 3 2 2 2 7 8 4 1 7 9 9 2 3 5 5 2 4 4 2 3 3	Wyoming Georgia Kansas State East Carolina NC State UTEP Ohio State Virginia Tech Georgia Vanderbilt LSU Virginia Tech Florida State Oregon Texas Michigan State Oregon Texas A&M-Commerce Nebraska-Omaha Virginia Tech South Carolina Arizona State Kentucky West Virginia Washington State South Carolina Maine	Eaton, Colo. Hephzibah, Ga. Kearney, Neb. Belhaven, N.C. Palm Beach Gardens, Fla. Oakland, Calif. Farrell,, Penn. Wilmington, N.C. Fayetteville, Ga. Santa Claus, Ind. Miami, Fla. Baltimore, Md. Washington, D.C. Northridge, Calif. San Francisco. Calif. North Olmsted, Ohio Ivy, Va. Louisville, Ky. Wahoo, Neb. Alexandria, Va. Flowery Branch, Ga. Corona, Calif. Youngstown, Ohio Plainfield, N.J. Tulare, Calif. Powder Springs, Ga. Wilmington, Del.
98 Unrein, Mitch 90 Washington, Cornelius 65 Whitehair, Cody 69 Wilson, CJ 97 Young, Willie NON-FOOTBALL ILLNESS 45 Robertson-Harris. Rov RESERVE / INJURED 76 Adams, Mike 71 Becton, Nick 22 Boykin, Brandon 6 Cutler, Jay 95 Ferguson, Ego 23 Fuller, Kyle 91 Goldman, Eddie 55 Grasu, Hroniss 99 Houston, Lamarr 2 Hoyer, Brian 75 Long, Kyle 43 Mason, Danny 86 Miller, Zach 19 Royal, Eddie 8 Shaw, Connor 93 Sutton, Will 59 Trevathan, Danny 13 White, Kevin 10 Wilson, Marquess PRACTICE SQUAD INJURED LIST 88 Anderson, Busta 87 Perillo, Justin	DL DL DL LB DL DB DL LB QB DL LB WR QB DL LB WR WR	6-4 6-4 6-3 6-4 6-7 6-6 5-10 6-3 6-2 5-11 6-4 6-3 6-3 6-3 6-1 6-1 6-3 6-4 6-3 6-4 6-3 6-4	299 292 310 290 258 268 323 322 185 231 300 190 320 323 323 324 215 320 210 297 210 297 216 206 246 250	29 27 24 29 31 23 26 26 26 26 25 25 24 22 25 30 25 25 26 26 26 26 25 24 22 25 25 24 22 25 25 25 25 25 25 25 25 25 25 25 25	6 44 R 7 7 7 R 8 5 3 5 5 11 3 2 2 2 7 8 4 1 7 7 9 2 2 3 5 5 2 4 4 2 3 3	Wyoming Georgia Kansas State East Carolina NC State UTEP Ohio State Virginia Tech Georgia Vanderbilt LSU Virginia Tech Florida State Oregon Texas Michigan State Oregon Texas A&M-Commerce Nebraska-Omaha Virginia Tech South Carolina Arizona State Kentucky West Virginia Washington State South Carolina Maine	Eaton, Colo. Hephzibah, Ga. Kearney, Neb. Belhaven, N.C. Palm Beach Gardens, Fla. Oakland, Calif. Farrell,, Penn. Wilmington, N.C. Fayetteville, Ga. Santa Claus, Ind. Miami, Fla. Baltimore, Md. Washington, D.C. Northridge, Calif. San Francisco. Calif. North Olmsted, Ohio Ivy, Va. Louisville, Ky. Wahoo, Neb. Alexandria, Va. Flowery Branch, Ga. Corona, Calif. Youngstown, Ohio Plainfield, N.J. Tulare, Calif. Powder Springs, Ga. Wilmington, Del. Riverside, Calif.
98 Unrein, Mitch 90 Washington, Cornelius 65 Whitehair, Cody 69 Wilson, CJ 97 Young, Willie NON-FOOTBALL ILLNESS 45 Robertson-Harris. Rov RESERVE / INJURED 76 Adams, Mike 71 Becton, Nick 22 Boykin, Brandon 6 Cutler, Jay 95 Ferguson, Ego 23 Fuller, Kyle 91 Goldman, Eddie 55 Grasu, Hroniss 99 Houston. Lamarr 2 Hoyer, Brian 75 Long, Kyle 43 Mason, Danny 86 Miller, Zach 19 Royal, Eddie 8 Shaw, Connor 93 Sutton, Will 59 Trevathan, Danny 13 White, Kevin 10 Wilson, Marquess PRACTICE SQUAD INJURED LIST 88 Anderson, Busta 87 Perillo, Justin	DL DL DL LB DL OL LB DB DL OL LB WR QB DL LB WR WR WR	6-4 6-4 6-3 6-4 6-7 6-6 5-10 6-3 6-2 6-6 6-3 6-2 6-1 6-1 6-3 6-4 6-3 6-4 6-3 6-4 6-3 6-4 6-3	299 292 310 258 268 323 322 185 231 300 320 320 323 274 215 223 243 243 240 229 239 240 210 297 239 246 250	29 27 24 29 31 23 26 26 26 26 23 25 24 22 25 29 30 25 26 26 24 22 25 29 24 22 25 26 26 26 26 27 27 27 27 27 27 27 27 27 27 27 27 27	6 44 R 7 7 7 R 8 5 3 5 5 111 3 3 2 2 2 7 8 4 1 1 7 9 2 3 3 5 2 4 4 2 3 3 1 1	Wyoming Georgia Kansas State East Carolina NC State UTEP Ohio State Virginia Tech Georgia Vanderbilt LSU Virginia Tech Florida State Oregon Texas Michigan State Oregon Texas A&M-Commerce Nebraska-Omaha Virginia Tech South Carolina Arizona State Kentucky West Virginia Washington State South Carolina Maine Utah Pittsburg State	Eaton, Colo. Hephzibah, Ga. Kearney, Neb. Belhaven, N.C. Palm Beach Gardens, Fla. Oakland, Calif. Farrell,, Penn. Wilmington, N.C. Fayetteville, Ga. Santa Claus, Ind. Miami, Fla. Baltimore, Md. Washington, D.C. Northridge, Calif. San Francisco. Calif. North Olmsted, Ohio Ivy, Va. Louisville, Ky. Wahoo, Neb. Alexandria, Va. Flowery Branch, Ga. Corona, Calif. Youngstown, Ohio Plainfield, N.J. Tulare, Calif. Powder Springs, Ga. Wilmington, Del. Riverside, Calif. Kansas City, Mo.
98 Unrein, Mitch 90 Washington, Cornelius 65 Whitehair, Cody 69 Wilson, CJ 97 Young, Willie NON-FOOTBALL ILLNESS 45 Robertson-Harris, Rov RESERVE / INJURED 76 Adams, Mike 71 Becton, Nick 22 Boykin, Brandon 6 Cutler, Jay 95 Ferguson, Ego 23 Fuller, Kyle 91 Goldman, Eddie 55 Grasu, Hroniss 99 Houston. Lamarr 2 Hoyer, Brian 75 Long, Kyle 43 Mason, Danny 86 Miller, Zach 19 Royal, Eddie 8 Shaw, Connor 93 Sutton, Will 59 Trevathan, Danny 13 White, Kevin 10 Wilson, Marquess PRACTICE SQUAD INJURED LIST 88 Anderson, Busta 87 Perillo, Justin PRACTICE SQUAD 18 Anderson, Dres 20 Bausby, De'Vante 43 Cobb, David	DL DL DL LB DB DL OL LB TE WR QB DL LB WR QB DL LB WR QB DL LB WR RB RB	6-4 6-4 6-3 6-7 6-6 5-10 6-3 6-2 6-3 6-3 6-2 6-1 6-3 6-3 6-4 6-3 6-4 6-3 6-4 6-3 6-4 6-3 6-4 6-3 6-4 6-3 6-4 6-3 6-3 6-4 6-5 6-1 6-1 6-1 6-1 6-1 6-1 6-1 6-1 6-1 6-1	299 292 310 290 258 268 323 322 185 231 300 320 320 323 321 215 243 216 206 297 239 216 206 250	29 27 24 29 31 23 26 26 26 26 33 25 24 22 25 29 31 28 26 26 24 22 25 25 29 25 26 26 27 27 27 27 27 27 27 27 27 27 27 27 27	6 44 R 7 7 7 R S 5 3 5 5 111 3 3 2 2 2 7 8 4 1 1 7 9 2 2 3 3 5 5 2 4 4 2 3 3 1 1 2 2	Wyoming Georgia Kansas State East Carolina NC State UTEP Ohio State Virginia Tech Georgia Vanderbilt LSU Virginia Tech Florida State Oregon Texas Michigan State Oregon Texas A&M-Commerce Nebraska-Omaha Virginia Tech South Carolina Arizona State Kentucky West Virginia Washington State South Carolina Maine Utah Pittsburg State Minnesota	Eaton, Colo. Hephzibah, Ga. Kearney, Neb. Belhaven, N.C. Palm Beach Gardens, Fla. Oakland, Calif. Farrell., Penn. Wilmington, N.C. Fayetteville, Ga. Santa Claus, Ind. Miami, Fla. Baltimore, Md. Washington, D.C. Northridge, Calif. San Francisco. Calif. North Olmsted, Ohio lvy, Va. Louisville, Ky. Wahoo, Neb. Alexandria, Va. Flowery Branch, Ga. Corona, Calif. Youngstown, Ohio Plainfield, N.J. Tulare, Calif. Powder Springs, Ga. Wilmington, Del. Riverside, Calif. Kansas City, Mo. Killeen, Texas
98 Unrein, Mitch 90 Washington, Cornelius 65 Whitehair, Cody 69 Wilson, CJ 97 Young, Willie NON-FOOTBALL ILLNESS 45 Robertson-Harris. Roy RESERVE / INJURED 76 Adams, Mike 71 Becton, Nick 22 Boykin, Brandon 6 Cutler, Jay 95 Ferguson, Ego 23 Fuller, Kyle 91 Goldman, Eddie 55 Grasu, Hroniss 99 Houston. Lamarr 2 Hoyer, Brian 75 Long, Kyle 43 Mason, Danny 86 Miller, Zach 19 Royal, Eddie 8 Shaw, Connor 93 Sutton, Will 59 Trevathan, Danny 13 White, Kevin 10 Wilson, Marquess PRACTICE SQUAD INJURED LIST 88 Anderson, Busta 87 Perillo, Justin PRACTICE SQUAD 18 Anderson, Dres 20 Bausby, De'Vante 43 Cobb, David 39 Glenn, Jacoby	DL DL DL LB DB DL LB QB DL LB WR QB DL LB WR WR WR WR TE TE	6-4 6-4 6-3 6-4 6-7 6-6 6-5 5-10 6-3 6-2 6-6 6-3 6-3 6-4 6-3 6-4 6-3 6-4 6-3 6-4 6-3 6-4 6-3 6-4 6-3 6-4 6-3 6-4 6-3 6-1 6-1 6-1 6-1 6-1 6-1 6-1 6-1 6-1 6-1	299 292 310 258 268 323 322 185 231 300 190 320 320 215 227 245 215 229 216 250 297 297 297 297 297 297 297 297 297 297	29 27 24 29 31 23 26 26 26 26 26 22 25 31 28 26 29 31 22 22 25 25 24 22 24 22 25 26 26 26 26 26 26 26 27 29 29 29 29 20 20 20 20 20 20 20 20 20 20 20 20 20	6 4 R 7 7 7 R 8 5 3 3 5 11 3 2 2 2 7 8 4 1 7 9 9 2 3 5 5 2 4 4 2 3 3 1 1 2 2 2	Wyoming Georgia Kansas State East Carolina NC State UTEP Ohio State Virginia Tech Georgia Vanderbilt LSU Virginia Tech Florida State Oregon Texas Michigan State Oregon Texas A&M-Commerce Nebraska-Omaha Virginia Tech South Carolina Arizona State Kentucky West Virginia Washington State South Carolina Maine Utah Pittsburg State Minnesota Central Florida	Eaton, Colo. Hephzibah, Ga. Kearney, Neb. Belhaven, N.C. Palm Beach Gardens, Fla. Oakland, Calif. Farrell,, Penn. Wilmington, N.C. Fayetteville, Ga. Santa Claus, Ind. Miami, Fla. Baltimore, Md. Washington, D.C. Northridge, Calif. San Francisco. Calif. North Olmsted, Ohio lvy, Va. Louisville, Ky. Wahoo, Neb. Alexandria, Va. Flowery Branch, Ga. Corona, Calif. Youngstown, Ohio Plainfield, N.J. Tulare, Calif. Powder Springs, Ga. Wilmington, Del. Riverside, Calif. Kansas City, Mo. Killeen, Texas Prichard, Ala.
98 Unrein, Mitch 90 Washington, Cornelius 65 Whitehair, Cody 69 Wilson, CJ 97 Young, Willie NON-FOOTBALL ILLNESS 45 Robertson-Harris. Rov RESERVE / INJURED 76 Adams, Mike 71 Becton, Nick 22 Boykin, Brandon 6 Cutler, Jay 95 Ferguson, Ego 23 Fuller, Kyle 91 Goldman, Eddie 55 Grasu, Hroniss 99 Houston, Lamarr 2 Hoyer, Brian 75 Long, Kyle 43 Mason, Danny 86 Miller, Zach 19 Royal, Eddie 8 Shaw, Connor 93 Sutton, Will 59 Trevathan, Danny 13 White, Kevin 10 Wilson, Marquess PRACTICE SQUAD INJURED LIST 88 Anderson, Busta 87 Perillo, Justin PRACTICE SQUAD 18 Anderson, Dres 20 Bausby, De'Vante 43 Cobb, David 39 Glenn, Jacoby 79 Okoye, Lawrence	DL DL DL LB DL DL DB DL LB QB DL LB WR WR WR TE TE WR DB RB DB DL DL DB DL	6-4 6-4 6-3 6-4 6-7 6-6 6-5-10 6-3 6-2 6-6 6-3 6-2 6-1 6-3 6-4 6-3 6-4 6-3 6-4 6-3 6-4 6-3 6-4 6-3 6-4 6-3 6-4 6-3 6-4 6-3 6-4 6-6 6-6 6-6 6-6 6-7 6-6 6-7 6-7 6-6 6-7 6-7	299 292 310 258 268 323 322 185 231 300 190 320 323 323 323 324 215 225 245 210 297 210 297 210 299 210 299 210 299 210 299 210 299 210 210 210 210 210 210 210 210 210 210	29 27 24 29 31 23 26 26 26 26 25 22 25 25 22 25 25 26 26 26 26 27 27 28 29 20 20 20 20 20 20 20 20 20 20 20 20 20	6 4 R 7 7 7 R 5 3 3 5 5 11 3 3 2 2 2 7 8 4 1 7 7 9 2 3 5 5 2 4 4 2 3 3 1 1 2 2 2 1	Wyoming Georgia Kansas State East Carolina NC State UTEP Ohio State Virginia Tech Georgia Vanderbilt LSU Virginia Tech Florida State Oregon Texas Michigan State Oregon Texas A&M-Commerce Nebraska-Omaha Virginia Tech South Carolina Arizona State Kentucky West Virginia Washington State South Carolina Maine Utah Pittsburg State Minnesota Central Florida None	Eaton, Colo. Hephzibah, Ga. Kearney, Neb. Belhaven, N.C. Palm Beach Gardens, Fla. Oakland, Calif. Farrell,, Penn. Wilmington, N.C. Fayetteville, Ga. Santa Claus, Ind. Miami, Fla. Baltimore, Md. Washington, D.C. Northridge, Calif. San Francisco. Calif. North Olmsted, Ohio lvy, Va. Louisville, Ky. Wahoo, Neb. Alexandria, Va. Flowery Branch, Ga. Corona, Calif. Youngstown, Ohio Plainfield, N.J. Tulare, Calif. Powder Springs, Ga. Wilmington, Del. Riverside, Calif. Kansas City, Mo. Killeen, Texas Prichard, Ala. Croydon, England
98 Unrein, Mitch 90 Washington, Cornelius 65 Whitehair, Cody 69 Wilson, CJ 97 Young, Willie NON-FOOTBALL ILLNESS 45 Robertson-Harris. Rov RESERVE / INJURED 76 Adams, Mike 71 Becton, Nick 22 Boykin, Brandon 6 Cutler, Jay 95 Ferguson, Ego 23 Fuller, Kyle 91 Goldman, Eddie 55 Grasu, Hroniss 99 Houston, Lamarr 2 Hoyer, Brian 75 Long, Kyle 43 Mason, Danny 86 Miller, Zach 19 Royal, Eddie 8 Shaw, Connor 93 Sutton, Will 59 Trevathan, Danny 13 White, Kevin 10 Wilson, Marquess PRACTICE SQUAD INJURED LIST 88 Anderson, Busta 87 Perillo, Justin PRACTICE SQUAD 18 Anderson, Dres 20 Bausby, De'Vante 43 Cobb, David 39 Glenn, Jacoby 79 Okoye, Lawrence 78 Poehls, Will	DL DL DL LB DB DL OL LB QB DL DL LB QB DL DL LB QB DL	6-4 6-4 6-3 6-4 6-7 6-6 5-10 6-3 6-2 5-11 6-0 6-1 6-3 6-3 6-3 6-4 6-3 6-3 6-4 6-3 6-4 6-3 6-4 6-3 6-4 6-3 6-4 6-6 6-6 6-6 6-6 6-6 6-6 6-6 6-6 6-6	299 292 310 258 268 323 322 185 231 300 190 320 333 327 4 215 235 245 210 229 246 250 246 250 290 290 290 290 290 290 290 290 290 29	29 27 24 29 31 23 26 26 26 26 25 25 25 25 25 26 26 22 25 25 24 22 25 25 26 26 27 27 28 29 29 20 20 20 20 20 20 20 20 20 20 20 20 20	6 44 R 7 7 7 R 8 5 3 5 5 11 3 3 2 2 2 7 7 8 4 1 1 7 7 9 2 3 5 5 2 4 4 2 3 3 1 1 2 2 2 1 1 1	Wyoming Georgia Kansas State East Carolina NC State UTEP Ohio State Virginia Tech Georgia Vanderbilt LSU Virginia Tech Florida State Oregon Texas Michigan State Oregon Texas A&M-Commerce Nebraska-Omaha Virginia Tech South Carolina Arizona State Kentucky West Virginia Washington State South Carolina Maine Utah Pittsburg State Minnesota Central Florida None Montana	Eaton, Colo. Hephzibah, Ga. Kearney, Neb. Belhaven, N.C. Palm Beach Gardens, Fla. Oakland, Calif. Farrell,, Penn. Wilmington, N.C. Fayetteville, Ga. Santa Claus, Ind. Miami, Fla. Baltimore, Md. Washington, D.C. Northridge, Calif. San Francisco. Calif. North Olmsted, Ohio Ivy, Va. Louisville, Ky. Wahoo, Neb. Alexandria, Va. Flowery Branch, Ga. Corona, Calif. Youngstown, Ohio Plainfield, N.J. Tulare, Calif. Powder Springs, Ga. Wilmington, Del. Riverside, Calif. Kansas City, Mo. Killeen, Texas Prichard, Ala. Croydon, England Chandler, Ariz.
98 Unrein, Mitch 90 Washington, Cornelius 65 Whitehair, Cody 69 Wilson, CJ 97 Young, Willie NON-FOOTBALL ILLNESS 45 Robertson-Harris. Rov RESERVE / INJURED 76 Adams, Mike 71 Becton, Nick 22 Boykin, Brandon 6 Cutler, Jay 95 Ferguson, Ego 23 Fuller, Kyle 91 Goldman, Eddie 55 Grasu, Hroniss 99 Houston. Lamarr 2 Hoyer, Brian 75 Long, Kyle 43 Mason, Danny 86 Miller, Zach 19 Royal, Eddie 8 Shaw, Connor 93 Sutton, Will 59 Trevathan, Danny 13 White, Kevin 10 Wilson, Marquess PRACTICE SQUAD INJURED LIST 88 Anderson, Busta 87 Perillo, Justin PRACTICE SQUAD 18 Anderson, Dres 20 Bausby, De'Vante 43 Cobb, David 39 Glenn, Jacoby 79 Okoye, Lawrence 78 Poehls, Will 73 Richardson, Cyril	DL DL DL DL LB OL DB DL OL LB DB DL OL LB WR QB DL LB WR QB DL LB OL CD	6-4 6-4 6-3 6-4 6-7 6-6 5-10 6-3 6-2 6-6 6-3 6-2 6-1 6-3 6-4 6-3 6-4 6-3 6-4 6-3 6-4 6-3 6-4 6-3 6-4 6-3 6-4 6-6 6-6 6-6 6-7 6-1 6-1 6-1 6-1 6-1 6-1 6-1 6-1 6-1 6-1	299 292 310 258 268 323 322 185 231 300 320 333 274 215 225 243 243 240 250 297 239 246 250 246 250	29 27 24 29 31 23 26 26 26 26 33 25 25 29 31 28 26 32 25 25 29 25 25 26 24 24 24 24 25 25 26 26 26 26 27 27 27 27 27 27 27 27 27 27 27 27 27	6 44 R 7 7 7 R 8 5 3 5 5 111 3 3 2 2 2 7 8 4 1 7 7 9 2 2 3 3 5 2 4 4 2 3 3 1 1 2 2 2 1 1 3	Wyoming Georgia Kansas State East Carolina NC State UTEP Ohio State Virginia Tech Georgia Vanderbilt LSU Virginia Tech Florida State Oregon Texas Michigan State Oregon Texas A&M-Commerce Nebraska-Omaha Virginia Tech South Carolina Arizona State Kentucky West Virginia Washington State South Carolina Maine Utah Pittsburg State Minnesota Central Florida None Montana Baylor	Eaton, Colo. Hephzibah, Ga. Kearney, Neb. Belhaven, N.C. Palm Beach Gardens, Fla. Oakland, Calif. Farrell,, Penn. Wilmington, N.C. Fayetteville, Ga. Santa Claus, Ind. Miami, Fla. Baltimore, Md. Washington, D.C. Northridge, Calif. San Francisco. Calif. North Olmsted, Ohio Ivy, Va. Louisville, Ky. Wahoo, Neb. Alexandria, Va. Flowery Branch, Ga. Corona, Calif. Youngstown, Ohio Plainfield, N.J. Tulare, Calif. Powder Springs, Ga. Wilmington, Del. Riverside, Calif. Kansas City, Mo. Killeen, Texas Prichard, Ala. Croydon, England Chandler, Ariz. New Orleans, La.
98 Unrein, Mitch 90 Washington, Cornelius 65 Whitehair, Cody 69 Wilson, CJ 97 Young, Willie NON-FOOTBALL ILLNESS 45 Robertson-Harris. Rov RESERVE / INJURED 76 Adams, Mike 71 Becton, Nick 22 Boykin, Brandon 6 Cutler, Jay 95 Ferguson, Ego 23 Fuller, Kyle 91 Goldman, Eddie 55 Grasu, Hroniss 99 Houston, Lamarr 2 Hoyer, Brian 75 Long, Kyle 43 Mason, Danny 86 Miller, Zach 19 Royal, Eddie 8 Shaw, Connor 93 Sutton, Will 59 Trevathan, Danny 13 White, Kevin 10 Wilson, Marquess PRACTICE SQUAD INJURED LIST 88 Anderson, Busta 87 Perillo, Justin PRACTICE SQUAD 18 Anderson, Dres 20 Bausby, De'Vante 43 Cobb, David 39 Glenn, Jacoby 79 Okoye, Lawrence 78 Poehls, Will	DL DL DL LB DB DL OL LB QB DL DL LB QB DL DL LB QB DL	6-4 6-4 6-3 6-4 6-7 6-6 5-10 6-3 6-2 5-11 6-0 6-1 6-3 6-3 6-3 6-4 6-3 6-3 6-4 6-3 6-4 6-3 6-4 6-3 6-4 6-3 6-4 6-6 6-6 6-6 6-6 6-6 6-6 6-6 6-6 6-6	299 292 310 258 268 323 322 185 231 300 190 320 320 323 327 4215 225 245 210 229 246 250 246 250 290 290 290 290 290 290 290 290 290 29	29 27 24 29 31 23 26 26 26 26 25 25 25 25 25 26 26 22 25 25 24 22 25 25 26 26 27 27 28 29 29 20 20 20 20 20 20 20 20 20 20 20 20 20	6 44 R 7 7 7 R 8 5 3 5 5 11 3 3 2 2 2 7 7 8 4 1 1 7 7 9 2 3 5 5 2 4 4 2 3 3 1 1 2 2 2 1 1 1	Wyoming Georgia Kansas State East Carolina NC State UTEP Ohio State Virginia Tech Georgia Vanderbilt LSU Virginia Tech Florida State Oregon Texas Michigan State Oregon Texas A&M-Commerce Nebraska-Omaha Virginia Tech South Carolina Arizona State Kentucky West Virginia Washington State South Carolina Maine Utah Pittsburg State Minnesota Central Florida None Montana	Eaton, Colo. Hephzibah, Ga. Kearney, Neb. Belhaven, N.C. Palm Beach Gardens, Fla. Oakland, Calif. Farrell,, Penn. Wilmington, N.C. Fayetteville, Ga. Santa Claus, Ind. Miami, Fla. Baltimore, Md. Washington, D.C. Northridge, Calif. San Francisco. Calif. North Olmsted, Ohio Ivy, Va. Louisville, Ky. Wahoo, Neb. Alexandria, Va. Flowery Branch, Ga. Corona, Calif. Youngstown, Ohio Plainfield, N.J. Tulare, Calif. Powder Springs, Ga. Wilmington, Del. Riverside, Calif. Kansas City, Mo. Killeen, Texas Prichard, Ala. Croydon, England Chandler, Ariz.

CHICAGO BEARS 2016 NUMERICAL ROSTER												
		011107					dated December 26, 2016			20)16	
No 4	Name Connor Barth	Pos K	Ht 5-11	Wt 200	Age 30	Exp 9	North Carolina	Acquired WFA-16 (NO)	G	s	DNP 0	0 0
9	David Fales	QB	6-1	212	26	2	San Jose State	WFA-16 (BAL)	0	0	0	0
11	Joshua Bellamy	WR	6-0	211	27	2	Louisville	WC-14 (WAS)	0	0	0	0
12	Matt Barkley	QB	6-2	227	26	4	USC	WFA-16 (ARI)	0	0	0	0
14	Deonte Thompson	WR	6-0	205	27	4	Florida	WFA-15 (BUF)	0	0	0	0
16 17	Pat O'Donnell Alshon Jeffery	P WR	6-4 6-3	217 218	25 26	3 5	Miami (Fla.) South Carolina	D6b-14 D2-12	0	0	0	0
21	Tracy Porter	DB	5-11	200	30	9	Indiana	WFA-15 (WAS)	0	0	0	0
	Cre'Von LeBlanc	DB	5-11	190	22	R	Florida Atlantic	WC-16 (NE)	0	0	0	0
24	Jordan Howard	RB	6-0	222	22	R	Indiana	D5-16	0	0	0	0
25	Ka'Deem Carey	RB	5-10	215	24	3	Arizona	D4a-14	0	0	0	0
26 27	Deon Bush Sherrick McManis	DB DB	6-0 6-1	200 192	23 29	R 7	Miami (Fla.) Northwestern	D4b-16 TR-12 (HOU)	0	0	0	0
29	Harold Jones-Quartey	DB	5-11	210	23	2	Findlay	WC-15 (ARZ)	0	0	0	0
30	Demontre Hurst	DB	5-10	191	25	3	Oklahoma	UnFA-13	0	0	0	0
31	Chris Prosinski	DB	6-1	213	29	6	Wyoming	WFA-15 (PHI)	0	0	0	0
	Deiondre' Hall Jeremy Langford	DB RB	6-2 6-0	201 211	22 25	R 2	Northern Iowa Michigan State	D4c-16 D4-15	0	0	0	0
35	Johnthan Banks	DB	6-2	185	27	4	Mississippi State	WFA-16 (DET)	0	0	0	0
36	DeAndre Houston-Carson	DB	6-1	203	23	R	William & Mary	D6-16	0	0	0	0
37	Bryce Callahan	DB	5-9	191	25	2	Rice	UnFA-15	0	0	0	0
38	Adrian Amos	DB	6-0	214	23	2	Penn State	D5-15	0	0	0	0
44 45	Nick Kwiatkoski Bralon Addison	LB RB	6-2 5-9	242 197	23 23	R R	West Virginia Oregon	D4a-16 WFA-16 (DEN)	0	0	0	0
45	Paul Lasike	FB	5-9 5-11	258	26	1	BYU	WFA-16 (DEN) WFA-15 (ARZ)	0	0	0	0
48	Patrick Scales	LS	6-4	242	28	2	Utah State	WFA-15 (BAL)	0	0	0	0
49	Sam Acho	LB	6-3	260	28	6	Texas	UFA-15 (ARZ)	0	0	0	0
50	Jerrell Freeman	LB	6-0	236	30	5	Mary Hardin-Baylor	UFA-16 (IND)	0	0	0	0
53	Christian Jones John Timu	LB LB	6-3 6-0	251 245	25 24	3 2	Florida State Washington	UnFA-14 UnFA-15	0	0	0	0
58	Jonathan Anderson	LB	6-1	235	25	2	TCU	UFA-15 (CHI)	0	0	0	0
62	Ted Larsen	OL	6-2	315	29	7	NC State	UFA-16 (ARZ)	0	0	0	0
64	Eric Kush	OL	6-4	313	27	3	California (PA)	WC-16 (LA)	0	0	0	0
	Cody Whitehair	OL	6-4	310	24	R	Kansas State	D2-16	0	0	0	0
68 69	Matt McCants CJ Wilson	OL DL	6-6 6-3	310 290	27 29	7	UAB East Carolina	WFA-16 (CLE) WFA-16 (NO)	0	0	0	0
70	Bobby Massie	OL	6-6	320	27	5	Mississippi	UFA-16 (ARZ)	0	0	0	0
71	Josh Sitton	OL	6-3	318	30	9	UCF	WFA-16 (GB)	0	0	0	0
72	Charles Leno, Jr.	OL	6-3	305	25	3	Boise State	D7-14	0	0	0	0
74 80	Jonathan Bullard MyCole Pruitt	DL TE	6-3 6-2	290 258	23 24	R 2	Florida Southern Illinois	D3-16 WFA-16 (MIN)	0	0	0	0
81	Cameron Meredith	WR	6-3	207	24	2	Illinois State	UnFA-15	0	0	0	0
82	Logan Paulsen	TE	6-5	268	29	7	UCLA	WFA-16 (WAS)	0	0	0	0
	Daniel Braverman	WR	5-10	185	23	R	Western Michigan	D7-16	0	0	0	0
84	Ben Braunecker	TE TE	6-4 6-5	255 243	22 24	2 2	Harvard James Madison	UnFA-16 WFA-16 (BAL)	0	0	0	0
85 90	Daniel Brown Cornelius Washington	DL	6-4	292	27	4	Georgia	D6-13	0	0	0	0
	Pernell McPhee	LB	6-3	273	28	6	Mississippi State	UFA-15 (BAL)	0	0	0	0
94	Leonard Floyd	LB	6-4	240	24	R	Georgia	D1-16	0	0	0	0
	Akiem Hicks	DL	6-5	336	27	5	Regina	UFA-16 (NE)	0	0	0	0
	Willie Young Mitch Unrein	LB DL	6-4 6-4	258 299	31 29	7 6	NC State Wyoming	UFA-14 (DET) WFA-15 (SD)	0	0	0	0
NON-	FOOTBALL ILLNESS Roy Robertson-Harris	LB	6-7	268	23	R	UTEP	UnFA-16	0	0	0	0
	RVE / INJURED											
2	Brian Hoyer	QB QB	6-2 6-3	215 231	31 33	8 11	Michigan State Vanderbilt	WFA-16 (HOU)	0	0	0	0
6 8	Jay Cutler Connor Shaw	QB QB	6-3 6-1	210	25	2	South Carolina	TR-09 (DEN) WC-16 (CLE)	0	0	0	0
	Marquess Wilson	WR	6-4	206	24	4	Washington State	D7-13	0	0	0	0
13	Kevin White	WR	6-3	216	24	2	West Virginia	D1-15	0	0	0	0
19	Eddie Royal	WR	5-10	190	30	9	Virginia Tech	UFA-15 (SD)	0	0	0	0
	Brandon Boykin Kyle Fuller	DB DB	5-10 5-11	185 190	26 24	5 3	Georgia Virginia Tech	WFA-16 (CAR) D1-14	0	0	0	0
43	Danny Mason	LB	6-3	235	26	1	Texas A&M-Commerce	WFA-15 (DEN)	0	0	0	0
55	Hroniss Grasu	OL	6-3	303	25	2	Oregon	D3-15	0	0	0	0
59 71	Danny Trevathan	LB OL	6-1 6-6	239 322	26	5	Kentucky Virginia Tech	UFA-16 (DEN)	0	0	0	0
	Nick Becton Kyle Long	OL OL	6-6 6-6	322	26 28	3 4	Virginia Tech Oregon	WFA-15 (NO) D1-13	0	0	0	0
	Mike Adams	OL	6-7	323	26	5	Ohio State	WFA-16 (PIT)	0	0	0	0
86	Zach Miller	TE	6-5	243	32	7	Nebraska-Omaha	WFA-13 (TB)	0	0	0	0
	Eddie Goldman	DL	6-4	320	22	2	Florida State	D2-15	0	0	0	0
	Will Sutton Ego Ferguson	DL DL	6-0 6-2	297 300	25 25	3	Arizona State LSU	D3-14 D2-14	0	0	0	0
	Lamarr Houston	LB	6-3	274	29	7	Texas	UFA-14 (OAK)	0	0	0	0
PRAC	TICE SQUAD INJURED LIST											
87	Justin Perillo Busta Anderson	TE TE	6-3 6-4	250 246	25 24	3 2	Maine South Carolina	WFA-16 (GB) WFA-16 (SF)	0	0	0	0
PRAC	CTICE SQUAD											
	Dres Anderson	WR	6-2	190	24	1	Utah	WFA-16 (SF)	0	0	0	0
20	De'Vante Bausby	DB	6-2	190	23	1	Pittsburg State	WFA-15 (KC)	0	0	0	0
39	Jacoby Glenn	DB	6-0	185	23	2	Central Florida	UnFA-15	0	0	0	0
	David Cobb	RB LB	5-11 6-1	229 240	23 24	2	Minnesota UNLV	WFA-16 (PIT)	0	0	0	0
67	Josh Shirley Jimmy Staten	DL	6-3	311	25	3	Middle Tennessee	WFA-16 (SEA) WFA-16 (KC)	0	0	0	0
	Cyril Richardson	OL	6-5	343	25	3	Baylor	WFA-16 (BUF)	0	0	0	0
	Will Poehls	OL	6-8	334	25	1	Montana	WFA-16 (BUF)	0	0	0	0
79	Lawrence Okoye	OL	6-6	310	25	1	None	WFA-16 (DAL)	0	0	0	0

CHICAGO BEARS 2016 POSITIONAL ROSTER

Current with 52 players; Last updated December 26, 2016

OFFENSE (23)

No	QUARTERBACKS (2)	Pos	Ht	Wt	Age	Exp	College	Acquired
12	Barkley, Matt	QB	6-2	227	26	4	USC	WFA-16 (ARI)
9	Fales, David	QB	6-1	212	26	2	San Jose State	WFA-16 (BAL)
No	RUNNING BACKS (5)	Pos	Ht	Wt	Age	Exp	College	Acquired
45	Addison, Bralon	RB	5-9	197	23	R	Oregon	WFA-16 (DEN)
25	Carey, Ka'Deem	RB	5-10	215	24	3	Arizona	D4a-14
24	Howard, Jordan	RB	6-0	222	22	R	Indiana	D5-16
33	Langford, Jeremy	RB	6-0	211	25	2	Michigan State	D4-15
47	Lasike, Paul	FB	5-11	258	26	1	BYU	WFA-15 (ARZ)
No	WIDE RECEIVERS (5)	Pos	Ht	Wt	Age	Exp	College	Acquired
11	Bellamy, Joshua	WR	6-0	211	27	2	Louisville	WC-14 (WAS)
83	Braverman, Daniel	WR	5-10	185	23	R	Western Michigan	D7-16
81	Meredith, Cameron	WR	6-3	207	24	2	Illinois State	UnFA-15
14	Thompson, Deonte	WR	6-0	205	27	4	Florida	WFA-15 (BUF)
17	Jeffery, Alshon	WR	6-3	218	26	5	South Carolina	D2-12
No	TIGHT ENDS (4)	Pos	Ht	Wt	Age	Exp	College	Acquired
84	Braunecker, Ben	TE	6-4	255	22	R	Harvard	UnFA-16
85	Brown, Daniel	TE	6-5	243	24	2	James Madison	WFA-16 (BAL)
82	Paulsen, Logan	TE	6-5	268	29	7	UCLA	WFA-16 (WAS)
80	Pruitt, MyCole	TE	6-2	258	24	2	Southern Illinois	WFA-16 (MIN)
No	OFFENSIVE LINEMEN (7)	Pos	Ht	Wt	Age	Exp	College	Acquired
64	Kush, Eric	OL	6-4	313	27	3	California (PA)	WC-16 (LA)
62	Larsen, Ted	OL	6-2	315	29	7	NC State	UFA-16 (ARZ)
72	Leno, Jr., Charles	OL	6-3	305	25	3	Boise State	D7-14
70	Massie, Bobby	OL	6-6	320	27	5	Mississippi	UFA-16 (ARZ)
68	McCants, Matt	OL	6-6	310	27	4	UAB	WFA-16 (CLE)
71	Sitton, Josh	OL	6-3	318	30	9	UCF	WFA-16 (GB)
65	Whitehair, Cody	OL	6-4	310	24	R	Kansas State	D2-16

CHICAGO BEARS 2016 POSITIONAL ROSTER Current with 52 players; Last updated December 26, 2016

DEFENSE (26)

				DEI LIV	- (-0)			
No	DEFENSIVE LINEMEN (5)	Pos	Ht	Wt	Age	Exp	College	Acquired
74	Bullard, Jonathan	DL	6-3	290	23	R	Florida	D3-16
96	Hicks, Akiem	DL	6-5	336	27	5	Regina	UFA-16 (NE)
98	Unrein, Mitch	DL	6-4	299	29	6	Wyoming	WFA-15 (SD)
90	Washington, Cornelius	DL	6-4	292	27	4	Georgia	D6-13
69	Wilson, CJ	DL	6-3	290	29	7	East Carolina	WFA-16 (NO)
No	LINEBACKERS (9)	Pos	Ht	Wt	Age	Exp	College	Acquired
49	Acho, Sam	LB	6-3	260	28	6	Texas	UFA-15 (ARZ)
58	Anderson, Jonathan	LB	6-1	235	25	2	TCU	UnFA-15
94	Floyd, Leonard	LB	6-4	240	24	R	Georgia	D1-16
50	Freeman, Jerrell	LB	6-0	236	30	5	Mary Hardin-Baylor	UFA-16 (IND)
52	Jones, Christian	LB	6-3	251	25	3	Florida State	UnFA-14
44	Kwiatkoski, Nick	LB	6-2	242	23	R	West Virginia	D4a-16
92	McPhee, Pernell	LB	6-3	273	28	6	Mississippi State	UFA-15 (BAL)
53	Timu, John	LB	6-0	245	24	2	Washington	UnFA-15
97	Young, Willie	LB	6-4	258	31	7	NC State	UFA-14 (DET)
No	DEFENSIVE BACKS (12)	Pos	Ht	Wt	Age	Exp	College	Acquired
38	Amos, Adrian	DB	6-0	214	23	2	Penn State	D5-15
35	Banks, Jonthan	DB	6-2	185	27	4	Mississippi State	WFA-16 (DET)
26	Bush, Deon	DB	6-0	200	23	R	Miami (Fla.)	D4b-16
37	Callahan, Bryce	DB	5-9	191	25	2	Rice	UnFA-15
32	Hall, Deiondre'	DB	6-2	201	22	R	Northern Iowa	D4c-16
36	Houston-Carson, DeAndre	DB	6-1	203	23	R	William & Mary	D6-17
30	Hurst, Demontre	DB	5-10	191	25	3	Oklahoma	UnFA-13
29	Jones-Quartey, Harold	DB	5-11	210	23	2	Findlay	WC-15 (ARZ)
22	LeBlanc, Cre'Von	DB	5-11	190	22	R	Florida Atlantic	WC-16 (NE)
27	McManis, Sherrick	DB	6-1	192	29	7	Northwestern	TR-12 (HOU)
21	Porter, Tracy	DB	5-11	200	30	9	Indiana	WFA-15 (WAS)
31	Prosinski, Chris	DB	6-1	213	29	6	Wyoming	WFA-15 (PHI)
			9	SPECIAL	ISTS (3)			
No	KICKERS/PUNTERS (2)	Pos	Ht	Wt	Age	Exp	College	Acquired
4	Barth, Connor	K	5-11	200	30	9	North Carolina	WFA-16 (NO)
16	O'Donnell, Pat	P	6-4	217	25	3	Miami (Fla.)	D6b-14
No	LONG SNAPPERS (1)	Pos	Ht	Wt	Age	Exp	College	Acquired
48	Scales, Patrick	LS	6-4	242	28	2	Utah State	WFA-15 (BAL)

CHICAGO BEARS 2016 UNOFFICIAL DEPTH CHART

Current with 52 players; Last updated December 21, 2016

OFFENSE

WR	17	Alshon Jeffery	<u>83</u>	Daniel Braverman				
TE	82	Logan Paulsen	84	Ben Braunecker	85	Daniel Brown	80	MyCole Pruitt
RT	70	Bobby Massie	68	Matt McCants				
RG	62	Ted Larsen	64	Eric Kush				
С	<u>65</u>	Cody Whitehair	62	Ted Larsen				
LG	71	Josh Sitton	64	Eric Kush				
LT	72	Charles Leno, Jr.	68	Matt McCants				
QB	12	Matt Barkley	9	David Fales				
RB	<u>24</u>	Jordan Howard	33	Jeremy Langford	25	Ka'Deem Carey	<u>45</u>	Bralon Addison
WR	81	Cameron Meredith	14	Deonte Thompson	11	Joshua Bellamy		
FB	47	Paul Lasike						
				DEFENSE				
DE	96	Akiem Hicks	90	Cornelius Washington				
NT	69	CJ Wilson						
DE	98	Mitch Unrein	<u>74</u>	Jonathan Bullard				
OLB	92	Pernell McPhee	<u>94</u>	<u>Leonard Floyd</u>				
ILB	<u>44</u>	Nick Kwiatkoski	52	Christian Jones				
ILB	50	Jerrell Freeman	53	John Timu	58	Jonathan Anderson		
OLB	97	Willie Young	49	Sam Acho				
СВ	21	Tracy Porter	27	Sherrick McManis	35	Johnthan Banks		
S	29	Harold Jones-Quartey	<u>26</u>	<u>Deon Bush</u>	30	Demontre Hurst		
S	38	Adrian Amos	31	Chris Prosinski	<u>36</u>	DeAndre Houston-Carson		
СВ	<u>22</u>	Cre'Von LeBlanc	37	Bryce Callahan	<u>32</u>	<u>Deiondre' Hall</u>		
				SPECIAL TEAMS				
ь	16	Pat O'Donnall		or conte i camo				

P 16 Pat O'Donnell
K 4 Connor Barth
LS 48 Patrick Scales
H 16 Pat O'Donnell
KR 14 Deonte Thompson
PR 22 Cre'Von LeBlanc

Underline denotes rookie

(Parenthesis denotes injured/suspended)

Bralon Addison (Bray-lon) COACHES

David **Fales (rhymes with 'nails') Akiem** Hicks (ah-KEEM)

Sean **Desai** (d-sigh)

Vic **Fangio** (fan-geo)

Demontre Hurst (Duh-mon-tray)

Dowell Loggains (dowel LOG-ins)

Alshon Jeffery (AL-shon jeff-ree)

Harold Jones-Quartey (quar-tay)

Dave Magazu (mag-ah-zoo)

Glenn Pires (rhymes with tires)

Nick **Kwiatkoski** (kwit-KOW-skee)

Paul Lasike (luh-SEE-kay)

Cre'Von LeBlanc (KRAY-von luh-BLONK)
Sherrick McManis (SHARE-rick mick-MAN-us)

Deonte Thompson (dee-ON-tay)

John **Timu** (TEE-moo) Mitch **Unrein** (Un-Rhine)

Chicago Bears / Week 16 / Through Saturday, December 24, 2016 / Regular Season

Won 3, Lost 12				Rushing J.Howard	No. 229	Yds 1178	Avg Long 5.1 69	TD
0/41/2046	14- 23	at Houston T	ovene	J.Langford	52	174	3.3 23	4
9/11/2016 L	14- 23 14- 29			K.Carey	32	126	3.9 24	0
9/19/2016 L		Philadelphia	•	J.Cutler	5	24	4.8 12	0
9/25/2016 L	17- 31	at Dallas Co	vboys	J.Bellamy	2	19	9.5 12	0
10/2/2016 W	17- 14	Detroit Lions	. 0 - 14 -	K.White	1	9	9.0 9	0
10/9/2016 L	23- 29	at Indianapol		P.Lasike	3	8	2.7 5	0
10/16/2016 L	16- 17	Jacksonville .			3	6		
10/20/2016 L	10- 26	at Green Bay		J.Bell				0
10/31/2016 W	20- 10	Minnesota Vi	0	C.Meredith	1	6	6.0 6	0
11/13/2016 L	10- 36	at Tampa Ba	y	M.Barkley	7	2	0.3 5	0
		Buccaneers		C.Prosinski	1_	2	2.0 2	0
11/20/2016 L	16- 22	at New York		B.Hoyer	7	-2	-0.3 3	0
11/27/2016 L	21- 27	Tennessee T		Team	343	1552	4.5 69	10
12/4/2016 W	26- 6	San Francisc		Opponents	417	1826	4.4 61t	17
12/11/2016 L	17- 20	at Detroit Lio		Receiving	No.	Yds	Avg Long	TD
12/18/2016 L	27- 30	Green Bay P	ackers	C.Meredith	62	827	13.3 50t	4
12/24/2016 L	21- 41	Washington I	Redskins	A.Jeffery	51	811	15.9 54	2
		Chicago	Opponent	Z.Miller	47	486	10.3 34	4
Total First Downs		305	301	E.Royal	33	369	11.2 64	2
Rushing		83	94	J.Howard	29	298	10.3 34	1
Passing		203	173	D.Thompson	29	249	11.3 24	2
Penalty		19	34	•	19	249		
3rd Down: Made/Att		68/176	79/198	J.Bellamy				1
3rd Down Pct.		38.6%	39.9%	K.White	19	187	9.8 32	0
4th Down: Made/Att		3/12	10/13	J.Langford	16	101	6.3 18	0
4th Down Pct.		25.0%	76.9%	D.Brown	14	106	7.6 11	1
Possession Avg.		28:00	32:00	M.Wilson	9	160	17.8 35	1
Total Net Yards		5381	5174	K.Carey	5	55	11.0 16	0
Avg. Per Game		358.7	344.9	B.Braunecker	4	41	10.3 14	0
Total Plays		908	950	L.Paulsen	3	15	5.0 7	0
Avg. Per Play		5.9	5.4	P.Lasike	1	3	3.0 3	0
Net Yards Rushing		1552	1826	D.Braverman	0	0	0 0	0
Avg. Per Game		103.5	121.7	Team	334	3990	11.9 64	18
Total Rushes		343	417	Opponents	317	3578	11.3 60	19
Net Yards Passing		3829	3348	Interceptions	No.	Yds	Avg Long	TD
Avg. Per Game		255.3	223.2	T.Porter	2	28	14.0 25	0
Sacked/Yards Lost		26/161	37/230	C.LeBlanc	1	24	24.0 24t	1
Gross Yards		3990	3578	J.Glenn	1	21	21.0 21	0
Attempts/Completions		539/334	496/317	H.Jones-Quartey	1	0	0.0 0	0
Completion Pct.		62.0%	63.9%	D.Hurst	1	0	0.0 0	0
Had Intercepted		17	7	D.Hall	1	0	0.0 0	0
Punts/Average		65/43.9	65/45.9	Team	7	73	10.4 25	1
Net Punting Avg.		38.7	41.7	Opponents	17	254	14.9 79	1
Penalties/Yards		104/918	101/944	E				
Fumbles/Ball Lost		22/9	13/3	Punting N			B In Lg	В
Touchdowns		31	38		5 2851 43.9	38.7	5 23 67	0
Rushing		10	17		5 2851 43.9	38.7	5 23 67	0
Passing		18	19	Opponents 6	5 2985 45.9	41.7	3 23 74	0
Returns		3	2	Punt Returns	Ret FC	Yds	Avg Long	TD
	24			E.Royal	19 15	166	8.7 65t	1
Score By Periods	Q1	Q2 Q3 Q4		C.LeBlanc	5 3	43	8.6 13	0
Team	42	95 52 80		B.Callahan	1 8	3	3.0 3	0
Opponents	60	108 84 109		B.Addison	1 0	3	3.0 3	0
Scoring TD	Ru Pa	Rt PAT F		Team	26 26	215	8.3 65t	1
C.Barth 0	0 0	0 30/31 17/2		Opponents	20 30	237	11.9 85t	1
J.Howard 7	6 1	0 0/0 0/		□ Б	20 00	201	11.5 000	•
Z.Miller 4	0 4	0 0/0 0/		Kickoff Returns	No.	Yds	Avg Long	TD
J.Langford 4	4 0	0 0/0 0/		D.Thompson	32	697	21.8 40	0
C.Meredith 4	0 4	0 0/0 0/		K.Carey	2	38	19.0 22	0
E.Royal 3	0 2	1 0/0 0/		B.Callahan	2	17	8.5 17	0
A.Jeffery 2	0 2	0 0/0 0/		B.Addison	1	18	18.0 18	0
D.Thompson 2	0 2	0 0/0 0/		J.Bellamy	1	15	15.0 15	0
L.Floyd 1	0 0	1 0/0 0/		P.Lasike	1	5	5.0 5	0
M.Wilson 1	0 1	0 0/0 0/		Team	39	790	20.3 40	0
J.Bellamy 1	0 1	0 0/0 0/		Opponents	35	742	21.2 46	0
D.Brown 1	0 1	0 0/0 0/		E .	4.40 00.00	20.20	40.40	ΕΛ.
C.LeBlanc 1	0 0	1 0/0 0/		Field Goals	1-19 20-29	30-39		50+
Team 31	10 18	3 30/31 17/2		C.Barth	0/ 0 6/ 7 0/ 0 6/ 7	7/ 8 7/ 8		1/ 3 1/ 3
Opponents 38	17 19	2 33/37 32/3	4 1 361	Team Opponents	0/ 0 6/ / 2/ 2 11/ 11	7/ 8 9/ 10		1/ 3 5/ 5
2-Pt. Conversions: Tea	am 0/ 0, Opp	onents: 1/ 1		Opponents	41 4 111 TI	<i>3</i> / 10	J/ 0	3/ 3

Sacks: W.Young 7.5, L.Floyd 7.0, A.Hicks 7.0, P.McPhee 4.0, E.Goldman 2.5, C.Washington 2.0, D.Hurst 1.0, D.Trevathan 1.0, M.Unrein 1.0, S.Acho 1.0, J.Bullard 1.0, N.Kwiatkoski 1.0, C.Wilson 1.0 Team: 37.0, Opponents: 25.0

Fumbles Lost: J.Cutler 2, C.Meredith 2, J.Howard 1, B.Hoyer 1, D.Thompson 1, M.Barkley 1, J.Langford 1 **Total: 9**Opponent Fumble Recoveries: A.Hicks 1, A.Amos 1, L.Floyd 1 **Total: 3**

Passing	Att	Cmp	Yds	Cmp%	Yds/Att	TD	TD%	Int	Int% L	ong	Sack	Lost	Rating
M.Barkley	202	119	1486	58.9%	7.4	8	4.0%	12	5.9%	37	5/	39	70.3
B.Hoyer	200	134	1445	67.0%	7.2	6	3.0%	0	0.0%	64	4/	18	98.0
J.Cutler	137	81	1059	59.1%	7.7	4	2.9%	5	3.6%	54	17/	104	78.1
Team	539	334	3990	62.0%	7.4	18	3.3%	17	3.2%	64	26/	161	82.6
Opponents	496	317	3578	63.9%	7.2	19	3.8%	7	1.4%	60	37/	230	92.3

2016 CHICAGO BEARS DEFENSE / SPECIAL TEAMS STATS

SEASONS STATS (Based on press box statistics; Bold denotes TD)

Please note; Similar to NFL press box stats: INTs also count as PBUs Sacks count as TFLs unless a strip-sack; Sacks also count as a QBP

Full sacks and TFLs count as solo tackles; Assisted sacks and TFLs count as assisted tackles

Player

Sherrick McManis

Christian Jones

Chris Prosinski

Josh Bellamy

Ben Braunecker

Adrian Amos

Deiondre Hall

Nick Kwiatkoski

Logan Paulsen

Demontre Hurst

Bryce Callahan

Deonte Thompson

Patrick Scales

Deon Bush

John Timu

Sam Acho

Jonathan Anderson

Harold Jones-Quartey

DeAndre Houston-Carson

			DE	FEN	SIVE	STATS				
Player	TT	ST	ΑT	TFL	QBP	S - YL	INT - YR	PBU	FF	FR - YR
Jerrell Freeman	100	77	23	7	2	0 - 0	0 - 0	2	0	0 0
Harold Jones-Quartey	67	56	11	2	0	0 - 0	1 - 0	3	0	0 - 0
Danny Trevathan	66	49	17	1	1	1 - 7	0 - 0	4	0	0 - 0
Adrian Amos	59	52	7	2	0	0 - 0	0 - 0	4	1	1 21
Akiem Hicks	52	35	17	10	12	7 - 49	0 - 0	2	2	1 - 0
Tracy Porter	46	43	3	0	0	0 - 0	2 - 28	9	1	0 - 0
Cre'Von LeBlanc	42	38	4	0	1	0 - 0	1 - 24	9	0	0 - 0
Nick Kwiatkoski	38	29	9	3	1	1 - 0	0 - 0	2	0	0 - 0
Willie Young	35	20	15	8	8	7.5 - 43	0 - 0	2	1	0 - 0
Leonard Floyd	33	23	10	6	7	7 - 50	0 - 0	2	1	1 - 0
Bryce Callahan	31	30	1	0	1	0 - 0	0 - 0	5	0	0 - 0
Jacoby Glenn	26	23	3	0	0	0 - 0	1 - 21	6	1	0 - 0
Mitch Unrein	24	11	13	1	2	1 - 3	0 - 0	0	0	0 - 0
Sam Acho	23	15	8	3	5	1 - 3	0 - 0	1	1	0 - 0
Deon Bush	21	16	5	0	0	0 - 0	0 - 0	1	0	0 - 0
Cornelius Washington	19	13	6	3	2	2 - 12	0 - 0	1	0	0 - 0
Chris Prosinski	18	13	5	1	0	0 - 0	0 - 0	1	1	0 - 0
Eddie Goldman	18	12	6	2	4	2.5 - 16	0 - 0	1	0	0 - 0
John Timu	17	14	3	4	0	0 - 0	0 - 0	1	0	0 - 0
Jonathan Bullard	17	14	3	3	2	1 - 3	0 - 0	0	0	0 - 0
Pernell McPhee	16	13	3	5	8	4 - 34	0 - 0	0	1	0 - 0
Will Sutton	15	8	7	0	1	0 - 0	0 - 0	1	0	0 - 0
DeVante Bausby	12	11	1	0	0	0 - 0	0 0	0	0	0 - 0
C.J. Wilson	10	7	3	0	3	1 - 0	0 - 0	0	0	0 - 0
Demontre Hurst	9	9	0	1	1	1 - 11	1 - 0	2	0	0 - 0
Deiondre Hall	6	4	2	0	1	0 - 0	1 - 0	3	0	0 - 0
Christian Jones	5	4	1	0	0	0 - 0	0 - 0	1	0	0 - 0
Lamarr Houston	4	2	2	0	1	0 - 0	0 - 0	0	0	0 - 0
Sherrick McManis	3	3	0	0	0	0 - 0	0 - 0	1	0	0 - 0
Jonathan Anderson	2	1	1	0	0	0 - 0	0 - 0	0	0	0 - 0
Johnthan Banks	1	0	1	0	0	0 - 0	0 - 0	1	0	0 - 0
Team Totals	835	645	190	62	63	37 - 231	7 - 73	65	10	3 - 21

Akeim Hicks	0 0 0 1 0 0	
Team Totals	70 54 16 1 1 0	
DEFENSIVE /	SPECIAL TEAMS SCORING PLAYS (3	3)
Ro	yal: 65 yd PR for TD (9/19 vs. PHI)	
Floy	d: Fum rec in endzone (10/20 at GB)	
LeBland	: 24 yd INT return for TD (12/11 at DET)	

SPECIAL TEAMS

TT

ST AT

BK FF

FR

Defensive Stats Key: TT (total tackles), ST (solo tackles), AT (assisted tackles), TFL (tackles for loss),

QBP (QB Pressure), S-YL (sacks-yards lost), INT-YR (interceptions-yards returned),

PBU (pass break-ups), FF (forced fumbles), FR-YR (fumble recoveries-yards returned),

BK (blocked kick/punt)

QUARTERBACK SACKS (37.0)

Young-7.5, Floyd-7.0, Hicks-7.0, Washington-2.0, Goldman-2.5, McPhee-4.0, Bullard-1.0, Trevathan-1.0, Acho-1.0, Unrein-1.0, Kwiatkoski-1.0, Wilson-1.0, Hurst-1.0

OPPONENT FUMBLE RECOVERIES (3)

Glenn-1, Hicks-1, Floyd-1

INTERCEPTIONS (7)

Tracy Porter-2, Harold Jones-Quartey-1, Deiondre Hall-1, Jacoby Glenn-1, Demontre Hurst-1, Crevon LeBlanc-1

Special Teams Stats Key: TT (total tackles), ST (solo tackles), AT (assisted tackles), BK (blocked kicks), FF (forced fumbles),

FR (fumble recoveries)

2016 Chicago Bears

Record: 3-12 (4th NFC North)

Head Coach: John Fox

Select Team ▼ Go

2016 ▼ Regular Seaso	on ▼	All G	ames		▼ Sub	mit						
					Qua	rterbac	ks					
<u>Name</u>	<u>Pos</u>	<u>G</u>	<u>GS</u>	<u>OffPI</u>	OffPI/G	OffPI%	<u>DefPl</u>	DefPI/G	DefPI%	<u>SpTmPl</u>	SpTmPI/G	SpTmPl ^o
Matt Barkley	QB	6	5	362	60.3	94.8	0		0.0			
Brian Hoyer	QB	6	5	314			0					
Jay Cutler	QB	5	5	274	54.8	95.1	0	0.0	0.0	0	0.0	C
					Runn	ing Ba	cks					
<u>Name</u>	Pos	<u>G</u>	GS	OffPI	OffPI/G	OffPI%	DefPl	DefPI/G	DefPl%	SpTmPl	SpTmPl/G	SpTmPl ^o
Jordan Howard	RB	14	12	616	44.0	68.9	0	0.0	0.0	4	0.3	1
Jeremy Langford	RB	11	3	227	20.6	33.0	0	0.0	0.0			
Ka'Deem Carey	RB	12	0	98	8.2	13.1	0	0.0	0.0	110	9.2	33
Paul Lasike	RB	10	3	76	7.6	11.9	0	0.0	0.0			12
Joique Bell	RB	4	0	6	1.5	2.3	0		0.0	_		
Bralon Addison	RB	1	0	1	1.0	1.4	0		0.0			
Raheem Mostert	RB	2	0	0	0.0	0.0	0	0.0	0.0	17	8.5	34
						ceivers					I	
<u>Name</u>	Pos	<u>G</u>	<u>GS</u>		OffPI/G	OffPI%	_	DefPI/G			SpTmPl/G	
Cameron Meredith	WR	13	9	656	50.5	77.9	0		0.0			
Alshon Jeffery	WR	11	11	643	58.5	93.5	0		0.0			
Zach Miller Logan Paulsen	TE TE	10 15	8 12	511 384	51.1 25.6	83.0 40.4	0		0.0 0.0			37
Logan Pauisen Eddie Royal	WR	9	12	384	25.6 34.6	53.0			0.0			_
Deonte Thompson	WR	15	5	287	19.1	30.2	0		0.0			
Joshua Bellamy	WR	15	2	279	18.6	29.4	0		0.0			
Daniel Brown	TE	5	2	215	43.0	64.4	Ö		0.0			24
Kevin White	WR	4	4	191	47.8	78.9	0	0.0	0.0			(
Ben Braunecker	TE	12	2	139	11.6	17.9	0	0.0	0.0		16.4	61
Marquess Wilson	WR	3	1	79	26.3	38.3	0	0.0	0.0	0	0.0	(
Daniel Braverman	WR	3	0	17	5.7	9.2	0	0.0	0.0	0	0.0	(
Greg Scruggs	TE	3	0	8	2.7	4.6	0		0.0			
MyCole Pruitt	TE	1	0	3	3.0	4.3	0		0.0			
Patrick Scales	TE	15	0	0	0.0	0.0	0	0.0	0.0	121	8.1	29
						ve Line				l -	l	
<u>Name</u>	Pos	<u>G</u>	<u>GS</u>		OffPI/G						SpTmPI/G	
Charles Leno Jr.	T	15	15	950	63.3	100.0	0		0.0			
Cody Whitehair	C	15 14	15 14	948 854	63.2 61.0	99.8 96.3	0		0.0 0.0			
Bobby Massie Josh Sitton	Ġ	12	11	673	56.1	88.4	0		0.0			13
Ted Larsen	C	15	7	521	34.7	54.8	0		0.0			
Kyle Long	ΙŤ	8	8	430	53.8	87.4	0		0.0	_		
Eric Kush	Ġ	7	4	279	39.9	63.8	Ö		0.0			13
Mike Adams	T	12	1	96	8.0	12.6	0	0.0	0.0			
Matt McCants	T	1	0	1	1.0	1.4	0	0.0	0.0			
Cornelius Edison	C	6	0	0	0.0	0.0	0	0.0	0.0	23	3.8	14
					Defens	ive Line	emen					
<u>Name</u>	Pos	<u>G</u>	GS		OffPI/G		<u>DefPl</u>				SpTmPI/G	
Akiem Hicks	DE	15	15	0					86.8			
Mitch Unrein	DE	12	8	1	0.1		406					
Cornelius Washington	DE DE	14 13	2	0	0.0 0.0				36.6			
Jonathan Bullard Eddie Goldman	NT		5	0				-	30.6 48.3			
Will Sutton	DT	6 8	6	0	0.0							
C.J. Wilson	DT	5	0	0					30.9			
0.01. 11.11.00.1.				-		ebackei		1312	30.5		0.2	
Name	Pos	<u>G</u>	GS	OffPI	OffPI/G			DefPI/G	DefPl%	SpTmPl	SpTmPl/G	SpTmPl
Jerrell Freeman	LB	11	11	0	0.0		750		98.3			
Willie Young	LB	15	11	0					67.0			
Danny Trevathan	LB	9	8	0	0.0	0.0	565		90.7			
Leonard Floyd	LB	12	12	0	0.0		538		65.1			
	LB	15	5	0	0.0	0.0	441	29.4	43.6			
	LB	13	6	0	0.0	0.0	394	30.3	45.5	141	10.8	40
Sam Acho ´			0	0	0.0	0.0	274		45.2			
Sam Acho Nick Kwiatkoski Pernell McPhee	LB	9										
Sam Acho Nick Kwiatkoski Pernell McPhee John Timu	LB LB	10	4	0	0.0		185		28.2			
Sam Acho Nick Kwiatkoski Pernell McPhee John Timu Christian Jones	LB LB LB	10 15	4	0	0.0 0.0	0.0	79	5.3	7.8	304	20.3	74
Sam Acho Nick Kwiatkoski Pernell McPhee John Timu	LB LB	10	4	0	0.0 0.0 0.0	0.0 0.0	79 32	5.3 16.0	7.8 21.8	304 0	20.3 0.0	74

Defensive Backs												
<u>Name</u>	Pos	<u>G</u>	<u>GS</u>	<u>OffPI</u>	OffPI/G	OffPI%	DefPl	DefPI/G	DefPl%	<u>SpTmPl</u>	SpTmPl/G	SpTmPl%
Tracy Porter	СВ	15	15	0	0.0	0.0	894	59.6	88.3	3	0.2	0.7
Adrian Amos	S	14	13	0	0.0	0.0	876	62.6	91.8	108	7.7	28.6
Harold Jones-Quartey	S	15	11	0	0.0	0.0	668	44.5	66.0	104	6.9	25.6
Cre'von LeBlanc	СВ	12	8	0	0.0	0.0	665	55.4	83.3	34	2.8	10.5
Bryce Callahan	СВ	11	10	0	0.0	0.0	488	44.4	65.3	17	1.5	5.7
Deon Bush	S	11	6	0	0.0	0.0	333	30.3	45.4	78	7.1	26.5
Jacoby Glenn	СВ	7	3	0	0.0	0.0	244	34.9	49.5	59	8.4	31.1
Demontre Hurst	СВ	9	1	0	0.0	0.0	186	20.7	31.7	116	12.9	46.6
Chris Prosinski	S	15	1	0	0.0	0.0	173	11.5	17.1	333	22.2	82.0
De'Vante Bausby	CB	4	0	0	0.0	0.0	115	28.8	40.6	0	0.0	0.0
Deiondre' Hall	СВ	7	0	0	0.0	0.0	75	10.7	15.7	61	8.7	33.2
Johnthan Banks	СВ	1	1	0	0.0	0.0	65	65.0	97.0	0	0.0	0.0
Sherrick McManis	СВ	15	0	0	0.0	0.0	18	1.2	1.8	347	23.1	85.5
DeAndre Houston-Carson	S	7	0	0	0.0	0.0	8	1.1	1.7	107	15.3	55.2
Special Teams												
<u>Name</u>	Pos	<u>G</u>	<u>GS</u>	<u>OffPI</u>	OffPI/G	OffPI%	<u>DefPl</u>	DefPI/G	DefPl%	<u>SpTmPl</u>	SpTmPl/G	SpTmPl%
Patrick O'Donnell	Р	15	0	0	0.0	0.0	0	0.0	0.0	121	8.1	29.8
Connor Barth	K	15	o	0	0.0	0.0	0	0.0	0.0	117	7.8	28.8

⁻OffPl%, DefPl%, and SpTmPl% statistics are in relation to the number of team plays only in games played by that individual player.
-Note that some plays that are negated by penalty are counted in players' participation total. Fake punts/FGs are counted as special teams plays.

BEARS TOP 5 CAREER REGULAR SEASON GAME HIGHS PASSING

Matt Barkley

(NFL career)

Attempts

- 1. 54 vs. TEN (11/27/16)
- 2. 43 vs. GB (12/18/16)
- 3. 40 vs. WAS (12/24/16)
- 4. 32 at DET (12/11/16)
- 5. 26 vs. NYG (10/27/13)

Longest Passes

- 1. 37 vs. WAS (12/24/16)
- 2. 34 vs. GB (12/18/16)
- 3t. 31 vs. SF (12/4/16)
- 3t. 31 at DET (12/11/16)
- 5. 26 at GB (10/20/16)

Passing Touchdowns

1. 3 vs. TEN (11/27/16)

Completions

1. 30 vs. GB (12/18/16)

2. 28 vs. TEN (11/27/16)

3. 24 vs. WAS (12/24/16)

4. 20 at DET (12/11/16)

5. 17 vs. NYG (10/27/13)

- 2t. 2 vs. GB (12/18/16)
- 2t. 2 vs. WAS (12/24/16)
- 4. 1 at DET (12/11/16)

Passer Rating (Min. 5 att)

1. 97.5 vs. SF (12/4/16)

Passing Yards

1. 362 vs. GB (12/18/16)

2. 323 vs. WAS (12/24/16)

3. 316 vs. TEN (11/27/16)

4. 212 at DET (12/11/16)

5. 192 vs. SF (12/4/16)

- 2. 92.2 at DET (12/11/16)
- 3. 81.7 vs. GB (12/18/16)
- 4. 75.7 at OAK (11/3/13)
- 5. 72.8 vs. TEN (11/27/16)

Jay Cutler

(NFL career)

Attempts

- 1. 52 at SF (11/12/09)
- 2. 50 vs. SD (9/14/08)
- 3t. 49 vs. BUF (9/7/14)
- 3t. 49 at SD (12/28/08)
- 3t. 49 at KC (9/28/08)

Completions

- 1. 36 vs. SD (9/14/08)
- 2. 34 vs. BUF (9/7/14)
- 3. 33 at SD (12/28/08)
- 4t. 32 vs. DAL (12/4/14)
- 4t. 32 vs. KC (12/7/08)

Passing Yards

- 1. 447 at CLE (11/6/08)
- 2. 381 at ATL (10/12/14)
- 3. 372 vs. DET (9/12/10)
- 4. 369 vs. ARZ (11/8/09)
- 5. 361 at KC (9/28/08)

Longest Passes

- 1. 93t at CLE (11/6/08)
- 2. 89t vs. DET (9/12/10)
- 3. 87t at STL (11/15/15)
- 4. 83t at STL (11/15/15)
- 5. 74 at ATL (10/12/14)

Passing Touchdowns

- 1t. 4 at SF (9/14/14)
- 1t. 4 vs. PHI (11/28/10)
- 1t. 4 at DET (1/3/10)
- 1t. 4 vs. MIN (12/28/09)
- 1t. 4 vs. SD (9/14/08)
- 1t. 4 vs. KC (12/9/07)

Passer Rating (Min. 5 att)

- 1. 151.0 at STL (11/15/15)
- 2. 146.2 vs. PHI (11/28/10)
- 3. 141.0 vs. KC (12/9/07)
- 4. 140.3 at DAL (10/1/12)
- 5. 138.1 at TEN (11/4/12)

1. 381 at ATL (10/12/14)

2. 372 vs. DET (9/12/10)

3. 369 vs. ARZ (11/8/09)

Jay Cutler

(Bears career)

Attempts

- 1. 52 at SF (11/12/09)
- 2. 49 vs. BUF (9/7/14)
- 3. 48 at DET (11/27/14)
- 4t. 47 at DET (9/29/13)
- 4t. 47 vs. ARZ (11/08/09)

Completions

- 1. 34 vs. BUF (9/7/14)
- 2. 32 vs. DAL (12/4/14)
- 3t. 31 at DET (11/27/14)
- 3t. 31 vs. MIN (11/16/14)
- 3t. 29 at SF (11/12/09)
- 5t. 29 vs. ARZ (11/8/09)

.4) 4. 358

- 1
- 4. 358 vs. NO (10/6/13)5. 353 at DET (10/18/15)

Passing Yards

Longest Passes

- 1. 89t vs. DET (9/12/10)
- 2. 87t at STL (11/15/15)
- 3. 83t at STL (11/15/15)
- 4. 74 at ATL (10/12/14)
- 5. 71 vs. STL (12/6/09)

Passing Touchdowns

- t1. 4 at SF (9/14/14)
- t1. 4 vs. PHI (11/28/10)
- t1. 4 at DET (1/3/10)
- t1. 4 vs. MIN (12/28/09)
- 5t. 3, 12 times

Passer Rating (Min. 5 att)

- 1. 151.0 at STL (11/15/15)
- 2. 146.2 vs. PHI (11/28/10)
- 3. 140.3 at DAL (10/1/12)
- 4. 138.1 at TEN (11/4/12)
- 5. 136.7 at DAL (9/19/10)

BEARS TOP 5 CAREER REGULAR SEASON GAME HIGHS (cont.) **PASSING**

Brian Hoyer

(NFL career)

Attempts

- 1. 54 at MIN (9/22/13)
- 2. 50 vs. HOU (11/16/14)
- 3t. 49 at MIA (10/25/15)
- 3t. 49 at DAL (9/25/16)
- 5. 49 vs. JAX (10/16/16)

- 1. 81t at CAR (12/21/14)
- 2. 70 vs. BAL (9/21/14)

Longest Passes

- 3. 65 at JAX (10/19/14)
- 4. 64 vs. DET (10/2/16)
- 5. 53 at SF (12/30/12)

t1. 3 at MIN (9/22/13)

Completions

1. 33 at IND (10/9/16)

2t. 30 at MIN (9/22/13)

2t. 30 at DAL (9/25/16)

4. 30 vs. JAX (10/16/16)

5. 28 vs. DET (10/2/16)

- t1. 3 at JAX (10/18/15)
- t1. 3 at MIA (10/25/15)
- t1. 3 at BUF (12/6/15)

1. 3 vs. SF (12/4/16)

Passing Yards

- 1. 397 at IND (10/9/16)
- 2. 330 vs. HOU (11/16/14)
- 3. 322 at ATL (11/23/14)
- 4. 321 at MIN (9/22/13)
- 5. 317 at DAL (9/25/16)

Passing Touchdowns

- t1. 3 at TEN (10/5/14)

Passer Rating (Min. 5 att)

- 1. 127.1 vs. BAL (9/21/14)
- 2. 120.1 vs. DET (10/2/16)
- 3. 120.0 at IND (10/9/16)
- 4. 119.3 at JAX (10/18/15)
- 5. 113.0 vs. PIT (10/12/14)

RUSHING

Carries

- 1. 4 vs. SF (12/4/16)
- 2. 3 vs. CAR (11/10/14)
- 3t. 2 at OAK (11/3/13)
- 3t. 2 vs. TEN (11/27/16
- 5. 1 at GB (10/20/16)

Rushing Yards Longest Rushes

1. 5 vs. SF (12/4/16)

Rushing Touchdowns

Ka'Deem Carey

Jay Cutler

(NFL career)

Matt Barkley

(NFL career)

- **Carries**
- 1t. 14 at STL (11/15/15)
- 1t. 14 vs. GB (9/28/14)
- 3. 10 at GB (10/20/16)
- 4t. 9 vs. DEN (11/22/15)
- 4t. 9 vs. JAX (10/16/16)

Rushing Yards

- 1. 72 vs. GB (9/28/14)
- 2. 56 at STL (11/15/15)
- 3. 50 vs. JAX (10/16/16)
- 4. 48 at GB (10/20/16)
- 5. 33 at NE (10/26/14)

Longest Rushes

- 1. 24 at GB (10/20/16)
- 2. 16 vs. JAX (10/16/16)
- 3. 15 at ATL (10/12/14)
- 4t. 13 at NE (10/26/14)
- 4t. 13 vs. GB (9/28/14)

Rushing Touchdowns

- t1. 1 at TB (12/27/15)
- t1. 1 vs. SF (12/6/15)

t1. 8 vs. BUF (12/21/08)

t3. 7 vs. PHI (11/28/10)

t1. 8 vs. KC (12/7/08)

t3. 7 at CLE (11/6/08)

5. 6 at OAK (12/2/07)

Carries

Rushing Yards

- 1. 42 at SD (12/24/07)
- 2. 41 vs. PIT (10/21/07)
- t3. 39 at MIN (12/28/14)
- t3. 39 at BUF (11/7/10)
- 5. 37 vs. GB (9/27/10)

Longest Rushes

- 1. 31 vs. PIT (10/21/07)
- 2. 30 at ATL (10/18/09)
- 3. 26 at STL (11/15/15)
- t4. 25 at SF (9/14/14)
- t4. 25 vs. MIN (11/14/10)

Rushing Touchdowns

- 1. 2 vs. BUF (12/7/08)
- t2. 1, seven times

BEARS TOP 5 CAREER REGULAR SEASON GAME HIGHS (cont.)

		<u>RUSHING</u>	
	<u>Carries</u>	Rushing Yards	Longest Rushes
Jordan Howard	1. 32 vs. SF (12/4/16)	1. 153 vs. MIN (10/31/16)	1. 69 vs. MIN (10/31/16)
	2. 26 vs. MIN (10/31/16)	2. 119 vs. WAS (12/24/16)	2. 57 at IND (10/9/16)
	3. 23 vs. DET (10/2/16)	3. 118 at IND (10/9/16)	3. 36 at DAL (9/25/16)
	4. 18 vs. WAS (12/24/16)	4. 117 vs. SF (12/4/16)	4. 31 at DET (12/11/16)
	5. <i>17,</i> twice	5. 111 vs. DET (10/2/16)	5. 27 at NYG (11/20/16)
	Rushing Touchdowns		
	1. 3 vs. SF (12/4/16)		
	2. 1, three times		
	<u>Carries</u>	Rushing Yards	Longest Rushes
Brian Hoyer	1. 6 vs. TEN (10/18/09)	1. 19 at CAR (12/21/14)	1. 20 at TB (10/25/09)
(NFL career)	2. 5 at JAX (10/18/15)	2. 17 at TB (10/25/09)	2. 15 at CIN (11/16/15)
1	3. 4 at BUF (12/26/10)	t3. 15 at CIN (11/16/15)	t3. 14 at IND (10/8/15)
1	3. 4 vs. CIN (9/29/13)	t3. 15 at BUF (12/6/15)	t3. 14 at IND (12/6/15)
1	3 4 at CIN (11/6/14)	5. 14 vs. IND (10/8/15)	t4. 11, twice
	Rushing Touchdowns		
	1. 1 vs. TEN (10/18/09)		
	<u>Carries</u>	Rushing Yards	Longest Rushes
Jeremy Langford	1. 20 at STL (11/15/15)	1. 83 at TB (12/27/15)	1. 23 at STL (11/15/15)
	2. 19 at TB (12/27/15)	2. 73 at STL (11/15/15)	t2. 16 at SD (11/9/15)
	3. 18 at SD (11/9/15)	3. 72 at SD (11/9/15)	t2. 16 vs. PHI (9/19/16)
	4. 17 at HOU (9/11/16)	4. 59 vs SF (12/6/15)	4. 15 at HOU (9/11/16)
	5. 13 vs. DEN (11/22/15)	5. 57 at HOU (9/11/16)	t5. 14, twice
	Rushing Touchdowns		
t	1. 1, nine times		
		RECEIVING	
	Receptions	Receiving Yards	Longest Receptions
Joshua Bellamy	1. 6 at KC (10/11/15)	1. 93 vs. SF (12/4/16)	1. 48t vs. ARZ (9/20/15)
	2t. 4 vs. DEN (11/22/15)	2. 57 vs. DEN (11/22/15)	2. 38 vs. DEN (11/22/15)
	t. 4 vs. TEN (11/27/16)	3. 49 vs. DET (1/3/16)	3. 34t vs. DET (1/3/16)
2	t. 4 vs. SF (12/4/16)	4. 48 vs. ARZ (9/20/15)	4. 31 vs. SF (12/4/16)
	5. 3 vs. DET (1/3/16)	5. 41 vs. TEN (11/27/16)	5. 23 at NYG (11/20/16)
	Receiving Touchdowns		

1t. 1 vs. DET (1/3/16) 1t. 1 vs. ARZ (9/20/15) 1t. 1 vs. GB (12/18/16)

BEARS TOP 5 CAREER REGULAR SEASON GAME HIGHS (cont.)

	<u>[</u>	RECEIVING	(00110.)
	Receptions	Receiving Yards	Longest Receptions
Daniel Brown	1. 6 at DET (12/11/16)	1. 47 vs. SEA (12/13/15)	1. 31 vs. SEA (12/13/15)
	2. 5 vs. SEA (12/13/15)	2. 42 at DET (12/11/16)	2. 17 at MIA (12/6/15)
	3. 3 vs. TEN (11/27/16)	3. 24 vs. TEN (11/27/16)	3. 11 at DET (12/11/16)
	4. 2 vs. SF (12/4/16)	4. 19 vs. WAS (12/24/16)	4. 10 vs. WAS (12/24/16)
	5. 2 vs. WAS (12/24/16)	5. 17 at MIA (12/6/15)	5. 9 vs. TEN (11/27/16)
	Receiving Touchdowns		
	1. 1 vs. TEN (11/27/16)		
	<u>Receptions</u>	Receiving Yards	Longest Receptions
Ben Braunecker	1. 2 vs. WAS (12/24/16)	1. 19 vs. WAS (12/24/16)	1. 14 vs. TEN (11/27/16)
	2. 1 vs. MIN (10/31/16)	2. 14 vs. TEN (11/27/16)	2. 12 vs. WAS (12/24/16)
	3. 1 vs. TEN (11/27/16)	3. 8 vs. MIN (10/31/16)	3. 8 vs. MIN (10/31/16)
Ka'Deem Carey	Receiving Touchdowns 1. 1 vs. TEN (11/27/16) Receptions 1. 3 vs. NO (12/15/14) 2. 2 at MIN (12/20/15) 3t. 1, seven times	Receiving Yards 1. 39 vs. NO (12/15/14) 2. 18 at MIN (12/20/15) 3. 16 at TB (11/13/16) 4. 15 at IND (10/9/16) 5. 12 vs. TEN (11/27/16)	Longest Receptions 1. 18 vs. NO (12/15/14) 2. 16 at TB (11/13/16) 3. 15 at IND (10/9/16) 4. 12 vs. TEN (11/27/16) 5t. 11, three times
Jordan Howard	Receiving Touchdowns 1. 1 at TB (12/27/15) Receptions 1t. 4 at DAL (9/25/16) 1t. 4 vs. MIN (10/31/16) 1t. 4 vs. GB (12/18/16) 4t. 3, three times	Receiving Yards 1. 49 vs. MIN (10/31/16) 2. 47 at DAL (9/25/16) 3. 45 at IND (11/9/16) 4. 43 vs. TEN (11/27/16) 5. 24 at DET (12/11/16)	Longest Receptions 1. 34 vs. MIN (10/31/16) 2. 23 vs. TEN (11/27/16) 3. 22 at NYG (11/20/16) 4. 21t at IND (10/9/16) 5. 19 at DET (12/11/16)

Receiving Touchdowns

1. 1 at IND (10/9/16)

BEARS TOP 5 CAREER REGULAR SEASON GAME HIGHS (cont.)

RECEIVING

Alshon Jeffery

Receptions

- 1. 12 at MIN (12/1/13)
- 2. 11 vs. MIN (11/16/14)
- t3. 10 at SD (11/9/15)
- t3. 10 vs. MIN (11/1/15)
- t3. 10 vs. NO (10/6/13)

Receiving Yards

- 1. 249 at MIN (12/1/13)
- 2. 218 vs. NO (10/6/13)
- 3. 151 at SD (11/9/15)
- 4. 147 at DET (10/18/15)
- 5. 136 at ATL (10/12/14)

Longest Receptions

- 1. 80t at MIN (12/1/13)
- 2. 74 at ATL (10/12/14)
- 3. 67 vs. GB (12/29/13)
- 4. 58 vs. NO (10/6/13)
- 5. 55 at DET (12/30/12)

Receiving Touchdowns

- t1. 2 at DET (11/27/14)
- t1. 2 at MIN (12/1/13)
- t3. 1,22 times

Receptions

- 1. 7 at STL (11/15/15)
- 2. 4 at TB (11/13/16)
- 3t. 3, four times

Receiving Yards

- 1. 109 at STL (11/15/15)
- 2. 70 at SD (11/9/15)
- 3. 30 at NYG (11/20/16)
- 4. 27 vs. WAS (12/13/15)
- 5t. 17, twice

Longest Receptions

- 1. 83t at STL (11/15/15)
- 2. 31 at SD (11/9/15)
- 3. 23 at SD (11/9/15)
- 4. 17 at DET (10/18/15) 5. 16 at SD (11/9/15)

Receiving Touchdowns

1. 1 at STL (11/15/15)

Cameron Meredith

Zach Miller

(NFL career)

Jeremy Langford

Receptions

- 1. 11 vs. JAX (10/16/16)
- 2t. 9 at IND (10/9/16)
- 2t. 9 vs. GB (12/18/16)
- 2t. 9 vs. WAS (12/24/16)
- 5. 6 at DET (12/11/16)

Receiving Yards

- 1. 135 vs. WAS (12/24/16)
- 2. 130 at IND (10/9/16)
- 3. 113 vs. JAX (10/16/16)
- 4. 104 vs. GB (12/18/16)
- 5. 72 at DET (12/11/16)

Longest Receptions

- 1. 50 at TB (11/13/16)
- 2. 36 vs. JAX (10/16/16)
- 3. 34 vs. GB (12/18/16)
- 4. 32 vs. WAS (12/24/16)
- 5. 31 at DET (12/11/16)

Receiving Touchdowns

- 1t. 1 at IND (10/9/16)
- 1t. 1 at TB (11/13/16)
- 1t. 1 at DET (12/11/16)
- 1t. 1 vs. WAS (12/24/16)

Receptions

- 1. 8 at CLE (1/3/10)
- 2. 8 at DAL (9/25/16)
- 3. 7 at TB (12/27/15)
- 3t. 7 at IND (10/9/16)
- 3t. 7 vs. MIN (10/31/16)

Receiving Yards

- 1. 107 at STL (11/15/15)
- 2. 88 vs. MIN (10/31/16)
- 3. 85 vs. WAS (12/13/15)
- 4. 79 vs. HOU (11/14/10)
- 5. 78 at DAL (9/25/16)

Longest Receptions

- 1. 87t at STL (11/15/15)
- 2. 62 vs. HOU (12/6/09)

- 5. 30 vs. WAS (12/13/15)

Receiving Touchdowns

- 1t. 2 at STL (11/15/15)
- 1t. 2 at CLE (1/3/10)
- 1t. 2 at DAL (9/25/16)
- t4. 1, seven times

- 3. 52t vs. HOU (11/14/10)
- 4. 34 at NYG (11/20/16)

BEARS TOP 5 CAREER REGULAR SEASON GAME HIGHS (cont.)

RECEIVING

Eddie Royal

(NFL career)

Receptions

- 1. 11 at SD (12/28/08)
- 2t. 10 at SF (12/20/14)
- 2t. 10 vs. NE (10/11/09)
- 4t. 9 at BAL (11/30/14)
- 4t. 9 at NE (10/20/08)
- 4t. 9 at KC (9/28/08)
- 4t. 9 at OAK (9/8/08)

Receiving Yards

- 1. 164 at CLE (11/6/08)
- 2t. 146 at OAK (9/8/08)
- 2t. 113 at TEN (10/3/10)
- 4. 111 vs. DET (10/2/16)
- 5. 105 vs. JAX (9/28/14)

Longest Receptions

- 1. 93t at CLE (11/6/08)
- 2. 64 vs. DET (10/2/16)
- 3. 59t at NYJ (11/30/08)
- 4. 54 at KC (11/24/13)
- 5. 47t vs. JAX (9/28/14)

Receiving Touchdowns

- 1. 3 at PHI (9/15/13)
- 2t. 2 vs. JAX (9/28/14)
- 2t. 2 at BUF (9/21/14)
- 2t. 2 vs. HOU (9/9/13)
- 2t. 1, 19 times

Receiving Yards

- 1. 110 vs. GB (12/18/16)
- 2. 50 at BUF (9/29/13)
- 3. 45 vs. DET (1/3/16)
- 4. 44 vs. TEN (11/27/16)
- 5. 36 vs. WAS (12/13/15)

Longest Receptions

- 1. 45 vs. DET (1/3/16)
- 2. 36 vs. WAS (12/13/15)
- 3. 33 at BUF (9/29/13)
- 4. 25 vs. CIN (9/10/12)
- 5. 24 at DET (12/11/16)

Deonte Thompson

Kevin White

Marquess Wilson

Receptions

- 1. 8 vs. GB (12/18/16)
- 2. 5 vs. TEN (11/27/16)
- 3. 4 at CIN (12/30/12)
- 4. 4 at BUF (9/29/13)
- 5. 3, twice

Receiving Touchdowns

1t. 1 vs. TEN (11/27/16) 1t. 1 vs. WAS (12/24/16)

1t. 6 at DAL (9/25/16)

Receptions

- 1t. 6 vs. DET (10/2/16)
- 3. 4 vs. PHI (9/19/16)
- 4. 3 at HOU (9/11/16)

Receiving Yards

- 1. 62 at DAL (9/25/16)
- 2. 55 vs. DET (10/2/16)
- 3. 36 vs. PHI (9/19/16)
- 4. 34 at HOU (9/11/16)

Longest Receptions

- 1. 32 at DAL (9/25/16)
- 2t. 19 at HOU (9/11/16)
- 2t. 19 vs. PHI (9/19/16 2t. 19 vs. DET (10/2/16)

Receiving Touchdowns

1.

Receptions

- 1. 8 vs. TEN (11/27/16)
- 2. 7 vs. DET (12/21/14)
- 3t. 6 vs. OAK (10/4/15)
- 3t. 6 at KC (10/11/15)
- 5t. 4, twice

Receiving Yards

- 1. 125 vs. TEN (11/27/16)
- 2. 102 vs. DEN (11/22/15)
- 3. 85 at KC (10/11/15)
- 4. 80 vs. OAK (10/4/15)
- 5. 66 vs. DET (12/21/14)

Longest Receptions

- 1. 50 vs. GB (9/13/15)
- 2. 46 at DET (10/18/15)
- 3. 40 vs. DEN (11/22/15)
- 4t. 35 vs. OAK (10/4/15)
- 4t. 35 at NYG (11/20/16)

Receiving Touchdowns

- 1. 1 vs. NO (12/15/14)
- 2. 1 at KC (10/11/15)
- 3. 1 vs. TEN (11/27/16)

	By Date		By Yards	
Matt Barkley	1. 316 vs. TEN (11/27/16)	L	1. 362 vs. GB (12/18/16)	L
(NFL Career)	2. 362 vs. GB (12/18/16)	L	2. 323 vs. WAS (12/24/16)	L
3 total	3. 323 vs. WAS (12/24/16)	L		L
0-3 record				
	<u>By Date</u>		<u>By Yards</u>	
Jay Cutler	1. 304 at BUF (9/9/07)	W	1. 447 at CLE (11/6/08)	W
(NFL Career)	2. 302 at CHI (11/25/07)	L	2. 381 at ATL (10/12/14)	W
26 total	3. 300 at OAK (9/8/08)	W	3. 372 vs. DET (9/12/10)	W
12-14 record	4. 350 vs. SD (9/14/08)	W	4. 369 vs. ARZ (11/8/09)	L
	5. 361 at KC (9/28/08)	L	5. 361 at KC (9/28/08)	L
	6. 307 vs. MIA (11/2/08)	L	6. 359 vs. BUF (12/21/08)	L
	7. 447 at CLE (11/6/08)	W	7. 358 vs. NO (10/6/13)	L
	8. 357 at NYJ (11/30/08)	W	8. 357 at NYJ (11/30/08)	W
	9. 359 vs. BUF (12/21/08)	L	9. 353 at DET (10/18/15)	L
	10. 316 at SD (12/28/08)	L	10. 350 vs. SD (9/14/08)	W
	11. 300 at ATL (10/18/09)	L	11. 349 vs. BUF (9/7/14)	L
	12. 369 vs. ARZ (11/8/09)	L	12. 345 at SD (11/9/15)	W
	13. 307 at SF (11/12/09)	L	13. 341 vs. DAL (12/4/14)	L
	14. 372 vs. DET (9/12/10)	W	14. 333 vs. IND (9/9/12)	W
	15. 312 vs. ATL (9/11/11)	W	15. 330 vs. MIN (11/16/14)	W
	16. 302 vs. GB (9/25/11)	L	16. 317 at DET (9/29/13)	L
	17. 333 vs. IND (9/9/12)	W	17. 316 at SD (12/28/08)	L
	18. 317 at DET (9/29/13)	L	18. 315 vs. WAS (12/13/15)	L
	19. 358 vs. NO (10/6/13)	L	19. 312 vs. ATL (9/11/11)	W
	20. 349 vs. BUF (9/7/14)	L	t20. 307 vs. MIA (11/2/08)	L
	21. 381 at ATL (10/12/14)	W	t20. 307 at SF (11/12/09)	L
	22. 330 vs. MIN (11/16/14)	W	22. 304 at BUF (9/9/07)	W
	23. 341 vs. DAL (12/4/14)	L	t23. 302 at CHI (11/25/07)	L
	24. 353 at DET (10/18/15)	L	t23. 302 vs. GB (9/25/11)	L

W

25. 345 at SD (11/9/15)

26. 315 vs. WAS (12/13/15) L

t25. 300 at OAK (9/8/08)

t25. 300 at ATL (10/18/09)

W

L

CURRENT BEARS CAREER 300-YARD PASSING GAMES

CLID	DENT DEADS CADEED 1	DOO VADD DACCIA	IC CAMES (cont.)	
CURI	RENT BEARS CAREER 3	SUU-YAKD PASSII	•	
	By Date		By Yards	
Jay Cutler	1. 300 at ATL (10/18/09)	L	1. 381 at ATL (10/12/14)	W
(Bears Career)	2. 369 vs. ARZ (11/8/09)	L	2. 372 vs. DET (9/12/10)	W
16 total	3. 307 at SF (11/12/09)	L	3. 369 vs. ARZ (11/8/09)	L
6-10 record	4. 372 vs. DET (9/12/10)	W	4. 358 vs. NO (10/6/13)	L
	5. 312 vs. ATL (9/11/11)	W	5. 353 at DET (10/18/15)	L
	6. 302 vs. GB (9/25/11)	L	6. 349 vs. BUF (9/7/14)	L
	7. 333 vs. IND (9/9/12)	W	7. 345 at SD (11/9/15)	W
	8. 317 at DET (9/29/13)	L	8. 333 vs. IND (9/9/12)	W
	9. 358 vs. NO (10/6/13)	L	9. 341 vs. DAL (12/4/14)	L
	10. 349 vs. BUF (9/7/14)	L	10. 330 vs. MIN (11/16/14)	W
	11. 381 at ATL (10/12/14)	W	11. 317 at DET (9/29/13)	L
	12. 330 vs. MIN (11/16/14)	W	12. 315 vs. WAS (12/13/15)	L
	13. 341 vs. DAL (12/4/14)	L	13. 312 vs. ATL (9/11/11)	W
	14. 353 at DET (10/18/15)	L	14. 307 at SF (11/12/09)	L
	15. 345 at SD (11/9/15)	W	15. 302 vs. GB (9/25/11)	L
	16. 315 vs. WAS (12/13/15)	L	16. 300 at ATL (10/18/09)	L
	By Date		By Yards	
Brian Hoyer	1. 321 at MIN (9/22/13)	W	1. 397 at IND (10/9/16)	L
(NFL Career)	2. 300 vs. TB (11/2/14)	W	2. 330 vs. HOU (11/16/14)	L
9 total	3. 330 vs. HOU (11/16/14)	L	3. 322 at ATL (11/23/14)	W
4-5 record	4. 322 at ATL (11/23/14)	W	4. 321 at MIN (9/22/13)	W
	5. 312 vs. IND (10/8/15)	L	5. 317 at DAL (9/25/16)	L
	6. 317 at DAL (9/25/16)	L	6. 312 vs. IND (10/8/15)	L
	7. 302 vs. DET (10/2/16)	W	7t. 302 vs. DET (10/2/16)	W
	8. 397 at IND (10/9/16)	L	7t. 302 vs. JAX (10/16/16)	L
	9. 302 vs. JAX (10/16/16)	L	9. 300 vs. TB (11/2/14)	W
	By Date		By Yards	
Brian Hoyer	1. 317 at DAL (9/25/16)	L	1. 317 at DAL (9/25/16)	L
(Bears Career)	2. 302 vs. DET (10/2/16)	W	2t. 302 vs. DET (10/2/16)	W

2t. 302 vs. JAX (10/16/16)

3. 302 vs. JAX (10/16/16) L

3 total 1-2 record

	CURRENT BEARS CAREE	R 1	00-YARD RECEIVING GAMES	
	By Date		By Yards	
Alshon Jeffery	1. 107 at DET (9/29/13)	L	1. 249 at MIN (12/1/13)	L
13 total	2. 218 vs. NO (10/6/13)	L	2. 218 vs. NO (10/6/13)	L
4-9 record	3. 105 at WAS (10/20/13)	L	3. 151 at SD (11/9/15)	W
	4. 114 vs. DET (11/10/13)	L	4. 147 at DET (10/18/15)	L
	5. 249 at MIN (12/1/13)	L	5. 136 at ATL (10/12/14)	W
	6. 105 at NYJ (9/22/14)	W	6. 135 vs. MIN (11/16/14)	W
	7. 136 at ATL (10/12/14)	W	7. 116 vs. MIN (11/1/15)	L
	8. 135 vs. MIN (11/16/14)	W	8. 114 vs. DET (11/10/13)	L
	9. 147 at DET (10/18/15)	L	t9. 107 vs. WAS (12/13/15)	L
	10. 116 vs. MIN (11/1/15)	L	t9. 107 at DET (9/29/13)	L
	11. 151 at SD (11/9/15)	W	t11. 105 at NYJ (9/22/14)	W
	12. 107 vs. WAS (12/13/15)	L	t11. 105 at WAS (10/20/13)	L
	13. 105 a HOU (9/11/16)	L	t11. 105 a HOU (9/11/16)	L
	By Date		By Yards	
Jeremy Langford	1. 109 at STL (11/15/15)	W	1. 109 at STL (11/15/15)	W
1 total 1-0 record				
	By Date		<u>By Yards</u>	
Cam Meredith	1. 130 at IND (10/9/16)	L	1. 130 at IND (10/9/16)	L
4 total	2. 113 vs. JAX (10/16/16)	L	2. 135 vs. WAS (12/24/16)	L
0-4	3. 104 vs. GB (12/18/16)	L	3. 113 vs. JAX (10/16/16)	L
	4. 135 vs. WAS (12/24/16)	L	4. 104 vs. GB (12/18/16)	L
	By Date		By Yards	
Zach Miller	1. 107 at STL (11/15/15)	W	1. 107 at STL (11/15/15)	W
1 total 1-0 record				
	By Date		By Yards	
Eddie Royal	1. 146 at OAK (9/8/08)	W	1. 164 at CLE (11/6/08)	W
6 total	2. 104 at KC (9/28/08)	L	2. 146 at OAK (9/8/08)	W
5-1 record	3. 164 at CLE (11/6/08)	W	3. 113 at TEN (10/3/10)	W
	4. 113 at TEN (10/3/10)	W	4. 111 vs. DET (10/2/16)	W
	5. 105 vs. JAX (9/28/14)	W	5. 105 vs. JAX (9/28/14)	W
	6. 111 vs. DET (10/2/16)	W	6. 104 at KC (9/28/08)	L
	By Date		By Yards	
Deonte Thompso	n 1. 110 vs. GB (12/18/16)	L	1. 110 vs. GB (12/18/16)	L
1 total 0-1				
8.6	By Date		By Yards	
Marquess Wilson		L ·	1. 125 vs. TEN (11/27/16)	
2 total	2. 125 vs. TEN (11/27/16)	L	2. 102 vs. DEN (11/22/15)	L

0-2 record

2016 CHICAGO BEARS



2016 STAT PACK

				СН	ICA	GO	BE <i>F</i>	ARS	201	6 G	AME	E-BY	-GA	ME	PAR	TIC	PA ⁻	TION	J				
		R		r Seas	on	@HOU	PHI	@ DAL		@IND	JAX	@GB	MIN	@TB	@NYG	TEN	SF	@DET	GB		@MIN	Conse	cutive
40	Acho, Sam	GP	GS	DNP		9/11	9/19	9/25	10/2	10/9	10/16	10/20	10/31	11/13	11/20	11/27	12/4	12/11	12/18	12/24	1/1	GP	GS 0
45	Addison, Bralon	15 1	5 0	0	0	sub nwt	sub nwt	OLB nwt	OLB nwt	OLB nwt	OLB nwt	sub	sub nwt	sub	sub nwt	OLB nwt	sub ps	sub	sub ps	sub sub		30 1	0
38	Amos, Adrian	14	13	0	1	S	S	S	S	S	S	S	S	S	S	S	Х	sub	S	S		3	2
58	Anderson, Jonathan	7	0	0	1	sub	sub	sub	ps	sub	sub	sub	sub	Х		0	0						
35 12	Banks, Johnthan Barkley, Matt	8	1 5	7	0	nwt	nwt	nwt	nwt	nwt	nwt dnp	nwt	nwt	nwt dnp	nwt	nwt QB	nwt QB	X QB	X QB	CB QB		1 5	5
4	Barth, Connor	15	0	0	0	ps sub	ps sub	dnp	sub	sub	sub	sub	sub	sub		27	0						
11	Bellamy, Josh	15	2	0	0	sub	sub	sub	sub	sub	sub	sub	sub	sub	sub	sub	WR	WR	sub	sub		35	0
84	Braunecker, Ben	12	2	0	0	ps	ps	ps	sub	sub	sub	TE	sub	sub	sub	sub	sub	sub	sub	TE		12	1
83 85	Braverman, Daniel	3 5	2	0	3	ps	ps	ps	ps	ps	ps	ps	ps	ps	ps X	ps	sub	sub TE	sub TE	X		0 5	0
74	Brown, Daniel Bullard, Jonathan	13	1	1	1	nwt sub	nwt sub	nwt sub	nwt	nwt sub	nwt sub	nwt sub	X	X DE	sub	sub	sub	sub	sub	sub sub		3	0
26	Bush, Deon	11	6	0	4	X	X	sub	Х	X	sub	sub	sub	sub	S	S	S	S	S	S		10	6
37	Callahan, Bryce	11	10	0	4	NB	NB	Χ	CB	CB	CB	CB	Х	Χ	NB	sub	NB	NB	Х	CB		1	1
25	Carey, Ka'Deem	12	0	0	3	sub	sub	Х	Х	sub	sub	sub	sub	sub	sub	sub	sub	sub	sub	X		0	0
9	Edison, Cornelius Fales, David	6	0	5	0	ps nwt	ps nwt	ps nwt	ps nwt	ps nwt	ps nwt	ps nwt	sub nwt	ps nwt	sub nwt	sub dnp	dnp	sub	sub dnp	sub		3	0
94	Floyd, Leonard	12	12	0	3	OLB	OLB	OLB	OLB	X	X	OLB	OLB	OLB	OLB	Х	OLB	OLB	OLB	OLB		4	4
50	Freeman, Jerrell	11	11	0	0	ILB	ILB	ILB	ILB	ILB	ILB	ILB	ILB	ILB	ILB	sus	SUS	sus	sus	ILB		1	1
32	Hall, Deiondre	7	0	0	8	sub	sub	sub	sub	X	X	X	Х	X	Х	X	X	sub	sub	sub		3	0
96 36	Hicks, Akiem	15	15	0	0	DE	DE	DE	DE	DE	DE X	DE	DE	DE X	DE X	DE X	DE	DE	DE	DE		19	15
24	Houston-Carson, DeAndre Howard, Jordan	7 14	12	1	8	sub	sub sub	sub	sub RB	sub RB	RB	X RB	sub RB	RB	RB	RB	sub RB	X RB	X RB	X RB		0 14	12
30	Hurst, Demontre	9	1	0	0	ps	ps	ps	ps	sub	ps	ps	sub	sub	sub	sub	sub	sub	NB	sub		8	0
17	Jeffery, Alshon	11	11	0	0	WR	WR	WR	WR	WR	WR	WR	WR	WR	SUS	sus	SUS	sus	WR	WR		2	2
52	Jones, Christian	15	2	0	0	sub	sub	sub	sub	OLB	OLB	sub	sub	sub	sub	sub	sub	sub	sub	sub		17	0
29 64	Jones-Quartey, Harold Kush, Eric	15 7	11 4	0	8	S X	S	S	S X	S X	S	S LG	S LG	S	sub	sub LG	S LG	Sub	sub	sub X		22 0	0
44	Kwiatkoski, Nick	13	6	0	2	X	X	ILB	sub	ILB	ILB	ILB	ILB	ILB		13	5						
33	Langford, Jeremy	11	3	0	4	RB	RB	RB	X	X	X	X	sub	sub	sub	sub	sub	sub	sub	sub		8	0
47	Lasike, Paul	10	3	0	1	FB	sub	ps	ps	sub	sub	ps	ps	FB	sub	sub	FB	sub	sub	Χ		0	0
62 22	Larsen, Ted	15	7	0	0	sub	sub	sub	sub	sub	sub	sub	RG CB	sub CB	RG CB	RG CB	RG CB	RG CB	RG CB	RG		22	6
72	LeBlanc, Cre'Von Leno Jr., Charles	12 15	8 15	0	3	X LT	X LT	sub LT	sub LT	sub LT	sub LT	NB LT	LT	LT	LT	LT	LT	LT	LT	X LT		0 31	28
70	Massie, Bobby	14	14	0	1	RT	RT	RT	RT	RT	RT	RT	RT	RT	X	RT	RT	RT	RT	RT		5	5
68	McCants, Matt	3	0	0	1	nwt	nwt	nwt	nwt	nwt	nwt	nwt	nwt	nwt	nwt	nwt	nwt	nwt	Х	sub		1	0
92	McPhee, Pernell	9	0	0	0	pup	pup	pup	pup	pup	pup	sub	sub	sub	sub	sub	sub	sub	sub	sub		9	0
27 81	McManis, Sherrick Meredith, Cameron	15 13	10	0	2	sub	sub X	sub sub	sub sub	sub WR	sub WR	sub WR	sub WR	sub WR	sub WR	sub WR	sub	sub WR	sub WR	sub WR		41 13	3
16	O'Donnell, Patrick	15	0	0	0	sub	sub	sub	sub	sub	sub	sub	sub	sub	sub	sub	sub	sub	sub	sub		27	0
85	Paulsen, Logan	15	13	0	0	TE	TE	sub	TE	TE	TE	sub	sub	TE		15	1						
21	Porter, Tracy	15	15	0	0	CB	CB	CB	CB	CB	CB	CB	CB	CB	CB	CB	CB	CB	CB	CB		29	28
31	Prosinski, Chris	15	1	0	0	sub	sub	sub	sub	sub	sub	S	sub	sub	sub	sub	sub	sub	sub	sub		36	0
80 48	Pruitt, MyCole Scales, Patrick	3 15	0	0	0	nwt sub	nwt sub	nwt sub	nwt sub	nwt sub	nwt sub	nwt sub	nwt sub	nwt sub	nwt sub	nwt sub	nwt	nwt sub	X	sub sub		20	0
_	Sitton, Josh	12	11	0	3	LG	LG	LG	LG	LG	LG	X	X	LG	LG	X	sub	LG	LG	LG		4	3
14	Thompson, Deonte	15	5	0	0	sub	sub	sub	sub	sub	sub	sub	sub	sub	WR	WR	WR	WR	WR	sub		23	0
53	Timu, John	10	4	0	2	ps	ps	ps	ILB	sub	sub	sub	sub	X	X	sub	ILB	ILB	ILB	sub		5	0
98	Unrein, Mitch Washington, Corneilus	12 14	2	0	3	sub	sub	DE sub	DE sub	DE sub	DE sub	DE sub	DE sub	X	X DE	X DE	sub	sub sub	DE sub	DE sub		13	0
65	Whitehair, Cody	15	15	0	0	C	C	C	C	С	C	C	С	С	C	С	C	C	C	C		15	15
69	Wilson, CJ	5	0	0	1	nwt	nwt	nwt	nwt	nwt	nwt	nwt	nwt	nwt	sub	sub	sub	Χ	sub	sub		2	0
_	Young, Willie	15	11	0	0	OLB	OLB	sub	sub	sub	sub	OLB	OLB	OLB	OLB	OLB	OLB	OLB	OLB	OLB		28	9
	CAPS = starter / sub = rese	erve / x	= inac	tive / d	np = di	d not play	//31E =	third tigh	nt end / N	IB = nickl	e back / 3	3S = third	safety /	ps = prac	ctice squa	ad / nwt =	not with	i team / s	us = sus	oended/ ex	p = rost	er exem	otion
76	Adams, Mike	12	1	0	1	sub	sub	sub	sub	sub	sub	sub	sub	sub	RT	sub	sub	Х	INJURF	D RESERVE	12/12	0	0
20	Bausby, DeVante	3	0	0	3	ps	ps	ps	ps	ps	ps	sub	sub	sub	nwt	X	X	X		AIVED 12/		0	0
43	Bell, Joique	4	0	0	0	nwt	nwt	nwt	sub	sub	sub	sub					VIVED 10					0	0
6	Cutler, Jay	5	5	0	7	QB	QB	X	Х	Χ	Х	Х	QB	QB	QB D RESE	X 2VE 0/20	Х	INJU	JRED RE	SERVE 1	2/6	0	0
23	Fuller, Kyle Glenn, Jacoby	7	3	0	3	X CB	X CB	X CB	sub	sub	sub	sub		INJURE	D KESEI		NVED 10	0/25				0	0
91		6	5	0	8	NT	NT	Х	Х	X	X	X	Х	sub	Х	NT	NT	NT	Х	IR 12	/23	0	0
99	Houston, Lamarr	1	0	0	0	sub	sub	Х						INJURE	D RESE			*				0	0
2	Hoyer, Brian	6	5	1	0	dnp	sub	QB	QB	QB	QB	QB	V	DC				RVE 10/2				0	0
75 86	Long, Kyle Miller, Zach	8	8	0	1	RG	RG TE	RG TE	RG TE	RG TE	RG TE	RG TE	X TE	RG sub	TE			D RESER JRED RE				0	0
35	Mostert, Raheem	10	8	0	0	sub	nwt	sub	sub	I E	I E	IC	IE	SuD		ED 10/3	IIVU	NED IVE	JEINVE	. 1123		0	0
19	†	9	0	0	0	sub	sub	WR	sub	sub	sub	Х	Х	sub	sub	sub	Х	Х	Х	IR 12	/19	0	0
_	Royal, Eddie Scruggs, Greg		1		5	sub	sub	sub	SUD	Sull	Sull	^	^		AIVED 9		^	^	^	113 12	. 1.7	0	0
67	Staten, Jimmy	3	0	1	0	nwt	ps	ps	ps	ps	ps	ps	ps	ps	dnp			WAIVF	D 11/21			0	0
93	-	8	6	0	1	X	sub	NT	NT	NT	NT	sub	NT	NT	unp		NJURFI	D RESER		5		0	0
_	Trevathan, Danny	9	8	0	2	ILB	ILB	X	X	ILB	ILB	sub	ILB	ILB	ILB	ILB				VE 11/29		0	0
_	Wilson, Marquess	3	1	0	1	pup	pup	pup	pup	pup	pup	pup	pup	pup	sub	WR	sub	X		D RESERVE	12/17	0	0
_	White, Kevin	4	4	0	0	WR	WR	WR	WR	pup	hah	pup	pup		URED RE			^				0	0
	TIMO, INCVIII	4	4	U	U	****	**11	4417	VVIX	1	R_1			1143		-JE. (VE	. 5, 5					U	

CHICAGO BEARS 2016 GAME-BY-GAME LINE-UPS

						OFF	ENSIVE STA	RTERS BY GA	AME				
DATE	OPP	ONENT	WR	LT	LG	С	RG	RT	TE	WR	QB	RB	FB/TE/3WR
9/11	@	HOU	Jeffery	Leno	Sitton	Whitehair	Long	Massie	Paulsen	White	Cutler	Langford	Lasike
9/19	vs	PHI	Jeffery	Leno	Sitton	Whitehair	Long	Massie	Paulsen	White	Cutler	Langford	Miller
9/25	@	DAL	Jeffery	Leno	Sitton	Whitehair	Long	Massie	Miller	White	Hoyer	Langford	Royal
10/2	VS	DET	Jeffery	Leno	Sitton	Whitehair	Long	Massie	Miller	White	Hoyer	Howard	Paulsen
10/9	@	IND	Jeffery	Leno	Sitton	Whitehair	Long	Massie	Miller	Meredith	Hoyer	Howard	Paulsen
10/16	VS	JAX	Jeffery	Leno	Sitton	Whitehair	Long	Massie	Miller	Meredith	Hoyer	Howard	Paulsen
10/20	@	GB	Jeffery	Leno	Kush	Whitehair	Long	Massie	Miller	Paulsen (3TE)	Hoyer	Howard	Braunecker
10/31	VS	MIN	Jeffery	Leno	Kush	Whitehair	Larsen	Massie	Miller	Meredith	Cutler	Howard	Paulsen
11/13	@	ТВ	Jeffery	Leno	Sitton	Whitehair	Long	Massie	Paulsen	Meredith	Cutler	Howard	Lasike
11/20	@	NYG	Thompson	Leno	Sitton	Whitehair	Larsen	Adams	Miller	Meredith	Cutler	Howard	Paulsen
11/27	vs	TEN	Thompson	Leno	Kush	Whitehair	Larsen	Massie	Paulsen	Meredith	Barkley	Howard	Wilson
12/4	VS	SF	Thompson	Leno	Kush	Whitehair	Larsen	Massie	Paulsen	Bellamy	Barkley	Howard	Lasike
12/11	@	DET	Thompson	Leno	Sitton	Whitehair	Larsen	Massie	Brown	Meredith	Barkley	Howard	Bellamy
12/18	VS	GB	Jeffery	Leno	Sitton	Whitehair	Larsen	Massie	Brown	Meredith	Barkley	Howard	Thompson
12/24	vs	WAS	Jeffery	Leno	Sitton	Whitehair	Larsen	Massie	Paulsen	Meredith	Barkley	Howard	Braunecker
1/1	@	MIN											

						DEF	ENSIVE STA	RTERS BY GA	ME				
DATE	OPP	ONENT	DE	NT	DE	OLB	ILB	ILB	OLB	СВ	СВ	s	s
9/11	@	HOU	Hicks	Goldman	Callahan (3CB)	Floyd	Freeman	Trevathan	Young	Porter	Glenn	Amos	Jones-Quartey
9/19	vs	PHI	Hicks	Goldman	Callahan (3CB)	Floyd	Freeman	Trevathan	Young	Porter	Glenn	Amos	Jones-Quartey
9/25	@	DAL	Hicks	Sutton	Unrein	Floyd	Freeman	Kwiatkoski	Acho	Porter	Glenn	Amos	Jones-Quartey
10/2	vs	DET	Hicks	Sutton	Unrein	Floyd	Freeman	Timu	Acho	Porter	Callahan	Amos	Jones-Quartey
10/9	@	IND	Hicks	Sutton	Unrein	Jones	Freeman	Trevathan	Acho	Porter	Callahan	Amos	Jones-Quartey
10/16	vs	JAX	Hicks	Sutton	Unrein	Jones	Freeman	Trevathan	Acho	Porter	Callahan	Amos	Jones-Quartey
10/20	@	GB	Hicks	LeBlanc (3CB)	Unrein	Floyd	Freeman	Prosinski (3S)	Young	Porter	Callahan	Amos	Jones-Quartey
10/31	vs	MIN	Hicks	Sutton	Unrein	Floyd	Freeman	Trevathan	Young	Porter	LeBlanc	Amos	Jones-Quartey
11/13	@	ТВ	Hicks	Sutton	Bullard	Floyd	Freeman	Trevathan	Young	Porter	LeBlanc	Amos	Jones-Quartey
11/20	@	NYG	Hicks	Callahan (3CB)	Washington	Floyd	Freeman	Trevathan	Young	Porter	LeBlanc	Amos	Bush
11/27	vs	TEN	Hicks	Goldman	Washington	Acho	Kwiatkoski	Trevathan	Young	Porter	LeBlanc	Amos	Bush
12/4	vs	SF	Hicks	Goldman	Callahan (3CB)	Floyd	Kwiatkoski	Timu	Young	Porter	LeBlanc	Jones-Quartey	Bush
12/11	@	DET	Hicks	Goldman	Callahan (3CB)	Floyd	Kwiatkoski	Timu	Young	Porter	LeBlanc	Jones-Quartey	Bush
12/18	vs	GB	Hicks	Hurst (3CB)	Unrein	Floyd	Kwiatkoski	Timu	Young	Porter	LeBlanc	Amos	Bush
12/24	vs	WAS	Hicks	Callahan (3CB)	Unrein	Floyd	Kwiatkoski	Freeman	Young	Porter	Banks	Amos	Bush
1/1	@	MIN											

		SPECIA	LISTS BY GAN	ΛE				IN	IACTIVES BY	GAME		
DATE	OPP	ONENT	к	Р					Inactive Play	ers		
9/11	@	HOU	Barth	O'Donnell	Bush	Fuller	Kush	Kwiatkoski	LeBlanc	Meredith	Sutton	
9/19	VS	PHI	Barth	O'Donnell	Bush	Fuller	Kush	Kwiatkoski	LeBlanc	Meredith	Washington	
9/25	@	DAL	Barth	O'Donnell	Callahan	Carey	Cutler	Fuller	Goldman	Kush	Trevathan	
10/2	VS	DET	Barth	O'Donnell	Bush	Carey	Cutler	Goldman	Kush	Langford	Trevathan	
10/9	@	IND	Barth	O'Donnell	Bush	Cutler	Floyd	Goldman	Hall	Kush	Langford	
10/16	VS	JAX	Barth	O'Donnell	Cutler	Floyd	Goldman	Hall	Houston-Carson	Kush	Langford	
10/20	@	GB	Barth	O'Donnell	Cutler	Goldman	Hall	Houston-Carson	Langford	Royal	Sitton	
10/31	VS	MIN	Barth	O'Donnell	Brown	Callahan	Goldman	Hall	Long	Royal	Sitton	
11/13	@	ТВ	Barth	O'Donnell	Brown	Callahan	Hall	Houston-Carson	Kush	Timu	Unrein	
11/20	@	NYG	Barth	O'Donnell	Brown	Goldman	Hall	Houston-Carson	Massie	Timu	Unrein	
11/27	vs	TEN	Barth	O'Donnell	Bausby	Cutler	Floyd	Hall	Houston-Carson	Sitton	Unrein	
12/4	VS	SF	Barth	O'Donnell	Amos	Bausby	Bullard	Cutler	Hall	Edison	Royal	
12/11	@	DET	Barth	O'Donnell	Adams	Banks	Bausby	Houston-Carson	Royal	C. Wilson	M. Wilson	
12/18	VS	GB	Barth	O'Donnell	Banks	Callahan	Goldman	Houston-Carson	McCants	Pruitt	Royal	
12/24	vs	WAS	Barth	O'Donnell	Anderson	Braverman	Carey	Houston-Carson	Kush	Lasike	LeBlanc	
1/1	@	MIN										

							,, (IVIL	-BY-	O, (1V)				U 171				
	@HOU 9/11	PHI 9/19	@DAL 9/25	DET 10/2	@IND 10/9	JAX 10/16	@GB 10/20	MIN 10/31	@TB 11/13	@NYG 11/20	TEN 11/27	SF 12/4	@DET 12/11	GB 12/18	WAS 12/24	@MIN 1/1	Seaso Total
First Downs	14	16	21	23	25	22	13	19	15	17	25	19	16	29	31		305
Rushing	3	6	3	6	7	5	3	7	6	6	3	8	5	5	10		83
Passing	10	9	18	16	17	16	9	12	8	10	20	9	10	21	18		203
Penalty	1	1	0	1	1	1	1	0	1	1	2	2	1	3	3		19
Third Downs	13	10	10	13	9	17	8	14	11	12	17	14	10	8	10		176
Converted	4	4	2	5	2	7	2	7	2	4	9	6	4	3	7		68
Efficiency	31.0%	40.0%	20.0%	38.0%	22.0%	41.0%	25.0%	50.0%	18.0%	33.0%	53.0%	43.0%	40.0%	38.0%	70.0%		38.6
Fourth Downs	2	1	1	1	1	1	0	0	0	0	3	0	1	0	1		12
Converted	0	0	1	0	0	0	0	0	0	0	1	0	0	0	1		3
Efficiency	0.0%	0.0%	100.0%	0.0%	0.0%	0.0%	0.0%	0.0%	0.0%	0.0%	33.0%	0.0%	0.0%	0.0%	100.0%		25.0
Total Net Yards	258	284	390	408	522	389	189	403	283	315	411	326	296	449	458		5,38
Plays	54	50	64	67	62	77	45	61	54	59	76	59	50	63	67		908
Avg. Per Play	4.8	5.7	6.1	6.1	8.4	5.1	4.2	6.6	5.2	5.3	5.4	5.5	5.9	7.1	6.8		5.9
Net Yards Rushing	73	64	73	114	125	92	69	158	122	93	95	142	92	95	140		1,55
Attempts	20	18	15	29	19	27	18	29	20	25	22	40	17	19	26		34
Avg. Per Rush	3.7	3.6	4.9	3.9	6.6	3.4	3.8	5.4	6.1	3.7	4.3	3.6	5.4	5.0	5.4		4.5
Touchdowns	1	1	0	0	0	1	0	1	0	1	0	3	0	1	1		10
Net Yards Passing	185	220	312	294	397	297	120	245	161	222	316	184	204	354	318		3,82
Sacked	5	3	1	2	0	1	1	1	4	4	0	1	1	1	1		26
Yards Lost	31	15	5	8	0	5	10	7	21	30	0	8	8	8	5		16
Gross Yards	216	235	317	302	397	302	130	252	182	252	316	192	212	362	323		3,99
Attempts	29	29	49	36	43	49	26	31	30	30	54	18	32	43	40		539
Completions	16	21	30	28	33	30	10	20	16	17	28	11	20	30	24		33
Completion Pct.	55.2%	72.4%	61.2%	77.8%	76.7%	61.2%	38.5%	64.2%	53.3%	56.7%	51.9%	61.1%	62.5%	69.8%	60.0%		62.0
Yards Per Attempt	5.4	7.6	6.5	7.7	9.2	5.9	4.4	7.7	6.1	8.4	5.9	10.7	6.6	8.4	8.1		7.4
Touchdowns	1	0	2	2	2	0	0	1	1	1	3	0	1	2	2		18
Interceptions	1	1	0	0	0	0	2	0	2	1	2	0	0	3	5		17
Touchdowns	2	2	2	2	2	1	0	2	1	2	3	3	2	3	3		31
Rushing	1	1	0	0	0	1	0	1	0	1	0	3	0	1	1		10
Passing	1	0	2	2	2	0	0	1	1	1	3	0	1	2	2		18
Returns	0	1	0	0	0	0	1	0	0	0	0	0	1	0	0		3
Penalties	4	7	6	8	10	10	10	2	9	5	7	5	11	6	4		10-
Yards Lost	30	60	45	55	80	87	108	20	74	40	48	40	139	40	52		918
Fumbles	2	2	4	0	3	1	0	0	3	2	2	2	0	1	0		22
Fumbles Lost	0	2	2	0	1	0	0	0	2	0	0	1	0	1	0		9
Punts	7	4	4	4	2	6	5	5	<u></u>	6	4	6	4	2	1		65
Gross Avg.	42.3	37.8	39.8	49	46.0	43.5	45	44.4	43.6	48.2	45.5	38.8	47	44	<u>'</u> 51		43.
Net Avg.	38.1	37.8	39.0	14	36.0	43.0	43.8	41.4	42.6	45.8	43.5	28.0	40.3	43.0	51.0		38.
Inside-the-20	2	1	1	0	0		3	3	2	2		2	2		0		23
Touchbacks	0	0	0	2	0	0	0	0	0	0	0	2	1	0	0		5
FGs Attempted	0	1	1	2	4	3	1	2	1	2	0	1	1	2	1		22
FGs Attempted FGs Made	0	0	1	1	3	3	1	2	1	1	0	1	1	2	0		17
PATs Made-Att.	2-2	2-2	2-2	2-2	2-2	1-1	1-1	2-2	1-1	1-2	3-3	3-3	2-2	3-3	3-3		30-3
Kicking M-A	2-2	2-2	2-2	2-2	2-2			2-2	1-1	1-2	3-3	3-3	2-2	3-3	3-3		30-3
0						1-1	1-1										
2-pt Rushing M-A	0-0	0-0	0-0	0-0	0-0	0-0	0-0	0-0	0-0	0-0	0-0	0-0	0-0	0-0	0-0		0-0
2-pt Passing M-A	0-0	0-0	0-0	0-0	0-0	0-0	0-0	0-0	0-0	0-0	0-0	0-0	0-0	0-0	0-0		0-0
Kickoffs-EZ-TB	3-2-0	3-2-0	4-3-3	4-4-1	6-5-3	5-5-4	3-3-1	5-5-3	3-1-1	4-4-1	4-1-1	5-3-2	4-4-2	6-1-1	4-3-2		63-46
Safeties	0	0	0	0	0	1/	10	0	0	0	0	1	17	0	0		1
Points Scored	14 23:41	22.55	17 24:41	17 33·14	23	16 35:47	20:24	20 32:41	22:51	16 30:20	21	26	17 25:43	27	21		269
Time of Possession	23:41	23:55	24:41	33:14	30:05	35:47	20:24		22:51	30:29	30:35	31:18	25:43	27:13	27:25	CALLEY.	28:0
	@HOU	PHI	@DAL	DET	@IND	JAC	@GB	MIN	@TB	@NYG	TEN	SF	@DET	GB	WAS	@MIN	

^{*-} Overtime

I	I	OPF	PONE	NT 2	2016	GAN	ΛΕ-Β	Y-GA	ME (OFFE	NSIV	E ST	TATS			I	
	@HOU	PHI	@DAL	DET	@IND	JAX	@GB	MIN	@TB	@NYG	TEN	SF	@DET	GB	WAS	@MIN	Seas
	9/11	9/19	9/25	10/2	10/9	10/16	10/20	10/31	11/13	11/20	11/27	12/4	12/11	12/18	12/24	1/1	Tota
First Downs	17	21	25	16	20	20	32	15	22	19	18	10	25	20	21		30
Rushing	5	7	14	5	5	3	5	1	2	7	7	7	7	9	10		94
Passing	12	12	10	9	14	12	21	13	17	11	9	2	13	9	9		17
Penalty	0	2	1	2	1	5	6	1	3	1	2	1	5	2	2		34
Third Downs	20	15	11	12	12	10	16	13	15	14	11	14	12	10	13		19
Converted	12	3	5	4	3	2	9	2	8	5	5	4	6	3	8		79
Efficiency	60.0%	20.0%	45.0%	33.3%	25.0%	20.0%	56.0%	15.0%	53.0%	36.0%	45.0%	29.0%	50.0%	30.0%	62.0%		39.9
Fourth Downs	0	3	1	0	1	0	2	2	0	2	0	0	0	1	1		1
Converted	0	3	1	0	1	0	1	2	0	2	0	0	0	0	0		1
			100.0%														
Efficiency	0.0%	100.0%		0.0%	100.0%	0.0%	50.0%	100.0%	0.0%	100.0%	0.0%	0.0%	0.0%	0.0%	0.0%		76.
Total Net Yards	346	280	447	263	396	317	406	258	360	329	375	147	323	451	478		5,1
Plays	72	68	65	56	65	55	81	60	68	65	52	55	66	58	64		95
Avg. Per Play	4.8	4.1	6.9	4.7	6.1	5.8	5.0	4.3	5.3	5.1	7.2	2.7	4.9	7.8	7.5		5.
Net Yards Rushing	129	100	199	66	98	54	103	57	80	102	149	141	114	226	208		1,8
Attempts	35	32	41	18	21	20	23	18	31	29	29	34	28	23	35		4
Avg. Per Rush	3.7	3.1	4.9	3.7	4.7	2.7	4.5	3.2	2.6	3.5	5.1	4.1	4.1	9.8	5.9		4
Touchdowns	0	2	3	0	0	1	0	0	1	1	1	0	1	3	4		1
Net Yards Passing	215	180	248	197	298	263	303	201	280	227	226	6	209	225	270		3,3
Sacked	2	2	0	2	5	2	2	5	4	0	0	6	3	4	0		3
Yards Lost	16	10	0	16	24	8	23	27	32	0	0	33	14	27	0		2
Gross Yards	231	190	248	213	322	271	326	228	312	227	226	39	223	252	270		3,
Attempts	35	34	24	36	39	33	56	37	33	36	23	15	35	31	29		4
Completions	22	21	19	23	28	20	39	23	23	21	15	5	21	19	18		3
Completion Pct.	62.9%	61.8%	79.2%	63.9%	71.8%	60.6%	69.6%	62.2%	69.7%	58.3%	65.2%	33.3%	60.0%	61.3%	62.1%		63.
Yards Per Attempt	5.8	5.6	10.3	5.9	8.3	8.2	5.8	4.8	9.5	6.3	9.8	2.6	6.4	8.1	9.3		7
Touchdowns	2	1	1	0	2	1	3	1	2	2	2	0	1	0	1		1
Interceptions	1	0	0	2	0	1	0	0	1	0	0	0	2	0	0		
Touchdowns	2	3	4	1	2	2	3	1	4	3	3	0	2	3	5		3
Rushing	0	2	3	0	0	1	0	0	1	1	1	0	1	3	4		1
Passing	2	1	1	0	2	1	3	1	2	2	2	0	1	0	1		1
Returns	0	0	0	1	0	0	0	0	1	0	0	0	0	0	0		
Penalties		5			9	5	9	1	9	4			7	8	5		1
	6		4	10							110	11					9
Yards Lost	69	34	45	76	68	50	56	10	85	35	118	106	55	64	122		
Fumbles	1	0	1	0	2	1	2	2	0	2	1	1	0	0	0		1
Fumbles Lost	0	0	1	0	0	1	1	0	0	0	0	0	0	0	0		
Punts	5	5	3	5	3	5	1	7	5	6	4	8	2	4	2		(
Gross Avg.	48.6	43.6	46.7	49	63.3	55.0	46	44.1	42.8	44.5	44.3	38.5	51.0	42.0	41.5		4!
Net Avg.	40.6	30.6	41.0	45.6	56.7	52.2	46.0	37.6	43.4	42.5	43.3	38.1	41.0	37.8	40.0		4
Inside-the-20	1	1	2	1	2	2	0	3	2	2	2	2	1	0	2		2
Touchbacks	0	0	0	0	1	0	0	1	0	0	0	0	1	0	0		
FGs Attempted	3	3	2	2	5	1	3	1	2	1	2	2	2	3	2		3
FGs Made	3	3	1	2	5	1	2	1	2	1	2	2	2	3	2		3
PATs Made-Att.	2-2	2-3	4-4	1-1	2-2	2-2	2-3	1-1	4-4	1-3	3-3	0-0	2-2	3-3	5-5		33
Kicking M-A	2-2	2-3	4-4	0-0	2-2	2-2	2-3	1-1	4-4	1-3	3-3	0-0	2-2	3-3	5-5		32
2-pt Rushing M-A	0-0	0-0	0-0	0-0	0-0	0-0	0-0	0-0	0-0	0-0	0-0	0-0	0-0	0-0	0-0		0
2-pt Passing M-A	0-0	0-0	0-0	1-1	0-0	0-0	0-0	0-0	0-0	0-0	0-0	0-0	0-0	0-0	0-0		1
Kickoffs-EZ-TB	6-3-1	7-3-2	6-5-5	4-2-2	8-7-5	4-4-4	6-4-4	3-2-2	7-6-4	5-2-1	6-5-4	4-1-1	5-4-3	6-2-2	8-6-5		85-5
Safeties	0	0	0	0	0	0	0	0	1	0	0	0	0	0	0		
Points Scored	23	29	31	14	29	17	26	10	36	22	27	6	20	30	41		3
Time of Possession	36:19	36:05	35:19	26:46	29:55	24:13	39:36	27:19	37:09	29:31	29:25	28:42	34:17	32:47	32:35		32
01 1 0330331011	@HOU	PHI	@DAL	DET	@IND	JAC	@GB	MIN	@TB	@NYG	TEN	SF	@DET	GB	WAS	@MIN	- 32
	9/11	9/19	9/25	10/2	10/9	10/16	10/20	10/31	11/13	11/20	11/27	12/4	12/11	12/18	12/24	1/1	

CHICAGO BEARS 2016 INDIVIDUAL GAME-HIGHS **BEARS OPPONENTS** Date Opponent Player No PASSING No Player Opponent Date 11/27/16 TEN Barkley 54 Attempts 56 Rodgers @ GB 10/20/16 @IND 39 10/9/16 33 @ GB 10/20/16 Hoyer Completions Rodgers 10/9/16 @IND Hoyer 397 Yards 326 Rodgers @ GB 10/20/16 10/2/16 DET Hoyer 64 Long 60 Rodgers GB 12/18/16 11/27/16 TEN Barkley 3 TDs 3 Rodgers @ GB 10/20/16 12/24/16 WAS 5 INTs 2 Barkley Stafford @ DET 12/11/16 Date Opponent Player No RECEIVING No Player Opponent Date 10/16/16 10/20/16 JAX Meredith 11 Receptions 13 Adams @ GB 12/24/16 WAS Meredith 135 Yards 171 Hilton @ IND 10/9/16 9/11/16 DET Royal 64 Long 60 Nelson GB 12/18/16 @ DAL 10/20/16 9/25/16 Miller 2 TDs 2 Adams @ GB Date Opponent Player No **RUSHING** No Player Opponent Date 12/4/16 SF Howard 32 Rushes 30 Elliott @ DAL 9/25/16 10/31/16 MIN GB 12/18/16 Howard 153 Yards 162 Montgomery 10/31/16 MIN Howard 69 Long 61 Montgomery GB 12/18/16 12/4/16 SF Howard 3 TDs Cousins WAS 12/24/16 2 TACKLES Date Opponent Player No No Player Opponent Date @ HOU 12/4/16 9/11/16 Freeman 17 **Total Tackles** 11 Bellore SF 10/20/16 @ GB 10 Solos 10 JAX 10/16/16 Freeman Posluszny @ GB 9/11/16 @ HOU 8 **Assists** 3 10/20/16 Freeman Martinez 10/9/16 @ IND Young 3.0 Sacks 2.5 Pierre-Paul @ NYG 11/20/16 12/18/16 GB McPhee 3 **TFLs** 2 Vernon @ NYG 11/20/16 Player INTERCEPTIONS Date Opponent No No Player Opponent Date 12/11/16 @ DET LeBlanc 1 INTs 2 Breeland/Norman WAS 12/24/16 10/16/16 JAX Porter 25 Long Return 79 Blackmon WAS 12/24/16 11/13/16 12/11/16 @ DET LeBlanc 1 TDs 1 Conte @ TB Player **PUNT RETURNS** Date Opponent No No Player Opponent Date 9/11/16 @ HOU Royal Returns Harris @ NYG 11/20/16 4 3 9/19/16 PHI 100 DET 10/2/16 Royal 65 Yards Roberts 9/19/16 PHI 85 10/2/16 Royal 65 Long Roberts DET 9/19/16 PHI 10/2/16 Royal 1 **TDs** 1 Roberts DET KICKOFF RETURNS Date Opponent Player No No Player Opponent Date 9/11/16 @ HOU 5 Returns 12/18/16 **Thompson** 4 Montgomery GB 11/20/16 @ NYG Thompson 116 Yards 85 Harris @ NYG 11/20/16 @ NYG 11/20/16 11/20/16 Thompson 40 Long 46 Harris @ NYG TDs Date Opponent Player No FIELD GOALS No Player Opponent Date 10/9/16 10/9/16 @ IND Barth Attempts 5 Vinatieri @ IND 4 10/16/16 JAX 3 Made 5 @ IND 10/9/16 Barth Vinatieri 10/9/16 @ IND Barth 49 54 @ DET 12/11/16 Long Prater Player **PUNTS** Player Date Opponent No No Opponent Date Punts 12/4/16 9/11/16 @ HOU O'Donnell 8 Pinion SF 9/11/16 @ HOU O'Donnell 296 Yards 309 Locke MIN 10/31/16 10/2/16 DET O'Donnell 49.0 @ IND 10/9/16 Average 63.3 McAfee 11/20/16 @ NYG O'Donnell 67 Long 74 McAfee @ IND 10/9/16 JAX O'Donnell In-20 MIN 10/16/16 4 3 Locke 10/31/16

Touchbacks

2

@ IND

10/9/16

McAfee

O'Donnell

12/4/16

SF

			СН	ICA	(GO	В	Ε Α Ι	RS 2	20	16 V	VE	EK-	BY	-WE	EEK	LE	ΑΙ	DER:	S
DATE	OPPC	NENT		Sco	oring			Rushir	ng Ya	rds		Rec	eptions	S	F	Receivi	ng Ya	ards	Tackles
9/11	@	HOU	Lar	ngford	I, Roya	al- 6		Langf	ord-	57		Jeff	ery- 4			Jeffe	y- 10)5	Freeman- 10
9/19	VS	PHI	Lai	ngford	d, Roy	al-6		Lang	ford-	28		Jef	fery-5			Jeffe	ery-9	6	Glenn-7
9/25	@	DAL		Mille	er- 12			How	ard-4	15		Mi	ller-8			Mill	er-78	}	Freeman-12
10/2	VS	DET	N	1iller,	Royal	-6		Howa	ard-1	11		Ro	yal-7			Roya	al-11	1	Freeman, Jones-Quartey
10/9	@	IND			th-11			Howa					edith-	9		Merec			Prosinski-8
10/16	VS	JAX			th-10				ey-50				edith-1			Mereo			Callahan-6
10/20	@	GB		FIO	yd-6				ey-48				fery-3				er-40		Freeman-13
10/31	VS	MIN		Ba	rth-8			Howa	ard-1	53		Mi	ller-7			Mill	er-88	3	Freeman-7
11/13	@	ТВ		Mere	edith-6			Howa	ard-1	00	Jeffe	ry, Laı	ngford	Miller-4		Mere	dith-	50	Trevathan- 13
11/20	@	NYG	La	ngfor	d, Mille	er-6		How	ard-7	7		Mer	edith-	4		Mill	er-61		Trevathan- 11
11/27	VS	TEN	Wil		homps	son,		How	ard-8	34		Wil	son-8			Wilso	n-12	25	LeBlanc-6
12/4	VS	SF			ard-18			Howa	ard-1	17		Bell	amy-4	1		Bella	my-9	93	Hicks-10
12/11	@	DET	LeE	slanc,	Mered	ith-6		How	ard-8	36	Me	reditl	n, Bro	wn-6		Mere	dith-	72	Kwaitkoski-8
12/18	VS	GB		Ba	rth-9			How	ard-9	90		Mere	edith-	9	Т	homp	son-	110	LeBlanc-7
12/24	VS	WAS	Lan		Thomp	son,		Howa					edith-			Merec			Freeman-9
1/1	@	MIN		Mere	edith-6			TIOWC	ara r	17		IVICI	Cultii	,		IVICICC	11(11 1	33	Treeman 7
Most Tir			La	nafor	d, Bart	h 4		How	ard 1	1		More	edith-	4		Mere	dith	5	Freeman-6
or Tied f	for Lea	ad	Lai	Igion	a, Dan	11-4		11000	aru-			IVICI	Julii	<u> </u>		IVICIC	uitii		r recinari-o
		CHI	CAC	30	BE	٩R	S 2	01	6 C	UAI	RTI	ER-	BY	-QL	JAR	RTE	R S	CO	RING
						BE	ARS	3						OPPC	NEN	TS			Point
DATE	OPPC	NENT	1	2	1H	3	4	2H	ОТ	TOT	1	2	1H	3	4	2H	ОТ	TOT	Differential
9/11	@	HOU	7	7	14	0	0	0	0	14	0	10	3	3	10	13	0	23	-9
9/19	VS	PHI	0	7	7	0	7	7	0	14	3	6	9	13	7	20	0	29	-15
9/25	@	DAL	0	3	3	7	7	14	0	17	10	14	24	0	7	7	0	31	-14
10/2	VS	DET	7	0	7	7	3	10	0	17	0	3	3	3	8	11	0	14	3
10/9	@	IND	3	10	13	0	10	10	0	23	3	13	16	3	10	13	0	29	-6
10/16	VS	JAX	0	10	10	3	3	6	0	16	0	0	0	0	17	17	0	17	-1
10/20	@	GB	0	3	3	7	0	7	0	10	3	3	6	7	13	20	0	26	-16
10/31	VS	MIN	3	10	13	7	0	7	0	20	0	3	3	0	7	7	0	10	10
11/13	@	ТВ	3	7	10	0	0	0	0	10	7	10	17	12	7	19	0	36	-26
11/20	@	NYG	9	7	16	0	0	0	0	16	6	3	9	13	0	13	0	22	-6
11/27	vs	TEN	7	0	7	0	14	14	0	21	7	14	21	3	3	6	0	27	-6
12/4		SF	0	7	7	14	5	19	0	26	0	6	6	0	0	0	0	6	20
12/4	ws	DET																	
			3	0	3	7	7	14	0	17	0	10	10	3	7	10	0	20	-3
12/18	VS	GB	0	10	10	0	17	17	0	27	7	3	10	17	3	20	0	30	-3
12/24	VS	WAS	0	14	14	0	7	7	0	21	14	10	24	7	10	17	0	41	-20
1/1		MIN																	
Regular	r Seas	on Totals	42	95	137	52	80	132	0	269	60	108	161	84	109	193	0	361	-92

		СН	IIC	AG() B	EA	RS	3 20	16	3r	d & 4	4th	D	OWN	ΙE	FF	ICIE	NC	Υ		
										OFF	ENSE							2	3rd D	OWN	
DATE	OPPONE	FNT 3	rd &	1 3rd	& 2	3rd 8	& 3	3rd & 4	3rd	& 5	3rd & 6	3rd 8	2 7	3rd & 8	3rd	& 9	3rd & 1			TAL	4th Down
9/11	@ HO				/ 2	1 /		0 / 1		/ 1	0 / 4	1 /	1	0 / 0	0 /			3	.	/ 13	0 / 2
9/19	vs PH	HI 3		4 0	/ 1	0 /	0	0 / 0		1 2	0 / 1		0	0 / 1	0 /					/ 10	0 / 1
9/25	@ DA	AL 0	1/	0 0	/ 1	0 /	1	0 / 0	1	/ 2	0 / 0	0 /	0	0 / 0	0 /	0	1 /	6	2	/ 10	1 / 1
10/2	vs DE	ET 0	-	0 0		1 /	1	1 / 1	0		0 / 0	1 /	_	1 / 3	0 /	1			-	/ 13	0 / 1
10/9	@ INE			0 1	/ 1	0 /	0	0 / 0	1	/ 2	0 / 0	0 /	0	0 / 1	0 /	1	0 /	4	2	/ 9	0 / 1
10/16	vs JA	-	-	1 0	/ 0	1 /	2	1 / 1	0	/ 0	1 / 2	1 /	4	1 / 1	0 /	1	1 /	5	7	/ 17	0 / 1
10/20	@ GB			0 0	/ 0	0 /	0	0 / 0	0	/ 1	0 / 1	0 /	0	0 / 0	0 /	1	2 /	5	2	/ 8	0 / 0
10/31	vs MIN	-	-	1 1	/ 1	1 /		0 / 0	1		0 / 1	0 /	0	1 / 2	1 /			2	7	/ 14	0 / 0
11/13	@ TB			0 1	/ 2	0 /	1	0 / 1	1	/ 1	0 / 0	0 /	1	0 / 2	0 /	1	0 /	2	2	/ 11	0 / 0
11/20	@ NY		-	1 1	/ 1	0 /	0	0 / 0	0	/ 0	0 / 1	1 /	_	1 / 2	1 /	1	0 /	4	4	/ 12	0 / 0
11/27	vs TE		11	3 0	/ 0	0 /	0	0 / 0	3	/ 5	0 / 0	2 1	3	0 / 0	0 /	0	4 /		9	/ 17	1 / 3
12/4	vs SF	-		1 1	/ 2	0 /	0	0 / 0	2	_	1 / 2	1 /	2	0 / 1	0 /			4	6	/ 14	0 / 0
12/11	@ DE		1.1	1 1	/ 1	1 /	1	0 / 0	0	/ 2	1 / 1	0 /	0	0 / 0	0 /	1	0 /		4	/ 10	0 / 0
12/11	vs GB		1.	0 1	/ 1 / 1	1 /	3	0 / 2	1	/ 1	0 / 0	0 /	0	0 / 0	0 /			0	3	/ 8	0 / 0
12/18	vs GB	-		3 0	/ I / 0	0 /	0	0 / 2		/ 1	0 / 0	2 /	3	1 / 1	0 /		L	2	7	/ 10	1 / 1
1/1	@ MIN		- /	3 0	/ 0	0 /	U	0 1 0	U	/ 0	0 1 0	2 1	3	1 / 1	0 1	U	2 1	2	/	/ 10	1 / 1
1/1	_	_	0 / 1	F 7	/ 12	, ,	12	2 1 7	12	/ 10	2 / 12	0 /	10	F / 14	2 /	11	12 /	F2 .	/ n	1 17/	2 / 10
	101		0 / 1		/ 13	6 /	_	2 / 7	-	/ 19					2 /	_			_	/ 176	3 // 12
		0	6.79	6 53	.8%	46.2	2%	28.6%	03	.2%	23.1%	50.0	70	35.7%	18.2	270	25.0%	0	38.	.6%	25.0%
			+		0.4.5			10/4		+								10	\dashv		
			++		& 1-5	_		d & 6-1	0 + 08		3rd & 1-3 3 / 4	11		3rd & 4-6	9		3rd & 7- 29 /	10+ 95			
																	/9 /	90			
				55	/ 6 .2%	7	32	29.6%	00		56.1%	H		43.6%	7		30.5%				
				-		1	32	1.1	00								1.1	6		OOWN	
DATE	OPPONE		rd &	55 1 3rd	.2%	3rd 8	& 3	29.6% 3rd & 4	3rd	DE :	56.1% EENSE 3rd & 6	3rd 8	& 7	43.6% 3rd & 8	3rd	& 9	30.5% 3rd & 10	6 3	Brd D	TAL	4th Down
9/11	@ HO	OU 4	1.1	55	.2%			29.6%		DEF	56.1% ENSE			43.6%			30.5% 3rd & 10	6 3	Brd D		0 / 0
9/11 9/19	@ HO	OU 4	. /	55 1 3rd 4 2 0 0	.2% & 2 / 2 / 0	3rd 8	& 3 1 1	29.6% 3rd & 4 1 // 1 1 // 2	3rd 2	DEF & 5 3 1	56.1% FENSE 3rd & 6 1 // 2 0 / 1	3rd 8	2 2	3rd & 8 0 / 0 0 / 0	3rd (0 // 1 //	& 9 0 2	30.5% 3rd & 10	6 0+ 5 6	3 3	TAL / 20 / 15	0 / 0
9/11 9/19 9/25	@ HO vs PH @ DA	OU 4 HI 0 AL 2	. /	55 1 3rd 4 2	.2% & 2 / 2	3rd 8 1 / 0 / 1 /	& 3 1 1 2	29.6% 3rd & 4 1 // 1 1 / 2 0 // 0	3rd 2 1 0	DE 8 5 / 3 / 1 / 0	56.1% FENSE 3rd & 6 1 // 2 0 // 1 0 // 1	3rd 8 1 / 1 / 0 /	2 2	3rd & 8 0 / 0 0 / 0	3rd 6	& 9	30.5% 3rd & 10	6 0+ 5	3rd D TO	TAL / 20	0 / 0 3 / 3 1 / 1
9/11 9/19 9/25 10/2	@ HO vs PH @ DA vs DE	OU 4 HI 0 AL 2 ET 0		55 1 3rd 4 2 0 0 3 2 2 1	.2% & 2 2 0 3 2	3rd 8 1 / 0 / 1 / 0 /	& 3 1 1 2	3rd & 4 1 // 1 1 / 2 0 // 0	3rd 2 1 0	DE 8 5 / 3 / 1 / 0 / 0	56.1% FENSE 3rd & 6 1 / 2 0 / 1 0 / 1 0 / 2	3rd 8 1 / 1 / 0 /	2 2 1 0	3rd & 8 0 // 0 0 // 0 0 // 0	3rd (0 / 1 / 0 / 0 / 0 /	& 9 0 2 0	30.5% 3rd & 10 0 / 0 / 3 /	6 3 0+ 5 6 1 5	TO 12 3 5 4	TAL / 20 / 15 / 11 / 12	0 / 0 3 / 3 1 / 1 0 / 0
9/11 9/19 9/25 10/2 10/9	@ HC vs PH @ DA vs DE @ INE	DU 4 HI 0 AL 2 ET 0 D 0		55 1 3rd 4 2 0 0 3 2 2 1 2 0	.2% & 2 / 2 / 3	3rd 8 1 / 0 / 1 /	& 3 1 1 2	3rd & 4 1 / 1 1 / 2 0 / 0 0 / 0	3rd 2 1 1 0 0 0 0 0	DEF 8 5 / 3 / 1 / 0 / 0 / 1	56.1% FENSE 3rd & 6 1 // 2 0 // 1 0 // 1	3rd 8 1 / 1 / 0 / 0 / 1 /	2 2 1 0	3rd & 8 0 // 0 0 // 0 0 // 0 0 // 0 0 // 1	3rd (0 / 1 / 0 /	& 9 0 2 0	30.5% 3rd & 10 0 / 0 / 3 /	6 3 0+ 5 6 1 5	TO 12 3 5 4	TAL / 20 / 15 / 11	0 / 0 3 / 3 1 / 1
9/11 9/19 9/25 10/2 10/9	@ HO vs PH @ DA vs DE @ INE vs JA	OU 4 HI 0 AL 2 ET 0 D 0 XX 0		55 1 3rd 4 2 0 0 3 2 1 2 0 0 0	22% 8 2	3rd 8 1 // 0 // 1 // 0 // 0 // 0 //	& 3 1 1 2 1 0 0 1 1	29.6% 3rd & 4 1	3rd 2 1 0 0 0 0	DEF 8 5 // 3 // 1 // 0 // 1 // 0	56.1% FENSE 3rd & 6 1	3rd 8 1 / 1 / 0 / 0 / 1 / 1 /	2 2 1 0 1	3rd & 8 0 // 0 0 // 0 0 // 0 0 // 1 1 / 1	3rd 3 0 // 0 // 0 // 0 // 0 // 0 // 0 // 0	8 902011	30.59 3rd & 11 0	3 3 5 6 6 1 5 3 1	TO TO 3 5 4 3 2	TAL / 20 / 15 / 11 / 12 / 12 / 10	0 / 0 3 / 3 1 / 1 0 / 0 1 / 1 0 / 0
9/11 9/19 9/25 10/2 10/9 10/16 10/20	@ HO vs PH @ DA vs DE @ INI vs JA @ GB	DU 4 HI 0 AL 2 ET 0 D 0 AX 0 B 1		55 1 3rc 4 2 0 0 3 2 2 1 2 0 0 0 1 3	22% 8 2 2 0 3 1 2 1 2 1 2 1 2 1 1	3rd 8 1 / 0 / 1 / 0 / 0 / 0 /	& 3 1 1 1 2 1 0 1 2 2 1 2 2 1 2 2 1 2 2 1 2 2 1 2 2 1 2 2 1 2 2 1 2	3rd & 4 1 / 1 1 / 2 0 / 0 0 / 0 0 / 1 0 / 2 1 / 2	3rd 2 1 0 0 0 2	DEF & 5 / 3 / 1 / 0 / 1 1 / 0 / 2 2	56.1% FENSE 3rd & 6 1 2 0 1 0 1 0 2 0 0 0 2 1 1	3rd 8 1 / 1 / 0 / 1 / 1 / 0 / 1 / 0 /	2 2 1 0 1 2	3rd & 8 0 / 0 0 / 0 0 / 0 0 / 0 0 / 1 1 / 1 1 / 1	3rd 2 0 / 1 / 0 / 0 / 0 / 0 / 0 / 0 / 0 /	% 9 0 2 0 0 1 1	30.59 3rd & 10 0	3 3 5 6 1 5 3 1 4	TO T	TAL / 20 / 15 / 11 / 12 / 12 / 10 / 16	0
9/11 9/19 9/25 10/2 10/9 10/16 10/20 10/31	@ HO vs PH @ DA vs DE @ INC vs JA @ GB vs MIN	DU 4 HI 0 AL 2 ET 0 D 0 X 0 X 1 N 1		55 11 3rc 4 2 0 0 0 0 0 0 0 0 0 0 0 0 0 0 0 0 0 0	2% & 2 2 2 2 2 2 2 2 2 2 2 2 2 2 2 2 2 3	3rd 8 1 // 0 // 1 // 0 // 0 // 0 // 0 // 0 //	& 3 1 1 2 1 0 1 2 0 0	3rd & 4 1 // 1 1 // 2 0 // 0 0 // 1 0 // 2 1 // 2 0 // 0	3rd 2 1 0 0 0 0 2	85 / 3 / 1 / 0 / 0 / 1 / 0 / 2	56.1% SENSE 3rd & 6 1	3rd 8 1 1 / 1 1 / 0 1 1 1 / 1 1 / 1 1 / 1 1 / 1 1 / 1 1 / 1 1 / 0 1 / 1 0 / 1	2 2 1 0 1 2 0	3rd & 8 0 / 0 0 / 0 0 / 0 0 / 0 0 / 1 1 / 1 1 / 1 0 / 1	3rd 2 0 // 1 // 0 // 0 // 0 // 0 //	% 9 0 2 0 1 1 0	30.5% 3rd & 11 0	3 3 5 6 1 5 3 1 4 3	TO 12 3 5 4 3 2 9 2	TAL / 20 / 15 / 11 / 12 / 12 / 10 / 16 / 13	0
9/11 9/19 9/25 10/2 10/9 10/16 10/20 10/31 11/13	@ HO vs PH @ DA vs DE @ INC vs JA @ GB vs MIN @ TB	DU 4 HI 0 AL 2 ET 0 D 0 X 0 X 1 B 1 B 1		555 11 3rc 44 2 0 0 0 0 0 0 0 0 0 0 0 0 0 1 1 3 1 1 1 1	2% 1 & 2 2	3rd 8 1	& 3 1 1 1 2 1 0 1 2 0 2 2	29.6% 3rd & 4 1	3rd 2 1 0 0 0 0 2 0 2 0 2	DEF 8 5 / 3 / 1 / 0 / 0 / 1 / 0 / 2 / 4	56.1% FENSE 3rd & 6 1	3rd 8 8 1 1 // 1 1 / 0 // 1 1 // 0 1 // 1 1 // 0 1 // 1 1	2 2 1 0 1 2 0 1	3rd & 8 0 / 0 0 / 0 0 / 0 0 / 1 1 / 1 1 / 1 0 / 1	3rd .7 0 / 1 / / 0 / / 0 / / 0 / 0 / 0 / 0 / 0	8 9 0 2 0 1 1 0 0	30.59 3rd & 11 0	3 3 1 1 4 3 3 4 4	TO TO 3 3 5 4 3 2 9 2 8 8	TAL / 20 / 15 / 11 / 12 / 12 / 10 / 16 / 13 / 15	0
9/11 9/19 9/25 10/2 10/9 10/16 10/20 10/31 11/13	@ HO vs PH @ DA vs DE @ INC vs JA @ GB vs MIN @ TB @ NY	DU 4 HI 0 AL 2 ET 0 D 0 XX 0 B 1 N 1 B 1 KG 1		55 11 3rd 4 2 0 0 0 0 33 2 1 22 0 0 0 1 3 1 1 1 1 0	2% & 2 2 2 2 2 2 2 2 2	3rd 8 1	& 3 1 1 2 1 0 1 2 0 2 0 0	3rd & 4 1	3rd 2 1 0 0 0 0 2 0 2 0	DEF & 5 / 3 / 1 0 / 0 / 1 1 / 0 / 2 / 2 / 4 / 0 /	56.1% FENSE 3rd & 6 1	3rd 8 8 1 1/ 1 1 / 0 1/ 1 1/ 1 1/ 1 1/ 1 1/	2 2 1 0 1 2 0 1 1 2	3rd & 8 0 / 0 0 / 0 0 / 0 0 / 1 1 / 1 1 / 1 0 / 1 0 / 0	3rd 2 0 // 0 // 0 // 0 // 0 // 0 // 0 //	8.9 0 0 0 1 1 0 0 1	30.59 3rd & 10 0	3 3 5 6 1 5 3 1 4 4 4 4	TO TO 12 3 5 4 3 2 9 2 8 5 5	TAL / 20 / 15 / 11 / 12 / 12 / 10 / 16 / 13 / 15 / 14	0
9/11 9/19 9/25 10/2 10/9 10/16 10/20 10/31 11/13 11/20	@ HO vs PH @ DA vs DE @ INI vs JA @ GB vs MIN @ TB @ NY vs TE	DU 44HI 0 AL 2 ET 0 D 0 XX 0 B 11 B 11 B 17 B 17 B 17 B 17 B 17 B 17		55 11 3rd 44 2 00 0 0 33 2 1 22 0 0 0 11 3 1 11 1 0 0 11 0 0 22 0	2% 1 & 2 2	3rd 8 1 // 0 // 0 // 0 // 0 // 0 // 0 // 0 //	8 3 1 1 2 2 1 0 0 1 2 0 2 0 1 1	3rd & 4 1 / 1 1 / 2 0 / 0 0 / 0 0 / 1 0 / 2 1 / 2 0 / 0 0 / 0 2 / 3 1 / 1	3rd 2 1 0 0 0 0 2 0 0 2 0 0 0 0 0	DEF & 5 / 3 1 / 0 / 0 / 0 / 1 1 / 0 / 2 / 4 / 0 /	56.1% FENSE 3rd & 6 1 // 2 0 // 1 0 // 2 0 // 0 0 // 2 1 // 1 0 // 2 1 // 1 0 // 0 1 // 1	3rd 8 8 1 1 // 1 1 / 0 // 1 1 // 0 1 // 1 1 // 0 1 // 1 1	2 2 1 0 1 2 0 1	3rd & 8 0 // 0 0 / 0 0 // 0 0 // 1 1 // 1 1 // 1 0 // 1 0 // 0	3rd 2 0 // 1 // 0 // 0 // 0 // 0 // 0 // 1 //	& 9 0 2 0 1 1 0 0 1 1	30.59 3rd & 11 0	3 3 1 4 4 4 4 2 2	3 5 4 3 2 9 2 8 5 5 5	TAL 20 20 15 15 11 12 12 10 16 17 15 17 16 17 17 17 17 17 17	0
9/11 9/19 9/25 10/2 10/9 10/16 10/20 10/31 11/13 11/20 11/27	@ HO vs PH @ DA vs DE @ INI vs JA @ GB vs MII @ TB @ NY vs TE vs SF	DU 4 HI 0 AL 2 TET 0 D 0 X 0 S 1 S 1 S 1 S 1 S 1 S 1 S 1 S 1 S 1 S 1		555 11 3rc 44 2 00 0 0 03 3 2 12 0 00 0 11 3 1 11 1 10 0 11 0 12 0 11 1	2% & 2 2 2	3rd 8 1 // 0 // 1 // 0 // 0 // 0 // 0 // 0 //	& 3 1 1 2 1 0 1 2 0 2 0 1 1 0 0	29.6% 3rd & 4 1	3rd 2 1 0 0 0 2 0 2 0 1 1 1 1 1 1 1 1 1 1 1		56.1% FENSE 3rd & 6 1	3rd 8 1 // 1 // 0 // 1 // 0 // 1 // 0 // 0 //	2 1 0 1 2 0 1 1 2 2	3rd & 8 0 / 0 0 / 0 0 / 0 0 / 1 1 / 1 1 / 1 0 / 1 0 / 0 1 / 3 0 / 0	3rd 2 0 // 0 // 0 // 0 // 0 // 0 // 0 // 1 // 0 //	& 9 0 2 0 1 1 0 1 1 1 0	30.59 3rd & 11 0	3 3 4 4 4 4 2 5 5	TO T	TAL 20 15 11 12 12 13 15 14 14 14 14 14 14 14	0
9/11 9/19 9/25 10/2 10/9 10/16 10/20 10/31 11/13 11/20 11/27 12/4 12/11	@ HO vs PH @ DA vs DE @ INC vs JA @ GB vs MIN @ TB @ NY vs TEI vs SF @ DE	DU 4 HI 0 AL 2 ET 0 D 0 XX 0 XX 0 XX 0 XX 0 XX 1 XX 0 XX 1 XX 1		555 11 3rc 44 2 00 0 0 0 13 3 11 1 1 0 1 0 2 0 0 0	2% 8 2	3rd 8 1 // 0 // 1 // 0 // 0 // 0 // 0 // 0 //	& 3 1 1 1 2 1 0 0 1 2 0 2 0 1 1 0 2 2	29.6% 3rd & 4 1	3rd 2 1 0 0 0 0 2 0 2 0 0 0 1 1 2		56.1% FENSE 3rd & 6 1	3rd 8 1 // 1 // 0 // 1 // 0 // 1 // 0 // 0 //	2 1 0 1 2 0 1 1 2 2	3rd & 8 0 / 0 0 / 0 0 / 0 0 / 1 1 / 1 1 / 1 0 / 1 0 / 0 0 / 0 0 / 1	3rd x 0	& 9 0 2 0 1 1 0 1 1 1 0	30.59 3rd & 11 0	3 3 5 6 6 1 1 5 3 3 4 4 4 4 2 5 3 3	TO T	TAL / 20 / 15 / 11 / 12 / 12 / 10 / 13 / 13 / 15 / 14 / 11 / 14 / 12	0
9/11 9/19 9/25 10/2 10/9 10/16 10/20 10/31 11/13 11/20 11/27 12/4 12/11	@ HO vs PH @ DA vs DE @ INI vs JA @ GB vs MII @ TB @ NY vs TE vs SF @ DE vs GB	DU 44HI 0 AL 2 ET 0 D 0 XX 0 B 11 B 11 B 17 B 17 B 17 B 17 B 17 B 17		555 11 3rc 4 2 2 0 0 0 0 0 1 3 1 1 1 1 1 0 0 0 0 0 0 0 0	2% 8 2 0 0 0 1 8 2 0 0 1 0 0 0 0	3rd 2 1 // 0 // 1 // 0 // 0 // 0 // 0 // 0 //	8 3 1 1 1 2 1 0 0 1 2 0 1 0 2 2 2 2	29.6% 3rd & 4 1	3rd 2 1 0 0 0 0 2 0 2 0 0 1 1 2 0	DEF 8 5 / 3 / 1 / 0 / 1 / 0 / 2 / 4 / 0 / 0 / 1 / 0 / 0 / 1 / 0 / 0 / 1 / 0 / 0 / 0 / 0 / 0 / 0 / 0 / 0	56.1% FENSE 3rd & 6 1	3rd 8 8 8 1 1 1 1 1 0 1 1 1 1 1 1 1 1 1 1 1	2 2 1 0 1 2 0 1 1 2 2 1 0	3rd & 8 0 / 0 0 / 0 0 / 0 0 / 1 1 / 1 1 / 1 0 / 1 0 / 0 0 / 1 0 / 0 0 / 1	3rd x 0	8 9 0 2 0 0 1 1 0 0 1 1 1 0 0 0 0	30.59 3rd & 10 0	3 3 0+ 5 6 6 1 1 5 3 3 4 4 4 2 5 3 3 3 3	3 5 4 3 2 9 2 8 5 5 4 6 3 3	TAL 20	0
9/11 9/19 9/25 10/2 10/9 10/16 10/20 10/31 11/13 11/27 12/4 12/11 12/18 12/24	@ HO vs PH @ DA vs DE @ INC vs JA @ GB vs MII @ TB @ NY vs TEI vs SF @ DE vs GB vs WA	DU 4 HI 0 AL 2 DD 0 DD		555 11 3rc 4 2 2 0 0 0 0 0 1 3 1 1 1 1 1 0 0 0 0 0 0 0 0	2% 8 2	3rd 8 1 // 0 // 1 // 0 // 0 // 0 // 0 // 0 //	8 3 1 1 1 2 1 0 0 1 2 0 1 0 2 2 2 2	29.6% 3rd & 4 1	3rd 2 1 0 0 0 0 2 0 2 0 0 1 1 2 0		56.1% FENSE 3rd & 6 1	3rd 8 8 8 1 1 1 1 1 0 1 1 1 1 1 1 1 1 1 1 1	2 2 1 0 1 2 0 1 1 2 2 1 0	3rd & 8 0 / 0 0 / 0 0 / 0 0 / 1 1 / 1 1 / 1 0 / 1 0 / 0 0 / 1 0 / 0 0 / 1	3rd x 0	8 9 0 2 0 0 1 1 0 0 1 1 1 0 0 0 0	30.59 3rd & 11 0	3 3 0+ 5 6 6 1 1 5 3 3 4 4 4 2 5 3 3 3 3	3 5 4 3 2 9 2 8 5 5 4 6 3 3	TAL / 20 / 15 / 11 / 12 / 12 / 10 / 13 / 13 / 15 / 14 / 11 / 14 / 12	0
9/11 9/19 9/25 10/2 10/9 10/16 10/20 10/31 11/13 11/20 11/27 12/4 12/11	@ HO vs PH @ DA vs DE @ INI vs JA @ GB vs MII @ TB @ NY vs TE vs SF @ DE vs GB	DU 4 HI 0 AL 2 DD 0 DD		555 11 3rc 4 2 2 0 0 0 0 0 1 3 1 1 1 1 1 0 0 0 0 0 0 0 0	2% 8 2 0 0 0 1 8 2 0 0 1 0 0 0 0	3rd 2 1 // 0 // 1 // 0 // 0 // 0 // 0 // 0 //	8 3 1 1 1 2 1 0 0 1 2 0 1 0 2 2 2 2	29.6% 3rd & 4 1	3rd 2 1 0 0 0 0 2 0 2 0 0 1 1 2 0	DEF 8 5 / 3 / 1 / 0 / 1 / 0 / 2 / 4 / 0 / 0 / 1 / 0 / 0 / 1 / 0 / 0 / 1 / 0 / 0 / 0 / 0 / 0 / 0 / 0 / 0	56.1% FENSE 3rd & 6 1	3rd 8 8 8 1 1 1 1 1 0 1 1 1 1 1 1 1 1 1 1 1	2 2 1 0 1 2 0 1 1 2 2 1 0	3rd & 8 0 / 0 0 / 0 0 / 0 0 / 1 1 / 1 1 / 1 0 / 1 0 / 0 0 / 1 0 / 0 0 / 1	3rd x 0	8 9 0 2 0 0 1 1 0 0 1 1 1 0 0 0 0	30.59 3rd & 10 0	3 3 0+ 5 6 6 1 1 5 3 3 4 4 4 2 5 3 3 3 3	3 5 4 3 2 9 2 8 5 5 4 6 3 3	TAL 20	0
9/11 9/19 9/25 10/2 10/9 10/16 10/20 10/31 11/13 11/27 12/4 12/11 12/18 12/24	@ HO vs PH @ DA vs DE @ INC vs JA @ GB vs MIN @ TB @ NY vs TEI vs SF @ DE vs GB vs WA @ MIN	DU 4 HI 0 AL 2 ET 0 D 0 XX 0 B 1 B 1 B 1 F 1 ET 0 B 3 AS 2 N		555 11 3rd 4 2 2 0 0 0 0 0 0 0 0 0 0 0 0 0 0 0 0 0	2% 8 2 / 2 / 0 / 3 / 2 / 0 / 3 / 1 / 1 / 1 / 1 / 1 / 1	3rd 8 1 // 0 // 1 // 0 // 0 // 0 // 0 // 0 //	& 3 1 1 1 2 1 0 0 1 2 0 0 1 1 0 2 2 0 0 0 0	29.6% 3rd & 4 1	3rd 2 1 0 0 0 0 0 2 0 0 1 1 2 0 0 1 1	DEF 8 5 / 3 / 1 / 0 / 1 / 0 / 2 / 4 / 0 / 0 / 1 3 / 1 / 0 / 1 / 0 / 1 / 0 / 1 / 0 / 1 / 0 / 1 / 0 / 1 / 1 / 0 / 1 / 1 / 1 / 1 / 1 / 1 / 1 / 1	56.1% FENSE 3rd & 6 1	3rd 8 8 1 1/ 1 1 / 0 1/ 1 1/ 1 1/ 0 1/ 1 1/ 0	2 1 0 1 2 0 1 1 2 2 1 0 0 1	3rd & 8 0 / 0 0 / 0 0 / 0 0 / 1 1 / 1 1 / 1 0 / 1 0 / 0 0 / 1 0 / 0 0 / 1	3rd x 0	8 9 0 2 0 0 1 1 0 0 1 1 1 0 0 0 1 1	30.59 3rd & 10 0	6 3 3 0+ 5 6 6 1 5 3 1 1 4 4 4 2 5 3 3 3 1 1	TO TO 12 3 5 4 3 2 9 2 8 5 5 5 4 6 6 3 8 8	TAL 20	0
9/11 9/19 9/25 10/2 10/9 10/16 10/20 10/31 11/13 11/27 12/4 12/11 12/18 12/24	@ HO vs PH @ DA vs DE @ INC vs JA @ GB vs MIN @ TB @ NY vs TEI vs SF @ DE vs GB vs WA @ MIN	DU 4 HI 0 AL 2 ET 0 D 0 XX 0 B 11 B		555 11 3rc 4 2 2 0 0 0 0 0 0 0 0 0 0 0 0 0 0 0 0 0	2% 8 2 2 0	3rd 2 1 // 0 // 1 // 0 // 0 // 0 // 0 // 0 //	& 3 1 1 2 1 0 1 2 0 2 0 1 1 0 2 2 0 0 1 1 5	29.6% 3rd & 4 1	3rd 2 1 0 0 0 0 2 0 0 1 2 0 1 1 1 1 1 1 1 1	DEF 8 5 / 3 / 1 / 0 / 1 / 2 / 4 / 0 / 0 / 1 / 1 / 0 / 1 / 2 / 4 / 0 / 1 / 0 / 1 / 1 / 0 / 1 / 1 / 0 / 1 / 1 / 1 / 1 / 1 / 1 / 1 / 1	56.1% FENSE 3rd & 6 1	3rd 8 8 8 1 1/ 1 1 / 0 1/ 1 1/ 0 1/ 1 1/ 0 1/ 0	2 1 0 1 2 0 1 1 2 2 1 0 0 1 1 2 1	3rd & 8 0 / 0 0 / 0 0 / 0 0 / 1 1 / 1 1 / 1 0 / 0 1 / 3 0 / 0 0 / 1 0 / 0 0 / 1	3rd x 0	& 9 0 0 0 1 1 0 0 0 1 1 1 8	30.59 3rd & 11 0	3 3 0+ 5 6 1 1 5 3 3 4 4 4 2 5 3 3 3 1 1	TO T	TAL 20	0
9/11 9/19 9/25 10/2 10/9 10/16 10/20 10/31 11/13 11/27 12/4 12/11 12/18 12/24	@ HO vs PH @ DA vs DE @ INC vs JA @ GB vs MIN @ TB @ NY vs TEI vs SF @ DE vs GB vs WA @ MIN	DU 4 HI 0 AL 2 ET 0 D 0 XX 0 B 11 B		555 11 3rc 4 2 2 0 0 0 0 0 0 0 0 0 0 0 0 0 0 0 0 0	2% 8 2 2 0	3rd 2 1 // 0 // 1 // 0 // 0 // 0 // 0 // 0 //	& 3 1 1 2 1 0 1 2 0 2 0 1 1 0 2 2 0 0 1 1 5	29.6% 3rd & 4 1	3rd 2 1 0 0 0 0 2 0 0 1 2 0 1 1 1 1 1 1 1 1	DEF 8 5 / 3 / 1 / 0 / 1 / 2 / 4 / 0 / 0 / 1 / 1 / 0 / 1 / 2 / 4 / 0 / 1 / 0 / 1 / 1 / 0 / 1 / 1 / 0 / 1 / 1 / 1 / 1 / 1 / 1 / 1 / 1	56.1% FENSE 3rd & 6 1	3rd 8 8 8 1 1/ 1 1 / 0 1/ 1 1/ 0 1/ 1 1/ 0 1/ 0	2 1 0 1 2 0 1 1 2 2 1 0 0 1 1 2 1	3rd & 8 0 0 0 0 0 0 0 0 0 1 1 1 1 1 0 1 0 0 0 1 0 0 0 1 0 0 0 1 0 0	3rd x 0	& 9 0 0 0 1 1 0 0 0 1 1 1 8	30.59 3rd & 10 0	3 3 0+ 5 6 1 1 5 3 3 4 4 4 2 5 3 3 3 1 1	TO T	TAL 20	0
9/11 9/19 9/25 10/2 10/9 10/16 10/20 10/31 11/13 11/27 12/4 12/11 12/18 12/24	@ HO vs PH @ DA vs DE @ INC vs JA @ GB vs MIN @ TB @ NY vs TEI vs SF @ DE vs GB vs WA @ MIN	DU 4 HI 0 AL 2 ET 0 D 0 XX 0 B 11 B		555 1 3rc 4 2 0 0 0 0 1 3 1 1 1 1 1 1 1 1 1 1 1	2% & 2 2 0 3 3	3rd 2 1 / 0 / 1 / 0 / 1 / 0 / 0 / 0 / 0 / 0 /	& 3	29.6% 3rd & 4 1	3rd 2 1 0 0 0 0 2 0 0 1 2 0 1 1 55 0 0 +	DEF & 5 / 3 / 1 / 0 / 1 / 2 / 4 / 0 / 0 / 1 / 1 / 1 / 1 / 1 / 1 / 1 / 1	56.1% FENSE 3rd & 6 1 2 0 / 1 0 / 1 0 / 2 1 / 1 0 / 2 1 / 1 0 / 0 1 / 1 0 / 0 1 / 1 1 2 5 17 29.4%	3rd 8 8 1 1/ 1 1 / 0 1/ 1 1/ 1 1/ 0 1/ 1 1/ 0	2 2 1 0 1 2 0 1 1 2 2 1 0 0 1 1 2 1 0 1 1 2 1 0 1 1 1 1	3rd & 8 0 0 0 0 0 0 0 0 0 1 1 1 1 1 0 0 1 3 0 0 0 1 0 0 0 1 0 0 3 3 3 9 33.3%	3rd x 0	8 9 0 2 0 0 1 1 0 0 1 1 1 0 0 1 1 8 5 %	30.59 3rd & 10 0	3 3 4 4 4 2 5 3 3 1 1	TO T	TAL 20	0
9/11 9/19 9/25 10/2 10/9 10/16 10/20 10/31 11/13 11/27 12/4 12/11 12/18 12/24	@ HO vs PH @ DA vs DE @ INC vs JA @ GB vs MIN @ TB @ NY vs TEI vs SF @ DE vs GB vs WA @ MIN	DU 4 HI 0 AL 2 ET 0 D 0 XX 0 B 11 B		555 11 3rc 44 2 00 0 0 0 33 2 12 0 0 11 1 1 10 0 0 11 1 1 10 0 0 11 1 1 11 1 1 1 1 1 1 1 1 1 1 1 1 1 1	2% 8 2 / 2 / 0 2 / 0 3 / 3 / 2 / 0 0 / 3 / 3 / 1 1 / 0 0 / 1 1 / 1 1 / 1 1 / 1 1 / 1 1 / 1 1 / 1 1 / 2 1 1 1 % 8 1-5	3rd 2 1 / 0 / 1 / 0 / 1 / 0 / 0 / 0 / 0 / 0 /	& 3	29.6% 3rd & 4 1	3rd 2 1 0 0 0 0 2 0 0 1 2 0 1 1 55 0 0 +	DEF & 5 / 3 / 1 / 0 / 1 / 2 / 4 / 0 / 0 / 1 / 1 / 1 / 1 / 1 / 1 / 1 / 1	56.1% FENSE 3rd & 6 1	3rd 8 8 1 1/ 1 1 / 0 1/ 1 1/ 1 1/ 0 1/ 1 1/ 0	2 2 1 0 1 2 0 1 1 2 2 1 0 0 1 1 2 1 0 1 1 2 1 0 1 1 1 1	3rd & 8 0 / 0 0 / 0 0 / 0 0 / 1 1 / 1 1 / 1 0 / 0 1 / 3 0 / 0 0 / 1 0 / 0 0 / 1 0 / 0 3 / 9 33.3%	3rd x 0	8 9 0 2 0 0 1 1 0 0 1 1 1 0 0 1 1 8 5 %	30.59 3rd & 10 0	3 3 4 4 4 2 5 3 3 1 1	TO T	TAL 20	0

CHICAGO BEARS 2016 RED ZONE EFFICIENCY **BEARS RED ZONE STATS** Drives In Missed Blocked GOAL - TO - GO Scoring Avg. DATE OPPONENT Red Zone Scores TDs TD % **FGs** FGs FG Turnovers Downs Time **Points** Drives TDs TD % FGs % 9/11 2 2 100.0% 2 100.0% 0 0 0 0 0 0 7.0 100.0% 0 @ HOU 9/19 PHI 3 1 33.3% 1 33.3% 0 1 0 0 0 3.0 1 1 100.0% 0 VS 9/25 3 75.0% 2 50.0% 0 4.3 2 2 100.0% 0 @ DAL 4 1 0 0 0 1 10/2 DET 3 100.0% 66.6% 1 0 0 0 0 0 4.7 1 100.0% 0 VS 10/9 IND 3 3 100.0% 1 33.3% 2 0 0 0 0 4.3 1 1 100.0% 0 @ 0 4 4 100.0% 1 25.0% 3 0 0 3.8 2 50.0% 10/16 vs JAX 0 0 0 1 1 10/20 @ | GB 0 0 0.0% 0 0.0% 0 0 0 0 0 0 0.0 0 0 0.0% 0 100.0% 2 50.0% 2 10/31 MIN 4 4 0 0 0 0 0 5.0 1 1 100.0% 0 VS 0 11/13 @ ТВ 1 0 0.0% 0 0.0% 0 0 0 1 0 0 0.0 1 0 0.0% 2 100.0% 11/20 @ NYG 2 100.0% 2 100.0% 0 0 0 0 0 0 6.5 1 1 0 11/27 TEN 6 3 50.0% 3 50.0% 0 0 0 2 1 0 3.5 3 33.0% 0 6.0 2 12/4 SF 4 4 100.0% 3 75.0% 0 0 0 2 100.0% 0 0 0 VS 1 12/11 @ DET 1 1 100.0% 0 0.0% 1 0 0 0 0 3.0 0 0 0 0 0.0% 12/18 GB 5 100.0% 3 2 0 3 2 5 60.0% 0 0 0 0 5.4 66.7% vs 12/24 vs WAS 3 2 66.7% 2 66.7% 0 0 1 0 0 0 4.7 3 2 66.7% 0 1/1 @ MIN 45 37 82.2% 24 62.3% 13 3 2 1 4.5 22 16 72.7% 2 Totals 1 1 OPPONENT RED ZONE STATS Missed Blocked GOAL - TO - GO Drives In Scoring Avg. DATE OPPONENT Red Zone Scores TDs TD% FGs FGs FG Turnovers Downs Time **Points Drives** TDs TD % FGs 9/11 3 100.0% 1 33.3% 2 0 0 2 1 3 0 0 0 4.3 @ HOU 0.0% 9/19 PHI 6 5 83.3% 3 50.0% 2 0 0 0 0 1 4.9 4 3 1 vs 75.0% 9/25 @ DAL 4 100.0% 4 100.0% 0 0 0 0 7.0 3 3 0 4 0 0 100.0% 100.0% 10/2 VS DET 1 1 0.0% 1 0 0 0 0 0 0.0 0 0 0.0% 0 10/9 @ IND 2 2 100.0% 1 50.0% 1 0 0 0 0 0 3.3 2 1 50.0% 1 10/16 JAX 3 2 66.7% 33.3% 1 0 0 1 0 0 3.0 2 0 VS 50.0% 3 10/20 @ GB 6 4 66.7% 50.0% 1 0 1 0 1 0 4.0 4 3 75.0% 0 100.0% 0 0.0% 0 0 0 3.0 0 10/31 MIN 1 1 1 0 0 1 0.0% 1 VS 2 2 11/13 @ ТВ 4 4 100.0% 2 50.0% 0 0 0 0 0 5.0 1 50.0% 1 3 3 100.0% 3 100.0% 0 0 6.3 2 2 11/20 @ NYG 0 0 0 0 0 100.0% 11/27 TEN 4 4 100.0% 2 50.0% 2 0 0 0 0 0 6.8 2 1 50.0% 1 VS 2 100.0% 12/4 SF 2 0.0% 2 0 0 0 0 3.0 0 VS 0 0 0.0% 0 12/11 @ DET 4 3 75.0% 2 50.0% 1 0 0 1 0 0 4.3 2 2 100.0% 0 12/18 GB 5 5 100.0% 40.0% 3 0 0 0 0 4.2 3 2 0 66.7% 12/24 WAS 7 6 85.7% 4 57.1% 2 0 0 0 1 0 4.3 3 2 66.7% 1 VS 1/1 @ MIN 55 49 89.1% 28 50.9% 21 0 2 2 1 4.6 32 21 87.5% 8 **Totals** 1

CHICAGO BEARS 2016 DRIVE ENGINEERING

								RFΔR	S OFFE	NSIVE	DRIVE	ς							_
			Total			FG	FG	DEAN	Punt	INSIVE		.5				Scoring	1st Half	2nd Half	
DATE	OPPO	NENT	Drives	TDs	FGs	Miss	Block	Punt	Block	INT	Fumble	Downs	Time	Safety	Points	Efficiency	1st Drive	1st Drive	_
9/11	@	HOU	12	2	0	0	0	7	0	1	0	2	0	0	14	16.7%	TD	INT	_
9/19	VS	PHI	11	1	0	1	0	4	0	1	2	1	1	0	14	18.1%	PUNT	FUMBLE	_
9/25	@	DAL	11	2	1	0	0	4	0	0	2	0	2	0	17	27.2%	PUNT	PUNT	_
10/2	VS	DET	11	2	1	1	0	4	0	0	0	1	2	0	17	27.2%	PUNT	TD	_
10/9	@	IND	11	2	3	1	0	2	0	0	1	1	1	0	23	45.5%	FG	PUNT	_
10/16	vs	JAX	11	1	3	0	0	6	0	0	0	1	0	0	16	36.4%	PUNT	PUNT	_
10/20	@	GB	9	0	1	0	0	5	0	2	0	0	1	0	10	11.1%	PUNT	PUNT	_
10/31	vs	MIN	10	2	2	0	0	5	0	0	0	0	1	0	20	40.0%	FG	TD	
11/13	@	ТВ	13	1	1	0	0	5	0	2	2	0	1	1	10	15.4%	PUNT	PUNT	
11/20	@	NYG	11	2	1	1	0	6	0	1	0	0	0	0	16	27.2%	TD	PUNT	
11/27	vs	TEN	11	3	0	0	0	4	0	2	0	2	0	0	21	27.3%	DOWNS	INT	
12/4	vs	SF	12	3	1	0	0	6	0	0	1	0	1	0	26	33.3%	PUNT	TD	
12/11	@	DET	8	1	1	0	0	4	0	0	0	1	1	0	17	25.0%	FG	PUNT	
12/18	VS	GB	11	3	2	0	0	2	0	3	1	0	0	0	27	45.5%	PUNT	FUMBLE	
12/24	vs	WAS	11	3	0	0	1	1	0	5	0	0	1	0	21	27.3%	PUNT	INT	
1/1	@	MIN																	
Totals	;		163	28	17	4	1	65	0	17	9	9	12	1	269	28%	22	21	

Drives aborted as a result of return TD: E. Royal 65-yard PR TD vs. PHI (9/19), L. Floyd Fum Rec in endzone for TD at GB (10/20), C. LeBlanc 24 yd INT return for TD at DET(12/11).

							0	PPONI	ENT OF	FENSI	VE DRI	VES						
			Total			FG	FG		Punt							Scoring	1st Half	2nd Half
DATE	OPPO	NENT	Drives	TDs	FGs	Miss	Block	Punt	Block	INT	Fumble	Downs	Time	Safety	Points	Efficiency	1st Drive	1st Drive
9/11	@	HOU	13	2	3	0	0	5	0	1	0	0	2	0	23	38.5%	INT	FG
9/19	VS	PHI	12	3	3	0	0	5	0	0	0	0	1	0	29	50.0%	FG	PUNT
9/25	@	DAL	10	4	1	1	0	3	0	0	1	0	0	0	31	50.0%	TD	FUMBLE
10/2	VS	DET	9	1	2	0	0	5	0	2	0	0	0	0	14	33.3%	PUNT	FG
10/9	@	IND	11	2	5	0	0	3	0	0	0	0	0	0	29	63.7%	FG	PUNT
10/16	VS	JAX	12	2	1	0	0	5	0	1	1	0	2	0	17	25.0%	INT	PUNT
10/20	@	GB	10	3	2	0	1	1	0	0	1	1	1	0	26	50.0%	FG	FUMBLE
10/31	VS	MIN	10	1	1	0	0	7	0	0	0	0	1	0	10	20.0%	PUNT	PUNT
11/13	@	ТВ	11	3	2	0	0	5	0	1	0	0	0	0	36	45.5%	PUNT	TD
11/20	@	NYG	12	3	1	0	0	6	0	0	0	0	2	0	22	33.3%	TD	TD
11/27	vs	TEN	11	3	2	0	0	4	0	0	0	0	2	0	27	45.5%	PUNT	FG
12/4	VS	SF	12	0	2	0	0	8	0	0	0	0	1	1	6	16.7%	PUNT	PUNT
12/11	@	DET	9	2	2	0	0	2	0	2	0	0	1	0	20	44.4%	PUNT	FG
12/18	VS	GB	11	3	3	0	0	4	0	0	0	1	0	0	30	54.4%	TD	FG
12/24	vs	WAS	11	5	2	0	0	2	0	0	0	1	1	0	41	63.6%	PUNT	TD
1/1	@	MIN																
Totals			164	37	32	1	1	65	0	7	3	3	14	1	361	42%	29	36
Drives ab	orted a	s a result o	of return T	D: A. Ro	berts (DE	T) 85-yaı	d PR TD	(10/2), (C. Conte ((TB) 20-y	d INT TD	(11/13).						
									R	-10								

CHICAGO BEARS 2016 TURNOVER BREAKDOWN

TAKE-AWAY /	GIVE-AWAY	RATIO = 10/26

					BEARS TAKE-AWAYS (10	0)				Points Off
Date	Opponen	t QT	R Scrimmage	Player	Turnover (Forced By)	Take-Away	Yardline	Return	Drive Result	Turnover
9/11/16	@ HOU	1	CHI 34	Porter	INT	CHI 22	CHI 25	3	TD	7
9/25/16	@ DAL	3	DAL 31	Amons	FUMBLE (Glenn)	CHI 16	CHI 37	21	TD	7
10/2/16	DET	2	CHI 22	Glenn	INT	CHI 13	CHI 34	21	End of Half	0
10/2/16	DET	4	CHI 23	Hall	INT	CHI 14	CHI 14	0	PUNT	0
10/16/16	JAX	1	CHI 6	Porter	INT	CHI -1	CHI 24	25	FG	3
10/16/16		4	JAC 21	Hicks	FUMBLE (Young)	JAC 28	JAC 28	0	FG	3
10/20/16		3	GB 15	Floyd	FUMBLE (Floyd)	GB -4	GB -4	0	TD	7
11/13/16	@TB	1	TB 9	Jones-Quartey	INT	TB 24	TB 24	0	FUMBLE	0
12/11/16	@ DET	4	CHI 9	Hurst	INT	CHI -5	CHI -5	0	PUNT	0
12/11/16	@ DET	4	DET 14	LeBlanc	INT	DET 24	ENDZONE	24	TD	7
							BEARS POINTS	S OFF TURNO	OVERS	34

						BEARS GIVE-AWAYS (26)					Points Off
Date	Opponen	t C	2TR	Scrimmage	Player	Turnover (Forced By)	Take-Away	Yardline	Return	Drive Result	Turnover
9/11/16	@ HOU		3	CHI 22	Cutler	Hal	INT	CHI 37	CHI 22	FG	3
9/19/16	PHI		3	PHI 43	Cutler	Vaeao	FUMBLE	PHI 47	PHI 47	PUNT	0
9/19/16	PHI		3	CHI 24	Cutler	Bradham	INT	CHI 30	CHI 2	TD	7
9/19/16	PHI		3	CHI 47	Langford	Logan	FUMBLE	CHI 46	CHI 46	TD	7
9/25/16	@ DAL		3	CHI 40	Meredith	Wilcox	FUMBLE	CHI 36	CHI 36	MISSED FG	0
9/25/16	@DAL		4	DAL 39	Hoyer	Mayowa	FUMBLE	DAL 44	DAL 44	PUNT	0
10/9/16	@ IND		4	CHI 15	Meredith	Melvin	FUMBLE	CHI 27	CHI 29	FG	3
10/20/16	@ GB		4	CHI 30	Barkley	Martinez	INT	CHI 42	CHI 38	BLOCKED FG	0
10/20/16	@ GB		4	GB 42	Barkley	Perry	INT	GB 40	GB 40	END OF GAME	0
11/13/16	@ TB		1	TB 37	Cutler	Grimes	INT	TB 28	TB 29	PUNT	0
11/13/16	@ TB		1	CHI 21	Cutler	Conte	INT	CHI 20	ENDZONE	TD	7
11/13/16	@ TB		2	TB 4	Cutler	Spence	FUMBLE	TB 10	TB 14	PUNT	0
11/13/16	@ TB		2	CHI 20	Howard	Gholston	FUMBLE	CHI 35	CHI 29	TD	7
11/20/16	@ NYG		4	NYG 49	Cutler	Collins	INT	NYG 21	NYG 24	END OF GAME	0
11/27/16	TEN		2	TEN 16	Barkley	Woodyard	INT	TEN 12	TEN 33	PUNT	0
11/27/16	TEN		3	TEN 5	Barkley	Searcy	INT	TEN -4	TOUCHBACK	FG	3
12/4/16	SF		2	Kickoff	Thompson	Ward	FUMBLE	CHI 37	CHI 37	FG	3
12/18/16	GB		2	GB 44	Barkley	Hyde	INT	GB -1	GB -1	END OF HALF	0
12/18/16	GB		3	CHI 25	Barkley	Peppers	FUMBLE	CHI 17	CHI 17	FG	3
12/18/16	GB		3	CHI 42	Barkley	Clinton-Dix	INT	GB 26	GB 42	TD	7
12/18/16	GB		3	50	Barkley	Clinton-Dix	INT	GB 28	CHI 45	TD	7
12/24/16	WAS		2	WAS 49	Barkley	Breeland	INT	WAS 1	WAS 1	FG	3
12/24/16	WAS		3	CHI 44	Barkley	Norman	INT	WAS 43	WAS 45	TD	7
12/24/16	WAS		3	CHI 28	Barkley	Breeland	INT	CHI 34	CHI 28	DOWNS	0
12/24/16	WAS		4	WAS 41	Barkley	Blackmon	INT	WAS 12	CHI 9	FG	3
12/24/16	WAS		4	WAS 24	Barkley	Norman	INT	WAS 0	WAS 35	PUNT	0
								OPPONEN	 NTS POINTS OI	F TURNOVERS	70

			CHICA	GO BE	ARS 20	16 TUF	RNOVER	RATI	0	
				AKE-AWAY	S	Р	OINTS OFF	TURNOVER	RS	Total
			INTs	Fumbles	Total	Scores	TDs	FGs	Conv. %	Points
BEARS			7	3	10	6	4	2	60.0%	34
OPPON	IENTS		17	9	26	14	7	7	53.8%	70
			ī	AKE-AWAY	S	(GIVE-AWAYS	5	Net	
DATE	OPP	ONENT	INTs	Fumbles	Total	INTs	Fumbles	Total	Differential	Result
9/11	@	HOU	1	0	1	1	0	1	0	L
9/19	vs	PHI	0	0	0	1	2	3	-3	L
9/25	@	DAL	0	1	1	0	2	2	-1	L
10/2	vs	DET	2	0	2	0	0	0	2	W
10/9	@	IND	0	0	0	0	1	1	-1	L
10/16	vs	JAX	1	1	2	0	0	0	2	L
10/20	@	GB	0	1	1	2	0	2	-1	L
10/31	vs	MIN	0	0	0	0	0	0	0	W
11/13	@	ТВ	1	0	1	2	2	4	-3	L
11/20	@	NYG	0	0	0	1	0	1	-1	L
11/27	vs	TEN	0	0	0	2	0	2	-2	L
12/4	vs	SF	0	0	0	0	1	1	-1	W
12/11	@	DET	2	0	2	0	0	0	2	L
12/18	vs	GB	0	0	0	3	1	4	-4	L
12/24	vs	WAS	0	0	0	5	0	5	-5	L
1/1	@	MIN								
Totals			7	3	10	17	9	26	-16	3-12

				·		NET	DRIVE	SCORE		TIME
	OPPONENT		SCORING PLAY	PAT	PLAYS	YARDS	TIME	CHI-OPP	QTR	LEFT
9/11/16	@ HOU	INT	J. Langford 1 yd. run	Barth kick	8	75	4:31	7-0	1	6:58
9/11/16	@ HOU	Punt	E. Royal 19 yd pass from J. Cutler	Barth kick	3	75	0:31	14-10	3	0:07
9/19/16	PHI	Punt	J. Langford 1 yd. run	Barth kick	6	61	3:44	7-3	2	11:16
9/25/16	@DAL	Kickoff	Barth 34 yd field goal	Dorth kiek	7	64	3:24	3-17	2	7:47
9/25/16	@DAL	Fumble	Z. Miller 2 yd pass from B. Hoyer	Barth kick	11	63	4:54	10-24	3	7:08
9/25/16	@DAL	Kickoff	Z. Miller 6 yd pass from B. Hoyer	Barth kick	8	80 83	2:34	17-31	-	6:28
10/2/16 10/2/16	DET	Punt	E. Royal 4 yd pass from B. Hoyer	Barth kick	10	75	5:02	7-0	3	6:35
10/2/16	DET DET	Kickoff Punt	Z. Miller 6 yd pass from B. Hoyer Barth 25 yd field goal	Barth kick	6	73	3:44 5:51	14-6 17-6	4	3:34
10/2/16	@ IND	Kickoff	Barth 35 yd field goal		12	51	6:36	3-0	1	8:24
10/9/16	@ IND	Kickoff	Barth 49 yd field goal		8	44	4:36	6-10	2	8:22
10/9/16	@ IND	Kickoff	C. Meredith 14 yd pass from B. Hoyer	Barth kick	5	75	2:33	13-13	2	3:35
10/9/16	@ IND	Punt	Barth 24 yd field goal	Dattif Nick	9	78	4:15	16-19	4	13:31
10/9/16	@ IND	Punt	J. Howard 21 yd pass from B. Hoyer	Barth kick	9	96	4:45	23-19	4	7:04
0/16/16	JAX	INT	Barth 36 yd field goal	Dartii Nick	11	58	5:30	3-0	2	14:12
0/16/16	JAX	Punt	J. Howard 1 yd run	Barth kick	16	86	7:31	10-0	2	4:29
0/16/16	JAX	Punt	Barth 24 yd field goal	Dartif NCK	11	74	5:43	13-0	3	1:53
0/16/16	JAX	Fumble	Barth 32 yd field goal		6	14	3:06	16-7	4	8:28
0/16/16	@ GB	Punt	Barth 39 yd field goal		9	54	4:38	3-3	2	1:56
0/20/16	MIN	Punt			7	81	3:40	3-3	1	8:28
0/31/16	MIN	Punt	Barth 30 yd field goal Barth 28 yd field goal		8	64	3:40	6-0	2	12:44
			J. Howard 2 yd run	Barth kick	6	43		13-0	2	
0/31/16	MIN	Punt	A. Jeffery 11 yd pass from J. Cutler			75	3:36		3	7:49 9:52
_	MIN	Kickoff		Barth kick	11		5:08	20-3	_	
1/13/16	@ TB @ TB	Kickoff	Barth 54 yd field goal	Porth kiek	6	28 83	2:52	3-7	2	2:42
1/13/16		Kickoff	C. Meredith 50 yd pass from J. Cutler	Barth kick			0:31	10-17	_	0:00
1/20/16	@ NYG	Kickoff	Z. Miller 19 yd pass from J. Cutler	Kick failed	9	76	5:14	6-0	1	9:46
1/20/16	@ NYG	Kickoff	Barth 40 yd field goal	D. II. I.'. I	7	39 79	3:40	9-6	1	0:24
1/20/16	@ NYG	Punt	J. Langford 1 yd. run	Barth kick	8	84	4:35	16-6	2	8:35
1/27/16	TEN	Punt	D. Brown 7 yd pass from M. Barkley	Barth kick	13		5:47	7-0	2	4:27
1/27/16	TEN	Kickoff	M. Wilson 8 yd pass from M. Barkley	Barth kick	14	75	5:22	14-27	4	8:23
1/27/16	TEN	Punt	D. Thompson 6 yd pass from M. Barkley	Barth kick	13	69	3:29	21-27	4	3:06
12/4/16	SF	Kickoff	J. Howard 1 yd run	Barth kick	8	81	1:25	7-6	2	0:31
12/4/16	SF	Kickoff	J. Howard 2 yd run	Barth kick	10	75 59	5:28	14-6	3	9:32
12/4/16	SF	Punt	J. Howard 5 yd run	Barth kick	7	37	2:13	21-6	3	6:19
12/4/16 2/11/16	SF @ DET	Punt Punt	Barth 45 yd field goal Barth 38 yd field goal		- 1	-	3:19	24-6 3-0	4	12:55
				Daniel Idali	12	60	7:17		1	1:27
2/11/16	@ DET	Kickoff	C. Meredith 31 yd pass from M. Barkley	Barth kick	4	75	2:16	10-13	3	3:19
2/18/16	GB	Downs	C. Barth 26 yd field goal	D. II. I.'. I	10	64	5:12	3-7	2	6:00
2/18/16	GB	Punt	J. Bellamy 10 yd pass from M. Barkley	Barth kick	4	55	2:08	10-7	2	2:16
2/18/16	GB	Kickoff	A. Jeffery 8 yd pass from M. Barkley	Barth kick	6	75	2:36	17-27	4	13:27
2/18/16	GB	Punt	J. Howard 9 yd run	Barth kick	9	78	3:37	24-27	4	7:34
2/18/16	GB	Punt	Barth 22 yd field goal	5 11 11 1	14	75	4:23	27-27	4	1:19
2/24/16	WAS	Kickoff	J. Langford 1 yd. run	Barth kick	8	75	3:47	7-17	2	6:20
2/24/16	WAS WAS	Kickoff Punt	C. Meredith 21 yd pass from M. Barkley D. Thompson 3 yd pass from M. Barkley	Barth kick Barth kick	4	75 85	1:07 5:05	14-24 21-34	2	0:34 1:21
2127/10	WAS	i unt	р. тыпрэчт э уч разэ понги. вагмеу	Daith NCK		0.0	5.00	21-34	-	1.21
									=	
									_	
									_	
									=	
									-	

B-1 JOTALS

383 3044

			·			NET	DRIVE	SCORE		TIME
	OPPONENT		SCORING PLAY	PAT	PLAYS		TIME	CHI-OPP		LEFT
9/11/16	@ HOU @ HOU	Downs	N. Novak 28 yd. Field Goal	Novak kick	14	59	6:19	7-3	2	11:25
9/11/16	@ HOU	Punt INT	D. Hopkins 23 yd. pass from B. Osweiler N. Novak 28 yd. Field Goal	NOVAK KICK	10	61 15	4:49 1:50	7-10 14-13	3	3:14 1:50
9/11/16	@ HOU	Punt	W. Fuller 18 yd pass from B. Osweiler	Novak kick	9	64	4:52	14-13	4	12:44
9/11/16	@ HOU	Punt	N. Novak 38 yd. Field Goal	NOVAK KICK	7	46	2:51	14-23	4	6:10
9/19/16	PHI	Punt	C. Sturgis 25 yd Field Goal		13	47	7:26	0-3	1	6:11
9/19/16	PHI	Punt	C. Sturgis 29 yd Field Goal		11	77	5:11	7-6	2	2:27
9/19/16	PHI	Punt	C. Sturgis 53 yd Field Goal		8	38	1:35	7-9	2	0:03
9/19/16	PHI	Punt	R. Mathews 3 yd run	Sturgis kick	8	68	4:31	7-16	3	0:53
9/19/16	PHI	Interception	T. Burton 2 yd pass from Wentz	Kick failed	1	2	0:04	7-22	3	0:32
9/19/16	PHI	Fumble	R. Mathews 1 yd run	Sturgis kick	6	46	3:05	7-29	4	10:36
9/25/16	@DAL	Kickoff	D. Prescott 1 yd run	Bailey kick	10	75	5:30	0-7	1	9:45
9/25/16	@DAL	Punt	D. Bailey 49 yd Field Goal		9	44	4:59	0-10	1	1:59
9/25/16	@DAL	Punt	L. Dunbar 1 yd run	Bailey kick	9	72	4:09	0-17	2	11:16
9/25/16	@DAL	Kickoff	A. Morris 3 yd run	Bailey kick	12	73	7:09	3-24	2	0:43
9/25/16	@DAL	Punt	D. Bryant 17 yd pass from D. Prescott	Bailey kick	10	88	6:35	10-31	4	9:09
10/2/16	DET	Downs	M. Prater 50 yd field goal		9	31	4:11	7-3	2	2:19
10/2/16	DET	Kickoff	M. Prater 21 yd field goal		13	66	7:42	7-6	3	7:18
10/9/16	@ IND	Kickoff	A. Vinatieri 54 yd field goal		8	45	3:14	3-3	1	5:10
10/9/16	@ IND	Punt	D. Allen 1 yd pass from A. Luck	Vinatieri kick	12	80	5:44	3-10	2	12:58
10/9/16	@ IND	Kickoff	A. Vinatieri 53 yd field goal		2	27	2:14	6-13	2	6:08
10/9/16	@ IND	Kickoff	A. Vinatieri 26 yd field goal		11	67	3:24	13-16	2	0:11
10/9/16	@ IND	Punt	A. Vinatieri 41 yd field goal		11	45	5:08	13-19	3	5:52
10/9/16	@ IND	Kickoff	T. Hilton 35 yd pass from A.Luck	Vinatieri kick	6	82	3:21	23-26	4	3:43
10/9/16	@ IND	Fumble	A. Vinatieri 46 yd field goal		4	1	1:01	23-29	4	2:28
10/16/16	JAX	Kickoff	C. Ivory 1 yd. run	Myers kick	5	75	2:03	13-7	4	14:50
10/16/16	JAX	Kickoff	J. Myers 30 yd field goal		11	63	3:29	16-10	4	3:29
10/16/16	JAX	Punt	A. Benn 51 yd pass from B. Bortles	Myers kick	4	78	0:29	16-17	4	2:49
10/20/16	@ GB	Punt	M. Crosby 32 yd field goal		13	53	5:19	0-3	1	8:53
10/20/16	@ GB	Kickoff	M. Crosby 40 yd field goal		10	53	1:39	3-6	2	0:17
10/20/16	@ GB	Kickoff	D. Adams 5 yd pass from A. Rodgers	Crosby kick	13	85	5:19	10-13	3	9:11
10/20/16	@ GB	Punt	D. Adams 4 yd pass from A. Rodgers	Crosby kick	8	88	4:40	10-20	4	14:55
10/20/16	@ GB	Punt	R. Cobb 2 yd pass from A. Rodgers	Kick failed	13	74	8:33	10-26	4	5:35
10/31/16	MIN	Kickoff Punt	B. Walsh 30 yd field goal	Wolch kiek	15 10	59 83	7:24	13-3 20-10	4	0:25 5:41
10/31/16 11/13/16	@ TB		S. Diggs 25 yd pass from S. Bradford C. Brate 10 yd pass from J. Winston	Walsh kick		29	3:10 2:04	3-14	2	3:33
11/13/16	@ TB	Fumble Punt	R. Aguayo 30 yd field goal	Aguayo kick	8	41	1:14	3-14	2	0:31
11/13/16	@ TB	Kickoff	F. Martino 43 yd pass from J. Winston	Aguayo kick	4	77	1:14	10-24	3	13:05
11/13/16	@ TB	Punt	R. Aquayo 27 yd field goal	Aguayo kick	11	52	5:58	10-24	3	5:19
11/13/16	@ TB	Kickoff	D. Martin 1 yd run	Aguayo kick	17	62	9:56	10-27	4	5:55
11/20/16	@ NYG	Kickoff	R. Jennings 2 yd run	Kick failed	11	78	5:42	6-6	1	4:04
11/20/16	@ NYG	Kickoff	R. Gould 46 yd field goal	NICK Idlieu	14	57	5:02	16-9	2	3:33
11/20/16	@ NYG	Kickoff	W. Tye 9 yd pass from E. Manning	Gould kick	9	56	3:56	16-16	3	11:04
11/20/16	@ NYG	Punt	S. Shepard 15 yd pass from E. Manning	Kick failed	7	79	3:15	16-22	3	6:49
11/27/16	TEN	Kickoff	D. Henry 11 yd run	Succop kick	7	75	4:23	7-7	1	0:04
11/27/16	TEN	Punt	D. Walker 4 yd pass from M. Mariota	Succop kick	8	64	5:00	7-14	2	9:11
11/27/16	TEN	Punt	R. Matthews 29 yd pass from M. Mariota	Succop kick	5	65	1:00	7-21	2	1:15
11/27/16	TEN	INT	R. Succop 19 yd field goal	Succept Rick	11	79	6:29	7-24	3	4:07
11/27/16	TEN	Punt	R. Succop 31 yd field goal		7	35	3:13	7-24	4	13:45
12/4/16	SF	Punt	P. Dawson 31 yd field goal		4	6	2:12	0-3	2	6:55
12/4/16	SF	Fumble	P. Dawson 28 yd field goal		9	27	4:51	0-6	2	1:56
12/11/16	@ DET	Punt	M. Prater 29 yd field goal		12	74	6:58	3-3	2	4:17
12/11/16	@ DET	Punt	A. Boldin 16 yd pass from M. Stafford	Prater kick	10	81	2:07	3-10	2	0:19
12/11/16	@ DET	Punt	M. Prater 54 yd field goal		10	44	6:04	3-13	3	5:35
12/11/16	@ DET	Kickoff	M. Stafford 7 yd run	Prater kick	7	76	3:50	17-20	4	3:17
12/18/16	GB	Kickoff	T. Montgomery 4 yd run	Crosby kick	9	73	5:03	0-7	1	9:57
12/18/16	GB	Kickoff	M. Crosby 34 yd field goal	· · · · · · · · · · · · · ·	9	69	1:44	10-10	2	0:32
12/18/16	GB	Fumble	M. Crosby 18 yd field goal		6	16	3:43	10-13	3	11:10
12/18/16	GB	Interception	T. Montgomery 3 yd run	Crosby kick	7	58	4:35	10-20	3	4:53
12/18/16	GB	Interception	C. Michael 42 yd run	Crosby kick	2	45	0:52	10-27	3	1:03
12/18/16	GB	Kickoff	M. Crosby 32 yd field goal	.,	5	59	1:19	27-30	4	0:00
12/24/16	WAS	Punt	C. Thompson 7 yd run	Hopkins kick	8	65	3:35	0-7	1	7:43
12/24/16	WAS	Missed FG	C. Thompson 17 yd pass from K. Cousins	Hopkins kick	5	80	2:25	0-14	1	0:57
12/24/16	WAS	INT	D. Hopkins 29 yd field goal	1 2 4	9	88	4:40	0-17	2	10:07
12/24/16	WAS	Kickoff	K. Cousins 9 yd run	Hopkins kick	9	91	4:39	7-24	2	1:41
12/24/16	WAS	INT	K. Cousins 1 yd run	Hopkins kick	13	55	6:37	14-31	3	3:05
12/24/16	WAS	INT	D. Hopkins 20 yd field goal	1 2 4	4	8	1:43	14-34	4	12:53
12/24/16	WAS	Kickoff	M. Brown 61 yd run	Hopkins kick	3	67	0:24	21-41	4	0:57
			J			٥.		=:		
				TOTALS		2011				
				ΙΙ()ΙΔΙ Ν	584	3961				

B- TOTALS 584 3961

CHICAGO BEARS 2016 BIG PASSING PLAYS

	DEADA	cer	IDI ETIONG OF					ODDONENT CO		1408	F VADRO	
DATE	OPPONENT			OOR MORE YARDS RECEIVER	VADDS	#	VADDS	OPPONENT CO RECEIVER	MPLETIONS OF 20 OF PASSER		E YARDS OPPONENT	DATE
10/2/16	DET	3		Receiver	1ARDS	1	60	Nelson	Rodgers	4	GB	12/18/16
9/11/16	@ HOU	2		Jeffery	54	2	57	Jackson	Cousins	1	WAS	12/24/16
11/13/16	@ TB	2		Meredith	-	3	51t	Benn	Bortles	4	JAX	10/16/16
9/19/16	PHI	2		Jeffery	49		48	Jones	Stafford	2	@ DET	12/11/16
10/9/16	@ IND	3		Jeffery	38		48	Cruz	Manning	3	@ NYG	11/20/16
12/24/16	WAS	2		Jeffery	37	6	46	Garcon	Cousins	2	WAS	12/24/16
10/16/16	JAX	3		Meredith			43t	Martino	Winston	3	@ TB	11/13/16
11/20/16	@ NYG	4		Wilson	35	8	39	Evans	Winston	3	@ TB	11/13/16
12/18/16	GB	2		Meredith	34		38	Walker	Mariota	1	TEN	11/27/16
11/20/16	@ NYG	1		Miller	34	10	35	Fuller	Osweiler	4	@ HOU	9/11/16
10/31/16	MIN	3	Cutler	Jeffery	34	11	35	Douglas	Mariota	3	TEN	11/27/16
10/31/16	MIN	2	Cutler	Howard	34	12	32	Matthews	Wentz	2	PHI	9/1916
9/25/16	@ DAL	4	Hoyer	White	32	13	31	Asiata	Bradford	4	MIN	10/31/16
12/24/16	WAS	2		Meredith			31	Hilton	Luck	2	@ IND	10/9/16
12/11/16	@ DET	3		Meredith	31t		29	Jackson	Cousins	2	WAS	12/24/16
12/4/16	SF	3		Bellamy	31	16		Matthews	Mariota	2	TEN	11/27/16
9/11/16	PHI	1		Royal	31	17	29	Hurns	Bortles	3	JAX	10/16/16
10/9/16	@ IND	2		Meredith		_	29	Beasley	Prescott	2	@DAL	9/25/16
9/11/16	@ HOU	1		Jeffery	29			Cook	Rodgers	2	GB	12/18/16
12/4/16	SF	2		Meredith	28			Fuller	Osweiler	3	@ HOU	9/11/16
12/18/16	GB	4		Jeffery	27	21	25	Garcon	Cousins	2	WAS	12/24/16
10/16/16	JAX	2		Jeffery	26		25t	Diggs	Bradford	4	MIN	10/31/16
10/20/16	@ GB	4		Miller	26		25	Douglas	Mariota	2	TEN	11/27/16
9/25/16	@ DAL	4		Miller	26	_	25	Cobb	Rodgers	4	@ GB	10/20/16
10/20/16	@ GB	1		Bellamy	25	25	25	Hurns	Bortles	3	JAX	10/16/16
12/4/16	SF	3		Bellamy	24		24	Matthews Adams	Mariota	3	TEN	11/27/16
12/11/16	@ DET @ TB	4		Thompson	24	28			Rodgers	3	@ GB @ DET	10/20/16
9/25/16	@ DAL	4		Royal Meredith	24		23 23t	Boldin Hopkins	Stafford Osweiler	2	@ HOU	9/11/16
10/31/16	MIN	1		Meredith	24		22	Shorts III	Winston	2	@ TB	11/13/16
12/18/16	GB	4		Jeffery	24	31	22	Bray	Luck	1	@ IND	10/9/16
12/18/16	@ DET	3		Bellamy	23	32	22	Hilton	Luck	2	@ IND	10/9/16
11/27/16	TEN	4		Wilson	23		22	Zenner	Stafford	3	DET	10/3/16
10/9/16	@ IND	4		Miller	23			Jackson	Cousins	1	WAS	12/24/16
11/20/16	@ NYG	4		Bellamy	23	35	21	Cook	Rodgers	2	GB	12/18/16
11/27/16	TEN	1		Howard		36	21	Thielen	Bradford	2	MIN	10/31/16
12/4/16	SF	3		Bellamy	22	_	21	Patterson	Bradford	4	MIN	10/31/16
12/4/16	SF	3		Meredith	22			Hilton	Luck	3	@ IND	10/9/16
11/20/16	@ NYG	3		Howard	22			Dorsett	Luck	2	@ IND	10/9/16
9/25/16	@ DAL	2		Jeffery	22	40		Nelson	Rodgers	1	GB	12/18/16
10/31/16	MIN	2		Miller	21	41	20	Fuller	Osweiler	3	@ HOU	9/11/16
12/24/16	WAS	2		Meredith	21	42	20	Allen	Luck	4	@ IND	10/9/16
11/27/16	TEN	4	Barkley	Wilson	21	43	20	Hilton	Luck	2	@ IND	10/9/16
12/18/16	GB	2	Barkley	Thompson	20	44	20	Beckham	Manning	3	@ NYG	11/20/16
										_		
		_								_		
		_								-		
		-					ļ			-		-
		<u> </u>	-		-	\vdash	-	-	-	-	-	
		-				-				1		
		<u> </u>				\vdash	-			1		
		-				\vdash	-	-	-	-		
		\vdash	-		-	1		1	+	1	-	
			<u> </u>			\vdash	<u> </u>	<u> </u>	1	_		
						\vdash	-	<u> </u>		1		
						T					1	
						T					1	
											1	
			1					1	1			
			1			Ħ	i –	1	1			
						Т	İ			1		
										L		
										L		
										L		
						L						
						L						
. T				1	1	1	1			1		1
						_						

B-15

			CHICAGO	BEARS 2	016	6 BIG	RUSHING PL	AYS		
		RUSHES	OF 10 OR MORE YAR	DS			OPPONENT RUSH	ES OF 10 OR M		
ATE	OPPONENT	QTR	RUSHER	YARDS	#	YARDS	RUSHER	QTR	OPPONENT	DATE
0/31/16	MIN	1	Howard	69	1	61t	Brown	4	WAS	12/24/16
0/9/16	@ IND	2	Howard	57	2	61	Montgomery	2	GB	12/18/1
	@ DAL	2	Howard	36	3	42t	Michael	3	GB	12/18/16
	@ DET	3	Howard	31	4	36	Montgomery	3	GB	12/18/16
	@ DET	1	Howard	28	5	30	Montgomery Mathews	3	@ GB PHI	10/20/16 9/19/16
	@ NYG	2	Howard	27	6	30	Mariota	4	TEN	
2/4/16 0/20/16		3	Howard	25 24	7 8	29 26	Montgomery	3	GB	11/27/16
	@ DAL	3	Carey Langford	23	9	26	Jennings	3	@ NYG	11/20/16
1/27/16	TENI	1	Howard	22	10	21	Elliott	1	@ DAL	9/11/16
2/24/16	WAS	4	Howard	20	11	17	Henry	2	IEN	11/27/1
2/4/16		1	Howard	17	12	17	Prescott	2	@ DAL	9/25/16
0/2/16	DET	2	Howard	17	13	16	Gore	1	@ IND	10/9/16
0/2/16	DET	3	Howard	17	14	15	Kelley	2	WAS	12/24/16
2/24/16	WAS	3	Howard	16	15	15	Stafford	3	DET	10/2/16
0/16/16		3	Carey	16	16	15	Osweiler	1	@ HOU	9/11/16
19/16		3	Langford	16	17	14	Kaepernick	1	SF	12/4/16
0/2/16	DET	2	Howard	15	18	14	Cobb	4	@ GB	10/20/16
11/16	@ HOU	3	Langford	15	19	14	Sproles	4	PHI	9/19/16
/13/16	@ TB	2	Howard	15	20	14	Elliott	4	@DAL	9/25/16
/13/16	@ TB	1	Howard	15	21	13	Cousins	1	WAS	12/24/1
25/16	@ DAL	3	Howard	14	22	13	Montgomery	1	GB	12/18/1
2/24/16	WAS	2	Howard	13	23	13	Zenner	3	@ DET	12/11/1
/18/16		3	Howard	13	24	13	Yeldon	4	JAX	10/16/1
/18/16		4	Howard	13	25	13	Gore	4	@ IND	10/9/16
/13/16		1	Howard	13	26	12	Washington	3	@ DET	12/11/1
/13/16		1	Howard	13	27	12	Luck	1	@ IND	10/9/16
/13/16		2	Langford	13	28	12	Hyde	1	SF	12/4/16
/24/16		3	Howard	12	29	12	Miller	1	@ HOU	9/11/16
2/4/16	SF	4	Bellamy	12	30	12	Prescott	2	@ DAL	9/25/16
	@ NYG	2	Howard	12	31	12	Jennings	4	@ NYG	11/20/1
0/2/16		1	Howard	12	32	11	Zenner	4	@ DET	12/11/1
	@ IND	1	Howard	11	33	11	Gore	1	@ IND	10/9/16
/31/16		4	Howard	11	34	11	Montgomery	4	@ GB	10/20/1
0/31/16		2	Howard	11	35	11	Miller	1	@ HOU	9/11/16
0/20/16		3	Howard	11	36	11	Elliott	1	@ DAL	9/25/16
19/16		3	Howard	10 10	37	11	Riddick Mariota	3	DET	10/2/16
0/2/16		4	Howard		38	11		2	TEN	
1/13/16	@ IND	3	Howard Howard	10 10	39 40	11t 10	Henry Zenner	1	TEN DET	11/27/1
1/27/16		2	Howard	10	41	10	Martin	3 2	@ TB	11/13/1
121110	IEN	Z	Howaru	10	41	10	Jennings	3	@ NYG	11/20/1
-					42	10	Murray	3	TEN	11/27/1
					43	10	iviuitay	<u> </u>	ILIN	11/2//1
										+
										+
-										+
\rightarrow		+ +				 				+
		+				1				+
		+ +								+
		+ +								
						1				T
						İ				
						İ				
						İ				
										T

CHICAGO BEARS 2016 BIG RETURN PLAYS BEARS INTERCEPTION RETURNS OF 20 OR MORE YARDS OPPONENT INTERCEPTION RETURNS OF 20 OR MORE YARDS DATE OPPONENT QTR **PASSER** RETURNER YARDS # YARDS RETURNER PASSER QTR OPPONENT DATE 10/16/16 JAX Bortles Porter 25 79 Blackmon Barkley 4 WAS 12/24/16 12/11/16 @ DET 4 LeBlanc 2 Barkley 12/24/16 Stafford 24t 35 Norman 4 WAS 10/2/16 DFT 2 Stafford Glenn 21 3 28 Bradham Cutler 3 PHI 9/19/16 3 4 27 Clinton-Dix Barkley GB 12/18/16 5 2 11/27/16 21 Woodyard Barkley TEN 6 20t Conte Cutler 1 @ TB 11/13/16 BEARS FUMBLE RETURNS OF 20 OR MORE YARDS OPPONENT FUMBLE RETURNS OF 20 OR MORE YARDS DATE OPPONENT QTR FORCED BY RECOVERED BY YARDS # YARDS RECOVERED BY FORCED BY QTR OPPONENT DATE 9/25/16 @DAL Glenn Amos 21 BEARS PUNT RETURNS OF 20 OR MORE YARDS OPPONENT PUNT RETURNS OF 20 OR MORE YARDS DATE OPPONENT QTR RETURNER YARDS # **YARDS** RETURNER QTR OPPONENT DATE 9/11/16 PHI 65t 1 85 Roberts 4 DET 10/2/16 Royal 2 2 9/11/16 @ HOU 12/4/16 Royal 31 25 Johnson SF BEARS KICKOFF RETURNS OF 30 OR MORE YARDS OPPONENT KICKOFF RETURNS OF 30 OR MORE YARDS YARDS # YARDS RETURNER DATE OPPONENT QTR RETURNER QTR OPPONENT DATE 11/20/16 @ NYG Thompson @ NYG 11/20/16 40 46 Harris 1 2 10/9/16 10/9/16 @ IND 1 Thompson 32 2 39 @ IND Bray 3 31 Roberts 3 **DET** 10/2/16 4 30 Smallwood 2 PHI 9/19/16

				2016	REPLAY CHALLEN	GES		
			T	126	R.A. = (Booth) Replay Assistant	Ob all and	Ol all and	
# Date	e Oppone	nt Quarte	Time on cr Clock		Original Play	Challenge	Challenge Result	Play Result
1 9/11/			7:46	HST 41	B. Osweiler pass to W. Fuller for 35 yds	by CHI	Upheld	B. Osweiler pass to W. Fuller for 35 yds
2 9/25/			10:57	CHI 29		CHI		
					D. Prescott pass to C. Beasley for 6 yds(1st down)			Ball placed 1 yard short, 4th down
3 9/25/			10:07	CHI 19	Prescott pass deep right to Witten, pushed ob CHI 1	DAL	Upheld	No TD, 1st and goal at CHI 1
4 9/25/			4:50	DAL 47	E. Elliott left end for 1 yd (1st down)	CHI	Reversed	Ball placed 1 yard short, 4th down
5 10/2/		2	9:14	CHI 43	B. Hoyer pass incomplete to K. White	CHI	Upheld	2nd and 10
6 10/20/	/16 @ GB	3	9:47	CHI 12	A. Rodgers pass to T. Montgomery	CHI	Upheld	1st and goal at CHI 5
7 10/20/	/16 @ GB	3	6:33	50	M. Barkley pass incomplete to L. Paulsen	GB	Reversed	Ruled as a sack, loss of 10, 3 and 19
8 10/20/	/16 @ GB	4	5:17	CHI 16	M. Barkley pass to Z. Miller	GB	Upheld	1st down
9 10/31		2	2:27	CHI 4	M. Asiata right tackle for 1 yd (1st down)	CHI	Upheld	1st down
10 10/31		3	14:20	CHI 30	J. Howard left quard to CHI 30	MIN	Upheld	Ruled down by contact, 2nd down
11 11/13/		1	1:33	TB 9	Jones-Quartey 11 yd INT return	R.A.	Reversed	Ruled down by contact, ball marked at TB24
12 12/4/		2	6:55	CHI 37	Thompson fumbled	R.A.	Upheld	Ball out before knee hit ground, 1st down SF
13 12/24	/16 WAS	1	5:10	WAS 42	Brown reception, fumbles, WAS ball	R.A.	Reversed	CHI1st and 10
-	+	+	+	+				
	_	-	_	1				<u> </u>
	_	_		-				ļ
\vdash			-	-				
L								
		1	1			İ		
		_	_					
_	Bears A	III-time Cha	llenaes					
Year	Challeng		versed	Pct.				
2016	6	<u> </u>	2	33.3%		İ		
2015	4		1	25.0%		İ		
2014	2		1	50.0%		İ		
2013	5		3	60.0%				
2012	4		1	25.0%				
2011	6		4	66.7%				
2010	6		1	16.7%		İ		
2009	10		2	20.0%				
2008	10		4	40.0%				
2007	6		3	50.0%				
2006	9		3	33.3%				
2005	8		1	12.5%				
2004	10		4	40.0%				
2003	6		2	33.3%				
2002	5		3	60.0%				
2001	4		1	25.0%				
2000	5		2	40.0%				
1999	5		2	40.0%				
TOTAL	111		40	36.0%				
	Opponen	t All-time Cl	nallenges					
Year	Challeng		versed	Pct.				
2016	4		1	33.3%				
2015	8		5	62.5%				
2014	7		2	28.6%				
2013	4		2	50.0%		İ		
2012	4		3	75.0%				
2011	11		6	54.5%				
2010	11		2	18.2%				
2009	6		2	33.3%				
2008	13		8	61.5%				
2007	9		4	44.4%				
2006	6		3	50.0%				
2005	8		2	25.0%				
2004	6		3	50.0%				
2003	6		0	0.0%				
2002	10		8	80.0%				
2001	3		1	33.3%				
2000	8		1	12.5%				
1999	4		0	0.0%				
TOTAL	128		53	41.4%				
	Danie	1 A 17	Chill					
	Replay Assis							
1/	Ob - III -		pheld	Reversed				
Year	Challeng	es in B	ars favor	in Bears favor				
2016	3	_	0	1				
2015	15		3	4				
2014	19		7	3				
2013	16			0				
2012	23	_	7	5				
2011	7	_	2	0				
2010	7		4	0				
2009	1		0	0				
2008	9		2	2				
2007	9		2	2				
2006	7		3	3				
2005	1		1	0				
2004	1		0	0				
2003	4		2	1				
2002	8		3	0				
2001	7		4	1				
2000	7		2	1				
1999	8		2	0				
TOTAL	149		45	18				
					i			

CHICAGO BEARS 2016 WEEK-BY-WEEK NFL RANKINGS SPECIAL TEAMS **OFFENSE RETURNS** Total Yds Rush Yds Pass Yds 1st DNs Points PCT had Sacks 3rd DN Punt Ret. KR Gross Net Punt Avg Punt Avg. Week per GM per GM per GM per GM per GM INT EFF Week Avg per PA Avg 258.0 73.0 185.0 14 0 14 0 0.17 30.8% 3 4% 10.0 20.6 48.6 40.6 25 26 29 23 28t 27 30t 23 25 23t 11 16 271.0 68.5 202.5 14.0 3.4% 0.14 34.8% 21.0 19.3 15.0 40.6 38.0 25t 30 27 32 22t 20 31 29 29t 2 27 26 310.7 70.0 240.7 17.0 15.0 1.9% 0.07 30.3% 3 17.4 19.5 40.4 38.3 3 29 281 15 26 23 24 4 335.0 82.3 252.8 18.5 15.5 1.3% 0.08 32.6% 4 13.9 20.3 42.2 33.2 24 26 15 25 31t 10 25 27 8 19 28 31 281.6 0.06 372.4 90.8 19.8 17.0 1.1% 30.9% 13.9 21.1 42.6 33.4 30 18 32 9 19 21t 16 29 27 6 8 6 375.2 91.0 284.2 20.2 16.8 0.8% 0.05 33.3% 6 11.8 21.1 42 8 35.6 17t 32 12 30 23 18 29 7 348 6 87.9 260.7 19 1 15.9 1.5% 0.05 32 5% 7 20.3 43 1 36.8 118 32 28 16t 25 201 10 30 21 11 10 30 258.8 0.05 19.6 8 355.4 96.6 19.1 16.4 1.4% 35.1% 8 11.2 43.3 37.5 23 23 32 10 26 29 16 13 7 27 9 29 258.8 0.05 q 355.4 96.6 19.1 16.4 1 4% 35.1% q 112 19.6 433 37.5 BYE BYE 24 19 31 10 8 28 30 347.3 99.4 247.9 18.7 15.7 1.9% 0.06 33.3% 10 9.8 19.3 43.3 38.1 10 16 21 19 24 31 13 11 31 13 27 28 28 11 344.1 98.8 245.3 18.5 15.7 2.0% 0.06 33.3% 11 9.0 20.9 43.9 39.0 20 26t 31 15 18 31t 21 28 25 17 19 18 350.2 2.2% 20.8 12 98.5 251.7 19.1 16.2 0.05 35.8% 12 8.7 44.1 39.4 16 21 15 22t 31 19 13 24 16 22 28 24 13 348.2 102.1 246.1 19.1 17.0 2.1% 0.05 36.5% 13 8.5 19.8 43.5 38.2 16 19 17 22t 30 16 14 22 18 25 28 28 344.2 242.8 14 14 101.3 18.8 17.0 2.0% 0.05 36.7% 8.5 19.9 43.7 38.3 17 20 17 22t 30 13 11 24 18 25 28 27 351 6 100.9 250.8 196 17 7 2 4% 0.05 36.7% 15 20 1 43.8 15 8.5 38.5 15 22 14 19 20 20 10 23 17 24 27 27 358.7 103.5 255.3 20.3 17.9 3.2% 0.05 38.6% 16 8.3 20.3 43.9 38.7 17t 28 28 23 25 26 13 19 13 18 18 8 17 17 DEFENSE **COVERAGE** Total Yds PCT had 3rd DN Punt Ret. Rush Yds Pass Yds 1st DNs Points Sacks KR Gross Net Week per GM per GM per GM per GM per GM INT per PA Week Avg. Punt Avg. Punt Avg. 344.0 129.0 215.0 17.0 23.0 2.8% 0.06 60.0% 9.7 24.3 42.3 38.1 16t 16 12 18 10t 16t 20t 21 24 20 18 2 312.0 114.5 197.5 19.0 26.0 1.4% 0.06 42.9% 2 9.7 26.0 46.1 35.6 22 24 25 21 9 10 18 16 18t 19t 6 3 357 0 142 7 214.3 21.0 27 7 1 1% 0.04 43.5% 3 8.0 25.8 46.2 36.8 31 10 18t 24t 25 20 22t 10t 25 20 16 333.5 123.5 210.0 19.8 24.3 2.3% 0.05 41.4% 4 22.0 25.1 47.0 39.3 10 26 8 15t 19 16 21 16 31 24 20 14 346.0 118.4 227.6 19.8 25.2 1.8% 0.07 38.6% 5 21.7 24.9 49.3 41.8 5 24 14t 21 31 25 29 23 14 12 22 14 16 341.2 107.7 233.5 2.0% 36.3% 25.0 50.4 19.8 23.8 0.06 6 19 4 43 8 6 18 10 14 19 17 14 32 24 26 31 11 11 350.4 107.0 243.4 21.6 24.1 1.5% 0.06 39.6% 17.9 24.0 50.3 43.9 17 20 22t 12 16 25 24 16 16 31 31 30 8 338.9 100.8 238.1 20.8 22.4 1.4% 0.07 36.7% 8 14.7 23.3 49.0 42.6 12 15t 16 26 12 31 23 30 29 9 338.9 100.8 238.1 20.8 22.4 1.40% 0.07 36.7% 9 14.7 23.3 49.0 42.6 RYE BYF 12 14 12 18t 14 24 13 R 32 22 31 27 341.2 98.4 242.8 20.9 23.9 1.5% 0.07 38.7% 13.9 22.5 48.2 42.7 10 10 11 12 18t 19 23 32 19 29 27 11 9 14 11 340.0 98.8 241.2 20.7 23.7 1.4% 0.07 38 4% 11 12.2 23.3 47 7 42 6 28 27 26 343.2 103.4 239.8 20.5 24.0 1.3% 0.06 38.9% 12 11.9 22.5 47.4 42.7 12 11 18 12 11t 18t 28 15 14 30 18t 28 26 326.8 106.5 220.3 19.6 22.5 1.2% 0.07 38.0% 13 12.7 22.1 46.2 42.1 13 18 10 16 30 5 10 31 15 17 24 6 326.5 219.5 0.08 107.1 20.0 22.3 1 6% 38.9% 14 22.3 46.3 14 124 42 0 19 26 30 18 24 15 21 15 335.4 115.6 219.9 20.0 22.9 1.5% 0.08 38.4% 15 11.9 21.3 46.1 41.7 9 23 6 13t 16 27 3 13 30 14 20 24 16 344.9 121.7 223.2 20.1 24.1 1.4% 0.07 39.9% 16 11.9 21.2 45.9 41.7 13 27 6 13 19t 30 5 19 30 12 19 22 17 17

SITUATIONS											
REGULAR SEASON POST-SEASON	13 - 3	7 - 9	9 - 7	7 - 9	11 - 5	8 - 8	10 - 6	8 - 8	5 - 11	6 - 10	3 - 12
HOME	6 - 2	4 - 4	6 - 2	5 - 3	5 - 3	5 - 3	5 - 3	5 - 3	2 - 6	1 - 7	3 - 5
ROAD	7 - 1	3 - 5	3 - 5	2 - 6	6 - 2	3 - 5	5 - 3	3 - 5	3 - 5	5 - 3	0 - 7
vs. NFC Central/North	5 - 1	2 - 4	4 - 2	3 - 3	5 - 1	3 - 3	3 - 3	2 - 4	1 - 5	1 - 5	2 - 3
HOME ROAD	2 - 1	1 - 2	3 - 0	2 - 1	3 - 0	2 - 1	2 - 1	1 - 2	1 - 2	0 - 3	2 - 1
vs. NFC	11 - 1	4 - 8	7 - 5	5 - 7	8 - 4	7 - 5	7 - 5	4 - 8	4 - 8	3 - 9	3 - 8
HOME	5 - 1	2 - 4	5 - 1	3 - 3	4 - 2	4 - 2	4 - 2	3 - 3	2 - 4	0 - 7	3 - 3
ROAD	6 - 0	2 - 4	2 - 4	2 - 4	4 - 2	3 - 3	3 - 3	1 - 5	2 - 4	3 - 2	0 - 5
vs. AFC	2 - 2	3 - 1	2 - 2	2 - 2	3 - 1	1 - 3	3 - 1	4 - 0	1 - 3	3 - 1	0 - 4
HOME ROAD	1 - 1	2 - 0	1 - 1	0 - 2	2 - 0	0 - 2	2 - 0	2 - 0	0 - 2	1 - 1	0 - 2
OUTDOORS	10 - 3	7 - 7	7 - 5	6 - 7	8 - 5	7 - 6	8 - 5	8 - 5	4 - 10	5 - 9	3 - 8
DOMES	3 - 0	0 - 2	2 - 2	1 - 2	3 - 0	1 - 2	2 - 1	0 - 3	1 - 1	1 - 1	0 - 4
NATURAL GRASS	8 - 2	7 - 6	6 - 5	5 - 4	7 - 3	6 - 5	8 - 4	7 - 5	3 - 7	4 - 7	3 - 8
ARTIFICIAL SURFACE	5 - 1	0 - 3	3 - 2	2 - 5	4 - 2	2 - 3	2 - 2	1 - 3	2 - 4	2 - 3	0 - 6
Positive Turnover Margin Negative Turnover Margin	9 - 1	3 - 2	2 - 2	0 - 6	7 - 0	1 - 4	9 - 3	5 - 0	4 - 2	2 - 2	1 - 2
Equal Turnover Margin	3 - 0	2 - 1	3 - 4	1 - 2	1 - 3	3 - 2	0 - 0	1 - 4	0 - 0	1 - 3	1 - 1
SCORE FIRST	8 - 1	4 - 6	6 - 5	4 - 1	6 - 3	5 - 3	7 - 2	3 - 3	1 - 3	1 - 3	2 - 6
OPP. SCORES FIRST	5 - 2	3 - 3	3 - 2	3 - 8	5 - 2	3 - 5	3 - 4	5 - 5	4 - 8	5 - 7	1 - 6
ALLOW 0-17 POINTS	8 - 1	4 - 2	5 - 0	3 - 1	6 - 3	4 - 2	5 - 2	0 - 0	3 - 1	3 - 1	3 - 1
ALLOW 18+ POINTS SCORE 0-17 POINTS	5 - 2	3 - 7	0 - 4	2 - 7	5 - 2	1 - 6	5 - 4	8 - 8	2 - 10	3 - 9	0 - 11
SCORE 18+ POINTS	12 - 0	6 - 3	9 - 3	5 - 2	10 - 1	7 - 2	9 - 0	8 - 7	5 - 4	5 - 8	2 - 4
3-POINT GAMES OR LESS	3 - 0	2 - 1	2 - 3	1 - 0	2 - 2	0 - 1	2 - 0	3 - 2	0 - 1	3 - 4	1 - 3
7-POINT GAMES OR LESS IN OVERTIME	1 - 0	3 - 4	5 - 5	3 - 5	6 - 3	0 - 1	0 - 1	5 - 2	0 - 4	4 - 6	0 - 3
WIN COIN TOSS LOSE COIN TOSS	8 - 0 5 - 3	4 - 6	4 - 5 5 - 2	5 - 1	6 - 5 5 - 0	4 - 5 4 - 3	5 - 4 5 - 2	4 - 4	3 - 5	2 - 5	2 - 4
LEAD AFTER 1st QTR	6 - 1	2 - 4	6 - 4	3 - 0	6 - 0	6 - 1	8 - 1	2 - 3	1 - 2	1 - 0	2 - 4
TRAIL AFTER 1st QTR	3 - 1	3 - 1	0 - 3	3 - 5	3 - 2	1 - 3	0 - 3	3 - 3	3 - 5	4 - 9	1 - 6
TIED AFTER 1st QTR	4 - 1	2 - 4	3 - 0	1 - 4	2 - 3	1 - 4	2 - 2	3 - 2	1 - 4	1 - 1	0 - 2
LEAD @ HALFTIME TRAIL @ HALFTIME TIED @ HALFTIME	9 - 0 3 - 3 1 - 0	3 - 4 3 - 2 1 - 3	7 - 1 2 - 5 0 - 1	4 - 0 1 - 9 2 - 0	6 - 2 4 - 3 1 - 0	8 - 2 0 - 5 0 - 1	8 - 0 1 - 6 1 - 0	5 - 0 2 - 7 1 - 1	3 - 1 2 - 8 0 - 2	4 - 1 2 - 7 0 - 2	3 - 3 0 - 8 0 - 1
LEAD AFTER 3rd QTR	11 - 0	3 - 3	7 - 2	6 - 3	8 - 0	7 - 1	9 - 1	4 - 2	4 - 2	2 - 1	3 - 2
TRAIL AFTER 3rd QTR	2 - 3	3 - 6	2 - 5	1 - 6	3 - 4	1 - 7	1 - 5	3 - 6	1 - 8	4 - 7	0 - 10
TIED AFTER 3rd QTR	0 - 0	1 - 0	0 - 0	0 - 0	0 - 1	0 - 0	0 - 0	1 - 0	0 - 1	0 - 2	0 - 0
TOTAL NET YARDS										0 1	0 1
0-200 201-300	2 - 0	0 - 0 6 - 4	0 - 0 4 - 5	0 - 1 3 - 5	0 - 2 5 - 1	0 - 1 2 - 4	0 - 3 5 - 1	0 - 0 1 - 1	0 - 0 3 - 5	0 - 1	0 - 1 0 - 4
301-400	8 - 2	1 - 4	4 - 1	3 - 2	5 - 2	6 - 1	3 - 1	3 - 3	0 - 4	4 - 6	1 - 3
401 +	2 - 0	0 - 1	1 - 1	1 - 1	1 - 0	0 - 2	2 - 1	4 - 4	2 - 2	1 - 2	2 - 4
TOTAL RUSHING YARDS	2 - 0	1 - 5	3 - 1	1 - 5	1 - 4	0 - 2	0 - 0	0 - 2	2 - 6	0 - 0	0 - 4
75-99	2 - 0	3 - 3	3 - 3	1 - 2	1 - 0	3 - 1	2 - 2	1 - 2	1 - 2	2 - 6	0 - 5
100-124	3 - 1	2 - 1	0 - 2	2 - 1	6 - 1	2 - 2	3 - 3	3 - 1	1 - 0	2 - 2	1 - 1
125-149 150 +	3 - 1	0 - 0	3 - 1	2 - 0	2 - 0	3 - 3	1 - 1	2 - 3	1 - 1	0 - 0	1 - 2
100-YARD RUSHER	4 - 1	2 - 0	3 - 0	2 - 0	3 - 0	3 - 3	3 - 0	3 - 2	1 - 2	0 - 1	3 - 3
NET PASSING YARDS											
0-149	3 - 0	1 - 1	3 - 2	1 - 2	1 - 3	3 - 3	2 - 4	0 - 0	1 - 0	0 - 1	0 - 1
150-199 200-249	1 - 3 4 - 0	3 - 3 2 - 3	3 - 2 1 - 2	2 - 2 1 - 1	5 - 0 3 - 1	0 - 1 2 - 3	3 - 0 2 - 1	1 - 1 2 - 2	2 - 4 0 - 1	2 - 4 2 - 2	1 - 2 1 - 3
250-299	4 - 0	0 - 1	1 - 1	3 - 2	1 - 1	3 - 1	1 - 0	4 - 1	0 - 4	1 - 2	1 - 1
300 + 300-YARD PASSER	1 - 0	1 - 1	1 - 0	0 - 2 0 - 3	1 - 0	0 - 0	2 - 1 1 - 0	1 - 4 1 - 4	2 - 2 2 - 2	1 - 1	0 - 5 1 - 6
100-YARD RECEIVER	5 - 1	0 - 1	0 - 1	1 - 2	2 - 1	0 - 2	5 - 3	4 - 6	3 - 4	2 - 4	1 - 6

NFC EAST Dallas N.Y. Giants Philadelphia Washington Div. Totals NFC NORTH Chicago Detroit Green Bay Minnesota Div. Totals NFC WEST Arizona Los Angeles San Francisco Seattle Div. Totals NFC SOUTH Atlanta Carolina New Orleans Tampa Bay Div. Totals NFC TOTALS AFC EAST Buffalo Miami New England N.Y. Jets	W 11 33 30 23 97 W W 97 94 52 243 31 6 147 W 14 5 15 38	L 15 23 13 26 77 L 72 94 57 223 L 28 36 33 11 108 L 12 4	T 0 0 2 1 1 1 4 T 5 6 6 2 1 3 1 1 0 1 1 0 T T T T T T T T T T T T T T	PCT. 0.423 0.589 0.698 0.469 0.557 PCT. 0.574 0.500 0.477 0.521 PCT. 0.674 0.594 0.476 0.353	PF 493 1011 926 1070 3500 PF 3375 3331 2179 8885 PF 1718 2139 1293	PA 561 854 658 934 3007 PA 3105 3335 2321 8761 PA 1175 1847	LG W STRK 3 5 11 6 LG W STRK 11 8 6	LONG L STRK 6 4 5 7 LONG L STRK 6 10 8 LONG L STRK	CURRENT STRK L2 L1 L2 L7 CURRENT STRK L1 L2 W1 CURRENT STRK
N.Y. Giants Philadelphia Washington Div. Totals NFC NORTH Chicago Detroit Green Bay Minnesota Div. Totals NFC WEST Arizona Los Angeles San Francisco Seattle Div. Totals NFC SOUTH Atlanta Carolina New Orleans Tampa Bay Div. Totals NFC TOTALS AFC EAST Buffalo Miami New England	33 30 23 97 W 97 94 52 243 W 58 53 31 6 147 W	23 13 26 77 L 72 94 57 223 L 28 36 33 11 108 L	2 1 1 4 T 5 6 2 13 T 6 3 1 0	0.589 0.698 0.469 0.557 PCT 0.574 0.500 0.477 0.521 PCT. 0.674 0.594 0.476 0.353	1011 926 1070 3500 PF 3375 3331 2179 8885 PF 1718 2139	854 658 934 3007 PA 3105 3335 2321 8761 PA 1175	5 11 6 LG W STRK 11 8 6	4 5 7 LONG L STRK 6 10 8	L1 L2 L7 CURRENT STRK L1 L2 W1 CURRENT STRK
Philadelphia Washington Div. Totals NFC NORTH Chicago Detroit Green Bay Minnesota Div. Totals NFC WEST Arizona Los Angeles San Francisco Seattle Div. Totals NFC SOUTH Atlanta Carolina New Orleans Tampa Bay Div. Totals NFC TOTALS AFC EAST Buffalo Miami New England	30 23 97 W 97 94 52 243 W 58 53 31 6 147 W 14	13 26 77 L 72 94 57 223 L 28 36 33 11 108 L	1 1 4 T 5 6 2 13 T 6 3 1 0	0.698 0.469 0.557 PCT. 0.574 0.500 0.477 0.521 PCT. 0.674 0.594 0.476 0.353	926 1070 3500 PF 3375 3331 2179 8885 PF 1718 2139	658 934 3007 PA 3105 3335 2321 8761 PA 1175	11 6 LG W STRK 11 8 6	5 7 LONG L STRK 6 10 8	L2 L7 CURRENT STRK L1 L2 W1 CURRENT STRK
Washington Div. Totals NFC NORTH Chicago Detroit Green Bay Minnesota Div. Totals NFC WEST Arizona Los Angeles San Francisco Seattle Div. Totals NFC SOUTH Atlanta Carolina New Orleans Tampa Bay Div. Totals NFC TOTALS AFC EAST Buffalo Miami New England	23 97 W 97 94 52 243 W 58 53 31 6 147 W 14	26 77 L 72 94 57 223 L 28 36 33 11 108 L	1 4 T T 5 6 2 13 T 6 6 3 1 1 0 10	0.469 0.557 PCT. 0.574 0.500 0.477 0.521 PCT. 0.674 0.594 0.476 0.353	1070 3500 PF 3375 3331 2179 8885 PF 1718 2139	934 3007 PA 	6 LG W STRK 11 8 6	7 LONG L STRK 6 10 8 LONG L STRK	L7 CURRENT STRK L1 L2 W1 CURRENT STRK
Washington Div. Totals NFC NORTH Chicago Detroit Green Bay Minnesota Div. Totals NFC WEST Arizona Los Angeles San Francisco Seattle Div. Totals NFC SOUTH Atlanta Carolina New Orleans Tampa Bay Div. Totals NFC TOTALS AFC EAST Buffalo Miami New England	23 97 W 97 94 52 243 W 58 53 31 6 147 W 14	77 L 72 94 57 223 L 28 36 33 11 108 L	4 T T 5 6 2 13 T 6 6 3 1 1 0 10	0.469 0.557 PCT. 0.574 0.500 0.477 0.521 PCT. 0.674 0.594 0.476 0.353	1070 3500 PF 3375 3331 2179 8885 PF 1718 2139	934 3007 PA 	6 LG W STRK 11 8 6	LONG L STRK 6 10 8 LONG L STRK	CURRENT STRK L1 L2 W1 CURRENT STRK
Div. Totals NFC NORTH Chicago Detroit Green Bay Minnesota Div. Totals NFC WEST Arizona Los Angeles San Francisco Seattle Div. Totals NFC SOUTH Atlanta Carolina New Orleans Tampa Bay Div. Totals NFC TOTALS AFC EAST Buffalo Miami New England	97 94 52 243 W 58 53 31 6 147 W 14 5 15	L 72 94 57 223 L 28 36 33 11 108 L 12	T 5 6 2 13 T 6 3 3 1 0 10	PCT. 0.574 0.500 0.477 0.521 PCT. 0.674 0.594 0.476 0.353	3500 PF 3375 3331 2179 8885 PF 1718 2139	PA 3105 3335 2321 8761 PA 1175	11 8 6	 6 10 8 LONG L STRK	L1 L2 W1
Chicago Detroit Green Bay Minnesota Div. Totals NFC WEST Arizona Los Angeles San Francisco Seattle Div. Totals NFC SOUTH Atlanta Carolina New Orleans Tampa Bay Div. Totals NFC TOTALS AFC EAST Buffalo Miami New England	97 94 52 243 W 58 53 31 6 147 W 14 5		 5 6 2 13 T 6 3 1 0	 0.574 0.500 0.477 0.521 PCT. 0.674 0.594 0.476 0.353	3375 3331 2179 8885 PF 1718 2139	3105 3335 2321 8761 PA 1175	11 8 6	 6 10 8 LONG L STRK	L1 L2 W1
Detroit Green Bay Minnesota Div. Totals NFC WEST Arizona Los Angeles San Francisco Seattle Div. Totals NFC SOUTH Atlanta Carolina New Orleans Tampa Bay Div. Totals NFC TOTALS AFC EAST Buffalo Miami New England	97 94 52 243 W 58 53 31 6 147 W 14 5 5	72 94 57 223 L 28 36 33 11 108 L	5 6 2 13 T 6 3 1 0	0.574 0.500 0.477 0.521 PCT. 0.674 0.594 0.476 0.353	3331 2179 8885 PF 1718 2139	3335 2321 8761 PA 1175	8 6 LG W STRK	10 8 LONG L STRK	L2 W1 CURRENT STRK
Detroit Green Bay Minnesota Div. Totals NFC WEST Arizona Los Angeles San Francisco Seattle Div. Totals NFC SOUTH Atlanta Carolina New Orleans Tampa Bay Div. Totals NFC TOTALS AFC EAST Buffalo Miami New England	94 52 243 W 58 53 31 6 147 W 14 5	94 57 223 L 28 36 33 11 108 L	6 2 13 T 6 3 1 0	0.500 0.477 0.521 PCT. 0.674 0.594 0.476 0.353	3331 2179 8885 PF 1718 2139	3335 2321 8761 PA 1175	8 6 LG W STRK	10 8 LONG L STRK	L2 W1 CURRENT STRK
Minnesota Div. Totals NFC WEST Arizona Los Angeles San Francisco Seattle Div. Totals NFC SOUTH Atlanta Carolina New Orleans Tampa Bay Div. Totals NFC TOTALS AFC EAST Buffalo Miami New England	52 243 W 58 53 31 6 147 W 14 5	57 223 L 28 36 33 11 108 L	2 13 T 6 3 1 0	0.477 0.521 PCT. 0.674 0.594 0.476 0.353	2179 8885 PF 1718 2139	2321 8761 PA 1175	6 LG W STRK	8 LONG L STRK	W1 CURRENT STRK
Minnesota Div. Totals NFC WEST Arizona Los Angeles San Francisco Seattle Div. Totals NFC SOUTH Atlanta Carolina New Orleans Tampa Bay Div. Totals NFC TOTALS AFC EAST Buffalo Miami New England	243 W 58 53 31 6 147 W 14 5 15	223 L 28 36 33 11 108 L	13 T 6 3 1 0	0.521 PCT. 0.674 0.594 0.476 0.353	8885 PF 1718 2139	8761 PA 1175	LG W STRK	LONG L STRK	CURRENT STRK
NFC WEST Arizona Los Angeles San Francisco Seattle Div. Totals NFC SOUTH Atlanta Carolina New Orleans Tampa Bay Div. Totals NFC TOTALS AFC EAST Buffalo Miami New England	W 58 53 31 6 147 W 14 5 15	L 28 36 33 11 108 L 12	T 6 3 1 0 10	PCT. 0.674 0.594 0.476 0.353	PF 1718 2139	PA 1175			
Arizona Los Angeles San Francisco Seattle Div. Totals NFC SOUTH Atlanta Carolina New Orleans Tampa Bay Div. Totals NFC TOTALS AFC EAST Buffalo Miami New England	58 53 31 6 147 W 14 5	28 36 33 11 108 L	6 3 1 0	0.674 0.594 0.476 0.353	1718 2139	1175			
Los Angeles San Francisco Seattle Div. Totals NFC SOUTH Atlanta Carolina New Orleans Tampa Bay Div. Totals NFC TOTALS AFC EAST Buffalo Miami New England	53 31 6 147 W 14 5	36 33 11 108 L	3 1 0	0.594 0.476 0.353	2139		9	4	11
San Francisco Seattle Div. Totals NFC SOUTH Atlanta Carolina New Orleans Tampa Bay Div. Totals NFC TOTALS AFC EAST Buffalo Miami New England	31 6 147 W 14 5	33 11 108 L 12	1 0 10	0.476 0.353	2139	1847			LI
San Francisco Seattle Div. Totals NFC SOUTH Atlanta Carolina New Orleans Tampa Bay Div. Totals NFC TOTALS AFC EAST Buffalo Miami New England	6 147 W 14 5 15	11 108 L 12	10	0.353			8	5	W1
Seattle Div. Totals NFC SOUTH Atlanta Carolina New Orleans Tampa Bay Div. Totals NFC TOTALS AFC EAST Buffalo Miami New England	147 W 14 5 15	108 L 12	10		14/5	1466	3	6	W1
Div. Totals NFC SOUTH Atlanta Carolina New Orleans Tampa Bay Div. Totals NFC TOTALS AFC EAST Buffalo Miami New England	147 W 14 5 15	108 L 12	10		352	381	2	4	L3
Atlanta Carolina New Orleans Tampa Bay Div. Totals NFC TOTALS AFC EAST Buffalo Miami New England	14 5 15	12		0.576	5502	4869			
Carolina New Orleans Tampa Bay Div. Totals NFC TOTALS AFC EAST Buffalo Miami New England	5 15		T	PCT.	PF	PA	LG W STRK	LONG L STRK	CURRENT STRK
New Orleans Tampa Bay Div. Totals NFC TOTALS AFC EAST Buffalo Miami New England	15	1	0	0.538	498	447	5	5	W2
New Orleans Tampa Bay Div. Totals NFC TOTALS AFC EAST Buffalo Miami New England	15	4	0	0.556	200	191	3	2	L1
Tampa Bay Div. Totals NFC TOTALS AFC EAST Buffalo Miami New England	- 1	14	0	0.517	603	559	4	3	L3
Div. Totals NFC TOTALS AFC EAST Buffalo Miami New England	30	19	0	0.667	1224	923	12	6	L1
AFC EAST Buffalo Miami New England	72	49	0	0.595	2525	2120	12		
Buffalo Miami New England	559	457	29	0.550	20412	18757			
Buffalo Miami New England	W	L	Т	PCT.	PF	PA	LG W STRK	LONG L STRK	CURRENT STRK
Miami New England	7	5	0	0.583	240	185	2	2	L1
New England	4	8	0	0.333	208	304	2	4	L1
-	4	9	0	0.308	219	298	3	4	L4
IV. I . JCI3	8	3	0	0.727	221	168	4	2	W4
Div. Totals	23	25	0	0.479	888	955	4	2	VV-4
							LOWETRY	LONG L CTDV	CURRENT CTRIC
AFC NORTH	W	L	T	PCT.	PF	PA	LG W STRK	LONG L STRK	CURRENT STRK
Baltimore	3	2	0	0.600	70	77	1	1	W1
Cincinnati	4	6	0	0.400	181	188	2	2	W1
Cleveland	6	9	0	0.400	277	379	1	3	W2
Pittsburgh	18	7	1	0.750	587	390	13	2	W2
Div. Totals	34	24	1	0.586	1115	1034			
AFC WEST	W	L	T	PCT.	PF	PA	LG W STRK	LONG L STRK	CURRENT STRK
Denver	7	8	0	0.467	291	250	3	2	L2
Kansas City	7	5	0	0.583	185	224	3	1	W1
Oakland	7	7	0	0.500	256	249	3	3	W1
San Diego	7	5	0	0.353	204	232	3	3	W2
Div. Totals	28	25	0	0.528	936	955			
AFC SOUTH	W	L	T	PCT.	PF	PA	LG W STRK	LONG L STRK	CURRENT STRK
Houston	0	4	0	0.000	49	91	0	5	L5
Indianapolis	19	24	0	0.442	889	927	6	7	L1
Jacksonville	4	3	0	0.571	169	116	1	1	L1
Tennessee	6	6	0	0.500	259	272	3	2	L1
Div. Totals	29	37	0	0.439	1366	1406			

HOW THEY GOT TO THE NFL

FIRST ROUND (1)

Leonard Floyd (9), 2016

SECOND ROUND (4)

Cody Whitehair (56), 2016 Johnthan Banks (43), 2013 Alshon Jeffery (45), 2012 Tracy Porter (40), 2008 [N0]

THIRD ROUND (2)

Jonathan Bullard (72), 2016 Akiem Hicks (89), 2012 [NO]

FOURTH ROUND (10)

Nick Kwiatkoski (113), 2016
Deon Bush (124), 2016
Deiondre' Hall (127), 2016
Jeremy Langford (106), 2015
Ka'Deem Carey (117), 2014
Matt Barkley (98), 2013, [PHI]
Bobbie Massie (112), 2012 [ARI]
Sam Acho (103), 2011 [ARI]
Chris Prosinski (121), 2011 [JAX]
Josh Sitton (135), 2008 [GB]

FIFTH ROUND (5)

Jordan Howard (150), 2016 Adrian Amos (142), 2015 MyCole Pruitt (143), 2015 Pernell McPhee (165), 2011 [BAL] Sherrick McManis (144), 2010 [HOU]

SIXTH ROUND (7)

DeAndre Houston-Carson (185), 2016 David Fales (183), 2014 Patrick O'Donnell (191), 2014 Eric Kush (170), 2013 [KC] Cornelius Washington (188), 2013 Matt McCants (201), 2012 [NYG] Ted Larsen (205), 2010 [NE]

SEVENTH ROUND (4)

Daniel Braverman (230), 2016 Charles Leno, Jr. (246), 2014 Willie Young (213), 2010 [DET] CJ Wilson (230), 2010 [GB]

UNDRAFTED F.A. (19)

Ben Braunecker, 2016 Cre'Von LeBlanc, 2016 [NE] Jonathan Anderson, 2015 Daniel Brown, 2015 [BAL] Bryce Callahan, 2015 Cornelius Edison, 2015 Harold Jones-Quartey, 2015 [ARI] Paul Lasike, 2015 [ARI] Cameron Meredith, 2015 John Timu, 2015 Christian Jones, 2014
Demontre Hurst, 2013
Joshua Bellamy, 2012 [KC]
Jerrell Freeman, 2012 [IND)
Deonte Thompson, 2012 [BAL]
Patrick Scales, 2011 [BAL]
Logan Paulsen, 2010 [WAS]
Mitch Unrein, 2010 [HOU]
Connor Barth, 2008 [KC]

HOW THEY GOT TO CHICAGO

FIRST ROUND (1)

Leonard Floyd (9), 2016

SECOND ROUND (2)

Cody Whitehair (56), 2016 Alshon Jeffery (45), 2012

THIRD ROUND (1)

Jonathan Bullard (72), 2016

FOURTH ROUND (5)

Nick Kwiatkoski (113), 2016 Deon Bush (124), 2016 Deiondre' Hall (127), 2016 Jeremy Langford (106), 2015 Ka'Deem Carey (117), 2014

FIFTH ROUND (2)

Jordan Howard (150), 2016 Adrian Amos (142), 2015

SIXTH ROUND (3)

DeAndre Houston-Carson (185), 2016 Patrick O'Donnell (191), 2014 Cornelius Washington (188), 2013

SEVENTH ROUND (2)

Daniel Braverman (230), 2016 Charles Leno, Jr. (246), 2014

UNRESTRICTED F.A. (8)

Jerrell Freeman, 2016 [IND)
Akiem Hicks, 2016 [NE]
Ted Larsen, 2016 [ARI]
Bobbie Massie, 2016 [ARI]
Logan Paulsen, 2016 [WAS]
Sam Acho, 2015 [ARZ]
Pernell McPhee, 2015 [BAL]
Willie Young, 2014 [DET]

UNDRAFTED F.A. (8)

Ben Braunecker, 2016 Jonathan Anderson, 2015 Bryce Callahan, 2015 Cornelius Edison, 2015 Cameron Meredith, 2015 John Timu, 2015 Christian Jones, 2014 Demontre Hurst, 2013

WAIVED F.A. (13)

Jonthan Banks, 2016 [DET] Matt Barkley, 2016 [ARI] Connor Barth, 2016 [TB] David Fales, 2016 [BAL] MyCole Pruitt, 2016 [MIN) Josh Sitton, 2016 [GB] CJ Wilson, 2016 [NO] Paul Lasike, 2016 [ARI] Tracy Porter, 2015 [WAS] Chris Prosinski, 2015 [PHI] Patrick Scales, 2015 [BAL] Deonte Thompson, 2015 [BUF] Mitch Unrein, 2015 [SD]

WAIVER CLAIM (6)

Daniel Brown, 2016 [BAL]
Eric Kush, 2016 [LA]
Cre'Von LeBlanc, 2016 [NE]
Matt McCants, 2016 [CLE]
Harold Jones-Quartey, 2015 [ARI]
Joshua Bellamy, 2014 [WAS]

TRADE (1)

Sherrick McManis, 2012 [HOU]

Name	Date	Description
Cornelius Edison	12/26/2016	cut
Cornelius Edison	12/23/2016	active/prac. squad
Cornelius Edison	12/21/2016	pract. squad add
Bralon Addison	12/20/2016	active/prac. squad
Cornelius Edison	12/20/2016	cut
Jerrell Freeman	12/19/2016	suspension lifted
Justin Perillo	12/15/2016	pract. squad del
De'Vante Bausby	12/15/2016	pract. squad add
Josh Shirley	12/14/2016	pract. squad add
MyCole Pruitt	12/13/2016	active/prac. squad
De'Vante Bausby	12/13/2016	cut
Alshon Jeffery	12/12/2016	suspension lifted
Matt McCants	12/12/2016	acquired from waiver
Josh Woodrum	12/5/2016	pract. squad del
Josh Woodrum	12/5/2016	pract. squad del
Johnthan Banks	12/5/2016	acquired from waiver
Lamin Barrow	12/5/2016	cut
Bralon Addison	12/5/2016	pract. squad add
Justin Perillo	11/29/2016	pract. squad add
Daniel Braverman	11/29/2016	signed
Raheem Mostert	11/24/2016	cut
Lawrence Okoye	11/23/2016	pract. squad add
Jonathan Anderson	11/23/2016	active/prac. squad
David Fales	11/23/2016	active/prac. squad
Jimmy Staten	11/23/2016	pract. squad add
Darius Jennings	11/22/2016	pract. squad del
De'Vante Bausby	11/22/2016	signed
Dres Anderson	11/22/2016	pract. squad add
Jerrell Freeman	11/21/2016	suspended
Jimmy Staten	11/21/2016	cut
De'Vante Bausby	11/19/2016	cut
Jimmy Staten	11/19/2016	active/prac. squad
C.J. Wilson	11/15/2016	signed
Marquess Wilson	11/15/2016	Activated from PUPL
Cyril Richardson	11/15/2016	pract. squad add
Josh Woodrum	11/15/2016	pract. squad add
Cornelius Edison	11/15/2016	active/prac. squad
Alshon Jeffery	11/14/2016	suspended
Paul Lasike	11/12/2016	active/prac. squad
Colin Kelly	11/10/2016	pract. squad del
Cornelius Edison	11/9/2016	pract. squad add
Cornelius Edison	11/8/2016	cut
Will Poehls	11/2/2016	pract. squad add
Arturo Uzdavinis	11/1/2016	pract. squad del
Jacoby Glenn	10/26/2016	pract. squad add
Jacoby Glenn	10/25/2016	cut

Name	Date	Description
Demontre Hurst	10/25/2016	active/prac. squad
Marcel Jensen	10/25/2016	pract. squad del
David Cobb	10/25/2016	pract. squad add
Arturo Uzdavinis	10/24/2016	pract. squad add
Daniel Brown	10/24/2016	acquired from waiver
Cornelius Edison	10/24/2016	active/prac. squad
Joique Bell	10/24/2016	cut
Paul Lasike	10/21/2016	pract. squad add
Raheem Mostert	10/21/2016	pract. squad del
Paul Lasike	10/20/2016	cut
Pernell McPhee	10/20/2016	Activated from PUPL
Demontre Hurst	10/11/2016	pract. squad add
Busta Anderson	10/10/2016	pract. squad del
Darius Jennings	10/10/2016	pract. squad add
De'Vante Bausby	10/10/2016	active/prac. squad
Marcel Jensen	10/10/2016	pract. squad add
Demontre Hurst	10/10/2016	cut
C.J. Wilson	10/8/2016	cut
Demontre Hurst	10/8/2016	active/prac. squad
Paul Lasike	10/5/2016	active/prac. squad
Busta Anderson	10/5/2016	pract. squad add
Raheem Mostert	10/4/2016	pract. squad add
C.J. Wilson	10/3/2016	signed
Raheem Mostert	10/3/2016	cut
C.J. Wilson	10/1/2016	cut
Ben Braunecker	10/1/2016	active/prac. squad
Jonathan Anderson	9/29/2016	pract. squad add
John Timu	9/28/2016	active/prac. squad
Joique Bell	9/28/2016	signed
C.J. Wilson	9/28/2016	signed
Greg Scruggs	9/27/2016	cut
Jonathan Anderson	9/27/2016	cut
Colin Kelly	9/26/2016	pract. squad add
Jason Weaver	9/26/2016	pract. squad del
Paul Lasike	9/22/2016	pract. squad add
Matt Barkley	9/22/2016	active/prac. squad
Raheem Mostert	9/21/2016	active/prac. squad
Ronald Powell	9/21/2016	pract. squad add
Paul Lasike	9/20/2016	cut
Jimmy Staten	9/14/2016	pract. squad add
Laurence Gibson Raheem Mostert	9/13/2016	pract. squad del
	9/13/2016	pract. squad add
Senorise Perry	9/13/2016	pract. squad del
Laurence Gibson	9/7/2016	pract. squad add
Kyle Long	9/7/2016	re-signed
Aaron Brewer	9/5/2016	cut

Name	Date	Description
Amini Silatolu	9/5/2016	cut
Patrick Scales	9/5/2016	signed/unrest FA
Cornelius Edison	9/5/2016	pract. squad add
Demontre Hurst	9/5/2016	pract. squad add
Matt Barkley	9/5/2016	pract. squad add
Connor Barth	9/5/2016	signed
Jason Weaver	9/4/2016	pract. squad add
John Timu	9/4/2016	pract. squad add
Daniel Braverman	9/4/2016	pract. squad add
Ben Braunecker	9/4/2016	pract. squad add
De'Vante Bausby	9/4/2016	pract. squad add
Logan Paulsen	9/4/2016	signed
Robbie Gould	9/4/2016	cut
Eric Kush	9/4/2016	acquired from waiver
Khari Lee	9/4/2016	cut
Demontre Hurst	9/4/2016	cut
Cornelius Edison	9/4/2016	cut
Senorise Perry	9/4/2016	pract. squad add
Josh Sitton	9/4/2016	signed
Cre'von LeBlanc	9/4/2016	acquired from waiver
Jacquizz Rodgers	9/3/2016	cut
Garry Williams	9/3/2016	cut
Pernell McPhee	9/3/2016	Placed on PUPL
Marquess Wilson	9/3/2016	Placed on PUPL
Marc Mariani	9/3/2016	cut
Tony Moeaki	9/3/2016	cut
Rob Housler	9/3/2016	cut
Terry Williams	9/3/2016	cut
Jason Weaver	9/3/2016	cut
John Timu	9/3/2016	cut
Patrick Scales	9/3/2016	cut
Kevin Peterson	9/3/2016	cut
Khaled Holmes	9/3/2016	cut
David Fales	9/3/2016	cut
B.J. Daniels	9/3/2016	cut
Taveze Calhoun	9/3/2016	cut
Daniel Braverman	9/3/2016	cut
Ben Braunecker	9/3/2016	cut
De'Vante Bausby	9/3/2016	cut
Shelley Smith	9/3/2016	cut
K'Waun Williams	9/1/2016	cut
Kevin Peterson	9/1/2016	signed
Jarrett Grace	8/30/2016	cut
Roy Robertson-Harris	8/30/2016	reserve/non football injury
Kevin Peterson	8/30/2016	cut
K'Waun Williams	8/30/2016	signed

Name		Description
Keith Browner	8/28/2016	cut
Senorise Perry	8/28/2016	cut
John Kling	8/28/2016	cut
Joel Ross	8/28/2016	cut
Gannon Sinclair	8/28/2016	cut
Martin Wallace	8/28/2016	cut
Darrel Young	8/28/2016	cut
Darrin Peterson	8/28/2016	cut
Derek Keaton	8/28/2016	cut
Kieran Duncan	8/28/2016	cut
Shelley Smith	8/13/2016	signed/unrest FA
Donovan Williams	8/13/2016	cut
Dan Buchholz	8/13/2016	cut
Khaled Holmes	8/13/2016	signed
Mike Adams	8/10/2016	signed
Marquis Jackson	8/9/2016	cut
Joe Sommers	8/4/2016	cut
Danny Mason	8/4/2016	signed
Garry Williams	8/4/2016	signed/unrest FA
Adrian Bellard	8/4/2016	cut
Darrel Young	8/4/2016	signed/unrest FA
Joel Ross	8/3/2016	signed
Dan Buchholz	7/30/2016	signed
Willie Young	7/30/2016	re-signed
Ben LeCompte	7/30/2016	cut
Brandon Boykin	7/27/2016	signed
B.J. Daniels	7/27/2016	signed
Nate Chandler	7/23/2016	retired
Charles Tillman	7/22/2016	retired
Charles Tillman	7/22/2016	signed
Omar Bolden	7/22/2016	cut
Dalyn Williams	7/20/2016	cut
Amini Silatolu	7/20/2016	signed/unrest FA
Connor Shaw	7/1/2016	acquired from waiver
Don Cherry	6/16/2016	cut
Tony Moeaki	6/16/2016	signed/unrest FA
Marquis Jackson	6/16/2016	signed
Kenton Adeyemi	6/16/2016	cut
Dalyn Williams	6/9/2016	signed
Manny Ramirez	6/9/2016	retired
Matt Blanchard	6/9/2016	cut
Jonathan Bullard	6/6/2016	signed/draft choice
Nate Chandler	6/3/2016	signed
Tayo Fabuluje	6/1/2016	cut
Leonard Floyd	5/27/2016	signed/draft choice
Jarrett Grace	5/25/2016	signed

	DEMINS TRAINSACTIONS	
Name	Date	Description
Danny Mason	5/25/2016	cut
Nathan Palmer	5/24/2016	signed
Marcus Lucas	5/17/2016	acquired from waiver
Nathan Palmer	5/16/2016	cut
Marcus Lucas	5/16/2016	cut
Bruce Gaston	5/16/2016	cut
Donovan Williams	5/16/2016	signed
Ben LeCompte	5/16/2016	signed
Kieran Duncan	5/16/2016	signed
Kenton Adeyemi	5/16/2016	signed
Dan Buchholz	5/16/2016	cut
Adrian Bellard	5/12/2016	signed
Anthony Jefferson	5/12/2016	cut
Daniel Braverman	5/9/2016	signed/draft choice
DeAndre Houston-Carson	5/9/2016	signed/draft choice
Jordan Howard	5/9/2016	signed/draft choice
Deiondre' Hall	5/9/2016	signed/draft choice
Deon Bush	5/9/2016 5/9/2016	signed/draft choice
		signed/draft choice
Nick Kwiatkoski	5/9/2016 5/9/2016	•
Cody Whitehair	5/9/2016	signed/draft choice
Kevin Peterson	5/9/2016	signed
Darrin Peterson	5/9/2016	signed
Roy Robertson-Harris	5/6/2016	signed
Joe Sommers	5/6/2016	signed
John Kling	5/6/2016	signed
Derek Keaton	5/6/2016	signed
Taveze Calhoun	5/6/2016	signed
Don Cherry	5/6/2016	signed
Ben Braunecker	5/6/2016	signed
Dan Buchholz	5/6/2016	signed
D'Anthony Smith	5/2/2016	cut
Brian Hoyer	5/2/2016	signed
Matt Slauson	5/1/2016	cut
Antrel Rolle	5/1/2016	cut
Joshua Bellamy	4/18/2016	re-signed/excl. FA
Kyle Long	4/15/2016	team exercises option
Ted Larsen	3/31/2016	signed/unrest FA
Omar Bolden	3/31/2016	signed/unrest FA
Manny Ramirez	3/30/2016	signed/unrest FA
Sam Acho	3/28/2016	re-signed/unrest FA
Chris Prosinski	3/25/2016	re-signed/unrest FA
Deonte Thompson	3/24/2016	re-signed/unrest FA
Josh Hill	3/22/2016	signed/offer sheet
Aaron Brewer	3/16/2016	signed
Zach Miller	3/14/2016	re-signed/unrest FA
Rob Housler	3/14/2016	re-signed/unrest FA
		-

	DEARS TRANSACTION	
Name	Date	Description
Akiem Hicks	3/13/2016	signed/unrest FA
Marc Mariani	3/12/2016	re-signed/unrest FA
Jerrell Freeman	3/12/2016	signed/unrest FA
Mitch Unrein	3/12/2016	re-signed/unrest FA
Sherrick McManis	3/10/2016	re-signed/unrest FA
Nick Becton	3/9/2016	re-signed
Danny Trevathan	3/9/2016	signed/unrest FA
Jacquizz Rodgers	3/9/2016	re-signed
Tracy Porter	3/9/2016	re-signed/unrest FA
Bobby Massie	3/9/2016	signed/unrest FA
Mitch Unrein	3/9/2016	Declared Free Agent
Chris Prosinski	3/9/2016	Declared Free Agent
Tracy Porter	3/9/2016	Declared Free Agent
Ryan Mundy	3/9/2016	Declared Free Agent
Will Montgomery	3/9/2016	Declared Free Agent
Zach Miller	3/9/2016	Declared Free Agent
Sherrick McManis	3/9/2016	Declared Free Agent
Shea McClellin	3/9/2016	Declared Free Agent
Sherrod Martin	3/9/2016	Declared Free Agent
Marc Mariani	3/9/2016	Declared Free Agent
Jarvis Jenkins	3/9/2016	Declared Free Agent
Rob Housler	3/9/2016	Declared Free Agent
Matt Forte	3/9/2016	Declared Free Agent
Vladimir Ducasse	3/9/2016	Declared Free Agent
Alan Ball	3/9/2016	Declared Free Agent
Sam Acho	3/9/2016	Declared Free Agent
Deonte Thompson	3/9/2016	Declared Free Agent
LaRoy Reynolds	3/9/2016	Declared Free Agent
Patrick Omameh	3/9/2016	Declared Free Agent
Alshon Jeffery	3/8/2016	re-signed/franchise
Alshon Jeffery	2/29/2016	Designated franchise player

BEARS UPDATED "THE LAST TIME..."

TEAM

Won in Overtime:

By BEARS: 11/17/13 vs. Baltimore (23-20)

Time prior: 12/28/09 vs. Minnesota (36-30)

By Opp.: 12/6/15 vs. San Francisco (26-20)

Time prior: 10/18/15 at Detroit (37-34)

Won in Regulation by Scoring Go-Ahead Points in the Last 2 Minutes

By BEARS: 10/11/15 at KC (18-17, M.Forte 7-yd TD pass from J. Cutler with :18 remaining)

Time prior: 10/4/15 vs. OAK (22-20, R.Gould 49-yd FG with :02 remaining)

By Opp.: 12/18/16 vs. GB (30-27, M.Crosby 32-yd FG with 0:00 remaining)

Time prior: 11/1/15 vs. MIN (23-20, B.Walsh 36-yd FG with 0:00 remaining)

Sent Game to Overtime by Scoring Game-Tying Points in the Last Two Minutes of Regulation

By BEARS: 10/18/14 at Detroit (R. Gould 29-yd FG with :00 remaining; DET won 37-34 in OT)

Time prior: 9/7/14 vs. Buffalo (R.Gould 37-yd FG with :30 remaining; BUF won 23-20 in OT)

By Opp.: 12/6/15 vs. SF (B. Gabbert 44-yd run/P.Dawson kick with 1:42 remaining; SF won 26-20 in OT)

Time prior: 12/1/13 at Minnesota (B.Walsh 30-yd FG with :20 remaining; MIN won 23-20 in OT)

Shutout

By BEARS: 11/18/10 at Miami (16-0) By Opp.: 9/27/15 at Seattle (26-0)

Time prior: 12/29/02 vs. Tampa Bay (15-0)

Did Not Allow Opponent to Score a Touchdown (non-shutout)

By BEARS: 12/4/16 vs. SF (held SF to 2 FGs; 26-6 CHI)

Time prior: 10/7/12 at Jacksonville (held Jacksonville to 1 FG; 41-3 CHI)

By Opp.: 12/28/14 at Minnesota (held Chicago to 3 FGs; 13-9 MIN)

Time prior: 11/11/12 vs. Houston (held Chicago to 2 FGs; 13-6 HOU)

Won By 20-or-More Points

By BEARS: 12/4/16 vs. SF (20 points; 26-6)

Time prior: 11/15/15 at St. Louis (24 points; 37-13)

By Opp.: 12/24/16 vs. WAS (20 points; 41-21)

Time prior: 11/13/16 at TB (26 points; 36-10)

Won Game After Trailing by 20-or-More Points

By BEARS: 10/16/06 at Arizona (24-23 after trailing 20-0 and 23-3) By Opp.: 11/10/02 vs. New England (33-30 after trailing 27-6)

Won After Trailing at End of the 1st Quarter

By BEARS: 12/27/15 at Tampa Bay (26-21 after trailing 7-0)

Time prior: 11/26/15 at Green Bay (17-13 after trailing 7-0)

By Opp.: 12/11/16 at DET (20-17 after trailing 3-0)

Time prior: 11/20/16 at NYG (22-16 after trailing 9-6)

Won After Trailing at Halftime

By BEARS: 11/9/15 at San Diego (22-19 after trailing 16-7)

Time prior: 10/11/15 at Kansas City (18-17 after trailing 17-3)

By Opp.: 11/20/16 at NYG (22-16 after trailing 16-9)

Time prior: 10/16/16 vs. JAX (17-16 after trailing 14-0)

Won After Trailing at End of the 3rd Quarter

By BEARS: 12/27/15 at Tampa Bay (26-21 after trailing 14-13)

Time prior: 11/9/15 at San Diego (22-19 after trailing 16-7)

By Opp.: 10/16/16 vs. JAX (17-16 after trailing 13-0)

Time Prior: 9/11/16 at HOU (23-14 after trailing 14-13)

BEARS UPDATED "THE LAST TIME..."

Won After Trailing By 10-Plus Points in 4th Quarter

By BEARS: 10/11/15 at Kansas City (18-17 after trailing by 11, 17-6)

Time prior: 9/14/14 at San Francisco (28-20 after trailing by 13, 20-7)

By Opp.: 10/16/16 vs. JAX (17-16 after trailing by 13, 13-0))

Time prior: 12/1/13 at Minnesota (23-20 in OT after trailing by 10, 20-10)

Scored 20 or More Points in a Quarter

By BEARS: 12/4/14 vs. Dallas (21 in 4th quarter; 41-28 DAL)

Time prior: 11/14/14 vs. Tampa Bay (21 in 3rd quarter; 21-13 CHI)

By Opp.: 12/4/14 vs. Dallas (21 in 3rd quarter; 41-28 DAL)

Time prior: 11/27/14 at Detroit (21 in 2nd quarter; 34-17 DET)

Scored 30 or More Points in a Half

By BEARS: 11/4/12 at Tennessee (31 in 1st half; 51-20 CHI) By Opp.: 11/9/14 at Green Bay (42 in 1st half; 55-14 GB)

Time prior: 10/26/14 at New England (38 in 1st half; 51-23 NE)

Scored Touchdowns on Offense and Defense

By BEARS: 12/11/16 at DET (1 offense; 1 defense; 20-17 DET)

Time prior: 9/22/14 at N.Y. Jets (2 offense; 1 defense; 27-19 CHI)

By Opp.: 11/13/16 at TB (3 offense; 1 defense; 36-10 TB)

Time prior: 12/6/15 vs. San Francisco (3 offense; 1 defense; 26-20 SF, OT)

Scored Touchdowns on Offense, Defense and Special Teams

By BEARS: 11/4/12 at Tennessee (4 offense; 1 defense; 1 special teams; 51-20 CHI) By Opp.: 9/20/15 vs. Arizona (5 offense; 1 defense; 1 special teams; 48-23 ARZ)

Time prior: 9/15/13 vs. Minnesota (1 offense; 1 defense; 1 special teams; 31-30 CHI)

Won on Monday Night Football

By BEARS: 10/31/16 vs. MIN (20-10 on ESPN's Monday Night Football)

Time prior: 11/9/15 at San Diego (22-19 on ESPN's Monday Night Football)

By Opp.: 9/19/16 vs. Philadelphia (29-14 on ESPN's Monday Night Football)

Time prior: 12/15/15 vs. New Orleans (31-15 on ESPN's Monday Night Football)

Won on Sunday Night Football

By BEARS: 9/14/14 at San Francisco (28-20 on NBC's Sunday Night Football)

Time prior: 9/22/13 at Pittsburgh (40-23 on NBC's Sunday Night Football)

By Opp.: 9/25/16 at Dallas (31-17 on NBC's Sunday Night Football)

Time prior: 11/9/14 at Green Bay (55-14 on NBC's Sunday Night Football)

Won on Thursday Night Football

By BEARS: 11/26/15 at Green Bay (17-13 CHI on a special edition of NBC's Thursday Night Football)

Time prior: 10/10/13 vs. N.Y. Giants (27-21 CHI on NFLN's Thursday Night Football)

By Opp.: 10/20/16 at GB (26-10 on NFLN's Thursday Night Football)

Time prior: 12/4/14 vs. Dallas (41-28 on NFLN's Thursday Night Football)

No Turnovers

By BEARS: 12/11/16 at DET (DET 20-17)

Time prior: 10/31/16 vs. MIN (CHI 20-10)

By Opp.: 12/24/16 vs. WAS (WAS 41-21)

Time prior: 12/18/16 vs. GB (GB 30-27)

OFFENSE

Touchdown Scored on First Offensive Possession to Start Game

By BEARS: 11/20/16 at NYG (Z.Miller 19 yd pass from J.Cutler; NYG 22-16)

Time prior: 9/11/16 at HOU (J.Langford 1 yd run; HOU 23-14)

By Opp.: 12/18/16 vs. GB (T.Montgomery 4 yd run; GB 30-27)

Time prior: 11/20/16 at NYG (R.Jennings 2 yd run; NYG 22-16)

BEARS UPDATED "THE LAST TIME..."

Touchdown Scored on First Offensive Possession of 2nd Half

By BEARS: 12/4/16 vs. SF (J.Howard 2 yd run; CHI 26-6)

Time prior: 10/31/16 vs. MIN (A.Jeffery 11 yd pass from J.Cutler; CHI 20-10)

By Opp.: 12/24/16 vs. WAS (K.Cousins 1 yd run; WAS 41-21)

Time prior: 11/20/16 at NYG (W.Tye 9 yd pass from E.Manning; NYG 22-16)

No Sacks Allowed

By BEARS: 11/27/16 vs. TEN

Time prior: 10/2/16 at IND

By Opp.:12/24/16 vs. WAS

Time prior: 11/27/16 vs. TEN

No Turnovers and No Sacks Allowed

By BEARS: 10/10/13 vs. NYG

Time prior: 12/23/07 vs. Green Bay

By Opp.: 12/24/16 vs. WAS

Time prior: 11/27/16 vs. TEN

Successful Two-Point Conversion

By BEARS: 11/9/15 at San Diego (J. Langford run)

Time prior: 10/18/15 at Detroit (M. Forte pass from J. Cutler)

By Opp.: 10/2/16 vs. DET (G.Tate pass from M.Stafford)

Time prior: 11/24/13 at St. Louis (I. Pead pass from K. Clemens)

Failed Two-Point Conversion

By BEARS: 11/22/15 vs. Denver (run failed)

Time prior: 11/10/15 at Kansas City (pass failed - 2 times)

By Opp.: 12/29/13 vs. Green Bay (pass failed)

Time prior: 10/26/11 at Tampa Bay (pass failed)

500-or-More Total Net Yards of Offense

By BEARS: 10/9/16 at IND (522; 125 rushing, 397 passing)

Time prior: 10/7/12 at Jacksonville (501; 214 rushing, 287 passing)

By Opp.: 10/18/15 at Detroit (546; 155 rushing, 391 passing)

Time prior: 12/22/13 at Philadelphia (514; 289 rushing, 225 passing)

400-or-More Total Net Yards of Offense

By BEARS: 12/24/16 vs. WAS (458; 140 rushing; 323 passing)

Time prior: 12/18/16 vs. GB (449; 95 rushing; 354 passing)

By Opp.: 12/24/16 vs. WAS (478; 208 rushing; 270 passing)

Time prior: 12/18/16 vs. GB (451; 226 rushing, 225 passing)

300-or-More Net Rushing Yards by Team

By BEARS: 9/9/84 vs. Denver (302 yds on 50 carries, 2 TDs)
By Opp.: 10/14/07 vs. Minnesota (311 yds on 43 carries, 3 TDs)

200-or-More Net Rushing Yards by Team

By BEARS: 9/28/14 vs. GB (235 on 41 carries, 0 TDs)

Time prior: 10/7/12 at JAX (214 yards on 33 carries, 1 TD)

By Opp.: 12/24/16 vs. WAS (208 yards on 35 carries, 4 TDs)

Time prior: 12/18/16 vs. GB (226 yards on 23 carries, 3 TDs)

Individual 200-Yard Rushing Game

By BEARS: 10/2/11 vs. Carolina (Matt Forte, 205 yds on 25 carries, TD)

By Opp.: 12/1/13 at Minnesota (Adrian Peterson, 211 yds on 35 carries, 0 TDs)

Time prior: 10/14/07 vs. Minnesota (Adrian Peterson, 224 yds on 20 carries, 3 TDs)

Individual 150-Yard Rushing Game

By BEARS: 10/31/16 v. MIN (Jordan Howard, 153 yards on 26 carries, TD)

Time prior: 10/2/11 vs. Carolina (Matt Forte, 205 yds on 25 carries, TD)

By Opp.: 12/18/16 vs. GB (Ty Montgomery, 162 yards on 16 carries 2 TDs)

Time prior: 12/1/13 at Minnesota (Adrian Peterson, 211 yds on 35 carries, 0 TDs)

Individual 100-Yard Rushing Game

By BEARS: 12/24/16 vs. WAS (Jordan Howard, 119 on 18 carries)

Time prior: 12/4/16 vs. SF (Jordan Howard, 117 yds on 32 carries)

By Opp.: 12/18/16 vs. GB (Ty Montgomery, 162 yards on 16 carries 2 TDs)

Time prior: 9/25/16 at DAL (Ezekiel Elliott, 140 yds on 30 carries)

Two 100-Yard Rushers in the Same Game

By BEARS: 11/10/85 vs. Detroit (Walter Payton - 105, Matt Suhey - 102)

By Opp.: 12/22/13 at Philadelphia (249 total; LeSean McCoy -133, Bryce Brown -115)

Time prior: 12/12/76 vs. Denver (Norris Weese - 120, Ottis Armstrong - 116)

Consecutive 100-Yard Rushing Games

By BEARS: 10/31/16 vs. MIN & 11/13/16 at TB (Jordan Howard, 153 vs. MIN; 100 at TB)

Time prior: 10/2/16 vs. DET & 10/9/16 at IND (Jordan Howard, 111 vs. DET; 118 at IND)

By Opp.: 12/1/13 at MIN & 12/9/13 vs. DAL (A. Peterson, MIN - 211; D. Murray, DAL - 146)

Time prior: 11/24/13 at STL & 12/1/13 at MIN (B. Cunningham, STL - 109; A. Peterson, MIN - 211)

Combined 200-Yards Rushing by Two Players (Non 200-Yard rusher, top 2 rushers)

By BEARS: 10/10/10 at Carolina (209 total; Matt Forte - 166 and Chester Taylor - 43)

By Opp.: 12/18/16 vs. GB (207 total; Ty Montgomery - 162, C.Michael - 45)

Time prior: 12/22/13 at Philadelphia (249 total; LeSean McCoy -133, Bryce Brown -115)

60 Team Rushing Attempts

By BEARS: 11/8/81 at Kansas City (61 for 201 yards, 0 TDs)

By Opp.: Never

50 Team Rushing Attempts

By BEARS: 9/25/88 at Green Bay (51 for 252 yards, 3 TDs) By Opp.: 10/30/88 at New England (54 for 185 yards, 0 TDs)

40 Team Rushing Attempts

By BEARS: 12/4/16 vs. SF (40 for 142 yards, 3 TDs)

Time prior: 12/6/15 vs. SF (42 for 170 yards, 2 TDs)

By Opp.: 9/25/16 at DAL (41 for 199, 3 TDs)

Time prior: 12/1/13 at MIN (40 for 246, 1 TD)

Individual 40 Rushing Attempts

By BEARS: 11/20/77 vs. Minnesota (Walter Payton, 40 for 275 yards, TD)

By Opp.: Never

Individual 30 Rushing Attempts

By BEARS: 12/4/16 vs. SF (Jordan Howard, 32 for 117 yards, 3 TDs)

Time prior: 12/23/07 vs. GB (Adrian Peterson, 30 for 102 yards, TD)

By Opp.: 9/25/16 at DAL (Ezekiel Elliott, 30 for 140 yards)

Time prior: 12/4/14 vs. DAL (DeMarco Murray, 32 for 179 yards, 1 TD)

Individual 20 Rushing Attempts

By BEARS: 10/31/16 vs. MIN (Jordan Howard, 26 for 153 yards, TD

Time prior: 10/2/16 vs. DET (Jordan Howard, 23 for 111 yards)

By Opp.: 11/20/16 at NYG (Rashad Jennings, 21 for 85 yards, TD)

Time prior:9/11/16 at HOU (Lamar Miller, 28 for 106 yards)

Rushing Play of 75-Plus Yards

By BEARS: 11/27/88 vs. Green Bay (Neal Anderson, 80-yard TD run) By Opp.: 11/4/12 at Tennessee (Chris Johnson, 80-yard TD run)

B-28

Rushing Play of 50-Plus Yards

By BEARS: 10/31/16 vs. MIN (J.Howard, 69-yard run)

Time prior: 10/9/16 at IND (J.Howard, 57-yard run)

By Opp.: 12/24/16 vs. WAS (M.Brown, 61-yard TD run)

Time prior: 12/18/16 vs. GB (T.Montgomery, 61-yard run)

Rushing Play of 25-Plus Yards

By BEARS: 12/11/16 at DET (Jordan Howard, 31-yard run)

Time prior: 12/4/16 vs. SF (Jordan Howard, 25-yard run)

By Opp.: 12/24/16 vs. WAS (M.Brown, 61-yard TD run)

Time prior: 12/18/16 vs. GB (T.Montgomery, 61-yard run)

3-Plus Rushing Touchdowns by Team

By BEARS: 12/4/16 at SF (3, J.Howard - 3)

Time prior: 10/20/13 at Washington (3, M. Forte - 3)

By Opp.: 12/24/16 vs. WAS (4, K.Cousins - 2, M.Brown - 1, C.Thompson - 1)

Time prior: 12/18/16 vs. GB (3, T.Montgomery - 2, C.Michael - 1)

3-Plus Rushing Touchdowns by Individual

By BEARS: 12/4/16 at SF (Jordan Howard, 3)

Time prior: 10/20/13 at Washington (Matt Forte, 3)

By Opp.: 10/20/13 at Washington (Roy Helu, 3)

Time prior: 10/14/07 vs. Minnesota (Adrian Peterson, 3)

2-Plus Rushing Touchdowns by Individual

By BEARS: 12/4/16 at SF (J.Howard, 3)

Time prior to that: 10/12/14 at Atlanta (M.Forte, 2)

By Opp.: 12/24/16 vs. WAS (K.Cousins, 2)

Time prior: 12/18/16 vs. GB (T.Montgomery, 2)

400 Gross Yards Passing by Team

By BEARS: 11/14/99 vs. Minnesota (422; 34 of 48, 3 TDs, INT) By Opp.: 10/18/15 at Detroit (405; 27 of 42, 4 TDs, 1 INT)

Time prior: 9/22/13 at Pittsburgh (406; 26 of 41, 2 TDs, 2 INTs)

300 Gross Yards Passing by Team

By BEARS: 12/24/16 vs. WAS (323; 40 of 24, 2 TDs, 5 INTs)

Time prior: 12/18/16 vs. GB (362; 30 of 43, 2 TDs, 3 INTs)

By Opp.: 11/13/16 at TB (312; 23 of 33, 2 TDs, 1 INT)

Time prior: 10/20/16 at GB (326; 39 of 56, 3 TDs, 0 INTs)

400 Yards Passing by Individual

By BEARS: 11/14/99 vs. Minnesota (Jim Miller - 422; 34 of 48, 3 TDs, INT)

By Opp.: 10/18/15 at Detroit (Matthew Stafford - 405; 27 of 42, 4 TDs, 1 INT)

Time prior: 9/22/13 at Pittsburgh (Ben Roethlisberger - 406; 26 of 41, 2 TDs, 2 INTs)

300 Yards Passing by Individual

By BEARS: 12/24/16 vs. WAS (Matt Barkley - 323; 40 of 24, 2 TDs, 5 INTs)

Time prior: 12/18/16 vs. GB (Matt Barkley - 362; 30 of 43, 2 TDs, 3 INTs)

By Opp.: 11/13/16 at TB (Jameis Winston - 312; 23 of 33, 2 TDs, 1 INT)

Time prior: 10/20/16 at GB (Aaron Rodgers - 326; 39 of 56, 3 TDs, 0 INTs)

Consecutive 300 Yards Passing by Individual

By BEARS: 12/18/16 vs. GB, 12/24/16 vs. WAS (Matt Barkley - 362 vs. GB, 323 vs. WAS)

Time prior: 9/25/16 at DAL, 10/2/16 vs. DET, 10/9/16 at IND & 10/16/16 vs. JAX (Brian Hoyer - 317 at

DAL, 302 vs. DET, 397 at IND & 302 vs. JAX)

By Opp.: 11/23/14 vs. TB & 11/27/14 at DET (J. McCown 341 vs. TB, M. Stafford 390 at DET)

Time prior: 10/26/14 at NE & 11/9/14 at GB (T. Brady 354 at NE, A. Rodgers 314 at GB)

60-Plus Passing Attempts by Individual

By BEARS: 11/16/97 vs. NY Jets (Erik Kramer - 60; 32 of 60, 354 yards, 2 TDs, 3 INTs) By Opp.: 11/13/77 vs. Detroit (Matthew Stafford - 63; 33 of 63, 329 yards, 1 TD, 4 INTs)

50-Plus Passing Attempts by Individual

By BEARS: 11/27/16 vs. TEN (Matt Barkley - 54; 28 of 54, 316 yards, 3 TDs, 2 INTs)

Time prior: 11/12/09 at San Francisco (Jay Cutler - 52; 29 of 52, 307 yards, 0 TDs, 5 INTs)

By Opp.: 10/20/16 at GB (Aaron Rodgers - 56; 39 of 56, 326 yards, 3 TDs, 0 INTs)

Time prior: 11/13/11 vs. Detroit (Matthew Stafford - 63; 33 of 63, 329 yards, 1 TD, 4 INTs)

40-Plus Passing Attempts by Individual

By BEARS: 12/24/16 vs. WAS (Matt Barkley - 40; 24 of 40, 323 yards, 2 TDs, 5 INTs)

Time prior: 12/18/16 vs. GB (Matt Barkley - 43; 30 of 43, 362 yards, 2 TDs, 3 INTs)

By Opp.: 11/26/15 at Green Bay (Aaron Rodgers - 43; 22 of 43, 202, 1 TD, 1 INT)

Time prior: 11/9/15 at San Diego (Philip Rivers - 42; 26 of 42, 280, 1 TD, 0 INTs)

30-Plus Passing Completions by Individual

By BEARS: 12/18/16 vs. GB (Matt Barkley - 30, 30 of 43, 362 yards, 2 TDs, 3 INTs)

Time prior: 10/16/16 vs. JAX (Brian Hoyer - 30, 30 of 49, 302 yards, 0 TDs, 0 INTs)

By Opp.: 10/20/16 at GB (Aaron Rodgers - 39; 39 of 56, 326 yards, 3 TDs, 0 INTs)

Time prior: 11/27/14 at Detroit (Matthew Stafford - 34; 34 of 45, 390, 2 TDs, 0 INTs)

25-Plus Passing Completions by Individual

By BEARS: 12/18/16 vs. GB (Matt Barkley - 30, 30 of 43, 362 yards, 2 TDs, 3 INTs)

Time prior: 11/27/16 vs. TEN (Matt Barkley - 28; 28 of 54, 316 yards, 3 TDs, 2 INTs)

By Opp.: 1/3/16 vs. Detroit (Matthew Stafford - 28; 28 of 39, 298, 3 TDs, 0 INTs)

Time Prior: 11/9/15 at San Diego (Philip Rivers - 26; 26 of 42, 280, 1 TD, 0 INTs)

4-Or-More Passing Touchdowns by Individual

By BEARS: 9/14/14 at San Francisco (Jay Cutler - 4, 23 of 34, 176 yards, 4 TDs, 0 INTs)

Time prior: 12/9/13 vs. Dallas (Josh McCown - 4, 27 of 36, 348 yards, 4 TDs, 0 INTs)

By Opp.: 12/20/15 at Minnesota (Teddy Bridgewater - 4; 17 of 20, 231, 4 TDs, 0 INTs)

Time prior: 10/18/15 at Detroit (Matthew Stafford - 4; 27 of 42, 405, 4 TDs, 1 INT)

3-Or-More Passing Touchdowns by Individual

By BEARS: 11/27/16 vs. TEN (Matt Barkley - 3, 28 of 54, 316 yards, 3 TDs, 2 INTs)

Time prior: 11/15/15 at St. Louis (Jay Cutler - 3, 19 of 24, 258 yards, 3 TDs, 0 INTs)

By Opp.: 10/20/16 at GB (Aaron Rodgers - 3, 39 of 56, 326 yards, 3 TDs, 0 INTs)

Time prior: 1/3/16 vs. Detroit (Matthew Stafford - 3; 28 of 39, 405, 3 TDs, 0 INTs)

10-Or-More Receptions by Individual

By BEARS: 11/9/15 at San Diego (Alshon Jeffery, 10 receptions, 151 yards, 0 TDs)

Time prior: 11/1/15 vs. Minnesota (Alshon Jeffery, 10 receptions, 116 yards, 1 TD)

By Opp.: 10/20/16 at GB (Davante Adams - 13 receptions, 132 yards, 2 TDs; Randall Cobb - 11 recepitons,

95 yards, 1 TD; Ty Montgomery - 10 receptions, 66 yards, 0 TDs)

Time prior: 1/3/16 vs. Detroit (Calvin Johnson - 10, 10 receptions, 137 yards, 1 TD)

200-Plus Receiving Yards by Individual

By BEARS: 12/1/13 at Minnesota (Alshon Jeffery, 245 yards, 12 receptions 2 TDs)

Time prior: 10/6/13 vs. New Orleans (Alshon Jeffery, 218 yards, 10 receptions, 1 TD)

By Opp.: 12/17/00 at San Francisco (Terrell Owens, 283 yards, 20 receptions, 1 TD)

150-Plus Receiving Yards by Individual

By BEARS: 11/9/15 at San Diego (Alshon Jeffery, 151 yards, 10 receptions 0 TDs)

Time prior: 10/18/15 at Detroit (Alshon Jeffery, 166 yards, 6 receptions 1 TD)

By Opp.: 11/9/14 at Green Bay (Jordy Nelson, 152 yards, 6 receptions, 2 TDs)

Time prior to that: 12/29/13 vs. Green Bay (Jordy Nelson, 161 yards, 10 receptions, 0 TDs)

100-Plus Receiving Yards by Indivdual

By BEARS: 12/24/16 vs. WAS (Cameron Meredith, 135 yards, 9 receptions)

Time prior: 12/18/16 vs. GB (Cameron Meredith, 104 yards, 9 receptions and Deonte Thompson,

110 yards, 8 receptions)

By Opp.: 12/24/16 vs. WAS (Desean Jackson, 114 yards, 5 receptions)

Time prior:12/18/16 vs. GB (Jordy Nelson, 124 yards, 7 receptions)

Two 100-Yard Receivers

By BEARS: 12/18/16 vs. GB (Cameron Meredith 104 yards and Deonte Thompson 110 yards)

Time prior: 11/15/15 at St. Louis (Jeremy Langford 109 yards and Zach Miller 107 yards)

By Opp.: 11/23/14 vs. Tampa Bay (Vincent Jackson 117 yards & Louis Murphy 113 yards)

Time prior: 10/26/14 at New England (Rob Gronkowski 149 yards & Brandon LaFell 124 yards)

Three 100-Yard Receivers

By BEARS: Never

By Opp.: 12/26/82 at L.A. Rams (George Farmer 183, Preston Dennard 122 & Wendell Tyler 102)

Consecutive 100 Yards Receiving by Individual

By BEARS: 12/18/16 vs. GB & 12/24/16 vs. WAS (C.Meredith 104 vs. GB; 135 vs. WAS)

Time prior: 10/9/16 at IND & 10/16/16 vs. JAX (C.Meredith 130 at IND; 113 vs. JAX)

By Opp.: 12/18/16 vs. GB & 12/24/16 vs. WAS (J.Nelson 124 vs. GB; D.Jackson 114 vs. WAS)

Time prior: 11/23/14 vs. TB & 11/27/14 at DET (V. Jackson 117 L. Murphy 113 vs. TB; C. Johnson 146

at DET)

Pass Play of 80-Plus Yards

By BEARS: 11/15/15 at St. Louis (Jay Cutler to Jeremy Langford, 83 yards, TD)

Time prior: 11/15/15 at St. Louis (Jay Cutler to Zach Miller, 87 yards, TD)

By Opp.: 11/30/08 at Minnesota (Gus Frerotte to Bernard Berrian, 99 yards, TD)

Pass Play of 60-Plus Yards

By BEARS: 10/2/16 vs. DET (Brian Hoyer to Eddie Royal 64 yards)

Time prior: 11/15/15 at STL (Jay Cutler to Jeremy Langford, 83 yards, TD)

By Opp.: 12/18/16 vs. GB (Aaron Rodgers to Jordy Nelson, 60 yards)

Time Prior: 12/6/15 vs. SF (Blaine Gabbert to Torrey Smith, 71 yards, TD)

Pass Play of 40-Plus Yards

By BEARS: 11/13/16 at TB (Jay Cutler to Cameron Meredith, 50 yards, TD)

Time prior: 9/19/16 vs. PHI (Jay Cutler to Alshon Jeffery, 49 yards)

By Opp.: 12/24/16 vs. WAS (Desean Jackson, 57 yards)

Time prior: 12/18/16 vs. GB (Aaron Rodgers to Jordy Nelson, 60 yards)

Offensive Lineman Caught a Pass

By BEARS:12/1/13 at Minnesota (Josh McCown to Kyle Long, -1 yard)

Time prior: 11/4/12 at Tennessee (Jay Cutler to Lance Louis, 4 yards)

By Opp.: 11/16/03 vs. St. Louis (Marc Bulger to Adam Timmerman, -7 yards)

Quarterback Caught a Pass

By Bears: 9/10/06 at Green Bay (Rex Grossman from Thomas Jones, -4 yards) By Opp.: 12/16/12 vs. Green Bay (Aaron Rodgers from Rodgers, -1 yards)

3-Plus Receiving Touchdowns by Team

By BEARS: 11/27/16 vs. TEN (3, Marquess Wilson - 1, Deonte Thompson - 1, Daniel Brown - 1)

Time prior: 11/15/15 at St. Louis (3, Zach Miller - 2, Jeremy Langford - 1)

By Opp.: 10/20/16 at GB (3, Davante Adams - 2, Randall Cobb - 1)

Time prior: 1/3/16 vs. Detroit (3, C. Johnson, E. Ebron and T. Wright - 1 each)

3-Plus Receiving Touchdowns by Individual

By BEARS: 9/14/14 at San Francisco (Brandon Marshall, 3)

Time prior: 11/4/12 at Tennessee (Brandon Marshall, 3)

By Opp.: 9/20/15 vs. Arizona (Larry Fitzgerald, 3)

Time prior: 10/26/14 at New England (Rob Gronkowski, 3)

2-Plus Receiving Touchdowns by Individual

By BEARS: 11/15/15 at St. Louis (Zach Miller, 2)

Time prior to that: 11/27/14 at Detroit (Alshon Jeffery, 2)

By Opp.: 10/20/16 at GB (Davante Adams, 2)

Time prior: 12/20/15 at Minnesota (Stefon Diggs, 2)

Offensive Lineman Scored a Touchdown

By BEARS:12/25/11 at Green Bay, Edwin Williams (fumble recovery in end zone)

By Opp.: 11/16/69 at Atlanta, Mal Snider (48-yard kickoff return)

DEFENSE

Held Opponent Under 150 Total Net Yards

By BEARS: 12/4/16 at SF (147 total; 141 rushing & 6 passing)

Time prior: 11/19/12 at San Francisco (143 total; 85 rushing & 58 passing)

By Opp.: 9/27/15 at Seattle (146 total; 98 rushing & 48 passing)

Time prior: 11/19/12 at San Francisco (143 total; 85 rushing & 58 passing)

Held Opponent Under 100 Total Net Yards

By BEARS: 11/26/78 vs. Tampa Bay (92 total; 99 rushing & -7 passing) By Opp.: 12/27/92 at Dallas (92 total; 28 rushing & 64 passing)

Held Opponent Under 50 Net Rushing Yards

By BEARS: 10/12/14 at Atlanta (42)

Time prior: 12/23/12 at Arizona (29)

By Opp.: 12/4/14 vs. Dallas (35)

Time prior: 11/27/14 at Detroit (13)

Held Opponent Under 25 Net Rushing Yards

By BEARS: 9/12/10 vs. Detroit (20) By Opp.: 11/27/14 at Detroit (13)

Time prior: 9/25/11 vs. Green Bay (13)

Held Opponent Under 100 Net Passing Yards

By BEARS: 12/4/16 vs. SF (6)

By Opp.: 9/27/15 at Seattle (48)

Time prior: 10/10/10 at Carolina (29)

Held Opponent Under 50 Net Passing Yards

By BEARS: 12/4/16 vs. SF (6)

Time prior: 11/13/05 vs. San Francisco (28)

By Opp.: 9/27/15 at Seattle (48)

Time prior: 10/10/10 at Carolina (29)

Held Opponent Under 100 Gross Passing Yards

By BEARS: 12/4/16 vs. SF (39)

Time prior: 12/9/12 at Minnesota (91)

By Opp.: 9/27/15 at Seattle (63)

Time prior: 10/10/10 at Carolina (51)

Held Opponent Under 50 Gross Passing Yards

By BEARS: 12/4/16 vs. SF (39)

Time prior: 11/13/05 vs. San Francisco (28)

By Opp.: 12/3/06 vs. Minnesota (34)

8-Plus Takeaways by Team

By BEARS: 9/2/84 vs. Tampa Bay (8; 6 INTs, 2 FRs; CHI 34-14) By Opp.: 10/11/98 at Arizona (8; 4 INTs, 4 FRs; ARZ 20-7)

7-Plus Takeaways by Team

By BEARS: 9/17/95 at Tampa Bay (7; 4 INTs, 3 FRs; CHI 25-6) By Opp.: 10/11/98 at Arizona (8; 4 INTs, 4 FRs; ARZ 20-7)

6-Plus Takeaways by Team

By BEARS: 11/13/11 vs. Detroit (6; 4 INTs, 2 FRs; CHI 37-13) By Opp.: 10/24/10 vs. Washington (6; 4 INTs, 2 FRs; WAS 17-14)

5-Plus Interceptions by Team

By BEARS: 10/01/12 at Dallas (5; CHI 34-18)

By Opp.: 12/24/16 vs. WAS (5; WAS 41-21)

Time prior: 11/12/09 at San Francisco (5; SF 10-6)

4-Plus Interceptions by Team

By BEARS: 10/01/12 at Dallas (5; CHI 34-18)
By Opp.: 12/24/16 vs. WAS (5; WAS 41-21)

Time prior: 9/13/12 at Green Bay (4; GB 23-10)

2-Plus Interceptions by Individual

By BEARS: 9/14/14 at SF (Kyle Fuller, 2)

Time prior: 12/15/13 at CLE (Zackary Bowman, 2)

By Opp.: 12/24/16 vs. WAS (J.Norman, 2; B.Breeland, 2)

Time prior: 12/18/16 vs. GB (H.Clinton-Dix, 2)

2-Plus Opponent Fumble Recoveries by Individual

By BEARS: 12/27/15 at Tampa Bay (John Timu, 2)

Time prior: 11/4/12 at Tennessee (Kelvin Hayden, 2)

By Opp.: Unknown

Intercepted Pass Returned for a Touchdown

By BEARS: 12/11/16 at DET (Cre'Von LeBlanc, 24 yards)

Time prior: 9/22/14 at N.Y. Jets (Ryan Mundy, 45 yards)

By Opp.: 11/13/16 at TB (Chris Conte, 20 yards)

Time prior: 12/6/15 vs. San Francisco (Jimmie Ward, 29 yards)

Opponent Fumble Returned for a Touchdown

By BEARS: 10/20/16 at GB (Leonard Floyd, recovered in end zone)

Time prior: 9/22/13 at Pittsburgh (Julius Peppers, 42 yards)

By Opp.: 10/11/15 at Kansas City (Ramik Wilson, recovered in end zone)

Time prior: 10/26/14 at New England (Rob Ninkovich, 15 yards)

Defensive Lineman Scored a Touchdown

By BEARS: 11/17/13 vs. Baltimore (David Bass, 24-yard interception return)

Time prior: 9/22/13 at Pittsburgh (Julius Peppers, 42-yard opponent fumble return)

By Opp.: 10/26/14 at New England (Rob Ninkovich, 15-yard fumble return)

Time prior: 11/24/13 at St. Louis (Robert Quinn, 31-yard fumble return)

Linebacker Scored a Touchdown

By BEARS: 10/20/16 at GB (Leonard Floyd, fumble recovered in end zone)

Time prior: 11/4/12 at Tennessee (Brian Urlacher 46-yard INT return)

By Opp.: 10/11/15 at Kansas City (Ramik Wilson, fumble recovered in end zone)

Time prior: 10/20/13 at Washington (Brian Orakpo, 29-yard INT return)

Defensive Back Scored a Touchdown

By BEARS: 12/11/16 at DET (Cre'Von LeBlanc, 24-yard INT return)

Time prior: 9/22/14 at N.Y. Jets (Ryan Mundy, 45-yard INT return)

By Opp.: 11/13/16 at NYG (Chris Conte, 20-yard INT return)

Time prior: 12/6/15 vs. San Francisco (Jimmie Ward, 29-yard INT return)

Safety

By Bears: 12/4/16 vs. SF (Leonard Floyd sacks Blaine Gabbert in end zone)

Time prior: 10/16/11 vs. Minnesota (Stephen Paea sacks Donovan McNabb in end zone)

By Opp.: 11/13/16 at TB (Jay Cutler fumble forced by Robert Ayers out of bounds in end zone)

Time prior: 12/22/13 at Philadelphia (Matt Forte tackled in end zone by Cedric Thornton)

8-Plus Sacks by Team

By BEARS: 11/20/05 vs. Carolina (8; CHI 13-3) By Opp.: 10/3/10 at N.Y. Giants (10; NYG 17-3)

7-Plus Sacks by Team

By BEARS: 11/20/05 vs. Carolina (8; CHI 13-3) 12/15/14 vs. New Orleans (7; NO 31-15) By Opp.:

Time prior: 9/13/12 at Green Bay (7; GB 23-10)

3-Plus Sacks by Individual

By BEARS: 10/9/16 at IND (Willie Young, 3)

Time prior: 10/19/14 vs. Miami (Jeremiah Ratliff, 3.5)

12/15/14 vs. New Orleans (David Hawthorne, 3) By Opp.:

Time prior: 12/22/13 at Philadelphia (Trent Cole, 3)

2-Plus Sacks by Individual

By BEARS: 12/18/16 vs. GB (Pernell McPhee, 2)

Time prior: 12/4/16 vs. SF (Akiem Hicks, 2 & Leonard Floyd, 2)

11/20/16 at NYG (Jason Pierre-Paul, 2.5) By Opp.:

Time prior: 9/11/2016 at Houston (Whitney Mercilus, 2)

SPECIAL TEAMS

Blocked Extra Point

By BEARS: 12/6/15 vs. San Francisco (Eddie Goldman, Phil Dawson was the kicker)

Time prior: 11/7/10 at Buffalo (Israel Idonije, Rian Lindell was the kicker)

By Opp.: 10/4/15 vs. Oakland (Denico Autry, Robbie Gould was the kicker)

Time prior: 12/4/14 vs. Dallas (B. Church, Jay Feely was the kicker)

Blocked Field Goal

By BEARS: 10/20/16 at GB (Akiem Hicks blocks Mason Crosby's 31-yard attempt)

Time prior: 10/11/15 at KC (Pernell McPhee blocks Cairo Santos' 27-yard attempt)

12/24/16 vs. WAS (Preston Smith blocks Connor Barth's 22-yard attempt) By Opp.:

Time prior: 12/23/12 at ARI (Adrian Wilson blocks Olindo Mare's 20-yard attempt)

Blocked Field Goal for TD

By BEARS: 10/1/78 vs. Oakland (Mike Spivey 71-yard return; blocked by Virgil Livers) 12/23/12 at Arizona (Justin Bethel 82-yard return; blocked by Adrian Wilson) By Opp.:

Blocked Punt

By BEARS: 11/4/12 at Tennessee (Sherrick McManis blocks Brett Kern's punt) 12/27/15 at Tampa Bay (Jeremiah George blocks Pat O'Donnell's punt) By Opp.:

Time prior: 9/14/14 at San Francisco (Aaron Lynch blocks Pat O'Donnell's punt)

Blocked Punt for TD

By BEARS: 11/4/12 at Tennessee (Corey Wootton 5-yard return; blocked by Sherrick McManis) 9/14/87 vs. N.Y. Giants (Tom Flynn recovered in end zone; blocked by Eric Howard)

Fake Field Goal for TD

By BEARS: 12/1/02 at GB (Brad Maynard 12-yard pass to Dustin Lyman) 9/13/12 at GB (Tim Masthay 27-yard pass to Tom Crabtree)

Missed Extra Point (kick not blocked)

By BEARS: 11/20/16 at NYG (Connor Barth, wide right)

Time prior: 12/11/05 at Pittsburgh (Robbie Gould, wide left)

11/20/16 at NYG (Robbie Gould, hit left upright & Robbie Gould, wide left) By Opp.:

Time prior: 10/21/16 at GB (Mason Crosby, wide right)

Missed Field Goal Returned

By BEARS: 11/12/06 at N.Y. Giants (Devin Hester, 108 yard TD)

11/8/09 vs. Arizona (Antrel Rolle, 59 yards) By Opp.:

Muff Recovered for TD

By BEARS: 10/19/08 vs. Minnesota (Zackary Bowman, muffed punt recovered in end zone)

By Opp.: Never

Punt Returned for TD

By BEARS: 9/19/16 vs. Philadelphia (Eddie Royal, 65 yards)

Time prior:10/20/13 at Washington (Devin Hester, 81 yards)

By Opp.: 10/2/16 vs. DET (A.Roberts, 85 yards)

Time prior: 11/1/15 vs. Minnesota (M. Sherels, 65 yards)

100 or More Punt Return Yards by Individual

By BEARS: 11/13/11 vs. Detroit (Devin Hester, 122 yards, TD on 3 returns)

Time prior: 10/15/07 vs. Minnesota (Devin Hester, 108 yards, TD on 4 returns)

By Opp.: 10/2/16 vs. DET (A.Roberts, 100 yards, TD on 2 returns)

Time prior: 12/21/97 at Tampa Bay (Karl Williams, 116 yards, TD on 6 returns)

Kickoff Returned for TD

By BEARS: 11/9/14 at Green Bay (Chris Williams, 101 yards)

Time prior: 10/16/11 vs. Minnesota (Devin Hester, 98 yards)

By Opp.: 9/27/15 at Seattle (Tyler Lockett, 105 yards)

Time prior: 9/20/15 vs. Arizona (David Johnson, 108 yards)

150 or More Kickoff Return Yards by Individual

By BEARS: 12/20/15 at Minnesota (Deonte Thompson, 153 yards on 5 returns)

Time prior: 11/9/14 at Green Bay (Chris Williams, 288 yards on 10 returns)

By Opp.: 12/10/10 at Minnesota (Lorenzo Booker, 187 yards on 8 returns)

Time prior: 11/14/10 vs. Minnesota (Percy Harvin, 151 yards on 6 returns)

Recovered Own Onside Kick

By BEARS: 11/27/16 vs. TEN (Adrian Amos recovered Connor Barth kick)

Time prior: 12/20/15 at Minnesota (Sherrick McManis recovered Robbie Gould kick)

By Opp.: 12/4/13 at Green Bay (Jamari Lattimore recovered Mason Crosby kick)

11/7/04 at N.Y. Giants (Jack Brewer recovered Steve Christie kick)

5 or more Field Goals Made

By BEARS: 10/20/68 at Philadelphia (Mac Percival, 5 of 5)

By Opp.: 10/9/16 at IND (Adam Vinatieri, 5 of 5)

Time prior: 10/28/12 vs. Carolina (Justin Medlock, 5 of 5)

4 or more Field Goals Made

By BEARS: 12/27/15 at Tampa Bay (Robbie Gould, 4 of 4)

Time prior: 10/18/15 at Detroit (Robbie Gould, 4 of 4)

By Opp.: 9/27/15 at Seattle (Steven Hauschka, 4 for 4)

Time prior: 9/22/15 at N.Y. Jets (Nick Folk, 4 for 4)

3 or more Field Goals Made

By BEARS: 10/16/16 vs. JAX (Connor Barth 3 of 3)

Time prior: 10/9/16 at IND (Connor Barth 3 of 4)

By Opp.: 12/18/16 vs. GB (Mason Crosby, 3 of 3)

Time prior: 9/19/16 vs. PHI (Caleb Sturgis, 3 of 3)

FG Made of 50-or-More Yards

By BEARS: 11/13/16 at TB (Connor Barth, 54 yards)

Time prior: 12/27/15 at Tampa Bay (Robbie Gould, 50 yards)

By Opp.: 12/11/16 at DET (Matt Prater, 54 yards)

Time prior: 10/9/16 at IND (Adam Vinatieri, 54 & 53 yards)

CAREER COACH	HING RECORDS	S		
		Overall	Regular	Post-season
	Years	W-L-T (Pct.)	W-L-T	W-L
1. George Halas	1920-29; 33-42;	324-151-31 (.682)	318-148-31	6-3
2. Mike Ditka	1982-92	112-68-0 (.622)	106-62-0	6-6
3. Lovie Smith	2004-12	84-66-0 (.560)	81-63-0	3-3
4. Dave Wannstedt	1993-98	41-57-0 (.418)	40-56-0	1-1
5. Dick Jauron	1999-2003	35-46-0 (.432)	35-45-0	0-1
6. Neill Armstrong	1978-81	30-35-0 (.462)	30-34-0	0-1
7. Ralph Jones	1930-32	24-10-7 (.706)	24-10-7	None
8. Heartley "Hunk" Anderson/				
Luke Johnsos (co-coaches)		,		
9. Jack Pardee	1975-77	20-23-0 (.465)	20-22-0	0-1
10. Jim Dooley	1968-71	20-36-0 (.357)	20-36-0	None
11. John "Paddy" Driscoll	1956-57	14-10-1 (.583)	14-9-1	0-1
12. Marc Trestman	2013-14	13-19-0 (.406)	13-19-0	None
13. Abe Gibron				
14. John Fox				
TOTALS		761-585-42 (.548)		

	CAREER SCORIN	IG							
		Years	Ru	Rec	Ret	PAT	FG	2pts	Pts
1.	Robbie Gould (k)	2005-15	0	0	0	379/383	276/323	0	1,207
2.	Kevin Butler (k)	1985-95	0	0	0	387/397	243/332	0	1,116
3.		1975-87	110	15	0	0	0	0	750
4.	Bob Thomas (k)	1975-84	0	0	0	245/268	128/205	0	629
5.	George Blanda (k-qb)	1949-58	5	0	0	247/250	88/201	0	541
6.	Paul Edinger (k)	2000-04	0	0	0	133/133	110/146	0	463
7.	Mac Percival (k) Neal Anderson (rb)	1967-73	0	0	0	159/162	99/182	0	456
8.	Neal Anderson (rb)	1986-93	51	20	0	0	0	0	426
9.	Matt Forté	2008-15	45	19	0	0/0	0/0	6	396
10.	Roger Leclerc (k)	1960-66	0	0	0	152/158	75/146	0	377
11	.lack Manders (fh-lh-hh-dh-k)	1933-40	11	6	2	133/*	40/*	0	367
12.	Rick Casares (fb)	1955-64	49	10	0	0	0	0	354
13.	Gale Sayers (rb)	1965-71	39	9	8	0	0	0	336
14	Ken Kayanaugh (e) 194	10-41 45-50	0	50	2	1/1	0	0	313
15.	Johnny Lujack (qb-k) Jeff Jaeger (k)	1948-51	21	0	0	130/136	4/9	0	268
16.	Jeff Jaeger (k)	1996-99	0	0	0	77/78	63/83	0	266
17.	Joe Sternaman (qb-k) 192	22-25; 27-30	21	4	0	56/*	13/*	0	251
18.		1954-61	0	40	0	0	0	0	240
19.	George McAfee (hb-db) 194								
20.	Ray "Scooter" McLean (hb-db-l	k) 1940-47	6	21	3	45/54	0/1	0	225

^{*} figures not available

CAREER INT	ERCEPTIONS					
	Years	Int	Yards	Avg	TD	
1. Gary Fencik (s)	1976-87	38	483	12.7	1	
2. Richie Petitbon (s)	1959-68	37	643	17.4	3	
3. Charles Tillman (cb)	2003-14	36	675	18.8	8	
4. Donnell Woolford (cb)	1989-96	32	212	6.6	1	
5. Bennie McRae (cb)	1962-70	27	485	18.0	4	
6. Dave Whitsell (cb)	1961-66	26	397	15.3	2	
7. George McAfee (db)	1940-41; 45-50	25	350	14.0	1	
8. JC Caroline (db)	1956-65	24	405	16.9	2	
Doug Buffone (lb)	1966-79	24	211	8.8	0	
10. Roosevelt Taylor (s)	1961-69	23	414	18.0	3	
11. Brian Urlacher (lb)	2000-12	22	324	14.7	2	
Dick Butkus (lb)	1965-73	22	166	7.5	0	
Allan Ellis (cb)	1973-77; 79-80	22	185	8.4	1	
. ,			B-36			

B-36

-1-	ER	-1		

		Years	Att	Yards	Avg	TD
1.	Walter Payton	1975-87	3,838	16,726	4.4	110
2.	Matt Forté	2008-15	2,035	8,602	4.2	45
3.	Neal Anderson					
4.	Rick Casares (fb)	1955-64	1,386	5,657	4.1	49
5.	Gale Sayers	1965-71	991	4,956	5.0	39
6.	Thomas Jones					
7.	Anthony Thomas	2001-04	858	3,332	3.9	21
	Roland Harper (fb)					
9.	Willie Galimore	1957-63	670	2,985	4.5	26
10.	Matt Suhey (fb)	1980-89	829	2,946	3.6	20
	Ronnie Bull (hb/fb)					
12.	Bronko Nagurski (fb)	1930-37; 43	633	2,778	4.4	18
13.	Bobby Douglass (qb)	1969-75	373	2,470	6.6	20
14.	Ray Nolting	1936-43	508	2,285	4.5	16
15.	Raymont Harris	1994-97	592	2,245	3.8	15
16.	George Gulyanics	1947-52	609	2,081	4.1	19
17.	Brad Muster (fb)	1988-92	455	2,014	4.4	20
18.	James Allen	1998-2001	515	1,978	3.8	4
19.	Gary Famiglietti	1938-45	505	1,927	3.8	20
20.	Beattie Feathers	1934-37	320	1,846	5.8	14
21.		1939-43; 46-47	368	1,753	4.8	20
22.	George McAfee	1940-41; 45-50	341	1,685	4.9	22
23.	Rashaan Salaam	1995-97	470	1,682	3.6	13
24.	Jim Harbaugh (qb)	1987-93	296	1,609	5.4	15
	Cedric Benson					

CAREER PAS	SSING									
(400+ Attempts)	Years	Att	Cmp	Cmp%	Yards	Y/Att	TD	TD%	Int	Int% Rating
1. Jay Cutler	2009-16	.3,271 .	. 2,020	61.8	23,443.	7.17	154	4.7	109	3.385.2
2. Erik Kramer	1994-98	1,557	913	58.6	10,582 .	6.80	63	4.0	45	2.9 80.7
3. Jim McMahon	1982-88	1,513	874	57.8	11,203 .	7.37	67	4.4	56	3.7 80.4
4. Jim Miller	1999-2002	965	565	58.5	5,867 .	6.08	34	3.5	26	2.7 76.7
5. Shane Matthews	1993-96; 99-01	599	366	61.1	3,461.	5.78	19	3.2	18	3.0 75.1
6. Sid Luckman	1939-50	1,744	904	51.8	14,686 .	8.42	137	7.9	132	7.6 75.0
7. Jim Harbaugh	1987-93	1,759	1,023	58.1	11,567 .	6.58	50	2.8	56	3.2 74.2
8. Bill Wade	1961-66	1,407	767	54.5	9,958 .	7.08	68	4.8	66	4.7 73.4
9. Rudy Bukich	1958-59; 62-68	878	474	54.0	6,254 .	7.12	46	5.2	45	5.1 72.8
10. Kyle Orton										
11. Rex Grossman	2003-08	962	521	54.2	6,164 .	6.41	33	3.4	35	3.6 70.1
12. Cade McNown	1999-2000	515	281	54.6	3,111 .	6.04	16	3.1	19	3.7 67.7
13. Johnny Lujack	1948-51	808	404	50.0	6,295 .	7.79	41	5.1	54	6.7 65.3
14. Mike Tomczak	1985-90	915	454	49.6	6,247 .	6.83	33	3.6	47	5.1 62.5
Ed Brown	1954-61	1,246	607	48.7	9,698 .	7.78	63	5.1	88	7.1 62.5

CAREER SACKS (SINCE 19	982)
	1/	0

		Sacks
1. Richard Dent	1983-93; 95	124.5
2. Steve McMichael	1982-93	92.5
3. Dan Hampton	1982-90	57.0
4. Alex Brown	2002-09	43.5
5. Trace Armstrong	1989-94	42.0
Adewale Ogunleye		
7. Brian Urlaher		
8. Jim Flanigan	1994-2000	40.5
9. Julius Peppers	2010-13	38.0
10. Otis Wilson		

CAREER FIELD GOALS Years FG FGA Pct. 1. Robbie Gould 2005-15 276 323 85.4 2. Kevin Butler 1985-95 243 332 73.2 3. Bob Thomas 1975-84 128 205 62.4 4. Paul Edinger 2000-04 110 146 75.3 5. Mac Percival 1967-73 99 182 54.4

	CAREER RECE	IVING					
				— YARDS –	_		
		Years	Yards	Receptions	Avg	TD	
1.	Johnny Morris (wr)	1958-67	5,059 .	356	14.2	31	
2.	Harlon Hill (wr)	1954-61	4,616 .	226	20.4	40	
3.	Alshon Jeffery (wr)	2012-16	4,539.	303	15.0	26	
4.	Walter Payton (rb)	1975-87	4,538 .	492	9.2	15	
5.	Mike Ditka (te)	1961-66	4,503.	316	14.3	34	
6.	Curtis Conway (wr)	1993-99	4,498 .	329	13.7	31	
7.	Matt Forté (rb)	2008-15	4,116 .	487	8.5	19	
8.	Marty Booker (wr)	1999-2003; 08	3,895.	329	11.8	25	
9.	Willie Gault (wr)	1983-87	3,650.	184	19.8	27	
10.	Ken Kavanaugh (e)	1940-41; 45-50	3,626 .	162	22.4	50	
11.	Dick Gordon (wr)	1965-71	3,550 .	238	14.9	35	
12.	Brandon Marshall (wr)	2012-14	3,524 .	279	12.5	31	
	James Scott (wr)						
	Jim Dooley (wr)1952						
15.	Jim Keane (e)	1946-51	3,031.	206	14.7	23	
	Wendell Davis (wr)						
	Dennis McKinnon (wr)						
18.	Bobby Engram (wr)	1996-2000	2,831 .	246	11.5	17	
	Bill McColl (e)						
	Devin Hester (wr)						
	Neal Anderson (rb)						
	Emery Moorehead (te)						
	Marcus Robinson (wr)						
	Desmond Clark (te)						
25.	Earl Bennett (wr)	2008-13	2,277 .	185	12.3	12	

			•	COLI IIC	,,,,	
		Years	Receptions	Yards	Avg	TD
1.	Walter Payton (rb)	1975-87.	492 .	4,538	9.2	15
	Matt Forté (rb)					
3.	Johnny Morris (wr)	1958-67.	356 .	5,059	14.2	31
	Marty Booker (wr)					
	Curtis Conway (wr)	1993-99.	329 .	4.498	13.7	31
6.	Mike Ditka (te)	1961-66.	316	4.503	14.3	34
	Alshon Jeffery (wr)					
	Neal Anderson (rb)					
	Brandon Marshall (wr)					
	Matt Suhey (fb)					
	Bobby Engram (wr)					
	Desmond Clark (te)					
	Dick Gordon (wr)					
	Harlon Hill (wr)					
15.	Devin Hester (wr)	2006-13.	217	2.807	12.9	14
	Jim Dooley (wr)195					
	Martellus Bennett (te)					
	Wendell Davis (wr)					
	Jim Keane (e)					
	Bill McColl (e)					
	Emery Moorehead (te)					
22.	Greg Olsen (te)	2007-10.	194	1.981	10.2	20
23.	Marcus Robinson (wr)	1998-2002	187	2.695	14.4	20
24.	Earl Bennett (wr)	2008-13.	185	2.277	12.3	11
	Willie Gault (wr)					

CAREER	KICKOFF	RETURNS
--------	---------	----------------

		Returns			
1. Devin Hester					
2. Glyn Milburn	1998-2001	192	4,596	23.9	2
3. Dennis Gentry	1982-92	192	4,353	22.7	3
4. Jerry Azumah					
5. Gale Sayers					
6. Danieal Manning					
7. Cecil Turner					
8. Ron Smith					
9. Brian Baschnagel					
10. Nate Lewis					
11. Charlie Bivins					
12. Johnny Knox					
13. Thomas Sanders					
14. Ahmad Merritt					
15. Rashied Davis					

CAREER PUNT RETURNS

	Years	Returns	Yards	Avg	TD
1. Devin Hester	2006-13	264	3,241	12.3 .	*13
2. George McAfee					
3. Dennis McKinnon	. 1983-85; 87-89	127	1,171	9.2 .	3
4. Jeff Fisher	1981-84	123	1,137	9.2 .	1
5. R.W. McQuarters	2000-04	93	983	10.6 .	2
6. Glyn Milburn	1998-2001	94	970	10.3 .	1
7. Johnny Morris	1958-67	104	893	8.6 .	1
8. Steve Schubert	1975-79	103	866	8.4 .	3
9. Virgil Livers	1975-79	86	738	8.6 .	0
10. Johnny Bailey					
11. J.R. Boone					
12. Ray "Scooter" McLean	1940-47	42	622	14.8 .	3
13. Leon Johnson	2001-02	56	543	9.7 .	0
14. Ron Smith					
15. Lew Barnes					
* NFL Record					

CAREER PUNTING

	Years			
1. George Gulyanics	1947-52	113	5,032	44.5
2. Patrick O'Donnell				
3. Adam Podlesh				
4. Todd Sauerbrun	1995-99	328	13,849	42.2
5. Bobby Joe Green	1962-73	833	35,057	42.1
6. Brad Maynard	2001-10	878	36,781	41.9
7. Fred "Curley" Morrison				
8. Bryan Wagner				
9. Maury Buford				
10 Ed Brown				

2016 CHICAGO BEARS



2016 BIO BITS & SUPPLEMENTAL BIOS



SAM ACHO

Ht: 6-3 **Age:** 27 Bears Season: 2 Acquired: Unrestricted free agent in 2015 (ARI)

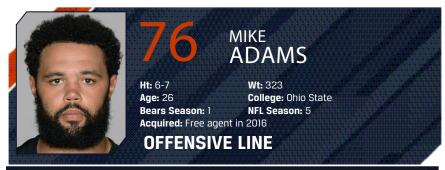
Wt: 260 College: Texas NFL Season: 6

LINEBACKER

2016 C	HICAG	O BEARS							
Date	W/L	Opp.	Tkls-S	Sk-YL	INT-Yds	PD	FF	FR	TFL
9/11	L	at HOU	1-1	0-0	0-0	0	0	0	0
9/19	L	PHI	3-2	1-3	0-0	0	0	0	0
9/25	L*	at DAL	4-3	0-0	0-0	0	0	0	1
10/2	W*	DET	1-1	0-0	0-0	0	0	0	0
10/9	L*	at IND	1-0	0-0	0-0	0	0	0	1
10/16	L*	JAC	3-3	0-0	0-0	0	0	0	1
10/20	L	at GB	3-1	0-0	0-0	1	0	0	0
10/31	W	MIN	1-0	0-0	0-0	0	0	0	0
11/13	L	at TB	2-1	0-0	0-0	0	0	0	0
11/20	L	at NYG	1-1	0-0	0-0	0	1	0	0
11/27	L*	TEN	2-1	0-0	0-0	0	0	0	0
12/4	W	SF	0-0	0-0	0-0	0	0	0	0
12/11	L	at DET	0-0	0-0	0-0	0	0	0	0
12/18	L	GB	0-0	0-0	0-0	0	0	0	0
12/24	L	WAS	1-1	0-0	0-0	0	0	0	0
1/1		at MIN							
Totals	1-4		23-15	1-3	0-0	1	1	0	3

				SA	AM A	CHO'S	NFL ST	ATIS	TICS								
REGULAR SEASON																	
				1	ľack l	es		- 1	nter	cep	tior	ıs	F	umbl	es	Mi	SC.
Year Team	GP	GS	Tot	S	Α	Sk	Yds	No	Yds	Lg	TD	PD	FF	FR	Yds	TFL	STT
2011 Arizona	16	10	36	30	6	7.0	50.0	0	0	-	0	2	4	1	1	5.0	7
2012 Arizona	16	16	45	32	13	4.0	18.0	2	2	2	0	3	2	0	0	6.0	3
2013 Arizona	3	2	3	3	0	1.0	9.0	0	0	-	0	0	1	1	0	1.0	2
2014 Arizona	16	4	28	21	7	1.0	15.0	1	3	3	0	3	0	0	0	4.0	3
2015 Chicago	15	7	60	31	29	0.0	0.0	0	0	-	0	1	1	1	0	3.0	8
2016 Chicago	15	5	23	15	8	1.0	3.0	0	0	-	0	1	1	0	0	3.0	3
Bears totals	30	12	82	46	37	1.0	3.0	0	0	-	0	2	2	1	0	6.0	11
NFL totals	81	44	195	132	63	14.0	95.0	3	5	3	0	10	9	3	1	22.0	24

	2016	Career	Playoff
Tackles	4, at DAL (9/25)	8, twice	7, at CAR (1/3/15)
Solos	3, twice	5, twice	2, at CAR (1/3/15)
Sacks	1, vs. PHI (9/19)	2, at STL (11/27/11)	1, at CAR (1/3/15)
Tackles for losses	1, three times	2, twice	None



MIKE ADAMS' NFL STATISTICS

GAMES PLAYED-STARTED - 42-20: 2012 PIT (10-6); 2013 PIT (15-10); 2014 PIT (16-4); 2016 CHI (12-1).





2016 C	HICAG	O BEARS	;										
Date	W/L	Opp.	Rush	Yds	Avg	Lg	TD	Rec	Yds	Avg	TD	Lg	
9/11	L	at HOU	J		NO	T WITH	TEAM						
9/19	L	PHI			NO	T WITH	TEAM						
9/25	L	at DAL			NO	T WITH	TEAM						
10/2	W	DET			NO	T WITH	TEAM						
10/9	L	at IND			NO	T WITH	TEAM						
10/16	L	JAC			NO	T WITH	TEAM						
10/20	L	at GB			NO	T WITH	TEAM						
10/31	W	MIN			NO	T WITH	TEAM						
11/13	L	at TB			NO	T WITH	TEAM						
11/20	L	at NYG	i		NO	T WITH	TEAM						
11/27	L	TEN			NO	T WITH	TEAM						
12/4	W	SF			NO	T WITH	TEAM						
12/11	L	at DET			PR	ACTICE	SQUAD						
12/18	L	GB			PR	ACTICE	SQUAD						
12/24	L	WAS	0	0	0.0	-	0	0	0	0.0	0	-	
1/1		at MIN											
Totals	0-0		0	0	0.0	-	0	0	0	0.0	0	-	

					BRALON AD	DISON'S N	FL STAT	ISTICS					
REGUL	AR SEASON												
Year	Team	GP-GS	Rush	Yds	Avg	Lg	TD	Rec	Yds	Avg	Lg	TD	STT
2016	Chicago	1-0	0	0	0.0	-	0	0	0	0.0	-	0	0

SEASUN / CAREER	/ PLAYUFF HIGHS		
	2016	Career	Playoff
Rushes	None	None	None
Rushing Yards	None	None	None
Longest Run	None	None	None
Rushing TDs	None	None	None
Receptions	None	None	None
Receiving Yards	None	None	None
Longest Reception	ı .None	None	None
Peceivna TDs	None	None	None



ADRIAN AMOS

Ht: 6-0 Wt: 214
Age: 23 College: Penn State
Bears Season: 2 NFL Season: 2

Acquired: 5th round of the 2015 draft (142nd overall)

DEFENSIVE BACK

2016 C	HICAG	O BEARS							
Date	W/L	Opp.	Tkls-S	Sk-YL	INT-Yds	PD	FF	FR	TFL
9/11	L*	at HOU	5-5	0-0	0-0	0	0	0	1
9/19	L*	PHI	2-2	0-0	0-0	0	0	0	0
9/25	L*	at DAL	3-3	0-0	0-0	0	0	1	0
10/2	W*	DET	6-5	0-0	0-0	1	0	0	0
10/9	L*	at IND	4-3	0-0	0-0	0	1	0	0
10/16	L*	JAC	3-3	0-0	0-0	1	0	0	0
10/20	L*	at GB	8-6	0-0	0-0	0	0	0	0
10/31	W*	MIN	5-5	0-0	0-0	0	0	0	0
11/13	L	at TB	4-4	0-0	0-0	0	0	0	0
11/20	L*	at NYG	6-4	0-0	0-0	1	0	0	0
11/27	L*	TEN	4-4	0-0	0-0	1	0	0	1
12/4	W	SF			INACTIVE				
12/11	L	at DET	3-2	0-0	0-0	0	0	0	0
12/18	W*	GB	5-5	0-0	0-0	0	0	0	0
12/24	L*	WAS	1-1	0-0	0-0	0	0	0	0
1/1		at MIN							
Totals	2-11		59-52	0-0	0-0	3	1	1	2

REGUI	LAR SEASON	ı																
					T	ackl	es		, 1	nter	cep	tior	ıs	Fι	ımbl	es	Mi	SC.
Year	Team	GP	GS	Tot	S	Α	Sk	Yds	No	Yds	Lg	TD	PD	FF	FR	Yds	TFL	STT
2015	Chicago						1.0			0							2.0	1
2016	Chicago	14	13	59	52	7	0	0	0	0	-	0	4	1	1	21	2.0	3
MEL 44	otals	20	28	126	109	17	1.0	7.0	0	0	_	n	Ω	1	1	21	4.0	2
NFL (C	Jiais	23	20	120	.00	• • •		7.0		•		٠	Ü	٠.	•	21	7.0	_
	ON / CAREEI							7.0									7.0	
			YOF				Care						yoff					
SEAS		R / PL/ 2016	YOF	HIGH	S		Care	er				Pla	yoff					
SEAS(ON / CAREEI	R / PL/ 2016 8, at	YOF! GB (1	HIGH	S		Care 6	er . Was (12/13	3/15).		Pla ;	yoff ne				7.0	
SEAS(ON / CAREEI	R / PL/ 2016 8, at 6, at	AYOFI GB (1 GB (1	F HIGH 0/20) 0/20)	S		Care e . 11, vs	er . Was (12/13	3/15). /15)		Pla ; Nor	yoff ne ne				7.0	
SEAS(Tackle Solos Tackle	ON / CAREEI	R / PL/ 2016 8, at6, at	GB (1	0/20)	S		Care e . 11, vs . 9, vs .	er . WAS (WAS (12/13 12/13	3/15). /15)		Pla Nor Nor Nor	yoff ne ne ne			21	7.0	



58 JONATHAN ANDERSON

Ht: 6-1 Wt: 235
Age: 24 College: TCU
Bears Season: 2 NFL Season: 2
Acquired: Undrafted free agent in 2015

LINEBACKER


2016 C	HICAG	O BEARS							
Date	W/L	Opp.	Tkls-S	Sk-YL	INT-Yds	PD	FF	FR	TFL
9/11	L	at HOU	0-0	0-0	0-0	0	0	0	0
9/19	L	PHI	0-0	0-0	0-0	0	0	0	0
9/25	L	at DAL	2-1	0-0	0-0	0	0	0	0
10/2	W	DET	P	RACTICE	SQUAD				
10/9	L	at IND	P	RACTICE	SQUAD				
10/16	L	JAC	P	RACTICE	SQUAD				
10/20	L	at GB	P	RACTICE	SQUAD				
10/31	W	MIN	P	RACTICE	SQUAD				
11/13	L	at TB	P	RACTICE	SQUAD				
11/20	L	at NYG	P	RACTICE	SQUAD				
11/27	L	TEN	0-0	0-0	0-0	0	0	0	0
12/4	W	SF	0-0	0-0	0-0	0	0	0	0
12/11	L	at DET	0-0	0-0	0-0	0	0	0	0
12/18	L	GB	0-0	0-0	0-0	0	0	0	0
12/24	L	WAS	11	NACTIVE					
1/1		at MIN							
Totals	0-0		2-1	0-0	0-0	0	0	0	0

REGULAR SEASON																										
					1	ackl	es		, 1	Inter	cep	tion	S	Fι	ımbl	es	Mi	SC.								
Year	Team	GP	GS	Tot	S	Α	Sk	Yds	No	Yds	Lg	TD	PD	FF	FR	Yds	TFL	STT								
2015	Chicago	11	3	34	30	4	0.0	0.0	1	0	Ō	0	2	0	0	0	1.0	3								
2016	Chicago	7	0	2	1	1	0.0	0.0	0	0	0	0	0			0	0	6								
2016 Chicago 7 0 2 1 1 0.0 0.0 0 0 0 0 0 0 0 0 6 NFL totals 18 3 36 31 5 0.0 0.0 1 0 0 0 2 0 0 0 1.0 9																										
10 0 0 0 0 0 0 0 0 0 0 0 0 0 0 0 0 0 0																										
SEASON / CAREER / PLAYOFF HIGHS																										
		2016 Career Playoff Tackles 2 at DAL (0/25) 12 at SD (10/0/15) None																								
Tacki	es		DAL ((9/25)	Tackles																					
		. 2, at		, ,				•		,			Solos													
Solos		. 2, at . 1, at [DAL (9/25)			. 11, at	SD (10/	9/15	ý		Non														



2016 (CHICAG	O BEARS											
Date	W/L	Opp.	Tkls-S	Sk-YL	INT-Yds	PD	FF	FR	TFL				
9/11	L	at HOU		N	IOT WITH TO	EAM							
9/19	L	PHI		N	IOT WITH TO	EAM							
9/25	L	at DAL		NOT WITH TEAM									
10/2	W	DET	NOT WITH TEAM										
10/9	L	at IND		N	IOT WITH TO	EAM							
10/16	L	JAC		N	IOT WITH TI	EAM							
10/20	L	at GB		N	IOT WITH TI	EAM							
10/31	W	MIN		N	IOT WITH TO	EAM							
11/13	L	at TB		N	IOT WITH TI	EAM							
11/20	L	at NYG		N	IOT WITH TI	EAM							
11/27	L	TEN		N	IOT WITH TI	EAM							
12/4	W	SF		N	IOT WITH TI	EAM							
12/11	L	at DET			INACTIVE								
12/18	L	GB			INACTIVE								
12/24	L*	WAS	1-0	0-0	0-0	1	0	0	0				
1/1		at MIN											
						_	_	_	_				

lotais	U-1		3-2	~ (J-U		U-U	U	U	U	U							
JOHNTHAN BANKS' NFL STATISTICS																		
REGULAR SEASON																		
				1		Tackl	es			Inter	cept	tior	ıs	, Fo	umbl	es	Mi	SC.
Year	Team	GP	GS	Tot	S	Α	Sk	Yds	No	Yds	Lg	TD	PD	FF	FR	Yds	TFL	STT
2013	Tamps Bay	16	16	55	49	6	0.0	0.0	3	33	18	0	5	0	0	0	1	0
2014	Tampa Bay	15	14	50	41	9	0.0	0.0	4	69	32	1	10	0	0	0	1	0
2015	Tamps Bay	14	7	25	19	6	0.0	0.0	0	0	-	0	1	0	0	0	0	0
2016	TOTAL	8	1	3	2	1	0.0	0.0	0	0	-	0	1	0	0	0	0	0
NFL to	otals	53	38	133	111	22	0.0	0.0	7	102	32	1	17	0	0	0	2	0
SEAS	ON / CAREER	/ PL	AYOF	F HIGH	IS													
		2016					Care	er				Pla	voff					
Tacki	es	2, vs	. JAC	(11/20	/16)*		. 8, vs.	ATL (1	1/9/1	4)		Nor	ie					
)																	
	es For Loss .			•	,			•		,								
	ceptions																	
	S																	
* Witl																		



MATT BARKLEY

Wt: 227 College: USC NFL Season: 4 **Ht:** 6-2 **Age:** 26 Bears Season: 1 Acquired: Aquired from waivers from ARI in 2016

QUARTERBACK

HICAGO	BEARS											
W/L	Opp.	Att	Cmp	Yds	Pct.	TD	INT	Lg	Sk/Lst	Rtg		
L	at HOU			D	ID NOT	PLAY						
L	PHI			D	ID NOT	PLAY						
L	at DAL			D	ID NOT	PLAY						
W	DET			D	ID NOT	PLAY						
L	at IND			D	ID NOT	PLAY						
L	JAC			D	ID NOT	PLAY						
L	at GB	15	6	81	40.0	0	2	26	1/10	18.3		
W	MIN			D	ID NOT	PLAY						
L	at TB			D	ID NOT	PLAY						
L	at NYG			D	ID NOT	PLAY						
L*	TEN	54	28	316	51.9	3	2	23	0/0	72.8		
W*	SF	18	11	192	61.1	0	0	31	1/8	97.5		
L*	at DET	32	20	212	62.5	1	0	31t	1/8	92.2		
L*	GB	43	30	362	69.8	2	3	34	1/8	81.7		
L*	WAS	40	24	323	58.9	2	5	37	1/5	62.8		
	at MIN											
1-4		202	119	1,486	58.9	8	12	37	5/39	70.3		
	W/L L L W L L W L L W* L L* U*	L at HOU L PHI L at DAL W DET L at IND L JAC L at GB W MIN L at TB L at NYG L* TEN W* SF L* at DET L* GB L* WAS at MIN	W/L Opp. Att L at HOU L PHI at DAL L W DET L L at IND L L at GB 15 W MIN L L at TB L L* TEN 54 W* SF 18 L* at DET 32 L* GB 43 L* WAS 40 at MIN at MIN	W/L Opp. Att Cmp L at HOU L PHI L at DAL W DET L at IND L at GB 15 6 W MIN L at TB L* TEN 54 28 W* SF 18 11 L* at DET 32 20 L* GB 43 30 L* WAS 40 24 at MIN	W/L Opp. Att Cmp Yds L at HOU C	W/L Opp. Att Cmp Yds Pct. L at HOU DID NOT DID NOT L at DAL DID NOT DID NOT W DET DID NOT DID NOT L at IND DID NOT DID NOT L at GB 15 6 81 40.0 W MIN DID NOT DID NOT L at TB DID NOT DID NOT L* TEN 54 28 316 51.9 W* SF 18 11 192 61.1 L* at DET 32 20 212 62.5 L* GB 43 30 362 69.8 L* WAS 40 24 323 58.9 at MIN At MIN At MIN At MIN At MIN At MIN At MIN At MIN	W/L Opp. Att Cmp Yds Pct. TD L at HOU DID NOT PLAY L PHI DID NOT PLAY L at DAL DID NOT PLAY W DID NOT PLAY L at IND DID NOT PLAY L at GB 15 6 81 40.0 0 W MIN DID NOT PLAY L at TB DID NOT PLAY L* at NYG DID NOT PLAY L* TEN 54 28 316 51.9 3 W* SF 18 11 192 61.1 0 L* at DET 32 20 212 62.5 1 L* GB 43 30 362 69.8 2 L* WAS 40 24 323 58.9 2 at MIN At MIN Britant Britant Britant Britant Britant Brita	W/L Opp. Att Cmp Yds Pct. TD INT L at HOU DID NOT PLAY DID NOT PLAY PLAY	W/L Opp. Att Cmp Yds Pct. TD INT Lg L at HOU Image: Control of the processing of the pro	W/L Opp. Att Cmp Yds Pct. TD INT Lg Sk/Lst L at HOU I DID NOT PLAY INT Lg Sk/Lst L PHI I DID NOT PLAY INT Lg INT INT Lg INT INT Lg INT INT Lg INT INT Lg INT Lg INT Lg INT Lg INT Lg INT Lg Lg INT Lg Lg INT Lg Lg INT Lg		

				MA	I I BAR	KLEY'S	NFLSIAI	15110	_S				
REGULAR SEASON													
Year	Team	GP-GS	Att	Cmp	Pct	Yds	Yds/Att	TD	Int	Lg	Sk-Yds	Rating	
2013	PHI	3-0	49	30	61.2	300	6.1	0	4	26	3-24	44.6	
2014	PHI	1-0	1	0	0.0	0	0.0	0	0	0	0-0	39.6	
2016	Chicago	6-5	202	119	58.9	1,486	7.4	8	12	37	5-39	70.3	
NFL total	S	10-5	252	149	59.1	1,786	7.1	8	16	37	8-63	65.0	
Record as Starter: 1-4 (.200). 2016 (1-4)													
ADDITION	AL STATS:	Fumbles	-Lost -	(6-2)	2013	(3-1), 2	016 (3-1).						

Year Team	Rush	Yds	Avg	Lg	TD
2013 PHI	2	-2	-1.0	-1	0
2014 PHI	3	0	0.0	0	0
2016 Chicago	7	2	0.3	5	0
NFI totals	12	Ω	0.0	5	Ω

	2016	Career	Playoff
Attempts	54, vs. TEN (11/27)	Same	None
Completions	30, vs. GB (12/18)	Same	None
Passing Yards	362, vs. GB (12/18)	Same	None
TD Passes	3, vs. TEN (11/27)	Same	None
Interceptions	5, vs. WAS (12/24)	Same	None
Longest Completion	137, vs. WAS (12/24).	Same	None



CONNOR BARTH

Ht: 5-11 Wt: 200
Age: 30 College: North Carolina
Bears Season: 3 NFL Season: 9
Acquired: Free agent in 2016 (NO)

KICKER

2016 CF	HICAGI	D REAKS				
Date	W/L	Орр.	PAT	FG	PTS	FGs (Missed)
9/11	L	at HOU	2-2	0-0	2	0
9/19	L	PHI	2-2	0-1	2	(31)
9/25	L	at DAL	2-2	1-1	5	34
10/2	W	DET	2-2	1-2	5	25, (50)
10/9	L	at IND	2-2	3-4	11	35, 49, (49), 24
10/16	L	JAC	1-1	3-3	10	36, 24, 32
10/20	L	at GB	1-1	1-1	4	39
10/31	W	MIN	2-2	2-2	8	30, 28
11/13	L	at TB	1-1	1-1	4	54
11/20	L	at NYG	1-2	1-2	4	40, (51)
11/27	L	TEN	3-3	0-0	3	
12/4	W	SF	3-3	1-1	6	45

5

3

9

38

26, 22

(22B)

1/1 at MIN


Totals 0-0 30-31 17-22 78

12/11 L at DET 2-2 1-1

12/18 L GB 3-3 2-2

12/24 L WAS 3-3 0-1

CONNOR BARTH'S NFL STATISTICS															
REGULAR SEASON															
Year Te	eam	GP	FG-F	GA	Pct	L	.g B	3lk	XP-	XPA	Pct	Blk	Poin	ts	
2008 Ka	ansas City	10	10-12		83.3	4	ŀ5	0	24-	24	100.0	0	í	54	
	ampa Bay		14-19		73.7		54	0	12-	. —	100.0	0		54	
	ampa Bay		23-2		82.1		3	0	36-		100.0	0)5	
	ampa Bay		26-2		92.9		5	0	23-		100.0	0		01	
	ampa Bay		28-3		34.8		57	0	39-		100.0	0		23	
	enver	5	15-16		93.8		0	0	15-		100.0	0		30	
	ampa Bay		23-2		82.1		3	0	25-		96.2	0		94	
	nicago	15	17-2	_	77.8		9	1	30-		95.7	0		81	
NFL Tota	IIS NAL STATS		156-1		83.9		5 7	1			99.0	0	_	72	rdo)
ADDITION	NAL STATS	Pull	itiliy -	- 210	וו /כ	yaru	S; 200) B ((1 101 4	io yait	15), 20	10 (1	101 3	3 ya	iius).
Year Te	eam		1-19	Po	et 2	20-29	Pct	: 3	30-39	Pct	40-4	49 P	ct	50+	Pct
2008 Ka	ansas City		0-0		-	6-6	100.0		3-4	75.0	1-	1 100	0.0	0-1	0.0
2009 Ta	ampa Bay		0-0		-	2-2	100.0		4-6	66.7	5-7	7 71	1.4	3-4	75.0
	ampa Bay		0-0		-		100.0	1	0-10	100.0	6-10	60			50.0
	ampa Bay		0-0		-		100.0		6-6		13-14				66.7
	ampa Bay		0-0		-		100.0		3-4		12-13				66.7
	enver		2-2	100.			100.0		5-5	100.0					100.0
	ampa Bay		0-0		-		100.0		8-8	100.0		5 50			60.0
	hicago		0-0			6-7	85.7		7-8	87.5		4 75			33.3
NFL Tota	ils		2-2	100.	0 4	15-46	97.	8	46-51	90.	2 46-	59 7	8.0	17-2	8 60.7
SFASON	/ CAREER	/ PI	ΔΥΩΕΕ	нівн	IS										
<u>OZMOOM</u>	, OMMEDIA	20				Ca	areer			Р	layoff				
FG Attem	npts	4, a	at IND	(10/9	9)			tin	nes				21/07)	
	is														
Longest	FG	54	, at TB	(11/1	3)	57	7, at DI	ΕN	(12/11/	['] 11) 4	9, vs.	SEA ((1/14/	07)	
	mpts														
Made PA	\Ts	3, v	vs. GB	(12/1	l8)	6,	four t	im	es	5	, vs. S	EA (1	/16/11)	
Points		11,	at IND	(10/9	9)	16	, two	tim	ıes	13	3, vs. 1	NO (1,	/21/0	7)	



DE'VANTE BAUSBY

Ht: 6-2 Wt: 190
Age: 23 College: Pittsburg State
Bears Season: 1 NFL Season: 1
Acquired: Waived free agent in 2015 (KC)

DEFENSIVE BACK

2016 C	HICAG	O BEARS														
Date	W/L	Opp.	Tkls-S	Sk-YL	INT-Yds	PD	FF	FR	TFL							
9/11	L	at HOU		Р	RACTICE SO	DAUÇ										
9/19	L	PHI		Р	RACTICE SO	DAUÇ										
9/25	L	at DAL		PRACTICE SQUAD												
10/2	W	DET		PRACTICE SQUAD												
10/9	L	at IND		PRACTICE SQUAD												
10/16	L	JAC		PRACTICE SQUAD												
10/20	L	at GB	8-7	0-0	0-0	0	0	0	0							
10/31	W	MIN	4-4 0-0 0-0 0 0													
11/13	L	at TB	0-0	0-0	0-0	0	0	0	0							
11/20	L	at NYG		N	OT WITH TE	EAM										
11/27	L	TEN			INACTIVE		<u> </u>									
12/4	W	SF			INACTIVE											
12/11	L	at DET			INACTIVE		1									
12/18		GB														
12/24		WAS														
1/1		at MIN														
Totals	0-0		12-11	0-0	0-0	0	0	0	0							

	DE'VANTE BAUSBY'S NFL STATISTICS																
REGUI	LAR SEASON																
				1		Tacki						ions		umbl			SC.
Year	Team		GS	Tot	S	Α	Sk	Yds	No	Yds	Lg	TO PD	FF	FR	Yds	TFL	STT
2016	Chicago	3	0	12	11	1	0	0	0	0	-	0 0	0	0	0	0.0	0
											1						
SEASO	SEASON / CAREER / PLAYOFF HIGHS																
		2016	i				Care	er			- 1	Playof	f	>			
Tackl	es	. 8, at	GB (1	0/20)			. Same	· · · · · · · · · · · · · · · · · · ·			1	None					
Solos		. 7, at.	GB (10/20)			. Same	· · · · · · · · · · · · · · · · · · ·			1	None					
Tackl	es For Loss		. Same				1	None	1								
Interd	Interceptions None						. Same				1	None					
Sacks				. Same				1	None								




43 JOIQUE BELL

Ht:5-11 Wt: 231
Age: 30 College: Wayne State
Bears Season: 1 NFL Season: 6
Acquired: Signed free agent in 2016

RUNNING BACK

2016 CHICAGO BEARS													
Date	W/L	Opp. F	≀ush	Yds	Avg			Rec	Yds	Avg	TD	Lg	
9/11 9/19	L L	at HOU PHI					H TEAM H TEAM						
9/25	Ĺ	at DAL					H TEAM						
10/2	W	DET	3	6	2.0	6	0	0	0	0.0	0	-	
10/9	L	at IND	0	0	0.0	0		0	0	0.0	0	-	
10/16	L	JAC	0	0	0.0	0	0	0	0	0.0	0	-	
10/20	L	at GB	0	0	0.0	0	0	0	0	0.0	0	-	
10/31 11/13		MIN at TB											
11/20		at NYG											
11/27		TEN											
12/4		SF											
12/11		at DET											
12/18 12/24		GB WAS											
1/1		at MIN					/						
Totals	0-0		3	6	2.0	6	0	0	0	0.0	0	-	
								- A					
										•			
											16		
												X	



JOSH BELLAMY

Ht: 6-0 Wt: 211
Age: 27 College: Louisville
Bears Season: 3 NFL Season: 2
Acquired: Waived free agent in 2014 (NO)

WIDE RECEIVER

2016 C	HICAG	O BEARS									
Date	W/L	Opp.	Rec	Yds	Avg	Lg	TD R	ush	Yds	TD	Lg
9/11	L	at HOU	0	0	-	-	0	0	0	0	-
9/19	L	PHI	0	0	-	-	0	0	0	0	-
9/25	L	at DAL	0	0	-	-	0	0	0	0	-
10/2	W	DET	0	0	-	-	0	0	0	0	-
10/9	L	at IND	1	14	14.0	14	0	0	0	0	-
10/16	L	JAC	0	0	-	-	0	1	7	0	7
10/20	L	at GB	2	32	16.0	25	0	0	0	0	-
10/31	W	MIN	1	4	4.0	4	0	0	0	0	-
11/13	L	at TB	0	0	-	-	0	0	0	0	-
11/20	L	at NYG	2	32	16.0	23	0	0	0	0	-
11/27	L	TEN	4	41	10.3	15	0	0	0	0	-
12/4	W*	SF	4	93	23.3	31	0	1	12	0	12
12/11	L*	at DET	3	45	15.0	23	0	0	0	0	-
12/18	L	GB	1	10	10.0	10t	1	0	0	0	-
12/24	L	WAS	1	11	11.0	11	0	0	0	0	-
1/1		at MIN									
Totals	1-1		19	282	14.8	31	1	2	19	0	12

					JOSH BELI	LAMY'S NFL	STATIS	TICS					
REGUL	AR SEASON												
Year	Team	GP-GS	Rec	Yds	Avg	Lg	TD	Rush	Yds	Avg	Lg	TD	STT
2012	Kansas City	3-0	0	0	_	-	0	0	0	-	-	0	0
2013	Washington	5-0	0	0	-	-	0	0	0	-	-	0	0
2014	Chicago	4-0	0	0	-	-	0	0	0	-	-	0	0
2015	Chicago	16-3	19	224	11.8	48t	2	0	0	-	-	0	10
2016	Chicago	15-2	19	282	14.8	31	0	2	19	9.5	12	0	4
Bears	totals	35-5	38	506	13.3	48t	3	2	19	9.5	12	0	14
NFL to	tals	43-5	38	506	13.3	48t	3	2	19	9.5	12	0	14
ADDIT	IONAL STATS: I	Kickoff Re	eturns - 6	for 113: 2012	2 KC (5 for 10	01); 2015 CH	H (1 for	12).					

JEAJUN / CAREER	/ PLATOFF HIGHS		
	2016	Career	Playoff
Receptions	4, vs. TEN (11/27)	. 6, at KC (10/11/15)	None
Receiving Yards	93, vs. SF (12/4)	. Same	None
Longest Reception	vs. SF (12/4)	. 48t, vs. ARI (9/20/15)	None
Receiving TDs	1, vs. GB (12/18)	. 1, three times	None



84 BEN BRAUNECKER

Ht: 6-4 Age: 22 Wt: 265 College: Harvard

Acquired: Free agent in 2016

TIGHT END

2016 C	HICAG	BEARS									
Date	W/L	Opp.	Rec	Yds	Avg	Lg	TD R	ush	Yds	TD	Lg
9/11	L	HOU	PF	RACTICE	SQUAD						
9/19	L	PHI	PF	RACTICE	SQUAD						
9/25	L	at DAL	PF	RACTICE	SQUAD						
10/2	W	DET	0	0	0.0	-	0	0	0	0	0
10/9	L	at IND	0	0	0.0	-	0	0	0	0	0
10/16	L	JAC	0	0	0.0	-	0	0	0	0	0
10/20	L*	at GB	0	0	0.0	-	0	0	0	0	0
10/31	W	MIN	1	8	8.0	8	0	0	0	0	0
11/13	L	at TB	0	0	0.0	-	0	0	0	0	0
11/20	L	at NYG	0	0	0.0	-	0	0	0	0	0
11/27	L	TEN	1	14	14.0	14	0	0	0	0	0
12/4	W	SF	0	0	0.0	-	0	0	0	0	0
12/11	L	at DET	0	0	0.0	-	0	0	0	0	0
12/18	L	GB	0	0	0.0	-	0	0	0	0	0
12/24	L*	WAS	2	19	9.5	12	0	0	0	0	0
1/1		at MIN									
Totals	0-2		4	41	10.3	14	0	0	0	0	0

BEN BRAUNECKER'S NFL STATISTICS

REGUL	AR SEASUN						
Year	Team	GP-GS	Rec	Yds	Avg	Lg	TD
2016	Chicago	12-2	4	41	10.3	14	0

ADDITIONAL STATS: Special Teams Tackles - 2016- 4

	2016	Career	Playoff
Receptions	2, vs. WAS (12/24)	. Same	None
Receiving Yards	19, vs. WAS (12/24)	. Same	None
Longest Reception	.14, vs. TEN (11/27)	. Same	None
Receivng TDs	None	. None	None



83

DANIEL BRAVERMAN

Ht: 5-10 Age: 22 Wt: 185

College: Western Michigan

Acquired: 7th round of the 2016 draft (230th overall)

WIDE RECEIVER

2016 CI	HICAGO	J BEARS									
Date	W/L	Opp.	Rec	Yds	Avg	Lg	TD R	ush	Yds	TD	Lg
9/11	L	HOU		PI	RACTICE	SQUA)				
9/19	L	PHI		PI	RACTICE	SQUA)				
9/25	L	at DAL		PI	RACTICE	SQUA)				
10/2	W	DET		PI	RACTICE	SQUA)				
10/9	L	at IND		PI	RACTICE	SQUA)				
10/16	L	JAC		PI	RACTICE	SQUA)				
10/20	L	at GB		PI	RACTICE	SQUA)				
10/31	W	MIN		PI	RACTICE	SQUA)				
11/13	L	at TB		PI	RACTICE	SQUA)				
11/20	L	at NYG		PI	RACTICE	SQUA)				
11/27	L	TEN		PI	RACTICE	SQUA)				
12/4	W	SF	0	0	0.0	-	0	0	0	0	-
12/11	L	at DET	0	0	0.0	-	0	0	0	0	-
12/18	L	GB	0	0	0.0	-	0	0	0	0	-
12/24	L	WAS		IN	IACTIVE						
1/1		at MIN									
Totals	0-0		0	0	0.0	0	0	0	0	0	0

					DANIEL BRAV	VERMAN'S I	NFL STA	FISTICS					
REGUL	REGULAR SEASON												
Year	Team	GP-GS	Rec	Yds	Avg	Lg	TD	Rush	Yds	Avg	Lg	TD	STT
2016	Chicago	3-0	0	0	0.0	0	0	0	0	0.0	0	0	0

	2016	Career	Playoff
Receptions	None	None	None
Receiving Yards	None	None	None
		None	
-		None	



85 DANIEL BROWN


Ht: 6-5 Wt: 243
Age: 24 College: James Madison
Bears Season: 1 NFL Seasons: 2
Acquired: Free agent in 2016

TIGHT END

2016 C	HICAG	D BEARS									
Date	W/L	Opp.	Rec	Yds	Avg	Lg	TD R	ush '	Yds	TD	Lg
9/11	L	HOU	NO	TIW TO	I TEAM						
9/19	L	PHI	NO	TO WITH	I TEAM						
9/25	L	at DAL	NO	TIW TO	I TEAM						
10/2	W	DET	NO	TIW TC	I TEAM						
10/9	L	at IND	W	ITH BAL							
10/16	L	JAC	W	ITH BAL							
10/20	L	at GB	NO	TIW TO	I TEAM						
10/31	W	MIN	IN	ACTIVE							
11/13	L	at TB	IN	ACTIVE							
11/20	L	at NYG	IN	ACTIVE							
11/27	L	TEN	3	24	8.0	9	1	0	0	0	-
12/4	W	SF	2	13	6.5	7	0	0	0	0	-
12/11	L*	at DET	6	42	7.0	11	0	0	0	0	-
12/18	L*	GB	1	8	8.0	8	0	0	0	0	-
12/24	L	WAS	2	19	9.5	10	0	0	0	0	-
1/1		at MIN									
Totals	0-2		14	106	7.6	11	1	0	0	0	-

Team **GP-GS** Rec Yds Avg Year Lg 10.7 31 2015 Balmtimore 6-1 6 64 0 2016 Chicago 5-2 14 106 7.3 11 1 NFL totals 11-3 20 170 31 8.5 1

	2016	Career	Playoff
Receptions	6, at DET (12/11)	Same	None
Receiving Yards	42, at DET (12/11)	47, vs. SEA (12/13/15)	None
Longest Reception	1.11, at DET (12/11)	31, vs. SEA (12/13/15)	None
Receivng TDs	1, vs. TEN (11/27)	Same	None



74 JONATHAN BULLARD

Ht: 6-3 Age: 22 Wt: 290 College: Florida

Acquired: 3rd round of the 2016 NFL draft (72nd overall)

DEFENSIVE LINE

2016 CHICAGO BEARS											
Date	W/L	Opp.	Tkls-S	Sk-YL	INT-Yds	PD	FF	FR	TFL		
9/11	L	at HOU	0-0	0-0	0-0	0	0	0	0		
9/19	L	PHI	1-1	0-0	0-0	0	0	0	0		
9/25	L	at DAL	2-2	0-0	0-0	0	0	0	0		
10/2	W	DET		D	ID NOT PLA	·Υ					
10/9	L	at IND	3-3	1-3	0-0	0	0	0	2		
10/16	L	JAC	1-1	0-0	0-0	0	0	0	0		
10/20	L	at GB	2-1	0-0	0-0	0	0	0	0		
10/31	W	MIN	2-2	0-0	0-0	0	0	0	0		
11/13	L*	at TB	1-1	0-0	0-0	0	0	0	0		
11/20	L	at NYG	1-0	0-0	0-0	0	0	0	0		
11/27	L	TEN	1-0	0-0	0-0	0	0	0	0		
12/4	W	SF			INACTIVE						
12/11	L	at DET	1-1	0-0	0-0	0	0	0	0		
12/18	L	GB	0-0	0-0	0-0	0	0	0	0		
12/24	L	WAS	2-2	0-0	0-0	0	0	0	1		
1/1		at MIN									
Totals	0-1		17-14	1-3	0-0	0	0	0	3		

JONATHAN BULLARD'S NFL STATISTICS																	
REGULAR SEASON																	
	Team Chicago			ı	1	Tackl	es		. 1	Inter	сер	tions	s , F	umb	les	Mi	SC.
Year	Team	GP	GS	Tot	S	Α	Sk	Yds	No	Yds	Lg	TD I	PD FF	FR	Yds	TFL	STT
2016	Chicago	13	1	17	14	3	1.0	3	0	0	0	0	0 0	0	0	3	0
SEASON / CAREER / PLAYOFF HIGHS																	
2016 Career Playoff																	
Tackle	es	. 3, at	IND (10/9)			. Same					None	е				
Tackles For Loss . 2, at IND (10/9)SameNone																	
Interceptions None																	
Sacks	3	. 1, at I	IND (1	0/9)			. Same					None	е				
	Sacks																



26 DEON BUSH

Ht: 6-0 Age: 22 Wt: 200 College: Miami (Fla.)

Acquired: 4th round of the 2016 draft (124th overall)

DEFENSIVE BACK

2016 CHICAGO BEARS											
Date	W/L	Opp.	Tkls-S	Sk-YL	INT-Yds	PD	FF	FR	TFL		
9/11	L	at HOU			INACTIVE						
9/19	L	PHI			INACTIVE						
9/25	L	at DAL	0-0	0-0	0-0	0	0	0	0		
10/2	W	DET			INACTIVE						
10/9	L	at IND			INACTIVE						
10/16	L	JAC	0-0	0-0	0-0	0	0	0	0		
10/20	L	at GB	0-0	0-0	0-0	0	0	0	0		
10/31	W	MIN	0-0	0-0	0-0	0	0	0	0		
11/13	L	at TB	1-1	0-0	0-0	0	0	0	0		
11/20	Γ*	at NYG	7-3	0-0	0-0	0	0	0	0		
11/27	Γ*	TEN	2-2	0-0	0-0	0	0	0	0		
12/4	W*	SF	2-2	0-0	0-0	0	0	0	0		
12/11	L*	at DET	2-2	0-0	0-0	0	0	0	0		
12/18	Γ*	GB	5-5	0-0	0-0	1	0	0	0		
12/24	L*	WAS	2-1	0-0	0-0	0	0	0	0		
1/1		at MIN									
Totals	1-5		21-16	0-0	0-0	1	0	0	0		

	DEON BUSH'S NFL STATISTICS																
REGULAR SEASON																	
				1		Tacki	es		1	Inter	сер	tions	, F	umbl	les	Mi	SC.
Year	Team	GP	GS	Tot	S	Α	Sk	Yds	No	Yds	Lg	TD PD	FF	FR	Yds	TFL	STT
2016	Team Chicago	11	6	21	16	5	0.0	0.0	0	0	-	0 1	0	0	0	0.0	1
SEASON / CAREER / PLAYOFF HIGHS																	
2016 Career Playoff																	
Tackle	es	7, at	NYG ((11/20)			. Same					None					
Solos		3, at	NYG	(11/20))		. Same	· · · · · · · · · · · ·				None					
Tackles For Loss . NoneNone																	
Interceptions None																	
Sacks	SacksNoneNone																
	Notic																



BRYCE CALLAHAN

Ht: 5-9 Wt: 191
Age: 24 College: Rice
Bears Season: 2 NFL Season: 2
Acquired: Undrafted free agent in 2015

DEFENSIVE BACK

2016 C	HICAG	O BEARS							
Date	W/L	Opp.	Tkls-S	Sk-YL	INT-Yds	PD	FF	FR	TFL
9/11	L*	at HOU	0-0	0-0	0-0	0	0	0	0
9/19	L*	PHI	1-1	0-0	0-0	1	0	0	0
9/25	L	at DAL			INACTIVE				
10/2	W*	DET	5-5	0-0	0-0	0	0	0	0
10/9	L*	at IND	6-5	0-0	0-0	1	0	0	0
10/16	L*	JAC	6-6	0-0	0-0	0	0	0	0
10/20	L*	at GB	1-1	0-0	0-0	0	0	0	0
10/31	W	MIN			INACTIVE				
11/13	L	at TB			INACTIVE				
11/20	L*	at NYG	5-5	0-0	0-0	1	0	0	0
11/27	L	TEN	3-3	0-0	0-0	0	0	0	0
12/4	W*	SF	0-0	0-0	0-0	0	0	0	0
12/11	L*	at DET	4-4	0-0	0-0	2	0	0	0
12/18	L	GB			INACTIVE				
12/24	L*	WAS	0-0	0-0	0-0	0	0	0	0
1/1		at MIN							
Totals	2-8		31-30	0-0	0-0	5	0	0	0

2-8		31-30) (J-U		0-0	5	U	U	U							
			[BRYCE	E CAI	LLAHA	N'S NF	L STA	TISTI	CS							
AR SEASON																	
				1	[ackl	es			Inter	cept	tion	ıs	, Fu	umbl	es	Mi	sc.
Team	GP	GS	Tot	S	Α	Sk	Yds	No	Yds	Lg	TD	PD	FF	FR	Yds	TFL	STT
Chicago	9	3	21	20	1	1.0	0.0	0	0	-	0	3	0	0	0	4.0	0
Chicago	11	10	31	30	1	0.0	0.0	0	0	-	0	5	0	0	0	0.0	1
tals															0	4.0	1
			'													'	
N / CAREER	? / PL/	AYOF	HIGH	IS													
	2016					Care	er			- 1	Play	yoff					
·s	. 6, tw	ice				. Same	·				Nor	ie					
s For Loss	. None		` 			. 1, fou	r times	S			Nor	ie					
eptions	. None					. None					Nor	ıe					
	AR SEASON Team Chicago Chicago tals N / CAREER	Team GP Chicago 9 Chicago 11 tals 20 N / CAREER / PLA 2016 es	AR SEASON Team GP GS Chicago 9 3 Chicago 11 10 tals 20 13 N / CAREER / PLAYOFF 2016 es 6, twice 6, vs. JAC es For Loss . None	AR SEASON Team	## SEASON Team	## BRYCE CAI ## AR SEASON Team	Same	Team GP GS Tot S A Sk Yds	## BRYCE CALLAHAN'S NFL STA ## SEASON Tackles	BRYCE CALLAHAN'S NFL STATISTICATION	Team GP GS Tot S A Sk Yds No Yds Lg	Section Sect	Second Second	Section Sect	Tackles	Tackles	Team GP GS Tot S A Sk Yds No Yds Lg TD PD FF FR Yds TFL



25 KA'DEEM CAREY

Ht: 5-10 Wt: 215
Age: 23 College: Arizona
Bears Season: 3 NFL Season: 3
Acquired: 4th round of the 2014 draft

RUNNING BACK

2016 C	2016 CHICAGO BEARS											
Date	W/L	Opp. R	≀ush	Yds	Avg	Lg	TD	Rec	Yds	Avg	TD	Lg
9/11	L	at HOU	1	4	4.0	4	0	0	0	0.0	0	-
9/19	L	PHI	2	3	1.5	2	0	1	3	3.0	0	-
9/25	L	at DAL			IN	ACTIVE						
10/2	W	DET			IN	ACTIVE						
10/9	L	at IND	1	2	2.0	2	0	1	15	15.0	0	15
10/16	L	JAC	9	50	5.6	16	0	0	0	0.0	0	0
10/20	L	at GB	10	48	4.8	24	0	1	9	9.0	0	9
10/31	W	MIN	2	3	1.5	2	0	0	0	0.0	0	-
11/13	L	at TB	2	-1	-0.5	1	0	1	16	16.0	0	16
11/20	L	at NYG	0	0	0.0	-	0	0	0	0.0	0	-
11/27	L	TEN	1	6	6.0	6	0	1	12	12.0	0	12
12/4	W	SF	2	8	4.0	4	0	0	0	0.0	0	-
12/11	L	at DET	1	2	2.0	2	0	0	0	0.0	0	-
12/18	L	GB	1	1	1.0	1	0	0	0	0.0	0	-
12/24	L	WAS			IN	ACTIVE						
1/1		at MIN										
Totals	0-0		32	126	3.9	24	0	5	55	11.0	0	16

KADEEM CAREY'S NFL STATISTICS													
REGULAR SEASON													
Year	Team	GP-GS	Rush	Yds	Avg	Lg	TD	Rec	Yds	Avg	Lg	TD	STT
2014	Chicago	14-0	36	158	4.4	15	0	5	57	11.4	18	0	0
2015	Chicago	11-1	43	159	3.7	11	2	3	19	6.3	11	1	1
2016	Chicago	12-0	32	126	3.9	24	0	5	55	11.0	15	0	0
NFL to	tals	37-1	111	443	4.0	24	2	13	131	10.1	18	1	1
ADDITIONAL STATS: Fumbles-Lost(1-1) 2015 (1-1). Kickoff Returns 3 for 60: 2015 CHI (2 for 38), 2016 CHI (1 for 22)													

	2016	Career	Playoff
Rushes	.10, at GB (10/20)	. 14, twice	. Same
Rushing Yards	.59, vs. JAC (10/16)	.72, vs. GB (9/28/14)	. Same
Longest Run	.24, at GB (10/20)	. Same	. Same
Rushing TDs	.None	. 1, twice	. None
Receptions	.1, three times	3, vs. NO (12/15/14)	. None
Receiving Yards	.15, at IND (10/9)	. 39, vs. NO (12/15/14)	. None
Longest Reception	.16, at TB (11/13)	. 18, vs. NO (12/15/14)	. None
Receivng TDs	.None	. 1, at TB (12/27/15)	. None



5 JAY CUTLER

Ht: 6-3 Wt: 231
Age: 33 College: Vanderbilt
Bears Season: 8 NFL Season: 11
Acquired: Trade with DEN in 2009

OUARTERBACK

2016 C		O BEARS													
9/11 9/19 9/25 10/2 10/9	W/L L* L* L W	Opp. at HOU PHI at DAL DET at IND	Att 29 17	Cmp 16 12	l l	Pct. 55.2 70.1 NACTIVE NACTIVE		1 1 1	Lg 54 49	Sk/Lst 5/31 3/15	Rtg 76.2 74.9				
10/16 10/20 10/31 11/13 11/20 11/27 12/4 12/11	L U* L* L* L	JAC at GB MIN at TB at NYG TEN SF at DET	31 30 30	20 16 17	252 182 252 II	NACTIVE 64.5 53.3 56.7 NACTIVE	1	0 2 1	34 50t 35	1/7 4/21 4/30	100.5 55.1 81.5				
12/11 12/18 12/24 1/1 Totals	1-4	GB WAS at MIN	137	81	1,059	59.1	4	5	54	17/104	78.1				
											?				
												~			
													7	n	

JAY CUTLER'S NFL STATISTICS **REGULAR SEASON** GP-GS Pct Yds Yds/Att TD Sk-Yds Rating Att Cmp Int Lg Year Team 13-85 2006 Denver 5-5 137 81 59.1 1,001 7.3 9 5 71t 88.5 16-16 27-153 2007 Denver 467 297 63.6 3,497 7.5 20 14 68t 88.1 2008 Denver 16-16 616 384 62.3 4,526 7.3 25 18 93t 11-69 86.0 2009 Chicago 16-16 555 336 60.5 3,666 6.6 27 26 71 35-204 76.8 Chicago 15-15 60.4 3,274 89t 52-352 2010 432 261 7.6 23 16 86.3 2011 Chicago 10-10 314 182 58.0 2,319 7.4 13 7 56t 23-159 85.7 Chicago 15-15 255 58.8 3,033 7.0 19 14 60t 38-250 2012 434 81.3 2013 Chicago 11-11 355 224 63.1 2,621 7.4 19 12 67 19-132 89.2 2014 Chicago 15-15 561 370 66.0 3,812 6.8 28 18 74 38-223 88.6 29-150 2015 Chicago 15-15 483 311 64.4 3,659 7.6 21 11 87t 92.3 Chicago 5-5 2016 137 59.1 1,059 7.7 54 17-104 78.1 81 4 5 102-102 3,271 2,020 61.8 23,443 7.2 154 109 89t 251-1,574 85.2 Bears totals **NFL** totals 139-139 4,491 2,782 61.9 32,467 7.2 208 146 93t 302-1,881 85.7 Record as Starter: 68-71 (48.9) - 2006 (2-3), 2007 (7-9), 2008 (8-8), 2009 (7-9), 2010 (10-5), 2011 (7-3); 2012 (10-5), 2013 (5-6), 2014 (5-10), 2015 (5-10), 2016 (1-4).

ADDITIONAL STATS: Fumbles-Lost -- (83-36): 2006 (8-2), 2007 (11-4), 2008 (5-2), 2009 (9-1), 2010 (10-6), 2011 (7-3), 2012 (8-4); 2013 (5-3); 2014 (5-10); 2015 (8-5); 2016 (5-2).

Year Team	Rush	Yds	Avg	Lg	TD
2006 Denver	12	18	1.5	9	0
2007 Denver	44	205	4.7	31	1
2008 Denver	57	200	3.5	18	2
2009 Chicago	40	173	4.3	30	1
2010 Chicago	50	232	4.6	25	1
2011 Chicago	18	55	3.1	12	1
2012 Chicago	41	233	5.7	24	0
2013 Chicago	23	118	5.1	18	0
2014 Chicago	39	191	4.9	25	2
2015 Chicago	38	201	5.3	26	1
2016 Chicago	5	24	5.8	12	0
Bears totals	254	1,227	4.8	30	6
NFL totals	367	1,650	4.5	31	9

	2016	Career	Playoff
Attempts	30, vs. MIN (10/31)	52, at SF (11/12/09)	. 28, vs. SEA (1/16/11)
Completions	20, vs. MIN (10/31)	36, vs. SD (9/14/08)	. 15, vs. SEA (1/16/11)
Passing Yards	252, vs. MIN (10/31)	447, at CLE (11/6/08)	. 274, vs. SEA (1/16/11)
TD Passes	1, at HOU (9/11)	4, six times	. 2, vs. SEA (1/16/11)
Interceptions	1, at HOU (9/11)	5, at SF (11/12/09)	. 1, vs. GB (1/16/11)
Longest Completion	54, at HOU (9/11)	93t, at CLE (11/6/08)	. 58t, vs. SEA (1/16/11)



CORNELIUS EDISON'S NFL STATISTICS

GAMES PLAYED-STARTED - 1-0: 2016 CHI (6-0)




DAVID FALES

Ht: 6-1 Wt: 212
Age: 25 College: San Jose State
Bears Season: 3 NFL Season: 2
Acquired: 6th round of the 2014 draft

QUARTERBACK

2016 C	HICAG	O BEARS									
Date	W/L	Opp.	Att	Cmp	Yds	Pct.	TD	INT	Lg	Sk/Lst	Rtg
9/11	L	at HOU			N	OT WITI	H TEA	M			
9/19	L	PHI			N	OT WITI	H TEA	M			
9/25	L	at DAL			N	OT WITI	H TEA	M			
10/2	W	DET			N	OT WITI	H TEA	M			
10/9	L	at IND			N	OT WITI	H TEA	M			
10/16	L	JAC			N	OT WITI	H TEA	M			
10/20	L	at GB			N	OT WITI	H TEA	M			
10/31	W	MIN			N	OT WITI	H TEA	M			
11/13	L	at TB			N	OT WITI	H TEA	M			
11/20	L	at NYG			N	OT WITI	H TEA	M			
11/27	L	TEN			D	ID NOT	PLAY				
12/4	W	SF			D	ID NOT	PLAY				
12/11	L	at DET			D	ID NOT	PLAY				
12/18	L	GB			D	ID NOT	PLAY				
12/24	L	WAS			D	ID NOT	PLAY				
1/1		at MIN									
Totals	0-0		0	0	0	0.0	0	0	0	0/0	0.0

	R SEASON											
Year	Team	GP-GS	Att	Cmp	Pct		Yds/Att		Int	Lg	Sk-Yds	Rating
2014	Chicago		0	0	0.0	0	0.0	0	0	0	0-0	0.0
2015	Chicago		0	0	0.0	0	0.0	0	0	0	0-0	0.0
2016	Chicago		0	0	0	0	0.0	0	0	0	0-0	0.0
NFL tota	als	0-0	0	0	0.0	0	0.0	0	0	0	0-0	0.0
Year Te	am Ru	sh Yds	Avq	Lg	TD							
2014 C	nicago (0 0	0.0	ō	0							
2016 C	nicago (0 0	0.0	0	0							
NFL tota	als (0 0	0.0	0	0							
CEACON	/ CAREER	/ DI AVOI	E UICI	ıc								
SEASUN	/ CAREER	2016	r niur	13	Caree	r			Pla	yoff		
Attemp	ts	None			None.					•		
Comple	tions	None			None.				No	ne		
	Yards	None			None.				No	ne		
Passing												
Passing TD Pass	otions	None			. None.							



94 LEONARD FLOYD

Ht: 6-4 Age: 23 Wt: 240 College: Georgia

Acquired: 1st round of the 2016 draft (9th overall)

LINEBACKER

2016 C	HICAG	O BEARS							
Date	W/L	Opp.	Tkls-S	Sk-YL	INT-Yds	PD	FF	FR	TFL
9/11	L*	at HOU	6-2	0.5-4.5	0-0	0	0	0	0
9/19	L*	PHI	2-2	0-0	0-0	0	0	0	0
9/25	L*	at DAL	5-4	0-0	0-0	0	0	0	0
10/2	W*	DET	0-0	0-0	0-0	0	0	0	0
10/9	L	at IND			INACTIVE				
10/16	L	JAC			INACTIVE				
10/20	L*	at GB	3-2	2-23	0-0	0	1	1	1
10/31	W*	MIN	2-2	1-5	0-0	0	0	0	1
11/13	L*	at TB	5-3	1.5-9	0-0	1	0	0	1
11/20	L*	at NYG	2-1	0-0	0-0	0	0	0	1
11/27	L	TEN			INACTIVE				
12/4	W*	SF	4-4	2-8	0-0	0	0	0	1
12/11	L*	at DET	3-2	0-0	0-0	1	0	0	1
12/18	L*	GB	0-0	0-0	0-0	0	0	0	0
12/24	L*	WAS	1-1	0-0	0-0	0	0	0	0
1/1		at MIN							
Totals	3-8		33-23	7-49.5	0-0	2	1	1	6

REGU	LAR SEASON																
				ı			es					tions					SC.
	Team	GP	GS	Tot	S	Α	Sk	Yds	No	Yds	Lg	TD PD	FF	FR	Yds	TFL	STT
2016	Chicago	12	12	33	23	10	7	49.5	0	0	-	0 2	1	1	0	6	0
SEAS	ON / CAREEI) / DI /	۱۷NFI	: нісн	S												
JLAU	ON / OAKEEI	2016		man	-		Care	er				Playoff					
Tacki	es	6, at	HOU	(9/11) .			. Same	·				-					
Solos	3	4, tw	ice				. Same	2				None					
Tackl	es For Loss	. 1, six	time	S			. Same	2				None					
Interd	ceptions	None					. Same	2				None					
	s																



50 JERRELL FREEMAN

Ht: 6-0 Wt: 236
Age: 30 College: Mary Hardin-Baylor
Bears Season: 1 NFL Season: 5
Acquired: Unrestricted free agent in 2016 (IND)

LINEBACKER

2016 C	HICAG	O BEARS							
Date	W/L	Opp.	Tkls-S	Sk-YL	INT-Yds	PD	FF	FR	TFL
9/11	L*	at HOU	17-9	0-0	0-0	0	0	0	1
9/19	L*	PHI	5-5	0-0	0-0	1	0	0	3
9/25	L*	at DAL	12-7	0-0	0-0	0	0	0	0
10/2	W*	DET	7-7	0-0	0-0	0	0	0	0
10/9	L*	at IND	7-5	0-0	0-0	0	0	0	0
10/16	L*	JAC	4-4	0-0	0-0	0	0	0	0
10/20	L*	at GB	13-10	0-0	0-0	0	0	0	0
10/31	W*	MIN	7-5	0-0	0-0	0	0	0	0
11/13	L*	at TB	9-9	0-0	0-0	0	0	0	2
11/20	L*	at NYG	10-8	0-0	0-0	1	0	0	0
11/27	L	TEN		S	USPENDED				
12/4	W	SF		S	USPENDED				
12/11	L	at DET		S	USPENDED				
12/18	L	GB		S	USPENDED				
12/24	L*	WAS	9-8	0-0	0-0	0	0	0	1
1/1		at MIN							
Totals	2-9		100-77	0-0	0-0	2	0	0	7

		- 8		JEKKE		CEIVIA	IN D INE	L 31 <i>F</i>	11131	IC3							
REGULAR SEASON																	
				•	Tackl	es			nter	cept	ior	າຣ	F	umbl	es	Mis	SC.
Year Team	GP	GS	Tot	S	Α	Sk	Yds	No	Yds	Lg	TD	PD	FF	FR	Yds	TFL	STT
2012 Indianapolis	16	16	145	90	55	2.0	17.0	1	4	4t	1	3	1	0	0	7.0	0
2013 Indianapolis	16	16	126	83	43	5.5	22.5	2	13	13	0	6	6	2	24	6.0	0
2014 Indianapolis	12	12	95	58	37	1.5	8.5	0	0	-	0	6	1	0	0	4.0	0
2015 Indianapolis	13	13	112	66	46	3.0	33.0	1	23	23t	1	2	0	1	0	4.0	0
2016 Chicago	11	11	100	77	23	0.0	0.0	0	0	0	0	2	0	0	0	7.0	0
NFI totals	72	72	578	374	204	12 N	81 N	4	4 0	23t	2	19	R	3	24	28 N	n

	2016	Career	Playoff
Tackles	. 17, at HOU (9/11)	. Same	15, vs. CIN (1/4/15)
Solos	. 10, at GB (10/20)	. 11, at TEN (10/28/12)	7, vs. CIN (1/4/15)
Sacks	. None	. 2, twice	1.5, vs. CIN (1/4/15)
Tackles for losses	. 3, vs. PHI (9/19)	. 3, twice	1, vs. KC (1/4/14)



KYLE FULLER

Ht: 5-11 Wt: 190
Age: 24 College: Virginia Tech
Bears Season: 3 NFL Season: 3
Acquired: 1st round of the 2014 draft

DEFENSIVE BACK

2016 CHICAGO BEARS

2010 (, MICAU	U DEAKS							
Date	W/L	Орр.	Tkls-S	Sk-YL	INT-Yds	PD	FF	FR	TFL
9/11	L	at HOU			INACTIVE				
9/19	L	PHI			INACTIVE				
9/25	L	at DAL			INACTIVE				
10/2	L	DET							
10/9		at IND							
10/16		JAC							
10/20		at GB							
10/31		MIN							
11/13		at TB							
11/20		at NYG							
11/27		TEN					A		
12/4		SF							
12/11		at DET				1			
12/18		GB							
12/24		WAS							
1/1		at MIN							
Totals	0-0		0-0	0-0	0-0	0	0	0	0

KYLE FULLER'S NFL STATISTICS

REGU	LAR SEASON																
				ı	1	[ackl	es			Inter	cept	ions	Fu	ımbl	es	Mi	SC.
Year	Team	GP	GS	Tot	S	Α	Sk	Yds	No	Yds	Lg	TD PD	FF	FR	Yds	TFL	STT
2014	Chicago	16	14	73	54	19	0.0	0.0	4	81	31	0 9	3	0	0	3.0	2
2015	Chicago	16	16	56	45	11	0.0	0.0	2	24	15	0 15	0	0	0	0.0	1
2016	Chicago	0	0	0	0	0	0	0	0	0	-	0 0	0	0	0	0	0
NFL to	otals	32	30	129	99	30	0.0	0.0	6	105	31	0 24	3	0	0	3.0	3

	2016	Career	Playoff
Tackles	None	8, at DET (11/27/14)	None
Solos	None	7, three times	None
Tackles For Loss	. None	1, three times	None
Interceptions	None	2, at SF (9/14/14)	None
Sacks	None	None	None



2016 C	HICAG	O BEARS							
Date	W/L	Opp.	Tkls-S	Sk-YL	INT-Yds	PD	FF	FR	TFL
9/11	L*	at HOU	5-5	0-0	0-0	2	0	0	0
9/19	L*	PHI	7-7	0-0	0-0	2	0	0	0
9/25	L*	at DAL	7-5	0-0	0-0	1	1	0	0
10/2	W	DET	1-1	0-0	1-21	1	0	0	0
10/9	L	at IND	3-3	0-0	0-0	0	0	0	0
10/16	L	JAC	1-1	0-0	0-0	0	0	0	0
10/20	L	at GB	2-1	0-0	0-0	0	0	0	0
10/31		MIN							
11/13		at TB							
11/20		at NYG							
11/27		TEN							
12/4		SF							
12/11		at DET							
12/18		GB							
12/24		WAS							
1/1		at MIN							
Totals	0-3		26-23	0-0	1-21	6	1	0	0

					JACC	OBY (GLENN	'S NFL	STAT	ISTIC	S						
REGUI	LAR SEASON								6		A						
					1	ackl	es		ا ا	Inter	cept	ions	, Fo	umbl	es	Mi	SC.
Year	Team	GP	GS	Tot	S	Α	Sk	Yds				TD PD	FF	FR	Yds	TFL	STT
2015	Chicago	1	0		0		0.0	0.0	0	0		0 0	0	0	0	0.0	0
2016	Chicago	7	3	26	23	3	0.0	0.0	1	21	21	0 6	1		0	0	0
						_					-	_		_	_	_	0
NFL to	otals	8	3	26	23	3	0.0	0.0	1	21	21	0 6	1	U	0	0	U
				1		3	0.0	0.0	1	21	21	0 6	>	U	U	U	U
	otals ON / CAREER			1		3	0.0	0.0	1	21	21	0 6	>	U	U	0	
			AYOF	1		3	0.0		1	21		0 6 Playof	>	0	0	U	
SEASO		/ PL/ 2016	AYOFI	HIGH	S		Care	er				Playof	>)		U	
SEAS(ON / CAREER	PL/ 2016 . 7, tw	AYOFI	HIGH	S		Caree	er				Playof None	\ <u>\</u>	2	0	U	
SEAS(Tackle Solos	ON / CAREER	2 / PL/ 2016 . 7, tw . 7, vs.	AYOFI ice	F HIGH	S		Caree . Same . Same	er				Playof None None	\ <u>\</u>	2			
SEAS(Tackle Solos Tackle	ON / CAREER	2016 .7, tw .7, vs.	ice	F HIGH	S		Caree . Same . Same	er				Playof None None None	>	2	ر ا	U	



EDDIE GOLDMAN

Ht: 6-4 Age: 22 Bears Season: 2 Wt: 320 College: Florida State NFL Season: 2


Acquired: 2nd round of the 2015 draft (39th overall)

DEFENSIVE LINE

2016 C	HICAG	O BEARS							
Date	W/L	Opp.	Tkls-S	Sk-YL	INT-Yds	PD	FF	FR	TFL
9/11	L*	at HOU	6-2	0.5-4.5	0-0	0	0	0	0
9/19	L*	PHI	1-1	0-0	0-0	1	0	0	0
9/25	L	at DAL			INACTIVE				
10/2	W	DET			INACTIVE				
10/9	L	at IND			INACTIVE				
10/16	L	JAC			INACTIVE				
10/20	L	at GB			INACTIVE				
10/31	W	MIN			INACTIVE				
11/13	L	at TB	4-3	1-6	0-0	0	0	0	1
11/20	L	at NYG			INACTIVE				
11/27	L*	TEN	4-4	0-0	0-0	0	0	0	0
12/4	W*	SF	2-2	1-5	0-0	0	0	0	1
12/11	L*	at DET	1-0	0-0	0-0	0	0	0	0
12/18	L	GB			INACTIVE	Ι,			
12/24		WAS							
1/1		at MIN							
Totals	1-4		18-12	2.5-15.5	0-0	1	0	0	2

EDDIE GOLDMAN'S NFL STATISTICS																
REGULAR SEASON																
				1	Tacki	es		Interceptions				umbl	les	Misc.		
Year Team	GP	GS	Tot	S	Α	Sk	Yds	No	Yds	Lg	TD PD	FF	FR	Yds	TFL	STT
2015 Chicago	15	12	22	16	6	4.5	40.5	0	0	1-	0 0	0	0	0	5.0	0
2016 Chicago	6	5	18	12	6	2.5	15.5	0	0		0 1	0	0	0	2.0	0
NFL totals	21	17	40	28	12	7.0	56.0	0	0	- 1	0 1	0	0	0	7.0	0
SEASON / CAREER	/ PLA	YOF	F HIGH	IS												
2016 Career										- 1	Playof	f				
2016 Chicago NFL totals SEASON / CAREER	6 21 / PLA	17 .YOF	40 F HIGH	28	_	2.5 7.0	15.5 56.0	_	_			0	0	-		_

	2016	Career	Playof
Tackles	6, at HOU (9/11)	Same	None
Solos	4, vs. TEN (11/27)	Same	None
Tackles For Loss	s. 1, at TB (11/13)	2, vs. SF (12/6/15)	None
Interceptions	None	None	None
Sacks	1, twice (12/4)	2, vs. SF (12/6/15)	None



32

DEIONDRE' **HALL**

Ht: 6-2 Age: 21 Wt: 201

College: Northern Iowa

Acquired: 4th round of the 2016 draft (127th overall)

DEFENSIVE BACK

2016 C	HICAG	O BEARS							
Date	W/L	Opp.	Tkls-S	Sk-YL	INT-Yds	PD	FF	FR	TFL
9/11	L	at HOU	3-2	0-0	0-0	1	0	0	0
9/19	L	PHI	0-0	0-0	0-0	1	0	0	0
9/25	L	at DAL	0-0	0-0	0-0	0	0	0	0
10/2	W	DET	0-0	0-0	1-0	1	0	0	0
10/9	L	at IND			INACTIVE				
10/16	L	JAC			INACTIVE				
10/20	L	at GB			INACTIVE				
10/31	W	MIN			INACTIVE				
11/13	L	at TB			INACTIVE				
11/20	L	at NYG			INACTIVE				
11/27	L	TEN			INACTIVE				
12/4	W	SF			INACTIVE				
12/11	L	at DET	2-1	0-0	0-0	0	0	0	0
12/18	L	GB	0-0	0-0	0-0	0	0	0	0
12/24	L	WAS	1-1	0-0	0-0	0	0	0	0
1/1		at MIN							
Totals	0-0		6-4	0-0	1-0	3	0	0	0

DEIONDRE HALL'S NFL STATISTICS

REGU	AR SEASON																	
				Tackles					Interceptions				Fumbles			Misc.		
Year	Team							Yds										STT
2016	Chicago	7	0	6	4	2	0	0	1	0	0	0	3	0	0	0	0	1

	2016	Career	Playoff
Tackles	. 3, at HOU (9/11)	. Same	None
Solos	. 2, at HOU (9/11)	. Same	None
Tackles For Loss	. None	. None	None
Interceptions	. 1, vs. DET (10/2)	. Same	None
Sacks	. None	. None	None



96 AKIEM HICKS

Ht: 6-5 Wt: 336
Age: 26 College: Regina
Bears Season: 1 NFL Season: 5
Acquired: Unrestricted free agent in 2016 (NE)

DEFENSIVE LINE

ZUIB CHICAGU BEARS												
Date	W/L	Opp.	Tkls-S	Sk-YL	INT-Yds	PD	FF	FR	TFL			
9/11	L*	at HOU	3-3	0-0	0-0	0	1	0	0			
9/19	L*	PHI	2-2	0-0	0-0	0	0	0	1			
9/25	L*	at DAL	2-1	0-0	0-0	0	0	0	0			
10/2	W*	DET	3-2	1-7	0-0	0	0	0	1			
10/9	L*	at IND	3-1	1-8	0-0	0	0	0	1			
10/16	L*	JAC	2-2	0-0	0-0	0	0	1	0			
10/20	L*	at GB	2-1	0-0	0-0	0	0	0	0			
10/31	W*	MIN	4-3	2-16	0-0	1	0	0	2			
11/13	L*	at TB	3-1	0-0	0-0	0	0	0	1			
11/20	L*	at NYG	5-2	0-0	0-0	0	0	0	0			
11/27	L*	TEN	0-0	0-0	0-0	0	0	0	0			
12/4	W*	SF	10-8	2-7	0-0	0	1	0	2			
12/11	L*	at DET	6-4	1-11	0-0	1	0	0	1			
12/18	L*	GB	1-0	0-0	0-0	0	0	0	0			
12/24	L*	WAS	6-5	0-0	0-0	0	0	0	1			
1/1		at MIN										
Totals	3-12		52-35	7-49	0-0	2	2	1	10			

AKIEM HICKS' NFL STATISTICS																		
REGU	REGULAR SEASON																	
Tackles Interceptions Fumbles Misc.																		
Year	Team	GP	GS	Tot	S	Α	Sk	Yds	No	Yds	Lg	TD	PD	FF	FR	Yds	TFL	STT
2012	New Orleans	14	0	20	10	10	0.0	0.0	0	0	-	0	1	1	0	0	2	0
2013	New Orleans	16	16	56	29	27	4.5	27.5	0	0	-	0	0	0	0	0	8	0
2014	New Orleans	15	14	41	27	14	2.0	16.0	0	0	-	0	0	0	0	0	7	0
2015	TOTAL	16	3	23	9	14	3.0	12.0	0	0	-	0	0	0	1	0	5	0
2016	Chicago	15	15	52	35	17	7.0	49.0	0	0	-	0	2	2	1	0	10	0
NFL to	otals	76	48	192	111	81	16.5	104.5	0	0	-	0	3	3	2	0	32	0

	2016	Career	Playoff
Tackles	10, VS. SF(12/4)	Same	4, at SEA (1/11/14)
Solos	8, VS. SF (12/11)	Same	2, at PHI (1/4/14)
Tackles For Loss	. 2, twice	2, four times	1, at DEN (1/24/16)
Interceptions	None	None	None
Sacks	2, twice	2, three times	0.5 at PHI (1/4/14)



LAMARR HOUSTON

Ht: 6-3 Wt: 274
Age: 29 College: Texas
Bears Season: 3 NFL Season: 7
Acquired: Unrestricted free agent in 2014 (OAK)

LINEBACKER

2016 0	HICAG	O BEARS							
Date	W/L	Opp.	Tkls-S	Sk-YL	INT-Yds	PD	FF	FR	TFL
9/11	L	at HOU	4-2	0-0	0-0	0	0	0	0
9/19	L	PHI	0-0	0-0	0-0	0	0	0	0
9/25	L	at DAL	0-0	0-0	0-0	0	0	0	0
10/2		DET							
10/9		at IND			7				
10/16		JAC							
10/20		at GB		4					
10/31		MIN				•			
11/13		at TB							
11/20		at NYG							
11/27		TEN							
12/4		SF							
12/11		at DET			•				
12/18		GB					()		
12/24		WAS							
1/1		at MIN				•			
Totals	0-0		4-2	0-0	0-0	0	0	0	0

	LAMARR HOUSTON'S NFL STATISTICS																	
REGUI	REGULAR SEASON																	
					1	ľack l	es			nter	cept	tion	S	Fu	ımbl	les	Mi	sc.
Year	Team	GP	GS	Tot	S	Α	Sk	Yds	No	Yds	Lg	TD	PD	FF	FR	Yds	TFL	STT
2010	Oakland	16	15	39	30	9	5.0	27.0	0	0	-	0	0	1	2	0	8.0	0
2011	Oakland	16	13	51	36	15	1.0	2.0	1	15	15	0	3	0	2	0	6.0	0
2012	Oakland	16	16	67	49	18	4.0	34.0	0	0	-	0	2	1	1	0	13.0	0
2013	Oakland	16	16	69	56	13	6.0	52.0	0	0	-	0	0	2	1	0	10.0	0
2014	Chicago	8	8	11	8	3	1.0	11.0	0	0	-	0	1	0	1	0	3.0	0
2015	Chicago	16	2	51	34	17	8.0	63.0	0	0	-	0	0	0	1	0	10.0	1
2016	Chicago	2	0	4	2	2	0.0	0.0	0	0	-	0	0	0	0	0	0.0	0
Bears	totals	26	10	66	44	22	9.0	74.0	0	0	-	0	1	0	2	0	13.0	0
NFL to	otals	90	70	292	215	77	25.0	189.0	1	15	15	0	6	4	8	0	50.0	0
ADDIT	IONAL STAT	S: Bloc	ked	Kicks	-1(3	7-ya	rd field	d goal v	s. M	IA, 10)/19/	14).				\ '		
SEASO	SEASON / CAREER / PLAYOFF HIGHS																	

	2016	Career	Playoff
Tackles	. 4, at HOU (9/11)	. 11, vs. WAS (12/13/15)	.None
Solos	. 2, at HOU (9/11)	. 9, vs. WAS (12/13/15)	.None
Tackles For Loss	. None	. 1, three times	.None
Interceptions	. None	. 1	.None
Sacks	. None	. 1, vs. DEN (11/22/15)	.None



36 DEANDRE HOUSTON-CARSON

Ht: 6-1 Age: 23 Wt: 203 College: William & Mary

Acquired: 6th round of the 2016 draft (185th overall)

DEFENSIVE BACK

2016 C	HICAG	O BEARS							
Date	W/L	Opp.	Tkls-S	Sk-YL	INT-Yds	PD	FF	FR	TFL
9/11	L	at HOU	0-0	0-0	0-0	0	0	0	0
9/19	L	PHI	0-0	0-0	0-0	0	0	0	0
9/25	L	at DAL	0-0	0-0	0-0	0	0	0	0
10/2	W	DET	0-0	0-0	0-0	0	0	0	0
10/9	L	at IND	0-0	0-0	0-0	0	0	0	0
10/16	L	JAC			INACTIVE				
10/20	L	at GB			INACTIVE				
10/31	W	MIN	0-0	0-0	0-0	0	0	0	0
11/13	L	at TB			INACTIVE				
11/20	L	at NYG			INACTIVE				
11/27	L	TEN			INACTIVE				
12/4	W	SF	0-0	0-0	0-0	0	0	0	0
12/11	L	at DET			INACTIVE				
12/18	L	GB			INACTIVE				
12/24	L	WAS			INACTIVE				
1/1		at MIN							
Totals	0-0		0-0	0-0	0-0	0	0	0	0

			Į.	DEANE	DRE F	HOUS	TON-C	:ARSON	I'S NI	FL ST	ATIS	STICS					
REGUI	LAR SEASON																
				1		Tacki	es			Inter	сер	tions	, F	umbl	es	Mi	SC.
Year	Team	GP	GS	Tot	S	Α	Sk	Yds	No	Yds	Lg	TD PD	FF	FR	Yds	TFL	STT
2016	Team Chicago	7	0	0	0	0	0.0	0.0	0	0	-	0 0	0	0	0	0.0	2
				'					'							'	
SEASO	ON / CAREER	/ PL	AYOF	F HIGH	S												
		2016					Care	er				Playof	f				
	es																
Solos		. None					. None					None					
	es For Loss																
Interd	ceptions	. None					. None					None					
Sacks	S	. None					. None					None					



JORDAN HOWARD

Ht: 6-0 Age: 21 Wt: 222 College: Indiana

Acquired: 5th round of the 2016 draft (150th overall)

RUNNING BACK

2016 C	HICAG	O BEARS										
Date	W/L	Opp.	Rush	Yds	Avg	Lg	TD	Rec	Yds	Avg	TD	Lg
9/11	L	at HOU			DI	D NOT	PLAY					
9/19	L	PHI	3	22	7.3	10	0	2	9	4.5	0	7
9/25	L	at DAL	9	45	5.0	36	0	4	47	11.8	0	15
10/2	W*	DET	23	111	4.8	17	0	3	21	7.0	0	9
10/9	L*	at IND	16	118	7.4	57	0	3	45	15.0	1	21t
10/16	L*	JAC	15	34	2.3	9	1	2	6	3.0	0	7
10/20	L*	at GB	7	22	3.1	11	0	0	0	0.0	0	0
10/31	W*	MIN	26	153	5.9	69	1	4	49	12.3	0	34
11/13	L*	at TB	15	100	6.7	15	0	0	0	0.0	0	-
11/20	L*	at NYG	17	77	4.5	27	0	1	22	22.0	0	22
11/27	L*	TEN	18	84	4.7	22	0	3	43	14.3	0	23
12/4	W*	SF	32	117	3.7	25	3	0	0	0.0	0	-
12/11	L*	at DET	13	86	6.6	31	0	2	24	12.0	0	19
12/18	L*	GB	17	90	5.3	13	1	4	23	5,8	0	9
12/24	L*	WAS	18	119	6.6	23	0	1	9	9.0	0	9
1/1		at MIN										
Totals	3-9		229	1,178	5.1	69	6	29	298	10.3	1	34

				JOHDAN	I I IOWAND 3	INILJIAII							
REGUL	AR SEASON												
Year	Team	GP-GS	Rush	Yds	Avg	Lg	TD	Rec	Yds	Avg	Lg	TD	STT
2016	Chicago	14-12	229	1 178	51	69	6	29	298	10.3	34	1	Ω

	2016	Career	Playoff
Rushes	32, vs. SF (12/4)	. Same	None
Rushing Yards	153, vs. MIN (10/31)	. Same	None
Longest Run	69, vs. MIN (10/31)	. Same	None
Rushing TDs	3, vs. SF (12/4)	. Same	None
Receptions	4, three times	. Same	None
Receiving Yards	49, vs. MIN (10/31)	. Same	None
Longest Reception	.34, vs. MIN (10/31)	. Same	None
Recieving TDs	1, at IND (10/9)	. Same	None



BRIAN HOYER

Ht: 6-2 Wt: 215
Age: 30 College: Michigan State
Bears Season: 1 NFL Season: 8
Acquired: Waived free agent in 2016 (H0U)

QUARTERBACK


		D BEARS										
Date 9/11	W/L L	Opp. at HOU	Att	Cmp	Yds	Pct. ID NOT	TD DLAV	INT	Lg	Sk/Lst	Rtg	
9/19	L	PHI	12	9	78	75.0	0	0	19	0/0	91.7	
9/25	L*	at DAL	49	30	317	61.2	2	0	32	1/5	93.7	
10/2 10/9	W* L*	DET at IND	36 43	28 33	302 397	77.8 76.7	2	0 0	64 38	2/8 0/0	120.1 120.0	
10/16	L*	JAC	49	30	302	61.2	0	0	36	1/5	78.8	
10/20	L*	at GB	4	11	49	36.4	0	0	25	0/0	50.9	
10/31 11/13		MIN at TB				1						
11/20		at NYG										
11/27 12/4		TEN SF			(
12/11		at DET										
12/18		GB										
12/24 1/1		WAS at MIN										
Totals	1-4	ac min	200	134	1,445	67.0	6	0	64	4/18	98.0	
							•					
									•			
										()		
										1	1	
											X	
)
												>
												N N N N N N N N N N N N N N N N N N N

BRIAN HOYER'S NFL STATISTICS **REGULAR SEASON** GP-GS Att Cmp Pct Yds Yds/Att TD Sk-Yds Rating Year Team Int Lg 2009 New England 5-0 27 19 70.4 142 5.3 0 0 17 2-18 82.6 2010 7 122 0-0 New England 5-0 15 46.7 8.1 1 42t 69.3 1 2011 New England 3-0 1 100.0 22 22.0 0 0 22 0-0 118.8 1 2012 Arizona 2-1 53 30 56.6 330 6.2 1 53 4-30 65.8 2013 Cleveland 3-3 96 57 59.4 615 6.4 5 3 47t 6-48 82.6 Cleveland 14-13 438 242 55.3 3,326 7.6 12 81t 24-160 76.5 2014 13 224 2015 11-9 369 7.1 19 49 25-185 Houston 60.7 2,606 7 91.4 2016 Chicago 6-5 200 134 67.0 1,445 7.2 6 0 64 4-18 98.0 **NFL** totals 49-31 1,199 714 59.5 8,608 7.2 44 26 81t 65-459 84.8 Record as Starter: 16-15 (51.6) - 2009 (0-0); 2011 (0-0); 2012 (0-1); 2013 (3-0); 2014 (7-7); 2015 (5-3); 2016 (1-4).

ADDITIONAL STATS: Fumbles-Lost -- (11-3): 2009 (0-0); 2010 (0-0); 2011 (0-0); 2012 (1-0); 2013 (0-0); 2014 (4-1); 2015 (6-2); 2016 (2-1).

Year Team	Rush	Yds	Avg	Lg	TD
2009 New England	10	25	2.5	20	1
2010 New England	10	-8	-0.8	1	0
2011 New England	4	-3	-0.8	0	0
2012 Arizona	1	6	6.0	6	0
2013 Cleveland	6	16	2.7	11	0
2014 Cleveland	24	39	1.6	11	0
2015 Houston	15	44	2.9	15	0
2016 Chicago	7	-2	3	3	0
NFL totals	77	117	1.6	20	1

	2016	Career	Playoff
Attempts	49, twice	54, at MIN (9/22/13)	. 34, vs. KC (1/9/16)
Completions	33, at IND (10/9)	Same	. 15, vs. KC (1/9/16)
Passing Yards	397, at IND (10/9)	Same	. 136, vs. KC (1/9/16)
TD Passes	2, three times	3, five times	. None
Interceptions	None	3, twice	. 4, vs. KC(1/9/16)
Longest Completion	64, vs. DET (10/2)	81t, at CAR (12/21/14)	. 17, vs. KC (1/9/16)



DEMONTRE HURST

Ht: 5-10 Wt: 191
Age: 25 College: Oklahoma
Bears Season: 3 NFL Season: 3
Acquired: Undrafted free agent in 2013

DEFENSIVE BACK

2016 C	HICAG	O BEARS							
Date	W/L	Opp.	Tkls-S	Sk-YL	INT-Yds	PD	FF	FR	TFL
9/11	L			F	RACTICE S	QUAD			
9/19	L	PHI		F	RACTICE S	QUAD			
9/25	L	at DAL		F	RACTICE S	QUAD			
10/2	W	DET		F	RACTICE S	QUAD			
10/9	L	at IND	0-0	0-0	0-0	0	0	0	0
10/16	L	JAC		F	RACTICE S	QUAD			
10/20	L	at GB		F	RACTICE S	QUAD			
10/31	W	MIN	0-0	0-0	0-0	0	0	0	0
11/13	L	at TB	2-2	0-0	0-0	0	0	0	0
11/20	L	at NYG	3-3	0-0	0-0	1	0	0	0
11/27	L	TEN	0-0	0-0	0-0	0	0	0	0
12/4	W	SF	0-0	0-0	0-0	0	0	0	0
12/11	L	at DET	0-0	0-0	1-0	1	0	0	0
12/18	L*	GB	4-4	1-11	0-0	0	0	0	1
12/24	L	WAS	0-0	0-0	0-0	0	0	0	0
1/1		at MIN							
Totals	0-1		9-9	0-0	1-0	2	0	0	1

Totals	0-1		9-9	9 ()-0		1-0	2	0	0	- 1							
				[DEMO	NTR	E HUR	ST'S NF	L ST <i>F</i>	ATIST	ICS							
REGU	LAR SEASON																	
					1	Tack	les			Inter	сер	tion	ıs	Fu	umbl	es	Mi	SC.
Year	Team	GP	GS	Tot	S	Α	Sk	Yds	No	Yds	Lg	TD	PD	FF	FR	Yds	TFL	STT
2014	Chicago	15	2	35	27	8	0.0	0.0	1	0	-	0	1	1	0	0	1.5	8
2015	Chicago	7	1	6	3	3	0.0	0.0	0	0	-	0	1	0	0	0	0.0	1
2016	Chicago	9	1	9			1.0	11.0	1	0	-	0	2	0	0	0	1.0	2
NFL to	otals	31	4	50	39	11	1.0	11.0	2	0	-	0	4	1	0	0	2.5	11
SEAS	ON / CAREER	R / PL/	AYOFI	HIGH	S													
		2016					Care	er				Pla	yoff					
Tackl	es	4, vs	. GB (12/18)			6, vs	. MIN (1	1/16/	14)		Nor	ie					
Solos	S	4, vs	. GB (12/18)			6, vs	. MIN (1	1/16/	14)		Nor	ne					
Tackl	es For Loss	. 1. vs.	GB (12/18)			1. twi	ce				Nor	ne					
	ceptions																	
	S																	
		,											-					



ALSHON JEFFERY

Ht: 6-3 Wt: 218 Age: 26 College: South Carolina
Bears Season: 5 NFL Season: 5
Acquired: 2nd round of the 2012 NFL Draft

WIDE RECEIVER

2016 C	HICAG	D BEARS										
Date	W/L	Opp.	Rec	Yds	Avg	Lg	TD	Rush	Yds	Avg	TD	Lg
9/11	L*	at HOU	4	105	26.3	54	0	0	0	0.0	0	-
9/19	L*	PHI	5	96	19.2	49	0	0	0	0.0	0	-
9/25	L*	at DAL	5	70	14.0	22	0	0	0	0.0	0	-
10/2	W*	DET	3	46	15.3	22	0	0	0	0.0	0	-
10/9	L*	at IND	5	77	15.4	38	0	0	0	0.0	0	-
10/16	L*	JAC	7	93	13.3	26	0	0	0	0.0	0	-
10/20	L*	at GB	3	33	11.0	11	0	0	0	0.0	0	-
10/31	W*	MIN	4	63	15.8	34	1	0	0	0.0	0	-
11/13	L*	at TB	4	47	11.8	16	0	0	0	0.0	0	-
11/20	L	at NYG			Sl	JSPENI	DED					
11/27	L	TEN			Sl	JSPENI	DED					
12/4	W	SF			Sl	JSPENI	DED					
12/11	L	at DET			Sl	JSPENI	DED					
12/18	L*	GB	6	89	14.8	27	1	0	0	0.0	0	-
12/24	L*	WAS	5	92	18.4	37	0	0	0	0.0	0	-
1/1		at MIN										
Totals	2-9		51	811	15.9	54	2	0	0	0	0	-

					ALSHON JE	FFERY'S NF	L STATIS	STICS					
REGUL	AR SEASON												
Year	Team	GP-GS	Rec	Yds	Avg	Lg	TD	Rush	Yds	Avg	Lg	TD	STT
2012	Chicago	10-6	24	367	15.3	55	3	0	0	-	-	0	0
2013	Chicago	16-14	89	1,421	16.0	80t	7	16	105	6.6	38	0	0
2014	Chicago	16-16	85	1,133	13.3	74	10	6	33	5.5	12	0	0
2015	Chicago	9-8	54	807	14.9	50	4	0	0	-	-	0	0
2016	Chicago	11-11	51	811	15.9	54	2	0	0	-	-	0	0
NFL to	tals	62-55	303	4,539	15.0	80t	26	22	138	6.3	38	0	0

	2016	Career	Playoff
Receptions	7, vs. JAC (10/16)	. 12, at MIN (12/1/13)	None
Receiving Yards	105, at HOU (9/11)	. 249, at MIN (12/1/13)	None
Longest Reception	.54, at HOU (9/11)	. 80t, at MIN (12/1/13)	None
Receivng TDs	1, twice	. 2, twice	. None



52 CHRISTIAN JONES

Ht: 6-3 Wt: 251
Age: 25 College: Florida State
Bears Season: 3 NFL Season: 3
Acquired: Undrafted free agent in 2014

LINEBACKER

2016 C	HICAG	O BEARS							
Date	W/L	Opp.	Tkls-S	Sk-YL	INT-Yds	PD	FF	FR	TFL
9/11	L	at HOU	0-0	0-0	0-0	0	0	0	0
9/19	L	PHI	0-0	0-0	0-0	0	0	0	0
9/25	L	at DAL	3-2	0-0	0-0	0	0	0	0
10/2	W	DET	0-0	0-0	0-0	0	0	0	0
10/9	L*	at IND	0-0	0-0	0-0	0	0	0	0
10/16	L*	JAC	2-2	0-0	0-0	1	0	0	0
10/20	L	at GB	0-0	0-0	0-0	0	0	0	0
10/31	W	MIN	0-0	0-0	0-0	0	0	0	0
11/13	L	at TB	0-0	0-0	0-0	0	0	0	0
11/20	L	at NYG	0-0	0-0	0-0	0	0	0	0
11/27	L	TEN	0-0	0-0	0-0	0	0	0	0
12/4	W	SF	0-0	0-0	0-0	0	0	0	0
12/11	L	at DET	0-0	0-0	0-0	0	0	0	0
12/18	L	GB	0-0	0-0	0-0	0	0	0	0
12/24	L	WAS	0-0	0-0	0-0	0	0	0	0
1/1		at MIN							
Totals	0-2		5-4	0-0	0-0	1	0	0	0

CHRISTIAN	JONES'	NFL STA	TISTICS

REGU	LAR SEASON																	
					1	Tackl	es			Inter	сер	tior	าร	, Fu	ımbl	es	, Mi	sc.
Year	Team	GP	GS	Tot	S	Α	Sk	Yds	No	Yds	Lg	TD	PD	FF	FR	Yds	TFL	STT
2014	Chicago	16	5	98	54	44	2.0	4.0	0	0	-	0	0	0	1	2	2.0	11
2015	Chicago	15	13	98	70	28	0.0	0.0	0	0	-	0	4	0	1	0	2.0	4
2016	Chicago	15	2	5	4	1	0.0	0.0	0	0	-	0	1	0	0	0	0.0	11
NFL to	otals	46	20	201	128	73	2.0	4.0	0	0	-	0	5	0	2	2	4.0	26

	2016	Career	Playoff
Tackles	3, at DAL (9/25)	. 18, vs. DET (12/21/14)	None
Solos	2, twice	. 13 vs. DET (12/21/14)	None
Tackles For Loss	. None	. 1, three times	None
Interceptions	None	. None	None
Sacks	None	. 1, twice	None



HAROLD JONES-QUARTEY

Ht: 5-11 Wt: 210
Age: 22 College: Findlay
Bears Season: 2 NFL Season: 2
Acquired: Acquired from waivers in 2015 (ARI)

DEFENSIVE BACK

HICAG	O BEARS							
W/L	Opp.	Tkls-S	Sk-YL	INT-Yds	PD	FF	FR	TFL
L*	at HOU	7-4	0-0	0-0	0	0	0	0
L*	PHI	4-4	0-0	0-0	0	0	0	0
L*	at DAL	6-5	0-0	0-0	0	0	0	0
W*	DET	7-7	0-0	0-0	0	0	0	1
L*	at IND	0-0	0-0	0-0	1	0	0	0
L*	JAC	4-3	0-0	0-0	1	0	0	0
L*	at GB	9-7	0-0	0-0	0	0	0	0
W*	MIN	4-3	0-0	0-0	0	0	0	0
L*	at TB	5-4	0-0	1-0	1	0	0	0
L	at NYG	0-0	0-0	0-0	0	0	0	0
L	TEN	0-0	0-0	0-0	0	0	0	0
W*	SF	9-7	0-0	0-0	0	0	0	1
L*	at DET	6-6	0-0	0-0	0	0	0	0
L	GB	0-0	0-0	0-0	0	0	0	0
L	WAS	6-6	0-0	0-0	0	0	0	0
	at MIN							
3-8		67-56	0-0	1-0	3	0	0	2
	W/L L* L* L* L* L* L* L* L* L* L* L* L* L*	L* at HOU L* PHI L* at DAL W* DET L* at IND L* JAC L* at GB W* MIN L* at TB L at NYG L TEN W* SF L* at DET L GB L WAS at MIN	W/L Opp. Tkls-S L* at HOU 7-4 L* PHI 4-4 L* at DAL 6-5 W* DET 7-7 L* at IND 0-0 L* JAC 4-3 L* at GB 9-7 W* MIN 4-3 L* at TB 5-4 L at NYG 0-0 L TEN 0-0 W* SF 9-7 L* at DET 6-6 L GB 0-0 L WAS 6-6 at MIN 6-6 6-6	W/L Opp. Tkls-S Sk-YL L* at HOU 7-4 0-0 L* PHI 4-4 0-0 L* at DAL 6-5 0-0 W* DET 7-7 0-0 L* at IND 0-0 0-0 L* at GB 9-7 0-0 W* MIN 4-3 0-0 L* at TB 5-4 0-0 L at NYG 0-0 0-0 L TEN 0-0 0-0 W* SF 9-7 0-0 L* at DET 6-6 0-0 L* GB 0-0 0-0 L WAS 6-6 0-0 at MIN 0-0	W/L Opp. Tkls-S Sk-YL INT-Yds L* at HOU 7-4 0-0 0-0 L* PHI 4-4 0-0 0-0 L* at DAL 6-5 0-0 0-0 W* DET 7-7 0-0 0-0 L* at IND 0-0 0-0 0-0 L* at GB 9-7 0-0 0-0 W* MIN 4-3 0-0 0-0 L* at TB 5-4 0-0 1-0 L at NYG 0-0 0-0 0-0 L TEN 0-0 0-0 0-0 W* SF 9-7 0-0 0-0 L* at DET 6-6 0-0 0-0 L* at DET 6-6 0-0 0-0 L WAS 6-6 0-0 0-0 at MIN 4-6 0-0 0-0	W/L Opp. Tkls-S Sk-YL INT-Yds PD L* at HOU 7-4 0-0 0-0 0 L* PHI 4-4 0-0 0-0 0 L* at DAL 6-5 0-0 0-0 0 W* DET 7-7 0-0 0-0 0 L* at IND 0-0 0-0 0-0 1 L* at GB 9-7 0-0 0-0 0 W* MIN 4-3 0-0 0-0 0 L* at TB 5-4 0-0 1-0 1 L at NYG 0-0 0-0 0 0 L TEN 0-0 0-0 0 0 W* SF 9-7 0-0 0 0 L* at DET 6-6 0-0 0 0 L* at DET 6-6 0-0 0 0 L	W/L Opp. Tkls-S Sk-YL INT-Yds PD FF L* at HOU 7-4 0-0 0-0 0 0 L* PHI 4-4 0-0 0-0 0 0 L* at DAL 6-5 0-0 0-0 0 0 W* DET 7-7 0-0 0-0 0 0 L* at IND 0-0 0-0 0-0 1 0 L* at GB 9-7 0-0 0-0 0 0 W* MIN 4-3 0-0 0-0 0 0 W* MIN 4-3 0-0 0-0 0 0 L* at TB 5-4 0-0 1-0 1 0 L* at NYG 0-0 0-0 0-0 0 0 L* at DET 6-6 0-0 0-0 0 0 L* at DET 6-6	W/L Opp. Tkls-S Sk-YL INT-Yds PD FF FR L* at HOU 7-4 0-0 0-0 0 0 0 L* PHI 4-4 0-0 0-0 0 0 0 L* at DAL 6-5 0-0 0-0 0 0 0 W* DET 7-7 0-0 0-0 1 0 0 L* at IND 0-0 0-0 0-0 1 0 0 L* at GB 9-7 0-0 0-0 0 0 0 L* at GB 9-7 0-0 0-0 0 0 0 W* MIN 4-3 0-0 0-0 0 0 0 L* at TB 5-4 0-0 1-0 1 0 0 L at NYG 0-0 0-0 0-0 0 0 0 L*

PEGIII	LAR SEASON																	
KLUUI	LAIN OLAGOII				1	[ackl	es			Inter	cept	tion	ıs	Fu	ımbl	es	Mi	sc.
Year	Team	GP	GS	Tot	S	Α	Sk	Yds			•			FF	FR	Yds	TFL	STT
2015	Chicago	13	4	21	18	3	0.0	0.0	1	23	23	0		1	0	0	0.0	6
2016	Chicago	15	11	67	56	11	0.0	0.0	1	0	0	0	3	0	0	0	2.0	3
_0.0									_			_	_		_	_		_
NFL to		28 ! / PL/		88 	64 S	14	0.0	0.0	2	23	23	U	5	1	0	0	2.0	9
NFL to	otals ON / CAREER				-	14	0.0	0.0	2	23				<u> </u>	0	0	2.0	9
NFL to	ON / CAREER	/ PL/ 2016	AYOFI	HIGH	S		Care	er				Pla	yoff		0	0	2.0	9
NFL to		/ PL/ 2016	AYOFI	HIGH	S		Care	er				Pla	yoff	_	0	0	2.0	9
NFL to SEASO Tackle	ON / CAREER	PL 2016 . 9, tw	AYOFI	HIGH	S		Care:	er				Pla ;	yoff ne		0	0	2.0	9
SEASO Tackle Solos	ON / CAREER	PLA 2016 . 9, tw	AYOFI	HIGH	S		Careo	er 	/3/16			Pla ; Nor	yoff ne ne		0	0	2.0	9
SEASO Tacklo Solos Tacklo	ON / CAREER	2016 2016 . 9, tw . 7, thr	ice	HIGH	S		Careo . Samo . 8, vs.	er 2	/3/16	s)		Plag Nor Nor Nor	yoff ne ne ne		0	0	2.0	9



ERIC KUSH'S NFL STATISTICS

GAMES PLAYED-STARTED - 11-2: 2013 KC (3-1); 2015 STL (7-0). CHI (7-4).



44

NICK KWIATKOSKI

Ht: 6-2 Age: 22 Wt: 242 College: West Virginia

Acquired: 4th round of the 2016 draft (113th overall)

LINEBACKER

2016 C	HICAG	O BEARS							
Date	W/L	Opp.	Tkls-S	Sk-YL	INT-Yds	PD	FF	FR	TFL
9/11	L	at HOU			INACTIVE				
9/19	L	PHI			INACTIVE				
9/25	L*	at DAL	1-0	0-0	0-0	0	0	0	0
10/2	W	DET	2-1	0-0	0-0	0	0	0	0
10/9	L	at IND	0-0	0-0	0-0	0	0	0	0
10/16	L	JAC	1-1	0-0	0-0	0	0	0	0
10/20	L	at GB	1-1	0-0	0-0	0	0	0	0
10/31	W	MIN	0-0	0-0	0-0	0	0	0	0
11/13	L	at TB	0-0	0-0	0-0	0	0	0	0
11/20	L	at NYG	0-0	0-0	0-0	0	0	0	0
11/27	L*	TEN	4-2	0-0	0-0	0	0	0	0
12/4	W*	SF	9-9	0-0	0-0	2	0	0	2
12/11	L*	at DET	8-4	1-0	0-0	0	0	0	0
12/18	L*	GB	5-5	0-0	0-0	0	0	0	1
12/24	L*	WAS	7-6	0-0	0-0	0	0	0	0
1/1		at MIN							
Totals	1-5		38-29	1-0	0-0	2	0	0	3

	LAR SEASON																
					1	ľack l	es		. 1	Inter	cep	tions	, Fu	ımbl	es	Mi	SC.
Year	Team Chicago	GP	GS	Tot	S	Α	Sk	Yds	No	Yds	Lg	TD PD	FF	FR	Yds	TFL	STT
2016	Chicago	13	6	38	29	9	1	0	0	0	-	0 2	0	0	0	3	2
	es		. SF (····									
Solos	5	9, vs	. SF (12/4)			. Same					None					
	es For Loss	. 2, vs	. SF (12/4)			. Same					None					
Tacki		None					. None					None					
	ceptions	NOHE															



JEREMY LANGFORD

Ht: 6-0 Wt: 211
Age: 24 College: Michigan State
Bears Season: 2 NFL Season: 2
Acquired: 4th round of the 2015 draft (106th overall)

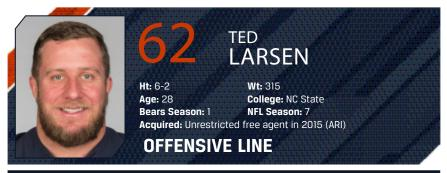
RUNNING BACK

2016 C	HICAGI	D REAKS										
Date	W/L	Opp.	Rush	Yds	Avg	Lg	TD	Rec	Yds	Avg	TD	Lg
9/11	L*	at HOU	17	57	3.4	15	1	2	6	3.0	0	5
9/19	L*	PHI	11	28	2.5	16	1	1	6	6.0	0	6
9/25	L*	at DAL	3	31	10.3	23	0	2	15	7.5	0	10
10/2	W	DET			IN	ACTIVE						
10/9	L	at IND			IN	ACTIVE						
10/16	L	JAC			IN	ACTIVE						
10/20	L	at GB			IN	ACTIVE						
10/31	W	MIN	0	0	0.0	-	0	1	11	11.0	0	11
11/13	L	at TB	2	16	8.0	13	0	4	10	2.5	0	5
11/20	L	at NYG	6	8	1.3	6	1	3	30	10.0	0	14
11/27	L	TEN	1	5	5.0	5	0	0	0	0.0	0	-
12/4	W	SF	1	2	2.0	2	0	0	0	0.0	0	-
12/11	L	at DET	3	4	1.3	3	0	1	1	1.0	0	1
12/18	L	GB	1	4	4.0	4	0	1	18	18.0	0	18
12/24	L	WAS	7	19	2.7	5	1	1	4	4.0	0	4
1/1		at MIN										
Totals	0-3		52	174	3.3	23	4	16	101	6.3	0	18

					JEREMY LAN	igford's n	IFL STAT	ISTICS					
REGUL	AR SEASON												
Year	Team	GP-GS	Rush	Yds	Avg	Lg	TD	Rec	Yds	Avg	Lg	TD	STT
2015	Chicago	16-2	148	537	3.6	23	6	22	279	12.7	83t	1	1
2016	Chicago	11-3	52	174	3.4	23	4	16	101	6.3	18	0	0
NFL to	tals	27-5	200	711	3.6	23	10	38	380	10.0	83t	1	1

ADDITIONAL STATS: 2-pt conversions - 1: 2015 - 1 (1 rushing).

	2016	Career	Plavoff
Rushes		. 20, at STL (11/15/15)	
		. 83, at TB (12/27/15)	
Longest Run	23, at DAL (9/25)	. 23, at STL (11/15/15)	. None
Rushing TDs	1, four times	. 1, ten times	. None
Receptions	4, at TB (11/13)	. 7, at STL (11/15/15)	. None
Receiving Yards	30, at NYG (11/20)	. 109, at STL (11/15/15)	. None
Longest Reception	.18, vs. GB (12/18)	. 83t, at STL (11/15/15)	. None
Recieving TDs	None	. 1, at STL (11/15/15)	. None



TED LARSEN'S NFL STATISTICS

GAMES PLAYED-STARTED - 93-57: 2010 TB (12-11); 2011 TB (16-3); 2012 TB (16-13); 2013 TB (16-4); 2014 ARI (16-16); 2015 ARI (10-10); 2016 CHI (15-7).



2016 C	HICAG	O BEARS									
Date	W/L	Opp. F	Rush	Yds	Avg	Lg	TD	Rec	Yds	TD	Lg
9/11	L*	at HOU	0	0	0.0	-	0	0	0	0	0
9/19	L	PHI	1	2	2.0	2	0	0	0	0	0
9/25	L	at DAL			PF	RACTICI	E SQL	JAD			
10/2	W	DET			PF	RACTICI	E SQL	JAD			
10/9	L	at IND	0	0	-	-	0	0	0	0	0
10/16	L	JAC	1	1	1.0	1	0	0	0	0	0
10/20	L	at GB			PF	RACTICI	E SQL	JAD			
10/31	W	MIN			PF	RACTICI	E SQL	JAD			
11/13	L*	at TB	0	0	0.0	-	0	1	3	0	3
11/20	L	at NYG	1	5	5.0	5	0	0	0	0	-
11/27	L	TEN	0	0	0.0	-	0	0	0	0	-
12/4	W*	SF	0	0	0.0	-	0	0	0	0	-
12/11	L	at DET	0	0	0.0	-	0	0	0	0	-
12/18	L	GB	0	0	0.0	-	0	0	0	0	-
12/24	L	WAS			IN	ACTIVE					
1/1		at MIN									
Totals	1-1		3	8	2.7	5	0	1	3	0	3

	PAUL LASIKE'S NFL STATISTICS													
REGUL	REGULAR SEASON													
Year	Team	GP-GS	Rush	Yds	Avg	Lg	TD	Rec	Yds	Avg	Lg	TD	STT	
2016	Chicago	10-3	3	8	2.7	5	0	1	3	3.0	3	0	0	

	2016	Career	Playoff
Rushes	1, three times	. Same	. None
Rushing Yards	5, at NYG (11/20)	. Same	. None
Longest Run	5 at NYG (11/20)	. Same	. None
Rushing TDs	None	. None	. None
Receptions	1, at TB (11/13)	. Same	. None
Receiving Yards	3, at TB (11/13)	. Same	. None
Longest Reception	.3, at TB (11/13)	. Same	. None
Recieving TDs	None	. None	. None



22 CRE'VON LEBLANC

Ht: 5-11 Wt: 190
Age: 22 College: Florida Atlantic
NFL Season: R
Acquired: Undrafted free agent

DEFENSIVE BACK

2016 C	HICAG	O BEARS							
Date	W/L	Opp.	Tkls-S	Sk-YL	INT-Yds	PD	FF	FR	TFL
9/11	L	at HOU			INACTIVE				
9/19	L	PHI			INACTIVE				
9/25	L	at DAL	1-1	0-0	0-0	0	0	0	0
10/2	W	DET	2-2	0-0	0-0	0	0	0	0
10/9	L	at IND	1-1	0-0	0-0	2	0	0	0
10/16	L	JAC	1-1	0-0	0-0	0	0	0	0
10/20	L*	at GB	7-6	0-0	0-0	2	0	0	0
10/31	W*	MIN	3-3	0-0	0-0	0	0	0	0
11/13	L*	at TB	3-2	0-0	0-0	0	0	0	0
11/20	L*	at NYG	4-4	0-0	0-0	0	0	0	0
11/27	L*	TEN	6-6	0-0	0-0	0	0	0	0
12/4	W*	SF	3-3	0-0	0-0	0	0	0	0
12/11	L*	at DET	4-2	0-0	1-24	4	0	0	0
12/18	L*	GB	7-7	0-0	0-0	1	0	0	0
12/24	L	WAS			INACTIVE				
1/1		at MIN							
Totals	2-6		42-38	0-0	1-24	9	0	0	0

REGULAR SEASON Tackles Interceptions Fumbles Misc. Year Team GP GS Tot S A Sk Yds No Yds Lg TD PD FF FR Yds TFL STT 2016 Chicago 12 8 42 38 4 0 0 1 24 24t 1 9 0 0 0 0 0																	
				1	1	ackl	es		ı	Inter	cept	ons	, Fu	ımbl	es	Mi	SC.
	Team	GP	GS	Tot	S	Α	Sk	Yds	No	Yds	Lg '	TD PD	FF	FR	Yds	TFL	STI
2016	Chicago	12	8	42	38	4	0	0	1	24	24t	1 9	0	0	0	0	0
	ON / CAREE			mun	3		C				-	laafi					
	OIT / OAITEL			niun	3												
	es	2016					Care					layofi lone	ļ .				
Tackl	es	2016 7, at	GB (1	0/20).			. Same	·····			۱۱	lone	Ŧ				
Tacki Solos		2016 7, at 7, vs.	GB (1 GB (0/20). 12/18)			. Same	2 2			۱۱ ۱۱	lone lone	Ť				
Tacki Solos Tacki	es	2016 7, at 7, vs. . None	GB (1 GB (0/20). 12/18)			. Same . Same . None	··········			 N	lone lone lone	f				



CHARLES LENO JR.'S NFL STATISTICS

GAMES PLAYED-STARTED - 29-21: 2014 CHI (6-1); 2015 CHI (16-13); 2016 CHI (15-15).



KYLE LONG'S NFL STATISTICS

GAMES PLAYED-STARTED - 54-54: 2013 CHI (16-16); 2014 CHI (15-15); 2015 CHI (16-16) 2016 CHI (8-8).





BOBBY MASSIE

Ht: 6-6 Wt: 320
Age: 26 College: Mississippi
Bears Season: 1 NFL Season: 5
Acquired: Unrestricted free agent in 2016 (ARI)

OFFENSIVE LINE

BOBBY MASSIE'S NFL STATISTICS

GAMES PLAYED-STARTED - 61-53: 2012 ARI (16-16); 2013 CHI (8-0); 2014 ARI (16-16); 2015 ARI (14-14); 2016 CHI (14-14).



MATT MCCANTS' NFL STATISTICS

GAMES PLAYED-STARTED - 28-3: 2013 OAK (13-3); 2014 OAK (11-0); 2015 OAK (2-0); 2016 OAK (2-0), CHI (1-0).



SHERRICK McMANIS

Ht: 6-1 Wt: 192
Age: 28 College: Northwestern
Bears Season: 5 NFL Season: 7
Acquired: Trade with HOU in 2012

DEFENSIVE BACK

2016 C	HICAG	O BEARS							
Date	W/L	Opp.	Tkls-S	Sk-YL	INT-Yds	PD	FF	FR	TFL
9/11	L	at HOU	0-0	0-0	0-0	0	0	0	0
9/19	L	PHI	2-2	0-0	0-0	0	0	0	0
9/25	L	at DAL	1-1	0-0	0-0	0	0	0	0
10/2	W	DET	0-0	0-0	0-0	0	0	0	0
10/9	L	at IND	0-0	0-0	0-0	0	0	0	0
10/16	L	JAC	0-0	0-0	0-0	0	0	0	0
10/20	L	at GB	0-0	0-0	0-0	0	0	0	0
10/31	W	MIN	0-0	0-0	0-0	0	0	0	0
11/13	L	at TB	0-0	0-0	0-0	0	0	0	0
11/20	L	at NYG	0-0	0-0	0-0	0	0	0	0
11/27	L	TEN	0-0	0-0	0-0	0	0	0	0
12/4	W	SF	0-0	0-0	0-0	0	0	0	0
12/11	L	at DET	0-0	0-0	0-0	0	0	0	0
12/18	L	GB	0-0	0-0	0-0	0	0	0	0
12/24	L	WAS	0-0	0-0	0-0	0	0	0	0
1/1		at MIN							
Totals	0-0		3-3	0-0	0-0	0	0	0	0

	SHERRICK MICMAINIS INFLIGHTION																	
REGU	LAR SEASON																	
					1	ackl	es		, 1	nter	cep	tior	S	, Fι	ımbl	es	Mi	sc.
Year	Team	GP	GS	Tot	S	Α	Sk	Yds	No	Yds	Lg	TD	PD	FF	FR	Yds	TFL	STT
2010	Houston	14	0	2	1	1	0.0	0.0	1	1	1	0	1	0	0	0	0.0	11
2011	Houston	9	0	0	0	0	0.0	0.0	0	0	-	0	0	1	0	0	0.0	5
2012	Chicago	12	0	0	0	0	0.0	0.0	0	0	-	0	0	0	1	0	0.0	10
2013	Chicago	15	1	1	1	0	0.0	0.0	0	0	-	0	1	0	0	0	0.0	15
2014	Chicago	12	0	4	3	1	0.0	0.0	0	0	-	0	0	0	1	0	0.0	13
2015	Chicago	16	4	19	12	7	0.0	0.0	0	0	-	0	3	0	0	0	3.0	17
2016	Chicago	15	0	3	3	0	0.0	0.0	0	0	-	0	0	0	0	0	0.0	12
Bears	totals	70	5	27	19	8	0.0	0.0	0	0	-	0	4	0	2	0	0.0	67
NFL to	otals	93	5	29	20	9	0.0	0.0	1	1	1	0	5	1	2	0	0.0	83

$\textbf{ADDITIONAL STATS: Blocked Punts - 1:} \ \text{at TEN } (1/4/12). \ \textbf{Kickoff Returns - } 11 \ \text{for } 230 \ \text{yards}.$

SEASON	/ CAREER	/ PLAYOFF	HIGHS

	2016	Career	Playoff
Tackles	. 2, vs. PHI (9/19)	. 6, at DET (10/18/15)	None
Solos	. 2, vs. PHI (9/19)	. 5, at DET (10/18/15)	None
Pass Defenses	. None	. 1, five times	None
Interceptions	. None	. 1, three times	None
Sacks	. None	. None	None



PERNELL McPHEE

Ht: 6-3 Age: 27 Bears Season: 2 Acquired: Unrestricted free agent in 2015 (BAL)

Wt: 273 **College:** Mississippi State **NFL Season:** 6

LINEBACKER

2016 C	HICAG	O BEARS							
Date	W/L	Opp.	Tkls-S	Sk-YL	INT-Yds	PD	FF	FR	TFL
9/11	L	at HOU			PUP				
9/19	L	PHI			PUP				
9/25	L	at DAL			PUP				
10/2	W	DET			PUP				
10/9	L	at IND			PUP				
10/16	L	JAC			PUP				
10/20	L	at GB	0-0	0-0	0-0	0	0	0	0
10/31	W	MIN	1-1	1-3	0-0	0	1	0	0
11/13	L	at TB	2-2	1-15	0-0	0	0	0	1
11/20	L	at NYG	1-1	0-0	0-0	0	0	0	1
11/27	L	TEN	4-3	0-0	0-0	0	0	0	0
12/4	W	SF	0-0	0-0	0-0	0	0	0	0
12/11	L	at DET	2-0	0-0	0-0	0	0	0	0
12/18	L	GB	3-3	2-16	0-0	0	0	0	3
12/24	L	WAS	3-3	0-0	0-0	0	0	0	0
1/1		at MIN							
Totals	0-0		16-13	4-34	0-0	0	1	0	5

	I ENNELL METTLE STATE STATISTICS																	
REGU	LAR SEASON																	
					1	[ackl	es			Inter	cept	tior	ıs	Fι	ımbl	es	Mis	sc.
Year	Team	GP	GS	Tot	S	Α	Sk	Yds	No	Yds	Lg	TD	PD	FF	FR	Yds	TFL	STT
2011	Baltimore	16	0	23	16	7	6.0	31.0	0	0	-	0	2	1	1	0	4.0	0
2012	Baltimore	12	6	21	18	3	1.5	12.0	0	0	-	0	0	0	0	0	4.0	0
2013	Baltimore	16	0	21	13	8	2.0	13.0	0	0	-	0	1	1	0	0	5.0	0
2014	Baltimore	16	0	27	17	10	7.5	50.0	0	0	-	0	4	1	1	0	11.0	0
2015	Chicago	14	12	64	43	21	6.0	41.0	1	13	13	0	3	0	0	0	10.0	0
2016	Chicago	9	0	16	13	3	4.0	34.0	0	0	-	0	0	1	0	0	5.0	0
Bears	totals	23	12	80	56	24	10.0	75.0	1	13	13	0	3	1	0	0	15.0	0
NFL to	otals	83	18	172	120	52	27.0	181.0	1	13	13	0	10	4	1	0	39.0	0

PERNELL MCPHEE'S NEL STATISTICS

ADDITIONAL STATS: Blocked Punts - 1: at TEN (1/4/12). Kickoff Returns - 11 for 230 yards.

2	2016	Career	Playoff
Tackles	4, vs. TEN (11/27)	. 9, twice	3, at DEN (1/12/13)
Solos	3, vs. TEN (11/27)	8, at SEA (9/27/15)	2, at DEN (1/12/13)
Sacks2	2, vs. GB (12/18)	. 2, five times	1, at DEN (1/12/13)



CAMERON MEREDITH


Ht: 6-3 Wt: 207
Age: 23 College: Illinois State
Bears Season: 2 NFL Season: 2
Acquired: Undrafted free agent in 2015

WIDE RECEIVER

2016 C	2016 CHICAGO BEARS											
Date	W/L	Opp.	Rec	Yds	Avg	Lg	TD	Rush	Yds	Avg	TD	Lg
9/11	L	at HOU			IN	IACTIVE						
9/19	L	PHI			IN	IACTIVE						
9/25	L	at DAL	2	24	12.0	24	0	0	0	0.0	0	0
10/2	W	DET	4	28	7.0	12	0	0	0	0.0	0	0
10/9	L*	at IND	9	130	14.4	30	1	1	6	6.0	0	6
10/16	L*	JAC	11	113	10.3	36	0	0	0	0.0	0	0
10/20	L	at GB	1	12	12.0	12	0	0	0	0.0	0	0
10/31	W*	MIN	1	24	24.0	24	0	0	0	0.0	0	0
11/13	L*	at TB	1	50	50.0	50t	1	0	0	0.0	0	0
11/20	L*	at NYG	4	49	12.3	18	0	0	0	0.0	0	-
11/27	L*	TEN	2	19	9.5	11	0	0	0	0.0	0	-
12/4	W	SF	3	67	22.3	28	0	0	0	0.0	0	-
12/11	L*	at DET	6	72	12.0	31t	1	0	0	0.0	0	-
12/18	L*	GB	9	104	11.6	34	0	0	0	0.0	0	-
12/24	L*	WAS	9	135	15.0	32	1	0	0	0.0	0	-
1/1		at MIN										
Totals	1-8		62	827	13.3	50t	4	1	6	6.0	0	6

					CAMERON M	EREDITH'S I	NFL STA	HSTICS					
REGUL	AR SEASON												
Year	Team	GP-GS	Rec	Yds	Avg	Lg	TD	Rush	Yds	Avg	Lg	TD	STT
2015	Chicago	11-0	11	120	10.9	22	0	0	0	-	-	0	0
2016	Chicago	13-9	62	827	13.1	50t	4	1	6	6.0	6	0	0
NFL to	tals	24-9	73	947	13.0	50t	4	1	6	6.0	6	0	0

	2016	Career	Playoff
Receptions	11, vs. JAC (10/16)	. Same	None
Receiving Yards	135, vs. WAS (12/24)Same	None
Longest Reception	50t, at TB (11/13)	. Same	None
Receiving TDs	1, four times	. Same	None



ZACH MILLER

Ht: 6-5 Age: 31 Bears Season: 3 Wt: 243 College: Nebraska-Omaha NFL Season: 7

Acquired: Waived free agent in 2013 (TB)


TIGHT END

2016 CHICAGO BEARS												
Date	W/L	Opp.	Rec	Yds	Avg	Lg	TD	Rush	Yds	Avg	TD	Lg
9/11	L	at HOU	3	14	4.7	5	0	0	0	0.0	0	-
9/19	L*	PHI	4	33	8.3	12	0	0	0	0.0	0	-
9/25	L*	at DAL	8	78	9.8	26	2	0	0	0.0	0	-
10/2	W*	DET	3	31	10.3	17	1	0	0	0.0	0	-
10/9	L*	at IND	7	73	10.4	23	0	0	0	0.0	0	-
10/16	L*	JAC	6	36	6.0	11	0	0	0	0.0	0	-
10/20	L*	at GB	2	40	20.0	26	0	0	0	0.0	0	-
10/31	W*	MIN	7	88	12.6	21	0	0	0	0.0	0	-
11/13	L	at TB	4	32	8.0	12	0	0	0	0.0	0	-
11/20	L*	at NYG	3	61	20.3	34	1	0	0	0.0	0	-
11/27		TEN										
12/4		SF				•						
12/11		at DET										
12/18		GB										
12/24		WAS										
1/1		at MIN					· ·					
Totals	2-6		47	486	10.3	34	4	0	0	0.0	0	-

	ZACH MILLER'S NFL STATISTICS												
REGUL	AR SEASON					7							
Year	Team	GP-GS	Rec	Yds	Avg	Lg	TD						
2009	Jacksonville	14-0	21	212	10.1	62	2						
2010	Jacksonville	15-5	20	216	10.8	52t	1						
2011	Jacksonville	4-0	4	42	10.5	14t							
2015	Chicago	15-14	34	439	12.9	87t	5						
2016	Chicago	10-8	47	486	10.3	34	4						
Bears	totals	25-22	81	925	11.4	87t	9						
NFL to	tals	58-27	126	1,395	11.1	87t	13						
ADDIT	IONAL CTATC	Vialents De	4	for 11 words	2000 (2 fo	× 10	2) 2010 (1 for 22 yeards) Bushing 2 for 12 yeards 2000 (1 for						

ADDITIONAL STATS: Kickoff Returns - 4 for 41 yards: 2009 (2 for 19 yards); 2010 (1 for 22 yards). **Rushing -** 3 for 12 yards: 2009 (1 for 3 yards); 2010 (2 for 9 yards). **Special Teams Tackles -** 23: 2009 (9); 2010 (12); 2011 (2).

	2016	Career	Playoff
Receptions	8, at DAL (9/25)	. 8, twice	None
Receiving Yards	88, vs. MIN (10/31)	. 107, at STL (11/15/15)	None
Longest Reception	.34, at NYG (11/20)	. 87t, at STL (11/15/15)	None
Receivng TDs	2, at DAL (9/25)	. 2, three times	None



RAHEEM MOSTERT

Ht: 5-10 Age: 24 **Bears Season:** 1 Acquired: Waived free agent in 2016 (CLE)

Wt: 197 College: Purdue NFL Season: 2

RUNNING BACK

2016	CILI		DEA	DC
2010	СП	ILAUU	DEA	C A

Date 9/11 9/19	W/L L L	Opp. Ro at HOU PHI	ush	Yds		ACTICE	TD SQUAD SQUAD	Rec	Yds	Avg	TD	Lg	
9/25 10/2 10/9 10/16 10/20 10/31 11/13 11/20 11/27 12/4 12/11 12/18 12/24	L W L L	at DAL DET at IND JAC at GB MIN at TB at NYG TEN SF at DET GB WAS at MIN	0 0	0	0.0 0.0 PR PR	- ACTICE ACTICE	0	0 0	0 0	0.0	0 0	-	
Totals	0-0		0	0	0.0	-	0	0	0	0.0	0	-	
										,	1	>	



6 PAT O'DONNELL

Ht: 6-4 Age: 25 Bears Season: 3 Wt: 217 College: Miami (FL) NFL Season: 3

Acquired: 6th round of the 2014 draft (191st overall)

PUNTER

2016 CHICAGO BEARS											
DATE	W/L	Opp.	No.	Yds	Avg	Net	Long	In-20			
9/11	L	at HOU	7	296	42.3	38.1	47	2			
9/19	L	PHI	4	151	37.8	37.8	51	1			
9/25	L	at DAL	4	159	39.8	39.0	49	1			
10/2	W	DET	4	196	49.0	14.0	51	0			
10/9	L	at IND	2	92	46.0	36.0	46	0			
10/16	L	JAC	6	261	43.5	43.0	50	4			
10/20	L	at GB	5	225	45.0	43.8	48	3			
10/31	W	MIN	5	222	44.4	41.4	53	3			
11/13	L	at TB	5	218	43.6	42.6	53	2			
11/20	L	at NYG	6	289	48.2	45.8	67	2			
11/27	L	TEN	4	182	45.5	43.5	55	0			
12/4	W	SF	6	233	38.8	28.0	52	2			
12/11	L	at DET	4	188	47.0	40.3	52	2			
12/18	L	GB	2	88	44.0	43.0	48	1			
12/24	L	WAS	1	51	51.0	51.0	51	0			
1/1		at MIN									
Totals	0-0		65	2,851	43.9	38.7	67	23			

	PAT O'DONNELL'S NFL STATISTICS												
REGUI	REGULAR SEASON												
Year	Team	GP	Punts	Yds	Avg	Opp Ret	Yds	Net	TB	In-20	Lg	Blk	
2014	Chicago	16	71	3,107	43.8	33	335	37.7	3	20	61	1	
2015	Chicago	15	70	3,097	44.2	27	197	39.7	4	28	72	1	
2016	Chicago	15	65	2,851	43.8	20	237	38.7	5	23	67	0	
NFL totals 46 206 9,055 44.0 80 769 38.6 12 71 72								2					
ADDITIONAL STATS: Special Teams Tackles - 4: 2014 (2); 2015 (2).													

	2016	Career	Playoff
Punts	7, at HOU (9/11)	10, at SEA (9/27/15)	None
Punting Yards	296, at HOU (9/11)	477, at SEA (9/27/15)	None
Gross Avg. (Min 4)	44.4, vs. MIN (10/31)	51.3, at ATL (10/12/14)	None
Punts In-the-20	4, vs. JAC (10/16)	4, twice	None
Longest Punt	67, at NYG (1120)	72, at SEA (9/27/15)	None



LOGAN PAULSEN

Ht: 6-5 Wt: 268
Age: 29 College: UCLA
Bears Season: 1 NFL Season: 7
Acquired: Waived free agent in 2016 (WAS)

TIGHT END


2016 C	2016 CHICAGO BEARS											
Date	W/L	Opp.	Rec	Yds	Avg	Lg	TD R	ush	Yds	TD	Lg	
9/11	L*	at HOU	0	0	0.0	-	0	0	0	0	0	
9/19	L*	PHI	0	0	0.0	-	0	0	0	0	0	
9/25	L	at DAL	0	0	0.0	-	0	0	0	0	0	
10/2	W*	DET	2	10	5.0	7	0	0	0	0	0	
10/9	L*	at IND	0	0	0	-	0	0	0	0	0	
10/16	L*	JAC	0	0	0	-	0	0	0	0	0	
10/20	L*	at GB	0	0	0	-	0	0	0	0	0	
10/31	W*	MIN	1	5	5.0	5	0	0	0	0	0	
11/13	L*	at TB	0	0	0.0	-	0	0	0	0	0	
11/20	L*	at NYG	0	0	0.0	-	0	0	0	0	0	
11/27	L*	TEN	0	0	0.0	-	0	0	0	0	0	
12/4	W*	SF	0	0	0.0	-	0	0	0	0	0	
12/11	L	at DET	0	0	0.0	-	0	0	0	0	0	
12/18	L	GB	0	0	0.0	-	0	0	0	0	0	
12/24	L*	WAS	0	0	0.0	-	0	0	0	0	0	
1/1		at MIN										
Totals	3-9		3	15	5.0	7	0	0	0	0	0	

					LOGAN PAI	JLSEN'S NF	L STATISTI	CS
REGUL	AR SEASON							
Year	Team	GP-GS	Rec	Yds	Avg	Lg	TD	
2010	Washington	11-0	2	10	5.0	9	1	
0011	14/	10.0	11	100	10 5	0.4	0	

20 2011 Washington 16-6 138 12.5 0 2012 Washington 16-10 25 308 12.3 31 1 2013 Washington 16-14 28 267 9.5 33 3 13 6.0 16t 2014 Washington 16-12 78 1 2016 Chicago 3 15 5.0 7 0 15-12 NFL totals 90-54 82 816 10.0 33 6

ADDITIONAL STATS: Kickoff Returns - 3 for 17 yards: 2011 (2 for 7 yards); 2014 (1 for 10 yards).

SEASON / CAREER / PLAYOFF HIGHS



TRACY PORTER

Wt: 200 College: Indiana NFL Season: 9 Ht: 5-11 **Age:** 29 Bears Season: 2 Acquired: Waived free agent in 2015 (WAS)

DEFENSIVE BACK

2016 0	HICAG	O BEARS							
Date	W/L	Opp.	Tkls-S	Sk-YL	INT-Yds	PD	FF	FR	TFL
9/11	L*	at HOU	4-3	0-0	1-3	1	0	0	0
9/19	L*	PHI	6-6	0-0	0-0	1	0	0	0
9/25	L*	at DAL	5-4	0-0	0-0	0	0	0	0
10/2	W*	DET	1-1	0-0	0-0	0	0	0	0
10/9	L*	at IND	4-4	0-0	0-0	1	0	0	0
10/16	L*	JAC	0-0	0-0	1-25	2	0	0	0
10/20	L*	at GB	2-1	0-0	0-0	0	0	0	0
10/31	W*	MIN	6-6	0-0	0-0	0	0	0	0
11/13	L*	at TB	4-4	0-0	0-0	0	0	0	0
11/20	L*	at NYG	2-2	0-0	0-0	2	0	0	0
11/27	L*	TEN	2-2	0-0	0-0	1	1	0	0
12/4	W*	SF	2-2	0-0	0-0	0	0	0	0
12/11	L*	at DET	3-3	0-0	0-0	1	0	0	0
12/18	L*	GB	3-3	0-0	0-0	0	0	0	0
12/24	L*	WAS	2-2	0-0	0-0	0	0	0	0
1/1		at MIN							
Totals	3-12		46-43	0-0	2-28	9	1	0	0

					TRA	CY PO	ORTER'	S NFL S	STAT	ISTIC	S							
REGUI	LAR SEASON																	
				1	1	ackl	es			Inter	cept	tior	าร	Fumbles			Misc.	
Year	Team	GP	GS	Tot	S	Α	Sk	Yds	No	Yds	Lg	TD	PD	FF	FR	Yds	TFL	STT
2008	New Orleans	5	5	25	23	2	1.0	8.0	1	25	25	0	5	0	0	0	3.0	0
2009	New Orleans	12	11	58	49	9	0.0	0.0	4	72	54t	1	12	2	0	0	0.0	0
2010	New Orleans	12	12	60	45	15	0.0	0.0	1	5	5	0	6	0	2	0	5.0	0
2011	New Orleans	14	11	52	42	10	0.0	0.0	1	-7	-7	0	9	2	1	0	2.0	0
2012	Denver	6	4	21	16	5	0.0	0.0	1	43	43t	1	6	0	0	0	2.0	0
2013	Oakland	16	16	67	53	14	1.5	11.5	2	44	43t	1	12	0	0	0	5.0	0
2014	Washington	3	1	5	3	2	0.0	0.0	0	0	-	0	1	1	0	0	0.0	0
2015	Chicago	14	13	38	34	4	0.0	0.0	1	2	2	0	12	1	0	0	0.0	0
2016	Chicago	15	15	46	43	3	0.0	0.0	2	28	25	0	9	1	0	0	0.0	0
Bears	totals	29	28	84	77	7	0.0	0.0	3	30	25	0	21	2	0	0	0.0	0
NFL to	otals	96	87	372	308	64	2.5	19.5	13	212	54t	3	72	7	3	0	17.0	0
SEASO	ON / CAREER /	/ PL/	AYOFF	F HIGH	IS													

	2016	Career	Playoff
Tackles	6, twice	10, vs. NYG (11/28/11)	None
Solos	6, twice	8, three times	None
Pass Defenses	2, twice	5, twice	None
Interceptions	1, twice	1, 13 times	None



CHRIS PROSINSKI

Ht: 6-1 Wt: 213
Age: 29 College: Wyoming
Bears Season: 2 NFL Season: 6
Acquired: Waived free agent in 2015 (PHI)

DEFENSIVE BACK

2016 C	HICAG	O BEARS							
Date	W/L	Opp.	Tkls-S	Sk-YL	INT-Yds	PD	FF	FR	TFL
9/11	L	at HOU	0-0	0-0	0-0	0	0	0	0
9/19	L	PHI	3-3	0-0	0-0	0	0	0	0
9/25	L	at DAL	2-1	0-0	0-0	0	0	0	0
10/2	W	DET	0-0	0-0	0-0	0	0	0	0
10/9	L	at IND	8-6	0-0	0-0	0	0	0	0
10/16	L	JAC	0-0	0-0	0-0	0	0	0	0
10/20	L*	at GB	1-1	0-0	0-0	0	0	0	0
10/31	W	MIN	1-0	0-0	0-0	0	0	0	0
11/13	L	at TB	3-2	0-0	0-0	0	0	0	1
11/20	L	at NYG	0-0	0-0	0-0	0	0	0	0
11/27	L	TEN	0-0	0-0	0-0	0	0	0	0
12/4	W	SF	0-0	0-0	0-0	0	0	0	0
12/11	L	at DET	0-0	0-0	0-0	0	0	0	0
12/18	L	GB	0-0	0-0	0-0	0	0	0	0
12/24	L	WAS	0-0	0-0	0-0	0	0	0	0
1/1		at MIN							
Totals	0-1		18-13	0-0	0-0	0	0	0	1

	CHRIS PROSINSKI'S NFL STATISTICS																	
REGUI	REGULAR SEASON																	
				1	1	Tackles			Interceptions				IS	Fumbles			Misc.	
Year	Team	GP	GS	Tot	S	Α	Sk	Yds	No	Yds	Lg	TD	PD	FF	FR	Yds	TFL	STT
2011	Jacksonville	13	1	14	11	3	0.0	0.0	0	0	-	0	0	0	1	0	0.0	5
2012	Jacksonville	16	7	50	39	11	0.0	0.0	1	6	6	0	4	0	0	0	0.0	3
2013	Jacksonville	16	1	7	5	2	0.0	0.0	0	0	-	0	2	0	0	0	0.0	9
2014	TOTAL	11	0	2	2	0	0.0	0.0	0	0	-	0	0	0	0	0	1.0	10
2015	Chicago	13	5	23	21	2	1.0	0.0	0	0	-	0	0	1	0	0	0.0	9
2016	Chicago	15	1	18	13	5	0.0	0.0	0	0	-	0	0	0	0	0	1.0	7
Bears	totals	28	6	50	41	9	0.0	0.0	0	0	-	0	0	1	0	0	1.0	16
NFL to	otals	84	15	114	91	23	1.0	0.0	1	6	6	0	6	1	1	0	2.0	43
SEASO	ON / CAREER	/ PL/	YOFI	F HIGH	S													
	2	2016					Career Playoff											
Tackle	es 8	3, at	IND (10/9)			. 12, vs	. NE (12	2/23/	12)		Nor	ie					
Solos	E	3, at	IND (10/9)														
Pass	Defenses N	lone					. 1, six	times				Nor	ie					
Interd	eptions N	lone					. 1, vs.	NE (12/	23/1	2)		Nor	ie					




College: Southern Illinois NFL Season: 2

2016 C	HICAG	BEARS									
Date	W/L	Opp.	Rec	Yds	Avg	Lg	TD Rus	h Y	'ds	TD	Lg
9/11	L	at HOU			NOT	Γ WITH	TEAM				
9/19	L	PHI			NOT	Γ WITH	TEAM				
9/25	L	at DAL			NOT	Γ WITH	TEAM				
10/2	W	DET			NOT	Γ WITH	TEAM				
10/9	L	at IND			NOT	Γ WITH	TEAM				
10/16	L	JAC			NOT	Γ WITH	TEAM				
10/20	L	at GB			NOT	Γ WITH	TEAM				
10/31	W	MIN			NOT	Γ WITH	TEAM				
11/13	L	at TB			NOT	Γ WITH	TEAM				
11/20	L	at NYG			NOT	Γ WITH	TEAM				
11/27	L	TEN			NOT	Γ WITH	TEAM				
12/4	W	SF			NOT	Γ WITH	TEAM				
12/11	L	at DET			NOT	Γ WITH	TEAM				
12/18	L	GB				INA	CTIVE				
12/24	L	WAS	0	0	0.0	-	0	0	0	0	-
1/1		at MIN									
Totals	0-0		0	0	0.0	-	0	0	0	0	-

					MYCOLE P	RUITT'S NFI	L STATISTICS	
REGUL	AR SEASON							
Year	Team	GP-GS	Rec	Yds	Avg	Lg	TD	
2015	Minnesota	16-3	10	89	8.9	32	0	
2016	TOTAL	3-0*	1	7	7.0	7	0	
NFL to	tals	19-3	11	96	8.7	32	6	

	2016	Career	Playoff
Receptions	1, vs. NYG (10/3)*	2, three times	2, vs. SEA (1/10/16)
Receiving Yards	7, vs. NYG (10/3)*	36, at ARI (12/10/15)	22, vs. SEA (1/10/16)
Longest Reception	n .7, vs. NYG (10/3)*	32, at ARI (12/10/15)	18, vs. SEA (1/10/16)
Receivng TDs	None	None	None

^{*}Two games with MIN



9 EDDIE ROYAL

Ht: 5-10 Wt: 190
Age: 30 College: Virginia Tech
Bears Season: 2 NFL Season: 9
Acquired: Unrestricted free agent in 2015 (SD)

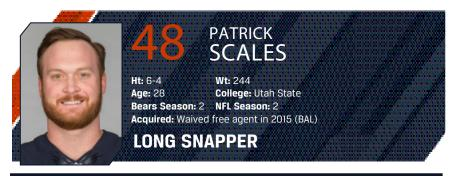
WIDE RECEIVER

2016 C	HICAG	O BEARS										
Date	W/L	Opp.	Rec	Yds	Avg	Lg	TD	Rush	Yds	Avg	TD	Lg
9/11	L	at HOU	4	57	14.3	19	1	0	0	-	0	-
9/19	L	PHI	4	52	13.0	31	0	0	0	-	0	-
9/25	L*	at DAL	3	21	7.0	10	0	0	0	-	0	-
10/2	W	DET	7	111	15.9	64	1	0	0	-	0	-
10/9	L	at IND	7	43	6.1	12	0	0	0	-	0	-
10/16	L	JAC	4	54	13.5	17	0	0	0	-	0	-
10/20	L	at GB			IN	ACTIVE						
10/31	W	MIN			IN	ACTIVE						
11/13	L	at TB	1	24	24.0	24	0	0	0	-	0	-
11/20	L	at NYG	2	13	6.5	11	0	0	0	-	0	-
11/27	L	TEN	1	-6	-6.0	-6	0	0	0	-	0	-
12/4	W	SF			IN	ACTIVE						
12/11	L	at DET			IN	ACTIVE						
12/18	L	GB			IN	ACTIVE		`				
12/24		WAS					74					
1/1		at MIN										
Totals	0-1		33	369	11.2	64	2	0 0	0	-	0	-

					FDDIF R	OYAL'S NFL	STATIST	ICS	9900				
DECIII	AD CEACON				LUUILII		317(1131						
	AR SEASON	GP-GS	Doo	Vde	Arras		TD	Duck	Yds	A	I	TD	
Year 2008	Team		Rec 91	Yds	Avg 10.8	lg OOt	עו 5	Rush 11	109	Avg 9.9	Lg 71		
	Denver	15-15		980		93t	5	11	109		/ I	0	
2009	Denver	14-12	37	345	9.3	20	U	ı	l 01	1.0	I	0	
2010	Denver	16-10	59	627	10.6	41	4	6	61	10.2	20	0	
2011	Denver	12-8	19	155	8.2	26t		7	48	6.9	11	0	
2012	San Diego	10-2	23	234	10.2	31		3	22	7.3	11	0	
2013	San Diego	15-3	47	631	13.4	54	8	3	21	7.0	15	0	
2014	San Diego	16-11	62	778	12.5	47t	7	3	14	4.7	15	0	
2015	Chicago	9-9	37	238	6.4	30	1		-1	-1.0	-1	0	
2016	Chicago	9-1	33	369	11.2	64	2	0	0	0.0	-	0	
Bears		18-10	70	607	8.7	64	3	1	-1	-1.0	-1	0	
NFL to	tals	116-71	408	4,357	10.7	93t	28	35	275	7.9	71	0	
Year	Team	KR	Yds	Avg	LG	TD		PR	FC	Yds	Avg	Lg	TD
2008	Dever	23	600	26.1	95	0		14	10	140	10.0	36	0
2009	Denver	26	621	23.9	93t	1		30	13	335	11.2	71t	1
2010	Denver	5	107	21.4	33	0		25	12	298	11.9	33	0
2011	Denver	3	47	15.7	20	0		12	9	194	16.2	85t	1
2012	San Diego	0	0	-	-	0		12	2	64	5.3	14	0
2013	San Diego	0	0	-	-	0		7	7	41	5.9	12	0
2014	San Diego	0	0	-	-	0		11	6	100	9.1	58	0
2015	Chicago	0	0	-	-	0		1	0	16	16.0	16	0
2016	Chicago	0	0	-	_	0		19	15	166	8.7	65t	1
Bears		0	0	-	_	0		20	15	182	9.1	65t	1
NFL to		57	1,375	24.1	95	1		127	74	1,337	10.5	85t	3
	ONAL CTATC.	O	•). 71 word n	int roturn of	OD /10	(10/00)	00	•			20)

ADDITIONAL STATS: Special Teams Touchdowns - 3: 71-yard punt return at SD (10/19/09), 93-yard kickoff return at SD (10/19/09); 85-yard punt return touchdown at OAK (11/6/11); 65-yard punt return touchdown vs. PHI (9/19). 2-pt conversions - 1: 2008 - 1 (receiving). Passing - 0 for 1: 2008 - 0 for 1.

	2016	Career	Playoff
Receptions	7, twice	11, at SD (12/28/08)	3, vs. PIT (1/8/12)
Receiving Yards	111, vs. DET (10/2)	164, at CLE (11/6/08)	49, vs. PIT (1/8/12)
Longest Reception	on .64, vs. DET (10/2)	93t, at CLE (11/6/08)	33, at CIN (1/5/14)
Receivna TDs	1. twice	3. at PHI (9/14/13)	1. vs. PIT (1/8/12)



PATRICK SCALES' NFL STATISTICS

GAMES PLAYED-STARTED - 14-0: 2014 BAL (2-0); 2015 CHI (5-0); 2016 CHI (15-0).



GREG SCRUGGS

Ht: 6-3 Wt: 277
Age: 23 College: Louisville
Bears Season: 2 NFL Season: 4
Acquired: Waived free agent in 2015 (SEA)

TIGHT END

2010	CUI		DEADC
/ UID	1.01	I AIII	BEARS

Date	W/L	Opp.	Rec	Yds	Avg	Lg	TD R	ush \	Yds	TD	Lg
9/11	L	at HOU	0	0	0	-	0	0	0	0	-
9/19	L	PHI	0	0	0	-	0	0	0	0	-
9/25	L	at DAL	0	0	0	-	0	0	0	0	-
10/2		DET									
10/9		at IND									
10/16		JAC									
10/20		at GB									
10/31		MIN									
11/13		at TB									
11/20		at NYG									
11/27		TEN									
12/4		SF								7	
12/11		at DET									
12/18		GB									
12/24		WAS									

Totals 0-0	0	0	0	-	0	0	0	0		1	
Color Color Color Color Color	7777		3000	******		CDEC	CCDLI	CCCLNI	700	CT A	į

|--|

REGUL	AR SEASON						
Year	Team	GP-GS	Rec	Yds	Avg	Lg	TD
2012	Seattle	11-0	0	0	0.0	-	0
2014	Washington	3-0	0	0	0.0	-	0 (
2015	Washington	1-0	0	0	0.0	-	0
2016	Chicago	3-0	0	0	0.0	-	0
NFL to	tals	18-0	0	0	0	0	0

ADDITIONAL STATS: Tackles-9: 2012 (5) 2014 (1), 2015 (3) Sacks 3: - 2012 (2), 2015 (1)

SEASON / CAREER / PLAYOFF HIGHS

at MIN

	2016	Career	Playoff
Receptions	None	None	None
Receiving Yards	None	None	None
		None	
		None	



JOSH SITTON'S NFL STATISTICS

GAMES PLAYED-STARTED - 127-118: 2008 GB (11-2); 2009 GB (16-16); 2010 GB (16-16); 2011 GB (14-14); 2012 GB (16-16); 2013 GB (16-16); 2014 GB (16-16); 2015 GB (16-16); 2016 CHI (12-11).



2016 CHICAGO BEARS

Date	W/L	Opp.	Tkls-S	Sk-YL	INT-Yds	PD	FF	FR	TFL
9/11	L	at HOU		N	OT WITH TE	AM			
9/19	L	PHI		Р	RACATICE S	SQUAD	1		
9/25	L	at DAL		Р	RACTICE S	DAUÇ			
10/2	W	DET		Р	RACTICE S	DAUÇ			
10/9	L	at IND		Р	RACTICE S	DAUÇ			
10/16	L	JAC		Р	RACTICE S	DAUÇ			
10/20	L	at GB		Р	RACTICE S	DAUÇ			
10/31	W	MIN		Р	RACTICE S	DAUÇ			
11/13	L	at TB		Р	RACTICE S	DAUÇ			
11/20	L	at NYG		D	ID NOT PLA	·Υ			
11/27		TEN							
12/4		SF							
12/11		at DET					7		
12/18		GB							
12/24		WAS							
1/1		at MIN							
Totals	0-0		0-0	0-0	0-0	0	0	0	0

KLUOL	AR SEASON				-	Tacki	es			nter	cepti	nns	Fı	umbl	PC	Mi	SC.
Year	Team	GP	GS	Tot	c	Λ	CI/	Yds	I			D PD				TFL	
	Chicago		0	0	0	0	0.0	0.0	0	0	-9,	0	0	0	0	0.0	0
NFL to		0	0	0	0	0	0.0 0.0	0.0	0	0		0 0	0	0	0	0.0	0
SEASO	N / CAREER			HIGH	S								>				
		2016					Care	er			Р	layoff					
Tackle	S	. None					. None				N	one					
Solos		. None					. None				N	one					
Tackle	s For Loss	. None					. None				N	one					
Cooks		None					None				N	one					



93 WILL SUTTON

Ht: 6-0 Wt: 297
Age: 24 College: Arizona State
Bears Season: 3 NFL Season: 3
Acquired: 3rd round of the 2014 draft

DEFENSIVE LINE

HICAG	O BEARS							
W/L	Opp.	Tkls-S	Sk-YL	INT-Yds	PD	FF	FR	TFL
L	at HOU			INACTIVE				
L	PHI	1-0	0-0	0-0	0	0	0	0
L*	at DAL	5-2	0-0	0-0	1	0	0	0
W*	DET	3-3	0-0	0-0	0	0	0	0
L*	at IND	0-0	0-0	0-0	0	0	0	0
L*	JAC	1-1	0-0	0-0	0	0	0	0
L	at GB	0-0	0-0	0-0	0	0	0	_ 0
W*	MIN	1-0	0-0	0-0	0	0	0	0
L*	at TB	4-2	0-0	0-0	0	0	0	0
	at NYG							Y
	TEN							
	SF						•	
	at DET							
	GB							
	WAS							
	at MIN							
2-4		15-8	0-0	0-0	1	0	0	0
	W/L L L* W* L* L* L* L*	L at HOU L PHI L* at DAL W* DET L* at IND L* JAC L at GB W* MIN L* at TB at NYG TEN SF at DET GB WAS at MIN	W/L Opp. Tkls-S L at HOU 1-0 L* at DAL 5-2 W* DET 3-3 L* at IND 0-0 L* JAC 1-1 L at GB 0-0 W* MIN 1-0 L* at TB 4-2 at NYG TEN SF at DET GB WAS at MIN at MIN Incompany of the company of	W/L Opp. Tkls-S Sk-YL L at HOU 0-0 L* at DAL 5-2 0-0 W* DET 3-3 0-0 L* at IND 0-0 0-0 L* JAC 1-1 0-0 L at GB 0-0 0-0 W* MIN 1-0 0-0 L* at TB 4-2 0-0 at NYG TEN SF at DET GB WAS at MIN	W/L Opp. Tkls-S Sk-YL INT-Yds L at HOU INACTIVE L PHI 1-0 0-0 0-0 L* at DAL 5-2 0-0 0-0 W* DET 3-3 0-0 0-0 0-0 L* at IND 0-0 0-0 0-0 0-0 L* JAC 1-1 0-0 0-0 0-0 L at GB 0-0 0-0 0-0 0-0 W* MIN 1-0 0-0 0-0 0-0 L* at TB 4-2 0-0 0-0 0-0 SF at DET GB WAS at MIN INT-Yds INACTIVE	W/L Opp. Tkls-S Sk-YL INT-Yds PD L at HOU 0-0 0-0 0-0 0 L* at DAL 5-2 0-0 0-0 0 L* at IND 0-0 0-0 0-0 0 L* at IND 0-0 0-0 0-0 0 L* JAC 1-1 0-0 0-0 0 L at GB 0-0 0-0 0-0 0 W* MIN 1-0 0-0 0-0 0 L* at TB 4-2 0-0 0-0 0 SF at DET GB WAS at MIN INT-Yds INT-Yds PD	W/L Opp. Tkls-S Sk-YL INT-Yds PD FF L at HOU	W/L Opp. Tkls-S Sk-YL INT-Yds PD FF FR L at HOU

				WIL	L SU	TTON'	S NFL S	TATI	STICS								
LAR SEASON													1				
			ı	1	Tackl	es		,	Inter	cept	tion	S	Fl	imbl	es	Mis	SC.
Team	GP	GS	Tot	S	Α	Sk	Yds	No	Yds	Lg	TD	PD	FF	FR	Yds	TFL	STT
Chicago	15	5	25	21	4	0.0	0.0	0	0	-	0	2	0	0	0	2.5	0
Chicago	13	7	37	20	17	0.0	0.0	0	0	-	0	4	0	0	0	2.0	0
Chicago	8	6	15	8	7	0.0	0.0	0	0	-	0	1	0	0	0	0.0	0
otals	36	18	77	49	28	0.0	0.0	0	0	-	0	6	0	0	0	4.5	0
	Team Chicago Chicago Chicago	Team GP Chicago 15 Chicago 13 Chicago 8	Team GP GS Chicago 15 5 Chicago 13 7 Chicago 8 6	Team GP GS Tot Chicago 15 5 25 Chicago 13 7 37 Chicago 8 6 15	Team GP GS Tot S Chicago 15 5 25 21 Chicago 13 7 37 20 Chicago 8 6 15 8	Tackl Team GP GS Tot S A Chicago 15 5 25 21 4 Chicago 13 7 37 20 17 Chicago 8 6 15 8 7	Tackles Team GP GS Tot S A Sk Chicago 15 5 25 21 4 0.0 Chicago 13 7 37 20 17 0.0 Chicago 8 6 15 8 7 0.0	LAR SEASON Tackles Team GP GS Tot S A Sk Yds Chicago 15 5 25 21 4 0.0 0.0 Chicago 13 7 37 20 17 0.0 0.0 Chicago 8 6 15 8 7 0.0 0.0	Tackles Team GP GS Tot S A Sk Yds No Chicago 15 5 25 21 4 0.0 0.0 0 Chicago 13 7 37 20 17 0.0 0.0 0 Chicago 8 6 15 8 7 0.0 0.0 0	Tackles Interview Team GP GS Tot S A Sk Yds No Yds Chicago 15 5 25 21 4 0.0 0.0 0.0 0 0 0 Chicago 13 7 37 20 17 0.0 0.0 0.0 0 0 0 Chicago 8 6 15 8 7 0.0 0.0 0.0 0 0 0	Tackles Intercept Team GP GS Tot S A Sk Yds No Yds Lg Chicago 15 5 25 21 4 0.0 0.0 0 0 - Chicago 13 7 37 20 17 0.0 0.0 0 0 - Chicago 8 6 15 8 7 0.0 0.0 0 0 -	Tackles Interception Team GP GS Tot S A Sk Yds No Yds Lg TD Chicago 15 5 25 21 4 0.0 0.0 0 0 - 0 Chicago 13 7 37 20 17 0.0 0.0 0 0 - 0 Chicago 8 6 15 8 7 0.0 0.0 0 0 - 0	Tackles Interceptions Team GP GS Tot S A Sk Yds No Yds Lg TD PD Chicago 15 5 25 21 4 0.0 0.0 0.0 0 0 - 0 2 Chicago 13 7 37 20 17 0.0 0.0 0.0 0 0 - 0 4 Chicago 8 6 15 8 7 0.0 0.0 0.0 0 0 - 0 1	Tackles Interceptions FC Team GP GS Tot S A Sk Yds No Yds Lg TD PD FF Chicago 15 5 25 21 4 0.0 0.0 0 0 - 0 2 0 Chicago 13 7 37 20 17 0.0 0.0 0 0 - 0 4 0 Chicago 8 6 15 8 7 0.0 0.0 0 0 - 0 1 0	Tackles	Tackles Tackles Interceptions Fumbles Fumbles Team GP GS Tot S A Sk Yds No Yds Lg TD PD FF FR Yds Chicago 15 5 25 21 4 0.0 0.0 0 0 - 0 2 0 0 0 0 0 0 0 0	Tackles

	2016	Career	Playoff
Tackles	5, at DAL (9/25)	6, vs. DEN (11/22/15)	None
Solos	3, vs. DET (10/2)	4, twice	None
Tackles For Loss	. None	1, twice	None
Sacks	None	None	None



DEONTE THOMPSON

Ht: 6-0 Wt: 205
Age: 27 College: Florida
Bears Season: 2 NFL Season: 4
Acquired: Waived free agent in 2015 (BUF)

WIDE RECEIVER

2016 C	HICAG	O BEARS										
Date	W/L	Opp.	Rec	Yds	Avg	Lg	TD	Rush	Yds	Avg	TD	Lg
9/11	L	at HOU	0	0	0	-	0	0	0	0.0	0	-
9/19	L	PHI	0	0	0	-	0	0	0	0.0	0	-
9/25	L	at DAL	0	0	0	-	0	0	0	0.0	0	-
10/2	W	DET	0	0	0	-	0	0	0	0.0	0	-
10/9	L	at IND	0	0	0	-	0	0	0	0.0	0	-
10/16	L	JAC	0	0	0	-	0	0	0	0.0	0	-
10/20	L	at GB	1	4	4.0	4	0	0	0	0.0	0	-
10/31	W	MIN	0	0	0.0	-	0	0	0	0.0	0	-
11/13	L	at TB	0	0	0.0	-	0	0	0	0.0	0	-
11/20	L*	at NYG	1	10	10.0	10	0	0	0	0.0	0	-
11/27	L*	TEN	5	44	8.8	14	1	0	0	0.0	0	-
12/4	W*	SF	2	19	9.5	11	0	0	0	0.0	0	-
12/11	L*	at DET	2	28	14.0	24	0	0	0	0.0	0	-
12/18	L*	GB	8	110	13.8	20	0	0	0	0.0	0	-
12/24	L	WAS	3	34	11.3	18	1	0	0	0.0	0	-
1/1		at MIN										
Totals	1-4		22	249	11.3	24	2	0	0	0.0	0	-

					DEONTE THO	MPSON'S N	NFL STA	TISTICS					
REGUL	AR SEASON												
Year	Team	GP-GS	Rec	Yds	Avg	Lg	TD	Rush	Yds	Avg	Lg	TD	
2012	Baltimore	6-0	5	51	10.2	25	0	0	0	-	-	0	
2013	Baltimore	7-0	10	96	9.6	33	0	0	0	-	-	0	
2014	Buffalo	1-0	0	0	-	-	0	0	0	-	-	0	
2015	Chicago	7-0	2	81	40.5	45	0	0	0	-	-	0	
2016	Chicago	15-5	22	249	11.3	24	2	0	0	-	-	0	
Bears	totals	22-5	24	330	13.8	45	2	0	0	-	-	0	
NFL to	tals	36-5	39	477	12.2	45	2	0	0	-	-	0	
Year	Team	KR	Yds	Avg	LG	TD		PR	FC	Yds	Avg	Lg	TD
2012	Baltimore	15	389	25.9	49	0		0	0	0	-	-	0
2013	Baltimore	7	201	28.7	47	0		0	0	0	-	-	0
2014	Buffalo	0	0	-	-	0		0	0	0	-	-	0
2015	Chicago	14	409	29.2	74	0		0	0	0	-	-	0
2016	Chicago	32	697	21.8	40	0		0	0	0	-	-	0
Bears	totals	46	1,106	24.0	74	0		0	0	0	-	-	0
NFL to	tals	68	1,696	24.9	74	0		0	0	0	-	-	0

	2016	Career	Playoff
Receptions	8, vs. GB (12/18)	. Same	None
Receiving Yards	110, vs. GB (12/18)	. Same	None
Longest Reception	at DET (12/11)	. 45, vs. DET (1/3)	None
Receivna TDs	1. twice	. Same	None



2016 C	HICAG	O BEARS							
Date	W/L	Opp.	Tkls-S	Sk-YL	INT-Yds	PD	FF	FR	TFL
9/11	L	at HOU		P	RACTICE S	DAUÇ			
9/19	L	PHI		P	RACTICE S	DAUÇ			
9/25	L	DAL		P	RACTICE S	DAUÇ			
10/2	W*	DET	2-2	0-0	0-0	0	0	0	1
10/9	L	at IND	0-0	0-0	0-0	0	0	0	0
10/16	L	JAC	0-0	0-0	0-0	0	0	0	0
10/20	L	at GB	0-0	0-0	0-0	0	0	0	0
10/31	W	MIN	0-0	0-0	0-0	0	0	0	0
11/13	L	at TB			INACTIVE				
11/20	L	at NYG			INACTIVE				
11/27	L	TEN	0-0	0-0	0-0	0	0	0	0
12/4	W*	SF	3-2	0-0	0-0	1	0	0	0
12/11	L*	at DET	6-4	0-0	0-0	0	0	0	1
12/18	L*	GB	6-6	0-0	0-0	0	0	0	2
12/24	L	WAS	0-0	0-0	0-0	0	0	0	0
1/1		at MIN							
Totals	2-2		17-14	0-0	0-0	1	0	0	4

REGU	LAR SEASON																	
					1	ľack l	es			Inter								SC.
Year	Team	GP	GS	Tot	S	Α	Sk	Yds									TFL	STT
2015	Chicago	7	3	23			0.0	0.0	0	0	-	0	0	0	2	0	1	1
2016	Chicago	10	4	17	14	3	0.0	0.0	0	0	-	0	1	0	0	0	4	1
	otals		7	40			0.0	0.0		0						0	5	2
Tacki	es	. 6. tw	ice						/20/	15)			•					
		2016					Care			\			yoff					
	es For Loss																	
	eptions																	
IIIICEIC	3																	



DANNY TREVATHAN

Ht: 6-1 Age: 26 Bears Season: 1 Wt: 239 College: Kentucky NFL Season: 5

Acquired: Unrestricted free agent in 2016 (DEN)


LINEBACKER

2016 C	HICAG	O BEARS							
Date	W/L	Opp.	Tkls-S	Sk-YL	INT-Yds	PD	FF	FR	TFL
9/11	L*	at HOU	11-7	1-7	0-0	0	0	0	1.0
9/19	L*	PHI	4-4	0-0	0-0	0	0	0	0.0
9/25	L	at DAL			INACTIVE				
10/2	W	DET			NACTIVE				
10/9	L*	at IND	6-4	0-0	0-0	0	0	0	0.0
10/16	L*	JAC	4-3	0-0	0-0	1	0	0	0.0
10/20	L	at GB	6-6	0-0	0-0	0	0	0	0.0
10/31	W*	MIN	6-3	0-0	0-0	2	0	0	0.0
11/13	L*	at TB	13-9	0-0	0-0	1	0	0	0.0
11/20	L*	at NYG	11-9	0-0	0-0	0	0	0	0.0
11/27	L*	TEN	5-4	0-0	0-0	0	0	0	0.0
12/4		SF							
12/11		at DET							
12/18		GB			· ·				
12/24		WAS							
1/1		at MIN							
Totals	1-6		66-49	1-7	0-0	4	0	0	1.0

DANNY	TREVAT	'HAN'S	NFL S	TA	TIST	ICS

REGU	LAR SEASON										A							
				ı	1	[ackle	es		1	Inter	cept	ior	IS	Fu	ımbl	es	Mi	SC.
Year	Team	GP	GS	Tot	S	Α	Sk	Yds	No	Yds	Lg	TD	PD	FF	FR	Yds	TFL	STT
2012	Denver	16	0	30	21	9	1.0	0.0	0	0	-	0	2	0	0	0	1	3
2013	Denver	16	16	125	85	40	2.0	18.0	3	29	29	b	10	3	1	0	7	4
2014	Denver	3	1	11	9	2	0.0	0.0	0	0	- ,	0	0	0	0	0	0	0
2015	Denver	16	16	109	73	36	0.0	0.0	2	39	25t	1	6	0	0	0	3	1
2016	Chicago	9	8	66	49	17	1.0	7.0	0	0	-	0	4	0	0	0	1	0
NFL to	otals	59	40	341	237	104	4.0	25.0	5	68	29	1	22	3	1	0	12	7

	2016	Career	Playoff
Tackles	2016 13, at TB (11/131)	19, at IND (11/8/15)	12, vs. SEA (2/2/14)
Solos	9, twice	9, four times	8, twice
Tackles For Loss	.1, at HOU (9/11)	2, at HOU (12/22/13)	1, twice
Interceptions	None	1, five times	None
Sacks	1, at HOU (9/11)	1, three times	None



98 MITCH UNREIN


Ht: 6-4 Wt: 299
Age: 29 College: Wyoming
Bears Season: 2 NFL Season: 6
Acquired: Wiaved free agent in 2015 (SD)

DEFENSIVE LINE

2016 C	HICAG	O BEARS							
Date	W/L	Opp.	Tkls-S	Sk-YL	INT-Yds	PD	FF	FR	TFL
9/11	L	at HOU	0-0	0-0	0-0	0	0	0	0
9/19	L	PHI	0-0	0-0	0-0	0	0	0	0
9/25	L*	at DAL	4-0	0-0	0-0	0	0	0	0
10/2	W*	DET	3-2	0-0	0-0	0	0	0	0
10/9	L*	at IND	4-2	0-0	0-0	0	0	0	0
10/16	L*	JAC	1-1	0-0	0-0	0	0	0	0
10/20	L*	at GB	2-0	0-0	0-0	0	0	0	0
10/31	W*	MIN	2-2	0-0	0-0	0	0	0	0
11/13	L	at TB			INACTIVE				
11/20	L	at NYG			INACTIVE				
11/27	L	TEN			INACTIVE				
12/4	W	SF	1-0	0-0	0-0	0	0	0	0
12/11	L	at DET	5-3	1-3	0-0	0	0	0	1
12/18	L*	GB	0-0	0-0	0-0	0	0	0	0
12/24	L*	WAS	2-1	0-0	0-0	0	0	0	0
1/1		at MIN							
Totals	2-6		24-11	1-3	0-0	0	0	0	1

	MITCH UNREIN'S NFL STATISTICS																	
REGUI	LAR SEASON																	
				ı	1	ackl	es			Inter	cep	tior	ıs	, Fu	umbl	es	Mi	sc.
Year	Team	GP	GS	Tot	S	Α	Sk	Yds	No	Yds	Lg	TD	PD	FF	FR	Yds	TFL	STT
2011	Denver	14	0	7	5	2	0.0	0.0	0	0	-	0	0	0	0	0	0.0	1
2012	Denver	16	2	20	12	8	0.0	0.0	0	0	-	0	0	0	1	0	0.0	0
2013	Denver	16	1	20	15	5	0.0	0.0	0	0	-	0	0	0	0	0	1.0	0
2014	Denver	8	0	1	1	0	0.0	0.0	0	0	-	0	0	0	0	0	0.0	0
2015	TOTAL	16	4	20	17	3	1.0	6.0	0	0	-	0	0	0	0	0	2.0	1
2016	Chicago	12	8	24	11	13	1.0	3.0	0	0	-	0	0	0	0	0	1.0	0
NFL to	otals	82	15	91	60	31	2.0	9.0	0	0	-	0	0	0	1	0	4.0	1

	2016	Career	Playoff
Tackles	5, at DET (12/11)	5, three times	3, vs. BAL (1/12/13)
Solos	3, at DET (12/11)	4, at MIN (12/20/15)	1, twice
Sacks	1, at DET (12/11)	1, twice	None
Sack Yards	3, at DET (12/11)	6, vs. WAS (12/13/15)	None



CORNELIUS WASHINGTON

Ht: 6-4 **Age:** 26 Bears Season: 4

Wt: 292 College: Georgia NFL Season: 4 Acquired: 6th round of the 2013 draft

DEFENSIVE LINE

2016 C	HICAG	O BEARS							
Date	W/L	Opp.	Tkls-S	Sk-YL	INT-Yds	PD	FF	FR	TFL
9/11	L	at HOU	1-1	0-0	0-0	0	0	0	0
9/19	L	PHI			INACTIVE				
9/25	L	at DAL	2-1	0-0	0-0	0	0	0	0
10/2	W	DET	1-1	1-9	0-0	0	0	0	1
10/9	L	at IND	1-1	0-0	0-0	0	0	0	0
10/16	L	JAC	0-0	0-0	0-0	0	0	0	0
10/20	L	at GB	1-0	0-0	0-0	0	0	0	0
10/31	W	MIN	1-1	1-3	0-0	1	0	0	2
11/13	L	at TB	2-1	0-0	0-0	0	0	0	0
11/20	L*	at NYG	2-0	0-0	0-0	0	0	0	0
11/27	L*	TEN	3-3	0-0	0-0	0	0	0	0
12/4	W	SF	2-2	0-0	0-0	0	0	0	0
12/11	L	at DET	2-1	0-0	0-0	0	0	0	0
12/18	L	GB	0-0	0-0	0-0	0	0	0	0
12/24	L	WAS	1-1	0-0	0-0	0	0	0	0
1/1		at MIN							
Totals	0-1		19-13	2-12	0-0	1	0	0	3

Totals	0-1		19-13	3 2	-12		0-0	1	0	0	3							
CORNELIUS WASHINGTON'S NFL STATISTICS																		
REGULAR SEASON																		
Tackles Interceptions Fumbles Misc.																		
Year	Team	GP	GS	Tot	S	Α	Sk	Yds	No	Yds	Lg	TD	PD	FF	FR	Yds	TFL	STT
2013	Chicago	2	0	1	1	0	0.0	0.0	0	0	-	0	0	0	0	0	1.0	0
2014	Chicago	13	0	6	4	2	1.0	1.0	0	0	-	0	0	0	0	0	1.0	7
2015	Chicago	0	0	0	0	0	0.0	0.0	0	0	-	0	4	0	0	0	0.0	0
2016	Chicago	14	2	19	13	6	2.0	12.0	0	0	-	0	1	0	0	0	3.0	0
NFL to	otals	29	2	26	18	8	3.0	13.0	0	0	-	0	5	0	0	0	5.0	7
SEASI	ON / CAREER) / DI /	VVUER	: нівн	S													
OLAGO	JII / OAKEEN	2016		man			Care	er				Pla	yoff					
Tackle	es	3, vs	. TEN	(11/27))		. 3, tw	ice				Nor	ie					
Solos		3, vs	. TEN	(11/27	·)		. Same	2				Nor	ie					
Sacks	3	1, twi	ce				. 1,twic	e				Nor	ie					
Sack	Yards	9, vs	, DET	(10/2)			. Same					Nor	ie					



KEVIN WHITE

Ht: 6-3 Wt: 216 Age: 22 Bears Season: 2

College: West Virginia NFL Season: 2

Acquired: 1st round of the 2015 draft (7th overall)

WIDE RECEIVER

2016 C	HICAG	D BEARS									
Date	W/L	Opp.	Rec	Yds	Avg	Lg	TD R	ush	Yds	TD	Lg
9/11	L*	at HOU	3	34	11.3	19	0	0	0	0	-
9/19	L*	PHI	4	36	9.0	19	0	1	9	0	9
9/25	L*	at DAL	6	62	10.3	32	0	0	0	0	-
10/2	W*	DET	6	55	9.2	19	0	0	0	0	-
10/9		at IND									
10/16		JAC		•							
10/20		at GB									
10/31		MIN									
11/13		at TB									
11/20		at NYG									
11/27		TEN									
12/4		SF)			
12/11		at DET						\wedge			
12/18		GB				•		′,			
12/24		WAS									
1/1		at MIN									
Totals	1-3		19	187	9.8	32	0	1	9	0	9

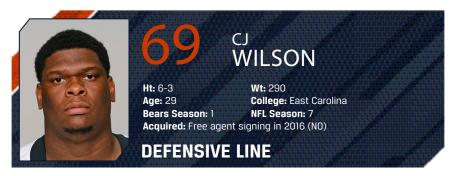
					KEVIN	WHITE'S' NFL S	TATIST	ICS					
REGUL	AR SEASON				•								
Year	Team	GP-GS	Rec	Yds	Avg	Lg	TD	Rush	Yds	Avg	Lg	TD	STT
2016	Chicago	4-4	19	187	9.8	32	0	1	9	9.0	9	0	0
	_	_					1						
SEASO	IN / CAREER	/ PLAYOFF H	HIGHS				^						
_		2016		Career		Playoff							
		6, twice					`						
Receiv	ving Yards	62, at DAL	(9/25)	. Same		None							
Longe	st Reception	n .32, at DAL	(9/25)	. Same		None							
Receiv	vng TDs	None		. None		None							
								A					
								(,					

	2016	Career	Playoff
Receptions	6, twice	Same	None
Receiving Yards	62, at DAL (9/2	5) Same	None
Longest Recepti	on .32, at DAL (9/2	5) Same	None
Receivng TDs	None	None	None



CODY WHITEHAIR'S NFL STATISTICS

GAMES PLAYED-STARTED - 7-7: 2016 CHI (15-15).




2016	CHI	CAGO	BEARS
------	-----	------	--------------

Date	W/L	Opp.	Tkls-S	Sk-YL	INT-Yds	PD	FF	FR	TFL
9/11	L	at HOU		N	IOT WITH TE	EAM			
9/19	L	PHI		N	IOT WITH TE	EAM			
9/25	L	at DAL		N	IOT WITH TE	EAM			
10/2	W	DET		N	OT WITH TO	EAM			
10/9	L	at IND		N	OT WITH TE	EAM			
10/16	L	JAC		N	OT WITH TE	EAM			
10/20	L	at GB		N	IOT WITH TE	EAM			
10/31	W	MIN		N	OT WITH TE	EAM			
11/13	L	at TB		N	OT WITH TE	EAM			
11/20	L	at NYG	3-1	0-0	0-0	0	0	0	0
11/27	L	TEN	2-1	0-0	0-0	0	0	0	0
12/4	W	SF	0-0	0-0	0-0	0	0	0	0
12/11	L	at DET			INACTIVE				
12/18	L	GB	3-3	1-0	0-0	0	0	0	1
12/24	L	WAS	2-2	0-0	0-0	0	0	0	0
1/1		at MIN							
Totals	0-0		10-7	1-0	0-0	0	0	0	1

CJ	WILSO	N'S N	FL ST <i>F</i>	ATISTICS	

REGU	LAR SEASON																	
						, 1	nter	сер	tior	าร	Fumbles			Mi	SC.			
Year	Team	GP	GS	Tot	S	Α	Sk	Yds	No	Yds	Lg	TD	PD	FF	FR	Yds	TFL	STT
2010	Green Bay	15	2	19	13	6	1.0	1.0	0	0	-	0	0	0	0	0	2	0
2011	Green Bay	16	2	26	20	6	0.0	0.0	0	0	-	0	0	0	0	0	3	0
2012	Green Bay	11	7	24	15	9	2.5	9.0	0	0	-	0	1	0	0	0	3	0
2013	Green Bay	8	0	8	5	3	0.0	0.0	0	0	-	0	0	0	0	0	1	0
2014	Oakland	16	7	23	16	7	2.0	14.0	0	0	-	0	0	0	1	0	4	0
2015	TOTAL	12	1	11	9	2	1.0	3.0	0	0	-	0	0	0	0	0	2	0
2016	Chicago	5	0	10	7	3	0.0	0.0	0	0	-	0	0	0	0	0	1	0
NFL to	otals	83	19	121	85	36	6.5	27.0	0	0	-	0	0	0	1	0	16	0

	2016	Career	Playott
Tackles	3, twice	. 8, vs. MIN (10/24/10)	6, vs. MIN (1/5/13)
Solos	3, vs. GB (12/18)	. 5, vs. MIN (10/24/10)	4, vs. MIN (1/5/13)
Sacks	1, vs. GB (12/18)	. 1, six times	1, at ATL (1/15/11)



MARQUESS WILSON

Ht: 6-4 Wt: 206
Age: 23 College: Washington State
Bears Season: 4 NFL Season: 4
Acquired: 7th round of the 2013 draft

WIDE RECEIVER

2016 CI	HICAGO	D BEARS										
Date	W/L	Opp.	Rec	Yds	Avg	Lg	TD	Rush	Yds	Avg	TD	Lg
9/11	L	at HOU				PUP						
9/19	L	PHI				PUP						
9/25	L	at DAL				PUP						
10/2	W	DET				PUP						
10/9	L	at IND				PUP						
10/16	L	JAC				PUP						
10/20	L	at GB				PUP						
10/31	W	MIN				PUP						
11/13	L	at TB				PUP						
11/20	L	at NYG	1	35	35.0	35	0	0	0	-	0	-
11/27	L*	TEN	8	125	15.6	23	(1)	0	0	-	0	-
12/4	W	SF	0	0	0.0	-/	0	0	0	-	0	-
12/11	L	at DET			IN	IACTIVE						
12/18		GB					(,					
12/24		WAS										
1/1		at MIN										
Totals	0-1		9	160	17.8	35	1	0 0	0	-	0	-

					MARQUESS	WILSON'S N	FLSIAI	ISTICS					
REGUL	AR SEASON												
Year	Team	GP-GS	Rec	Yds	Avg	Lg	TD	Rush	Yds	Avg	Lg	TD	STT
2013	Chicago	10-1	2	13	6.5	10	0	0	0	-	-	0	0
2014	Chicago	7-6	17	140	8.2	17	1	0	0	-	-	0	0
2015	Chicago	11-6	28	464	16.6	50	1	0	0	-	-	0	0
2016	Chicago	3-1	9	160	17.8	35	1	0	0	-	-	0	0
NFL to	tals	31-14	56	777	13.9	50	3	0	0	-	-	0	0

	2016	Career	Playoff
Receptions	8, vs. TEN (11/27)	Same	None
Receiving Yards	125, vs. TEN (11/27)	Same	None
Longest Recepti	on .35, at NYG (11/20)	50, vs. GB (9/13/15)	None
Receivng TDs	1. vs. TFN (11/27)	1 three times	None



WILLIE YOUNG

Ht: 6-4 Wt: 258
Age: 30 College: NC State
Bears Season: 3 NFL Season: 7
Acquired: Unrestricted free agent in 2014 (DET)

LINEBACKER

2016 CHICAGO BEARS													
Date	W/L	Opp.	Tkls-S	Sk-YL	INT-Yds	PD	FF	FR	TFL				
9/11	L*	at HOU	0-0	0-0	0-0	0	0	0	0				
9/19	L*	PHI	7-5	1-7	0-0	0	0	0	2.0				
9/25	L	at DAL	4-1	0-0	0-0	0	0	0	0.0				
10/2	W	DET	0-0	0-0	0-0	0	0	0	0.0				
10/9	L	at IND	5-4	3-13	0-0	0	0	0	3.0				
10/16	L	JAC	3-3	2-8	0-0	0	1	0	1.0				
10/20	L*	at GB	1-1	0-0	0-0	1	0	0	0.0				
10/31	W*	MIN	0-0	0-0	0-0	1	0	0	0.0				
11/13	L*	at TB	5-2	0.5-2	0-0	0	0	0	0.0				
11/20	L*	at NYG	3-0	0-0	0-0	0	0	0	0.0				
11/27	L*	TEN	2-2	0-0	0-0	0	0	0	1.0				
12/4	W*	SF	1-1	1-13	0-0	0	0	0	1.0				
12/11	L*	at DET	1-1	0-0	0-0	0	0	0	0.0				
12/18	L*	GB	1-0	0-0	0-0	0	0	0	0.0				
12/24	L*	WAS	2-0	0-0	0-0	0	0	0	0.0				
1/1		at MIN											
Totals	2-9		35-20	7.5-43	0-0	2	1	0	8.0				

WILLIE YOUNG'S NFL STATISTICS																	
REGULAR SEASON																	
Tackles Year Team									Inter	cept	tion	IS	Fumbles			Misc.	
Team	GP	GS	Tot	S	Α	Sk	Yds	No	Yds	Lg	TD	PD	FF	FR	Yds	TFL	STT
Detroit	2	0	0	0	0	0.0	0.0	0	0	-	0	0	0	0	0	0.0	0
Detroit	14	0	14	9	5	3.0	19.0	0	0	-	0	1	0	0	0	3.0	0
Detroit	16	0	11	7	4	0.0	0.0	0	0	-	0	1	0	0	0	1.0	0
Detroit	16	15	47	29	18	3.0	20.0	0	0	-	0	5	0	2	0	7.0	0
Chicago	15	8	55	36	19	10.0	65.0	0	0	-	0	3	1	0	0	3.0	0
Chicago	15	8	47	31	16	6.5	50.0	1	39	39	0	3	0	0	0	12.0	0
Chicago	15	11	35	20	15	7.5	43.0	0	0	-	0	2	1	0	0	8.0	0
totals	45	27	137	<i>8</i> 7	<i>50</i>	24	151.0	1	39	39	0	8	2	0	0	23.0	0
otals	93	42	209	132	77	30	190.0	1	39	39	0	15	2	2	0	33.0	0
	Team Detroit Detroit Detroit Detroit Chicago Chicago	Team GP Detroit 2 Detroit 14 Detroit 16 Detroit 16 Chicago 15 Chicago 15 Chicago 15 Atotals 45	Team GP GS Detroit 2 0 Detroit 14 0 Detroit 16 0 Detroit 16 15 Chicago 15 8 Chicago 15 8 Chicago 15 11 Atotals 45 27	Team GP GS Tot Detroit 2 0 0 0 Detroit 14 0 14 14 Detroit 16 0 11 15 47 Chicago 15 8 55 55 Chicago 15 8 47 47 Chicago 15 11 35 35 Atotals 45 27 137	Team GP GS Tot S Detroit 2 0 0 0 Detroit 14 0 14 9 Detroit 16 0 11 7 Detroit 16 15 47 29 Chicago 15 8 55 36 Chicago 15 8 47 31 Chicago 15 11 35 20 Stotals 45 27 137 87	LAR SEASON Team GP GS Tot S A Detroit 2 0 0 0 0 Detroit 14 0 14 9 5 Detroit 16 0 11 7 4 Detroit 16 15 47 29 18 Chicago 15 8 55 36 19 Chicago 15 8 47 31 16 Chicago 15 11 35 20 15 45 27 137 87 50	LAR SEASON Tackles Team GP GS Tot S A Sk Detroit 2 0 0 0 0.0 0.0 Detroit 14 0 14 9 5 3.0 Detroit 16 0 11 7 4 0.0 Detroit 16 15 47 29 18 3.0 Chicago 15 8 55 36 19 10.0 Chicago 15 8 47 31 16 6.5 Chicago 15 11 35 20 15 7.5 4 totals 45 27 137 87 50 24	Tackles Tackles Team GP GS Tot S A Sk Yds Detroit 2 0 0 0 0 0.0 0.0 0.0 Detroit 14 0 14 9 5 3.0 19.0 Detroit 16 0 11 7 4 0.0 0.0 Detroit 16 15 47 29 18 3.0 20.0 Chicago 15 8 55 36 19 10.0 65.0 Chicago 15 8 47 31 16 6.5 50.0 Chicago 15 11 35 20 15 7.5 43.0 # totals 45 27 137 87 50 24 151.0	Team GP GS Tot S A Sk Yds No Detroit 2 0 0 0 0 0.0 0.0 0.0 Detroit 14 0 14 9 5 3.0 19.0 0 Detroit 16 0 11 7 4 0.0 0.0 0 Detroit 16 15 47 29 18 3.0 20.0 0 Chicago 15 8 55 36 19 10.0 65.0 0 Chicago 15 8 47 31 16 6.5 50.0 1 Chicago 15 11 35 20 15 7.5 43.0 0 stotals 45 27 137 87 50 24 151.0 1	LAR SEASON Tackles Interview Team GP GS Tot S A Sk Yds No Yds Detroit 2 0 0 0 0 0 0.0 0.0 0.0 0 0 0 0 0 0 0 0 0.0 0.0 0 0 0 0 0 Detroit 14 0 14 9 5 3.0 19.0 0 0 0 0 0 0 0 0 0 0 0 0 0 0 0 Detroit 16 15 47 29 18 3.0 20.0 0 0 0 0 0 0 0 0 0 0 0 Chicago 15 8 55 36 19 10.0 65.0 0 0 0 0 0 0 0 0 0 0 0 Chicago 15 8 47 31 16 6.5 50.0 1 39 0 0 0 0 0 0 0 0 Chicago 15 11 35 20 15 7.5 43.0 0 0 0 0 0 0 0 0 0 0 Atotals 45 27 137 87 50 24 151.0 1 39 0 0 0 0 0 0 0 0	Tackles Intercept Team GP GS Tot S A Sk Yds No Yds Lg Detroit 2 0 0 0 0 0.0 0.0 0 </td <td>Tackles Interception Team GP GS Tot S A Sk Yds No Yds Lg TD Detroit 2 0 0 0 0.0 0.0 0.0 0</td> <td>Tackles Interceptions Team GP GS Tot S A Sk Yds No Yds Lg TD PD Detroit 2 0 0 0 0 0 0.0 0.0 0.0 0 0 - 0 0 0 0 - 0 0 Detroit 14 0 14 9 5 3.0 19.0 0 0 0 - 0 1 Detroit 16 0 11 7 4 0.0 0.0 0.0 0 0 0 - 0 1 Detroit 16 15 47 29 18 3.0 20.0 0 0 0 - 0 5 Chicago 15 8 55 36 19 10.0 65.0 0 0 0 - 0 3 Chicago 15 8 47 31 16 6.5 50.0 1 39 39 0 3 Chicago 15 11 35 20 15 7.5 43.0 0 0 - 0 2 Itotals 45 27 137 87 50 24 151.0 1 39 39 0 8</td> <td>Tackles Interceptions FI Team GP GS Tot S A Sk Yds No Yds Lg TD PD FF Detroit 2 0 0 0 0.0 0.0 <t< td=""><td>Tackles Interceptions Fumble Team GP GS Tot S A Sk Yds No Yds Lg TD PD FF FR Detroit 2 0 0 0 0 0 0.0 0.0 0.0 0 0 0 - 0 0 0 0 0</td><td>LAR SEASON Tackles Interceptions Fumbles Team GP GS Tot S A Sk Vds Vds Vds Lg TD PD FF FR Vds Detroit 2 0 0 0 0 0 0.0 0.0 0.0 0.0 0 0 0 0 0 0</td><td> Tackles Tack</td></t<></td>	Tackles Interception Team GP GS Tot S A Sk Yds No Yds Lg TD Detroit 2 0 0 0 0.0 0.0 0.0 0	Tackles Interceptions Team GP GS Tot S A Sk Yds No Yds Lg TD PD Detroit 2 0 0 0 0 0 0.0 0.0 0.0 0 0 - 0 0 0 0 - 0 0 Detroit 14 0 14 9 5 3.0 19.0 0 0 0 - 0 1 Detroit 16 0 11 7 4 0.0 0.0 0.0 0 0 0 - 0 1 Detroit 16 15 47 29 18 3.0 20.0 0 0 0 - 0 5 Chicago 15 8 55 36 19 10.0 65.0 0 0 0 - 0 3 Chicago 15 8 47 31 16 6.5 50.0 1 39 39 0 3 Chicago 15 11 35 20 15 7.5 43.0 0 0 - 0 2 Itotals 45 27 137 87 50 24 151.0 1 39 39 0 8	Tackles Interceptions FI Team GP GS Tot S A Sk Yds No Yds Lg TD PD FF Detroit 2 0 0 0 0.0 0.0 0 <t< td=""><td>Tackles Interceptions Fumble Team GP GS Tot S A Sk Yds No Yds Lg TD PD FF FR Detroit 2 0 0 0 0 0 0.0 0.0 0.0 0 0 0 - 0 0 0 0 0</td><td>LAR SEASON Tackles Interceptions Fumbles Team GP GS Tot S A Sk Vds Vds Vds Lg TD PD FF FR Vds Detroit 2 0 0 0 0 0 0.0 0.0 0.0 0.0 0 0 0 0 0 0</td><td> Tackles Tack</td></t<>	Tackles Interceptions Fumble Team GP GS Tot S A Sk Yds No Yds Lg TD PD FF FR Detroit 2 0 0 0 0 0 0.0 0.0 0.0 0 0 0 - 0 0 0 0 0	LAR SEASON Tackles Interceptions Fumbles Team GP GS Tot S A Sk Vds Vds Vds Lg TD PD FF FR Vds Detroit 2 0 0 0 0 0 0.0 0.0 0.0 0.0 0 0 0 0 0 0	Tackles Tack

2016	Career	Playoff
Tackles7, vs. PHI (9/19)	8, vs. WAS (12/13/15)	2, at NO (1/7/12)
Solos 5, vs. PHI (9/19)	5, twice	1, at NO (1/7/12)
Sacks 3, at IND (10/9)	Same	1, at NO (1/7/12)

QUARTERBACKS

BARKLE 2016 CI) BEARS									
9/11 9/19 9/25 10/2 10/9	W/L L L L W L	Opp. at HOU PHI at DAL DET at IND JAC	Att	Cmp	P D D	PCt. PRACTIC P	E SQU PLAY PLAY PLAY		Lg	Sk/Lst	Rtg
10/20 10/31 11/13	L W L	at GB MIN at TB	15	6	81 D	40.0 ID NOT ID NOT	0 PLAY PLAY	2	26	1/10	18.3
11/20 11/27 12/4 12/11 12/18 12/24 1/1	L L* W* L* L*	at NYG TEN SF at DET GB WAS at MIN	54 18 32 43 40	28 11 20 30 24	316 192 212 362 323	51.9 51.9 61.1 62.5 69.8 60.0	3 0 1 2 2	2 0 0 3 5	23 31 31t 34 37	0/0 1/8 1/8 1/8 1/5	72.8 97.5 92.2 81.7 62.8
Totals	1-4	at wiin	202	119	1,486	58.9	8	12	37	5/39	70.3
CUTLER 2016 CI Date 9/11 9/19 9/25 10/2 10/9 10/16	-	D BEARS Opp. at HOU PHI at DAL DET at IND JAC	Att 29 17	Cmp 16 12		Pct. 55.2 70.1 NACTIVI NACTIVI NACTIVI	E E	INT 1 1	Lg 54 49	Sk/Lst 5/31 3/15	Rtg 76.2 74.9
10/20 10/31 11/13 11/20 11/27 12/4 12/11 12/18 12/24	L W* L* L* L	at GB MIN at TB at NYG TEN SF at DET GB WAS	31 30 30	20 16 17	182 182 252 181	NACTIVI 64.5 53.3 56.7 NACTIVI	E I	0 2 1	34 50t 35	1/7 4/21 4/30	100.5 55.1 81.5
1/1 Totals	1-4	at MIN	137	81	1,059	59.1	4	5	54	17/104	78.1
FALES: 2016 CI Date 9/11 9/19 9/25 10/2 10/9 10/16 10/20 10/31 11/13 11/20 11/27 12/4 12/11 12/18 12/24 1/1	HICAGO W/L L L L U L L L L U L L U L L U L L L L	D BEARS Opp. at HOU PHI at DAL DET at IND JAC at GB MIN at TB at NYG TEN SF at DET GB WAS at MIN	Att	Стр	N N N N N N N D	Pct. IOT WIT IOT WIT IOT WIT IOT WIT IOT WIT IOT WIT IOT WIT IOT WIT IOT WIT IOT WIT IOT WIT IOT WIT IOT WIT	H TEA H TEA H TEA H TEA H TEA H TEA H TEA H TEA H TEA H TEA PLAY PLAY	M M M M M M M M	Lg	Sk/Lst	Rtg
Totals	0-0		0	0	0	0.0	0	0	0	0/0	0.0

HOYER: 2016 C		O BEARS									
Date	W/L	Opp.	Att	Cmp	Yds	Pct.	TD	INT	Lg	Sk/Lst	Rtg
9/11	L	at HOU	////		D	ID NOT	PLAY				
9/19	L	PHI	12	9	78	75.0	0	0	19	0	91.7
9/25	L*	at DAL	49	30	317	61.2	2	0	32	1/5	93.7
10/2	W*	DET	36	28	302	77.8	2	0	64	2/8	120.1
10/9	L*	at IND	43	33	397	76.7	2	0	38	0/0	120.0
10/16	L*	JAC	49	30	302	61.2	0	0	36	1/5	78.8
10/20	L*	at GB	11	4	49	36.4	0	0	25	0/0	50.9
10/31		MIN				10	P				
11/13		at TB					PPL				
11/20		at NYG					Ť		7		
11/27		TEN						1	10		
12/4		SF									
12/11		at DET								24	
12/18		GB								*	
12/24		WAS									
1/1		at MIN									
Totals	1-4		200	134	1,445	67.0	6	0	64	4/18	98.0

RUNNING BACKS

ADDISO 2016 CI Date		DBEARS Opp. R	lush	Yds	Avg	Lg	TD	Rec	Yds	Avg	TD	Lg
9/11	L	at HOU					H TEAM					
9/19	L	PHI					TEAM					
9/25 10/2	L W	at DAL DET					I TEAM I TEAM					
10/2	L	at IND					1 TEAM					
10/16	L	JAC					H TEAM					
10/20	L	at GB					H TEAM					
10/31	W	MIN					TEAM					
11/13 11/20	L L	at TB at NYG					I TEAM					
11/27	Ĺ	TEN					TEAM					
12/4	W	SF					H TEAM					
12/11	L	at DET					SQUAD					
12/18	L L	GB	0	0		ACTICE -	SQUAD	0	0	0.0	0	
12/24 1/1	L	WAS at MIN	U	U	0.0	-	0	0	U	0.0	U	-
Totals	0-0		0	0	0.0	-	0	0	0	0.0	0	-
BELL:	нісавс	BEARS										
Date	W/L		ush	Yds	Avg	Lg	TD	Rec	Yds	Avg	TD	Lg
9/11	L	at HOU					H TEAM					
9/19	L	PHI			// _		TEAM					
9/25 10/2	L W	at DAL DET	3	6	2.0		H TEAM O	0	0	0.0	0	_
10/2	L	at IND	0	0	0.0	_			0	0.0	0	_
10/16	L	JAC	0	0	0.0	0	0	0	Ō	0.0	0	-
10/20	L	at GB	0	0	0.0	0	9	0	0	0.0	0	-
10/31 11/13		MIN of TP					970					
11/13		at TB at NYG					'0					
11/27		TEN										
12/4		SF						<i>\O</i>				
12/11		at DET										
12/18 12/24		GB WAS										
1/1		at MIN										
Totals	0-0		3	6	2.0	6	0	0	0	0.0	0	-
CAREY:												
		BEARS			_			_				
Date 9/11	W/L	Opp. R at HOU		Yds	Avg 4.0	Lg	TD	Rec	Yds 0	Avg 0.0	TD 0	Lg
9/19	Ĺ	PHI	2	3	1.5	2	0	0 1	3	3.0	0	3
9/25	Ĺ	at DAL	_			ACTIVE		•	J	0.0	Ū	
10/2	W	DET				ACTIVE						
10/9	L	at IND	1	2	2.0	2	0	1	15	15.0	0	15
10/16 10/20	L L	JAC at GB	9 10	50 48	5.6 4.8	16 24	0 0	0 1	0 9	0.0 9.0	0 0	0 9
10/20	W	MIN	2	3	1.5	2	0	0	0	0.0	0	-
11/13	L	at TB	2	-1	-0.5	1	0	1	16	16.0	0	16
11/20	L	at NYG	0	0	0.0	-	0	0	0	0.0	0	-
11/27 12/4	L	TEN	1 2	6 8	6.0	6	0	1	12	12.0	0	12 -
12/4	W L	SF at DET	1	2	4.0 2.0	4 2	0 0	0 0	0 0	0.0 0.0	0 0	_
12/18	Ĺ	GB	i	1	1.0	1	0	0	0	0.0	0	-
12/24	L	WAS			INA	ACTIVE						
1/1	0.0	at MIN	22	120	4.0	24	0	_	EE	11.0	0	10
Totals	0-0		32	126	4.0	24	0	5	55	11.0	0	16

HOWAR 2016 Cl Date		D BEARS	Rush	Vdo	Ava	۱a	TD	Doo	Yds	Δνα	TD	۱a
9/11	VV/L	Opp. F at HOU	KuSII	Yds	Avg DI	Lg D NOT	T D Play	Rec	fus	Avg	טו	Lg
9/19	Ĺ	PHI	3	22	7.3	10	0	2	9	4.5	0	7
9/25	L	at DAL	9	45	5.0	36	0	4	47	11.8	0	15
10/2	W*	DET	23	111	4.8	17	0	3	21	7.0	0	9
10/9	L*	at IND	16	118	7.4	57	0	3	45	15.0	1	21
10/16	L*	JAC	15	34	2.3	9	1	2	6	3.0	0	7
10/20 10/31	L* W*	at GB MIN	7 26	22 153	3.1 5.9	11 69	0 1	0 4	0 49	0.0 12.9	0 0	- 34
11/13	L*	at TB	15	100	6.7	15	0	0	49	0.0	0	-
11/20	Ľ*	at NYG	17	77	4.5	27	0	1	22	22.0	0	22
11/27	L*	TEN	18	84	4.7	22	0	3	43	14.3	0	23
12/4	W*	SF	32	117	3.7	25	3	0	0	0.0	0	-
12/11	L*	at DET	13	86	6.6	31	0	2	24	12.0	0	19
12/18	L*	GB	17	90	5.3	13	1	4	23	5.8	0	9
12/24 1/1	L*	WAS at MIN	18	119	6.6	23	0	1	9	9.0	0	9
Totals	3-9	ac min	229	1,178	5.1	69	6	29	298	10.3	1	34
LASIKE:		D BEARS										
Date	W/L		Rush	Yds	Avg	Lg	TD	Rec	Yds	Avg	TD	Lg
9/11	L*	at HOU	0	0	0.0	-	0	0	0	0.0	0	0
9/19	L	PHI	1	2	2.0	2	0	0	0	0.0	0	0
9/25	L	at DAL					SQUAD					
10/2	W	DET	0	0	PF -	RACTICI	E SQUAD		0	0.0	0	0
10/9 10/16	L L	at IND JAC	0 1	0 1	1.0	1	0 0	0 0	0	0.0 0.0	0 0	0 0
10/10	Ĺ	at GB	'	'			E SQUAD		U	0.0	U	U
10/31	W	MIN					E SQUAD					
11/13	L*	at TB	0	0	0.0	-	0	1	3	3.0	0	3
11/20	L	at NYG	1	5	5.0	5	0	0	0	0.0	0	-
11/27	L	TEN	0	0	0.0	-	0	0	0	0.0	0	-
12/4 12/11	W L	SF ot DET	0	0 0	0.0 0.0	-	0 0	0 0	0	0.0 0.0	0 0	-
12/11	Ĺ	at DET GB	0	0	0.0	_	0	0	0	0.0	0	_
12/24	Ĺ	WAS	Ü	Ü		ACTIVE		Ü	Ü	0.0	J	
1/1		at MIN										
Totals	1-2		3	8	2.7	5	0	1	3	3.0	0	3
LANGFO												
	HICAGI W/L	DBEARS	Duch	Yds	Ava	۱a	TD	Doo	Yds	Δνα	TD	l a
Date 9/11	L*	Opp. Fat HOU	Rush 17	57	Avg 3.4	Lg 15	1	Rec 2	6	Avg 3.0	0	Lg 5
9/19	L*	PHI	11	28	2.5	16	1	1	6	6.0	0	6
9/25	L*	at DAL	3	31	10.3	23	0	2	15	7.5	0	10
10/2	W	DET				ACTIVE						
10/9	L	at IND				ACTIVE						
10/16	L	JAC et CD				ACTIVE						
10/20 10/31	L W	at GB MIN	0	0	0.0	ACTIVE -	0	1	11	11.0	0	11
11/13	L VV	at TB	2	16	8.0	13	0	4	10	2.5	0	5
11/20	Ĺ	at NYG	6	8	1.3	6	1	3	30	10.0	0	14
11/27	L	TEN	1	5	5.0	5	0	0	0	0.0	0	-
12/4	W	SF	1	2	2.0	2	0	0	0	0.0	0	-
12/11	L	at DET	3	4	1.3	3	0	1	1	1.0	0	1
12/18	L L	GB	1 7	4 19	4.0	4	0	1 1	18 4	18.0	0	18
12/24 1/1	L	WAS at MIN	,	15	2.7	5	1	ı	4	4.0	0	4
Totals	0-3		52	174	3.3	23	4	16	101	6.3	0	18

MOSTE	RT:											
2016 0	CHICAG	O BEARS										
Date	W/L	Opp. R	ush	Yds	Avg	Lg	TD	Rec	Yds	Avg	TD	Lg
9/11	L	at HOU			PF	RACTIC	E SQUAD					
9/19	L	PHI			PF	RACTIC	E SQUAD					
9/25	L	at DAL	0	0	0.0	-	0	0	0	0.0	0	-
10/2	W	DET	0	0	0.0	_	0	0	0	0.0	0	-
10/9	L	at IND			PE	PACTICI	E SQUAD					
10/16	L	JAC					SQUAD					
10/20	L	at GB			PF	RACTIO	SQUAD					
10/31		MIN				•	0/5					
11/13		at TB						7				
11/20		at NYG					/					
11/27		TEN										
12/4		SF										
12/11		at DET										
12/18		GB										
12/24		WAS										
1/1		at MIN										
Totals	0-0		0	0	0.0	-	0	0	0	0.0	0	-

WIDE RECEIVERS

	HICAG	O BEARS	_										
Date	W/L	Opp.	Rec	Yds	Avg	Lg	TD	Ru	ush	Yds	Avg	TD	Lg
9/11	L	at HOU	0	0	-	-	0		0	0	0.0	0	-
9/19	L	PHI	0	0	-	-	0		0	0	0.0	0	-
9/25	L	at DAL	0	0	-	-	0		0	0	0.0	0	-
10/2	W	DET	0	0	-	-	0		0	0	0.0	0	-
10/9	L	at IND	1	14	14.0	14	0		0	0	0.0	0	_
10/16	L	JAC	0	0	-		0		1	7	7.0	0	7
10/20	L	at GB	2	32	16.0	25	0		0	0	0.0	0	0
10/31	W	MIN	1	4	4.0	4	0		0	0	0.0	0	-
11/13	L	at TB	0	0	0.0	-	0		0	0	0.0	0	-
11/20	L	at NYG	2	32	16.0	22	0		0	0	0.0	0	-
11/27	L	TEN	4	41	10.3	15	0		0	0	0.0	0	-
12/4	W*	SF	4	93	23.3	31	0		1	12	12.0	0	12
12/11	Ľ*	at DET	3	45	15.0	23	0		0	0	0.0	0	-
12/18	L	GB	1	10	10.0	10t	1		0	0	0.0	0	-
12/24	L	WAS	1	11	11.0	11	0		0	0	0.0	0	-
1/1		at MIN	10	000	14.0	01			•	10	0.5		10
Totals	1-1		19	282	14.8	31	1		2	19	9.5	0	12
BRAVE	RMAN:												
2016 C	HICAG	O BEARS											
Date	W/L	Opp.	Rec	Yds	Avg	Lg	TD	Rı	ısh	Yds	Avg	TD	Lg
9/11	L	HOU			RACTICE								
9/19	L	PHI			RACTICE	-							
9/25	L	at DAL			RACTICE	-							
10/2	W	DET			RACTICE	-							
10/9	L	at IND			RACTICE	-							
10/16	L	JAC			RACTICE	-							
10/20	L	at GB			RACTICE								
10/31	W	MIN			RACTICE								
11/13	L	at TB			RACTICE	-							
11/20	L	at NYG			RACTICE	-							
11/27	L	TEN	0		RACTICE	-		_	0	0	0.0	_	
12/4	W	SF	0	0	0.0	-	0	0	0	0	0.0	0	-
12/11	L	at DET	0	0	0.0	-	0	0	0	0	0.0	0	-
12/18	L	GB	0	0	0.0	-	0	0	0	0	0.0	0	-
12/24	L	WAS		IIV	ACTIVE								
1/1 Totals	0-0	at MIN	0	0	0.0	0	0	0	0	0	0.0	0	_
			Ū	Ū	0.0	Ū	U	Ü	J	Ū	0.0	Ü	
JEFFE													
		O BEARS			_			_			_		
Date	W/L	Opp.	Rec	Yds	Avg	Lg	TD	R	ush	Yds	Avg	TD	Lg
9/11	L*	at HOU		105	26.3	54	0		U	0	0.0	0	-
9/19	L*	PHI	5	96	19.2	49	0		0	0	0.0	0	-
9/25	Γ*	at DAL	5	70	14.0	22	0		0	0	0.0	0	-
10/2	W*	DET	3	46	15.3	22	0		0	0	0.0	0	-
10/9	L*	at IND	5	77	15,4	38	0		0	0	0.0	0	-
10/16	L*	JAC et CD	7	93	13.3	26	0		0	0	0.0	0	-
10/20	Γ*	at GB	3	33	11.0	11	0		0	0	0.0	0	-
10/31	W*	MIN	4 4	63 47	15.8 11.8	34	1		0 0	0	0.0	0	-
11/13	L*	at TB		47		16 USPEN	0		U	U	0.0	0	-
11/20	L L	at NYG TEN				USPEN							
11/27 12/4	W	SF				USPEN							
12/4	L VV	at DET				USPEN							
12/11	L*	GB	6	89	د 14.8	05PEN 27	υευ 1		0	0	0.0	0	_
12/10	L*	WAS	5	92	18.4	37	0		0	0	0.0	0	_
1/1	_	at MIN	J	52	10.4	37	U		J	U	5.0	J	
Totals	2-9	GC WIIIV	51	811	15.9	54	2		0	0		0	-

Date	HICAGO W/L	D BEARS Opp.	Rec	Yds	Avg	Lg	TD	Rush	Yds	Avg	TD	Lg
9/11	L	at HOU				ACTIVE						
9/19	L	PHI at DAL	2	24		ACTIVE 24		0	0	0.0	0	
9/25 10/2	L W	DET	2 4	24 28	12.0 7.0	12	0	0 0	0 0	0.0 0.0	0	-
10/2	L*	at IND	9	130	14.4	30	1	1	6	6.0	0	_
10/16	L*	JAC	11	113	10.3	36	Ö	0	0	0.0	0	_
10/10	Ĺ	at GB	1	12	12.0	12	0	0	0	0.0	0	_
10/20	W*	MIN	1	24	24.0	24	0	0	0	0.0	0	_
11/13	L*	at TB	i	50	50.0	50t	1	0	0	0.0	0	_
11/20	L*	at NYG	4	49	12.3	18	0	Ö	Ö	0.0	0	_
11/27	L*	TEN	2	19	9.5	11	0	0	0	0.0	0	-
12/4	W	SF	3	67	22.3	28	0	0	0	0.0	0	-
12/11	L*	at DET	6	72	12.0	31t	1	0	0	0.0	0	-
12/18	L*	GB	9	104	11.6	34	0	0	0	0.0	0	-
12/24	L*	WAS	9	135	15.0	32	1	0	0	0.0	0	-
1/1		at MIN										
Totals	1-8		62	827	13.3	50t	4	1	6	6.0	0	0
ROYAL:												
	HICAGO	BEARS			1.							
Date	W/L	Орр.	Rec	Yds	Avg	Lg	TD	Rush	Yds	Avg	TD	Lg
9/11	L	at HOU	4	57	14.3	/ 19	1	0	0	0.0	0	-
9/19	L	PHI	4	52	13.0	31	0	0	0	0.0	0	-
9/25	L*	at DAL	3	21	7.0	10	0	0	0	0.0	0	-
10/2	W	DET	7	111	15.9	64	1	0	0	0.0	0	-
10/9	L	at IND	7	43	6.1	12	0	0	0	0.0	0	-
10/16	L	JAC	4	54	13.5	17	Ø	0	0	0.0	0	-
10/20	L	at GB			IACTIVE							
10/31	W	MIN		IN	IACTIVE							
11/13	L	at TB	1	24	24.0	24	0	```	0	0.0	0	-
11/20	L	at NYG	2	13	6.5	11	0	0	0	0.0	0	-
11/27	L	TEN	1	-6	-6.0	-6	0	0	> 0	0.0	0	-
12/4	W	SF			IACTIVE			•	2			
12/11	L	at DET			IACTIVE							
12/18	L	GB		IIV	IACTIVE							
12/24		WAS										
1/1 Totals	0-1	at MIN	33	369	11.2	64	2	0	0	0.0	0	_
			00	505		04	-	· ·	Ū	0.0	Ü	
THOMP		BEARS										
Date	W/L	Opp.	Rec	Yds	Avg	Lg	TD	Rush	Yds	Avg	TD	١a
9/11					AV 9	Ly -	0	0	0	_	0	Lg -
9/19	Ĺ	PHI	0	0	0	_	0	0	0	0.0	0	_
9/25	Ĺ	at DAL	0	0	0	_	0	0	0	0.0	0	_
10/2	W	DET	0	0	0	_	0	0	0	0.0	0	_
10/9	Ĺ	at IND	0	0	0	_	0	0	Ö	0.0	0	_
10/16	Ĺ	JAC	0	0	0	_	0	0	Ö	0.0	0	_
10/20	Ĺ	at GB	1	4	4.0	4	Ō	Ō	Ö	0.0	0	_
10/31	W	MIN	0	0	0.0	-	0	0	0	0.0	Ō	-
11/13	L	at TB	0	0	0.0	-	0	0	0	0.0	0	-
11/20	L*	at NYG	1	10	10.0	10	0	0	0	0.0	0	-
11/27	L*	TEN	5	44	8.8	14	1	0	0	0.0	0	-
12/4	W*	SF	2	19	9.5	11	0	0	0	0.0	0	-
12/11	L*	at DET	2	28	14.0	24	0	0	0	0.0	0	-
12/18	L*	GB	8	110	13.8	20	0	0	0	0.0	0	-
12/24	L	WAS	3	34	11.3	18	1	0	0	0.0	0	-
1/1		at MIN		0.40			_	_	_		•	
Totals	1-4		22	249	11.3	24	2	0	0		0	-

Date 9/11 9/19 9/25 10/2 10/9 10/16 10/20 10/31 11/13 11/20 11/27 12/4 12/11 12/18 12/24 1/1	HICAG W/L L* L* L* W*	O BEARS Opp. at HOU PHI at DAL DET at IND JAC at GB MIN at TB at NYG TEN SF at DET GB WAS at MIN	Rec 3 4 6 6	Yds 34 36 62 55	Avg 11:3 9:0 10:3 9:2	Lg 19 19 32 19	TD 0 0 0 0 0 0 0 0 0 0 0 0 0 0 0 0 0 0 0		ush 0 1 0 0 0	Yds 0 9 0 0	Avg 0.0 9.0 0.0 0.0	TD 0 0 0 0 0 0	Lg - 9 -
Totals WILSON			19	187	9.8	32	0		1	9	0.0	U	9
2016 C	HICAG	O BEARS		V. 1	1			_		W.I.			
9/11 9/19 9/25 10/2 10/9 10/16 10/20 10/31	W/L L L W L L W	at HOU PHI at DAL DET at IND JAC at GB MIN	Rec	Ydš∕	Avg	PUP PUP PUR PUR PUP PUP PUP PUP	TD PA	, C.	ush	Yds	Avg	TD	Lg
11/13 11/20 11/27 12/4 12/11 12/18 12/24 1/1	L L* W L	at TB at NYG TEN SF at DET GB WAS at MIN	1 8 0	35 125 0	35.0 15.6 0.0 IN	PUP 35 23 - IACTIVE	0 1 0			0000	۔ : د	0 0 0	-
Totals	0-1	at will	9	160	17.8	35	1	0	0	0	-	0	-

TIGHT ENDS

BRAUN												
2016 C	HICAG W/L	O BEARS Opp.	Rec	Yds	Avg	Lg	TD	Rush	Yds	Avg	TD	Lg
9/11	L	HOU	KCC		RACTICE	_		Rusii	143	AVG	1.0	-9
9/19	L	PHI			RACTICE							
9/25	L	at DAL			RACTICE							
10/2	W	DET	0	0	0	-	0	0	0	0.0	0	-
10/9	L	at IND	0	0	0	-	0	0	0	0.0	0	-
10/16	L	JAC	0	0	0	-	0	0	0	0.0	0	-
10/20	L*	at GB	0	0	0	-	0	0	0	0.0	0	-
10/31 11/13	L L	MIN at TB	1 0	8 0	8.0 0.0	8 -	0 0	0 0	0 0	0.0 0.0	0 0	_
11/13	Ĺ	at NYG	0	0	0.0	_	0	0	0	0.0	0	_
11/27	Ĺ	TEN	1	14	14.0	14	0	0	0	0.0	0	-
12/4	W	SF	0	0	0.0	-	Ō	Ō	0	0.0	Ō	-
12/11	L	at DET	0	0	0.0	-	0	0	0	0.0	0	-
12/18	L	GB	0	0	0.0	-	0	0	0	0.0	0	-
12/24	L*	WAS	2	19	9.5	12	0	0	0	0.0	0	-
1/1		at MIN			10.0		•	•	•		_	
Totals	0-2		4	41	10.3	14	0	0	0		0	-
BROWN		O DEADC										
Date	W/L	O BEARS Opp.	Rec	Yds	Avg	Lg	TD	Rush	Yds	TD	Lg	
9/11	L	HOU	REC	ius	_	-	H TEAM	Kusii	ius	10	Ly	
9/19	Ĺ	PHI					H TEAM					
9/25	L	at DAL					H TEAM					
10/2	W	DET			N	OT WIT	H TEAM					
10/9	L	at IND				ITH BA						
10/16	L	JAC				ITH BA						
10/20	L	at GB					H TEAM					
10/31 11/13	W L	MIN at TB				ACTIVE ACTIVE						
11/13	L	at NYG				ACTIVE						
11/27	Ĺ	TEN	3	24	8.0	9	. 1	0	0	0	_	
12/4	W	SF	2	13	6.5	7	0	0	0	0	-	
12/11	L*	at DET	6	42	7.0	11	0	0	0	0	-	
12/18	L*	GB	1	8	8.0	8	0	0	0	0	-	
12/24	L	WAS	2	19	9.5	10	0	0	0	0	-	
1/1 Totals	0-2	at MIN	14	106	7.6	11	1	0	0	0	_	
IUlais	0-2		14	100	7.0	"	'	U	U	U	-	
MILLER	:											
		O BEARS	_ /	A	_					_		_
Date	W/L	Opp.	Rec	Yds	Avg	Lg	TD	Rush	Yds	Avg	TD	Lg
9/11 9/19	L L*	at HOU	3	33	4.7	5 12	0	0 0	0	0.0	0	-
9/19	L*	PHI at DAL	4 8	78	8.3 9.8	26	0 2	0	0 0	0.0	0 0	_
10/2	W*	DET	3	31	10.3	17	1	0	0	0.0	0	_
10/9	L*	at IND	7	73	10.4	23	. 0	0	0	0.0	0	-
10/16	L*	JAC	6	36	6.0	11	n .	Ω	0	0.0	0	-
10/20	L*	at GB	2	40	20.0	26		0	0	0.0	0	-
10/31	W*	MIN	7	88	12.6	21	0	0	0	0.0	0	-
11/13	L	at TB	4	32	8.0	12	0	0.	0	0.0	0	-
11/20	L*	at NYG	3	61	20.3	34	1	(U) 7	0	0.0	0	-
11/27		TEN SF							1/_			
12/4 12/11		at DET							./)			
12/11		GB							10	7		
12/24		WAS										
1/1		at MIN										
Totals	2-5		47	486	10.3	34	4	0	0		0	0

PAUL	SEN:	
2016	CHICAGO	BEARS
Doto	10//1	0

PAULS	EN:											
2016 C	HICAG	O BEARS										
Date	W/L	Opp.	Rec	Yds	Avg	Lg	TD	Rush	Yds	Avg	TD	Lg
9/11	L*	at HOU	0	0	0.0	-	0	0	0	0.0	0	-
9/19	L*	PHI	0	0	0.0	-	0	0	0	0.0	0	0
9/25	L	at DAL	0	0	0.0	-	0	0	0	0.0	0	0
10/2	W*	DET	2	10	5.0	7	0	0	0	0.0	0	0
10/9	L*	at IND	0	0	0.0	-	0	0	0	0.0	0	-
10/16	L*	JAC	0	0	0.0	-	0	0	0	0.0	0	-
10/20	L*	at GB	0	0	0.0	-	0	0	0	0.0	0	-
10/31	W*	MIN	1	5	5.0	-	0	0	0	0.0	0	-
11/13	L*	at TB	0	0	0.0	-	0	0	0	0.0	0	-
11/20	L*	at NYG	0	0	0.0	-	0	0	0	0.0	0	-
11/27	L*	TEN	0	0	0.0	-	0	0	0	0.0	0	-
12/4	W*	SF	0	0	0.0	-	0	0	0	0.0	0	-
12/11	L	at DET	0	0	0.0	-	0	0	0	0.0	0	-
12/18	L	GB	0	0	0.0	-	0	0	0	0.0	0	-
12/24	L*	WAS	0	0	0.0	-	0	0	0	0.0	0	-
1/1		at MIN										
Totals	3-9		2	10	5.0	-	0	0	0	0.0	0	0

OFFENSIVE LINEMAN

ADAMS: 2016 CHICAGO BEARS GAMES PLAYED-STARTED: 12-1

EDISON: 2016 CHICAGO BEARS GAMES PLAYED-STARTED: 6-0 KUSH: 2016 CHICAGO BEARS GAMES PLAYED-STARTED: 7-4

LARSEN: 2016 CHICAGO BEARS GAMES PLAYED-STARTED: 15-7 LENO, JR: 2016 CHICAGO BEARS GAMES PLAYED-STARTED: 15-15 LONG: 2016 CHICAGO BEARS 17/16 GAMES PLAYED-STARTED: 8-8

MASSIE: 2016 CHICAGO BEARS GAMES PLAYED-STARTED: 14-14 MCCANTS: 2016 CHICAGO BEARS GAMES PLAYED-STARTED: 3-0* SITTON: 2016 CHICAGO BEARS GAMES PLAYED-STARTED: 12-11

*2 GAMES WITH OAK

WHITEHAIR: 2016 CHICAGO BEARS GAMES PLAYED-STARTED: 15-15

DEFENSIVE LINEMAN

BULLARD:

2016 C		O BEARS							
Date	MICAG W/L	Opp.	Tkls-S	Sk-YL	INT-Yds	PD	FF	FR	TFL
9/11	W/L	at HOU	0-0	0-0	0-0	Р Б	0	гк О	0
9/19	Ĺ	PHI	1-1	0-0	0-0	0	0	0	0
9/25	Ĺ	at DAL	2-2	0-0	0-0	0	0	0	0
10/2	W	DET	2 2		DID NOT PLA		U	U	U
10/2	L	at IND	3-3	1-3	0-0	., 0	0	0	2
10/16	Ĺ	JAC	1-1	0-0	0-0	0	0	0	0
10/20	Ĺ	at GB	2-1	0-0	0-0	0	0	0	0
10/31	W	MIN	2-2	0-0	0-0	Ö	0	Ö	Ö
11/13	L*	at TB	1-1	0-0	0-0	0	Ō	Ō	Ō
11/20	L	at NYG	1-0	0-0	0-0	0	Ō	Ō	0
11/27	Ĺ	TEN	1-0	0-0	0-0	Ō	Ō	Ō	Ō
12/4	W	SF			INACTIVE				
12/11	L	at DET	1-1	0-0	0-0	0	0	0	0
12/18	L	GB	0-0	0-0	0-0	0	0	0	0
12/24	L	WAS	2-2	0-0	0-0	0	0	0	0
1/1		at MIN							
Totals	0-1		17-15	1-3	0-0	0	0	0	2
GOLDM	AN:								
2016 C		O BEARS							
Date	W/L	Opp.	Tkls-S	Sk-YL	INT-Yds	PD	FF	FR	TFL
9/11	L*	at HOU	6-2	0.5-4.5	0-0	0	0	0	0
9/19	L*	PHI (/ /-!	0-0	0-0	0	0	0	0
9/25	L	at DAL	TE		INACTIVE				
10/2	W	DET		')	INACTIVE				
10/9	L	at IND		P	INACTIVE				
10/16	L	JAC		11/	INACTIVE				
10/20	L	at GB			INACTIVE				
10/31	W	MIN			INACTIVE				
11/13	L	at TB	4-3	1-6	040	0,	0	0	1
11/20	L	at NYG			INACTIVE		7 _		
11/27	L*	TEN	4-4	0-0	0-0	0 🆊	0	0	0
12/4	W*	SF	2-2	1-5	0-0	0	0	9	1
12/11	L*	at DET	1-0	0-0	0-0	0	0	0	0
12/18	L	GB			INACTIVE				
12/24	L	WAS							
1/1		at MIN				_	_	_	_
Totals	1-4		18-12	2.5-1	5.5 0-0	0	0	0	2

Date 9/11 9/19 9/25 10/2 10/9 10/16 10/20 10/31 11/13 11/20 11/27 12/4 12/11 12/18 12/24 1/1	HICAG W/L L* L* L* L* L* L* L* L* L* L* L* L* L*	O BEARS Opp. at HOU PHI at DAL DET at IND JAC at GB MIN at TB at NYG TEN SF at DET GB WAS at MIN	Tkls-S 3-3 2-2 2-1 3-2 3-1 2-2 2-1 4-3 3-1 5-2 0-0 10-8 6-4 1-0 6-5	Sk-YL 0-0 0-0 0-0 1-7 1-8 0-0 0-0 2-16 0-0 0-0 2-7 1-11 0-0 0-0	INT-Yds 0-0 0-0 0-0 0-0 0-0 0-0 0-0 0-0 0-0 0-	PD 0 0 0 0 0 0 0 0 0 0 0 0 0 0 0 0 0 0 0	FF 1 0 0 0 0 0 0 0 0 0 0 0 0 0 0 0 0 0 0	FR 0 0 0 0 0 0 0 0 0 0 0 0 0 0 0 0 0 0 0	TFL 0 1 0 0 2 1 0 0 2 1 0 1 1 0 1 1 0 1 0
Totals STATE			52-35	7-43	0-0	2	~		10
	HICAG W/L L L W L L W L L	O BEARS Opp. at HOU PHI at DAL DET at IND JAC at GB MIN at TB at NYG TEN SF at DET GB WAS at MIN	Tkls-S	P P P P P	INT-Yds OT WITH TE RACATICE SE RACTICE SE RA	SQUAD QUAD QUAD QUAD QUAD QUAD QUAD QUAD	FF O	FR O	TFL
SUTTO	N:	O BEARS							
Date	W/L	Opp.	Tkls-S	Sk-YL	INT-Yds	PD	FF	FR	TFL
9/11 9/19 9/25 10/2 10/9 10/16 10/20 10/31 11/13 11/20 11/27 12/4 12/11 12/18 12/24	L	at HOU PHI at DAL DET at IND JAC at GB MIN at TB at NYG TEN SF at DET GB WAS	1-0 5-2 3-3 0-0 1-1 0-0 1-0 4-2	0-0 0-0 0-0 0-0 0-0 0-0 0-0	0-0 0-0 0-0 0-0 0-0 0-0 0-0	0 1 0 0 0 0 0 0 0 0 0 0 0 0 0 0 0 0 0 0	0 0 0 0 0 0 0 0 0 0 0 0 0 0 0 0 0 0 0 0	0 0 0 0 0 0 0 0	0 0 0 0 0 0
1/1 Totals	2-4	at MIN	15-8	0-0	0-0	1	0	0	0

UNREIN	J:								
		O BEARS							
Date	W/L	Opp.	Tkls-S	Sk-YL	INT-Yds	PD	FF	FR	TFL
9/11	L	at HOU	0-0	0-0	0-0	0	0	0	0
9/19	L	PHI	0-0	0-0	0-0	0	0	0	0
9/25	L*	at DAL	4-0	0-0	0-0	0	0	0	0
10/2	W*	DET	3-2	0-0	0-0	0	0	0	0
10/9	L*	at IND	4-2	0-0	0-0	0	0	0	0
10/16	L*	JAC	1-1	0-0	0-0	0	0	0	0
10/20	L*	at GB	2-0	0-0	0-0	0	0	0	0
10/31	W*	MIN	2-2	0-0	0-0	0	0	0	0
11/13	L	at TB			INACTIVE				
11/20	L	at NYG			INACTIVE				
11/27	L	TEN			INACTIVE				
12/4	W	SF	1-0	0-0	0-0	0	0	0	0
12/11	L	at DET	5-3	1-3	0-0	0	0	0	1
12/18	L*	GB	0-0	0-0	0-0	0	0	0	0
12/24	L*	WAS	2-1	0-0	0-0	0	0	0	0
1/1		at MIN							
Totals	2-6		24-11	1-3	0-0	0	0	0	1
WASHI	NGTON	l:							
2016 C	HICAG	O BEARS							
Date	W/L	Орр.	Tkls-S	Sk-YL	INT-Yds	PD	FF	FR	TFL
9/11	L	at HOU	1-1	0-0	0-0	0	0	0	0
9/19	L	PHI			INACTIVE				
9/25	L	at DAL	2-1	0-0	0-0	0	0	0	0
10/2	W	DET	1-1	1-9	0-0	0	0	0	1
10/9	L	at IND	1-1	0-0	0-0	0	0	0	0
10/16	L	JAC	0-0	0-0	0-0	0	0	0	0
10/20	L	at GB	1-0	0-0	0-0	0	0	0	0
10/31	W	MIN	1-1	1-3	0-0	1	0	0	1
11/13	L	at TB	2-1	0-0	0-0	0	0	0	0
11/20	L*	at NYG	2-0	0-0	0-0	0	0	0	0
11/27	L*	TEN	3-3	0-0	0-0	0	0	0	0
12/4	W	SF	2-2	0-0	0-0	0	0	0	0
12/11	L	at DET	2-1	0-0	0-0	0	0	0	0
12/18	L	GB	0-0	0-0	0-0	0	0	0	0
12/24 1/1	L	WAS	1-1	0-0	0-0	0	0	0	0
Totals	0-2	at MIN	19-13	2-12	0-0	1	0	0	2
			13-13	2-12	0-0	•	U	U	_
WILSOI		0.05400							
Date	W/L	O BEARS	Tkls-S	CI, VI	INT-Yds	PD	FF	FR	TFL
9/11	VV/L	Opp. at HOU	IKIS-5	Sk-YL	INT-YUS IOT WITH TE		гг	ГK	IFL
9/19	Ĺ	PHI			IOT WITH TE				
9/25	Ĺ	at DAL			IOT WITH TE				
10/2	W	DET			IOT WITH TE				
10/9	L	at IND			IOT WITH TE				
10/16	Ĺ	JAC			IOT WITH TE				
10/20	Ĺ	at GB			IOT WITH TE				
10/31	W	MIN			IOT WITH TE				
11/13	Ĺ	at TB			IOT WITH TE				
11/20	Ĺ	at NYG	3-1	0-0	0-0	0	0	0	0
11/27	L	TEN	2-1	0-0	0-0	0	0	0	0
12/4	W	SF	0-0	0-0	0-0	0	0	0	0
12/11	L	at DET			INACTIVE				
12/18	L	GB	3-3	1-0	0-0	0	0	0	1
12/24	L	WAS	2-2	0-0	0-0	0	0	0	0
1/1		at MIN							
Totals	0-0		10-7	1-0	0-0	0	0	0	1

LINEBACKERS

2016 0									
Data	HICAG W/L	O BEARS	This C	Sk-YL	INT Vda	DD.	FF	FR	TFL
Date 9/11	W/L	Opp. at HOU	Tkls-S	0-0	INT-Yds 0-0	PD 0	0	гк О	0
9/19	L	PHI	3-2	1-3	0-0	0	0	0	1
9/25	*	at DAL	4-3	0-0	0-0	0	0	0	0
10/2	W*	DET	1-1	0-0	0-0	0	0	0	0
10/2	L*	at IND	1-0	0-0	0-0	0	0	0	0
10/16	Ľ*	JAC	3-3	0-0	0-0	0	0	0	1
10/20	L	at GB	3-1	0-0	0-0	1	0	0	0
10/31	W	MIN	1-0	0-0	0-0	0	0	0	0
11/13	Ĺ	at TB	2-1	0-0	0-0	0	0	0	0
11/20	L	at NYG	1-1	0-0	0-0	0	1	0	0
11/27	L*	TEN	2-1	0-0	0-0	0	0	0	0
12/4	W	SF	0-0	0-0	0-0	0	0	0	0
12/11	L	at DET	0-0	0-0	0-0	0	0	0	0
12/18	L	GB	0-0	0-0	0-0	0	0	0	0
12/24	L	WAS	1-1	0-0	0-0	0	0	0	0
1/1		at MIN							
Totals	1-4		23-15	1-3	0-0	1	1	0	2
ANDER	SON:								
2016 0		O BEARS							
Date	W/L	Opp.	Tkls-S	Sk-YL	INT-Yds	PD	FF	FR	TFL
9/11	L	at HOU	0-0	0-0	0-0	0	0	0	0
9/19	L	PHI	0-0	0-0	0-0	0	0	0	0
9/25	L	at DAL	2-1	0-0	0-0	0	0	0	0
10/2	W	DET		RACTICE					
10/9	L	at IND		RACTICE RACTICE					
10/16 10/20	L L	JAC	Р						
		ot CD							
		at GB	Р	RACTICE	SQUAD				
10/31	W	MIN	P P	RACTICE RACTICE	SQUAD SQUAD				
10/31 11/13	W L	MIN at TB	P P P	RACTICE RACTICE RACTICE	SQUAD SQUAD SQUAD				
10/31 11/13 11/20	W L L	MIN at TB at NYG	P P P	RACTICE RACTICE RACTICE RACTICE	SQUAD SQUAD SQUAD SQUAD	Λ	Ω	Ω	Ω
10/31 11/13 11/20 11/27	W L L L	MIN at TB at NYG TEN	P P P 0-0	RACTICE RACTICE RACTICE RACTICE 0-0	SQUAD SQUAD SQUAD SQUAD 0-0	0	0	0	0
10/31 11/13 11/20	W L L	MIN at TB at NYG	P P P	RACTICE RACTICE RACTICE RACTICE	SQUAD SQUAD SQUAD SQUAD	0 0	0 0	0 0	0 0
10/31 11/13 11/20 11/27 12/4	W L L L	MIN at TB at NYG TEN SF	P P P 0-0 0-0	RACTICE RACTICE RACTICE RACTICE 0-0 0-0	SQUAD SQUAD SQUAD SQUAD 0-0 0-0	0	0	0	0
10/31 11/13 11/20 11/27 12/4 12/11	W L L W L	MIN at TB at NYG TEN SF at DET	P P P O-O O-O O-O	RACTICE RACTICE RACTICE RACTICE 0-0 0-0 0-0	SQUAD SQUAD SQUAD SQUAD 0-0 0-0	0	0	0	0
10/31 11/13 11/20 11/27 12/4 12/11 12/18	W L L W L	MIN at TB at NYG TEN SF at DET GB	P P P O-O O-O O-O	RACTICE RACTICE RACTICE PRACTICE 0-0 0-0 0-0 0-0	SQUAD SQUAD SQUAD SQUAD 0-0 0-0	0	0	0	0

FLOYD:		O BEARS								
Date	W/L	Opp.	Tkls-S	Sk-YL	INT-Yds	PD	FF	FR	TFL	
9/11	L*	at HOU		0.5-4.5	0-0	0	0	0	0	
9/19	L*	PHI	2-2	0-0	0-0	0	0	0	0	
9/25	L*	at DAL	5-4	0-0	0-0	0	0	0	0	
10/2	W*	DET	0-0	0-0	0-0	0	0	0	0	
10/9	L	at IND			INACTIVE					
10/16	L	JAC			INACTIVE					
10/20	L*	at GB	3-2	2-23	0-0	0	1	1	1	
10/31	W*	MIN	2-2	1-5	0-0	0	0	0	1	
11/13	L*	at TB	5-3	1.5-9	0-0	1	0	0	1	
11/20	L*	at NYG	2-1	0-0	0-0	0	0	Ō	1	
11/27	Ĺ	TEN	- '	0 0	INACTIVE	O	O	U	•	
12/4	W*	SF	4-4	2-8	0-0	0	0	0	1	
12/11	L*	at DET	3-2	0-0	0-0	1	0	0	1	
12/18	L*	GB	0-0	0-0	0-0	0	0	0	0	
12/24	L*	WAS	1-1	0-0	0-0	0	0	0	0	
1/1		at MIN								
Totals	3-9		33-23	7-49.5	0-0	2	1	1	6	
FREEM	AN:									
		O BEARS								
Date	W/L	Opp.	Tkls-S	Sk-YL	INT-Yds	PD	FF	FR	TFL	
9/11	L*	at HOU	17-9	0-0	0-0	0	0	0	1	
9/19	Ľ*	PHI	5-5	0-0	0-0	0	0	0	3	
9/25	Ľ*	at DAL	12-7	0-0	0-0	0	0	0	0	
10/2	W*	DET	7-7	0-0	0-0	0	0	0	0	
						_				
10/9	L*	at IND	7-5	0-0	0-0	0	0	0	0	
10/16	L*	JAC	4-4	0-0	0-0	0	1	0	0	
10/20	L*	at GB	13-10	0-0	0-0	0	0	0	0	
10/31	W*	MIN	7-5	0-0	0-0	0	0	0	0	
11/13	L*	at TB	9-9	0-0	0-0	0	0	0	2	
11/20	L*	at NYG	10-8	0-0	0-0	1	0	0	0	
11/27	L	TEN	S	SUSPEND)ED					
12/4	W	SF	S	SUSPEND)ED					
12/11	L	at DET	S	SUSPEND)ED					
12/18	L	GB	S	SUSPEND)ED					
12/24	L*	WAS	9-8	0-0	0-0	0	0	0	1	
1/1		at MIN								
Totals	2-9		100-77	0-0	0-0	1	1	0	7	
HOUST	ON.									
		O BEARS								
Date	W/L	Opp.	Tkls-S	Sk-YL	INT-Yds	PD	FF	FR	TFL	
9/11		at HOU				_	_	_	_	
	L		4-2	0-0	0-0	0	0	0	0	
9/19	L	PHI (0-0	0-0	0-0	0	0	0	0	
9/25	L	at DAL	0-0	0-0	0-0	0	0	0	0	
10/2		DET)						
10/9		at IND								
10/16		JAC		N/						
10/20		at GB								
10/31		MIN		<i>\</i>	`					
11/13		at TB								
11/20		at NYG			'71					
11/27		TEN			·VA					
12/4		SF			^					
12/11		at DET			*	9 _				
12/11		GB				-				
12/13		WAS				-	()			
1/1		at MIN				•				
Totals	0-0	GE IVIIIV	4-2	0-0	0-0	0	0	0	0	
				5 5	0 0	•	-	-	•	

JONES: 2016 C	JONES: 2016 CHICAGO BEARS										
Date	W/L	Opp.	Tkls-S	Sk-YL	INT-Yds	PD	FF	FR	TFL		
9/11	L	at HOU	0-0	0-0	0-0	0	0	0	0		
9/19	Ĺ	PHI	0-0	0-0	0-0	0	0	0	0		
9/25	Ĺ	at DAL	3-2	0-0	0-0	0	0	0	0		
10/2	W	DET	0-0	0-0	0-0	0	0	0	0		
10/9	L*	at IND	0-0	0-0	0-0	0	0	0	0		
10/16	Ľ*	JAC	2-2	0-0	0-0	1	0	0	0		
10/10	Ĺ	at GB	0-0	0-0	0-0	Ö	0	0	0		
10/20	W	MIN	0-0	0-0	0-0	0	0	0	0		
11/13	L	at TB	0-0	0-0	0-0	0	0	0	0		
11/20	Ĺ	at NYG	0-0	0-0	0-0	0	0	0	0		
11/27	Ĺ	TEN	0-0	0-0	0-0	0	0	0	0		
12/4	W	SF	0-0	0-0	0-0	0	0	0	0		
12/11	L	at DET	0-0	0-0	0-0	0	0	0	0		
12/11	Ĺ	GB	0-0	0-0	0-0	0	0	0	0		
12/10	Ĺ	WAS	0-0	0-0	0-0	0	0	0	0		
1/1	_	at MIN	0 0	0 0	0 0	U	U	U	U		
	0-2	at willy	5-4	0-0	0-0	1	0	0	0		
			J- 4	0-0	0-0	'	U	U	U		
KWIATK		O DEADC									
Date	MICAG W/L	O BEARS	Tkls-S	Sk-YL	INT-Yds	PD	FF	FR	TFL		
9/11	L	Opp. at HOU	1112-2	JK-IL	INACTIVE	Pυ	П	ГK	III		
9/19	Ĺ	PHI			INACTIVE						
9/25	L*	at DAL	1-0	0-0	0-0	0	0	0	0		
10/2	W	DET	2-1	0-0	0-0	0	0	0	0		
10/9	Ĺ	at IND	0-0	0-0	0-0	0	0	0	0		
10/16	Ĺ	JAC	1-1	0-0	0-0	0	0	0	0		
10/20	Ĺ	at GB	1-1	0-0	0-0	0	0	0	0		
10/31	W	MIN	0-0	0-0	0-0	0	0	0	0		
11/13	Ĺ	at TB	0-0	0-0	0-0	0	0	0	0		
11/20	Ĺ	at NYG	0-0	0-0	0-0	0	0	0	0		
11/27	L*	TEN	4-2	0-0	0-0	0	0	0	0		
12/4	W*	SF	9-9	0-0	0-0	2	0	0	2		
12/11	L*	at DET	8-4	1-0	0-0	0	0	0	0		
12/18	L*	GB	5-5	0-0	0-0	0	Ō	0	1		
12/24	L*	WAS	7-6	0-0	0-0	0	0	0	0		
1/1		at MIN									
Totals	1-5		38-29	1-0	0-0	2	0	0	3		
МСРНЕ	E:										
2016 C	HICAG	O BEARS									
Date	W/L	Орр.	Tkls-S	Sk-YL	INT-Yds	PD	FF	FR	TFL		
9/11	L	at HOU			PUP						
9/19	L	PHI			PUP						
9/25	L	at DAL			PUP						
10/2	W	DET			PUP						
10/9	L	at IND			PUP						
10/16	L	JAC			PUP						
10/20	L	at GB	0-0	0-0	0-0	0	0	0	0		
10/31	W	MIN	1-1	1-3	0-0	0	1	0	0		
11/13	L	at TB	2-2	1-15	0-0	0	0	0	1		
11/20	L	at NYG	1-1	0-0	0-0	0	0	0	1		
11/27	L	TEN	4-3	0-0	0-0	0	0	0	0		
12/4	W	SF	0-0	0-0	0-0	0	0	0	0		
12/11	L	at DET	2-0	0-0	0-0	0	0	0	0		
12/18	L	GB	3-3	2-16	0-0	0	0	0	3		
12/24	L	WAS	3-3	0-0	0-0	0	0	0	0		
1/1		at MIN				_	_	_	_		
Totals	0-0		16-13	4-34	0-0	0	1	0	5		

TIMU:	HICAG	O BEARS							
Date 9/11 9/19 9/25	W/L L L	Opp. at HOU PHI at DAL	Tkls-S	F	INT-Yds PRACTICE SO PRACTICE SO PRACTICE SO	DAUÇ	FF	FR	TFL
10/2 10/9 10/16 10/20 10/31 11/13	W* L L W	DET at IND JAC at GB MIN at TB	2-2 0-0 0-0 0-0 0-0	0-0 0-0 0-0 0-0 0-0	0-0 0-0 0-0 0-0 0-0 INACTIVE	0 0 0 0	0 0 0 0	0 0 0 0	1 0 0 0
11/20 11/27 12/4 12/11 12/18 12/24	L U* L* L*	at NYG TEN SF at DET GB WAS	0-0 3-2 6-4 6-6 0-0	0-0 0-0 0-0 0-0 0-0	0-0 0-0 0-0 0-0 0-0 0-0	0 1 0 0	0 0 0 0	0 0 0 0	0 0 1 2 0
1/1 Totals	2-2	at MIN	17-14	0-0	0-0	1	0	0	4
TREVAT		O BEARS							
9/11 9/19 9/25 10/2	W/L L* L* L	Opp. at HOU PHI at DAL DET	Tkls-S 11-7 4-4	Sk-YL 1-7 0-0	INT-Yds 0-0 0-0 INACTIVE INACTIVE	PD 0 0	FF 0 0	FR 0 0	TFL 1.0
10/2 10/9 10/16 10/20 10/31 11/13	L* L* L W*	at IND JAC at GB MIN at TB	6-4 4-3 6-6 6-3 13-9	0-0 0-0 0-0 0-0 0-0	0-0 0-0 0-0 0-0	0 1 0 2	0 0 0 0	0 0 0 0	0 0 0 0
11/20 11/27 12/4 12/11	L*	at NYG TEN SF at DET	11-9 5-4	0-0 0-0	0-0 0-0	0	2	0	0
12/18 12/24 1/1		GB WAS at MIN					3	9	
Totals YOUNG:	1-7		66-49	1-7	0-0	4	0	0	1.0
2016 C Date 9/11 9/19 9/25 10/2 10/9 10/16 10/20 10/31	HICAG W/L L* L* L W L L* W*	O BEARS Opp. at HOU PHI at DAL DET at IND JAC at GB MIN	Tkls-S 0-0 7-5 4-1 0-0 5-4 3-3 1-1 0-0	Sk-YL 0-0 1-7 0-0 0-0 3-13 2-8 0-0 0-0	INT-Yds 0-0 0-0 0-0 0-0 0-0 0-0 0-0	PD 0 0 0 0 0 0 0 1 1 1	FF 0 0 0 0 0 0 0	FR 0 0 0 0 0 0 0 0 0 0 0 0	TFL 0 2 0 0 3 1 0 0 0
11/13 11/20 11/27 12/4 12/11 12/18 12/24	L* L* L* W* L* L*	at TB at NYG TEN SF at DET GB WAS	5-2 3-0 2-2 1-1 1-1 1-0 2-0	0.5-2 0-0 0-0 1-13 0-0 0-0	0-0 0-0 0-0 0-0 0-0 0-0	0 0 0 0 0 0	0 0 0 0	0 0 0 0 0 0	0 0 1 1 0 0
1/1 Totals	2-9	at MIN	35-20	7.5-43	0-0	2	0	0	8

DEFENSIVE BACKS

AMOS:	nicve	O BEARS							
Date	W/L	Opp.	Tkls-S	Sk-YL	INT-Yds	PD	FF	FR	TFL
9/11	L*	at HOU	5-5	0-0	0-0	0	0	0	0
9/19	L*	PHI	2-2	0-0	0-0	0	0	0	0
9/25	L*	at DAL	3-3	0-0	0-0	0	0	0	0
10/2	W*	DET	6-5	0-0	0-0	1	0	0	0
10/9	L*	at IND	4-3	0-0	0-0	0	1	0	0
10/16	_ L*	JAC	3-3	0-0	0-0	1	0	0	0
10/20	L*	at GB	8-6	0-0	0-0	0	0	Ö	Ō
10/31	W*	MIN	5-5	0-0	0-0	0	0	0	0
11/13	L*	at TB	4-4	0-0	0-0	0	0	0	0
11/20	L*	at NYG	6-4	0-0	0-0	1	0	0	0
11/27	L*	TEN	4-4	0-0	0-0	1	0	0	1
12/4	W	SF			INACTIVE				
12/11	L	at DET	3-2	0-0	0-0	0	0	0	0
12/18	L*	GB	5-5	0-0	0-0	0	0	0	0
12/24	L*	WAS	1-1	0-0	0-0	0	0	0	0
1/1 Totals	2-11	at MIN	58-52	0-0	0-0	4	1	0	1
BANKS:									
		O BEARS							
Date	W/L	Opp.	Tkls-S	Sk-YL	INT-Yds	PD	FF	FR	TFL
9/11	L	at HOU		N	IOT WITH TE	EAM			
9/19	L	PHI		-	IOT WITH TE				
9/25	L	at DAL			IOT WITH TE				
10/2	W	DET			IOT WITH TE				
10/9	L	at IND		•	IOT WITH TE				
10/16 10/20	L L	JAC at GB			IOT WITH TE IOT WITH TE				
10/20	W	MIN			IOT WITH TE				
11/13	L	at TB		-	IOT WITH TE				
11/20	Ĺ	at NYG			IOT WITH TE				
11/27	Ĺ	TEN			IOT WITH TE				
12/4	W	SF		N	OT WITH TE	EAM			
12/11	L	at DET			INACTIVE				
12/18	L	GB			INACTIVE				
12/24	L*	WAS	1-0	0-0	0-0	1	0	0	0
1/1 Totals	0-1	at MIN	1-0	0-0	0-0	1	0	0	0
BAUSB	v.								
		O BEARS							
Date	W/L	Onn/	Tkls-S	Sk-YL	INT-Yds	PD	FF	FR	TFL
9/11	L	at HOU	•	P	RACTICE S				
9/19	L	PHI	() .	Р	RACTICE S				
9/25	L	at DAL	TA	P	RACTICE S				
10/2	W	DET	REC) _ P	RACTICE S				
10/9	L	at IND		N.	RACTICE S				
10/16	L				RACTICE S	DAUÇ			
10/20	L	at GB	8-7	0-0	0-0	0	0	0	0
10/31	W	MIN	4-4	0-0	0-0	0	0	0	0
11/13	L	at TB	0-0	0-0	0.0		0	0	0
11/20 11/27	L L	at NYG TEN		IN	IOT WITH TE INACTIVE				
12/4	W	SF			INACTIVE		ノ		
12/4	VV L	at DET			INACTIVE		2	7 .	
12/11	_	GB			MACHIVE			J	
12/13		WAS						_	
1/1		at MIN							
Totals	0-0		12-11	0-0	0-0	0	0	0	0

BUSH: 2016 C	BUSH: 2016 CHICAGO BEARS										
Date 9/11 9/19	W/L L L	Opp. at HOU PHI	Tkls-S	Sk-YL	INT-Yds INACTIVE INACTIVE	PD	FF	FR	TFL		
9/25 10/2 10/9	L W L	at DAL DET at IND	0-0	0-0	0-0 INACTIVE INACTIVE	0	0	0	0		
10/16 10/20	L L	JAC at GB	0-0 0-0	0-0 0-0	0-0 0-0	0 0	0 0	0 0	0 0		
10/31 11/13	L L	MIN at TB	0-0 1-1	0-0	0-0 0-0	0	0	0	0		
11/20 11/27 12/4	L* W*	at NYG TEN SF	7-3 2-2 2-2	0-0 0-0 0-0	0-0 0-0 0-0	0 0 0	0 0 0	0 0 0	0 0 0		
12/11 12/18	L* L*	at DET GB	2-2 5-5	0-0 0-0	0-0 0-0	0	0	0	0		
12/24 1/1	Ľ*	WAS at MIN	2-1	0-0	0-0	0	0	0	0		
Totals	1-5		21-16	0-0	0-0	1	0	0	0		
CALLAH 2016 C		O BEARS									
Date	W/L	Opp.	Tkls-S	Sk-YL	INT-Yds	PD	FF	FR	TFL		
9/11 9/19 9/25	L* L* L	at HOU PHI at DAL	0-0 1-1	0-0 0-0	0-0 0-0 INACTIVE	0 1	0	0	0		
10/2 10/9	W* L*	DET at IND	5-5 6-5	0-0 0-0	0-0 0-0	0 1	0 0	0 0	0 0		
10/16 10/20	L*	JAC at GB	6-6 1-1	0-0 0-0	0-0 0-0	0 0	0 0	0 0	0 0		
10/31 11/13	W L	MIN at TB			INACTIVE				•		
11/20 11/27	L*	at NYG TEN	5-5 3-3	0-0 0-0	0-0 0-0	0	0	0	0		
12/4 12/11 12/18	W* L* L	SF at DET GB	0-0 4-4	0-0 0-0	0-0 0-0 INACTIVE	0 2	0	0	0		
12/18 12/24 1/1	L*	WAS at MIN	0-0	0-0	0-0	0	0	0	0		
Totals	2-8	at wiiiv	31-30	0-0	0-0	5	0	0	0		
FULLER		0 05400									
Date	MICAG W/L	O BEARS Opp.	/kls-S	Sk-YL	0-0 0-0 0-0 0-0	PD	FF	FR	TFL		
9/11	Ĺ	at HOU	Ø-0	0-0	0-0	0	0	0	0		
9/19	L	PHI	0-0	0-0	0-0	0	0	0	0		
9/25 10/2	L	at DAL DET	U-U/	\\\\\\\\\\\\\\\\\\\\\\\\\\\\\\\\\\\\\	0-0	U	U	U	0		
10/2		at IND			۵.						
10/16		JAC		•	TAC						
10/20		at GB			<i>,</i> 7%						
10/31		MIN				ر ۲۱	.				
11/13 11/20		at TB at NYG				'	\land				
11/27		TEN					9	1			
12/4		SF						2)		
12/11 12/18		at DET GB						, C	7		
12/10		WAS									
1/1		at MIN									
Totals			0-0	0-0	0-0	0	0	0	0		

GLENN: 2016 C Date		O BEARS Opp.	Tkls-S	Sk-YL	INT-Yds	PD	FF	FR	TFL
9/11 9/19 9/25 10/2 10/9 10/16 10/20	L L W L L	at HOU PHI at DAL DET at IND JAC at GB	5-5 7-7 7-5 1-1 3-3 1-1 2-1	0-0 0-0 0-0 0-0 0-0 0-0 0-0	0-0 0-0 0-0 1-21 0-0 0-0	2 2 1 1 0	0 0 0 0 0	0 0 0 0 0 0	0 0 0 0 0 0
10/31 11/13 11/20 11/27 12/4 12/11 12/18 12/24 1/1		MIN at TB at NYG TEN SF at DET GB WAS at MIN			10)	٠ ج			
Totals	0-3		26-23	0-0	1-21	6	0	0	0
	HICAG	O BEARS							
9/11 9/19 9/25 10/2	W/L L L L W	Opp. at HOU PHI at DAL DET	Tkls-S 3-2 0-0 0-0 0-0	Sk-YL 0-0 0-0 0-0 0-0	0-0 0-0 0-0 0-0 1-0	PD 1 1 0 1 1	FF 0 0 0 0 0	FR 0 0 0 0 0	TFL 0 0 0 0 0
10/9 10/16 10/20 10/31 11/13 11/20 11/27	L L W L L	at IND JAC at GB MIN at TB at NYG TEN			INACTIVE INACTIVE INACTIVE INACTIVE INACTIVE INACTIVE INACTIVE				
12/4 12/11 12/18	W L L	SF at DET GB	2-1 0-0	0-0 0-0	0-0 0-0	0	0	0	0
12/24 1/1	L	WAS at MIN	1-1	0-0	0-0	0	0	0	0
Totals	0-0	GC 111111	6-4	0-0	1-0	3	0	0	0
HOUST		RSON: O BEARS							
Date			Tkls-S	Sk-YL	INT-Yds	PD	FF	FR	TFL
9/11 9/19	L L	at HOU PHI	0-0 0-0	0-0 0-0	0-0 0-0	0 0	0	0 0	0 0
9/25	L	at DAL	0-0	0-0	0-0	0	0	0	0
10/2	W	DET	0-0	0-0	0-0	0	0	0	0
10/9 10/16	L L	at IND JAC	0-0	0-0	0-0 INACTIVE INACTIVE	0	0	0	0
10/20 10/31 11/13 11/20 11/27	L W L L	at GB MIN at TB at NYG TEN	0-0	0-0	0-0 INACTIVE INACTIVE	0	0	0	0
12/4 12/11 12/18 12/24	W L L	SF at DET GB WAS	0-0	0-0	0-0 INACTIVE INACTIVE INACTIVE	0	0	0	0
1/1 Totals	0-0	at MIN	0-0	0-0	0-0	0	0	0	0

JONES-	-								
		O BEARS							
Date	W/L	Opp.	Tkls-S	Sk-YL	INT-Yds	PD	FF	FR	TFL
9/11	L*	at HOU	7-4	0-0	0-0	0	0	0	0
9/19	L*	PHI	4-4	0-0	0-0	0	0	0	0
9/25	L*	at DAL	6-5	0-0	0-0	0	0	0	0
10/2	W*	DET	7-7	0-0	0-0	0	0	0	1
10/9	L*	at IND	0-0	0-0	0-0	1	0	0	0
10/16	L*	JAC	4-3	0-0	0-0	1	0	0	0
10/20	L*	at GB	9-7	0-0	0-0	0	0	0	0
10/31	W*	MIN	4-3	0-0	0-0	0	0	0	0
11/13	L*	at TB	5-4	0-0	1-0	1	0	0	0
11/20	L	at NYG	0-0	0-0	0-0	0	0	0	0
11/27	L	TEN	0-0	0-0	0-0	0	0	0	0
12/4	W*	SF	9-7	0-0	0-0	0	0	0	1
12/11	L*	at DET	6-6	0-0	0-0	0	0	0	0
12/18	L	GB	0-0	0-0	0-0	0	0	0	0
12/24	L	WAS	6-6	0-0	0-0	0	0	0	0
1/1		at MIN	07.55			_	_	_	_
Totals	3-8		67-56	0-0	1-0	3	0	0	2
LEBLAN	IC:								
		O BEARS							
Date	W/L	Opp.	Tkls-S	Sk-YL	INT-Yds	PD	FF	FR	TFL
9/11	L	at HOU			INACTIVE				
9/19	L	PHI			INACTIVE			_	
9/25	L	at DAL	1-1	0-0	0-0	0	0	0	0
10/2	W	DET	2-2	0-0	0-0	0	0	0	0
10/9	L	at IND	1-1	0-0	0-0	2	0	0	0
10/16	L	JAC	1-1	0-0	0-0	0	0	0	0
10/20	L*	at GB	7-6	0-0	0-0	2	0	0	0
10/31	W*	MIN	3-3 3-2	0-0	0-0	0	0	0	0
11/13	L*	at TB		0-0	0-0	0	0	0	0
11/20 11/27	L* L*	at NYG TEN	4-4 6-6	0-0 0-0	0-0 0-0	0	0	0	0
12/4	W*	SF	3-3	0-0	0-0	0	0	0	0
12/4	L*	at DET	4-2	0-0	1-24	4	0	0	0
12/11	Ľ*	GB	7-7	0-0	0-0	1	0	0	0
12/13	Ĺ	WAS	, ,	0 0	INACTIVE	'	U	U	U
1/1	-	at MIN							
Totals	2-5		42-38	0-0	1-24	9	0	0	0
MCMAN	IIS:								
		O BEARS							
Date	W/L	Opp.	Tkls-S	Sk-YL	INT-Yds	PD	FF	FR	TFL
9/11	L	at HOU	0-0	0-0	0-0	0	0	0	0
9/19	L	PHI	2-2	0-0	0-0	0	0	0	0
9/25	L	at DAL	1-1	0-0	0-0	0	0	0	0
10/2	W	DET	0-0	0-0	0-0	0	0	0	0
10/9	L	at IND	0-0	0-0	0-0	0	0	0	0
10/16	L	JAC	0-0	0-0	0-0	0	0	0	0
10/20	L	at GB	0-0	0-0	0-0	0	0	0	0
10/31	W	MIN	0-0	0-0	0-0	0	0	0	0
11/13	L	at TB	0-0	0-0	0-0	0	0	0	0
11/20	L	at NYG	0-0	0-0	0-0	0	0	0	0
11/27	L	TEN	0-0	0-0	0-0	0	0	0	0
12/4	W	SF	0-0	0-0	0-0	0	0	0	0
12/11	L	at DET	0-0	0-0	0-0	0	0	0	0
12/18	L	GB	0-0	0-0	0-0	0	0	0	0
12/24	L	WAS	0-0	0-0	0-0	0	0	0	0
1/1 Totale		at MIN	0.0		0.0	•	•	_	_
Totals	U-0		3-3	0-0	0-0	0	0	0	0

PORTER 2016 C	HICAG	O BEARS							
Date	W/L	Opp.	Tkls-S	Sk-YL	INT-Yds	PD	FF	FR	TFL
9/11	L*	at HOU	4-3	0-0	1-3	1	0	0	0
9/19	L*	PHI	6-6	0-0	0-0	1	0	0	0
9/25	L*	at DAL	5-4	0-0	0-0	0	0	0	0
10/2	W*	DET	1-1	0-0	0-0	0	0	0	0
10/9	L*	at IND	4-4	0-0	0-0	1	0	0	0
10/16	L*	JAC	0-0	0-0	1-25	2	0	0	0
10/20	L*	at GB	2-1	0-0	0-0	0	0	0	0
10/31	W*	MIN	6-6	0-0	0-0	0	0	0	0
11/13	L*	at TB	4-4 2-2	0-0	0-0	0 2	0	0	0
11/20 11/27	L*	at NYG TEN	2-2 2-2	0-0 0-0	0-0 0-0	1	0 1	0	0
12/4	W*	SF	2-2	0-0	0-0	0	0	0	0
12/4	// / *	at DET	3-3	0-0	0-0	1	0	0	0
12/11	L*	GB	3-3	0-0	0-0	0	0	0	0
12/10	L*	WAS	2-2	0-0	0-0	0	0	0	0
1/1	L	at MIN	2-2	0-0	0-0	U	U	U	U
Totals	3-12	at wiiiv	46-43	0-0	2-28	9	1	0	0
DDOCIA	ICVI.								
PROSIN		U BEVDS							
2016 C	HICAG	O BEARS	Tkls-S	Sk-YI	INT-Yds	PN	FF	FR	TFI
2016 C Date	HICAG W/L	Opp.	Tkls-S	Sk-YL	INT-Yds	PD	FF	FR	TFL
2016 C Date 9/11	HICAG W/L	Opp. at HOU	0-0	0-0	0-0	0	0	0	0
2016 C Date 9/11 9/19	HICAG W/L L L	Opp. at HOU PHI	0-0 3-3	0-0 0-0	0-0 0-0		0	0 0	0
2016 C Date 9/11	HICAG W/L	Opp. at HOU	0-0	0-0	0-0	0	0	0	0
2016 C Date 9/11 9/19 9/25	HICAG W/L L L L	Opp. at HOU PHI at DAL	0-0 3-3 2-1	0-0 0-0 0-0	0-0 0-0 0-0	0 0 1	0 0	0 0 0	0 0
2016 C Date 9/11 9/19 9/25 10/2	HICAG W/L L L L W	Opp. at HOU PHI at DAL DET	0-0 3-3 2-1 0-0	0-0 0-0 0-0 0-0	0-0 0-0 0-0 0-0	0 0 1 0	0 0 0	0 0 0	0 0 0 0
2016 C Date 9/11 9/19 9/25 10/2 10/9	HICAG W/L L L L W	Opp. at HOU PHI at DAL DET at IND	0-0 3-3 2-1 0-0 8-6	0-0 0-0 0-0 0-0	0-0 0-0 0-0 0-0 0-0	0 0 1 0	0 0 0 0	0 0 0 0	0 0 0 0
2016 C Date 9/11 9/19 9/25 10/2 10/9 10/16	HICAG W/L L L L W L	Opp. at HOU PHI at DAL DET at IND JAC	0-0 3-3 2-1 0-0 8-6 0-0	0-0 0-0 0-0 0-0 0-0	0-0 0-0 0-0 0-0 0-0 0-0	0 0 1 0 0	0 0 0 0 0	0 0 0 0 0	0 0 0 0 0
2016 C Date 9/11 9/19 9/25 10/2 10/9 10/16 10/20	W/L L L L W L L L	opp. at Hou PHI at DAL DET at IND JAC at GB	0-0 3-3 2-1 0-0 8-6 0-0	0-0 0-0 0-0 0-0 0-0 0-0	0-0 0-0 0-0 0-0 0-0 0-0	0 0 1 0 0 0	0 0 0 0 0 0	0 0 0 0 0	0 0 0 0 0
2016 C Date 9/11 9/19 9/25 10/2 10/9 10/16 10/20 10/31	W/L L L W L L L W L L W	Opp. at HOU PHI at DAL DET at IND JAC at GB MIN	0-0 3-3 2-1 0-0 8-6 0-0 1-1 1-0	0-0 0-0 0-0 0-0 0-0 0-0 0-0	0-0 0-0 0-0 0-0 0-0 0-0 0-0	0 0 1 0 0 0	0 0 0 0 0 0 0	0 0 0 0 0 0	0 0 0 0 0 0
2016 C Date 9/11 9/19 9/25 10/2 10/9 10/16 10/20 10/31 11/13	HICAG W/L L L W L L L*	Opp. at HOU PHI at DAL DET at IND JAC at GB MIN at TB	0-0 3-3 2-1 0-0 8-6 0-0 1-1 1-0 3-2	0-0 0-0 0-0 0-0 0-0 0-0 0-0 0-0	0-0 0-0 0-0 0-0 0-0 0-0 0-0 0-0	0 0 1 0 0 0 0 0 0	0 0 0 0 0 0 0 0	0 0 0 0 0 0	0 0 0 0 0 0 0
2016 C Date 9/11 9/19 9/25 10/2 10/9 10/16 10/20 10/31 11/13 11/20	HICAG W/L L L W L L L W L L	Opp. at HOU PHI at DAL DET at IND JAC at GB MIN at TB at NYG	0-0 3-3 2-1 0-0 8-6 0-0 1-1 1-0 3-2 0-0	0-0 0-0 0-0 0-0 0-0 0-0 0-0 0-0	0-0 0-0 0-0 0-0 0-0 0-0 0-0 0-0 0-0	0 0 1 0 0 0 0			0 0 0 0 0 0 0
2016 C Date 9/11 9/19 9/25 10/2 10/9 10/16 10/20 10/31 11/13 11/20 11/27	HICAG W/L L L W L L L* W L L L L L	Opp. at HOU PHI at DAL DET at IND JAC at GB MIN at TB at NYG TEN	0-0 3-3 2-1 0-0 8-6 0-0 1-1 1-0 3-2 0-0	0-0 0-0 0-0 0-0 0-0 0-0 0-0 0-0 0-0	0-0 0-0 0-0 0-0 0-0 0-0 0-0 0-0 0-0	0 0 0 0 0 0 0 0 0			0 0 0 0 0 0 0
2016 C Date 9/11 9/19 9/25 10/2 10/9 10/16 10/20 10/31 11/13 11/20 11/27 12/4 12/11 12/18	HICAG W/L L L W L L W L L* W L W U W U W U W U U W W U U W	Opp. at HOU PHI at DAL DET at IND JAC at GB MIN at TB at NYG TEN SF at DET GB	0-0 3-3 2-1 0-0 8-6 0-0 1-1 1-0 3-2 0-0 0-0 0-0	0-0 0-0 0-0 0-0 0-0 0-0 0-0 0-0 0-0 0-0	0-0 0-0 0-0 0-0 0-0 0-0 0-0 0-0 0-0 0-0				0 0 0 0 0 0 0
2016 C Date 9/11 9/19 9/25 10/2 10/9 10/16 10/20 10/31 11/13 11/20 11/27 12/4 12/11 12/18 12/24	HICAG W/L L L W L L* W L L* W L W L	Opp. at HOU PHI at DAL DET at IND JAC at GB MIN at TB at NYG TEN SF at DET GB WAS	0-0 3-3 2-1 0-0 8-6 0-0 1-1 1-0 3-2 0-0 0-0 0-0	0-0 0-0 0-0 0-0 0-0 0-0 0-0 0-0 0-0 0-0	0-0 0-0 0-0 0-0 0-0 0-0 0-0 0-0 0-0 0-0				0 0 0 0 0 0 0 0 0 0 0 0 0 0 0 0 0 0 0 0
2016 C Date 9/11 9/19 9/25 10/2 10/9 10/16 10/20 10/31 11/13 11/20 11/27 12/4 12/11 12/18	HICAG W/L L L W L L* W L W L L* L L L L L L L L L L L	Opp. at HOU PHI at DAL DET at IND JAC at GB MIN at TB at NYG TEN SF at DET GB	0-0 3-3 2-1 0-0 8-6 0-0 1-1 1-0 3-2 0-0 0-0 0-0	0-0 0-0 0-0 0-0 0-0 0-0 0-0 0-0 0-0 0-0	0-0 0-0 0-0 0-0 0-0 0-0 0-0 0-0 0-0 0-0				0 0 0 0 0 0 0 0 0 0 0 0 0 0 0 0 0 0 0 0

KICKERS/PUNTERS

BARTH:							
2016 CH	HICAG	O BEARS					
Date	W/L	Opp.	PAT	FG	PTS	FGs (Missed)	
9/11	L	at HOU	2-2	0-0	2	0	
9/19	L	PHI	2-2	0-1	2	(31)	
9/25	L	at DAL	2-2	1-1	5	34	
10/2	W	DET	2-2	1-2	5	25, (50)	
10/9	L	at IND	2-2	3-4	11	35, 49, (49), 24	
10/16	L	JAC	1-1	3-3	10	36, 24, 32	
10/20	L	at GB	1-1	1-1	4	39	
10/31	W	MIN	2-2	2-2	8	30, 28	
11/13	L	at TB	1-1	1-1	4	54	
11/20	L	at NYG	1-2	1-2	4	40, (51)	
11/27	L	TEN	3-3	0-0	3		
12/4	W	SF	3-3	1-1	6	45	
12/11	L	at DET	2-2	1-1	5	38	
12/18	L	GB	3-3	2-2	9	26, 22	
12/24	L	WAS	3-3	0-1	3	(22B)	
1/1		at MIN					
Totals	0-0	3	30-31	17-22	81		
O'DONN	ELL:						
2016 CH	HICAG	O BEARS					
DATE	W/I	Onn	No	Vde	۸۷	a Net Lona	ln-

DATE	W/L	Opp.	No.	Yds	Avg	Net	Long	In-20
9/11	L	at HOU	7	296	42.3	38.1	47	2
9/19	L	PHI	4	151	37.8	37.8	51	1
9/25	L	at DAL	4	159	39.8	39.0	49	1
10/2	W	DET	4	196	49.0	14.0	51	0
10/9	L	at IND	2	92	46.0	36.0	46	0
10/16	L	JAC	6	261	43.5	43.0	50	4
10/20	L	at GB	5	225	45.0	43.8	48	3
10/31	W	MIN	5	222	44.4	41.4	53	3
11/13	L	at TB	5	218	43.6	42.6	53	2
11/20	L	at NYG	6	289	48.2	45.8	67	2
11/27	L	TEN	4	182	45.5	43.5	55	0
12/4	W	SF	6	233	38.8	28.0	52	2
12/11	L	at DET	4	188	47.0	40.3	52	2
12/18	L	GB	2	88	44.0	43.0	48	1
12/24	L	WAS	1	51	51.0	51.0	51	0
1/1		at MIN						
Totals	0-0		65	2,851	43.9	38.7	67	23

NEW PLAYER BIOS

76 ADAMS, Mike Tackle (NFL Experience: 5) Ohio State Weight: 323 Opening Day Age: 26

PRO CAREER: Enters his 5th NFL season... Appeared in 16 games (4 starts) with the Pittsburgh Steelers in 2014 ...

CAREER TRANSACTIONS: Drafted by the Pittsburgh Steelers in the 2nd round (56th overall) of the 2012 NFL Draft... Waived by the Steelers (5/5/16)... Signed by Chicago (8/10/16)...

PREVIOUS SEAONS: 2014-Appeared in all 16 games including 4 starts at right tackle for the Pittsburgh Steelers. 2013 – Appeared in 15 games including 10 starts at left tackle for the Steelers. 2012- Appeared in 10 games including 6 starts at left tackle for the Steelers.

COLLEGE CAREER: Appeared in 30 games during his four-year career at Ohio State, starting 25 contests, including his last 21...registered 167 knockdowns and 33 touchdown-resulting blocks in his last two seasons...earned second-team All-Big Ten Conference honors in 2011...a consensus All-Big Ten Conference first-team choice in 2010...majored in criminology. 2011- All-American Dream Team selection (second-team) by The NFL Draft Report...added second-team All Big Ten Conference honors, despite missing the Buckeyes' first five games due to an NCAA suspension...started the final eight contests...made two touchdown-resulting blocks in his first game back as the running unit piled up 243 yards vs. Nebraska...closed out the year with 13 touchdown-resulting blocks and 78 knockdowns for an offense that averaged 308.2 yards per game without their left tackle and 324.38 yards with him in the lineup. 2010- All-American third-team selection by The NFL Draft Report...consensus All-Big Ten Conference first-team choice...started all 13 games at left tackle...paced the Buckeyes with an 89.6% grade for blocking consistency, registering 89 knockdowns and 20 touchdown-resulting blocks...helped pave the way for the team to rank 11th in the nation in scoring (38.77 ppg), 14th in rushing (220.08 ypg) and 20th in total offense (448.62 ypg). 2009- Started four games against Illinois, Indiana, Wisconsin and Purdue...made first career start against Illinois...did not play against Minnesota, New Mexico State and Penn State because of a knee in-jury. 2008- Saw action in four games as a reserve offensive tackle.

PERSONAL: Attended Dublin-Coffman High School (Dublin, Ohio)...regarded as the nation's top offensive tackle prospect by ESPN, Scout.com, Rivals.com, Prep Star and Super Prep...led the team to a 13-1 record, ranking second in the state and ninth nationally during his senior year...an All-Ohio pick as a junior and senior, he added All-Ohio Capital Conference, All-Metro, and All-District each of those seasons...selected Parade and EA Sports All-American in 2007...was the top-rated player on the Detroit Free Press "Best of the Midwest" team and chosen USA Today All-USA...competed in the U.S. Army All-American Bowl...son of Heidi Davidson...is a native of Farrell, Pa. (hour north of Pittsburgh), where he lived until he was 12 years old...Full name: Michael Angelo Adams.

45 ADDISON, Bralon Running Back (NFL Experience: R) Oregon
Height: 5-9 Weight: 197 Opening Day Age: 23

CAREER TRANSACTIONS: Signed by Denver Broncos (5/3/16)... Waived by Denver Broncos (8/30/16)... Signed to Bears practice squad (12/5/16[^].

COLLEGE CAREER: 2015 – Returned following a year's absence to earn second-team Pac-12 all-conference accolades, with the Ducks' leading receiver tied for fourth in the league in touchdown receptions (10), ranking seventh in the league in catches (63), and 10th in receiving yards (804) . . . Ended the regular season with a flurry, grabbing three touchdown passes and scoring a fourth on a 13-yard run against Oregon State . . . Hauled in receptions in each of the team's 13 games, including three appearances with 100 receiving yards or more . . . Caught passes for 24 yards and one TD vs. Eastern Washigton in the season debut . . . Posting or sharing the team lead in catches in all but three games, came back the following week to grab seven passes for 138 yards in addition to returning his third career punt for a touchdown at Michigan State . . . His 81-yard punt return marked his longest of his collegiate career as he was named Pac-12 Special Teams Player of the Week . . . Equalled his career high with eight receptions vs. Washington State for 62 yards and one score . . . Ran for 9 yards on three carries out of the quarterback slot against Georgia State and was at the helm for one of the Ducks' third quarter touchdowns . . . Showed off the passing skills he displayed in high school, completing his only pass attempt for a 39-yard touchdown at Colorado ... Also ran the ball twice for 17 yards and caught two passes for nine yards against the Buffaloes.

2014 — Missed the entire season while recovering from a 2014 spring practice injury . . . Displayed mid-season form in the 2015 Spring Game, catching four passes for 50 yards and one touchdown, completing all three aerials for 71 yards and a second TD, and running with the football once for a 2-yard gain.

2013 — An honorable mention Pac-12 all-conference pick after starting 11 of Oregon's 13 games . . . Team's second-leading receiver stands sixth all-time in single-season receptions with 61, while finishing the year with 890 receiving yards and seven touchdowns . . . Ranked 10th in the Pac-12 in catches with totals that would have led the team's receiving corps each of the previous two seasons . . .

Ranked 14th in the country (second in the league) in punt returns (14.1 avg.) . . . Returned 20 punts for 281 yards and two TDs . . . Shared honors as Oregon's fifth-best scorer (54 points) . . . Named Pac-12 Special Teams Player of the Week after tying a school record with two punt returns for scores in win over California, in addition to having a third return for a score nullified by a penalty against Utah . . . Led the Ducks in catches on two occasions, including a single-game best eight receptions for 157 yards at Washington, while sharing team-high nine other times . . . Enjoyed back-to-back 100-yard receiving efforts against Colorado (158) and Washington, finishing with a pair of TD grabs vs. both foes . . . Caught six or more passes four times – vs. Tennessee (78 yards), Washington (157), UCLA (66), and at Arizona (56), and nabbed five catches for 48 yards in Alamo Bowl win against his home-state Longhorns . . . Added 21 yards on three carries during the season.

2012 — Tied for fifth on squad with 22 receptions in addition to ranking sixth in receiving yards (243) and tied for fourth in touchdown catches (3) ... Also returned a trio of kickoffs for 15.3-yard average and four punts for 4.8-yard breakdown . . . Caught a single-game high four passes (23 yards) vs. Washington State in addition to three catches on four other occasions . . . Accumulated an 83-yard effort (three catches) vs. Arizona, which included a 55-yard scoring reception . . . Added touchdown catches against Arizona State and Colorado . . . Returned all three of his kickoffs in the season's second game vs. Fresno State (46 yards) and punts against Arizona, Colorado (14 yards), Oregon State and Kansas State (Fiesta Bowl) . . . Grabbed his only catch for 16 yards and a touchdown vs. Colorado, but also recorded two tackles in the win . . . Credited with three catches for 48 yards in victory vs. Tennessee Tech . . . In collegiate debut, caught three passes for 15 yards in win against Arkansas State

PERSONAL: Parents: Julias Addison and Sonya Swindell. Family: One brother, one sister. High School (Coach): Fort Bend Hightower (Barry Abercrombie), 2012. Major: Sociology.

35 BANKS, Johnthan Defensive Back (NFL Experience: 4) Mississippi State Weight: 185 Opening Day Age: 27

PRO CAREER: Joins the Bears after stints with the Tampa Bay Buccaneers and Detroit Lions.

CAREER TRANSACTIONS: Drafted in the 2nd round (43rd overall) of the 2013 NFL Draft by the Tampa Bay Buccaneers ... Traded to the Detroit Lions (11/1/16)... Waived by the Detroit Lions (12/3/16)... Claimed off waivers from Chicago Bears (12/5/16).

PREVIOUS SEASONS: 2013- Started in all 16 games for Tampa Bay, recording 55 total tackles, 3 interceptions and 1 tackle for loss... 2014- Appeared in 15 games (14 starts) for Tampa Bay, recording 50 tackles, 4 interceptions (1 returned for a TD) and 1 tackle for loss.... 2015- Appeared in 14 games (7 starts) for Tampa Bay, recording 25 tackles. 2016- Has in appeared in 7 games for the Buccaneers and Lions.

COLLEGE CAREER: Named a first-team preseason 2012 All-American by Athlon and a second-team All-American by Phil Steele . . . Earned preseason 2012 All-SEC first-team honors from the SEC Coaches, Athlon, Blue Ribbon College Football Yearbook, Birmingham News, Lindys, Phil Steele and USA Today . . . Also named second-team All-SEC for all-purpose by the SEC Coaches and third-team All-SEC special teams by Phil Steele and Lindys . . . Named to the 2012 Bednarik Award, Bronko Nagurski Trophy, Jim Thorpe Award and 2012 Lott IMPACT Trophy watch list . . . Established himself as one of the top defensive backs in the country after a stellar 2011 regular season . . . Second in school history with 12 career interceptions, only four away from tying Walt Harris' school record of 16 set from 1992-95 . . . A member of the AP All-SEC second team in 2011 . . . Has earned 32 career starts at both corner and safety . . . Leads all active FBS players along with teammate Corey Broomfield and six others with three interception returns for touchdowns (tied for school record and two shy of the national record) . . . Tied for fourth among active FBS players with 12 career interceptions . . . Seventh among active players in interceptions per game (.3) and career interception return yards (196) . . . Made the switch from safety to corner following an outstanding true freshman campaign . . . Provided a highlight of the 2009 season with a 100-yard interception return for a touchdown against Tim Tebow of Florida.

PERSONAL: Born Johnthan Shuntay Banks on Oct. 3, 1989 . . . Grandson of Mrs. Maggie Banks.

12 BARKLEY, Matt Quarterback (NFL Experience: 4) USC
Height: 6-2 Weight: 227 Opening Day Age: 26

PRO CAREER: Joins the Bears after stints with the Arizona Cardinals and Philadelphia Eagles.

CAREER TRANSACTIONS: Drafted in the 4th round (98th overall) of the 2013 NFL Draft by the Philadelphia Eagles (6/13/13) ... Traded to the Arizona Cardinals (9/4/15)... Waived by the Arizona Cardinals (9/3/16)... Added to the Chicago Bears practice quad (9/5/16)... Added to active roster (9/22/16).

PREVIOUS SEASONS: 2014 - Appeared in 1 games with 1 game with the Eagles and attempted one pass... **2013-** Appeared in 3 games with the Eagles... Completed 30 of 49 passes for 300 yards.

COLLEGE CAREER: Barkley finished third on USC's career passing (755 completions) and total offense (9,013 yards) lists, behind Heisman winners Carson Palmer and Matt Leinart... He finished fifth on the Pac-12 career touchdown pass chart (80, second on the USC list) and 16th in pass yardage (9,054, third on the USC list) and 16th in total offense (9,013)... He threw at least 1 TD pass in 32 of his 36 career games, at least 2 TDs in 21 games, at least 3 TDs in 13 games, at least 4 TDs 7 times and at least 5 TDs 5 times (the only Trojan to have done so), including twice with a school record 6 TDs... He threw for at least 200 yards in 24 career games (10 times over 300 yards and twice over 400 yards)... He had 36 career starts (he was 27-9 as a starter).

4 BARTH, Connor Tackle (NFL Experience: 9) North Carolina Height: 5-11 Weight: 200 Opening Day Age: 30

PRO CAREER: Enters his 9th NFL season... Appeared in 12 games for the Tampa Bay Buccaneers 2015... Also spent time with the New Orleans Saints this preseason.

CAREER TRANSACTIONS: Signed by the Kansas City Chiefs as an undrafted free agent (10/21/08)... Waived by the Chiefs (7/28/09)... Signed by the Miami Dolphins (8/10/09)... Cut by the Dolphins (8/29/09)... Signed by Tampa Bay Buccaneers (11/03/09)... Waived by the Buccaneers (8/29/14)... Signed by the Denver Broncos (11/25/14)... Waived by the Broncos (8/26/15)... Signed with Buccaneers (8/27/15)... Waived by the Buccaneers (9/4/15)... Signed with the Buccaneers (10/6/15)... Waived by the Buccaneers (5/2/16)... Signed with the New Orleans Saints (5/23/16)... Waived by the Saints (9/3/16)... Signed by the Bears (9/5/16).

2015 SEASON: Appeared in 12 games for the Buccaneers... Made 23 of 28 field goals (82.1%)... Made 25 of 26 PATs...Made a long of 53.

PREVIOUS SEAONS: 2014 – Appeared in 5 games for the Broncos... Made 15 of 16 field goals (93.8%)... Made 15 of 15 PATs... Made a long of 50. 2012- Appeared in 15 games for the Buccaneers... Made 28 of 33 field goals (84.8%)... Made 39 of 39 PATs... Made a career long of 57. 2011- Appeared in 16 games for the Buccaneers... Made 26 of 28 field goals (92.9%)... Made 23 of 23 PATs... Made a long of 55. 2010- Appeared in 16 games for the Buccaneers... Made 23 of 28 field goals (82.1%)... Made 36 of 36 PATs... Made a long of 53. 2009- Appeared in 9 games for the Buccaneers... Made 14 of 19 field goals (73.7%)... Made 12 of 12 PATs... Made a long of 54. 2008- Appeared in 10 games for the Chiefs... Made 10 of 12 field goals (83.3%)... Made 24 of 24 PATs... Made a long of 45.

COLLEGE CAREER: Saw action in 47 games at North Carolina (2004-07) where he converted a school- record 54-of-71 field goals (76.1%) and 103-of-109 PATs for 265 points... Connected on a school-record 19 consecutive field goals... Earned First-Team All-ACC honors as a senior, hitting 19-of-22 field goals and a team-high 78 points... Named Second-Team Freshman All-American and earned honorable mention All- ACC honors... Majored in communications.

PERSONAL: Born Connor Thomas Barth on April 11, 1986, in Arlington, Virginia.

85 BROWN, Daniel Tight End (NFL Experience: 2) James Madison Height: 6-5 Weight: 243 Opening Day Age: 25

PRO CAREER: Joins the Bears after a 2-year stint with the Baltimore Ravens

CAREER TRANSACTIONS: Elevated to Baltimore's 53-man roster on 11/30/15...Re-signed to the Ravens' practice squad on 11/28/15 after being released by the team on 11/27/15...Re-signed to Baltimore's practice squad on 10/13/15 after being waived by the team on 9/10/15...Signed to the Ravens' practice squad on 9/8/15 after being released by the team on 9/4/15...Originally signed with the Ravens as a RFA on 5/12/15...Claimed off waivers by Bears from the Ravens (10/24/16).

PREVIOUS SEASONS:2015- Recorded 64 yards on 6 receptions (10.7 avg.) for the league's No. 8 passing attack (266.9 ypg), which gained a single-season franchise-record 4,271 net passing yards.. Established career highs in receptions (5) and receiving yards (47), including a 31-yard career long, in his first-career start vs. Sea. (12/13).. Secured his first-career reception for 17 yards on a fourth-quarter scoring drive at Mia. (12/6)... Caught a 52-yard TD reception on Baltimore's second possession that was nullified by a disputed offensive pass interference call.. Played on special teams and from scrimmage in his NFL debut in the 33-27 victory at Cle. (11/30)

COLLEGE: Competed in 39 games (21 starts) for James Madison, totaling 91 receptions for 1,450 yards (15.9 avg.) and 17 TDs...Redshirted as a true freshman in 2010..Recorded 42 receptions for 606 yards (14.4 avg.) and 7 TDs as a senior in 2014...Majored in computer information systems.

PERSONAL: Prepped at Isle of Wight (VA) Academy, where he helped his team to three-consecutive state titles (2005-07)...Earned first-team All-State and All-Conference honors as a senior in 2009...Also earned first-team All-State and All-Conference in basketball (2008-09) and baseball (2009).

60 EDISON, Cornelius Center (NFL Experience: 1) Portland State Weight: 303 Opening Day Age: 22

Appeared in 37 career games (35 starts) in four seasons at Portland State (2014-11)... Was named the FCS Rimingtion Award winner following his senior season... Started all 12 contests as a senior... As a junior, started 12-of-12 games, helping the offense set school records in single-season rushing yards (3,330), total offense (6,486) and rushing touchdowns (36)... Ranked third in the nation in rushing and total offense... Allowed only 10 sacks as a line while attempting 365 passes... Named third team All-Big Sky Conference... Attended Curtis High School (University Place, WA)... Named Lineman of the Year in the South Puget Sound League South Division as a senior... Earned first team all-League and all-State as an offensive and defensive lineman and All-State honors.... 2010 Tacoma News Tribune All Area Lineman... Earned first team South Puget Sound League offensive and defensive Line as a junior.

64 KUSH, Eric Guard (NFL Experience: 3) California (PA)
Height: 6-4 Weight: 313 Opening Day Age: 26

PRO CAREER: Joins the Bears after appearing in 7 games with the St. Louis Rams in 2015.

CAREER TRANSACTIONS: Drafted in the 6th round (170th overall) of the 2013 NFL Draft by the Kansas City Chiefs... Waived by the Chiefs (9/5/15)... Signed with the Tampa Bay Buccaneers (9/6/15)... Waived by the Buccaneers (9/14/15)... Signed to the Carolina Panthers practice squad (9/16/15)... Waived by Panthers (10/27/15)... Signed with the Houston Texans (11/3/15)... Waived by Texans (11/15/15)... Signed with the St. Louis Rams (11/17/15)... Waived by Rams (9/3/16)... Signed with Bears (9/4/16).

2015 SEASON: Appeared in 7 games for the Rams.

PREVIOUS SEASONS: 2013 - Appeared in 3 games with 1 start for Chiefs.

COLLEGE CAREER: 2012- Selected to East-West Shrine Game ... D2Football.com Second-Team All-American ... Daktronics Second-Team All-Region ... Don Hansen Third-Team All-Region ... All-PSAC West First-Team ... started all 11 games with 10 starts at center ... member of Cal U AD Honor Roll (Fall 2012) ... 2011- DeMichela Award ... started 12 games at center ... member of Cal U AD Honor Roll (Fall 2011) ... 2010- Started nine games at left tackle ... member of Cal U AD Honor Roll (Fall 2010) ... 2009: Played in 15 games as a reserve offensive lineman and on special teams ... member of Cal U AD Honor Roll (Spring 2010) ... 2008: Medical redshirt ... appeared in two games as a true freshman ... made college debut against Lake Erie ... member of Cal U AD Honor Roll (Spring 2009)

PERSONAL: Attended Chartiers Valley ... second-team all-state, first-team all-conference, East-West All-Star... Son of Eric and Chris Kush ... majoring in justice studies (forensic science)

47 LASIKE, Paul Fullback (NFL Experience: 1) BYU
Height: 5-11 Weight: 232 Opening Day Age: 25

PROFESSIONAL CAREER: 2015: Spent season on Chicago Bears practice squad...2016: Appeared in 10 games (3 starts) for Bears

COLLEGE CAREER: Rugby player who played football for the first time after enrolling at BYU... Played in 38 games over three seasons and rushed for 843 yards and 10 TDs on 171 carries (4.9 avg.)... Added 31 catches for 322 yards and 2 TDs while returning 15 kickoffs for 301 yards and tallying 7 special teams tackles... Played in all 13 games (10 starts) as a senior in 2014, running for 364 yards and a career-high 7 TDs on 79 carries... 7 rushing TDs ranked second on the team... Also had career-best numbers in receiving, catching 25 passes for 267 yards and 2 TDs... Started 8-of-13 games played as a junior, rushing for 350 yards and a TD on 59 attempts (5.9 avg.) and adding 5 receptions for 30 yards... Made his football debut in 2012, playing in 12 games and totaling 129 yards and 2 scores on 33 carries while recording 1 25-yard reception... A native of Auckland, New Zealand, he attended Church College of New Zealand prior to BYU... Was an All-American rugby player at BYU and helped the Cougars win three straight national championships (2011-13).

22 LeBLANC, Cre'Von Defensive Back (NFL Experience: R) Florida Atlantic Height: 5-11 Weight: 190 Opening Day Age: 22

Signed with the New England Patriots as an undrafted free agent out of Florida Atlantic (5/6/16) before being waived prior to the start of the 2016 regular season (9/3/16)... 2015- Tallied five tackles at Tulsa, all five were solo, and he grabbed the first interception of the season...also returned one punt for six yards and one kick for 24 yards...tallied six tackles (4-2) versus Miami....recorded just a solo tackle and two pass breakups versus Buffalo...also added three punt returns for 23 yards and two kick returns for 30...recorded six tackles, all solo, at Charlotte...busy night included two interceptions with 27 yards of return, two pass breakups, one punt return for a yard and one kick return for 22 yards...recorded three tackles (2-1) and a pass breakup versus Rice...added one kick return for a gain of 20 yards...tallied four tackles (1-3=4) versus Marshall...returned two kicks for a total of 38 yards, his longest was 29 yards...recorded six tackle assists at UTEP, including 0.5 TFL and had a huge fourth down deep pass attempt breakup late in the game...returned two kickoffs for a total of 71 yards, including a long of 44 yards...had one tackle assist in the Shula Bowl victory over FIU...had three kick returns for a total of 61 yards,

his longest return was for 23 yards...tallied two solo tackles at WKU but had a huge inside the FAU 20 INT...it was his fourth and league leading of the season, also added a pass breakup...had four tackles (3-1=4) and two pass breakups versus Middle Tennessee, the final home game of his collegiate career...had four (3-1) tackles and a pass breakup at UF...also had a 25-yard kick return...recorded a solo tackle in the ODU victory and added two kick returns for a total of 50 yards, including a long of 27 yards...earned second team All C-USA honors at season's end and was named the team's Defensive MVP. 2014- Recorded two tackles as a starting corner at No. 22 Nebraska...had four tackles at No. 2 Alabama...also had a tackle for a loss of two yards...recorded five tackles, all solo, in the season home opener versus Tulsa...credited with two pass breakups....returned one punt for a yard...tallied four tackles at Wyoming, including three solo...had a breakout game versus UTSA with seven tackles and his first collegiate interception which he returned 76 yards for a score and two passes defended, one of which was game saving in the end zone with no time on the clock...recorded nine tackles at FIU, including eight solo...finished the WKU game with six tackles, including five solo...credited with two backups...credited with four solo tackles at No. 23 Marshall...also used as the punt returner where he had one return for five yards...tallied nine tackles versus UAB...was second on the squad with nine tackles (6-3) at North Texas...also added an interception...tallied nine tackles, all solo at Middle Tennessee. 2013-Second season with the team and made five starts out of 11 appearances...had his first kickoff return against Middle Tennessee and totaled 81 yards in that game...recorded 24 tackles on the season and had a season-high of five tackles against UAB...garnered FAU game ball honors for his performance on special teams in the Middle Tennessee game. 2012- Joined the squad during preseason...first start came at Georgia, a game he recorded five tackles (5:2,3) and a pass break-up...tallied three tackles at Alabama...two tackle assists versus North Texas and followed it with three at ULM...set a mark of six solo tackles at South Alabama and upped it by one versus Louisiana, a game that he also had an assist for a total of eight tackles, his season and career high...recorded his first tackle for a loss versus Louisiana...credited with breaking up four passes (at Georgia, at ULM, at South Alabama and Louisiana)...also served as a kick returner...recorded a total of seven returns, three at Western Kentucky, including his career-long of 35 yards... High School- Played for Roosevelt Blackmon at Glades Central High School where he recorded five interceptions, 75 tackles and one sack...was credited with 10 broken-up pass attempts and three forced fumbles...returned one punt and a kick for a score as a senior...at season's end, named first team all-area as both a junior and senior...credited with "the Hardest Hit" of the year in Palm Beach County...participated in the Nike South Florida All-Star Game and was invited to the Outback Bowl and the Nike All-Star Game...member of the Honor Roll. Personal-Communications major...son of Lawanda LeBlanc...born in West Palm Beach, FL...honorable mention in 2014.

68 McCANTS, Matt Tackle (NFL Experience: 4) UAB
Height: 6-6 Weight: 310 Opening Day Age: 26

PRO CAREER: 2014: Appeared in 11 games as an extra offensive lineman and on special teams after being inactive for the first four contests...(10/12) vs. SD: Saw first action of the season as an extra offensive lineman and on special teams...(10/19) vs. Ari.: Played five snaps on offense and contributed on special teams...(11/2) at Sea.: Saw action as a reserve...(11/9) vs. Den.: Saw action as an extra offensive lineman and on special teams...(11/16) at SD: Played on offense and special teams...(11/20) vs. KC: Saw action on special teams and appeared in 11 plays as an extra offensive lineman...(11/30) at StL.: Played seven snaps on offense...(12/7) vs. SF: Played 20 offensive snaps and contributed on special teams in the win...(12/14) at KC: Contributed on offense and appeared on three special teams snaps...(12/21) vs. Buf.: Played on offense and special teams in the season finale.

2013: Appeared in 13 games, with three starts, seeing action at tackle and on special teams...(9/8) at Ind.: Made his NFL debut, seeing action on special teams and as an extra offensive linemen...(10/6) vs. SD: Made his first-career NFL start at right tackle, helping the Raiders gain 299 total yards...(10/13) at KC: Subbed in at right tackle for the injured T Tony Pashos in the second half...(10/27) vs. Pit.: Started at right tackle and helped the offense rush for three TDs in the victory...(11/3) vs. Phi.: Started at right tackle and helped the offense total 560 yards before leaving the game with a toe injury...(11/24) vs. Ten. and (11/28) at Dal.: Saw action as an extra offensive lineman.

2012 (with NYG): Spent majority of rookie season on the Giants' practice squad after being waived at the end of training camp.

CAREER TRANSACTIONS: Selected by New York Giants in the sixth round (201st overall) of the 2012 NFL Draft...Waived by Giants, 8/31/12...Signed by Giants to practice squad, Sept. 1, 2012...Released from Giants' practice squad, Sept. 7, 2012...Re-signed by Giants to practice squad on 9/7/12...Signed by Giants as a reserve/future free agent, 1/2/13...Waived by Giants, 8/31/13...Signed by Oakland Raiders to practice squad, 9/2/13...Signed by Raiders to active roster, 9/7/13...Signed by Raiders as an exclusive rights free agent 4/18/14...Claimed off waivers from Chicago Bears on 12/12/16.

COLLEGE CAREER: Played in 47 games with 42 starts at left tackle for UAB...Two-time All-Conference USA First-Team selection...Credited with 274 knockdowns and 34 TD-resulting blocks from 2009-11...As a senior, named All-Conference USA First Team for the second consecutive season...Named the conference's best offensive lineman by the league's coaches...Lombardi Award nominee...Selected to play in the Senior Bowl in his hometown of Mobile, Ala. ...Started all 11 games in which he played at left tackle...Recorded 94 knockdowns and 11 TD-resulting blocks...As a junior, named first-team All-Conference USA...Started all 12 games at left tackle and was credited with 12 TD-resulting blocks and 97 knockdowns...Did not allow any sacks as the Blazers led the league and ranked tied for 15th in the nation in fewest sacks allowed (12)...As a sophomore, returned from a year of inactivity to start all 12 games at left tackle and was named All-Conference USA honorable mention...In 2008, sat out the season after being ruled academically ineligible,

but was allowed to participate in practice...As a freshman, started seven games at left tackle...Made his collegiate debut as a starter against Michigan State...Majored in criminal justice.

PERSONAL: Attended Williamson High School in Mobile, Ala. ...Lettered in football as a senior...Received honorable mention all-region selection by the Mobile Press-Register as a senior...Helped team advance to the class 5A state playoffs in 2006...Also played tuba in the school band...Active in the community, participating in the American Heart Association NFL Play 60 Challenge and a youth football clinic with the City of Oakland Parks and Recreation department...Volunteered at the Alameda County Food Bank – Fruitvale in 2014.

85 PAULSEN, Logan Tight End (NFL Experience: 7) UCLA Height: 6-5 Weight: 268 Opening Day Age: 29

PRO CAREER: Originally entered the NFL as an undrafted free agent with the Washington Redskins.

CAREER TRANSACTIONS: Signed by the Washington Redskins as an undrafted free agent (4/29/10)... Waived by the Redskins (9/4/16)... Acquired from waivers by the Chicago Bears (9/4/16).

2014 SEASON: Appeared in all 16 with 12 starts... Caught 13 balls for 78 yards, including one touchdown.

PREVIOUS SEASONS: 2013 – Appeared in 16 games with 14 starts...Had 28 receptions and 367 yards and 3 touchdowns... 2012-Appeared in 16 games with 10 starts...Recorded 25 receptions for 308 yards and one touchdown...2011- Appeared in 16 games with 6 starts... Caught 11 passes for 138 yards. 2010- Appeared in 11 games... Caught 2 passes for 10 yards, including one touchdown.

COLLEGE CAREER: Three-year starter at tight end for UCLA... Played in 46 career games with 39 starts and caught 71 passes for 888 yards (12.5 avg.) and one touchdown... Selected as a season captain for 2009... Named to the 2007, 2008 and 2009 John Mackey Award watch lists, which recognize college football's most outstanding tight end... As a fifth-year senior, started all 13 games and caught 29 passes for 362 yards (12.5 avg.)... Second-team selection to the Pac-10 All-Academic Team... Named a semifinalist for the Draddy Award which is presented by the National Football Foundation for all-around excellence and academic achievement... Earned honorable mention Pac-10 All-Academic team honors... Played in one game in 2008 before injuring his right foot and redshirting... As a junior, started all 13 games and caught 12 passes for 144 yards (12 avg.) and one touchdown... Scored the first touchdown of his career in a win over California... As a sophomore, played in all 13 games at tight end and caught 27 passes for 331 yards (12.3 avg.)... Made his first career start against Utah and led the team with five receptions... Played in six games as a freshman and caught two passes for 33 yards..

PERSONAL: Lettered three seasons as a tight end, defensive end and punter at Chaminade College Preparatory School in Northridge Calif... Rated No. 15 tight end nationally by Scout. com... Named to the All-CIF-Southern Section Division III team as a senior... Named to the Los Angeles Times All-San Fernando Valley team... Named first-team All-Mission League as a junior and senior... Named Male Athlete of the Year as a senior, junior and sophomore at Chaminade... During his junior and senior seasons on offense, totaled 62 receptions for 829 yards and four touchdowns... On defense, totaled 89 tackles and 33 sacks... Established a school record for sacks (24) during his junior season... Lettered three seasons in track and four seasons in soccer... In 2015, encouraged students from Richmond Public Schools and Chesterfield County Public Schools to track the number of minutes they read over the summer and also hosted a flag football kickoff event for Special Olympics Virginia at Redskins Park... In 2013, participated in the Salute to Play 60 Military Challenge kickoff event at Joint Base Andrews and also served as a celebrity waiter for Ryan Kerrigan's first Blitz for the Better Foundation fundraising event...Has helped the WRCF and Macy's distribute coats, gloves and hats to underserved kids from the Washington, D.C. area at the annual "Covered for the Holidays" event several times... In 2011, helped distribute 3,500 whole turkeys and Thanksgiving food baskets at FedExField to Prince George's County residents in need at the team's annual Harvest Feast... In 2010, participated in the PLAY 60 Challenge Mini-Combine, Chad Rinehart Youth Football Camp and Skins Santa Shoppe... Son of James and Susan Paulsen and has one brother, Hunter... Married his wife, Kelly, in the 2012 offseason and the couple has one son... Born Feb. 26, 1987.

80 PRUITT, MyCole Tight End (NFL Experience: 2) Southern Illinois
Height: 6-2 Weight: 258 Opening Day Age: 24

PRO CAREER: Made 3 starts during rookie campaign with Vikings in 2015...The 1st player drafted by the Vikings from Southern Illinois...Highest-drafted SIU player since NY Giants selected Brandon Jacobs in the 4th round of the 2005 Draft...Selected by Vikings with their 1st pick in the 5th round (#143) in 2015.

PREVIOUS SEASONS: 2014 – Played in every game, including Wild Card Playoff, as a rookie for Vikings as the club won the NFC North for the 1st time since 2009...Started 1st career game at Oakland (11/15)...Caught 1st career pass at Detroit (10/25), a 13-yarder from Teddy Bridgewater...Had season-high 2 catches in 3 games on the season: at Chicago (11/1), at Oakland (11/15) and at Arizona (12/10)...Notched season-high 36 receiving yards at Arizona (12/10), including a season-long 32-yarder.

COLLEGE CAREER: Capped record-setting career at SIU as a 2-time consensus 1st-Team All-America choice and 3-time 1st-Team All-MVFC choice...Set SIU record for career receptions (221), single-season record for receptions (81) and ranks 2nd in school history in receiving yards (2,601) and receiving TDs (25)...Caught a pass in 43 of 44 career games...Set Missouri Valley Football Conference record

for a TE in catches, receiving yards and TDs...Earned spot as the best TE in MVFC history as part of the 30-year conference anniversary...As a senior, set SIU school record with 81 catches...Earned 1st-Team All-America by Associated Press, AFCA and Walter Camp...Led MVFC with 81 catches and had 13 TDs en route to 2nd-straight 1st-Team All-Conference honors...Named 1st-Team All-America by Associated Press and AFCA as a junior...Missed final 2 games of junior season with broken leg...Started all 11 games as a sophomore in 2012...Named Honorable Mention All-Conference in 2011 and earned spot on MVFC All-Newcomer Team...Redshirted in 2010.

71 SITTON, Josh Guard (NFL Experience: 9) UCF
Height: 6-3 Weight: 318 Opening Day Age: 30

PRO CAREER: Originally entered the NFL after being drafted in the 4th round (135th overall) in 2008 to the Green Bay Packers.

CAREER TRANSACTIONS: Drafted by the Green Bay Packers in the 4th round (135th overall) in 2008... Waived by the Packers (9/3/16)... Signed by the Chicago Bears (9/4/16).

2015 SEASON: Started all 16 games (15 at left quard, 1 at left tackle) for the Green Bay Packers... Selected as a Pro-Bowler.

PREVIOUS SEASONS: 2014 – Started all 16 games at left guard for the Green Bay Packers. 2013- Started all 16 games at left guard for the Green Bay Packers... Selected as a Pro-Bowler. 2012- Started all 16 games at right guard for the Green Bay Packers... Selected as a Pro-Bowler. 2011- Played and started in 14 games at right guard for the Green Bay Packers... 2010- Started all 16 games for the Green Bay Packers at right guard...helped the Packers win Super Bowl XLV over the Pittsburgh Steelers. 2009- Started all 16 games for the Green Bay Packers at right guard. 2008- Played in 11 games with 2 starts at right guard as a rookie for the Green Bay Packers.

COLLEGE CAREER: Played in 50 games with 43 starts, joining classmate Keith Shologan as the only players in the program's history at the time to appear in 50 career games...Played for an 0-11 team as a true freshman and capped his career as a senior by helping lead the Golden Knights to their first conference championship in school history with a 7-1 record in conference play (10-4 overall)...Showed his versatility by starting at both guard spots and at right tackle during his career...Was a teammate of former Packers S Atari Bigby for one season and Jets WR Brandon Marshall for two seasons...Majored in criminal justice...Senior season (2007): Started all 14 games and was named first-team All-Conference USA by the league's coaches and media...Capped off career by helping to lead UCF to its first conference championship in school history...Helped the Knights' offense set school records for points (501) and rushing yards (3,287) in a season...Blocked for Kevin Smith as he recorded the second-best rushing yardage total in NCAA history with 2,567 yards, trailing only Barry Sanders' 2,628 yards in 1988...Was part of a line that helped Smith post 100-yard games 13 times on the year, including six 200-plus-yard games...Started games at RT and both G spots during the season...Junior season (2006): Started all 12 games at RT...Opened holes for Smith as he ranked third in the conference with 103.8 rushing yards per game and posted four 100-yard games on the season...Sophomore season (2005): Started all 13 games at RT and graded out as one of the top linemen on the team...Helped pave the way for Smith as he set a school rushing record for a freshman with 1,178 yards and nine TDs...Blocked for Smith's five 100-yard rushing games...Freshman season (2004): Played in all 11 games with four starts at RG as a true freshman...Made collegiate debut in season opener at No. 21 Wisconsin (Sept. 4)...Was one of six linemen to letter on the offensive line.

PERSONAL: Given name Josh James Sitton...Last name is pronounced SITT-en...Born in Jacksonville, Fla. ...Married, wife's name is Kristen...Appeared in the movie Pitch Perfect 2 in 2015 with four of his teammates...In the fall of 2014, partnered with his good friend, Chris Jaubert, to start Bear General Contractors in Lafayette, La. ... Moved the company's headquarters to Pensacola, Fla., in early 2016...High school: Four-year letterwinner at Pensacola (Fla.) Catholic High and three-year starter...Earned second-team all-state and first-team all-area honors as an offensive lineman as a senior...Allowed just three sacks over two seasons as an offensive lineman...Added 50 tackles and six sacks as a defensive lineman as a senior... Also lettered twice in basketball... Community involvement: Has hosted the Josh Sitton Holiday Shopping Event each of the past four years, buying gifts for children to help support the PALS Program of Brown County...Through his contracting company, has helped sponsor an annual football camp for kids in Pensacola and also helped sponsor a dinner to raise money for the Alfred-Washburn Center, a homeless shelter in Pensacola...Has attended the annual holiday party for Families of Children With Cancer...Was part of the Packers Tailgate Tour in 2011, making scheduled and surprise visits to various communities around the state...Participated in the Green Bay Packers Golf Invitational in Kohler, Wis. ...Visited the Sacred Heart Children's Hospital in Pensacola...Played in the Tom Coughlin Jay Fund Celebrity Golf Classic at TPC Sawgrass in May 2011...Has played in the Jordy Nelson Celebrity Softball Game...Helped coach participants at the Packers' Women's Association Football 101 event...Traveled to Montana to attend the Doug Betters Whitefish Winter Classic, an annual event held by the former Miami Dolphins DE who today is a quadriplegic as the result of a 1998 skiing accident...In summer 2010, was a guest instructor at a football camp at Pensacola Catholic...Visited children's hospitals and participated in Habitat for Humanity during college...Residence: Pensacola, Fla.

69 WILSON, CJ Defensive Line (NFL Experience: 7) East Carolina Height: 6-3 Weight: 290 Opening Day Age: 29 CAREER TRANSACTIONS: Drafted in the 6th round (170th overall) of the 2013 NFL Draft by the Kansas City Chiefs... Waived by the Chiefs (9/5/15)... Signed with the Tampa Bay Buccaneers (9/6/15)... Waived by the Buccaneers (9/14/15)... Signed to the Carolina Panthers practice squad (9/16/15)... Waived by Panthers (10/27/15)... Signed with the Houston Texans (11/3/15)... Waived by Texans (11/15/15)... Signed with the St. Louis Rams (11/17/15)... Waived by Rams (9/3/16)... Signed with Bears (9/4/16).

2015 SEASON: Appeared in 12 games, including one start for the Raiders and Lions. Recorded one sack and two tackles for loss.

COLLEGE CAREER: As a true freshman in 2006, Wilson recorded at least one sack in five of eight games and led the team with four sacks.

In 2007, as a sophomore,] he had statistically the best game of his career at ECU against the Houston Cougars with nine stops, two and a half sacks, and 2.5 tackles for a loss and also blocked a kick. At the end of the season, Wilson earned all-Conference USA (second-team) honors as a selection by the league coaches.

During his junior year, Wilson started all 14 games and extended his streak of starts to 23.He had at least one sack in nine games.During a game against Tulane, he had a season high eight tackles. Wilson finished the season ranked 27th in the nation and second in the Conference-USA in sacks. Additionally, Wilson also ranked first in the Conference-USA for tackles for loss. He was named defensive conference player of the year by ESPN and Sporting news, and also earned a first team Conference-USA spot on Phil Steele's All Americans.

In his final year as a Pirate, Wilson again started all 14 games of the season and finished up his career with 37 straight starts. He finished the season with 57 tackles (23 solo), 10.5 for loss, and 5.5 sacks. His performance again earned him Conference-USA defensive player of the year. He was also named to the Ted Hendricks, 40th Annual Rotary Lombardi, and Bronko Nagurski award watch lists. Wilson graduated college in 2010 with a degree in Communication.

NEW PRACTICE SQUAD PLAYER BIOS

18 ANDERSON, Dres Wide Receiver (NFL Experience: 1) Utah Height: 6-2 Weight: 190 Opening Day Age: 24

PRO CAREER: Signed by San Francisco 49ers on 5/5/15...Waived by 49ers on 9/3/16...Added to 49ers practice squad on 9/4/16...Waived from 49ers practice squad on 10/18/16...Signed to Chicago Bears practice squad on 11/22/16.

COLLEGE CAREER: Utah's fifth all-time leading receiver with 2,077 career yards ... seven career 100-yard games tied for fourth in school history ... 17 career touchdown catches tied for sixth all-time at Utah ... played in the first 44 games of his career--starting 32--before a season-ending injury midway through his senior season ... led Utah in receiving yards his sophomore and junior seasons ... four-time honorable mention Academic All-Pac-12.

PERSONAL: Son of Willie "Flipper" and Lolita Anderson ... father had a 10-year NFL career (1988-97) as a receiver for the Broncos, Redskins, Indianapolis Colts and L.A. Rams after playing collegiately for UCLA ... uncle, Paco Craig, played a year in the NFL for Detroit ... two brothers and two sisters ... received a bachelor's degree in communications in the spring of 2014 ... full name is Dres Flipper Anderson (pronounced drezz) ... born July 20, 1992.

43 COBB, David Running Back (NFL Experience: 2) Minnesota Height: 5-11 Weight: 229 Opening Day Age: 23

PRO CAREER: As a rookie in 2015, Cobb began the season on the injured reserve-designated for return list. He returned to play in seven games (one start), totaling 146 yards on 52 carries...In the 2015 season finale at Indianapolis (Jan. 3), he recorded his first career start and scored his first career touchdown on a one-yard run...Despite not playing extensively in his first two seasons at Minnesota, Cobb finished his career in the school's all-time top 10 in rushing. He totaled 2,893 yards to finish seventh in school history.

As a senior in 2014, he set the single-season Minnesota rushing record with 1,626 yards.

CAREER TRANSACTIONS: The Titans selected David Cobb in the fifth round of the 2015 NFL Draft...Waived by Titans on 8/30/16...Signed to Pittsburgh Steelers practice squad on 9/7/16...Waived by Pittsburgh Steelers on 10/11/16...Signed to Chicago Bears practice squad on 10/25/16

COLLEGE CAREER: In four seasons at Minnesota (2011-14), played in 34 games and started at running back 19 times. He totaled 562 carries for 2,893 yards and 20 rushing touchdowns and added 339 yards on 34 career receptions. He finished his career ranked seventh all-time on the Minnesota leaderboard in rushing yards, and his rushing attempts ranked seventh as well. He rushed for 100 yards in 13 games, and the Gophers were 9-4 in those games. He rushed for 200 yards in two games (Gophers were 2-0). His 20 career rushing touchdowns tied for 10th all-time at Minnesota...As a senior in 2014, started all 13 games and rushed for 1,626 yards and 13 touchdowns on 314 carries. Added 16 receptions for 162 yards. His 314 carries and 1,626 rushing yards set new single-season team records, and his 13 touchdowns tied for the third-highest rushing total in a season. Had seven 100-yard rushing games, which tied for the second-most in a single season at Minnesota. Named secondteam All-Big Ten by the coaches and media. Also received the team's Bronko Nagurski Award (team most valuable player), the Bruce Smith Award (outstanding offensive player) and was also named the Bob McNamara Offensive Back of the Year...As a junior in 2013, played in all 13 games with six starts. Led the Gophers in rushing with 1,202 yards on 237 carries. His rushing yardage ranked 12th in program history and 27th in the nation in 2013. Became the first Gopher to rush for more than 1,000 yards since Amir Pinnix in 2006 (1,272 yards). Tied for the team lead in touchdowns with seven (all rushing). His 1,376 allpurpose yards were the most for a Gopher since 2009 and the most by a running back since 2006. Had six 100-yard rushing games, helping the team to a 5-1 record in those games. Five of his six 100-yard performances were conference games. Ranked third on team in receptions (17) and fourth in receiving yards (174). Received the Bruce Smith Award as the team's most outstanding offensive player, the Gary Tinsley Award for best embracing an underdog persona, and was also named the team's offensive back of the year... As a sophomore in 2012, played in five games and had one rushing attempt for eight yards and one reception for three yards...As a freshman in 2011, played in three games and tallied 10 carries for 57 yards...Graduated from Minnesota in December 2014 with a degree in sport management.

PERSONAL: Attended Ellison (Killeen, Texas) High School, where he was named All-District 12-5A following his senior season. As a three-year starter for the Eagles, he rushed for 2,946 yards and 35 touchdowns in his high school career...As a senior, he rushed for nearly 1,400 yards with 17 touchdowns, following a junior campaign in which he rushed for 1,209 yards and 14 touchdowns...Also was on the basketball team and participated in the long jump and triple jump for the track team...Follow Cobb on Twitter, Instagram and Snapchat: @DCobb27...List of favorites: (movie) "Remember the Titans"; (TV Show) "Family Matters"; (actor) Denzel Washington; (pregame playlist) Webbie, Lil Boosie, Rich Homie Quan; (video game) "Madden NFL"; (food) chicken Caesar salad, mozzarella sticks, burgers; (guilty pleasure) Oreo milkshake; (athletes as a child) Eddie George,

Michael Vick and Terrell Davis; (sports teams as a child) Tennessee Titans, L.A. Lakers...Born David Cottrell Cobb on June 3, 1993 in Killeen, Texas.

79 OKOYE, Lawrence Offensive Line (NFL Experience: 1) None Height: 6-6 Weight: 310 Opening Day Age: 25

PROFESSIONAL CAREER: Signed by San Francisco 49ers on 8/27/13...Waived on 8/31/13...Signed to Arizona Cardinals practice squad on 9/7/15...Waived on 10/21/15...Signed to New York Jets practice squad on 11/13/15...Waived on 6/1/16...Signed to Dallas Cowboys on 6/8/16...Waived on 9/3/16...Signed to Chicago Bears practice squad on 11/23/16.

87 PERILLO, Justin Tight End (NFL Experience: 3) Maine Height: 6-3 Weight: 250 Opening Day Age: 25

PRO CAREER: Played in a career-high nine games last season and made the first receptions of his career, finishing with 11 catches for 102 yards (9.3 avg.) and a TD...Registered a career-high five catches for a career-best 58 yards (11.6 avg.), including the first TD grab of his career, vs. Detroit last season in Week 10...Started out the 2015 season on Green Bay's practice squad before being signed to the 53-man roster on Oct. 14, where he remained for the rest of the season...Appeared in two games as a rookie in 2014, seeing limited action on offense and special teams...Was on Green Bay's practice squad for the first nine games in '14 before being signed to the active roster on Nov. 15, where he remained for the rest of the regular season and the playoffs...Was signed by the Packers as an undrafted free agent on May 12, 2014...Signed to Bears practice squad on 11/29/16.

COLLEGE CAREER: Played in 44 games with 35 starts and hauled in 128 receptions for 1,318 yards (10.3 avg.) and 15 TDs...Earned his degree in psychology...Senior season (2013): Started all 11 games in which he played, recording 39 catches for 490 yards (12.6 avg.) and four TDs for an average of 44.5 yards per game...Earned third-team All-America honors from The Associated Press and was named first-team All-Colonial Athletic Association...Won College Football Performance Awards' Elite Tight End trophy and earned second-team FCS All-America honors from The Sports Network...Also named a preseason fourth-team All-American by Phil Steele's College Football...Caught three passes for 82 yards (27.3 avg.), including a team-long 48-yard reception, in the Black Bears' win at Massachusetts (Sept. 7)...Went over the 100-catch and 1,000-yard receiving marks for his career at No. 16 Northwestern (Sept. 21), as he hauled in a team-high eight receptions for 81 yards (10.1 avg.) and a TD...Led the offense with seven catches for 94 yards (13.4 avg.) at Villanova (Oct. 26)...Junior season (2012): Earned first-team All-CAA honors after starting all 11 games and compiling 30 catches for 271 yards (9.0 avg.) and a career-high five TDs...Led the Black Bears with seven catches for 68 yards (9.7 avg.) and scored the first two TDs of the game to give Maine a 14-0 lead vs. New Hampshire (Oct. 20)...Sophomore season (2011): Became a full-time starter, playing in all 13 games with 12 starts at TE...Named second-team All-CAA after recording career highs with 51 receptions and 511 yards (10.0 avg.), and adding four TDs...Snagged six balls for 57 yards (9.5 avg.) and scored his first TD of the season in the team's 31-15 win at Albany (Sept. 17)...Posted a career-high nine catches for 101 yards (11.2 avg.), the only 100-yard game of his career, and scored the game-winning TD in overtime at No. 7 James Madison (Oct. 8)... Caught a TD pass in the team's NCAA quarterfinal loss at Georgia Southern (Dec. 10)...Redshirt freshman season (2010): Saw action in nine games and made one start, recording eight catches for 46 yards (5.8 avg.) and two TDs...Also notched three solo tackles on special teams...Scored his first career TD on a 6-yard grab at Syracuse (Sept. 18) and hauled in a 2-yard TD at Delaware (Oct. 9).

PERSONAL: Given name Justin Michael Perillo...Last name is pronounced puh-RILL-oh...Born in Wilmington, Del. ...Single...His brother, Jason, played football at Davidson (N.C.) College, and his former Maine teammates include Jets CB Kendall James and former Packers S Jerron McMillian...High school: Graduated from The Tatnall School in Wilmington, Del., where he played TE, LB and DE for four seasons...Served as a team captain as a senior and earned first-team all-state honors...Named third-team all-state as a junior and garnered first-team all-conference honors from his sophomore season through his senior year...Earned four letters as a forward on the basketball team and helped guide his team to the state title as a freshman...A 1,000-point scorer and three-time all-conference selection, he was named the Delaware Player of the Year as a senior and earned all-state honors as a junior...Residence: Wilmington, Del.

78 POEHLS, Will Tackle (NFL Experience: 1) Montana
Height: 6-8 Weight: 334 Opening Day Age: 24

PRO CAREER: The Titans signed Will Poehls as a rookie free agent on May 16, 2014 to provide competition at the offensive tackle position. The 6-foot-8-inch, 334-pounder is a physical lineman who is capable of playing both tackle spots. The Montana product spent the entirety of his first two campaigns on the Titans' practice squad.

CAREER TRANSACTIONS: A native of Chandler, Ariz., Poehls was signed by the Titans as an undrafted free agent on May 16, 2014... Waived by the Titans on Aug. 30, 2014 and signed to the team's practice squad a day later... Signed by the Titans to a future contract on Dec. 29, 2014... Waived by the Titans on Sept. 5, 2015 and signed to the team's practice squad a day later... Signed by the Titans to a future contract on Jan. 4, 2016.

COLLEGE CAREER: Was a two-year starter who played in 45 career games with 27 starts at Montana... As a senior (2013), started in all 13 games for the 10-3 Grizzlies at right guard and was a second team All-Big Sky Conference selection... As a junior (2012), started in all 11 games at right guard... As a sophomore (2011), played in all 14 games and started in two (at Tennessee and versus Cal Poly)... As a freshman (2010), played as a reserve... Majored in sociology at Montana.

PERSONAL: Married to Caylin and the couple lives in Nashville... Attended Chandler (Ariz.) High School and earned three letters in both football and wrestling and was a team captain in both sports... Was a 5A first-team All-State and All-Region selection as a senior and All-Region as a junior... Had a record of 16-2 as a heavyweight wrestler his junior season... His last name is pronounced "Pales.".. Born William Robert Poehls on Nov. 27, 1991 in Chandler, Ariz.

69 RICHARDSON, Cyril Offensive Line (NFL Experience: 3) Baylor
Height: 6-5 Weight: 343 Opening Day Age: 25

PRO CAREER: Drafted in the 5th round (153rd overall of the 2014 draft by the Buffalo Bills...Appeared in 12 games, including 4 starts in 2014...Waived on 09/02/16...Signed to Chicago Bears practice squad 11/15/16

COLLEGE CAREER: Dominant two-time All-American offensive lineman, three-year starter... League's only two-time Big 12 Offensive Lineman of the Year (2012 and 2013), also three-time All-Big 12 honoree... 2013 Jim Parker Award winner and 2013 Outland Trophy finalist... Played in 2014 Senior Bowl... 2014 NFL Scouting Combine invitee... 2013 unanimous All-American, just seventh such honoree in school history... Fifth multi-season All-American in Baylor history... Member of senior class that played in four straight bowl games for first time in school history and earned program's first Big 12 Championship and BCS Bowl berth in 2013... Started 42 (29 at left guard, 13 at left tackle) of 51 career games played... Earned second-team All-American honors as junior in 2012... Played LG as senior (2013), junior (2012) and redshirt freshman (2010), was starting left tackle as sophomore (2011)... Has benched 400 pounds and recorded 32 reps on 225-pound bench... Squatted 665 pounds... Native of New Orleans, moved to Texas as Hurricane Katrina refugee... Earned undergraduate degree in December 2013 in general studies.

PERSONAL: Star offensive tackle at North Crowley High School in Fort Worth, Texas... National position ranking among offensive tackles: No. 62 by Scout.com, No. 63 by ESPN.com and No. 90 by Rivals.com... Ranked the 80th-best recruit in the Metroplex by Dallas Morning News, No. 11 offensive lineman... Played for head coach Mike Papas at North Crowley... Named first-team All-District 3-5A as senior in 2008...Son of Albert Joseph and Anita Richardson... Full name is Cyril Joseph Richardson... Born Dec. 27, 1990, in New Orleans... Family moved from New Orleans to Fort Worth, Texas, following Hurricane Katrina... Earned undergraduate degree in December 2013 in general studies.

2016 CHICAGO BEARS



2016 REGULAR SEASON GAME RECAPS



REGULAR SEASON GAME #1 at HOUSTON

Houston 23, Chicago 14 Sunday, September 11, 2016 -- NRG Stadium

HOUSTON - The Bears charged out of the gate in Sunday's season opener at NRG Stadium in Houston, but they faltered down the stretch and limped across the finish line.

The Texans earned a trip to the winner's circle by outscoring the Bears 13-0 in the second half to turn a 14-10 deficit into a 23-14 victory before a franchise-record crowd of 71,933.

The Bears defense opened with a bang as Tracy Porter intercepted Brock Osweiler on the game's first possession by ripping the ball away from DeAndre Hopkins at the Chicago 22.

The Bears converted the turnover into a 7-0 lead as **Jeremy Langford** powered up the middle for a 1-yard touchdown run with 6:58 left in the first quarter.

But the same offense that marched 75 yards and picked up five first downs on its first drive mustered a total of just 71 yards and four first downs over seven possessions in the second half.

Jay Cutler completed 16 of 29 passes for 216 yards with one touchdown, one interception and a 76.2 passer rating. The Bears quarterback was sacked five times, with three coming after the Texans had taken a 20-14 lead early in the fourth quarter.

Receivers Alshon Jeffery (four catches for 105 yards) and Eddie Royal (four catches for 57 yards and one TD) both produced key plays, but they did most of their damage in the first half.

The Bears defense played well at times, especially forcing the Texans to settle for three Nick Novak field goals. But the unit allowed Houston to convert 12-of-20 third-down opportunities (60 percent), enabling the Texans to sustain drives and dominate time of possession 36:19-23:41.

Chicago's offense, on the other hand, was successful on just 4-of-13 third-down chances (31 percent), including 2-of-8 in the second half (25 percent).

The Bears had a chance to pad their 7-0 lead on their second possession, but Cutler was stopped for no gain on a fourth-and-one sneak at the Texans' 31. Cutler fumbled the snap from rookie center Cody Whitehair, picked up the ball and was tackled immediately.

The Texans scored the next 10 points, closing the deficit to 7-3 on Novak's 28-yard field goal early in the second quarter before taking the lead on Osweiler's 23-yard TD pass to Hopkins in the left back corner of the end zone with 3:14 left in the half.

Houston had a chance to widen the margin on its next possession when rookie receiver Will Fuller slipped behind the Bears defense on a deep pass pattern. But Fuller dropped a perfect throw from Osweiler that could have resulted in an 83-yard touchdown.

The Bears followed by taking a 14-10 lead on Cutler's 19-yard TD pass to Royal with :07 left in the half, capping a three-play, 75-yard drive that took just :31.

Jeffery put the Bears in position to score by outleaping safety Andre Hal to haul in a 54-yard pass from Cutler.

Hal redeemed himself on the second play of the second half, however, when he dove to intercept a Cutler pass over the middle and returned it 12 yards to the Chicago 25. It appeared that receiver **Kevin White** stopped running on the play, leading to the turnover.

The Bears forced the Texans to settle for Novak's 28-yard field goal, closing the gap to 14-13. The kick was deflected by **Sherrick McManis**, but still had enough steam to make it over the crossbar.

Fuller also avenged his earlier miscue, turning a screen pass into an 18-yard TD that gave the Texans a 20-14 lead with 12:44 remaining in the fourth quarter. The rookie receiver earlier had sustained the drive with a 27-yard reception on third-and-four.

After Novak's 38-yard field goal made it 23-14 with 6:10 to play, the Bears offense continued to struggle, failing to cross the 50 on its final two possessions.

BOX SCORE

Texans 23, Bears 14 NRG Stadium (71,933)

Sunday, September 11, 2016

CHICAGO 0 14 7 0 HOUSTON 0 10 3 23

BEARS - J.Lanford 9 yd. run (C.Barth kick) (8-75, 4:31). TEX-ANS - N.Novak 28 yd. FG (14-59, 6:19). TEXANS - D.Hopkins 23 yd. pass from B.Osweiler (N.Novak kick) (10-61, 4:49). BEARS - E. Royal 19.yd. pass from J.Cutler (C.Barth kick) (3-75, 0:31). TEXANS - N.Novak 28 yd. FG (5-15, 1:50). TEXANS - W.Fuller 18 yd. pass from B.Osweiler (N.Novak kick) (9-64, 4:52). TEXANS - N.Novak 38 yd. FG (7-46, 2:51).

	BEARS	TEXANS
First downs	14	17
Total net yards	258	344
Rushes-yards	20-73	35-129
Att-comp-net	29-16-1	35-22-1
Times thrown-yds lost	5-31	2-16
Int-Total TDs	1-2	1-2
Punts - avg	7-42.3	5-48.6
Penalties-yards	4-30	6-69
Fumbles-lost	2-0	1-0
Time of possession	23:41	36:19

RUSHING

BEARS - J.Langford 17-57, TD; J.Cutler 2-12; K.Carey 1-4. **TEXANS -** L.Miller 28-106; B.Osweiler 4-14; A.Blue 1-4; T.Ervin 1-3; J.Prosch 1-2.

RECEIVING

BEARS - A.Jeffery 4-105; E.Royal 4-57, TD; K.White 3-34; Z.Miller 3-14; J.Langford 2-6.

TEXANS - W.Fuller 5-107, TD; D.Hopkins 5-54, TD; L.Miller 4-11; S.Anderson 3-25; R.Griffin 2-17; B.Miller 1-6; C.Fiedorowicz 1-6; T.Ervin 1-5.

PASSING

BEARS - J.Cutler 29-16-216, 1 TD, 1 INT. TEXANS - B.Osweiler 35-22-231, 2 TDs, 1 INT.

PUNT RETURNS

BEARS - E.Royal 4-40. TEXANS - T.Ervin 3-29.

KICKOFF RETURNS

BEARS - D.Thompson 5-103. TEXANS - T.Ervin 3-73.

INTERCEPTIONS

BEARS - T.Porter 1-3. **TEXANS -** A.Hal 1-12.

SACKS

BEARS - D.Trevathan 1-7; L.Floyd 0.5-4.5; E.Goldman 0.5-

TEXANS - W.Mercilus 2-16; J.Simon 1-8; J.Clowney 1-1; A.Bouye 1-6.



REGULAR SEASON GAME #2 vs. PHILADELPHIA

Philadelphia 29, Chicago 14 Monday, September 19, 2016 -- Soldier Field

The Bears showed some signs of progress early in their home opener Monday night against the Philadelphia Eagles, but all positive vibes dissipated during a disastrous second half.

Trailing just 9-7 at halftime, the Bears committed turnovers on three of their first four drives of the second half and allowed Eagles touchdowns on three straight possessions in a 29-14 loss.

Making matters worse, seven Bears players left Monday night's game with injuries, including four starters: quarterback **Jay Cutler** (right thumb), outside linebacker **Lamarr Houston** (knee), defensive tackle **Eddie Goldman** (ankle) and safety **Adrian Amos** (concussion).

Cutler hurt the thumb on his throwing hand early in the game and aggravated it when he was sacked and lost a fumble on the opening drive of the second half. He exited late in the third quarter after his pass intended for **Alshon Jeffery** was intercepted by Nigel Bradham.

The Eagles took control of the game by scoring two touchdowns in a :21 span late in the third quarter, increasing their lead from 9-7 to 22-7. After the Bears allowed their first TD of the night on Ryan Mathews' 3-yard run, Cutler was picked off by Bradham, who returned it 28 yards to the Chicago 2. Cutler said his sore thumb affected the throw.

The Eagles converted the turnover into Carson Wentz's 2-yard TD pass to Trey Burton. Caleb Sturgis missed the extra point, but Philadelphia still led 22-7. Wentz completed 21 of 34 passes for 190 yards with one TD, no interceptions and an 86.6 passer rating.

In addition to the four starters who exited, the Bears also lost running back Ka'Deem Carey (hamstring), nickel back Bryce Callahan (concussion) and safety Chris Prosinski (calf) to injuries.

The Bears have now been outscored 33-7 in the second half of their first two games, with the only points coming Monday night on **Eddie Roya**l's nifty 65-yard punt return touchdown that cut Philadelphia's lead to 29-14 with 5:09 left in the fourth quarter.

Things weren't as dire in the first half Monday night. The Bears held the Eagles out of the end zone and took a 7-3 lead on **Jeremy Langford**'s 1-yard TD run early in the second quarter. The score was set up by Jeffery's 49-yard reception from Cutler to the Philadelphia 5

The Bears actually had a chance to even the score on their previous possession after Royal turned a screen pass into a 31-yard gain. But **Connor Barth** missed a 31-yard field goal attempt late in the first quarter, hitting the left upright.

It was that kind of night for the Bears, who have now started back-to-back seasons 0-2 for the first time since 1997-98 and have dropped 11 of their last 12 home games dating back to 2014.

But with a short week ahead, the Bears will quickly put Monday night's deflating loss behind them and start preparing for Sunday night's game against the Cowboys.

BOX SCORE

Eagles 29, Bears 14 Soldier Field (62,268)

Soldier Field (62,268) Monday, September 19, 2016

PHILADELPHIA 3 6 13 7 29 CHICAGO 0 7 0 7 14

EAGLES – C.Sturgis 25 yd. FG (13-47, 7:26). BEARS – J.Langford 1 yd. run (C.Barth kick) (6-65, 3:44). EAGLES – C.Sturgis 29 yd. FG (11-77, 5:11). EAGLES – C.Sturgis 53 yd. FG (8-38, 1:35). EAGLES – R.Matthews 3 yd. run (C.Sturgis kick) (8-68, 4:31). EAGLES – T.Burton 2 yd. pass from C.Wentz (kick failed) (1-2, 0:04). EAGLES – R.Matthews 1 yd. run (C.Sturgis kick) (6-46, 3:05). BEARS – E.Royal 65 yd. punt return (C.Barth kick) (C.Barth kick).

	EAGLES	BEARS
First downs	. 21	16
Total net yards	. 280	284
Rushes-yards	. 32-100	18-64
Att-comp-net	. 34-21-180	29-21-220
Times thrown-yds lost	. 2-10	3-15
Int-Total TDs	. 0-3	1-2
Punts - avg	. 5-43.6	4-37.8
Penalties-yards	. 1-28	0-0
Fumbles-lost	. 0-0	2-2
Time of possession	. 36:05	23:55

RUSHING

EAGLES – D.Sproles 12-40; R.Matthews 9-32, 2 TDs; W.Smallwood 2-16; C.Wentz 6-10; K.Barner 2-2; J.Huff 1-0. BEARS – J.Langford 11-28, TD; J.Howard 3-22; K.White 1-9; K.Carey 2-3; P.Lasike 1-2.

RECEIVING

EAGLES – J.Matthews 6-71; T.Burton 5-49, TD; N.Agholor 4-42; D.Green-Beckham 2-18; D.Sproles 2-8; R.Matthews 1-3; J.Huff 1-(-1).

BEARS – A.Jeffery 5-96; E.Royal 4-52; K.White 4-36; Z.Miller 4-33; J.Howard 2-9; J.Langford 1-6; K.Carey 1-3.

PASSING

EAGLES - C.Wentz 34-21-190, 1 TD.

BEARS - J.Cutler 17-12-157, 1 INT; B.Hoyer 12-9-78.

PUNT RETURNS

EAGLES - None.

BEARS - E.Royal 1-65, TD.

KICKOFF RETURNS

EAGLES - W.Smallwood 1-30; J.Huff 1-27.

BEARS – D.Thompson 2-42; B.Callahan 1-17; K.Carey 1-16; J.Bellamy 1-15.

INTERCEPTIONS

EAGLES - N.Bradham 1-28.

BEARS - None.

SACKS

EAGLES – B.Graham 1-1; M.Jenkins 1-10; D,Vaeao1-4.

BEARS - W.Young 1-7; S.Acho 1-3.



REGULAR SEASON GAME #3 at DALLAS

Dallas 31, Chicago 17 Sunday, September 25, 2016 -- AT&T Stadium

ARLINGTON, Texas – The Bears struggled in the second half in their first two games this season. But Monday night in Dallas it was the first 30 minutes that did them in.

In a battle of backup quarterbacks, the Cowboys dominated on both sides of the ball from the outset, scoring three touchdowns and one field goal on their four first-half possessions to take a commanding 24-3 lead in cruising to a 31-17 victory.

In the first half, Dallas held decisive advantages not only on the scoreboard but on the stat sheet in first downs (19-4), total yards (274-114) and time of possession (21:47-8:08).

The Bears briefly made the contest respectable in the second half, finally stopping the Cowboys by generating a takeaway and drawing to within 24-10. But Dallas (2-1) pulled away, snapping an eight-game home losing streak that dated back to last year's season opener.

With the loss, the Bears have now opened back-to-back seasons 0-3 for the first time since Dave Wannstedt's final two years as coach in 1997-98.

Starting in place of the injured Tony Romo, Cowboys rookie quarterback Dak Prescott completed 19 of 24 passes for 248 yards with one touchdown, no interceptions and a 123.6 passer rating. The fourth-round pick also rushed for 36 yards and one TD on four attempts.

Dallas rookie tailback Ezekiel Elliott gashed the Bears run defense for 140 yards on 30 carries.

The Cowboys raced to a 17-0 lead on Prescott's 1-yard touchdown sneak, Dan Bailey's 49-yard field goal and Lance Dunbar's 1-yard TD run before the Bears had even picked up a first down.

Prescott set up the Cowboys' first two touchdowns by completing passes to the Bears' 1-yard line, first an 18-yarder to tight end Jason Witten and later a 29-yarder to receiver Cole Beasley.

The Bears have been now been beaten by rookie quarterbacks in back-to-back games, having lost to Carson Wentz and the Eagles 29-14 last Monday night in Chicago.

Bears backup quarterback Brian Hover was solid subbing for the injured Jav Cutler, completing 30 of 49 passes for 317 yards with two TDs, no interceptions and a 93.7 rating. But 246 of his yards came in the second half when Dallas never led by fewer than 14 points.

The Bears defense stopped the Cowboys for the first time on their first possession of the second half. Terrance Williams caught a 47-yard pass across the middle. But Jacoby Glenn stripped the ball and Adrian Amos scooped it up, returning it 21 yards to the Chicago 37.

The Bears converted the turnover into their first touchdown as Hoyer capped an 11-play, 63-yard drive with a 2-yard TD pass to **Zach Miller** on fourth-and-goal, cutting the deficit to 24-10 midway through the third quarter.

But the Cowboys answered as Prescott rifled a 17-yard touchdown pass to Dez Bryant, widening the margin to 31-10 early in the fourth quarter.

Hoyer and Miller hooked up again for a 6-yard TD pass with 6:28 remaining, drawing the Bears to within 31-17. But that's as close as they would get.

BOX SCORE

Cowboys 31, Bears 17 AT&T Stadium (90,554)

Sunday, September 25, 2016

CHICAGO 3 7 0 17 DALLAS 10 14 0 31

COWBOYS - D.Prescott 1 yd. run (D.Bailey kick) (10-75, 5:30). COWBOYS - D.Bailey 49 yd. FG (9-44, 4:59). COWBOYS - L.Dunbar 1yd. run (D.Bailey kick) (9-72, 4:09). BEARS -C.Barth 34 yd. FG (7-59, 3:24). COWBOYS - A.Morris 3 yd. run (Bailey kick) (12-73, 7:09). BEARS - Z.Miller 2 yd. pass from B.Hoyer (C.Barth kick) (11-63, 4:54). COWBOYS - D.Bryant 17 yd. pass from D.Prescott (D.Bailey kick) (10-88, 6:35). BEARS - Z. Miller 6 yd. pass from B.Hoyer (C.Barth kick) (8-75, 2:34).

	BEARS	COWBOYS
First downs	. 21	25
Total net yards	. 390	447
Rushes-yards	. 15-73	31-199
Att-comp-net	. 49-30-317	24-19-248
Times thrown-yds lost	. 0-0	0-0
Int-Total TDs	. 0-2	0-4
Punts - avg	. 4-39.8	3-46.7
Penalties-yards	. 6-45	4-45
Fumbles-lost	. 4-2	1-1
Time of possession	. 24:41	35:19

RUSHING

BEARS - J. Howard 9-45; J.Langford 3-31; B. Hoyer 3-(-3). COWBOYS - E.Elliot 30-140; D.Prescott 4-36, 1 TD; A.Morris 5-19, 1 TD; L.Whitehead 1-3; L.Dunbar 1-1, 1TD.

RECEIVING

BEARS – Z.Miller 8-78, 2 TD; K.White 6-62; A.Jeffery 5-70; J.Howard 4-47; E.Royal 3-21; C.Meredith 2-24; J.Langford

COWBOYS - C.Beasley 7-73; T.Williams 4-88; D.Bryant 3-40, 1 TD; J.Witten 2-25; E.Elliot 2-20; A.Morris 1-2.

PASSING

BEARS - B. Hoyer 49-30-317, 2 TDs. COWBOYS - D.Prescott 24-19-248, 1 TD.

PUNT RETURNS

BEARS - E.Royal 2-17.

COWBOYS - L.Whitehead 1-3.

KICKOFF RETURNS

BEARS - D.Thompson 1-22. COWBOYS - L.Whitehead 1-25.

INTERCEPTIONS

BEARS - None. COWBOYS - None.

SACKS

BEARS - None. COWBOYS - None.



REGULAR SEASON GAME #4 vs. DETROIT

Chicago 17, Detroit 14 Sunday, October 2, 2016 -- Soldier Field

Fueled by an efficient offense and a motivated defense, the Bears recorded their first win of the season Sunday at Soldier Field with a 17-14 victory over the Detroit Lions.

Brian Hoyer passed for 302 yards and two touchdowns, rookie Jordan Howard rushed for 111 yards on 23 carries in his first NFL start and veteran Eddie Royal caught seven passes for 111 yards and one TD for an offense that compiled 408 yards and did not commit a turnover.

Rebounding from a poor performance last Sunday night in Dallas, the Bears defense did not allow a touchdown, produced two key interceptions and made a critical goal-line stand. The same run defense that was gashed for 199 yards by the Cowboys held the Lions to just 66 yards.

With Sunday's win, the Bears (1-3) snapped a six-game home losing streak that began last October and a six-game skid to the Lions that dated back to 2012.

The Bears dominated the stat sheet in the first half but led only 7-3 at halftime. They held big advantages in total yards (230-99), first downs (15-5) and time of possession (19:36-10:24).

Royal's leaping 4-yard touchdown reception from Hoyer gave the Bears a 7-0 lead with 6:35 left in the first quarter, capping a 12-play, 83-yard drive. Hoyer scrambled to his right and hit Royal, who snared the high throw with cornerback Nevin Lawson on his back.

After the Lions cut the deficit to 7-3 on Matt Prater's 50-yard field goal with 2:19 left in the first half, the Bears had a chance to answer. But Connor Barth missed a 50-yard try wide right.

The Lions reached the Bears' 22 with :16 remaining in the half. But Matthew Stafford's errant pass was intercepted by Jacoby Glenn at the 13. The pick resulted from miscommunication between Stafford and receiver Golden Tate, who didn't break off his route.

The Lions opened the second half by marching 68 yards to the Bears' 1. On third-and-goal from the 1, John Timu shot up the middle and dropped Zach Zenner for a two-yard loss. Detroit settled for Prater's 21-yard field goal, but the Bears maintained a 7-6 lead.

Timu's play swung the game's momentum to the Bears, and their offense responded by scoring on its next two drives. Hoyer's 6-yard TD pass to a wide open Zach Miller made it 14-6 with 3:34 late in the third quarter. The touchdown was set up by Royal's 64-yard catch and run over the middle on third-and-11, the Bears' longest play from scrimmage this season.

In two and a half games this year, Hoyer has completed 69.1 percent of his passes for 697 yards with four touchdowns, no interceptions and a 103.3 passer rating.

After Barth's 25-yard field goal made it 17-6 early in the fourth quarter, rookie Deiondre Hall thwarted a Detroit drive by intercepting a Stafford pass at the Chicago 14 with 4:03 to play.

The Lions put a scare into the Bears and their partisan crowd when Andre Roberts returned a punt 85 yards for a touchdown with 1:52 remaining. Stafford and Tate connected on the subsequent two-point conversion pass to draw Detroit to within 17-14.

But Sam Acho recovered the ensuing onside kick and the Bears ran out the clock to record their first victory after season-opening losses to the Texans, Eagles and Cowboys.

BOX SCORE

Bears 17, Lions 14 Soldier Field (60,841)

Sunday, October 2, 2016

DETROIT 3 0 3 8 14 CHICAGO 7 0 7 17

BEARS -E.Royal 4 yd. pass from B.Hoyer (C.Barth kick) (10-83, 5:02). LIONS - M.Prater 50 yd. FG (9-31, 4:11). LIONS -M.Prater 21 yd. FG (13-66, 7:42). BEARS - Z.Miller 6 yd. pass from B.Hoyer (C.Barth kick) (6-75, 3:44). BEARS - C.Barth 25 yd. FG (11-73, 5:51). LIONS - A.Roberts 85 yd punt return (M.Stafford-G.Tate pass).

	LIONS	BEARS
First downs	. 16	23
Total net yards	. 263	408
Rushes-yards	. 18-66	29-114
Att-comp-net	. 36-23-197	36-28-302
Times thrown-yds lost	. 2-16	2-8
Int-Total TDs	. 2-1	0-2
Punts - avg	. 5-49.0	4-49.0
Penalties-yards	. 10-76	8-55
Fumbles-lost	. 0-0	0-0
Time of possession	. 26:46	33:14

RUSHING

LIONS - T.Riddick 11-31; M.Stafford 2-17; Z.Zenner 3-12; D.Washington 2-6.

BEARS - J.Howard 23-111; J.Bell 3-6; B.Hoyer 3-(-3).

RECEIVING

LIONS -A.Boldin 6-31; M.Jones 5-74; E.Ebron 4-42; T.Riddick 4-27; Z.Zenner 1-22; D.Washington 1-8; A.Roberts 1-8; G.Tate

BEARS - E.Royal 7-111; K.White 6-55; C.Meredith 4-28; A.Jeffery 3-46; Z.Miller 3-31; J.Howard 3-21; L.Paulsen 2-10.

PASSING

LIONS - M.Stafford 23-36-213, 2 INT. BEARS - B.Hoyer 28-36-302, 2 TD.

PUNT RETURNS

LIONS - A.Roberts 2-100, TD.

BEARS - E.Royal 3-17.

KICKOFF RETURNS

LIONS - A.Roberts 3-71

BEARS - D.Thompson 1-29.

INTERCEPTIONS

LIONS - None.

BEARS - J.Glenn 1-21; D.Hall 1-0.

SACKS

LIONS - D.Slay 1-7; K.Hyder 1-1.

BEARS - M.Unrein 1-7; C.Washington 1-9.



REGULAR SEASON GAME #5 at INDIANAPOLIS

Indianapolis 29, Chicago 23 Sunday, October 9, 2016 -- Lucas Oil Stadium

INDIANAPOLIS – Quarterback **Brian Hoyer** helped the Bears rally to erase a fourth-quarter deficit Sunday in Indianapolis, but his Colts counterpart answered with a comeback of his own.

After Hoyer engineered a 96-yard drive capped by a 21-yard touchdown pass to **Jordan Howard t**hat gave the Bears a 23-19 lead with 7:04 remaining, Andrew Luck hit T.Y. Hilton with a 35-yard scoring strike to put the Colts back on top 26-23 en route to a 29-23 victory.

Indianapolis tacked on its final points on Adam Vinatieri's fifth field goal of the game without a miss, a 46-yarder with 3:43 to play, after recovering a **Cameron Meredith** fumble.

Down by six points, the Bears reached the Colts' 25 with 1:52 remaining. But right tackle **Bobby Massie** drew a holding penalty on third-and-five and Hoyer eventually threw incomplete over the middle on fourth-and-eight, turning the ball over on downs with :57 to play.

Making his third straight start in place of the injured **Jay Cutler**, Hoyer became the second quarterback in Bears history to pass for 300 yards in three straight games-joining Josh McCown-and the first to do it without throwing an interception.

Hoyer completed 33 of 43 passes for a career-high 397 yards with two TDs and a 120.0 passer rating, the identical rating he posted last Sunday in a win over the Lions. The 397 yards were the fifth most in Bears history and the most since Jim Miller's 422 yards on Nov. 14, 1999.

Hoyer, who was not sacked, wasn't the only member of the offense who performed well in place of an injured starter. Replacing running back **Jeremy Langford** and receiver **Kevin White**, respectively, Howard rushed for 118 yards on 16 carries and caught three passes for 45 yards including the go-ahead touchdown, and Meredith had nine receptions for 130 yards and one TD.

As a team, the Bears amassed 522 total yards, their most since Sept. 24, 1989 when they had 542 in a win over the Lions. The 522 yards are the most they've had in a loss since at least 1940.

After allowing three field goals and a touchdown on four Colts possessions in the first half, the Bears defense tightened up, pressuring Luck and producing three-and-outs on three of Indianapolis' first four drives of the second half.

Without injured outside linebackers Lamarr Houston, Pernell McPhee and Leonard Floyd, Willie Young picked up the slack by registering three of the Bears' five sacks in the game.

Luck completed 28 of 39 passes for 322 yards with two TDs, no interceptions and a 113.4 rating. Hilton caught 10 passes for 171 yards. On his go-ahead TD on a post pattern late in the game, Hilton beat cornerback **Jacoby Glenn**, who had entered the contest in the second half after **Bryce Callahan** exited with a hamstring injury.

The Bears had trailed 19-13 opening the fourth quarter before **Connor Barth**'s 24-yard field goal cut the margin to 19-16 with 13:31 to play.

After Young's third-down sack forced a Colts punt, the Bears took over at their own 4. Hoyer proceeded to complete 6 of 6 passes for 74 yards in marching his team to a goahead TD, which came when he dumped off a short pass over the middle to Howard, who raced into the end zone.

Unfortunately, that didn't prevent the Bears from falling to 1-4, their worst five-game start since they also opened 1-4 in 2004 in Lovie Smith's first season as coach.

BOX SCORE

Colts 29, Bears 23 Lucas Oil Stadium (66,622)

Lucas Oil Stadium (66,622) Sunday, October 9, 2016

CHICAGO 3 10 0 10 23 INDIANAPOLIS 3 13 3 10 29

BEARS – C.Barth 35 yd. FG (12-51, 6:36). COLTS – A.Vinatieri 54 yd. FG (8-45, 3:14). COLTS – D.Allen 1 yd. pass from A.Luck (A.Vinatieri kick) (12-80, 5:44). BEARS – C. Barth 49 yd. FG (8-44, 4:36). COLTS – A.Vinatieri 53 yd. FG (6-27, 2:14). BEARS – C.Meredith 14 yd. pass from B.Hoyer (C.Barth kick) (5-75, 2:33). COLTS – A.Vinatieri 26 yd. FG (11-67, 3:24). COLTS – A.Vinatieri 41 yd. FG (11-45, 5:08). BEARS – C.Barth 24 yd. FG (9-78, 4:15).

	BEARS	COLTS
First downs	25	20
Total net yards	522	396
Rushes-yards	19-125	21-98
Att-comp-net	43-33-397	3928-298
Times thrown-yds lost	0-0	5-24
Int-Total TDs	0-2	0-2
Punts - avg	2-46.0	3-63.3
Penalties-yards	10-80	9-68
Fumbles-lost	3-1	2-0
Time of possession	30:05	29:55

RUSHING

BEARS – J. Howard 16-118; C.Meredith 1-6; K.Carey 1-2; B.Hoyer 1-(-1).

COLTS – F.Gore 14-75; A.Luck 5-13; Q.Bray 1-7; J.Ferguson 1-3.

RECEIVING

BEARS – C.Meredith 9-130, 1 TD; Z.Miller 7-73; E.Royal 7-43; A.Jeffery 5-77; J.Howard 3-45, 1 TD; K.Carey 1-15; J.Bellamy 1-14.

COLTS – T.Hilton 10-171, 1 TD; D.Allen 6-50, 1 TD; C.Rodgers 3-24; Q.Bray 2-29; P.Dorsett 2-26; J.Ferguson 2-10; J.Doyle 2-8; F.Gore 1-4.

PASSING

BEARS – B. Hoyer 43-33-397, 2 TDs. **COLTS** – A.Luck 39-28-322 2 TDs.

PUNT RETURNS

BEARS - None.

COLTS - Q.Bray 1-20.

KICKOFF RETURNS

BEARS - D.Thompson 3-73.

COLTS - Q.Bray 2-52; J.Todman 1-21.

INTERCEPTIONS

BEARS - None.

COLTS - None

SACKS

BEARS – W.Young 3-13; J.Bullard 1-3; A.Hicks 1-8.

COLTS - None.



REGULAR SEASON GAME #6 vs. JACKSONVILLE

Jacksonville 17, Chicago 16 Sunday, October 16, 2016 -- Soldier Field

When the Bears took a 13-0 lead into the fourth quarter of Sunday's game against Jack-sonville, it appeared they were well on their way to a second straight home victory.

But the Jaguars rallied to score 10 points in a 2:10 span late in the final period to turn a 16-7 deficit into a shocking 17-16 victory before 55,614 stunned fans at Soldier Field.

Jacksonville cut the deficit to 16-10 on Jason Myers' 30-yard field goal with 4:59 remaining and got the ball back just 1:41 later after the Bears went three-and-out.

Four plays later, Arrelious Benn caught a 51-yard touchdown pass from Blake Bortles to give the Jaguars their first lead of the game with 2:49 left. The Bears blitzed on the play and veteran **Tracy Porter** fell down in coverage, enabling Benn to make a sliding catch, get back to his feet and run untouched into the end zone.

The Bears reached the Jaguars' 44 on their final drive. But **Jordan Howard** was penalized for holding and rookie cornerback Jalen Ramsey broke up **Brian Hoyer**'s pass intended for **Alshon Jeffery** over the middle on fourth-and-10 with :57 to play.

With the loss, the Bears fell to 1-5 for the first time since 2004 and have now dropped 16 of their last 20 home games dating back to 2013. The Jaguars (2-3) arrived at Soldier Field Sunday having lost 17 of their last 18 road contests.

Sunday marked the first time the Bears lost after leading by at least 13 points entering the fourth quarter since Sept. 19, 1999 when the Seahawks turned a 13-0 deficit into a 14-13 win at Soldier Field.

Hoyer made history Sunday, becoming the first quarterback in Bears history to pass for at least 300 yards in four straight games. He also extended his streak of passes without an interception this season to 189, most in the NFL and just 16 short of Kyle Orton's team record

Hoyer completed 30 of 49 passes for 302 yards and a 78.8 passer rating.

But the Bears scored just one touchdown on four trips in the red zone, settling for three field goals after reaching the Jacksonville 18, 6 and 9.

The Bears led 10-0 at halftime, the first time they shut out an opponent in the first half since Oct. 22, 2012 in a 13-7 win over the Lions at Soldier Field.

The Jaguars marched the length of the field on their first possession Sunday before Porter intercepted a Bortes pass that deflected off a tumbling Allen Robinson in the end zone.

The Bears converted the turnover into a 3-0 lead on **Connor Barth**'s 36-yard field goal early in the second quarter. Howard later capped an impressive 16-play, 86-yard drive with a 1-yard touchdown run, widening the margin to 10-0 with 4:29 left in the half.

The Bears were 5-of-5 on third down on their only touchdown drive of the day, matching the most successful third-down conversions they've had in an entire game this season. Hoyer was 4-of-4 for 57 yards in converting four third downs on the possession.

The Bears were 7-of-10 on third down in the first half but 0-of-7 in the second half—just one of many reasons they lost for the fifth time in six games this season.

BOX SCORE

Jaguars 17, Bears 16 Soldier Field (61,054)

Soldier Field (61,054) Sunday, October 16, 2016

JACKSONVILLE 0 0 0 17 17 CHICAGO 0 10 3 3 16

BEARS – C.Barth 36 yd. FG (11-58, 5:30). BEARS – J.Howard 1 yd. run (C.Barth kick) (16-86, 7:31). BEARS – C.Barth 24 yd. FG (11-74, 5:43). JAGUARS – C.Ivory 1 yd. run (J.Myers kick) (5-75, 2:03). BEARS – C.Barth 32 yd. FG (6-14, 3:06). JAGUARS – J.Myers 30 yd. FG (11-63, 3:29). JAGUARS – A.Benn 51 yd. pass from B.Bortles (J.Myer kick) (4-78, 0:29).

	JAGUARS	BEARS
First downs	. 20	22
Total net yards	. 317	389
Rushes-yards	. 20-54	27-92
Att-comp-net	. 33-20-263	49-30-297
Times thrown-yds lost	. 2-8	1-5
Int-Total TDs	. 1-2	0-1
Punts - avg	. 5-55.0	6-43.5
Penalties-yards	. 5-50	10-87
Fumbles-lost	. 2-1	1-0
Time of possession	. 24:13	35:47

RUSHING

JAGUARS – C.Ivory 11-32, TD; T.Yeldon 6-21; B.Bortles 3-1. BEARS – K.Carey 9-50; J.Howard 15-34; J.Bellamy 1-7; P.Lasike1-1; B.Hoyer 1-0.

RECEIVING

JAGUARS – M.Lee 6-61; A.Hurns 5-74; A.Robinson 3-49; J.Thomas 2-28; C.Ivory 2-3; A.Benn 1-51, TD; T.Yeldon 1-5. **BEARS** – C.Meredith 11-113; A.Jeffery 7-93; Z.Miller 6-36; E.Royal 4-54; J.Howard 2-6.

PASSING

JAGUARS – B.Bortles 20-33-271, 1 TD, 1 INT. **BEARS** – B.Hoyer 30-49-302.

PUNT RETURNS

JAGUARS – M.Lee 1-3. **BEARS –** E.Royal 3-14.

KICKOFF RETURNS

JAGUARS - M.Lee 1-26. BEARS - None.

INTERCEPTIONS

JAGUARS - None. BEARS - T.Porter 1-25.

SACKS

JAGUARS – Y.Ngakoue 1-5. **BEARS –** W.Young 2-8.



REGULAR SEASON GAME #7 at GREEN BAY

Green Bay 26, Chicago 10 Thursday, October 20, 2016 -- Lambeau Field

GREEN BAY, Wis. - The snake-bitten Bears lost another game and more key players to injuries on a forgettable Thursday night at Lambeau Field.

After taking a 10-6 lead early in the second half on their first defensive touchdown in 35 games, the Bears allowed Aaron Rodgers to throw three short TD passes to cap consecutive drives of 85, 88 and 74 yards as the Packers rallied for a 26-10 victory.

Bears quarterback Brian Hoyer, who was making his fifth straight start in place of the injured Jay Cutler, sustained a broken left arm early in the second quarter when he was hit by Clay Matthews and Julius Peppers while throwing an incomplete pass.

Hoyer exited after completing just 4 of 11 passes for 49 yards and a 50.9 passer rating. The Bears did not cross the 50 on his three possessions, all of which ended with punts.

Replacement Matt Barkley struggled in making his season debut, connecting on 6 of 15 passes for 81 yards with two interceptions and an 18.3 rating.

Already playing without quarterback Cutler (thumb), running back Jeremy Langford (ankle), receivers Kevin White (leg) and Eddie Royal (toe), center Hroniss Grasu (knee) and left guard Josh Sitton (ankle), the Bears also lost right guard Kyle Long to an arm injury in the first half.

Depleted by injuries, the Bears offense never advanced beyond the Packers' 21 all game.

The Bears trailed 6-3 at halftime, but it could have been a lot worse if not for three key plays by defensive back Cre'Von LeBlanc.

LeBlanc knocked a sure touchdown pass out of the hands of Randall Cobb in the end zone. stopped Ty Montgomery for no gain on fourth-and-goal from the 1 and shoved Cobb out of the back of the end zone as he caught a pass, preventing him from getting both feet in bounds.

Mason Crosby's 32-yard field goal gave the Packers a 3-0 lead midway through the first quarter before Connor Barth countered with a 39-yarder, tying the score with 1:56 left in the second quarter. Crosby followed with a 40-yarder to make it 6-3 with :17 remaining in the half.

Rookie Leonard Floyd then gave the Bears a huge boost early in the third quarter, sacking Rodgers and forcing a fumble that Floyd recovered in the end zone for a touchdown. The Bears' first defensive TD since Sept. 22, 2014 gave them a short-lived 10-6 lead.

The boos that rained down on the Packers at that point may have served as a wakeup call. Rodgers followed by leading three long scoring drives capped by touchdown passes of 5 and 4 yards to Davante Adams and 2 yards to Cobb.

Rodgers avenged last year's Thanksgiving night loss to the Bears in Green Bay by completing 39 of 56 passes for 326 yards, three TDs and a 102.2 passer rating.

Three receivers caught at least 10 passes from Rodgers—Adams (13 for 132 yards), Cobb (11-95) and Montgomery (10-66), who rushed for a game-high 60 yards on nine carries for a Packers offense that played without injured running backs Eddie Lacy and James Starks.

With the Bears forced to play inexperienced cornerbacks Jacoby Glenn and De'Vante Bausby because of injuries, Rodgers repeatedly targeted the young players. Bausby struggled, drawing three penalties for pass interference, illegal contact and holding.

With the loss, the Bears fell to 1-6, their worst seven-game start since they were also 1-6 in 2000. They return to action a week from Monday night when they host the NFL's lone remaining undefeated team, the 5-0 Vikings, at Soldier Field.

BOX SCORE

Packers 26, Bears 10 Lambeau Field (78,217)

Thursday, October 20, 2016

CHICAGO 3 7 0 0 **GREEN BAY** 3 3 7 26

PACKERS - M.Crosby 32 yd. FG (13-53, 5:19). BEARS -C.Barth 39 yd. FG (9-54, 4:38). PACKERS - M.Crosby 40 yd. FG (10-53, 1:39). BEARS - L.Floyd FR in endzone (C.barth kick) PACKERS - D.Adams 5 yd pass from A.Rodgers (M.Crosby kick) (13-85, 5:19). PACKERS - D.Adams 4 yd pass from A.Rodgers (M.Crosby kick) (8-88, 4:40). PACKERS - R.Cobb 2 yd pass from A. Rodgers (kick failed) (13-74, 8:33).

	BEARS	PACKERS
First downs	. 13	32
Total net yards	. 189	406
Rushes-yards	. 18-69	23-103
Att-comp-net	. 26-10-120	56-39-303
Times thrown-yds lost	. 1-10	2-23
Int-Total TDs	. 2-1	0-3
Punts - avg	. 5-45.0	1-46.0
Penalties-yards	. 10-108	9-56
Fumbles-lost	. 0-0	2-1
Time of possession	. 20:24	39:36

RUSHING

BEARS -K.Carey 10-48; J.Howard 7-22; M.Barkley 1-(-1). PACKERS – T.Montgomery 9-60; R.Cobb 5-21; A.Ripkowski 3-8; A.Rodgers 2-7; D.Jackson 2-6; K.Davis 2-1.

RECEIVING

BEARS - A.Jeffery 3-33; Z.Miller 2-40; J.Bellamy 2-32; C.Meredith 1-12; K.Carey 1-9; D.Thompson 1-4. PACKERS - D.Adams 13-132, 2 TDs; R.Cobb 11-95, 1 TD; T.Montgomery 10-66; J.Janis 2-9; J.Nelson 1-9; Aripkowski 1-8; R.Rodgers 1-7.

PASSING

BEARS - M.Barkley 15-6-81, 2 INTs; B.Hoyer 11-4-49. PACKERS - A.Rodgers 56-39-326, 3 TDs.

PUNT RETURNS

BEARS - None PACKERS - T.Davis 1-6.

KICKOFF RETURNS

BEARS - D.Thompson 2-28. PACKERS - K Davis 1-18: J Janis 1-17

INTERCEPTIONS

BEARS - None.

PACKERS - B.Martinez 1-4; N.Perry 1-0.

SACKS

BEARS - L.Floyd 2-23. PACKERS - N.Perry 1-10.



REGULAR SEASON GAME #8 vs. MINNESOTA

Chicago 20, Minnesota 10 Monday, October 31, 2016 -- Soldier Field

The Bears faced a difficult challenge Monday night at Soldier Field, limping into their Halloween contest against the NFC North-leading Vikings with a three-game losing streak.

But coach **John Fox**'s team responded with its most impressive performance of the 2016 season, riding a productive offense and inspired defense to a stunning 20-10 victory.

The defense generated consistent pressure on quarterback Sam Bradford, recording five sacks and allowing the Vikings to convert just 2-of-13 third-down opportunities. The Bears held Minnesota to four straight three-and-outs at one point in the first half in building a 13-0 lead.

Offensively, **Jay Cutler** returned after missing the last five games with a sprained right thumb and completed 20 of 31 passes for 252 yards with one touchdown and a 100.5 passer rating. His 11-yard TD pass to **Alshon Jeffery** early in the second half gave the Bears a 20-3 lead.

Rookie **Jordan Howard** rushed for a career-high 153 yards and one TD on 26 carries and caught four passes for 49 yards. He helped the Bears take a 13-0 lead by setting up two **Connor Barth** field goals with a 69-yard run and 34-yard reception and scoring a TD on a 2-yard run.

The Bears compiled 403 total yards without committing a turnover against a Vikings defense that entered Week 8 ranked No. 1 in the NFL in yards (279.5 per game) and takeaways (16).

And they did it without starting guards **Kyle Long** (triceps) and **Josh Sitton** (ankle), both of whom sat out Monday night's game with injuries. With **Ted Larsen** at left guard and **Eric Kush** at right guard, the Bears offensive line opened running lanes and allowed just one sack.

Akiem Hicks led the charge on defense, recording two sacks. He made a huge play late in the first half when the Vikings were threatening to cut into a 13-0 deficit. On third-and-goal from the 2, Hicks sacked Bradford and Minnesota had to settle for a short field goal that made it 13-3.

The Bears did not allow a touchdown in the first half for the third straight game. But unlike the previous two weeks when second-half meltdowns led to losses to the Jaguars and Packers, they finished strong on both sides of the ball.

The defense forced punts on Minnesota's first two possessions of the second half before allowing the Vikings to close the gap to 20-10 on Bradford's 25-yard touchdown pass to Stefon Diggs on fourth-and-six with 5:41 remaining in the fourth quarter.

The offense then played keep away, producing four first downs and not giving the ball back to the Vikings until there was just :04 left. Howard rushed for 22 yards on the first three plays of the Bears' final possession and Cutler hit Zach Miller with a 13-yard pass on second-and-11.

With the victory, the Bears improved to 2-6 heading into their bye week. They'll return to action Nov. 13 against the Buccaneers (3-4) in Tampa before visiting the Giants (4-3) Nov. 20 and hosting the Titans (4-4) Nov. 27 and 49ers (1-6) Dec. 4 at Soldier Field.

BOX SCORE

Bears 20, Vikings 10 Soldier Field (60,422)

Soldier Field (60,422) Monday, October 31, 2016

MINNESOTA 0 3 0 7 10 CHICAGO 3 10 7 0 20

BEARS – C.Barth 30 yd. FG (7-81, 3:40). BEARS – C.Barth 28 yd. FG (8-64, 3:33). BEARS – J. Howard 2 yd. run (C.barth kick) (6-43, 3:36). VIKINGS – B.Walsh 30 yd. FG (15-59, 7:24). BEARS – A.Jeffery 11 yd. pass from J.Cutler (C.Barth kick) (11-75, 5:08). VIKINGS – S.Diggs 25 yd. pass from S.Bradford (B.Walsh kick) (10-83, 3:10).

	VIKINGS	BEARS
First downs	15	19
Total net yards	258	403
Rushes-yards	18-57	29-158
Att-comp-net	37-23-201	31-20-245
Times thrown-yds lost	5-27	1-7
Int-Total TDs	0-1	0-2
Punts - avg	7-44.1	5-44.4
Penalties-yards	1-10	2-20
Fumbles-lost	2-0	0-0
Time of possession	27:19	32:41

RUSHING

VIKINGS – M.Asiata 14-42; R.Hillman 4-15. BEARS – J.Howard 26-153, 1 TD; K.Carey 2-3; J.Cutler 1-2.

RECEIVING

VIKINGS – S.Diggs 8-76, 1 TD; K.Rudolph 5-31; A.Thielen 3-40; C.Patterson 3-36; M.Asiata 2-36; R. Hillman 2-9. BEARS – Zmiller 7-88; A.Jeffery 4-63, 1 TD; J.Howard 4-49; C.Meredith 1-24; J.Langford 1-11; B.Braunecker 1-8; L.Paulsen 1-5; J.Bellamy 1-4.

PASSING

VIKINGS – S.Bradford 37-23-228, 1 TD. **BEARS** – J.Cutler 31-20-252, 1 TD.

PUNT RETURNS

VIKINGS - S.Diggs 2-11. BEARS - C.LeBlanc 3-26.

KICKOFF RETURNS

VIKINGS – C.Patterson 2-36. **BEARS** – D.Thompson 1-7.

INTERCEPTIONS

VIKINGS - None. BEARS - None.

SACKS

VIKINGS - E.Griffen 1-7.

BEARS – A.Hicks 2-16; L.Floyd 1-5; P.McPhee 1-3; C.Washington 1-3.



REGULAR SEASON GAME #9 at TAMPA BAY

Tampa Bay 36, Chicago 10 Sunday, November 13, 2016 -- Raymond James Stadium

TAMPA - Every time the Bears take a step forward, it seems like they take two steps back.

That was the case again Sunday in Tampa, where the Bears not only failed to build off an impressive win over the Vikings but followed their best game of the season with one of their worst.

Facing a much less formidable opponent than Minnesota, the Bears committed five turnovers—four in the first half—and suffered another serious injury in an embarrassing 36-10 loss to the Buccaneers.

Jay Cutler was responsible for four of the turnovers, throwing two interceptions and losing two fumbles. One of his picks was returned by former Bears safety Chris Conte 20 yards for a touchdown and one of Cutler's lost fumbles rolled out of the end zone for a safety.

With the loss, the Bears fell to 2-7 overall and 0-5 on the road. The Buccaneers (4-5) entered the game having lost six straight and 18 of their last 21 home games dating back to 2013.

Adding injury to insult, the Bears lost Pro Bowl guard **Kyle Long** to an ankle injury in the second quarter. Long, who missed the previous game with a triceps injury, was carted off the field.

The Buccaneers defense entered Week 10 with just four interceptions this season before picking off two Cutler passes on back-to-back plays in the first quarter.

The first came when cornerback Brent Grimes jumped a slant pattern intended for **Alshon Jeffery** at the Tampa Bay 28. The second was costlier as Conte intercepted a pass Cutler floated to tight end Logan Paulsen and returned it for a score.

The Bears responded as Jordan Howard gained 13 yards on back-to-back runs to set up **Connor Barth**'s season-long 54-yard field goal, closing the gap to 7-3 with 2:42 left in the first guarter.

Safety **Harold Jones-Quartey** then intercepted a Jameis Winston pass that deflected off receiver Cecil Shorts III at the Tampa Bay 24, giving the Bears a golden opportunity to take the lead.

But on third-and-goal from the 4, Cutler fumbled when he was sacked from behind by Noah Spence and Kwon Alexander recovered the loose ball and returned it four yards to the Bucs' 14.

One play earlier, Long suffered an ankle injury that caused him to be removed from the field on a cart. Players from both teams came over to the Pro Bowl quard to console him.

The Bears then committed their fourth turnover on five possessions when Howard was stripped by defensive lineman William Gholston after a 10-yard run and safety Bradley McDougald returned the fumble six yards to the Chicago 29.

The Buccaneers converted the turnover into Winston's 10-yard touchdown pass to tight end Cameron Brate, who beat **Adrian Amos** to increase the margin to 14-3 with 3:33 left in the half.

After Roberto Aguayo's 30-yard field goal made it 17-3 with :31 remaining before intermission, the Bears stunned the crowd as **Cameron Meredith** hauled in a deflected Hail Mary pass from Cutler for a 50-yard touchdown as time expired in the first half.

Meredith's TD drew the Bears to within 17-10 and gave them some much-needed momentum after a disastrous first half. But the Buccaneers wasted little time re-establishing a commanding lead.

Two plays on the opening possession of the second half summarized the Bears season. First, three pass rushers chased Winston back into his own end zone but couldn't get him down. He heaved a pass downfield to Mike Evans, who leaped over **Tracy Porter** for a 39-yard reception. Remarkably, Winston kept the play alive for 12 seconds before he threw the ball.

On the next play, receiver Freddie Martino caught a 43-yard touchdown pass from Winston, beating cornerback **Cre'Von LeBlanc** to make it 24-10.

The Buccaneers widened the margin to 29-10 on Aguayo's 27-yard field goal and a safety that resulted when Robert Ayers sacked Cutler, causing a fumble that rolled out of the end zone. Doug Martin's 1-yard TD run later made it 36-10 with 5:55 left in the game.

BOX SCORE

Buccaneers 36, Bears 10 Raymond James Stadium (62,898)

Raymond James Stadium (62,898) Sunday, November 13, 2016

CHICAGO 3 7 0 0 10 TAMPA BAY 7 10 12 7 36

BUCCANEERS – C.Conte 20 yd. INT return (R.Aguayo kick) BEARS – C.Barth 54 yd. FG (6-28, 2:52). BUCCANEERS – C.Brate 10 yd. pass from J.Winston (R.Aguayo kick) (4-29, 2:04). BUCCANEERS – R.Aguayo 30 yd. FG (8-41, 1:14). BEARS – C.Meredith 50 yd. pass from J.Cutler (C.Barth kick) (4-83, 0:31). BUCCANEERS – F.Martino 43 yd. pass from J.Winston (R.Aguayo kick) (4-77, 1:55). BUCCANEERS – R.Aguayo 27 yd. FG (11-52, 5:58). BUCCANEERS – J.Cutler fumble forced by R.Ayers out of bounds in the endzone for a safety BUCCANEERS – D.Martin 1 yd. run (R.Aguayo kick) (17-62, 9:56).

	BEARS	BUCCANEERS
First downs	15	22
Total net yards	283	360
Rushes-yards	20-122	31-80
Att-comp-net	30-16-161	33-23-280
Times thrown-yds lost	4-21	4-32
Int-Total TDs	2-1	1-4
Punts - avg	5-43.6	5-42.8
Penalties-yards	9-74	9-85
Fumbles-lost	3-2	0-0
Time of possession	22:51	37:09

RUSHING

BEARS – J.Howard 15-100; J.Langford 2-16; J.Cutler 1-7; K.Carey 2-(-1).

BUCCANEERS – P.Barber 12-38; D.Martin 16-33, 1 TD; M.James 2-7; A.Humphries 1-2.

RECEIVING

BEARS – A.Jeffery 4-47; Z.Miller 4-32; J.Langford 4-10; C.Meredith 1-50, 1 TD; E.Royal 1-24; K.Carey 1-16; P.Laskie 1-3

BUCCANEERS – C.Brate 7-84, 1 TD; A.Humphries 5-46; M.Evans 4-66; C.Shorts 2-38; F.Martino 1-43, 1 TD; D.Martin 1-13; L.Stocker 1-11; B.Myers 1-6; M.James 1-5.

PASSING

BEARS - J.Cutler 30-16-182, 1 TD.

BUCCANEERS - J.Winston 33-23-312, 2 TDs.

PUNT RETURNS

BEARS – E.Royal 2-(-3).

BUCCANEERS - A.Humphries 1-5.

KICKOFF RETURNS

BEARS - D.Thompson 3-54.

BUCCANEERS - R.Smith 1-22; A.Humphries 1-9.

INTERCEPTIONS

BEARS - H.Jones-Quartey 1-0.

BUCCANEERS - C.Conte 1-20, 1 TD; B.Grimes 1-1.

SACKS

BEARS – L.Floyd 1.5-9; E.Goldman 1-6; P.McPhee 1-15; W.Young 0.5-2.

BUCCANEERS – A.Ayers 1.5-6.5; N.Spence 1-6; C.McDonald 1-5; G.McCoy 0.5-3.5.



REGULAR SEASON GAME #10 at NEW YORK GIANTS

New York Giants 22, Chicago 16 Sunday, November 20, 2016 -- MetLife Stadium

EAST RUTHERFORD, N.J. - What started off with great promise turned into another disastrous day for the Bears Sunday at windy MetLife Stadium.

After generating two touchdowns and a field goal on their first three possessions to take a 16-6 lead, the Bears were outscored 16-0 over the game's final 33:33 in a frustrating 22-16 loss to the Giants.

Already decimated by injuries heading into the game, the snake-bitten Bears lost tight end Zach Miller with a broken right foot as well as outside linebacker Leonard Floyd (neck), left quard Josh Sitton (ankle), cornerback Cre'Von LeBlanc (concussion) and linebacker Christian Jones (back).

The scariest injury was to Floyd, who was carted off the field on a backboard and taken to a local hospital after crashing helmet-first into the side of teammate Akiem Hicks while trying to make a tackle on a running play.

Fortunately, Floyd was later released from the hospital in time to fly home with the Bears, which was clearly the best news of the day.

The Bears started Sunday's game with a bang, scoring points on three straight possessions for the first time since last year's season finale against the Lions.

The offense opened with a nine-play, 76-yard drive capped by Jay Cutler's 19-yard touchdown pass to Miller. Cutler was 3-of-3 for 45 yards on the possession. Connor Barth pushed the extra point attempt wide right, but the Bears led 6-0.

The Giants answered as Rashad Jennings scored on a two-yard run up the middle one play after Sterling Shepard turned a short pass from Eli Manning into a 15-yard gain on fourth-andtwo. Robbie Gould's extra point attempt hit the left upright, keeping the score tied 6-6.

Cutler and Miller connected again for a 34-yard completion down the seam on third-and-nine, setting up Barth's 40-yard field goal that gave the Bears a 9-6 lead late in the first guarter. Miller suffered a foot injury late in the first half and exited after catching three passes for 61 yards.

Jeremy Langford capped an eight-play, 79-yard drive with a 1-yard touchdown run, giving the Bears a 16-6 lead. The TD was set up by Jordan Howard's 27-yard run to the Giants' 7.

But New York scored the final 16 points to win its fifth straight and improve to 7-3. After Gould's 46-yard field goal late in the first half closed the gap to 16-9, Manning threw TD passes of 9 yards to Will Tye and 15 yards to Shepard on the Giants' first two possessions of the second

Tye beat Adrian Amos to tie the game 16-16 before a mix-up between Demonte Hurst and Deon Bush left Shepard wide open. Gould followed by missing his second extra point try of the game.

After allowing the two touchdowns, the Bears defense buckled down, forcing the Giants to punt on five straight possessions while limiting them to only two first downs. Pat O'Donnell did his part, booming punts of 54 and 67 yards that pinned the Giants deep in their own territory.

Unfortunately, the Bears offense couldn't take advantage of numerous chances, going threeand-out on five of six possessions to start the second half. The unit's final opportunity came after taking possession at the Chicago 30 with 3:00 left in the game.

Cutler hit Marquess Wilson down the sideline on the first play for a 35-yard gain to the Giants' 43 and later connected with **Joshua Bellamy** for 23 yards on second-and-20 to the 30.

But that's as far as the Bears would get. Cutler was sacked for a 14-yard loss, Cameron Meredith was flagged for an illegal shift and Cutler's underthrown pass intended for Wilson on second-and-29 was intercepted by Landon Collins at the 21 with 1:11 remaining.

With the loss, the Bears fell to 2-8 for the first time since 2002 and 0-6 on the road for the first time since 2003. They are scheduled to play four of their next five games at Soldier Field, beginning next Sunday when they host the Titans.

BOX SCORE

Giants 22, Bears 16 MetLife Stadium (78,898)

Sunday, November 20, 2016

CHICAGO Λ 0 9 7 16 NEW YORK GIANTS 6 3 13 0 22

BEARS - Z.Miller 19 yd. pass from J.Cutler (kick failed, wr) (9-76, 5:14). GIANTS - R.Jennings 2 yd. run (kick failed, hlu) (11-78, 5:42). BEARS - C.Barth 40 yd. FG (7-39, 3:40). BEARS - J.Langford 1 yd. run (C.Barth kick) (8-79, 4:35). GI-ANTS - R.Gould 46 yd. FG (14-57, 5:02). GIANTS - W.Tye 9 vd. pass from E.Manning (R.Gould kick) (9-56, 3:56). GIANTS - S.Shepard 15 yd. pass from E.Manning (kick failed, wl) (7-79, 3:15).

	BEARS	GIANTS
First downs	17	19
Total net yards	315	329
Rushes-yards	25-93	29-102
Att-comp-net	30-17-222	36-21-227
Times thrown-yds lost	4-30	0-0
Int-Total TDs	1-2	0-3
Punts - avg	6-48.2	6-44.5
Penalties-yards	5-40	4-35
Fumbles-lost	2-0	2-0
Time of possession	30:29	29:31

RUSHING

BEARS - J.Howard 17-77; J.Langford 6-8, 1 TD; P.Lasike (1-5); J.Cutler 1-3.

GIANTS - R.Jennings 21-85, 1 TD; P.Perkins 4-16; E.Manning 4-1.

RECEIVING

BEARS - C.Meredith 4-49; Z.Miller 3-61, 1 TD; J.Langford 3-30; J.Bellamy 2-32; E.Royal 2-13; M.Wilson 1-35; J.Howard 1-22; D.Thompson 1-10.

GIANTS - S.Shepard 5-50, 1 TD; O.Beckham 5-46; R.Jennings 5-44; P.Perkins 2-19; W.Tye 2-12, 1 TD; V.Cruz 1-48; R.Lewis 1-8.

PASSING

BEARS - J.Cutler 30-17-252, 1 TD, 1 INT. GIANTS - E.Manning 36-21-227, 2 TDs.

PUNT RETURNS

BEARS - E.Royal 3-12. GIANTS - D.Harris 3-14.

KICKOFF RETURNS

BEARS - D.Thompson 4-116.

GIANTS - D.Harris 3-85.

INTERCEPTIONS

SACKS

BEARS - None GIANTS - L.Collins 1-3.

BEARS - None.

GIANTS - J.Pierre-Paul 2.5-19; O.Vernon 1-8; J.Hankins 0.5 - 3



REGULAR SEASON GAME #11 vs. TENNESSEE

Tennessee 27, Chicago 21 Sunday, November 27, 2016 -- Soldier Field

The Bears were on the cusp of completing the greatest fourth-quarter comeback in their 96-year history Sunday against the Titans. But they dropped the ball, literally and figuratively.

Making his first NFL start, Matt Barkley rebounded from two red-zone interceptions to throw his second and third touchdown passes of the game in the final 8:23 as the Bears trimmed Tennessee's lead from 27-7 to 27-21 with 3:06 to play.

After the defense forced a punt, Barkley completed passes of 14, 21 and 23 yards to Marquess Wilson, enabling the Bears to reach the Titans' 7 with :47 remaining.

On first-and-goal, a wide open Joshua Bellamy dropped a sure touchdown pass from Barkley in the end zone. After two incompletions, a sliding Deonte Thompson dropped a well-thrown Barkley pass in the back of the end zone on fourth-and-goal with :29 to play, enabling the Titans to escape with a 27-21 victory at Soldier Field.

Though the pass to Bellamy was much easier to catch than the one to Thompson—who had a defender draped on his back—both receivers later conceded that they should have made the plays. Bears receivers combined to drop 8-10 passes in the game, with Wilson, receiver Cameron Meredith and running back Jordan Howard also contributing to that

Subbing for the injured Jay Cutler, Barkley completed 28 of 54 passes for 316 yards with three TDs, two interceptions and a 72.8 passer rating. Without all the drops, Barkley's stats obviously would have been much better—and the Bears probably would have erased a 20-point deficit in the fourth quarter to win a game for the first time ever.

Barkley was sharp early, throwing a 7-yard touchdown pass to tight end Daniel Brown to give the Bears a 7-0 lead on their second possession of the game. It was Barkley's first NFL TD pass and Brown's first NFL TD reception. The Bears were 3-of-3 on third down on the drive with Barkley completing 3-of-3 passes for 48 yards, including the TD.

The Titans (6-6) then stormed back, scoring on five of six possessions to take a commanding 27-7 lead early in the fourth quarter. Derrick Henry had an 11-yard TD run late in the first quarter, and Marcus Mariota threw second-quarter touchdown passes of 4 yards to Delanie Walker and 29 yards to Rishard Matthews to give Tennessee a 21-7 halftime lead.

The Bears opened the second half by recovering a surprise onside kick. Connor Barth's kick caromed off Titans linebacker Nate Palmer and was covered by Adrian Amos at the Chicago 43.

The Bears reached the Tennessee 5. But on third-and-goal, Barkley's ill-advised pass intended for Meredith was intercepted by safety Da'Norris Searcy in the end zone. Barkley had also been picked off by linebacker Wesley Woodyard inside the Titans' 20 in the first

Ryan Succop's field goals of 19 and 31 yards widened the margin to 27-7 before Barkley heated up. The Bears quarterback capped drives of 75 and 69 yards with TD passes of 8 yards to Wilson and 6 yards to Thompson, respectively, to draw the Bears to within 27-21.

But they failed to make one more play they needed in the final seconds to avoid falling to 2-9, their worst 11-game start since they were 1-10 in 1997.

BOX SCORE

Titans 27, Bears 21 Soldier Field (59,494)

Sunday, November 27, 2016

TENNESSEE 14 3 3 27 CHICAGO 7 0 0 21

BEARS - D.Brown 7 yd. pass from M.Barkley (C.Barth kick) (13-84, 5:47). TITANS - D.Henry 11 yd. run (R.Succop kick) (7-75, 4:23). TITANS - D.Walker 4 yd. pass from M.Mariota (R.Succop kick) (8-64, 5:00). TITANS - R.Matthews 29 yd. pass from M.Mariota (R.Succop kick) (5-65, 1:00). TITANS -R.Succop 19 yd. FG (11-79, 6:29). TITANS - R.Succop 31 yd. FG (7-35, 3:13). BEARS - M.Wilson 8 yd. pass from M.Barkley (C.Barth kick) (14-75, 5:22). BEARS - D.Thompson 6 yd. pass from M.Barkley (C.Barth kick) (13-69, 3:29).

	TITANS	BEARS
First downs	. 18	25
Total net yards	. 375	411
Rushes-yards	. 29-149	22-95
Att-comp-net	. 23-15-226	54-28-316
Times thrown-yds lost	. 0-0	0-0
Int-Total TDs	. 0-3	2-3
Punts - avg	. 4-44.3	4-45.5
Penalties-yards	. 6-118	7-48
Fumbles-lost	. 1-0	2-0
Time of possession	. 29:25	30:35

RUSHING

TITANS - D.Henry 8-60, 1 TD; M.Mariota 4-46; D.Murray

BEARS - J.Howard 18-84; K.Carey 1-6; J.Langford 1-5; M.Barkley 2-0.

RECEIVING

TITANS - D.Murray 5-41; R.Matthews 3-64, 1 TD; D.Walker 3-50, 1 TD; H.Douglas 2-60; T.Sharpe 2-11.

BEARS - M.Wilson 8-125, 1 TD; D.Thompson 5-44, 1 TD; J.Bellamy 4-41; J.Howard 3-43; D.Brown 3-24, 1 TD; C.Meredith 2-19; B.Braunecker 1-14; K.Carey 1-12; E.Royal 1-(-6).

PASSING

TITANS - M.Mariota 23-15-226, 2 TDs.

BEARS - M.Barkley 54-28-316, 3 TDs, 2 INTs.

PUNT RETURNS

TITANS - M.Mariani 1-8.

BEARS - E.Royal 1-4.

KICKOFF RETURNS

TITANS - K.Wright 2-28

BEARS - K.Carey 1-22; D.Thompson 1-17.

INTERCEPTIONS

TITANS - W. Woodyard 1-21; D. Searcy 1-0.

BEARS - None.

SACKS

TITANS - None.

BEARS - None.



REGULAR SEASON GAME #12 vs. SAN FRANCISCO

Chicago 26, San Francisco 6 Sunday, December 4, 2016 -- Soldier Field

The Bears trailed the 49ers 6-0 late in the first half Sunday at snowy Soldier Field when they handed the ball to **Jordan Howard** on back-to-back plays deep in their own territory.

After a pair of San Francisco timeouts, **Deonte Thompson** caught an eight-yard pass from **Matt Barkley** on third-and-six, resulting in a first down. The play wasn't only significant because it was the Bears' first completion of the game but because it sustained a key drive.

It also helped begin a stretch of three straight possessions that ended with Howard touchdown runs as the Bears scored the game's final 26 points in a 26-6 victory over the 49ers.

On a field that became increasingly slippery and sloppy because of snow that fell throughout the game, Howard rushed for 117 yards on 32 attempts, and his three TDs were a career high.

Barkley also performed well, completing 11 of 18 passes for 192 yards and a 97.5 passer rating. He heated up on the Bears' final drive of the first half, completing 4 of 5 passes for 64 yards. Prior to that possession, the offense had been limited to 55 yards on 18 plays.

The Bears defense shut down Colin Kaepernick, who was replaced by Blaine Gabbert early in the fourth quarter after completing just 1 of 5 passes for 4 yards while being sacked five times. San Francisco mustered only six net passing yards in the game, the fewest in franchise history.

The Bears defense did not allow a touchdown for the second time this season, holding the 49ers to 147 total yards and 10 first downs, including 39 yards and two first downs in the second half.

After a scoreless first quarter, special-teams blunders by the Bears enabled the 49ers to take a 6-0 lead on Phil Dawson field goals of 31 and 28 yards. The kicks came after **Pat O'Donnell** had a punt blocked deep in his own territory and Thompson lost a fumble on a kickoff.

Howard's TD runs of 1, 2 and 5 yards gave the Bears a 21-6 lead midway through the third quarter. After Connor Barth's 45-yard field goal, rookie outside linebacker **Leonard Floyd** closed the scoring by sacking Gabbert in the end zone for a safety with 1:55 to play.

With the win, the Bears (3-8) snapped a three-game losing streak while dealing the 49ers (1-11) their 11th straight defeat since a Week 1 win over the Rams.

BOX SCORE

Bears 26, 49ers 6 Soldier Field (59,782)

Soldier Field (59,782) Sunday, December 4, 2016

 SAN FRANCISCO
 0
 6
 0
 0
 6

 CHICAGO
 0
 7
 14
 5
 26

49ERS – P.Dawson 31 yd. FG (4-6, 2:12). **49ERS** – P.Dawson 28 yd. FG (9-27, 4:51). **BEARS** – J. Howard 1 yd. run (C.Barth kick) (8-81, 1:25). **BEARS** – J. Howard 2 yd. run (C.Barth kick) (10-75, 5:28). **BEARS** – J. Howard 5 yd. run (C.Barth kick) (4-7559 2:13). **BEARS** – C.Barth 45 yd. FG (7-37, 3:19). **BEARS** – B.Gabbert sacked in end zone by L.Floyd for a safety.

	49ERS	BEARS
First downs	10	19
Total net yards	147	326
Rushes-yards	34-141	40-142
Att-comp-net	15-5-6	18-11-184
Times thrown-yds lost	6-33	1-8
Int-Total TDs	0-0	0-3
Punts - avg	8-38.5	6-38.8
Penalties-yards	11-106	5-40
Fumbles-lost	1-0	2-1
Time of possession	28:42	31:18

RUSHING

49ERS – C.Hyde 20-92; C.Kaepernick 6-20; S.Draughn 5-20; D.Harris 2-8; B.Gabbert 1-1.

BEARS – J.Howard 32-117, 3 TDs; J.Bellamy 1-12; K.Carey 2-8; M.Barkley 4-3; J.Langford 1-2.

RECEIVING

49ERS – V.McDonald 2-9; J.Kerley 1-18; C.Hyde 1-6; C.Harper 1-6.

BEARS – J.Bellamy 4-93; C.Meredith 3-67; D.Thompson (2-19); D.Brown (2-13).

PASSING

49ERS – B.Gabbert 10-4-35; C.Kaepernick 5-1-4.

BEARS – M.Barkley 18-11-192.

PUNT RETURNS

49ERS - D.Johnson 1-25.

BEARS - B.Callahan 1-3.

KICKOFF RETURNS

49ERS – J.Sheperd 3-57.

BEARS - D.Thompson 1-28; P.Lasike 1-5; B.Callahan 1-0.

INTERCEPTIONS

49ERS - None.

BEARS - None.

SACKS

49ERS - A. Brooks 1-8.

BEARS – L.Floyd 2-8; A.Hicks 2-7; W.Young 1-13; E.Goldman 1-5.



REGULAR SEASON GAME #13 at DETROIT

Detroit 20, Chicago 17 Sunday, December 11, 2016 -- Soldier Field

DETROIT – The Bears rallied once Sunday at Ford Field, but they were unable to complete a second comeback with the game on the line in the final seconds.

The Lions escaped with a 20-17 victory when **Joshua Bellamy** failed to hang onto **Matt Barkley**'s pass over the middle on fourth-and-11 from the Detroit 44 with :13 to play. It appeared that the ball hit Bellamy's right shoulder while his left arm was tangled with cornerback Darius Slay.

The Bears seemingly were in position to at least tie the game when they marched to the Lions' 43 with :58 remaining. But killer holding penalties on back-to-back plays against left tackle **Charles Leno Jr.** and right guard **Ted Larsen** wiped out clutch Barkley completions of 27 yards to **Cameron Meredith** to the 16 and 23 yards to **Daniel Braverman** to the 30.

The Bears earlier had turned a 13-3 deficit into a 17-13 lead. Barkley's 31-yard touchdown pass to Meredith down the right sideline made it 13-10 midway through the third quarter. **Cre'Von LeBlanc** then stepped in front of Anquan Boldin along the sideline to intercept Matthew Stafford's pass and return it 24 yards for a TD with 7:07 left in the fourth quarter.

The Lions responded immediately, however, as Stafford capped a seven-play, 76-yard drive with a 7-yard TD run up the middle, giving Detroit a 20-17 lead with 3:17 to go.

With the loss, the Bears (3-10) failed to win back-to-back games for the first time since last November and fell to 0-7 on the road for the first time since 1974.

In his third straight start, Barkley completed 20 of 32 passes for 212 yards with one TD, no interceptions and a 92.2 passer rating. **Jordan Howard** rushed for 86 yards on 21 carries. Meredith had six receptions for 72 yards and tight end **Daniel Brown** added six catches for 42 yards.

The Bears took a 3-0 lead on **Connor Barth**'s 38-yard field goal on their first possession of the game. The kick was set up by Howard's 28-yard run. The Bears reached the Detroit 10 before back-to-back penalties for a false start and delay of game derailed their drive.

The Lions later scored on three straight possessions to take a 13-3 lead. Matt Prater's 29-yard field goal tied it 3-3 with 4:17 left in the second quarter after **Bryce Callahan** broke up a third-down pass intended for Golden Tate.

The Lions took a 10-3 lead on Stafford's 16-yard touchdown pass to Boldin with :19 remaining in the half. Boldin was open after **Harold Jones-Quartey** fell down in coverage. Detroit later widened the margin to 13-3 on Prater's 54-yard field goal midway through the third quarter.

The Lions were in position to extend their lead, but **Demontre Hurst** intercepted a Stafford pass in the end zone that bounced off Tate early in the fourth quarter. It was the first takeaway by the Bears in four games since a Jones-Quartey interception Nov. 13 in Tampa. LeBlanc followed on Detroit's next possession with his pick six.

BOX SCORE

Lions 20, Bears 17 Ford Field (61,726)

Ford Field (61,726) Sunday, December 11, 2016

CHICAGO	3	0	7	7	17
DETROIT	0	10	3	7	20

BEARS – C.Barth 38 yd. FG (12-60, 7:17). LIONS – M.Prater 29 yd. FG (12-74, 6:58). LIONS – A.Boldin 16 yd. pass from M.Stafford (M.Prater kick) (10-81, 2:07). LIONS – M.Prater 54 yd. FG (10-44, 6:04). BEARS – C.Meredith 31 yd. pass from M.Barkley (C.Barth kick) (4-75, 2:16). BEARS – C.LeBlanc 24 yd. interception return (C.Barth kick). LIONS – M.Stafford 7 yd. run (M.Prater kick) (7-76, 3:50).

	BEARS	LIONS
First downs	. 16	25
Total net yards	. 296	323
Rushes-yards	. 17-92	28-114
Att-comp-net	. 32-20-204	35-21-209
Times thrown-yds lost	. 1-8	3-14
Int-Total TDs	. 0-2	2-2
Punts - avg	. 4-47.0	2-51.0
Penalties-yards	. 11-139	7-55
Fumbles-lost	. 0-0	0-0
Time of possession	. 25:43	34:17

RUSHING

BEARS – J.Howard 13-86; J.Langford 3-4; K.Carey 1-2. **LIONS** – D.Washington 16-64; Z.Zenner 7-36; M.Stafford 4-15, 1 TD; G.Tate 1-(-1).

RECEIVING

BEARS – C.Meredith 6-72, 1 TD; D.Brown 6-42; J.Bellamy 3-45; D.Thompson 2-28; J.Howard 2-24; J.Langford 1-1. LIONS – G.Tate 6-58; M.Jones 4-67; E.Ebron 4-32; A.Boldin 3-49, 1 TD; Z.Zenner 2-9; D.Washington 1-10; J.Bell 1-(-2).

PASSING

BEARS – M.Barkley 32-20-212, 1 TD. **LIONS –** M.Stafford 35-21-223, 1 TD, 2 INTs.

PUNT RETURNS

BEARS – None. **LIONS –** A.Roberts 1-7.

KICKOFF RETURNS

BEARS – D.Thompson 2-44. **LIONS** – A.Roberts 2-49.

INTERCEPTIONS

BEARS – C.LeBlanc 1-24; D.Hurst 1-0. **LIONS –** None.

SACKS

BEARS – N.Kwiatkoski 1-0; A.Hicks 1-11; M. Unrein 1-3. **LIONS –** K.Hyder 1-8.



REGULAR SEASON GAME #14 vs. GREEN BAY

Green Bay 30, Chicago 27 Sunday, December 18, 2016 -- Soldier Field

The inability to finish games—a problem that has plagued the Bears all season—reared its ugly head again Sunday in an excruciating 30-27 loss to the Packers at Soldier Field.

After rallying from a 27-10 fourth-quarter deficit to forge a 27-27 with 1:19 to play, the Bears inexplicably allowed Aaron Rodgers to heave a 60-yard bomb to Jordy Nelson in the waning seconds, setting up Mason Crosby's winning 32-yard field goal as time expired.

Nelson slipped past undrafted rookie cornerback Cre'Von LeBlanc on the play. The long completion was reminiscent of Rodgers' 48-yard touchdown pass to Randall Cobb on fourth-and-eight with :38 remaining in the 2013 winner-take-all season finale at Soldier Field.

The long pass ruined a furious comeback by the Bears, who scored on three straight possessions to erase a 17-point deficit. Touchdowns on Matt Barkley's 8-yard pass to Alshon **Jeffery** early in the fourth quarter and **Jordan Howard**'s 9-yard run with 7:34 to go closed the gap to 27-24.

After an inspired Bears defense forced a second straight three-and-out, the offense marched to the Green Bay 3. But a holding penalty on tight end Logan Paulsen stalled the drive and the Bears settled for Connor Barth's game-tying 32-yard field goal with 1:19 remaining.

The Bears' comeback came after the Packers had scored 20 unanswered points to turn a 10-7 deficit into a 27-10 lead. Barkley committed turnovers on four straight possessions, beginning with an interception on a Hail Mary pass on the final play of the first half.

Barkley opened the second half by losing a fumble on a strip/sack by Julius Peppers and then was intercepted twice by safety Ha Ha Clinton-Dix on overthrown passes over the middle. Green Bay converted the three third-quarter takeaways into two touchdowns and a field goal.

Barkley had an up-and-down game in his fourth straight start, completing 30 of 43 passes for a career-high 362 yards with two TDs, three interceptions and an 81.7 passer rating.

Rodgers connected on 19 of 31 passes for 252 yards and an 87.0 rating. After throwing for 17 TDs with just one interception in his previous seven games against the Bears, he was held out of the end zone Sunday—though Davante Adams dropped two sure touchdown passes. Rodgers has now won 12 of the last 13 games he's started and finished against the Bears.

The Bears defense instead was gashed on the ground, allowing 226 yards and three touchdowns on 23 rushes to a Packers team that was missing its top two running backs, Eddie Lacy and James Starks. Converted receiver Ty Montgomery ran for 162 yards and two TDs on 16 attempts, while Christine Michael added 45 yards and one TD on four carries.

In his return from a four-game suspension, Jeffery caught six passes for 89 yards and one TD. Two of his fellow receivers posted 100-yard games, with Cameron Meredith catching nine passes for 104 yards and **Deonte Thompson** producing eight receptions for 110 vards.

The temperature at kickoff Sunday was a frosty 11 degrees, but it wasn't as frigid as some weather reports had predicted.

Despite generating a season high in points, the Bears fell to 3-11.

BOX SCORE

Packers 30, Bears 27 Soldier Field (61,137)

Sunday, December 18, 2016

GREEN BAY 3 17 3 30 CHICAGO 0 10 0 27

PACKERS - T.Montgomery 4 yd. run (M.Crosby kick) (9-73, 5:03). BEARS - C.Barth 26 yd. FG (10-64, 5:12). BEARS - J.Bellamy 10 yd. pass from M.Barkley (C.Barth kick) (4-55, 2:08). PACKERS - M.Crosby 34 yd. FG (9-69, 1:44). PACKERS - M.Crosby 18 yd. FG (6-16, 3:43). PACKERS -T.Montgomery 3 yd. run (M.Crosby kick) (7-58, 4:35). PACK-ERS - C.Michael 42 yd. run (M.Crosby kick) (2-45, 0:52). BEARS - A.Jeffery 8 yd. pass from M.Barkley (C.Barth kick) (6-75, 2:36). BEARS - J. Howard 9 yd. run (C. Barth kick) (9-78, 3:37). BEARS - C.Barth 22 yd. FG (14-75, 4:23). PACKERS -M.Crosby 32 yd. FG (5-59, 1:19).

	PACKERS	BEARS
First downs	. 20	29
Total net yards	. 451	449
Rushes-yards	. 23-226	19-95
Att-comp-net	. 31-19-225	43-30-354
Times thrown-yds lost	. 4-27	1-8
Int-Total TDs	. 0-3	3-3
Punts - avg	. 4-42.0	2-44.0
Penalties-yards	. 8-64	6-40
Fumbles-lost	. 0-0	1-1
Time of possession	. 32:47	27:13

RUSHING

PACKERS - T.Montgomery 16-162, 2 TDs; C.Michael 4-45, 1 TD: A.Rodgers 3-19.

BEARS - J.Howard 17-90, 1 TD; J.Langford 1-4; K.Carey 1-1.

RECEIVING

PACKERS - J.Nelson 7-124; J.Cook 6-85; D.Adams 2-25; T.Montgomery 2-1; R.Rodgers 1-10; G.Allison 1-7. BEARS - C.Meredith 9-104; D.Thompson 8-110; A.Jeffery 6-89, 1 TD; J.Howard 4-23; J.Langford 1-18; J.Bellamy 1-10, 1 TD; D.Brown 1-8.

PASSING

PACKERS -A.Rodgers 31-19-252.

BEARS - M.Barkley 43-30-362, 2 TDs, 3 INTs.

PUNT RETURNS

PACKERS - M.Hvde 1-2.

BEARS - C.LeBlanc 2-17.

KICKOFF RETURNS

PACKERS - T.Montgomery 4-57; J.Janis 1-21. BEARS - D.Thompson 4-87.

INTERCEPTIONS

PACKERS - H.Clinton-Dix 2-43; M.Hyde 1-0. BEARS - None.

SACKS

PACKERS - J. Peppers 1-8.

BEARS - P.McPhee 2-16; D.Hurst 1-11; C.Wilson 1-0.



REGULAR SEASON GAME #15 vs. WASHINGTON

Washington 41, Chicago 21 Sunday, December 24, 2016 -- Soldier Field

The inability to contain Redskins quarterback Kirk Cousins or protect the ball led to another disappointing loss for the Bears in their home finale Saturday at Soldier Field.

Operating the NFL's No. 3-ranked offense, Cousins threw for 270 yards with one touchdown and a 104.1 passer rating and ran for two more TDs in leading Washington to a 41-21 win.

The Bears (3-12) allowed the Redskins (8-6-1) to score on five straight possessions and seven of 10 drives overall excluding a kneel-down at the end of the first half. The 41 points the Bears allowed were their most since a 48-23 loss to the Cardinals Sept. 20, 2015.

Matt Barkley threw interceptions on the Bears' first four possessions of the second half and five picks overall. The Redskins converted the takeaways into 13 points. It was the most interceptions by a Bears quarterback since Jay Cutler threw five Nov. 12, 2009 in a 10-6 loss in San Francisco.

The Bears dropped to 3-12 for the first time since the NFL expanded to 16-games in 1978. Their worst finish since that point has been 4-12 in 1997, 1998 and 2002, but in all three of those seasons they were 4-11 before dropping their final game.

Barkley passed for 323 yards and two touchdowns but gave the Bears no chance to win with his picks. He has now thrown eight interceptions in back-to-back losses to the Packers and Redskins, one more than the Bears defense has generated all season. In their last two games, the Bears are minus-nine in turnover ratio with no takeaways and nine giveaways.

Jordan Howard rushed for 119 yards on 18 carries. Cameron Meredith caught nine passes for 135 yards and one touchdown and Alshon Jeffery had five receptions for 92 yards.

After allowing 226 yards rushing six days earlier to the Packers, the Bears permitted 208 yards on the ground to the Redskins. Mack Brown gained 82 yards on eight carries including a 61-yard TD in the game's final minute and Robert Kelley added 76 yards on 19 attempts.

The Bears defense did not permit a rush of more than 30 yards in the first 13 games of the season but has yielded runs of 61, 61, 42 and 36 yards in the last two contests.

Chris Thompson's 7-vard touchdown run up the middle gave the Redskins a 7-0 lead midway through the first quarter.

The Bears answered, marching to the Washington 4 behind Barkley completions of 18 yards to Deonte Thompson and Jeffery and Howard's 23-yard run. But after two incompletions, Connor Barth's 22-yard field goal attempt was deflected by Preston Smith.

The Redskins scored a touchdown and field goal on their next two possessions to increase their lead to 17-7. Washington beat an all-out Bears blitz with a perfectly-executed screen pass that Thompson turned into a 17-yard TD, and Dustin Hopkins followed with a 29-yard field goal.

The kick came after Barkley's deep pass on a post pattern to Joshua Bellamy into triple coverage was intercepted by Bashaud Breeland at the Redskins' 1-yard line.

The Bears closed the gap to 17-7 on Jeremy Langford's 1-yard TD run with 6:20 left in the half. The touchdown was set up by Meredith's 32-yard catch and run to the Washington 1.

The Redskins scored on their fourth straight possession, taking a 24-7 lead as Cousins capped a nine-play, 91-yard drive with a 9-yard TD dash around right end, beating Pernell McPhee.

The Bears answered quickly as Jeffery outleaped Josh Norman for a 37-yard reception, setting up Barkley's 21-yard TD pass to Meredith in the right corner of the end zone, cutting the deficit to 24-14 with :34 remaining in the first half.

But Barkley followed by throwing interceptions on the Bears' first four drives of the second half, killing any chance they had to rally.

BOX SCORE

Redskins 41, Bears 21 Soldier Field (57,953)

Sunday, December 24, 2016

WASHINGTON 10 7 14 10 41 CHICAGO 0 14 0 21

REDSKINS - C.Thompson 7 yd. run (D.Hopkins kick) (8-65, 3:35). REDSKINS - C.Thompson 17 yd. pass from K.Cousins (D.Hopkins kick) (5-80, 2:25). **REDSKINS** - D.Hopkins 29 yd. FG (9-88, 4:40). BEARS - J.Langford 1 yd. run (C.Barth kick) (8-75, 3:47). REDSKINS - K.Cousins 9 yd. run (D.Hopkins kick) (9-91, 4:39). **BEARS** - C.Meredith 21 yd. pass from M.Barkley (C.Barth kick) (4-75, 1:07). REDSKINS - K.Cousins 9 yd. run (D.Hopkins kick) (13-55, 6:37). **REDSKINS** - D.Hopkins 20 yd. FG (4-8, 1:43). BEARS - D.Thompson 3 yd. pass from M.Barkley (C.Barth kick) (11-85, 5:05). REDSKINS - M.Brown 61 yd. run (D.Hopkins kick) (3-67, 0:24).

	REDSKINS	BEARS
First downs	. 21	31
Total net yards	. 478	458
Rushes-yards	. 35-208	26-140
Att-comp-net	. 29-18-270	40-24-323
Times thrown-yds lost	. 0-0	1-5
Int-Total TDs	. 0-5	5-3
Punts - avg	. 2-41.5	1-51.0
Penalties-yards	. 7-73	4-52
Fumbles-lost	. 0-0	0-0
Time of possession	. 32:35	27:25

RUSHING

REDSKINS - M.Brown 8-82, 1 TD; R.Kelley 19-76; K.Cousins 5-30, 2 TDs; C.Thompson 3-20, 1 TD.

BEARS - J.Howard 18-119; J.Langford 7-19, 1 TD; C.Prosinski 1-2.

RECEIVING

REDSKINS - D.Jackson 5-114; P.Garcon 4-94; R.Grant 3-25; R.Kelley 2-6; C.Thompson 1-17, 1 TD; V.Davis 1-13; J.Crowder 1-3; M.Brown 1-(-2).

BEARS - C.Meredith 9-135, 1 TD; A.Jeffery 5-92; D.Thompson 3-34, 1 TD; D.Brown 2-19; B.Braunecker 2-19; J.Bellamy 1-11; J.Howard 1-9; J.Langford 1-4.

PASSING

REDSKINS - 29-18-270, 1 TD.

BEARS - M.Barkley 40-24-323, 2 TDs, 5 INTs.

PUNT RETURNS

REDSKINS - None. BEARS - B.Addison 1-3.

KICKOFF RETURNS

REDSKINS - B.Breeland 1-18.

BEARS - D.Thompson 2-47; B.Addison 1-18.

INTERCEPTIONS

REDSKINS - J.Norman 2-37; B.Breeland 2-6; W.Blackmon 1-79.

BEARS - None.

SACKS

REDSKINS - P.Smith 1-5. BEARS - None.

National Football League Game Summary

NFL Copyright © 2016 by The National Football League. All rights reserved. This summary and play-by-play is for the express purpose of assisting media in their coverage of the game; any other use of this material is prohibited without the written permission of the National Football League. Updated: 12/25/2016 Start Time: 12:00 PM CST Date: Saturday, 12/24/2016 **Washington Redskins at Chicago Bears** at Soldier Field, Chicago, IL Game Day Weather -Temp: 37° F (2.8° C) Humidity: 79%, Wind: WSW 1 mph Game Weather: Cloudy, steady temps Played Outdoor on Turf: Grass Wind Chill: 37 Officials Referee: Allen, Brad () Umpire: Bryan, Fred (11) Head Linesman: Mello, Jim () Line Judge: Symonette, Thomas () Side Judge: Meslow, David () Field Judge: Hill, Tom () Back Judge: Paganelli, Dino (105) Replay Official: Lapetina, Jim () Lineups **Washington Redskins Chicago Bears** Offense Offense Defense Defense WR 88 P.Garcon LDE 99 R.Jean Francois WR 17 A.Jefferv DE 96 A.Hicks LT 71 T.Williams 90 E.Hood 82 L.Paulsen DF 98 M.Unrein 77 S.Lauvao RDE 92 C.Baker 70 B.Massie 94 L.Floyd C 61 S.Long SLB 94 P.Smith 62 T.Larsen ILB 44 N.Kwiatkoski 75 B.Scherff MLB 51 W.Compton 65 C.Whitehair 50 J.Freeman RT 76 M.Moses 54 M.Foster 71 J.Sitton OLB 97 W.Young MLB LG TE 85 V.Davis WLB 91 R.Kerrigan LT 72 C.Leno CB 21 T.Porter 38 A.Amos WR 80 J.Crowder CB 26 B.Breeland QB 12 M.Barkley S WR 11 D.Jackson CB 24 J.Norman RB 24 J.Howard 3CB 37 B.Callahan QB 8 K.Cousins SS 39 D.Whitner WR 81 C.Meredith CB 35 J.Banks RB 32 R.Kelley FS 29 D.Ihenacho TE 84 B.Braunecker S 26 D.Bush **Substitutions Substitutions** K 3 D.Hopkins, P 5 T.Way, WR 13 M.Harris, WR 14 R.Grant, CB 20 G.Toler, S K 4 C.Barth, WR 11 J.Bellamy, WR 14 D.Thompson, P 16 P.O'Donnell, DB 27 22 D.Everett, RB 25 C.Thompson, RB 34 M.Brown, DB 35 D.Phillips, CB 38 S.McManis, DB 29 H.Jones-Quartey, DB 30 D.Hurst, DB 31 C.Prosinski, DB 32 K.Fuller, S 41 W.Blackmon, OLB 48 L.Trail, LB 50 M.Spaight, LB 52 T.Garvin, C D.Hall, RB 33 J.Langford, RB 45 B.Addison, LS 48 P.Scales, LB 49 S.Acho, LB 56 J.Sullivan, LS 57 N.Sundberg, LB 59 Z.Vigil, DL 73 C.Jenkins, G 74 52 C.Jones, LB 53 J.Timu, OL 60 C.Edison, T 68 M.McCants, DL 69 C.Wilson, A.Kouandjio, T 79 T.Nsekhe, TE 89 D.Carrier, LB/DE 93 T.Murphy, DE 98 DL 74 J.Bullard, TE 80 M.Pruitt, TE 85 D.Brown, DL 90 C.Washington, LB 92 M.Ioannidis P.McPhee Did Not Play -Did Not Play —

Dia not hay	Dia Noti iay
QB 16 C.McCoy	QB 9 D.Fales
Not Active	Not Active
QB 2 N.Sudfeld, RB 31 M.Jones, S 36 S.Cravens, CB 47 Q.Dunbar, OL 60 V.Painter, G 78 K.Lichtensteiger, TE 86 J.Reed	DB 22 C.LeBlanc, RB 25 K.Carey, DB 36 D.Houston-Carson, FB 47 P.Lasike, LB 58 J.Anderson, OL 64 E.Kush, WR 83 D.Braverman

Field Goals (made () & missed)											
D.Hopkins	(29) (20)	C.Barth			22B						
		1	2	3	4	ОТ	Total				
VISITOR:	Washington Redskins	14	10	7	10	0	41				
HOME:	Chicago Bears	0	14	0	7	0	21				

Scoring Plays

Team	Qtr	Time	Play Description (Extra Point) (Drive Info)	Visitor	Home
Redskins	1	7:43	C.Thompson 7 yd. run (D.Hopkins kick) (8-65, 3:35)	7	0
Redskins	1	0:57	C.Thompson 17 yd. pass from K.Cousins (D.Hopkins kick) (5-80, 2:25)	14	0
Redskins	2	10:07	D.Hopkins 29 yd. Field Goal (9-88, 4:40)	17	0
Bears	2	6:20	J.Langford 1 yd. run (C.Barth kick) (8-75, 3:47)	17	7
Redskins	2	1:41	K.Cousins 9 yd. run (D.Hopkins kick) (9-91, 4:39)	24	7
Bears	2	0:34	C.Meredith 21 yd. pass from M.Barkley (C.Barth kick) (4-75, 1:07)	24	14
Redskins	3	3:05	K.Cousins 1 yd. run (D.Hopkins kick) (13-55, 6:37)	31	14
Redskins	4	12:53	D.Hopkins 20 yd. Field Goal (4-8, 1:43)	34	14
Bears	4	1:21	D.Thompson 3 yd. pass from M.Barkley (C.Barth kick) (11-85, 5:05)	34	21

National Football League Game Summary

NFL Copyright © 2016 by The National Football League. All rights reserved. This summary and play-by-play is for the express purpose of assisting media in their coverage of the game; any other use of this material is prohibited without the written permission of the National Football League.

Updated: 12/25/2016

Redskins 4 0:57 M.Brown 61 yd. run (D.Hopkins kick) (3-67, 0:24) 41 21

Paid Attendance: 57,953 Time: 3:10

Washington Redskins vs Chicago Bears 12/24/2016 at Soldier Field

Final Individual Statistics

Washington Redskins			Chicago Bears														
RUSHING			ATT	YDS	AVG	LG	TD	RUSH	IING				ATT	YDS	AVG	LG	TD
M.Brown			8	82	10.3	61	1	J.How	ard				18	119	6.6	23	0
R.Kelley			19	76	4.0	15	0	J.Lang	gford				7	19	2.7	5	1
K.Cousins			5	30	6.0	13	2	C.Pros	sinski				1	2	2.0	2	0
C.Thompson			3	20	6.7	9	1										
Total			35	208	5.9	61	4	Total					26	140	5.4	23	1
PASSING	ATT	СМР	YDS	SK/YD	TD L	G IN	RT	PASS	ING		ATT	СМР	YDS	SK/YD	TD I	.G IN	RT
K.Cousins	29	18	270	0/0	1 5	57 0	104.1	M.Bar	kley		40	24	323	1/5	2	37 5	62.8
Total	29	18	270	0/0	1 5	57 0	104.1	Total			40	24	323	1/5	2	37 5	62.8
PASS RECEIVING		TAR	REC	YDS	AVG	LG	TD	PASS	RECE	IVING		TAR	REC	YDS	AVG	LG	TD
D.Jackson		7	5	114	22.8	57	0	C.Mer	edith			12	9	135	15.0	32	1
P.Garcon		5	4	94	23.5	46	0	A.Jeff	ery			10	5	92	18.4	37	0
R.Grant		4	3	25	8.3	16	0	D.Tho	mpson	1		4	3	34	11.3	18	1
R.Kelley		3	2	6	3.0	5	0	D.Brov	wn			4	2	19	9.5	10	0
C.Thompson		1	1	17	17.0	17	1	B.Brau	unecke	er		3	2	19	9.5	12	0
V.Davis		2	1	13	13.0	13	0	J.Bella	amy			2	1	11	11.0	11	0
J.Crowder		2	1	3	3.0	3	0	J.How	ard			3	1	9	9.0	9	0
M.Brown		1	1	-2	-2.0	-2	0	J.Lang	gford			2	1	4	4.0	4	0
M.Harris		1	0	0	0.0	0	0										
Total		26	18	270	15.0	57	1	Total				40	24	323	13.5	37	2
INTERCEPTIONS			NO	YDS	AVG	LG	TD	INTE	RCEP1	TIONS			NO	YDS	AVG	LG	TD
J.Norman			2	37	18.5	35	0										
B.Breeland			2	6	3.0	6	0										
W.Blackmon			1	79	79.0	79	0										
Total			5	122	24.4	79	0	Total					0	0	0	0	0
PUNTING	NO	YDS	AVG	NET	ТВ	IN20	LG	PUNT	ING		NO	YDS	AVG	NET	ТВ	IN20	LG
T.Way	2	83	41.5	40.0	0	2	49	P.O'Do	onnell		1	51	51.0	51.0	0	0	51
Total	2	83	41.5	40.0	0	2	49	Total			1	51	51.0	51.0	0	0	51
PUNT RETURNS		NO	YDS	AVG	FC	LG	TD	PUNT	RETU	JRNS		NO	YDS	AVG	FC	LG	TD
J.Crowder		0	0	0.0	1	0	0	B.Add	ison			1	3	3.0	0	3	0
								[OUT	OF BO	UNDS]		1	0	0.0	0	0	0
Total		0	0	0.0	1	0	0	Total				1	3	3.0	0	3	0
KICKOFF RETURNS	3	NO	YDS	AVG	FC	LG	TD	KICKOFF RETURNS		ETURNS		NO	YDS	AVG	FC	LG	TD
B.Breeland		1	18	18.0	0	18	0	D.Tho	mpson	1		2	47	23.5	0	33	0
[TOUCHBACK]		2	0	0.0	0	0	0	B.Add	ison			1	18	18.0	0	18	0
								[TOUC	CHBAC	K]		5	0	0.0	0	0	0
Total		1	18	18.0	0	18	0	Total				3	65	21.7	0	33	0
Washingto		ins															
FUMBLES					LOST		WN-REC			FORCED	OPP	-REC	YDS	TD	OUT-		
Total				0	(J	0	0	0	0		0	0	0		0	
Chicago B																	
FUMBLES				FUM	LOST	г о	WN-REC	YDS	TD	FORCED	OPP	-REC	YDS	TD	OUT-	BDS	

Final Team Statistics

	Visitor Redskins	Home Bears
TOTAL FIRST DOWNS	21	31
By Rushing	10	10
By Passing	9	18
By Penalty	2	3
THIRD DOWN EFFICIENCY	8-13-62%	7-10-70%
FOURTH DOWN EFFICIENCY	0-1-0%	1-1-100%
TOTAL NET YARDS	478	458
Total Offensive Plays (inc. times thrown passing)	64	67
Average gain per offensive play	7.5	6.8
NET YARDS RUSHING	208	140
Total Rushing Plays	35	26
Average gain per rushing play	5.9	5.4
Tackles for a loss-number and yards	2-4	2-9
NET YARDS PASSING	270	318
Times thrown - yards lost attempting to pass	0-0	1-5
Gross yards passing	270	323
PASS ATTEMPTS-COMPLETIONS-HAD INTERCEPTED	29-18-0	40-24-5
Avg gain per pass play (inc.# thrown passing)	9.3	7.8
KICKOFFS Number-In End Zone-Touchbacks	8-6-5	4-3-2
PUNTS Number and Average	2-41.5	1-51.0
Had Blocked	0	0
FGs - PATs Had Blocked	0-0	1-0
Net Punting Average	40.0	51.0
TOTAL RETURN YARDAGE (Not Including Kickoffs)	122	3
No. and Yards Punt Returns	0-0	1-3
No. and Yards Kickoff Returns	1-18	3-65
No. and Yards Interception Returns	5-122	0-0
PENALTIES Number and Yards	7-73	4-52
FUMBLES Number and Lost	0-0	0-0
TOUCHDOWNS	5	3
Rushing	4	1
Passing	1	2
EXTRA POINTS Made-Attempts	5-5	3-3
Kicking Made-Attempts	5-5	3-3
FIELD GOALS Made-Attempts	2-2	0-1
RED ZONE EFFICIENCY	4-7-57%	2-3-67%
GOAL TO GO EFFICIENCY	2-3-67%	2-3-67%
SAFETIES	0	0
FINAL SCORE	41	21
TIME OF POSSESSION	32:35	27:25

Ball Possession And Drive Chart

Washington Redskins

#	Time Recd	Time Lost		How Ball Obtained	Drive Began	# Play	Yds Gain	Yds Pen	Net Yds	1st Down	Last Scrm	How Given Up
1	15:00	12:37	2:23	Kickoff	WAS 25	5	18	0	18	1	WAS 43	Punt
2	11:18	7:43	3:35	Punt	WAS 35	8	65	0	65	4	* CHI 7	Touchdown
3	3:22	0:57		Missed FG	WAS 20	5	80	0	80	2	* CHI 17	Touchdown
4	14:47	10:07		Interception	WAS 1	9	88	0	88	2	* CHI 11	Field Goal
5	6:20	1:41	4:39	Kickoff	WAS 9	9	67	24	91	5	* CHI 9	Touchdown
6	0:34	0:00	0:34	Kickoff	WAS 25	1	-1	0	-1	0	WAS 25	End of Half
7	9:42	3:05	6:37	Interception	WAS 45	13	51	4	55	5	* CHI 1	Touchdown
8	2:52	0:58	1:54	Interception	CHI 28	4	9	0	9	0	* CHI 19	Downs
9	14:36	12:53	1:43	Interception	CHI 9	4	8	0	8	0	* CHI 1	Field Goal
10	10:07	6:26	3:41	Interception	WAS 35	5	26	-10	16	1	CHI 49	Punt
11	1:21	0:57	0:24	Kickoff	WAS 33	3	67	0	67	1	WAS 39	Touchdown

(391) Average WAS 36

Chicago Bears	Ch	icago	Bears
---------------	----	-------	-------

	_											
#	Time Recd	Time Lost	_	How Ball Obtained	Drive Began	# Play	Yds Gain	Yds Pen	Net Yds	1st Down	Last Scrm	How Given Up
1	12:37	11:18	1:19	Punt	CHI 11	3	3	0	3	0	CHI 14	Punt
2	7:43	3:22	4:21	Kickoff	CHI 15	11	66	15	81	5	* WAS 4	Missed FG
3	0:57	14:47	1:10	Kickoff	CHI 25	3	36	-10	26	1	WAS 49	Interception
4	10:07	6:20	3:47	Kickoff	CHI 25	8	60	15	75	5	* WAS 1	Touchdown
5	1:41	0:34	1:07	Kickoff	CHI 25	4	70	5	75	4	WAS 21	Touchdown
6	15:00	9:42	5:18	Kickoff	CHI 25	9	29	-10	19	2	CHI 44	Interception
7	3:05	2:52		Kickoff	CHI 28	1	0	0	0	0	CHI 28	Interception
8	0:58	14:36		Downs	CHI 18	6	41	0	41	3	WAS 41	Interception
9	12:53	10:07	2:46	Kickoff	CHI 33	8	43	0	43	3	WAS 24	Interception
10	6:26	1:21	5:05	Punt	CHI 15	11	85	0	85	7	* WAS 3	Touchdown
11	0:57	0:00	0:57	Kickoff	CHI 25	4	25	0	25	1	CHI 46	End of Game

(245) Average CHI 22

^{*} inside opponent's 20

Time of	Possession by Quarter	1st	2nd	3rd	4th	ОТ	Total
Visitor	Washington Redskins	8:23	9:53	8:31	5:48		32:35
Home	Chicago Bears	6:37	5:07	6:29	9:12		27:25

Kickoff Drive No.-Start Average Redskins: 3 - WAS 20 Bears: 8 - CHI 25

Final Defensive Statistics

Washington Redskins			R	egular	Defens	ive Pl	lays					S	pecial [·]	Team	ıs			Misc		
	TKL	AST	СОМВ	SK	/ YDS	TFL	Q	IN	PD	FF	FR	TKL	AST	FF	FR	BL	TKL	AST	FF	FR
M.Foster	7	1	8	0	0	1	0	0	1	0	0	0	0	0	0	0	0	0	0	0
D.Whitner	4	3	7	0	0	0	0	0	0	0	0	0	0	0	0	0	0	0	0	0
T.Garvin	5	0	5	0	0	0	0	0	0	0	0	0	0	0	0	0	0	0	0	0
J.Norman	4	1	5	0	0	0	0	2	4	0	0	0	0	0	0	0	0	0	0	0
G.Toler	3	1	4	0	0	0	0	0	1	0	0	1	0	0	0	0	0	0	0	0
M.Spaight	3	0	3	0	0	0	0	0	0	0	0	1	0	0	0	0	0	0	0	0
D.Ihenacho	3	0	3	0	0	1	0	0	0	0	0	0	1	0	0	0	0	0	0	0
B.Breeland	2	0	2	0	0	0	0	2	2	0	0	0	0	0	0	0	0	0	0	0
C.Baker	2	0	2	0	0	0	0	0	1	0	0	0	0	0	0	0	0	0	0	0
W.Compton	2	0	2	0	0	0	0	0	0	0	0	0	0	0	0	0	0	0	0	0
D.Everett	2	0	2	0	0	0	0	0	0	0	0	0	0	0	0	0	0	0	0	0
K.Fuller	1	1	2	0	0	0	0	0	0	0	0	0	0	0	0	0	0	0	0	0
P.Smith	1	0	1	1	5	1	2	0	0	0	0	0	0	0	0	1	0	0	0	0
W.Blackmon	1	0	1	0	0	0	0	1	1	0	0	1	0	0	0	0	0	0	0	0
L.Trail	1	0	1	0	0	0	0	0	1	0	0	0	0	0	0	0	0	0	0	0
T.Murphy	1	0	1	0	0	0	0	0	0	0	0	0	0	0	0	0	0	0	0	0
C.Jenkins	1	0	1	0	0	0	0	0	0	0	0	0	0	0	0	0	0	0	0	0
D.Phillips	1	0	1	0	0	0	0	0	0	0	0	0	0	0	0	0	0	0	0	0
E.Hood	0	1	1	0	0	0	0	0	0	0	0	0	0	0	0	0	0	0	0	0
M.Brown	0	0	0	0	0	0	0	0	0	0	0	0	1	0	0	0	0	0	0	0
Total	44	8	52	1	5	3	2	5	11	0	0	3	2	0	0	1	0	0	0	0

TKL = Tackle AST = Assist COMB = Combined QH=QB Hit IN = Interception PD = Pass Defense FF = Forced Fumble FR = Fumble Recovery

Chicago Bears			R	egular	Defens	ive Pla	ays					9	pecial ⁻	Геат	ıs			Misc		
	TKL	AST	СОМВ	SK	/ YDS	TFL	QН	IN	PD	FF	FR	TKL	AST	FF	FR	BL	TKL	AST	FF	FR
J.Freeman	8	1	9	0	0	1	0	0	0	0	0	0	0	0	0	0	0	0	0	0
N.Kwiatkoski	6	1	7	0	0	0	0	0	0	0	0	0	0	0	0	0	0	0	0	0
H.Jones-Quartey	6	0	6	0	0	0	0	0	0	0	0	0	0	0	0	0	0	0	0	0
A.Hicks	5	1	6	0	0	1	1	0	0	0	0	0	0	0	0	0	0	0	0	0
P.McPhee	3	0	3	0	0	0	0	0	0	0	0	0	0	0	0	0	0	0	0	0
C.Wilson	2	0	2	0	0	0	1	0	0	0	0	0	0	0	0	0	0	0	0	0
T.Porter	2	0	2	0	0	0	0	0	0	0	0	0	0	0	0	0	0	0	0	0
J.Bullard	2	0	2	0	0	1	0	0	0	0	0	0	0	0	0	0	0	0	0	0
D.Bush	1	1	2	0	0	0	0	0	0	0	0	0	0	0	0	0	0	0	0	0
M.Unrein	1	1	2	0	0	0	0	0	0	0	0	0	0	0	0	0	0	0	0	0
W.Young	0	2	2	0	0	0	0	0	0	0	0	0	0	0	0	0	0	0	0	0
D.Hall	1	0	1	0	0	0	1	0	0	0	0	0	0	0	0	0	0	0	0	0
A.Amos	1	0	1	0	0	0	0	0	0	0	0	0	0	0	0	0	0	0	0	0
L.Floyd	1	0	1	0	0	0	0	0	0	0	0	0	0	0	0	0	0	0	0	0
C.Washington	1	0	1	0	0	0	0	0	0	0	0	0	0	0	0	0	0	0	0	0
S.Acho	1	0	1	0	0	0	0	0	0	0	0	0	0	0	0	0	0	0	0	0
J.Banks	0	1	1	0	0	0	0	0	1	0	0	0	0	0	0	0	0	0	0	0
C.Jones	0	0	0	0	0	0	0	0	0	0	0	1	0	0	0	0	0	0	0	0
C.Prosinski	0	0	0	0	0	0	0	0	0	0	0	0	1	0	0	0	0	0	0	0
B.Braunecker	0	0	0	0	0	0	0	0	0	0	0	0	1	0	0	0	0	0	0	0
J.Bellamy	0	0	0	0	0	0	0	0	0	0	0	0	0	0	0	0	1	0	0	0
A.Jeffery	0	0	0	0	0	0	0	0	0	0	0	0	0	0	0	0	1	0	0	0
C.Meredith	0	0	0	0	0	0	0	0	0	0	0	0	0	0	0	0	1	0	0	0
J.Howard	0	0	0	0	0	0	0	0	0	0	0	0	0	0	0	0	1	0	0	0
C.Leno	0	0	0	0	0	0	0	0	0	0	0	0	0	0	0	0	1	0	0	0
Total	41	8	49	0	0	3	3	0	1	0	0	1	2	0	0	0	5	0	0	0

First Half Summary

		Scoring Plays	
Bears	0 14 = 14	Bears	11:44
Redskins	14 10 = 24	Redskins	18:16
	PERIOD SCORES		TIME OF POSSESSION

Team	Qtr	Time	Play Description (Extra Point) (Drive Info)	Visitor	Home
Redskins	1	7:43	C.Thompson 7 yd. run (D.Hopkins kick) (8-65, 3:35)	7	0
Redskins	1	0:57	C.Thompson 17 yd. pass from K.Cousins (D.Hopkins kick) (5-80, 2:25)	14	0
Redskins	2	10:07	D.Hopkins 29 yd. Field Goal (9-88, 4:40)	17	0
Bears	2	6:20	J.Langford 1 yd. run (C.Barth kick) (8-75, 3:47)	17	7
Redskins	2	1:41	K.Cousins 9 yd. run (D.Hopkins kick) (9-91, 4:39)	24	7
Bears	2	0:34	C.Meredith 21 yd. pass from M.Barkley (C.Barth kick) (4-75, 1:07)	24	14
			Washington	Padekine Chicago	Boarc

	Washington Redskins	Chicago Bears
TOTAL FIRST DOWNS	14	15
First Downs Rushing-Passing-by Penalty	6 - 7 - 1	4 - 8 - 3
THIRD DOWN EFFICIENCY	4-6-67%	3-5-60%
TOTAL NET YARDS	317	235
Total Offensive Plays	36	28
NET YARDS RUSHING	93	60
NET YARDS PASSING	224	175
Gross Yards Passing	224	175
Times thrown-yards lost attempting to pass	0-0	0-0
Pass Attempts-Completions-Had Intercepted	17 - 11 - 0	16 - 9 - 1
Punts-Number and Average	1 - 49	1 - 51
Penalties-Number and Yards	5 - 48	2 - 38
Fumbles-Number and Lost	0 - 0	0 - 0
Red Zone Efficiency	3-4-75%	1-2-50%
Average Drive Start	WAS 19	CHI 20

	Was	shingto	n Reds	kins						C	hicago	Bears					
RUSHING			ATT	YDS	AVO	3	LG	TD	RUSHING			ATT	YDS	AVO	3	LG	TD
R.Kelley			14	61	4.	4	15	0	J.Howard			10	56	5.	6	23	0
K.Cousins			3	21	7.	0	13	1	J.Langford			2	4	2.	0	3	1
C.Thompson			2	11	5.	5	7	1									
Total			19	93	4.9	9	15	2	Total			12	60	5.	0	23	1
PASSING	ATT	СМР	YDS	SK/YD	TD	LG	IN	RT	PASSING	ATT	СМР	YDS	SK/YD	TD	LG	IN	RT
K.Cousins	17	11	224	0/0	1	57	0	127.7	M.Barkley	16	9	175	0/0	1	37	1	89.3
Total	17	11	224	0/0	1	57	0	127.7	Total	16	9	175	0/0	1	37	1	89.3
PASS RECEIVING		TAR	REC	YDS	AVO	G	LG	TD	PASS RECEIVING		TAR	REC	YDS	AVO	G	LG	TD
D.Jackson		6	5	114	22.	8	57	0	C.Meredith		5	4	83	20.	8	32	1
P.Garcon		3	3	87	29.	0	46	0	A.Jeffery		5	3	64	21.	3	37	0
R.Kelley		3	2	6	3.0	0	5	0	D.Thompson		1	1	18	18.	0	18	0
C.Thompson		1	1	17	17.	0	17	1	D.Brown		2	1	10	10.	0	10	0
J.Crowder		1	0	0	0.0	0	0	0	J.Bellamy		1	0	0	0.0	0	0	0
R.Grant		1	0	0	0.0	0	0	0	B.Braunecker		1	0	0	0.0	0	0	0
									J.Howard		1	0	0	0.0	0	0	0
Total		15	11	224	20.	4	57	1	Total		16	9	175	19.	4	37	1

		Re	egular	Detens	ive Pi	ays					Spe	cial Te	ams				MISC		
TKL	AST	СОМВ	SK	/ YDS	TFL	Q	IN	PD	FF	FR	TKL	AST	FF	FR	BL	TKL	AST	FF	FR
5	1	6	0	0	1	0	0	0	0	0	0	0	0	0	0	0	0	0	0
2	2	4	0	0	0	0	0	0	0	0	0	0	0	0	0	0	0	0	0
2	1	3	0	0	0	0	0	1	0	0	0	0	0	0	0	0	0	0	0
2	0	2	0	0	1	0	0	0	0	0	0	1	0	0	0	0	0	0	0
11	4	15	0	0	2	0	0	1	0	0	0	1	0	0	0	0	0	0	0
	TKL 5 2 2 2 11	5 1 2 2 2 1 2 0	TKL AST COMB 5 1 6 2 2 4 2 1 3 2 0 2	TKL AST COMB SK 5 1 6 0 2 2 4 0 2 1 3 0 2 0 2 0	TKL AST COMB SK / YDS 5 1 6 0 0 2 2 4 0 0 2 1 3 0 0 2 0 2 0 0	TKL AST COMB SK / YDS TFL 5 1 6 0 0 1 2 2 4 0 0 0 2 1 3 0 0 0 2 0 2 0 0 1	TKL AST COMB SK / YDS TFL Q 5 1 6 0 0 1 0 2 2 4 0 0 0 0 0 2 1 3 0 0 0 0 0 2 0 2 0 0 1 0	TKL AST COMB SK / YDS TFL Q IN 5 1 6 0 0 1 0 0 2 2 4 0 0 0 0 0 2 1 3 0 0 0 0 0 2 0 2 0 0 1 0 0	5 1 6 0 0 1 0 0 0 2 2 4 0 0 0 0 0 0 2 1 3 0 0 0 0 0 1 2 0 2 0 0 1 0 0 0	TKL AST COMB SK / YDS TFL Q IN PD FF 5 1 6 0 0 1 0 0 0 0 2 2 4 0 0 0 0 0 0 0 0 2 1 3 0 0 0 0 1 0 0 0 2 0 2 0 0 1 0 0 0 0 0	TKL AST COMB SK / YDS TFL Q IN PD FF FR 5 1 6 0 0 1 0	TKL AST COMB SK / YDS TFL Q IN PD FF FR TKL 5 1 6 0 0 1 0	TKL AST COMB SK / YDS TFL Q IN PD FF FR TKL AST 5 1 6 0 0 1 0	TKL AST COMB SK / YDS TFL Q IN PD FF FR TKL AST FF 5 1 6 0 0 1 0 <td>TKL AST COMB SK / YDS TFL Q IN PD FF FR TKL AST FF FR 5 1 6 0 0 1 0<td>TKL AST COMB SK / YDS TFL Q IN PD FF FR TKL AST FF FR BL 5 1 6 0 0 1 0<!--</td--><td>TKL AST COMB SK / YDS TFL Q IN PD FF FR TKL AST FF FR BL TKL 5 1 6 0 0 1 0</td><td>TKL AST COMB SK / YDS TFL Q IN PD FF FR TKL AST FF FR BL TKL AST 5 1 6 0 0 1 0 <td< td=""><td>TKL AST COMB SK / YDS TFL Q IN PD FF FR TKL AST FF FR BL TKL AST FF 5 1 6 0 0 1 0 <t< td=""></t<></td></td<></td></td></td>	TKL AST COMB SK / YDS TFL Q IN PD FF FR TKL AST FF FR 5 1 6 0 0 1 0 <td>TKL AST COMB SK / YDS TFL Q IN PD FF FR TKL AST FF FR BL 5 1 6 0 0 1 0<!--</td--><td>TKL AST COMB SK / YDS TFL Q IN PD FF FR TKL AST FF FR BL TKL 5 1 6 0 0 1 0</td><td>TKL AST COMB SK / YDS TFL Q IN PD FF FR TKL AST FF FR BL TKL AST 5 1 6 0 0 1 0 <td< td=""><td>TKL AST COMB SK / YDS TFL Q IN PD FF FR TKL AST FF FR BL TKL AST FF 5 1 6 0 0 1 0 <t< td=""></t<></td></td<></td></td>	TKL AST COMB SK / YDS TFL Q IN PD FF FR TKL AST FF FR BL 5 1 6 0 0 1 0 </td <td>TKL AST COMB SK / YDS TFL Q IN PD FF FR TKL AST FF FR BL TKL 5 1 6 0 0 1 0</td> <td>TKL AST COMB SK / YDS TFL Q IN PD FF FR TKL AST FF FR BL TKL AST 5 1 6 0 0 1 0 <td< td=""><td>TKL AST COMB SK / YDS TFL Q IN PD FF FR TKL AST FF FR BL TKL AST FF 5 1 6 0 0 1 0 <t< td=""></t<></td></td<></td>	TKL AST COMB SK / YDS TFL Q IN PD FF FR TKL AST FF FR BL TKL 5 1 6 0 0 1 0	TKL AST COMB SK / YDS TFL Q IN PD FF FR TKL AST FF FR BL TKL AST 5 1 6 0 0 1 0 <td< td=""><td>TKL AST COMB SK / YDS TFL Q IN PD FF FR TKL AST FF FR BL TKL AST FF 5 1 6 0 0 1 0 <t< td=""></t<></td></td<>	TKL AST COMB SK / YDS TFL Q IN PD FF FR TKL AST FF FR BL TKL AST FF 5 1 6 0 0 1 0 <t< td=""></t<>

First Half Summary

Chicago Bears			R	egular	Defens	ive Pla	ays					S	pecial	Team	าร			Misc		
	TKL	AST	СОМВ	SK	/ YDS	TFL	QН	IN	PD	FF	FR	TKL	AST	FF	FR	BL	TKL	AST	FF	FR
J.Freeman	5	1	6	0	0	0	0	0	0	0	0	0	0	0	0	0	0	0	0	0
H.Jones-Quartey	5	0	5	0	0	0	0	0	0	0	0	0	0	0	0	0	0	0	0	0
A.Hicks	3	1	4	0	0	1	0	0	0	0	0	0	0	0	0	0	0	0	0	0
P.McPhee	2	0	2	0	0	0	0	0	0	0	0	0	0	0	0	0	0	0	0	0
Total	15	2	17	0	0	1	0	0	0	0	0	0	0	0	0	0	0	0	0	0

First Quarter Play By Play 12/24/2016

CHI wins the coin toss and elects to defer. WAS elects to Receive, and CHI elects to defend the south goal.

C.Barth kicks 65 yards from CHI 35 to end zone, Touchback.

Washington	Rodekine	at 15:00

	4 40 6777 44						
Cl	Chicago Bears at 12:37						
	4-6-WAS 43	(12:48) (Punt formation) T.Way punts 49 yards to CHI 8, Center-N.Sundberg. B.Addison to CHI 11 for 3 yards (M.Spaight).					
	3-6-WAS 43	(12:54) (Shotgun) K.Cousins pass incomplete deep right to J.Crowder.					
	2-6-WAS 43	(13:02) (Shotgun) K.Cousins pass incomplete short right.					
	<u>1-10-WAS 39</u>	(13:39) (Shotgun) R.Kelley left guard to WAS 43 for 4 yards (A.Amos).					
	2-9-WAS 26	(14:19) (Shotgun) K.Cousins scrambles right end to WAS 39 for 13 yards.	R1				
	1-10-WAS 25	(15:00) (Shotgun) R.Kelley left guard to WAS 26 for 1 yard (A.Hicks).					

Cł

1-10-Спі 11	(12:37) (Shotgun) J.Howard left guard to Chi 13 for 2 yards (M.Foster).
2-8-CHI 13	(12:05) J.Howard right guard to CHI 14 for 1 yard (W.Compton).
3-7-CHI 14	(11:31) (Shotgun) M.Barkley pass incomplete deep right to C.Meredith.
4-7-CHI 14	(11:26) (Punt formation) P.O'Donnell punts 51 yards to WAS 35, Center-P.Scales, fair catch by J.Crowder.

Timeout at 11:18.

Washington Redskins at 11:18

1-10-WAS 35	(11:18) R.Kelley right tackle to WAS 40 for 5 yards (D.Bush; A.Hicks).	
2-5-WAS 40	(10:33) R.Kelley right tackle to WAS 48 for 8 yards (P.McPhee).	R2
<u>1-10-WAS 48</u>	(10:07) (No Huddle) K.Cousins pass deep left to P.Garcon ran ob at CHI 36 for 16 yards.	P3
<u>1-10-CHI 36</u>	(9:52) K.Cousins pass incomplete short middle to R.Kelley.	
2-10-CHI 36	(9:48) (Shotgun) K.Cousins pass deep right to D.Jackson to CHI 15 for 21 yards (H.Jones-Quartey).	P4
<u>1-10-CHI 15</u>	(9:09) R.Kelley left guard to CHI 12 for 3 yards (L.Floyd).	
2-7-CHI 12	(8:29) (Shotgun) K.Cousins pass short right to D.Jackson to CHI 7 for 5 yards (H.Jones-Quartey).	
3-2-CHI 7	(7:48) (Shotgun) C.Thompson right tackle for 7 yards, TOUCHDOWN.	R5
	D.Hopkins extra point is GOOD, Center-N.Sundberg, Holder-T.Way.	

Timeout at 07:43.

WAS 7 CHI 0, 8 plays, 65 yards, 3:35 drive, 7:17 elapsed

D.Hopkins kicks 64 yards from WAS 35 to CHI 1. D.Thompson to CHI 15 for 14 yards (D.Ihenacho; M.Brown).

Chicago Bears at 7:43, (1st play from scrimmage 7:38)

1-10-CHI 15	(7:38) M.Barkley pass incomplete short right to B.Braunecker.	
2-10-CHI 15	(7:35) M.Barkley pass incomplete short left to C.Meredith.	
<u>1-10-CHI 30</u>	PENALTY on WAS-B.Breeland, Defensive Pass Interference, 15 yards, enforced at CHI 15 - No Play. Penalty on WAS-J.Norman, Illegal Use of Hands, declined. (7:26) J.Howard right guard to CHI 22 for -8 yards (D.Ihenacho).	X1
2-18-CHI 22	(6:43) (Shotgun) M.Barkley pass incomplete short left to J.Howard (C.Baker).	
3-18-CHI 22	(6:35) (Shotgun) M.Barkley pass deep middle to D.Thompson to CHI 40 for 18 yards (D.Everett).	P2
<u>1-10-CHI 40</u>	(5:54) M.Barkley pass short middle to A.Jeffery to WAS 42 for 18 yards (J.Norman; D.Whitner).	P3
1-10-WAS 42 1-10-WAS 32	(5:10) M.Barkley pass short middle to D.Brown to WAS 32 for 10 yards (M.Foster). FUMBLES (M.Foster), RECOVERED by WAS-D.Whitner at WAS 28. D.Whitner to WAS 25 for -3 yards (C.Meredith). The Replay Official reviewed the runner was not down by contact ruling, and the play was REVERSED. M.Barkley pass short middle to D.Brown to WAS 32 for 10 yards (M.Foster). (4:50) (Shotgun) J.Howard left guard to WAS 9 for 23 yards (G.Toler).	P4 R5
1-9-WAS 9	(4:12) (Shotgun) J.Howard right guard to WAS 4 for 5 yards (D.Whitner).	110
2-4-WAS 4	(3:36) (Shotgun) M.Barkley pass incomplete short right to D.Brown.	
3-4-WAS 4	(3:32) (Shotgun) M.Barkley pass incomplete short left to A.Jeffery.	
4-4-WAS 4	(3:26) (Field Goal formation) C.Barth 22 yard field goal is BLOCKED (P.Smith), Center-P.Scales, Holder-P.O'Donnell.	
Timeout at 03:22.		

Washington Redskins at 3:22

8		
1-10-WAS 20	(3:22) K.Cousins pass short right to R.Kelley to WAS 25 for 5 yards (N.Kwiatkoski).	
2-5-WAS 25	(2:39) K.Cousins pass short middle to D.Jackson pushed ob at CHI 18 for 57 yards (D.Bush).	P6
<u>1-10-CHI 18</u>	(1:52) (Shotgun) R.Kelley right tackle to CHI 17 for 1 yard (P.McPhee).	
2-9-CHI 17	(1:11) (Shotgun) K.Cousins pass incomplete deep right to R.Grant.	

3-9-CHI 17

 $(1:05) \ (Shotgun) \ K. Cousins \ pass \ short \ right \ to \ C. Thompson \ for \ 17 \ yards, \ TOUCHDOWN.$

D.Hopkins extra point is GOOD, Center-N.Sundberg, Holder-T.Way.

WAS 14 CHI 0, 5 plays, 80 yards, 2:25 drive, 14:03 elapsed

D.Hopkins kicks 65 yards from WAS 35 to end zone, Touchback.

Chicago Bears at 0:57

1-10-CHI 25 (:57) J.Howard left end to CHI 41 for 16 yards (D.Whitner).

PENALTY on CHI-D.Thompson, Offensive Holding, 10 yards, enforced at CHI 40.

1-5-CHI 30 (:23) M.Barkley pass deep left to C.Meredith to WAS 49 for 21 yards (B.Breeland).

END OF QUARTER		Time			owns		Efficiencies		
	Score	Poss	R	P	X	T	3 Down	4 Down	
Washington Redskins	14	8:23	3	4	0	7	2/3	0/0	
Chicago Bears	0	6:37	1	4	1	6	1/3	0/0	

P7

P6

Play By Play Second Quarter 12/24/2016

Chicago Bears continued.

1-10-WAS 49 (15:00) M.Barkley pass deep middle intended for J.Bellamy INTERCEPTED by B.Breeland at WAS 0. Touchback.

The Replay Official reviewed the touchback ruling, and the play was REVERSED.

M.Barkley pass deep middle intended for J.Bellamy INTERCEPTED by B.Breeland at WAS 1. B.Breeland to WAS 1 for no gain (J.Bellamy).

Timeout at 14:47.

Washington Redskins at 14:47

1-10-WAS 1	(14:47) R.Kelley left guard to WAS 4 for 3 yards (W.Young; M.Unrein). WAS-S.Long was injured during the play.	
2-7-WAS 4	(14:16) (Shotgun) K.Cousins pass short middle to P.Garcon to WAS 29 for 25 yards (T.Porter).	P8
<u>1-10-WAS 29</u>	(13:39) R.Kelley right end to WAS 34 for 5 yards (J.Freeman).	
2-5-WAS 34	(12:59) (Shotgun) C.Thompson right tackle to WAS 38 for 4 yards (A.Hicks).	
3-1-WAS 38	(12:17) (Shotgun) K.Cousins pass deep right to P.Garcon pushed ob at CHI 16 for 46 yards (H.Jones-Quartey).	P9
<u>1-10-CHI 16</u>	(11:43) R.Kelley right tackle to CHI 13 for 3 yards (J.Bullard).	
2-7-CHI 13	(11:07) (Shotgun) K.Cousins pass incomplete short right.	
3-7-CHI 13	(10:59) (Shotgun) K.Cousins pass short right to D.Jackson to CHI 11 for 2 yards (J.Freeman).	
4-5-CHI 11	(10:12) (Field Goal formation) D.Hopkins 29 yard field goal is GOOD, Center-N.Sundberg, Holder-T.Way.	

Timeout at 10:07.

WAS 17 CHI 0, 9 plays, 88 yards, 4:40 drive, 4:53 elapsed

D.Hopkins kicks 65 yards from WAS 35 to end zone, Touchback.

Chicago Bears at 10:07

1-10-CHI 25	(10:07) (Shotgun) J.Howard right guard to CHI 28 for 3 yards (M.Foster).	
2-7-CHI 28	(9:35) (Shotgun) M.Barkley pass incomplete short right to A.Jeffery (J.Norman).	
3-7-CHI 28	(9:31) (Shotgun) M.Barkley pass short middle to A.Jeffery to CHI 37 for 9 yards (J.Norman).	P7
1-10-CHI 37	(8:52) (Shotgun) J.Howard right end to 50 for 13 yards (D.Ihenacho).	R8
	PENALTY on WAS-D.Ihenacho, Horse Collar Tackle, 15 yards, enforced at 50.	X9
<u>1-10-WAS 35</u>	(8:24) (Shotgun) J.Howard right guard to WAS 32 for 3 yards (D.Whitner; M.Foster).	
2-7-WAS 32	(7:50) (Shotgun) J.Howard left end to WAS 33 for -1 yards (M.Foster).	
3-8-WAS 33	(7:11) (Shotgun) M.Barkley pass deep right to C.Meredith to WAS 1 for 32 yards (G.Toler).	P10
<u>1-1-WAS 1</u>	(6:27) M.McCants reported in as eligible. J.Langford left guard for 1 yard, TOUCHDOWN.	R11
	C.Barth extra point is GOOD, Center-P.Scales, Holder-P.O'Donnell.	

Timeout at 06:20.

WAS 17 CHI 7, 8 plays, 75 yards, 1 penalty, 3:47 drive, 8:40 elapsed

C.Barth kicks 65 yards from CHI 35 to WAS 0. B.Breeland to WAS 25 for 25 yards (C.Prosinski; B.Braunecker).

PENALTY on WAS-T.Garvin, Illegal Block Above the Waist, 9 yards, enforced at WAS 18.

Washington Redskins at 6:20, (1st play from scrimmage 6:14)

	1-10-WAS 9	(6:14) T.Nsekhe reported in as eligible. PENALTY on WAS, Illegal Substitution, 4 yards, enforced at WAS 9 - No Play.	
	1-14-WAS 5	(6:14) T.Nsekhe reported in as eligible. K.Cousins pass incomplete deep right to D.Jackson.	
	2-14-WAS 5	(6:07) R.Kelley left tackle to WAS 9 for 4 yards (J.Freeman; J.Banks).	
	3-10-WAS 9	(5:28) (Shotgun) K.Cousins pass deep middle to D.Jackson to WAS 38 for 29 yards (H.Jones-Quartey).	P10
	1-10-WAS 38	(4:44) R.Kelley right end to WAS 36 for -2 yards (A.Hicks).	
	2-12-WAS 36	(3:59) (Shotgun) K.Cousins pass short middle to R.Kelley to WAS 37 for 1 yard (J.Freeman).	
	3-11-WAS 37	(3:15) (Shotgun) K.Cousins pass incomplete deep right to D.Jackson [J.Freeman].	
		PENALTY on CHI-T.Porter, Defensive Pass Interference, 28 yards, enforced at WAS 37 - No Play.	X11
	1-10-CHI 35	(3:08) R.Kelley left guard to CHI 29 for 6 yards (J.Freeman).	
	2-4-CHI 29	(2:30) (Shotgun) R.Kelley left guard to CHI 24 for 5 yards (H.Jones-Quartey).	R12
T	wo-Minute Warning		
	1-10-CHI 24	(2:00) R.Kelley right guard to CHI 9 for 15 yards (J.Freeman). WAS-R.Kelley was injured during the play.	R13
		Timeout #1 by WAS at 01:48.	
	<u>1-9-CHI 9</u>	(1:48) (Shotgun) K.Cousins right end for 9 yards, TOUCHDOWN.	R14

WAS 24 CHI 7, 9 plays, 91 yards, 1 penalty, 4:39 drive, 13:19 elapsed

D.Hopkins extra point is GOOD, Center-N.Sundberg, Holder-T.Way.

Chicago Bears at 1:41

1-10-CHI 25	(1:41) (Shotgun) M.Barkley pass short middle to C.Meredith to CHI 34 for 9 yards (M.Foster).	
2-1-CHI 34	(1:17) (No Huddle, Shotgun) J.Langford right tackle to CHI 37 for 3 yards (M.Spaight).	R12
<u>1-10-CHI 37</u>	(1:00) (No Huddle, Shotgun) M.Barkley sacked at CHI 28 for -9 yards (P.Smith).	
	PENALTY on WAS-M.Foster, Illegal Use of Hands, 5 yards, enforced at CHI 37 - No Play.	X13
<u>1-10-CHI 42</u>	(:53) (Shotgun) M.Barkley pass deep left to A.Jeffery to WAS 21 for 37 yards (J.Norman).	P14
	Timeout #1 by CHI at 00:41.	
<u>1-10-WAS 21</u>	(:41) (Shotgun) M.Barkley pass deep right to C.Meredith for 21 yards, TOUCHDOWN.	P15
	C.Barth extra point is GOOD, Center-P.Scales, Holder-P.O'Donnell.	
	2-1-CHI 34 1-10-CHI 37 1-10-CHI 42	2-1-CHI 34 (1:17) (No Huddle, Shotgun) J.Langford right tackle to CHI 37 for 3 yards (M.Spaight). 1-10-CHI 37 (1:00) (No Huddle, Shotgun) M.Barkley sacked at CHI 28 for -9 yards (P.Smith). PENALTY on WAS-M.Foster, Illegal Use of Hands, 5 yards, enforced at CHI 37 - No Play. 1-10-CHI 42 (:53) (Shotgun) M.Barkley pass deep left to A.Jeffery to WAS 21 for 37 yards (J.Norman). Timeout #1 by CHI at 00:41. 1-10-WAS 21 (:41) (Shotgun) M.Barkley pass deep right to C.Meredith for 21 yards, TOUCHDOWN.

WAS 24 CHI 14, 4 plays, 75 yards, 1 penalty, 1:07 drive, 14:26 elapsed

C.Barth kicks 65 yards from CHI 35 to end zone, Touchback.

Washington Redskins at 0:34

1-10-WAS 25 (:34) T.Nsekhe reported in as eligible. K.Cousins kneels to WAS 24 for -1 yards.

END OF QUARTER		Time	First Downs				Efficiencies	
	Score	Poss	R	P	X	T	3 Down	4 Down
Washington Redskins	24	9:53	3	3	1	7	2/3	0/0
Chicago Bears	14	5:07	3	4	2	9	2/2	0/0

Play By Play Third Quarter 12/24/2016

CHI elects to Receive, and WAS elects to defend the North goal.

D.Hopkins kicks 65 yards from WAS 35 to end zone, Touchback.

for 2 yards (A.Jeffery).

Chicago Bears at 15:00

1-10-CHI 25	(15:00) J.Howard right end to CHI 27 for 2 yards (E.Hood; D.Whitner). CHI-J.Howard was injured during the play.	
2-8-CHI 27	(14:43) (Shotgun) J.Langford right guard to CHI 28 for 1 yard (W.Compton).	
3-7-CHI 28	(14:04) (Shotgun) M.Barkley pass short left to C.Meredith to CHI 39 for 11 yards (B.Breeland).	P16
1-10-CHI 39	(13:26) (Shotgun) M.Barkley sacked at CHI 34 for -5 yards (P.Smith).	
2-15-CHI 34	(13:00) (Shotgun) M.Barkley pass short left to A.Jeffery to CHI 48 for 14 yards (J.Norman).	
3-1-CHI 48	(12:19) J.Langford left guard to CHI 48 for no gain (C.Baker).	
4-1-CHI 48	(11:47) (Punt formation) Direct snap to C.Prosinski. C.Prosinski right guard to 50 for 2 yards (L.Trail).	R17
<u>1-10-50</u>	(11:10) J.Langford left tackle to WAS 46 for 4 yards (T.Murphy).	
2-6-WAS 46	(10:22) (Shotgun) M.Barkley pass short right to J.Howard to WAS 45 for 1 yard (E.Hood).	
	PENALTY on CHI-J.Sitton, Offensive Holding, 10 yards, enforced at WAS 46 - No Play.	
2-16-CHI 44	(9:50) (Shotgun) M.Barkley pass short middle intended for A.Jeffery INTERCEPTED by J.Norman [P.Smith] at WAS 43. J.Norman to WAS 45	

The Replay Official reviewed the pass interception ruling, and the play was Upheld. The ruling on the field stands.

Timeout at 09:42.

Washington Redskins at 9:42

1-10-WAS 45	(9:42) R.Kelley left tackle to WAS 49 for 4 yards (N.Kwiatkoski).	
2-6-WAS 49	(9:04) (Shotgun) K.Cousins pass incomplete deep right to D.Jackson.	
3-6-WAS 49	(8:57) (Shotgun) K.Cousins scrambles left tackle to CHI 43 for 8 yards (C.Washington).	R15
<u>1-10-CHI 43</u>	(8:13) K.Cousins pass incomplete deep right to P.Garcon [A.Hicks].	
2-10-CHI 43	(8:08) C.Thompson left end pushed ob at CHI 34 for 9 yards (N.Kwiatkoski).	
3-1-CHI 34	(7:25) T.Nsekhe reported in as eligible. R.Kelley right guard to CHI 33 for 1 yard (N.Kwiatkoski). Measurement.	R16
<u>1-10-CHI 33</u>	(7:07) K.Cousins pass short right to P.Garcon pushed ob at CHI 26 for 7 yards (D.Hall).	
2-3-CHI 26	(6:44) (No Huddle) K.Cousins pass short right to M.Brown to CHI 28 for -2 yards (J.Freeman) [C.Wilson].	
3-5-CHI 28	(6:00) (Shotgun) K.Cousins pass short left to V.Davis pushed ob at CHI 15 for 13 yards (N.Kwiatkoski) [D.Hall]. WAS-D.Jackson was injured during the play. Penalty on CHI-D.Hall, Illegal Use of Hands, declined.	P17

Timeout at 05:51.

	2-1-CHI 1	(3:10) T.Nsekhe reported in as eligible. K.Cousins left guard for 1 yard, TOUCHDOWN. The Replay Official reviewed the runner broke the plane ruling, and the play was Upheld. The ruling on the field stands.	R19
	<u>1-3-CHI 3</u>	(3:57) (Shotgun) R.Kelley right guard to CHI 1 for 2 yards (A.Hicks).	
		PENALTY on CHI-D.Hall, Illegal Use of Hands, 4 yards, enforced at CHI 7 - No Play.	X18
	3-2-CHI 7	(4:27) R.Kelley left guard to CHI 7 for no gain (M.Unrein).	
	2-8-CHI 13	(5:04) (Shotgun) R.Kelley right tackle to CHI 7 for 6 yards (P.McPhee).	
	<u>1-10-CHI 15</u>	(5:43) R.Kelley right tackle to CHI 13 for 2 yards (S.Acho).	
11	medut at 03.31.		

Timeout at 03:05.

WAS 31 CHI 14, 13 plays, 55 yards, 1 penalty, 6:37 drive, 11:55 elapsed

D.Hopkins kicks 55 yards from WAS 35 to CHI 10. B.Addison to CHI 28 for 18 yards (W.Blackmon).

D.Hopkins extra point is GOOD, Center-N.Sundberg, Holder-T.Way.

Chicago Bears at 3:05, (1st play from scrimmage 2:59)

1-10-CHI 28 (2:59) (Shotgun) M.Barkley pass short middle intended for C.Meredith INTERCEPTED by B.Breeland (J.Norman) at CHI 34. B.Breeland to CHI 28 for 6 yards (C.Meredith).

Washington Redskins at 2:52

1-10-CHI 28	(2:52) M.Brown right end to CHI 30 for -2 yards (J.Bullard).
2-12-CHI 30	(2:12) (Shotgun) K.Cousins pass short right to R.Grant to CHI 22 for 8 yards (N.Kwiatkoski; W.Young).
3-4-CHI 22	(1:31) (Shotgun) K.Cousins pass short right to J.Crowder pushed ob at CHI 19 for 3 yards (T.Porter).
4-1-CHI 19	(1:03) T.Nsekhe reported in as eligible. K.Cousins pass incomplete deep right to V.Davis.

Chicago Bears at 0:58

1-10-CHI 18	(:58) (Shotgun) J.Howard right guard to CHI 30 for 12 yards (D.Whitner).	R18
1-10-CHI 30	(:34) (No Huddle, Shotgun) J.Howard left tackle to CHI 46 for 16 yards (D.Whitner).	R19
1-10-CHI 46	(:08) (No Huddle, Shotgun) M.Barkley pass incomplete short right to J.Howard.	

2-10-CHI 46 (:04) (Shotgun) M.Barkley pass short right to D.Thompson to WAS 41 for 13 yards (W.Blackmon).

END OF QUARTER		Time First Downs					Efficiencies		
	Score	Poss	R	P	\mathbf{X}	T	3 Down	4 Down	
Washington Redskins	31	8:31	3	1	1	5	3/4	0/1	
Chicago Bears	14	6:29	3	2	0	5	1/2	1/1	

P20

Play By Play Fourth Quarter 12/24/2016

Chicago Bears continued.

1-10-WAS 41 (15:00) (Shotgun) M.Barkley pass incomplete deep right to D.Thompson (G.Toler).

2-10-WAS 41 (14:53) (Shotgun) M.Barkley pass deep left intended for A.Jeffery INTERCEPTED by W.Blackmon at WAS 12. W.Blackmon to CHI 9 for 79

yards (J.Howard).

Washington Redskins at 14:36

1-9-CHI 9 (14:36) (Shotgun) M.Brown right guard to CHI 5 for 4 yards (C.Wilson).

2-5-CHI 5 (13:51) M.Brown left guard to CHI 1 for 4 yards (J.Freeman).

3-1-CHI 1 (13:04) T.Nsekhe reported in as eligible. K.Cousins pass incomplete short right.

Penalty on WAS-R.Kelley, Offensive Holding, declined.

4-1-CHI 1 (12:57) (Field Goal formation) D.Hopkins 20 yard field goal is GOOD, Center-N.Sundberg, Holder-T.Way.

Timeout at 12:53.

WAS 34 CHI 14, 4 plays, 8 yards, 1:43 drive, 2:07 elapsed

D.Hopkins kicks 65 yards from WAS 35 to CHI 0. D.Thompson to CHI 33 for 33 yards (G.Toler).

Chicago Bears at 12:53, (1st play from scrimmage 12:47)

1-10-CHI 33 (12:47) (Shotgun) J.Langford right end to CHI 38 for 5 yards (D.Ihenaci

2-5-CHI 38 (12:22) (No Huddle, Shotgun) M.Barkley pass short right to J.Bellamy to CHI 49 for 11 yards (G.Toler).

P21

P22

P23

P20

R24

R25

P26

R27

P28

P29

1-10-CHI 49 (12:00) (No Huddle, Shotgun) J.Langford right tackle to WAS 46 for 5 yards (M.Foster). WAS-D.Whitner was injured during the play. His return

is Questionable.

Timeout at 11:46.

2-5-WAS 46 (11:40) (Shotgun) M.Barkley pass short right to D.Brown to WAS 37 for 9 yards (M.Foster).

1-10-WAS 37 (11:04) (Shotgun) M.Barkley pass incomplete short middle to D.Brown (M.Foster).

2-10-WAS 37 (11:00) (Shotgun) M.Barkley pass incomplete short left to C.Meredith.

3-10-WAS 37 (10:54) (Shotgun) M.Barkley pass short left to C.Meredith pushed ob at WAS 24 for 13 yards (K.Fuller).

1-10-WAS 24 (10:22) (Shotgun) M.Barkley pass deep left intended for A.Jeffery INTERCEPTED by J.Norman at WAS 0. J.Norman to WAS 35 for 35 yards

(C.Leno)

Washington Redskins at 10:07

1-10-WAS 35 (10:07) M.Brown right tackle to WAS 47 for 12 yards (H.Jones-Quartey).

PENALTY on WAS-B.Scherff, Offensive Holding, 10 yards, enforced at WAS 35 - No Play.

1-20-WAS 25 (9:38) M.Brown left tackle to WAS 30 for 5 yards (N.Kwiatkoski).

2-15-WAS 30 (8:57) K.Cousins pass deep middle to R.Grant to WAS 46 for 16 yards (H.Jones-Quartey).

1-10-WAS 46 (8:20) K.Cousins pass short right to R.Grant to WAS 47 for 1 yard (A.Hicks).

2-9-WAS 47 (7:28) M.Brown right guard to CHI 49 for 4 yards (J.Freeman).

3-5-CHI 49 (6:39) (Shotgun) K.Cousins pass incomplete short left to M.Harris (J.Banks).

4-5-CHI 49 (6:34) (Punt formation) T.Way punts 34 yards to CHI 15, Center-N.Sundberg, out of bounds.

Timeout at 06:26.

Chicago Bears at 6:26

1-10-CHI 15	(6:26) (Shotgun) J.Howard	d right guard to CHI 16 for	1 yard (C.Jenkins).
-------------	---------------------------	-----------------------------	---------------------

2-9-CHI 16 (5:49) (Shotgun) J.Howard left tackle to CHI 24 for 8 yards (C.Baker).

3-1-CHI 24 (5:02) J.Howard right end to CHI 26 for 2 yards (T.Garvin).

1-10-CHI 26 (4:31) J.Howard left end pushed ob at CHI 46 for 20 yards (D.Everett).

1-10-CHI 46 (4:22) (Shotgun) M.Barkley pass short right to B.Braunecker to WAS 47 for 7 yards (K.Fuller; G.Toler). WAS-G.Toler was injured during the

play.

2-3-WAS 47 (3:54) (Shotgun) M.Barkley pass short middle to C.Meredith to WAS 42 for 5 yards (M.Spaight).

1-10-WAS 42 (3:25) (No Huddle, Shotgun) M.Barkley pass short right to J.Howard to WAS 33 for 9 yards (D.Phillips).

2-1-WAS 33 (3:03) (No Huddle) J.Howard right tackle to WAS 31 for 2 yards (T.Garvin).

1-10-WAS 31 (2:31) (Shotgun) M.Barkley pass short left to C.Meredith to WAS 17 for 14 yards (M.Spaight).

Two-Minute Warning

1-10-WAS 17 (2:00) (Shotgun) M.Barkley pass short right to A.Jeffery to WAS 3 for 14 yards (J.Norman).

1-3-WAS 3 (1:26) (Shotgun) M.Barkley pass short right to D.Thompson for 3 yards, TOUCHDOWN.

C.Barth extra point is GOOD, Center-P.Scales, Holder-P.O'Donnell.

PENALTY on WAS-T.Nsekhe, Leverage, 15 yards, enforced between downs.

Penalty on WAS-J.Norman, Defensive Offside, declined.

WAS 34 CHI 21, 11 plays, 85 yards, 5:05 drive, 13:39 elapsed

Washington Redskins at 1:21, (1st play from scrimmage 1:20)

1-10-WAS 33 (1:20) T.Nsekhe reported in as eligible. M.Brown right tackle to WAS 36 for 3 yards (M.Unrein).

Timeout #1 by CHI at 01:14.

2-7-WAS 36 (1:14) M.Brown right guard to WAS 39 for 3 yards (C.Wilson).

Timeout #2 by CHI at 01:08.

3-4-WAS 39 (1:08) M.Brown left tackle for 61 yards, TOUCHDOWN.

D.Hopkins extra point is GOOD, Center-N.Sundberg, Holder-T.Way.

WAS 41 CHI 21, 3 plays, 67 yards, 0:24 drive, 14:03 elapsed

D.Hopkins kicks 65 yards from WAS 35 to end zone, Touchback.

Chicago Bears at 0:57

1-10-CHI 25 (:57) (Shotgun) M.Barkley pass incomplete short left to J.Langford (L.Trail).

2-10-CHI 25 (:53) (Shotgun) M.Barkley pass short middle to C.Meredith to CHI 34 for 9 yards (T.Garvin).

3-1-CHI 34 (:27) (Shotgun) M.Barkley pass short right to B.Braunecker to CHI 46 for 12 yards (T.Garvin).

1-10-CHI 46 (:03) (Shotgun) M.Barkley pass short middle to J.Langford to 50 for 4 yards (T.Garvin).

END OF QUARTER		Time First Downs					Efficiencies		
	Score	Poss	R	P	\mathbf{X}	T	3 Down	4 Down	
Washington Redskins	41	5:48	1	1	0	2	1/3	0/0	
Chicago Bears	21	9:12	3	8	0	11	3/3	0/0	

R21

P31

Miscellaneous Statistics Report

Washington Redskins vs Chicago Bears 12/24/2016 at Soldier Field

Ten Longest Plays for Washington Redskins

Yards	Qtr	Play Start	Play Description
61	4	3-4-WAS 39	(1:08) M.Brown left tackle for 61 yards, TOUCHDOWN.
57	1	2-5-WAS 25	(2:39) K.Cousins pass short middle to D.Jackson pushed ob at CHI 18 for 57 yards (D.Bush).
46	2	3-1-WAS 38	(12:17) (Shotgun) K.Cousins pass deep right to P.Garcon pushed ob at CHI 16 for 46 yards (H.Jones-Quartey).
29	2	3-10-WAS 9	(5:28) (Shotgun) K.Cousins pass deep middle to D.Jackson to WAS 38 for 29 yards (H.Jones-Quartey).
25	2	2-7-WAS 4	(14:16) (Shotgun) K.Cousins pass short middle to P.Garcon to WAS 29 for 25 yards (T.Porter).
21	1	2-10-CHI 36	(9:48) (Shotgun) K.Cousins pass deep right to D.Jackson to CHI 15 for 21 yards (H.Jones-Quartey).
17	1	3-9-CHI 17	(1:05) (Shotgun) K.Cousins pass short right to C.Thompson for 17 yards, TOUCHDOWN.
16	1	1-10-WAS 48	(10:07) (No Huddle) K.Cousins pass deep left to P.Garcon ran ob at CHI 36 for 16 yards.
16	4	2-15-WAS 30	(8:57) K.Cousins pass deep middle to R.Grant to WAS 46 for 16 yards (H.Jones-Quartey).
15	2	1-10-CHI 24	(2:00) R.Kelley right guard to CHI 9 for 15 yards (J.Freeman). WAS-R.Kelley was injured during the play.

Ten Longest Plays for Chicago Bears

Yards	Qtr	Play Start	Play Description
37	2	1-10-CHI 42	(:53) (Shotgun) M.Barkley pass deep left to A.Jeffery to WAS 21 for 37 yards (J.Norman).
32	2	3-8-WAS 33	(7:11) (Shotgun) M.Barkley pass deep right to C.Meredith to WAS 1 for 32 yards (G.Toler).
28	2	1-10-CHI 37	(8:52) (Shotgun) J.Howard right end to 50 for 13 yards (D.Ihenacho).
23	1	1-10-WAS 32	(4:50) (Shotgun) J.Howard left guard to WAS 9 for 23 yards (G.Toler).
21	1	1-5-CHI 30	(:23) M.Barkley pass deep left to C.Meredith to WAS 49 for 21 yards (B.Breeland).
21	2	1-10-WAS 21	(:41) (Shotgun) M.Barkley pass deep right to C.Meredith for 21 yards, TOUCHDOWN.
20	4	1-10-CHI 26	(4:31) J.Howard left end pushed ob at CHI 46 for 20 yards (D.Everett).
18	1	3-18-CHI 22	(6:35) (Shotgun) M.Barkley pass deep middle to D.Thompson to CHI 40 for 18 yards (D.Everett).
18	1	1-10-CHI 40	(5:54) M.Barkley pass short middle to A.Jeffery to WAS 42 for 18 yards (J.Norman; D.Whitner).
16	3	1-10-CHI 30	(:34) (No Huddle, Shotgun) J.Howard left tackle to CHI 46 for 16 yards (D.Whitner).

Touchdown Sco	ring Information	Offense	Defense	Special Teams
VISITOR	Washington Redskins	5	0	0
HOME	Chicago Bears	3	0	0

Player Scoring Information

Club	Player	TD	Rush TD	Rec KO	O TD	Punt In TD	t TD	Fum TD	Misc TD	FG	ХP	2Pt Rush	2Pt Rec	Sfty	Points
WAS	K.Cousins	0	2	0	0	0	0	0	0	0	0	0	0	0	12
WAS	C.Thompson	0	1	1	0	0	0	0	0	0	0	0	0	0	12
WAS	D.Hopkins	0	0	0	0	0	0	0	0	2	5	0	0	0	11
WAS	M.Brown	0	1	0	0	0	0	0	0	0	0	0	0	0	6
CHI	J.Langford	0	1	0	0	0	0	0	0	0	0	0	0	0	6
CHI	D.Thompson	0	0	1	0	0	0	0	0	0	0	0	0	0	6
CHI	C.Meredith	0	0	1	0	0	0	0	0	0	0	0	0	0	6
CHI	C.Barth	0	0	0	0	0	0	0	0	0	3	0	0	0	3

Possession Detail	First H	alf	Second I	Half	Game			
	Visitor	Home	Visitor	Home	Visitor	Home		
Largest Lead	17	0	20	0	20	0		
Drives Leading	4	0	5	0	9	0		
Time of Possession Leading	12:18	0:00	14:19	0:00	26:37	0:00		
Largest Deficit	0	-17	0	-20	0	-20		
Drives Trailing	0	4	0	6	0	10		
Time of Possession Trailing	0:00	10:25	0:00	15:41	0:00	26:06		
Times Score Tied Up		0		0		0		
Lead Changes		1		0		1		

Playtime Percentage

Percent of playtime per player on offense, defense and special teams

	Percent of playtime per player on offense, defense and special teams Washington Redskins Chicago Bears													
		Offense	Defe	nse	Special '	Teams	ams		Offense			ense	Special Teams	
S Lauvao	G	67 100%			7	26%	J Sitton	G	69	100%			4	15%
B Scherff	G	67 100%			7	26%	T Larsen	С	69	100%			4	15%
M Moses	Т	67 100%			2	7%	B Massie	Т	69	100%			4	15%
K Cousins	QB	67 100%					C Leno	Т	69	100%			4	15%
T Williams	Т	67 100%					M Barkley	QB	69	100%				
V Davis	TE	64 96%			2	7%	C Whitehair	G	69	100%				
S Long	G	60 90%			2	7%	A Jeffery	WR	66	96%				
J Crowder	WR	56 84%			4		C Meredith	WR	62	90%				
P Garcon	WR	44 66%					D Brown	TE	46	67%			8	30%
R Kelley	RB	34 51%			1	4%	J Howard	RB	39	57%				
D Jackson	WR	30 45%					D Thompson	WR	37	54%			8	30%
R Grant	WR	29 43%			14	52%	J Bellamy	WR	31	45%			16	59%
C Thompson	RB	22 33%			4	15%	J Langford	RB	29	42%				
M Harris	WR	21 31%			6	22%	B Braunecker	TE	21	30%			16	59%
M Brown	RB	15 22%			10	37%	L Paulsen	TE	9	13%			12	44%
D Carrier	TE	11 16%			7	26%	M Pruitt	TE	3	4%			9	33%
T Nsekhe	T	9 13%			9	33%	B Addison	WR	1	1%			9	33%
J Sullivan	С	7 10%			9	33%	M McCants	T	1	1%			4	15%
J Norman	CB		68	99%	5	19%	A Amos	FS	•	170	67	100%	11	41%
G Toler	CB		56	81%	10	37%	N Kwiatkoski	LB				100%	1	4%
M Foster	LB		51	74%	7	26%	J Banks	СВ			65	97%	-	170
T Murphy	LB		50	72%	14	52%	A Hicks	DE			61	91%	7	26%
D Ihenacho	SS		48	70%	14	52%	J Freeman	LB			60	90%	,	2070
C Baker	DE		48	70%			T Porter	СВ			52	78%		
P Smith	LB		47	68%	4	15%	H Jones-Quartey	SS			50	75%	8	30%
E Hood	DE		42	61%	7	26%	P McPhee	LB			48	72%	4	15%
W Compton	LB		39	57%	2	7%	W Young	LB			44	66%	4	15%
B Breeland	CB		38	55%	7	26%	M Unrein	DE			36	54%	6	22%
R Kerrigan	LB		38	55%	4	15%	C Wilson	DE			34	51%	11	41%
W Blackmon	FS		34	49%	7	26%	B Callahan	СВ			31	46%	1	4%
D Whitner	SS		34	49%			J Bullard	DE			28	42%	1	470
M Spaight	LB		30	43%	12	44%	S Acho	LB			24	36%	21	78%
K Fuller	СВ			42%	4	15%	L Floyd	LB			19	28%	21	7070
C Jenkins	DT			36%	4	15%	D Hall	СВ			15	22%	6	22%
R Jean Francois	DE			33%	5	19%	D Bush	SS			13	19%	U	22 /0
D Everett	FS			30%	15	56%	D Hurst	CB				16%	13	48%
T Garvin	LB			25%	15	56%		DE			9	13%	13	TO 70
M Ioannidis	DT			12%	10	37%	C Washington C Prosinski	FS			3	4%	23	85%
D Phillips	СВ		6	9%	12	44%	CM M				3	470	23	
L Trail	LB		6	9%	2	7%		CB						85%
Z Vigil	LB		1	1%	15	56%	C Jones	LB					22	81%
D Hopkins	K				15		J Timu	LB					12	44%
T Way	P				9		C Barth	K					8	30%
N Sundberg	LS				9		P Scales	LS					6	22%
A Kouandjio	G				5	19%	P O'Donnell	Р					6	22%

C Edison C 4 15%