# SAN DIEGO CHARGERS (5-7) at CAROLINA PANTHERS (4-8)

Sunday, December 11, 2016 — 10:00 a.m. PT

Bank of America Stadium (73,504) — Charlotte, North Carolina

# **2016 SCHEDULE & RESULTS**

# **REGULAR SEASON**

Sun.	Sept.	11	at Kansas City	Arrowhead Stadium	L 2	.7-33 (OT)
Sun.	Sept.	18	JACKSONVILLE	Qualcomm Stadium	W	38-14
Sun.	Sept.	25	at Indianapolis	Lucas Oil Stadium	L	22-26
Sun.	Oct.	2	<b>NEW ORLEANS</b>	Qualcomm Stadium	L	34-35
Sun.	Oct.	9	at Oakland	O.co Coliseum	L	31-34
Thur.	Oct.	13	DENVER	Qualcomm Stadium	W	21-13
Sun.	Oct.	23	at Atlanta	Georgia Dome	W 3	3-30 (OT)
Sun.	Oct.	30	at Denver	Sports Authority Field	L	19-27
Sun.	Nov.	6	TENNESSEE	Qualcomm Stadium	W	43-35
Sun.	Nov.	13	MIAMI	Qualcomm Stadium	L	24-31
	BYE					
Sun.	Nov.	27	at Houston	NRG Stadium	W	21-13
Sun.	Dec.	4	TAMPA BAY	Qualcomm Stadium	L	21-28
Sun.	Dec.	11	at Carolina	Bank of America Stadium	10:00	a.m. FOX
Sun.	Dec.	18	OAKLAND	Qualcomm Stadium	*1:25	p.m. CBS
Sat.	Dec.	24	at Cleveland	FirstEnergy Stadium	10:00	a.m. CBS
Sun.	Jan.	1	KANSAS CITY	Qualcomm Stadium	*1:25	p.m. CBS
*Subj	ect to	Flex	ible Scheduling			

# **TELEVISION AND RADIO COVERAGE**

FOX SPORTS (Fox 5 in San Diego) — Sam Rosen (play-by-play), Brady Quinn (analyst) and Jennifer Hale (reporter)



**Spanish Radio** — **Pulsar 107.3 FM (San Diego)** — **Jorge Villanueva** (play-by-play) and **Tony Alvarez** (analyst)



Rock 105.3 FM, XTRA Sports 1360 AM (San Diego) & KLAC 570 AM (Los Angeles & Orange County) — Josh Lewin (play-by-play)

Home games in **BOLD CAPS** 





and **Nick Hardwick** (analyst) — The Chargers radio network includes KATY 101.3 FM in Temecula and the Inland Empire; KNWH 1250 AM in the Yucca Valley; KNWZ 94.3 FM in Palm Springs; KAVL 610 AM in Palmdale and Lancaster; KRAK 910 AM in Victorville and Hesperia; KRLV 1340 AM in Las Vegas; KXO 107.5 FM in the Imperial Valley and Yuma, Arizona, and Sirius Satellite Radio. Network stations are subject to change.

**Chargers.com** — All Chargers radio broadcasts are streamed live on www.chargers.com. Broadcasts will begin two hours before kickoff and continue for 90 minutes after the game ends.



# **PRACTICE & MEDIA SCHEDULE**

Wed. Dec. 7 Practice 12:00-1:30 p.m.

Conf. Calls: Ron Rivera (Time TBD) & Panthers player (Time TBD)

Thurs. Dec. 8 Practice 11:05-12:30 p.m. Fri. Dec. 9 Practice 10:35-11:35 a.m.

The first 30 minutes approx. (stretch and individual) are open to local media. Head Coach **Mike McCoy** will be available after practice and the locker room will be open for 45 minutes. Quarterback **Philip Rivers** will be available at the podium on Wednesday. It will be Rivers' only availability for the week.

# **FOR IMMEDIATE RELEASE**

# **MONDAY, DECEMBER 5, 2016**

The San Diego Chargers return to the road to take on the defending NFC Champion Carolina Panthers on Sunday, Dec. 11 at Bank of America Stadium in Charlotte, North Carolina. Kickoff is 10 a.m. PT.

FOX Sports (Fox 5 in San Diego) will televise the game with veteran play-by-play man **Sam Rosen** and former NFL quarterback **Brady Quinn** calling the game from the booth, while **Jennifer Hale** reports from the field



Carolina comes into Sunday's game at 4-8. The Panthers have lost two straight and are 3-3 in their last six. They are 3-3 at home this season.

# **CHARGERS POSTGAME NOTES FROM WEEK 13 VS. TAMPA BAY**

- Antonio Gates played in his 200th career game, tying Junior Seau and Russ Washington for the most games played by a full-time position player in franchise history. The only player to appear in more games is former long snapper David Binn, who played in 256 career games.
- Center **Matt Slauson** also hit a milestone, playing in his 100th career game.
- **Philip Rivers** passed for 225 yards to raise his career total to 44,800 and move past **Drew Bledsoe** (44,611) into 12th all-time. Rivers is the Chargers' all-time leading passer.
- Rivers' longest pass of the day was a 40-yard touchdown to **Tyrell Williams**. It was Rivers' 13th completion this season of 40 yards or longer, leaving him one shy of his career high (14) that he set in 2010.
- **Rivers** threw two touchdowns against the Buccaneers to raise his season total to 25. It marked his ninth-straight season with 25 or more, the third-longest streak in NFL history.
- Williams caught a touchdown pass in his fourth straight game.
- **Melvin Gordon** scored his 10th rushing touchdown of the season. It marked the 16th time in franchise history and the first since time 2010 (**Mike Tolbert**) that a Chargers player has achieved the feat.
- **Gordon** finished the game with 138 yards from scrimmage to raise his season total to 1,411. It's just the 17th time in franchise history that a player has topped 1,400 yards in a season.
- Casey Hayward recorded his League-leading seventh interception, a new career high. It equals the most by a Chargers defender since 2011 (seven). Hayward has a pick in four of the Chargers' last five games.
- The Chargers are the only team in the NFL with a takeaway in every game this season. Dating back to last season, the Chargers have at least one takeaway in 18 straight games. It's the longest active streak in the NFL.
- The Chargers held the Buccaneers to 81 yards rushing and now have held nine of their 12 opponents this season to less than 100 yards on the ground.
- **Joey Bosa** had the Chargers' only sack to raise his season total to 5.5. He is second on the team behind **Melvin Ingram** (six).

# WHAT TO WATCH FOR VS. THE PANTHERS

- Antonio Gates is expected to play in his 201st career game on Sunday. It will set
  a new franchise record for the most games played by a full-time position player.
  The only player to appear in more games is former long snapper David Binn, who
  played in 256 career games.
- **Gates** has 109 career touchdown catches, second all-time among tight ends. He needs two to tie **Tony Gonzalez** (111) for most all-time at the position.
- Gates has a touchdown catch in three of the Chargers' last five games.

- Philip Rivers is expected to play in his 174th consecutive game on Sunday, which would tie Mike Scifres (2003-14) for the third in team history.
- Rivers has completed 13 passes this season of 40 yards or longer, second in the NFL to Atlanta's **Matt Ryan** (15). Rivers needs just two more 40-plus yard completions to set a new career high. In 2010, he led the NFL with 14.
- Rivers next 300-yard passing game will be the 51st of his career, which would tie Dan Fouts' franchise record.
- **Melvin Gordon** is the NFL's fourth-leading rusher with 992 yards this season. He needs just eight more for the 20th 1,000-yard rushing season in franchise history and first since **Ryan Mathews** had 1,255 in 2013.
- Gordon leads the Chargers and ranks fourth in the NFL with 12 touchdowns
  this season: 10 rushing and two receiving. Should Gordon score three more,
  it would mark the ninth time that a player in franchise history has scored 15
  or more touchdowns in a season. LaDainian Tomlinson did it six times, while
  Chuck Muncie and Lance Alworth each did it once. Tomlinson scored a franchise-record 31 touchdowns in 2006.
- When Gordon reaches 1,000 rushing yards, he'll become just the 11th player in franchise history and first since LaDainian Tomlinson in 2008 to rush for 1,000 yards and 10 touchdowns in a season.
- Gordon has three 40-plus yard rushes this season, tied for most in the NFL.
- **Gordon** has 1,411 total yards from scrimmage this season (992 rushing and 419 receiving), to rank third in the NFL. With 89 more yards, Gordon would record just the 15th 1,500-yard season in franchise history. At his current rate of 117.6 yards per game, Gordon would finish the year with 1,811 scrimmage yards, which would be the fifth highest for a season in franchise history.
- Tyrell Williams leads the Chargers with six touchdown catches, including a
  touchdown catch in the Chargers' last four games. He's the first Chargers
  wide receiver since Vincent Jackson (2009) to catch a TD pass in four straight
  games. Should he catch one on Sunday in Carolina, he'd become the first
  wide receiver since John Jefferson in 1980 with touchdown catches in five
  straight. Jefferson caught TD passes in six straight during that '80 season.
- **Williams** leads the Chargers with 837 receiving yards. He's 163 away from a 1,000-yard season. Should he get there, it would mark the 36th 1,000-yard season in franchise history.
- Should Williams reach 1,000 yards receiving and catch 10 touchdown passes, it would mark just the 16th time in franchise history and the first time since 2005 (Gates) that a Chargers player reached both totals in a season.
- Williams leads the Chargers with a 15.8-yard receiving average (min. 10 rec.).
   He has 11 catches this season of 25 yards or longer, tied for second in the League.
- **Hunter Henry** has five touchdown catches, tied for third in the NFL among all rookies. All five have come in the Chargers' last eight games.
- The Chargers are the only team in the NFL this season with 10 touchdowns scored by its running backs, wide receivers and tight ends. San Diego's 10 TDs by it's tight ends are most among any team in the League.
- The Chargers are averaging 27.8 points per game in 2016, fourth in the NFL. If the season were to end today, it would mark the ninth-highest average in franchise history. The all-time mark (32.0) was set by the 1982 squad during the nine-game strike-shortened season. The team mark for a full 16-game season is 30.8, set in 2006. Those are the only two times the Chargers have averaged more than 30.0 points per game.
- The Chargers have scored 30 or more points five times this season, tied with Carolina, Dallas and New England for fourth in the NFL. Only Atlanta and Oakland (seven) and New Orleans (six) have more 30-point games.
- Casey Hayward has set a new career high and he leads the NFL with seven interceptions. They are the most by a Chargers defender since 2011. Should he record one more, it would tie for the third-most in a season in franchise history and it will mark the most in a season by a player since Antonio Cromartie recorded a franchise-record 10 in 2007. Hayward has a pick in two straight and four of the Chargers' last five games.
- Eleven of the Chargers' 12 games this season have been decided by eight points or less, tied with Detroit for most in the NFL.

- The Chargers are the only team in the NFL with a takeaway in every game this season. Dating back to last season, the Chargers have at least one takeaway in 18 straight games. It's the longest active streak in the NFL.
- The Chargers have 24 total takeaways this season, second in the NFL behind Kansas City's 25. The Bolts' 15 interceptions lead the league, while the Chargers' nine fumble recoveries are tied for seventh. The Chargers have scored 65 points following takeaways this season, seventh in the NFL.
- The Chargers have scored defensive touchdowns in three games this season.
   All-time, the Chargers are 88-39 in games when they score a defensive touchdown and 25-17 since 2000.
- The Chargers are tied with New England for the NFL lead with seven touchdowns on their first offensive possession this season, including five of the last seven games.
- For the season, **Philip Rivers** has the highest passer rating (148.9) on gameopening drives. He's completed 33 of 39 for 450 yards with four touchdowns and no interceptions on opening drives this season.
- The Chargers also rank near the top of the league on their first offensive possession of the second half, tying for fourth in the NFL with 37 points. The Chargers have five TDs and one FG on their opening drive of the third quarter.
- The Chargers own the NFL's fourth-leading rush defense (89.1 yards per game) and have held nine of their 12 opponents this season to less than 100 yards on the ground.
- The Bolts have held three of the NFL's top seven rushers this season in check. In Week 9, the Chargers held Tennessee's **DeMarco Murray**, the League's second-leading rusher, to 51 yards on 14 carries. In Week 10, the Chargers held Miami's **Jay Ajayi**, the League's seventh-leading rusher, to 79 yards on 19 carries. And in Week 12, the Chargers held Houston's **Lamar Miller**, the League's eighth-leading rusher, to 57 yards on 19 carries.
- Joey Bosa ranks second on the team behind Melvin Ingram (six) with 5.5 sacks. Bosa's 5.5 are tied for third in the NFL among all rookies. Bosa is tied for third with Tampa Bay's Noah Spence. He and Spence were college teammates at Ohio State.
- **Josh Lambo** has hit 47 career field goals, seventh in franchise history. Lambo needs three more to reach 50 and move into a tie for sixth on the franchise's all-time list with **George Blair** (1961-64). Lambo has hit 21 field goals this season and 35 of 38 point after tries. His 98 total points are tied for 10th in the NFL.
- Lambo's had 59 of his 73 kickoffs go for touchbacks, most in the NFL.

# **FAMILIAR FACES**

Chargers outside linebacker **Melvin Ingram** was born in Hamlet, North Carolina and prepped at Richmond County High School in Rockingham. Inside linebacker **Denzel Perryman's** older brother, Desmond Jr., played at North Carolina Methodist. Quarterback **Philip Rivers** played collegiately at North Carolina State. A five-time MVP in bowl games, Rivers is still the Wolfpack's all-time leader for career passing yards, attempts, completions, touchdowns, completion percentage, and 300 and 400-yard games.

Chargers General Manager **Tom Telesco** was a scouting assistant in Carolina from 1995-96 and an area scout in 1997. Head Coach **Mike McCoy** began coaching in 2000, joining Carolina as an offensive assistant. Just four weeks into his first season with the Panthers, he was elevated to quarterbacks coach after the team's position coach stepped down. McCoy would go on to spend nine seasons in Carolina, serving as wide receivers coach (2001), quarterbacks coach (2002-08) and passing game coordinator (2007-08). Carolina made three playoff appearances, won two division titles, went to two NFC Championship Games and played in Super Bowl XXXVIII (2003) while McCoy was on staff.

Linebackers Coach **Bob Babich** coached at East Carolina from 1992-93. Offensive Line Coach **Jeff Davidson** was Carolina's offensive coordinator from 2007-10. During his first two seasons, (2007-08), McCoy was the Panthers' quarterbacks coach and passing-game coordinator. Senior Offensive Assistant **Fred Graves** coached wide receivers in Carolina from 2011-12. Defensive Backs Coach **Ron Milus** was Carolina's secondary coach from 2009-10. Assistant Defensive Backs Coach **Chris Harris** played for Carolina from 2007-09.

Panthers Head Coach Ron Rivera worked with the Chargers from 2007-10. He coached inside linebackers before taking over as the team's defensive coordinator midway through the 2008 season. Running game coordinator John Matsko coached at USC from 1987-91. Assistant Head Coach and Secondary Coach **Steve Wilks** oversaw the Chargers' secondary from 2009-11. He added the title of assistant head coach in 2011. Director of Player Personnel Don Gregory worked as an area scout with the Chargers from 1995-99. College Scout Jeff Beathard, son of former Chargers General Manager Bobby Beathard, worked in the Chargers' scouting department from 1994-02. Pro Scout **Don Warren** went to San Diego State.

Tackle Mike Remmers spent time with the Chargers in 2013. Mike Tolbert was a running back and special teams standout for the Chargers from 2008-11. Fozzy Whittaker played for San Diego in 2013.

Other Panthers with ties to Southern California include tight end Ed Dickson (Bellflower), defensive end Wes Horton (Sherman Oaks, Notre Dame HS and USC), linebacker Jared Norris (Bakersfield) and center Ryan Wendell (Diamond Bar). Practice squad tight end **Pearce Slater** attended San Diego State and is from Woodland Hills, Calif.

# **PERFORMANCES OF NOTE VS. THE PANTHERS**

- Playing for Philadelphia in 2009, King Dunlap made his NFL debut at Carolina.
- In 2012, Antonio Gates tied Lance Alworth's franchise record with his 81st-career touchdown during a game against



- Playing for Jacksonville in 2011, **Dwight Lowery** had a season-high three passes defensed in a game at Carolina.
- Philip Rivers has faced Carolina twice in his career, completing 33 of 50 (66.0 pct.) for 338 yards with four touchdowns and no interceptions for a 111.9 rating.

# **CHARGERS-PANTHERS SERIES AT A GLANCE**

#### Carolina 4, Chargers 1 (.200)

1997	at San DiegoL7-26	2008	at San Diego L 24-26
2000	at CarolinaL22-30	2012	at San Diego
2004	at CarolinaW17-6		-

Current Streak: Panthers won two

Chargers' record on the road vs. the Panthers: 1-1 Chargers' record at home vs. the Panthers: 0-3 Longest Chargers winning streak: One games, 2004

Longest Panthers winning streak: Two games, 1997-00 & 2008-current **Last time at Bank of America Stadium:** Chargers 17, Panthers 6 (10/24/04)

First Meeting: Carolina 26, Chargers 7 (9/14/97)

Mike McCoy vs. Carolina: 0-0

# **HEAD COACHES**

Mike McCoy is in his fourth season as head coach of the Chargers. He has won 28 games, including playoffs, in his first threeplus seasons with the team. He led the Chargers to the playoffs in his first season in 2013 as the Bolts went 9-7 and won four straight and five of their last six to close out the regular season, McCov

Chargers to a similar 9-7 mark in 2014.



including a thrilling season-ending overtime win against Kansas City that vaulted the Chargers into the postseason. During that stretch, the Chargers defeated Kansas City twice, and Denver and Oakland once each to finish 4-2 in the AFC West. McCoy then led the Chargers to a Wild Card Playoff win in Cincinnati for the franchise's first playoff victory since 2008. McCoy led the

Prior to joining the Chargers, McCoy was the offensive coordinator in Denver from 2010-12; the offensive coordinator and quarterbacks coach in 2009; the quarterbacks and passing game coordinator in Carolina from 2007-08; the guarterbacks coach in Carolina from 2002-06; the wide receivers coach in Carolina in 2001, and the offensive assistant and quarterbacks coach in Carolina in 2000.

Hired in 2011, Ron Rivera has guided Carolina to a Super Bowl appearance,



an NFC Championship and three NFC South titles. He is a two-time (2013 and 2015) Associated Press NFL Coach of the Year. In 2015, Rivera led the Panthers to the second Super Bowl appearance in team history following a franchise-best 15-1 record and their third consecutive NFC South championship. In the process, Carolina be-

came the fourth team in the Super Bowl era to start a season 14-0. Before joining the Panthers, Rivera coached the San Diego Chargers (2007-10), Chicago Bears (2004-06, 1997-98) and Philadelphia Eagles (1999-03). In 2006, the Bears appeared in Super Bowl XLI.

Rivera is just the third Latino head coach in NFL history, joining Tom Flores and Tom Fears.

A second-round draft choice in 1984 by Chicago, Rivera played nine seasons with the Bears. Primarily an outside linebacker, he was a member of the Bears' 1985 Super Bowl XX champion team.

# **NEVER A DOUBT**

On Oct. 23 in Atlanta, the Chargers overcame a 17-point second-quarter deficit to defeat the Falcons 33-30 in overtime. It marked the third year in a row under Mike McCoy that the Chargers have overcome a 17-point deficit to win a game. Only four other teams in NFL history have accomplished the feat. Among them, McCoy is only the fourth head coach to win games when trailing by 17 or more with the same team in three straight seasons. The others are the New York Giants' Steve Owens (1949-51), New Orleans' Jim Haslett (2001-03) and Green Bay's Mike McCarthy (2013-15).

# **CLOCK MANAGEMENT**

On Nov. 6 against Tennessee, the Chargers possessed the ball for a season-high 36:29 in handing the Titans a 43-35 defeat. The Chargers are now 3-1 this season and have won three straight and are 18-4 under **Mike McCoy** (since 2013) in which their time of possession is at least 34:00.



Date	Opponent	Possession	Result	Score
09/15/13	at Philadelphia	40:17	Won	33-30
09/29/13	vs. Dallas	34:03	Won	30-21
10/14/13	vs. Indianapolis	38:31	Won	19-9
10/20/13	at Jacksonville	37:30	Won	24-6
11/10/13	vs. Denver	38:03	Lost	20-28
12/08/13	vs. N.Y. Giants	36:56	Won	37-14
12/12/13	at Denver	38:49	Won	27-20
12/22/13	vs. Oakland	34:42	Won	26-13
12/29/13	vs. Kansas City	37:08	Won	27-24 (OT)
09/14/14	vs. Seattle	42:15	Won	30-21
10/05/14	vs. N.Y. Jets	38:54	Won	31-0
10/12/14	at Oakland	37:02	Won	31-28
11/16/14	vs. Oakland	34:46	Won	13-6
12/20/14	at San Francisco	34:19	Won	38-35 (OT)
09/13/15	vs. Detroit	38:12	Won	33-28
10/18/15	at Green Bay	38:00	Lost	20-27
12/20/15	Miami	38:53	Won	30-14
12/24/15	at Oakland	35:04	Lost	20-23 (OT)
09/11/16	at Kansas City	34:01	Lost	27-33 (OT)
09/18/16	Jacksonville	34:52	Won	38-14
10/23/16	at Atlanta	35:29	Won	33-30 (OT)
11/06/16	Tennessee	36:29	Won	43-35

#### **MEDICAL REPORT**

Every team in the National Football League deals with injuries, but the Chargers have been hit particularly hard by seasonending injuries in 2016. Ten games into the season, the Chargers have already lost their only Pro Bowl player from 2015, their second and fourth-leading rushers from 2015, three of their top four pass catchers from 2015 and the team's leading special teams tackler from 2015. Here's a look at key injuries the Bolts have sustained.

# **Training Camp:**

**WR Stevie Johnson** (knee) - Fourth-leading receiver in 2015 (45-497-3) **NT Sean Lissemore** (shoulder)

# Preseason:

TE Jeff Cumberland (Achilles)

RB Branden Oliver (Achilles) - Fourth-leading rusher in 2015 (31-108-0)

### Regular Season:

WR Keenan Allen (knee) - Second-leading receiver in 2015 (67-725-4)

**RB Danny Woodhead** (knee) - Second-leading rusher (98-336-3) and leading receiver (80-755-6) in 2015

LB Manti Te'o (Achilles) - Leading tackler (107) in 2015

CB Jason Verrett (knee) - Pro Bowl starter in 2015

ILB Nick Dzubnar (knee) - Leading special teams tackler (13) in 2015

DT Caraun Reid (knee)

RB-KR Dexter McCluster (forearm)

NT Brandon Mebane (biceps)

**OLB Jerry Attaochu** (foot)

(Allen was injured Week 1 at Kansas City, Woodhead Week 2 vs. Jacksonville, Te'o Week 3 at Indianapolis, Reid Week 7 at Atlanta, Mebane Week 10 vs. Miami and Attaochu Week 12 at Houston)

# **JERSEYS OF 2016**

The Chargers will wear a total of four different jerseys during the 2016 regular season. The Bolts will wear their white jerseys 10 times, their Powder Blue alternate jerseys twice, their Navy Blue jerseys three times and the NFL Color Rush jerseys Thursday night vs. the Broncos. Here's a look at this year's jerseys and which dates the Bolts will wear each one. Home games are in **bold**.

# White Jerseys

Sun.	Sept.	11	at Kansas City
Sun.	n. Sept. 18		vs. Jacksonville
	(Whit	e H	ot Sunday)
Sun.	Sept.	25	at Indianapolis
Sun.	Oct.	2	vs. New Orleans
Sun.	Oct.	9	at Oakland
Sun.	Oct.	23	at Atlanta





Thur. Oct. 13 vs. Denver



Sun. Nov. 6 vs. Tennessee Sun. Dec. 18 vs. Oakland

# **Navy Blue**

Sun. Nov. 13 vs. Miami
Sun. Dec. 4 vs. Tampa Bay
Sun. Jan. 1 vs. Kansas City







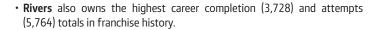


# THE PHILIP RIVERS FILE

**Philip Rivers** is the Chargers' franchise record holder and he ranks 12th all-time for career passing yards with 44,800.

# **NFL ALL-TIME PASSING YARDS**

	THE FALL THEFT ADDITION	711100
1.	Peyton Manning	71,940
2.	Brett Favre	71,838
3.	Drew Brees	64,816
4.	Dan Marino	61,361
5.	Tom Brady	60,498
6.	John Elway	51,475
7.	Warren Moon	49,325
8.	Eli Manning	47,284
9.	Fran Tarkenton	47,003
10.	Vinny Testaverde	46,233
11.	Ben Roethlisberger	46,029
12.	Philip Rivers	44,800



 Rivers finished the 2015 season with 4,792 passing yards, second-most in the NFL and the second-most in a season in franchise history. Rivers fell just 10 yards shy of matching Dan Fouts' 1981 franchise record of 4,802 yards. Rivers holds eight of the top 10 single-season passing yardage marks in franchise history.

# **SINGLE-SEASON PASSING YARDS**

1.	Dan Fouts, 1981	4,802
2.	Philip Rivers, 2015	4,792
3.	Dan Fouts, 1980	4,715
4.	Philip Rivers, 2010	4,710
5.	Philip Rivers, 2011	4,624
6.	Philip Rivers, 2013	4,478
7.	Philip Rivers, 2014	4,286
8.	Philip Rivers, 2009	4,254
9.	Dan Fouts, 1979	4,082
10.	Philip Rivers, 2008	4,009

• **Rivers** surpassed 4,500 passing yards for the season for the third time in his career in 2015. They are the most in team history and tied for the fourthmost in NFL history. Meanwhile, Rivers' tally of career 4,000-yard seasons is at seven, a total that ranks fourth in NFL history. Rivers is 647 yards away from an eighth-career 4,000-yard campaign.

# **MOST NFL 4,500-YARD SEASONS (PASSING)**

1.	Drew Brees7
	Peyton Manning6
3.	Tom Brady4
4.	

# MOST NFL 4,000-YARD SEASONS (PASSING)

4.	Philip Rivers	7
3.	Tom Brady	8
2.	Drew Brees	10
1.	Peyton Manning	14

 Rivers has passed for 3,353 yards this season, his 11th-consecutive 3,000yard season, which ties Ben Roethlisberger for fifth in NFL history.

# **MOST CONSECUTIVE 3,000-YARD SEASONS (PASSING)**

1.	Brett Favre (1992-09)	18
2.	Drew Brees (2004-16)	13
	Peyton Manning (1998-10)	13
4.	Eli Manning (2005-16)	
5.	Philip Rivers (2006-16)	
	Ben Roethlisberger (2006-16)	

• **Rivers** has thrown 25 touchdown passes this season, for a ninth-straight 25-TD season. It is the third-longest streak in NFL history.

### MOST CONSECUTIVE 25-TOUCHDOWN SEASONS (PASSING)

3.	Philip Rivers (2008-16)	9
2.	Drew Brees (2006-16)	11
1.	Peyton Manning (1998-2010)	13

 Rivers' 25 touchdown passes this season leave him five away from a fifthcareer 30-TD season. Currently, he is tied with Dan Marino and Tony Romo for the fourth-most 30-TD seasons in NFL history (four).

# MOST NFL 30-TOUCHDOWN SEASONS (PASSING)

1.	Drew Brees*, Brett Favre, Peyton Manning	J9
2.	Tom Brady	6
3.	Aaron Rodgers	5
4.	Philip Rivers, Dan Marino, Tony Romo	4
	*includes 2016	

• Rivers set new franchise marks and led the NFL in both completions (437) and attempts (661) in 2015. His 661 attempts in 2015 were sixth-most for a season in NFL history. Rivers owns six of the 10 highest pass completion and pass attempt seasons in franchise history.

# **CHARGERS SINGLE-SEASON PASS COMPLETIONS**

1.	Philip Rivers, 2015	437
2.	Philip Rivers, 2014	379
3.	Philip Rivers, 2013	378
4.	Philip Rivers, 2011	366
5.	Dan Fouts, 1981	360
6.	Philip Rivers, 2010	357
7.	Dan Fouts, 1980	348
8.	Philip Rivers, 2012	338
9.	Dan Fouts, 1979	332
10.	Drew Brees. 2005	323

# **CHARGERS SINGLE-SEASON PASS ATTEMPTS**

1.	Philip Rivers, 2015	661
2.	Dan Fouts, 1981	609
3.	Dan Fouts, 1980	589
4.	Philip Rivers, 2011	582
5.	Philip Rivers, 2014	570
6.	Philip Rivers, 2013	544
7.	Philip Rivers, 2010	541
8.	Dan Fouts, 1979	530
9.	Philip Rivers, 2012	527
10.	Drew Brees, 2002	526

 Rivers is the franchise's all-time leader for touchdown passes (306) and he ranks eighth on the NFL's all-time touchdowns list.

# MOST NFL TOUCHDOWN PASSES (CAREER)

8.	Philip Rivers	306
7.	Eli Manning	316
6.	Fran Tarkenton	342
5.		420
4.		447
3.	Drew Brees	458
2.	Brett Favre	508
Ι.	r cy corr iviarii ii g	539

• **Rivers** set a franchise record with 34 touchdown passes in 2008. It's no surprise that he owns seven of the top 12 touchdown passing seasons in franchise history.

# **CHARGERS SINGLE-SEASON TOUCHDOWN PASSES**

Philip Rivers, 2008	34
Dan Fouts, 1981	33
Philip Rivers, 2013	32
Philip Rivers, 2014	31
Philip Rivers, 2010	30
Dan Fouts, 1980	30
Philip Rivers, 2015	29
Philip Rivers, 2009	28
Philip Rivers, 2011	27
Drew Brees, 2004	27
Dan Fouts, 1985	27
John Hadl, 1968	27
	Dan Fouts, 1981

 On Nov. 13 against Miami, Rivers recorded the 50th 300-yard passing game of his career. Rivers now trails Dan Fouts by just one for the franchise mark for career 300-yard games.

# **CHARGERS CAREER 300-YARD PASSING GAMES**

1.	Dan Fouts	51
2.	Philip Rivers	.50

 Rivers is the Chargers' all-time leader with eight career 400-yard passing games and he's tied for fifth in NFL annals.

# **NFL CAREER 400-YARD PASSING GAMES**

5.	Philip Rivers. Carson Palmer. Tom Brady	3
4.	Ben Roethlisberger	)
3.	Dan Marino13	3
2.	Peyton Manning 14	ŧ
Ι.	DLEM BLEEZ 1;	)

# **MORE ON PHILIP RIVERS**

- **Rivers** has started a franchise-record 172 consecutive regular-season games. It's the NFL's second-longest active streak behind **Eli Manning's** 195.
- **Rivers** has 97 regular-season wins, most by a starting QB in franchise history. He's 97-75 (.564) for his career as a starter.
- **Rivers** has posted a passer rating of 120 or higher 41 times during his career. The Chargers are 36-5 (.878) in those games. He has also posted a rating of 130.0 or higher 22 times and the Chargers are 22-0 in those games.
- **Rivers** is 37-27 (.578) as a starter in regular-season AFC West games. In 64 division games, he's completed 1,295 of 2,066 (62.7 pct.) for 15,750 yards with 100 touchdowns and 60 interceptions for a 90.1 passer rating.
- Rivers is one of the NFL's top late-season quarterbacks. Since taking over as the Bolts' starting quarterback in 2006, he has guided the Chargers to a record of 35-14 (.714) in regular-season games played in December and January.
- **Rivers** is not only great in December and January, but in the second half of the season overall. Throughout his career, Rivers is 58-34 (.630) as a starter in games played after Nov. 1 and his 93.8 career passer rating in Games 9-16 of the regular season ranks ninth all-time.
- Rivers is a seven-time AFC Offensive Player of the Week. His seven AFC POW awards rank second in team history to LaDainian Tomlinson's 10.
- Rivers is an 11-time FedEx Air NFL Player of the Week during his career.

# **RIVERS DOES IT AGAIN**

On Oct. 23 at Atlanta, Philip Rivers led the Chargers to a 33-30 come-from-behind victory in overtime. The Chargers trailed the Falcons 27-20 entering the final quarter. The win marked the 22nd fourth-quarter come-from-behind victory of Rivers' illustrious career. Below is a look at all 22 of Rivers' fourth-quarter come-from-behind wins.

Date	Орр.	Deficit	Final Score
10/23/16	at Atlanta*	20-27	Won, 33-30
09/13/15	Detroit	20-21	Won, 33-28
12/20/14	at San Francisco*	21-35	Won, 38-35
11/30/14	at Baltimore	13-23	Won, 34-33
10/12/14	at Oakland	21-28	Won, 31-28
12/29/13	Kansas City*	14-24	Won, 27-24
11/24/13	at Kansas City	24-28	Won, 41-38
09/29/13	Dallas	20-21	Won, 30-21
09/15/13	at Philadelphia	27-23	Won, 33-30
09/11/11	Minnesota	17-14	Won, 24-17
11/07/10	at Houston	21-23	Won, 29-23
11/08/09	at N.Y. Giants	20-14	Won, 21-20
09/14/09	at Oakland	20-17	Won, 24-20
01/03/09	Indianapolis^*	17-14	Won, 23-17
12/21/08	at Tampa Bay	24-20	Won, 41-24
12/14/08	at Kansas City	21-10	Won, 22-21
09/28/08	at Oakland	15-3	Won, 28-18
12/09/07	at Tennessee*	17-3	Won, 23-17
12/24/06	at Seattle	14-13	Won, 20-17
11/26/06	vs. Oakland	14-7	Won, 21-14
11/19/06	at Denver	27-21	Won, 35-27
11/12/06	at Cincinnati	38-28	Won, 49-41
^AFC Wild Ca	rd Playoffs		

<sup>\*</sup>Overtime game

## **GREATEST COME FROM BEHIND WINS IN FRANCHISE HISTORY**

Date	Opponent	Trailed by:	Final Score
Dec. 20, 2014	at San Francisco	21 in third quarter (7-28)	38-35 (OT)
Nov. 12, 2006	at Cincinnati	21 in third quarter (7-28)	49-41
Sept. 13, 2015	Detroit	18 in second quarter (3-21)	33-28
Dec. 14, 2008	at Kansas City	18 in third quarter (3-21)	22-21
Sept. 4, 1994	at Denver	18 in second quarter (6-24)	37-34
Oct. 23, 2016	at Atlanta	17 in second quarter (10-27)	33-30 (OT)
Nov. 19, 2006	at Denver	17 in third quarter (7-24)	35-27
Nov. 22, 1998	Kansas City	17 in fourth quarter (17-34)	38-37
Jan. 8, 1995	Miami	15 in third quarter (6-21)	22-21
Dec. 9, 2007	at Tennessee	14 in fourth quarter (3-17)	23-17 (OT)
Nov. 18, 1984	Miami	14 in fourth quarter (14-28)	34-28 (OT)
Nov. 13, 1994	at Kansas City	13 in third quarter (0-13)	14-13
Dec. 17, 1989	at Kansas City	13 in second quarter (0-13)	20-13
Nov. 8, 1987	at Indianapolis	13 in third quarter (0-13)	16-13
Sept. 10, 1960	Dallas Texans	13 in fourth quarter (7-20)	21-20

# THE ANTONIO GATES FILE

• Antonio Gates is the Chargers' all-time leader in receptions (878), receiving yards (10,971) and touchdown catches (109). All-time among tight ends, Gates, ranks third in catches and yards, and second in touchdown catches. Gates also ranks seventh all-time among all players in touchdown catches. His 109 touchdown catches since he came into the NFL in 2003 are the most in the NFL over the last 13-plus years (2003-current).



#### **NFL ALL-TIME RECEPTIONS (TIGHT ENDS)**

	Antonio Gates	, -
	Jason Witten	
1	Tony Gonzalez	1 325

# **NFL ALL-TIME RECEIVING YARDS (TIGHT ENDS)**

1.	Tony Gonzalez	15,127
2.	Jason Witten	
3	Antonio Gates	10 971

# **NFL ALL-TIME RECEIVING TOUCHDOWNS (TIGHT ENDS)**

1.	Tony Gonzalez	.111
2.	Antonio Gates	109

# **NFL ALL-TIME RECEIVING TOUCHDOWNS (ALL PLAYERS)**

7.	Antonio Gates	109
6.	Tony Gonzalez	111
5.		128
4.		130
3.	Terrelll Owens	153
2.	Randy Moss	156
1.	Jerry Rice	197

• Philip Rivers and Gates have connected on 82 touchdowns during their careers, most in NFL history for a quarterback-tight end tandem. Gates has actually caught 84 touchdown passes since Rivers became the team's starting quarterback in 2006, but two of the touchdown passes were thrown by LaDainian Tomlinson on halfback-option plays (Nov. 26, 2006 vs. Oakland and Sept. 9, 2007 vs. Chicago).

# ALL-TIME TOUCHDOWNS BY QB-TE DUO

1.	Philip Rivers to Antonio Gates	.82
2.	Tom Brady to Rob Gronkowski	. 67
3.	Drew Brees to Jimmy Graham	. 51

• Rivers and Gates' 82 touchdowns are also third-most all-time between a quarterback and receiver. The only combinations with more are Steve Young and Jerry Rice (85) and Peyton Manning and Marvin Harrison (112). Rivers and Gates just need three more to equal Young and Rice.

# **ALL-TIME TOUCHDOWNS BY QB-RECEIVER DUO**

Philip Rivers to Antonio Gates82	
Steve Young to Jerry Rice85	
Peyton Manning to Marvin Harrison112	
	Steve Young to Jerry Rice85

· Gates has 21-career multi-touchdown games, most by a tight end in NFL history.

# **MOST MULTI-TOUCHDOWN GAMES (TIGHT ENDS)**

1.	Antonio Gates	
	Tony Gonzalez	
2	Dob Cronkowski	1/

• Gates caught his first touchdown pass of the season in Week 2 vs. Jacksonville. When he did, he tied Andre Johnson and Anquan Boldin for the longest active season streak with at least one touchdown (14 seasons). It's the second-longest streak among tight ends all time. Tony Gonzalez (17 seasons) holds the all-time record.

# **NOTEWORTHY PERFORMANCES - OFFENSE & SPECIAL TEAMS**

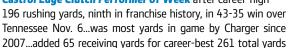
**QUARTERBACKS** 

 Philip Rivers – Team Captain...FedEx Air NFL Player of Week after tying career high with four TD passes in 38-14 win over Jacksonville Sept. 18...completed 12 of 15 with two touchdowns in first half to help Bolts to 21-0 lead...two longest TD passes covered 44 and 45 yards...first game since Sept. 14, 2008 with two TD passes longer than 44 yards...late in game, 10-yard scramble on 3rdand-5 sustained drive that ended with 45-yard TD pass to Travis Benjamin... threw first interception of season Oct. 2 vs. New Orleans...ended string of 141 pass attempts without interception to start season...was longest such stretch in franchise history...completed first nine passes of Saints game for 157 yards and two touchdowns...at halftime was 14 of 17 for 199 yards with two scores and 154.7 rating...tied career high with four touchdown passes Oct. 9 at Oakland...raised career total to 292 to move past Johnny Unitas (290) and Warren Moon (291) and into ninth place all-time...passed for 359 yards for third straight 300-yard game...matched career high with three completions of 50 yards or longer (Oct. 25, 2009 at Kansas City)... hooked up with Hunter Henry for 59 yards, Travis Benjamin for 54 and Tyrell Williams for 50...marked first time since Oct. 20, 1968 versus Denver that three different Chargers receivers had catches of 50 yards or longer in game...11.97 yards per attempt average vs. Raiders was sixth-highest of career...helped Chargers overcome 17-point deficit (27-10) for 33-30 OT win at Atlanta Oct. 23...marked sixth-career win when trailing by 17 or more...team also trailed by seven entering fourth guarter (27-20) marking 22nd-career fourth-quarter comeback win...passed for season-high 371 yards, marking 49th-career 300-yard game...Oct. 30 at Denver, raised career pass attempts total to 5,631 and moved past Dan Fouts (5,604) for most in franchise history...Broncos game was 172nd of career, tying Quentin Jammer for eighth in team history...Nov. 6 in 43-25 win over Tennessee, played in 173rd career game, eighth in franchise history...finished first half of Titans game 16 of 20 for 176 yards and two touchdowns for 136.7 rating, 26th-career game with rating of 130.0 or higher in first half...three TD strikes to raise career total to 301 Nov. 13 vs. Miami and pass John Elway (300) for eighth all-time...300th TD pass was seven-yarder to Hunter Henry on 3rd-and-goal...posted 50th-career 300-yard game with 326 vs. Dolphins... tied career high with four interceptions, all in fourth quarter...three TD passes in 21-13 win at Houston Nov. 27...was 13 of 16 for 148 yards and two TDs (144.8 rating) in first half...went over 3,000 yards for season in first half, marking 11th-straight 3,000-yard campaign, tied for fourth-most in NFL history...Dec. 4 vs. Tampa Bay, passed for 225 yards to raise career total to 44,800 and move past Drew Bledsoe (44,611) for 12th all-time...also threw two TD passes vs. Buccaneers to raise season total to 25 for ninth-straight season of 25-plus, third-longest streak in NFL history.

• Kellen Clemens – Took over as holder on placements Oct. 13 vs. Denver.

#### **RUNNING BACKS**

• Melvin Gordon - Scored first two NFL touchdowns (one and five yards) in Sept. 11 season opener at Kansas City...became first Chargers running back since Gene Foster (1965) to score two rushing touchdowns in first half on kickoff weekend...first NFL 100-yard rushing game (102 yards) and touchdown in 38-14 win Sept. 18 vs. Jacksonville...scored game's first touchdown (three yards)...helped contribute to score with seven-yard run on 3rd-and-2 and 21-yard run later during drive...one-yard touchdown run for 19-13 lead in third quarter Sept. 25 at Indianapolis...two one-yard touchdown runs Oct. 2 vs. New Orleans...first TD gave Bolts 24-14 lead...on drive had 12-yard catch on 3rd-and-12 and four-yard run on 3rd-and-3...18-yard touchdown catch for 17-9 third-quarter lead Oct. 9 at Oakland...became first Charger since Antonio Gates in 2010 to score TD in first five games of season...24yard carry to one on next series set up TD for 24-16 lead...27 carries Oct. 13 vs. Denver, including career-long 48-yard tote...season-best three TDs in 33-30 OT win at Atlanta Oct. 23...scored twice on ground and once through air...raised season TD total to 10, marking most by Chargers player in Games 1-7 since LaDainian Tomlinson (11) in 2005...155 yards from scrimmage, including 111 yards rushing, Oct. 30 at Denver...became first NFL RB since Week 2 of 2015 to rush for more than 100 yards against Denver's defense... **AFC Offensive Player of Week** and **Castrol Edge Clutch Performer of Week** after career-high





from scrimmage, third-most in franchise history...rushed for 100 yards in first half against Titans to become first Chargers running back to rush for 100 yards in half since 2007...43-yard run to Titans' six on first play of second quarter set up TD for 16-0 lead...one-yard TD run in third quarter helped Chargers reclaim lead they would not relinquish (26-21)...helped put away game late in fourth quarter with 47-yard run on 3rd-and-7, followed three plays later by two yarder on 3rd-and-1 to allow Bolts to run out clock...132 total yards Nov. 13 vs. Miami...15-yard catch on 3rd-and-14 in second quarter helped sustain TD drive for 10-0 lead...game-long 18-yard carry on 3rd-and-1 play during TD drive for 14-7 lead in 21-13 win at Houston Nov. 27...10th rushing TD of season Dec. 4 vs. Tampa Bay.

- Kenneth Farrow Logged first NFL carries in 38-14 win over Jacksonville Sept. 18.
- Derek Watt First NFL start and helped Bolts rush for 150 yards in 38-14 win over Jacksonville Sept. 18...first NFL carry good for two yards and first down on 3rd-and-1 play during fourth-quarter touchdown drive Oct. 9 at Oakland...53-yard catch to Broncos' nine set up opening drive TD Oct. 30 at Denver.
- · Ronnie Hillman -
- Dexter McCluster Chargers debut Sept. 25 at Indianapolis and helped set up third quarter TD for 19-13 lead with six-yard catch to Colts' one on 3rd-and-4 play...injured forearm at home Nov. 4 and placed on "Reserve-Non-Football Injury" list Nov. 5.
- Danny Woodhead Four-yard touchdown catch in second quarter for 21-3 lead at Kansas City Sept. 11...Sept. 18 vs. Jacksonville, helped set up first touchdown of game with 23-yard run to Jaguars' three...later left game with knee injury and did not return...placed on "Reserve-Injured" Sept. 19.

# **WIDE RECEIVERS**

- Travis Benjamin First 100-yard game of season (115) and two touchdowns (6 and 45 yards) in 38-14 win over Jacksonville Sept. 18...first gave Chargers 14-0 lead and second 35-0 lead...went over 100 yards on 45-yard scoring catch...43-yard catch in second quarter set up TD that gave Bolts 21-0 lead...tied career-high with 117 yards receiving Oct. 9 at Oakland...54yard catch and run to help set up field goal for 10-6 lead...during late fourth quarter TD drive to get within 34-31, had 11-yard catch on 2nd-and-11 and 23-yarder to Oakland 17...despite dealing with sore knee, 13-yard catchand-run for key 3rd-and-5 conversion during late fourth-quarter TD drive in 33-30 OT win at Atlanta Oct. 23...one-handed 14-yard TD catch in back of end zone late in third quarter on 3rd-and-10 play Oct. 30 at Denver...capped 98-yard drive, team's longest since 2011 season finale, and brought Bolts to within 17-13...also helped contribute to TD on Bolts' opening drive of game with 18-yard catch on 3rd-and-5...became first WR since Carolina's Kelvin Benjamin in Week 1 to catch TD vs. Denver's defense...inactive Nov. 13 vs. Miami (knee).
- Dontrelle Inman Team Captain logged first NFL 100-yard game with 120 yards and touchdown on seven catches Oct. 2 vs. New Orleans...57-yard touchdown catch vs. Saints was longest scoring catch of career and tied game, 14-14 in second quarter...also caught 17-yarder on 3rd-and-9 on play right before TD catch...later in game, went over 100 yards on 22-yard catch on 3rd-and-4 that helped sustain TD drive for 31-21 lead...Oct. 30 at Denver, 15-yard catch on 3rd-and-12 followed by 37-yarder on 98-yard TD drive to bring Bolts within 17-13...drew three key penalties during scoring drives Nov. 13 vs. Miami...late in first quarter on field goal drive, drew pass interference and additional facemask penalty on 3rd-and-13...during third-quarter TD drive, drew PI in end zone for first down at one on drive that ended with Philip Rivers' 300th-career TD pass for 17-14 lead...and late in

fourth quarter, drew hold on 3rd-and-8 during TD drive for 24-21 edge...52-yard TD catch among 119-yard day, second-highest of season and career, in 21-13 win at Houston Nov. 27...TD tied game 7-7 in second quarter...later in game on TD drive for 21-10 lead, caught 11-yarder on 3rd-and-10 to help Bolts overcome 1st-and-20 and then followed that catch with 25 yarder to Texans' 25, while also drawing personal foul penalty...35-yard TD catch on game's opening drive Dec. 4 vs. Tampa Bay.

- Tyrell Williams Two long catches on scoring drives Sept. 11 at Kansas City...33-yard catch on 3rd-and-6 during first touchdown drive of game and later 38-yard catch on 3rd-and-2 during second-half field goal drive...44yard touchdown catch on 3rd-and-12 for 28-0 lead during 38-14 win over Jacksonville Sept. 18...earlier in game, helped Chargers take 14-0 lead by converting 3rd-and-7 with 12-yard catch to Jags' six and late in contest, helped Bolts extend lead to 38-7 with five-yarder on 3rd-and-3 during FG drive...helped set up third quarter touchdown for 19-13 lead Sept. 25 at Indianapolis with 22-yard catch followed later in drive with 19-yarder to Colts' 13 on 3rd-and-2 play...made first NFL start vs. Colts...first NFL 100vard game (117) Oct. 9 at Oakland...included 29-yard TD catch for 7-3 lead and 50-yard catch that helped set up TD for 24-16 lead...career-best 140 yards on seven catches (20.0 avg.) in 33-30 OT win at Atlanta Oct. 23...sixyard catch on 3rd-and-5 and 49-yarder to Atlanta 10 helped set up TD on game's opening drive...in second quarter, caught 39-yarder on 2nd-and-16 from deep in own territory to help kickstart another TD drive that began to erase 17-point deficit...went over 100 yards for game on 39-yard catch... late in fourth quarter, 10-yard catch to five on 3rd-and-10 that led to TD one play later to get Chargers within three (30-27)...six-yard TD catch in second quarter for 16-0 lead in 43-35 win over Tennessee Nov. 6...Nov. 13, 51-yard TD catch gave Chargers 24-21 lead with 4:04 left in fourth guarter...game-high 125 yards receiving vs. Dolphins...during third-quarter TD drive for 17-14 lead, caught passes of 12 yards on 3rd-and-4 and 21 yards on 3rd-and-10...21-yard TD catch for 14-7 lead at Houston Nov. 27...Bolts won game, 21-13...40-yard TD catch for 21-17 third-quarter lead Dec. 4 vs. Tampa Bay...marked fourth-straight game with TD catch.
- · Isaiah Burse -
- Jeremy Butler Made Chargers debut Nov. 6 vs. Tennessee and left game with ankle injury after making five-yard catch in first quarter...inactive (ankle) Nov. 13 vs. Miami.
- Keenan Allen Ed Block Courage Award...injured right knee late second quarter Sept. 11 vs. Kansas City and did not return...led team with six catches for 63 yards prior to injury...diagnosed with torn ACL and placed on "Reserve-Injured" Sept. 12.

### **TIGHT ENDS**

· Antonio Gates - Team Captain...caught 105th career touchdown pass for 21-0 lead in 38-14 win over Jacksonville Sept. 18...inactive (hamstring) Sept. 25 at Indianapolis and Oct. 2 vs. Oakland...returned from hamstring injury to start and catch late fourth-quarter four-yard TD pass Oct. 9 at Oakland...only two catches in 21-13 win over Denver Oct. 13 but both came at key time on opening drive touchdown, six yarder on 3rd-and-2 and 10 yarder on 3rd-and-8... played in 194th game with Chargers Oct. 23 at Atlanta, tying Mike Scifres (2003-15) and Doug Wilkerson (1971-84) for fourth in franchise history...two big fourth-quarter catches and one in OT during 33-30 win vs. Falcons...13-yard catch on 3rd-and-11 during fourth-quarter TD drive that brought Chargers to within 30-27 in game team trailed earlier 27-10...then on game-tying FG drive, caught four-yard pass on 4th-and-2... and in OT, 11-yard catch to Atlanta 34 put Chargers in FG range...career TD catch 107 for 7-3 first-quarter lead at Denver Oct. 30...Broncos game marked 195th of career for sole possession of fourth all-time in franchise annals...led team with 75 yards receiving and TD in 43-35 win over Tennessee Nov. 6...13yard TD catch on opening drive of game aided by 17-yard catch on 3rd-and-4 during drive...added 13-yarder on 3rd-and-6 during field goal drive on next possession and on first possession of third quarter, 17-yarder to Titans one on 3rd-and-7 to set up another touchdown...11-yard TD catch for 10-0 lead Nov. 13 vs. Miami...helped set up score with 19-yard catch to Dolphins' 11

- on 2nd-and-11...held without catch Nov. 27 at Houston...marked first game since Sept. 18, 2011 without catch...played in 200th-career game Dec. 4 vs. Tampa Bay to tie Junior Seau and Russ Washington for most in franchise history by full-time position player.
- Hunter Henry NFL debut and first NFL catch for 20 yards Sept. 11 at Kansas City...first NFL start Sept. 18 vs. Jacksonville...first NFL touchdown catch (20 yards) Oct. 2 vs. New Orleans...season-long 59-yard catch helped set up TD for 17-9 lead early third quarter Oct. 9 at Oakland...was longest reception by Chargers tight end since 2013...one series later, had one-yard TD catch for 24-16 lead...five-yard touchdown catch for first score and only touchdown of game Oct. 13 vs. Denver...paced team with six catches and 83 yards...two plays before touchdown catch for 7-0 lead, caught 27 yarder to Broncos five on 2nd-and-14 play that helped erase 1st-and-25...inactive Nov. 6 vs. Tennessee (knee)...seven-yard TD catch on 3rd-and-goal for 17-14 third-quarter lead Nov. 13 vs. Miami...12-yard TD catch for 21-10 lead in fourth quarter of eventual 21-13 win at Houston Nov. 27.
- Sean McGrath Team Captain Nov. 27 at Houston.
- · Asante Cleveland —

# **OFFENSIVE LINE**

- King Dunlap Starting left tackle helped Chargers rush for 150-plus yards in Weeks 1 (155 at Kansas City) and 2 (150 yards vs. Jacksonville)...marked team's first back-to-back 150-yard games since 2007 and first back-to-back 150-yard games to open season since 2006...inactive (migraines) Sept. 25 at Indianapolis and Oct. 2 vs. New Orleans...returned to starting lineup at left tackle Oct. 9 at Oakland...helped Chargers rush for season-high 208 yards in 43-35 win over Tennessee Nov. 6...line also allowed just one sack in 34 dropbacks as Philip Rivers threw for 275 yards and two TDs.
- Orlando Franklin Starting left guard helped Chargers rush for 150-plus yards in Weeks 1 (155 at Kansas City) and 2 (150 yards vs. Jacksonville)... marked team's first back-to-back 150-yard games since 2007 and first back-to-back 150-yard games to open season since 2006...left New Orleans game Oct. 2 in third quarter with knee injury and did not return...Team Captain Oct. 30 at Denver...before leaving game late in third quarter with concussion, helped Chargers rush for season-high 208 yards in 43-35 win over Tennessee Nov. 6...line also allowed just one sack in 34 dropbacks as Philip Rivers threw for 275 yards and two TDs.
- Matt Slauson Starting center helped Chargers rush for 150-plus yards in Weeks 1 (155 at Kansas City) and 2 (150 yards vs. Jacksonville)...Team Captain Week 2 vs. Jacksonville...marked team's first back-to-back 150-yard games since 2007 and first back-to-back 150-yard games to open season since 2006...helped Chargers rush for season-high 208 yards in 43-35 win over Tennessee Nov. 6...line also allowed just one sack in 34 dropbacks as Philip Rivers threw for 275 yards and two TDs...played in 100th career game Dec. 4 vs. Tampa Bay.
- **D.J. Fluker** Starting right guard helped Chargers rush for 150-plus yards in Weeks 1 (155 at Kansas City) and 2 (150 yards vs. Jacksonville)...marked team's first back-to-back 150-yard games since 2007 and first back-to-back 150-yard games to open season since 2006...started at right guard and shifted to right tackle in second quarter and remained there for balance of game Sept. 2 vs. New Orleans after Chris Hairston was injured and Joe Barksdale moved to left tackle...despite playing through infected right eye that hampered vision, helped Chargers rush for season-high 208 yards in 43-35 win over Tennessee Nov. 6...line also allowed just one sack in 34 dropbacks as Philip Rivers threw for 275 yards and two TDs.
- Joe Barksdale Starting right tackle helped Chargers rush for 150-plus yards in Weeks 1 (155 at Kansas City) and 2 (150 yards vs. Jacksonville)...marked team's first back-to-back 150-yard games since 2007 and first back-to-back 150-yard games to open season since 2006...started at right tackle Oct. 2 vs. New Orleans but shifted to left tackle when Chris Hairston was injured late second quarter...inactive Oct. 9 at Oakland (foot)...helped Chargers rush for season-high 208 yards in 43-35 win over Tennessee Nov. 6...line also allowed just one sack in 34 dropbacks as Philip Rivers threw for 275 yards and two TDs...left Miami game Nov. 13 in fourth quarter with groin injury.

- Kenny Wiggins Oct. 2 vs. New Orleans, took over for injured Orlando Franklin at left guard in third quarter...saw brief action for Franklin Oct. 9 at Oakland...saw action as extra tackle in goal line package Nov. 6 vs. Tennessee and was in on one-yard TD run by Melvin Gordon that helped Bolts reclaim lead they would not relinquish...pancake block as extra tackle in third quarter Nov. 13 vs. Miami helped spring Gordon for 18-yard run on 2nd-and-10 play during TD drive for 17-14 lead.
- Chris Hairston Started at left tackle for King Dunlap Sept. 25 at Indianapolis...left New Orleans game Oct. 2 in late second quarter with groin injury and did not return...started for Barksdale at right tackle Oct. 9 at Oakland... saw brief action at left and right tackle Oct. 30 at Denver...took over at right tackle in fourth quarter Nov. 13 vs. Miami for injured Barksdale.
- Spencer Pulley NFL debut Sept. 11 at Kansas City...saw offensive line action at both left and right guard...Oct. 2 vs. New Orleans took over at right guard when injury to Chris Hairston forced re-shuffling of offensive line... took over for injured Orlando Franklin (concussion) at left guard late in third quarter of Nov. 6 win over Tennessee (43-35)...helped Melvin Gordon rush for final 84 of 196 yards in final quarter, including two key third-down runs late in contest to put game away.
- · Max Tuerk -

#### **SPECIALISTS**

- Josh Lambo All seven kickoffs went for touchbacks Sept. 11 at Kansas City...had all six kickoffs go for touchbacks Oct. 9 at Oakland...career-best four field goals Oct. 13 vs. Denver...game-winning 42-yard FG in OT for 33-30 win at Atlanta Oct. 23...went 4-for-4 vs. Falcons, hitting from 40, 37, 33 and 42...marked second-consecutive game with four FGs...seven of eight kickoffs vs. Falcons went for touchbacks and only one that didn't was squib kick.
- Drew Kaser AFC Special Teams Player of Week after bouncing back from difficult game Oct. 9 at Oakland with otstanding performance four nights later (Oct. 13) vs. Denver...in Oakland game, later third-quarter punt traveled just 16 yards and helped lead to Oakland TD, then later in fourth quarter, had snap for potential game-tying field goal go thru his hands...bounced back vs. Broncos and landed four of five inside 20 with two longest covering 60 and later 59 yards backed up against own end zone...averaged 47.4 yards per punt versus Broncos...blistering 57.0-yard average, tied for third-highest singlegame average in franchise history, on five punts, including season-long 62-yarder Oct. 30 at Denver.
- · Mike Windt -

# **NOTEWORTHY PERFORMANCES - DEFENSE**

# **DEFENSIVE LINE**

- Corey Liuget Paced defensive line with five tackles, including two for loss, and had team-high five pressures Sept. 11 at Kansas City... Team Captain Oct. 9 at Oakland...Nov. 6 vs. Tennessee, helped end Titans' second series of game with three-and-out with two-yard TFL on 3rd-and-1...nine-yard tackle for loss in fourth quarter Nov. 13 vs. Miami helped force three-and-out...Chargers threw 51-yard TD pass on ensuing possession for 24-21 lead...prior to Week 13, named Team Captain for remainder of season, taking over for injured Brandon Mebane...team-high three tackles for loss Dec. 4 vs. Tampa Bay.
- Darius Philon First NFL start Sept. 18 vs. Jacksonville
- Tenny Palepoi Led defensive line with four pressures Sept. 25 at Indianapolis...tied for team high with four quarterback pressures in 21-13 win over Denver Oct. 13...shared key two-yard tackle for loss with Melvin Ingram in OT to help Chargers to 33-30 win at Atlanta Oct. 23...pair of pressures and QB hits Oct. 30 at Denver...Team Captain Nov. 6 vs. Tennessee.

• Joey Bosa – Did not see action Week 1 while on roster-exempt

- list...inactive Weeks 2-4...NFL Defensive Rookie of Month (October)...two sacks in NFL debut Oct. 9 at Oakland...became only fifth player since 2002 with two sacks in NFL debut...12yard sack late in first half and four-yard sack on 2nd-and-9 during late fourth-quarter three-and-out...paced defensive line with five tackles and led team with three tackles for loss and five pressures vs. Raiders...first NFL start and tied for team high with four quarterback pressures in 21-13 win over Denver Oct. 13...Pepsi NFL Rookie of Week after two huge sacks on back-to-back drives in late third and early fourth quarter of 33-30 win at Atlanta Oct. 23...seven-yard sack on last play of third quarter on third down to force punt and threeyard sack on second down of next series to help force FGA early in fourth quarter...became first NFL player since Denver's Elvis Dumervil (2006) and first Charger since sacks became official stat in 1982 to log two two-sack performances in his first three NFL games...tied for team lead with three pressures and led team with three QB hits vs. Falcons...led team with four QB hits Oct. 30 at Denver while tying for team lead with four pressures... late in second quarter, forced fumble at end of nine-yard sack by Melvin Ingram...Tenny Palepoi recovered to prevent potential score on 3rd-and-6 at San Diego's seven...late in game, helped force field goal try with two-yard TFL on 2nd-and-goal play after Broncos had reached Bolts' two...capped three-and-out on opening series of game Nov. 6 vs. Tennessee with 3rddown QB hit and pass defensed vs. Marcus Mariota...fourth quarter Nov. 13 vs. Miami, draws hold on 3rd-and-18 to negate 41-yard completion... Bolts instead forced Dolphins three-and-out and scored TD for 24-21 lead on ensuing possession...season-high six tackles, four for loss, shared sevenyard sack, seven pressures and three quarterback hits Nov. 27 in 21-13 win at Houston...one of his pressures came on play that resulted in Casey Hayward interception...game was tied 7-7 at time and Bolts scored TD on ensuing possession for 14-7 lead they would not relinquish...late in fourth quarter with Bolts up 21-10, had huge tackle, tripping up Brock Osweiler from behind with open field in front of him on 3rd-and-10 play, holding him to one-yard gain...Bosa was kicked in face by Osweiler's heel while making tackle...Texans went for it on 4th-and-9 and didn't convert, turning ball back to Chargers on downs...12-yard sack helped contribute to missed field goal in second quarter Dec. 4 vs. Tampa Bay.
- Damion Square First start of season Nov. 6 vs. Tennessee...playing in hometown of Houston Nov. 27, recorded first NFL sack, shared seven-yard sack with Joey Bosa, and tackle for loss in 21-13 win...his three-yard TFL came on 1st-and-goal play from six with Chargers up 14-7...two plays later, Casey Hayward made touchdown saving tackle at two to force field goal try and Chargers scored TD for 21-10 lead on ensuing possession to essentially put game on ice.
- Brandon Mebane Team Captain...Sept. 11 at Kansas City, forced third-quarter punt with 10-yard sack on 3rd-and-4 play....added three pressures and two QB hits vs. Chiefs...six-yard tackle for loss early in first quarter Oct. 2 vs. New Orleans...Chargers got sack on 3rd-and-13 to force punt and scored game-tying touchdown on ensuing possession...first NFL intercep-

tion on opening series of game Oct. 9 at Oakland...tied for team high with four quarterback pressures in 21-13 win over Denver Oct. 13...suffered torn bicep Nov. 13 vs. Miami...placed on "Reserve-Injured" Nov. 22.

- · Ryan Carrethers -
- Caraun Reid Nine-yard sack on first down helped contribute to second quarter three-and-out Sept. 11 at Kansas City...added three pressures and two QB hits vs. Chiefs...game-tying 61-yard fumble return for touchdown late in second quarter Sept. 25 at Indianapolis...eighth-longest fumble return in franchise history...drew holding penalty in end zone early fourth quarter of Oct. 13 win over Denver on Thursday Night Football...safety gave Bolts 21-3 lead...injured knee first quarter Oct. 23 at Atlanta when hit accidentally by Denzel Perryman and did not return...placed on "Reserve-Injured" Oct. 25.

# **INSIDE LINEBACKERS**

Denzel Perryman – Second-quarter three-yard sack vs. Andrew Luck on 3rd-and-1 to force field goal try Sept. 25 at Indianapolis...paced squad with 10 tackles vs. Colts...injured shoulder early second quarter vs. New Orleans and did not return...inactive (shoulder) Oct. 9 at Oakland...very key tackle for loss in Oct. 13 win over Denver...after mis-handled punt gave Denver possession at Chargers' 11 in 10-0 game, recorded four-yard tackle for loss on first down to help hold Broncos to field goal try as Chargers maintained 10-3 advantage...playing thru nagging shoulder injury, made perhaps two biggest plays of

game in 33-30 OT win at Atlanta Oct. 23 to earn AFC Defensive Player of Week and Castrol Edge Clutch Peformer of Week honors...helped set up late fourth-quarter game-tying FG with first interception of career...came on 1st-and-20 play at Falcons' 35...then in OT, set up game-winning FG with one-yard tackle for loss on 4th-and-1 at Falcons' own 45...injured ham-

string first half Oct. 30 at Denver and did not return...inactive Nov. 6 vs. Tennessee and Nov. 13 vs. Miami (hamstring)...returned from hamstring injury in 21-13 win at Houston Nov. 27 with 10-tackle effort followed by team-high 12-tackle effort Dec. 4 vs. Tampa Bay.

CLUTCH

• Jatavis Brown – Took over for injured Te'o Sept. 25 at Indianapolis...late second-quarter 11-yard sack and forced fumble vs. Andrew Luck was recovered by Caraun Reid and returned 61 yards for touchdown to tie game 13-13... was Brown's first NFL sack and forced fumble...later in game added tackle for loss and paced squad with two passes defensed...Pepsi

NFL Rookie of Week after back-to-back game-changing plays late in fourth quarter of Oct. 13 Thursday Night Football win over Denver...logged 10-yard sack of Trevor Siemian on 1st-and-20 play and then forced fumble by Demaryius Thomas on 2nd-and-30 that was recovered by Craig Mager...also led Bolts with 12 total tackles...two key tackles for loss before leaving Denver game Oct. 30 late with knee injury...

one-yard tackle for loss during first-quarter three-and-out...in third quarter four-yard TFL on first play after Broncos had returned interception to Chargers' seven...on following play, Korey Toomer forced fumble at Chargers' one that Bolts' recovered...offense then drove 98 yards for TD to get within 17-13...injured knee defending touchdown run at goal line two series later...earlier in game also helped cap three-and-out with pass breakup on 3rd-and-14 play...inactive Nov. 6 vs. Tennessee, Nov. 13 vs. Miami, Nov. 27 at Houston and Dec. 4 vs. Tampa Bay (knee).

- · Joshua Perry -
- Korey Toomer First NFL start Oct. 9 at Oakland and logged tackle for loss among five stops...outstanding effort to force and recover fumble Oct. 13 in 21-13 win over Denver on Thursday Night Football...Bolts capitalized with field goal following takeaway for 16-3 lead...early third quarter Oct. 30 at Denver, forced fumble at Chargers' one was recovered by Jatavis Brown to prevent potential score...Bolts drove 98 yards for TD on ensuing possession, team's longest scoring drive since 2011 season finale...in 43-35 win over Tennessee Nov. 6, forced fumble against Marcus Mariota that was returned 36 yards for TD by Dwight Lowery for 33-21 lead...also paced squad with 11 tackles vs. Titans...Team Captain racked up team-high four tackles for loss among eight stops Nov. 13 vs. Miami...team-high 14 tackles in 21-13 win at Houston Nov. 27.

- Manti Te'o Team Captain...paced team with 14 tackles, including two for loss, Sept. 11 at Kansas City...injured Achilles in first quarter Sept. 25 at Indianapolis and did not return...placed on "Reserve-Injured" Sept. 28.
- Nick Dzubnar Inactive Oct. 9 at Oakland (knee)...placed on "Reserve-Injured" Oct. 10.

#### **OUTSIDE LINEBACKERS**

- Melvin Ingram Team Captain replacement for injured Manti Te'o... two sacks in 38-14 win vs. Jacksonville Sept. 18, including sack-fumble that was recovered by Corey Liuget...team-high six pressures Sept. 25 at Indianapolis...10-yard sack back to New Orleans' two 3rd-and-9 play to cap late second quarter three-and-out Oct. 2...Bolts scored TD on ensuing possession for 24-14 lead...Oct. 23 in 33-30 OT win at Atlanta, big hit on tackle for no gain and 3rd-down pressure and QB hit helped force field goal try on Falcons' opening possession of game then later ended first half with sevenyard sack vs. Matt Ryan...in overtime, teamed with Tenny Palepoi for key two-yard tackle for loss...three plays later, Bolts stopped Falcons on downs before winning game on 42-yard FG...tied career high and paced Bolts with 10 stops and tied for team high with three pressures against Falcons...late second quarter Oct. 30 at Denver, nine-yard sack and Joey Bosa forced fumble on play, which was recovered by Tenny Palepoi, to prevent potential score on 3rd-and-6 play at San Diego's seven...nine-yard sack and forced fumble to force punt on 3rd-and-5 on opening defensive series Nov. 13 vs. Miami...led team with four pressures and three QB hits vs. Dolphins.
- Kyle Emanuel Late second-quarter forced fumble Sept. 25 at Indianapolis
  after big hit on Frank Gore...Team Captain Oct. 23 at Atlanta...made first
  start at inside linebacker Nov. 6 vs. Tennessee when injuries left team shorthanded at position.
- Jerry Attaochu Fourteen-yard sack on 3rd-and-14 capped three-and-out Sept. 11 at Kansas City...also tallied three pressures vs. Chiefs...five-yard sack on 3rd-and-13 to force punt early in first quarter Oct. 2 vs. New Orleans...Bolts scored game-tying touchdown on ensuing possession...inactive Oct. 23 at Atlanta, Oct. 30 at Denver and Nov. 6 vs. Tennessee (ankle)... suffered broken foot late in Houston contest Nov. 27...placed on "Reserve-Injured" Dec. 3.
- · Tourek Williams -
- Christopher Landrum Signed to active roster from practice squad Oct. 22 and made NFL debut on special teams Oct. 23 at Atlanta.

# **CORNERBACKS**

- Brandon Flowers Team Captain Week 1 at Kansas City...paced secondary with eight tackles, including two for loss...left Indianapolis game Sept. 25 with late fourth-quarter concussion...inactive Oct. 2 vs. New Orleans, Oct. 9 at Oakland, Oct. 13 vs. Denver and Oct. 23 at Atlanta...in first game back from concussion Oct. 30 at Denver, broke up third-down pass on opening series of game to force field goal try...also had near INT one series later... helped seal 43-35 win over Tennessee Nov. 6 with 33-yard interception return for TD with 4:51 left in game...score gave Bolts 43-28 lead...undercut out route on 3rd-and-6 play to snag pick...also led team with two tackles for loss on consecutive defensive plays...first came vs. DeMarco Murray on 3rd-and-1 play late in third quarter to cap three-and-out...also paced squad with three passes defensed, including one inside Chargers' ten...Nov. 13, helped force first-quarter punt with four-yard tackle for loss on 2nd-and-1 play...left game in third quarter with concussion after being blocked into Dolphins' quarterback Ryan Tannehill's leg...inactive Nov. 27 at Houston and Dec. 4 vs. Tampa Bay (concussion).
- Casey Hayward Team-high two passes defensed Sept. 11 at Kansas City... two interceptions in 38-14 win over Jacksonville Sept. 18...on first, tipped ball in air to self and caught it while laying on ground...Bolts converted that pick into touchdown for 14-0 lead...early second quarter interception and 21-yard return to set up field goal Sept. 25 at Indianapolis...Team Captain Oct. 13 vs. Denver...returned interception 24 yards for TD (second of career) in fourth quarter to get Bolts within 24-19 Oct. 30 at Denver...paced team with three passes defensed vs. Broncos, including another near INT...team-leading fifth interception of season Nov. 6 vs. Tennessee...returned pick 25

- yards to Titans' 15 which led to field goal and 19-7 lead...logged two passes defensed vs. Titans, including one on 1st-and-15 late in third quarter...on very next play, Chargers returned fumble 36 yards for TD and 33-21 lead... Nov. 13 vs. Miami, two-yard TFL in second quarter helped contribute toward three-and-out to which offense responded with TD for 10-0 lead... huge all-around game in 21-13 win at Houston Nov. 27...intercepted Brock Osweiler in second quarter of 7-7 game...offense scored TD on ensuing possession for 14-7 lead...led team with three passes defensed...also made huge play early in fourth quarter with Bolts up 14-7...on 3rd-and-goal play from eight, tackled 265-pound tight end Casey Fiedorowicz at two to prevent potential game-tying TD...Texans settled for field goal to make score 14-10 and Chargers essentially put game away with TD for 21-10 lead on ensuing drive...set new career high with seventh interception of season Dec. 4 vs. Tampa Bay.
- Craig Mager First NFL interception Oct. 2 off New Orleans' Drew Brees...
  paced team with two passes defensed and recovered late fourth quarter
  fumble in 21-13 win over Denver Oct. 13...left Atlanta game Oct. 23 with
  concussion...inactive Oct. 30 at Denver and Nov. 6 vs. Tennessee (concussion).
- Trevor Williams Combined with Darrell Stuckey to down punt at three early in fourth quarter Oct. 13 vs. Denver...on very next play, Caraun Reid drew hold in end zone for safety and 21-3 lead...late fourth quarter Nov. 13 vs. Miami, pass defensed in end zone on 3rd-and-goal from 9 prevented goahead TD and forced tying field goal try...fumble recovery and fourth-quarter pass defensed and near interception in 21-13 win at Houston Nov. 27.
- Trovon Reed NFL debut in 21-13 win Nov. 27 at Houston.
- Jason Verrett Highlight-reel one-handed interception on pass intended for Jeremy Maclin early in fourth quarter Sept. 11 at Kansas City...was second-consecutive game vs. Chiefs with INT off Alex Smith...Oct. 2 vs. New Orleans in second quarter, broke up Drew Brees pass which was tipped in air and intercepted by Craig Mager...placed on "Reserve-Injured" list Oct. 7 with partially torn ACL in left knee.

# **SAFETIES**

- Jahleel Addae Injured shoulder late in 38-14 win over Jacksonville Sept. 18...inactive (collarbone) Sept. 25 at Indianapolis, Oct. 2 vs. New Orleans, Oct. 9 at Oakland, Oct. 13 vs. Denver, Oct. 23 at Atlanta, Oct. 30 at Denver, Nov. 6 vs. Tennessee and Nov. 13 vs. Miami...Nov. 27 at Houston, returned after missing eight games with collarbone injury and logged eight tackles... Team Captain Dec. 4 vs. Tampa Bay.
- Dwight Lowery Team Captain Week 3 at Indianapolis...third-down pass knockdown in end zone forced first-quarter FG try Oct. 23 at Atlanta...returned fumble 36 yards for TD and 33-21 lead in 43-35 win over Tennessee Nov. 6...had pass defensed vs. Titans on same drive...first interception of season off Houston's Brock Osweiler in 21-13 win Nov. 27...also forced fumble that was recovered by Trevor Williams.
- Adrian Phillips Pressure and quarterback hit on same play Sept. 25 at Indianapolis when Jatavis Brown sacked Andrew Luck and forced fumble that was returned 61 yards by Caraun Reid for touchdown to tie game, 13-13... fourth-quarter interception off New Orleans' Drew Brees Oct. 2...outstanding play to break up deep pass for Demaryius Thomas on opening series of game Oct. 30 at Denver...season-best five stops vs. Broncos.
- Darrell Stuckey Team Captain...combined with Trevor Williams to down punt at three Oct. 13 vs. Denver...on very next play, Caraun Reid drew hold in end zone for safety and 21-3 lead...outstanding day on special teams Nov. 13 vs. Miami...late second quarter, leaped into end zone to bat potential touchback on punt and ball was downed at seven...early in fourth quarter made heads up play to recover muffed punt at Dolphins' five.
- Dexter McCoil Led team with two special teams tackles Nov. 13 vs. Miami, including stop at 17 following kickoff...defensed forced three-and-out and offense responded with TD for 7-0 lead...ended 21-13 win Nov. 27 at Houston with first NFL interception on "Hail Mary" in end zone on final play of game off Brock Osweiler.

# WEEK 1 RECAP — KANSAS CITY 33, CHARGERS 27 (OT)

The Chargers opened their 2016 season in Kansas City's Arrowhead Stadium where they dropped a heartbreaker in overtime, 33-27. The Chiefs overcame a 21-point third-quarter deficit, outscoring the Bolts 30-3 in the final quarter and a half plus overtime.

Kansas City opened the game with a 47-yard field goal before the Chargers scored touchdowns on three straight possessions. **Melvin Gordon** scored the first two touchdowns of his NFL career on runs of one and five yards before **Danny Woodhead** caught a four-yard touchdown pass from **Philip Rivers**. On San Diego's next series, **Keenan Allen** went down with a knee injury. He did not return to the game.

At halftime, the Chargers had outgained the Chiefs 219 to 105, they went six of seven (86%) on third down compared to one of six (17%) for the Chiefs, and the Bolts had 16 first downs to Kansas City's six.

With just over six minutes left in the third quarter, the Chargers extended their lead to 24-3. Kansas City scored a touchdown to climb within 14 (24-10) but the Chargers tacked on another field goal to go back up by 17 (27-10). Two series later, the Chargers missed a 54-yard field goal and it seemed to inject new life into the Chiefs, who went on to score on their next four possessions. **Spencer Ware** tied the game (27-27) on a five-yard touchdown run with 1:03 left in the fourth quarter. The Chargers had the ball last in regulation but they were unable to score and the game went into overtime.

Kansas City won the coin toss and took the football to start the extra period. They drove 10 plays in 70 yards with quarterback **Alex Smith** scoring the game winner on a two-yard run 5:07 into overtime.

		Scoring Plays					
HOME:	Kansas City Chiefs	3	0	7	17	6	33
VISITOR:	San Diego Chargers	7	14	3	3	0	27

			550gy5		
Team	Qtr	Time	Play Description (Extra Point) (Drive Info)	Visitor	Home
Chiefs	1	11:51	C.Santos 47 yd. Field Goal (7-46, 3:09)	0	3
Chargers	1	8:27	M.Gordon 1 yd. run (J.Lambo kick) (6-75, 3:24)	7	3
Chargers	2	14:06	M.Gordon 6 yd. run (J.Lambo kick) (13-80, 6:51)	14	3
Chargers	2	7:54	D.Woodhead 4 yd. pass from P.Rivers (J.Lambo kick) (6-38, 3:32)	21	3
Chargers	3	6:02	J.Lambo 29 yd. Field Goal (9-34, 4:00)	24	3
Chiefs	3	2:47	T.Hill 9 yd. pass from A.Smith (C.Santos kick) (7-75, 3:15)	24	10
Chargers	4	13:24	J.Lambo 28 yd. Field Goal (9-65, 4:23)	27	10
Chiefs	4	9:18	J.Maclin 19 yd. pass from A.Smith (C.Santos kick) (7-56, 2:02)	27	17
Chiefs	4	3:09	C.Santos 33 yd. Field Goal (12-62, 3:40)	27	20
Chiefs	4	1:03	S.Ware 5 yd. run (C.Santos kick) (4-42, 0:46)	27	27
Chiefs	5	9:53	A.Smith 2 yd. run (10-70, 5:07) (10-70, 5:07)	27	33
Paid Attendance	: 73,23	8		Tir	ne: 3:34
	Chiefs Chargers Chargers Chargers Chargers Chiefs Chiefs Chiefs Chiefs Chiefs Chiefs Chiefs	Chiefs         1           Chargers         1           Chargers         2           Chargers         2           Chargers         3           Chiefs         3           Chargers         4           Chiefs         4           Chiefs         4           Chiefs         4           Chiefs         5	Chiefs 1 11:51 Chargers 1 8:27 Chargers 2 14:06 Chargers 2 7:54 Chargers 3 6:02 Chiefs 3 2:47 Chargers 4 13:24 Chiefs 4 9:18 Chiefs 4 3:09 Chiefs 4 1:03	Team         Qtr         Time         Play Description (Extra Point) (Drive Info)           Chiefs         1         11:51         C.Santos 47 yd. Field Goal (7-46, 3:09)           Chargers         1         8:27         M.Gordon 1 yd. run (J.Lambo kick) (6-75, 3:24)           Chargers         2         14:06         M.Gordon 6 yd. run (J.Lambo kick) (13-80, 6:51)           Chargers         2         7:54         D.Woodhead 4 yd. pass from P.Rivers (J.Lambo kick) (6-38, 3:32)           Chargers         3         6:02         J.Lambo 29 yd. Field Goal (9-34, 4:00)           Chiefs         3         2:47         T.Hill 9 yd. pass from A.Smith (C.Santos kick) (7-75, 3:15)           Chargers         4         13:24         J.Lambo 28 yd. Field Goal (9-65, 4:23)           Chiefs         4         9:18         J.Maclin 19 yd. pass from A.Smith (C.Santos kick) (7-56, 2:02)           Chiefs         4         3:09         C.Santos 33 yd. Field Goal (12-62, 3:40)           Chiefs         4         1:03         S.Ware 5 yd. run (C.Santos kick) (4-42, 0:46)           Chiefs         5         9:53         A.Smith 2 yd. run (10-70, 5:07) (10-70, 5:07)	Team         Qtr         Time         Play Description (Extra Point) (Drive Info)         Visitor           Chiefs         1         11:51         C.Santos 47 yd. Field Goal (7-46, 3:09)         0           Chargers         1         8:27         M.Gordon 1 yd. run (J.Lambo kick) (6-75, 3:24)         7           Chargers         2         14:06         M.Gordon 6 yd. run (J.Lambo kick) (13-80, 6:51)         14           Chargers         2         7:54         D.Woodhead 4 yd. pass from P.Rivers (J.Lambo kick) (6-38, 3:32)         21           Chargers         3         6:02         J.Lambo 29 yd. Field Goal (9-34, 4:00)         24           Chiefs         3         2:47         T.Hill 9 yd. pass from A.Smith (C.Santos kick) (7-75, 3:15)         24           Chargers         4         13:24         J.Lambo 28 yd. Field Goal (9-65, 4:23)         27           Chiefs         4         9:18         J.Maclin 19 yd. pass from A.Smith (C.Santos kick) (7-56, 2:02)         27           Chiefs         4         9:18         J.Maclin 19 yd. pass from A.Smith (C.Santos kick) (7-56, 2:02)         27           Chiefs         4         3:09         C.Santos 33 yd. Field Goal (12-62, 3:40)         27           Chiefs         4         1:03         S.Ware 5 yd. run (C.Santos kick) (4-42, 0:46)

San Diego Chargers vs Kansas City Chiefs 9/11/2016 at Arrowhead Stadium

### **Final Team Statistics**

	VISITOR	nome
	Chargers	Chiefs
TOTAL FIRST DOWNS	25	26
By Rushing	10	6
By Passing	12	19
By Penalty	3	1
THIRD DOWN EFFICIENCY	7-15-47%	5-14-36%
FOURTH DOWN EFFICIENCY	0-0-0%	2-2-100%
TOTAL NET YARDS	388	413
Total Offensive Plays (inc. times thrown passing)	69	70
Average gain per offensive play	5.6	5.9
NET YARDS RUSHING	155	83
Total Rushing Plays	32	19
Average gain per rushing play	4.8	4.4
Tackles for a loss-number and yards	1-2	3-10
NET YARDS PASSING	233	330
Times thrown - yards lost attempting to pass	1-10	3-33
Gross yards passing	243	363
PASS ATTEMPTS-COMPLETIONS-HAD INTERCEPTED	36-25-0	48-34-1
Avg gain per pass play (inc.# thrown passing)	6.3	6.5
KICKOFFS Number-In End Zone-Touchbacks	7-7-7	6-5-4
PUNTS Number and Average	5-35.6	5-39.4
Had Blocked	0	0
FGs - PATs Had Blocked	0-0	0-0
Net Punting Average	28.6	33.8
TOTAL RETURN YARDAGE (Not Including Kickoffs)	8	35
No. and Yards Punt Returns	2-8	4-35
No. and Yards Kickoff Returns	2-43	0-0
No. and Yards Interception Returns	1-0	0-0
PENALTIES Number and Yards	5-30	6-46
FUMBLES Number and Lost	0-0	0-0
TOUCHDOWNS	3	4
Rushing	2	2
Passing	1	2
EXTRA POINTS Made-Attempts	3-3	3-3
Kicking Made-Attempts	3-3	3-3
FIELD GOALS Made-Attempts	2-3	2-2
RED ZONE EFFICIENCY	3-5-60%	4-5-80%
GOAL TO GO EFFICIENCY	2-2-100%	2-2-100%
SAFETIES	0	0
FINAL SCORE	27	33
TIME OF POSSESSION	34:01	31:06

#### San Diego Chargers vs Kansas City Chiefs 9/11/2016 at Arrowhead Stadium

# **Final Individual Statistics**

	San	Diego	Char	gers							Kar	ısas C	ity Cl	hiefs			
RUSHING			ATT	YDS	AVG	LG	TD	RUSH	IING				ATT	YDS	AVG	LG	
D.Woodhead			16	89	5.6	21	0	S.War	e				11	70	6.4	14	
M.Gordon			14	57	4.1	17	2	A.Smi	th				4	15	3.8	7	
P.Rivers			2	9	4.5	10	0	C.Wes	st				3	-1	-0.3	8	
								J.Mac	lin				1	-1	-1.0	-1	
Total			32	155	4.8	21	2	Total					19	83	4.4	14	
PASSING	ATT	СМР	YDS	SK/YD	TD LO	3 IN	RT	PASS	ING		ATT	СМР	YDS	SK/YD	TD I	LG IN	
P.Rivers	36	25	243	1/10	1 3	В О	97.3	A.Smi	th		48	34	363	3/33	2	45 1	9
Total	36	25	243	1/10	1 3	В О	97.3	Total			48	34	363	3/33	2	45 1	•
PASS RECEIVING		TAR	REC	YDS	AVG	LG	TD	PASS	RECE	IVING		TAR	REC	YDS	AVG	LG	
T.Benjamin		8	7	32	4.6	8	0	S.War	е			8	7	129	18.4	45	Τ
K.Allen		7	6	63	10.5	15	0	T.Kelo	e			7	6	74	12.3	20	
D.Woodhead		7	5	31	6.2	12	1	C.Wes	st			6	6	24	4.0	7	
A.Gates		4	3	20	6.7	8	0	J.Mac	lin			7	5	63	12.6	22	
Ty.Williams		5	2	71	35.5	38	0	C.Con	ley			7	4	43	10.8	13	
H.Henry		2	1	20	20.0	20	0	A.Wils	ion			5	3	1	0.3	3	
D.Inman		3	1	6	6.0	6	0	D.Har	ris			3	2	20	10.0	13	
								T.Hill				1	1	9	9.0	9	
								R.Tra	/is			1	0	0	0.0	0	
Total		36	25	243	9.7	38	1	Total				45	34	363	10.7	45	
INTERCEPTIONS			NO	YDS	AVG	LG	TD	INTE	RCEP	TIONS			NO	YDS	AVG	LG	
J.Verrett			1	0	0.0	0	0										
Total			1	0	0.0	0	0	Total					0	0	0	0	
PUNTING	NO	YDS	AVG	NET	TB	IN20	LG	PUNT	ING		NO	YDS	AVG	NET	ТВ	IN20	
D.Kaser	5	178	35.6	28.6	0	0	48	D.Cold	quitt		5	197	39.4	33.8	1	1	
Total	5	178	35.6	28.6	0	0	48	Total			5	197	39.4	33.8	1	1	
PUNT RETURNS		NO	YDS	AVG	FC	LG	TD	PUNT	RETU	JRNS		NO	YDS	AVG	FC	LG	
T.Benjamin		2	8	4.0	0	7	0	T.Hill				3	35	11.7	0	14	
[DOWNED]		2	0	0.0	0	0	0	D.Alex	kander			1	0	0.0	0	0	
[TOUCHBACK]		1	0	0.0	0	0	0	[OUT	OF BO	UNDS]		1	0	0.0	0	0	
Total		2	8	4.0	0	7	0	Total				4	35	8.8	0	14	
KICKOFF RETURNS		NO	YDS	AVG	FC	LG	TD	KICK	OFF R	ETURNS		NO	YDS	AVG	FC	LG	
C.Mager		2	43	21.5	0	23	0	[TOU	CHBAC	K]		7	0	0.0	0	0	
[TOUCHBACK]		4	0	0.0	0	0	0										
Total		2	43	21.5	0	23	0	Total				0	0	0.0	0	0	
San Diego	Chargers	•												_			
Total				FUM 0	LOST	OV	VN-REC	YDS	<b>TD</b>	FORCED	OPF	O-REC	YDS	<b>TD</b>	OUT-	BDS	
				0	0		0	U	0	0		U	0	0		0	
Kansas City FUMBLES	/ Chiefs			FUM	LOST	OV	VN-REC	YDS	TD	FORCED	OPF	-REC	YDS	TD	OUT-	BDS	
Total				0	0		0	0	0	0		0	0	0		0	

# WEEK 2 RECAP — CHARGERS 38, JACKSONVILLE 14

The Chargers picked up their first win of the season in dominating fashion, handing the Jacksonville Jaguars a 38-14 defeat at Qualcomm Stadium.

San Diego scored the game's first 35 points en route to the win. Philip Rivers tied his career high with four touchdown passes, two of which went to Travis Benjamin, while Melvin Gordon scored a touchdown as part of his first NFL 100-yard game. The Chargers racked up three takeaways, including two interceptions by Casey Hayward and a sack-fumble by Melvin Ingram.

The Chargers scored touchdowns on three of their first four possessions to take a 21-0 lead at the half. Gordon and Benjamin both scored, as did Antonio Gates, whose two-yard touchdown catch gave the Bolts a 21-0 lead.

Tyrell Williams caught a 44-yard touchdown pass on a 3rd-and-12 play on the Bolts' first possession of the second half and later in the third quarter, Benjamin put the game on ice with a 45-yard scoring catch.

VISITOR:	Jacksonville Jaguars	0	0	0	14	0	14
HOME:	San Diego Chargers	7	14	14	3	0	38

			Scoring Plays —		
Team	Qtr	Time	Play Description (Extra Point) (Drive Info)	Visitor	Home
Chargers	1	10:14	M.Gordon 3 yd. run (J.Lambo kick) (8-75, 4:46)	0	7
Chargers	2	14:54	T.Benjamin 6 yd. pass from P.Rivers (J.Lambo kick) (7-34, 3:34)	0	14
Chargers	2	9:54	A.Gates 2 yd. pass from P.Rivers (J.Lambo kick) (5-56, 2:11)	0	21
Chargers	3	10:54	Ty. Williams 44 yd. pass from P.Rivers (J.Lambo kick) (3-55, 1:33)	0	28
Chargers	3	2:48	T.Benjamin 45 yd. pass from P.Rivers (J.Lambo kick) (7-93, 4:18)	0	35
Jaguars	4	12:54	M.Lewis 4 yd. pass from B.Bortles (J.Myers kick) (12-75, 4:54)	7	35
Chargers	4	7:00	J.Lambo 25 yd. Field Goal (11-36, 5:54)	7	38
Jaguars	4	1:04	C.Grant 15 yd. pass from B.Bortles (J.Myers kick) (9-60, 2:30)	14	38
Paid Attenda	nce: 52,16	55		Tir	me: 3:14

Jacksonville Jaguars vs San Diego Chargers 9/18/2016 at Qualcomm Stadium

# Jacksonville Jaguars vs San Diego Chargers 9/18/2016 at Qualcomm Stadium

9/18/2016 at Qualcomm Stadium							_		_											
Final Team Statistics							Fi	nai	Inc	livi	dua	I S	tatisti	CS						
i iliai Tealii Statistics				Jackso	nvill									San	Diego					
	Visitor Jaguars	Home Chargers	RUSHING B.Bortles			ATT 3	YDS 34	AVG 11.3	LG 24			SHING				ATT 24	YDS 102	AVG 4.3	<b>LG</b> 21	TD 1
TOTAL FIRST DOWNS	20	25	T.Yeldon			7	28	4.0	15			Voodhe				3	27	9.0	23	
By Rushing	6	10	D.Robinson			1	7	7.0	7		0 K.F	arrow				4	13	3.3	4	0
, ,	13	10										ivers				1	10	10.0	10	
By Passing	13											lemens enjami				2	-1 -1	-0.5 -1.0	0 -1	
By Penalty	1	5	Total			11	69	6.3	24	ļ	0 To					35	150	4.3	23	
THIRD DOWN EFFICIENCY	2-11-18%	7-13-54%	PASSING	ATT	СМР	YDS	SK/YD	TD I	IG TN	R	т ра	SSING	:	ΔΤΤ	СМР	YDS	SK/YD	TD I	G IN	RT
FOURTH DOWN EFFICIENCY	1-2-50%	0-0-0%	B.Bortles	50	31	329	2/10			77.		ivers	•	24		220	3/13			138.9
TOTAL NET YARDS	388	357										lemens	s	1	0	0	0/0		0 0	39.6
Total Offensive Plays (inc. times thrown passing)	63	63	Total	50	31	329	2/10	2	35 2	77.	B To	al		25	17	220	3/13	4 4	15 0	135.0
Average gain per offensive play	6.2	5.7	PASS RECEIVING		TAR	REC	YDS	AVG	LG	т	D PA	SS RE	CEIVING		TAR	REC	YDS	AVG	LG	TD
NET YARDS RUSHING	69	150	T.Yeldon		9	8	10	1.3	8			enjami			6	6	115	19.2	45	2
Total Rushing Plays	11	35	M.Lee		7	5	75	15.0	22			William			6	3	61	20.3	44	1
Average gain per rushing play	6.3	4.3	A.Hurns J.Thomas		10	5	64 71	12.8 17.8	24 24			ordon ates			3	3	18 15	6.0 5.0	11	0
Tackles for a loss-number and yards	1-1	5-9	A.Robinson		5	3	54	18.0	35			nman			3	1	7	7.0	7	0
NET YARDS PASSING	319	207	M.Lewis		3	2	17	8.5	13		1 D.\	Voodhe	ead		1	1	4	4.0	4	0
Times thrown - yards lost attempting to pass	2-10	3-13	C.Grant		1	1	15	15.0	15			arrow			1	0	0	0.0	0	0
Gross yards passing	329	220	A.Benn R.Greene		2	1	9	9.0 7.0	9		0									
PASS ATTEMPTS-COMPLETIONS-HAD INTERCEPTED	50-31-2	25-17-0	D.Robinson		2	1	7	7.0	7		0									
Avg gain per pass play (inc.# thrown passing)	6.1	7.4	Total		49	31	329	10.6	35	,	2 To	al			25	17	220	12.9	45	4
KICKOFFS Number-In End Zone-Touchbacks	3-1-1	7-5-4	INTERCEPTIONS			NO	YDS	AVG	LG	т	D IN	TERCE	PTIONS			NO	YDS	AVG	LG	TD
PUNTS Number and Average	4-44.8	4-43.3									C.F	ayward	d			2	29	14.5	31	0
Had Blocked	0	0	Total			0	0	0	0	1	0 To	al				2	29	14.5	31	0
FGs - PATs Had Blocked	0-0	0-0	PUNTING	NO	YDS	AVG	NET	TB	IN20	L	.G PU	NTING	3	NO	YDS	AVG	NET	TB	IN20	LG
Net Punting Average	39.5	41.0	B.Nortman		179	44.8	39.5	0				aser		4		43.3	41.0	0	2	56
• •	39.5		Total	4	179	44.8	39.5	0	2		6 To	al		4	173	43.3	41.0	0	2	56
TOTAL RETURN YARDAGE (Not Including Kickoffs)	-	50	PUNT RETURNS		NO	YDS	AVG	FC	LG	Т	D PU	NT RE	TURNS		NO	YDS	AVG	FC	LG	TD
No. and Yards Punt Returns	2-9	2-21	R.Greene		2	9	4.5	1	8			enjami			2	21	10.5	0	12	0
No. and Yards Kickoff Returns	3-67	0-0	[OUT OF BOUNDS] Total		1 2	0	0.0 4.5	0	0		0 [D0	)WNED	0]		2	0 21	0.0 10.5	0	0 12	0
No. and Yards Interception Returns	0-0	2-29				,						-								
PENALTIES Number and Yards	14-93	3-23	KICKOFF RETURNS		NO	YDS	AVG	FC	LG				RETURNS		NO	YDS	AVG	FC	LG	TD
FUMBLES Number and Lost	1-1	1-1	C.Grant [TOUCHBACK]		3	67 0	22.3	0	24			UCHBA	BOUNDS] ACK1		1	0	0.0	0	0	0
TOUCHDOWNS	2	5	Total		3	67	22.3	0			0 Tot				0	0	0.0	0	0	
Rushing	0	1	Jacksonville	lanuars																
Passing	2	4	FUMBLES	Juguuis			FUM	1 LOS	т о	WN-F	REC YE	S TE	D FORCED	OP!	P-REC	YDS	TD	OUT-E	BDS	
EXTRA POINTS Made-Attempts	2-2	5-5	B.Bortles					1	1		0	0	0 (	)	0	0	0		0	
Kicking Made-Attempts	2-2	5-5	Y.Ngakoue				(		0		0	-	0		0	0	0		0	
FIELD GOALS Made-Attempts	0-1	1-1	J.Cyprien						0		0	-	-	1	1	0	0		0	
RED ZONE EFFICIENCY	2-3-67%	3-5-60%	Total						1		U	U	U		'	U	U		U	
GOAL TO GO EFFICIENCY	1-1-100%	3-5-60%	San Diego C FUMBLES	nargers			FLIN	1 LOS	т 0	WN-F	REC YE	S TE	D FORCED	) OPI	P-REC	YDS	TD	OUT-E	BDS	
SAFETIES	0	0	P.Rivers						1		0		0 (		0	0	0	JU. 1	0	
FINAL SCORE	14	38	M.Ingram				(		0		0		0		0	0	0		0	
TIME OF POSSESSION	25:08	34:52	C.Liuget				(		0		0			)	1	0	0		0	
TIME OF FUGGEGGIUN	25:08	34:52	Total					1	1		0	0	0	1	1	0	0		0	

# WEEK 3 RECAP — INDIANAPOLIS 26, CHARGERS 22

The Chargers lost a heartbreaker in Indianapolis, falling to the Colts 26-22 on a 63-yard touchdown catch-and-run by **T.Y. Hilton** with 1:17 left in the game.

The Chargers faced a hostile crowd on the road for a late-afternoon kickoff at Lucas Oil Stadium and it faced some early adversity, but the Bolts clawed their way back into the game. The Colts led 13-6 heading toward halftime when Jatavis Brown, subbing for an injured Manti Te'o, made a great play with a sack and forced fumble against Andrew Luck, which was recovered by Caraun Reid and returned 61 yards for a score to tie the game at 13-13. It was the eighth longest fumble return in franchise history and it was caused by Brown's first NFL sack and forced fumble.

The Chargers then took their first lead of the game early in the third quarter when Melvin Gordon capped a 12-play, 80-yard drive with a one-yard touchdown run. The Colts' Antonio Cromartie blocked the PAT, but the Bolts still led 19-13. Indianapolis answered with a touchdown to go back up 20-19, but the Bolts reclaimed the lead with a 27-yard Josh Lambo field goal midway thru the final quarter. After an exchange of punts, the Colts got the ball back down by two (22-20) with 2:29 left in the game. Down to potentially their final play just before the two minute warning, Luck completed an eight-yard pass to Hilton on a 4th-and-7, and two plays later, he and Hilton hooked up again for a 63-yard score that gave the Colts the 26-22 lead.

The Chargers re-took possession with 1:17 to play, but on the third play of their series, Hunter Henry was stripped by the Colts' Clayton Geathers and the Colts went on to close out the victory.

VISITOR:	San Diego Chargers	0	13	6	3	0	22
HOME:	Indianapolis Colts	10	3	7	6	0	26

**Scoring Plays** 

Team	Qtr	Time	Play Description (Extra Point) (Drive Info)	Visitor	Home
Colts	1	8:53	A.Vinatieri 38 yd. Field Goal (11-58, 6:07)	0	3
Colts	1	3:39	F.Gore 6 yd. run (A.Vinatieri kick) (9-85, 3:25)	0	10
Chargers	2	14:51	J.Lambo 42 yd. Field Goal (10-50, 3:48)	3	10
Chargers	2	14:04	J.Lambo 34 yd. Field Goal (410, 0:32)	6	10
Colts	2	6:25	A.Vinatieri 33 yd. Field Goal (11-60, 7:39)	6	13
Chargers	2	0:55	C.Reid 61 yd. fumble return (J.Lambo kick)	13	13
Chargers	3	8:23	M.Gordon 1 yd. run (kick blocked) (12-80, 6:37)	19	13
Colts	3	2:39	R.Turbin 1 yd. run (A.Vinatieri kick) (10-75, 5:44)	19	20
Chargers	4	7:34	J.Lambo 27 yd. Field Goal (9-73, 4:25)	22	20
Colts	4	1:17	T.Hilton 63 yd. pass from A.Luck (pass failed) (6-83, 1:12)	22	26
Paid Attenda	nce: 64,7	47		Tin	ne: 3:23

San Diego Chargers vs Indianapolis Colts 9/25/2016 at Lucas Oil Stadium

# **Final Team Statistics**

	Visitor	Home
	Chargers	Colts
TOTAL FIRST DOWNS	17	24
By Rushing	1	6
By Passing	16	13
By Penalty	0	5
THIRD DOWN EFFICIENCY	4-11-36%	2-9-22%
FOURTH DOWN EFFICIENCY	0-0-0%	1-1-100%
TOTAL NET YARDS	352	410
Total Offensive Plays (inc. times thrown passing)	58	65
Average gain per offensive play	6.1	6.3
NET YARDS RUSHING	37	93
Total Rushing Plays	17	26
Average gain per rushing play	2.2	3.6
Tackles for a loss-number and yards	1-1	2-2
NET YARDS PASSING	315	317
Times thrown - yards lost attempting to pass	2-11	2-14
Gross yards passing	326	331
PASS ATTEMPTS-COMPLETIONS-HAD INTERCEPTED	39-26-0	37-24-1
Avg gain per pass play (inc.# thrown passing)	7.7	8.1
KICKOFFS Number-In End Zone-Touchbacks	6-4-4	6-5-3
PUNTS Number and Average	3-40.3	3-40.3
Had Blocked	0	0
Gs - PATs Had Blocked	0-1	0-0
let Punting Average	40.3	40.3
OTAL RETURN YARDAGE (Not Including Kickoffs)	21	0
No. and Yards Punt Returns	1-0	1-0
No. and Yards Kickoff Returns	3-59	2-33
No. and Yards Interception Returns	1-21	0-0
PENALTIES Number and Yards	10-80	10-66
FUMBLES Number and Lost	4-3	2-1
TOUCHDOWNS	2	3
Rushing	1	2
Passing	0	1
Fumbles	1	0
EXTRA POINTS Made-Attempts	1-2	2-3
Kicking Made-Attempts	1-2	2-2
Passing Made-Attempts	0-0	0-1
FIELD GOALS Made-Attempts	3-3	2-2
RED ZONE EFFICIENCY	1-4-25%	2-3-67%
GOAL TO GO EFFICIENCY	1-3-33%	2-2-100%
SAFETIES	0	0
FINAL SCORE	22	26
TIME OF POSSESSION	27:17	32:43

#### San Diego Chargers vs Indianapolis Colts 9/25/2016 at Lucas Oil Stadiu

				Fi	na	ΙI	nd	ivid	ual	St	atistic	S						
	San	Diego	Char	gers								Ind	lianap	olis (	Colts			
RUSHING			ATT	YDS	AVG	ì	LG	TD	RUSH	IING				ATT	YDS	AVG	LG	TE
M.Gordon			16	35	2.2	2	7	1	F.Gore	9				21	82	3.9	19	1
P.Rivers			1	2	2.0	)	2	0	R.Turl	oin				4	9	2.3	5	1
									J.Ferg	uson				1	2	2.0	2	(
Total			17	37	2.2	2	7	1	Total					26	93	3.6	19	2
PASSING	ATT	СМР	YDS	SK/YD	TD	LG	IN	RT	PASS	ING		ATT	СМР	YDS	SK/YD	TD	LG IN	RT
P.Rivers	39	26	326	2/11	0	43	0	92.5	A.Luci	(		37	24	331	2/14	1	<b>63</b> 1	91.2
Total	39	26	326	2/11	0	43	0	92.5	Total			37	24	331	2/14	1	63 1	91.2
PASS RECEIVING		TAR	REC	YDS	AVG	ì	LG	TD	PASS	RECE	IVING		TAR	REC	YDS	AVG	LG	TD
Ty.Williams		9	6	69	11.5	5	22	0	T.Hilto	on			11	8	174	21.8	63	1
H.Henry		5	5	72	14.4	1	33	0	J.Doyl	le			6	6	65	10.8	16	C
T.Benjamin		7	4	82	20.5	5	43	0	D.Alle	n			5	3	35	11.7	14	0
M.Gordon		7	4	43	10.8	3	25	0	J.Ferg	uson			4	3	29	9.7	14	0
D.Inman		4	3	32	10.7	7	14	0	P.Dors	sett			4	3	27	9.0	18	0
D.McCluster		3	2	9	4.5	5	6	0	F.Gore	9			3	1	1	1.0	1	0
S.McGrath		1	1	13	13.0	)	13	0	C.Rog	ers			2	0	0	0.0	0	0
D.Watt		1	1	6	6.0	)	6	0										
Total		37	26	326	12.5	5	43	0	Total				35	24	331	13.8	63	1
INTERCEPTIONS			NO	YDS	AVG	ì	LG	TD	INTE	RCEP	TIONS			NO	YDS	AVG	LG	TD
C.Hayward			- 1	21	21.0	)	21	0										
Total			1	21	21.0	)	21	0	Total					0	0	0	0	(
PUNTING	NO	YDS	AVG	NET	TE	3 I	N20	LG	PUNT	ING		NO	YDS	AVG	NET	ТВ	IN20	LG
D.Kaser	3	121	40.3	40.3	(	)	- 1	46	P.McA	fee		3	121	40.3	40.3	0	3	50
Total	3	121	40.3	40.3	(	)	1	46	Total			3	121	40.3	40.3	0	3	50
PUNT RETURNS		NO	YDS	AVG	FC	:	LG	TD	PUNT	RET	JRNS		NO	YDS	AVG	FC	LG	TD
T.Benjamin		1	0	0.0	(	)	0	0	Q.Bra	y			1	0	0.0	2	0	(
[DOWNED]		1	0	0.0	(	)	0	0										
[OUT OF BOUNDS]		1	0	0.0	(	)	0	0										
Total		1	0	0.0	(	)	0	0	Total				1	0	0.0	2	0	(
KICKOFF RETURNS		NO	YDS	AVG	FC	:	LG	TD	KICK	OFF R	ETURNS		NO	YDS	AVG	FC	LG	TD
D.McCluster		2	39	19.5	(	)	24	0	Q.Bra	y			1	18	18.0	0	18	(
C.Mager		1	20	20.0	(	)	20	0	J.Todi	man			1	15	15.0	0	15	(
[TOUCHBACK]		3	0	0.0	(	)	0	0	TOU	CHBAC	K]		4	0	0.0	0	0	(
Total		3	59	19.7	(	)	24	0	Total		-		2	33	16.5	0	18	(
San Diego C	harger	5																
FUMBLES				FUM	I LO	ST	OV	VN-REC	YDS	TD	FORCED	OPF	-REC	YDS	TD	OUT	-BDS	
T.Benjamin				- 2		1		0	-	0	0		0	0	0		0	
H.Henry				1	l	1		0	0	0	0		0	0	0		0	
D Dissore						1		0		0	0		0	0	0		0	

0 0	<b>YDS</b> 0 0	<b>TD</b>	OUT-BDS
0	-	0	
-	0		U
0		0	0
U	0	0	0
0	0	0	0
0	0	0	0
0	0	0	0
1	61	1	0
1	61	1	0
-REC	YDS	TD	OUT-BDS
0	0	0	0
0	0	0	0
0	0	0	0
0	0	0	0
1	0	0	0
1	0	0	0
1	0	0	0
	0	0 0 0 0 0 0 0 0 1 0 1 0	0 0 0 0 0 0 0 0 0 0 0 0 1 0 0

# WEEK 4 RECAP — NEW ORLEANS 35, CHARGERS 34

The Chargers lost a 13-point fourth quarter lead and fell to New Orleans, 35-34, after the Saints converted two late turnovers into 14 fourth-quarter points.

The game was a back-and-forth affair early on with the teams exchanging touchdowns through the first quarter and a half. The Chargers scored on touchdown catches by **Hunter Henry** and **Dontrelle Inman** before a 30-yard field goal after an interception gave the Bolts a 17-14 lead, their first of the game. The Chargers stretched that lead to 10 (24-14) on a one-yard touchdown run by **Melvin Gordon** just before the end of the first half.

New Orleans trimmed the deficit to three with a touchdown early in the third quarter but it was followed by two straight three-and-outs by San Diego's defense and after the second, the Bolts extended their lead back to 10 following another one-yard touchdown run by Gordon.

Still up 10 at the start of the fourth quarter, the Bolts took advantage of an early fourth-quarter interception by **Adrian Phillips** and kicked a field goal to stretch the lead to 13 (34-21).

San Diego's defense stopped New Orleans again to force a punt, but on the first play after said punt, the Saints' defense forced a fumble by Gordon and New Orleans recovered. Four plays later, the Saints scored a touchdown to cut the deficit to six (34-28). Then on the first play of San Diego's very next possession, **Travis Benjamin** fumbled after a catch and again New Orleans recovered. Seven plays later the Saints scored on a one-yard run to take a 35-34 lead, their first lead since early in the game. The Chargers got the ball back one final time with 1:57 remaining, but facing a 4th-and-22, the Saints intercepted **Philip Rivers** and in turn ran out the clock to close out the come-from-behind victory.

VISITOR:	New Orleans Saints	7	7	7	14	0	35
HOME:	San Diego Chargers	7	17	0	10	0	34

**Scoring Plays** 

			<i>5</i> ,		
Team	Qtr	Time	Play Description (Extra Point) (Drive Info)	Visitor	Home
Saints	1	10:32	M.Ingram 1 yd. run (W.Lutz kick) (11-75, 4:28)	7	0
Chargers	1	1:10	H.Henry 20 yd. pass from P.Rivers (J.Lambo kick) (7-62, 3:30)	7	7
Saints	2	9:20	J.Kuhn 4 yd. pass from D.Brees (W.Lutz kick) (14-75, 6:50)	14	7
Chargers	2	7:04	D.Inman 57 yd. pass from P.Rivers (J.Lambo kick) (4-75, 2:16)	14	14
Chargers	2	4:50	J.Lambo 30 yd. Field Goal (5-29, 2:05)	14	17
Chargers	2	0:13	M.Gordon 1 yd. run (J.Lambo kick) (11-47, 2:14)	14	24
Saints	3	9:00	J.Kuhn 1 yd. run (W.Lutz kick) (9-48, 4:18)	21	24
Chargers	4	12:15	M.Gordon 1 yd. run (J.Lambo kick) (14-74, 6:28)	21	31
Chargers	4	8:39	J.Lambo 47 yd. Field Goal (63, 2:48)	21	34
Saints	4	4:50	M.Thomas 5 yd. pass from D.Brees (W.Lutz kick) (4-13, 1:50)	28	34
Saints	4	1:57	J.Kuhn 1 yd. run (W.Lutz kick) (7-31, 2:45)	35	34
Paid Attendar	nce: 60,64	1		Tir	ne: 3:22

New Orleans Saints vs San Diego Chargers 10/2/2016 at Qualcomm Stadium

# **Final Team Statistics**

#### Visitor Home Chargers TOTAL FIRST DOWNS 21 21 By Rushing 6 5 By Passing 15 15 By Penalty THIRD DOWN EFFICIENCY 11-18-61% FOURTH DOWN EFFICIENCY 1-1-100% 0-1-0% TOTAL NET YARDS 275 346 Total Offensive Plays (inc. times thrown passing) 72 67 Average gain per offensive play 3.8 5.2 NET YARDS RUSHING 34 21 Total Rushing Plays Average gain per rushing play 2.4 1.8 Tackles for a loss-number and yards 2-8 2-5 NET YARDS PASSING 192 308 Times thrown - yards lost attempting to pass 2-15 3-13 Gross yards passing 207 321 PASS ATTEMPTS-COMPLETIONS-HAD INTERCEPTED 36-23-2 43-28-1 Avg gain per pass play (inc.# thrown passing) 5.1 6.7 KICKOFFS Number-In End Zone-Touchbacks 6-6-4 7-7-5 PUNTS Number and Average 5-51.2 4-44.0 Had Blocked FGs - PATs Had Blocked 0-0 0-0 Net Punting Average 45.2 41.0 TOTAL RETURN YARDAGE (Not Including Kickoffs) 19 60 No. and Yards Punt Returns 2-12 3-30 No. and Yards Kickoff Returns 2-49 2-51 No. and Yards Interception Returns PENALTIES Number and Yards 6-34 5-46 **FUMBLES Number and Lost** 0-0 4-2 TOUCHDOWNS 5 Rushina 2 3 2 5-5 4-4 EXTRA POINTS Made-Attempts 5-5 4-4 Kicking Made-Attempts FIELD GOALS Made-Attempts 0-0 2-2 RED ZONE FEFICIENCY 5-5-100% 2-4-50% GOAL TO GO EFFICIENCY 3-3-100% 2-3-67% 0 0 FINAL SCORE 34 TIME OF POSSESSION 32:39 27:21

New Orleans Saints vs San Diego Charge 10/2/2016 at Oualcomm Stadium

#### Final Individual Statistics

				Fii	nal 1	[nd	ivid	ual	Sta	atistic	:S						
	New	Orlea	ans Sa									Diego	Cha	rgers			
RUSHING			ATT	YDS	AVG	LG	TD	RUSH	IING				ATT	YDS	AVG	LG	TD
M.Ingram			18	56	3.1	10	1	M.Gor	don				19	36	1.9	10	2
D.Lasco			4	12	3.0	6	0	D.McC	Cluster				1	2	2.0	2	0
T.Hightower			4	11	2.8	4	0	P.Rive	ers				1	0	0.0	0	0
J.Kuhn			3	5	1.7	3	2										
T.Lewis			1	3	3.0	3	0										
D.Brees			4	-4	-1.0	-1	0										
Total			34	83	2.4	10	3	Total					21	38	1.8	10	2
PASSING	ATT	СМР	YDS	SK/YD	TD LG	IN	RT	PASS	ING		ATT	СМР	YDS	SK/YD	TD	LG IN	RT
D.Brees	36	23	207	2/15	2 23	2	74.7	P.Rive	ers		43	28	321	3/13	2	<b>57</b> 1	93.3
Total	36	23	207	2/15	2 23	2	74.7	Total			43	28	321	3/13	2	57 1	93.3
PASS RECEIVING		TAR	REC	YDS	AVG	LG	TD	PASS	RECE	IVING		TAR	REC	YDS	AVG	LG	TD
M.Ingram		7	6	49	8.2	20	0	D.Inm	nan			11	7	120	17.1	57	1
M.Thomas		9	4	44	11.0	15	1	M.Gor	don			7	6	43	7.2	12	0
B.Cooks		6	3	31	10.3	15	0	Ty.Wi	lliams			8	5	40	8.0	16	0
C.Fleener		5	3	19	6.3	9	0	H.Hen	ıry			7	4	61	15.3	20	- 1
B.Coleman		3	2	17	8.5	11	0	T.Ben	jamin			7	4	48	12.0	25	0
J.Kuhn		2	2	7	3.5	4	1	D.McC	Cluster			3	2	9	4.5	7	0
W.Snead		1	1	23	23.0	23	0										
T.Lewis		1	1	10	10.0	10	0										
D.Lasco		2	1	7	7.0	7	0										
Total		36	23	207	9.0	23	2	Total				43	28	321	11.5	57	2
INTERCEPTIONS			NO	YDS	AVG	LG	TD	INTE	RCEPT	TIONS			NO	YDS	AVG	LG	TD
B.Webb			1	7	7.0	7	0	A.Phill	lips				1	22	22.0	22	0
								C.Mag	jer				1	8	8.0	8	0
Total			1	7	7.0	7	0	Total					2	30	15.0	22	0
PUNTING	NO	YDS	AVG	NET		IN20	LG	PUNT			NO	YDS	AVG	NET	ТВ	IN20	LG
T.Morstead	5	256	51.2	45.2	0	1	62	D.Kas	er		4	176	44.0	41.0	0	0	49
Total	5	256	51.2	45.2	0	1	62	Total			4	176	44.0	41.0	0	0	49
PUNT RETURNS		NO	YDS	AVG	FC	LG	TD	PUNT	RETU	JRNS		NO	YDS	AVG	FC	LG	TD
T.Lewis		2	12	6.0	1	7	0	T.Ben				3	30	10.0	0	18	0
[DOWNED]		1	0	0.0	0	0	0	[DOW	NED]			2	0	0.0	0	0	0
Total		2	12	6.0	1	7	0	Total				3	30	10.0	0	18	0
KICKOFF RETURNS		NO	YDS	AVG	FC	LG	TD	_		ETURNS		NO	YDS	AVG	FC	LG	TD
T.Cadet		2	49	24.5	0	25	0	D.McC				2	51	25.5	0	30	(
[TOUCHBACK]		5	0	0.0	0	0	0	[TOU	CHBAC	K]		4	0	0.0	0	0	(
Total		2	49	24.5	0	25	0	Total				2	51	25.5	0	30	0
New Orlean	s Saints	•															
FUMBLES				FUM	LOST	OV	WN-REC		TD	FORCED	OPF	P-REC	YDS	TD	OUT	-BDS	
V.Bell				0	0		0	0	0	1		0	0	0		0	
C.Jordan				0	0		0	0	0	1		0	0	0		0	
N.Stupar				0	0		0	0	0	0		1	0	0		0	
D.Tapp				0	0		0	0	0	0		1	0	0		0	
Total				0	0		0	0	0	2		2	0	0		0	
San Diego C FUMBLES	hargers	5		FUM	LOST	OV	WN-REC	YDS	TD	FORCED	OPF	-REC	YDS	TD	OUT	-BDS	
P.Rivers				2	0		2	-7	0	0		0	0	0		0	
T.Benjamin				1	1		0	0	0	0		0	0	0		0	
M.Gordon				1	1		0	0	0	0		0	0	0		0	
Total							2	7	0	0		0	0	0		0	

# WEEK 5 RECAP — OAKLAND 34, CHARGERS 31

The Chargers lost yet another heartbreaker, falling to the Oakland Raiders, 34-31 at the Oakland-Alameda Coliseum. It was a mistake-filled game for the Chargers, who lost four turnovers - two fumbles and two interceptions - and had a potential 36-yard game-tying field goal with 2:07 remaining in the game go awry.

Despite two interceptions and a lost fumble in the first half, the Chargers took a 10-9 lead into the locker room at halftime, their touchdown courtesy of a 29-yard catch by **Tyrell Williams**. Oakland also turned over the ball once with nose tackle **Brandon Mebane** snagging his first NFL interception on the game's opening series. In the first half, the Chargers' defense held the Raiders out of the end zone, forcing four field goal tries, one of which sailed wide right.

The floodgates opened in the third quarter as the teams combined for 32 points. The Chargers scored touchdowns on their first two possessions of the quarter - the first by **Melvin Gordon** and the second by **Hunter Henry**. Late in

the third quarter, the Chargers held a 24-19 lead but all the momentum turned following a Gordon fumble. Oakland capitalized on the turnover and took a 27-24 lead when **Michael Crabtree** reeled in a 21-yard touchdown catch on a 4th-and-2 play. Oakland's defense then forced a three-and-out which was followed by a 16-yard punt from rookie **Drew Kaser** that gave the Raiders excellent field position. They took advantage of the miscue and scored another touchdown to go up 34-24. San Diego regained its footing and answered right back with a 12-play touchdown drive to get back within three (34-31) on a four-yard touchdown catch by **Antonio Gates**, which was followed by a three-and-out by San Diego's defense. On the ensuing possession, the Chargers drove all the way to the Raiders' 18-yard line where they set up to attempt a game-tying 36-yard field goal with 2:07 remaining, but Kaser was unable to handle the snap and the field goal try never went off and the Raiders held on for the 34-31 win.

VISITOR:	San Diego Chargers	0	10	14	7	0	31
HOME:	Oakland Raiders	3	6	18	7	0	34

			Scoring Plays		
Team	Qtr	Time	Play Description (Extra Point) (Drive Info)	Visitor	Home
Raiders	1	4:00	S.Janikowski 20 yd. Field Goal (16-87, 8:01)	0	3
Chargers	2	13:07	Ty. Williams 29 yd. pass from P.Rivers (J.Lambo kick) (8-60, 3:20)	7	3
Raiders	2	7:13	S.Janikowski 26 yd. Field Goal (11-67, 5:54)	7	6
Chargers	2	4:24	J.Lambo 36 yd. Field Goal (5-57, 2:49)	10	6
Raiders	2	0:00	S.Janikowski 56 yd. Field Goal (4-6, 1:39)	10	9
Chargers	3	12:31	M.Gordon 18 yd. pass from P.Rivers (J.Lambo kick) (4-75, 2:29)	17	9
Raiders	3	11:25	A.Cooper 64 yd. pass from D.Carr (S.Janikowski kick) (5-75, 1:06)	17	16
Chargers	3	10:10	H.Henry 1 yd. pass from P.Rivers (J.Lambo kick) (3-75, 1:15)	24	16
Raiders	3	4:41	S.Janikowski 48 yd. Field Goal (10-45, 5:29)	24	19
Raiders	3	1:09	M.Crabtree 21 yd. pass from D.Carr (D.Carr-A.Cooper pass) (6-38, 2:45)	24	27
Raiders	4	12:51	J.Olawale 1 yd. run (S.Janikowski kick) (4-32, 2:09)	24	34
Chargers	4	6:21	A.Gates 4 yd. pass from P.Rivers (J.Lambo kick) (12-75, 6:30)	31	34
Paid Attenda	nce: 54,27	75		Tir	me: 3:15

Home

San Diego Chargers vs Oakland Raiders 10/9/2016 at Oakland-Alameda County Coliseun

# **Final Team Statistics**

Visito

#### Chargers Raiders TOTAL FIRST DOWNS 17 19 By Rushing By Passing 13 12 By Penalty THIRD DOWN EFFICIENCY FOURTH DOWN EFFICIENCY 1-1-100% TOTAL NET YARDS 423 389 Total Offensive Plays (inc. times thrown passing) 51 68 Average gain per offensive play 8.3 5.7 NET YARDS RUSHING 72 89 Total Rushing Plays 19 25 3.8 3.6 Average gain per rushing play 4-10 Tackles for a loss-number and yards 2-2 NET YARDS PASSING 351 300 Times thrown - yards lost attempting to pass 2-8 3-17 Gross yards passing 317 PASS ATTEMPTS-COMPLETIONS-HAD INTERCEPTED 30-21-2 40-25-1 7.0 Avg gain per pass play (inc.# thrown passing) 11.0 KICKOFFS Number-In End Zone-Touchbacks 6-6-6 7-4-3 PLINTS Number and Average 1-16.0 3-46.3 Had Blocked Λ FGs - PATs Had Blocked 0-0 0-0 Net Punting Average 16.0 41.3 TOTAL RETURN YARDAGE (Not Including Kickoffs) 0-0 No. and Yards Punt Returns 2-15 No. and Yards Kickoff Returns 4-75 0-0 2-48 No. and Yards Interception Returns 1-5 PENALTIES Number and Yards 4-38 6-36 **FUMBLES Number and Lost** 5-2 0-0 TOUCHDOWNS 4 3 Rushing EXTRA POINTS Made-Attempts 3-3 4-4 2-2 Kicking Made-Attempts Passing Made-Attempts 0-0 1-1 FIELD GOALS Made-Attempts 1-1 4-5 RED ZONE EFFICIENCY 3-5-60% 1-3-33% GOAL TO GO EFFICIENCY 2-2-100% 1-3-33% SAFFTIES Λ FINAL SCORE 31 TIME OF POSSESSION 23:42 36:18

#### San Diego Chargers vs Oakland Raiders 10/9/2016 at Oakland-Alameda County Coliseum Final Individual Statistics

#### San Diego Chargers Oakland Raiders ATT YDS M.Gordor D.Watt 2.0 D.Washingtor 23 2.6 D.McCluster 22 Total 19 72 3.8 24 Total 25 89 3.6 PASSING ATT CMP YDS SK/YD TD LG IN RT PASSING ATT CMP YDS SK/YD TD LG IN P.Rivers 3/17 2 **64** 3/17 2 64 2/8 4 59 2 122.1 2/8 4 59 2 122.1 25 25 21 359 317 PASS RECEIVING TAR REC YDS AVG LG TD PASS RECEIVING TAR REC YDS AVG LG TD T.Benjamin 117 16.7 54 A.Cooper 138 23.0 64 Tv Williams 117 23.4 50 J.Richard 22 H.Henry 74 24.7 M.Crabtree 47 15.7 21 18 D.Inman 3.0 A.Holmes 21 359 17.1 59 25 317 INTERCEPTIONS YDS AVG LG TD INTERCEPTIONS NO YDS AVG LG 27.0 B.Meban 5.0 S.Smith 21 21.0 5.0 0 PUNTING NO YDS AVG NET TB IN20 LG PUNTING NO YDS AVG NET TB IN20 LG D.Kase M.King 16 16.0 16.0 Λ 16 3 139 463 413 PUNT RETURNS NO YDS AVG FC LG TD PUNT RETURNS NO YDS AVG FC **FOUT OF BOUNDS** 0.0 15 TOUT OF BOUNDS 0.0 KICKOFF RETURNS YDS AVG FC LG TD KICKOFF RETURNS NO YDS AVG FC LG 75 20 [TOUCHBACK] 0.0 [TOUCHBACK]

San Diego Chargers FUMBLES	FUM	LOST	OWN-REC	YDS	TD	FORCED	OPP-REC	YDS	TD	OUT-BDS
T.Benjamin	1	0	0	0	0	0	0	0	0	1
A.Gates	1	1	0	0	0	0	0	0	0	0
M.Gordon	1	1	0	0	0	0	0	0	0	0
P.Rivers	1	0	0	0	0	0	0	0	0	0
D.Kaser	1	0	0	-17	0	0	0	0	0	0
C.Hairston	0	0	1	0	0	0	0	0	0	0
S.McGrath	0	0	1	0	0	0	0	0	0	0
Total	5	2	2	-17	0	0	0	0	0	1
Oakland Raiders										
FUMBLES	FUM	LOST	OWN-REC	YDS	TD	FORCED	OPP-REC	YDS	TD	OUT-BDS
S.McGee	0	0	0	0	0	2	0	0	0	0
P.Riley	0	0	0	0	0	1	0	0	0	0
K.Joseph	0	0	0	0	0	0	1	0	0	0
R.Nelson	0	0	0	0	0	0	1	0	0	0

# WEEK 6 RECAP — CHARGERS 21, DENVER 13

The Chargers snapped a three-game losing streak with a hard-fought 21-13 win over the Denver Broncos at Qualcomm Stadium before a national television audience on CBS and the NFL Network's Thursday Night Football. The win helped the Chargers snap a 10-game AFC West losing streak.

The Chargers scored on their first two possessions of the game to stake out to an early 10-0 lead. The scores came courtesy of a five-yard touchdown catch by Hunter Henry and the first of a career-high four field goals from Josh Lambo. San Diego's defense was outstanding, holding Denver to just three first half points and those came only after the Broncos recovered a muffed punt return at the Bolts' 11-yard line.

San Diego's defense pitched a shutout in the third quarter as San Diego added three more Lambo field goals to stretch their lead to 19-3.

Special teams would make another big play to down a Drew Kaser punt at the Broncos' three early in the fourth quarter and on the very next play, Caraun Reid drew a holding penalty against the Broncos in the end zone and the resulting safety gave the Bolts a 21-3 cushion.

Denver scored a touchdown to get within 21-10 midway through the fourth quarter, but on their very next possession, Jatavis Brown forced a fumble against **Demaryius Thomas** that the Chargers recovered to hold the Broncos at bay. Denver would add a late field goal to get within 21-13 and the Broncos recovered an onside kick to have one last shot at tying the game in the waning seconds, but San Diego's defense came up with a big stop as time expired and the Bolts held on for the 21-13 win.

VISITOR:	Denver Broncos	0	3	0	10	0	13
HOME:	San Diego Chargers	7	3	9	2	0	21

Scoring Plays Visitor Team Qtr Time Play Description (Extra Point) (Drive Info) Home 8:00 H.Henry 5 yd. pass from P.Rivers (J.Lambo kick) (12-75, 7:00) 0 7 1 Chargers 10:35 J.Lambo 37 yd. Field Goal (18-75,10:03) Chargers 2 0 10 Broncos 2 5:40 B.McManus 29 yd. Field Goal (4-0, 2:08) 3 10 Chargers 3 10:41 J.Lambo 21 yd. Field Goal (5-51, 2:10) 3 13 7:15 J.Lambo 31 yd. Field Goal (4-7, 2:00) 3 16 Chargers 3 Chargers 3 3:31 J.Lambo 32 yd. Field Goal (8-50, 2:51) 3 19 4 11:59 Penalty on R.Okung enforced in end zone for a Safety 3 21 Chargers **Broncos** 8:08 B.Fowler 5 yd. pass from T.Siemian (B.McManus kick) (11-51, 3:51) 10 21

Paid Attendance: 58,904 Time: 3:18

> Denver Broncos vs San Diego Chargers 10/13/2016 at Qualcomm Stadiun

0:27 B.McManus 46 yd. Field Goal (11-56, 2:36)

# **Final Team Statistics**

**Broncos** 

TIME OF POSSESSION

	VISITOR	nome
	Broncos	Chargers
TOTAL FIRST DOWNS	16	16
By Rushing	6	5
By Passing	10	9
By Penalty	0	2
THIRD DOWN EFFICIENCY	6-15-40%	3-13-23%
FOURTH DOWN EFFICIENCY	0-1-0%	1-1-100%
TOTAL NET YARDS	304	265
Total Offensive Plays (inc. times thrown passing)	68	60
Average gain per offensive play	4.5	4.4
NET YARDS RUSHING	84	99
Total Rushing Plays	16	29
Average gain per rushing play	5.3	3.4
Tackles for a loss-number and yards	2-6	5-7
NET YARDS PASSING	220	166
Times thrown - yards lost attempting to pass	2-10	2-12
Gross yards passing	230	178
PASS ATTEMPTS-COMPLETIONS-HAD INTERCEPTED	50-30-0	29-18-0
Avg gain per pass play (inc.# thrown passing)	4.2	5.4
KICKOFFS Number-In End Zone-Touchbacks	5-2-2	6-6-4
PUNTS Number and Average	5-44.2	5-47.4
Had Blocked	0	0
FGs - PATs Had Blocked	0-0	0-0
Net Punting Average	38.6	44.0
TOTAL RETURN YARDAGE (Not Including Kickoffs)	17	28
No. and Yards Punt Returns	3-17	4-28
No, and Yards Kickoff Returns	2-46	2-12
No. and Yards Interception Returns	0-0	0-0
PENALTIES Number and Yards	12-103	3-20
FUMBLES Number and Lost	2-2	2-2
TOUCHDOWNS	1	1
Rushing	0	0
Passing	1	1
EXTRA POINTS Made-Attempts	1-1	1-1
Kicking Made-Attempts	1-1	1-1
FIELD GOALS Made-Attempts	2-3	4-4
RED ZONE EFFICIENCY	1-2-50%	1-5-20%
GOAL TO GO EFFICIENCY	1-1-100%	1-2-50%
SAFETIES	0	1
FINAL SCORE	13	21
I HALL OVOILE	13	21

26:32

33:28

# enver Broncos vs San Diego Charg 10/13/2016 at Qualcomm Stadiu

13

21

				Fi	nal	I	nd	ivid	ual	St	atistic	S						
	De	nver	Bronc	os								San	Diego	Cha	rgers			
RUSHING			ATT	YDS	AVG	i	LG	TD	RUSH	IING				ATT	YDS	AVG	LG	TD
D.Booker			5	46	9.2		17	0	M.Gor	don				27	94	3.5	48	0
C.Anderson			10	37	3.7	,	11	0	K.Farı	ow				2	5	2.5	6	0
T.Siemian			1	1	1.0	)	1	0										
Total			16	84	5.3	1	17	0	Total					29	99	3.4	48	0
PASSING	ATT	СМР	YDS	SK/YD	TD	LG	IN	RT	PASS	ING		ATT	СМР	YDS	SK/YD	TD	LG IN	RT
T.Siemian	50	30	230	2/10	1	20	0	77.9	P.Rive	rs		29	18	178	2/12	1	27 0	90.9
Total	50	30	230	2/10	1	20	0	77.9	Total			29	18	178	2/12	1	27 0	90.9
PASS RECEIVING		TAR	REC	YDS	AVG	i	LG	TD	PASS	REC	EIVING		TAR	REC	YDS	AVG	LG	TD
J. Norwood		7	5	39	7.8		11	0	H.Her	ırv			8	6	83	13.8	27	1
D. Thomas		10	5	35	7.0	)	11	0	Ty.Wi	,			3	3	28	9.3	18	0
F. Sanders		6	4	40	10.0	)	20	0	T.Ben				5	3	17	5.7	. 8	0
C.Anderson		5	4	34	8.5		11	0	A.Gat				6	2	16	8.0	10	0
J.Phillips		3	3	31	10.3		16	0	D.Mc0	luster			2	2	15	7.5	10	0
B.Fowler		7	3	22	7.3		10	1	D.Inm	an			1	1	11	11.0	11	0
V.Green		4	3	21	7.0	)	9	0	D Wa				1	1	8	8.0	8	0
D.Booker		2	2	7	3.5		5	0	M.Gor	don			2	0	0	0.0	0	0
J.Taylor		3	1	1	1.0		1	0	G.Wh				1	0	0	0.0	0	0
Total		47	30	230	7.7		20	1	Total				29	18	178	9.9	27	1
INTERCEPTIONS			NO	YDS	AVG	i	LG	TD	INTE	RCEP	TIONS			NO	YDS	AVG	LG	TD
Total			0	0	0	)	0	0	Total					0	0	0	0	0
PUNTING	NO	YDS	AVG	NET	ТВ	I	N20	LG	PUNT	ING		NO	YDS	AVG	NET	ТВ	IN20	LG
R.Dixon	5	221	44.2	38.6	0	)	2	48	D.Kas	er		5	237	47.4	44.0	0	4	60
Total	5	221	44.2	38.6	0	)	2	48	Total			5	237	47.4	44.0	0	4	60
PUNT RETURNS		NO	YDS	AVG	FC	:	LG	TD	PUNT	RET	URNS		NO	YDS	AVG	FC	LG	TD
J.Norwood		2	16	8.0	1		10	0	D.Mc0	luste			3	28	9.3	0	16	0
A.Talib		1	- 1	1.0	0	)	1	0	T.Ben	jamin			1	0	0.0	0	0	0
[DOWNED]		1	0	0.0	0	)	0	0	[DOW	NED]			1	0	0.0	0	0	0
Total		3	17	5.7	1		10	0	Total				4	28	7.0	0	16	0
KICKOFF RETURNS		NO	YDS	AVG	FC	:	LG	TD	KICK	OFF F	RETURNS		NO	YDS	AVG	FC	LG	TD
J.Norwood		2	46	23.0	0	)	27	0	G.Wh	alen			1	12	12.0	0	12	0
[TOUCHBACK]		4	0	0.0	0	)	0	0	K.Wig	gins			1	0	0.0	0	0	0
									[TOU	CHBA	CK]		2	0	0.0	0	0	0
Total		2	46	23.0	0	)	27	0	Total				2	12	6.0	0	12	0
Denver Bron	icos																	
FUMBLES				FUM	I LOS	ST	OV	VN-REC	YDS	TD	FORCED	OPF	-REC	YDS	TD	OUT	-BDS	
J.Taylor				1	l	1		0	0	0	0		0	0	0		0	
D.Thomas				1		1		0	0	0	0		0	0	0		0	
S.Keo				0	)	0		0	0	0	0		1	0	0		0	

Deliver Brollcos										
FUMBLES	FUM	LOST	OWN-REC	YDS	TD	FORCED	OPP-REC	YDS	TD	OUT-BDS
J.Taylor	1	1	0	0	0	0	0	0	0	0
D.Thomas	1	1	0	0	0	0	0	0	0	0
S.Keo	0	0	0	0	0	0	1	0	0	0
W.Parks	0	0	0	0	0	0	1	0	0	0
Total	2	2	0	0	0	0	2	0	0	0
San Diego Chargers										
FUMBLES	FUM	LOST	OWN-REC	YDS	TD	FORCED	OPP-REC	YDS	TD	OUT-BDS
T.Benjamin	1	1	0	0	0	0	0	0	0	0
K.Wiggins	1	1	0	0	0	0	0	0	0	0
K.Toomer	0	0	0	0	0	1	1	2	0	0
J.Brown	0	0	0	0	0	1	0	0	0	0
C.Mager	0	0	0	0	0	0	1	0	0	0
Total	2	2	0	0	0	2	2	2	0	0

# WEEK 7 RECAP — CHARGERS 33, ATLANTA 30 (OT)

The Chargers won an overtime thriller in Atlanta, 33-30, as the team erased a second-quarter 17-point deficit to win on a 42-yard field goal by **Josh Lambo**.

The Chargers got off to a fast start, taking the opening kickoff after winning the coin toss and driving 75 yards for a two-yard touchdown run by **Melvin Gordon**, the first of a career-high three scores on the day.

The Chargers held the Falcons to a pair of field goals in the first quarter, but Atlanta exploded for 21 second-quarter points as they jumped out to a 27-10 lead. The Chargers cut into the gap with the second of Gordon's touchdowns just before halftime and the Bolts went into the break down by just 10 (27-17).

The Chargers did the only scoring in the third quarter on a 37-yard Lambo field goal. Lambo would end up with four field goals against the Falcons, tying the career high he'd set just 10 days earlier in a game against Denver.

Atlanta took a 27-20 lead into the fourth quarter and stretched it to 10 on a 31-yard **Matt Bryant** field goal. A sack by **Joey Bosa**, one of his team-high two

San Diego Chargers

Atlanta Falcons

VISITOR:

HOME:

on the day, helped force the field goal try. The Chargers answered right back as Gordon's third touchdown of the day, a five-yard catch and run, brought the Bolts to within three (30-27). On Atlanta's very next series, **Denzel Perryman** picked an opportune time for his first NFL interception as he picked off **Matt Ryan** at the Chargers' 35. The Bolts put together a 12-play, 58-yard drive aided by a fourth-down catch by **Antonio Gates** and tied the game on a 33-yard Lambo field goal. Atlanta managed to drive to the Chargers' 40 in the waning seconds of regulation where Bryant attempted a 58-yarder to win the game, but it fell just short and the game went into overtime.

Atlanta won the toss to start OT, but San Diego's defense came up with a huge stop on the opening possession, highlighted by a one-yard tackle for loss on 4th-and-1 by Perryman. The Chargers then took over at Atlanta's 43 and drove to the Falcons' 24 when Head Coach **Mike McCoy** sent out Lambo, who put the game-winner just inside the left upright and the Bolts won the game, 33-30.

7	10	3	10		
6	21	0	3	0	30

			Scoring Plays		
Team	Qtr	Time	Play Description (Extra Point) (Drive Info)	Visitor	Home
Chargers	1	10:55	M.Gordon 2 yd. run (J.Lambo kick) (7-75, 4:05)	7	0
Falcons	1	6:26	M.Bryant 42 yd. Field Goal (10-51, 4:29)	7	3
Falcons	1	2:34	M.Bryant 27 yd. Field Goal (4-1, 0:56)	7	6
Chargers	2	13:29	J.Lambo 40 yd. Field Goal (10-61, 4:05)	10	6
Falcons	2	9:06	J.Tamme 17 yd. pass from M.Ryan (M.Bryant kick) (7-75, 4:23)	10	13
Falcons	2	6:07	T.Coleman 30 yd. run (M.Bryant kick) (4-50, 1:49)	10	20
Falcons	2	4:31	A.Clayborn 5 yd. fumble return (M.Bryant kick)	10	27
Chargers	2	1:02	M.Gordon 3 yd. run (J.Lambo kick) (7-75, 3:29)	17	27
Chargers	3	4:50	J.Lambo 37 yd. Field Goal (8-50, 3:15)	20	27
Falcons	4	13:23	M.Bryant 31 yd. Field Goal (13-62, 6:27)	20	30
Chargers	4	5:59	M.Gordon 5 yd. pass from P.Rivers (J.Lambo kick) (15-75, 7:24)	27	30
Chargers	4	0:18	J.Lambo 33 yd. Field Goal (12-50, 3:14)	30	30
Chargers	5	9:01	J.Lambo 42 yd. Field Goal (6-19, 3:11)	33	30
Paid Attenda	nce: 69,83	32		Tir	ne: 3:31

San Diego Chargers vs Atlanta Falcons 10/23/2016 at Georgia Dome

# **Final Team Statistics**

	VISITOR	nome
	Chargers	Falcons
TOTAL FIRST DOWNS	26	21
By Rushing	6	8
By Passing	19	13
By Penalty	1	0
THIRD DOWN EFFICIENCY	9-16-56%	6-12-50%
FOURTH DOWN EFFICIENCY	1-1-100%	0-1-0%
TOTAL NET YARDS	426	386
Total Offensive Plays (inc. times thrown passing)	75	63
Average gain per offensive play	5.7	6.1
NET YARDS RUSHING	78	130
Total Rushing Plays	26	26
Average gain per rushing play	3.0	5.0
Tackles for a loss-number and yards	5-6	4-6
NET YARDS PASSING	348	256
Times thrown - yards lost attempting to pass	4-23	3-17
Gross yards passing	371	273
PASS ATTEMPTS-COMPLETIONS-HAD INTERCEPTED	45-27-1	34-22-1
Avg gain per pass play (inc.# thrown passing)	7.1	6.9
KICKOFFS Number-In End Zone-Touchbacks	8-7-7	7-6-5
PUNTS Number and Average	2-45.5	2-50.5
Had Blocked	0	0
FGs - PATs Had Blocked	0-0	0-0
Net Punting Average	45.5	50.5
TOTAL RETURN YARDAGE (Not Including Kickoffs)	1	42
No. and Yards Punt Returns	0-0	1-0
No. and Yards Kickoff Returns	2-19	1-14
No. and Yards Interception Returns	1-1	1-42
PENALTIES Number and Yards	3-14	9-70
FUMBLES Number and Lost	1-1	0-0
TOUCHDOWNS	3	3
Rushing	2	1
Passing	1	1
Fumbles	0	1
EXTRA POINTS Made-Attempts	3-3	3-3
Kicking Made-Attempts	3-3	3-3
FIELD GOALS Made-Attempts	4-4	3-4
RED ZONE EFFICIENCY	3-5-60%	1-3-33%
GOAL TO GO EFFICIENCY	3-3-100%	0-1-0%
SAFETIES	0	0
FINAL SCORE	33	30
TIME OF POSSESSION	35:29	30:30

#### San Diego Chargers vs Atlanta Falcons 10/23/2016 at Georgia Dome

# Final Individual Statistics

	San	Diego	Char	aers								At	lanta	Falce	ons				
RUSHING			ATT	YDS	AVG	L	G 1	ΓD	RUSH	ING				ATT	YDS	AVG		LG	т
M.Gordon			22	68	3.1	1	3	2	T.Cole	man				8	64	8.0		30	_
K.Farrow			2	13	6.5		9	0	D.Free	man				15	58	3.9		15	
D.McCluster			1	-1	-1.0		-1	0	M.Rya	n				3	8	2.7		7	
P.Rivers			1	-2	-2.0		-2	0	,										
Total			26	78	3.0	1	3	2	Total					26	130	5.0		30	
PASSING	ATT	СМР	YDS	SK/YD	TD	LG II	1 F	RT	PASS	ING		ATT	СМР	YDS	SK/YD	TD	LG :	IN	R
P.Rivers	44	27	371	4/23	1	49	1 86	.5	M.Rya	n		34	22	273	3/17	1	50	1	87
T.Benjamin	1	0	0	0/0	0	0	0 39	.6											
Total	45	27	371	4/23	1	49	1 84	.6	Total			34	22	273	3/17	1	50	1	87
PASS RECEIVING		TAR	REC	YDS	AVG	L	G T	ΓD	PASS	RECE	IVING		TAR	REC	YDS	AVG		LG	Т
Ty.Williams		10	7	140	20.0	4	19	0	J.Jone	s			15	9	174	19.3		50	
M.Gordon		7	6	53	8.8		4	1	D.Free				6	5	42	8.4		15	
A.Gates		10	5	38	7.6	1	3	0	M.San	u			4	2	16	8.0		11	
T.Benjamin		5	4	54	13.5	2	1	0	J.Hard	y			2	2	6	3.0		4	
D.Inman		6	3	58	19.3	2	24	0	J.Tam	me			3	1	17	17.0		17	
H.Henry		3	1	16	16.0	1	6	0	T.Cole	man			1	1	10	10.0		10	
G.Whalen		1	1	12	12.0	1	2	0	L.Toild	lo			1	1	5	5.0		5	
D.McCluster		2	0	0	0.0		0	0	P.DiMi	arco			1	1	3	3.0		3	
									A.Rob	nson			1	0	0	0.0		0	
Total		44	27	371	13.7	4	19	1	Total				34	22	273	12.4		50	
INTERCEPTIONS			NO	YDS	AVG	L	G 1	TD	INTE	RCEP	TIONS			NO	YDS	AVG		LG	1
D.Perryman			1	1	1.0		1	0	D.Jone	es				1	42	42.0		42	
Total			1	1	1.0		1	0	Total					1	42	42.0		42	
PUNTING	NO	YDS	AVG	NET	ТВ	IN2	0 !	LG	PUNT	ING		NO	YDS	AVG	NET	ТВ	IN	120	
D.Kaser	2	91	45.5	45.5	0		0	48	M.Bos	her		2	101	50.5	50.5	0		2	
Total	2	91	45.5	45.5	0		0	48	Total			2	101	50.5	50.5	0		2	
PUNT RETURNS		NO	YDS	AVG	FC	L	G 1	TD	PUNT	RETU	JRNS		NO	YDS	AVG	FC		LG	•
D.McCluster		0	0	0.0	1		0	0	E.Wee	ms			1	0	0.0	1		0	
[DOWNED]		1	0	0.0	0		0	0											
Total		0	0	0.0	1		0	0	Total				1	0	0.0	1		0	
KICKOFF RETURNS		NO	YDS	AVG	FC	L		TD	KICK	OFF R	ETURNS		NO	YDS	AVG	FC		LG	•
G.Whalen		2	19	9.5	0		9	0	P.DiMi				1	14	14.0	0		14	
[TOUCHBACK]		5	0	0.0	0		0	0	[TOUC	HBAC	K]		7	0	0.0	0		0	
Total		2	19	9.5	0	1	9	0	Total				1	14	14.0	0		14	
San Diego C	harger	•				_			w= c	_					_				
FUMBLES				FUM			OWN-			TD	FORCED	OPP	-REC	YDS	TD	OUT		_	
P.Rivers				1		1		0	0	0	0		0	0	0		(		
Total				1		1		0	0	0	0		0	0	0		(	D	
Atlanta Falc	ons					_			v= -	_					_				
FUMBLES				FUM	LOS	ol (	OWN-	KEC	YDS	TD	FORCED	OPP	-REC	YDS	TD	OUT	-BDS	•	

# WEEK 8 RECAP — DENVER 27, CHARGERS 19

The Chargers saw their two-game winning streak come to an end as they fell to the Denver Broncos, 27-19, at Sports Authority Field in Denver.

The Chargers scored on their first possession of the game and led 7-3 after one quarter. The score remained as such until Denver's **Bradley Roby** returned a Philip Rivers interception off a tipped pass 51 yards for a score and the Broncos took a 10-7 lead. The Broncos were on their way to extending that lead two series later, but **Melvin Ingram** recorded his team-leading fifth sack of the season along with a forced fumble that the Chargers recovered and the teams went to the locker room with Denver up 10-7.

The Chargers had the ball to open the third quarter but the Broncos intercepted another tipped pass and two plays after the turnover, **Devontae Booker** scored on a three-yard run and the Broncos went up 17-7. A third interception on San Diego's next offensive series set the Broncos up at the Bolts' nine, but **Korey Toomer** made a great play to force a fumble at the one, which San Diego

recovered to keep the score 17-7. The Chargers took advantage of the takeaway and put together their own 98-yard touchdown drive, but the point after try was blocked and instead of climbing within a field goal, the Chargers trailed 17-13. Denver then answered the Chargers' touchdown with one of their own to extend their lead to 11 points at 24-13.

Midway through the fourth quarter, **Casey Hayward** gave the Chargers new life with a 24-yard interception return for a touchdown to get within 24-19. The Chargers went for two and appeared to get it on a catch by **Melvin Gordon**, but **Antonio Gates** was flagged for offensive pass interference and the subsequent try after the penalty was no good and the score remained 24-19. After a Denver field goal made the score 27-19, the Chargers drove all the way to Denver's two, but the Bolts were unable to capitalize in four plays and Denver took over on downs. After a punt, the Chargers had one last chance to drive for a tying score but the Broncos held the Bolts in check and held on for the win.

		_	_	_	-		
VISITOR:	San Diego Chargers	7	0	6	6	0	19
HOME:	Denver Broncos	3	7	7	10	0	27

			Scoring Plays		
Team	Qtr	Time	Play Description (Extra Point) (Drive Info)	Visitor	Home
Broncos	1	11:05	B.McManus 28 yd. Field Goal (9-65, 3:55)	0	3
Chargers	1	7:24	A.Gates 7 yd. pass from P.Rivers (J.Lambo kick) (7-85, 3:41)	7	3
Broncos	2	9:10	B.Roby 51 yd. interception return (B.McManus kick)	7	10
Broncos	3	12:45	D.Booker 3 yd. run (B.McManus kick) (2-10, 0:45)	7	17
Chargers	3	4:02	T.Benjamin 14 yd. pass from P.Rivers (kick blocked) (13-98, 7:42)	13	17
Broncos	4	12:32	J.Thompson 1 yd. run (B.McManus kick) (13-75, 6:30)	13	24
Chargers	4	8:02	C.Hayward 24 yd. interception return (pass failed)	19	24
Broncos	4	5:19	B.McManus 22 yd. Field Goal (6-71, 2:43)	19	27
Paid Attendar	nce: 76,75	6		Tir	me: 3:29

#### San Diego Chargers vs Denver Broncos 10/30/2016 at Sports Authority Field at Mile High

Visitor

## **Final Team Statistics**

	Chargers	Broncos
TOTAL FIRST DOWNS	21	15
By Rushing	5	5
By Passing	14	10
By Penalty	2	0
THIRD DOWN EFFICIENCY	7-17-41%	5-15-33%
FOURTH DOWN EFFICIENCY	0-2-0%	0-1-0%
TOTAL NET YARDS	369	324
Total Offensive Plays (inc. times thrown passing)	77	64
Average gain per offensive play	4.8	5.1
NET YARDS RUSHING	123	57
Total Rushing Plays	26	25
Average gain per rushing play	4.7	2.3
Tackles for a loss-number and yards	1-1	5-9
NET YARDS PASSING	246	267
Times thrown - yards lost attempting to pass	4-21	1-9
Gross yards passing	267	276
PASS ATTEMPTS-COMPLETIONS-HAD INTERCEPTED	47-20-3	38-20-1
Avg gain per pass play (inc.# thrown passing)	4.8	6.8
KICKOFFS Number-in End Zone-Touchbacks	4-4-4	6-5-4
PUNTS Number and Average	5-57.0	5-50.6
Had Blocked	0	0
FGs - PATs Had Blocked	0-1	0-0
Net Punting Average	46.0	47.8
TOTAL RETURN YARDAGE (Not Including Kickoffs)	38	114
No. and Yards Punt Returns	3-14	2-15
No. and Yards Kickoff Returns	2-42	0-0
No. and Yards Interception Returns	1-24	3-99
PENALTIES Number and Yards	8-52	6-45
FUMBLES Number and Lost	0-0	4-2
TOUCHDOWNS	3	3
Rushing	0	2
Passing	2	0
Interceptions	1	1
EXTRA POINTS Made-Attempts	1-3	3-3
Kicking Made-Attempts	1-2	3-3
Passing Made-Attempts	0-1	0-0
FIELD GOALS Made-Attempts	0-1	2-2
RED ZONE EFFICIENCY	2-3-67%	2-6-33%
GOAL TO GO EFFICIENCY	1-2-50%	2-4-50%
SAFETIES	0	0
FINAL SCORE	19	27
TIME OF POSSESSION	33:08	26:52

#### San Diego Chargers vs Denver Broncos 10/30/2016 at Sports Authority Field at Mile High Final Individual Statistics

	San	Diego	Char	rgers							De	enver	Bron	cos			
RUSHING		-	ATT	YDS	AVG	U	G TD	RUSH	IING				ATT	YDS	AVG	LG	TD
M.Gordon			23	111	4.8	2	0 0	D.Boo	ker				19	54	2.8	18	1
K.Farrow			3	12	4.0		6 0	K.Bibb	os				2	4	2.0	5	(
								J.Thor	mpson				1	1	1.0	1	1
								T.Sien	nian				3	-2	-0.7	0	0
Total			26	123	4.7	2	0 0	Total					25	57	2.3	18	2
PASSING	ATT	СМР	YDS	SK/YD	TD	LG IN	I RT	PASS	ING		ATT	СМР	YDS	SK/YD	TD L	G IN	RT
P.Rivers	47	20	267	4/21	2	53	3 48.8	T.Sien	nian		38	20	276	1/9	0 -	10 1	65.2
Total	47	20	267	4/21	2	53	3 48.8	Total			38	20	276	1/9	0 -	10 1	65.2
PASS RECEIVING		TAR	REC	YDS	AVG	L	G TD	PASS	RECE	IVING		TAR	REC	YDS	AVG	LG	TD
D.Inman		7	4	72	18.0	3	7 0	D.Tho	mas			10	5	79	15.8	40	0
M.Gordon		7	4	44	11.0	3	0 0	D.Boo	ker			6	5	30	6.0	12	0
A.Gates		9	4	33	8.3	1	2 1	E.San	ders			10	4	68	17.0	37	0
T.Benjamin		9	3	44	14.7	1		V Gree				6	4	55	13.8	31	0
H.Henry		4	2	14	7.0		7 0	J.Tayl	or			1	1	35	35.0	35	0
D.Watt		1	1	53	53.0	5		J.Norv				3	1	9	9.0	9	0
Ty.Williams		6	1	4	4.0		4 0	B.Fow				1	0	ó	0.0	ó	0
D.McCluster		1	1	3	3.0		3 0	D.1 011							0.0		
G.Whalen		1	0	0	0.0		0 0										
Total		45	20	267	13.4	5		Total				37	20	276	13.8	40	0
INTERCEPTIONS			NO	YDS	AVG	L	G TD	INTE	RCEP	TIONS			NO	YDS	AVG	LG	TD
C.Hayward			1	24	24.0	2	4 1	B.Rob					1	51	51.0	51	1
,								D.Ster					1	25	25.0	25	Ċ
								T War					1	23	23.0	23	
Total			1	24	24.0	2	4 1	Total	u				3	99	33.0	51	1
PUNTING	NO	YDS	AVG	NET	тв	IN2	D LG	PUNT	ING		NO	YDS	AVG	NET	ТВ	IN20	LG
D.Kaser	5	285	57.0	46.0	2		2 62	R.Dixo	on		5	253	50.6	47.8	0	0	68
Total	5	285	57.0	46.0	2		2 62	Total			5	253	50.6	47.8	0	0	68
PUNT RETURNS		NO	YDS	AVG	FC	L	G TD	PUNT	RET	URNS		NO	YDS	AVG	FC	LG	TD
D.McCluster		3	14	4.7	2		6 0	J.Norv	wood			2	15	7.5	0	10	
								[DOW	NED1			1	0	0.0	0	0	
									CHBAC	'K1		2	0	0.0	0	0	
Total		3	14	4.7	2		6 0	Total	J1 1D1 10	,		2	15	7.5	0	10	Ċ
KICKOFF RETURNS		NO	YDS	AVG	FC	L	з тр	кіск	OFF R	ETURNS		NO	YDS	AVG	FC	LG	TD
G.Whalen		1	25	25.0	0	2	5 0	[TOU	CHBAC	:K1		4	0	0.0	0	0	
D.McCluster		1	17	17.0	0	1				,			-		-	_	
[TOUCHBACK]		4	0	0.0	0		0 0										
Total		2	42	21.0	0	2		Total				0	0	0.0	0	0	(
San Diego C	harger	s															
FUMBLES	-			FUM	LOS	т (	OWN-REC	YDS	TD	FORCED	OPP	-REC	YDS	TD	OUT-	BDS	
M.Ingram				C		0	C		0	1		0	0	0		0	
S.McGrath				0		0	C		0	1		0	0	0		0	
K.Toomer				0		0	C		0	1		0	0	0		0	
J.Brown				0		0	C		0	0		1	0	0		0	
T.Palepoi				0		0	C	0	0	0		1	0	0		0	
Total				0		0	C	0	0	3		2	0	0		0	
Denver Bron	icos																
FUMBLES				FUM			OWN-REC		TD	FORCED	OPP	-REC	YDS	TD	OUT-		
T.Siemian				2		1	C		0	0		0	0	0		0	
D.Booker				1		1	C		0	0		0	0	0		0	
J.Norwood				1		0	C		0	0		0	0	0		0	
K.Bibbs				0		0	1		0	0		0	0	0		0	
J.Taylor Total				0		0	1		0	0		0	0	0		0	
iotai				4		2	-	- 1	U	U		U	U	U		U	

# WEEK 9 RECAP — CHARGERS 43, TENNESSEE 35

The Chargers rode a career performance from **Melvin Gordon** and two defensive touchdowns to the tune of a 43-35 win over the Tennessee Titans on Alumni Weekend at Qualcomm Stadium.

Gordon rushed for 196 of the Chargers' 208 yards as he racked up 261 yards of total offense and scored a touchdown as the Bolts led early, fell behind and then outscored Tennessee 24-21 in the second half to win the game. San Diego's defense meanwhile held the NFL's third-leading rushing attack to just 80 yards, while **Dwight Lowery** and **Brandon Flowers** each scored touchdowns.

The Chargers scored the game's first 16 points on a field goal and a pair of touchdown passes from **Philip Rivers** to **Antonio Gates** and **Tyrell Williams**. Tennessee though got rolling in the second quarter with a couple touchdowns of their own that cut San Diego's lead to 19-14 at the half.

The Titans took the opening kickoff of the third quarter and put together a nine-play, 75-yard drive for their first and only lead of the game. It was a lead

Tennessee Titans San Diego Chargers

VISITOR:

HOME:

the Chargers quickly erased on their ensuing possession when Gordon scored from a yard out to put the Bolts up 26-21. Then on Tennessee's next possession, **Korey Toomer** forced a fumble that Lowery returned 36 yards for a score that put the Chargers up, 33-21. After an exchange of punts, the Titans closed the gap to five early in the fourth quarter when **Delanie Walker** caught an eight-yard touchdown pass from **Marcus Mariota** that made the score 33-38.

Aided by a 35-yard Gordon catch-and-run on their ensuing possession, the Chargers stretched the lead back out to eight (36-28) on **Josh Lambo's** third field goal of the game. Then three plays later on a 3rd-and-6 with just over five minutes left in the game, Flowers undercut an out route and took the interception 33 yards for a touchdown that gave the Bolts a 43-28 lead. Tennessee scored a late touchdown to get back within eight, but Gordon converted two huge third downs with runs of 47 and two yards lae in the final quarter, and the Chargers took two kneeldowns to win the game, 43-35.

0	14	/	14		
9	10	14	10	0	43

-			Scoring Plays————		
Team	Qtr	Time	Play Description (Extra Point) (Drive Info)	Visitor	Home
Chargers	1	10:02	A.Gates 13 yd. pass from P.Rivers (kick failed, wr) (9-75, 4:58)	0	6
Chargers	1	4:11	J.Lambo 32 yd. Field Goal (10-35, 4:44)	0	9
Chargers	2	14:18	Ty. Williams 6 yd. pass from P.Rivers (J.Lambo kick) (5-87, 2:51)	0	16
Titans	2	11:14	R.Matthews 16 yd. pass from M.Mariota (R.Succop kick) (8-75, 3:04)	7	16
Chargers	2	1:32	J.Lambo 23 yd. Field Goal (6-10, 0:52)	7	19
Titans	2	0:14	R.Matthews 7 yd. pass from M.Mariota (R.Succop kick) (7-75, 1:18)	14	19
Titans	3	12:19	M.Mariota 14 yd. run (R.Succop kick) (9-75, 2:41)	21	19
Chargers	3	5:28	M.Gordon 1 yd. run (J.Lambo kick) (14-75, 6:51)	21	26
Chargers	3	2:31	D.Lowery 36 yd. fumble return (J.Lambo kick)	21	33
Titans	4	9:51	D.Walker 8 yd. pass from M.Mariota (R.Succop kick) (7-80, 2:59)	28	33
Chargers	4	6:05	J.Lambo 36 yd. Field Goal (7-57, 3:46)	28	36
Chargers	4	4:51	B.Flowers 33 yd. interception return (J.Lambo kick)	28	43
Titans	4	2:45	D.Murray 1 yd. run (R.Succop kick) (10-75, 2:06)	35	43
Paid Attenda	nce: 52,28	31		Tir	me: 3:20

Tennessee Titans vs San Diego Chargers 11/6/2016 at Qualcomm Stadium

### **Final Team Statistics**

#### Tennessee Titans vs San Diego Chargers 11/6/2016 at Qualcomm Stadium Final Individual Statistics

Final Team Sta	ITISTICS	
	Visitor Titans	Home Chargers
TOTAL FIRST DOWNS	24	Chargers 31
By Rushing	6	10
By Passing	15	16
By Penalty	3	5
THIRD DOWN EFFICIENCY	5-11-45%	5-11-45%
FOURTH DOWN EFFICIENCY	1-1-100%	0-0-0%
TOTAL NET YARDS	393	476
Total Offensive Plays (inc. times thrown passing)	62	73
Average gain per offensive play	6.3	6.5
Average gain per onensive play  NET YARDS RUSHING	80	208
	19	39
Total Rushing Plays	4.2	5.3
Average gain per rushing play	4.2 4-6	3-8
Tackles for a loss-number and yards	4-b 313	
NET YARDS PASSING	***	268
Times thrown - yards lost attempting to pass	0-0	
Gross yards passing	313	275
PASS ATTEMPTS-COMPLETIONS-HAD INTERCEPTED	43-27-2	33-24-0
Avg gain per pass play (inc.# thrown passing)	7.3	7.9
KICKOFFS Number-In End Zone-Touchbacks	6-6-6	9-8-7
PUNTS Number and Average	4-45.5	3-46.7
Had Blocked	0	0
FGs - PATs Had Blocked	0-0	0-0
Net Punting Average	44.8	40.0
TOTAL RETURN YARDAGE (Not Including Kickoffs)	0	61
No. and Yards Punt Returns	1-0	2-3
No. and Yards Kickoff Returns	2-52	0-0
No. and Yards Interception Returns	0-0	2-58
PENALTIES Number and Yards	8-57	14-107
FUMBLES Number and Lost	1-1	0-0
TOUCHDOWNS	5	5
Rushing	2	1
Passing	3	2
Interceptions	0	1
Fumbles	0	1
EXTRA POINTS Made-Attempts	5-5	4-5
Kicking Made-Attempts	5-5	4-5
FIELD GOALS Made-Attempts	0-0	3-3
RED ZONE EFFICIENCY	5-5-100%	3-7-43%
GOAL TO GO EFFICIENCY	3-3-100%	2-3-67%
SAFETIES	0	0
FINAL SCORE	35	43
TIME OF POSSESSION	23:31	36:29

	Ter	nesse	e Tit	ans								San	Diego	Cha	rgers			
RUSHING			ATT	YDS	AVC	ì	LG	TD	RUSH	ING				ATT	YDS	AVG	LG	TD
D.Murray			14	51	3.6	5	13	1	M.Gor	don				32	196	6.1	47	1
A.Andrews			2	15	7.5	5	9	0	K.Farr	OW				4	15	3.8	5	0
M.Mariota			3	14	4.3	7	14	1	P.Rive	ers				3	-3	-1.0	0	0
Total			19	80	4.2	2	14	2	Total					39	208	5.3	47	1
PASSING	ATT	СМР	YDS	SK/YD	TD	LG	IN	RT	PASS	ING		ATT	СМР	YDS	SK/YD	TD	LG IN	RT
M.Mariota	43	27	313	0/0	3	48	2	88.6	P.Rive	ers		33	24	275	1/7	2	35 0	117.6
Total	43	27	313	0/0	3	48	2	88.6	Total			33	24	275	1/7	2	35 0	117.6
PASS RECEIVING		TAR	REC	YDS	AVO	3	LG	TD	PASS	RECE	IVING		TAR	REC	YDS	AVG	LG	TD
D.Murray		7	7	29	4.	1	10	0	Ty.Wi	lliams			7	6	65	10.8	19	1
R.Matthews		10	6	63	10.5	5	16	2	D.Inm	nan			9	6	56	9.3	17	0
D.Walker		9	5	42	8.4	1	20	1	A.Gat	es			9	5	75	15.0	17	1
T.Sharpe		8	4	58	14.5	5	29	0	M.Gor	don			4	4	65	16.3	35	0
K.Wright		5	2	64	32.0	)	48	0	T.Ben	jamin			1	1	5	5.0	5	0
H.Douglas		2	2	48	24.0	)	27	0	J.Butl	er			1	1	5	5.0	5	0
A.Fasano		1	1	9	9.0	)	9	0	K.Farr	ow			2	1	4	4.0	4	0
Total		42	27	313	11.6	5	48	3	Total				33	24	275	11.5	35	2
INTERCEPTIONS			NO	YDS	AVC	3	LG	TD	INTE	RCEP	TIONS			NO	YDS	AVG	LG	TD
									B.Flov	vers				1	33	33.0	33	1
									C.Hay	ward				1	25	25.0	25	0
Total			0	0	(	)	0	0	Total					2	58	29.0	33	1
PUNTING	NO	YDS	AVG	NET	TE	3 1	N20	LG	PUNT	ING		NO	YDS	AVG	NET	ТВ	IN20	LG
B.Kern	4	182	45.5	44.8	(	)	1	55	D.Kas	er		3	140	46.7	40.0	1	1	58
Total	4	182	45.5	44.8	(	)	1	55	Total			3	140	46.7	40.0	1	1	58
PUNT RETURNS		NO	YDS	AVG	F	2	LG	TD	PUNT	RET	JRNS		NO	YDS	AVG	FC	LG	TD
M.Mariani		1	0	0.0		1	0	0	1.Burs	e			2	3	1.5	2	3	0
[TOUCHBACK]		1	0	0.0	(	)	0	0										
Total		1	0	0.0		1	0	0	Total				2	3	1.5	2	3	0
KICKOFF RETURNS		NO	YDS	AVG	F	2	LG	TD	KICK	OFF F	RETURNS		NO	YDS	AVG	FC	LG	TD
M.Mariani		2	52	26.0	(	)	37	0	[TOU	CHBAC	:K]		6	0	0.0	0	0	0
[TOUCHBACK]		7	0	0.0	(	)	0	0										
Total		2	52	26.0	(	)	37	0	Total				0	0	0.0	0	0	0
Tennessee T	itans																	
FUMBLES				FUM	l LO	ST	OV	VN-REC	YDS	TD	FORCED	OPF	-REC	YDS	TD	OUT-	-BDS	
M.Mariota						1		0		0	0		0	0	0		0	
Total						4							^					

OWN-REC YDS TD FORCED

San Diego Chargers FUMBLES

K.Toomer

FUM LOST

# WEEK 10 RECAP — MIAMI 31, CHARGERS 24

The Chargers lost a heartbreaker, falling to the Miami Dolphins, 31-24, in a game that turned on a 60-yard interception return for a touchdown with 1:01 left in the fourth quarter. It was one of an NFL record-tying four fourth-quarter interceptions by the Dolphins' defense.

The game was a see-saw battle that saw six different lead changes. The Chargers scored first before the team's traded touchdowns in the second quarter, including the 109th of **Antonio Gates**' career, and San Diego led 10-7 at half.

The Dolphins took a 14-10 lead to open the third quarter, but the Chargers came right back and **Philip Rivers**' 300th career touchdown pass, a seven-yarder to **Hunter Henry** on 3rd-and-goal, gave the lead back to San Diego, 17-14.

Miami re-took the lead, 21-17 on their next possession on an 18-yard touch-down catch by **Damien Williams**. During the drive, the Chargers nearly sacked **Ryan Tannehill** on a 3rd-and-11, but he escaped and scrambled 18 yards for a first down to keep the drive alive. The Chargers were forced to punt on their next drive, but the punt was muffed by Miami's **Jakeem Grant** and recovered at the five by **Darrell Stuckey**. The Chargers were unable to take advantage of the

takeaway however as Rivers was intercepted by **Tony Lippett** on a 2nd-and-goal play from the two and Miami maintained the 21-17 lead.

Still down four, the Chargers got the ball again after a three-and-out by the defense, but again Rivers was picked off, this time by **Byron Maxwell**. The Chargers did capitalize on another three-and-out by their defense, this time re-claiming the lead when Rivers hit a wide open **Tyrell Williams** for a 51-yard catch-and-run to put the Bolts up 24-21 with 4:04 left in the game.

Unfortunately, Miami answered right back once again with a field goal drive that was aided by a 56-yard completion and a roughing the passer penalty. Rookie **Trevor Williams** made a key play to break up a pass in the end zone on third down, but the Dolphins still kicked a field goal to tie the game, 24-24.

The Chargers got the ball back with 2:47 remaining and they advanced to Miami's 42, but on a 1st-and-10, **Kiko Alonso** intercepted a pass intended for Williams and returned it 60 yards for the go-ahead touchdown. San Diego had one last gasp with 1:01 remaining and no timeouts, but Lippett intercepted Rivers for the second time in the quarter and Miami ran out the clock for the 31-24 win.

VISITOR:	Mi	ami Dolph	nins	0	/	14	10	0	31	
HOME:	Sa	n Diego (	Chargers	0	10	7	7	0	24	
			Scorin	g Plays ——						
Team	Qtr	Time	Play Description (Extra Point) (Drive Info)	)				Visitor	Home	
Chargers	2	14:51	J.Lambo 45 yd. Field Goal (7-46, 3:03)					0	3	
Chargers	2	7:37	A.Gates 11 yd. pass from P.Rivers (J.Lambo kick	ates 11 yd. pass from P.Rivers (J.Lambo kick) (9-80, 4:53)						
Dolphins	2	2:50	K.Stills 39 yd. pass from R.Tannehill (A.Franks k	Stills 39 yd. pass from R.Tannehill (A.Franks kick) (9-74, 4:47)						
Dolphins	3	12:29	D.Williams 2 yd. run (A.Franks kick) (5-75, 2:31	Nilliams 2 yd. run (A.Franks kick) (5-75, 2:31)						
Chargers	3	5:36	H.Henry 7 yd. pass from P.Rivers (J.Lambo kick)	) (12-75, 6:53)				14	17	
Dolphins	3	1:43	D.Williams 18 yd. pass from R.Tannehill (A.Fran	ıks kick) (8-75,	3:53)			21	17	
Chargers	4	4:04	Ty.Williams 51 yd. pass from P.Rivers (J.Lambo	y.Williams 51 yd. pass from P.Rivers (J.Lambo kick) (4-58, 1:02)						
Dolphins	4	2:57 A.Franks 27 yd. Field Goal (5-66, 1:07)						24	24	
Dolphins	4	4 1:01 K.Alonso 60 yd. interception return (A.Franks kick)							24	

#### Miami Dolphins vs San Diego Chargers 11/13/2016 at Qualcomm Stadium

# **Final Team Statistics**

#### Visitor Home Chargers Dolphins TOTAL FIRST DOWNS 29 By Rushing By Passing 11 By Penalty THIRD DOWN EFFICIENCY FOURTH DOWN EFFICIENCY 0-0-0% TOTAL NET YARDS Total Offensive Plays (inc. times thrown passing) Average gain per offensive play NET YARDS RUSHING Total Rushing Plays 25 24 Average gain per rushing play 4.2 2.9 4-12 Tackles for a loss-number and yard 6-20 NET YARDS PASSING 231 309 3-17 Times thrown - yards lost attempting to past 1-9 240 326 PASS ATTEMPTS-COMPLETIONS-HAD INTERCEPTED 24-17-0 44-23-4 Avg gain per pass play (inc.# thrown passing) 9.2 6.6 KICKOFFS Number-In End Zone-Touchbacks 6-6-5 5-5-3 PUNTS Number and Average 5-51.6 4-49.8 Had Blocked ٥ FGs - PATs Had Blocked Net Punting Average 42.6 49.0 TOTAL RETURN YARDAGE (Not Including Kickoffs) 90 45 No. and Yards Punt Returns 3-3 3-45 No. and Yards Kickoff Returns 2-54 1-21 No. and Yards Intercention Returns 4-87 0-0 PENALTIES Number and Yards 11-81 4-29 FUMBLES Number and Lost 3-1 0-0 TOUCHDOWNS 3 Rushina ٥ Passing 2 3 Interceptions 0 EXTRA POINTS Made-Attempts 4-4 3-3 Kicking Made-Attempts 4-4 3-3 FIELD GOALS Made-Attempts 1-1 1-1 RED ZONE EFFICIENCY 2-3-67% 2-3-67% GOAL TO GO EFFICIENCY 1-2-50% 1-2-50% SAFETIES 0 FINAL SCORE 31 24

27:01

32:59

TIME OF POSSESSION

#### Miami Dolphins vs San Diego Chargers 11/13/2016 at Qualcomm Stadium

#### Final Individual Statistics

		: P									atistic	-	D:	- Cl				
RUSHING	MI	ami C	oipni ATT	ns YDS	AVG		LG	TD	RUSH	ITNG		San	Dieg	Cha ATT	rgers YDS	AVG	LG	TD
			19	79	4.2		40	0	M.Gor					24	70	2.9	19	- 10
J.Ajayi R.Tannehill			3	16	5.3		40 18	0	M.Gor	aon				24	70	2.9	19	(
K. ranneniii K. Drake			1	9	9.0		9	0										
D.Williams			2	2	1.0		2	1										
Total			25	106	4.2		40	1	Total					24	70	2.9	19	0
Total			23	100	4.2		40		TULAI					24	70	2.7	17	
PASSING	ATT	CMP	YDS	SK/YD	TD	LG I	N	RT	PASS	ING		ATT	CMP	YDS	SK/YD	TD L	G IN	RT
R.Tannehill	24	17	240	1/9	2	56	0 13	30.6	P.Rive	rs		44	23	326	3/17	3 5	51 4	61.4
Total	24	17	240	1/9	2	56	0 13	30.6	Total			44	23	326	3/17	3 !	51 4	61.4
PASS RECEIVING		TAR	REC	YDS	AVG		LG	TD	PASS	RECE	IVING		TAR	REC	YDS	AVG	LG	TD
J.Landry		6	6	53	8.8		25	0	Ty.Wi	lliams			11	5	125	25.0	51	1
D.Parker		8	5	103	20.6		56	0	M.Gor				8	5	62	12.4	20	0
K.Stills		3	2	47	23.5		39	1	D.Inm				9	5	43	8.6	14	0
M.Gray		2	2	18	9.0		9	0	A.Gate				9	4	63	15.8	19	1
D.Williams		1	1	18	18.0		18	1	H.Hen				2	2	11	5.5	7	1
J.Ajayi		1	1	1	1.0		1	0	S.McG	,			1	1	12	12.0	12	0
D.Jones		1	0	0	0.0		0	0	G.Wha	alen			1	1	10	10.0	10	0
D.Sims		1	0	0	0.0		0	0	1.Burs	е			- 1	0	0	0.0	0	0
Total		23	17	240	14.1		56	2	Total				42	23	326	14.2	51	3
INTERCEPTIONS			NO	YDS	AVG		.G	TD	INTE	RCEPT	TIONS			NO	YDS	AVG	LG	TI
T.Lippett			2	0	0.0		0	0										
K.Alonso			1	60	60.0		50	1										
B.Maxwell			1	27	27.0		27	0										
Total			4	87	21.8		60	1	Total					0	0	0	0	0
PUNTING	NO	YDS	AVG	NET	ТВ	IN	20	LG	PUNT	ING		NO	YDS	AVG	NET	ТВ	IN20	LG
M.Darr	5	258	51.6	42.6	0		1	59	D.Kas	er		4	199	49.8	49.0	0	3	5
Total	5	258	51.6	42.6	0		1	59	Total			4	199	49.8	49.0	0	3	55
PUNT RETURNS		NO	YDS	AVG	FC		.G	TD	PUNT	RETU	JRNS		NO	YDS	AVG	FC	LG	TD
J.Grant		3	3	1.0	0		3	0	I.Burs	е			3	45	15.0	0	21	(
[DOWNED]		1	0	0.0	0		0	0	[DOW	NED]			2	0	0.0	0	0	(
Total		3	3	1.0	0		3	0	Total				3	45	15.0	0	21	0
KICKOFF RETURNS		NO	YDS	AVG	FC		.G	TD	KICK	OFF R	ETURNS		NO	YDS	AVG	FC	LG	TD
J.Grant		2	54	27.0	0		31	0	1.Burs	е			1	21	21.0	0	21	(
[TOUCHBACK]		3	0	0.0	0		0	0	[TOU	CHBAC	K]		5	0	0.0	0	0	(
Total		2	54	27.0	0		31	0	Total				1	21	21.0	0	21	(
Miami Dolph FUMBLES	ins			F1			OW-	N-REC	VDC	TD	FORCES	000	-REC	VDC	TD	OUT-	BDC	
				FUM			OWN			TD	FORCED	UPP		YDS	TD	001-		
J.Grant				2		0		1	0	0	0		0	0	0		0	
R.Tannehill									0	-				-	0			
J.Bushrod				0		0		1	0	0	0		0	0	0		0	
Total				3	i	1		2	0	0	0		0	0	0		0	
San Diego C FUMBLES	hargers	5		FUM	LOS	ST	own	N-REC	YDS	TD	FORCED	OPP	-REC	YDS	TD	OUT-	BDS	
M.Ingram						0		0			1		0	0			0	
D.Stuckey				0		0		0	0	0	0		1	0	0		0	
D.Stuckey						9		U	U	U	U			U				

# WEEK 12 RECAP — CHARGERS 21, HOUSTON 13

The Chargers came away with a key post-Thanksgiving win, handing the Houston Texans a 21-13 defeat at NRG Stadium. **Philip Rivers** keyed the offense with three touchdown passes, while San Diego's defense recorded four takeaways, including three picks off Houston's **Brock Osweiler**.

The game got off to a slow start with a scoreless first quarter before the teams combined for 21 points in the second. Houston scored first on a one-yard leap by Osweiler, but the Bolts answered right back with **Dontrelle Inman** getting open on a double-move and catching a 52-yard bomb from Rivers to tie the game at 7-7. On Houston's next possession, **Casey Hayward** intercepted an Osweiler pass intended for **DeAndre Hopkins** and the Bolts countered with a 21-yard touchdown pass from Rivers to **Tyrell Williams** just after the two-minute warning to go up 14-7 at the half.

After a scoreless third quarter, Houston drove inside the Chargers' 10 early in the fourth, but the Chargers held the Texans out of the end zone and Houston settled for a field goal to make the score 14-10. The Chargers answered right back with a score of their own as **Hunter Henry** caught a 12-yard touchdown pass and the Bolts extended their lead to 21-10. San Diego's defense stepped up big with an interception by **Dwight Lowery** and a turnover on downs. Late in the fourth quarter, Houston kicked a field goal to get within eight, 21-13, and the Texans recovered an onside kick, but **Dexter McCoil** put the game away with an interception in the end zone on a "Hail Mary" as time expired and the Chargers celebrated the win.

VISITOR:	San Diego Chargers	0	14	0	7	0	21
HOME:	Houston Texans	0	7	0	6	0	13

Scoring Plays

Time Play Description (Extra Point) (Drive Info) Visitor Home **Team** Qtr 2 11:11 B.Osweiler 1 yd. run (N.Novak kick) (10-72, 5:16) 0 Texans 7 Chargers 2 6:44 D.Inman 52 yd. pass from P.Rivers (J.Lambo kick) (6-74, 4:27) 7 7 2 1:54 Ty. Williams 21 yd. pass from P.Rivers (J.Lambo kick) (5-63, 2:53) 7 Chargers 14 14:09 N.Novak 19 yd. Field Goal (9-36, 5:28) **Texans** 4 14 10 4 9:52 H.Henry 12 yd. pass from P.Rivers (J.Lambo kick) (7-75, 4:17) 21 10 Chargers Texans 4 0:14 N.Novak 45 yd. Field Goal (9-60, 2:03) 21 13

Paid Attendance: 71,897 Time: 3:04

San Diego Chargers vs Houston Texans 11/27/2016 at NRG Stadium

#### Final Team Statistics

	Visitor	Home
	Chargers	Texans
TOTAL FIRST DOWNS	18	22
By Rushing	5	6
By Passing	9	14
By Penalty	4	2
THIRD DOWN EFFICIENCY	4-11-36%	4-11-36%
FOURTH DOWN EFFICIENCY	0-0-0%	1-2-50%
TOTAL NET YARDS	302	353
Total Offensive Plays (inc. times thrown passing)	49	65
Average gain per offensive play	6.2	5.4
NET YARDS RUSHING	67	114
Total Rushing Plays	18	27
Average gain per rushing play	3.7	4.2
Tackles for a loss-number and yards	5-12	3-10
NET YARDS PASSING	235	239
Times thrown - yards lost attempting to pass	1-7	1-7
Gross yards passing	242	246
PASS ATTEMPTS-COMPLETIONS-HAD INTERCEPTED	30-22-1	37-22-3
Avg gain per pass play (inc.# thrown passing)	7.6	6.3
KICKOFFS Number-In End Zone-Touchbacks	4-4-4	4-3-2
PUNTS Number and Average	6-48.7	4-47.3
Had Blocked	0	0
FGs - PATs Had Blocked	0-0	0-0
Net Punting Average	40.8	39.5
TOTAL RETURN YARDAGE (Not Including Kickoffs)	37	29
No. and Yards Punt Returns	1-11	3-27
No. and Yards Kickoff Returns	1-26	0-0
No. and Yards Interception Returns	3-26	1-2
PENALTIES Number and Yards	10-78	9-58
FUMBLES Number and Lost	0-0	2-1
TOUCHDOWNS	3	1
Rushing	0	1
Passing	3	0
EXTRA POINTS Made-Attempts	3-3	1-1
Kicking Made-Attempts	3-3	1-1
FIELD GOALS Made-Attempts	0-1	2-2
RED ZONE EFFICIENCY	1-1-100%	1-2-50%
GOAL TO GO EFFICIENCY	0-0-0%	1-2-50%
SAFETIES	0-0-0%	1-2-30%
FINAL SCORE	21	13
THE COOK	21	13

29:59

30:01

TIME OF POSSESSION

#### San Diego Chargers vs Houston Texans 11/27/2016 at NRG Stadium Final Individual Statistics

	San	Diego	Char	gers							Н	ousto	n Tex	ans			
RUSHING			ATT	YDS	AVG	LO	3 TD	RUSH	HING				ATT	YDS	AVG	LG	TD
M.Gordon			17	70	4.1	1	8 0	L.Mille	er				19	57	3.0	20	0
K.Farrow			1	-3	-3.0	-	3 0	B.Osv	veiler				3	23	7.7	21	1
								A.Hur	nt				2	19	9.5	16	0
								J.Grin	nes				2	14	7.0	9	0
								B.Mille	er				1	1	1.0	1	0
Total			18	67	3.7	1	8 0	Total					27	114	4.2	21	1
PASSING	ATT	CMP	YDS	SK/YD	TD I	LG IN	RT	PASS	ING		ATT	CMP	YDS	SK/YD	TD I	LG IN	RT
P.Rivers	30	22	242	1/7	3 !	52	116.3	B.Osv	veiler		37	22	246	1/7	0	33 3	45.6
Total	30	22	242	1/7	3	52	116.3	Total			37	22	246	1/7	0	33 3	45.6
PASS RECEIVING		TAR	REC	YDS	AVG	L	G TD	PASS	RECE	IVING		TAR	REC	YDS	AVG	LG	TD
Ty.Williams		14	8	70	8.8	2	1 1	D.Hop	okins			10	5	70	14.0	19	0
D.Inman		6	6	119	19.8	5	2 1	W.Ful	ler			6	4	60	15.0	33	0
M.Gordon		4	4	19	4.8	1	0 0	C.Fiec	dorowi	z		6	4	42	10.5	16	0
H.Henry		3	2	20	10.0	1	2 1	R.Grif	fin			5	4	36	9.0	15	0
T.Benjamin		2	1	8	8.0		8 0	L.Mille	er			4	3	18	6.0	11	0
J.Butler		1	1	6	6.0		6 0	B.Mille	er			3	1	12	12.0	12	0
								S.And	lerson			1	1	8	8.0	8	0
Total		30	22	242	11.0	5.	2 3	Total				35	22	246	11.2	33	0
INTERCEPTIONS			NO	YDS	AVG	LC	TD	INTE	RCEP	TIONS			NO	YDS	AVG	LG	TD
D.Lowery			1	25	25.0	2	5 0	Q.Der	mps				1	2	2.0	2	0
C.Hayward			1	1	1.0		1 0										
D.McCoil			1	0	0.0		0 0										
Total			3	26	8.7	2	5 0	Total					1	2	2.0	2	0
PUNTING	NO	YDS	AVG	NET	ТВ	IN2	) LG	PUNT	TING		NO	YDS	AVG	NET	ТВ	IN20	LG
D.Kaser	6	292	48.7	40.8	1		3 59	S.Lect	hler		4	189	47.3	39.5	1	1	53
Total	6	292	48.7	40.8	1		3 59	Total			4	189	47.3	39.5	1	1	53
PUNT RETURNS		NO	YDS	AVG	FC	LO	TD	PUNT	RET	JRNS		NO	YDS	AVG	FC	LG	TD
I.Burse		1	11	11.0	2	1	1 0	W.Ful	ler			3	27	9.0	1	12	0
[TOUCHBACK]		1	0	0.0	0		0 0	[OUT	OF BC	UNDS]		1	0	0.0	0	0	0
								[TOU	CHBAC	K]		1	0	0.0	0	0	0
Total		1	11	11.0	2	1	1 0	Total				3	27	9.0	1	12	0
KICKOFF RETURNS		NO	YDS	AVG	FC	LO	TD	KICK	OFF R	ETURNS		NO	YDS	AVG	FC	LG	TD
I.Burse		1	26	26.0	0	2	6 0	[TOU	CHBAC	K]		4	0	0.0	0	0	(
[TOUCHBACK]		2	0	0.0	0		0 0										
Total		1	26	26.0	0	2	5 0	Total				0	0	0.0	0	0	0
San Diego C	hargers	s															
FUMBLES				FUM			OWN-REC		TD	FORCED	OPF	P-REC	YDS	TD	OUT-	BDS	
D.Lowery				0		0	C	-	0	1		0	0	0		0	
J.Perry				0		0	0	-	0	1		0	0	0		0	
T.Williams Total				0		0	0		0	0		1	0	0		0	
Houston Te	vane			U		U		, 0	U	2		'	U	U		U	
FUMBLES	Kullo			FUM	LOS	т (	OWN-REC	YDS	TD	FORCED	OPF	-REC	YDS	TD	OUT-	BDS	
W.Fuller				1		0	C	0	0	0		0	0	0		0	
L.Miller				1		1	C	0	0	0		0	0	0		0	
R.Nelson				0		0	1	0	0	0		0	0	0		0	
Total				2		1		0	0	0		0	0	0		0	

# WEEK 13 RECAP — TAMPA BAY 28, CHARGERS 21

The Chargers' slim postseason hopes were all but dashed as Tampa Bay rallied from behind for a 28-21 win over the Chargers at Qualcomm Stadium. The Chargers scored first and led 14-7 at the half, but the Buccaneers responded by outscoring the Bolts 21-7 in the second half to come away with the win.

The Chargers' two first-half touchdowns came courtesy of a 35-yard catch by Dontrelle Inman on the game's opening possession and a two-yard run by Melvin Gordon. Tampa Bay's lone score came on a two-yard run by **Doug Martin**.

Philip Rivers passed for 225 yards to move into 12th place on the NFL's alltime list and he threw a pair of touchdown passes, but Tampa Bay recorded two key interceptions in the second half that proved decisive. In the third quarter, linebacker **Lavonte David** returned a tipped pass 15 yards for a touchdown that gave Tampa Bay their first lead of the game, 17-14. The Chargers came right back with a touchdown of their own to reclaim the lead, 21-17, but the Buccaneers scored the game's next 10 points to take a 28-21 lead. The Chargers put together one last drive late in the fourth quarter in an effort to tie or retake the lead, but the Buccaneers' intercepted Rivers on a deep ball in the end zone with just under three minutes remaining and their offense ran out the clock to close out the victory. With the loss, the Chargers fell to 5-7 on the season.

VISITOR:	Tampa Bay Buccaneers	7	0	10	11	0	28
HOME:	San Diego Chargers	7	7	7	0	0	21

			Scoring Plays		
Team	Qtr	Time	Play Description (Extra Point) (Drive Info)	Visitor	Home
Chargers	1	10:53	D.Inman 35 yd. pass from P.Rivers (J.Lambo kick) (8-75, 4:07)	0	7
Buccaneers	1	1:08	D.Martin 2 yd. run (R.Aguayo kick) (8-56, 4:26)	7	7
Chargers	2	10:04	M.Gordon 2 yd. run (J.Lambo kick) (11-75, 6:04)	7	14
Buccaneers	3	8:25	R.Aguayo 27 yd. Field Goal (13-66, 6:35)	10	14
Buccaneers	3	4:25	L.David 15 yd. interception return (R.Aguayo kick)	17	14
Chargers	3	1:33	Ty. Williams 40 yd. pass from P.Rivers (J.Lambo kick) (5-75, 2:52)	17	21
Buccaneers	4	13:03	R.Aguayo 35 yd. Field Goal (8-59, 3:30)	20	21
Buccaneers	4	9:01	C.Brate 12 yd. pass from J.Winston (J.Winston-M.Evans pass) (4-54, 2:14)	28	21
Paid Attendan	ice: 53,83	32		Tir	me: 3:04

Tampa Bay Buccaneers vs San Diego Chargers 12/4/2016 at Qualcomm Stadium

# **Final Team Statistics**

Tampa Bay Buccaneers vs San Diego Chargers 12/4/2016 at Qualcomm Stadium

# **Final Individual Statistics**

Fillal Tealil 3		i ilai iliulyludai Statistics														
	Visitor	Home	Tampa Bay Buccaneers				San Dieg	San Diego Chargers								
	Buccaneers	Chargers	RUSHING		ATT	YDS	AVG	LG	TD.	RUSHING		ATT	YDS	AVG	LG	TD
TOTAL FIRST DOWNS	20	18	D.Martin		17	45	2.6	15	5 1	M.Gordon		17	84	4.9	23	1
By Rushing	5	8	J.Rodgers		7	29	4.1	14	1 0	P.Rivers		3	18	6.0	9	(
By Passing	14	9	P.Barber		2	6	3.0					4	15	3.8	8	(
By Penalty	1	1	J.Winston		4	1	0.3	5				1	2	2.0	2	(
THIRD DOWN EFFICIENCY	5-13-38%	4-8-50%	Total		30	81	2.7	15	5 1	Total		25	119	4.8	23	1
FOURTH DOWN EFFICIENCY	1-1-100%	0-0-0%	PASSING	ATT CMP	YDS	SK/YD	TD	LG IN	RT	PASSING	ATT CMP	YDS	SK/YD	TD L	G IN	RT
TOTAL NET YARDS	349	330	J.Winston	30 20		1/12		38 1	93.8	P.Rivers	26 15		2/14	2 4		79.8
Total Offensive Plays (inc. times thrown passing)	61	53	Total	30 20		1/12		38 1		Total	26 15		2/14			
Average gain per offensive play	5.7	6.2														
NET YARDS RUSHING	81	119	PASS RECEIVING	TAR	REC	YDS	AVG	LG	i TD	PASS RECEIVING	TAR	REC	YDS	AVG	LG	TI
Total Rushing Plays	30	25	C.Brate	9	6	86	14.3	38	3 1	M.Gordon	6	4	54	13.5	17	(
Average gain per rushing play	2.7	4.8	F.Martino	4		56				71.00103	4	4	37	9.3	14	(
Tackles for a loss-number and yards	2-3	3-5	M.Evans	6	-			22			5	_	49	24.5	35	1
NET YARDS PASSING	268	211	A.Humphries	2		19				,	4	-	47	23.5	40	1
Times thrown - yards lost attempting to pass	1-12	2-14	D.Martin	1	1	23					4	-	24	12.0	18	(
Gross yards passing	280	225	J.Rodgers R.Shepard	1 2	1	21 15	21.0 15.0	21 15		H.Henry	1	1	14	14.0	14	-
PASS ATTEMPTS-COMPLETIONS-HAD INTERCEPTED	30-20-1	26-15-2	C.Shorts	2		14										
Avg gain per pass play (inc.# thrown passing)	8.6	7.5	A.Cross	2		8										
KICKOFFS Number-In End Zone-Touchbacks	6-6-6	4-4-4	B.Myers	1		0		0								
PUNTS Number and Average	2-54.0	3-42.3	Total	30		280				Total	24	15	225	15.0	40	- :
Had Blocked	0	0	*****************			vac				***********			vaa			_
FGs - PATs Had Blocked	0-0	0-0	INTERCEPTIONS		NO					INTERCEPTIONS		NO	YDS	AVG	LG	TI
Net Punting Average	48.0	35.3	L.David		1	15				,		1	2	2.0	2	
FOTAL RETURN YARDAGE (Not Including Kickoffs)	34	14	K.Tandy Total		2	-2 13						1	2	2.0	2	
No. and Yards Punt Returns	3-21	1-12	TOTAL		2	13	0.0	13	'	TOTAL			2	2.0	2	
No. and Yards Kickoff Returns	0-0	0-0	PUNTING	NO YDS	AVG	NET	TB	IN20	LG	PUNTING	NO YDS	AVG	NET	TB	IN20	L
No. and Yards Interception Returns	2-13	1-2	B.Anger	2 108	54.0	48.0	0	1	54	D.Kaser	3 127	42.3	35.3	0	0	4
PENALTIES Number and Yards	6-35	6-45	Total	2 108	54.0	48.0	0	1	54	Total	3 127	42.3	35.3	0	0	4
FUMBLES Number and Lost	0-0	0-0	PUNT RETURNS	NO	YDS	AVG	FC	LG	тр	PUNT RETURNS	NO	YDS	AVG	FC	LG	т
TOUCHDOWNS	3	3	V.Hargreaves	2	14	7.0					1	12	12.0	1	12	
Rushing	1	1	A.Humphries	1	7	7.0	-	,				12	12.0		12	
Passing	1	2	Total	3	21	7.0			_		1	12	12.0	1	12	
Interceptions	1	0														
EXTRA POINTS Made-Attempts	3-3	3-3	KICKOFF RETURNS	NO		AVG	FC				NO	YDS	AVG	FC	LG	TI
Kicking Made-Attempts	2-2	3-3	[TOUCHBACK]	4	0						6	0	0.0	0	0	
Passing Made-Attempts	1-1	0-0	Total	0	0	0.0	0	0	) (	Total	0	0	0.0	0	0	
FIELD GOALS Made-Attempts	2-3	0-1	Tampa Bay	Buccaneers												
RED ZONE EFFICIENCY	2-5-40%	1-1-100%	FUMBLES			FUN	M LOS	T 0	WN-RE	C YDS TD FORCED	OPP-REC	YDS	TD	OUT-E	DS	
GOAL TO GO EFFICIENCY	1-1-100%	1-1-100%	Total				0	0		0 0 0	0	0	0		0	
SAFETIES	0	0	San Diego C	havaava							-	-	-			
INAL SCORE	28	21	San Diego C FUMBLES	ııargers		FUN	4 LOS	т ^	WN-PF	C YDS TD FORCED	OPP-REC	YDS	TD	OUT-E	enc.	
														JU1-E	_	
TIME OF POSSESSION	31:41	28:19	Total				0	0		0 0 0	0	0	0		0	

# **2016 ROSTER NOTES**

# THE TELESCO EFFECT

Since taking over as general manager in 2013, Tom Telesco has almost completely turned over the Chargers' roster. Forty-eight of the 54 players on the team's Week 1 roster (the team received a roster exemption for Joey Bosa) joined the Chargers since Telesco took over. Below are a few tidbits on the Bolts' roster.



- Only six players joined the team prior to Telesco's arrival. They include Antonio Gates (2003), Philip Rivers (2004), Darrell Stuckey (2010), Mike Windt (2010), Corey Liuget (2011) and Melvin Ingram (2012). When Telesco took over in 2013, the Chargers' roster was the oldest in the NFL. On the current active roster, 18 of the 53 players (34%) joined the team in 2016, while 34 of the 53 (64%) came onboard over the last two years (2015-16).
- Telesco has led four drafts for the Chargers and in that time the team has selected 25 players. Twenty-one (21) of those 25 players are still with the team.
- Ten of the 21 Telesco draftees were listed as starters on the team's depth chart to open the season. They include guard D.J. Fluker (1st round), inside linebackers Manti Te'o (2) and Denzel Perryman (2), wide receiver Keenan Allen (3), cornerback Jason Verrett (1), running back Melvin Gordon (1), outside linebacker Kyle Emanuel (5), defensive end Darius Philon (6), fullback Derek Watt (6) and punter Drew Kaser (6).
- · Telesco and the team's scouts have also uncovered several gems over the last four years who joined the team as undrafted free agents. The list includes starting safety Jahleel Addae, wide receiver Tyrell Williams and kicker Josh Lambo.

	ı	NFL Ex	perien	ce		How T	hey Ca	me to	the NFL
	Team	Off.	Def.	Spec.		Team	Off.	Def.	Spec.
Rookies	11	5	5	1	1st Round	6	3	3	0
1st Year	2	0	2	0	2nd Round	6	3	3	0
2nd Year	13	7	5	1	3rd Round	4	3	1	0
3rd Year	6	3	3	0	4th Round	5	2	3	0
4th Year	4	1	3	0	5th Round	4	0	4	0
5th Year	5	3	2	0	6th Round	6	3	2	1
6th Year	3	2	1	0	7th Round	1	1	0	0
7th Year	2	0	1	1	Free Agents	21	11	8	2
8th Year	0	0	0	0	Totals	53	26	24	3
9th Year	4	2	2	0					
10th Year	0	0	0	0					
11th Year	1	1	0	0					
12th Year	0	0	0	0					
13th Year	1	1	0	0					
14th Year	1	1	0	0					
Totals	53	26	24	3					

# When they came to the Chargers

2003 - 1	2010 — 2
2004 - 1	2011 - 1
2005 - 0	2012 - 1
2006 - 0	2013 — 4
2007 - 0	2014 — 7
2008 - 0	2015 - 16
2009 - 0	2016 — 20

# How they came to the Chargers

College Draft (18): Joey Bosa (1), D.J. Fluker (1), Melvin Gordon (1), Melvin Ingram (1), Corey Liuget (1), Hunter Henry (2), Denzel Perryman (2), Craig Mager (3), Max Tuerk (3), Joshua Perry (4), Darrell Stuckey (4), Jatavis Brown (5), Ryan Carrethers (5) Kyle Emanuel (5), Drew Kaser (6), Darius Philon (6), Derek Watt (6), Tourek Williams (6)

Unrestricted Free Agents (7): Travis Benjamin (Cleveland), Kellen Clemens (St. Louis), King Dunlap (Philadelphia), Brandon Flowers (Kansas City), Orlando Franklin (Denver), Casey Hayward (Green Bay), Dwight Lowery (Indianapolis)

Free Agents (23): Jahleel Addae, Joe Barksdale, Isaiah Burse, Tyreek Burwell, Geremy Davis, Kenneth Farrow, Antonio Gates, Chris Hairston, Dontrelle Inman, Josh Lambo, Christopher Landrum, Dexter McCoil, Sean McGrath, Tenny Palepoi, Adrian Phillips, Spencer Pulley, Trovon Reed, Matt Slauson, Korey Toomer, Kenny Wiggins, Trevor Williams, Tyrell Williams, Mike Windt

Trades (1): Philip Rivers (New York Giants)

Waivers (4): Jeremy Butler (N.Y. Jets), Asante Cleveland (N.E.), Ronnie Hillman (Minnesota), Damion Square (Kansas City)

Last Transactions: Jerry Attaochu placed on "Reserve-Injured" and Ryan Carrethers re-signed from practice squad, Dec. 3.

# **TEAM CAPTAINS**

On Sept. 5, the Chargers named their team captains for the 2016 season. Philip Rivers and Antonio Gates were chosen by teammates as offen-



sive team captains, Brandon Mebane and Manti Te'o were selected as defensive team captains, while Darrell Stuckey was chosen as the team's special teams team captain. When Te'o was placed on the "Reserve-Injured" list Sept. 28 with an

Achilles injury, fellow linebacker **Melvin Ingram** was chosen as his replacement. And after Mebane went down with a biceps injury in the team's Nov. 13 game against Miami, Corey Liuget was named as his replacement. It's the first time in their careers that Ingram and Liuget have been team captains. Meanwhile, 2016 marks Rivers' 11th straight season as a team captain, while this is Gates' fifth year as a captain and his third straight. Mebane, who joined the Chargers in 2016 as a free agent, was selected as a captain in his first season. Te'o also was a first-time team captain for the Chargers. Stuckey's selection marks his fifth straight season as a team captain.

Each week during the season, Head Coach Mike McCoy selects one additional captain. Here are this season's extra captains.

ek 1 (at Kansas City)	Brandon Flowers
ek 2 (vs. Jacksonville)	Matt Slauson
ek 3 (at Indianapolis)	Dwight Lowery
ek 4 (vs. New Orleans)	Dontrelle Inman
ek 5 (at Oakland)	Corey Liuget
ek 6 (vs. Denver)	
ek 7 (at Atlanta)	Kyle Emanuel
ek 8 (at Denver)	Orlando Franklin
ek 9 (Tennessee)	Tenny Palepoi
ek 10 (Miami)	Korey Toomer
ek 12 (at Houston)	Sean McGrath

### **NUMBER CHANGES**

On Sept. 5, safety **Dexter McCoil** switched numbers from 38 to 23. Also wide receiver and kick returner Isaiah Burse switched from 9 back to 89. In the team's media guide, Burse is listed as No. 89, however during training camp, he wore No. 9, but he is now back in 89.

On the practice squad, safety **Adrian McDonald** is now wearing 30. He wore 27 during the offseason and training camp.

#### WHERE'D THEY COME FROM Joe Barksdale (Detroit) Antonio Gates (Detroit) Melvin Gordon (Kenosha) Josh Lambo (Middleton) Derek Watt (Pewaukee) Drew Kaser (Stow) Kyle Emanuel (Schuyler) Joshua Perry (Lewis Center) Mike Windt (Cincinnati) Sean McGrath (Mundelein) Tenny Palepoi (Salt Lake City) Kellen Clemens (Burns) Tyrell Williams (Salem) ТН ПАКОТА Tyreek Burwell (Huntington Station) Korey Toomer (Las Vegas) Trevor Williams (Baltimore) Isaiah Burse (Modesto) ILLINOIS Asante Cleveland (Sacramento) Ronnie Hillman (LaHabra) KANSAS Dwight Lowery (Soquel) MISSOUR Max Tuerk (Rancho Santa Margarita) Chris Hairston (Winston Salem) Kenny Wiggins (Elk Grove) Melvin Ingram (Rockingham) ARKANSAS . Dontrelle Inman (Batesburg) Rvan Carrethers (Nashville) Matt Slauson (Colorado Springs) King Dunlap (Nashville) Spencer Pulley (Cordova) D.J. Fluker (Foley) Christopher Landrum Darrell Stuckey (Kansas City) (Sweet Water) Darius Philon (Mobile) Geremy Davis (Lawrenceville) Casey Hayward (Perry) Philip Rivers (Decatur) Dexter McCoil (Lutcher) Kenneth Farrow (Hurst) Trovon Reed (Thibodaux)



Joe Barksdale (LSU)
King Dunlap (Auburn)
D.J. Fluker (Alabama)
Casey Hayward (Vanderbit)
Hunter Henry (Arkansas)
Melvin Ingram (South Carolina)
Drew Kaser (Texas A&M)
Losh Lambo (Texas A&M)
Darius Philon (Arkansas)
Spencer Pulley (Vanderbilt)
Trovon Reed (Auburn)
Damion Square (Alabama)



Travis Benjamin (Miami) Asante Cleveland (Miami) Brandon Flowers (Va. Tech) Orlando Franklin (Miami) Chris Hairston (Clemson) Dontrelle Inman (Virginia) Denzel Perryman (Miami) Philip Rivers (NC State.)



Craig Mager (Luling) Adrian Phillips (Garland)

Damion Square (Houston)

Joey Bosa (Ohio State) Melvin Gordon (Wisconsin) Corey Liuget (Illinois) Joshua Perry (Ohio State) Matt Slauson (Nebraska) Derek Watt (Wisconsin) Trevor Williams (Penn State)



Hunter Henry (Little Rock)

Tyreek Burwell (Cincinnati) Geremy Davis (Connecticut) Kenneth Farrow (Houston) Dexter McCoil (Tulsa) Mike Windt (Cincinnati)



Isaiah Burse (Fresno State) Ronnie Hillman (San Diego State) Dwight Lowery (San Jose State) Kenny Wiggins (Fresno State)



Jahleel Addae (Central Michigan) Jatavis Brown (Akron) Antonio Gates (Kent State)



Kellen Clemens (Oregon) Tenny Palepoi (Utah) Max Tuerk (USC)



Ryan Carrethers (Arkansas State) Craig Mager (Texas State) Korey Toomer (Idaho)



Adrian Phillips (Texas) Darrell Stuckey (Kansas)



Christopher Landrum (Jacksonville State) Jeremy Butler (Tennesse-Martin)



Jahleel Addae (Valrico) Travis Benjamin (Belle Glade) Joey Bosa (Ft. Lauderdale)

Jatavis Brown (Belle Glade) Jeremy Butler (Sarasota)

Brandon Flowers (Delray Beach) Orlando Franklin (Delray Beach) Corey Liuget (Miami) Denzel Perryman (Coral Gables) Tourek Williams (Miami)

Tourek Williams (Florida International)



Sean McGrath (Henderson State, Ark.)



Tyrell Williams (Western Oregon)



Kyle Emanuel (North Dakota St.)

# LINKS TO FEATURE CLIPS

- Attaochu, Jerry "Jerry Attaochu Working to 'Break the Sickle Cycle'" Hayley Elwood, Chargers.com, 8/3/16 (http://www.chargers.com/news/2016/08/03/jerry-attaochu-working-break-sickle-cycle)
- Barksdale, Joe "Off field, Joe Barksdale keeps playing" Michael Gehlken, San Diego Union-Tribune, 9/20/16 (http://www.sandiegouniontribune.com/sports/chargers/sd-sp-chargers-joe-barksdale-guitar-20160920-story.html)
- Barksdale, Joe "Joe Barksdale invites fans to jam with him on stage" Hayley Elwood, Chargers.com, 8/6/16 (http://www.chargers.com/news/2016/09/06/joe-barksdale-invites-fans-jam-him-stage)
- Benjamin, Travis "Born from the dirt: Travis Benjamin on growing up in Muck City" – Eric Williams, ESPN.com, 6/1/16 (http://espn.go.com/blog/san-diego-chargers/post/\_/id/16365/born-from-the-dirt-travis-benjamin-on-growing-up-in-muck-city)
- Bosa, Joey "Joey Bosa quickly gaining feel for the NFL" Michael Gehlken, San Diego Union-Tribune, 11/30/16 (http://www.sandiegouniontribune.com/sports/chargers/sd-sp-chargers-joey-bosa-nfl-20161129-story.html)
- Bosa, Joey "Chargers rookie Joey Bosa at home in the kitchen" Eric Williams, ESPN.com, 11/8/16 (http://www.espn.com/blog/san-diego-chargers/post//id/18336/chargers-game-wrecker-joey-bosa-at-home-in-the-kitchen)
- Bosa, Joey "Joey Bosa looks like Chargers' brightest star' Kevin Acee, San Diego Union-Tribune, 10/26/16 (http://www.sandiegouniontribune.com/ sports/sd-sp-acee-1026-story.html)
- Brown, Jatavis "Chargers rookie Jatavis Brown honors loss of father with his play" – Eric Williams, ESPN.com, 10/26/16 (http://www.espn.com/blog/ afcwest/post/\_/id/76365/chargers-lb-jatavis-brown-honors-loss-of-fatherwith-his-play)
- Brown, Jatavis "Football is therapy for grieving Jatavis Brown" Michael Gehlken, San Diego Union-Tribune, 10/26/16 (http://www.sandiegounion-tribune.com/sports/chargers/sd-sp-chargers-jatavis-brown-father-death-20161026-story.html)
- Brown, Jatavis "Chargers' Jatavis Brown isn't underappreciated now" Jim Alexander, Press-Enterprise, 10/19/16 (http://www.pe.com/articles/dream-816335-befits-miami.html)
- Brown, Jatavis "Chargers LB Jatavis Brown studies for stardom" Michael Gehlken, San Diego Union-Tribune, 10/19/16 (http://www.sandiegounion-tribune.com/sports/chargers/sd-sp-chargers-jatavis-brown-20161019-story. html)
- Brown, Jatavis "Rookie living dream for brother" Michael Gehlken, San Diego Union-Tribune, 5/13/16 (<a href="http://www.sandiegouniontribune.com/news/2016/may/12/chargers-jatavis-brown-dimarques-brother/">http://www.sandiegouniontribune.com/news/2016/may/12/chargers-jatavis-brown-dimarques-brother/</a>)
- Burwell, Tyreek "As NFL Draft approaches, Chargers' Tyreek Burwell a reminder there are many paths to the League" Ebenezer Samuel, New York Daily News, 4/27/16 (http://www.nydailynews.com/sports/football/nfl-draftnears-chargers-burwell-shows-players-article-1.2615734)
- Cleveland, Asante "Chargers Cleveland finding his voice" Michael Gehlken, San Diego Union-Tribune, Oct. 21, 2016 (http://www.sandiegouniontribune. com/sports/sd-sp-chargers-asante-cleveland-voice-20161020-story.html)
- Emanuel, Kyle "Staying healthy a focus for Chargers edge rusher Kyle Emanuel" Eric Williams, ESPN.com, 2/23/16 (http://espn.go.com/blog/san-diegochargers/post//id/15177/staying-healthy-a-focus-for-chargers-edge-rusher-kyle-emanuel)
- Flowers, Brandon "Brandon Flowers in shape, seizes fresh start" Michael Gehlken, San Diego Union-Tribune, 5/22/16 (<a href="http://www.sandiegouniontribune.com/news/2016/may/22/chargers-brandon-flowers-cornerback/">http://www.sandiegouniontribune.com/news/2016/may/22/chargers-brandon-flowers-cornerback/</a>)
- Gates, Antonio "Antonio Gates runs record race to potential" Kevin Acee, San Diego Union-Tribune, 11/26/16 (http://www.sandiegouniontribune.com/sports/sd-sp-acee-1127-story.html)
- Gates, Antonio "Antonio Gates remains a Chargers constant" Jim Alexander, Press-Enterprise, 7/27/16 (<a href="http://www.pe.com/articles/qualcomm-809245-diego-antonio.html">http://www.pe.com/articles/qualcomm-809245-diego-antonio.html</a>)

- Gordon, Melvin "The motivation of Melvin Gordon" Tyler Dunne, Bleacher Report, 11/3/16 (<a href="http://thelab.bleacherreport.com/the-motivation-of-melvin-gordon/">http://thelab.bleacherreport.com/the-motivation-of-melvin-gordon/</a>)
- Gordon, Melvin "Gordon becomes Chargers' go-to back" Kevin Acee, San Diego Union-Tribune, 10/28/16 (http://www.sandiegouniontribune.com/sports/columnists/kevin-acee/sd-sp-acee-1028-story.html)
- Gordon, Melvin "In Melvin Gordon, Adrian Peterson has found a challenger and a protégé" – Ben Goessling, ESPN.com, 7/25/16 (<a href="http://espn.go.com/blog/minnesota-vikings/post/jid/19468/in-melvin-gordon-adrian-peterson-has-found-a-challenger-and-a-protege">http://espn.go.com/blog/minnesota-vikings/post/jid/19468/in-melvin-gordon-adrian-peterson-has-found-a-challenger-and-a-protege</a>)
- Hairston, Chris "Hairston works to channel anger" Michael Gehlken, San Diego Union-Tribune, 9/29/16 (http://www.sandiegouniontribune.com/sports/chargers/sd-sp-chargers-chris-hairston-police-20160928-story.html)
- Hayward, Casey "Casey Hayward a constant for the Chargers" Michael Gehlken, San Diego Union-Tribune, 10/26/16 (http://www.sandiegounion-tribune.com/sports/chargers/sd-sp-casey-hayward-julio-jones-chargers-20161026-story.html)
- Hayward, Casey "Chargers' Hayward gets down to business" Jay Paris, The Telegraph, 8/20/16 (<a href="http://www.macon.com/sports/nfl/article96910477">http://www.macon.com/sports/nfl/article96910477</a>. html)
- Henry, Hunter "Bolts' Gates begins passing tight end torch to rookie Henry" Bernie Wilson, Associated Press, 10/20/16 (<a href="http://pro32.ap.org/article/bolts-gates-begins-passing-tight-end-torch-rookie-henry">http://pro32.ap.org/article/bolts-gates-begins-passing-tight-end-torch-rookie-henry</a>)
- Henry, Hunter "For Henry, ribbing comes with respect" Michael Gehlken, San Diego Union-Tribune, 8/18/16 (http://www.sandiegouniontribune.com/ news/2016/aug/18/tp-for-henry-ribbing-comes-with-respect-rookie/)
- Ingram, Melvin "New Chargers captain helps raise \$120K" Michael Gehlken, San Diego Union-Tribune, 9/26/16 (http://www.sandiegounion-tribune.com/sports/chargers/sd-sp-chargers-melvin-ingram-charity-captain-20160928-story.html)
- Kaser, Drew "Kaser has made Chargers, but pressure has just begun" Jim Alexander, Press-Enterprise, 8/11/16 (<a href="http://www.pe.com/articles/kaser-810359-chargers-san.html">http://www.pe.com/articles/kaser-810359-chargers-san.html</a>)
- Lambo, Josh "Josh Lambo powers Chargers' kicking game" Michael Gehlken, San Diego Union-Tribune, 10/28/16 (http://www.sandiegouniontribune.com/sports/chargers/sd-sp-chargers-josh-lambo-kickoff-20161027-story.html)
- Liuget, Corey "Corey Liuget set on sacking heart disease for son" Hayley Elwood, Chargers.com, 9/14/16 (http://www.chargers.com/news/2016/09/14/ corey-liuget-set-sacking-heart-disease-son)
- Liuget, Corey "Corey Liuget earns priceless reward" Kevin Acee, San Diego Union-Tribune, 5/16/16 (http://www.sandiegouniontribune.com/news/2016/may/16/liuget-earns-priceless-reward/)
- Liuget, Corey "After five offseasons of study, San Diego Chargers DE Corey
  Liuget will earn his sociology degree in May" Jim Gehman, Player Engagement Insider, 2/22/16 (http://www.nflplayerengagement.com/life/articles/
  corey-liuget/)
- McCoil, Dexter "Versatile Dexter McCoil fills hybrid safety role for Chargers" Eric Williams, ESPN.com, 5/19/16 (http://espn.go.com/blog/nflnation/post//id/204311/versatile-dexter-mccoil-fills-hybrid-safety-role-for-chargers)
- McCoil, Dexter "Dexter McCoil stands out at offseason program" Ricky Henne, Chargers.com, April 25, 2016 (<a href="http://www.chargers.com/news/2016/04/25/dexter-mccoil-stands-out-offseason-program">http://www.chargers.com/news/2016/04/25/dexter-mccoil-stands-out-offseason-program</a>)
- McGrath, Sean "TE Sean McGrath brings rugged, old-school approach to Chargers" – Eric Williams, ESPN.com (http://www.espn.com/blog/san-diegochargers/post//id/17359/te-sean-mcgrath-brings-rugged-old-school-approach-to-chargers)
- Perry, Joshua "Joshua Perry's brother provides endless inspiration" Hayley Elwood, Chargers.com, 6/20/16 (http://www.chargers.com/news/2016/06/20/ why-joshua-perrys-younger-brother-provides-endless-inspiration)

- Phillips, Adrian "Chargers Phillips works his way into larger role" Michael Gehlken, San Diego Union-Tribune, 8/8/16 (<a href="http://www.sandiegouniontri-bune.com/news/2016/aug/08/chargers-adrian-phillips-eric-weddle/">http://www.sandiegouniontri-bune.com/news/2016/aug/08/chargers-adrian-phillips-eric-weddle/</a>)
- Philon, Darius "A rare infection changed everything for Bolts' Philon" Michael Gehlken, San Diego Union-Tribune, 8/11/16 (http://www.sandiegouniontribune.com/news/2016/aug/11/tp-a-rare-infection-changed-everything-for-bolts/)
- Rivers, Philip "Rivers aims for more, which may require less" Kevin Acee, San Diego Union-Tribune, 9/10/16 (http://www.sandiegouniontribune. com/sports/chargers/sdut-philip-rivers-aims-for-more-which-nay-requires-2016sep10-story.html)
- Rivers, Philip "Raising Rivers" Ricky Henne, Chargers.com, 9/10/16 (<a href="http://www.chargers.com/news/rivers">http://www.chargers.com/news/rivers</a>)
- Rivers, Philip "Happy memories, return for Philip Rivers at NC State" Joe Giglio, Raleigh News & Observer, April 8, 2016 (http://www.newsobserver.com/sports/college/acc/nc-state/state-now/article70825417.html)
- Slauson, Matt "Chargers center Slauson finds strength in his stutter" –
   Derek Togerson, nbcsandiego.com, 8/8/16 (http://www.nbcsandiego.com/
   news/sports/Chargers-Center-Matt-Slauson-Finds-Strength-in-his-Stutter-389517771.html)
- Slauson, Matt "Chargers offensive line all lined up" Michael Gehlken, San Diego Union-Tribune, 5/25/16 (http://www.sandiegouniontribune.com/ news/2016/may/25/tp-chargers-offensive-line-all-lined-up-additio/)
- Square, Damion "Houston native Damion Square returns home to face Texans" – Eric Williams, ESPN.com, 11/26/16 (http://www.espn.com/blog/san-diego-chargers/post/\_/id/18549/houston-native-damion-square-returns-home-to-face-texans)
- Toomer, Korey "Book reports with Ken Norton, Jr. motivated Chargers' Korey Toomer" – Eric Williams, ESPN.com, 11/17/16 (<a href="http://dynamic.espn.go.com/blog/san-diego-chargers/post?id=18467">http://dynamic.espn.go.com/blog/san-diego-chargers/post?id=18467</a>)
- Toomer, Korey "Korey Toomer rewarding Bolts' faith in him" Ricky Henne, Chargers.com, 10/19/16 (http://www.chargers.com/news/2016/10/19/korey-toomer-rewarding-bolts-faith-him)
- Watt, Derek "J.J. Watt proud of younger brother, Derek" Ricky Henne, Chargers.com, 11/17/16 (<a href="http://www.chargers.com/news/2016/11/17/jj-watt-proud-younger-brother-derek">http://www.chargers.com/news/2016/11/17/jj-watt-proud-younger-brother-derek</a>)
- Wiggins, Kenny "Chargers Wiggins hopes sixth time the charm" Michael Gehlken, San Diego Union-Tribune, 9/3/16 (http://www.sandiegouniontribune.com/sports/chargers/sdut-chargers-kenny-wiggins-nfl-roster-2016sep02-story.html)
- Wiggins, Kenny "Kenny Wiggins set to unveil Gafton at SMC" Matt Burkholder, GoBulldogs.com, 2/22/16 (http://www.gobulldogs.com/sports/mbaskbl/spec-rel/022216aab.html)
- Williams, Tyrell "What'll Tyrell Williams do for an encore?" Jim Alexander, Press-Enterprise, 8/4/16 (http://www.pe.com/articles/most-809831-williams-spent.html)
- Williams, Tyrell "Emotional Springboard" Michael Gehlken, San Diego Union-Tribune, 6/27/16 (http://www.sandiegouniontribune.com/news/2016/jun/27/tp-emotional-springboard-williams-showing-in/)

# SUPPLEMENTAL BIOS



FRED GRAVES Senior Offensive Assistant 15th NFL Season 4th season with Chargers

Now in his 41st season of coaching, Graves spent his first 39 of his first 40 years coaching wide receivers on the professional and collegiate levels. He returns to the Chargers in 2016 as senior offensive assistant.

1975-76 — Tight Ends & Wide Receivers, NE Missouri St. Univ. 1977-78 — Tight Ends & Wide Receivers, Western Illinois Univ.

1979-81 — Tight Ends & Wide Receivers, New Mexico St. Univ.

- Asst. Head Coach & Wide Receivers, Univ. of Utah

- Running Backs, University of Utah

Fred Graves' Coaching Experience

1982-89 — Wide Receivers, University of Utah

1991-93 — Wide Receivers, University of Utah

A native of Los Angeles, Graves played halfback and split end at the University of Utah before embarking on a coaching career that spanned 26 years on the collegiate level, including 19 seasons at Utah. He played from 1969-71, leading the Utes with 45 catches as a senior and graduating with a degree in business.. His wife, Michele, was an All-America pitcher for the Utes, who won 64 games during a career that included a perfect game against rival BYU and a trip to the College World Series in 1985.

Graves landed his first NFL job with Buffalo in 2001. There, Eric Moulds and Peerless Price both posted 1,000yard seasons and Moulds recorded the first 100-catch season in franchise history. In 2002, Moulds, Price and rookie

1998-00 — Asst. Head Coach & Wide Receivers, Univ. of Utah

- Wide Receivers, Cleveland Browns

- Wide Receivers, Detroit Lions

2007-10 — Wide Receivers, Tennessee Titans

2011-12 — Wide Receivers, Carolina Panthers

2013-15 — Wide Receivers, San Diego Chargers

2001-03 — Wide Receivers, Buffalo Bills

2004

2005

Josh Reed combined to catch 231 passes for 3,053 yards and 21 scores. Graves departed Buffalo after the 2003 season and spent a year each in Cleveland and Detroit before taking a year off from coaching in 2006. He returned with Tennessee in 2007 and spent four seasons with the Titans. Carolina (2011-12) was his last stop prior to joining the Chargers. There, Steve Smith caught 152 passes for 2,568 vards and 11 touchdowns in two seasons with Graves and was named to the Pro Bowl in 2011.

Graves and Michele have a daughter, Amber, a son, Marcus, and two grandchildren, Tenille and Isaiah.



JEREMY BUTLER 1st with Chargers Waivers (New York Jets) — '16

Wide Receiver 6-2, 213 Tennessee-Martin 3rd NFL Season Booker HS / Sarasota, Fla.

TRANSACTION HISTORY: Signed with Baltimore as undrafted free agent, May 12, 2014...waived Sept. 5, 2015...re-signed to Ravens' practice squad, Sept. 7... signed to Ravens' active roster, Oct. 26...re-signed

Regular Season		Receiving			
Year Team	G-S	NoYds.	Avg.	Long	TD
2014 Baltimore	"Re	eserve-Injure	d"		
2015 Baltimore	8-0	31-363	11.7	41	0

Regular-Season Single-game Highs Receptions -7 vs. Seattle Dec. 13, 2015 Receiving Yards — 72 vs. Seattle Dec. 13, 2015 with Ravens, April 18, 2016...waived Sept. 3...signed to Tampa Bay's practice squad, Sept. 5...signed to Buccaneers' active roster, Oct. 4...waived Oct. 10...claimed by New York Jets, Oct. 11...waived Oct. 29...claimed by Chargers, Oct. 31.

- Senior Offensive Assistant, San Diego Chargers

2015: NFL debut Nov. 15 vs. Jacksonville...seasonhigh seven catches and 72 yards Dec. 13 vs. Seattle... season-long 41-yard catch Dec. 20 vs. Kansas City. 2014: Spent season on "Reserve-Injured" with shoulder iniurv.

COLLEGE: Third-team All-America as senior in 2013...in two seasons, caught 141 passes (third in school history) for 1,953 yards (fifth) and 20 TDs (second)...90 catches for 1,203 yards and 10 scores as senior...played at Tennesse-Martin from 2012-13...played at Reedly (Calif.) CC in 2009 and College of Sequoias (Visalia, Calif.) in 2011.

PERSONAL: Born in Bradenton, Fla....first-team allarea as senior at Booker High in Bradenton. Fla.



GEREMY DAVIS Wide Receiver 6-3, 211 Connecticut 2nd NFL Season 1st with Chargers Free Agent - '16 Norcross HS / Lawrenceville, Ga.

TRANSACTION HISTORY: Sixth-round pick by New York Giants (186th overall), May 2, 2015...signed May 11...waived Sept. 3, 2016...re-signed to Giants' practice squad, Sept. 4...signed with Chargers, Nov. 9.

Regular Season Receiving Year Team G-S No.-Yds. TD Avg. Long 2015 NY Giants 10-0 10.5 2-21 16

Regular-Season Single-game Highs Receptions —1 (2x) Last: vs. San Francisco Oct. 11, 2015 Receiving Yards — 16 vs. San Francisco Oct. 11, 2015

**2015:** NFL debut Sept. 13 at Dallas...first NFL catch Sept. 20 vs. Atlanta.

COLLEGE: His 165 catches and 2,292 yards were both school records in FBS era...71 catches for 1,085 yards as junior in 2013, school's first 1,000-yard receiver since 1998...redshirted in 2010...played at Connecticut from 2011-14...communications sciences major.

PERSONAL: Born in Lawrenceville, Georgia...honorable mention Class-AAAA all-state and first-team all-county at Norcross High in Lawrenceville...team captain...selected to play in Rivalries of Gwinnett All-Star Game in 2009.



# **RONNIE HILLMAN**

Running Back 5-10, 195 San Diego State 5th NFL Season 1st with Chargers Waivers (Minnesota) — '16 La Habra HS / La Habra, Calif.

**TRANSACTION HISTORY:** Third-round pick by Denver (67th overall), April 27, 2012...signed with Broncos, July 25...contract expired March 9, 2016...re-signed with Broncos, April 19...released Sept. 3...signed with Minnesota, Sept. 21...waived Nov. 21...claimed by Chargers, Nov. 22.

**2015:** Oct. 4 vs. Minnesota, 11 carries for 103 yards (9.4 avg.) with career-long 72-yard TD run, fourth-longest scoring run in team history...season-best 111 yards on 20 carries Oct. 18 at Cleveland...two first-half TDs (1 and 15 yards) Nov. 1 vs. Green Bay...102-yard effort on 21 carries Nov. 22 at Chicago...AFC

Offensive Player of Week after 117-yard effort with TD Jan. 3 vs. San Diego...saw action in all three postseason games, including Super Bowl XL victory over Carolina. **2014**: Became fourth player in team history to reach century mark in first NFL start in rushing for 100 yards on 24 carries Oct. 12 at New York Jets... first NFL multi-TD game (37 and 1 yard) in NBC Sunday Night Football win over San Francisco Oct. 19... season-high 109 yards on 20 carries vs. Chargers Oct. 23...scored rushing and receiving TD Nov. 2 at New England, first Bronco to do so since 2010...inactive Games 10-15 (foot). 2013: Season-high 66 yards rushing and Ione TD of season vs. Oakland on Monday Night Football Sept. 23. 2012: NFL debut Sept. 23 vs. Houston...season-best 86 rush yards Oct. 28 vs. New Orleans...first NFL TD (5 yards), Nov. 11 at Carolina...Jan. 12 vs. Baltimore, took over for injured Knowshon Moreno in Divisional Playoff game and carried 22 times for 83 yards, most attempts by Broncos rookie in postseason history.

**COLLEGE:** 2010 Mountain West Conference Freshman of Year...first-team All-MWC as sophomore in 2011 after ranking fourth in NCAA in rushing (131.6 ypg.)...third in school history with 3,243 yards...played in 26 career games with 20 starts...scored 36 career TDs and racked up three 200-yard games...rushed for 1,532 yards and 17 touchdowns as freshman and 1,711 yards and 19 TDs as sophomore...three-time MWC Player of Week...redshirted in 2009...played at San Diego State from 2010-11...social science major.

**PERSONAL:** Born in Long Beach, Calif...helped lead La Habra (Calif.) High to 2008 CIF Southern Section Southwest Division title after rushing for 1,251 yards and 14 TDs, while racking up 2,104 all-purpose yards and 27 total scores...Freeway League MVP and first-team all-county by *Orange County Register*...Southeast Division Offensive Player of Year as junior...as youth in Los Angeles, played on team coached by rapper Snoop Dogg.

Regular Season Year Team 2012 Denver 2013 Denver 2014 Denver 2015 Denver 2016 Minnesota Totals	G-S 14-0 10-0 8-4 16-10 5-0 53-14	Rushing NoYds. 85-330 55-218 106-434 207-863 18-50 471-1,895	Avg. 3.9 4.0 4.1 4.2 2.8 4.0	Long 31 19 37t 72t 14 <b>72t</b>	TD 1 1 3 7 0 12	Receiving       NoYds.     Avg.     Long       10-62     6.2     25       12-119     9.9     15       21-139     6.6     16       24-111     4.6     16       4-43     10.8     33       71-474     6.7     33	0 0 0 5 1 0 2
Regular Season Year Team 2012 Denver 2014 Denver 2015 Denver Totals	<b>G-S</b> 1-0 1-0 3-2 <b>5-2</b>	Rushing NoYds. 22-83 2-8 32-54 56-145	Avg. 3.8 4.0 1.7 <b>2.6</b>	Long 11 10 9 11	<b>TD</b> 0 0 0 0 0	Receiving NoYds. Avg. Long 3-20 6.7 1: 0-0 0.0 ( 1-7 7.0 ( 4-27 6.8 1:	0 0 0 7

Regular-Season Single-game Highs

Rushing Attempts — 24 at New York Jets Oct. 12, 2014 Rushing Yards — 117 vs. San Diego Jan. 3, 2016 Rushing Touchdowns — 2 (2 times) Last: vs. Green Bay Nov. 1, 2015 Rushing Long — 72t vs. Minnesota Oct. 4, 2015 Receptions —7 (2 times) Last: vs. Oakland Dec. 13, 2015 Receiving Yards — 47 at New England Nov. 2, 2014 Receiving TDs — 1 at New England Nov. 2, 2014 Receiving Long — 32 vs. Detroit Nov. 6, 2016 Receiving Long TD — 15t at New England Nov. 2, 2014

#### Postseason Single-game Highs

Rushing Attempts — 22 vs. Baltimore Jan. 12, 2013 Rushing Yards — 83 vs. Baltimore Jan. 12, 2013 Rushing Long — 11 vs. Baltimore Jan. 12, 2013 Receptions — 3 vs. Baltimore Jan. 12, 2013 Receiving Yards — 20 vs. Baltimore Jan. 12, 2013 Receiving Long — 11 vs. Baltimore Jan. 12, 2013



# TROVON REED

Cornerback 6-0, 191 Auburn 1st NFL Season 1st with Chargers Free Agent — '16 Thibodaux HS/Thibodaux, La.

**TRANSACTION HISTORY:** Signed with Los Angeles as undrafted rookie, Aug. 5, 2015...waived Sept. 5...

re-signed to Rams' practice squad, Sept. 7...released Sept. 16...signed to Miami's practice squad, Oct. 20... released Nov. 2...signed to Seattle's practice squad, Nov. 17...re-signed with Seahawks, Jan. 18...waived Sept. 3...signed to Chargers' practice squad, Oct. 26... signed to Chargers' active roster, Nov. 22.

**COLLEGE:** Started career as wide receiver and moved to cornerback as senior...three interceptions as senior in 2014...logged 39 career catches for 384

yards and one score...redshirted in 2010...played at Auburn from 2011-14...rehabilitation and disability studies major.

**PERSONAL:** Prepped at Thibodaux (La.) High...invited to play in 2010 Army All-America Bowl and 2009 Hawaii/Polynesia-Mainland Bowl.



# **KOREY TOOMER**

Inside Linebacker 6-2, 235 Idaho 3rd NFL Season 1st with Chargers Free Agent — '16 Shadow Ridge HS / Las Vegas, Nev.

**TRANSACTION HISTORY:** Fifth-round pick by Seattle (154th overall), April 28, 2012...signed May 11... waived Aug. 31...re-signed to Seattle's practice squad, Sept. 2...released Sept. 13...re-signed to practice squad, Sept. 18...placed on "practice squad-injured"

Sept. 27...re-signed with Seattle Jan. 15, 2013...waived Aug. 30, 2014...signed with Dallas, Sept. 1...waived Oct. 17...signed to St. Louis' practice squad, Oct. 21...signed to Rams' active roster, Oct. 28...waived Sept. 1, 2015...signed to Oakland's practice squad, Oct. 27...signed to Raiders' active roster, Oct. 31...resigned with Raiders, April 18, 2016...waived Sept. 3... re-signed to Raiders' practice squad, Sept. 4...signed to Charqers' active roster, Sept. 27.

**2015:** Made Raiders debut Nov. 1 vs. N.Y. Jets. **2014:** Split time on Dallas' and St. Louis' active roster...NFL debut for Cowboys at Seattle Oct. 12.

Regular Season **Fumbles** Special Teams Pass Int.-Yds. Long Def. For.-Rec. TFL G-S Tack.-Asst. Total Sacks-Yds. TD Tackles Year Team 2014 Dallas 1-0 0-0 0-0 0-0 n n 0-0 n n n n 7-0 0-0 0-0 0 0 2014 St. Louis 0-0 0 0 0 0-0 5 2015 Oakland 10-0 0-0 0 0-0 0-0 0 0 0 0-0 0 4 O 0-0 O 0 0 0 9 Totals 18-0 0-0 0-0 0-0

**COLLEGE:** Team MVP as senior in 2011 after recording 68 tackles along with team-high four sacks and 10.5 tackles for loss...also saw brief action as running back...redshirted in 2010...played at Idaho in 2009 and 2011...spent two years (2007-08) at Arizona Western College, totaling 130 tackles, three forced fumbles, three interceptions and one sack.

**PERSONAL:** Born in Las Vegas, Nev....first-team all-conference and all division at Shadow Ridge High in Las Vegas.

# **INSIDE THE NUMBERS**

# **2016 CHARGERS RECORD WHEN:**

# **2016 WEEK-BY-WEEK RANKINGS**

At Home: 3-3	Opponent rushes for less than 100 yds: 3-6	After			Offens	e		Defense	e
On the Road: 2-4	+ Turnover Ratio: 3-1	Week	Opponent	Total	Run	Pass	Total	Run	Pass
In September: 1-2	— Turnover Ratio: 1-5	09/11	at Kansas City	7	3	16	24	10t	25
In October: 2-3	= Turnover Ratio: 1-1	09/18	Jacksonville	13	3	25	23t	7	29
In November: 2-1	Chargers pass for 300+ yards: 1-4	09/25	at Indianapolis	17	12	15	25t	6	30
In December: 0-1	Chargers pass for less than 300 yards: 4-3	10/02	New Orleans	14t	18	8	21	8	27
In January: 0-0	Opponents pass for 300+ yards: 2-3	10/09	at Oakland	8	20	4	23	8	27
Chargers Score First: 4-2	Opponents pass for less than 300 yards: 3-4	10/13	Denver	15	22	12	18	5	24
Opponents Score First: 1-5	Chargers score 20 or more points: 5-6	10/23	at Atlanta	13	23	5	21	8	24
''	,	10/30	at Denver	12	24	7	18	6	24
Leading at the Half: 4-5	Chargers score less than 20 points: 0-1	11/06	Tennessee	9	18	7	19	5	26
Trailing at the Half: 1-1	Opponents score 20 or more points: 2-7	11/13	Miami	10	18	5	19	6	26
Tied at the Half: 0-1	Opponents score less than 20 points: 3-0	11/20	Bye	8	18	5	21	5	28
Leading after 3Q: 4-3	Outdoors: 3-6	11/27	at Houston	8	20	5	19	6	26
Trailing after 3Q: 1-4	Indoors: 2-1	12/04	Tampa Bay	10	21	6	19	4	27
Tied after 3Q: 0-0	Day Games: 4-7								
Team Rushes for 100+ yards: 2-3	Night Games: 1-0								
Team Rushes for less than 100 yards: 3-4	Natural Grass: 3-6								

# **2016 TURNOVER RATIO**

Opponent Rushes for 100+ yards: 2-1 Artificial Surface: 2-1

# **RANKINGS COMPARISON**

			Takea	ways	Pts.		Give	aways	Pts.			(based on 2016 regular-season statistics)				
Date	Opponent	Int.	Fum.	Total	From	Int.	Fum.	Total	From	Net	W-L	Chargers	Panthers		<b>Panthers</b>	Chargers
09/11	at Kansas City	1	0	1	0	0	0	0	0	+1	L	Offense	Defense		Offense	Defense
09/18	Jacksonville	2	1	3	7	0	1	1	0	+2	W	10	23t	Total Yards/Game	18	19
09/25	at Indianapolis	1	1	2	10	0	3	3	0	-1	L	10	18	Total Yards/Play	21	16
10/02	New Orleans	2	0	2	6	1	2	3	14	-1	L	21	8	Rushing Yards/Game	14	4
10/09	at Oakland	1	0	1	0	2	2	4	14	-3	L	25	7	Rushing Yards/Play	22	6
10/13	Denver	0	2	2	3	0	2	2	10	0	W	6	29	Passing Yards/Game	20	27
10/23	at Atlanta	1	0	1	3	1	1	2	10	-1	W	8	24	Passing Yards/Play	17	20
10/30	at Denver	1	2	3	12	3	0	3	14	0	L	30	9	Pct. Had Intercepted	28	1
11/06	Tennessee	2	1	3	17	0	0	0	0	+3	W	19	6	Sacks/Pass Play	18	31
11/13	Miami	0	1	1	0	4	0	4	7	-3	L	7t	22t	First Downs/Game	15	15t
11/27	at Houston	3	1	4	7	1	0	1	3	+3	W	8	16t	Third-Down Efficiency	15	15
12/04	Tampa Bay	1	0	1	0	2	0	2	7	-1	L	28t	27t	Fourth-Down Efficiency	14t	23t
	TOTALS	15	9	24	65	14	11	25	79	-1	5-7	21	26	Punt Return Avg.	31	4
												29	4	Kickoff Return Avg.	23	18
												18	29	Gross Punting Avg.	6	25
												14	32	Net Punting Avg.	25	25
												4	27	Points/Game	14	26
												16	7t	Field Goal Pctg.	21t	7t

# **TALE OF THE TAPE**

Chargers Offense         Complete         Panthers Defense           264         Total First Downs         255           71         Rushing         68           161         Passing         175           32         Penalty         12           64/147         3rd Down: Made/Att         63/160           43.5%         3rd Down: Made/Att         8/11           33.3%         4th Down: Made/Att         8/11           33.3%         4th Down: Made/Att         8/11           33.3%         4th Down: Made/Att         8/11           30:57         Possession Avg         29:27           4413         Total Net Yards         4435           367.8         Avg. Per Game         369.6           766         Total Plays         786           5.8         Avg. Per Play         5.6           1216         Net Yards Rushing         1114           101.3         Avg. Per Game         92.8           311         Total Rushes         294           3197         Net Yards Passing         3321           266.4         Avg. Per Game         276.8           28/156         Sacked/Yards Lost         34/210           3353 </th <th>(bas</th> <th>ed on 2016 regular-season statistics</th> <th>)</th>	(bas	ed on 2016 regular-season statistics	)
71         Rushing         68           161         Passing         175           32         Penalty         12           64/147         3rd Down: Made/Att         63/160           43.5%         3rd Down Pct         39.4%           2/6         4th Down: Made/Att         8/11           33.3%         4th Down Pct         72.7%           30:57         Possession Avg         29:27           4413         Total Net Yards         4435           367.8         Avg. Per Game         369.6           766         Total Plays         786           5.8         Avg. Per Play         5.6           1216         Net Yards Rushing         1114           101.3         Avg. Per Game         92.8           311         Total Rushes         294           3197         Net Yards Passing         3321           266.4         Avg. Per Game         276.8           28/156         Sacked/Yards Lost         34/210           3353         Gross Yards         3531           427/266         Attempts/Completions         458/309           62.3%         Completion Pct         67.5%           14         Had Interce	Chargers Offense		Panthers Defense
161         Passing         175           32         Penalty         12           64/147         3rd Down Made/Att         63/160           43.5%         3rd Down Pct         39.4%           2/6         4th Down: Made/Att         8/11           33.3%         .4th Down Pct         .72.7%           30:57         Possession Avg         .29:27           4413         Total Net Yards         .4435           367.8         Avg. Per Game         .369.6           766         Total Plays         .786           5.8         Avg. Per Play.         .5.6           1216         Net Yards Rushing         .111           101.3         Avg. Per Game         .92.8           311         Total Rushes         .294           3197         Net Yards Passing         .3321           266.4         Avg. Per Game         .276.8           28/156         Sacked/Yards Lost         .34/210           3353         Gross Yards         .3531           427/266         Attempts/Completions         .458/309           62.3%         Completion Pct         .67.5%           14         Had Intercepted         .12           45/45.2			
32         Penalty         12           64/147         3rd Down: Made/Att         63/160           43.5%         3rd Down: Made/Att         39.4%           2/6         4th Down: Made/Att         8/11           33.3%         4th Down Pct.         72.7%           30:57         Possession Avg.         29:27           4413         Total Net Yards         4435           367.8         Avg. Per Game         369.6           766         Total Plays         786           5.8         Avg. Per Play         5.6           1216         Net Yards Rushing         1114           101.3         Avg. Per Game         92.8           311         Total Rushes         294           3197         Net Yards Passing         3321           266.4         Avg. Per Game         276.8           28/156         Sacked/Yards Lost         34/210           3353         Gross Yards         3531           427/266         Attempts/Completions         458/309           62.3%         Completion Pct         67.5%           14         Had intercepted         12           45/45.2         Punts/Average         54/47.4           4	71	Rushing	68
64/147         3rd Down: Made/Att         63/160           43.5%         3rd Down Pct.         39.4%           2/6         4th Down: Made/Att         8/11           33.3%         4th Down Pct.         72.7%           30:57         Possession Avg.         29:27           4413         Total Net Yards         4435           367.8         Avg. Per Game         369.6           766         Total Plays.         786           5.8         Avg. Per Play.         5.6           1216         Net Yards Rushing.         1114           101.3         Avg. Per Game         92.8           311         Total Rushes.         294           3197         Net Yards Passing         3321           266.4         Avg. Per Game         276.8           28/156         Sacked/Yards Lost         34/210           3353         Gross Yards         3531           427/266         Attempts/Completions         458/309           62.3%         Completion Pct         67.5%           14         Had Intercepted         12           45/45.2         Punts/Average         54/47.4           40.4         Net Punting Avg         44.2	161	Passing	175
43.5%       3rd Down Pct.       39.4%         2/6       4th Down: Made/Att       8/11         33.3%       4th Down Pct.       72.7%         30:57       Possession Avg.       29:27         4413       Total Net Yards       4435         367.8       Avg. Per Game       369.6         766       Total Plays       786         5.8       Avg. Per Play       5.6         1216       Net Yards Rushing       1114         101.3       Avg. Per Game       92.8         311       Total Rushes       294         3197       Net Yards Passing       3321         266.4       Avg. Per Game       276.8         28/156       Sacked/Yards Lost       34/210         3353       Gross Yards       3531         427/266       Attempts/Completions       458/309         62.3%       Completion Pct       67.5%         14       Had Intercepted       12         45/45.2       Puntts/Average       54/47.4         40.4       Net Punting Avg       44.2         75/562       Penalties/Yards       87/730         17/11       Fumbles/Ball Lost       14/5         39       Tou			
2/6.       4th Down: Made/Att       8/11         33.3%       4th Down Pct.       72.7%         30:57       Possession Avg.       29:27         4413       Total Net Yards       4435         367.8       Avg. Per Game       369.6         766       Total Plays.       786         5.8       Avg. Per Play.       5.6         1216       Net Yards Rushing.       1114         101.3       Avg. Per Game       92.8         311       Total Rushes.       294         3197       Net Yards Passing       3321         266.4       Avg. Per Game       276.8         28/156       Sacked/Yards Lost       34/210         3353       Gross Yards       3531         427/266       Attempts/Completions       458/309         62.3%       Completion Pct       67.5%         14       Had Intercepted       12         45/45.2       Punts/Average       54/47.4         40.4       Net Punting Avg       44.2         75/562       Penalties/Yards       87/730         17/11       Fumbles/Ball Lost       14/5         39       Touchdowns       35         10       Rushing<	64/147	3rd Down: Made/Att	63/160
33.3%	43.5%	3rd Down Pct	39.4%
30:57.         Possession Avg.         29:27           4413.         Total Net Yards         4435           367.8.         Avg. Per Game         369.6           766.         Total Plays.         786           5.8.         Avg. Per Play.         5.6           1216.         Net Yards Rushing.         1114           101.3.         Avg. Per Game         92.8           311.         Total Rushes.         294           3197.         Net Yards Passing         3321           266.4.         Avg. Per Game         276.8           28/156.         Sacked/Yards Lost         34/210           3353.         Gross Yards         3531           427/266.         Attempts/Completions         458/309           62.3%.         Completion Pct         67.5%           14         Had Intercepted         12           45/45.2         Punts/Average         54/47.4           40.4         Net Punting Avg         44.2           75/562         Penalties/Yards         87/730           17/11         Fumbles/Ball Lost         14/5           39         Touchdowns         35           10         Rushing         9	2/6	4th Down: Made/Att	8/11
4413.       Total Net Yards       4435         367.8.       Avg. Per Game       369.6         766.       Total Plays       786         5.8.       Avg. Per Play       5.6         1216.       Net Yards Rushing       1114         101.3.       Avg. Per Game       92.8         311.       Total Rushes.       294         3197.       Net Yards Passing       3321         266.4.       Avg. Per Game       276.8         28/156.       Sacked/Yards Lost       34/210         3353.       Gross Yards       3531         427/266.       Attempts/Completions       458/309         62.3%.       Completion Pct       67.5%         14       Had Intercepted       12         45/45.2       Puntts/Average       54/47.4         40.4       Net Punting Avg.       44.2         75/562       Penalties/Yards       87/730         17/11       Fumbles/Ball Lost       14/5         39       Touchdowns       35         10       Rushing       9         25       Passing       22	33.3%	4th Down Pct	72.7%
367.8.       Avg. Per Game       369.6         766       Total Plays       786         5.8       Avg. Per Play       5.6         1216       Net Yards Rushing       1114         101.3       Avg. Per Game       92.8         311       Total Rushes       294         3197       Net Yards Passing       3321         266.4       Avg. Per Game       276.8         28/156       Sacked/Yards Lost       34/210         3353       Gross Yards       3531         427/266       Attempts/Completions       458/309         62.3%       Completion Pct       67.5%         14       Had Intercepted       12         45/45.2       Punts/Average       54/47.4         40.4       Net Punting Avg       44.2         75/562       Penalties/Yards       87/730         17/11       Fumbles/Ball Lost       14/5         39       Touchdowns       35         10       Rushing       9         25       Passing       22	30:57	Possession Avg	29:27
766         Total Plays         .786           5.8         Avg. Per Play.         .5.6           1216         Net Yards Rushing         .1114           101.3         Avg. Per Game         .92.8           311         Total Rushes         .294           3197         Net Yards Passing         .3321           266.4         Avg. Per Game         .276.8           28/156         Sacked/Yards Lost         .34/210           3353         Gross Yards         .3531           427/266         Attempts/Completions         .458/309           62.3%         Completion Pct         .67.5%           14         Had Intercepted         .12           45/45.2         Punts/Average         .54/47.4           40.4         Net Punting Avg.         .44.2           75/562         Penalties/Yards         .87/730           17/11         Fumbles/Ball Lost         .14/5           39         Touchdowns         .35           10         Rushing         .9           25         Passing         .22	4413	Total Net Yards	4435
5.8       Avg. Per Play.       5.6         1216       Net Yards Rushing.       1114         101.3       Avg. Per Game.       92.8         311       Total Rushes.       294         3197.       Net Yards Passing.       3321         266.4       Avg. Per Game.       276.8         28/156       Sacked/Yards Lost.       34/210         3353       Gross Yards.       3531         427/266       Attempts/Completions.       458/309         62.3%       Completion Pct.       67.5%         14       Had Intercepted.       12         45/45.2       Punts/Average.       54/47.4         40.4       Net Punting Avg.       44.2         75/562       Penalties/Yards.       87/730         17/11       Fumbles/Ball Lost.       14/5         39       Touchdowns.       35         10       Rushing.       9         25       Passing.       22	367.8	Avg. Per Game	369.6
5.8       Avg. Per Play.       5.6         1216       Net Yards Rushing.       1114         101.3       Avg. Per Game.       92.8         311       Total Rushes.       294         3197.       Net Yards Passing.       3321         266.4       Avg. Per Game.       276.8         28/156       Sacked/Yards Lost.       34/210         3353       Gross Yards.       3531         427/266       Attempts/Completions.       458/309         62.3%       Completion Pct.       67.5%         14       Had Intercepted.       12         45/45.2       Punts/Average.       54/47.4         40.4       Net Punting Avg.       44.2         75/562       Penalties/Yards.       87/730         17/11       Fumbles/Ball Lost.       14/5         39       Touchdowns.       35         10       Rushing.       9         25       Passing.       22	766	Total Plays	786
101.3       Avg. Per Game       92.8         311.       Total Rushes.       294         3197       Net Yards Passing       3321         266.4       Avg. Per Game       276.8         28/156       Sacked/Yards Lost       34/210         3353       Gross Yards       3531         427/266       Attempts/Completions       458/309         62.3%       Completion Pct       67.5%         14       Had Intercepted       12         45/45.2       Punts/Average       54/47.4         40.4       Net Punting Avg.       44.2         75/562       Penalties/Yards       87/730         17/11       Fumbles/Ball Lost       14/5         39       Touchdowns       35         10       Rushing       9         25       Passing       22	5.8	Avg. Per Play	5.6
311       Total Rushes       294         3197       Net Yards Passing       3321         266.4       Avg. Per Game       276.8         28/156       Sacked/Yards Lost       34/210         3353       Gross Yards       3531         427/266       Attempts/Completions       458/309         62.3%       Completion Pct       67.5%         14       Had Intercepted       12         45/45.2       Punts/Average       54/47.4         40.4       Net Punting Avg       44.2         75/562       Penalties/Yards       87/730         17/11       Fumbles/Ball Lost       14/5         39       Touchdowns       35         10       Rushing       9         25       Passing       22	1216	Net Yards Rushing	1114
3197.       Net Yards Passing       3321         266.4.       Avg. Per Game       276.8         28/156.       Sacked/Yards Lost       34/210         3353.       Gross Yards       3531         427/266.       Attempts/Completions       458/309         62.3%.       Completion Pct       67.5%         14       Had intercepted       12         45/45.2       Punts/Average       54/47.4         40.4       Net Punting Avg.       44.2         75/562       Penalties/Yards       87/730         17/11       Fumbles/Ball Lost       14/5         39       Touchdowns       35         10       Rushing       9         25       Passing       22			
266.4.       Avg. Per Game       276.8         28/156.       Sacked/Yards Lost       34/210         3353.       Gross Yards       3531         427/266.       Attempts/Completions       458/309         62.3%.       Completion Pct       67.5%         14       Had intercepted       12         45/45.2       Punts/Average       54/47.4         40.4       Net Punting Avg       44.2         75/562       Penalties/Yards       87/730         17/11       Fumbles/Ball Lost       14/5         39       Touchdowns       35         10       Rushing       9         25       Passing       22	311	Total Rushes	294
28/156     Sacked/Yards Lost     34/210       3353     Gross Yards     3531       427/266     Attempts/Completions     458/309       62.3%     Completion Pct     67.5%       14     Had Intercepted     12       45/45.2     Punts/Average     54/47.4       40.4     Net Punting Avg     44.2       75/562     Penalties/Yards     87/730       17/11     Fumbles/Ball Lost     14/5       39     Touchdowns     35       10     Rushing     9       25     Passing     22	3197	Net Yards Passing	3321
3353	266.4	Avg. Per Game	276.8
427/266       Attempts/Completions       458/309         62.3%       Completion Pct       67.5%         14       Had Intercepted       12         45/45.2       Punts/Average       54/47.4         40.4       Net Punting Avg       44.2         75/562       Penalties/Yards       87/730         17/11       Fumbles/Ball Lost       14/5         39       Touchdowns       35         10       Rushing       9         25       Passing       22	28/156	Sacked/Yards Lost	34/210
62.3%     Completion Pct     67.5%       14     Had Intercepted     12       45/45.2     Punts/Average     54/47.4       40.4     Net Punting Avg     44.2       75/562     Penalties/Yards     87/730       17/11     Fumbles/Ball Lost     14/5       39     Touchdowns     35       10     Rushing     9       25     Passing     22	3353	Gross Yards	3531
14     Had İntercepted     12       45/45.2     Punts/Average     54/47.4       40.4     Net Punting Avg     44.2       75/562     Penalties/Yards     87/730       17/11     Fumbles/Ball Lost     14/5       39     Touchdowns     35       10     Rushing     9       25     Passing     22	427/266	Attempts/Completions	458/309
45/45.2       Punts/Average       54/47.4         40.4       Net Punting Avg       44.2         75/562       Penalties/Yards       87/730         17/11       Fumbles/Ball Lost       14/5         39       Touchdowns       35         10       Rushing       9         25       Passing       22	62.3%	Completion Pct	67.5%
40.4     Net Punting Avg.     44.2       75/562     Penalties/Yards.     87/730       17/11     Fumbles/Ball Lost     14/5       39     Touchdowns     35       10     Rushing     9       25     Passing     22	14	Had İntercepted	12
75/562       Penalties/Yards       87/730         17/11       Fumbles/Ball Lost       14/5         39       Touchdowns       35         10       Rushing       9         25       Passing       22			
17/11       Fumbles/Ball Lost       14/5         39       Touchdowns       35         10       Rushing       9         25       Passing       22	40.4	Net Punting Avg	44.2
39       Touchdowns       35         10       Rushing       9         25       Passing       22	75/562	Penalties/ŸardsPenalties/	87/730
10 Rushing 9 25 Passing 22	17/11	Fumbles/Ball Lost	14/5
25Passing	39	Touchdowns	35
	25	Passing	22

	(based on 2016 regular-season statisti	cs)
Panthers Offense	•	Chargers Defense
244	Total First Downs	246
75	Rushing	71
148	Passing	159
	Penalty	
	3rd Down: Made/Att	
	3rd Down Pct	
5/10	4th Down: Made/Att	9/14
50.0%	4th Down Pct	64.3%
	Possession Avg	
	Total Net Yards	
	Avg. Per Game	
	Total Plays	
	Avg. Per Play	
1293	Net Yards Rushing	1069
107.8	Avg. Per Game	89.1
	Total Rushes	
	Net Yards Passing	
	Avg. Per Game	
	Sacked/Yards Lost	
	Gross Yards	
	Attempts/Completions	
	Completion Pct	
	Had Intercepted	
58/4/.6	Punts/Average	4//46.9
	Net Punting Avg	
	Penalties/Yards	
	Fumbles/Ball Lost	
	Touchdowns	
	Rushing	
	Passing	
3	Returns	4

# **MEDIA INFORMATION**

#### **GETTING TO CHARGERS PARK**

# **CHARGERSMEDIA.COM & CREDENTIAL REQUESTS**

From San Diego International Airport: Exit the airport heading east on North Harbor Drive...Turn left onto W. Grape Street...Go under Interstate 5 and make your first left at the signs for I-5 North...Make another left at the stop sign and continue straight onto the onramp for I-5 North...Take I-5 North to Interstate 8 East...Take I-8 East to Interstate 15 North...Exit I-15 North at Aero Drive and turn left at the top of the offramp...After you cross over the freeway, turn right on Murphy Canyon Road and Chargers Park is located at 4020 Murphy Canyon Road...Media should enter through the South Gate and park at the Chargers Media Center.

**From Downtown:** Take I-5 North to Interstate 8 East...Take I-8 East to Interstate 15 North...Exit I-15 North at Aero Drive and turn left at the top of the offramp...After you cross over the freeway, turn right on Murphy Canyon Road and Chargers Park is located at 4020 Murphy Canyon Road...Media should enter through the South Gate and park at the Chargers Media Center.

From Los Angeles and Orange County: Take Interstate 5 South to Interstate 805 South...Take I-805 South to Highway 52 East...Take Hwy 52 East to Interstate 15 South...Exit I-15 South at Aero Drive and turn right at the top of the offramp...Make your first right onto Murphy Canyon Road and Chargers Park is located at 4020 Murphy Canyon Road...Media should enter through the South Gate and park at the Chargers Media Center.

#### Area Hotels:

Holiday Inn San Diego-Mission Valley (858) 278-9300 Courtyard by Marriott San Diego (858) 873-0700 Four Points by Sheraton (858) 277-8888 San Diego Marriott Mission Valley (619) 692-3800

# **MEDIA CENTER AT CHARGERS PARK**

The brand new Media Center at Chargers Park is equipped with free wireless internet access. Parking is available outside the media center and there is plenty of workspace within. During the season, most Monday press conferences are held in the Media Center, along with conference calls from the opposing teams.



The San Diego Chargers have a media-only website, <a href="www.Chargersmedia.com">www.Chargersmedia.com</a>. The website contains online credential application forms, the latest press releases, injury information, a link to download the team's Media Guide, as well as links to other related websites.

Credential requests must be submitted online from the Sports Director, Sports Editor or Photo Editor. Only media outlets covering ALL pre-season and regular-season games may apply for Season Credentials. Your application does NOT guarantee that you will receive either Season or Game-by-Game Credentials. For most weeks, credential requests are due one week prior to the game. Follow-up inquiries regarding single-game or season credentials may be made to Jennifer Rojas at (858) 874-4662 or via email at rojasj@chargers.nfl.com.

#### **GAMEDAY INFORMATION**

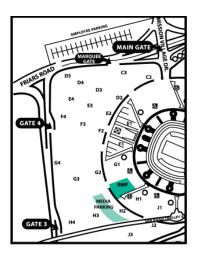
# **Game-Day Media Parking**

Media attending Chargers home games have been assigned reserved areas to park at Qualcomm Stadium. Please refer to the map to your right or on the back of your assigned parking permit. Please remember you must park in your assigned area and display your parking permit at all times. As a reminder, parking is limited and is being provided as a courtesy to working media.

# **Media Entrance**

All credentialed media must enter at Gate H and are subject to a search procedure. Please be prepared to open all cases and bags for inspection by stadium security personnel. All items will be inspected and tagged for security purposes. Please make sure your bags are identifiable and limit carry-in items to only what is necessary. Remove any security tags from prior games.

# **QUALCOMM STADIUM PARKING MAP**



# **PUBLIC RELATIONS CONTACT INFORMATION**

Bill Johnston	Director of Public Relations	Office: (858) 874-4661 / Cell: (619) 846-0106 johnstonb@chargers.nfl.com	n
Scott Yoffe	Assistant Director of Public Relations	Office: (858) 874-4659/ Cell: (619) 723-6850	<u>n</u>
Jennifer Rojas	Corporate Communications Manager	Office: (858) 874-4662/ Cell: (858) 229-1958 <u>rojasj@chargers.nfl.com</u>	<u>n</u>
Jamaal LaFrance	Media Relations Coordinator	Office: (858) 874-4563/ Cell: (858) 353-3556	<u>n</u>

# **2016 TEAM & INDIVIDUAL STATS**

SAN DIEGO CHARGE	RS / WEEK 13 / T	HROUGH SUNDA	Y, DECEMBER 4, 2016	5
WON 5, LOST 7	at Warran Gita	72 020	* RUSHING	No. Yds Avg Long TD
09/11 L 27-33 OT 09/18 W 38-14	Jacksonville		Gordon Woodhead	251 992 4.0 48 10 19 116 6.1 23 0
09/25 L 22-26	at Indianapolis	,	Farrow	20 70 3.5 9 0
10/02 L 34-35	New Orleans		Hillman LG	18 50 2.8 14 0
10/09 L 31-34	at Oakland	,	Rivers	12 34 2.8 10 0
10/13 W 21-13 10/23 W 33-30 OT	Denver		D. Watt	$\begin{array}{cccccccccccccccccccccccccccccccccccc$
10/30 L 19-27	at Atlanta at Denver	76,756	McCluster Kaser	1 0 0.0 0 0
11/06 W 43-35	Tennessee		Benjamin	1 -1 -1.0 -1 0
11/13 L 24-31	Miami	•	Clemens	2 -15 0 0
11/27 W 21-13	at Houston	71,897		311 1216 3.9 48 10
12/04 L 21-28 12/11	Tampa Bay at Carolina	53,832	OPPONENTS * RECEIVING	283 1069 3.8 40 16 No. Yds Avg Long TD
12/18	Oakland		Ty. Williams	53 837 15.8 51t 6
12/24	at Cleveland		Benjamin	42 546 13.0 54 3
01/01	Kansas City		Gordon	41 419 10.2 35 2
MOMAL EXPON POWN	S.D.	Opp.	Inman	40 576 14.4 57t 3 34 327 9.6 19 5
TOTAL FIRST DOWN Rushing	S 264 71	246 71	Gates Henry	34 327 9.6 19 5 27 385 14.3 59 5
Passing	161	159	McCluster	7 36 5.1 10 0
Penalty	32	16	Allen	6 63 10.5 15 0
3rd Down: Made		60/153	Woodhead	6 35 5.8 12 1
3rd Down Pct. 4th Down: Made	43.5 /Att 2/6	39.2 9/14	Hillman LG D. Watt	4 43 10.8 32 0 3 67 22.3 53 0
4th Down Pct.	33.3	64.3	McGrath	2 25 12.5 13 0
POSSESSION AVG.	30:57	29:03	Whalen	2 22 11.0 12 0
TOTAL NET YARDS	4413	4321	Butler LG	2 11 5.5 6 0
Avg. Per Game	367.8	360.1	Butler TM	2 11 5.5 6 0
Total Plays Avg. Per Play	766 5.8	771 5.6	Farrow TEAM	1 4 4.0 4 0 266 3353 12.6 59 25
NET YARDS RUSHIN		1069	OPPONENTS	295 3405 11.5 64t 17
Avg. Per Game	101.3	89.1	* INTERCEPTIONS	No. Yds Avg Long TD
Total Rushes	311	283	Hayward	7 102 14.6 31 1
NET YARDS PASSIN		3252	Flowers	1 33 33.0 33t 1 1 25 25.0 25 0
Avg. Per Game Sacked/Yards L	266.4 ost 28/156	271.0 21/153	Lowery Phillips	$\begin{array}{cccccccccccccccccccccccccccccccccccc$
Gross Yards	3353	3405	Mager	1 8 8.0 8 0
Att./Completio		467/295	Mebane	1 5 5.0 5 0
Completion Pct		63.2	Perryman	1 1 1.0 1 0
Had Intercepte PUNTS/AVERAGE	d 14 45/45.2	15 47/46.9	McCoil Verrett	$\begin{array}{cccccccccccccccccccccccccccccccccccc$
NET PUNTING AVG.		47/42.1	TEAM	15 196 13.1 33t 2
PENALTIES/YARDS	75/562	103/724	OPPONENTS	14 298 21.3 60t 3
FUMBLES/BALL LOS		16/9	* PUNTING	No. Yds Avg Net TB In Lg B
TOUCHDOWNS Rushing	39 10	37 16	Kaser TEAM	45 2035 45.2 40.4 4 16 62 0 45 2035 45.2 40.4 4 16 62 0
Passing	25	17	OPPONENTS	47 2204 46.9 42.1 2 15 68 0
Returns	4	4	* PUNT RETURNS	Ret FC Yds Avg Long TD
* SCORE BY PERIO			Benjamin	9 0 59 6.6 18 0
TEAM	58 122 83 39 75 77		McCluster Burse	8 3 57 7.1 16 0 7 5 71 10.1 21 0
OPPONENTS * SCORING T	D-Ru-Pa-Rt K-PAT			24 8 187 7.8 21 0
			OPPONENTS	25 8 139 5.6 14 0
	2 10 2 0		* KICKOFF RETURNS	No. Yds Avg Long TD
-	6 0 6 0		McCluster	9 182 20.2 30 0
	5 0 5 0 5 0 5 0		Whalen Mager	4 56 14.0 25 0 3 63 21.0 23 0
-	3 0 3 0		Burse	2 47 23.5 26 0
Inman	3 0 3 0	0 18	Wiggins	1 0 0.0 0 0
	1 0 0 1		TEAM	19 348 18.3 30 0
-	1 0 0 1 1 1 0 0 1		OPPONENTS * FIELD GOALS	14 315 22.5 37 0 1-19 20-29 30-39 40-49 50+
-	1 0 0 1		Lambo	0/ 0 6/ 6 10/10 5/ 6 0/3
Woodhead	1 0 1 0		TEAM	0/ 0 6/ 6 10/10 5/ 6 0/3
		21/25 1 334		1/1 8/8 5/6 5/5 1/5
	7 16 17 4 33/33	20/25 0 319		4N) (25G) (42G, 34G, 27G) (30G, 47G)
2-Pt Conv: TM 0-	1, OPP 2-3	. 3.		.32G)(40G,37G,33G,42G)(45N)
	1, OPP 2-3 Bosa 5.5, Brown		(32G,23G,36G)(45G)	
2-Pt Conv: TM 0- SACKS: Ingram 6, Attaochu 2, Meba To. Williams 1,	1, OPP 2-3 Bosa 5.5, Brown ne 1, Perryman 1 Square 0.5, TM 2	, Reid 1, 1, OPP 28	(32G,23G,36G)(45G) OPP: (47G,33G)(54N 48G)(29G,56N,46G)(	(54N)(53N) 1)(38G,33G)()(20G,50N,26G,56G, 42G,27G,31G,58N)(28G,22G)()
2-Pt Conv: TM 0- SACKS: Ingram 6, Attaochu 2, Meba To. Williams 1, FUM/LOST: Rivers	1, OPP 2-3 Bosa 5.5, Brown ne 1, Perryman 1 Square 0.5, TM 2 6/3, Benjamin 5	, Reid 1, 1, OPP 28	(32G,23G,36G)(45G) OPP: (47G,33G)(54N 48G)(29G,56N,46G)( (27G)(19G,45G)(31N	(54N)(53N) 1)(38G,33G)()(20G,50N,26G,56G, 42G,27G,31G,58N)(28G,22G)()
2-Pt Conv: TM 0- SACKS: Ingram 6, Attaochu 2, Meba To. Williams 1, FUM/LOST: Rivers Gordon 2/2, Gate	1, OPP 2-3 Bosa 5.5, Brown ne 1, Perryman 1 Square 0.5, TM 2 6/3, Benjamin 5	, Reid 1, 1, OPP 28	(32G,23G,36G)(45G) OPP: (47G,33G)(54N 48G)(29G,56N,46G)( (27G)(19G,45G)(31N	(54N)(53N) 1)(38G,33G)()(20G,50N,26G,56G, 42G,27G,31G,58N)(28G,22G)()
2-Pt Conv: TM 0- SACKS: Ingram 6, Attaochu 2, Meba To. Williams 1, FUM/LOST: Rivers	1, OPP 2-3 Bosa 5.5, Brown ne 1, Perryman 1 Square 0.5, TM 2 6/3, Benjamin 5	, Reid 1, 1, OPP 28 /3, , Kaser 1/0,	(32G,23G,36G)(45G) OPP: (47G,33G)(54N 48G)(29G,56N,46G)( (27G)(19G,45G)(31N	(54N)(53N) 1)(38G,33G)()(20G,50N,26G,56G, 42G,27G,31G,58N)(28G,22G)()
2-Pt Conv: TM 0- SACKS: Ingram 6, Attaochu 2, Meba To. Williams 1, FUM/LOST: Rivers Gordon 2/2, Gate Wiggins 1/1	1, OPP 2-3 Bosa 5.5, Brown ne 1, Perryman 1 Square 0.5, TM 2 6/3, Benjamin 5 s 1/1, Henry 1/1 Att Cm	, Reid 1, 1, OPP 28 /3, , Kaser 1/0, p Yds Cmp% 666 3353 62.	(32G,23G,36G)(45G) OPP: (47G,33G)(54N 48G)(29G,56N,46G)( (27G)(19G,45G)(31N Yds/Att TD TD% I	(54N)(53N) N)(38G,33G)()(20G,50N,26G,56G, 42G,27G,31G,58N)(28G,22G)() J,27G,35G) Int Int% Long Sack/Lost Rating
2-Pt Conv: TM 0- SACKS: Ingram 6, Attaochu 2, Meba To. Williams 1, FUM/LOST: Rivers Gordon 2/2, Gate Wiggins 1/1 * PASSING Rivers Benjamin	1, OPP 2-3 Bosa 5.5, Brown ne 1, Perryman 1 Square 0.5, TM 2 6/3, Benjamin 5 s 1/1, Henry 1/1 Att Cm 425 2	, Reid 1, 1, OPP 28 /3, , Kaser 1/0, pp Yds Cmp% 666 3353 62. 0 0 0.	(32G,23G,36G)(45G) OPP: (47G,33G)(54N 48G)(29G,56N,46G)( (27G)(19G,45G)(31N  Yds/Att TD TD% I 6 7.89 25 5.9 1 0 0.00 0 0.0	(54N)(53N) (1)(38G,33G)()(20G,50N,26G,56G,42G,27G,31G,58N)(28G,22G)() (1)(1)(1)(1)(1)(1)(1)(1)(1)(1)(1)(1)(1)(
2-Pt Conv: TM 0-SACKS: Ingram 6, Attaochu 2, Meba To. Williams 1, FUM/LOST: Rivers Gordon 2/2, Gate Wiggins 1/1 * PASSING Rivers Benjamin Clemens	1, OPP 2-3 Bosa 5.5, Brown ne 1, Perryman 1 Square 0.5, TM 2 6/3, Benjamin 5 s 1/1, Henry 1/1 Att Cm 425 2	, Reid 1, 1, OPP 28 /3, , Kaser 1/0, pp Yds Cmp% 666 3353 62. 0 0 0. 0 0 0.	(32G,23G,36G)(45G) OPP: (47G,33G)(54N 48G)(29G,56N,46G)( (27G)(19G,45G)(31N  Yds/Att TD TD% I 6 7.89 25 5.9 1 0 0.00 0 0.0 0 0.00 0 0.0	(54N)(53N) (1)(38G,33G)()(20G,50N,26G,56G,42G,27G,31G,58N)(28G,22G)() (1)(2,27G,35G) (1)(2,27G,35G) (2)(2)(3)(4)(4)(4)(4)(4)(4)(4)(4)(4)(4)(4)(4)(4)
2-Pt Conv: TM 0- SACKS: Ingram 6, Attaochu 2, Meba To. Williams 1, FUM/LOST: Rivers Gordon 2/2, Gate Wiggins 1/1 * PASSING Rivers Benjamin	1, OPP 2-3 Bosa 5.5, Brown ne 1, Perryman 1 Square 0.5, TM 2 6/3, Benjamin 5 s 1/1, Henry 1/1  Att Cm 425 2 1 1 427 2	, Reid 1, 1, OPP 28 /3, , Kaser 1/0, pp Yds Cmp% 666 3353 62. 0 0 0.	(32G,23G,36G)(45G) OPP: (47G,33G)(54N 48G)(29G,56N,46G)( (27G)(19G,45G)(31N  Yds/Att TD TD% I 6 7.89 25 5.9 1 0 0.00 0 0.0 0 0.00 0 0.0 3 7.85 25 5.9 1	(54N)(53N) (1)(38G,33G)()(20G,50N,26G,56G,42G,27G,31G,58N)(28G,22G)() (1)(27G,35G) (1)(27G,35G) (2)(27G,35G) (3)(27G,35G) (4)(27G,35G) (5)(27G,35G) (6)(27G,35G) (7)(27G,35G) (8)(27G,35G) (9)(27G,35G) (1)(27G,35G) (1)(27G,35G) (1)(27G,35G) (1)(27G,35G) (2)(27G,35G) (3)(27G,35G) (4)(27G,35G) (4)(27G,35G) (5)(27G,35G) (6)(27G,35G) (7)(27G,35G) (7)(27G,35G) (8)(27G,35G) (9)(27G,35G) (1)(27G,35G)

# **2016 DEFENSIVE STATS**Provided by coaching staff

	i					Loacillig Sta			i			
Defensive Line	T	Α	TT	TFL	SK	Yards	PR	QB Hits	INT	FF	FR	PD
Corey Liuget	24	18	42	10			28	8			1	3
Brandon Mebane	19	16	35	4	1	10	15	6	1			
Joey Bosa	20	5	25	11	5.5	41.5	29	7		1		1
Tenny Palepoi	7	11	18	1			19	8			1	
Darius Philon	7	5	12	1			3	2				
Damion Square	2	9	11	2	0.5	3.5	4	1				
Caraun Reid	5	3	8	2	1	9	8	3			1	1
Ryan Carrethers							1	1				
Linebackers	Т	Α	TT	TFL	SK	Yards	PR	QB Hits	INT	FF	FR	PD
Denzel Perryman	40	21	61	4	1	3	2	2	1			1
Korey Toomer	35	24	59	6						3	1	1
Jatavis Brown	36	16	52	7	3	22	2	3		2	1	7
Melvin Ingram	34	15	49	7	6	35	33	19		2		3
Kyle Emanuel	19	15	34	5			7	4		1		1
Manti Te'o	11	10	21	2								
Tourek Williams	4	8	12	1	1	0	3					1
Joshua Perry	3	7	10	1								
Jerry Attaochu	5	3	8	2	2	19	9	7				
Nick Dzubnar	3	3	6				1	1				
Christopher Landrum	2	0	2				2	2				
Deon King	0	1	1									
Secondary	Т	Α	TT	TFL	SK	Yards	PR	QB Hits	INT	FF	FR	PD
Casey Hayward	41	8	49	2					7			18
Dwight Lowery	37	4	41						1	1	1	7
Adrian Phillips	22	12	34				1	1	1			2
Jahleel Addae	25	5	30	2								
Craig Mager	19	10	29	1					1		1	4
Brandon Flowers	24	4	28	6					1			5
Dexter McCoil	20	4	24						1			5
Jason Verrett	11	2	13						1			3
Steve Williams	10	1	11									3
Trevor Williams	6	2	8								1	3
Pierre Desir	3	0	3									2
Darrell Stuckey	3	0	3									
_												

# 2016 SPECIAL TEAMS STATS Provided by play-by-plays

	ı	ı	ı	ı	ı	1 1
Special Teams	Т	Α	TT	FF	FR	BL
Tourek Williams	7	1	8			
Joshua Perry	6	1	7	1		
Darrell Stuckey	5	2	7		1	
Jerry Attaochu	3	1	4			
Dexter McCoil	3	0	3			
Sean McGrath	2	1	3	1		
Jatavis Brown	1	2	3			
Kyle Emanuel	1	1	2			
Adrian Phillips	1	1	2			
Derek Watt	1	1	2			
Casey Hayward	1	0	1			
Craig Mager	1	0	1			
Denzel Perryman	1	0	1			
Korey Toomer	1	0	1			
Jason Verrett	1	0	1		1	
Steve Williams	1	0	1			

Nome		San Diego Chargers 2016 Numerical Roster – (as of Dec. 5, 2016)  REGULAR SEASON												
8   Deve leaser   P   6-2   205   20   20   20   20   20   20	No.	Name	Pos.							How Acq.				
10   Relatin Clemens	2	Josh Lambo	K	6-0	215	26	11/19/90	2	Texas A&M	FA-'15	12-0-0-0			
12   Trave Sengamin	8	Drew Kaser	P	6-2	206	23	2/11/93	R	Texas A&M	D6-'16	12-0-0-0			
15   Discrete Imman	10	Kellen Clemens	QB		220	33			Oregon	UFA (STL)-'14				
16   Popul Williams   Williams   Ge   65   228   31   23/39   29   Wington Grogon   EA-15   121-20   1		•								, ,				
17   Prilip Norm									•					
20   Depter MixColl   5   64   220   25   37/878   9   1   Tulida   77/45   12-2-00		'							•					
23   Derre MCColl     S		•												
24 Random Flowers		,								, ,				
26   Seep Hayward														
22   Merly Gardon   R8   5-9   219   23   37/793   R   Mouston   R7-12   September   12-100-02	25	Darrell Stuckey	S	5-11	212	29	6/16/87	7	•	• •	12-0-0-0			
12	26	Casey Hayward	СВ	5-11	192	27	9/9/89	5	Vanderbilt	UFA (GB)-'16	12-10-0-0			
12   Carly Mager	27	Kenneth Farrow	RB		219				Houston					
31   Article Phillips   5   5-11   210   24   37,88/92   2   Treas   Fa-14   10-5-02														
34   Derk Watt   Fig. 62   234   21   11/7/92   R   Wisconnian   De-15   12-2-0-0   37   Jahiel Addise   S   5-10   195   25   94/94]   5   8 an Diego State   Wisconnian   De-16   20-0-0   38   Trivors Reed   G   6-0   191   25   12-39/90   1   Auburn   FA-13   4-0-8   42   Trever Williams   G   6-0   191   25   12-39/90   1   Auburn   FA-13   4-0-9   43   Trever Williams   G   6-0   191   25   12-39/90   1   Auburn   FA-13   4-0-9   44   Trever Williams   G   6-1   29   29   29   29   29   29   29   2														
38   Samble Milman		•												
37 jahleel Addae S S - 10 jays 26 1/24/390 4 Central Michigan FA-13 4-4-08 38 Trovon Reed C G 60 191 25 1/24/3909 1 Auburn FA-16 2-0-00 42 Trevor Williams CB S-11 juli 23 9/15/93 R Penn State FA-16 3-0-00 43 Asante Clevelad TE 65 260 248 3/21/92 R Marmi WiN2-15 4-0-06 46 Christopher Landrum OLB 6-2 245 248 9/14/92 R Jacksonville State FA-16 1-0-0-01 51 Kyle Financel OLB 6-3 250 25 8/15/94 2 North Dakota State D-7-15 12-10-0-01 51 Kyle Financel OLB 6-3 250 25 8/15/94 2 North Dakota State D-7-15 12-10-0-01 51 Kyle Financel OLB 6-3 250 25 8/15/94 2 North Dakota State D-7-15 12-10-0-01 51 Kyle Financel OLB 6-2 25 27 14/18/8 D S South Carolina D-1/2 12-10-0-01 51 Kyle Financel OLB 6-2 25 27 14/18/8 D S South Carolina D-1/2 12-10-0-01 51 Kyle Financel OLB 6-2 25 27 14/18/8 D S South Carolina D-1/2 12-10-0-01 52 Jatavis Strown ILB 5-11 221 22 2/18/94 R Aron D-7-15 12-10-0-01 53 Jatavis Strown ILB 5-11 221 22 2/18/94 R Aron D-7-15 12-10-0-01 54 Mats Tuerk C 6-5 298 122 1/27/94 R Southern California D-1/2 12-10-0-01 54 Mats Tuerk C 6-5 298 122 1/27/94 R Southern California D-7-16 12-0-0-01 54 Mats Tuerk C 6-5 298 122 1/27/94 R Southern California D-7-16 12-0-0-01 54 Mats Tuerk C 6-5 298 122 1/27/94 R Southern California D-7-16 12-0-0-01 54 Mats Tuerk C 6-5 298 124 1/27/94 R Southern California D-7-16 12-0-0-01 54 Mats Tuerk C 6-5 298 124 1/27/94 R Southern California D-7-16 12-0-0-01 54 Mats Tuerk C 6-6 300 124 1/28/98 4 Alabama W I/KIC/14 7-3-0-0 54 Mats Tuerk C 6-6 5 300 124 1/28/98 5 Clemon F A-15 11-10-10 54 Mats Tuerk C 6-6 5 300 124 1/28/98 5 Clemon F A-15 11-10-10 55 Mats Human D-7-16 1-10-0-0-0 56 Mats Tuerk C 6-6 5 300 124 1/28/98 5 Clemon F A-15 11-10-10 57 Kyrnesk Burnell T 6-6 300 124 1/28/98 5 Clemon F A-15 11-10-10 58 Jackson Mats Tuerk C 6-6 5 300 124 1/28/98 5 Clemon F A-15 11-10-10 58 Jackson Mats Tuerk C 6-6 5 300 124 1/28/98 5 Clemon F A-15 11-10-10 59 Jackson Mats Tuerk C 6-6 5 300 124 1/28/98 5 Clemon F A-15 11-10-10 50 Kyrnesk Burnell T 6-6 300 124 1/28/98 5 Clemon F A-15 11-10-10 50 Kyrnesk Burne														
18									•	, ,				
42         Teveror Williams         CB         5-11         1911         23         9/15/93         R         Penn State         FA-16         64-0-6           46         Asarthe Cleenhalm         UR         65         24         3/21/92         R         Jacksonwille State         FA-16         10-0-0           46         Christopher Landrum         UR         6-12         247         23         95         8/18/94         28         Jacksonwille State         FA-10         12-0-0           51         Kyle Emanuel         UR         6-3         250         8/16/91         2         North Dakota State         D5-15         12-0-0           53         Joshua Perry         UR         6-4         253         22         4/26/94         R         Ohio State         D4-16         11-0-0-1           54         Melvin Ingram         UL         6-2         235         27         11/19/88         3         Idaho         FA-16         9-0-3           55         Marturel         UR         11.2         12.2         22         11/26/93         3         Idaho         FA-16         19-0-16         0-0-012           56         Corey Tomer         UR         25         25<									•					
64   Christopher Landrum   OLB   6-2   245   247   247   247   247   Milew Windt   LS   6-1   247	42	Trevor Williams	CB	5-11	191	23		R	Penn State	FA-'16	8-1-0-0			
47   Mike Windt	45	Asante Cleveland	TE	6-5	260	24	3/21/92	2	Miami	W (NE)-'15	4-0-0-6			
S1   Nyle Emanuel		•												
September   Sept														
53 b         Mekhin Ingram         OLB         6 - 23         22 b         47,679 m         R. Obio State         D4-15 m         11-20-10           56 Mekhin Ingram         OLB         6-2 235         27 b         12/19/88         3 lofabo         FA-16 m         39-6-00           57 Jatavis Brown         ILB         6-1 1         22 1/18/94         R         Akron         D5-16 m         89-0-00           58 Tourek Williams         OLB         6-1 262         25 5-998 m         22 2/18/94 m         R         Akron         D5-16 m         89-0-00           58 Tourek Williams         OLB         6-1 262         25 5-998 m         22 1/18/94 m         R         Southern California         D6-13         12-0-00           68 Matt Slauson         C.G         6-5 315 m         30 2/18/86 m         8 Nebraska         FA-16 m         12-0-00           71 Damion Square         DT 6-5 326 m         27 1/4/88 m         6 Louisians State         FA-15 m         11-10-01           72 Spencer Pulley         C.G         6-4 308 23 4/3/93 m         R Vanderbilt         FA-15 m         11-11-01           75 Chris Hariston         G.T         6-6 315 22 4/16/87 m         N Miami         UFA (DEPH)-15 m         12-12-00           76 King Dunhap		•												
54 Melvin Ingram         Ol.B. 6-2         247         27         A126/89         5         South Carolina         D1-12         121-0-0           57 Jatavis Brown         II.B. 5-11         221         22         21/8/84         R         Akron         D5-16         8-9-04           57 Jatavis Brown         II.B. 5-11         221         22         21/8/84         R         Akron         D5-16         8-9-04           62 Max Tuek         C. 6         6-5         288         22         1/27/94         R         Southern California         D3-16         0-0-0-12           12 Danion Square         DT         6-2         233         27         2/6/89         4         Alabama         W IKC'14         7-3-0-0           73 Den Briksdale         T         6-5         326         22         1/27/94         R         Southern California         W IKC'14         7-3-0-0           73 Sepencer Pulley         C.G. 6         6-4         308         23         4/3/33         R         4 vanderbit         FA-15         12-10-0           75 Chris Hairston         GT         6-6         330         27         4/26/89         5         Clemson         FA-15         11-3-10           77 Chris		•												
56 Korey Toomer		•												
Stave   Strown   ILB   5-11   221   22   27,18/94   R.   Akron   D5-16   S-50-46   S		-												
Sample   S		•												
68         Matt Slauson         C.G         6-5         315         30         2/18/86         8         Nebraska         F.A-16         12-20-0           12         Joann Suare         DT         6-5         326         27         1/6/89         4         Alabama         W(KC)*14         7-30-0           72         Joe Barksdale         T         6-5         326         27         1/4/89         6         Louisiana State         FA-15         11-11-0-1           73         Spencer Pulley         C-G         6-4         308         23         1/16/87         6         Mandit         LPC 00-0-0           75         Chris Hairston         G-T         6-6         310         27         4/26/89         5         Clemson         FA-15         11-3-1-0           76         D.J. Fluker         G-T         6-6         310         27         4/26/89         5         Clemson         FA-15         11-3-1-0           77         King Dunlap         T         6-6         310         24         3/11/92         C. Incinnati         FA-15         3-0-0           79         Kenny Wiggins         G-T         6-6         310         28         8/26/80         4									Florida International					
17	62	Max Tuerk	С	6-5	298	22	1/27/94	R	Southern California	D3-'16	0-0-0-12			
12   10 e Barksdale	68	Matt Slauson	C-G		315	30	2/18/86		Nebraska	FA-'16				
23   Spencer Pulley   C-G   6-4   308   23   4/3/93   R   Vandrehit   FA-'16   12-0-0-0		•								• •				
74 Orlando Franklin G 6 6-6 315 28 12/16/87 6 Mami UFA (DEN)*15 11:3-10-0 75 Chris Hairston G-T 6-6 330 27 4/26/89 5 Clemson FA*15 11:3-10-10-02 77 King Dunlap T 6-9 330 31 9/14/85 9 Aubum UFA (PHI)*13 10:10-02 78 Tyreek Bruwell T 6-6 310 24 3/11/92 2 Cincinnati FA*15 3-0-0-7 79 Kenny Wiggins G-T 6-6 314 28 8/8/88 3 Fresno State FA*15 3-0-0-7 79 Kenny Wiggins G-T 6-6 314 28 8/8/88 3 Fresno State FA*15 9-1-0-3 81 Geremy Davis WR 6-3 211 24 1/10/92 2 Connecticut FA*16 0-0-0-3 82 Sean McGrath TE 6-5 259 29 12/3/87 2 Henderson State FA*15 12-4-0-0 83 Jean McGrath TE 6-5 259 29 12/3/87 2 Henderson State FA*03 10-6-0-2 86 Hunter Henry TE 6-5 250 21 12/7/94 R Arkansas D2*16 11-9-0-1 88 Jeremy Butler WR 6-2 213 25 4/22/91 3 Tennesse-Martin W (NYI)*16 3-0-0-1 89 Isain Burse WR-KR 5-10 187 24 12/2/91 3 Tennesse-Martin W (NYI)*16 3-0-0-1 90 Ryan Carrethers NT 6-1 333 25 2/2/6/91 3 Arkansas State D5*14 1-0-0-4 91 Day Boas Darius Philon D E 6-1 300 26 3/18/90 6 Illinois D1*11 12-12-0-0 93 Darius Philon D E 6-1 300 26 3/18/90 6 Illinois D1*11 12-12-0-0 94 Corey Liuget DT 6-2 300 26 3/18/90 6 Illinois D1*11 12-12-0-0 95 Tenny Palepoi DT 6-2 300 26 3/18/90 6 Illinois D1*11 12-12-0-0 97 Ienny Palepoi DT 6-2 300 26 3/18/90 6 Illinois D1*11 12-12-0-0 98 Joey Bosa WR 6-2 207 30 7/22/86 9 Kentucky FA*15 0-0-0-0 13 Keenan Allen WR 6-2 211 24 4/27/92 4 California D3*13 1-10-0-0 14 Steve Johnson WR 6-2 207 30 7/22/86 9 Kentucky FA*15 0-0-0-0 13 Keenan Allen WR 6-2 211 24 4/27/92 4 California D3*13 1-10-0-0 14 Steve Johnson WR 6-2 207 30 7/22/86 9 Kentucky FA*15 0-0-0-0 15 Keenan Allen WR 6-2 211 24 4/27/92 4 California D3*13 1-10-0-0 16 Jean WR 6-2 211 24 4/27/92 4 California D3*13 1-10-0-0 17 Netro Johnson WR 6-2 207 30 7/22/86 9 Chadron State, Neb. UFA (NE)*13 2-1-0-0 18 Brandon Oliver RB 5-8 200 31 1/25/85 9 Chadron State, Neb. UFA (NE)*13 2-1-0-0 19 Brook Hekking Ole 6-3 250 25 10/16/91 2 Nevada FA*16 0-0-0-0 19 Jamir Carlis D1-6-4 25 26 3/14/90 R Sillinois FA*16 0-0-0-0 19 Jamir Carlis D1-6-6 3 252 23 1/17/93 3 Georgia Tech D2*14														
275   Chris Hairston   G-T   G-G   330   27   4/26/89   5   Clemson   FA-'15   11-3-10		•												
75   D.J. Fluker										, ,				
77   16   17   17   17   18   19   14   18   19   14   18   19   14   18   19   14   18   19   14   18   19   14   18   19   19   19   19   19   19   19														
Tyreek Burwell														
81         Geremy Davis         WR         6-3         211         24         1/10/92         2         Connecticut         FA-15         0-0-0-3           84         Sean McGrath         TE         6-5         259         29         12/3/87         2         Henderson State, Ark.         FA-15         12-4-0-0           85         Antonio Gates         TE         6-4         255         36         6/18/80         14         Kent State         FA-03         10-60-02           86         Hunter Henry         TE         6-5         250         21         12/7/94         R         Arkansas         02-16         11-90-01           88         Jeremy Butler         WR         6-2         230         21         12/8/91         3         Tennessee-Martin         W(NPJ)*16         3-0-0-1           90         Ryan Carrethers         NT         6-1         330         22         1/22/94         2         Arkansas State         05-14         10-0-0-0           93         Darius Philon         DE         6-1         330         22         1/22/94         2         Arkansas         DE-15         10-0-0-0           95         Tenny Palepoi         DT         6-1		• .								• •				
84         Sean McGrath         TE         6-5         259         29         12/3/87         2         Henderson State, Ark.         FA-'15         12-4-0-0           85         Antonio Gates         TE         6-4         255         36         6/18/80         14         Kent State         FA-'13         10-6-02           86         Hunter Henry         TE         6-5         250         21         12/7/94         R         Arkansas         D2-'16         11-90-1           88         Jeremy Butler         WR         6-2         213         25         4/22/91         3         Tennessee-Martin         W (NVI)'16         30-0-11           89         Isaiah Burse         WR-K8         5-10         187         24         12/89/1         2         Fresno State         FA-'15         50-1-1           90         Nan Carrethers         NT         6-1         330         25         2/26/91         3         Arkansas         D5-'14         1-0-0-4           93         Darius Philon         DE         6-1         300         26         3/18/90         6         Illios         D1-'11         10-2-0-2           95         Tenny Palepoi         DT         6-1         2	79	Kenny Wiggins	G-T	6-6	314	28	8/8/88	3	Fresno State	FA-'15	9-1-0-3			
85         Antonio Gates         TE         6-4         255         36         6/18/80         14         Kent State         FA-03         10-6-0-2           86         Hunter Henry         TE         6-5         250         21         12/7/94         R         Arkansas         D2-16         11-9-01           88         Jeremy Butler         WR         6-2         213         25         4/22/91         3         Tennessee-Martin         W(NVI)-'16         3-00-1           89         Isaiah Burse         WR-KR         5-10         187         24         11/8/91         2         Fresno State         FA-'15         5-0-1-1           90         Ryar Carrethers         NT         6-1         300         22         1/22/94         2         Arkansas State         D5-'15         10-0-04           93         Darius Philon         DT         6-1         300         22         1/12/94         2         Arkansas         D6-'15         10-2-0-2           94         Corey Liuget         DT         6-1         300         22         1/12/94         2         Arkansas         D6-'15         10-2-0-2           95         Tenny Palepoi         DT         6-1         300 <td>81</td> <td>Geremy Davis</td> <td>WR</td> <td>6-3</td> <td>211</td> <td>24</td> <td></td> <td>2</td> <td>Connecticut</td> <td>FA-'16</td> <td>0-0-0-3</td>	81	Geremy Davis	WR	6-3	211	24		2	Connecticut	FA-'16	0-0-0-3			
86         Hunter Henry         TE         6-5         250         21         12/P/94         R         Arkansas         D2-16         11-9-0-1           88         Jasiah Burse         WR-K         5-10         187         24         12/JR/91         2         Fresno State         FA-15         5-0-1-1           90         Ryan Carrethers         NT         6-1         330         25         2/26/91         3         Arkansas State         D5-14         1-0-0-4           93         Darius Philon         DE         6-1         300         22         1/22/94         2         Arkansas         D6-15         10-20-02           94         Corey Liuget         DT         6-1         298         25         1/21/90         3         Utah         FA-14         12-0-0-0           95         Tenny Palepoi         DT         6-1         298         25         12/19/90         3         Utah         FA-14         12-0-0-0           95         Joey Bosa         DE         6-5         280         21         7/11/95         R         Ohio State         D1-16         2-8-7         30         7/22/86         9         Kentucky         FA-15         0-0-0-0         13									·					
88         Jeremy Butler         WR         6-2         213         25         4/22/91         3         Tennessee-Martin         W (NV)/16         3-0-1-1           89         Isaiah Burse         WR-KR         5-10         187         24         1/28/91         2         Fresno State         FA-15         5-0-1-1           90         Ryan Carrethers         NT         6-1         300         22         1/22/94         2         Arkansas State         D5-15         10-2-0-2           94         Corey Liuget         DT         6-2         300         26         3/18/90         6         Illinois         D1-11         12-12-0-0           95         Tenny Palepoi         DT         6-1         298         25         12/19/90         3         Utah         FA-14         12-0-0-0           99         Joey Bosa         DE         6-5         280         21         7/11/95         R         Ohio State         D1-16         8-7-0-3           ***********************************														
89         Isalah Burse         WR-KR         5-10         187         24         12/8/91         2         Fresno State         FA-'15         5-0-1-1           90         Ryan Carrethers         NT         6-1         333         25         2/26/91         3         Arkansas         D6-'15         10-0-0-0           93         Darius Philon         DE         6-1         300         26         3/18/90         6         Illinois         D1-'11         12-12-0-0           94         Corey Liuget         DT         6-2         300         26         3/18/90         6         Illinois         D1-'11         12-12-0-0           95         Tenny Palepoi         DT         6-1         298         25         12/19/90         3         Utah         FA-'14         12-0-0-0           99         Joey Bosa         DE         6-5         280         21         7/11/95         R         Ohio State         D1-'16         8-7-0-3           Reserve-Injured         ***         ***         ***         ***         ***         1         ***         ***         ***         ***         ***         ***         ***         ***         ***         ***		· ·												
90         Ryan Carrethers         NT         6-1         333         25         2/26/91         3         Arkansas State         D5-'14         1-0-04           93         Darius Philon         DE         6-1         300         22         1/22/94         2         Arkansas         D6-'15         10-2-0-2           94         Corey Liuget         DT         6-1         298         25         12/19/90         3         Utah         FA-'14         12-0-0-0           99         Joey Bosa         DE         6-5         280         21         7/11/95         R         Ohio State         D1-'16         8-7-0-3           Reserve Injured           Reserve Injured           11         Stevia Johnson         WR         6-2         207         30         7/22/86         9         Kentucky         FA-'15         0-0-0-0           13         Keenan Allen         WR         6-2         211         24         4/27/92         4         California         D3-'13         1-1-0-0           21         Jason Verrett         CB         5-10         188         25         6/18/91         3         Texas Christian         D1-'16         0-0-0-0														
93 Darius Philon  DE 6-1 300 22 1/22/94 2 Arkansas  D6-15 10-2-0-2  94 Corey Liuget  DT 6-2 300 26 3/18/90 6 Illinois  D1-11 12-12-0-0  95 Tenny Palepoi  DT 6-1 298 25 12/19/90 3 Utah  FA-14 12-0-0-0  99 Joey Bosa  DE 6-5 280 21 7/11/95 8 Ohio State  D1-16 8-7-0-3  **Played in five games with Minnesotra prior to joining Chargers  **Reservinjured  11 Stevie Johnson  WR 6-2 207 30 7/22/86 9 Kentucky  FA-15 0-0-0-0  13 Keenan Allen  WR 6-2 211 24 4/27/92 4 California  D3-13 1-1-0-0  33 Dexter McCluster*  RB-KR 5-8 170 28 8/25/88 7 Mississippi  FA-16 6-0-0-0  39 Danny Woodhead  RB 5-8 200 31 1/25/85 9 Chadron State, Neb.  UFA (NE)-13 2-1-0-0  43 Branden Oliver  RB 5-8 208 25 5/7/91 3 Buffalo  FA-14 0-0-0-0  48 Nick Dzubnar  ILB 6-1 240 25 8/15/91 2 Cal Poly-San Luis Obispo  FA-15 0-0-0-0  59 Brock Hekking  OLB 6-3 250 25 10/6/91 2 Nevada  FA-15 0-0-0-0  81 Javontee Herndon  WR-KR 6-0 194 24 6/29/92 2 Arkansas  FA-16 0-0-0-0  70 Tyler Johnstone  T 6-5 301 24 9/29/92 R Oregon  FA-16 0-0-0-0  81 Javontee Herndon  WR-KR 6-0 194 24 6/29/92 2 Arkansas  FA-16 0-0-0-0  91 Caraun Reid  DT 6-4 275 26 3/14/90 R Stillmain College, Ala.  FA-16 0-0-0-0  92 Brandon Mebane  NT 6-1 311 31 1/15/85 10 California  UFA (KB-)-13 0-0-0-0  93 Jerny Attaochu  W (DET)-16 0-0-0-0  94 Branden NEbane  NT 6-1 311 31 1/15/85 10 California  UFA (SEA)-116 0-0-0-0  95 Brandon Mebane  NT 6-1 311 31 1/15/85 10 California  UFA (SEA)-116 0-0-0-0  96 Brandon Mebane  NT 6-1 311 31 1/15/85 10 California  UFA (SEA)-116 0-0-0-0  97 Jerry Attaochu  NG (SEA)-114 8-1-0-0-0  98 Brandon Mebane  NT 6-1 311 31 1/15/85 10 California  UFA (SEA)-114 8-1-0-0-0  99 Brandon Mebane  NT 6-1 311 31 1/15/85 10 California  UFA (SEA)-114 8-1-0-0-0-0  99 Brandon Mebane  NT 6-1 311 31 1/15/85 10 California  UFA (SEA)-114 8-1-0-0-0-0-0-0-0-0-0-0-0-0-0-0-0-0-0-0-														
94         Corey Liuget         DT         6-2         300         26         3/18/90         6         Illinois         D1-'11         12-12-0-0           95         Tenny Palepoi         DT         6-1         298         25         12/19/90         3         Utah         FA-'14         12-0-0-0           *Played in five games with Minnesota prior to jointy         6-5         280         21         7/11/95         R         Ohio State         D1-'16         8-7-03           *Played in five games with Minnesota prior to jointy         Charles         7/11/95         R         Ohio State         D1-'16         8-7-03           *Played in five games with Minnesota prior to jointy         Charles         20         7/11/95         R         Ohio State         D1-'16         8-7-03           **Played in five games with Minnesota prior to jointy         Charles         20         20         30         7/22/86         9         Kentucky         FA-'15         0-0-0-0           **Played in five games with Minnesota prior to jointy         20         211         24         4/27/92         4         California         30         24         96/14         21         22         13         24         172-19         24		•												
99 Joey Bosa         DE 6-5 280         21 7/11/95         R Ohio State         Ohio State         D1-'16         8-7-0-3           *Played in five games with Minnesota prior to joining Chargers           Reserve-Injured           11         Stevie Johnson         WR 6-2 207 30 7/22/86 9 Kentucky         FA-'15 0-0-0-0           13         Keenan Allen         WR 6-2 211 24 4/27/92 4 California D1-'14         0-3-'13           22         Jason Verrett         CB 5-10 188 25 6/18/91 3 Texas Christian D1-'14         0-1-'16           33         Dexter McCluster*         RB-KR 5-8 170 28 8/25/88 7 Mississippi FA-'16         6-0-0-0           39         Danny Woodhead         RB 5-8 200 31 1/25/85 9 Chadron State, Neb.         UFA (NE)-'13         2-1-0-0           43         Branden Oliver         RB 5-8 208 25 5/7/91 3 Buffalo FA-'14         FA-'14         0-0-0-0           48         Nick Dzubnar         ILB 6-1 240 25 8/15/91 2 Cal Poly-San Luis Obispo FA-'15         4-0-0-1           59         Brock Hekking         OLB 6-3 250 25 10/6/91 2 Nevada FA-'15         0-0-0-0           63         Donavon Clark         G 6-4 315 24 11/12/92 R Michigan State         D7-'16         0-0-0-0           81         Javontee Herndon         WR-KR 6-0 194 24 6/29/92 2 Arkansas         FA-'14         0-0-0-0<		Corey Liuget	DT	6-2										
*Played in five games with Minnesota prior to joining Chargers           Reserve-Injured           11         Stevie Johnson         WR         6-2         207         30         7/22/86         9         Kentucky         FA-15         0-0-0-0           13         Keenan Allen         WR         6-2         211         24         4/27/92         4         California         D3-13         1-1-0-0           22         Jason Verrett         CB         5-10         188         25         6/18/91         3         Texas Christian         D1-14         4-4-0-0           33         Dexter McCluster*         RB-KR         5-8         170         28         8/25/88         7         Mississippi         FA-16         6-0-0-0           39         Danny Woodhead         RB         5-8         200         31         1/25/85         9         Chadron State, Neb.         UFA (NE)-'13         2-1-0-0           43         Branden Oliver         RB         5-8         208         25         5/7/91         3         Buffalo         FA-14         0-0-0-0           48         Nick Dzubnar         ILB         6-1         240         25         8/15/91         2         Cal Poly-San	95	Tenny Palepoi	DT	6-1	298	25	12/19/90	3	Utah	FA-'14	12-0-0-0			
Reserve-Injured           11         Stevie Johnson         WR         6-2         207         30         7/22/86         9         Kentucky         FA-′15         0-0-0-0           13         Keenan Allen         WR         6-2         211         24         4/27/92         4         California         D3-′13         1-1-0-0           13         Keenan Allen         WR         6-2         211         24         4/27/92         4         California         D3-′13         1-1-0-0           13         Jexner McCluster*         RB-KR         5-8         170         28         8/25/88         7         Mississippi         FA-′16         6-0-0-0           39         Danny Woodhead         RB         5-8         200         31         1/25/85         9         Chadron State, Neb.         UFA (NE)-′13         2-1-0-0           43         Branden Oliver         RB         5-8         200         31         1/25/85         9         Chadron State, Neb.         UFA (NE)-′13         2-1-0-0           43         Branden Oliver         RB         5-8         200         31         1/25/85         9         Chadron State, Neb.         UFA (NE)-′13         2-1-0-0	99	Joey Bosa	DE	6-5	280	21	7/11/95	R	Ohio State	D1-'16	8-7-0-3			
11         Stevie Johnson         WR         6-2         207         30         7/22/86         9         Kentucky         FA-'15         0-0-0-0           13         Keenan Allen         WR         6-2         211         24         4/27/92         4         California         D3-'13         1-1-0-0           22         Jason Verrett         CB         5-10         188         25         6/18/91         3         Texas Christian         D1-'14         4-4-0-0           33         Dexter McCluster*         RB-KR         5-8         170         28         8/25/88         7         Mississippi         FA-'16         6-0-0-0           39         Danny Woodhead         RB         5-8         200         31         1/25/85         9         Chadron State, Neb.         UFA (NE)-'13         2-1-0-0           43         Branden Oliver         RB         5-8         208         25         5/7/91         3         Buffalo         FA-'14         0-0-0-0           48         Nick Dzubnar         ILB         6-1         240         25         8/15/91         2         Cal Poly-San Luis Obispo         FA-'15         4-0-0-1           50         Manti Te'o         ILB         6-1<	*Playe	ed in five games with Minnes	sota prior to jo	ining Ch	nargers									
11         Stevie Johnson         WR         6-2         207         30         7/22/86         9         Kentucky         FA-'15         0-0-0-0           13         Keenan Allen         WR         6-2         211         24         4/27/92         4         California         D3-'13         1-1-0-0           22         Jason Verrett         CB         5-10         188         25         6/18/91         3         Texas Christian         D1-'14         4-4-0-0           33         Dexter McCluster*         RB-KR         5-8         170         28         8/25/88         7         Mississippi         FA-'16         6-0-0-0           39         Danny Woodhead         RB         5-8         200         31         1/25/85         9         Chadron State, Neb.         UFA (NE)-'13         2-1-0-0           43         Branden Oliver         RB         5-8         208         25         5/7/91         3         Buffalo         FA-'14         0-0-0-0           48         Nick Dzubnar         ILB         6-1         240         25         8/15/91         2         Cal Poly-San Luis Obispo         FA-'15         4-0-0-1           50         Manti Te'o         ILB         6-1<	_													
13         Keenan Allen         WR         6-2         211         24         4/27/92         4         California         D3-'13         1-1-0-0           22         Jason Verrett         CB         5-10         188         25         6/18/91         3         Texas Christian         D1-'14         4-4-0-0           33         Dexter McCluster*         RB-KR         5-8         170         28         8/25/88         7         Mississippi         FA-'16         6-0-0-0           39         Danny Woodhead         RB         5-8         200         31         1/25/85         9         Chadron State, Neb.         UFA (NE)-'13         2-1-0-0           43         Branden Oliver         RB         5-8         208         25         5/7/91         3         Buffalo         FA-'14         0-0-0-0           48         Nick Dzubnar         ILB         6-1         240         25         8/15/91         2         Cal Poly-San Luis Obispo         FA-'15         4-0-0-1           50         Manti Te'o         ILB         6-1         241         25         1/26/91         4         Notre Dame         D2-'13         3-3-0-0           59         Brock Hekking         OLB         6-			\A/D	6.2	207	20	7/22/06	0	Kontucky	ΓΛ '1 <b>Γ</b>	0.0.0.0			
22         Jason Verrett         CB         5-10         188         25         6/18/91         3         Texas Christian         D1-'14         4-4-0-0           33         Dexter McCluster*         RB-KR         5-8         170         28         8/25/88         7         Mississippi         FA-'16         6-0-0-0           39         Danny Woodhead         RB         5-8         200         31         1/25/85         9         Chadron State, Neb.         UFA (NE)-'13         2-1-0-0           43         Branden Oliver         RB         5-8         208         25         5/7/91         3         Buffalo         FA-'14         0-0-0-0           48         Nick Dzubnar         ILB         6-1         240         25         8/15/91         2         Cal Poly-San Luis Obispo         FA-'15         4-0-0-1           50         Manti Te'o         ILB         6-1         241         25         1/26/91         4         Notre Dame         D2-'13         3-3-0-0           59         Brock Hekking         OLB         6-3         250         25         10/6/91         2         Nevada         FA-'15         0-0-0-0           70         Tyler Johnstone         T         6-5<									•					
33         Dexter McCluster*         RB-KR         5-8         170         28         8/25/88         7         Mississippi         FA-'16         6-0-0-0           39         Danny Woodhead         RB         5-8         200         31         1/25/85         9         Chadron State, Neb.         UFA (NE)-'13         2-1-0-0           43         Branden Oliver         RB         5-8         208         25         5/7/91         3         Buffalo         FA-'14         0-0-0-0           48         Nick Dzubnar         ILB         6-1         240         25         8/15/91         2         Cal Poly-San Luis Obispo         FA-'15         4-0-0-1           50         Manti Te'o         ILB         6-1         241         25         1/26/91         4         Notre Dame         D2-'13         3-3-0-0           59         Brock Hekking         OLB         6-3         250         25         10/6/91         2         Nevada         FA-'15         0-0-0-0           63         Donavon Clark         G         6-4         315         24         11/12/92         R         Michigan State         D7-'16         0-0-0-0           7         Tyler Johnstone         T         6-5 <td></td> <td></td> <td></td> <td></td> <td></td> <td></td> <td></td> <td></td> <td></td> <td></td> <td></td>														
39         Danny Woodhead         RB         5-8         200         31         1/25/85         9         Chadron State, Neb.         UFA (NE)-'13         2-1-0-0           43         Branden Oliver         RB         5-8         208         25         5/7/91         3         Buffalo         FA-'14         0-0-0-0           48         Nick Dzubnar         ILB         6-1         240         25         8/15/91         2         Cal Poly-San Luis Obispo         FA-'15         4-0-0-1           50         Manti Te'o         ILB         6-1         241         25         1/26/91         4         Notre Dame         D2-'13         3-3-0-0           59         Brock Hekking         OLB         6-3         250         25         10/6/91         2         Nevada         FA-'15         0-0-0-0           63         Donavon Clark         G         6-4         315         24         11/12/92         R         Michigan State         D7-'16         0-0-0-0           7         Tyler Johnstone         T         6-5         301         24         9/29/92         R         Oregon         FA-'16         0-0-0-0           81         Javontee Herndon         WR-KR         6-0														
43         Branden Oliver         RB         5-8         208         25         5/7/91         3         Buffalo         FA-'14         0-0-0-0           48         Nick Dzubnar         ILB         6-1         240         25         8/15/91         2         Cal Poly-San Luis Obispo         FA-'15         4-0-0-1           50         Manti Te'o         ILB         6-1         241         25         1/26/91         4         Notre Dame         D2-'13         3-3-0-0           59         Brock Hekking         OLB         6-3         250         25         10/6/91         2         Nevada         FA-'15         0-0-0-0           63         Donavon Clark         G         6-4         315         24         11/12/92         R         Michigan State         D7-'16         0-0-0-0           70         Tyler Johnstone         T         6-5         301         24         9/29/92         R         Oregon         FA-'16         0-0-0-0           81         Javontee Herndon         WR-KR         6-0         194         24         6/29/92         2         Arkansas         FA-'14         0-0-0-0           87         Jeff Cumberland         TE         6-4         260 <td></td> <td></td> <td></td> <td></td> <td></td> <td></td> <td></td> <td></td> <td>• • • • • • • • • • • • • • • • • • • •</td> <td></td> <td></td>									• • • • • • • • • • • • • • • • • • • •					
50         Manti Te'o         ILB         6-1         241         25         1/26/91         4         Notre Dame         D2-'13         3-3-0-0           59         Brock Hekking         OLB         6-3         250         25         10/6/91         2         Nevada         FA-'15         0-0-0-0           63         Donavon Clark         G         6-4         315         24         11/12/92         R         Michigan State         D7-'16         0-0-0-0           70         Tyler Johnstone         T         6-5         301         24         9/29/92         R         Oregon         FA-'16         0-0-0-0           81         Javontee Herndon         WR-KR         6-0         194         24         6/29/92         2         Arkansas         FA-'14         0-0-0-0           87         Jeff Cumberland         TE         6-4         260         29         5/2/87         7         Illinois         FA-'16         0-0-0-0           91         Zamir Carlis         DT         6-4         275         26         3/14/90         R         Stillman College, Ala.         FA-'16         0-0-0-0           91         Caraun Reid         DT         6-2         298	43	Branden Oliver	RB	5-8	208	25	5/7/91	3	Buffalo	FA-'14	0-0-0-0			
59         Brock Hekking         OLB         6-3         250         25         10/6/91         2         Nevada         FA-'15         0-0-0-0           63         Donavon Clark         G         6-4         315         24         11/12/92         R         Michigan State         D7-'16         0-0-0-0           70         Tyler Johnstone         T         6-5         301         24         9/29/92         R         Oregon         FA-'16         0-0-0-0           81         Javontee Herndon         WR-KR         6-0         194         24         6/29/92         2         Arkansas         FA-'14         0-0-0-0           87         Jeff Cumberland         TE         6-4         260         29         5/2/87         7         Illinois         FA-'16         0-0-0-0           91         Zamir Carlis         DT         6-4         275         26         3/14/90         R         Stillman College, Ala.         FA-'16         0-0-0-0           91         Caraun Reid         DT         6-2         298         25         11/23/91         3         Princeton         W (DET)-'16         7-0-0-0           92         Brandon Mebane         NT         6-1         311<	48	Nick Dzubnar	ILB	6-1	240	25	8/15/91	2	Cal Poly-San Luis Obispo	FA-'15	4-0-0-1			
63         Donavon Clark         G         6-4         315         24         11/12/92         R         Michigan State         D7-'16         0-0-0-0           70         Tyler Johnstone         T         6-5         301         24         9/29/92         R         Oregon         FA-'16         0-0-0-0           81         Javontee Herndon         WR-KR         6-0         194         24         6/29/92         2         Arkansas         FA-'14         0-0-0-0           87         Jeff Cumberland         TE         6-4         260         29         5/2/87         7         Illinois         FA-'16         0-0-0-0           91         Zamir Carlis         DT         6-4         275         26         3/14/90         R         Stillman College, Ala.         FA-'16         0-0-0-0           91         Caraun Reid         DT         6-2         298         25         11/23/91         3         Princeton         W (DET)-'16         7-0-0-0           92         Brandon Mebane         NT         6-1         311         31         1/15/85         10         California         UFA (SEA)-'16         10-10-0-0           97         Jerry Attaochu         OLB         6-3	50	Manti Te'o	ILB		241	25	1/26/91	4	Notre Dame	D2-'13				
70         Tyler Johnstone         T         6-5         301         24         9/29/92         R         Oregon         FA-'16         0-0-0-0           81         Javontee Herndon         WR-KR         6-0         194         24         6/29/92         2         Arkansas         FA-'14         0-0-0-0           87         Jeff Cumberland         TE         6-4         260         29         5/2/87         7         Illinois         FA-'16         0-0-0-0           91         Zamir Carlis         DT         6-4         275         26         3/14/90         R         Stillman College, Ala.         FA-'16         0-0-0-0           91         Caraun Reid         DT         6-2         298         25         11/23/91         3         Princeton         W (DET)-'16         7-0-0-0           92         Brandon Mebane         NT         6-1         311         31         1/15/85         10         California         UFA (SEA)-'16         10-10-0-0           97         Jerry Attaochu         OLB         6-3         252         23         1/17/93         3         Georgia Tech         D2-'14         8-1-0-3           98         Sean Lissemore         NT         6-3		•												
81         Javontee Herndon         WR-KR         6-0         194         24         6/29/92         2         Arkansas         FA-'14         0-0-0-0           87         Jeff Cumberland         TE         6-4         260         29         5/2/87         7         Illinois         FA-'16         0-0-0-0           91         Zamir Carlis         DT         6-4         275         26         3/14/90         R         Stillman College, Ala.         FA-'16         0-0-0-0           91         Caraun Reid         DT         6-2         298         25         11/23/91         3         Princeton         W (DET)-'16         7-0-0-0           92         Brandon Mebane         NT         6-1         311         31         1/15/85         10         California         UFA (SEA)-'16         10-10-0-0           97         Jerry Attaochu         OLB         6-3         252         23         1/17/93         3         Georgia Tech         D2-'14         8-1-0-3           98         Sean Lissemore         NT         6-3         303         29         9/11/87         7         William & Mary, Va.         T (DAL)-'13         0-0-0-0									-					
87         Jeff Cumberland         TE         6-4         260         29         5/2/87         7         Illinois         FA-'16         0-0-0-0           91         Zamir Carlis         DT         6-4         275         26         3/14/90         R         Stillman College, Ala.         FA-'16         0-0-0-0           91         Caraun Reid         DT         6-2         298         25         11/23/91         3         Princeton         W (DET)-'16         7-0-0-0           92         Brandon Mebane         NT         6-1         311         31         1/15/85         10         California         UFA (SEA)-'16         10-10-0-0           97         Jerry Attaochu         OLB         6-3         252         23         1/17/93         3         Georgia Tech         D2-'14         8-1-0-3           98         Sean Lissemore         NT         6-3         303         29         9/11/87         7         William & Mary, Va.         T (DAL)-'13         0-0-0-0		•							•					
91         Zamir Carlis         DT         6-4         275         26         3/14/90         R         Stillman College, Ala.         FA-'16         0-0-0-0           91         Caraun Reid         DT         6-2         298         25         11/23/91         3         Princeton         W (DET)-'16         7-0-0-0           92         Brandon Mebane         NT         6-1         311         31         1/15/85         10         California         UFA (SEA)-'16         10-10-0-0           97         Jerry Attaochu         OLB         6-3         252         23         1/17/93         3         Georgia Tech         D2-'14         8-1-0-3           98         Sean Lissemore         NT         6-3         303         29         9/11/87         7         William & Mary, Va.         T (DAL)-'13         0-0-0-0														
91         Caraun Reid         DT         6-2         298         25         11/23/91         3         Princeton         W (DET)-'16         7-0-0-0           92         Brandon Mebane         NT         6-1         311         31         1/15/85         10         California         UFA (SEA)-'16         10-10-0-0           97         Jerry Attaochu         OLB         6-3         252         23         1/17/93         3         Georgia Tech         D2-'14         8-1-0-3           98         Sean Lissemore         NT         6-3         303         29         9/11/87         7         William & Mary, Va.         T (DAL)-'13         0-0-0-0														
92         Brandon Mebane         NT         6-1         311         31         1/15/85         10         California         UFA (SEA)-'16         10-10-0-0           97         Jerry Attaochu         OLB         6-3         252         23         1/17/93         3         Georgia Tech         D2-'14         8-1-0-3           98         Sean Lissemore         NT         6-3         303         29         9/11/87         7         William & Mary, Va.         T (DAL)-'13         0-0-0-0														
97       Jerry Attaochu       OLB       6-3       252       23       1/17/93       3       Georgia Tech       D2-'14       8-1-0-3         98       Sean Lissemore       NT       6-3       303       29       9/11/87       7       William & Mary, Va.       T (DAL)-'13       0-0-0-0														
			OLB	6-3										
* Non-Football Injury	98		NT	6-3	303	29	9/11/87	7	William & Mary, Va.	T (DAL)-'13	0-0-0-0			
		<sup>↑</sup> Non-Football Injury												

San Diego Chargers 2016 Alpha Roster – (as of Dec. 5, 2016)

		_					2016 Alpha Roster – (as of Dec		
No.	Name	Pos.	Ht.	Wt.	Age	Exp.	College	High School	Hometown
37	Addae, Jahleel	S	5-10	195	26	4	Central Michigan	Riverview	Valrico, Fla.
72	Barksdale, Joe	Т	6-5	326	27	6	Louisiana State	Cass Tech	Detroit, Mich.
12	Benjamin, Travis	WR-KR	5-10	175	26	5	Miami	Glades Central	Belle Glade, Fla.
99	Bosa, Joey	DE	6-5	280	21	R	Ohio State	St. Thomas Aguinas	Ft. Lauderdale, Fla.
57	Brown, Jatavis	ILB	5-11	221	22	R	Akron	Glades Central	Belle Glade, Fla.
	· ·								
89	Burse, Isaiah	WR-KR	5-10	187	24	2	Fresno State	Modesto Christian	Modesto, Calif.
78	Burwell, Tyreek	Т	6-6	310	24	2	Cincinnati	Whitman	Huntington Station, N.Y.
88	Butler, Jeremy	WR	6-2	213	25	3	Tennessee-Martin	Booker	Sarasota, Fla.
90	Carrethers, Ryan	NT	6-1	333	25	3	Arkansas State	Brentwood Academy	Nashville, Tenn.
10	Clemens, Kellen	QB	6-2	220	33	11	Oregon	Burns	Burns, Ore.
	•		6-5				•		Sacramento, Calif.
45	Cleveland, Asante	TE		260	24	2	Miami	Christian Brothers	•
81	Davis, Geremy	WR	6-3	211	24	2	Connecticut	Norcross	Lawrenceville, Ga.
77	Dunlap, King	Т	6-9	330	31	9	Auburn	Brentwood Academy	Nashville, Tenn.
51	Emanuel, Kyle	OLB	6-3	250	25	2	North Dakota State	Schuyler Central	Schuyler, Neb.
27	Farrow, Kenneth	RB	5-9	219	23	R	Houston	L.D. Bell	Hurst, Tex.
24	Flowers, Brandon	СВ	5-9	187	30	9	Virginia Tech	Atlantic	Delray Beach, Fla.
76	<u>-</u>	G-T	6-5	339	25	4	Alabama		-
	Fluker, D.J.							Foley	Foley, Ala.
74	Franklin, Orlando	G	6-6	315	28	6	Miami	Atlantic	Delray Beach, Fla.
85	Gates, Antonio	TE	6-4	255	36	14	Kent State	Central	Detroit, Mich.
28	Gordon, Melvin	RB	6-1	215	23	2	Wisconsin	Bradford	Kenosha, Wis.
75	Hairston, Chris	G-T	6-6	330	27	5	Clemson	Carver	Winston-Salem, N.C.
26	Hayward, Casey	СВ	5-11	192	27	5	Vanderbilt	Perry	Perry, Ga.
							Arkansas	•	-
86	Henry, Hunter	TE	6-5	250	21	R		Pulaski Academy	Little Rock, Ark.
36	Hillman, Ronnie	RB	5-10	195	25	5	San Diego State	La Habra	La Habra, Calif.
54	Ingram, Melvin	OLB	6-2	247	27	5	South Carolina	Richmond County	Rockingham, N.C.
15	Inman, Dontrelle	WR	6-3	205	27	3	Virginia	Batesburg-Leesville	Batesburg, S.C.
8	Kaser, Drew	Р	6-2	206	23	R	Texas A&M	Walsh Jesuit	Stow, Ohio
2	Lambo, Josh	K	6-0	215	26	2	Texas A&M	Middleton	Middleton, Wis.
	•								
46	Landrum, Christopher	OLB	6-2	245	24	R	Jacksonville State	Sweet Water	Sweet Water, Ala.
94	Liuget, Corey	DT	6-2	300	26	6	Illinois	Hialeah	Miami, Fla.
20	Lowery, Dwight	S	5-11	212	30	9	San Jose State	Soquel	Soquel, Calif.
29	Mager, Craig	СВ	5-11	200	24	2	Texas State	Luling	Luling, Tex.
23	McCoil, Dexter	S	6-4	220	25	1	Tulsa	Lutcher	Lutcher, La.
84	McGrath, Sean	TE	6-5	259	29	2	Henderson State, Ark.	Carmel Catholic	Mundelein, III.
	•						•		-
95	Palepoi, Tenny	DT	6-1	298	25	3	Utah	Skyline	Salt Lake City, UT
53	Perry, Joshua	ILB	6-4	253	22	R	Ohio State	Olentangy	Lewis Center, Ohio
52	Perryman, Denzel	ILB	5-11	240	24	2	Miami	Coral Gables	Coral Gables, Fla.
31	Phillips, Adrian	S	5-11	210	24	2	Texas	Garland	Garland, Tex.
93	Philon, Darius	DE	6-1	300	22	2	Arkansas	Vigor	Mobile, Ala.
73	•	C-G	6-4		23	R	Vanderbilt	Evangelical Christian	
	Pulley, Spencer			308				•	Cordova, Tenn.
38	Reed, Trovon	СВ	6-0	191	25	1	Auburn	Thibodaux	Thibodaux, La.
17	Rivers, Philip	QB	6-5	228	34	13	North Carolina State	Athens	Decatur, Ala.
68	Slauson, Matt	C-G	6-5	315	30	8	Nebraska	Air Force Prep	Colorado Springs, Colo.
71	Square, Damion	DT	6-2	293	27	4	Alabama	Yates	Houston, Tex.
25	Stuckey, Darrell	S	5-11	212	29	7	Kansas	Washington	Kansas City, Kan.
		ILB						•	•
	Toomer, Korey		6-2	235	27	3	Idaho	Shadow Ridge	Las Vegas, Nev.
62	Tuerk, Max	С	6-5	298	22	R	Southern California	Santa Margarita	Rancho Santa Margarita, Calif.
34	Watt, Derek	FB	6-2	234	24	R	Wisconsin	Pewaukee	Pewaukee, Wis.
79	Wiggins, Kenny	G-T	6-6	314	28	3	Fresno State	Elk Grove	Elk Grove, Calif.
58	Williams, Tourek	OLB	6-4	262	25	4	Florida International	Norland	Miami, Fla.
42	Williams, Trevor	СВ	5-11	191	23	R	Penn State	Calvert Hall College	Baltimore, Md.
	Williams, Tyrell						Western Oregon	_	
16	, ,	WR	6-4	205	24	2	· ·	Cascade	Salem, Ore.
47	Windt, Mike	LS	6-1	237	30	7	Cincinnati	Elder	Cincinnati, Ohio
Reserv	<u>re-Injured</u>								
13	Allen, Keenan	WR	6-2	211	24	4	California	Northern Guilford	Greensboro, N.C.
97	Attaochu, Jerry	OLB	6-3	252	23	3	Georgia Tech	Archbishop Carroll	Washington, D.C.
91	Carlis, Zamir	DT	6-4	275	26	R	Stillman College, Ala.	Washington	Tuscaloosa, Ala.
	•						_	-	•
63	Clark, Donavon	G 	6-4	315	24	R	Michigan State	Finneytown	Cincinnati, Ohio
87	Cumberland, Jeff	TE	6-4	260	29	7	Illinois	Brookhaven	Columbus, Ohio
48	Dzubnar, Nick	ILB	6-1	240	25	2	Cal Poly-San Luis Obispo	Mission Viejo	Mission Viejo, Calif.
59	Hekking, Brock	OLB	6-3	250	25	2	Nevada	Vacaville	Vacaville, Calif.
81	Herndon, Javontee	WR-KR	6-0	194	24	2	Arkansas	The Bolles School	Jacksonville, Fla.
11	Johnson, Stevie	WR	6-2	207	30	9	Kentucky	Rodriguez	Fairfield, Calif.
	·						•	_	
70	Johnstone, Tyler	T	6-5	301	24	R -	Oregon	Hamilton	Chandler, Ariz.
98	Lissemore, Sean	NT	6-3	303	29	7	William & Mary, Va.	Dumont	Dumont, N.J.
33	McCluster, Dexter*	RB-KR	5-8	170	28	7	Mississippi	Largo	Largo, Fla.
92	Mebane, Brandon	NT	6-1	311	31	10	California	Crenshaw	Los Angeles, Calif.
43	Oliver, Branden	RB	5-8	208	25	3	Buffalo	Southridge	Miami, Fla.
91	•		6-2		25	3		Mt. St. Michael	
	Reid, Caraun	DT		298			Princeton		Bronx, N.Y.
50	Te'o, Manti	ILB	6-1	241	25	4	Notre Dame	Punahou	Laie, Hawaii
22	Verrett, Jason	СВ	5-10	188	25	3	Texas Christian	Rodriguez	Fairfield, Calif.
39	Woodhead, Danny	RB	5-8	200	31	9	Chadron State, Neb.	North Platte	North Platte, Neb.
	*Non-Football Injury								

### San Diego Chargers 2016 Roster by Position – (as of Dec. 5, 2016)

			<u>s</u>	an Diego	Chargers	2016 Rd	oster by Position – (as of Dec. 5	<u>, 2016)</u>	REGULAR SEASON
Quart	erbacks – (2)	Pos.	Ht.	Wt.	Age	Exp.	College	How Acq.	GP-GS-DNP-INA ('15)
10	Kellen Clemens	QB	6-2	220	33	11	Oregon	UFA (STL)-'14	8-0-4-0
17	Philip Rivers	QB	6-5	228	34	13	North Carolina State	T (NYG)-'04	12-12-0-0
Runni	ng Backs & Fullbacks – (4)								
27	Kenneth Farrow	RB	5-9	219	23	R	Houston	FA-'16	10-0-2-0
28	Melvin Gordon	RB	6-1	215	23	2	Wisconsin	D1-'15	12-10-0-0
34	Derek Watt	FB	6-2	234	24	R	Wisconsin	D6-'16	12-2-0-0
36	Ronnie Hillman	RB	5-10	195	25	5	San Diego State	W (MIN)-'16	*0-0-0-2
*Playe	ed in five games with Minnesota	a prior to jo	ining Ch	argers					
Wide	Receivers – (6)								
12	Travis Benjamin	WR-KR	5-10	175	26	5	Miami	UFA (CLE)-'16	11-6-0-1
15	Dontrelle Inman	WR	6-3	205	27	3	Virginia	FA-'14	12-12-0-0
16	Tyrell Williams	WR	6-4	205	24	2	Western Oregon	FA-'15	12-8-0-0
81	Geremy Davis	WR	6-3	211	24	2	Connecticut	FA-'16	0-0-0-3
88	Jeremy Butler	WR	6-2	213	25	3	Tennessee-Martin	W (NYJ)-'16	3-0-0-1
89	Isaiah Burse	WR-KR	5-10	187	24	2	Fresno State	FA-'15	5-0-1-1
	Ends – (4)	<b>T</b> F	c =	260	2.4	2	NA::	\A/ /NIE\ /4E	4006
45 84	Asante Cleveland Sean McGrath	TE TE	6-5 6-5	260 259	24 29	2 2	Miami	W (NE)-'15 FA-'15	4-0-0-6 12-4-0-0
	Antonio Gates	TE	6-4	255	36	14	Henderson State, Ark. Kent State	FA-13	10-6-0-2
85 86	Hunter Henry	TE	6-5	250	21	R R	Arkansas	D2-'16	11-9-0-1
	sive Linemen – (10)	16	0-3	230	21	K	Alkalisas	D2- 10	11-9-0-1
62	Max Tuerk	С	6-5	298	22	R	Southern California	D3-'16	0-0-0-12
68	Matt Slauson	C-G	6-5	315	30	8	Nebraska	FA-'16	12-12-0-0
72	Joe Barksdale	Т	6-5	326	27	6	Louisiana State	FA-'15	11-11-0-1
73	Spencer Pulley	C-G	6-4	308	23	R	Vanderbilt	FA-'16	12-0-0-0
74	Orlando Franklin	G	6-6	315	28	6	Miami	UFA (DEN)-'15	12-12-0-0
75	Chris Hairston	G-T	6-6	330	27	5	Clemson	FA-'15	11-3-1-0
76	D.J. Fluker	G-T	6-5	339	25	4	Alabama	D1-'13	12-12-0-0
77	King Dunlap	Т	6-9	330	31	9	Auburn	UFA (PHI)-'13	10-10-0-2
78	Tyreek Burwell	Т	6-6	310	24	2	Cincinnati	FA-'15	3-0-0-7
79	Kenny Wiggins	G-T	6-6	314	28	3	Fresno State	FA-'15	9-1-0-3
Defen	<u>sive Linemen – (6)</u>								
71	Damion Square	DT	6-2	293	27	4	Alabama	W (KC)-'14	7-3-0-0
90	Ryan Carrethers	NT	6-1	333	25	3	Arkansas State	D5-'14	1-0-0-4
93	Darius Philon	DE	6-1	300	22	2	Arkansas	D6-'15	10-2-0-2
94	Corey Liuget	DT	6-2	300	26	6	Illinois	D1-'11	12-12-0-0
95	Tenny Palepoi	DT	6-1	298	25	3	Utah	FA-'14	12-0-0-0
99	Joey Bosa	DE	6-5	280	21	R	Ohio State	D1-'16	8-7-0-3
	ackers – (8)					_			
46	Christopher Landrum	OLB	6-2	245	24	R	Jacksonville State	FA-'16	6-0-0-0
51	Kyle Emanuel	OLB	6-3	250	25	2	North Dakota State	D5-'15	12-10-0-0
52	Denzel Perryman	ILB	5-11	240	24	2	Miami	D2'-15	9-8-0-3
53	Joshua Perry	ILB	6-4	253	22	R	Ohio State	D4-'16	11-0-0-1
54 56	Melvin Ingram Korey Toomer	OLB ILB	6-2 6-2	247 235	27 27	5 3	South Carolina Idaho	D1-'12 FA-'16	12-12-0-0 9-6-0-0
57	Jatavis Brown	ILB	5-11	221	22	R	Akron	D5-'16	8-5-0-4
58	Tourek Williams	OLB	6-4	262	25	4	Florida International	D6-'13	12-0-0-0
	rbacks – (5)	OLD	0 4	202	23	-	riorida irrecinacional	DU 13	12 0 0 0
24	Brandon Flowers	СВ	5-9	187	30	9	Virginia Tech	UFA (KC)-'14	6-6-0-6
26	Casey Hayward	СВ	5-11	192	27	5	Vanderbilt	UFA (GB)-'16	12-10-0-0
29	Craig Mager	СВ	5-11	200	24	2	Texas State	D3-'15	10-7-0-2
38	Trovon Reed	СВ	6-0	191	25	1	Auburn	FA-'16	2-0-0-0
42	Trevor Williams	СВ	5-11	191	23	R	Penn State	FA-'16	8-1-0-0
	es – (5)								
20	Dwight Lowery	S	5-11	212	30	9	San Jose State	UFA (IND)-'16	12-12-0-0
23	Dexter McCoil	S	6-4	220	25	1	Tulsa	FA-'15	12-2-0-0
25	Darrell Stuckey	S	5-11	212	29	7	Kansas	D4-'10	12-0-0-0
31	Adrian Phillips	S	5-11	210	24	2	Texas	FA-'14	10-5-0-2
37	Jahleel Addae	S	5-10	195	26	4	Central Michigan	FA-'13	4-4-0-8
Specia	alists – (3)								
2	Josh Lambo	K	6-0	215	26	2	Texas A&M	FA-'15	12-0-0-0
8	Drew Kaser	Р	6-2	206	23	R	Texas A&M	D6-'16	12-0-0-0
47	Mike Windt	LS	6-1	237	30	7	Cincinnati	FA-'10	12-0-0-0

	San Diego Chargers 2016 Practice Squad Numerical Roster – (as of Dec. 5, 2016)											
No.	Name	Pos.	Ht.	Wt.	Age	Birthdate	Exp.	College	How Acq.	GP-GS-DNP-INA ('16)		
7	Dom Williams	WR	6-2	200	23	12/11/92	R	Washington State	FA-'16	0-0-0-0		
30	Adrian McDonald	S	5-9	190	22	3/18/94	R	Houston	FA-'16	0-0-0-0		
35	Mike Lee	СВ	6-1	185	25	6/6/91	1	Fort Valley State	FA-'16	0-0-0-0		
40	Chris McCain	OLB	6-5	236	25	11/21/91	3	California	FA-'16	0-0-0-0		
44	Andre Williams	RB	6-0	220	24	8/28/92	3	Boston College	W (NYG)-'16	0-0-0-2		
59	Carlos Fields	LB	6-1	248	26	10/3/90	2	Winston-Salem State	FA-'16	0-0-0-0		
67	Brett Boyko	Т	6-6	301	24	8/4/92	1	Nevada-Las Vegas	FA-'16	0-0-0-0		
83	Jake McGee	TE	6-6	250	25	9/19/91	R	Florida	FA-'16	0-0-0-0		
96	Kaleb Eulls	DT	6-4	309	25	6/28/91	2	Mississippi State	FA-'16	0-0-0-0		

			Sa	n Diego	Chargers	s 2016 Pr	actice Squad Alpha Roster –	(as of Dec. 5, 2016)	
No.	Name	Pos.	Ht.	Wt.	Age	Exp.	College	High School	Hometown
67	Boyko, Brett	Т	6-6	301	24	1	Nevada-Las Vegas	St. Joseph's	Saskatoon, Saskatchewan
96	Eulls, Kaleb	DT	6-4	309	25	2	Mississippi State	Yazoo County	Yazoo County, Miss.
59	Fields, Carlos	LB	6-1	248	26	2	Winston-Salem State	North Vance	Henderson, N.C.
35	Lee, Mike	CB	6-1	185	25	1	Fort Valley State	Eagles Landing	McDonough, Ga.
40	McCain, Chris	OLB	6-5	236	25	3	California	Northern Guilford	Greensboro, N.C.
30	McDonald, Adrian	S	5-9	190	22	R	Houston	Eisenhower	Lawton, Okla.
83	McGee, Jake	TE	6-6	250	25	R	Florida	Collegiate School	Richmond, Va.
44	Williams, Andre	RB	6-0	220	24	3	Boston College	Parkland	Allentown, Pa.
7	Williams, Dom	WR	6-2	200	23	R	Washington State	Garey	Pomona, Calif.

# San Diego Chargers 2016 Coaching Staff

Head Coach	Mike McCoy
Defensive Coordinator	John Pagano
Offensive Coordinator	Ken Whisenhunt
Special Teams Coordinator	Craig Aukerman
Linebackers	Bob Babich
Offensive Line	Jeff Davidson
Assistant Offensive Line	Dave DeGuglielmo
Senior Offensive Assistant	Fred Graves
Assistant Defensive Backs	Chris Harris
Strength and Conditioning	Kent Johnston
Assistant Linebackers	Bobby King
Assistant Strength and Conditioning	Rick Lyle
Tight Ends	John McNulty
Defensive Backs	Ron Milus
Offensive Assistant	Tommy Rees
Quality Control—Offense/Special Assistant to the He	ead CoachMark Ridgley
Quality Control—Defense	Chris Shula
Wide Receivers	Nick Sirianni
Defensive Line	Giff Smith
Quarterbacks	Shane Steichen
Assistant Special Teams	Marquice Williams
Running Backs	Ollie Wilson

### San Diego Chargers Pronunciation Guide – Active Roster

Jahleel (jah-LEEL) Addae (uh-DIE)

Jatavis (juh-TAY-vis) Brown

Asante (uh-SON-tay) Cleveland

Geremy (Jeremy) Davis

Drew Kaser (KAY-zer)

Corey Liuget (LEE-jit)

Craig Mager (MAY-gur)

Tenny **Palepoi** (PAL-uh-poy)

Darius **Philon** (PHI-lawn)

Trovon (TRUH-von) Reed

Max Tuerk (Turk)

Tourek (TORE-ick) Williams

Tyrell (TIE-rell) Williams

# San Diego Chargers 2016 Depth Chart

(as of December 5, 2016)

WR	15 DONTRELLE INMA	AN 16 Tyrell Williams	88 Jeremy Butler	81 Geremy Davis
LT	77 KING DUNLAP	78 Tyreek Burwell		
LG	74 ORLANDO FRANK	<b>CLIN</b> 79 Kenny Wiggins		
С	68 MATT SLAUSON	62 Max Tuerk		
RG	76 D.J. FLUKER	73 Spencer Pulley		
RT	72 JOE BARKSDALE	75 Chris Hairston		
TE	85 ANTONIO GATES	84 Sean McGrath	86 Hunter Henry	45 Asante Cleveland
WR	12 TRAVIS BENJAMIN	N 89 Isaiah Burse		
QB	17 PHILIP RIVERS	10 Kellen Clemens		
FB	34 DEREK WATT			
FB RB	34 DEREK WATT 28 MELVIN GORDON	27 Kenneth Farrow	36 Ronnie Hillman	

# **DEFENSE**

DE	<u>99</u>	JOEY BOSA	93	Darius Philon		
NT	71	DAMION SQUARE	90	Ryan Carrethers		
DT	94	COREY LIUGET	95	Tenny Palepoi		
OLB	54	MELVIN INGRAM	46	Christopher Landrum		
ILB	56	KOREY TOOMER	<u>57</u>	Jatavis Brown		
ILB	52	DENZEL PERRYMAN	<u>53</u>	Joshua Perry		
OLB	51	KYLE EMANUEL	58	Tourek Williams		
LCB	24	BRANDON FLOWERS	29	Craig Mager	38	Trovon Reed
RCB	26	CASEY HAYWARD	42	Trevor Williams		
SS	37	JAHLEEL ADDAE	31	Adrian Phillips		
FS	20	DWIGHT LOWERY	25	Darrell Stuckey	23	Dexter McCoil

# SPECIAL TEAMS

SPEC	IAL II	EAIMS				
Р	8	DREW KASER				
К	2	JOSH LAMBO				
н	10	KELLEN CLEMENS				
LS	47	MIKE WINDT				
KR	89	ISAIAH BURSE	29	Craig Mager		
PR	89	ISAIAH BURSE	12	Travis Benjamin	29	Craig Mager

Rookies underlined

# **SAN DIEGO CHARGERS 2016 TRANSACTIONS**

		SAN DIEGO CHARGERS	<u>S 2016 TRA</u>	<u>INSACTIONS</u>	
1/4	Isaiah Burse (WR)	re-signed		Deandre Reaves (WR-KR)	signed
	Richard Crawford (CB)	re-signed		Larry Scott (CB)	signed
	Ben Gardner (DE)	re-signed		Derek Watt (FB)	signed
	Chuka Ndulue (DT)	re-signed		Matt Weiser (TE)	signed
	Tim Semisch (TE)	re-signed		Dom Williams (WR)	signed
	Brad Sorensen (QB)				signed
1/5	Torrence Allen (WR)	re-signed		Carlos Wrav (DT)	signed
, -	Michael Huey (G)		5/12		waived
1/6	Kasey Redfern (P)		5/13		signed
1/11	Alex Bayer (TE)		3, 13	' '	signed
1/11	Keith Lewis (CB)	•			signed
		· · · · · · · · · · · · · · · · · · ·	E /16		
1/12	Craig Watts (G)		5/16		waived-injured
1/13	Dexter McCoil (ILB)				waived
3/3	Chi Chi Ariguzo (ILB)			, ,	signed
	Donald Brown (RB)				signed
	Donald Butler (ILB)		5/17		placed on "Reserve-Injured"
	Kavell Conner (ILB)	released			claimed off waivers
3/9	Joe Barksdale (T)	contract expired		Bryn Renner (QB)	waived
	Kellen Clemens (QB)	contract expired	5/24	Matt Daniels (S)	placed on "Reserve-Injured"
	Kellen Clemens (QB)	re-signed	5/25	James Ross (ILB)	signed
	Malcom Floyd (WR)	contract expired	6/1	Zeth Ramsay (T)	waived
	Antonio Gates (TE)	contract expired	6/2	Brett Boyko (T)	signed
	Ladarius Green (TE)	contract expired	6/13	Matt Daniels (S)	waived from "Reserve-Injured"
	Chris Hairston (T)		7/7		signed
	David Johnson (TE)	•	, 7/29		signed
	Cordarro Law (OLB)	•	,,=3		released
	Jeff Linkenbach (T)		7/30	, ,	d on "Physically Unable to Perform"
	Ricardo Mathews (DE)	· · · · · · · · · · · · · · · · · · ·	7/30	• • • • • •	signed
		· · · · · · · · · · · · · · · · · · ·	//31		waived-injured
	Joe Mays (ILB)	•		, ,	
	John Phillips (TE)				signed
	Kendall Reyes (DE)	· · · · · · · · · · · · · · · · · · ·	- /-		waived-injured
	Patrick Robinson (CB)	· · · · · · · · · · · · · · · · · · ·	8/1		placed on "Reserve-Injured"
	Brandian Ross (S)				placed on "Reserve-Injured"
	Damion Square (DT)		8/3	Jamaal Jones (WR)	waived-injured
	Cassius Vaughn (CB)			, ,	signed
	J.D. Walton (C)	contract expired	8/4	Jamaal Jones (WR)	placed on "Reserve-Injured"
	Eric Weddle (FS)	contract expired	8/9	Zamir Carlis (DT)	signed
	Kenny Wiggins (G-T)	re-signed		Jamaal Jones (WR)	waived from "Reserve-Injured"
3/10	Dwight Lowery (FS)	signed		Michael McQueen (T)	waived
	Brandon Mebane (NT)	signed		Kasey Redfern (P)	waived
3/11	Travis Benjamin (WR-KR)				signed
3/12	Dontrelle Inman (WR)		8/15	, ,	waived
3/14	Antonio Gates (TE)	=	-,		signed
3/15	Joe Barksdale (T)			` ,	placed on "Reserve-Injured"
0, 10	Casey Hayward (CB)				placed on "Reserve-Injured"
3/16	Damion Square (DT)	•	8/16		signed
3/24	Chris Hairston (T)	_	6/10		signed
-	* *		0/10		claimed from Jacksonville
3/25	Jahleel Addae (SS)	•	8/18		
3/30	Bryn Renner (QB)	9	0/40	• • •	waived-injured
4/5	Jeff Cumberland (TE)	•	8/19		placed on "Reserve-Injured"
4/13	Brad Sorensen (QB)		8/22		placed on "Reserve-Injured"
5/2	Mike Scifres (P)	released			signed
4/28	Joey Bosa (DE)	Drafted 1	8/24	, ,	waived from "Reserve-Injured"
4/29	Hunter Henry (TE)	Drafted 2	8/25		signed
	Max Tuerk (C)	Drafted 3		Tyler Marcordes (OLB)	waived-injured
4/30	Jatavis Brown (OLB)	Drafted 5	8/26	Tyler Marcordes (OLB)	placed on "Reserve-Injured"
	Donavon Clark (G)	Drafted 7	8/29	Torrence Allen (WR)	waived
	Drew Kaser (P)	Drafted 6		Joey Bosa (DE)	signed
	Joshua Perry (ILB)	Drafted 4		Greg Ducre (CB)	waived
	Derek Watt (FB)			• , ,	waived
5/10	Mike Bercovici (QB)			· ·	waived
5, 25	Jatavis Brown (OLB)	•		9 , ,	waived
	Terrell Chestnut (CB)	•			claimed from Atlanta
	• •	•		' '	
	Donavon Clark (G)	9			waived serve-Physically Unable to Perform"
	Kenneth Farrow (RB)	9	0/20		
	Sebastian Johansson (G)	9	8/30		waived-injured
	Tyler Johnstone (T)	9		` '	placed on "Reserve-Injured"
	Drew Kaser (P)			, ,	waived-injured
	Christopher Landrum (OLB)	_		, , ,	waived-injured
	Tyler Marcordes (OLB)	signed			released
	Adrian McDonald (S)	signed		Zach Mettenberger (QB)	waived
	Michael McQueen (T)	signed		Branden Oliver (RB)	placed on "Reserve-Injured"
	Joshua Perry (ILB)	signed		Dreamius Smith (RB)	waived-injured
	Shaq Petteway (OLB)	signed	8/31	Zamir Carlis (DT)	placed on "Reserve-Injured"
	Spencer Pulley (C)		-	• •	placed on "Reserve-Injured"
	/ \-/	2.6			,

	Tyler Johnstone (T)	placed on "Reserve-Injured"
	Dreamius Smith (RB)	placed on "Reserve-Injured"
9/1	Dreamius Smith (RB)	waived from "Reserve-Injured"
9/3		waived-injured
		waived
	Brett Boyko (T)	waived
		waived
		waived
		waived
	, , ,	waived
		waived
	` ,	waived
	• •	waived
	, , ,	
		waived-injuredwaived-injured
		waived
		placed on "Reserve-Suspended"
		waived
	• •	waived
		waived
		waived
	Dom Williams (WR)	waived
	Trevor Williams (CB)	waived
9/4		placed on "Reserve-Injured"
	Asante Cleveland (TE)	waived
	Pierre Desir (CB)	claimed from Cleveland
	Kaleb Eulls (DT)	signed to practice squad
	Ben Gardner (OLB)	signed to practice squad
	The state of the s	waived
		signed to practice squad
		placed on "Reserve-Injured"
		claimed from Detroit
		signed to practice squad
		claimed from New York Giants
		signed to practice squad
		waived
9/5		signed to practice squadsigned to practice squad
כויו	, ,	
16		signed to practice squad
9/6		signed to practice squad
. (0		signed to practice squad
9/9		waived from "Reserve-Injured"
		waived from "Reserve-Injured"
)/12		placed on "Reserve-Injured"
		roster exemption lifted
)/19	Griff Whalen (WR)	signed
		placed on "Reserve-Injured"
9/20	Isaiah Burse (WR)	waived
		signed
9/22		re-signed to practice squad
•		released from practice squad
	Juliatilali Mause (WiV)	
3/24		
9/24	Asante Cleveland (TE)	signed to active roster waived

	Andre Williams (RB)	re-signed to practice squad
9/28	Manti Te'o (ILB)	placed on "Reserve-Injured"
	Korey Toomer (ILB)	signed
10/3	Damion Square (DT)	suspension lifted-roster exemption
10/4	Brett Boyko (T)	re-signed to practice squad
	Kaleb Eulls (DT)	released from practice squad
	Ben Gardner (OLB)	released from practice squad
	Austin Traylor (TE)	released from practice squad
10/5		waived
		signed to practice squad
		signed to practice squad
	• • •	signed
10/7		re-signed to practice squad
/:		placed on "Reserve-Injured"
		signed to active roster
10/10		placed on "Reserve-Injured"
10/10		roster exemption lifted
10/17		waived from "Reserve-Injured"
10/17		waived from Reserve-injured
10/22		signed from practice squad
10/25		
10/25		placed on "Reserve-Injured"
10/20	, ,	•
10/26		signed to practice squad
10/29		signed from practice sqaud
10/01		waived
10/31		waived
		claimed from New York Jets
11/1		signed to practice squad
	• • •	released from practice squad
11/2		re-signed to practice squad
11/5		signed to active roster
		waived
		signed to active roster
		d on "Reserve-Non-Football Injured"
11/8	Tyreek Burwell	re-signed to practice squad
	Steve Williams (CB)	released
11/9	Geremy Davis (WR)	signed
	Mike Lee (CB)	re-signed to practice squad
11/14	James Burgess (LB)	released from practice squad
	Tyreek Burwell (T)	re-signed to active roster
	Deon King (OLB)	waived
	Carlos Wray (DT)	waived from "Reserve-Injured"
11/15		Waived-failed physical
•		eserve-Physically Unable to Perform"
11/21		re-signed to practice squad
,	` '	signed to practice squad
11/22		claimed off waivers
, <b></b>		placed on "Reserve-Injured"
		signed to active roster
		waived
11/23		signed to practice squad
12/3		placed on "Reserve-Injured"
14/3	, , ,	re-signed to active roster
	nyan Canculcis (NI)	te-signed to active 105tel

PASSIN	IG:	P.Rivers											
Date	Орр.	Att.	Cmp.	Yds.	Cmp%	Yds/Att.	TD	TD%	INT	INT%	LG	Sack/Lost	Rating
9/11	at Kansas City	36	25	243	69.4	6.75	1	2.8	0	0	38	1-10	97.3
9/18	Jacksonville	24	17	220	70.8	9.17	4	16.7	0	0	45t	3-13	138.9
9/25	at Indianapolis	39	26	326	66.7	8.46	0	0	0	0	43	2-11	92.9
10/2	New Orleans	43	28	321	65.1	7.47	2	4.7	1	2.3	57t	3-13	93.3
10/9	at Oakland	30	21	359	70	11.97	4	13.3	2	6.7	59	2-8	122.1
10/13	Denver	29	18	178	62.1	6.14	1	3.4	0	0	27	2-12	90.9
10/23	at Atlanta	44	27	371	61.4	8.43	1	2.3	1	2.3	49	4-23	86.5
10/30	at Denver	47	20	267	42.6	5.68	2	4.3	3	6.4	53	4-21	48.8
11/6	Tennessee	33	24	275	72.7	8.33	2	6.1	0	0	35	1-7	117.6
11/13	Miami	44	23	326	52.3	7.41	3	6.8	4	9.1	51t	3-17	61.4
11/27	at Houston	30	22	242	73.3	8.07	3	10	1	3.3	52t	1-7	116.3
12/4	Tampa Bay	26	15	225	57.7	8.65	2	7.7	2	7.7	40t	2-14	79.8
12/11	at Carolina	I											
12/18	Oakland												
12/24	at Cleveland												
1/1	Kansas City	_											
SEASO	N TOTALS	425	266	3353	62.6	7.89	25	5.9	14	3.3	59	28/156	93
CAREE	R TOTALS	5,764	3,728	44,800	64.7	7.8	306	5.3	149	2.6	81t	354-2,146	95.3

# Single-game Highs

Attempts — 65 at Green Bay Oct. 18, 2015

Completions — 43 at Green Bay Oct. 18, 2015

Yards — 503 at Green Bay Oct. 18, 2015

Passing TDs — 4 (9 times) Last: at Oak Oct. 9, 2016

Interceptions — 4 (2x) Last: vs. Miami Nov. 13, 2016

Long — 81t vs. Baltimore Sept. 20, 2009

Long Touchdown — 81t vs. Baltimore Sept. 20, 2009

Completion Percentage — .900 vs. Kansas City Nov. 1, 2012

Passer Rating — 151.4, at Denver Oct. 7, 2007

PASSIN	<u>IG:</u>	K. Clemer	ns										
Date	Орр.	Att.	Cmp.	Yds.	Cmp%	Yds/Att.	TD	TD%	INT	INT%	LG	Sack/Lost	Rating
9/11	at Kansas City		DNP										
9/18	Jacksonville	1	0	0	0	0	0	0	0	0	0	0	39.6
9/25	at Indianapolis	]	DNP										
10/2	New Orleans	]	DNP										
10/9	at Oakland		DNP										
10/13	Denver	0	0	0	0	0	0	0	0	0	0	0	0
10/23	at Atlanta	0	0	0	0	0	0	0	0	0	0	0	0
10/30	at Denver	0	0	0	0	0	0	0	0	0	0	0	0
11/6	Tennessee	0	0	0	0	0	0	0	0	0	0	0	0
11/13	Miami	0	0	0	0	0	0	0	0	0	0	0	0
11/27	at Houston	0	0	0	0	0	0	0	0	0	0	0	0
12/4	Tampa Bay	0	0	0	0	0	0	0	0	0	0	0	0
12/11	at Carolina	]											
12/18	Oakland												
12/24	at Cleveland	]											
1/1	Kansas City												
SEASO	N TOTALS	1	0	0	0	0	0	0	0	0	0	0	0
CAREE	R TOTALS	630	344	4,017	54.6	6.4	16	2.5	20	3.2	81t	66/401	69.4

# Single-game Highs

Attempts — 42 vs. Washington Nov. 4, 2007

Completions — 25 vs. Cincinnati Dec. 18, 2011

Yards — 286 vs. Cleveland Dec. 9, 2007

Passing TDs — 2 (2 times) Last: vs. New Orleans Dec. 15, 2013

Interceptions — 2 (6 times) Last: at Seattle Dec. 29, 2013

Long — 81t at Indianapolis Nov. 10, 2013

 ${\bf Completion\ Percentage--.833\ at\ Minnesota\ Sept.\ 27,\ 2015}$ 

Passer Rating — 150.0 at Minnesota Sept. 27, 2015

RUSHING		M. Gordon	1				D.Woodhe	ad				<u>Farrow</u>				
Date	Орр.	No.	Yds.	Avg.	LG	TD	No.	Yds.	Avg.	LG	TD	No.	Yds.	Avg.	LG	TD
9/11	at Kansas City	14	57	4.1	17	2	16	89	5.6	21	0		DNP			
9/18	Jacksonville	24	102	4.3	21	1	3	27	9	23	0	4	13	3.3	4	0
9/25	at Indianapolis	16	35	2.2	7	1		IR				0	0	0	0	0
10/2	New Orleans	19	36	1.9	10	2		IR				0	0	0	0	0
10/9	at Oakland	16	69	4.3	24	0		IR				0	0	0	0	0
10/13	Denver	27	94	3.5	48	0		IR				2	5	2.5	6	0
10/23	at Atlanta	22	68	3.1	13	2		IR				2	13	6.5	9	0
10/30	at Denver	23	111	4.8	20	0		IR				3	12	4.0	6	0
11/6	Tennessee	32	196	6.1	47	1		IR				4	15	3.8	5	0
11/13	Miami	24	70	2.9	19	0		IR				0	0	0.0	0	0
11/27	at Houston	17	70	4.1	18	0		IR				1	-3	-3.0	-3	0
12/4	Tampa Bay	17	84	4.9	23	1		IR				4	15	3.8	8	0
12/11	at Carolina															
12/18	Oakland															
12/24	at Cleveland															
1/1	Kansas City															
SEASON T	TOTALS	251	992	4	48	10	19	116	6.1	23	0	20	70	3.5	9	0
CAREER T	TOTALS	434	1633	3.8	48	10	503	2182	4.3	36t	15	20	70	3.5	9	0

Rush Attempts — 32 vs. Tennessee Nov. 6, 2016 Rush Yards — 196 vs. Tennessee Nov. 6, 2016 Rush Long — 48 vs. Denver Oct. 13, 2016 Rush TDs — 2 (3x) Last: at Atlanta Oct. 23, 2016 Rush Long TD — 5t at Kansas City Sept. 11, 2016 Rush Attempts — 16 at Kansas City Sept. 11, 2016
Rush Yards — 93 at Buffalo Dec. 26, 2010
Rush Long — 36t vs. Indianapolis Nov. 21, 2010
Rush TDs — 2 (2 times) Last: vs. Detroit Sept. 13, 2015

Rush Attempts — 4 (3x) Last: vs. Tampa Bay Dec. 4, 2016 Rush Yards — 15 (2x) Last: vs. Tampa Bay Dec. 4, 2016 Rush Long — 9 at Atlanta Oct. 23, 2016 Rush TDs —

RUSHING		Rivers					Williams					D. Watt				
Date	Орр.	No.	Yds.	Avg.	LG	TD	No.	Yds.	Avg.	LG	TD	No.	Yds.	Avg.	LG	TD
9/11	at Kansas City	2	9	4.5	10	0		INA				0	0	0	0	0
9/18	Jacksonville	1	10	10	10	0		INA				0	0	0	0	0
9/25	at Indianapolis	1	2	2	2	0		NOR				0	0	0	0	0
10/2	New Orleans	1	0	0.0	0	0		PS				0	0	0	0	0
10/9	at Oakland	0	0	0	0	0		PS				1	2	2	2	0
10/13	Denver	0	0	0	0	0	-	PS				0	0	0	0	0
10/23	at Atlanta	1	-2	-2	-2	0		PS				0	0	0	0	0
10/30	at Denver	0	0	0	0	0		PS				0	0	0	0	0
11/6	Tennessee	3	-3	-1.0	0	0		PS				0	0	0	0	0
11/13	Miami	0	0	0	0	0		PS				0	0	0	0	0
11/27	at Houston	0	0	0	0	0		PS				0	0	0	0	0
12/4	Tampa Bay	3	18	6.0	9	0		PS				1	2	2	2	0
12/11	at Carolina															
12/18	Oakland															
12/24	at Cleveland															
1/1	Kansas City															
SEASON T	TOTALS	12	34	2.8	10	0	0	0	0	0	0	2	4	2	2	0
CAREER	TOTALS	315	577	1.8	18	3	305	978	3.2	50t	8	2	4	2	2	0

Rush Attempts — 11 vs. Seattle Sept. 14, 2014 Rush Yards — 24 vs. Pittsburgh Oct. 8, 2006 Rush Long — 18 vs. Houston Sept. 9, 2013 Rush TDs — 1 (3x) Last at Denver Oct. 9, 2011 Rush Long TD — 5t vs. Miami Sept. 27, 2009 Rush Attempts — 26 at St. Louis Dec. 21, 2014 Rush Yards — 131 at Tennessee Dec. 7, 2014 Rush Long — 50t at Tennessee Dec. 7, 2014 Rush TDs — 1 (8x) Last: vs. Washington Sept. 24, 2015 Rush Attempts — 1 (2x) Last: vs. Tampa Bay Dec. 4, 2016 Rush Yards — 2 (2x) Last: vs. Tampa Bay Dec. 4, 2016 Rush Long — 2 (2x) Last: vs. Tampa Bay Dec. 4, 2016 Rush TDs —

RUSHING		D. McClus	ster_													
Date	Орр.	No.	Yds.	Avg.	LG	TD	No.	Yds.	Avg.	LG	TD	No.	Yds.	Avg.	LG	TD
9/11	at Kansas City		NOR													
9/18	Jacksonville	Ī	NOR													
9/25	at Indianapolis	0	0	0	0	0										
10/2	New Orleans	1	2	2	2	0										
10/9	at Oakland	1	1	1	1	0										
10/13	Denver	0	0	0	0	0										
10/23	at Atlanta	1	-1	-1	-1	0										
10/30	at Denver	0	0	0	0	0										
11/6	Tennessee	1	RES-NFI													
11/13	Miami	1	RES-NFI													
11/27	at Houston		Res-NFI													
12/4	Татра Вау	1	RES-NFI													
12/11	at Carolina															
12/18	Oakland															
12/24	at Cleveland															
1/1	Kansas City															
SEASON	TOTALS	3	2	0.7	2	0										
CAREER	TOTALS	250	1,042	4.2	44	2						]				

Rushing Attempts — 12 at Denver Jan. 1, 2012
Rushing Yards — 98 at Cleveland Sept. 20, 2015
Rushing TDs — 1 (2x) Last: vs. Carolina Nov. 15, 2015
Rushing Long — 44 at Cleveland Sept. 20, 2015
Rushing Long TD — 25 vs. Carolina Nov. 15, 2015

CAREER TOTALS

RUSHING																
Date	Орр.	No.	Yds.	Avg.	LG	TD	No.	Yds.	Avg.	LG	TD	No.	Yds.	Avg.	LG	TD
9/11	at Kansas City															
9/18	Jacksonville															
9/25	at Indianapolis															
10/2	New Orleans															
10/9	at Oakland															
10/13	Denver															
10/23	at Atlanta															
10/30	at Denver															
11/6	Tennessee															
11/13	Miami															
11/27	at Houston															
12/4	Татра Вау															
12/11	at Carolina															
12/18	Oakland															
12/24	at Cleveland															
1/1	Kansas City						•									
SEASON 1	TOTALS															

RECEIVIN	IG	Allen					<u>Bejnamin</u>					<u>Inman</u>				
Date	Орр.	No.	Yds.	Avg.	LG	TD	No.	Yds.	Avg.	LG	TD	No.	Yds.	Avg.	LG	TD
9/11	at Kansas City	6	63	10.5	15	0	7	32	4.6	8	0	1	6	6	6	0
9/18	Jacksonville	1	IR				6	115	19.2	45t	2	1	7	7	7	0
9/25	at Indianapolis		IR				4	82	20.5	43	0	3	32	10.7	14	0
10/2	New Orleans	]	IR				4	48	12	25	0	7	120	17.1	57t	1
10/9	at Oakland	1	IR				7	117	16.7	54	0	1	3	3	3	0
10/13	Denver	Ī	IR				3	17	5.7	8	0	1	11	11	11	0
10/23	at Atlanta		IR				4	54	13.5	21	0	3	58	19.3	24	0
10/30	at Denver	Ī	IR				3	44	14.7	18	1	4	72	18	37	0
11/6	Tennessee		IR				1	5	5	5	0	6	56	9.3	17	0
11/13	Miami		IR					Inactive				5	43	8.6	14	0
11/27	at Houston		IR				1	8	8	8	0	6	119	19.8	52t	1
12/4	Tampa Bay		IR				2	24	12	18	0	2	49	24.5	35t	1
12/11	at Carolina															
12/18	Oakland															
12/24	at Cleveland															
1/1	Kansas City															
SEASON	TOTALS	6	63	10.5	15	0	42	546	13	54	3	40	576	14.4	57t	3
CAREER	TOTALS	221	2617	11.8	43t	16	151	2,229	14.8	69t	13	87	1220	14	68	6

Receptions — 15 vs. Detroit Sept. 13, 2015 Receiving Yards — 166 vs. Detroit Sept. 13, 2015 Receiving Long — 43t vs. N.Y. Giants Dec. 8, 2013

Receptions —9 vs. Denver Oct. 18, 2015

Receiving Yards — 117 (2x) Last: at Oakland Oct. 9, 2016 Receiving Yards — 120 vs. New Orleans Oct. 2, 2016 Receiving Long — 69t vs. Washington Dec. 16, 2012

Receptions — 8 at Oakland Dec. 24, 2015

Receiving Long — 68 vs. Cleveland Oct. 4, 2015

 $Receiving \ TDs - 2 \ (4x) \ Last. \ at \ Minnesota \ Sept. \ 27, \ 2015 \quad Receiving \ TDs - 2 \ (3x) \ Last. \ vs \ Jacksonville \ Sept. \ 18, \ 2016 \ Receiving \ TDs - 1 \ (6x) \ Last. \ vs. \ Tampa \ Bay \ Dec. \ 4, \ 2016 \ Receiving \ TDs - 1 \ (6x) \ Last. \ vs. \ Tampa \ Bay \ Dec. \ 4, \ 2016 \ Receiving \ TDs - 1 \ (6x) \ Last. \ vs. \ Tampa \ Bay \ Dec. \ 4, \ 2016 \ Receiving \ TDs - 1 \ (6x) \ Last. \ vs. \ Tampa \ Bay \ Dec. \ 4, \ 2016 \ Receiving \ TDs - 1 \ (6x) \ Last. \ vs. \ Tampa \ Bay \ Dec. \ 4, \ 2016 \ Receiving \ TDs - 1 \ (6x) \ Last. \ vs. \ Tampa \ Bay \ Dec. \ 4, \ 2016 \ Receiving \ TDs - 1 \ (6x) \ Last. \ vs. \ Tampa \ Bay \ Dec. \ 4, \ 2016 \ Receiving \ TDs - 1 \ (6x) \ Last. \ vs. \ Tampa \ Bay \ Dec. \ 4, \ 2016 \ Receiving \ TDs - 1 \ (6x) \ Last. \ Vs. \ Tampa \ Bay \ Dec. \ 4, \ 2016 \ Receiving \ TDs - 1 \ (6x) \ Last. \ Vs. \ Tampa \ Bay \ Dec. \ 4, \ 2016 \ Receiving \ TDs - 1 \ (6x) \ Last. \ Vs. \ Tampa \ Bay \ Dec. \ 4, \ 2016 \ Receiving \ TDs - 1 \ (6x) \ Last. \ Vs. \ Tampa \ Bay \ Dec. \ 4, \ 2016 \ Receiving \ TDs - 1 \ (6x) \ Last. \ Vs. \ Tampa \ Bay \ Dec. \ 4, \ 2016 \ Receiving \ TDs - 1 \ (6x) \ Last. \ Vs. \ Tampa \ Bay \ Dec. \ 4, \ 2016 \ Receiving \ TDs - 1 \ (6x) \ Last. \ Vs. \ Tampa \ Bay \ Dec. \ 4, \ 2016 \ Receiving \ TDs - 1 \ (6x) \ Last. \ Vs. \ Tampa \ Bay \ Dec. \ 4, \ 2016 \ Receiving \ TDs - 1 \ (6x) \ Last. \ Vs. \ Tampa \ Bay \ Dec. \ 4, \ 2016 \ Receiving \ TDs - 1 \ (6x) \ Last. \ Vs. \ Tampa \ Bay \ Dec. \ 4, \ 2016 \ Receiving \ TDs - 1 \ (6x) \ Last. \ Ast. Receiving Long TD — 57t vs. New Orleans Oct. 2, 2016

RECEIVI	NG	Ty. Willian	ns				Burse					Whalen				
Date	Орр.	No.	Yds.	Avg.	LG	TD	No.	Yds.	Avg.	LG	TD	No.	Yds.	Avg.	LG	TD
9/11	at Kansas City	2	71	35.5	38	0		Inactive					NOR			
9/18	Jacksonville	3	61	20.3	44t	1	0	0	0	0	0		NOR			
9/25	at Indianapolis	6	69	11.5	22	0		PS				0	0	0.0	0	0
10/2	New Orleans	5	40	8	16	0		PS				0	0	0	0	0
10/9	at Oakland	5	117	23.4	50	1		PS				0	0	0.0	0	0
10/13	Denver	3	28	9.3	18	0		PS				0	0	0.0	0	0
10/23	at Atlanta	7	140	20	49	0		PS				1	12	12.0	12	0
10/30	at Denver	1	4	4	4	0		DNP				0	0	0	0	0
11/6	Tennessee	6	65	10.8	19	1	0	0	0	0	0	0	0	0	0	0
11/13	Miami	5	125	25	51t	1	0	0	0	0	0	1	10	10.0	10	0
11/27	at Houston	8	70	8.8	21t	1	0	0	0	0	0		NOR			
12/4	Tampa Bay	2	47	23.5	40t	1	0	0	0	0	0		NOR			
12/11	at Carolina															
12/18	Oakland															
12/24	at Cleveland															
1/1	Kansas City											•				
SEASON	I TOTALS	53	837	15.8	51t	6	0	0	0	0	0	2	22	11	12	0
CAREER	TOTALS	 55	927	16.9	80t	7	0	0	0	0	0	47	509	10.8	38	3

Receptions — 8 at Houston Nov. 27, 2016 Receiving Yards — 140 at Atlanta Oct. 23, 2016 Receiving Long — 80t at Denver Jan. 3, 2016

Receiving TDs — 1 (7x) Last: vs. Tampa Bay Dec. 4, 2016 Receiving TDs —

Receptions — Receiving Yards — Receiving Long —

Receptions —7 at Kansas City Dec. 22, 2013 Receiving Yards — 80 at Kansas City Dec. 22, 2013 Receiving TDs — 1 (3x) Last: vs. New England Oct. 18, 201 Receiving Long — 18t vs. NewEngland Oct. 18, 2015

RECEIVI	<u>NG</u>	J. Butler														
Date	Орр.	No.	Yds.	Avg.	LG	TD	No.	Yds.	Avg.	LG	TD	No.	Yds.	Avg.	LG	TD
9/11	at Kansas City		NOR													
9/18	Jacksonville		NOR													
9/25	at Indianapolis		NOR													
10/2	New Orleans		NOR													
10/9	at Oakland		NOR													
10/13	Denver		NOR				,									
10/23	at Atlanta		NOR													
10/30	at Denver		NOR													
11/6	Tennessee	1	5	5.0	5	0										
11/13	Miami		Inactive													
11/27	at Houston	1	6	6	6	0										
12/4	Tampa Bay	0	0	0	0	0										
12/11	at Carolina															
12/18	Oakland															
12/24	at Cleveland															
1/1	Kansas City															
SEASON	TOTALS	2	11	5.5	6	0										
CAREER	TOTALS	33	374	11.3	41	0										

Receptions — 7 vs. Seattle Dec. 13, 2015
Receiving Yards — 72 vs. Seattle Dec. 13, 2015
Receiving Long — 41 vs. Kansas City Dec. 20, 2015

RECEIVI	<u>IG</u>	Gates					McGrath					Henry				
Date	Орр.	No.	Yds.	Avg.	LG	TD	No.	Yds.	Avg.	LG	TD	No.	Yds.	Avg.	LG	TD
9/11	at Kansas City	3	20	6.7	8	0	0	0	0	0	0	1	20	20	20	0
9/18	Jacksonville	3	15	5	7	1	0	0	0	0	0	0	0	0	0	0
9/25	at Indianapolis		INA				1	13	13	13	0	5	72	14.4	33	0
10/2	New Orleans		INA				0	0	0	0	0	4	61	15.3	20t	1
10/9	at Oakland	4	30	7.5	9	1	0	0	0	0	0	3	74	24.7	59	1
10/13	Denver	2	16	8	10	0	0	0	0	0	0	6	83	13.8	27	1
10/23	at Atlanta	5	38	7.6	13	0	0	0	0	0	0	1	16	16	16	0
10/30	at Denver	4	33	8.3	12	1	0	0	0	0	0	2	14	7	7	0
11/6	Tennessee	5	75	15	17	1	0	0	0	0	0		Inactive			
11/13	Miami	4	63	15.8	19	1	1	12	12	12	0	2	11	5.5	7t	1
11/27	at Houston	0	0	0	0	0	0	0	0	0	0	2	20	10	12t	1
12/4	Tampa Bay	4	37	9.3	14	0	0	0	0.0	0	0	1	14	14	14	0
12/11	at Carolina															
12/18	Oakland															
12/24	at Cleveland															
1/1	Kansas City											-				
SEASON	TOTALS	34	327	9.6	19	5	2	25	12.5	13	0	27	385	14.3	59	5
CAREER	TOTALS	878	10971	12.5	72t	109	28	327	11.7	25	2	27	385	14.3	59	5

Receptions — 13 vs. Miami Dec. 11, 2005 Receiving Yards — 167 at Cleveland Dec. 6, 2009 Receiving Long — 72t at Cleveland Dec. 19, 2004 Receiving TDs — 3 (3x) Last: vs. Sea. Sept. 14, 2014 Receptions — 5 vs. New York Giants Sept. 29, 2013  $Receiving \ Yards - 64 \ vs. \ New \ York \ Giants \ Sept. \ 29, 2013 \ Receiving \ Yards - 83 \ vs. \ Denver \ Oct. \ 13, 2016$ Receiving Long — 25 at Tennessee Oct. 6, 2013 Receiving TDs — 1 (2x) Last: at Oakland Dec. 15, 2013 Receiving Long TD — 6t at Oakland Dec. 15, 2013

TD

LG

Receptions — 6 vs. Denver Oct. 13, 2016 Receiving Long  $\,$  — 59 at Oakland Oct. 9, 2016 Receiving TDs — 1 (5x) Last: at Houston Nov. 27, 2016 Receiving Long TD - 20t vs. New Orleans Oct. 2, 2016

RECEIVI	<u>NG</u>								
Date	Орр.	No.	Yds.	Avg.	LG	TD	No.	Yds.	Avg.
9/11	at Kansas City								
9/18	Jacksonville								
9/25	at Indianapolis								
10/2	New Orleans								
10/9	at Oakland								
10/13	Denver								
10/23	at Atlanta								
10/30	at Denver								
11/6	Tennessee								
11/13	Miami								
11/27	at Houston								
12/4	Tampa Bay								
12/11	at Carolina								
12/18	Oakland	1							
12/24	at Cleveland								
1/1	Kansas City								
SEASON	I TOTALS								
CARFEE	TOTALS								

RECEIVIN	<u>IG</u>	Gordon					Woodhead	<u>i</u>				Farrow				
Date	Орр.	No.	Yds.	Avg.	LG	TD	No.	Yds.	Avg.	LG	TD	No.	Yds.	Avg.	LG	TD
9/11	at Kansas City	0	0	0	0	0	5	31	6.2	12	1		DNP			
9/18	Jacksonville	3	18	6	11	0	1	4	4	4	0	0	0	0	0	0
9/25	at Indianapolis	4	43	10.8	25	0		IR				0	0	0	0	0
10/2	New Orleans	6	43	7.2	12	0		IR				0	0	0	0	0
10/9	at Oakland	1	18	18	18t	1		IR				0	0	0	0	0
10/13	Denver	0	0	0	0	0		IR				0	0	0	0	0
10/23	at Atlanta	6	53	8.8	14	1		IR				0	0	0	0	0
10/30	at Denver	4	44	11	30	0		IR				0	0	0	0	0
11/6	Tennessee	4	65	16.3	35	0		IR				1	4	4	4	0
11/13	Miami	5	62	12.4	20	0		IR				0	0	0	0	0
11/27	at Houston	4	19	4.8	10	0		IR				0	0	0	0	0
12/4	Tampa Bay	4	54	13.5	17	0		IR				0	0	0	0	0
12/11	at Carolina															
12/18	Oakland															
12/24	at Cleveland															
1/1	Kansas City															
SEASON	TOTALS	41	419	10.2	35	2	6	35	5.8	12	1	1	4	4	4	0
CAREER	TOTALS	74	611	8.3	35	2	267	2,498	9.4	61	17	1	4	4	4	0
												_				

Receptions — 7 vs. Pittsburgh Oct. 12, 2015 Receiving Yards —65 vs. Tennessee Nov. 6, 2016 Receiving Long — 35 vs. Tennessee Nov. 6, 2016 Receiving TDs — 1 (2x) Last: at Atlanta Oct. 23, 2016 Receiving Long TD — 18t at Oakland Oct. 9, 2016

Receptions — 11 vs. Oakland Oct. 25, 2015 Receiving Yards — 104 vs. NY Jets Dec. 6, 2010 Receiving Long — 61 vs. Cleveland Browns Oct. 4, 2015 Receiving TDs — 3 vs. Miami Dec. 20, 2015 Receiving Long TD — 26t vs. Dallas Sept. 29, 2013

Receptions — 1 vs. Tennessee Nov. 6, 2016 Receiving Yards — 4 vs. Tennesee Nov. 6, 2016 Receiving Long — 4 vs. Tennesee Nov. 6, 2016 Receiving TDs —

RECEIVIN	<u>IG</u>	A. Williams	<u>s</u>				Watt					McCluster				
Date	Орр.	No.	Yds.	Avg.	LG	TD	No.	Yds.	Avg.	LG	TD	No.	Yds.	Avg.	LG	TD
9/11	at Kansas City		INA				0	0	0.0	0	0		NOR			
9/18	Jacksonville		INA				0	0	0	0	0		NOR			,
9/25	at Indianapolis		NOR				1	6	6	6	0	2	9	4.5	6	0
10/2	New Orleans		PS				0	0	0	0	0	2	9	4.5	7	0
10/9	at Oakland		PS				0	0	0	0	0	0	0	0	0	0
10/13	Denver		PS				1	8	8.0	8	0	2	15	7.5	10	0
10/23	at Atlanta		PS				0	0	0.0	0	0	0	0	0.0	0	0
10/30	at Denver		PS				1	53	53.0	53	0	1	3	3.0	3	0
11/6	Tennessee		PS				0	0	0	0	0		RES-NFI			
11/13	Miami		PS				0	0	0	0	0		RES-NFI			
11/27	at Houston		PS				0	0	0	0	0		RES-NFI			
12/4	Tampa Bay		PS				0	0	0.0	0	0		RES-NFI			
12/11	at Carolina															
12/18	Oakland															
12/24	at Cleveland															
1/1	Kansas City															
SEASON	TOTALS	0	0	0	0	0	3	67	22.3	53	0	7	36	5.1	10	0
CAREER	TOTALS	19	137	7.2	24	0	3	67	22.3	53	0	236	1993	8.4	49	7

 $Receptions -3 \ (2x) \ Last: \ vs. \ Philadelphia \ Dec. \ 28, 2014 \qquad Receptions -1 \ (3x) \ Last: \ at \ Denver \ Oct. \ 30, 2016$ Receiving Yards — 24 vs. Indianapolis Nov. 3, 2014 Receiving Long — 24 vs. Indianapolis Nov. 3, 2014

Receiving Yards — 53 at Denver Oct. 30, 2016 Receiving Long — 53 at Denver Oct. 30, 2016 Receiving TDs —

Receptions —7 (3x) Last: vs. San Diego Nov. 24, 2013 Receiving Yards — 89 vs. Oakland Dec. 24, 2011 Receiving TDs — 1 (7x) Last: vs. Miami Oct. 18, 2015 Receiving Long — 49 vs. Oakland Dec. 24, 2011 Receiving Long TD — 38t at Chicago Dec. 4, 2011

PUNT R	ETURNS	Benjamin						McCluster	<u>.                                      </u>				
Date	Орр.	No.	Yds.	Avg.	LG	FC	TD	No.	Yds.	Avg.	LG	FC	TD
9/11	at Kansas City	2	8	4	7	0	0		NOR				
9/18	Jacksonville	2	21	10.5	12	0	0		NOR				
9/25	at Indianapolis	1	0	0	0	0	0	0	0	0	0	0	0
10/2	New Orleans	3	30	10	18	0	0	0	0	0	0	0	0
10/9	at Oakland	0	0	0.0	0	0	0	2	15	7.5	9	0	0
10/13	Denver	1	0	0	0	0	0	3	28	9.3	16	0	0
10/23	at Atlanta	0	0	0.0	0	0	0	0	0	0.0	0	1	0
10/30	at Denver	0	0	0.0	0	0	0	3	14	4.7	6	2	0
11/6	Tennessee	0	0	0.0	0	0	0		RES-NFI				
11/13	Miami		Inactive						RES-NFI				
11/27	at Houston	0	0	0.0	0	0	0		RES-NFI				
12/4	Tampa Bay	0	0	0.0	0	0	0		RES-NFI				
12/11	at Carolina												
12/18	Oakland												
12/24	at Cleveland												
1/1	Kansas City							•					
SEASO	N TOTALS	9	59	6.6	18	0	0	8	57	7.1	16	3	0
CAREE	R TOTALS	77	916	11.9	93t	26	3	133	1,388	10.4	94t	50	3

Punt Returns — 7 vs. Buffalo Oct. 3, 2013

Punt Return Yards — 179 vs. Buffalo Oct. 3, 2013

Punt Return TDs — 1 (3x) Last: vs. Tennessee Sept. 20, 2015

Punt Return Long — 93t vs. Kansas City Dec. 9, 2012

Punt Returns — 7 at Washington Dec. 8, 2013

Punt Return Yards — 177 at Washington Dec. 8, 2013

Punt Return Long — 94t vs. San Diego Sept. 13, 2010

Punt Return TDs — 1 (3x) Last: at Washington Dec. 8, 2013

PUNT R	ETURNS	Burse											
Date	Орр.	No.	Yds.	Avg.	LG	FC	TD	No.	Yds.	Avg.	LG	FC	TD
9/11	at Kansas City		Inactive										
9/18	Jacksonville	0	0	0	0	0	0						
9/25	at Indianapolis		PS										
10/2	New Orleans		PS										
10/9	at Oakland		PS										
10/13	Denver		PS										
10/23	at Atlanta		PS										
10/30	at Denver		DNP										
11/6	Tennessee	2	3	1.5	3	2	0						
11/13	Miami	3	45	15	21	0	0						
11/27	at Houston	1	11	11	11	2	0						
12/4	Tampa Bay	1	12	12	12	1	0						
12/11	at Carolina												
12/18	Oakland												
12/24	at Cleveland												
1/1	Kansas City												
SEASON	TOTALS	7	71	10.1	21	5	0						
CAREER	RTOTALS	36	282	7.8	22	29	0						

Punt Returns — 6 vs. Arizona Oct. 5, 2014

Punt Return Yards — 52 at Oakland Nov. 9, 2014

Punt Return Long — 22 at Kansas City Nov. 30, 2014

KO RET	<u>URNS</u>	Mager					McCluster					<u>Whalen</u>				
Date	Орр.	No.	Yds.	Avg	LG	TD	No.	Yds.	Avg	LG	TD	No.	Yds.	Avg	LG	TD
9/11	at Kansas City	2	43	21.5	23	0		NOR					NOR			
9/18	Jacksonville	0	0	0.0	0	0		NOR					NOR			
9/25	at Indianapolis	1	20	20.0	20	0	2	39	19.5	24	0	0	0	0.0	0	0
10/2	New Orleans	0	0	0.0	0	0	2	51	25.5	30	0	0	0	0.0	0	0
10/9	at Oakland	0	0	0.0	0	0	4	75	18.8	20	0	0	0	0.0	0	0
10/13	Denver	0	0	0	0	0	0	0	0.0	0	0	1	12	12.0	12	0
10/23	at Atlanta	0	0	0.0	0	0	0	0	0.0	0	0	2	19	9.5	19	0
10/30	at Denver		Inactive				1	17	17.0	17	0	1	25	25.0	25	0
11/6	Tennessee		Inactive					RES-NFI				0	0	0.0	0	0
11/13	Miami	0	0	0.0	0	0		RES-NFI				0	0	0.0	0	0
11/27	at Houston	0	0	0.0	0	0		RES-NFI					NOR			
12/4	Tampa Bay	0	0	0.0	0	0		RES-NFI					NOR			
12/11	at Carolina															
12/18	Oakland															
12/24	at Cleveland															
1/1	Kansas City															
SEASO	N TOTALS	3	63	21	23	0	9	182	20.2	30	0	4	56	14	25	0
CAREE	R TOTALS	3	63	21	23	0	74	1,554	21.0	36	0	29	701	24.2	50	0

Kickoff Returns — 2 at Kansas City Sept. 11, 2016 Kickoff Return Yards — 43 at Kansas City Sept. 11, 2016 Kickoff Return Yards — 141 at Indianapolis Oct. 10, 2010 Kickoff Return Yards — 122 at Pittsburgh Oct. 26, 2014 Kickoff Return Long — 23 at Kansas City Sept. 11, 2016 Kickoff Return TDs —

Kickoff Returns — 6 at Indianapolis Oct. 10, 2010 Kickoff Return Long — 36 vs. Oakland Jan. 2, 2011 Kickoff Returns — 5 at Pittsburgh Oct. 26, 2014 Kickoff Return Long — 50 at Houston Oct. 8, 2015

KO RET	URNS	Burse	·													
Date	Орр.	No.	Yds.	Avg	LG	TD	No.	Yds.	Avg	LG	TD	No.	Yds.	Avg	LG	TD
9/11	at Kansas City		Inactive													
9/18	Jacksonville	0	0	0	0	0	0									
9/25	at Indianapolis		PS													
10/2	New Orleans		PS				-									
10/9	at Oakland		PS													
10/13	Denver		PS													
10/23	at Atlanta		PS													
10/30	at Denver		DNP													
11/6	Tennessee	0	0	0.0	0	0										
11/13	Miami	1	21	21.0	21	0										
11/27	at Houston	1	26	26.0	26	0										
12/4	Tampa Bay	0	0	0.0	0	0										
12/11	at Carolina															
12/18	Oakland															
12/24	at Cleveland		***************************************													
/1	Kaneae City	_										-				

Kansas City 47 0 2 23.5 26 SEASON TOTALS 3 54 18 26 0 **CAREER TOTALS** 

> Kickoff Returns — 1 (3x) Last: at Houston Nov. 27, 2016 Kickoff Return Yards — 26 at Houston Nov. 27, 2016 Kickoff Return Long — 26 at Houston Nov. 27, 2016

PUNTING		Kaser						
Date	Орр.	No.	Yds.	Avg.	ТВ	In20	LG	Net
9/11	at Kansas City	5	178	35.6	0	0	48	28.6
9/18	Jacksonville	4	173	43.3	0	2	56	41
9/25	at Indianapolis	3	121	40.3	0	1	46	40.3
10/2	New Orleans	4	176	44	0	0	49	41
10/9	at Oakland	1	16	16	0	0	16	16
10/13	Denver	5	237	47.4	0	4	60	44
10/23	at Atlanta	2	91	45.5	0	0	48	45.5
10/30	at Denver	5	285	57	2	2	62	46
11/6	Tennessee	3	140	46.7	1	1	58	40
11/13	Miami	4	199	49.8	0	3	55	49
11/27	at Houston	6	292	48.7	1	3	59	40.8
12/4	Tampa Bay	3	127	42.3	0	0	49	35.3
12/11	at Carolina							
12/18	Oakland							
12/24	at Cleveland							
1/1	Kansas City							
SEASON T	OTALS	45	2035	45.2	4	16	62	40.4
CAREER T	OTALS	45	2035	45.2	4	16	62	40.4

Punts — 6 at Houston Nov. 27, 2016

Punt Yards — 292 at Houston Nov. 27, 2016

Punt Long — 62 at Denver Oct. 30, 2016

Punt Average — 57.0 at Denver Oct. 30, 2016

Inside 20 — 4 vs. Denver Oct. 13, 2016

KICKING		<u>Lambo</u>					
Date	Орр.	XPM	XPA	FGM	FGA	LG	Points
9/11	at Kansas City	3	3	2	3	29	9
9/18	Jacksonville	5	5	1	1	25	8
9/25	at Indianapolis	1	2	3	3	42	10
10/2	New Orleans	4	4	2	2	47	10
10/9	at Oakland	4	4	1	1	36	7
10/13	Denver	1	1	4	4	37	13
10/23	at Atlanta	3	3	4	4	42	15
10/30	at Denver	1	2	0	1		1
11/6	Tennessee	4	5	3	3	36	13
11/13	Miami	3	3	1	1	45	6
11/27	at Houston	3	3	0	1		3
12/4	Tampa Bay	3	3	0	1		3
12/11	at Carolina						
12/18	Oakland						
12/24	at Cleveland						
1/1	Kansas City						

SEASON TOTALS	35	38	21	25	47	98
CAREER TOTALS	63	70	47	57	54	204

Points — 15 at Atlanta Oct. 23, 2016

Field Goals — 4 (2x) Last: at Atlanta Oct. 23, 2016

Field Goal Attempts — 4 (2x) Last: at Atlanta Oct. 23, 2016

Long — 54 vs. Pittsburgh Oct. 12, 2015

Longest Attempt — 60 vs. Pittsburgh Oct. 12, 2015

PATs — 5 vs. Jacksonville Sept. 18, 2016

PAT Attempts — 5 (2x) Last: vs. Tennessee Nov. 6, 2016

DEFENS	SIVE LINE	C. Liuget				Mebane				<u>Philon</u>			
Date	Орр.	Tackles	TFLs	Sacks	INTs	Tackles	TFLs	Sacks	INTs	Tackles	TFLs	Sacks	INTs
9/11	at Kansas City	5	2	0	0	4	1	1	0	1	0	0	0
9/18	Jacksonville	3	0	0	0	1	0	0	0	0	0	0	0
9/25	at Indianapolis	3	1	0	0	4	0	0	0	5	1	0	0
10/2	New Orleans	6	0	0	0	7	1	0	0	3	0	0	0
10/9	at Oakland	4	1	0	0	3	0	0	1	0	0	0	0
10/13	Denver	1	0	0	0	1	0	0	0		Inactive		
10/23	at Atlanta	0	0	0	0	6	1	0	0		Inactive		
10/30	at Denver	3	1	0	0	6	1	0	0	1	0	0	0
11/6	Tennessee	3	1	0	0	2	0	0	0	0	0	0	0
11/13	Miami	5	1	0	0	1	0	0	0	0	0	0	0
11/27	at Houston	3	0	0	0		IR			1	0	0	0
12/4	Tampa Bay	6	3	0	0		IR			1	0	0	0
12/11	at Carolina												
12/18	Oakland												
12/24	at Cleveland												
1/1	Kansas City	<u>-</u>											
SEASON	TOTALS	42	10	0	0	35	4	1	1	12	1	0	0
CAREER	TOTALS	279	66	21	0	384	52	16.5	1	19	3	0	0

Tackles — 7 (4x) Last: vs. Denver Dec. 14, 2014 Sacks — 2 (2x) Last: at Jacksonville Oct. 20, 2013 Tackles — 7 (3x) Last: vs. New Orleans Oct. 2, 2016 Tackles - 5 at Indianapolis Sept. 25, 2016

Sacks — 2 vs. Green Bay Sept. 24, 2012 Interceptions — 1 at Oakland Oct. 9, 2016

DEFEN	SIVE LINE	R. Carrethe	rs			<u>Palepoi</u>				Reid			
Date	Орр.	Tackles	TFLs	Sacks	INTs	Tackles	TFLs	Sacks	INTs	Tackles	TFLs	Sacks	INTs
9/11	at Kansas City		Inactive			0	0	0	0	1	1	1	0
9/18	Jacksonville		Inactive			1	0	0	0	2	1	0	0
9/25	at Indianapolis		Inactive			1	0	0	0	1	0	0	0
10/2	New Orleans		Inactive			3	0	0	0	1	0	0	0
10/9	at Oakland		PS			2	0	0	0	2	0	0	0
10/13	Denver		PS			1	0	0	0	1	0	0	0
10/23	at Atlanta		PS			3	1	0	0	0	0	0	0
10/30	at Denver		PS			2	0	0	0		IR		
11/6	Tennessee		PS			1	0	0	0		IR		
11/13	Miami		PS			3	0	0	0		IR		
11/27	at Houston		PS			0	0	0	0		IR		
12/4	Tampa Bay	0	0	0	0	1	0	0	0		IR		
12/11	at Carolina												
12/18	Oakland												
12/24	at Cleveland												
1/1	Kansas City					•				•			
SEASON	N TOTALS	0	0	0	0	18	1	0	0	8	2	1	0
CAREER	R TOTALS	41	1	0	0	36	5	0	0	39	9	3	0

Tackles — 7 at Baltimore Nov. 1, 2015

Tackles — 3 (5x) Last: vs. Miami Nov. 13, 2016

Tackles — 6 vs. Minnesota Oct. 25, 2012 Sacks — 1 (3x) Last: at Kansas City Sept. 11, 2016

DEFEN	SIVE LINE	Bosa				<u>Square</u>							
Date	Орр.	Tackles	TFLs	Sacks	INTs	Tackles	TFLs	Sacks	INTs	Tackles	TFLs	Sacks	INTs
9/11	at Kansas City	R	oster-Exem	ot		Res	erve-Suspe	nded					
9/18	Jacksonville		Inactive			Res	erve-Suspe	nded					
9/25	at Indianapolis		Inactive			Res	erve-Suspe	nded					
10/2	New Orleans		Inactive			Res	erve-Suspe	nded					
10/9	at Oakland	5	3	2	0	R	loster-Exem	pt					
10/13	Denver	1	0	0	0	0	0	0	0				
10/23	at Atlanta	4	2	2	0	1	0	0	0				
10/30	at Denver	3	1	0	0	1	0	0	0				
11/6	Tennessee	1	0	0	0	0	0	0	0				
11/13	Miami	1	0	0	0	2	0	0	0				
11/27	at Houston	6	4	0.5	0	3	2	0.5	0				
12/4	Tampa Bay	4	1	1	0	4	0	0	0				
12/11	at Carolina												
12/18	Oakland												
12/24	at Cleveland												
1/1	Kansas City					•				•			
SEASON	I TOTALS	25	11	5.5	0	11	2	0.5	0				
CAREER	RTOTALS	25	11	5.5	0	27	3	0.5	0		-		·

INSIDE	LINEBACKERS	M. Te'o				D. Perryma	<u>an</u>			N. Dzubnar	• •		
Date	Орр.	Tackles	TFLs	Sacks	INTs	Tackles	TFLs	Sacks	INTs	Tackles	TFLs	Sacks	INTs
9/11	at Kansas City	14	2	0	0	6	0	0	0	0	0	0	0
9/18	Jacksonville	5	0	0	0	4	0	0	0	0	0	0	0
9/25	at Indianapolis	2	0	0	0	10	1	1	0	4	0	0	0
10/2	New Orleans	In	jured-Reser	ve		6	0	0	0	2	0	0	0
10/9	at Oakland	In	jured-Reser	ve			Inactive				Inactive		
10/13	Denver	In	jured-Reser	ve		4	1	0	0	In	jured-Reser	ve	
10/23	at Atlanta	In	jured-Reser	ve		7	2	0	1	In	jured-Reser	ve	
10/30	at Denver	In	jured-Reser	ve		2	0	0	0	In	jured-Reser	ve	
11/6	Tennessee	In	jured-Reser	ve			Inactive			In	jured-Reser	ve	
11/13	Miami	In	jured-Reser	ve			Inactive			In	jured-Reser	ve	
11/27	at Houston	In	jured-Reser	ve		10	0	0	0	In	jured-Reser	ve	
12/4	Tampa Bay	In	jured-Reser	ve		12	0	0	0	In	jured-Reser	ve	
12/11	at Carolina												
12/18	Oakland												
12/24	at Cleveland												
1/1	Kansas City	_											
SEASON	I TOTALS	21	2	0	0	61	4	1	1_	6	0	0	0
CAREER	TOTALS	289	14	1.5	2	156	13	3	1	6 0 8 0			0

Tackles — 16 vs. Cleveland Oct. 4, 2015
Sacks — 1 at San Francisco Dec. 20, 2014
INTs — 1 (2x) Last: at Jacksonville Nov. 29, 2015
INT Return Long — 11 at Jacksonville Nov. 29, 2015

Tackles — 15 (2x) Last: at Oakland Dec. 24, 2015 Sacks — 1 (3x) Last: at Indianapolis Sept. 25, 2016

INTs — 1 at Atlanta Oct. 23, 2016

Tackles — 4 at Indianapolis Sept. 25, 2016

INSIDE	LINEBACKERS	Brown		_		Perry				Toomer			·
Date	Орр.	Tackles	TFLs	Sacks	INTs	Tackles	TFLs	Sacks	INTs	Tackles	TFLs	Sacks	INTs
9/11	at Kansas City	2	0	0	0	0	0	0	0	N	lot on Roste	er .	
9/18	Jacksonville	6	1	0	0	0	0	0	0	N	lot on Roste	er	
9/25	at Indianapolis	5	2	1	0		Inactive			N	lot on Roste	er	
10/2	New Orleans	8	0	0	0	5	0	0	0	0	0	0	0
10/9	at Oakland	8	1	1	0	2	1	0	0	5	1	0	0
10/13	Denver	12	1	1	0	0	0	0	0	5	0	0	0
10/23	at Atlanta	3	0	0	0	0	0	0	0	3	0	0	0
10/30	at Denver	8	2	0	0	3	0	0	0	4	0	0	0
11/6	Tennessee		Inactive			0	0	0	0	11	0	0	0
11/13	Miami		Inactive			0	0	0	0	8	4	0	0
11/27	at Houston		Inactive			0	0	0	0	14	0	0	0
12/4	Tampa Bay		Inactive			0	0	0	0	9	1	0	0
12/11	at Carolina												
12/18	Oakland												
12/24	at Cleveland												
1/1	Kansas City												
SEASO	N TOTALS	52	7	3	0	10	1	0	0	59	6	0	0
CAREE	EER TOTALS 52 7		7	3	0	10	1	0	0	59	6	0	0

Tackles — 12 vs. Denver Oct. 13, 2016 Sacks — 1 (3x) Last: vs. Denver Oct. 13, 2016 Tackles — 5 vs. New Orleans Oct. 2, 2016 Sacks — Tackles — 14 at Houston Nov. 27, 2016

OUTSI	DE LINEBACKERS	M. Ingram				K. Emanuel				J. Attaochu	<u></u>		
Date	Орр.	Tackles	TFLs	Sacks	INTs	Tackles	TFLs	Sacks	INTs	Tackles	TFLs	Sacks	INTs
9/11	at Kansas City	2	0	0	0	4	1	0	0	2	1	1	0
9/18	Jacksonville	3	2	2	0	2	1	0	0	0	0	0	0
9/25	at Indianapolis	2	0	0	0	5	0	0	0	0	0	0	0
10/2	New Orleans	4	1	1	0	2	1	0	0	2	1	1	0
10/9	at Oakland	3	0	0	0	6	0	0	0	2	0	0	0
10/13	Denver	6	1	0	0	1	0	0	0	1	0	0	0
10/23	at Atlanta	10	1	1	0	3	1	0	0		Inactive		
10/30	at Denver	7	1	1	0	3	1	0	0		Inactive		
11/6	Tennessee	2	0	0	0	3	0	0	0		Inactive		
11/13	Miami	8	1	1	0	2	0	0	0	0	0	0	0
11/27	at Houston	2	0	0	0	3	0	0	0	1	0	0	0
12/4	Tampa Bay	0	0	0	0	0	0	0	0	In	jured-Reser	ve	
12/11	at Carolina												
12/18	Oakland												
12/24	at Cleveland												
1/1	Kansas City	-											
SEASO	N TOTALS	49	7	6	0	34	5	0	0	8	2	2	0
CAREE	RTOTALS	207	40	22.5	0	64	8	1	1	86	20	10	0

Tackles — 10 (2x) Last: at Atlanta Oct. 23, 2016 Sacks — 2.5 vs. Miami Dec. 20, 2015 Tackles — 6 at Oakland Oct. 9, 2016 Sacks — 1 vs. Detroit Sept. 13, 2015 Interceptions — 1 vs. Detroit Sept. 13, 2015 Tackles — 10 vs. Pittsburgh Oct. 12, 2015

Sacks — 2 (2 times) Last: at Green Bay Oct. 18, 2015

OUTSIE	DE LINEBACKERS	T. Williams		•		<u>Landrum</u>				King			
Date	Орр.	Tackles	TFLs	Sacks	INTs	Tackles	TFLs	Sacks	INTs	Tackles	TFLs	Sacks	INTs
9/11	at Kansas City	0	0	0	0		PS				NOR		
9/18	Jacksonville	0	0	0	0		PS				NOR		
9/25	at Indianapolis	1	0	0	0		PS				NOR		
10/2	New Orleans	1	0	0	0		PS				NOR		
10/9	at Oakland	2	0	0	0		PS				PS		
10/13	Denver	1	0	1	0		PS				PS		
10/23	at Atlanta	1	0	0	0	0	0	0	0		PS		
10/30	at Denver	0	0	0	0	0	0	0	0		PS		
11/6	Tennessee	2	1	0	0	0	0	0	0	1	0	0	0
11/13	Miami	3	0	0	0	1	0	0	0	0	0	0	0
11/27	at Houston	1	0	0	0	0	0	0	0		NOR		
12/4	Tampa Bay	0	0	0	0	1	0	0	0		NOR		
12/11	at Carolina												
12/18	Oakland												
12/24	at Cleveland												
1/1	Kansas City	<u> </u>											
SEASON	TOTALS	12	1	1	0	2	0	0	0	1	0	0	0
CAREER	TOTALS	36	2	2	0	2	0	0	0	1	0	0	0

Tackles — 4 at Miami Nov. 2, 2014 Sacks — 1 (2x) Last: vs. Denver Oct. 13, 2016 Tackles - 1 (2x) Last: vs. Tampa Bay Dec. 4, 2016

Tackles — 1 vs. Tennessee Nov. 6, 2016

CORNE	RBACKS	J. Verrett				B. Flowers				<b>Hayward</b>			
Date	Орр.	Tackles	TFLs	Sacks	INTs	Tackles	TFLs	Sacks	INTs	Tackles	TFLs	Sacks	INTs
9/11	at Kansas City	2	0	0	1	8	2	0	0	4	0	0	0
9/18	Jacksonville	2	0	0	0	7	1	0	0	3	0	0	2
9/25	at Indianapolis	3	0	0	0	4	0	0	0	3	1	0	1
10/2	New Orleans	6	0	0	0		Inactive			4	0	0	0
10/9	at Oakland	ln <u>.</u>	jured-Reser	/e			Inactive			8	0	0	0
10/13	Denver	ln	jured-Reser	/e			Inactive			6	0	0	0
10/23	at Atlanta	In	jured-Reser	/e			Inactive			7	0	0	0
10/30	at Denver	In	jured-Reser	/e		1	0	0	0	3	0	0	1
11/6	Tennessee	ln,	jured-Reser	/e		5	2	0	1	3	0	0	1
11/13	Miami	ln <sub>i</sub>	jured-Resen	/e		3	1	0	0	2	1	0	0
11/27	at Houston	In	jured-Reser	/e			Inactive			5	0	0	1
12/4	Tampa Bay	In	jured-Reser	/e			Inactive			1	0	0	1
12/11	at Carolina												
12/18	Oakland												
12/24	at Cleveland												
1/1	Kansas City												
SEASON	TOTALS	13	0	0	1	28	6	0	1	49	2	0	7
CAREER	TOTALS	79	2	0	5	536	10	3	21	222	8	0	16

INTs — 1 (5x) Last: at Kansas City Sept. 11, 2016 S

INT Ret Yards - 68t vs. Chicago Nov. 9, 2015
INT Ret Long - 68t vs. Chicago Nov. 9, 2015
INT Ret TDs - 1 vs. Chicago Nov. 9, 2015

Sacks — 1 (3 times) Last: vs. Oakland Oct. 25, 2015
INTs — 2 (2 times) Last: at Oakland Oct. 23, 2011
INT Ret Yds - 118 at N.Y. Jets Oct. 26, 2008
INT Ret Long - 91t at N.Y. Jets Oct. 26, 2008
INT Ret TDs - 1 (4x) Last: vs. Tennessee Nov. 6, 2016

 $Tackles - 7 \ (2 \ times) \ Last: vs. \$ 

Interceptions — 2 (2x) Last: vs. Jacksonville Sept. 18, 2016
Interception Return Yards — 82 vs. Chicago Nov. 9, 2014
Interception Return Long — 82t vs. Chicago Nov. 9, 2014
INT Ret TDs - 1 (2x) Last at Denver Oct. 30, 2016

CORNE	RBACKS	C. Mager	•			<u>Desir</u>				S. Williams	•		
Date	Орр.	Tackles	TFLs	Sacks	INTs	Tackles	TFLs	Sacks	INTs	Tackles	TFLs	Sacks	INTs
9/11	at Kansas City	0	0	0	0	0	0	0	0	١	Not on Roste	er	
9/18	Jacksonville	2	1	0	0	1	0	0	0	١	Not on Roste	er	
9/25	at Indianapolis	0	0	0	0	0	0	0	0	١	Not on Roste	er	
10/2	New Orleans	2	0	0	1	2	0	0	0	N	Not on Roste	er	
10/9	at Oakland	5	0	0	0	0	0	0	0	0	0	0	0
10/13	Denver	4	0	0	0		Inactive			3	0	0	0
10/23	at Atlanta	1 0 0 0 0			1	Not on Roste	ır		2	0	0	0	
10/30	at Denver		Inactive Not on Rost							1	0	0	0
11/6	Tennessee		Inactive			1	Not on Roste	er		5	0	0	0
11/13	Miami	3	0	0	0	1	Not on Roste	er		١	Not on Roste	er	
11/27	at Houston	7	0	0	0	ı	Not on Roste	er		١	Not on Roste	er	
12/4	Tampa Bay	5	0	0	0	1	Not on Roste	er		N	Not on Roste	er	
12/11	at Carolina												
12/18	Oakland												
12/24													
1/1	Kansas City												
SEASON	TOTALS	29	1	0	1	3	0	0	0	11	0	0	0
CAREER	R TOTALS	40	1	0	1	48	0	0	0	39	1	1	2

Tackles - 7 at Houston Nov. 27, 2016 T Interceptions - 1 vs. New Orleans Oct. 2, 2016 Interception Return Yards - 8 vs. New Orleans Oct. 2, 2016 Interception Return Long - 8 vs. New Orleans Oct. 2, 2016

Tackles — 12 vs. Denver Oct. 18, 2015

Tackles — 6 at Denver Jan. 3, 2016

Sacks — 1 at Denver Jan. 3, 2016

Interceptions — 1 (2 times) Last: at Denver Jan. 3, 2016

Interception Return Yards — 6 at Denver Jan. 3, 2016

Interception Return Long — 6 at Denver Jan. 3, 2016

CORNER	RBACKS	Tr. William	<u>s</u>			Reed							
Date	Орр.	Tackles	TFLs	Sacks	INTs	Tackles	TFLs	Sacks	INTs	Tackles	TFLs	Sacks	INTs
9/11	at Kansas City	Р	ractice Squar	t			NOR						
9/18	Jacksonville	Р	ractice Squa	t			NOR						
9/25	at Indianapolis	Р	ractice Squar	d			NOR						
10/2	New Orleans	Р	ractice Squa	d			NOR						
10/9	at Oakland	0	0	0	0		NOR						
10/13	Denver	0	0	0	0		NOR						
10/23	at Atlanta	1	0	0	0		NOR						
10/30	at Denver	0	0	0	0		PS						
11/6	Tennessee	3	0	0	0		PS						
11/13	Miami	0	0	0	0		PS						
11/27	at Houston	2	0	0	0	0	0	0	0				
12/4	Татра Вау	2	0	0	0	0	0	0	0				
12/11	at Carolina												
12/18	Oakland												
12/24	at Cleveland												
1/1	Kansas City												
SEASON	TOTALS	8	0	0	0	0	0	0	0				
CAREER	TOTALS	8	0	0	0	0	0	0	0				

Tackles - 3 vs. Tennessee Nov. 6, 2016

SAFETI	<u>ES</u>	J. Addae				Lowery				McCoil			
Date	Орр.	Tackles	TFLs	Sacks	INTs	Tackles	TFLs	Sacks	INTs	Tackles	TFLs	Sacks	INTs
9/11	at Kansas City	7	0	0	0	4	0	0	0	3	0	0	0
9/18	Jacksonville	6	2	0	0	7	0	0	0	2	0	0	0
9/25	at Indianapolis		Inactive			2	0	0	0	3	0	0	0
10/2	New Orleans		Inactive			1	0	0	0	6	0	0	0
10/9	at Oakland		Inactive			0	0	0	0	2	0	0	0
10/13	Denver		Inactive			4	0	0	0	0	0	0	0
10/23	at Atlanta		Inactive			4	0	0	0	4	0	0	0
10/30	at Denver		Inactive			8	0	0	0	0	0	0	0
11/6	Tennessee		Inactive			4	0	0	0	3	0	0	0
11/13	Miami		Inactive			3	0	0	0	1	0	0	0
11/27	at Houston	8	0	0	0	4	0	0	1	0	0	0	1
12/4	Tampa Bay	9	0	0	0	0	0	0	0	0	0	0	0
12/11	at Carolina												
12/18	Oakland												
12/24	at Cleveland												
1/1	Kansas City			•	•			•			•		•
SEASON	N TOTALS	30	2	0	0	41	0	0	1	24	0	0	1_
CAREER	RTOTALS	175	6	3	0	424	11	5	17	24	0	0	1

Tackles — 10 vs. Denver Dec. 14, 2014

Sacks — 1 (3x) Last: at Oakland Dec. 24, 2015

Tackles — 13 at Green Bay Dec. 8, 2014

Tackles — 6 vs. New Orleans Oct. 2, 2016

2015

Sacks — 1 (5x) Last: vs. New England Oct. 18, 2015
Interceptions — 2 at Tennessee Sept. 27, 2015

Interceptions —1 at Houston Nov. 27, 2016

Interception Return Yards — 95 at Tennessee Sept. 27, 2015

Interception Return Long — 69t at Tennessee Sept. 27, 2015

Interception Return TDs — 1 (3x) Last: at Tennessee Sept. 27, 2015

SAFETI	<u>ES</u>	D. Stuckey				A. Phillips							
Date	Орр.	Tackles	TFLs	Sacks	INTs	Tackles	TFLs	Sacks	INTs	Tackles	TFLs	Sacks	INTs
9/11	at Kansas City	0	0	0	0		Inactive						
9/18	Jacksonville	0	0	0	0		Inactive						
9/25	at Indianapolis	0	0	0	0	3	0	0	0				
10/2	New Orleans	0	0	0	0	2	0	0	1				
10/9	at Oakland	0	0	0	0	3	0	0	0				
10/13	Denver	0	0	0	0	4	0	0	0				
10/23	at Atlanta	0	0	0	0	1	0	0	0				
10/30	at Denver	0	0	0	0	5	0	0	0				
11/6	Tennessee	1	0	0	0	4	0	0	0				
11/13	Miami	2	0	0	0	8	0	0	0				
11/27	at Houston	0	0	0	0	2	0	0	0				
12/4	Tampa Bay	0	0	0	0	2	0	0	0				
12/11	at Carolina												
12/18	Oakland												
12/24	at Cleveland												
1/1	Kansas City												
SEASON	I TOTALS	3	0	0	0	34	0	0	1				
CAREER	TOTALS	25	1	1	0	54	1	0	2				

Tackles — 3 (4x) Last: vs. St. Louis Nov. 23, 2014

Sacks — 1 vs. Pittsburgh Oct. 12, 2015

Tackles - 8 vs. Miami Nov. 13, 2016

INTs — 1 (2x) Last vs. New Orleans Oct. 2, 2016

INT Ret Yds — 39 at Denver Jan. 3, 2016

INT Ret Lg — 39 at Denver Jan. 3, 2016

# 2016 Regular Season Offensive Statistics by Game for San Diego Chargers

Game	9/11 @ KC	9/18 JAX	9/25 @ IND	10/2 NO	10/9 @ OAK	10/13 DEN	10/23 @ ATL	10/30 @ DEN	11/6 TEN	11/13 MIA	11/27 @ HST	12/4 TB
Points	27	38	22	34	31	21	33	19	43	24	21	21
1st Qtr	7	7	0	7	0	7	7	7	9	0	0	7
2nd Qtr	14	14	13	17	10	3	10	0	10	10	14	7
3rd Qtr	3	14	6	0	14	9	3	6	14	7	0	7
4th Qtr	3	3	3	10	7	2	10	6	10	7	7	0
Overtime	0	0	0	0	0	0	3	0	0	0	0	0
TDs (Ru-P-Ret)	2-1-0	1-4-0	1-0-1	2-2-0	0-4-0	0-1-0	2-1-0	0-2-1	1-2-2	0-3-0	0-3-0	1-2-0
PATs (M/A)	3-3	5-5	1-2	4-4	4-4	1-1	3-3	1-2	4-5	3-3	3-3	3-3
2PT Convs (M/A)	0-0	0-0	0-0	0-0	0-0	0-0	0-0	0-1	0-0	0-0	0-0	0-0
FGs (M/A)	2-3	1-1	3-3	2-2	1-1	4-4	4-4	0-1	3-3	1-1	0-1	0-1
Safeties	0	0	0	0	0	1	0	0	0	0	0	0
First Downs	25	25	17	21	17	16	26	21	31	29	18	18
Rushing	10	10	1	5	3	5	6	5	10	3	5	8
Passing	12	10	16	15	13	9	19	14	16	19	9	9
Penalty	3	5	0	1	1	2	1	2	5	7	4	1
3rd Down Conv (M/A)	7-15	7-13	4-11	6-13	2-8	3-13	9-16	7-17	5-11	6-11	4-11	4-8
3rd Down Conv Pct	46.67%	53.85%	36.36%	46.15%	25.00%	23.08%	56.25%	41.18%	45.45%	54.55%	36.36%	50.00%
4th Down Conv (M/A)	0-0	0-0	0-0	0-1	0-1	1-1	1-1	0-2	0-0	0-0	0-0	0-0
4th Down Conv Pct	0.00%	0.00%	0.00%	0.00%	0.00%	100.00%	100.00%	0.00%	0.00%	0.00%	0.00%	0.00%
Red Zone Conv (M/A)	3-5	3-5	1-4	2-4	3-5	1-5	3-5	2-3	3-7	2-3	1-1	1-1
Red Zone Conv Pct	60.00%	60.00%	25.00%	50.00%	60.00%	20.00%	60.00%	66.67%	42.86%	66.67%	100.00%	100.00%
Goal to Go Conv (M/A)	2-2	3-5	1-3	2-3	2-2	1-2	3-3	1-2	2-3	1-2	0-0	1-1
Goal to Go Conv Pct	100.00%	60.00%	33.33%	66.67%	100.00%	50.00%	100.00%	50.00%	66.67%	50.00%	0.00%	100.00%
Total Net Yards	388	357	352	346	423	265	426	369	476	379	302	330
Total Off. Plays	69	63	58	67	51	60	75	77	73	71	49	53
Avg. Gain Per Play	5.6	5.7	6.1	5.2	8.3	4.4	5.7	4.8	6.5	5.3	6.2	6.2
Net Yards Rushing	155	150	37	38	72	99	78	123	208	70	67	119
Total Rushing Plays	32	35	17	21	19	29	26	26	39	24	18	25
Avg. Gain Per Rush	4.8	4.3	2.2	1.8	3.8	3.4	3.0	4.7	5.3	2.9	3.7	4.8
Net Yards Passing	233	207	315	308	351	166	348	246	268	309	235	211
Times Sacked	1	3	2	3	2	2	4	4	1	3	1	2
Yards Lost on Sacks	10	13	11	13	8	12	23	21	7	17	7	14
<b>Gross Yards Passing</b>	243	220	326	321	359	178	371	267	275	326	242	225
Pass Attempts	36	25	39	43	30	29	45	47	33	44	30	26
Pass Completions	25	17	26	28	21	18	27	20	24	23	22	15
Completion Pct	69.44%	68.00%	66.67%	65.12%	70.00%	62.07%	60.00%	42.55%	72.73%	52.27%	73.33%	57.69%
Avg. Gain Per Pass	6.3	7.4	7.7	6.7	11.0	5.4	7.1	4.8	7.9	6.6	7.6	7.5
Interceptions	0	0	0	1	2	0	1	3	0	4	1	2
Fumbles / Fum. Lost	0-0	1-1	4-3	4-2	5-2	2-2	1-1	0-0	0-0	0-0	0-0	0-0
Penalties	5	3	10	5	4	3	3	8	14	4	10	6
PenaltyYards	30	23	80	46	38	20	14	52	107	29	78	45
Punts	5	4	3	4	1	5	2	5	3	4	6	3
Gross Punting Average	35.6	43.3	40.3	44.0	16.0	47.4	45.5	57.0	46.7	49.8	48.7	42.3
Touchbacks	0	0	0	0	0	0	0	2	1	0	1	0
Inside20	0	2	1	0	0	4	0	2	1	3	3	0
Punts Blocked	0	0	0	0	0	0	0	0	0	0	0	0
Net Punting Average	28.6	41.0	40.3	41.0	16.0	44.0	45.5	46.0	40.0	49.0	40.8	35.3
Punt Returns	2	2	1	3	2	4	0	3	2	3	1	1
Punt Return Yards	8	21	0	30	15	28	0	14	3	45	11	12
Punt Return Avg.	4.0	10.5	0.0	10.0	7.5	7.0	0.0	4.7	1.5	15.0	11.0	12.0
Fair Catches	0	0	0	0	0	0	1	2	2	0	2	1
Kickoff Returns	2	0	3	2	4	2	2	2	0	1	1	0
Kickoff Return Yards	43	0	59	51	75	12	19	42	0	21	26	0
Kickoff Return Avg.	21.5	0.0	19.7	25.5	18.8	6.0	9.5	21.0	0.0	21.0	26.0	0.0
Time of Possession	34:01	34:52	27:17	27:21	23:42	33:28	35:29	33:08	36:29	32:59	29:59	28:19

# 2016 Regular Season Defensive Statistics by Game for San Diego Chargers

Game	9/11 @ KC	9/18 JAX	9/25 @ IND	10/2 NO	10/9 @ OAK	10/13 DEN	10/23 @ ATL	10/30 @ DEN	11/6 TEN	11/13 MIA	11/27 @ HST	12/4 TB
Points	33	14	26	35	34	13	30	27	35	31	13	28
1st Qtr	3	0	10	7	3	0	6	3	0	0	0	7
2nd Qtr	0	0	3	7	6	3	21	7	14	7	7	0
3rd Qtr	7	0	7	7	18	0	0	7	7	14	0	10
4th Qtr	17	14	6	14	7	10	3	10	14	10	6	11
Overtime	6	0	0	0	0	0	0	0	0	0	0	0
TDs (Ru-P-Ret)	2-2-0	0-2-0	2-1-0	3-2-0	1-2-0	0-1-0	1-1-1	2-0-1	2-3-0	1-2-1	1-0-0	1-1-1
PATs (M/A)	3-3	2-2	2-2	5-5	2-2	1-1	3-3	3-3	5-5	4-4	1-1	2-2
2PT Convs (M/A)	0-0	0-0	0-1	0-0	1-1	0-0	0-0	0-0	0-0	0-0	0-0	1-1
FGs (M/A)	2-2	0-1		0-0	4-5	2-3	3-4	2-2	0-0	1-1	2-2	2-3
Safeties	0	0		0	0	0	0	0	0	0	0	0
First Downs	26	20		21	20	16	21	15	24	17	22	20
Rushing	6	6		6	6	6	8	5	6	5	6	5
Passing	19	13		15	12	10	13	10	15	11	14	14
Penalty	1	1		0	2	0	0	0	3	1	2	1
3rd Down Conv (M/A)	5-14	2-11		11-18	5-14	6-15	6-12	5-15	5-11	4-10	4-11	5-13
3rd Down Conv Pct	35.71%	18.18%			35.71%	40.00%	50.00%	33.33%	45.45%	40.00%	36.36%	38.46%
4th Down Conv (M/A)	2-2	1-2		1-1	1-1	0-1	0-1	0-1	45.45%	0-0	1-2	1-1
4th Down Conv (M/A)	100.00%	50.00%		100.00%	100.00%	0.00%	0.00%		100.00%	0.00%		100.00%
	4-5	2-3		5-5				2-6	5-5	2-3	1-2	2-5
Red Zone Conv (M/A) Red Zone Conv Pct					1-3	1-2	1-3					
	80.00%	66.67%		100.00%	33.33%	50.00%	33.33%		100.00%	66.67%	50.00%	40.00%
Goal to Go Conv (M/A)		1-1		3-3	1-3	1-1	0-1	2-4	3-3	1-2	1-2	1-1
Goal to Go Conv Pct	100.00%			100.00%	33.33%	100.00%	0.00%		100.00%	50.00%		100.00%
Total Net Yards	413	388		275	389	304	386	324	393	337	353	349
Total Off. Plays	70	63		72	68	68	63	64	62	50	65	61
Avg. Gain Per Play	5.9	6.2		3.8	5.7	4.5	6.1	5.1	6.3	6.7	5.4	5.7
Net Yards Rushing	83	69		83	89	84	130	57	80	106	114	81
Total Rushing Plays	19	11		34	25	16	26	25	19	25	27	30
Avg. Gain Per Rush	4.4	6.3		2.4	3.6	5.3	5.0	2.3	4.2	4.2	4.2	2.7
Net Yards Passing	330	319		192	300	220	256	267	313	231	239	268
Times Sacked	3	2	2	2	3	2	3	1	0	1	1	1
Yards Lost on Sacks	33	10	14	15	17	10	17	9	0	9	7	12
Gross Yards Passing	363	329	331	207	317	230	273	276	313	240	246	280
Pass Attempts	48	50	37	36	40	50	34	38	43	24	37	30
Pass Completions	34	31	24	23	25	30	22	20	27	17	22	20
Completion Pct	70.83%	62.00%	64.86%	63.89%	62.50%	60.00%	64.71%	52.63%	62.79%	70.83%	59.46%	66.67%
Avg. Gain Per Pass	6.5	6.1	8.1	5.1	7.0	4.2	6.9	6.8	7.3	9.2	6.3	8.6
Interceptions	1	2	1	2	1	0	1	1	2	0	3	1
Fumbles / Fum. Lost	0-0	1-1	2-1	0-0	0-0	2-2	0-0	4-2	2-1	3-1	2-1	0-0
Penalties	6	14	10	6	6	12	9	6	8	11	9	6
PenaltyYards	46	93	66	34	36	103	70	45	57	81	58	35
Punts	5	4	3	5	3	5	2	5	4	5	4	2
Gross Punting Average	39.4	44.8	40.3	51.2	46.3	44.2	50.5	50.6	45.5	51.6	47.3	54.0
Touchbacks	1	0	0	0	0	0	0	0	0	0	1	0
Inside20	1	2	3	1	0	2	2	0	1	1	1	1
Punts Blocked	0	0	0	0	0	0	0	0	0	0	0	0
Net Punting Average	33.8	39.5	40.3	45.2	41.3	38.6	50.5	47.8	44.8	42.6	39.5	48.0
Punt Returns	4	2	1	2	0	3	1	2	1	3	3	3
Punt Return Yards	35	9	0	12	0	17	0	15	0	3	27	21
Punt Return Avg.	8.8	4.5	0.0	6.0	0.0	5.7	0.0	7.5	0.0	1.0	9.0	7.0
Fair Catches	0	1	2	1	0	1	1	0	1	0	1	0
Kickoff Returns	0	3	2	2	0	2	1	0	2	2	0	0
Kickoff Return Yards	0	67	33	49	0	46	14	0	52	54	0	0
Kickoff Return Avg.	0.0	22.3	16.5	24.5	0.0	23.0	14.0	0.0	26.0	27.0	0.0	0.0
Time of Possession	31:06	25:08	32:43	32:39	36:18	26:32	30:30	26:52	23:31	27:01	30:01	31:41

# **2016 OFFENSIVE DRIVE CHARTS**

Week 1 - Sunday, Sept. 11, 2016 at Kansas City Drive Time Drive Yds Yds Time Time How # Net 1st Last How Received Poss Obtained Start Plays Gained Penalty Yards Scrimmage Given Up # Lost Downs 8:27 3:24 Kickoff SD 25 5 \* KC 1 1 11:51 69 6 75 Touchdown 6 14:06 6:51 SD 20 \* KC 6 5:57 o Touchdown 11:26 7:54 3:32 Punt KC 38 33 38 3 KC 4 Touchdown 4 3:39 0:58 2:41 Punt SD 6 8 38 o 38 2 SD 44 Punt 5 0:08 0:00 0:08 Punt SD 22 1 -1 O -1 O SD 22 End of Half 15:00 12:23 2:37 Kickoff SD 27 4 30 -5 25 1 KC 48 Punt 6 10:02 6:02 4:00 Punt o Field Goal 8 2:47 13:24 4:23 Kickoff SD 25 9 60 5 65 3 \* KC 10 Field Goal 9 12:53 11:20 1:33 Interception KC 44 4 8 O 8 O KC 36 Missed FG 10 9:18 6:49 2:29 Kickoff SD 17 4 27 o 27 1 SD 44 Punt 1:49 1:20 Kickoff 3 О o o o SD 25 3:09 SD 25 Punt 11 SD 35 1:03 Kickoff SD 25 o Punt 12 1:03 0:00 10 10 Week 2 - Sunday, Sept. 18, 2016 vs. Jacksonville Drive Time Time Time How Drive # Yds Yds Net 1st Last How <u>Plays</u> Penalty Poss Obtained **Yards** Received Start Gained **Downs** Scrimmage Given Up # Lost 10:14 SD 25 \* JAX 3 Touchdown 15:00 4:46 Kickoff 75 2 SD 33 5 8:04 5:04 3:00 Punt 13 o 13 SD 46 3 3:28 14:54 3:34 Interception JAX 34 7 34 O 34 3 \* JAX 6 Touchdown 4 12:05 9:54 2:11 Missed FG SD 44 5 54 2 56 3 \* JAX 2 Touchdown 5 8:49 5:13 3:36 Fumble JAX 18 6 16 -4 12 2 \* JAX 5 Fumble 6 2:46 0:51 1:55 Interception SD 31 3 -2 o -2 o SD 29 Punt 2 7 12.27 10:54 1:33 Punt SD 45 3 42 13 55 IAX 44 Touchdown 8 9:39 7:52 1:47 Punt SD 19 4 14 o 14 SD 33 Punt 9 7:06 2:48 4:18 Punt SD 7 7 73 20 93 4 JAX 45 Touchdown 10 12:54 7:00 5:54 Kickoff JAX 43 11 31 5 36 4 \* JAX 7 Field Goal 11 4:48 3:34 1:14 Downs SD 17 3 8 -5 3 O SD 20 Punt JAX 43 JAX 44 End of Game 12 1:04 0:00 1:04 Kickoff 2 -1 O -1 О Week 3 - Sunday, Sept. 25, 2016 at Indianapolis Yds Drive Time Time Time How Drive # Yds Net 1st Last How **Plays** Scrimmage Given Up # Received Poss Obtained Start Gained Penalty Yards **Downs** Lost o 5 О 8:53 7:04 1:49 Kickoff SD 24 3 5 SD 29 Punt 1 2 3:39 14:51 3:48 Kickoff SD 25 10 50 o 50 3 **IND 25** Field Goal 14:36 14:04 0:32 Interception IND 6 -10 -10 О \* IND 16 Field Goal 3 4 O 9 \* IND 17 4 6:25 1:50 4:35 Kickoff SD 19 58 O 58 3 Fumble 5 15:00 8:23 6:37 Kickoff SD 20 12 80 o 6 \* IND 1 Touchdown 80 1:07 Kickoff SD 25 0 SD 29 6 2:39 1:32 3 4 4 0 Punt 11:59 7:34 4:25 Punt SD 18 9 88 -15 73 3 \* IND 9 Field Goal 8 6:38 2:29 4:09 Punt SD 18 8 29 O 29 2 SD 47 Punt 9 1:17 1:02 0:15 Kickoff SD 25 2 22 -5 17 О SD 24 Fumble 10 0:00 0:00 0:00 Punt SD 18 o 20 О SD 18 Fumble 20 Week 4 - Sunday, Oct. 2, 2016 vs. New Orleans Drive Time Time Time How Yds Yds Net 1st Last How Drive # Poss Obtained Plays Received Lost Start Gained Penalty Yards Downs Scrimmage Given Up 1:53 Kickoff 8:39 SD 29 SD 37 10:32 2 4:40 1:10 3:30 Punt SD 38 62 o 62 4 NO 20 Touchdown Kickoff SD 25 3 9:20 7:04 2:16 75 О 75 2 SD 43 Touchdown 6:55 4:50 2:05 Interception 29 29 NO 12 Field Goal \* NO 1 5 2:27 0:13 2:14 Punt NO 47 11 53 -6 47 5 Touchdown 15:00 13:18 1:42 Kickoff SD 15 3 1 -10 -9 О SD 6 Punt 6 SD 30 9:00 0:45 Kickoff SD 25 Punt 8 7:16 4:41 2:35 Punt SD 4 7 28 О 28 2 SD 32 Punt 12:15 SD 26 14 70 4 74 NO 1 Touchdown 3:43 6:28 Punt 6 NO 26 Field Goal 10 11:27 8:39 2:48 Interception 6 12 15 -3 NO 29 11 6:50 6:40 0.10 Punt SD 10 3 О 3 О SD 10 Fumble 12 4:50 4:42 80:0 Kickoff SD 25 5 o 5 О SD 25 Fumble 1:57 1:10 0:47 Kickoff -12 -12 o SD 13 Interception 13

					Week 5 - Sunday	y, Oct. 9, 2	1016 at Oak	land				
Drive #	Time Received	Time Lost	Time Poss	How Obtained	Drive Start	# Plays	Yds Gained	Yds Penalty	Net Yards	1st Downs	Last Scrimmage	How Given Up
1 2	13:32 4:00	12:01 3:35		Interception Kickoff	OAK 30 SD 20	3 1	17 O	0 0	17 0	0 0	OAK 22 SD 20	Fumble Interception
3 4 5	1:27 7:13 2:47	13:07 4:24 1:39	2:49	Missed FG Kickoff Punt	SD 40 SD 25 SD 24	8 5 3	54 62 9	6 -5 -15	60 57 -6	3 1 0	OAK 29 * OAK 18 SD 18	Touchdown Field Goal Interception
6	15:00	12:31		Kickoff	SD 25	4	75	О	75	2	* OAK 18	Touchdown
7 8 9	11:25 4:41 1:09	10:10 3:54 0:00	0:47	Kickoff Kickoff Kickoff	SD 25 SD 25 SD 19	3 2 3	75 10 -3	0 0 0	75 10 -3	0 0	* OAK 1 SD 34 SD 16	Touchdown Fumble Punt
10 11	12:51 4:08	6:21 2:00	2:08	Kickoff Punt	SD 25 SD 33	12 7	75 32	0	75 32	6 2	* OAK 4 * OAK 18	Touchdown Downs
12	0:11	0:00	0:11	Punt	SD 21	1	0	О	0	О	SD 21	End of Game
Drive	Time	Time	Time	How	Week 6 - Thursda Drive	y, Oct. 13, #	, 2016 vs. D Yds	enver Yds	Net	lst	Last	How
#	Received	Lost		Obtained	Start	Plays	Gained	Penalty	Yards	Downs	Scrimmage	
1	15:00	8:00		Kickoff	SD 25	12	90	-15	75 	5	* DEN 5	Touchdown
3	5:38 5:40	10:35 3:28		Kickoff	SD 6 SD 22	18 3	70 8 -	5 0	75 8 -	6 0	* DEN 19 SD 30	Field Goal Punt
4 5	2:17 12:51	1:05		Punt	SD 49 SD 46	5	5 51	0	5 51	0	DEN 46 * DEN 3	Punt Field Goal
6 7	9:15 6:22	7:15 3:31	2:00	Fumble Punt	DEN 20 SD 36	4	7 25	0 25	7 50	0	* DEN 13 * DEN 14	Field Goal Field Goal
8 9	0:09 8:08	12:04 5:45		Missed FG Kickoff	SD 46 SD 25	5 3	16 -11	0 0	16 -11	1 0	DEN 38 SD 14	Punt Punt
10	3:35	3:03		Fumble	SD 29	3	4	5	9	0	SD 38	Punt
					Week 7 - Sunday	. Oct. 23.	2016 at Atl	anta				
Drive	Time	Time	Time		Drive	#	Yds	Yds	Net	lst	Last	How
#_	Received	Lost		Obtained	Start	Plays	Gained	Penalty	Yards	Downs	Scrimmage	<del></del>
1 2	15:00 6:26	10:55 3:30		Kickoff Kickoff	SD 25 SD 25	7 5	75 21	0 0	75 21	3 2	* ATL 2 SD 46	Touchdown Interception
3 4	2:34 9:06	13:29 7:56		Kickoff Kickoff	SD 17 SD 8	10 3	61 -1	0	61 -1	3 0	ATL 22 SD 7	Field Goal Punt
5 6	6:07 4:31	4:31 1:02	1:36	Kickoff Kickoff	SD 25 SD 25	3 7	-10 80	-5 -5	-15 75	0	SD 17 * ATL 3	Fumble Touchdown
7	13:14	12:10		Punt	SD 11	3	7	-3	75	0	SD 18	Punt
8	8:05	4:50	3:15	Punt	SD 31	8	50	0	50	3	* ATL 19	Field Goal
9 10	13:23 3:32	5:59 0:18		Kickoff Interception	SD 25 SD 35	15 12	79 50	-4 O	75 50	3	* ATL 5 * ATL 15	Touchdown Field Goal
11	12:12	9:01	3:11	Downs	ATL 43	6	14	5	19	2	ATL 24	Field Goal
Drive	Time	Time	Time	Нош	Week 8 - Sunday Drive	y, Oct. 30, #	2016 at De Yds	nver Yds	Net	lst	Last	How
#	Received	Lost		Obtained	Start	Plays	Gained	Penalty	Yards	Downs	Scrimmage	
1	11:05	7:24		Kickoff	SD 15	7	85	0	85	3	* DEN 7	Touchdown
3	5:55 2:59	4:16 2:04		Punt Punt	SD 27 DEN 45	3 3	-8	0 -5	-13	0 0	SD 33 SD 42	Punt Punt
4 5	1:10 11:56	13:08 9:10	2:46	Punt Punt	SD 31 SD 39	5 4	18 2	O 5	18 7	1 1	SD 49 SD 46	Punt Interception
6 7	9:10 4:37	7:57 0:54	3:43	Kickoff Fumble	SD 18 SD 16	3 11	6 47	0 10	6 57	0 4	SD 24 DEN 27	Punt Missed FG
	0:14	0:00		Downs	SD 47 SD 25	3	-3 7	0	-3 7	0	SD 47 SD 32	End of Half Interception
10 11	12:45 11:44	12:30 4:02	0:15	Kickoff Fumble	SD 25 SD 2	2 13	0 105	O -7	, 0 98	0 6	SD 25 * DEN 14	Interception Touchdown
12 13	12:32 5:19	9:43 2:36		Kickoff Kickoff	SD 25 SD 25	5 11	13 78	0 -5	13 73	1 4	SD 38 * DEN 2	Punt Downs
14	2:08	1:12	0:56	Punt	SD 33	6	13	0	13	1	SD 46	Downs
					Week 9 - Sunday,	Nov. 6, 20	)16 vs. Tenr	iessee				
Drive #	Time Received	Time Lost	Time	How Obtained	Drive Start	# Plays	Yds Gained	Yds Penalty	Net Yards	1st Downs	Last Scrimmage	How Given Un
						•		-			_	
1 2 	15:00 8:55	10:02 4:11	4:44	Kickoff Punt 	SD 25 50	9 10	75 55	0 -20	75 35	5 3	* TEN 13 * TEN 15	Touchdown Field Goal
3 4	2:09 11:14	14:18 6:51		Punt Kickoff	SD 13 SD 25	5 7	88 23	- 1 - 4	87 19	5 2	* TEN 6 SD 44	Touchdown Punt
5 6	5:13 2:24	2:35 1:32	2:38	Punt Interception	SD 12 TEN 15	4 6	27 10	-3 0	24 10	2 1	SD 36 * TEN 5	Punt Field Goal
7	0:14	0:00		Kickoff	SD 25	1	-1	0	-1	0	SD 25	End of Half
8	12:19	5:28	6:51	Kickoff	SD 25	14	58	17	75	8	* TEN 1	Touchdown
9 10	0:17 9:51	12:50 6:05		Punt Kickoff	SD 22 SD 25	5 7	20 62	0 -5	20 57	1 2	SD 42 * TEN 18	Punt Field Goal
11	2:45	0:00		Kickoff	SD 25	8	59	0	59	2	* TEN 16	End of Game

					Week 10 -	Sunday					_		
Drive	Time	Time		How	Drive		#	Yds	Yds	Net	lst	Last	How
#	Received	Lost	Poss	Obtained	Start		Plays	Gained	Penalty	Yards	Downs	Scrimmage	Given Up
1	15:00	12:00	3:00	Kickoff	SD 25		6	13	O	13	1	SD 38	Punt
2	5:34	4:30		Punt	SD 3		3	1	5	6	О	SD 9	Punt
3	2:54	14:51	3:03	Punt	SD 27		7	24	22	46	3	MIA 27	Field Goal
4	12:30	7:37	4:53	Punt	SD 20		9	80	О	80	6	* MIA 11	Touchdown
5	2:50	0:45	2:05	Kickoff	SD 25		8	39	0	39	3	MIA 36	Punt
6	12:29	5:36	6:53	Kickoff	SD 25		12	58	17	75	5	* MIA 7	Touchdown
7	1:43	13:41	3:02	Kickoff	SD 21		5	12	5	17	1	SD 38	Punt
8	13:41	12:38	1:03	Muffed Punt	MIA 5		4	О	3	3	1	* MIA 2	Interceptio
9	11:33	6:59		Punt	SD 12		8	54	4	58	4	MIA 30	Interceptio
10	5:06	4:04		Punt	SD 42		4	53	5	58	2	SD 49	Touchdowr
11	2:57	1:01		Kickoff	SD 25		4	33	О	33	2	MIA 42	Interceptio
12	1:01	0:37	0:24	Kickoff	SD 25		2	12	О	12	1	SD 37	Interceptio
					Week 12 - 5	Sunday.	Nov. 27. 2	2016 at Ho	uston				
Drive	Time	Time	Time	How	Drive		#	Yds	Yds	Net	1st	Last	How
#	Received	Lost		Obtained	Start		Plays	Gained	Penalty	Yards	Downs	Scrimmage	
	Neceivea	LOSE	1 033	Obtained	Start		i iuy5	Guinea	1 Charty	ididə	DOWNS	Scriminage	GIVEII OP
1	15:00	12:46	2:14	Kickoff	SD 25		3	7	О	7	О	SD 32	Punt
2	10:18	6:29		Punt	SD 20		5	32	5	37	3	HST 43	Punt
3	3:44	1:27	2:17	Punt 	SD 21		3	-5	10	5	1	SD 26	Punt
4	11:11	6:44		Kickoff	SD 26		6	64	10	74	3	SD 48	Touchdowr
5	4:47	1:54		Interception	SD 37		5	63	0	63	3	HST 21	Touchdowr
6	0:20	0:00	0:20	Punt	SD 49		4	15	0	15	1	HST 36	Missed FG
7	11:02	7:36		Punt	SD 8		6	14	О	14	1	SD 22	Punt
8	6:47	4:37	2:10	Fumble 	SD 21		3	10	-10	О	O	SD 21	Interceptio
9	14:09	9:52		Kickoff	SD 25		7	72	3	75	5	* HST 12	Touchdowr
10 11	9:04 4:25	7:06 2:17		Interception Downs	SD 44 SD 38		3 5	9 21	-5 -10	4 11	0 1	SD 48 SD 49	Punt Punt
••	4.23	2.17	2.00	Downs	35 30		J	21	-10			35 47	ran
					Week 13 - S	unday,	Dec. 4, 20	16 vs. Tam	pa Bay				
Drive	Time	Time	Time	How	Drive		#	Yds	Yds	Net	1st	Last	How
#	Received	Lost	Poss	Obtained	Start		Plays	Gained	Penalty	Yards	Downs	Scrimmage	Given Up
1	15:00	10:53	4:07 Kid	ckoff	SD 25	8	75	0	75	4	TB 35	Touchdown	
2	8:59	5:34		terception	SD 49	5	25	-10	15	1	TB 36	Missed FG	
3	1:08	10:04	6:04 Kid	ckoff	SD 25	11	 75	0	75	6	* TB 2	Touchdown	
4	9:01	7:54	1:07 Pu		SD 32	3	18	-11	7	0	SD 39	Punt	
5	0:45	0:00	0:45 Mi		SD 21	2	7	0	7	0	SD 21	End of Half	
6	8:25	6:26	1:59 Kid	ckoff	SD 25	6	15	-10	5	1	SD 30	Punt	
7	4:32	4:25	0:07 Pu		SD 8	1	0	0	0	0	SD 8	Interception	
8	4:25	1:33	2:52 Kid		SD 25	5	75	0	75	3	TB 40	Touchdown	
9	13:03	 11:15	1:48 Kid	 koff	SD 25	3	1		-4	 O	SD 21	Punt	
10	9:01	2:56	6:05 Kid	ckoff	SD 25	10	39	5	44	3	TB 31	Interception	

# **2016 DEFENSIVE DRIVE CHARTS**

Week 1 - Sunday, Sept. 11, 2016 at Kansas City Drive Time Yds Yds Net Time Time How Drive # 1st Last How <u>Plays</u> # Poss Obtained Start Gained Penalty Yards Scrimmage Given Up Received **Downs** Lost 11:51 3:09 Kickoff KC 25 SD 29 Field Goal 15:00 46 2:30 Kickoff 2 8:27 5:57 KC 25 25 30 SD 45 KC 25 3 KC 7 3 -5 -18 О Punt 14:06 11:26 2:40 Kickoff -13 KC 44 Punt 5 0:58 0:08 0:50 Punt KC 25 5 28 O 28 1 SD 47 Punt 6 10:02 KC 11 3 О О 6:02 2:47 3:15 Kickoff KC 25 7 75 o 75 3 SD 9 Touchdown 13:24 12:53 KC 25 2 12 О Interception 9 11:20 9:18 2:02 Missed FG KC 44 56 О 56 4 SD 19 SD 15 Touchdown 10 6:49 3:09 3:40 Punt KC 23 12 62 О 62 3 Field Goal \* SD 5 1:03 0:46 Punt SD 42 37 5 42 Touchdown 11 \* SD 2 12 15:00 9:53 5:07 Kickoff KC 30 10 70 О 70 5 Touchdown Week 2 - Sunday, Sept. 18, 2016 vs. Jacksonville Drive Time Time Time How Drive # Yds Yds Net 1st Last How # Received Lost Poss Obtained Start Plays Gained Penalty Yards **Downs** Scrimmage Given Up JAX 19 8:04 2:10 Kickoff 3 -5 5 O 10:14 10 JAX 24 Punt 5:04 3:28 1:36 Punt JAX 14 3 О О JAX 20 Interception 6 3 14.54 12:05 2:49 Kickoff IAX 25 6 39 0 39 2 SD 36 Missed FG 9:54 8:49 1:05 Kickoff JAX 25 3 3 -10 -7 O JAX 22 Fumble 2:46 JAX 6 SD 39 5:13 2:27 Fumble 5 41 55 Interception 5 14 3 5 2 6 0:00 Punt JAX 8 o 44 SD 44 End of Half 7 15:00 12:27 2:33 Kickoff JAX 24 3 11 -10 1 O JAX 25 Punt 8 10:54 9:39 1:15 Kickoff JAX 25 4 17 -5 12 JAX 37 Punt 7:06 0:46 Punt JAX 28 О 24 SD 48 Punt 2:48 10 12:54 4:54 Kickoff JAX 25 12 75 О 75 5 \* SD 4 Touchdown 11 7:00 4:48 2:12 Kickoff JAX 25 58 О 58 2 SD 17 Downs 2:30 Punt JAX 40 SD 15 Touchdown 12 3:34 1:04 60 O 60 4 Week 3 - Sunday, Sept. 25, 2016 at Indianapolis Drive Time Time Time How Net Drive # Yds Yds 1st Last How Received Poss Obtained Start Plays Gained Penalty Yards **Downs** Scrimmage Given Up Lost 15:00 8:53 6:07 Kickoff **IND 22** 5 58 3 SD 20 Field Goal 53 3:39 9 5 2 3:25 Punt **IND 15** 65 20 85 SD 6 Touchdown 14:51 IND 29 О 3 14:36 0:15 Kickoff 1 O O O **IND 29** Interception 6:25 7:39 Kickoff **IND 25** 11 O SD 15 Field Goal 4 14:04 60 60 4 5 1:50 0:55 0:55 Fumble **IND 38** 4 28 -5 23 2 SD 28 Fumble 6 0:55 0.000:55 Kickoff IND 25 2 0 0 0 O IND 24 End of Half 7 8:23 2:39 5:44 Kickoff **IND 25** 10 75 O 75 5 \* SD 1 Touchdown 1:32 11:59 4:33 Punt IND 32 -25 5 2 IND 37 7:34 6:38 0:56 Kickoff IND 25 4 12 -5 IND 32 Punt 1 2:29 IND 17 2 IND 37 10 1:17 1:12 Punt o 83 Touchdown 6 83 o 11 1:02 0:00 1:02 Fumble SD 44 3 4 -5 -1 SD 45 Punt Week 4 - Sunday, Oct. 2, 2016 vs. New Orleans Time Yds Drive Time Time How Drive # Yds Net 1st Last How # Received Lost Poss Obtained Start **Plays** Gained Penalty Yards Downs Scrimmage Given Up NO 25 2 8:39 4:40 3:59 Punt NO 21 6 o 1 NO 28 Punt 3 1:10 7:04 9:20 6:50 Kickoff NO 25 14 1 80 0 -5 O 75 O 5 0 SD 4 Touchdown 0:09 NO 25 Kickoff 6:55 NO 25 Interception 4:50 2:27 2:23 Kickoff NO 11 3 -4 -1 -5 -9 o NO 2 Punt End of Half 0:00 Kickoff o -1 NO 24 6 0:13 0:13 NO 24 О 9:00 Punt SD 48 13:18 4:18 48 o 48 4 SD 1 Touchdown 3 4 О NO 34 2 9 4:41 3:43 0:58 Punt NO 28 3 o О NO 30 Punt 2 10 12:15 11:27 0:48 Kickoff NO 25 4 o О NO 29 Interception 8:39 6:50 NO 25 5 19 19 NO 44 12 6:40 4:50 1:50 Fumble SD 13 13 o 13 SD 5 Touchdown Fumble 31 31 3 Touchdown o 14 1:10 0:00 1:10 Interception SD 31 3 -3 -3 SD 33 End of Game

					Week 5 - Sund	lay Oct 9 2	N16 at Nak	land				
Drive	Time	Time	Time	How	Drive	#	Yds	Yds	Net	lst	Last	How
#	Received	Lost	Poss	Obtained	Start	Plays	Gained	Penalty	Yards	Downs	Scrimmage	Given Up
1	15:00	13:32	1.28	Kickoff	OAK 25	4	14	О	14	1	OAK 39	Interception
2	12:01	4:00	8:01	Fumble	OAK 11	16	97	-10	87	5	* SD 2	Field Goal
3	3:35	1:27		Interception	SD 32	4	10	-10	0	O	SD 32	Missed FG
4 5	13:07 4:24	7:13 2:47		Kickoff Kickoff	OAK 25 OAK 25	11 3	55 3	12 0	67 3	3 O	* SD 8 OAK 28	Field Goal Punt
6	1:39	0:00		Interception	SD 44	4	6	0	6	О	SD 38	Field Goal
7	12:31	11:25		Kickoff	OAK 25	5	75	О	75	2	OAK 36	Touchdown
8 9	10:10 3:54	4:41 1:09		Kickoff Fumble	OAK 25 SD 38	10 6	55 38	-10 0	45 38	3 2	SD 30 SD 21	Field Goal Touchdown
10	15:00	12:51	2:09	Punt	SD 32	4	26	6	32	3	* SD 1	Touchdown
11	6:21	4:08		Kickoff	OAK 25	3	8	О	8	О	OAK 33	Punt
12	2:00	0:11	1:49	Downs	OAK 35	3	2	О	2	0	OAK 37	Punt
					Week 6 - Thurso	day, Oct. 13,	2016 vs. D	enver				
Drive	Time	Time	Time	How	Drive	#	Yds	Yds	Net	1st	Last	How
#	Received	Lost	Poss	Obtained	Start	Plays	Gained	Penalty	Yards	Downs	Scrimmage	Given Up
1	8:00	5:38	2:22	Kickoff	DEN 25	5	21	О	21	1	DEN 46	Punt
2	10:35	7:48	2:47	Kickoff	DEN 25	6	17	0	17	1	DEN 42	Punt
3 4	7:48 3:28	5:40 2:17	2:08 1:11	Muffed Punt Punt	SD 11 DEN 16	4 3	0 9	0	9	0	* SD 11 DEN 25	Field Goal Punt
5	1:05	0:00		Punt	DEN 10	3	13	-5	8	0	DEN 13	End of Half
6 7	15:00 10:41	12:51 9:15		Kickoff Kickoff	DEN 17 DEN 24	3 4	4 13	-5 O	-1 13	O 1	DEN 16 DEN 36	Punt Fumble
8	7:15	6:22	0:53	Kickoff	DEN 25	3	5	0	5	0	DEN 30	Punt
9	3:31	0:09		Kickoff  Punt	DEN 25	7 O	47	-10	37	2	SD 38  DEN 3	Missed FG
10 11	12:04 11:59	11:59 8:08	3:51	Muffed Kickoff	DEN 3 DEN 49	11	0 66	-3 -15	-3 51	0 4	* SD 5	Safety Touchdown
12 13	5:45 3:03	3:35 0:27		Punt Punt	DEN 37 DEN 16	7 11	44 56	-10 O	34 56	3 4	SD 40 SD 28	Fumble Field Goal
14	0:27	0:00	0:27	Onside Kick	DEN 46	4	9	О	9	О	SD 45	Downs
					Week 7 - Sund	ay, Oct. 23,	2016 at Atl	anta				
Drive	Time	Time	Time	How	Drive	#	Yds	Yds	Net	1st	Last	How
#	Received	Lost	Poss	Obtained	Start	Plays	Gained	Penalty	Yards	Downs	Scrimmage	Given Up
1	10:55	6:26	4:29	Kickoff	ATL 25	10	51	О	51	3	SD 24	Field Goal
2	3:30	2:34		Interception	SD 10	4	1	0	1	О	* SD 9	Field Goal
3	13:29	9:06		Kickoff	ATL 25	7	90	-15	75	3	* SD 17	Touchdown
4 5	7:56 1:02	6:07 0:00		Punt Kickoff	50 ATL 26	4 3	50 5	0	50 5	2 1	SD 30 ATL 38	Touchdown End of Half
6	15:00	13:14	1:46	Kickoff	ATL 25	3	16	-10	6	0	ATL 31	Punt
7	12:10	8:05		Punt	ATL 24	7	22	-5	17	2	ATL 41	Punt
8	4:50	13:23	6:27	Kickoff	ATL 25	13	62	0	62	5	* SD 13	Field Goal
9 10	5:59 0:18	3:32 0:00		Kickoff Kickoff	ATL 25 ATL 25	5 4	35 35	-10 0	25 35	2 2	50 SD 40	Interception Missed FG
11	15:00	12:12		Kickoff	ATL 25	7	19	0	19	1	ATL 45	Downs
	15:00	12:12	2:46	KICKOII	AIL 25	,	19	U	19	'	ATL 45	DOWNS
					Week 8 - Sund	lay, Oct. 30,	2016 at De	nver				
Drive	Time	Time	Time	How	Drive	#	Yds	Yds	Net	1st	Last	How
#	Received	Lost	Poss	Obtained	Start	Plays	Gained	Penalty	Yards	Downs	Scrimmage	Given Up
1	15:00	11:05	3:55	Kickoff	DEN 25	9	65	О	65	3	* SD 10	Field Goal
2 3	7:24 4:16	5:55 2:59		Kickoff Punt	DEN 25 DEN 5	3 3	8 2	0	8 2	0	DEN 33 DEN 7	Punt Punt
4	2:04	1:10		Punt	DEN 20	3	2	-5	-3	o	DEN 17	Punt
5	13:08	11:56		Punt	DEN 20	3	6	-10	-4	О	DEN 16	Punt
6 7	7:57 0:54	4:37 0:14		Punt Missed FG	DEN 32 DEN 35	7 5	52 19	o 0	52 19	2 1	* SD 7 SD 46	Fumble Downs
8	13:30	12:45		Interception	SD 10	2	10	О	10	1	* SD 3	Touchdown
9	12:30	11:44		Interception	SD 7	2	5	0	5	О	* SD 11	Fumble
10 11	4:02 9:43	12:32 8:02		Kickoff Punt	DEN 25 DEN 2	13 5	70 14	5 0	75 14	5 1	* SD 1 DEN 16	Touchdown Interception
12	8:02	5:19	2:43	Kickoff	DEN 25	6	71	О	71	2	* SD 4	Field Goal
13 14	2:36 1:12	2:08 0:00		Downs Downs	DEN 2 SD 46	3 2	1 -2	0	1 -2	0	DEN 3 SD 47	Punt End of Game
					Week 9 - Sunda	y, Nov. 6, 20	16 vs. Tenn	essee				
Drive	Time	Time	Time		Drive	#	Yds	Yds	Net	1st	Last	How
#_	Received	Lost	Poss	Obtained	Start	Plays	Gained	Penalty	Yards	Downs	Scrimmage	Given Up
1	10:02	8:55	1:07	Kickoff	TEN 10	3	4	О	4	О	TEN 14	Punt
2	4:11	2:09	2:02	Kickoff	TEN 25	3	7	0	7	0	TEN 32	Punt
3	14:18	11:14		Kickoff	TEN 25	8	60	15	75	5	* SD 16	Touchdown
4 5	6:51 2:35	5:13 2:24		Punt Punt	TEN 27 TEN 21	3 1	5 0	0 0	5 0	0 0	TEN 32 TEN 21	Punt Interception
6	1:32	0:14		Kickoff	TEN 25	7	75	o	75	4	* SD 7	Touchdown
7	15:00	12:19	2:41	Kickoff	TEN 25	9	75	О	75	5	* SD 14	Touchdown
8 9	5:28 2:31	2:31		Kickoff	TEN 35	5 3	11 8	5 0	16 8	2	SD 47	Fumble
	2:31	0:17		Kickoff	TEN 25				8	0	TEN 33	Punt
10 11	12:50 6:05	9:51 4:51		Punt Kickoff	TEN 20 TEN 25	7 3	75 4	5 0	80 4	3 0	* SD 8 TEN 29	Touchdown Interception
10	4.51	2.45		Vickoff	TEN 25	10	40	_	75	_	* SD 1	Touchdown

2:45

2:06 Kickoff

TEN 25

\* SD 1

Touchdown

					Week 10 - S	unday	, Nov. 13,	2016 vs. N	liami				
Drive	Time	Time	Time	How	Drive		#	Yds	Yds	Net	1st	Last	How
#	Received	Lost	Poss	Obtained	Start		Plays	Gained	Penalty	Yards	Downs	Scrimmage	Given Up
1	12:00	5:34	6:26	Punt	MIA 11		10	46	О	46	4	SD 43	Punt
2	4:30	2:54		Punt	MIA 38		3	1	0	1	0	MIA 39	Punt
3	14:51	12:30	2:21	Kickoff	MIA 17		3	9	0	9	0	MIA 26	Punt
4	7:37	2:50	4:47	Kickoff	MIA 26		9	74	О	74	4	SD 39	Touchdown
5	0:45	0:00	0:45	Punt	MIA 7		1	1	0	1	О	MIA 7	End of Half
6	15:00	12:29	2:31	Kickoff	MIA 25		5	75	О	75	3	* SD 2	Touchdown
7	5:36	1:43	3:53	Kickoff	MIA 25		8	75	О	75	4	* SD 18	Touchdown
8	12:38	11:33	1:05	Interception	MIA 20		3	-1	0	-1	0	MIA 19	Punt
9	6:59	5:06	1:53	Interception	MIA 41		3	1	-10	-9	О	MIA 32	Punt
10	4:04	2:57		Kickoff	MIA 25		5	57	9	66	2	* SD 9	Field Goal
11	0:37	0:00	0:37	Interception	MIA 47		1	-1	О	-1	0	MIA 47	End of Game
					Week 12 - Sı	ınday,	Nov. 27, 2	2016 at Ho	uston				
Drive	Time	Time	Time	How	Drive	,	#	Yds	Yds	Net	1st	Last	How
#	Received	Lost	Poss	Obtained	Start		Plays	Gained	Penalty	Yards	Downs	Scrimmage	Given Up
							-		=			_	-
1	12:46	10:18		Punt	HST 18		5	34	-5	29	1	HST 47	Punt
2	6:29	3:44	2:45	Punt	HST 5		5	16	5	21	1	HST 26	Punt 
3	1:27	11:11		Punt	HST 28		10	69	3	72	5	* SD 1	Touchdown
4 5	6:44 1:54	4:47 0:20		Kickoff Kickoff	HST 25 HST 25		4 3	24 7	0 -15	24 -8	2 0	HST 49 HST 17	Interception Punt
	1.54	0.20	1:34	RICKOII	H31 25							ПЗТ 17	Punt
6	15:00	11:02		Kickoff	HST 25		7	29	0	29	2	SD 46	Punt
7	7:36	6:47	0:49	Punt	SD 48		2	20	5	25	1	SD 43	Fumble
8	4:37	14:09	5:28	Interception	SD 38		9	36	О	36	3	* SD 2	Field Goal
9	9:52	9:04		Kickoff	HST 25		2	16	О	16	1	HST 41	Interception
10	7:06	4:25		Punt	HST 20		9	42	0	42	3	SD 38	Downs
11 12	2:17 0:14	0:14 0:00		Punt Onside Kick	HST 13		9 2	60 0	0	60 0	3	SD 27 SD 41	Field Goal
12	0:14	0:00	0:14	Onside Rick	SD 41		2	U	U	U	U	SD 41	Interception
					Week 13 - Su	nday,	Dec. 4, 20	16 vs. Tam	pa Bay				
Drive	Time	Time	Time	How	Drive		#	Yds	Yds	Net	1st	Last	How
#	Received	Lost	Poss	Obtained	Start		Plays	Gained	Penalty	Yards	Downs	Scrimmage	Given Up
1	10:53	8:59	1:54 Kid	ckoff	TB 25	5	18	0	18	1	TB 43	Interception	
2	5:34	1:08	4:26 Mi		TB 44	8	66	-10	56	5	* SD 2	Touchdown	
3	10:04	9:01	1:03 Kid		TB 25	3	1	0	1	0	TB 26	Punt	
4	7:54	0:45	7:09 Pu	ınt	TB 28	14	74	-15	59	4	* SD 13	Missed FG	
5	15:00	8:25	6:35 Kid	ckoff	TB 25	13	67	-1	66	4	* SD 9	Field Goal	
6	6:26	4:32	1:54 Pu	ınt	TB 30	3	8	0	8	0	TB 38	Punt	
7	1:33	13:03	3:30 Kid	ckoff	TB 25	8	 54	5	59	2	* SD 16	Field Goal	
8	11:15	9:01	2:14 Pu		TB 46	4	54	0	54	3	* SD 12	Touchdown	

# **2016 PARTICIPATION CHART**

		_					20	101	AKI		PAII	ON	СП	AKI					
2016 San Di Month	ego Charg Sep.	ers Part Sep.	ticipatio Sept.	oct.	Oct.	Oct.	Oct.	Oct.	Nov.	Nov.	Nov.	Dec.	Dec.	Dec.	Dec.	Jan.			
Day	11	18	25	2	9	13	23	30	6	13	27	4	11	18	24	1			
Location	at	vs	at	vs	at	vs	at	at	vs	vs	at	vs	at	vs	at	vs	Career Consec.	Injury	2016
<b>Opponent</b> Addae	KC SS	JAX SS	IND	NO	OAK	DEN	ATL	DEN	TEN	MIA	HOU SS	<b>TB</b> SS	CAR	OAK	CLE	KC	<b>G-S G-S</b> 44-23 2-2	<b>DNP</b> 8	<b>G-S</b> 4-4
K. Allen	WR	ir	ina ir	ina ir	ina ir	ina ir	ina ir	ina ir	ina ir	ina ir	ir	ir					38-37 0-0	11	1-1
Attaochu	sub	sub	sub	sub	OLB	sub	ina	ina	ina	sub	sub	ir					34-13 0-0	4	8-1
Bailey	ir	nor	nor	nor	nor	nor	nor	nor	nor	nor	nor	nor					0-0 0-0	1	0-0
Barksdale Benjamin	RT WR	RT WR	RT sub	RT WR	ina sub	RT WR	RT sub	RT sub	RT WR	RT ina	RT sub	RT WR					81-58 7-7 65-27 2-1	1 1	11-11 11-6
Bosa	exe	ina	ina	ina	sub	DE	DE	DE	OLB	DE	DE	DE					8-7 8-7	3	8-7
Boyko	nor	nor	nor	nor	ps					0-0 0-0	0	0-0							
Brown	sub	sub	sub	ILB	ILB	ILB	ILB	ILB	ina	ina	ina	ina					8-5 0-0	4	8-5
Burgess Burse	nor ina	nor sub	nor ps	nor ps	nor ps	nor ps	nor ps	nor dnp	ps sub	ps sub	nor sub	nor sub					0-0 0-0 17-0 4-0	0 0	0-0 5-0
Burwell	ina	ina	sub	sub	sub	ina	ina	ina	nor	ps	ina	ina					14-0 0-0	0	3-0
Butler	nor	nor	nor	nor	nor	nor	nor	nor	sub	ina	sub	sub					11-0 2-0	1	3-0
Carlis	ir	ir	ir	ir	ir	ir	ir	ir	ir	ir	ir	ir					0-0 0-0	12	0-0
Carrethers Chestnut	ina ir	ina ir	ina ir	ina nor	ps nor	ps nor	ps nor	ps nor	ps nor	ps nor	ps nor	sub nor					21-3 1-0 0-0 0-0	0	1-0 0-0
Clark	ir	ir	ir	ir	ir	ir	ir	ir	ir	ir	ir	ir					0-0 0-0	12	0-0
Clemens	dnp	sub	dnp	dnp	dnp	sub					52-21 7-0	0	8-0						
Cleveland	ps :-	ps :-	sub	sub	ina	ina :-	ina	ina	sub	sub	ina	ina					14-1 0-0	2	4-0 0-0
Cumberland Davis	ir nor	ir nor	ir nor	ir nor	ir nor	ir nor	ir nor	ir nor	ir nor	ir ina	ir ina	ir ina					65-44 0-0 10-0 0-0	12 0	0-0
Desir	sub	sub	sub	sub	sub	ina	nor	nor	nor	nor	nor	nor					24-7 0-0	0	5-0
Dunlap	LT	LT	ina	ina	LT					96-63 8-8	2	10-10							
Dzubnar Emanuel	sub OLB	sub OLB	sub OLB	sub OLB	ina sub	ir OLB	ir OLB	ir OLB	ir ILB	ir ILB	ir sub	ir OLB					20-0 0-0 27-13 13-1	8 0	4-0 12-10
Eulls	ps	ps	ps	ps	nor	nor	nor	nor	nor	nor	ps	ps					4-0 0-0	0	0-0
Farrow	dnp	sub	sub	sub	dnp	sub					10-0 7-0	0	10-0						
Fields	nor	nor	nor	nor	nor	nor	nor	nor	nor	nor	ps	ps					5-0 0-0	0	0-0
Flowers Fluker	CB RG	CB RG	CB RG	ina RG	ina RG	ina RG	ina RG	CB RG	CB RG	CB RG	ina RG	ina RG					119-117 0-0 55-55 15-15	6 0	6-6 12-12
Franklin	LG	LG	LG	LG	LG	LG	LG	LG	LG	LG	LG	LG					85-85 12-12	0	12-12
Gardner	ps	ps	ps	ps	nor					0-0 0-0	0	0-0							
Gates	TE	sub	ina	ina	TE	TE	sub	TE	TE	sub	sub	TE					200-182 8-1	2	10-6
Gordon Hairston	sub sub	RB sub	RB LT	RB LT	RB RT	sub sub	RB sub	RB sub	RB dnp	RB sub	RB sub	RB sub					26-22 12-6 68-29 3-0	0 0	12-10 11-3
Hayward	CB	sub	sub	CB					63-30 44-9	0	12-10								
Hekking	ir	ir	ir	ir	ir	ir	ir	ir	ir	ir	ir	ir					0-0 0-0	12	0-0
Henry	sub	TE	TE	TE	TE	TE	TE	TE	ina	TE	TE	sub					11-9 3-0	1	11-9
Herndon Hillman	ir nor	ir nor	ir nor	ir nor	ir nor	ir nor	ir nor	ir nor	ir nor	ir nor	ir ina	ir ina					8-2 0-0 53-14 0-0	12 0	0-0 0-0
Ingram	OLB	OLB	OLB	OLB	OLB	OLB	OLB	OLB	OLB	OLB	OLB	OLB					57-40 35-35	0	12-12
Inman	WR	WR	WR	WR	WR	WR	WR	WR	WR	WR	WR	WR					33-19 15-15	0	12-12
S. Johnson	ir :-	ir	ir	ir	ir	ir	ir	ir	ir	ir	ir :-	ir					98-67 0-0 0-0 0-0	12 12	0-0 0-0
Johnstone Kaser	ir sub	ir sub	ir sub	ir sub	ir sub	ir sub	ir sub	ir sub	ir sub	ir sub	ir sub	ir sub					12-0 12-0	0	12-0
King	nor	nor	nor	nor	ps	ps	ps	ps	sub	sub	nor	nor					2-0 0-0	0	2-0
Krause	ps	ps	nor	nor	nor	nor	nor	nor	nor	nor	nor	nor					2-0 0-0	0	0-0
Lambo Landrum	sub ps	sub ps	sub ps	sub ps	sub ps	sub ps	sub sub	sub sub	sub sub	sub sub	sub sub	sub sub					28-0 28-0 6-0 6-0	0 0	12-0 6-0
Lee	nor	nor	nor	nor	nor	nor	nor	nor	nor	ps	ps	ps					0-0 0-0	0	0-0
Lissemore	ir	ir	ir	ir	ir	ir	ir	ir	ir	ir	ir	ir					69-21 0-0	12	0-0
Liuget	DT	DT	DT	DT	DT	DT	DT	DT	DT	DT	DT	DT					86-84 12-12	0	12-12
Lowery Mager	FS sub	FS sub	FS sub	FS CB	SS CB	FS CB	FS CB	FS ina	FS ina	FS CB	FS CB	FS CB					112-84 44-29 20-9 3-3	0 2	12-12 10-7
Marcordes	ir	ir	ir	ir	ir	ir	nor	nor	nor	nor	nor	nor					0-0 0-0	6	0-0
McCain	nor	nor	nor	nor	nor	nor	nor	nor	nor	nor	ps	ps					20-0 0-0	0	0-0
McCluster McCoil	nor	nor	sub	sub	sub	sub	sub				les-NFI r						89-27 0-0	1 0	6-0 12-2
McCoil McDonald	sub ps	sub ps	SS ps	SS ps	sub ps					12-2 12-0 0-0 0-0	0	0-0							
McGee	ps	ps	ps	ps	ps	ps	ps	ps	ps	ps	ps	ps					0-0 0-0	0	0-0
McGrath	sub	sub	TE	sub	TE	sub	TE	TE	sub	sub	sub	sub					30-13 12-0	0	12-4
Mebane Norwood	NT nor	NT nor	NT nor	NT nor	NT ps	NT ps	NT ps	NT ps	NT nor	NT nor	ir nor	ir nor					141-135 0-0 10-2 0-0	2	10-10 0-0
Oliver	ir	ir	ir	ir	ir	ir	ir	ir	ir	ir	ir	ir					22-8 0-0	12	0-0
Palepoi	sub	sub	sub	sub	sub	sub	sub	sub	sub	sub	sub	sub					28-0 12-0	0	12-0
Perry	sub	sub	ina	sub					11-0 9-0	0	11-0								
Perryman Petteway	ILB ir	ILB nor	ILB nor	ILB nor	ina nor	sub nor	ILB nor	ILB nor	ina nor	ina nor	ILB nor	ILB nor					23-17 2-2 0-0 0-0	3 1	9-8 0-0
A. Phillips	ina	ina	sub	sub	FS	sub	SS	SS	SS	SS	sub	sub					22-7 10-0	0	10-5
Philon	sub	DE	DE	sub	sub	ina	ina	sub	sub	sub	sub	sub					18-2 5-0	0	10-2
Pulley	sub	sub	sub	sub	sub	sub	sub	sub	sub	sub	sub	sub					12-0 12-0	0 0	12-0
Reed Reid	nor sub	nor sub	nor sub	nor sub	nor sub	nor sub	nor sub	ps ir	ps ir	ps ir	sub ir	sub ir					2-0 2-0 33-12 0-0	5	2-0 7-0
Rivers	QB	QB	QB	QB	QB	QB	QB	QB	QB	QB	QB	QB					176-172 173-172	Ō	12-12
Shepherd	ps	ps	nor	nor	nor	nor	nor	nor	nor	nor	nor	nor					14-0 0-0	0	0-0
Slauson Square	C res-sus i	C	C	C	C	C sub	C sub	C sub	C DT	C sub	C NT	C NT					100-97 28-28 23-4 7-2	0 0	12-12 7-3
Stuckey	sub	sub	sub	sub	sub	sub	sub	sub	sub	sub	sub	sub					86-0 12-0	0	12-0
Te'o	ILB	ILB	ILB	ir					38-34 0-0	9	3-3								
Toomer	nor	nor	nor	sub	ILB	ILB	sub	sub	ILB	ILB	ILB	ILB					27-6 9-4	0	9-6
Traylor Tuerk	nor ina	nor ina	ps ina	ps ina	nor ina	nor ina	nor ina	nor ina	nor ina	nor ina	nor ina	nor ina					0-0 0-0 0-0 0-0	0	0-0 0-0
Verrett	CB	CB	CB	CB	iria	ina ir	iria	iria	ina ir	ina ir	iria	ina ir					24-21 0-0	8	4-4
C. Watt	res-pup r	es-pup	res-pup r	es-pup r	es-pup r		es-pup r	es-pup r	es-pup r	es-pup	nor	nor					17-8 0-0	10	0-0
D. Watt	sub	FB	sub	sub	sub	sub	sub	sub	sub	sub	FB	sub					12-2 12-0	0	12-2
Whalen Wiggins	nor ina	nor ina	sub sub	sub sub	sub sub	sub sub	sub sub	sub ina	sub sub	sub T	nor sub	nor sub					41-3 0-0 25-9 4-0	0 0	8-0 9-1
A. Williams	ina	ina	nor	ps					32-7 0-0	0	0-0								
D. Williams	ps	ps	ps	ps	ps	ps	ps	ps	ps	ps	ps	ps					0-0 0-0	0	0-0
S. Williams	nor	nor	nor	nor	CB	CB	sub	sub	sub	nor	nor	nor					31-4 0-0	0	5-2
To. Williams Tr. Williams	sub ps	sub ps	sub ps	sub ps	sub sub	sub sub	sub sub	sub sub	sub sub	sub sub	sub CB	sub sub					40-6 12-0 8-1 8-0	0 0	12-0 8-1
Ty. Williams	sub	sub	WR	WR	sub	WR	WR	sub	WR	WR	WR	WR					19-8 16-4	0	12-8
Windt	sub	sub	sub	sub	sub	sub	sub	sub	sub	sub	sub	sub					97-0 60-0	0	12-0
Woodhead	RB	sub	ir	ir	ir	ir	ir	ir	ir	ir	ir	ir					93-14 0-0	10 10	2-1
Wray	ir	ir	ir	ir	ir	ir	ir	ir	ir	ir	nor	nor					0-0 0-0	10	0-0

201	6	STA	DT	NG	H	JFII	IPS
201	•	7 I P				160	

OFF	ENSE		WR	LT	LG	C	RG	RT	TE	WR	WR	QB	RB
Sept	. 11	at Kansas City	Allen	Dunlap	Franklin	Slauson	Fluker	Barksdale	Gates	Benjamin	Inman	Rivers	Woodhead
Sep	t. 18	JACKSONVILLE	Inman	Dunlap	Franklin	Slauson	Fluker	Barksdale	Henry	Benjamin	Watt*	Rivers	Gordon
Sept	. 25	at Indianapolis	Inman	Hairston	Franklin	Slauson	Fluker	Barksdale	Henry	McGrath^	Ty. Williams	Rivers	Gordon
Oct.	. 2	NEW ORLEANS	Inman	Hairston	Franklin	Slauson	Fluker	Barksdale	Henry	Benjamin	Ty. Williams	Rivers	Gordon
Oct.	9	at Oakland	Inman	Dunlap	Franklin	Slauson	Fluker	Hairston	Gates	Henry^	McGrath^	Rivers	Gordon
Oct.	13	DENVER	Inman	Dunlap	Franklin	Slauson	Fluker	Barksdale	Gates	Benjamin	Ty. Williams	Rivers	Henry^
Oct.	23	at Atlanta	Inman	Dunlap	Franklin	Slauson	Fluker	Barksdale	Henry	McGrath^	Ty. Williams	Rivers	Gordon
Oct.	30	at Denver	Inman	Dunlap	Franklin	Slauson	Fluker	Barksdale	Gates	Henry^	McGrath^	Rivers	Gordon
Nov	. 6	TENNESSEE	Inman	Dunlap	Franklin	Slauson	Fluker	Barksdale	Gates	Benjamin	Ty. Williams	Rivers	Gordon
Nov	. 13	MIAMI	Inman	Dunlap	Franklin	Slauson	Fluer	Barksdale	Henry	Wiggins+	Ty. Williams	Rivers	Gordon
Nov	. 27	at Houston	Inman	Dunlap	Franklin	Slauson	Fluker	Barksdale	Henry	Watt*	Ty. Williams	Rivers	Gordon
Dec.	. 4	TAMPA BAY	Inman	Dunlap	Franklin	Slauson	Fluker	Barksdale	Gates	Benjamin	Ty. Williams	Rivers	Gordon
Dec.	11	at Carolina											

Dec.18OAKLANDDec.24at ClevelandJan.1KANSAS CITY

\* Denotes FB ^ Denotes TE

+ Denotes T

DEFENSE	DE	NT	DT	OLB	ILB	ILB	OLB	СВ	СВ	SS	FS
Sept. 11 at Kansas City	Hayward*	Mebane	Liuget	Ingram	Te'o	Perryman	Emanuel	Flowers	Verrett	Addae	Lowery
Sept. 18 JACKSONVILLE	Philon	Mebane	Liuget	Ingram	Te'o	Perryman	Emanuel	Flowers	Verrett	Addae	Lowery
Sept. 25 at Indianapolis	Philon	Mebane	Liuget	Ingram	Te'o	Perryman	Emanuel	Flowers	Verrett	McCoil	Lowery
Oct. 2 NEW ORLEANS	Mager*	Mebane	Liuget	Ingram	Brown	Perryman	Emanuel	Hayward	Verrett	McCoil	Lowery
Oct. 9 at Oakland	Mager*	Mebane	Liuget	Ingram	Brown	Toomer	Attaochu	Hayward	Williams	Lowery	Phillips
Oct. 13 DENVER	Bosa	Mebane	Liuget	Ingram	Brown	Toomer	Emanuel	Hayward	Williams	Mager*	Lowery
Oct. 23 at Atlanta	Bosa	Mebane	Liuget	Ingram	Brown	Perryman	Emanuel	Hayward	Mager	Phillips	Lowery
Oct. 30 at Denver	Bosa	Mebane	Liuget	Ingram	Brown	Perryman	Emanuel	Flowers	Hayward	Phillips	Lowery
Nov. 6 TENNESSEE	Square	Mebane	Liuget	Ingram	Emanuel	Toomer	Bosa	Flowers	Hayward	Phillips	Lowery
Nov. 13 MIAMI	Bosa	Mebane	Liuget	Ingram	Emanuel	Toomer	Mager*	Flowers	Hayward	Phillips	Lowery
Nov. 27 at Houston	Bosa	Square	Liuget	Ingram	Toomer	Perryman	Tr. Williams*	Mager	Hayward	Addae	Lowery
Dec. 4 TAMPA BAY	Bosa	Square	Liuget	Ingram	Toomer	Perryman	Emanuel	Mager	Hayward	Addae	Lowery

Dec. 11 at Carolina
Dec. 18 OAKLAND
Dec. 24 at Cleveland
Jan. 1 KANSAS CITY

<sup>\*</sup> Denotes CB

# **INDIVIDUAL RECORDS**

		INDIVIDUAL RECORDS	
	POINTS	TWO-POINT CONVERSIONS	Most, Game
Most, Car		Most, Career	243 LaDainian Tomlinson vs. Oakl. Dec. 28, 2003
1,076	John Carney, 1990-00	3 Ronnie Harmon, 1990-95	LaDainian Tomlinson vs. Denver Dec. 1, 2002
918	LaDainian Tomlinson, 2001-09	2 Ladarius Green, 2012-15	LaDainian Tomlinson vs. N.E. Sept. 29, 2002
889	Nate Kaeding, 2004-12	Legedu Naanee, 2007-10	Gary Anderson vs. Kansas City, Dec. 18, 1988
Most, Sea		Dave Kocourek, 1960-65	Longest Run
186	LaDainian Tomlinson, 2006	1 (17x) Last: Curtis Brinkley, 2011	87t Paul Lowe at Dallas Sept. 10, 1961
146	Nate Kaeding, 2009	Most, Season	86t Keith Lincoln at Oakland, Sept. 30, 1962
144 Most Son	Nick Novak, 2013 Ison, Rookie	3 Ronnie Harmon, 1994 2 Ladarius Green, 2015	85t L. Tomlinson vs. Kansas City Dec. 17, 2006
114	Nate Kaeding, 2004	1 (21x) Last: Mike Tolbert, 2010	RUSHING TOUCHDOWNS
106	Josh Lambo, 2015	Most, Game	Most Seasons Leading League
100	Dennis Partee, 1968	2 Ladarius Green vs. Oakland Oct. 25, 2015	3 LaDainian Tomlinson, 2004, 2006, 2007
94	Herb Travenio, 1965	1 (24x) Last: Curtis Brinkley at K.C. Oct. 31, 201	
Most, Gar		1 (2 17, 2050 editis 5	138 LaDainian Tomlinson, 2001-09
30	Kellen Winslow at Oakland Nov. 22, 1981	FIELD GOALS	43 Chuck Muncie, 1980-84
24	(9x) Last: D. Woodhead vs. Miami Dec. 20, 2015		38 Paul Lowe, 1960-67
19	Greg Davis at Oakland Oct. 5, 1997	261 John Carney, 1990-00	Most, Season
		180 Nate Kaeding, 2004-12	28 LaDainian Tomlinson, 2006
	TOUCHDOWNS	146 Rolf Benirschke, 1977-86	19 Chuck Muncie, 1981
Most Sea	sons Leading League	Most, Season	18 LaDainian Tomlinson, 2005
3	Lance Alworth, 1964, 1965, 1966	34 Nick Novak, 2013	Most, Game
1	LaDainian Tomlinson, 2006	John Carney, 1994	4 LaDainian Tomlinson vs. Oak., Oct. 14, 2007
Most, Car	eer	32 Nate Kaeding, 2009	L. Tomlinson at Cincinnati, Nov. 12, 2006
153	LaDainian Tomlinson, 2001-09	31 John Carney, 1993, 1999	L. Tomlinson at San Francisco, Oct. 15, 2006
109	Antonio Gates, 2003-16	Most, Game	Chuck Muncie vs. Denver, Nov. 29, 1981
83	Lance Alworth, 1962-70	6 (3x) Last: Greg Davis at Oakland Oct. 5, 1997	
Most, Sea		5 (11x) Last: Nate Kaeding at Oak. Sept. 10, 201	
31	LaDainian Tomlinson, 2006	4 (32x) Last: Josh Lambo at Atl. Oct. 23, 2016	2 (113x), Last: M. Gordon at Atl. Oct. 23, 2016
20	LaDainian Tomlinson, 2005	Most, Game, No Misses	
19	Chuck Muncie, 1981	6 (3x) Last: Greg Davis at Oakland Oct. 5, 1997	
Most, Gar		5 (10x) Last: Nate Kaeding at Oak. Sept. 10, 201	
5	Kellen Winslow at Oakland Nov. 22, 1981	4 (23x) Last: Josh Lambo at Atl. Oct. 23, 2016	4.90 Paul Lowe, 1960-68
4	(9x) Last: D. Woodhead vs. Miami Dec. 20, 2015	Highest Percentage, Career (min. 100 att.)	4.71 Keith Lincoln, 1961-66, 68
3	(40x) Last: M. Gordon at Atlanta Oct. 26, 2016	.870 Nate Kaeding, 2004-12 (180 of 207)	4.43 Dick Post, 1967-70
	secutive Games	.863 Nick Novak, 2011-14 (101 of 117) .816 John Carney. 1990-00 (261 of 320)	Highest, Season (minimum 100 att.)
18 10	LaDainian Tomlinson, 2004-05	3,	6.45 Keith Lincoln, 1963 6.29 Paul Lowe, 1960
9	LaDainian Tomlinson, 2006 Antonio Gates, 2009-10	Highest Percentage, Season (min. 14 att.) .919 Nick Novak, 2013 (34 of 37)	6.29 Paul Lowe, 1960 5.71 Paul Lowe, 1963
9	Natrone Means, 1993-94	.914 Nate Kaeding, 2009 (32 of 35)	Highest, Game (minimum 10 att.)
	Lance Alworth, 1963	.905 John Carney, 1990 (19 of 21)	14.7 Michael Turner at Denver Oct. 7, 2007
	Lance Alworth, 1909	Most Consecutive	13.8 Keith Lincoln at Oakland Sept. 30, 1962
	POINTS AFTER TOUCHDOWN	32 Nick Novak, 2013-14	12.7 Keith Lincoln at Kansas City Oct. 20, 1963
Most, Car		29 John Carney, 1992-93	TELL TREATMENT OF TRAINING CITY OF THE TOTAL
349	Nate Kaeding, 2004-12	22 Nate Kaeding, 2009-10	RUSHING ATTEMPTS
328	Rolf Benirschke, 1977-86	Most Attempts, Career	Most Seasons Leading League
293	John Carney, 1990-00	320 John Carney, 1990-00	1 Paul Lowe, 1965
Most, Sea	ison	208 Rolf Benirschke, 1977-86	Most, Career
58	Nate Kaeding, 2006	207 Nate Kaeding, 2004-12	2,880 LaDainian Tomlinson, 2001-09
55	Rolf Benirschke, 1981	Most Attempts, Season	1,031 Marion Butts, 1989-93
54	Nate Kaeding, 2004	40 John Carney, 1993	1,015 Paul Lowe, 1960-68
Most, Gar		38 John Carney, 1994	Most, Season
7	(6x) Last: Nate Kaeding vs. Den. Dec. 28, 2008	37 Nick Novak, 2013	372 LaDainian Tomlinson, 2002
6	(27x) Last: N. Kaeding at Tenn. Dec. 25, 2009	Most Attempts, Game	348 LaDainian Tomlinson, 2006
5	(51x) Last: J. Lambo vs. Jax. Sept. 10, 2016	7 Dick Van Raaphorst at N.Y. Jets Oct. 8, 1966	•
Most Con		6 (6x) Last: Steve Christie vs. Den. Dec. 1, 2007	•
250	Nate Kaeding, 2004-09	5 (24x) Last: Nate Kaeding at Oak. Sept. 10, 201	
128	Nick Novak, 2011-14	Longest	Marion Butts at Kansas City Dec. 17, 1989
87	Rolf Benirschke, 1983-86	57 Nate Kaeding at Tampa Bay Dec. 21, 2008	37 (3x) Last: L. Tomlinson at Oak. Nov. 21, 2004
	empts, Career	55 Nate Kaeding vs. Kansas City Nov. 29, 2009 54 (5x) Last: Josh Lambo vs. Pitt. Oct. 12, 2015	36 L. Tomlinson vs. Washington, Sept. 9, 2001
352 351	Rolf Benirschke, 1977-86	54 (5x) Last: Josh Lambo vs. Pitt. Oct. 12, 2015	Gary Brown at Oakland, Oct. 5, 1997
298	Nate Kaeding, 2004-12 John Carney, 1990-00	RUSHING YARDS	PASS ATTEMPTS
	empts, Season	Most Seasons Leading League	Most Seasons Leading League
61	Rolf Benirschke, 1981	2 LaDainian Tomlinson, 2006, 2007	1 Philip Rivers, 2015
58	Nate Kaeding, 2006	1 Dick Post, 1968	Most, Career
55	Nate Kaeding, 2004	Paul Lowe, 1965	5,764 Philip Rivers, 2004-16
33	Bob Thomas, 1985	Most, Career	5,604 Dan Fouts, 1973-87
Most Atte	empts, Game	12,490 LaDainian Tomlinson, 2001-09	3,640 John Hadl, 1962-72
8	Rolf Benirschke at Oakland Nov. 22, 1981	4,972 Paul Lowe, 1960-68	Most, Season
7	(6x) Last: N. Kaeding vs. Den. Dec. 28, 2008	4,297 Marion Butts, 1989-93	661 Philip Rivers, 2015
6	(36x) Last: N. Kaeding at Tenn. Dec. 25, 2009	Most, Season	609 Dan Fouts, 1981
	<del>-</del>	1,815 LaDainian Tomlinson, 2006	589 Dan Fouts, 1980
		1,683 LaDainian Tomlinson, 2002	
		1,645 LaDainian Tomlinson, 2003	

Most, Ga		Most Consecutive Games, 300 Yards or More	Highest, Season (minimum 300 att.)
65	Philip Rivers at Green Bay Oct. 18, 2015	5 Philip Rivers, 2015	105.5 Philip Rivers, 2013, 2008
58	Philip Rivers vs. Oakland Oct. 25, 2015	4 Dan Fouts, 1980-81, 1979	104.8 Drew Brees, 2004
	Mark Herrmann at Kansas City Dec. 22, 1985	3 Philip Rivers, 2016, 2010-11	104.4 Philip Rivers, 2009
56	Dan Fouts vs. Miami Nov. 18 1984 (OT)	Dan Fouts, 1985, 1980	Highest, Game (minimum 20 att.)
		John Hadl, 1967	157.1 Dan Fouts at Cleveland Sept. 7, 1981
	PASS COMPLETIONS	Most Games 400 Yards or More, Career	153.1 Drew Brees vs. Oakland Oct. 31, 2004
	sons Leading League	8 Philip Rivers, 2004-15	150.5 Philip Rivers vs. San Francisco Dec. 16, 2010
1	Philip Rivers, 2015	6 Dan Fouts, 1973-87	DECENTAL VADDO
Most, Ca		1 Jim Harbaugh, 1999-00	RECEIVING YARDS
3,728	Philip Rivers, 2004-16	Longest Completion	Most Seasons Leading League
3,297	Dan Fouts, 1973-1987	99t Stan Humphries at Seattle Sept. 18, 1994	3 Lance Alworth, 1965, 1966, 1969
1,824	John Hadl, 1962-1972	91t Jack Kemp at Denver Nov. 12, 1961	Most, Career
Most, Se		88t Ed Luther vs. Chicago Dec. 3, 1984	10,971 Antonio Gates, 2003-16
437	Philip Rivers, 2015		9,584 Lance Alworth, 1962-70
379	Philip Rivers, 2014	TOUCHDOWN PASSES	9,203 Charlie Joiner, 1976-86
378	Philip Rivers, 2013	Most Seasons Leading League	Most, Season
Most, Ga		2 John Hadl, 1968, 1971	1,602 Lance Alworth, 1965
43	Philip Rivers at Green Bay Oct. 18, 2015	Dan Fouts, 1981, 1982	1,383 Lance Alworth, 1966
38	Philip Rivers vs. Oakland Oct. 25, 2015	1 Philip Rivers, 2008 (tied with Drew Brees)	1,340 John Jefferson, 1980
37	Mark Herrmann at Kansas City Dec. 22, 1985	Most, Career	Most, Game
	Dan Fouts vs. Miami Nov. 18, 1984 (OT)	306 Philip Rivers, 2004-16	260 Wes Chandler vs. Cincinnati Dec. 20, 1982
Most Co		254 Dan Fouts, 1973-87	Wes Chandler vs. Seattle Sept. 15, 1985
22	Philip Rivers vs. Detroit Sept. 13, 2015 and at	201 John Hadl, 1962-72	232 Lance Alworth at Kansas City Oct. 20, 1963
	Cincinnati Sept. 20, 2015	Most, Season	Average per Catch, Career (minimum 250 rec.)
16	Philip Rivers vs. Indianapolis Oct. 14, 2013	34 Philip Rivers, 2008	19.4 Lance Alworth, 1962-70
	and at Jacksonville Oct. 20, 2013	33 Dan Fouts, 1981	18.6 Gary Garrison, 1966-76
15	Philip Rivers at Green Bay Sept. 23, 2007	32 Philip Rivers, 2013	17.5 Vincent Jackson, 2005-11
	Dan Fouts at Cleveland Sept. 7, 1981	Most, Game	Average per Catch, Season (minimum 35 rec.)
		6 Dan Fouts at Oakland Nov. 22, 1981	23.2 Lance Alworth, 1965
	COMPLETION PERCENTAGE	5 (4x), Last: Drew Brees vs. Oak. Oct. 31, 2004	22.9 Gary Garrison, 1970
	sons Leading League	4 (28x), Last: Philip Rivers at Oak. Oct. 9, 2016	21.2 Gary Garrison, 1968, 1971
1	Philip Rivers, 2013	Most Consecutive Games	Longest Reception
_	Career (minimum 500 att.)	28 Philip Rivers, 2012-14	99t Tony Martin at Seattle Sept. 18, 1994
.647	Philip Rivers, 2004-16	23 Philip Rivers, 2009-10	91t Keith Lincoln at Denver Nov. 12, 1961
.622	Drew Brees, 2001-05	20 Dan Fouts, 1979-80	88t Bobby Duckworth at Chicago Dec. 3, 1984
.588	Dan Fouts, 1973-87		
Highest,	Season (minimum 140 att.)	INTERCEPTIONS THROWN	RECEPTIONS
.695	Philip Rivers, 2013	Most Seasons Leading League	Most Seasons Leading League
.665	Philip Rivers, 2014	1 John Hadl, 1968	3 Lance Alworth, 1966, 1968, 1969
.665 .661	Philip Rivers, 2014 Philip Rivers, 2015	1 John Hadl, 1968 Most, Career	<ul><li>3 Lance Alworth, 1966, 1968, 1969</li><li>2 Kellen Winslow, 1980, 1981</li></ul>
.665 .661 <b>Highest,</b>	Philip Rivers, 2014 Philip Rivers, 2015 <b>Game (minimum 20 att.)</b>	1 John Hadl, 1968 Most, Career 242 Dan Fouts, 1973-87	3 Lance Alworth, 1966, 1968, 1969 2 Kellen Winslow, 1980, 1981 <b>Most, Career</b>
.665 .661 <b>Highest,</b> .900	Philip Rivers, 2014 Philip Rivers, 2015 <b>Game (minimum 20 att.)</b> Philip Rivers vs. K.C. Nov. 1, 2012 (18 of 20)	1 John Hadl, 1968  Most, Career  242 Dan Fouts, 1973-87 211 John Hadl, 1962-72	3 Lance Alworth, 1966, 1968, 1969 2 Kellen Winslow, 1980, 1981 Most, Career 878 Antonio Gates, 2003-16
.665 .661 <b>Highest,</b> .900 .880	Philip Rivers, 2014 Philip Rivers, 2015 Game (minimum 20 att.) Philip Rivers vs. K.C. Nov. 1, 2012 (18 of 20) Drew Brees vs. Oak. Oct. 31, 2004 (22 of 25)	1 John Hadl, 1968  Most, Career  242 Dan Fouts, 1973-87  211 John Hadl, 1962-72  149 Philip Rivers, 2004-16	3 Lance Alworth, 1966, 1968, 1969 2 Kellen Winslow, 1980, 1981  Most, Career 878 Antonio Gates, 2003-16 586 Charlie Joiner, 1976-86
.665 .661 <b>Highest,</b> .900	Philip Rivers, 2014 Philip Rivers, 2015 <b>Game (minimum 20 att.)</b> Philip Rivers vs. K.C. Nov. 1, 2012 (18 of 20)	1 John Hadl, 1968  Most, Career  242 Dan Fouts, 1973-87  211 John Hadl, 1962-72  149 Philip Rivers, 2004-16  Most, Season	3 Lance Alworth, 1966, 1968, 1969 2 Kellen Winslow, 1980, 1981  Most, Career 878 Antonio Gates, 2003-16 586 Charlie Joiner, 1976-86 541 Kellen Winslow, 1979-87
.665 .661 <b>Highest,</b> .900 .880	Philip Rivers, 2014 Philip Rivers, 2015 Game (minimum 20 att.) Philip Rivers vs. K.C. Nov. 1, 2012 (18 of 20) Drew Brees vs. Oak. Oct. 31, 2004 (22 of 25) Drew Brees vs. N.Y.G. Sept. 25, 2005 (19 of 22)	1 John Hadl, 1968  Most, Career  242 Dan Fouts, 1973-87  211 John Hadl, 1962-72  149 Philip Rivers, 2004-16  Most, Season  32 John Hadl, 1968	3 Lance Alworth, 1966, 1968, 1969 2 Kellen Winslow, 1980, 1981  Most, Career 878 Antonio Gates, 2003-16 586 Charlie Joiner, 1976-86 541 Kellen Winslow, 1979-87  Most, Season
.665 .661 <b>Highest,</b> .900 .880 .864	Philip Rivers, 2014 Philip Rivers, 2015  Game (minimum 20 att.) Philip Rivers vs. K.C. Nov. 1, 2012 (18 of 20) Drew Brees vs. Oak. Oct. 31, 2004 (22 of 25) Drew Brees vs. N.Y.G. Sept. 25, 2005 (19 of 22)  PASSING YARDS	1 John Hadl, 1968  Most, Career  242 Dan Fouts, 1973-87  211 John Hadl, 1962-72  149 Philip Rivers, 2004-16  Most, Season  32 John Hadl, 1968  26 John Hadl, 1972	3 Lance Alworth, 1966, 1968, 1969 2 Kellen Winslow, 1980, 1981  Most, Career 878 Antonio Gates, 2003-16 586 Charlie Joiner, 1976-86 541 Kellen Winslow, 1979-87  Most, Season 100 LaDainian Tomlinson, 2003
.665 .661 <b>Highest,</b> .900 .880 .864	Philip Rivers, 2014 Philip Rivers, 2015 Game (minimum 20 att.) Philip Rivers vs. K.C. Nov. 1, 2012 (18 of 20) Drew Brees vs. Oak. Oct. 31, 2004 (22 of 25) Drew Brees vs. N.Y.G. Sept. 25, 2005 (19 of 22)  PASSING YARDS ISONS Leading League	1 John Hadl, 1968  Most, Career  242 Dan Fouts, 1973-87  211 John Hadl, 1962-72  149 Philip Rivers, 2004-16  Most, Season  32 John Hadl, 1968  26 John Hadl, 1972  25 John Hadl, 1971	3 Lance Alworth, 1966, 1968, 1969 2 Kellen Winslow, 1980, 1981  Most, Career 878 Antonio Gates, 2003-16 586 Charlie Joiner, 1976-86 541 Kellen Winslow, 1979-87  Most, Season 100 LaDainian Tomlinson, 2003 90 Tony Martin, 1995
.665 .661 <b>Highest,</b> .900 .880 .864 <b>Most Sea</b>	Philip Rivers, 2014 Philip Rivers, 2015 Game (minimum 20 att.) Philip Rivers vs. K.C. Nov. 1, 2012 (18 of 20) Drew Brees vs. Oak. Oct. 31, 2004 (22 of 25) Drew Brees vs. N.Y.G. Sept. 25, 2005 (19 of 22)  PASSING YARDS ISONS Leading League Dan Fouts, 1979, 1980, 1981, 1982	1 John Hadl, 1968  Most, Career  242 Dan Fouts, 1973-87  211 John Hadl, 1962-72  149 Philip Rivers, 2004-16  Most, Season  32 John Hadl, 1968  26 John Hadl, 1972  25 John Hadl, 1971  Jack Kemp, 1960	3 Lance Alworth, 1966, 1968, 1969 2 Kellen Winslow, 1980, 1981  Most, Career  878 Antonio Gates, 2003-16 586 Charlie Joiner, 1976-86 541 Kellen Winslow, 1979-87  Most, Season  100 LaDainian Tomlinson, 2003 90 Tony Martin, 1995 89 Antonio Gates, 2005
.665 .661 <b>Highest,</b> .900 .880 .864 <b>Most Sea</b>	Philip Rivers, 2014 Philip Rivers, 2015  Game (minimum 20 att.) Philip Rivers vs. K.C. Nov. 1, 2012 (18 of 20) Drew Brees vs. Oak. Oct. 31, 2004 (22 of 25) Drew Brees vs. N.Y.G. Sept. 25, 2005 (19 of 22)  PASSING YARDS  Isons Leading League Dan Fouts, 1979, 1980, 1981, 1982 John Hadl, 1965, 1968, 1971	1 John Hadl, 1968  Most, Career  242 Dan Fouts, 1973-87  211 John Hadl, 1962-72  149 Philip Rivers, 2004-16  Most, Season  32 John Hadl, 1968  26 John Hadl, 1972  25 John Hadl, 1971  Jack Kemp, 1960  Most, Game	3 Lance Alworth, 1966, 1968, 1969 2 Kellen Winslow, 1980, 1981  Most, Career  878 Antonio Gates, 2003-16 586 Charlie Joiner, 1976-86 541 Kellen Winslow, 1979-87  Most, Season  100 LaDainian Tomlinson, 2003 90 Tony Martin, 1995 89 Antonio Gates, 2005 Kellen Winslow, 1980
.665 .661 <b>Highest,</b> .900 .880 .864 <b>Most Sea</b> 4 3 1	Philip Rivers, 2014 Philip Rivers, 2015  Game (minimum 20 att.) Philip Rivers vs. K.C. Nov. 1, 2012 (18 of 20) Drew Brees vs. Oak. Oct. 31, 2004 (22 of 25) Drew Brees vs. N.Y.G. Sept. 25, 2005 (19 of 22)  PASSING YARDS  Isons Leading League Dan Fouts, 1979, 1980, 1981, 1982 John Hadl, 1965, 1968, 1971 Philip Rivers, 2010	1 John Hadl, 1968  Most, Career  242 Dan Fouts, 1973-87  211 John Hadl, 1962-72  149 Philip Rivers, 2004-16  Most, Season  32 John Hadl, 1968  26 John Hadl, 1972  25 John Hadl, 1971  Jack Kemp, 1960  Most, Game  6 Ed Luther vs. Washington Oct. 31, 1983	3 Lance Alworth, 1966, 1968, 1969 2 Kellen Winslow, 1980, 1981  Most, Career  878 Antonio Gates, 2003-16 586 Charlie Joiner, 1976-86 541 Kellen Winslow, 1979-87  Most, Season  100 LaDainian Tomlinson, 2003 90 Tony Martin, 1995 89 Antonio Gates, 2005 Kellen Winslow, 1980  Most, Game
.665 .661 Highest, .900 .880 .864 Most Sea 4 3 1 Most, Ca	Philip Rivers, 2014 Philip Rivers, 2015  Game (minimum 20 att.) Philip Rivers vs. K.C. Nov. 1, 2012 (18 of 20) Drew Brees vs. Oak. Oct. 31, 2004 (22 of 25) Drew Brees vs. N.Y.G. Sept. 25, 2005 (19 of 22)  PASSING YARDS  Isons Leading League Dan Fouts, 1979, 1980, 1981, 1982 John Hadl, 1965, 1968, 1971 Philip Rivers, 2010	1 John Hadl, 1968  Most, Career  242 Dan Fouts, 1973-87  211 John Hadl, 1962-72  149 Philip Rivers, 2004-16  Most, Season  32 John Hadl, 1968  26 John Hadl, 1972  25 John Hadl, 1971  Jack Kemp, 1960  Most, Game  6 Ed Luther vs. Washington Oct. 31, 1983  John Hadl vs. Kansas City Dec. 8, 1968	3 Lance Alworth, 1966, 1968, 1969 2 Kellen Winslow, 1980, 1981  Most, Career  878 Antonio Gates, 2003-16 586 Charlie Joiner, 1976-86 541 Kellen Winslow, 1979-87  Most, Season  100 LaDainian Tomlinson, 2003 90 Tony Martin, 1995 89 Antonio Gates, 2005 Kellen Winslow, 1980  Most, Game  15 Keenan Allen vs. Detroit Sept. 13, 2015
.665 .661 Highest, .900 .880 .864 Most Sea 4 3 1 Most, Ca 44,800	Philip Rivers, 2014 Philip Rivers, 2015 Game (minimum 20 att.) Philip Rivers vs. K.C. Nov. 1, 2012 (18 of 20) Drew Brees vs. Oak. Oct. 31, 2004 (22 of 25) Drew Brees vs. N.Y.G. Sept. 25, 2005 (19 of 22)  PASSING YARDS ISONS Leading League Dan Fouts, 1979, 1980, 1981, 1982 John Hadl, 1965, 1968, 1971 Philip Rivers, 2010 Teer Philip Rivers, 2004-16	1 John Hadl, 1968  Most, Career  242 Dan Fouts, 1973-87  211 John Hadl, 1962-72  149 Philip Rivers, 2004-16  Most, Season  32 John Hadl, 1968  26 John Hadl, 1972  25 John Hadl, 1971  Jack Kemp, 1960  Most, Game  6 Ed Luther vs. Washington Oct. 31, 1983  John Hadl vs. Kansas City Dec. 8, 1968  5 (9x), Last: C. Whelihan at Sea. Dec. 13, 1998	3 Lance Alworth, 1966, 1968, 1969 2 Kellen Winslow, 1980, 1981  Most, Career  878 Antonio Gates, 2003-16 586 Charlie Joiner, 1976-86 541 Kellen Winslow, 1979-87  Most, Season  100 LaDainian Tomlinson, 2003 90 Tony Martin, 1995 89 Antonio Gates, 2005 Kellen Winslow, 1980  Most, Game  15 Keenan Allen vs. Detroit Sept. 13, 2015 Kellen Winslow at Green Bay Oct. 7, 1984
.665 .661 Highest, .900 .880 .864 Most Sea 4 3 1 Most, Ca 44,800 43,040	Philip Rivers, 2014 Philip Rivers, 2015 Game (minimum 20 att.) Philip Rivers vs. K.C. Nov. 1, 2012 (18 of 20) Drew Brees vs. Oak. Oct. 31, 2004 (22 of 25) Drew Brees vs. N.Y.G. Sept. 25, 2005 (19 of 22)  PASSING YARDS ISSONS Leading League Dan Fouts, 1979, 1980, 1981, 1982 John Hadl, 1965, 1968, 1971 Philip Rivers, 2010 reer Philip Rivers, 2004-16 Dan Fouts, 1973-87	1 John Hadl, 1968  Most, Career  242 Dan Fouts, 1973-87  211 John Hadl, 1962-72  149 Philip Rivers, 2004-16  Most, Season  32 John Hadl, 1968  26 John Hadl, 1972  25 John Hadl, 1971  Jack Kemp, 1960  Most, Game  6 Ed Luther vs. Washington Oct. 31, 1983  John Hadl vs. Kansas City Dec. 8, 1968  5 (9x), Last: C. Whelihan at Sea. Dec. 13, 1998  4 (32x), Last: Philip Rivers vs. Mia. Nov. 13, 2016	3 Lance Alworth, 1966, 1968, 1969 2 Kellen Winslow, 1980, 1981  Most, Career  878 Antonio Gates, 2003-16 586 Charlie Joiner, 1976-86 541 Kellen Winslow, 1979-87  Most, Season  100 LaDainian Tomlinson, 2003 90 Tony Martin, 1995 89 Antonio Gates, 2005 Kellen Winslow, 1980  Most, Game  15 Keenan Allen vs. Detroit Sept. 13, 2015 Kellen Winslow at Green Bay Oct. 7, 1984 14 Keenan Allen at Green Bay Oct. 18, 2015
.665 .661 Highest, .900 .880 .864 Most Sea 4 3 1 Most, Ca 44,800 43,040 26,938	Philip Rivers, 2014 Philip Rivers, 2015  Game (minimum 20 att.) Philip Rivers vs. K.C. Nov. 1, 2012 (18 of 20) Drew Brees vs. Oak. Oct. 31, 2004 (22 of 25) Drew Brees vs. N.Y.G. Sept. 25, 2005 (19 of 22)  PASSING YARDS  Isons Leading League Dan Fouts, 1979, 1980, 1981, 1982 John Hadl, 1965, 1968, 1971 Philip Rivers, 2010  reer Philip Rivers, 2004-16 Dan Fouts, 1973-87 John Hadl, 1962-72	1 John Hadl, 1968  Most, Career  242 Dan Fouts, 1973-87  211 John Hadl, 1962-72  149 Philip Rivers, 2004-16  Most, Season  32 John Hadl, 1968  26 John Hadl, 1972  25 John Hadl, 1971  Jack Kemp, 1960  Most, Game  6 Ed Luther vs. Washington Oct. 31, 1983  John Hadl vs. Kansas City Dec. 8, 1968  5 (9x), Last: C. Whelihan at Sea. Dec. 13, 1998  4 (32x), Last: Philip Rivers vs. Mia. Nov. 13, 2016  Fewest, Season (minimum 150 att.)	3 Lance Alworth, 1966, 1968, 1969 2 Kellen Winslow, 1980, 1981  Most, Career  878 Antonio Gates, 2003-16 586 Charlie Joiner, 1976-86 541 Kellen Winslow, 1979-87  Most, Season  100 LaDainian Tomlinson, 2003 90 Tony Martin, 1995 89 Antonio Gates, 2005 Kellen Winslow, 1980  Most, Game  15 Keenan Allen vs. Detroit Sept. 13, 2015 Kellen Winslow at Green Bay Oct. 7, 1984 14 Keenan Allen at Green Bay Oct. 18, 2015 David Boston at Jacksonville Oct. 5, 2003
.665 .661 Highest, .900 .880 .864 Most Sea 4 3 1 Most, Ca 44,800 43,040 26,938 Most, Se	Philip Rivers, 2014 Philip Rivers, 2015  Game (minimum 20 att.) Philip Rivers vs. K.C. Nov. 1, 2012 (18 of 20) Drew Brees vs. Oak. Oct. 31, 2004 (22 of 25) Drew Brees vs. N.Y.G. Sept. 25, 2005 (19 of 22)  PASSING YARDS  Isons Leading League Dan Fouts, 1979, 1980, 1981, 1982 John Hadl, 1965, 1968, 1971 Philip Rivers, 2010  reer Philip Rivers, 2004-16 Dan Fouts, 1973-87 John Hadl, 1962-72  ason	1 John Hadl, 1968  Most, Career  242 Dan Fouts, 1973-87  211 John Hadl, 1962-72  149 Philip Rivers, 2004-16  Most, Season  32 John Hadl, 1968  26 John Hadl, 1972  25 John Hadl, 1971  Jack Kemp, 1960  Most, Game  6 Ed Luther vs. Washington Oct. 31, 1983  John Hadl vs. Kansas City Dec. 8, 1968  5 (9x), Last: C. Whelihan at Sea. Dec. 13, 1998  4 (32x), Last: Philip Rivers vs. Mia. Nov. 13, 2016  Fewest, Season (minimum 150 att.)  3 Ed Luther, 1984 (151 att.)	3 Lance Alworth, 1966, 1968, 1969 2 Kellen Winslow, 1980, 1981  Most, Career  878 Antonio Gates, 2003-16 586 Charlie Joiner, 1976-86 541 Kellen Winslow, 1979-87  Most, Season  100 LaDainian Tomlinson, 2003 90 Tony Martin, 1995 89 Antonio Gates, 2005 Kellen Winslow, 1980  Most, Game  15 Keenan Allen vs. Detroit Sept. 13, 2015 Kellen Winslow at Green Bay Oct. 7, 1984 14 Keenan Allen at Green Bay Oct. 18, 2015 David Boston at Jacksonville Oct. 5, 2003 Kellen Winslow vs. Kansas City Dec. 11, 1983
.665 .661 Highest, .900 .880 .864 Most Sea 4 3 1 Most, Ca 44,800 43,040 26,938 Most, Se 4,802	Philip Rivers, 2014 Philip Rivers, 2015 Game (minimum 20 att.) Philip Rivers vs. K.C. Nov. 1, 2012 (18 of 20) Drew Brees vs. Oak. Oct. 31, 2004 (22 of 25) Drew Brees vs. N.Y.G. Sept. 25, 2005 (19 of 22)  PASSING YARDS  sons Leading League Dan Fouts, 1979, 1980, 1981, 1982 John Hadl, 1965, 1968, 1971 Philip Rivers, 2010 reer Philip Rivers, 2004-16 Dan Fouts, 1973-87 John Hadl, 1962-72 ason Dan Fouts, 1981	1 John Hadl, 1968  Most, Career  242 Dan Fouts, 1973-87  211 John Hadl, 1962-72  149 Philip Rivers, 2004-16  Most, Season  32 John Hadl, 1968  26 John Hadl, 1972  25 John Hadl, 1971  Jack Kemp, 1960  Most, Game  6 Ed Luther vs. Washington Oct. 31, 1983  John Hadl vs. Kansas City Dec. 8, 1968  5 (9x), Last: C. Whelihan at Sea. Dec. 13, 1998  4 (32x), Last: Philip Rivers vs. Mia. Nov. 13, 2016  Fewest, Season (minimum 150 att.)  3 Ed Luther, 1984 (151 att.)  4 Doug Flutie, 2003 (167 att.)	3 Lance Alworth, 1966, 1968, 1969 2 Kellen Winslow, 1980, 1981  Most, Career  878 Antonio Gates, 2003-16 586 Charlie Joiner, 1976-86 541 Kellen Winslow, 1979-87  Most, Season  100 LaDainian Tomlinson, 2003 90 Tony Martin, 1995 89 Antonio Gates, 2005 Kellen Winslow, 1980  Most, Game  15 Keenan Allen vs. Detroit Sept. 13, 2015 Kellen Winslow at Green Bay Oct. 7, 1984 14 Keenan Allen at Green Bay Oct. 18, 2015 David Boston at Jacksonville Oct. 5, 2003 Kellen Winslow vs. Kansas City Dec. 11, 1983 13 (6x), Last: A. Gates vs. Miami Dec. 11, 2005
.665 .661 Highest, .900 .880 .864 Most Sea 4 3 1 Most, Ca 44,800 43,040 26,938 Most, Se 4,802 4,792	Philip Rivers, 2014 Philip Rivers, 2015  Game (minimum 20 att.) Philip Rivers vs. K.C. Nov. 1, 2012 (18 of 20) Drew Brees vs. Oak. Oct. 31, 2004 (22 of 25) Drew Brees vs. N.Y.G. Sept. 25, 2005 (19 of 22)  PASSING YARDS  sons Leading League Dan Fouts, 1979, 1980, 1981, 1982 John Hadl, 1965, 1968, 1971 Philip Rivers, 2010  reer Philip Rivers, 2004-16 Dan Fouts, 1973-87 John Hadl, 1962-72 ason Dan Fouts, 1981 Philip Rivers, 2015	1 John Hadl, 1968  Most, Career  242 Dan Fouts, 1973-87  211 John Hadl, 1962-72  149 Philip Rivers, 2004-16  Most, Season  32 John Hadl, 1968  26 John Hadl, 1972  25 John Hadl, 1971  Jack Kemp, 1960  Most, Game  6 Ed Luther vs. Washington Oct. 31, 1983 John Hadl vs. Kansas City Dec. 8, 1968  5 (9x), Last: C. Whelihan at Sea. Dec. 13, 1998 4 (32x), Last: Philip Rivers vs. Mia. Nov. 13, 2016  Fewest, Season (minimum 150 att.)  3 Ed Luther, 1984 (151 att.) 4 Doug Flutie, 2003 (167 att.) John Friesz, 1993 (238 att.)	3 Lance Alworth, 1966, 1968, 1969 2 Kellen Winslow, 1980, 1981  Most, Career  878 Antonio Gates, 2003-16 586 Charlie Joiner, 1976-86 541 Kellen Winslow, 1979-87  Most, Season  100 LaDainian Tomlinson, 2003 90 Tony Martin, 1995 89 Antonio Gates, 2005 Kellen Winslow, 1980  Most, Game  15 Keenan Allen vs. Detroit Sept. 13, 2015 Kellen Winslow at Green Bay Oct. 7, 1984 14 Keenan Allen at Green Bay Oct. 18, 2015 David Boston at Jacksonville Oct. 5, 2003 Kellen Winslow vs. Kansas City Dec. 11, 1983 13 (6x), Last: A. Gates vs. Miami Dec. 11, 2005  Most Consecutive Games With a Catch
.665 .661 Highest, .900 .880 .864 Most Sea 4 3 1 Most, Ca 44,800 43,040 26,938 Most, Se 4,802 4,792 4,715	Philip Rivers, 2014 Philip Rivers, 2015  Game (minimum 20 att.) Philip Rivers vs. K.C. Nov. 1, 2012 (18 of 20) Drew Brees vs. Oak. Oct. 31, 2004 (22 of 25) Drew Brees vs. N.Y.G. Sept. 25, 2005 (19 of 22)  PASSING YARDS  ISONS Leading League Dan Fouts, 1979, 1980, 1981, 1982 John Hadl, 1965, 1968, 1971 Philip Rivers, 2010  reer Philip Rivers, 2004-16 Dan Fouts, 1973-87 John Hadl, 1962-72  ason Dan Fouts, 1981 Philip Rivers, 2015 Dan Fouts, 1980	1 John Hadl, 1968  Most, Career  242 Dan Fouts, 1973-87  211 John Hadl, 1962-72  149 Philip Rivers, 2004-16  Most, Season  32 John Hadl, 1968  26 John Hadl, 1972  25 John Hadl, 1971  Jack Kemp, 1960  Most, Game  6 Ed Luther vs. Washington Oct. 31, 1983 John Hadl vs. Kansas City Dec. 8, 1968  5 (9x), Last: C. Whelihan at Sea. Dec. 13, 1998 4 (32x), Last: Philip Rivers vs. Mia. Nov. 13, 2016  Fewest, Season (minimum 150 att.)  3 Ed Luther, 1984 (151 att.) 4 Doug Flutie, 2003 (167 att.) John Friesz, 1993 (238 att.)  6 Stan Humphries, 1997 (225 att.)	3 Lance Alworth, 1966, 1968, 1969 2 Kellen Winslow, 1980, 1981  Most, Career  878 Antonio Gates, 2003-16 586 Charlie Joiner, 1976-86 541 Kellen Winslow, 1979-87  Most, Season  100 LaDainian Tomlinson, 2003 90 Tony Martin, 1995 89 Antonio Gates, 2005 Kellen Winslow, 1980  Most, Game  15 Keenan Allen vs. Detroit Sept. 13, 2015 Kellen Winslow at Green Bay Oct. 7, 1984 14 Keenan Allen at Green Bay Oct. 18, 2015 David Boston at Jacksonville Oct. 5, 2003 Kellen Winslow vs. Kansas City Dec. 11, 1983 13 (6x), Last: A. Gates vs. Miami Dec. 11, 2005  Most Consecutive Games With a Catch 96 Lance Alworth, 1962-69
.665 .661 Highest, .900 .880 .864 Most Sea 4 3 1 Most, Ca 44,800 43,040 26,938 Most, Se 4,802 4,792 4,715 Most, Ga	Philip Rivers, 2014 Philip Rivers, 2015  Game (minimum 20 att.) Philip Rivers vs. K.C. Nov. 1, 2012 (18 of 20) Drew Brees vs. Oak. Oct. 31, 2004 (22 of 25) Drew Brees vs. N.Y.G. Sept. 25, 2005 (19 of 22)  PASSING YARDS  ISONS Leading League Dan Fouts, 1979, 1980, 1981, 1982 John Hadl, 1965, 1968, 1971 Philip Rivers, 2010  reer Philip Rivers, 2004-16 Dan Fouts, 1973-87 John Hadl, 1962-72  ason Dan Fouts, 1981 Philip Rivers, 2015 Dan Fouts, 1980  me	John Hadl, 1968         Most, Career         242       Dan Fouts, 1973-87         211       John Hadl, 1962-72         149       Philip Rivers, 2004-16         Most, Season         32       John Hadl, 1968         26       John Hadl, 1972         25       John Hadl, 1971         Jack Kemp, 1960         Most, Game         6       Ed Luther vs. Washington Oct. 31, 1983         John Hadl vs. Kansas City Dec. 8, 1968         5       (9x), Last: C. Whelihan at Sea. Dec. 13, 1998         4       (32x), Last: Philip Rivers vs. Mia. Nov. 13, 2016         Fewest, Season (minimum 150 att.)         3       Ed Luther, 1984 (151 att.)         4       Doug Flutie, 2003 (167 att.)         John Friesz, 1993 (238 att.)       Stan Humphries, 1997 (225 att.)         Most Consecutive Attempts, None Intercepted	3 Lance Alworth, 1966, 1968, 1969 2 Kellen Winslow, 1980, 1981  Most, Career  878 Antonio Gates, 2003-16 586 Charlie Joiner, 1976-86 541 Kellen Winslow, 1979-87  Most, Season  100 LaDainian Tomlinson, 2003 90 Tony Martin, 1995 89 Antonio Gates, 2005 Kellen Winslow, 1980  Most, Game  15 Keenan Allen vs. Detroit Sept. 13, 2015 Kellen Winslow at Green Bay Oct. 7, 1984 14 Keenan Allen at Green Bay Oct. 18, 2015 David Boston at Jacksonville Oct. 5, 2003 Kellen Winslow vs. Kansas City Dec. 11, 1983 13 (6x), Last: A. Gates vs. Miami Dec. 11, 2005  Most Consecutive Games With a Catch 96 Lance Alworth, 1962-69 80 Antonio Gates, 2003-08
.665 .661 Highest, .900 .880 .864 Most Sea 4 3 1 Most, Ca 44,800 43,040 26,938 Most, Se 4,802 4,792 4,715 Most, Ga	Philip Rivers, 2014 Philip Rivers, 2015  Game (minimum 20 att.) Philip Rivers vs. K.C. Nov. 1, 2012 (18 of 20) Drew Brees vs. Oak. Oct. 31, 2004 (22 of 25) Drew Brees vs. N.Y.G. Sept. 25, 2005 (19 of 22)  PASSING YARDS  Isons Leading League Dan Fouts, 1979, 1980, 1981, 1982 John Hadl, 1965, 1968, 1971 Philip Rivers, 2010  reer Philip Rivers, 2004-16 Dan Fouts, 1973-87 John Hadl, 1962-72  ason Dan Fouts, 1981 Philip Rivers, 2015 Dan Fouts, 1980  me Philip Rivers at Green Bay Oct. 18, 2015	John Hadl, 1968         Most, Career         242       Dan Fouts, 1973-87         211       John Hadl, 1962-72         149       Philip Rivers, 2004-16         Most, Season         32       John Hadl, 1968         26       John Hadl, 1972         25       John Hadl, 1971         Jack Kemp, 1960         Most, Game         6       Ed Luther vs. Washington Oct. 31, 1983         John Hadl vs. Kansas City Dec. 8, 1968         5       (9x), Last: C. Whelihan at Sea. Dec. 13, 1998         4       (32x), Last: Philip Rivers vs. Mia. Nov. 13, 2016         Fewest, Season (minimum 150 att.)         4       Doug Flutie, 2003 (167 att.)         John Friesz, 1993 (238 att.)       Stan Humphries, 1997 (225 att.)         Most Consecutive Attempts, None Intercepted         194       Drew Brees, Oct. 17-Dec. 5, 2004	3 Lance Alworth, 1966, 1968, 1969 2 Kellen Winslow, 1980, 1981  Most, Career  878 Antonio Gates, 2003-16 586 Charlie Joiner, 1976-86 541 Kellen Winslow, 1979-87  Most, Season  100 LaDainian Tomlinson, 2003 90 Tony Martin, 1995 89 Antonio Gates, 2005 Kellen Winslow, 1980  Most, Game  15 Keenan Allen vs. Detroit Sept. 13, 2015 Kellen Winslow at Green Bay Oct. 7, 1984 14 Keenan Allen at Green Bay Oct. 18, 2015 David Boston at Jacksonville Oct. 5, 2003 Kellen Winslow vs. Kansas City Dec. 11, 1983 13 (6x), Last: A. Gates vs. Miami Dec. 11, 2005  Most Consecutive Games With a Catch 96 Lance Alworth, 1962-69
.665 .661 Highest, .900 .880 .864 Most Sea 4 3 1 Most, Ca 44,800 43,040 26,938 Most, Se 4,792 4,715 Most, Ga 503 455	Philip Rivers, 2014 Philip Rivers, 2015  Game (minimum 20 att.) Philip Rivers vs. K.C. Nov. 1, 2012 (18 of 20) Drew Brees vs. Oak. Oct. 31, 2004 (22 of 25) Drew Brees vs. N.Y.G. Sept. 25, 2005 (19 of 22)  PASSING YARDS  Isons Leading League Dan Fouts, 1979, 1980, 1981, 1982 John Hadl, 1965, 1968, 1971 Philip Rivers, 2010  reer Philip Rivers, 2004-16 Dan Fouts, 1973-87 John Hadl, 1962-72  ason Dan Fouts, 1981 Philip Rivers, 2015 Dan Fouts, 1980  me Philip Rivers at Green Bay Oct. 18, 2015 Philip Rivers at Seattle Sept. 26, 2010	John Hadl, 1968         Most, Career         242       Dan Fouts, 1973-87         211       John Hadl, 1962-72         149       Philip Rivers, 2004-16         Most, Season         32       John Hadl, 1968         26       John Hadl, 1971         25       John Hadl, 1971         32 ack Kemp, 1960         Most, Game         6       Ed Luther vs. Washington Oct. 31, 1983         John Hadl vs. Kansas City Dec. 8, 1968         5       (9x), Last: C. Whelihan at Sea. Dec. 13, 1998         4       (32x), Last: Philip Rivers vs. Mia. Nov. 13, 2016         Fewest, Season (minimum 150 att.)         4       Doug Flutie, 2003 (167 att.)         John Friesz, 1993 (238 att.)       Donn Friesz, 1993 (238 att.)         Most Consecutive Attempts, None Intercepted         194       Drew Brees, Oct. 17-Dec. 5, 2004         170       Philip Rivers, Nov. 27-Dec. 24	3 Lance Alworth, 1966, 1968, 1969 2 Kellen Winslow, 1980, 1981  Most, Career  878 Antonio Gates, 2003-16 586 Charlie Joiner, 1976-86 541 Kellen Winslow, 1979-87  Most, Season 100 LaDainian Tomlinson, 2003 90 Tony Martin, 1995 89 Antonio Gates, 2005 Kellen Winslow, 1980  Most, Game 15 Keenan Allen vs. Detroit Sept. 13, 2015 Kellen Winslow at Green Bay Oct. 7, 1984 14 Keenan Allen at Green Bay Oct. 18, 2015 David Boston at Jacksonville Oct. 5, 2003 Kellen Winslow vs. Kansas City Dec. 11, 1983 13 (6x), Last: A. Gates vs. Miami Dec. 11, 2005  Most Consecutive Games With a Catch 96 Lance Alworth, 1962-69 80 Antonio Gates, 2003-08 78 Charlie Joiner, 1978-84
.665 .661 Highest, .900 .880 .864 Most Sea 4 3 1 Most, Ca 44,800 43,040 26,938 Most, Se 4,802 4,792 4,715 Most, Ga	Philip Rivers, 2014 Philip Rivers, 2015  Game (minimum 20 att.) Philip Rivers vs. K.C. Nov. 1, 2012 (18 of 20) Drew Brees vs. Oak. Oct. 31, 2004 (22 of 25) Drew Brees vs. N.Y.G. Sept. 25, 2005 (19 of 22)  PASSING YARDS  Isons Leading League Dan Fouts, 1979, 1980, 1981, 1982 John Hadl, 1965, 1968, 1971 Philip Rivers, 2010  reer Philip Rivers, 2004-16 Dan Fouts, 1973-87 John Hadl, 1962-72  ason Dan Fouts, 1981 Philip Rivers, 2015 Dan Fouts, 1980  me Philip Rivers at Green Bay Oct. 18, 2015 Philip Rivers at Seattle Sept. 26, 2010 Dan Fouts at San Francisco Dec. 11, 1982	John Hadl, 1968         Most, Career         242       Dan Fouts, 1973-87         211       John Hadl, 1962-72         149       Philip Rivers, 2004-16         Most, Season         32       John Hadl, 1968         26       John Hadl, 1971         Jack Kemp, 1960         Most, Game         6       Ed Luther vs. Washington Oct. 31, 1983         John Hadl vs. Kansas City Dec. 8, 1968         5       (9x), Last: C. Whelihan at Sea. Dec. 13, 1998         4       (32x), Last: Philip Rivers vs. Mia. Nov. 13, 2016         Fewest, Season (minimum 150 att.)         3       Ed Luther, 1984 (151 att.)         4       Doug Flutie, 2003 (167 att.)         John Friesz, 1993 (238 att.)       6         6       Stan Humphries, 1997 (225 att.)         Most Consecutive Attempts, None Intercepted         194       Drew Brees, Oct. 17-Dec. 5, 2004         170       Philip Rivers, Nov. 27-Dec. 24         168       Dan Fouts, Sept. 27-Oct. 25, 1981	3 Lance Alworth, 1966, 1968, 1969 2 Kellen Winslow, 1980, 1981  Most, Career  878 Antonio Gates, 2003-16 586 Charlie Joiner, 1976-86 541 Kellen Winslow, 1979-87  Most, Season  100 LaDainian Tomlinson, 2003 90 Tony Martin, 1995 89 Antonio Gates, 2005 Kellen Winslow, 1980  Most, Game  15 Keenan Allen vs. Detroit Sept. 13, 2015 Kellen Winslow at Green Bay Oct. 7, 1984 14 Keenan Allen at Green Bay Oct. 18, 2015 David Boston at Jacksonville Oct. 5, 2003 Kellen Winslow vs. Kansas City Dec. 11, 1983 13 (6x), Last: A. Gates vs. Miami Dec. 11, 2005  Most Consecutive Games With a Catch 96 Lance Alworth, 1962-69 80 Antonio Gates, 2003-08 78 Charlie Joiner, 1978-84
.665 .661 Highest, .900 .880 .864 Most Sea 4 3 1 Most, Ca 44,800 43,040 26,938 Most, Se 4,802 4,792 4,715 Most, Ga 503 455 444	Philip Rivers, 2014 Philip Rivers, 2015  Game (minimum 20 att.) Philip Rivers vs. K.C. Nov. 1, 2012 (18 of 20) Drew Brees vs. Oak. Oct. 31, 2004 (22 of 25) Drew Brees vs. N.Y.G. Sept. 25, 2005 (19 of 22)  PASSING YARDS  Isons Leading League Dan Fouts, 1979, 1980, 1981, 1982 John Hadl, 1965, 1968, 1971 Philip Rivers, 2010  reer Philip Rivers, 2004-16 Dan Fouts, 1973-87 John Hadl, 1962-72 ason Dan Fouts, 1981 Philip Rivers, 2015 Dan Fouts, 1980  me Philip Rivers at Green Bay Oct. 18, 2015 Philip Rivers at Seattle Sept. 26, 2010 Dan Fouts at San Francisco Dec. 11, 1982 Dan Fouts vs. New York Giants Oct. 19, 1980	1 John Hadl, 1968  Most, Career  242 Dan Fouts, 1973-87  211 John Hadl, 1962-72  149 Philip Rivers, 2004-16  Most, Season  32 John Hadl, 1968  26 John Hadl, 1972  25 John Hadl, 1971  Jack Kemp, 1960  Most, Game  6 Ed Luther vs. Washington Oct. 31, 1983  John Hadl vs. Kansas City Dec. 8, 1968  5 (9x), Last: C. Whelihan at Sea. Dec. 13, 1998  4 (32x), Last: Philip Rivers vs. Mia. Nov. 13, 2016  Fewest, Season (minimum 150 att.)  3 Ed Luther, 1984 (151 att.)  4 Doug Flutie, 2003 (167 att.)  John Friesz, 1993 (238 att.)  6 Stan Humphries, 1997 (225 att.)  Most Consecutive Attempts, None Intercepted  194 Drew Brees, Oct. 17-Dec. 5, 2004  170 Philip Rivers, Nov. 27-Dec. 24  168 Dan Fouts, Sept. 27-Oct. 25, 1981  Lowest Percentage, Season (minimum 150 att.)	3 Lance Alworth, 1966, 1968, 1969 2 Kellen Winslow, 1980, 1981  Most, Career  878 Antonio Gates, 2003-16 586 Charlie Joiner, 1976-86 541 Kellen Winslow, 1979-87  Most, Season  100 LaDainian Tomlinson, 2003 90 Tony Martin, 1995 89 Antonio Gates, 2005 Kellen Winslow, 1980  Most, Game  15 Keenan Allen vs. Detroit Sept. 13, 2015 Kellen Winslow at Green Bay Oct. 7, 1984 14 Keenan Allen at Green Bay Oct. 18, 2015 David Boston at Jacksonville Oct. 5, 2003 Kellen Winslow vs. Kansas City Dec. 11, 1983 13 (6x), Last: A. Gates vs. Miami Dec. 11, 2005  Most Consecutive Games With a Catch 96 Lance Alworth, 1962-69 80 Antonio Gates, 2003-08 78 Charlie Joiner, 1978-84  RECEIVING TOUCHDOWNS  Most Seasons Leading League
.665 .661 Highest, .900 .880 .864 Most Sea 4 3 1 Most, Ca 44,800 43,040 26,938 Most, Se 4,792 4,715 Most, Ga 503 455 444 Most Gal	Philip Rivers, 2014 Philip Rivers, 2015  Game (minimum 20 att.) Philip Rivers vs. K.C. Nov. 1, 2012 (18 of 20) Drew Brees vs. Oak. Oct. 31, 2004 (22 of 25) Drew Brees vs. N.Y.G. Sept. 25, 2005 (19 of 22)  PASSING YARDS  Isons Leading League Dan Fouts, 1979, 1980, 1981, 1982 John Hadl, 1965, 1968, 1971 Philip Rivers, 2010  Ireer Philip Rivers, 2004-16 Dan Fouts, 1973-87 John Hadl, 1962-72  Ison Dan Fouts, 1981 Philip Rivers, 2015 Dan Fouts, 1980  Ime Philip Rivers at Green Bay Oct. 18, 2015 Philip Rivers at Seattle Sept. 26, 2010 Dan Fouts at San Francisco Dec. 11, 1982 Dan Fouts vs. New York Giants Oct. 19, 1980  Ines 300 Yards or More, Career	John Hadl, 1968         Most, Career         242       Dan Fouts, 1973-87         211       John Hadl, 1962-72         149       Philip Rivers, 2004-16         Most, Season         32       John Hadl, 1968         26       John Hadl, 1971         Jack Kemp, 1960         Most, Game         6       Ed Luther vs. Washington Oct. 31, 1983         John Hadl vs. Kansas City Dec. 8, 1968         5       (9x), Last: C. Whelihan at Sea. Dec. 13, 1998         4       (32x), Last: Philip Rivers vs. Mia. Nov. 13, 2016         Fewest, Season (minimum 150 att.)         3       Ed Luther, 1984 (151 att.)         4       Doug Flutie, 2003 (167 att.)         John Friesz, 1993 (238 att.)         Most Consecutive Attempts, None Intercepted         194       Drew Brees, Oct. 17-Dec. 5, 2004         170       Philip Rivers, Nov. 27-Dec. 24         168       Dan Fouts, Sept. 27-Oct. 25, 1981         Lowest Percentage, Season (minimum 150 att.)         .017       John Friesz, 1993	3 Lance Alworth, 1966, 1968, 1969 2 Kellen Winslow, 1980, 1981  Most, Career  878 Antonio Gates, 2003-16 586 Charlie Joiner, 1976-86 541 Kellen Winslow, 1979-87  Most, Season  100 LaDainian Tomlinson, 2003 90 Tony Martin, 1995 89 Antonio Gates, 2005 Kellen Winslow, 1980  Most, Game  15 Keenan Allen vs. Detroit Sept. 13, 2015 Kellen Winslow at Green Bay Oct. 7, 1984 14 Keenan Allen at Green Bay Oct. 18, 2015 David Boston at Jacksonville Oct. 5, 2003 Kellen Winslow vs. Kansas City Dec. 11, 1983 13 (6x), Last: A. Gates vs. Miami Dec. 11, 2005  Most Consecutive Games With a Catch 96 Lance Alworth, 1962-69 80 Antonio Gates, 2003-08 78 Charlie Joiner, 1978-84  RECEIVING TOUCHDOWNS  Most Seasons Leading League 3 Lance Alworth, 1964, 1965, 1966
.665 .661 Highest, .900 .880 .864 Most Sea 4 3 1 Most, Ca 44,800 43,040 26,938 Most, Se 4,802 4,792 4,715 Most, Ga 503 455 444 Most Gal	Philip Rivers, 2014 Philip Rivers, 2015  Game (minimum 20 att.) Philip Rivers vs. K.C. Nov. 1, 2012 (18 of 20) Drew Brees vs. Oak. Oct. 31, 2004 (22 of 25) Drew Brees vs. N.Y.G. Sept. 25, 2005 (19 of 22)  PASSING YARDS  Isons Leading League Dan Fouts, 1979, 1980, 1981, 1982 John Hadl, 1965, 1968, 1971 Philip Rivers, 2010  reer Philip Rivers, 2004-16 Dan Fouts, 1973-87 John Hadl, 1962-72 ason Dan Fouts, 1981 Philip Rivers, 2015 Dan Fouts, 1980  me Philip Rivers at Green Bay Oct. 18, 2015 Philip Rivers at Seattle Sept. 26, 2010 Dan Fouts at San Francisco Dec. 11, 1982 Dan Fouts vs. New York Giants Oct. 19, 1980 mes 300 Yards or More, Career Dan Fouts, 1973-87	John Hadl, 1968         Most, Career         242       Dan Fouts, 1973-87         211       John Hadl, 1962-72         149       Philip Rivers, 2004-16         Most, Season         32       John Hadl, 1968         26       John Hadl, 1971         Jack Kemp, 1960         Most, Game         6       Ed Luther vs. Washington Oct. 31, 1983         John Hadl vs. Kansas City Dec. 8, 1968         5       (9x), Last: C. Whelihan at Sea. Dec. 13, 1998         4       (32x), Last: Philip Rivers vs. Mia. Nov. 13, 2016         Fewest, Season (minimum 150 att.)         3       Ed Luther, 1984 (151 att.)         4       Doug Flutie, 2003 (167 att.)         John Friesz, 1993 (238 att.)         Most Consecutive Attempts, None Intercepted         194       Drew Brees, Oct. 17-Dec. 5, 2004         170       Philip Rivers, Nov. 27-Dec. 24         168       Dan Fouts, Sept. 27-Oct. 25, 1981         Lowest Percentage, Season (minimum 150 att.)         .017       John Friesz, 1993         .018       Drew Brees, 2004	3 Lance Alworth, 1966, 1968, 1969 2 Kellen Winslow, 1980, 1981  Most, Career  878 Antonio Gates, 2003-16 586 Charlie Joiner, 1976-86 541 Kellen Winslow, 1979-87  Most, Season  100 LaDainian Tomlinson, 2003 90 Tony Martin, 1995 89 Antonio Gates, 2005 Kellen Winslow, 1980  Most, Game  15 Keenan Allen vs. Detroit Sept. 13, 2015 Kellen Winslow at Green Bay Oct. 7, 1984 14 Keenan Allen at Green Bay Oct. 18, 2015 David Boston at Jacksonville Oct. 5, 2003 Kellen Winslow vs. Kansas City Dec. 11, 1983 13 (6x), Last: A. Gates vs. Miami Dec. 11, 2005  Most Consecutive Games With a Catch 96 Lance Alworth, 1962-69 80 Antonio Gates, 2003-08 78 Charlie Joiner, 1978-84  RECEIVING TOUCHDOWNS  Most Seasons Leading League 3 Lance Alworth, 1964, 1965, 1966  Most, Career
.665 .661 Highest, .900 .880 .864 Most Sea 4 3 1 Most, Ca 44,800 43,040 26,938 Most, Se 4,802 4,792 4,715 Most, Ga 503 455 444 Most Gal	Philip Rivers, 2014 Philip Rivers, 2015  Game (minimum 20 att.) Philip Rivers vs. K.C. Nov. 1, 2012 (18 of 20) Drew Brees vs. Oak. Oct. 31, 2004 (22 of 25) Drew Brees vs. N.Y.G. Sept. 25, 2005 (19 of 22)  PASSING YARDS  ISONS Leading League Dan Fouts, 1979, 1980, 1981, 1982 John Hadl, 1965, 1968, 1971 Philip Rivers, 2010  reer Philip Rivers, 2004-16 Dan Fouts, 1973-87 John Hadl, 1962-72 ason Dan Fouts, 1981 Philip Rivers, 2015 Dan Fouts, 1980  me Philip Rivers at Green Bay Oct. 18, 2015 Philip Rivers at Seattle Sept. 26, 2010 Dan Fouts at San Francisco Dec. 11, 1982 Dan Fouts vs. New York Giants Oct. 19, 1980 mes 300 Yards or More, Career Dan Fouts, 1973-87 Philip Rivers, 2004-15	John Hadl, 1968         Most, Career         242       Dan Fouts, 1973-87         211       John Hadl, 1962-72         149       Philip Rivers, 2004-16         Most, Season         32       John Hadl, 1968         26       John Hadl, 1971         Jack Kemp, 1960         Most, Game         6       Ed Luther vs. Washington Oct. 31, 1983         John Hadl vs. Kansas City Dec. 8, 1968         5       (9x), Last: C. Whelihan at Sea. Dec. 13, 1998         4       (32x), Last: Philip Rivers vs. Mia. Nov. 13, 2016         Fewest, Season (minimum 150 att.)         3       Ed Luther, 1984 (151 att.)         4       Doug Flutie, 2003 (167 att.)         John Friesz, 1993 (238 att.)         Most Consecutive Attempts, None Intercepted         194       Drew Brees, Oct. 17-Dec. 5, 2004         170       Philip Rivers, Nov. 27-Dec. 24         168       Dan Fouts, Sept. 27-Oct. 25, 1981         Lowest Percentage, Season (minimum 150 att.)         .017       John Friesz, 1993	3 Lance Alworth, 1966, 1968, 1969 2 Kellen Winslow, 1980, 1981  Most, Career  878 Antonio Gates, 2003-16 586 Charlie Joiner, 1976-86 541 Kellen Winslow, 1979-87  Most, Season  100 LaDainian Tomlinson, 2003 90 Tony Martin, 1995 89 Antonio Gates, 2005 Kellen Winslow, 1980  Most, Game  15 Keenan Allen vs. Detroit Sept. 13, 2015 Kellen Winslow at Green Bay Oct. 7, 1984 14 Keenan Allen at Green Bay Oct. 18, 2015 David Boston at Jacksonville Oct. 5, 2003 Kellen Winslow vs. Kansas City Dec. 11, 1983 13 (6x), Last: A. Gates vs. Miami Dec. 11, 2005  Most Consecutive Games With a Catch 96 Lance Alworth, 1962-69 80 Antonio Gates, 2003-08 78 Charlie Joiner, 1978-84  RECEIVING TOUCHDOWNS  Most Seasons Leading League 3 Lance Alworth, 1964, 1965, 1966  Most, Career 109 Antonio Gates, 2003-16
.665 .661 Highest, .900 .880 .864 Most Sea 4 3 1 Most, Ca 44,800 43,040 26,938 Most, Se 4,802 4,715 Most, Ga 503 455 444 Most Gal	Philip Rivers, 2014 Philip Rivers, 2015  Game (minimum 20 att.) Philip Rivers vs. K.C. Nov. 1, 2012 (18 of 20) Drew Brees vs. Oak. Oct. 31, 2004 (22 of 25) Drew Brees vs. N.Y.G. Sept. 25, 2005 (19 of 22)  PASSING YARDS  ISONS Leading League Dan Fouts, 1979, 1980, 1981, 1982 John Hadl, 1965, 1968, 1971 Philip Rivers, 2010  reer Philip Rivers, 2004-16 Dan Fouts, 1973-87 John Hadl, 1962-72  ason Dan Fouts, 1981 Philip Rivers, 2015 Dan Fouts, 1980  me Philip Rivers at Green Bay Oct. 18, 2015 Philip Rivers at Seattle Sept. 26, 2010 Dan Fouts at San Francisco Dec. 11, 1982 Dan Fouts vs. New York Giants Oct. 19, 1980  mes 300 Yards or More, Career Dan Fouts, 1973-87 Philip Rivers, 2004-15 John Hadl, 1962-72	John Hadl, 1968           Most, Career           242         Dan Fouts, 1973-87           211         John Hadl, 1962-72           149         Philip Rivers, 2004-16           Most, Season           32         John Hadl, 1968           26         John Hadl, 1971           Jack Kemp, 1960           Most, Game           6         Ed Luther vs. Washington Oct. 31, 1983           John Hadl vs. Kansas City Dec. 8, 1968           5         (9x), Last: C. Whelihan at Sea. Dec. 13, 1998           4         (32x), Last: Philip Rivers vs. Mia. Nov. 13, 2016           Fewest, Season (minimum 150 att.)           3         Ed Luther, 1984 (151 att.)           4         Doug Flutie, 2003 (167 att.)           John Friesz, 1993 (238 att.)         6           5         Stan Humphries, 1997 (225 att.)           Most Consecutive Attempts, None Intercepted           194         Drew Brees, Oct. 17-Dec. 5, 2004           170         Philip Rivers, Nov. 27-Dec. 24           168         Dan Fouts, Sept. 27-Oct. 25, 1981           Lowest Percentage, Season (minimum 150 att.)           .017         John Friesz, 1993           .018         Drew Brees, 2004	3 Lance Alworth, 1966, 1968, 1969 2 Kellen Winslow, 1980, 1981  Most, Career  878 Antonio Gates, 2003-16 586 Charlie Joiner, 1976-86 541 Kellen Winslow, 1979-87  Most, Season  100 LaDainian Tomlinson, 2003 90 Tony Martin, 1995 89 Antonio Gates, 2005 Kellen Winslow, 1980  Most, Game  15 Keenan Allen vs. Detroit Sept. 13, 2015 Kellen Winslow at Green Bay Oct. 7, 1984 14 Keenan Allen at Green Bay Oct. 18, 2015 David Boston at Jacksonville Oct. 5, 2003 Kellen Winslow vs. Kansas City Dec. 11, 1983 13 (6x), Last: A. Gates vs. Miami Dec. 11, 2005  Most Consecutive Games With a Catch 96 Lance Alworth, 1962-69 80 Antonio Gates, 2003-08 78 Charlie Joiner, 1978-84  RECEIVING TOUCHDOWNS  Most Seasons Leading League 3 Lance Alworth, 1964, 1965, 1966  Most, Career 109 Antonio Gates, 2003-16 81 Lance Alworth, 1962-70
.665 .661 Highest, .900 .880 .864 Most Sea 4,3 1 Most, Ca 44,800 43,040 26,938 Most, Se 4,802 4,715 Most, Ga 503 455 444 Most Gal 6 Most Gal 6 Most Gal	Philip Rivers, 2014 Philip Rivers, 2015  Game (minimum 20 att.) Philip Rivers vs. K.C. Nov. 1, 2012 (18 of 20) Drew Brees vs. Oak. Oct. 31, 2004 (22 of 25) Drew Brees vs. N.Y.G. Sept. 25, 2005 (19 of 22)  PASSING YARDS  ISONS Leading League Dan Fouts, 1979, 1980, 1981, 1982 John Hadl, 1965, 1968, 1971 Philip Rivers, 2010  reer Philip Rivers, 2004-16 Dan Fouts, 1973-87 John Hadl, 1962-72 ason Dan Fouts, 1981 Philip Rivers, 2015 Dan Fouts, 1980  me Philip Rivers at Green Bay Oct. 18, 2015 Philip Rivers at Seattle Sept. 26, 2010 Dan Fouts at San Francisco Dec. 11, 1982 Dan Fouts vs. New York Giants Oct. 19, 1980  nes 300 Yards or More, Career Dan Fouts, 1973-87 Philip Rivers, 2004-15 John Hadl, 1962-72  nes 300 Yards or More, Season	Most, Career           242         Dan Fouts, 1973-87           211         John Hadl, 1962-72           149         Philip Rivers, 2004-16           Most, Season           32         John Hadl, 1968           26         John Hadl, 1971           Jack Kemp, 1960           Most, Game           6         Ed Luther vs. Washington Oct. 31, 1983           John Hadl vs. Kansas City Dec. 8, 1968           5         (9x), Last: C. Whelihan at Sea. Dec. 13, 1998           4         (32x), Last: Philip Rivers vs. Mia. Nov. 13, 2016           Fewest, Season (minimum 150 att.)           3         Ed Luther, 1984 (151 att.)           4         Doug Flutie, 2003 (167 att.)           John Friesz, 1993 (238 att.)         6           6         Stan Humphries, 1997 (225 att.)           Most Consecutive Attempts, None Intercepted           194         Drew Brees, Oct. 17-Dec. 5, 2004           170         Philip Rivers, Nov. 27-Dec. 24           168         Dan Fouts, Sept. 27-Oct. 25, 1981           Lowest Percentage, Season (minimum 150 att.)           .017         John Friesz, 1993           .018         Drew Brees, 2004           .019         Phili	3 Lance Alworth, 1966, 1968, 1969 2 Kellen Winslow, 1980, 1981  Most, Career  878 Antonio Gates, 2003-16 586 Charlie Joiner, 1976-86 541 Kellen Winslow, 1979-87  Most, Season  100 LaDainian Tomlinson, 2003 90 Tony Martin, 1995 89 Antonio Gates, 2005 Kellen Winslow, 1980  Most, Game  15 Keenan Allen vs. Detroit Sept. 13, 2015 Kellen Winslow at Green Bay Oct. 7, 1984 14 Keenan Allen at Green Bay Oct. 18, 2015 David Boston at Jacksonville Oct. 5, 2003 Kellen Winslow vs. Kansas City Dec. 11, 1983 13 (6x), Last: A. Gates vs. Miami Dec. 11, 2005  Most Consecutive Games With a Catch 96 Lance Alworth, 1962-69 80 Antonio Gates, 2003-08 78 Charlie Joiner, 1978-84  RECEIVING TOUCHDOWNS  Most Seasons Leading League 3 Lance Alworth, 1964, 1965, 1966  Most, Career  109 Antonio Gates, 2003-16 81 Lance Alworth, 1962-70 58 Gary Garrison, 1966-76
.665 .661 Highest, .900 .880 .864 Most Sea 4 3 1 Most, Ca 44,800 43,040 26,938 Most, Se 4,802 4,715 Most, Ga 503 455 444 Most Gal	Philip Rivers, 2014 Philip Rivers, 2015  Game (minimum 20 att.) Philip Rivers vs. K.C. Nov. 1, 2012 (18 of 20) Drew Brees vs. Oak. Oct. 31, 2004 (22 of 25) Drew Brees vs. N.Y.G. Sept. 25, 2005 (19 of 22)  PASSING YARDS  Isons Leading League Dan Fouts, 1979, 1980, 1981, 1982 John Hadl, 1965, 1968, 1971 Philip Rivers, 2010  Ireer Philip Rivers, 2004-16 Dan Fouts, 1973-87 John Hadl, 1962-72  Ison Dan Fouts, 1981 Philip Rivers, 2015 Dan Fouts, 1980  Ime Philip Rivers at Green Bay Oct. 18, 2015 Philip Rivers at Seattle Sept. 26, 2010 Dan Fouts at San Francisco Dec. 11, 1982 Dan Fouts vs. New York Giants Oct. 19, 1980  Ines 300 Yards or More, Career Dan Fouts, 1973-87 Philip Rivers, 2004-15 John Hadl, 1962-72  Ines 300 Yards or More, Season Philip Rivers, 2015	John Hadl, 1968           Most, Career           242         Dan Fouts, 1973-87           211         John Hadl, 1962-72           149         Philip Rivers, 2004-16           Most, Season           32         John Hadl, 1968           26         John Hadl, 1971           Jack Kemp, 1960           Most, Game           6         Ed Luther vs. Washington Oct. 31, 1983           John Hadl vs. Kansas City Dec. 8, 1968           5         (9x), Last: C. Whelihan at Sea. Dec. 13, 1998           4         (32x), Last: Philip Rivers vs. Mia. Nov. 13, 2016           Fewest, Season (minimum 150 att.)           3         Ed Luther, 1984 (151 att.)           4         Doug Flutie, 2003 (167 att.)           John Friesz, 1993 (238 att.)         6           6         Stan Humphries, 1997 (225 att.)           Most Consecutive Attempts, None Intercepted           194         Drew Brees, Oct. 17-Dec. 5, 2004           170         Philip Rivers, Nov. 27-Dec. 24           168         Dan Fouts, Sept. 27-Oct. 25, 1981           Lowest Percentage, Season (minimum 150 att.)           .017         John Friesz, 1993           .018         Drew Brees, 2004	3 Lance Alworth, 1966, 1968, 1969 2 Kellen Winslow, 1980, 1981  Most, Career  878 Antonio Gates, 2003-16 586 Charlie Joiner, 1976-86 541 Kellen Winslow, 1979-87  Most, Season  100 LaDainian Tomlinson, 2003 90 Tony Martin, 1995 89 Antonio Gates, 2005 Kellen Winslow, 1980  Most, Game  15 Keenan Allen vs. Detroit Sept. 13, 2015 Kellen Winslow at Green Bay Oct. 7, 1984 14 Keenan Allen at Green Bay Oct. 18, 2015 David Boston at Jacksonville Oct. 5, 2003 Kellen Winslow vs. Kansas City Dec. 11, 1983 13 (6x), Last: A. Gates vs. Miami Dec. 11, 2005  Most Consecutive Games With a Catch 96 Lance Alworth, 1962-69 80 Antonio Gates, 2003-08 78 Charlie Joiner, 1978-84  RECEIVING TOUCHDOWNS  Most Seasons Leading League 3 Lance Alworth, 1964, 1965, 1966  Most, Career  109 Antonio Gates, 2003-16 81 Lance Alworth, 1962-70 58 Gary Garrison, 1966-76  Most, Season
.665 .661 Highest, .900 .880 .864 Most Sea 4,3 1 Most, Ca 44,800 43,040 26,938 Most, Se 4,802 4,715 Most, Ga 503 455 444 Most Gal 50 16	Philip Rivers, 2014 Philip Rivers, 2015  Game (minimum 20 att.) Philip Rivers vs. K.C. Nov. 1, 2012 (18 of 20) Drew Brees vs. Oak. Oct. 31, 2004 (22 of 25) Drew Brees vs. N.Y.G. Sept. 25, 2005 (19 of 22)  PASSING YARDS  ISONS Leading League Dan Fouts, 1979, 1980, 1981, 1982 John Hadl, 1965, 1968, 1971 Philip Rivers, 2010  Teer Philip Rivers, 2004-16 Dan Fouts, 1973-87 John Hadl, 1962-72  Tason Dan Fouts, 1981 Philip Rivers, 2015 Dan Fouts, 1980  The Philip Rivers at Green Bay Oct. 18, 2015 Philip Rivers at Seattle Sept. 26, 2010 Dan Fouts at San Francisco Dec. 11, 1982 Dan Fouts, 1973-87 Philip Rivers at Green Bay Oct. 19, 1980  The San Fouts, 1973-87 Philip Rivers, 2004-15 John Hadl, 1962-72  The San Fouts, 1973-87 Philip Rivers, 2004-15 John Hadl, 1962-72  The San Fouts, 1980	Most, Career           242         Dan Fouts, 1973-87           211         John Hadl, 1962-72           149         Philip Rivers, 2004-16           Most, Season           32         John Hadl, 1968           26         John Hadl, 1971           Jack Kemp, 1960           Most, Game           6         Ed Luther vs. Washington Oct. 31, 1983           John Hadl vs. Kansas City Dec. 8, 1968           5         (9x), Last: C. Whelihan at Sea. Dec. 13, 1998           4         (32x), Last: Philip Rivers vs. Mia. Nov. 13, 2016           Fewest, Season (minimum 150 att.)           3         Ed Luther, 1984 (151 att.)           4         Doug Flutie, 2003 (167 att.)           John Friesz, 1993 (238 att.)         6           6         Stan Humphries, 1997 (225 att.)           Most Consecutive Attempts, None Intercepted           194         Drew Brees, Oct. 17-Dec. 5, 2004           170         Philip Rivers, Nov. 27-Dec. 24           168         Dan Fouts, Sept. 27-Oct. 25, 1981           Lowest Percentage, Season (minimum 150 att.)           .017         John Friesz, 1993           .018         Drew Brees, 2004           .019         Phili	3 Lance Alworth, 1966, 1968, 1969 2 Kellen Winslow, 1980, 1981  Most, Career  878 Antonio Gates, 2003-16 586 Charlie Joiner, 1976-86 541 Kellen Winslow, 1979-87  Most, Season  100 LaDainian Tomlinson, 2003 90 Tony Martin, 1995 89 Antonio Gates, 2005 Kellen Winslow, 1980  Most, Game  15 Keenan Allen vs. Detroit Sept. 13, 2015 Kellen Winslow at Green Bay Oct. 7, 1984 14 Keenan Allen at Green Bay Oct. 18, 2015 David Boston at Jacksonville Oct. 5, 2003 Kellen Winslow vs. Kansas City Dec. 11, 1983 13 (6x), Last: A. Gates vs. Miami Dec. 11, 2005  Most Consecutive Games With a Catch 96 Lance Alworth, 1962-69 80 Antonio Gates, 2003-08 78 Charlie Joiner, 1978-84  RECEIVING TOUCHDOWNS  Most Seasons Leading League 3 Lance Alworth, 1964, 1965, 1966  Most, Career  109 Antonio Gates, 2003-16 81 Lance Alworth, 1962-70 58 Gary Garrison, 1966-76  Most, Season 14 Tony Martin, 1996
.665 .661 Highest, .900 .880 .864 Most Sea 4 3 1 Most, Ca 44,800 43,040 26,938 Most, Se 4,802 4,792 4,715 Most, Ga 503 455 444 Most Gal 51 50 16 Most Gal	Philip Rivers, 2014 Philip Rivers, 2015  Game (minimum 20 att.) Philip Rivers vs. K.C. Nov. 1, 2012 (18 of 20) Drew Brees vs. Oak. Oct. 31, 2004 (22 of 25) Drew Brees vs. N.Y.G. Sept. 25, 2005 (19 of 22)  PASSING YARDS  ISONS Leading League Dan Fouts, 1979, 1980, 1981, 1982 John Hadl, 1965, 1968, 1971 Philip Rivers, 2010  Teer Philip Rivers, 2004-16 Dan Fouts, 1973-87 John Hadl, 1962-72  Tason Dan Fouts, 1981 Philip Rivers, 2015 Dan Fouts, 1980  The Philip Rivers at Green Bay Oct. 18, 2015 Philip Rivers at Seattle Sept. 26, 2010 Dan Fouts at San Francisco Dec. 11, 1982 Dan Fouts, 1973-87 Dan Fouts, 1973-87 Philip Rivers at Green Bay Oct. 19, 1980  The San Fouts, 1973-87 Philip Rivers, 2004-15 John Hadl, 1962-72  The San Govern Hore, Career  Dan Fouts, 1973-87 Philip Rivers, 2004-15 John Hadl, 1962-72  The San Fouts, 1980 Dan Fouts, 1980 Dan Fouts, 1981, 1985	Most, Career           242         Dan Fouts, 1973-87           211         John Hadl, 1962-72           149         Philip Rivers, 2004-16           Most, Season           32         John Hadl, 1968           26         John Hadl, 1971           Jack Kemp, 1960           Most, Game           6         Ed Luther vs. Washington Oct. 31, 1983           John Hadl vs. Kansas City Dec. 8, 1968           5         (9x), Last: C. Whelihan at Sea. Dec. 13, 1998           4         (32x), Last: Philip Rivers vs. Mia. Nov. 13, 2016           Fewest, Season (minimum 150 att.)           3         Ed Luther, 1984 (151 att.)           4         Doug Flutie, 2003 (167 att.)           John Friesz, 1993 (238 att.)         6           6         Stan Humphries, 1997 (225 att.)           Most Consecutive Attempts, None Intercepted           194         Drew Brees, Oct. 17-Dec. 5, 2004           170         Philip Rivers, Nov. 27-Dec. 24           168         Dan Fouts, Sept. 27-Oct. 25, 1981           Lowest Percentage, Season (minimum 150 att.)           .017         John Friesz, 1993           .018         Drew Brees, 2004           .019         Phili	3 Lance Alworth, 1966, 1968, 1969 2 Kellen Winslow, 1980, 1981  Most, Career  878 Antonio Gates, 2003-16 586 Charlie Joiner, 1976-86 541 Kellen Winslow, 1979-87  Most, Season 100 LaDainian Tomlinson, 2003 90 Tony Martin, 1995 89 Antonio Gates, 2005 Kellen Winslow, 1980  Most, Game 15 Keenan Allen vs. Detroit Sept. 13, 2015 Kellen Winslow at Green Bay Oct. 7, 1984 14 Keenan Allen at Green Bay Oct. 18, 2015 David Boston at Jacksonville Oct. 5, 2003 Kellen Winslow vs. Kansas City Dec. 11, 1983 13 (6x), Last: A. Gates vs. Miami Dec. 11, 2005  Most Consecutive Games With a Catch 96 Lance Alworth, 1962-69 80 Antonio Gates, 2003-08 78 Charlie Joiner, 1978-84  RECEIVING TOUCHDOWNS  Most Seasons Leading League 3 Lance Alworth, 1964, 1965, 1966  Most, Career 109 Antonio Gates, 2003-16 81 Lance Alworth, 1962-70 58 Gary Garrison, 1966-76  Most, Season 14 Tony Martin, 1996 Lance Alworth, 1996
.665 .661 Highest, .900 .880 .864 Most Sea 4,3 1 Most, Ca 44,800 43,040 26,938 Most, Se 4,802 4,715 Most, Ga 503 455 444 Most Gal 50 16	Philip Rivers, 2014 Philip Rivers, 2015  Game (minimum 20 att.) Philip Rivers vs. K.C. Nov. 1, 2012 (18 of 20) Drew Brees vs. Oak. Oct. 31, 2004 (22 of 25) Drew Brees vs. N.Y.G. Sept. 25, 2005 (19 of 22)  PASSING YARDS  ISONS Leading League Dan Fouts, 1979, 1980, 1981, 1982 John Hadl, 1965, 1968, 1971 Philip Rivers, 2010  Teer Philip Rivers, 2004-16 Dan Fouts, 1973-87 John Hadl, 1962-72  Tason Dan Fouts, 1981 Philip Rivers, 2015 Dan Fouts, 1980  The Philip Rivers at Green Bay Oct. 18, 2015 Philip Rivers at Seattle Sept. 26, 2010 Dan Fouts at San Francisco Dec. 11, 1982 Dan Fouts vs. New York Giants Oct. 19, 1980  The Touts of More, Career Dan Fouts, 1973-87 Philip Rivers, 2004-15 John Hadl, 1962-72  The Sano Yards or More, Season Philip Rivers, 2015 Dan Fouts, 1980 Dan Fouts, 1980 Dan Fouts, 1980 Dan Fouts, 1981, 1985 Philip Rivers, 2012, 2011, 2010	Most, Career  242 Dan Fouts, 1973-87  211 John Hadl, 1962-72  149 Philip Rivers, 2004-16  Most, Season  32 John Hadl, 1968  26 John Hadl, 1972  25 John Hadl, 1971  Jack Kemp, 1960  Most, Game  6 Ed Luther vs. Washington Oct. 31, 1983  John Hadl vs. Kansas City Dec. 8, 1968  5 (9x), Last: C. Whelihan at Sea. Dec. 13, 1998  4 (32x), Last: Philip Rivers vs. Mia. Nov. 13, 2016  Fewest, Season (minimum 150 att.)  3 Ed Luther, 1984 (151 att.)  4 Doug Flutie, 2003 (167 att.)  John Friesz, 1993 (238 att.)  6 Stan Humphries, 1997 (225 att.)  Most Consecutive Attempts, None Intercepted  194 Drew Brees, Oct. 17-Dec. 5, 2004  170 Philip Rivers, Nov. 27-Dec. 24  168 Dan Fouts, Sept. 27-Oct. 25, 1981  Lowest Percentage, Season (minimum 150 att.)  .017 John Friesz, 1993  .018 Drew Brees, 2004  .019 Philip Rivers, 2009  PASSER RATING  Most Seasons Leading League  1 Philip Rivers, 2008  Highest, Career (minimum 500 att.)  95.3 Philip Rivers, 2004-16	3 Lance Alworth, 1966, 1968, 1969 2 Kellen Winslow, 1980, 1981  Most, Career 878 Antonio Gates, 2003-16 586 Charlie Joiner, 1976-86 541 Kellen Winslow, 1979-87  Most, Season 100 LaDainian Tomlinson, 2003 90 Tony Martin, 1995 89 Antonio Gates, 2005 Kellen Winslow, 1980  Most, Game 15 Keenan Allen vs. Detroit Sept. 13, 2015 Kellen Winslow at Green Bay Oct. 7, 1984 14 Keenan Allen at Green Bay Oct. 18, 2015 David Boston at Jacksonville Oct. 5, 2003 Kellen Winslow vs. Kansas City Dec. 11, 1983 13 (6x), Last: A. Gates vs. Miami Dec. 11, 2005  Most Consecutive Games With a Catch 96 Lance Alworth, 1962-69 80 Antonio Gates, 2003-08 78 Charlie Joiner, 1978-84  RECEIVING TOUCHDOWNS  Most Seasons Leading League 3 Lance Alworth, 1964, 1965, 1966  Most, Career 109 Antonio Gates, 2003-16 81 Lance Alworth, 1962-70 58 Gary Garrison, 1966-76  Most, Season 14 Tony Martin, 1996 Lance Alworth, 1965 13 (5x), Last: Antonio Gates, 2004
.665 .661 Highest, .900 .880 .864 Most Sea 4 3 1 Most, Ca 44,800 43,040 26,938 Most, Se 4,802 4,792 4,715 Most, Ga 503 455 444 Most Gal 51 50 16 Most Gal	Philip Rivers, 2014 Philip Rivers, 2015  Game (minimum 20 att.) Philip Rivers vs. K.C. Nov. 1, 2012 (18 of 20) Drew Brees vs. Oak. Oct. 31, 2004 (22 of 25) Drew Brees vs. N.Y.G. Sept. 25, 2005 (19 of 22)  PASSING YARDS  ISONS Leading League Dan Fouts, 1979, 1980, 1981, 1982 John Hadl, 1965, 1968, 1971 Philip Rivers, 2010  Teer Philip Rivers, 2004-16 Dan Fouts, 1973-87 John Hadl, 1962-72  Tason Dan Fouts, 1981 Philip Rivers, 2015 Dan Fouts, 1980  The Philip Rivers at Green Bay Oct. 18, 2015 Philip Rivers at Seattle Sept. 26, 2010 Dan Fouts at San Francisco Dec. 11, 1982 Dan Fouts, 1973-87 Dan Fouts, 1973-87 Philip Rivers at Green Bay Oct. 19, 1980  The San Fouts, 1973-87 Philip Rivers, 2004-15 John Hadl, 1962-72  The San Govern Hore, Career  Dan Fouts, 1973-87 Philip Rivers, 2004-15 John Hadl, 1962-72  The San Fouts, 1980 Dan Fouts, 1980 Dan Fouts, 1981, 1985	Most, Career           242         Dan Fouts, 1973-87           211         John Hadl, 1962-72           149         Philip Rivers, 2004-16           Most, Season           32         John Hadl, 1968           26         John Hadl, 1971           Jack Kemp, 1960           Most, Game           6         Ed Luther vs. Washington Oct. 31, 1983           John Hadl vs. Kansas City Dec. 8, 1968           5         (9x), Last: C. Whelihan at Sea. Dec. 13, 1998           4         (32x), Last: Philip Rivers vs. Mia. Nov. 13, 2016           Fewest, Season (minimum 150 att.)           3         Ed Luther, 1984 (151 att.)           4         Doug Flutie, 2003 (167 att.)           John Friesz, 1993 (238 att.)         6           6         Stan Humphries, 1997 (225 att.)           Most Consecutive Attempts, None Intercepted           194         Drew Brees, Oct. 17-Dec. 5, 2004           170         Philip Rivers, Nov. 27-Dec. 24           168         Dan Fouts, Sept. 27-Oct. 25, 1981           Lowest Percentage, Season (minimum 150 att.)           .017         John Friesz, 1993           .018         Drew Brees, 2004           .019         Phili	3 Lance Alworth, 1966, 1968, 1969 2 Kellen Winslow, 1980, 1981  Most, Career  878 Antonio Gates, 2003-16 586 Charlie Joiner, 1976-86 541 Kellen Winslow, 1979-87  Most, Season 100 LaDainian Tomlinson, 2003 90 Tony Martin, 1995 89 Antonio Gates, 2005 Kellen Winslow, 1980  Most, Game 15 Keenan Allen vs. Detroit Sept. 13, 2015 Kellen Winslow at Green Bay Oct. 7, 1984 14 Keenan Allen at Green Bay Oct. 18, 2015 David Boston at Jacksonville Oct. 5, 2003 Kellen Winslow vs. Kansas City Dec. 11, 1983 13 (6x), Last: A. Gates vs. Miami Dec. 11, 2005  Most Consecutive Games With a Catch 96 Lance Alworth, 1962-69 80 Antonio Gates, 2003-08 78 Charlie Joiner, 1978-84  RECEIVING TOUCHDOWNS  Most Seasons Leading League 3 Lance Alworth, 1964, 1965, 1966  Most, Career 109 Antonio Gates, 2003-16 81 Lance Alworth, 1962-70 58 Gary Garrison, 1966-76  Most, Season 14 Tony Martin, 1996 Lance Alworth, 1996

#### Most, Game INTERCEPTION RETURN TOUCHDOWNS Highest, Game (minimum 4 att.) 5 K. Winslow at Oakland Nov. 22, 1981 Mike Scifres at St. Louis Oct. 17, 2010 Most. Career Lance Alworth at Denver Dec. 1, 1968 Kenny Graham, 1964-69 Darren Bennett at Pittsburgh Oct. 1, 1995 (14x) Last: D. Woodhead vs. Mia. Dec. 20, 2015 Dick Harris, 1960-65 57.0 Drew Kaser at Denver Oct. 30, 2016 Most Consecutive Games Woodrow Lowe, 1976-86 Mike Scifres vs. Kansas City Oct. 19, 2014 Antonio Gates, 2009-10 Eric Weddle, 2007-15 3 Darren Bennett at Kansas City Sept. 17, 2000 Lance Alworth, 1963 Joe Beauchamp, 1966-75 56.7 Darren Bennett at Denver Oct. 6, 1996 John Jefferson, 1980 6 Most. Season Lance Alworth, 1964, 1967 **PUNT RETURN YARDS** Dick Harris, 1961 Most Seasons Leading League Lance Alworth, 1965-66 (9x) Last: Demorrio Williams, 2012 7 1 (68x) Last: Jason Verrett. 2015 1 Leslie "Speedy" Duncan, 1965 **SCRIMMAGE YARDS** Most. Game Most, Career Most, Career (91x) Last: B. Flowers vs. Tenn. Nov. 6, 2016 2,388 Mike Fuller, 1975-80 1 16,445 LaDainian Tomlinson, 2001-09 1,651 Leslie "Speedy" Duncan, 1964-70 10,971 Antonio Gates, 2003-16 SACKS 1 407 Darrien Gordon, 1983-96 9,721 Lance Alworth, 1962-70 Most, Season Most Seasons Leading League Most, Season 1 Shawne Merriman, 2006 537 Darrien Gordon, 1996 2,370 LaDainian Tomlinson, 2003 Most, Career 489 Eric Metcalf, 1997 2,323 LaDainian Tomlinson, 2006 Leslie O'Neal, 1986-95 105.5 475 Darrien Gordon, 1994 LaDainian Tomlinson, 2002 Shaun Phillips, 2004-12 Most, Game 2.172 69.5 67.0 Most, Game Gary Johnson, 1975-84 168 Eric Metcalf at Cincinnati Nov. 2, 1997 271 LaDainian Tomlinson vs. Denver Dec. 1, 2002 Mike Fuller at Buffalo Nov. 21, 1976 Most, Season 136 Melvin Gordon vs. Tennessee Nov. 6, 2016 Gary Johnson, 1980 Andre Coleman at Phil. Sept. 17, 1995 261 17.5 133 LaDainian Tomlinson vs. Oakland Dec. 28, 2003 Longest Return 260 S. Merriman, 2006 17.0 Wes Chandler vs. Cincinnati Dec. 20, 1982 Leslie O'Neal, 1992 95t L. Duncan vs. New York Jets, Nov. 24, 1968 Steve DeLong, 1969 90t Darrien Gordon at L.A. Raiders, Sept. 25, 1994 **INTERCEPTIONS BY** 155 88t A. Coleman at Philadelphia, Sept. 17, 1995 Fred Dean 1978 Most Seasons Leading League Most, Game (since 1982) Mike Fuller at New Orleans, Oct. 9, 1977 1 Antonio Cromartie, 2007 5 Leslie O'Neal vs. Dallas Nov. 16, 1986 Most. Career (5x) Last: A. Barnes vs. Balt. Dec. 18, 2011 **PUNT RETURN AVERAGE** Gill Byrd, 1983-92 (3x) Last: Kendall Reyes at N.Y.J. Dec. 23, 2012 42 3.5 Most Seasons Leading League 2 Leslie "Speedy" Duncan, 1965, 1966 29 Dick Harris, 1960-65 26 Rodney Harrison, 1994-02 **PUNTS** Highest, Career (minimum 50 ret.) Darrien Gordon, 1993-96 Most. Season Most. Career 13.7 Antonio Cromartie. 2007 Darren Bennett. 1995-03 Leslie "Speedy" Duncan, 1964-70 10 771 120 9 Charlie McNeil, 1961 756 Mike Scifres, 2003-15 113 Mike Fuller, 1975-80 8 (4x) Last: Ryan McNeil, 2001 519 Dennis Partee, 1968-75 Highest, Season (minimum 20 ret.) Most, Season Leslie "Speedy" Duncan, 1965 Most. Game 155 3 A. Cromartie vs. Indianapolis Nov. 11, 2007 95 Darren Bennett, 1998 14.9 Darrien Gordon, 1996 Dwayne Harper vs. Oakland Nov. 27, 1995 97 Darren Bennett, 2000 13.2 (4x), Last: Darrien Gordon, 1994 Pete Shaw at Cincinnati Nov. 2, 1980 89 Darren Bennett, 1997, 1999 **PUNT RETURN TOUCHDOWNS** Clarence Duren at Miami Oct. 30, 1977 Most, Game (5x), Last: D. Bennett at Oak. Oct. 11, 1998 Chris Fletcher at Denver Nov. 30, 1975 11 Most, Career Joe Beauchamp vs. Denver Sept. 24, 1972 (9x) Last: M. Scifres at Seattle Dec. 24, 2006 Leslie "Speedy" Duncan, 1964-70 10 4 Leslie Duncan at Oakland Sept. 25, 1966 9 (12x), Last: M. Scifres vs. Oak. Nov. 16, 2014 3 Eric Metcalf, 1997 Bud Whitehead at Buffalo Oct. 10, 1965 Darrien Gordon, 1993-96 Dick Harris at Buffalo Nov. 17, 1963 **PUNT YARDS** 7 (4x) Last: Darren Sproles, 2005-10 Charlie McNeil vs. Houston Sept. 24, 1961 Most, Career Most, Season Mike Scifres, 2003-15 C. McNeil vs. New York Titans Dec. 18, 1960 34.152 Eric Metcalf, 1997 3 (82x) Last: C. Hayward vs. Jax. Sept. 18, 2016 33,776 Darren Bennett, 1995-03 (3x) Last: Darrien Gordon, 1994 Dennis Partee, 1968-75 1 (924x) Last: C. Hayward vs. T.B. Dec. 4, 2016 21,417 1 (15x) Last: Micheal Spurlock, 2012 Most, Game **Most Consecutive Games** Most, Season Darren Bennett, 2000 Eric Metcalf at Cincinnati, Nov. 2, 1997 Charlie McNeil, 1961 4,248 2 4 (4x) Last: Greg Jackson, 1998 4.174 Darren Bennett, 1998 1 (22x) Last: M. Spurlock at N.Y.J. Dec. 23, 2012 3 (18x) Last: Stephen Cooper, 2008 3,972 Darren Bennett, 1997 Most, Game **PUNT RETURNS** INTERCEPTION RETURN YARDS Darren Bennett at Oakland Oct. 11, 1998 Most Seasons Leading League 522 Most Seasons Leading League 493 Mike Scifres at Denver Nov. 18, 2012 1 Leslie Duncan, 1965 1 Charlie McNeil, 1961 492 Dennis Partee at Kansas City Nov. 10, 1974 Most, Career **Longest Punt** Mike Fuller, 1975-80 Most, Career 212 Gill Byrd, 1983-92 546 82 Paul Maguire vs. Dallas Nov. 19, 1961 138 Leslie "Speedy" Duncan, 1964-70 502 Charlie McNeil, 1960-64 73 Dennis Partee at Denver Oct. 17, 1971 124 Lionel James, 1984-88 Kenny Graham, 1964-69 72 Mike Scifres at Buffalo, Sept. 21, 2014 477 Most. Season Most, Season 46 Mike Fuller, 1979 **PUNTING AVERAGE** Charlie McNeil, 1961 45 Fric Metcalf 1997 349 Stanley Richard, 1994 Highest, Career (minimum 100 att.) 39 Mike Fuller, 1978 224 Vencie Glenn, 1987 45.2 Mike Scifres, 2003-15 Most, Game 166 Most, Game 43.8 Darren Bennett, 1995-03 (4x) Last: Leon Johnson at Det. Dec. 7, 2003 8 177 Charlie McNeil vs. Houston, Sept. 24, 1961 42.9 Ralf Mojsiejenko, 1985-88 7 (4x) Last: Mike Fuller at Hou. Dec. 17, 1978 106 Woodrow Lowe vs. Pittsburgh, Nov. 18, 1979 Highest, Season (minimum 50 att.) 6 (9x) Last: J. Herndon vs. Miami Dec. 20, 2015 103 Vencie Glenn vs. Denver, Nov. 29, 1987 483 Mike Scifres, 2012 Most Fair Catches, Season

46.7

46.2

Mike Scifres, 2010

Darren Bennett, 2000

Kenny Graham, 1969

Darrien Gordon, 1994

Kitrick Taylor, 1991

Chris Penn, 1999

24

19

18

Longest Return

Vencie Glenn vs. Denver, Nov. 29, 1987

Donald Frank at L.A. Raiders, Oct. 31, 1993

Leslie Duncan vs. Kansas City, Oct. 15, 1967

103t

102t

100t

#### Most Fair Catches, Game

- 6 Phil McConkey at Kansas City Dec. 17, 1989
- 5 Jeff Graham at Oakland Sept. 3, 2000 Kenny Graham vs. Cincinnati Oct. 4, 1969
- 4 (10x), Last: J. Jones vs. Pit. Oct. 12, 2015

#### KICKOFF RETURN YARDS

#### Most, Career

- 6,469 Darren Sproles, 2005-10 3,997 Ronney Jenkins, 2000-02
- 3.914 Andre Coleman, 1994-96

#### Most, Season

- 1,541 Ronney Jenkins, 2001
- 1,531 Ronney Jenkins, 2000
- 1,528 Darren Sproles, 2005

#### Most. Game

- 250 Ronney Jenkins, at Oakland Nov. 18, 2001
- 221 Ronney Jenkins vs. N.O. Sept. 10, 2000
- 215 Richard Goodman at Oakland Jan. 1, 2012

#### Longest Return

- 105t Richard Goodman at Oakland Jan. 1, 2012
- Darren Sproles at Denver Sept. 14, 2008 Keith Lincoln vs. N.Y. Titans Sept. 16, 1962
- 99t Micheal Spurlock vs. Oakland Dec. 30, 2012

#### KICKOFF RETURN AVERAGE

#### Highest, Career (minimum 75 ret.)

- 25.3 Leslie "Speedy" Duncan, 1964-70
- 25.1 Darren Sproles, 2005-10
- 24.2 Ronney Jenkins, 2000-02

#### Highest, Season (minimum 10 ret.)

- 29.7 Antonio Cromartie, 2006
- 28.4 Keith Lincoln, 1962
- 28.0 Leslie "Speedy" Duncan, 1969

#### **KICKOFF RETURN TOUCHDOWNS**

#### Most, Career

- 4 Andre Coleman, 1994-96
- 3 Ronney Jenkins, 2000-02
- 2 Darren Sproles, 2005-08 Anthony Miller, 1988-93

# Most, Season

- 2 (3x) Last: Ronney Jenkins, 2001
- 1 (13x) Last: Micheal Spurlock, 2012

#### Most, Game

1 (19x) Last: M. Spurlock vs. Oak. Dec. 30, 2012

### **KICKOFF RETURNS**

#### Most, Career

- 258 Darren Sproles, 2005-10
- 166 Andre Coleman, 1994-96
- 165 Ronney Jenkins, 2000-02

# Most, Season

- 67 Ronney Jenkins, 2000
- 63 Darren Sproles, 2005
- 62 Andre Coleman, 1995

#### Most, Game

- 8 (5x) Last: D. Sproles at N.O. (at London) Oct. 26, 2008
- 7 (13x) Last: D. Sproles vs. Denver Oct. 19, 2009
- 6 (36x) Last: R. Goodman at Oakland Jan. 1, 2012

#### **COMBINED KICKOFF AND PUNT RETURN YARDS**

#### Most, Career

- 7,404 Darren Sproles, 2005-10
- 5,037 Leslie "Speedy" Duncan, 1964-70
- 4,240 Andre Coleman, 1994-96

## Most, Season

- 1,737 Andre Coleman, 1995
- 1,636 Darren Sproles, 2005
- 1,625 Darren Sproles, 2008

#### **COMBINED KICKOFF AND PUNT RETURNS**

#### Most, Career

- 372 Darren Sproles, 2005-10
- 289 Mike Fuller, 1975-80
- 272 Leslie "Speedy" Duncan, 1964-70

#### Most, Season

- 90 Andre Coleman, 1995
- 81 Darren Sproles, 2005
- 80 Darren Sproles, 2009

#### **SERVICE**

#### Most Seasons, Active Player

- 17 David Binn, 1994-10
- 15 Dan Fouts, 1973-87
  - Russ Washington, 1968-82
- 14 Antonio Gates, 2003-16
  - Don Macek, 1976-89
  - Doug Wilkerson, 1971-84

## **Most Games**

- 256 David Binn, 1994-10
- 200 Antonio Gates, 2003-16
  - Junior Seau. 1990-02
    - Russ Washington, 1968-82

# Most Consecutive Games

- 179 David Binn, 1994-10
- 178 Russ Washington, 1968-80
- 174 Mike Scifres. 2003-14

#### **Most Consecutive Starts**

- 172 Philip Rivers, 2006-16
- 148 Russ Washington, 1970-80
- 140 Walt Sweeney, 1964-73

# **TEAM RECORDS**

	TEAM RECORDS	
† indicates 9-game strike season	Most, Quarter	Most Attempts, Season
GAMES WON	at Kansas City Nov. 15, 1964 (second guarter)	43 2001
Most, Season	vs. N.Y. Titans Nov. 5, 1961 (third quarter)	40 1993
14 2006	vs. Houston Sept, 24, 1961 (second quarter)	38 1994
13 2009	Most, Quarter, Both Teams	Most Attempts, Game
12 1961, 1979, 2004	38 at Denver Sept. 14, 2008 (2Q)	7 at N.Y. Jets Oct. 8, 1966
Fewest, Season	at Kansas City Oct. 19, 1986 (2Q)	6 (6x) Last: vs. Denver Dec. 1, 2002
1 2000	at Denver Oct. 6, 1963 (2Q)	5 (25x) Last: at Oakland Sept. 10, 2012
2 1973, 1975	at Boston Oct. 7, 1961 (2Q)	Most, Game, Both Teams
4 1962, 1972, 1986, 1991, 1997, 2003, 2015	Fewest, Season	9 vs. Kansas City Sept. 29, 1996
Most Consecutive	188 1973	8 at Indianapolis Nov. 3, 1996
15 Nov. 27, 1960–Dec. 3, 1961	189 1975	vs. New England Nov. 9, 1975
11 Oct. 25, 2009–Jan. 3, 2010	212 1974	7 (15x) Last: at Atlanta Oct. 23, 2016
Oct. 29, 2006–Sept. 9, 2007	Fewest, Game	Most Attempts, Game, Both Teams
8 (4x) Last: Oct. 24–Dec. 19, 2004	0 (28x) Last: at Miami Nov. 2, 2014	10 (4x) Last: vs. Seattle Dec. 12, 1999
Most Consecutive at Home	Most Consecutive Games Not Shutout	9 (3x) Last: vs. Denver Dec. 1, 2002
10 Nov. 5, 1978–Nov. 25, 1979	240 Nov. 7, 1999–Nov. 2, 2014	8 (22x) Last: at Atlanta Oct. 23, 2016
9 Sept. 17, 2006–Sept. 9, 2007	121 Sept. 7, 1962–Nov. 2, 1969	Fewest Made, Season
Nov. 27, 1960–Dec. 9, 1961		6 1974
8 Oct. 4, 1992–Sept. 19, 1993	TOUCHDOWNS	10 1976
Most Consecutive on Road	Most, Season	12 1964, 1970, 1973, 1975
11 Oct. 2, 1960–Nov. 12, 1961	61 1981	Fewest Attempts, Season
6 Oct. 25, 2009–Dec. 25, 2009	60 1985	16 1974
Nov. 4, 1979–Sept. 28, 1980	59 2006	19 1970
5 Jan. 2, 1994–Oct. 16, 1994	Most, Game	20 1962, 1976, 1988, 2003
Most Consecutive at Start of Season	8 vs. Pittsburgh Dec. 8, 1985	10 1301, 1370, 1300, 2003
11 1961	at Oakland Nov. 22, 1981	FIRST DOWNS
6 1994	7 (8x) Last: vs. Denver Dec. 28, 2008	Most, Season
4 1966, 1980, 2002	6 (34x) Last: at Tennessee Dec. 25, 2009	380 1985
,	Fewest, Season	379 1981
GAMES LOST	22 1973, 1975	374 1984
Most, Season	23 1998	Most, Game
15 2000	25 1977, 1999	35 at Kansas City Oct. 19, 1986
12 1975, 1986, 1991, 1997, 2003, 2015		34 vs. Miami Nov. 18, 1984 (OT)
11 1973, 1998, 2001	POINTS AFTER TOUCHDOWN	vs. Cincinnati Dec. 20, 1982
Fewest, Season	Most, Season	33 at Philadelphia Sept. 15, 2013
2 1961, 1965, 2006	58 2006	vs. Oakland Oct. 31, 2004
3 2009, 1963, 1982†	55 1981	Most, Game, Both Teams
4 1960, 1979, 2004	54 2004	62 vs. Seattle Sept. 15, 1985
Most Consecutive	Most, Game	58 vs. Seattle Dec. 29, 2002 (OT)
11 Sept. 3, 2000–Nov. 19, 2000	7 (7x) Last: vs. Denver Dec. 28, 2008	at Cincinnati Sept. 22, 1985
Sept. 21, 1975–Nov. 30, 1975	6 (27x) Last: at Tennessee Dec. 25, 2009	vs. Miami Nov. 18, 1984 (OT)
9 Dec. 8, 2002–Oct. 5, 2003	5 (50x) Last: vs. Jacksonville Sept. 18, 2016	57 at New England, Sept. 18, 2011
Nov. 4, 2001–Dec. 30, 2001	Fewest, Season	at San Francisco Dec. 11, 1982
8 (4x) Last: Nov. 2, 1997–Dec. 21, 1997	19 1973, 1998	Fewest, Season
Most Consecutive at Home	20 1975	198 1973, 1975
6 Sept. 21, 1975–Nov. 16, 1975	21 1977	208 1961
Nov. 25, 1973–Oct. 27, 1974	TWO-POINT CONVERSIONS	217 1962 Fewest, Game
5 (5x) Last: Oct. 12, 2015–Dec. 6, 2015	Most, Season	3 at Denver Nov. 30, 1975
4 (3x) Last: Dec. 8, 2002-Sept. 21, 2003	3 1994	5 at Denver Nov. 16, 2003
Most Consecutive on Road	2 1962, 1963, 1968, 1998, 2003, 2008, 2010, 2015	vs. Oakland Oct. 5, 1970
11 Oct. 6, 1985–Oct. 26, 1986	1 1961, 1964, 1995, 1999, 2002, 2006, 2011	6 vs. Pittsburgh Dec. 24, 2000
8 (3x) Last: Sept. 3, 2000–Dec. 17, 2000	Most, Game – (since 1994)	at Seattle Nov. 22, 1987
7 Nov. 10, 2002–Oct. 5, 2003	2 vs. Oakland Oct. 25, 2015	Most by Rushing, Season
Sept. 20, 1998–Dec. 27, 1998  Most Consecutive on Road Without Victory (Ties incl.)	1 (15x) Last: at Kansas City Oct. 31, 2011	137 2006
14 Nov. 22, 1970–Nov. 19, 1972	Most Attempts, Season	131 2004
14 1000. 22, 1970-1000. 19, 1972	7 1994	127 1965, 1981
POINTS	5 2008	Most by Rushing, Game
Most, Season	4 1995, 1998, 2000	19 vs. Oakland Nov. 27, 1960
492 2006	Most Attempts, Game – (since 1994)	18 vs. Houston Oct. 3, 1965
478 1981	3 at Denver, Sept. 4, 1994	17 (3x) Last: vs. Denver, Dec. 28, 2008
467 1985	2 (4x) Last: vs. Oakland Oct. 25, 2015	Fewest by Rushing, Game
Most, Game	1 (33x) Last: at Denver Oct. 30, 2016	0 vs. Oakland Dec. 5, 2010
58 vs. Denver, Dec. 22, 1963		at Oakland Nov. 14, 1999
55 at Oakland, Nov. 22, 1981	FIELD GOALS	1 (17x) Last: at Indianapolis Sept. 25, 2016
vs. Denver, Oct. 20, 1968	Most, Season	2 (48x) Last: at Kansas City Dec. 13, 2015
54 vs. Pittsburgh, Dec. 8, 1985	34 1994, 2013	Most by Passing, Season
Most Game, Both Teams	32 2009	259 1985
98 vs. Pittsburgh, Dec. 8, 1985	31 1993, 1999	244 1980
93 vs. N.Y. Titans, Dec. 18, 1960	Most, Game	240 1984
90 at Cincinnati, Nov. 12, 2006	6 (3x) Last: at Oakland Oct. 5, 1997	Most by Passing, Game
Most, Half	5 (11x) Last: at Oakland Sept. 10, 2012	27 vs. Seattle Sept. 15, 1985
42 Nov. 12, 2006 at Cincinnati (second half)	4 (32x) Last: at Atlanta Oct. 23, 2016	26 at Green Bay Oct. 18, 2015
41 Nov. 5, 1961 vs. N.Y. Titans (second half)		23 vs. Cincinnati Dec. 20, 1982
35 (3x) Last: Oct. 28, 2007 vs. Houston (first half)		vs. N.Y. Giants Oct. 19, 1980

Fewest by Passing, Season	Fewest Yards, Game	Most Touchdowns, Season
89 1975	2 vs. Boston Dec. 17, 1961	37 1985
93 1973	3 vs. Dallas Texans Nov. 19, 1961	34 1981, 2008
110 1961	11 vs. Buffalo Nov. 20, 1960	32 2013
Fewest by Passing, Game	Most Touchdowns, Season	Fewest Touchdowns, Season
0 at Kansas City Sept. 20, 1998	32 2006	7 1975
1 at Denver Nov. 30, 1975 (OT)	26 1981	9 1973
2 (3x) Last: at Denver Nov. 16, 2003	25 1979	11 1977, 1988, 1998
Most by Penalty, Season	Fewest Touchdowns, Season	Most Touchdowns, Game
39 2013 37 2004, 2014	4 2012, 2015 5 1997	7 at Oakland Nov. 22, 1981 5 (9x) Last: vs. Oakland Oct. 31. 2004
37 2004, 2014 35 2015	5 1997 6 2014	(- , , ,
Most by Penalty, Game	Most Touchdowns, Game	4 (29x) Last: at Oakland Oct. 9, 2016  Most Had Intercepted, Season
7 vs. Tennessee Nov. 13, 2016	5 (4x) Last: vs. Denver Dec. 28, 2008	34 1962, 1998
vs. Baltimore Nov. 15, 2010	4 (22x) Last: at Tennessee Dec. 25, 2009	33 1968, 1983, 1986
vs. Denver Nov. 30, 1997	3 (46x) Last: vs. Baltimore Dec. 18, 2011	30 1964, 1973, 1978, 1985, 2000
6 (5x) Last: at Baltimore Nov. 30, 2014	5 (10x) East. Vs. Baltimore Bee. 10, 2011	Most Had Intercepted, Game
5 (19x) Last: vs. Tennessee Nov. 6, 2016	RUSHING AVERAGE	7 at Seattle Dec. 13, 1998
Fewest by Penalty, Season	Highest, Season	vs. Kansas City Dec. 8, 1968
11 1975	5.6 1963	6 (6x) Last: vs. Green Bay Oct. 24, 1999
12 1964	5.1 2003	5 (14x) Last: at Denver Dec. 27, 1987
13 1968	4.9 2006	Fewest Had Intercepted, Season
	Highest, Game	8 2004
NET YARDS GAINED	8.52 vs. N.Y. Jets Dec. 24, 1967	9 2006
Most, Season	8.44 vs. Denver Dec. 22, 1963	10 2009
6,744 1981	8.26 vs. Cleveland Nov. 5, 2006	
6,535 1985		SACKED ATTEMPTING TO PASS
6,410 1980	PASSING	Most Times, Season
Most, Game	Most Attempts, Season	57 1970
661 vs. Cincinnati Dec. 20, 1982	667 2015	53 2000
593 vs. L.A. Raiders Nov. 10, 1985	662 1984	51 1997
581 vs. Denver Oct. 20, 1968	635 1983	Fewest Times, Season
Most, Game, Both Teams	Most Attempts, Game	11 1967
1,102 vs. Cincinnati Dec. 20, 1982	65 at Green Bay Oct. 18, 2015	12 1982†
1,057 vs. Denver Oct. 20, 1968	at Kansas City Oct. 19, 1986	18 1968
1,050 at Philadelphia Sept. 15, 2013	58 vs. Oakland Oct. 25, 2015	Most Times Sacked Opponent, Season
Fewest, Season	at Kansas City Dec. 22, 1985	62 1986
3,411 1975	56 vs. Miami Nov. 18, 1984, (OT)	61 2006
3,622 1973	Fewest Attempts, Season	60 1980
3,953 1970	337 1975	Most Times Sacked Opponent, Game
Fewest, Game	338 1982†	11 at New York Jets Dec. 23, 2012
70 at Denver Nov. 2, 1969	349 1974	vs. Dallas Nov. 16, 1986
93 vs. Oakland Oct. 5, 1975	Fewest Attempts, Game	10 vs. Green Bay Sept. 24, 1978
96 at Denver Nov. 16, 2003	6 at Cleveland Dec. 19, 2004	9 (4x) Last: vs. Arizona Oct. 3, 2010
Most Total Offensive Plays, Season	10 vs. Kansas City Dec. 18, 1988	DUNTS
1,154 1984 1,135 1980	11 (2x) Last: vs. Houston Oct. 28, 2007  Most Completions, Season	PUNTS Most, Season
1,129 1981	442 2015	95 1998
Fewest Total Offensive Plays, Season	401 1984	92 2000
617 1982†	386 1985	90 1997
753 1963	Most Completions, Game	Most, Game
759 1964	43 at Green Bay Oct. 18, 2015	11 (5x) Last: at Oakland Oct. 11, 1998
	38 vs. Oakland Oct. 25, 2015	10 (10x) Last: at Denver Nov. 18, 2012
RUSHING	37 (3x) Last: at Kansas City Oct. 19, 1986	9 (11x) Last: vs. Oakland Nov. 16, 2014
Most Attempts, Season	Fewest Completions, Game	Fewest, Season
590 1978	1 at Kansas City Sept. 20, 1998	23 1982†
525 2004	3 vs. Oakland Oct. 5, 1975	45 1972
522 2006	4 at Cleveland Dec. 19, 2004	47 2011
Most Attempts, Game	vs. Kansas City Nov. 2, 1986	Fewest, Game
58 vs. Oakland, Nov. 20, 1977	Most Net Yards Gained, Season	0 (5x) Last: at Oakland Jan. 1, 2012
53 (4x) Last: vs. Detroit Dec. 16, 2007	4,870 1985	1 (34x) Last: at Oakland Oct. 9, 2016
51 at Kansas City Sept. 12, 1983	4,739 1981	2 (76x) Last: at Atlanta Oct. 23, 2016
Fewest Attempts, Season	4,661 1983	Fewest, Game, Both Teams
267 1982†	Most Net Yards Gained, Game	1 (2x) Last: at Oakland Jan. 1, 2012
351 2000	494 vs. Seattle Sept. 15, 1985	2 (6x) Last: at Baltimore Nov. 30, 2014
361 1966	488 at Green Bay Oct. 18, 2015	3 (15x) Last: vs. Kansas City Nov. 1, 2012
Most Yards, Season	486 vs. Cincinnati Dec. 20, 1982	
2,578 2006 2,257 1990	Fewest Net Yards Gained, Season	
2,257 1990 2,248 1991	1,610 1975 1,808 1973	
Most Yards, Game	2,244 1977	
289 vs. Denver Dec. 28, 2008	Fewest Net Yards Gained, Game	
287 vs. N.Y. Jets Oct. 13, 1963	-22 vs. Oakland Oct. 5, 1975	
274 vs. Detroit Dec. 16, 2007	-19 at Kansas City Sept. 20, 1998	
	7 at Washington Sept. 16, 1973	

	PUNT YARDS		PUNT RETURN TOUCHDOWNS	Most Yar	ds, Season
Most, Se	ason	Most, Se	ason	1,229	1998
4,248	2000	3	1997	1,101	1997
4,174	1998	2	1965, 1973, 1990, 1994	1,039	1988
3,972	1997	1	(13x) Last: 2012	Most Yar	
Most, Ga		Most, Ga		148	vs. N.Y. Jets Oct. 13, 1963
522	at Oakland Oct. 11, 1998	2	at Cincinnati Nov. 2, 1997	146	vs. Baltimore Nov. 15, 1998
493	at Denver Nov. 18, 2012	1	(22x) Last: at New York Jets Dec. 23, 2012		at Kansas City Nov. 16, 1997
492	at Kansas City Nov. 10, 1974		VIGUATE DETUDING	138	at Seattle Nov. 16, 1981
Fewest, S			KICKOFF RETURNS		ELIMADI EC
868	1982†	Most, Se		Mark Car	FUMBLES
1,813 2,234	1972 2011	84 83	2003 2000	Most, Sea	1985
		75	1997	44 42	1983
47.5	Average, Season 2011	Most, Ga		40	1972, 1973, 1980
46.6	2012	9	(7x) Last: vs. New York Jets Nov. 3, 2002	Most, Ga	
46.2	2000	8	(15x) Last: at N.O. (at London) Oct. 26, 2008	9	vs. Green Bay Sept. 24, 1978
	verage, Season	7	(51x) Last: at Seattle Sept. 26, 2010	7	vs. Cincinnati Sept. 30, 1973
36.3	1978		me, Both Teams	6	(5x) Last: vs. Pittsburgh Dec. 13, 1987
36.5	1979	17	vs. Pittsburgh Dec. 8, 1985		Opponent, Game
36.8	1975	16	vs. New York Titans Dec. 18, 1960	9	at Kansas City Nov. 15, 1964
		15	(3x) Last: at New York Giants Oct. 2, 1983	7	(3x) Last: vs. Washington Sept. 9, 2001
	PUNT RETURNS			6	(6x) Last: vs. Arizona Dec. 9, 1995
Most, Se	ason		KICKOFF RETURN YARDS	Most, Ga	me, Both Teams
57	1978	Most, Se		11	(3x) Last: vs. Kansas City Oct. 13, 1985
52	1979	1,804	2003	10	(5x) Last: vs. Seattle Nov. 25, 1990
49	2003	1,792	2000	9	(7x) Last: vs. Washington Sept. 9, 2001
Most, Ga		1,716	2001	Fewest, S	eason
8	(4x) Last: at Detroit Dec. 7, 2003	Most, Ga		13	1993
7	(7x) Last: at Houston Dec. 7, 1978	269	at Oakland Nov. 18, 2001	14	2009, 2013
_ 6	(13x) Last: vs. Miami Dec. 20, 2015	242	vs. Atlanta Oct. 21, 1973	16	1963, 2002, 2014
Fewest, S		232	vs. Kansas City Dec. 13, 1964	Most Los	
12	1982†	Fewest, S		22	1980, 1981, 1983
20	2015	577	2014	21	1973, 1978
21	1966	583	2015	20	1972, 1987, 2000
	r Catches, Season	642	1961	Most Los	
32 26	1969 2015	26.0	Average, Season 2001	6 4	vs. Green Bay Sept. 24, 1978 (10x) Last: at Baltimore Dec. 10, 2000
25	1991, 1999	25.6	2011	3	(40x) Last: at Indianapolis Sept. 25, 2016
	r Catches, Game	25.5	2007		n Recovered, Season
6	at Kansas City Dec. 17, 1989		verage, Season	25	1985
O	vs. Chicago Dec. 4, 1978	16.5	1961	21	1979
5	at Oakland Sept. 3, 2000	17.5	1986	20	1972, 1973, 1975, 1983
_	vs. Cincinnati Oct. 4, 1969	18.0	1992		n Recovered, Game
4	(9x) Last: vs. Pittsburgh Oct. 12, 2015			5	(5x) Last: vs. Oakland Dec. 26, 1999
Fewest F	air Catches, Season		KICKOFF RETURN TOUCHDOWNS	4	(7x) Last: vs. Seattle Sept. 14, 2014
0	1960, 1961, 1962, 1963, 1964, 1965, 1975	Most, Se	ason	3	(42x) Last: at Denver Jan. 3, 2016
1	1976	2	1988, 1994, 1995, 2001	Fewest O	wn Recovered, Season
3	1977	1	1962, 1985, 1989, 1991, 1997, 2000, 2004,	4	1963, 2013
			2007, 2008, 2011, 2012	7	1989, 2009
	PUNT RETURN YARDS	Most, Ga		8	1965, 1967, 1968, 1993, 2002, 2003
Most, Se		1	(19x) Last: vs. Oakland Dec. 30, 2012		onents Recovered, Season
590	1978			22	1986
559	1996		PENALTIES	18	1973, 1979, 1980, 1981, 2007
542	1998		sons Leading League	17	1960, 1961, 1963, 1983, 1984
Most, Ga		3	1962, 1964, 1965		pponents Recovered, Season
168 151	at Cincinnati Nov. 2, 1997	Most, Se		4	2011 1963
139	vs. Kansas City Sept. 20, 1965 vs. New York Titans Nov. 5, 1961	137 129	1998 1997	5 6	1969, 2000, 2013
Fewest, S		128	1981	O	1909, 2000, 2013
84	2015	Most, Ga			POINTS ALLOWED
138	1982†	19	at Kansas City Nov. 16, 1997	Most, Sea	
166	2013	16	vs. Baltimore Nov. 15, 1998	462	1983
	Average, Season	15	at Indianapolis Nov. 3, 1997	441	2003
15.5	1961	Fewest, S		440	2000
14.7	1996	63	1969	Most, Ga	
13.4	1965	64	1982†	57	at St. Louis Oct. 1, 2000
Lowest A	verage, Season	68	1966	52	at Pittsburgh Nov. 25, 1984
4.2	2015	Fewest, C	iame	51	at Oakland Oct. 29, 1967
5.6	1970	0	(5x) Last: at Denver Oct. 9, 2011	Most, Qu	
5.8	1971	1	(27x) Last: at Tampa Bay Nov. 11, 2012	31	at Oakland Dec. 8, 1963 (4Q)
		2	(38x) Last: vs. Washington Jan. 3, 2010	30	at St. Louis Nov. 20, 1983 (2Q)
				28	(5x) Last: at Minnesota Nov. 28, 1999 (2Q)

Fewest, Season	NET YARDS ALLOWED	Fewest Attempts, Season
205 1977	Most, Season	330 1977
219 1961	6,265 1985	341 1973
221 1982†	6,136 1981	342 1982†
Fewest, Game	6,034 2002	Fewest Attempts, Game
0 (17x) Last: vs. New York Jets Oct. 5, 2014	Most, Game	7 at Detroit Nov. 6, 1977
3 (16x) Last: at Denver Nov. 22, 2009	614 at St. Louis Oct. 1, 2000	12 (2x) Last: at Denver Dec. 10, 1972
6 (18x) Last: vs. Oakland Nov. 16, 2014	591 vs. Seattle Dec. 29, 2002	13 (4x) Last: at Cincinnati Oct. 4, 1987
	553 at Oakland Sept. 22, 1996	Most Completions, Season
FIRST DOWNS ALLOWED	Fewest, Season	411 2008
Most, Season	3,253 1982†	375 2002
365 1981	3,268 1965	372 2004
364 1985	3,652 1977	Most Completions, Game
347 1983	Fewest, Game	40 vs. Cincinnati Dec. 20, 1982
Most, Game	58 at Oakland (at San. Fran.) Oct. 22, 1961	39 vs. Tennessee Oct. 3, 2004
34 (3x) Last: at Denver Sept. 14, 2008	67 vs. Kansas City Dec. 12, 2010	37 Kansas City Oct. 9, 1994
33 vs. Cincinnati Nov. 23, 2003	99 vs. Indianapolis Nov. 1, 1992	Fewest Completions, Season
32 at Pittsburgh Oct. 4, 2009		170 1966
Fewest, Season	RUSHING ALLOWED	172 1977
190 1965	Most Attempts, Season	177 1973
196 1982†	606 1975	Fewest Completions, Game
224 1962	559 1973	3 at Tampa Bay Sept. 19, 1976
Fewest, Game	552 1983	5 (5x) Last: at Cincinnati Oct. 4, 1987
5 vs. Kansas City Dec. 12, 2010	Most Attempts, Game	6 (6x) Last: vs. Oakland Dec. 28, 2003
at Tampa Bay Sept. 19, 1976	61 at Chicago Oct. 25, 1981 (OT)	Most Net Yards, Season
6 at Oakland Oct. 11, 1998	60 at Denver Nov. 30, 1975	4,311 1981
at Oakland (at San Fran.) Oct. 22, 1961	59 at Oakland Sept. 18, 1977	4,295 2002
7 (5x) Last: vs. Houston Sept. 15, 2002	Fewest Attempts, Season	4,293 1985
Most by Rushing, Season	230 1982†	Most Net Yards, Game
154 1975	306 1965	453 at St. Louis Nov. 10, 2002
143 1971	355 2004	451 at St. Louis Oct. 1, 2000
137 1983	Fewest Attempts, Game	443 at Denver Nov. 19, 2000
Most by Rushing, Game	9 vs. Detroit Dec. 16, 2007	Fewest Net Yards, Season
19 (3x), Last: at Seattle Nov. 22, 1987	vs. Miami Sept. 7, 1986	1,725 1977
17 vs. Houston Sept. 23, 1962	10 (2x) Last: vs. Tennessee Sept. 16, 2012	2,155 1966
16 vs. New England Oct. 16, 1977	11 (5x) Last: vs. Jacksonville Sept. 18, 2016	2,174 1965
vs. Kansas City Dec. 18, 1966	Most Yards, Season	Fewest Net Yards, Game
Fewest by Rushing, Season	2,442 1975	–13 at Cincinnati Oct. 4, 1987
54 1965	2,403 1966	-4 at Tampa Bay Sept. 19, 1976
65 1982	2,296 1971	0 vs. Oakland Dec. 28, 2003
71 1969	Most Yards, Game	vs. Cincinnati Dec. 6, 1970
Fewest by Rushing, Game	378 at Minnesota Nov. 4, 2007	Most Touchdowns, Season
0 (5x) Last: at Indianapolis Nov. 28, 2010	355 at San Francisco Dec. 20, 2014	36 2003
	•	33 2000
	328 at Denver Nov. 30, 1975  Fewest Yards, Season	31 1997
Most by Passing, Season	961 1982†	Most Touchdowns, Game
218 1985 216 1981	1,094 1965 1,140 1998	5 (7x) Last: at Denver Nov. 19, 2000 4 (29x) Last: at Oakland Oct. 12, 2014
	•	, , , , , , , , , , , , , , , , , , , ,
	Fewest Yards, Game	3 (105x) Last: vs. Tennessee Nov. 6, 2016
Most by Passing, Game	2 at Oakland (at San. Fran.) Oct. 22, 1961	Fewest Touchdowns, Season
24 at Denver Nov. 19, 2000	11 at Carolina Dec. 17, 2000	10 1982†
23 at New England Sept. 18, 2011	13 at Oakland Oct. 5, 1997	11 1979
22 (4x) Last: vs. Philadelphia Nov. 15, 2009	Most Touchdowns, Season	13 1966, 1970, 1974
Fewest by Passing, Season	26 1983	INTERCEPTIONS DV
105 1977	25 1971, 1981, 1985	INTERCEPTIONS BY
114 1971	23 1973, 1984	Most, Season
116 1965	Fewest Touchdowns, Season	49 1961 (NFL Record)
Fewest by Passing, Game	7 1961, 1965	31 1969
1 (3x) Last: vs. Oakland Dec. 28, 2003	8 1999, 2011	30 1964, 2007
2 (6x) Last: at Cleveland Dec. 19, 2004	10 (12x) Last: 2012	Most, Game
3 (12x) Last: vs. Minnesota, Sept. 11, 2011	Most Touchdowns Allowed, Game	6 (6x) Last: vs. Indianapolis Nov. 11, 2007
Most by Penalty, Season	5 vs. Atlanta Oct. 21, 1973	5 (8x) Last: vs. Detroit Dec. 16, 2007
41 2000, 2004, 2014	at Houston Sept. 18, 1960	4 (30x) Last: at Indianapolis Nov. 28, 2010
35 1981, 1997, 1998	4 (11x) Last: at Washington Nov. 3, 2013	Most, Game, Both Teams
30 1996, 2002, 2012	3 (46x) Last: vs. New Orleans Oct. 2, 2016	10 at Seattle Dec. 13, 1998
Most by Penalty, Game		9 at Denver Sept. 21, 1980
7 vs. Cleveland, Nov. 5, 2006	PASSING ALLOWED	at Oakland Nov. 1, 1964
6 (8x) Last: at N.O. (at London) Oct. 26, 2008	Most Attempts, Season	8 (11x) Last: vs. Indianapolis Nov. 11, 2007
5 (19x) Last: at Indianapolis Sept. 25, 2016	636 1996	Fewest, Season
Fewest by Penalty, Season	607 2002, 2004	7 2014
12 1982†	605 2008	9 1970
13 1969, 1992	Most Attempts, Game	10 2005
14 1976	61 vs. St. Louis Sept. 20, 1987	
	58 (2x) Last: vs. Tennessee Oct. 3, 2004	
	57 (2x) Last: at Oakland Sept. 22, 1996	
	·	

Most Yards Returned, Season

929 1961 (NFL Record)

562 1979

499 1984

Most Yards Returned, Game

194 vs. Houston Sept. 24, 1961
174 vs. Denver Oct. 29, 1961
171 vs. Pittsburgh Nov. 18, 1979

Fewest Yards Returned, Season

65 2014 90 1970 123 1999

Most Touchdowns by Returns, Season

9 1961 (NFL Record)

5 2012 4 1984, 2000

Most Touchdowns by Returns, Game

2 at Indianapolis Nov. 28, 2010 vs. Denver Oct. 29, 1961

1 (87x) Last: Tennessee Nov. 6, 2016

**Most Consecutive Games** 

46 1960-63 (NFL Record)

**PUNT RETURNS** 

Most by Opponents, Season

56 198851 1996, 200049 1998

Fewest by Opponents, Season

7 1982† 16 1968 17 1960, 1972

Most Yards by Opponents, Season

722 2000 612 1996 601 1976

Most Yards by Opponent, Game

at Kansas City, Sept. 13, 2010
at Denver Dec. 27, 1987
at Oakland Oct. 29, 1967

KICKOFF RETURNS

Most by Opponent, Season

90 2006 88 1981 87 2009

Fewest by Opponent, Season

32 2015 35 1973 39 1974

Most by Opponent, Game

10 (4x) Last: vs. Detroit Dec. 16, 2007
9 (7x) Last: at Indianapolis Nov. 28, 2010
8 (25x) Last: at Kansas City Nov. 24, 2013

## THE LAST TIME

100 Yards Rushing

Chargers — Melvin Gordon 194 yards vs. Tennessee Nov. 6, 2016 (32 att.)
Opponent — Ronnie Hillman 117 yards at Denver Jan. 3, 2016 (15 att.)

200 Yards Rushing

Chargers — LaDainian Tomlinson 243 yards vs. Oakland Dec. 28, 2003 (31 att.)

Opponent — Adrian Peterson 296 yards (at Minnesota) Nov. 4, 2007 (30 att.)

3 Touchdowns Rushing

Chargers — Ryan Mathews (3) at Denver Jan. 2, 2011 Opponent — Darrel Young (at Washington) Nov. 3, 2013

100 Yards Receiving

Chargers – Dontrelle Inman 119 yards at Houston Nov. 27, 2016 (6 rec.)
Opponent – DeVante Parker 103 yards (Miami) Nov. 13, 2016 (5 rec.)

200 Yards Receiving

Chargers — Malcom Floyd 213 yards at Oakland Oct. 10, 2010 (8 rec.)
Opponent — Chad Johnson 260 yards (at Cincinnati) Nov. 12, 2006 (11 rec.)

3 Touchdowns Receiving

Chargers — Danny Woodhead vs. Miami Dec. 20, 2015 Opponent — Emanuel Sanders (at Denver) Oct. 23, 2014

**4 Total Touchdowns** 

Chargers – Danny Woodhead vs. Miami Dec. 20, 2015 (1 rush., 3 rec.)
Opponent – Harvey Williams (Oakland) Nov. 16, 1997 (2 rush., 2 rec.)

300 Yards Passing

Chargers – Philip Rivers 326 yards vs. Miami Nov. 13, 2016 Opponent – Marcus Mariota 313 yards (Tennessee) Nov. 6, 2016

400 Yards Passing

Chargers — Philip Rivers 503 yards at Green Bay Oct. 18, 2015
Opponent — Michael Vick 428 yards (at Philadelphia) Sept. 15, 2013

3 Touchdown Passes

Chargers – Philip Rivers (3) at Houston Nov. 27, 2016 Opponent – Marcus Mariota (3) (Tennessee) Nov. 6, 2016

5 Touchdown Passes

Chargers — Drew Brees (5) vs. Oakland Oct. 31, 2004 Opponent — Gus Frerotte (5) (at Denver) Nov. 19, 2000

**Punt Return for Touchdown** 

Chargers – Micheal Spurlock 63 yards at New York Jets Dec. 23, 2012 Opponent – Dexter McCluster 94 yards at Kansas City Sept. 13, 2010

**Kickoff Return for Touchdown** 

Chargers – Micheal Spurlock 99 yards vs. Oakland Dec. 30, 2012 Opponent – Percy Harvin 103 yards (vs. Minnesota) Sept. 11, 2011 **Fumble Returned for Touchdown** 

Chargers — Dwight Lowery 36 yards vs. Tenn. Nov. 6, 2016 (M. Mariota fumble)
Opponent — Adrian Clayborn 5 yards (at Atl.) Oct. 23, 2016 (P. Rivers fumble)

Intercepted Pass Returned for Touchdown

Chargers – Brandon Flowers 33 yards vs. Tenn Nov. 6, 2016 (M. Mariota passer)
Opponent – Lavonte David 15 yards (Tampa Bay) Dec. 4, 2016 (P. Rivers passer)

Field Goal Returned for Touchdown

Chargers – Antonio Cromartie, 109 yards at Minnesota, Nov. 4, 2007 Opponent – Matt Ware, 65 yards, at Philadelphia, Oct. 23, 2005

3 Interceptions or More

Chargers – A. Cromartie (3) vs. Ind. Nov. 11, 2007 (Peyton Manning passer)
Opponent – Kwamie Lassiter (4) (at Ari.), Dec. 27, 1998 (Craig Whelihan passer)

Shutout

Chargers — at San Diego 31, New York Jets 0, Oct. 5, 2014 Opponent — at Miami 37, San Diego 0, Nov. 2, 2014

40 Points

Chargers – at San Diego 43, Tennessee 35, Nov. 6, 2016 Opponent – Green Bay 45, at San Diego 38, Nov. 6, 2011

50 Points

Chargers — at San Diego 52, Denver 21, Dec. 28, 2008 Opponent — at St. Louis 57, San Diego 31, Oct. 1, 2000

Safety

Chargers — Penalty on R. Okung in end zone (Denver) Oct. 13, 2016

Opponent — Rivers sacked in end zone by Denico Autry (at Oakland) Dec. 24, 2015

500 Yards Total Net Offense

Chargers – 548 at Green Bay Oct. 18, 2015 Opponent – 503 at Denver Jan. 3, 2016

PAT Blocked

Chargers — John Parrella vs. Kansas City, Nov. 4, 2001 Opponent — Shaq Barrett (at Denver), Oct. 30, 2016

Field Goal Blocked

Chargers — Darrell Stuckey vs. St. Louis Nov. 23, 2014 Opponent — Derek Wolfe vs. Denver, Dec. 14, 2014

**Punt Blocked By** 

Chargers – Jerry Attaochu at Arizona, Sept. 8, 2014 (Drew Butler punter)
Opponent – Hayes Pullard III (at Jacksonville), Nov. 29, 2015 (Mike Scifres punter)

# **CAREER TOP TEN**

				CAREER TOP TEN	•			
	RUSHING YARDS			PASS ATTEMPTS			QUARTERBACK SACKS	
1.	LaDainian Tomlinson, 2001-09		1.	Philip Rivers, 2004-16		1.	Leslie O'Neal, 1986, 1988-95	
2.	Paul Lowe, 1960-68		2.	Dan Fouts, 1973-87		2.	Shaun Phillips, 2004-12	
3.	Marion Butts, 1989-93		3.	John Hadl, 1962-72		3.	Gary Johnson, 1975-84	
4.	Ryan Mathews, 2010-14		4.	Stan Humphries, 1992-97		4.	Lee Williams, 1984-90	
5.	Natrone Means, 1993-95, 98-99		5.	Drew Brees, 2001-05		5.	Fred Dean, 1975-81	
6.	Chuck Muncie, 1980-84		6.	Jack Kemp, 1960-62		6.	Junior Seau, 1990-02	
7.	Don Woods, 1974-80		7.	John Friesz, 1990-93		7.	Raylee Johnson, 1993-03	
8.	Keith Lincoln, 1961-66, 68		8.	Doug Flutie, 2001-04		8.	Shawne Merriman, 2005-09	
9.	Dick Post, 1967-70		9.	Jim Harbaugh, 1999-00			Leroy Jones, 1976-83	
10.	Gary Anderson, 1985-88	2,250	10.	Billy Joe Tolliver, 1989-90	595	10.	Louie Kelcher, 1975-83	39.0
	RUSHING TOUCHDOWNS			PASS COMPLETIONS			INTERCEPTIONS	
1.	LaDainian Tomlinson, 2001-09		1.	Philip Rivers, 2004-16		1.	Gill Byrd, 1983-92	
2.	Chuck Muncie, 1980-84		2.	Dan Fouts, 1973-87		2.	Dick Harris, 1960-65	
3.	Paul Lowe, 1960-68		3.	John Hadl, 1962-72		3.	Rodney Harrison, 1994-02	
4.	Natrone Means, 1993-95, 98-99	34	4.	Stan Humphries, 1992-97		4.	Kenny Graham, 1964-69	
5.	Marion Butts, 1989-93		5.	Drew Brees, 2001-05		5.	Mike Williams, 1975-82	
6.	Ryan Mathews, 2010-14		6.	Doug Flutie, 2001-04		6.	Joe Beauchamp, 1966-75	
7.	Mike Tolbert, 2008-11		7.	John Friesz, 1990-93		7.	Quentin Jammer, 2002-12	
8.	Tim Spencer, 1985-90	19	8.	Jack Kemp, 1960-62	389		Woodrowe Lowe, 1976-86	21
9.	Hank Bauer, 1977-82		9.	Jim Harbaugh, 1999-00	372		Bob Howard, 1967-74	21
	Rod Bernstine, 1987-92		10.	Billy Joe Tolliver, 1989-90	305		Leslie "Speedy" Duncan, 1964-69	21
	Dick Post, 1967-70							
	Clarence Williams, 1977-81	17		PASSES INTERCEPTED			INTERCEPTION RETURN YARDS	
			1.	Dan Fouts, 1973-87		1.	Gill Byrd, 1983-92	
	RUSHING ATTEMPTS		2.	John Hadl, 1962-72	211	2.	Charlie McNeil, 1960-64	
1.	LaDainian Tomlinson, 2001-09		3.	Philip Rivers, 2004-16		3.	Kenny Graham, 1964-69	477
2.	Marion Butts, 1989-93		4.	Stan Humphries, 1992-97	73	4.	Joe Beauchamp, 1966-75	433
3.	Paul Lowe, 1960-68	1,015	5.	Drew Brees, 2001-05	53	5.	Dick Harris, 1960-65	413
4.	Natrone Means, 1993-95, 98-99		6.	Jack Kemp, 1960-62	49	6.	Rodney Harrison, 1994-02	345
5.	Ryan Mathews, 2010-14		7.	Ryan Leaf, 1998-00		7.	Woodrowe Lowe, 1976-86	
6.	Chuck Muncie, 1980-84	773	8.	Tobin Rote, 1963-64	32	8.	Darren Carrington, 1991-94	337
7.	Don Woods, 1974-80	713	9.	Craig Whelihan, 1995-98	29	9.	Leslie Duncan, 1964-69	322
8.	Keith Lincoln, 1961-66, 68		10.	Jim Harbaugh, 1999-00	24	10.	Glen Edwards, 1978-81	309
9.	Mike Garrett, 1970-73	572		Billy Joe Tolliver, 1989-90	24			
10.	Dick Post, 1967-70	568				1	INTERCEPTION RETURN TOUCHDOV	VNS
							.,	
				RECEIVING YARDS		1.	Kenny Graham, 1964-69	5
	TOTAL YARDS FROM SCRIMMA	GE	1.		10,971	1.	Kenny Graham, 1964-69 Dick Harris, 1960-65	
1.	TOTAL YARDS FROM SCRIMMAN LaDainian Tomlinson, 2001-09		<b>1.</b> 2.	Antonio Gates, 2003-16		1. 3.		5
	LaDainian Tomlinson, 2001-09	16,445		Antonio Gates, 2003-16 Lance Alworth, 1962-70	9,584		Dick Harris, 1960-65 Woodrowe Lowe, 1976-86	5 4
1.		16,445 <b>10,971</b>	2.	Antonio Gates, 2003-16	9,584 9,203	3.	Dick Harris, 1960-65 Woodrowe Lowe, 1976-86 Eric Weddle, 2007-13	5 4 3
1. <b>2.</b>	LaDainian Tomlinson, 2001-09  Antonio Gates, 2003-16  Lance Alworth, 1962-70	16,445 <b>10,971</b> 9,721	2. 3.	Antonio Gates, 2003-16 Lance Alworth, 1962-70 Charlie Joiner, 1976-86 Gary Garrison, 1966-76	9,584 9,203 7,533	3.	Dick Harris, 1960-65 Woodrowe Lowe, 1976-86	5 4 3
1. <b>2.</b> 3.	LaDainian Tomlinson, 2001-09  Antonio Gates, 2003-16  Lance Alworth, 1962-70  Charlie Joiner, 1976-86	16,445 <b>10,971</b> 9,721 9,191	2. 3. 4.	Antonio Gates, 2003-16 Lance Alworth, 1962-70 Charlie Joiner, 1976-86 Gary Garrison, 1966-76 Kellen Winslow, 1979-87	9,584 9,203 7,533 6,741	3. 4.	Dick Harris, 1960-65	5 3 3
1. <b>2.</b> 3. 4.	LaDainian Tomlinson, 2001-09  Antonio Gates, 2003-16  Lance Alworth, 1962-70  Charlie Joiner, 1976-86  Gary Garrison, 1966-76	16,445 10,971 9,721 9,191 7,562	2. 3. 4. 5.	Antonio Gates, 2003-16 Lance Alworth, 1962-70 Charlie Joiner, 1976-86 Gary Garrison, 1966-76 Kellen Winslow, 1979-87 Wes Chandler, 1981-87	9,584 9,203 7,533 6,741 6,132	3. 4.	Dick Harris, 1960-65	5 3 3 2
1. <b>2.</b> 3. 4. 5.	LaDainian Tomlinson, 2001-09  Antonio Gates, 2003-16  Lance Alworth, 1962-70  Charlie Joiner, 1976-86	16,445 10,971 9,721 9,191 7,562 6,741	2. 3. 4. 5. 6.	Antonio Gates, 2003-16 Lance Alworth, 1962-70 Charlie Joiner, 1976-86 Gary Garrison, 1966-76 Kellen Winslow, 1979-87	9,584 9,203 7,533 6,741 6,132 5,582	3. 4.	Dick Harris, 1960-65	5 3 3 2 2
1. <b>2.</b> 3. 4. 5. 6. 7.	LaDainian Tomlinson, 2001-09  Antonio Gates, 2003-16	16,445 9,71 9,721 9,191 7,562 6,197	2. 3. 4. 5. 6. 7.	Antonio Gates, 2003-16	9,584 9,203 6,741 6,132 5,582 5,550	3. 4.	Dick Harris, 1960-65	5 3 3 2 2 2
1. <b>2.</b> 3. 4. 5. 6. 7. 8.	LaDainian Tomlinson, 2001-09  Antonio Gates, 2003-16	16,445 10,971 9,721 9,191 7,562 6,197 6,017	2. 3. 4. 5. 6. 7.	Antonio Gates, 2003-16	9,584 9,203 7,533 6,741 6,132 5,582 5,550 4,754	3. 4.	Dick Harris, 1960-65	5 3 3 2 2 2 2
1. <b>2.</b> 3. 4. 5. 6. 7.	LaDainian Tomlinson, 2001-09  Antonio Gates, 2003-16	16,445 10,971 9,721 9,191 7,562 6,197 6,017 5,660	2. 3. 4. 5. 6. 7. 8. 9.	Antonio Gates, 2003-16	9,584 9,203 7,533 6,741 6,132 5,582 5,550 4,754	3. 4.	Dick Harris, 1960-65	5 3 3 2 2 2 2
1. <b>2.</b> 3. 4. 5. 6. 7. 8. 9.	LaDainian Tomlinson, 2001-09  Antonio Gates, 2003-16	16,445 10,971 9,721 9,191 7,562 6,197 6,017 5,660	2. 3. 4. 5. 6. 7. 8. 9.	Antonio Gates, 2003-16	9,584 9,203 7,533 6,741 6,132 5,582 5,550 4,754	3. 4.	Dick Harris, 1960-65	5 3 3 2 2 2 2
1. <b>2.</b> 3. 4. 5. 6. 7. 8. 9.	LaDainian Tomlinson, 2001-09  Antonio Gates, 2003-16	16,445 10,971 9,721 9,191 7,562 6,197 6,017 5,660	2. 3. 4. 5. 6. 7. 8. 9.	Antonio Gates, 2003-16	9,584 9,203 6,741 6,132 5,582 5,550 4,754 4,184	3. 4.	Dick Harris, 1960-65	5 3 2 2 2 2 2
1. <b>2.</b> 3. 4. 5. 6. 7. 8. 9.	LaDainian Tomlinson, 2001-09  Antonio Gates, 2003-16	16,445 10,971 9,721 9,191 7,562 6,197 6,017 5,660 5,567	2. 3. 4. 5. 6. 7. 8. 9. 10.	Antonio Gates, 2003-16	9,584 9,203 7,533 6,741 6,132 5,582 5,550 4,754 4,184	3. 4. 6.	Dick Harris, 1960-65	5 3 2 2 2 2 2 2
1. <b>2.</b> 3. 4. 5. 6. 7. 8. 9. 10.	LaDainian Tomlinson, 2001-09  Antonio Gates, 2003-16	16,445 10,971 9,721 9,191 7,562 6,197 6,017 5,660 5,567	2. 3. 4. 5. 6. 7. 8. 9. 10.	Antonio Gates, 2003-16	9,584 9,203 7,533 6,741 6,132 5,582 5,550 4,754 4,184	3. 4. 6.	Dick Harris, 1960-65  Woodrowe Lowe, 1976-86 Eric Weddle, 2007-13  Joe Beauchamp, 1966-75. Shaun Phillips, 2004-12  Demorrio Williams, 2012 Antonio Cromartie, 2006-09 Clinton Hart, 2004-09 Donnie Edwards, 2002-06 (9) others with 2 each  TOUCHDOWNS SCORED  LaDainian Tomlinson, 2001-09 Antonio Gates, 2003-16	5322222
1. <b>2.</b> 3. 4. 5. 6. 7. 8. 9. 10.	LaDainian Tomlinson, 2001-09  Antonio Gates, 2003-16	16,445 10,971 9,721 9,191 7,562 6,197 6,017 5,660 5,567	2. 3. 4. 5. 6. 7. 8. 9. 10.	Antonio Gates, 2003-16	9,584 9,203 7,533 6,741 6,132 5,582 5,550 4,754 4,184  109 81 58	3. 4. 6.	Dick Harris, 1960-65	
1. <b>2.</b> 3. 4. 5. 6. 7. 8. 9. 10.	LaDainian Tomlinson, 2001-09  Antonio Gates, 2003-16	16,445 10,971 9,721 9,191 7,562 6,197 6,017 5,660 5,567	2. 3. 4. 5. 6. 7. 8. 9. 10.	Antonio Gates, 2003-16	9,584 9,203 7,533 6,741 6,132 5,582 5,550 4,754 4,184  109 81 58 47	3. 4. 6. 1. <b>2.</b> 3.	Dick Harris, 1960-65  Woodrowe Lowe, 1976-86 Eric Weddle, 2007-13  Joe Beauchamp, 1966-75 Shaun Phillips, 2004-12. Demorrio Williams, 2012 Antonio Cromartie, 2006-09 Clinton Hart, 2004-09 Donnie Edwards, 2002-06 (9) others with 2 each  TOUCHDOWNS SCORED  LaDainian Tomlinson, 2001-09  Antonio Gates, 2003-16 Lance Alworth, 1962-70	
1. <b>2.</b> 3. 4. 5. 6. 7. 8. 9. 10.	LaDainian Tomlinson, 2001-09 Antonio Gates, 2003-16	16,44510,9719,7219,1917,5626,1975,6605,56744,80043,04026,93816,085	2. 3. 4. 5. 6. 7. 8. 9. 10.	Antonio Gates, 2003-16	9,584 9,203 7,533 6,741 6,132 5,582 5,550 4,754 4,184  109 81 58 47 45	3. 4. 6. 1. 2. 3. 4.	Dick Harris, 1960-65	
1. <b>2.</b> 3. 4. 5. 6. 7. 8. 9. 10. <b>1.</b> 2. 3. 4.	LaDainian Tomlinson, 2001-09  Antonio Gates, 2003-16	16,445 10,971 9,721 9,191 7,562 6,197 5,660 5,567 44,800 43,040 26,938 16,085 12,348	2. 3. 4. 5. 6. 7. 8. 9. 10.	Antonio Gates, 2003-16	9,584 9,203 7,533 6,741 6,132 5,582 5,550 4,754 4,184  109 81 58 47 45	3. 4. 6. 1. 2. 3. 4. 5.	Dick Harris, 1960-65	
1. <b>2.</b> 3. 4. 5. 6. 7. 8. 9. 10. <b>1.</b> 2. 3. 4. 5.	LaDainian Tomlinson, 2001-09 Antonio Gates, 2003-16	16,445	2. 3. 4. 5. 6. 7. 8. 9. 10.	Antonio Gates, 2003-16	9,584 9,203 7,533 6,741 6,132 5,582 5,550 4,754 4,184  109 81 58 47 45 41 37	3. 4. 6.  1. 2. 3. 4. 5. 6.	Dick Harris, 1960-65	
1. <b>2.</b> 3. 4. 5. 6. 7. 8. 9. 10. <b>1.</b> 2. 3. 4. 5. 6.	LaDainian Tomlinson, 2001-09	16,445	2. 3. 4. 5. 6. 7. 8. 9. 10.	Antonio Gates, 2003-16	9,584 9,203 7,533 6,741 6,132 5,582 5,550 4,754 4,184  109 81 58 47 45 41 37 37	3. 4. 6.  1. 2. 3. 4. 5. 6. 7.	Dick Harris, 1960-65 Woodrowe Lowe, 1976-86	
1. <b>2.</b> 3. 4. 5. 6. 7. 8. 9. 10. <b>1.</b> 2. 3. 4. 5. 6. 7.	LaDainian Tomlinson, 2001-09	16,44510,9719,7219,1917,5626,1975,6605,56744,80043,04026,93812,3485,9964,9014,396	2. 3. 4. 5. 6. 7. 8. 9. 10.  1. 2. 3. 4. 5. 6. 7.	Antonio Gates, 2003-16	9,584 9,203 7,533 6,741 6,132 5,582 5,550 4,754 4,184  109 81 58 47 45 41 37 37 36	3. 4. 6.  1. 2. 3. 4. 5. 6.	Dick Harris, 1960-65	
1. <b>2.</b> 3. 4. 5. 6. 7. 8. 9. 10. <b>1.</b> 2. 3. 4. 5. 6. 7. 8.	LaDainian Tomlinson, 2001-09	16,445	2. 3. 4. 5. 6. 7. 8. 9. 10.  1. 2. 3. 4. 5. 6. 7.	Antonio Gates, 2003-16	9,584 9,203 7,533 6,741 6,132 5,582 5,550 4,754 4,184  109 81 58 47 45 41 37 37 36	3. 4. 6.	Dick Harris, 1960-65 Woodrowe Lowe, 1976-86	
1. <b>2.</b> 3. 4. 5. 6. 7. 8. 9. 10. <b>1.</b> 2. 3. 4. 5. 6. 7. 8. 9.	LaDainian Tomlinson, 2001-09	16,445	2. 3. 4. 5. 6. 7. 8. 9. 10.  1. 2. 3. 4. 5. 6. 7.	Antonio Gates, 2003-16	9,584 9,203 7,533 6,741 6,132 5,582 5,550 4,754 4,184  109 81 58 47 45 41 37 37 37 36 36	3. 4. 6.  1. 2. 3. 4. 5. 6. 7.	Dick Harris, 1960-65 Woodrowe Lowe, 1976-86	
1. <b>2.</b> 3. 4. 5. 6. 7. 8. 9. 10. <b>1.</b> 2. 3. 4. 5. 6. 7. 8. 9. 10.	LaDainian Tomlinson, 2001-09	16,44510,9719,7219,1917,5626,1975,6605,56744,80043,04026,93816,08512,3485,9964,9014,3964,1773,671	2. 3. 4. 5. 6. 7. 8. 9. 10.  1. 2. 3. 4. 5. 6. 7.	Antonio Gates, 2003-16	9,584 9,203 7,533 6,741 6,132 5,582 5,550 4,754 4,184  109 81 58 47 45 41 37 37 36 36 34	3. 4. 6.  1. 2. 3. 4. 5. 6. 7. 9. 10.	Dick Harris, 1960-65 Woodrowe Lowe, 1976-86	
1. 2. 3. 4. 5. 6. 7. 8. 9. 10. 1. 2. 3. 4. 5. 6. 7. 8. 9. 10.	LaDainian Tomlinson, 2001-09	16,44510,9719,7219,1917,5626,1975,6605,56744,80043,04026,93816,08512,3485,9964,9014,3964,1773,671	2. 3. 4. 5. 6. 7. 8. 9. 10.  1. 2. 3. 4. 5. 6. 7.	Antonio Gates, 2003-16	9,584 9,203 7,533 6,741 6,132 5,582 5,550 4,754 4,184  109 81 58 47 45 41 37 37 36 34  878	3. 4. 6.  1. 2. 3. 4. 5. 6. 7. 9. 10.	Dick Harris, 1960-65 Woodrowe Lowe, 1976-86	
1. 2. 3. 4. 5. 6. 7. 8. 9. 10. 5. 6. 7. 8. 9. 10. 10.	LaDainian Tomlinson, 2001-09	16,44510,9719,7219,1917,5626,1975,6605,56744,80043,04026,93816,08512,3485,9964,9014,3964,1773,671	2. 3. 4. 5. 6. 7. 8. 9. 10.  1. 2. 3. 4. 5. 6. 7.  9. 10.	Antonio Gates, 2003-16	9,584 9,203 7,533 6,741 6,132 5,582 5,550 4,754 4,184  109 81 58 47 45 41 37 37 36 34  878 888 586 541	3. 4. 6.  1. 2. 3. 4. 5. 6. 7. 9. 10.	Dick Harris, 1960-65 Woodrowe Lowe, 1976-86	
1. <b>2.</b> 3. 4. 5. 6. 7. 8. 9. 10. <b>1.</b> 2. 3. 4. 5. 6. 7. 8. 9. 10.	LaDainian Tomlinson, 2001-09	16,44510,9719,7219,1917,5626,1975,6605,56744,80043,04026,93816,08512,3485,9964,9014,3964,1773,671	2. 3. 4. 5. 6. 7. 8. 9. 10.  1. 2. 3. 4. 5. 6. 7.  9. 10.	Antonio Gates, 2003-16	9,584 9,203 7,533 6,741 6,132 5,582 5,550 4,754 4,184  109 81 58 47 45 41 37 37 36 34  878 888 586 541 530	3. 4. 6.  1. 2. 3. 4. 5. 6. 7. 9. 10.	Dick Harris, 1960-65 Woodrowe Lowe, 1976-86	
1. <b>2.</b> 3. 4. 5. 6. 7. 8. 9. 10. <b>1.</b> 2. 3. 4. 5. 6. 7. 8. 9. 10. <b>1.</b> 2. 3. 4. 5. 6. 7. 8. 9. 10.	LaDainian Tomlinson, 2001-09	16,44510,9719,7219,1917,5626,1975,6605,56744,80043,04026,93812,3485,9964,3964,1773,67130625420185	2. 3. 4. 5. 6. 7. 8. 9. 10.  1. 2. 3. 4. 5. 6. 7.  9. 10.	Antonio Gates, 2003-16	9,584 9,203 7,533 6,741 6,132 5,582 5,550 4,754 4,184  109 81 58 47 45 41 37 37 36 34  878 586 541 530 493	3. 4. 6.  1. 2. 3. 4. 5. 6. 7. 9. 10.	Dick Harris, 1960-65 Woodrowe Lowe, 1976-86	
1. <b>2.</b> 3. 4. 5. 6. 7. 8. 9. 10. <b>1.</b> 2. 3. 4. 5. 6. 7. 8. 9. 10. <b>1.</b> 2. 3. 4. 5. 6. 7. 8. 9. 10.	LaDainian Tomlinson, 2001-09	16,44510,9719,7219,1917,5626,1975,6605,56744,80043,04026,93812,3485,9964,9014,3964,1773,67130625420185	2. 3. 4. 5. 6. 7. 8. 9. 10.  1. 2. 3. 4. 5. 6. 7.  9. 10.	Antonio Gates, 2003-16	9,584 9,203 7,533 6,741 6,132 5,582 5,550 4,754 4,184  109 81 58 47 45 41 37 37 36 34  878 586 541 530 493 404	3. 4. 6.  1. 2. 3. 4. 5. 6. 7. 9. 10.	Dick Harris, 1960-65 Woodrowe Lowe, 1976-86	
1. 2. 3. 4. 5. 6. 7. 8. 9. 10. 1. 2. 3. 4. 5. 6. 7. 8. 9. 10.	LaDainian Tomlinson, 2001-09	16,44510,9719,7219,1917,5626,1975,6605,56744,80043,04026,93812,3485,9964,3964,1773,6713062542018580	2. 3. 4. 5. 6. 7. 8. 9. 10.  1. 2. 3. 4. 5. 6. 7.  9. 10.	Antonio Gates, 2003-16	9,584 9,203 7,533 6,741 6,132 5,582 5,550 4,754 4,184  109 81 58 47 45 41 37 37 36 36 34  878 586 541 530 493 404 377	3. 4. 6.  1. 2. 3. 4. 5. 6. 7.  9. 10.	Dick Harris, 1960-65 Woodrowe Lowe, 1976-86	
1. <b>2.</b> 3. 4. 5. 6. 7. 8. 9. 10. <b>1.</b> 2. 3. 4. 5. 6. 7. 8. 9. 10. <b>1.</b> 2. 3. 4. 5. 6. 7. 7. 8. 9. 10.	LaDainian Tomlinson, 2001-09	16,44510,9719,7219,1917,5626,1975,6605,56744,80043,04026,93812,3485,9964,9014,3964,1773,6713062542018529	2. 3. 4. 5. 6. 7. 8. 9. 10.  1. 2. 3. 4. 5. 6. 7.  9. 10.	Antonio Gates, 2003-16	9,584 9,203 7,533 6,741 6,132 5,582 5,550 4,754 4,184  109 81 58 47 45 41 37 37 36 36 586 541 530 493 404 377 374	3. 4. 6.  1. 2. 3. 4. 5. 6. 7. 9. 10.	Dick Harris, 1960-65 Woodrowe Lowe, 1976-86	
1. <b>2.</b> 3. 4. 5. 6. 7. 8. 9. 10. <b>1.</b> 2. 3. 4. 5. 6. 7. 8. 9. 10. <b>1.</b> 2. 3. 4. 5. 6. 7. 8. 9. 10.	LaDainian Tomlinson, 2001-09	16,445	2. 3. 4. 5. 6. 7. 8. 9. 10.  1. 2. 3. 4. 5. 6. 7.  9. 10.	Antonio Gates, 2003-16	9,584 9,203 7,533 6,741 6,132 5,582 5,550 4,754 4,184  109 81 58 47 45 41 37 37 36 36 586 541 530 493 404 377 374 373	3. 4. 6.  1. 2. 3. 4. 5. 6. 7. 9. 10.	Dick Harris, 1960-65 Woodrowe Lowe, 1976-86	5 4 4 3 3 2 2 2 2 2 2 2 2 2 3 153 109 83 58 47 46 45 45 41 40 1,076 918 889 766 654 500 459 380 348
1. 2. 3. 4. 5. 6. 7. 8. 9. 10. 1. 2. 3. 4. 5. 6. 7. 8. 9. 10. 1. 2. 3. 4. 5. 6. 7. 8. 9. 10.	LaDainian Tomlinson, 2001-09	16,445	2. 3. 4. 5. 6. 7. 8. 9. 10.  1. 2. 3. 4. 5. 6. 7.  9. 10.	Antonio Gates, 2003-16	9,584 9,203 7,533 6,741 6,132 5,582 5,550 4,754 4,184  109 81 58 47 45 41 37 37 36 36 586 541 530 493 404 377 374 373	3. 4. 6.  1. 2. 3. 4. 5. 6. 7. 9. 10.	Dick Harris, 1960-65 Woodrowe Lowe, 1976-86	5 4 4 3 3 2 2 2 2 2 2 2 2 2 3 153 109 83 58 47 46 45 45 41 40 1,076 918 889 766 654 500 459 380 348

	FIELD GOALS			PUNT RETURN TOUCHDOWNS	
1.	John Carney, 1990-00	261	1.	Leslie "Speedy" Duncan, 1964-70	4
2.	Nate Kaeding, 2004-12		2.	Eric Metcalf, 1997	
3.	Rolf Benirschke, 1977-86			Darrien Gordon, 1993-94, 96	
۶. 4.	Nick Novak, 2011-14		1.	Darren Sproles, 2005-10	
			4.	•	
5.	Dennis Partee, 1968-75			Lionel James, 1984-88	
6.	George Blair, 1961-64	50		Mike Fuller, 1975-80	2
7.	Josh Lambo, 2015-16	47		Ron Smith, 1973	2
8.	Steve Christie, 2001-03	42	8.	Micheal Spurlock, 2012	1
9.	Ray Wersching, 1973-76		٥.	Tim Dwight, 2001-04	
10.	Dick Van Raaphorst, 1966-67	31		Andre Coleman, 1994-96	1
				(3) others with 1 each	
	FIELD GOAL ATTEMPTS				
1.	John Carney, 1990-00	320		PUNT RETURNS	
2.	Rolf Benirschke, 1977-86		1.	Mike Fuller, 1975-80	212
	Nate Kaeding, 2004-12		2.		
3.	3,			Leslie "Speedy" Duncan, 1964-70	138
4.	Dennis Partee, 1968-75		3.	Lionel James, 1984-88	
5.	Nick Novak, 2011-14	117	4.	Darren Sproles, 2005-10	114
6.	George Blair, 1961-64	80	5.	Eric Parker, 2002-06	105
7.	Ray Wersching, 1973-76		6.	Darrien Gordon, 1993-94, 96	
8.	Dick Van Raaphorst, 1966-67		7.	James Brooks, 1981-83	
9.	Josh Lambo, 2015-16		8.	Tim Dwight, 2001-04	
	Steve Christie, 2001-03	57	9.	Eric Metcalf, 1997	45
			10.	Nate Lewis, 1990-93	34
	KICKOFF RETURN YARDS			Kitrick Taylor, 1990-91	
1	Darren Sproles, 2005-10	6 1.60		14.61.61. Taylor, 1990 91	54
1.					
2.	Ronney Jenkins, 2000-02			MOST SEASONS	
3.	Andre Coleman, 1994-96	3,914	1.	David Binn, 1994-10	17
4.	Leslie "Speedy" Duncan, 1964-70	3.386	2.	Dan Fouts, 1973-87	15
5.	James Brooks, 1981-83			Russ Washington, 1968-82	
	Kenny Bynum, 1997-00		1.	Antonio Gates, 2003-16	
6.			4.		
7.	Lionel James, 1984-88			Doug Wilkerson, 1971-84	
8.	Nate Lewis, 1990-93			Don Macek, 1976-89	14
9.	Artie Owens, 1976-79	1,998	7.	Philip Rivers, 2004-16	13
10.	Tim Dwight, 2001-04			Mike Scifres, 2003-15	
10.	1111 DWIGHT, 2001 0 1			Junior Seau, 1990-02	12
	WIGHOUT DETINAL TOUGH DOWN	-	1.0		
	KICKOFF RETURN TOUCHDOWN		10.	Jamal Williams, 1998-09	12
1.	Andre Coleman, 1994-96	4			
2.	Ronney Jenkins, 2000-02	3		MOST GAMES PLAYED	
3.	Darren Sproles, 2005-10	2	1.	David Binn, 1994-10	256
	Anthony Miller, 1988-93		2.	Antonio Gates, 2003-16	
_			۷.		
5.	Micheal Spurlock, 2012			Junior Seau, 1990-02	
	Tim Dwight, 2001-04			Russ Washington, 1968-82	
	Richard Goodman, 2010-11	1	5.	Mike Scifres, 2003-15	195
	Rodney Harrison, 1994-02	1		Doug Wilkerson, 1971-84	195
	Nate Lewis, 1990-93		7.	Dan Fouts, 1973-87	181
	Jamie Holland, 1987-89		8.	Philip Rivers, 2004-16	
	•		0.	• •	
	Gary Anderson, 1985-88	I .			
				Quentin Jammer, 2002-12	
	Keith Lincoln, 1960-66		10.	Charlie Joiner, 1976-86	164
	Keith Lincoln, 1960-66		10.		164
	Kickoff Returns		10.	Charlie Joiner, 1976-86	164
1.	KICKOFF RETURNS	1	10.	Charlie Joiner, 1976-86	164
	KICKOFF RETURNS Darren Sproles, 2005-10	1	10.	Charlie Joiner, 1976-86	164
2.	KICKOFF RETURNS Darren Sproles, 2005-10Andre Coleman, 1994-96	258	10.	Charlie Joiner, 1976-86	164
2. 3.	KICKOFF RETURNS  Darren Sproles, 2005-10  Andre Coleman, 1994-96  Ronney Jenkins, 2000-02	258 166 165	10.	Charlie Joiner, 1976-86	164
2. 3. 4.	KICKOFF RETURNS  Darren Sproles, 2005-10  Andre Coleman, 1994-96  Ronney Jenkins, 2000-02  Leslie "Speedy" Duncan, 1964-70	258 166 165	10.	Charlie Joiner, 1976-86	164
2. 3.	KICKOFF RETURNS  Darren Sproles, 2005-10  Andre Coleman, 1994-96  Ronney Jenkins, 2000-02	258 166 165	10.	Charlie Joiner, 1976-86	164
2. 3. 4.	KICKOFF RETURNS  Darren Sproles, 2005-10  Andre Coleman, 1994-96  Ronney Jenkins, 2000-02  Leslie "Speedy" Duncan, 1964-70  Kenny Bynum, 1997-00		10.	Charlie Joiner, 1976-86	164
<ol> <li>2.</li> <li>3.</li> <li>4.</li> <li>5.</li> <li>6.</li> </ol>	KICKOFF RETURNS  Darren Sproles, 2005-10		10.	Charlie Joiner, 1976-86	164
2. 3. 4. 5. 6. 7.	KICKOFF RETURNS  Darren Sproles, 2005-10  Andre Coleman, 1994-96  Ronney Jenkins, 2000-02  Leslie "Speedy" Duncan, 1964-70  Kenny Bynum, 1997-00  James Brooks, 1981-83  Lionel James, 1984-88		10.	Charlie Joiner, 1976-86	164
<ol> <li>3.</li> <li>4.</li> <li>6.</li> <li>8.</li> </ol>	KICKOFF RETURNS  Darren Sproles, 2005-10		10.	Charlie Joiner, 1976-86	164
2. 3. 4. 5. 6. 7. 8. 9.	KICKOFF RETURNS  Darren Sproles, 2005-10		10.	Charlie Joiner, 1976-86	164
<ol> <li>3.</li> <li>4.</li> <li>6.</li> <li>8.</li> </ol>	KICKOFF RETURNS  Darren Sproles, 2005-10		10.	Charlie Joiner, 1976-86	164
2. 3. 4. 5. 6. 7. 8. 9.	KICKOFF RETURNS  Darren Sproles, 2005-10		10.	Charlie Joiner, 1976-86	164
2. 3. 4. 5. 6. 7. 8. 9.	KICKOFF RETURNS  Darren Sproles, 2005-10		10.	Charlie Joiner, 1976-86	164
2. 3. 4. 5. 6. 7. 8. 9.	KICKOFF RETURNS  Darren Sproles, 2005-10		10.	Charlie Joiner, 1976-86	164
2. 3. 4. 5. 6. 7. 8. 9. 10.	KICKOFF RETURNS  Darren Sproles, 2005-10		10.	Charlie Joiner, 1976-86	164
2. 3. 4. 5. 6. 7. 8. 9. 10.	KICKOFF RETURNS  Darren Sproles, 2005-10		10.	Charlie Joiner, 1976-86	164
2. 3. 4. 5. 6. 7. 8. 9. 10.	KICKOFF RETURNS  Darren Sproles, 2005-10		10.	Charlie Joiner, 1976-86	164
2. 3. 4. 5. 6. 7. 8. 9. 10.	KICKOFF RETURNS  Darren Sproles, 2005-10		10.	Charlie Joiner, 1976-86	164
2. 3. 4. 5. 6. 7. 8. 9. 10.	KICKOFF RETURNS  Darren Sproles, 2005-10		10.	Charlie Joiner, 1976-86	164
2. 3. 4. 5. 6. 7. 8. 9. 10. 1. 2. 3. 4. 5.	KICKOFF RETURNS  Darren Sproles, 2005-10		10.	Charlie Joiner, 1976-86	164
2. 3. 4. 5. 6. 7. 8. 9. 10.	KICKOFF RETURNS  Darren Sproles, 2005-10		10.	Charlie Joiner, 1976-86	164
2. 3. 4. 5. 6. 7. 2. 3. 4. 5. 6. 7.	KICKOFF RETURNS  Darren Sproles, 2005-10		10.	Charlie Joiner, 1976-86	164
2. 3. 4. 5. 6. 7. 8. 9. 10. 1. 2. 3. 4. 5. 6. 7. 8.	KICKOFF RETURNS  Darren Sproles, 2005-10		10.	Charlie Joiner, 1976-86	164
2. 3. 4. 5. 6. 7. 2. 3. 4. 5. 6. 7.	KICKOFF RETURNS  Darren Sproles, 2005-10		10.	Charlie Joiner, 1976-86	164

## **SINGLE-SEASON TOP TEN**

	RUSHING YARDS			PASS ATTEMPTS			QUARTERBACK SACKS (since 1982	
1.	LaDainian Tomlinson, 2006	1,815	1.	Philip Rivers, 2015		1.	Shawne Merriman, 2006	17
2.	LaDainian Tomlinson, 2002	1,683	2.	Dan Fouts, 1981	609		Leslie O'Neal, 1992	17
3.	LaDainian Tomlinson, 2003	1,645	3.	Dan Fouts, 1980	589	3.	Lee Williams, 1986	1!
4.	LaDainian Tomlinson, 2007	1,474	4.	Philip Rivers, 2011	582	4.	Lee Williams, 1989	14
5.	LaDainian Tomlinson, 2005		5.	Philip Rivers, 2014		5.	Leslie O'Neal, 1990	
6.	Natrone Means, 1994		6.	Philip Rivers, 2013		6.	Marcellus Wiley, 2001	1
7.	LaDainian Tomlinson, 2004		7.	Philip Rivers, 2010	5/1	7.	Shawne Merriman, 2007	
						7.		
8.	Ryan Mathews, 2013		8.	Dan Fouts, 1979			Leslie O'Neal, 1995	
9.	LaDainian Tomlinson, 2001		9.	Philip Rivers, 2012			Leslie O'Neal, 1994	
10.	Marion Butts, 1990	1,225	10.	Drew Brees, 2002	526		Leslie O'Neal, 1989	12.
							Leslie O'Neal, 1986	12.!
	RUSHING TOUCHDOWNS			PASS COMPLETIONS				
1.	LaDainian Tomlinson, 2006	28	1.	Philip Rivers, 2015	437		INTERCEPTIONS	
2.	Chuck Muncie, 1981	19	2.	Philip Rivers, 2014		1.	Antonio Cromartie, 2007	10
3.	LaDainian Tomlinson, 2005		3.	Philip Rivers, 2013		2.	Charlie McNeil, 1961	
4.	LaDainian Tomlinson, 2004		4.	Philip Rivers, 2011	366	3.	Ryan McNeil, 2001	
5.	LaDainian Tominison, 2007		5.	Dan Fouts, 1981	360	J.	Dick Harris, 1963	
6.	LaDainian Tomlinson, 2002		6.	Philip Rivers, 2010			Claude Gibson, 1962	
7.	LaDainian Tomlinson, 2003		7.	Dan Fouts, 1980			Bob Zeman, 1961	
8.	LaDainian Tomlinson, 2009	12	8.	Philip Rivers, 2012		7.	Darren Carrington, 1993	
	Natrone Means, 1994	12	9.	Dan Fouts, 1979	332		Eric Weddle, 2011	
	Chuck Muncie, 1983	12	10.	Drew Brees, 2005	323		Gill Byrd, 1990	
	Clarence Williams, 1979			,			Gill Byrd, 1989	
	ciarcine trimanis, 1373 illininininini			PASSES INTERCEPTED			(7) others with 7 each	
	RUSHING ATTEMPTS		1.	John Hadl, 1968	ככ		(7) Others with 7 each	
		272						
1.	LaDainian Tomlinson, 2002		2.	John Hadl, 1972		_	INTERCEPTION RETURN YARDS	
2.	LaDainian Tomlinson, 2006		3.	John Hadl, 1971		1.	Charlie McNeil, 1961	
3.	Natrone Means, 1994	343		Jack Kemp, 1960	25	2.	Stanley Richard, 1994	
4.	LaDainian Tomlinson, 2005	339	5.	Dan Fouts, 1980	24	3.	Vencie Glenn, 1987	160
	LaDainian Tomlinson, 2004	339		Dan Fouts, 1979	24	4.	Gill Byrd, 1984	15
	LaDainian Tomlinson, 2001			John Hadl, 1962		5.	Jeff Dale, 1986	15
7.	LaDainian Tomlinson, 2007		8.	Dan Fouts, 1986		6.	Darren Carrington, 1992	
8.	LaDainian Tomlinson, 2007		0.	John Hadl, 1967		7.	Bob Laraba, 1961	15
							N/	10.
9.	Earnest Jackson, 1984			Jack Kemp, 1961	22	8.	Woodrow Lowe, 1979	
10.	LaDainian Tomlinson, 2008	292				9.	Antonio Cromartie, 2007	14
				RECEIVING YARDS		10.	Dick Harris, 1961	140
	TOTAL YARDS FROM SCRIMMAGE		1.	Lance Alworth, 1965	1,602			
1.	LaDainian Tomlinson, 2003	2,370	2.	Lance Alworth, 1966	1,383		NTERCEPTION RETURN TOUCHDOV	VNS
2.	LaDainian Tomlinson, 2006	2.323	3.	John Jefferson, 1980	1.340	1.	Dick Harris, 1961	
3.	LaDainian Tomlinson, 2002		4.	Lance Alworth, 1968		2.	Demorrio Williams, 2012	
4.	LaDainian Tomlinson, 2007		5.	Kellen Winslow, 1980			Clinton Hart, 2005	
5.	LaDainian Tomlinson, 2007		5. 6.	Anthony Miller, 1989			Stanley Richard, 1994	
6.	LaDainian Tomlinson, 2004		7.	Lance Alworth, 1964			Gill Byrd, 1984	
7.	LaDainian Tomlinson, 2001	,	8.	Tony Martin, 1995			Woodrow Lowe, 1979	
8.	Lance Alworth, 1965		9.	Lance Alworth, 1963			Kenny Graham, 1969	
9.	Natrone Means, 1994	1,585	10.	Wes Chandler, 1985	1,199		Joe Beauchamp, 1968	
10.	Ryan Mathews, 2011	1,546					Bob Laraba, 1961	
				RECEIVING TOUCHDOWNS			Charlie McNeil, 1961	
	PASSING YARDS		1.	Tony Martin, 1996	14		,	
1.	Dan Fouts, 1981	4 802		Lance Alworth, 1965			TOUCHDOWNS SCORED	
	•	•	2	Antonio Gates, 2004		1	LaDainian Tomlinson, 2006	2.
2.	Philip Rivers, 2015		3.			1.		
3.	Dan Fouts, 1980			John Jefferson, 1980		2.	LaDainian Tomlinson, 2005	ZI
4.	Philip Rivers, 2010			John Jefferson, 1978		3.	Chuck Muncie, 1981	19
5.	Philip Rivers, 2011	4,624		Lance Alworth, 1966		4.	LaDainian Tomlinson, 2007	
6.	Philip Rivers, 2013	4,478		Lance Alworth, 1964	13		LaDainian Tomlinson, 2004	18
7.	Philip Rivers, 2014	4,286	8.	Antonio Gates, 2014	12	6.	LaDainian Tomlinson, 2003	1
8.	Philip Rivers, 2009			Gary Garrison, 1970		7.	LaDainian Tomlinson, 2002	1
9.	Dan Fouts, 1979		10.	Lance Alworth, 1963			Lance Alworth, 1964	11
10.	Philip Rivers, 2008		10.	Lance Alworth, 1909	11	9.	Tony Martin, 1996	1.
10.	1 milp Mvers, 2000			DECERTIONS		٥.	Lance Almorth 1000	
	TOUGUE		-	RECEPTIONS	3.00		Lance Alworth, 1965	14
	TOUCHDOWN PASSES		1.	LaDainian Tomlinson, 2003				
1.	Philip Rivers, 2008		2.	Tony Martin, 1995			POINTS SCORED	
2.	Dan Fouts, 1981		3.	Antonio Gates, 2005		1.	LaDainian Tomlinson, 2006	
3.	Philip Rivers, 2013	32		Kellen Winslow, 1980	89	2.	Nate Kaeding, 2009	
4.	Philip Rivers, 2014		5.	Kellen Winslow, 1983		3.	Nick Novak, 2013	
5.	Philip Rivers, 2010			Kellen Winslow, 1981		4.	Nate Kaeding, 2006	13/
٥.	Dan Fouts, 1980		7.	Lionel James, 1985		5.	John Carney, 1994	
7								
7.	Philip Rivers, 2015		8.	Tony Martin, 1996		6.	Nate Kaeding, 2008	12
8.	Philip Rivers, 2009		9.	Anthony Miller, 1993		7.	John Carney, 1993	
9.	Philip Rivers, 2011		10.	John Jefferson, 1980	82	8.	Nick Novak, 2011	
	Drew Brees, 2004	27				9.	LaDainian Tomlinson, 2005	
	Dan Fouts, 1985	27				10.	Nate Kaeding, 2007	
	John Hadl, 1968	27					John Carney, 1996	

_	FIELD GOALS		_	PUNT RETURN YARDS	
1.	Nick Novak, 2013		1.	Darrien Gordon, 1996	
_	John Carney, 1994		2.	Eric Metcalf, 1997	
3.	Nate Kaeding, 2009		3.	Darrien Gordon, 1994	
4.	John Carney, 1999		4.	Leslie "Speedy" Duncan, 1965	
	John Carney, 1993		5.	Mike Fuller, 1979	
6.	John Carney, 1996		6.	Mike Fuller, 1978	
7.	Nick Novak, 2011			Mike Fuller, 1976	
	Nate Kaeding, 2008		8.	Leslie "Speedy" Duncan, 1967	
9.	Josh Lambo, 2015		9.	Mike Fuller, 1975	
	Nate Kaeding, 2006		10.	Lionel James, 1987	400
	John Carney, 1998	26			
	John Carney, 1992	26		PUNT RETURN TOUCHDOWNS	
			1.	Eric Metcalf, 1997	3
	FIELD GOAL ATTEMPTS		2.	Darrien Gordon, 1994	2
1.	John Carney, 1993	40		Ron Smith, 1973	2
2.	John Carney, 1994	38		Leslie "Speedy" Duncan, 1965	2
3.	Nick Novak, 2013		5.	Micheal Spurlock, 2012	
4.	John Carney, 1999			Darren Sproles, 2007, 2009	
	John Carney, 1996			Tim Dwight, 2001	
	Rolf Benirschke, 1980			Darrien Gordon, 1996	
7.	Nate Kaeding, 2009			Andre Coleman, 1995	
8.	Nick Novak, 2011			(10) others with 1 each	
9.	Josh Lambo, 2015			(10) Others with 1 each	
9.				DUNT DETUDNE	
	Nate Kaeding, 2008		,	PUNT RETURNS Mike Fuller, 1979	,,
	Wade Richey, 2001		1.		
	John Carney, 1992		2.	Eric Metcalf, 1997	
	Dennis Partee, 1968	32	3.	Mike Fuller, 1978	
			4.	Eric Parker, 2006	
	KICKOFF RETURN YARDS		5.	Darrien Gordon, 1996	
1.	Ronney Jenkins, 2001	1,541		Darrien Gordon, 1994	
2.	Ronney Jenkins, 2000	1,531		Mike Fuller, 1975	
3.	Darren Sproles, 2005	1,528		Leslie "Speedy" Duncan, 1967	
4.	Andre Coleman, 1995	1,411	9.	Mike Fuller, 1976	33
5.	Darren Sproles, 2008	1,376	10.	Latario Rachal, 1998	32
6.	Darren Sproles, 2009	1,300		Lionel James, 1987	32
7.	Andre Coleman, 1994				
8.	Darren Sproles, 2010				
9.	Tim Dwight, 2004				
10.	Andre Coleman, 1996				
	,	,			
	KICKOFF RETURN TOUCHDOWN	IS			
1.	Ronney Jenkins, 2001				
	Andre Coleman, 1995				
	Andre Coleman, 1994				
4	Micheal Spurlock, 2012				
١.	Richard Goodman, 2011				
	Darren Sproles, 2007, 2008				
	Tim Dwight, 2004				
	Ronney Jenkins, 2000				
	Rodney Harrison, 1997				
	Nate Lewis, 1991	I			
	(6) others with 1 each				
	KICKOFF RETURNS				
1		C7			
1.	Ronney Jenkins, 2000				
2.	Darren Sproles, 2005				
3.	Andre Coleman, 1995				
4.	Ronney Jenkins, 2001				
5.	Andre Coleman, 1996				
6.	Darren Sproles, 2009				
7.	Darren Sproles, 2008				
8.	Darren Sproles, 2010				
9.	Tim Dwight, 2004				
	Leon Johnson, 2003	50			

			(	Cŀ	IARGERS 10 LONGEST
		RUNS FROM SCRIMMAGE			PUNT RETURNS
87t	_	Paul Lowe at Dallas Sept. 10, 1961	95t	_	Leslie Duncan vs. N.Y. Jets Nov. 24, 1968
86t	_	Keith Lincoln at Oakland Sept. 30, 1962	90t	_	Darrien Gordon at L.A. Raiders Sept. 25, 1994
85t	_	LaDainian Tomlinson vs. K.C. Dec. 17, 2006	88t	_	
83t	_	Michael Turner at Indianapolis Dec. 18, 2005			Mike Fuller at New Orleans Oct. 9, 1977
80t	_	Brad Hubbert vs. N.Y. Jets Dec. 24, 1967	85t	_	Eric Metcalf at Cincinnati Nov. 2, 1997
76	_	LaDainian Tomlinson vs. Den. Dec. 1, 2002	84t	_	Tim Dwight vs. Washington Sept. 9, 2001
76t	_	Keith Lincoln at Kansas City Oct. 20, 1963	0.7+		Ron Smith vs. New Orleans Nov. 18, 1973
74t	_	Michael Turner at Denver Oct. 7, 2007	83t	_	Eric Metcalf vs. Denver Nov. 30, 1997
73t	_	LaDainian Tomlinson vs. Minn. Nov. 9, 2003 Chuck Muncie at Seattle, Nov. 16, 1981	82t 81t	_	Paul Lowe at Boston Oct. 7, 1961 Darrien Gordon vs. K.C. Sept. 29, 1996
73	-	Michael Turner vs. Tenn., Sept. 17, 2006	OIL		Lionel James vs. St. Louis, Sept. 20, 1987 Leslie Duncan vs. Buffalo, Sept. 4, 1966
		PASS COMPLETIONS			, , ,
99t	-	Humphries to Martin at Sea. Sept. 18, 1994	06.		FUMBLE RETURNS
91t	-	Kemp to Lincoln at Denver Nov. 12, 1961	86t	_	Eric Weddle vs. Atlanta Nov. 30, 2008
88t	_	Luther to Duckworth vs. Chi. Dec. 3, 1984	82t	_	Donnie Edwards at St. Louis Nov. 10, 2002
85t	_	Hadl to Alworth at Boston Oct. 17, 1965 Rote to Alworth at Denver Oct. 6, 1963	81t 79t	_	Vencie Glenn vs. N.Y. Giants Oct. 22, 1989 Marlon McCree vs. St. Louis Oct. 29, 2006
84t		Hadl to Garrison at N.Y. Jets Oct. 5, 1968	79t 78t	_	Paul Bradford at San. Fran. Nov. 23, 1997
83t	_	Leaf to Graham at Denver Nov. 19, 2000	75t	_	Keith Browner (25 yds.) lateral to Sam Seale
82t	_	Rote to Alworth vs. N.Y. Jets Dec. 6, 1964	750		(50 yds.) at L.A. Rams Nov. 20, 1988
81t	_	Rivers to Sproles vs. Balt. Sept. 20, 2009	61t	_	Caraun Reid at Indianapolis Sept. 25, 2016
011		Fouts to Joiner vs. Houston Oct. 17, 1976	58t	_	· · · · · · · · · · · · · · · · · · ·
		,	53t	_	
		FIELD GOALS	53	_	Henry Rolling at. L.A. Raiders Oct. 6, 1991
57	_	Nate Kaeding at Tampa Bay Dec. 21, 2008			
55	_	N. Kaeding vs. Kansas City Nov. 29, 2009			BLOCKED PUNT RETURNS
54	_	Josh Lambo vs. Pittsburgh Oct. 12, 2015	35t	_	Bob Zeman at Boston Oct. 7, 1961
		Nate Kaeding at Baltimore Oct. 1, 2006	21t	_	
		John Carney at Kansas City Sept. 17, 2000	19	_	Pete Lazetich vs. Denver Sept. 24, 1972
		John Carney vs. Buffalo Sept. 6, 1998	5	-	, , , , , , , , , , , , , , , , , , , ,
53		John Carney vs. Seattle Nov. 10, 1991 Nick Novak vs. Denver Nov. 27, 2011	4 3	_	Wayne Davis at Denver Nov. 17, 1985 Steve Heiden at Carolina Dec. 17, 2000
23	_	Nate Kaeding at Atlanta Oct. 17, 2004	os Os	_	
		Steve Christie at Buffalo Dec. 15, 2002	0s 0t	_	Jacob Hester at Kansas City Oct. 25, 2009
		John Carney vs. Seattle Sept. 1, 1996	Οt		Darryll Lewis vs. Indianapolis Sept. 26, 1999
		John Carney at N.Y. Jets Nov. 24, 1991	0	_	Corey Lynch at Oakland Sept. 10, 2012
		(2) others with 53-yard field goals each			, -,··-··,
					BLOCKED FIELD GOAL RETURNS
		PUNTS	72t	_	Leslie Duncan vs. Denver Nov. 23, 1967
82	_	Paul Maguire vs. Dallas Nov. 19, 1961	35	_	
73	_	Dennis Partee at Denver Oct. 17, 1971	28	_	
72	_	Mike Scifres at Buffalo Sept. 21, 2014	27	-	Kenny Graham at Kansas City Nov. 15, 1964
71	_	Mike Scifres vs. Oakland Nov. 10, 2011	25	_	Jeff Staggs vs. Houston, Oct. 25, 1970
		Mike Scifres at Baltimore Oct. 1, 2006 Mike Scifres vs. Oakland Dec. 4, 2005			MISSED FIELD GOAL RETURNS
		Maury Buford at Denver Sept. 12, 1982	109t	_	Antonio Cromartie at Minnesota, Nov. 4, 2007
		John Hadl at Denver Nov. 8, 1964	1031	_	(NFL Record)
70	_	Mike Scifres vs. Baltimore Nov. 25, 2007			(III E Necord)
68	_	Mike Scifres at Minnesota Sept. 27, 2015			
		INTERCEPTION RETURNS			
103t		Vencie Glenn vs. Denver Nov. 29, 1987			
102t		Donald Frank at L.A. Raiders Oct. 31, 1993			
100t		Leslie Duncan vs. Kansas City Oct. 15, 1967			
99t	_	Shaun Gayle at N.Y. Giants Dec. 23, 1995			
		Stanley Richard at Denver Sept. 4, 1994 Gill Byrd at Kansas City Oct. 4, 1984			
83t		Willie Clark at Oakland Sept. 22, 1996			
80t		Quentin Jammer vs. Denver Oct. 15, 2012			
001		Coy Bacon at Denver Nov. 11, 1973			
77t	_	Woodrow Lowe vs. Pittsburgh Nov. 18, 1979			
		-			
_		KICKOFF RETURNS			
105t		Richard Goodman at Oakland Jan. 1, 2012			
103t	_	Darren Sproles at Denver Sept. 14, 2008			
00+		Keith Lincoln vs. N.Y. Titans Sept. 16, 1962 Micheal Spurlock vs. Oakland Dec. 30, 2012			
99t 98t	_	Andre Coleman vs. San Francisco Jan. 29, 1995			
JUL	_	Gary Anderson at Denver, Nov. 17, 1985			
95t	_	Nate Lewis vs. New Orleans, Nov. 17, 1991			
94t	_	Jamie Holland vs. Kansas City Dec. 18, 1988			
93t	_	Ronney Jenkins at Oakland Nov. 18, 2001			

93t

Ronney Jenkins at Oakland Nov. 18, 2001 R. Jenkins vs. New Orleans Sept. 10, 2000 Anthony Miller at L.A. Rams, Nov. 20, 1988

## **OPPONENT 10 LONGEST**

				OP	PONENT TO LONGEST
90t 89t 81 77 74t 71t 69t 68 66t 65t		RUNS FROM SCRIMMAGE  Colin Kaepernick (at San Francisco) Dec. 20, 2014 Kenny King (at Oakland) Oct. 12, 1980 Billy Sims (Detroit) Sept. 30, 1984 Napoleon Kaufman (at Oak.) Sept. 22, 1996 Jack Spikes (at Dallas Texans) Sept. 10, 1961 Corey Dillon (at Cincinnati) Nov. 2, 1997 Herman Heard (at K.C.) Oct. 14, 1984 Henry Bell (at Denver) Oct. 16, 1960 Zack Crockett (Indianapolis) Dec. 31, 1995 James Starks (at Green Bay) Oct. 18, 2015	37t 29t 16 15 14 9 5t 2t 0s		BLOCKED PUNT RETURNS Frank Warren (New Orleans) Nov. 17, 1991 Adam Hayward (at Tampa Bay) Nov. 11, 2012 Randy McClanahan (at Oakland) Sept. 18, 1977 Walt Landers (Green Bay) Sept. 24, 1978 Glen Cadrez (Kansas City) Oct. 13, 2002 Tyrone Braxton (Denver) Oct. 2, 1988 Hiram Eugene (at Oakland) Oct. 10, 2010 Jerry Robinson (L.A. Raiders) Nov. 20, 1986 Nick Schommer (Tennessee) Oct. 31, 2010 Rock Cartwright (at Oakland) Oct. 10, 2010
99t 98t 96t 93t 90t 89t 87t		PASS COMPLETIONS Green to Boerigter (at K.C.) Dec. 22, 2002 Lee to Dewveall (at Houston) Nov. 25, 1962 Montana to Rice (San Fran.) Nov. 27, 1988 Morton to Watson (at Denver) Sept. 27, 1981 DeBerg to Birden (at K.C.) Nov. 18. 1990 Davidson to Dorsey (Oakland) Dec. 2, 1962 O'Donnell to Stone (at Pit.) Sept. 1, 1991 Namath to Maynard (N.Y. Jets) Nov. 24, 1968 Tripacko to Frazier (at Denver) Nov. 12, 1961 Campbell to Kelly (Washington) Jan. 3, 2010 (4) other completions of 84t yards	66 65t 60 54t 42t 28 17 16		BLOCKED FIELD GOAL RETURNS Tommy Casanova (at Cincinnati) Sept. 22, 1974 Matt Ware (at Philadelphia) Oct. 23, 2005 Louis Wright (at Denver) Nov. 17, 1985 Doug Evans (at Carolina) Dec. 17, 2000 Ray McElroy (Indianapolis) Oct. 26, 1997 John Barmlett (Denver) Nov. 27, 1966 Charlie West (Minnesota) Dec. 5, 1971 Mike Statton (Buffalo) Oct. 1, 1967 Fletcher Smith (Kansas City) Oct. 15, 1967  FIELD GOALS Dan Miller (Baltimore Colts) Dec. 26, 1982
102t 99t 96t 91t 90t 87t 83t		INTERCEPTION RETURNS Louis Breeden (Cincinnati) Nov. 8, 1981 Janoris Jenkins (St. Louis) Nov. 23, 2014 Kevin Ross (Kansas City) Sept. 6, 1992 Ray Griffin (at Cincinnati) Nov. 11, 1979 Chad Greenway (at Minnesota) Sept. 27, 2015 Fred Williamson (at Oakland) Sept. 30, 1962 Leroy Butler (at Green Bay) Sept. 15, 1996 Deion Sanders (San Fran.) Dec. 11, 1994 Mark McMillian (Kansas City) Dec. 14, 1997 Leonard Johnson (at Tampa Bay) Nov. 11, 2012	56 55 54		Sebastian Janikowski (at Oakland) Oct. 9, 2016 Jason Elam (Denver) Nov. 7, 1999 Gary Anderson (at Pittsburgh) Nov. 25, 1984 Neil Rackers (at Cincinnati) Sept. 8, 2002 Jason Elam (Denver) (3x) Last: Dec. 1, 2002 Rian Lindell (Seattle) Dec. 30, 2001 Sebastian Janikowski (Oakland) Oct. 29, 2000 Kevin Butler (Chicago) Nov. 14, 1993 John Kasay (at Seattle) Nov. 10, 1991 Norm Johnson (at Seattle) Oct. 6, 1986 Raul Allegre at (Indianapolis) Nov. 4, 1984
68 65t 64t 63t 63 62 59t 55t 54t 52	- - - - - -	FUMBLE RETURNS  A.J. Duhe (Miami) Oct. 15, 1978 Tony Carter (Denver) Oct. 15, 2012 Tyvon Branch (at Oakland) Oct. 10, 2010 Joey Browner (at Minnesota) Sept. 2, 1984 Rob Ninkovich (New England) Oct. 24, 2010 Carlton Gray (at Seattle) Oct. 27, 1996 George Atkinson (at Oakland) Nov. 25, 1973 Robert Lyles (at Houston) Dec. 6, 1987 Mike Montgomery (Dallas) Nov. 5, 1972 Ray Abruzzese (New York Jets) Dec. 4, 1965	81 79 77 75 74 73 72		PUNTS  Dustin Colquitt (at Kansas City) Dec. 2, 2007  Drew Butler (at Pittsburgh) Dec. 9, 2012  Greg Montgomery (Houston) Sept. 19, 1993  Kevin Huber (Cincinnati) Dec. 1, 2013  Bob Grupp (at Kansas City) Nov. 4, 1979  Shane Lechler (Oakland) Sept. 28, 2003  Ryan Plackemeier (at Seattle) Dec. 24, 2006  Chris Gardocki (Indianapolis) Oct. 26, 1997  Bob Scarpitto (at Denver) Oct. 22, 1967  Jerrel Wilson (Kansas City) Sept. 29, 1963
104t 103t 101t 99t 98t 97t		KICKOFF RETURNS Ira Mathews (at Oakland) Oct. 25, 1979 Percy Harvin (vs. Minnesota) Sept. 11, 2011 Leon Washington (at Seattle) Sept. 26, 2010 Brian Mitchell (at Washington) Dec. 6, 1998 Leon Washington (at Seattle) Sept. 26, 2010 Byron Hanspard (Atlanta) Dec. 7, 1997 Will Blackwell (Pittsburgh) Dec. 24, 2000 Cassius Vaughn (at Denver) Jan. 2, 2011 Tim Brown at (L.A. Raiders) Sept. 4, 1988 Dante Hall (at Kansas City) Nov. 28, 2004			
94t 92t 86t 82t 82 81 80t 79t 78	- - - - - -	PUNT RETURNS  Dexter McCluster (at K.C.) Sept. 13, 2010 Rick Upchurch (at Denver) Oct. 3, 1976 Tamarick Vanover (at K.C.) Oct. 9, 1995 George Atkinson (at Oakland) Oct. 13, 1968 Ray Buchanan (at Indianapolis) Nov. 3, 1996 Dennis Northcutt (Cleveland) Nov. 5, 2006 Phillip Buchanon (Oakland) Dec. 28, 2003 Lemar Parrish (Cincinnati) Dec. 6, 1970 Roger Bird (at Oakland) Oct.29, 1967 Rick Upchurch (at Denver) Sept. 17, 1978			

## **OPPONENT TOP PERFORMANCES**

			<b>/</b> PP	OI'	IEMI TOP PERFORMANCE	.3		
		TEAM RUSHING YARDS (250+)		IN	DIVIDUAL RUSHING ATTEMPTS (35+)		IN	NDIVIDUAL PASSING YARDS (400+)
378	_	at Minnesota Nov. 4, 2007	36	_	Walter Payton (at Chicago) Oct. 25, 1981	462	_	Gus Frerotte (at Denver) Nov. 19, 2000
355	_	at San Francisco Dec. 20, 2014	35	_	Eric Dickerson (at Indianapolis) Nov. 8, 1987	457		Neil Lomax (St. Louis) Sept. 20, 1987
328	_	at Denver Nov. 28, 1975			( , , , , , , , , , , , , , , , , , , ,	453		Marc Bulger (at St. Louis) Nov. 10, 2002
294	_	Kansas City Dec. 18, 1966		т	EAM PASSING YARDS-GROSS (400+)	450		Donovan McNabb (Phi.) Nov. 15, 2009
277	_	at Seattle Nov. 22, 1987	465		at St. Louis Oct. 1, 2000	449		Matt Hasselbeck (Seattle) Dec. 29, 2002
211		Houston Sept. 23, 1962	462	_	at Denver Nov. 19, 2000	444		Tommy Kramer (Minnesota) Oct. 11, 1981
275	_	Cleveland Sept. 29, 1985	457	_	St. Louis Sept. 20, 1987	440		Carson Palmer (at Cincinnati) Nov. 12, 2006
273		·						
	_	at Detroit Oct. 22, 1978	453	-	at St. Louis Nov. 10, 2002	428		Michael Vick (at Philadelphia) Sept. 15, 2013
266	_	at Houston Sept. 18, 1960	450	_	vs. Philadelphia Nov. 15, 2009	424		Jeff Hostetler (at L.A. Raiders) Oct. 31, 1993
262	_	Kansas City Oct. 27, 1974	449	_	Seattle Dec. 29, 2002	423		Tom Brady (at New England) Sept. 18, 2011
256	_	New England Oct. 16, 1977	444	_	Minnesota Oct. 11, 1981	417		Carson Palmer (at Oakland) Jan. 1, 2012
255	_	at Pittsburgh Oct. 31, 1976	440	_	at Cincinnati Nov. 12, 2006	416		Ken Anderson (Cincinnati) Dec. 20, 1982
251	_	Oakland Dec. 5, 2010	428	_	at Philadelphia Sept. 15, 2013	411		Bill Kenney (Kansas City) Dec. 11, 1983
		New York Jets Sept. 4, 1983	424	_	at Los Angeles Raiders Oct. 31, 1993	404	_	Peyton Manning (Indianapolis) Sept. 26, 1999
		at Houston Sept. 28, 1975	423	_	at New England Sept. 18, 2011	402	_	Peyton Manning (at Ind.) Jan. 13, 2008
			417	_	at Oakland Jan. 1, 2012			
		TEAM RUSHING ATTEMPTS (50+)	416	_	Cincinnati Dec. 20, 1982		INE	DIVIDUAL PASSING ATTEMPTS (50+)
61	_	at Chicago Oct. 25, 1981	411	_	Kansas City Dec. 11, 1983	61		Neil Lomax (St. Louis) Sept. 20, 1987
60	_	at Denver Nov. 30, 1975	404	_	Indianapolis Sept. 26, 1999	58		Billy Volek (Tennessee) Oct. 3, 2004
59	_	at Oakland Sept. 18, 1977	402	_	at Indianapolis Jan. 13, 2008	50		Gus Frerotte (at Denver) Nov. 19, 2000
56		at Seattle Sept. 18, 1983			at Oakland Sept. 22, 1996	E 7		
30	_		400	_	at Odnidilu Sept. 22, 1330	57		Brian Sipe (at Cleveland) Sept. 7, 1981
		at Houston Sept. 28, 1975			TEAL DAGG COLUDI ETIONG (DE )	56		Peyton Manning (Indianapolis) Nov. 11, 2007
55	_	at Denver Oct. 17, 1971	, -		TEAM PASS COMPLETIONS (35+)			Ken Anderson (Cincinnati) Dec. 20, 1982
54	-	at Seattle Nov. 22, 1987	40	_	Cincinnati Dec. 20, 1982	55		Donovan McNabb (Phi.) Nov. 15, 2009
53	_	Kansas City Nov. 12, 1978	39	_	Tennessee Oct. 3, 2004			Joe Montana (Kansas City) Oct. 9, 1994
52	_	Oakland Dec. 5, 2010	37	_	Kansas City Oct. 9, 1994			George Blanda (Houston) Nov. 13, 1960
		at Pittsburgh Oct. 31, 1976	36	_	at Denver Sept. 14, 2008	54	_	Donovan McNabb (at Phi.), Oct. 23, 2005
51	_	Denver Nov. 27, 2011			Tampa Bay Dec. 12, 2004			Byron Leftwich (Jacksonville), Oct. 10, 2004
		New York Jets Sept. 4, 1983			Jacksonville Oct. 10, 2004			Tom Brady (at New England), Oct. 14, 2001
		New England Oct. 16, 1977			Seattle Dec. 29, 2002			Peyton Manning (Ind.) Sept. 26, 1999
		Oakland Oct. 5, 1975			at St. Louis Nov. 10, 2002			Neil O'Donnell (at Pittsburgh) Jan. 15, 1995
		Odkidilu Oct. 5, 1975				53		Trent Green (Kansas City) Jan. 2, 2005
		TOTAL NET VARRE (FOO.)			New England Sept. 29, 2002	53		
61.		TOTAL NET YARDS (500+)			at Denver Nov. 19, 2000			Matt Hasselbeck (Seattle) Dec. 29, 2002
614	_	at St. Louis Oct. 1, 2000 (163 R & 451 P)			at Denver Sept. 4, 1994			Tom Brady (New England) Sept. 29, 2002
591	_	Seattle Dec. 29, 2002 (163 R & 428 P)	35	_	Philadelphia Nov. 15, 2009	51		Andy Dalton (at Cincinnati) Jan. 5, 2014
553	_	at Oakland Sept. 22, 1996 (182 R & 371 P)			at Philadelphia Oct. 23, 2005			Joe Flacco (Baltimore) Nov. 25, 2012
545	_	Cincinnati Nov. 12, 2006 (128 R & 417 P)			at Oakland Oct. 20, 2002			Scott Brunner (at N.Y. Giants) Oct. 2, 1983
537	_	Kansas City Dec. 11. 1983 (131 R & 406 P)						Joe Namath (New York Jets) Sept. 28, 1969
536	_	at Denver Nov. 19, 2000 (93 R & 443 P)			TEAM PASSING ATTEMPTS (50+)	50	_	Trevor Siemian (Denver) Oct. 13, 2016
528	_	at Minnesota Nov. 4, 2007 (378 R & 150 P)	61	_	St. Louis Sept. 20, 1987			Blake Bortles (Jacksonville) Sept. 18, 2016
526	_	Minnesota Oct. 11, 1981 (93 R & 444 P)	58	_	Tennessee Oct. 3, 2004			Jay Cutler (at Denver) Sept. 14, 2008
524	_	at St. Louis Nov. 10, 2002 (71 R & 453 P)	50		at Denver Nov. 19, 2000			Brian Griese (Tampa Bay) Dec. 12, 2004
			E 7		at Oakland Sept. 22, 1996			
522	_	Denver Nov. 29, 1987 (175 R & 347 P)	57	_				John Elway (at Denver) Nov. 17, 1985
520	-	at Oakland Jan. 1, 2012 (103 R & 417 P)	F.C		at Cleveland Sept. 7, 1981		INIBINA	IDIIAL DECENUNG VADDS (170 VADDS )
512	_	at Seattle Oct. 6, 1986 (218 R & 294 P)	56	_	Philadelphia Nov. 15, 2009			IDUAL RECEIVING YARDS (170 YARDS+)
511	_	at Philadelphia Sept. 15, 2013 (89 R & 422 P)			Indianapolis Nov. 11, 2007	309		Stephone Paige (at Kansas City) Dec. 22, 1985
510	_	N.Y. Titans Nov. 24, 1968 (142 R & 368 P)			Cincinnati Dec. 20, 1982	260		Chad Johnson (at Cincinnati) Nov. 12, 2006
506	_	at Kansas City Oct. 14, 1984 (146 R & 360 P)	55	_	Kansas City Oct. 9, 1994	214	_	Charley Hennigan (at Houston) Dec. 3, 1961
505	_	at Denver Sept. 7, 1962 (121 R & 384 P)			Houston Sept. 24, 1961	197	_	Carlos Carson (Kansas City) Oct. 25, 1987
504	_	at New England Sept. 18, 2011 (94 R & 410 P)			Houston Nov. 13, 1960	196	_	Marvin Harrison (Indianapolis) Sept. 26, 1999
503	_	at Denver Jan. 3, 2016 (210 R & 293 P)	54	_	at Philadelphia Oct. 23, 2005	193		DeSean Jackson (at Philadelphia) Sept. 15, 2013
500	_	at Washington Nov. 3, 2013 (209 R & 291 P)			Jacksonville Oct. 10, 2004			Larry Brunson (at Kansas City) Nov. 10, 1974
		<u> </u>			at New England Oct. 14, 2001	187		Rod Smith (at Denver) Nov. 19, 2000
		NDIVIDUAL RUSHING YARDS (145+)			Indianapolis Sept. 26, 1999	178		Eddie Brown (Cincinnati) Sept. 16, 1990
296	_ '	Adrian Peterson (at Minnesota) Nov. 4, 2007			at Kansas City Nov. 24, 1996	1,0		Steve Watson (at Denver) Sept. 27, 1981
						176		, , ,
183	_	Hoyle Granger (Houston) Dec. 4, 1966			Kansas City Sept. 29, 1996	176		Brian Brennan (at Cleveland) Dec. 21, 1986
181	_	Priest Holmes (Kansas City) Nov. 4, 2001	F 3		at Pittsburgh Jan. 15, 1995	174		Julio Jones (at Atlanta) Oct. 23, 2016
178	-	Terrell Davis (Denver) Nov. 30, 1997	53	_	Kansas City Jan. 2, 2005			T.Y. Hilton (at Indianapolis) Sept. 25, 2016
176	-	Terrell Davis (at Denver) Nov. 19, 1995			Seattle Dec. 29, 2002			Art Monk (Washington) Sept. 21, 1986
169	-	Eric Dickerson (Indianapolis) Oct. 23, 1988			New England Sept. 29, 2002	173		Derrick Alexander (Kansas City) Nov. 22, 1998
		Curt Warner (Seattle) Sept. 15, 1985	51	_	at Cincinnati Jan. 5, 2014			Todd Christensen (L.A. Raiders) Nov. 20, 1986
165	_	Rashard Mendenhall (at Pit.) Oct. 4, 2009			Baltimore Nov. 25, 2012	172	_	Pierre Garcon (at Washington) Nov. 3, 2013
162	_	Priest Holmes (Kansas City) Nov. 30, 2003			at New York Giants Oct. 2, 1983	171	_	Terrell Owens (San Francisco) Nov. 17, 2002
161	_	Mike Garrett (Kansas City) Dec. 18, 1966			New York Jets Sept. 28, 1969			Jerry Rice (San Francisco) Nov. 27, 1988
159	_	Clinton Portis (Denver) Dec. 1, 2002	50	_	Denver Oct. 13, 2016			Lionel Taylor (Denver) Dec. 10, 1960
158	_	Frank Gore (at San Francisco) Dec. 20, 2014			Jacksonville Sept. 18, 2016	170		Eric Moulds (at Buffalo) Oct. 15, 2000 (OT)
157	_	Michael Bush (Oakland) Nov. 10, 2011			at Denver Sept. 14, 2008	_,,		
151	_	Colin Kaepernick (at San Francisco) Dec. 20, 2014			Tampa Bay Dec. 12, 2004			
146	_	Willie Parker (at Pittsburgh) Jan. 11, 2009			at Buffalo Oct. 15, 2000 (OT)			
		Woody Green (Kansas City) Oct. 27, 1974			at Denver Nov. 17, 1985			
					at Denver Sept. 7, 1962			

#### INDIVIDUAL TOUCHDOWNS-TOTAL (4+)

Harvey Williams (Oakland) Nov. 16, 1997 Daryl Turner (Seattle) Sept. 22, 1985 Marcus Allen (at L.A. Raiders) Sept. 24, 1984 Frank Jackson (Kansas City) Dec. 13, 1964

#### INDIVIDUAL RUSHING TOUCHDOWNS (3+)

3

5

3

Darrel Young (at Washington) Nov. 3, 2013 Adrian Peterson (at Minnesota) Nov. 4, 2007 Tatum Bell (Denver) Dec. 31, 2005 Bam Morris (Kansas City) Nov. 22, 1998 Gaston Green (at Denver) Sept. 22, 1991 Marcus Allen (at L.A. Raiders) Oct. 28, 1985 Marcus Allen (at L.A. Raiders) Sept. 24, 1984 Booker Russell (at Oakland) Oct. 25, 1979 Chuck Foreman (at Minnesota) Nov. 23, 1975 Charlie Evans (at N.Y. Giants) Nov. 7, 1971 George Blanda (at Houston) Sept. 18, 1960

#### **INDIVIDUAL TOUCHDOWN PASSES (4+)**

- 6 Steve Young (San Francisco) Jan. 29, 1995
  - Gus Frerotte (at Denver) Nov. 19, 2000 Elvis Grbac (at Kansas City) Sept. 17, 2000 Dave Kreig (Seattle) Sept 15, 1985 Marc Wilson (L.A. Raiders) Oct. 12, 1984
  - Derek Carr (at Oakland) Oct. 12, 2014 Peyton Manning (Denver) Nov. 10, 2013 Drew Brees (at New Orleans) Oct. 7, 2012 Aaron Rodgers (Green Bay) Nov. 6, 2011 Carson Palmer (at Cincinnati) Dec. 26, 2010 Jay Cutler (at Denver) Sept. 14, 2008 Brett Favre (Green Bay) Dec. 14, 2003 Jon Kitna (Cincinnati) Nov. 23, 2003 Daunte Culpepper (Minnesota) Nov. 9, 2003 Marc Bulger (at St. Louis) Nov. 10, 2002 Rich Gannon (at Oakland) Nov. 18, 2001 Kurt Warner (at St. Louis) Oct. 1, 2000 Jeff George (at Minnesota) Nov. 28, 1999 Rich Gannon (at Oakland) Nov. 14, 1999 John Elway (Denver) Nov. 29, 1998 John Elway (at Denver) Dec. 21, 1997 Drew Bledsoe (at New England) Aug. 31, 1997 34 Drew Bledsoe (New England) Dec. 1, 1996 John Elway (at Denver) Oct. 6, 1996 Dave Kreig (Seattle) Dec. 14, 1986 Mark Malone (at Pittsburgh) Nov. 24, 1984 Bill Kenney (Kansas City) Dec. 11, 1983 Tommy Kramer (Minnesota) Oct. 11, 1981 Craig Morton (at Denver) Sept. 27, 1981 Jim Zorn (at Seattle) Nov. 27, 1977 Joe Namath (New York Jets) Dec. 24, 1967 Daryle Lamonica (Oakland) Dec. 3, 1967 Len Dawson (Kansas City) Dec. 13, 1964

#### INDIVIDUAL TOUCHDOWN RECEPTIONS (3+)

George Blanda (at Houston) Dec. 3, 1961

- Jerry Rice (San Francisco) Jan. 29, 1995 Darryl Turner (Seattle) Sept. 22, 1985 Frank Jackson (Kansas City) Dec. 13, 1964
  - Emanuel Sanders (at Denver) Oct. 23, 2014 Demaryius Thomas (Denver) Nov. 10, 2013 Margues Colston (at New Orleans) Oct. 7, 2012 40:20 — Plaxico Burress (at New York Jets) Oct. 23, 2011 Chad Johnson (Cincinnati) Nov. 23, 2003 Shannon Sharpe (Denver) Nov. 16, 2003 Isaac Bruce (at St. Louis) Nov. 10, 2002 Jerry Rice (at Oakland) Nov. 18, 2001 Sylvester Morris (at K.C.) Sept. 17, 2000 Shannon Sharpe (at Denver) Oct. 6, 1996 John Stallworth (at Pit.) Nov. 24, 1984 Steve Largent (Seattle) Oct. 29, 1984 Todd Christensen (L.A. Raiders) Dec. 1, 1983 Gene Washington (at S.F.) Sept. 17, 1972 Don Maynard (N.Y. Jets) Dec. 24, 1967 Art Powell (at L.A. Raiders) Dec. 8, 1963 Charley Hennigan (at Houston) Dec. 3, 1961

#### **TEAM SACKS (7+)**

- 10 at Los Angeles Rams Oct. 4, 1970 Green Bay Sept. 24, 1978
  - at Washington Sept. 16, 1973 Kansas City Dec. 8, 1968
  - at Kansas City Dec. 28, 2014 at St. Louis Oct. 17, 2010 Kansas City Dec. 14, 1997 Carolina Sept. 14, 1997 at L.A. Raiders Oct. 18, 1987 at Oakland Raiders Oct. 12, 1980 Buffalo Nov. 20, 1960

#### **INDIVIDUAL SACKS (4+)**

4.5 Hugh Douglas (Philadelphia) Oct. 18, 1998 Justin Houston (at Kansas City) Dec. 28, 2014 Kamerion Wimbley (Oakland) Nov. 10, 2011 Derrick Thomas (at K.C.) Nov. 8. 1992 Al Baker (at Detroit) Oct. 22, 1978 Wilbur Young (Kansas City) Oct. 19, 1975 Ron Carpenter (Cincinnati) Sept. 30, 1973 Lionel Aldrige (Green Bay) Oct. 12, 1970

### **INDIVIDUAL INTERCEPTIONS (3+)**

- Kwamie Lassiter (at Arizona) Dec. 27, 1998 Joe Lavender (at Washington) Dec. 7, 1980 Vernon Perry (Houston) Dec. 29, 1979 Willie Buchanon (Green Bay) Sept. 24, 1978 Bobby Ply (at Dallas) Dec. 16, 1962
  - Darryl Williams (at Seattle) Sept. 21, 1997 Lloyd Burruss (at Kansas City) Oct. 19, 1986 Kenny Easley (Seattle) Oct. 29, 1984 Marc Murphy (Washington) Oct. 31, 1983 Steve Foley (at Denver) Sept. 27, 1981 Joe Lavender (at Washington) Dec. 7, 1980 David Grayson (Oakland) Oct. 26, 1969 David Grayson (at Oakland), Oct. 29, 1967 Ron Hall (Boston) Sept. 20, 1964 Carl Charon (at Buffalo) Oct. 13, 1962

## **TOTAL FIRST DOWNS (30+)**

- at Denver Sept. 14, 2008 Seattle Dec. 29, 2002 at Denver Nov. 19, 2000 at Seattle Nov. 22, 1987 Cincinnati Nov. 23, 2003
- 32 at Pittsburgh Oct. 4, 2009 at Cincinnati Sept. 22, 1985

33

31 Denver Nov. 29, 1987 at Indianapolis Dec. 26, 2004 at New England Oct. 14, 2001 at Denver Sept. 4, 1994

#### **TIME OF POSSESSION (40:00)**

48:50 at Chicago Oct. 25, 1981 (OT)

Seattle Sept. 15, 1985

- 44:11 at Denver Nov. 16, 2003 41:52 at Dallas Oct. 26, 1980
- 41:48 -L.A. Raiders Nov. 21, 1993 41:35 at Seattle Nov. 22, 1987
- 41:19 Denver Nov. 29, 1987
- at Pittsburgh Oct. 4, 2009 40:03 at Washington Nov. 3, 2013
- 40:02 Kansas City Nov. 12, 1978 (OT)