

## JLAR SEASON WEE 4 NEW ENGLAND PATRIOTS VS. BALTIMORE RAVENS



Media Workroom Opens

Media Workroom Opens

Media Availability at Practice

Tom Brady Media Availability

Bill Belichick Press Conference Player Availability (Open Locker Room) Devin McCourty Media Availability

Player Availability (Open Locker Room)

Media Availability at Practice Ravens Player TBD Conference Call John Harbaugh Conference Call

#### WEDNESDAY, DECEMBER 7 8:15 a.m. Media Check-In at Blue Gate and

9:00-9:15 a.m. 12:00 p.m.-12:45 p.m.

Approx. 1:05 p.m.

# THURSDAY, DECEMBER 8 10: 45 a.m. Media Check-In at Blue Gate and

11:45 a.m.-12:30 p.m. TRD Approx. 12:45 p.m. 12:30 p.m. 12:50 p.m.

FRIDAY, DECEMBER 9 8:30 a.m.

9:15 a.m.-9:30 am. Approx. 11:35 a.m. Approx. 1:30 p.m.

Media Check-In at Blue Gate and Media Workroom Opens Bill Belichick Press Conference Media Availability at Practice Player Availability (Open Locker Room)

## SATURDAY, DECEMBER 10 10:45 a.m. Med

Media Check-In at Blue Gate and Media Workroom Opens Approx. 11:35 a.m. Media Availability at Practice Player Availability (Open Locker Room Approx. 1:15 p.m.

SUNDAY, DECEMBER 11 No Media Availability

## MONDAY, DECEMBER 12 8:30 p.m. Patriots vs. Baltimore Ravens

## **2016 PATRIOTS SCHEDULE**

REGULAR SEASON	(10-2)		
Sun., Sept. 11	at Arizona	23-21	W
Sun., Sept. 18	Miami	31-24	w
Thu., Sept. 22	Houston	n <b>27-0</b>	w
Sun., Oct. 2	Buffalo	0-16	L
Sun., Oct. 9	at Clevelar	nd 33-16	W
Sun., Oct. 16	Cincinna	ati 35-17	w
Sun., Oct. 23	at Pittsbu	rgh 27-16	w
Sun., Oct. 30	at Buffalo	41-25	W
Sun., Nov. 6	BYE WE	EK	
Sun., Nov. 13	Seattle	24-31	L
Sun., Nov. 20	at San Fra	ncisco 30-17	w
Sun., Nov. 27	at N.Y. Jet	s 22-17	w
Sun., Dec. 4	Los Ang	jeles 26-10	W
Mon., Dec. 12	Baltimo	re 8:30 p.m.	ESPN
Sun., Dec. 18	at Denver	4:25 p.m.	CBS*
Sat., Dec 24	N.Y. Jet	s 1:00 p.m.	CBS
Sun., Jan. 1	at Miami	1:00 p.m.	CBS*

\*Game time and network subject to possible flexible scheduling adjustment

## 2016 AFC EAST STANDINGS

TEAM	W	L	Т	PCT.	PF	PA
NEW ENGLAND	10	2	0	.833	319	207
Miami Dolphins	7	5	0	.583	255	278
Buffalo Bills	6	6	0	.500	305	274
New York Jets	3	9	0	.250	206	307

## GAME SUMMARY

#### NEW ENGLAND PATRIOTS (10-2) vs. BALTIMORE RAVENS (7-5) Monday, Dec. 12, 2016 • Gillette Stadium (66,829) • 8:30 p.m. ET

The New England Patriots improved to a 10-2 record after a 26-10 win against the Los Angeles Rams last week. The Patriots secured 10 wins for the 14th straight season (2003-2016), second only to the 16 straight 10-win seasons by San Francisco (1983-1998).

This week, New England will host the Baltimore Ravens in a Monday Night Football game at Gillette Stadium. The Patriots are 7-1 all-time against Baltimore in the regular season, including 4-0 in home games. The two teams have played in four postseason contests since 2010, including two AFC Championship Games. The teams are 2-2 in the postseason games. This week's game will feature the Patriots sixth-ranked offense against the Ravens' top ranked defense

## **BROADCAST INFORMATION**

TELEVISION: This week's game will be broadcast by ESPN and can be seen locally on WCVB-TV Channel 5 in Boston. Sean McDonough will handle play-by-play duties with Jon Gruden as the color analyst. Lisa Salters will work the sidelines. The game will be produced by Jay Rothman and directed by Chip Dean.

NATIONAL RADIO: This week's game will be broadcast to a national audience on Westwood One. Kevin Harlan and Boomer Esiason will call the game. Ross Tucker will work the sidelines. LOCAL RADIO: 98.5 FM, The Sports Hub, is the flagship station for the Patriots Radio Network. Play-by-play broadcaster Bob Socci will call the action along with former Patriots guarterback Scott Zolak, who will provide color analysis. Produced by Marc Cappello.

#### PATS CAN CLINCH PLAYOFF BERT

The New England Patriots have qualified for the playoffs 23 times in their 56-year history. Seventeen of those playoff berths have come in the 22 seasons since Robert Kraft purchased the team in 1994, a dramatic contrast to the six total playoff berths the team earned in its first 34 years of existence. The Patriots have won 18 division crowns, including 13 in the last 15 seasons, and have qualified as a Wild Card team four times (1976, 1985, 1994 and 1998). The Patriots also qualified for the playoffs in 1982 during the strike season.

The Patriots can clinch another AFC East Division title with a win plus a loss or tie by Miami or with a tie and a Miami loss. If New England clinches the division, they can also clinch a first-round bye with a Pittsburgh loss or tie.

PLAYOFF SEASONS SINCE 1	994
New England Patriots	17
Green Bay Packers	17
Indianapolis Colts	16
Pittsburgh Steelers	14
Philadelphia Eagles	12
Denver Broncos	12

## WEEK 14 HIGHLIGHTS

PAGE 22: The New England Patriots and Baltimore Ravens square off on Monday Night Football for the first time since 2007.

PAGE 26: The Patriots are on pace to break their own NFL

- interception record.
- PAGE 30: Bill Belichick can pass Don Shula for most 11-win seasons by an NFL head coach.
- PAGE 54: LeGarrette Blount is on the cusp of his second career 1,000-yard season and the team rushing TD record.

## MEDIA CONTACTS

#### PATRIOTS MEDIA RELATIONS OFFICE: 508-384-4203

Stacey James, Vice President of Media Relations, staceyj@patriots.com, 508-326-6868 Aaron Salkin, Director of Media Relations, aarons@patriots.com, 508-326-6870 Michael Jurovaty, Asst. Director of Media Relations, mjurovaty@patriots.com, 508-326-6187 Cecily Faenza, Social Media Manager, cecilyf@patriots.com, 774-254-7917 Mark Robbins, Media Relations Coordinator, markr@patriots.com, 508-431-7175

GILLETTE STADIUM • ONE PATRIOT PLACE • FOXBOROUGH, MA 02035 TEL: 508-384-9105 • FAX: 508-543-9053 PATRIOTS.COM • HTTP://MEDIA.PATRIOTS.COM





# **2016 OFFENSIVE STATISTICS**

WON 10, LOST 2					* RUSHING	No. Yo	ls Avg	Long T
09/11 W 23-21	at Arizo	na	F	4 864	Blount	230 95		44 1
09/18 W 31-24	Miami	/11G			J. White	31 12		16
09/22 W 27- 0	Houston				Brissett	16 8		27t
10/02 L 0-16	Buffalo			56,829		16 7		15
10/02 L 0-10 10/09 W 33-13	at Cleve	land		57,431			0 2.4	15
10/16 W 35-17	Cincinna				Edelman	11 5		9
10/23 W 27-16	at Pitts	2			Foster	7 2		
10/30 W 41-25	at Buffa	ιLO			Bennett	2 1		6
11/13 L 24-31	Seattle				Garoppolo		8 1.1	10
11/20 W 30-17	at San F	Francisco	7	0,178	Slater	1	5 5.0	5
11/27 W 22-17	at New Y	/ork Jets	7	8,160	Bolden	1	4 4.0	4
12/04 W 26-10	Los Ange	eles	6	6,829	Hogan	1	2 2.0	2
12/12	Baltimor	îe.			TEAM	348 140	7 4.0	44 1
12/18	at Denve				OPPONENTS	285 113	1 4.0	45
12/24	New York				* RECEIVING	No. Yd		Long T
01/01	at Miami				Edelman	72 71		33
01/01			0.000			47 39		
	N.E		Opp.		J. White			
TOTAL FIRST DOWN	15	268	23		Bennett	44 54		58
Rushing		83		54	Hogan	27 48		63
Passing		155	14		R. Gronkowski	25 54		53t
Penalty		30	2	20	Mitchell	24 31	7 13.2	56t
3rd Down: Made	e/Att 73	3/164	60/15	5	Amendola	23 24	3 10.6	32
3rd Down Pct.		44.5	3	8.7	Lewis	11 7	1 6.5	16
4th Down: Made	e/Att	7/10	5/1		Blount		1 5.2	16
4th Down Pct.		70.0		35.7	Bolden	2 1		13
POSSESSION AVG.	3	30:53	29:0		Develin		5 5.0	5
TOTAL NET YARDS		4650	404		Garoppolo	_	3 3.0	3
		387.5		37.3			2 2.0	2
Avg. Per Game					Foster			
Total Plays		785	75		TEAM	284 336		63 2
Avg. Per Play		5.9		5.3	OPPONENTS	274 308		66 1
NET YARDS RUSHIN	1G	1407	113	31	* INTERCEPTIONS	No. Yds	Avg	Long T
Avg. Per Game		117.3	9	94.3	Collins TM	2 31	15.5	18
Total Rushes		348	28	5	Butler	2 7	3.5	7
NET YARDS PASSIN	IG	3243	291		Chung	1 4		4
Avg. Per Game		270.3		3.0	Harmon	1 0		0
Sacked/Yards I	t 20	)/123	26/17			1 0		0
					-			
Gross Yards		3366	308		Van Noy TM	1 0		0
Att./Completic			446/27		TEAM	7 42		18
Completion Pct		68.1	6	51.4	OPPONENTS	1 2		2
Had Intercepte	ed	1		7	* PUNTING	No. Yds Avg	Net TB	In Lg
PUNTS/AVERAGE	5	52/43.8	58/4	5.5	Allen	52 2278 43.8	40.8 3	17 57
NET PUNTING AVG.	. 5	52/40.8	58/4	0.2	TEAM	52 2278 43.8	40.8 3	17 57
PENALTIES/YARDS		1/657	85/68		OPPONENTS			16 76
FUMBLES/BALL LOS		21/7	20/		* PUNT RETURNS			Long T
	) 1			3				
TOUCHDOWNS		37	2		Amendola		21 6.7	
Rushing		14		6	Edelman		02 11.3	
Passing		23	1	.7	C. Jones		42 4.7	
Returns		0		0	TEAM	36 12 2	65 7.4	30
* SCORE BY PERIC		Q2 Q3	Q4 C	DT PTS	OPPONENTS	20 16	96 4.8	3 18
	DDS Q1			0 319			JO 4.0	
TEAM	<b>DDS Q1</b> 94	75 82	68		* KICKOFF RETURNS	No. Yds		Long T
			68 71	0 207	* KICKOFF RETURNS C. Jones	No. Yds 8 180	Avg I	Long T 43
TEAM OPPONENTS	94 29	75 82 67 40	71	0 207	C. Jones	8 180	<b>Avg I</b> 22.5	43
TEAM OPPONENTS * SCORING 1	94 29 <b>[D-Ru-Pa-R</b>	75 82 67 40 Rt K-PAT	71 <b>FG</b>	0 207 <b>S PTS</b>	C. Jones Amendola	8 180 5 129	<b>Avg I</b> 22.5 25.8	43 73
TEAM OPPONENTS * <b>SCORING 1</b> Gostkowski	94 29 <b>ID-Ru-Pa-R</b> 0 0 0	75 82 67 40 Rt K-PAT 0 33/36	71 <b>FG</b>	0 207 <b>S PTS</b> 0 93	C. Jones Amendola Develin	8 180 5 129 2 20	Avg I 22.5 25.8 10.0	43 73 14
TEAM OPPONENTS * SCORING 1 Gostkowski Blount 1	94 29 <b>D-Ru-Pa-R</b> 0 0 0 13 13 0	75 82 67 40 Rt K-PAT 0 33/36 0	71 <b>FG</b>	0 207 <b>S PTS</b> 0 93 0 78	C. Jones Amendola Develin Edelman	8 180 5 129 2 20 2 25	Avg I 22.5 25.8 10.0 12.5	43 73 14 16
TEAM OPPONENTS <b>* SCORING 7</b> Gostkowski Blount 1 Amendola	94 29 <b>ID-Ru-Pa-R</b> 0 0 0 13 13 0 4 0 4	75 82 67 40 Rt K-PAT 0 33/36 0 0	71 <b>FG</b>	0 207 <b>S PTS</b> 0 93 0 78 0 24	C. Jones Amendola Develin Edelman McCourty	8 180 5 129 2 20 2 25 2 9	Avg I 22.5 25.8 10.0 12.5 4.5	43 73 14 16 9
TEAM OPPONENTS * SCORING 7 Gostkowski Blount 1 Amendola Bennett	94 29 <b>TD-Ru-Pa-R</b> 0 0 0 13 13 0 4 0 4 4 0 4	75 82 67 40 <b>Rt K-PAT</b> 0 33/36 0 0 0	71 <b>FG</b>	0 207 <b>5 PTS</b> 0 93 0 78 0 24 0 24	C. Jones Amendola Develin Edelman McCourty Slater	8 180 5 129 2 20 2 25 2 9 2 33	Avg I 22.5 25.8 10.0 12.5 4.5 16.5	43 73 14 16 9 18
TEAM OPPONENTS * SCORING 7 Gostkowski Blount 1 Amendola Bennett J. White	94 29 <b>ID-Ru-Pa-R</b> 0 0 0 13 13 0 4 0 4 4 0 4 4 0 4	75 82 67 40 <b>Rt K-PAT</b> 0 33/36 0 0 0	71 <b>FG</b>	0 207 <b>S PTS</b> 0 93 0 78 0 24 0 24 0 24	C. Jones Amendola Develin Edelman McCourty Slater Foster	8 180 5 129 2 20 2 25 2 9 2 33 1 30	Avg I           22.5           25.8           10.0           12.5           4.5           16.5           30.0	43 73 14 16 9 18 30
TEAM OPPONENTS * SCORING 7 Gostkowski Blount 1 Amendola Bennett J. White	94 29 <b>ID-Ru-Pa-R</b> 0 0 0 13 13 0 4 0 4 4 0 4 4 0 4	75 82 67 40 <b>Rt K-PAT</b> 0 33/36 0 0 0	71 <b>FG</b>	0 207 <b>S PTS</b> 0 93 0 78 0 24 0 24 0 24 0 24 0 18	C. Jones Amendola Develin Edelman McCourty Slater Foster J. White	8 180 5 129 2 20 2 25 2 9 2 33	Avg I 22.5 25.8 10.0 12.5 4.5 16.5 30.0	43 73 14 16 9 18
TEAM OPPONENTS * SCORING 1 Gostkowski Blount 1 Amendola Bennett J. White R. Gronkowski	94 29 <b>ID-Ru-Pa-R</b> 0 0 0 13 13 0 4 0 4 4 0 4 4 0 4 3 0 3	75 82 67 40 <b>Rt K-PAT</b> 0 33/36 0 0 0	71 <b>FG</b>	0 207 <b>S PTS</b> 0 93 0 78 0 24 0 24 0 24 0 24 0 18	C. Jones Amendola Develin Edelman McCourty Slater Foster	8 180 5 129 2 20 2 25 2 9 2 33 1 30	Avg I           22.5           25.8           10.0           12.5           4.5           16.5           30.0           10.0	43 73 14 16 9 18 30
TEAM OPPONENTS * SCORING 7 Gostkowski Blount 1 Amendola Bennett J. White R. Gronkowski Hogan	94 29 <b>ID-Ru-Pa-R</b> 0 0 0 13 13 0 4 0 4 4 0 4 4 0 4 3 0 3 3 0 3	75 82 67 40 <b>Rt K-PAT</b> 0 33/36 0 0 0 0 0	71 <b>FG</b>	0 207 <b>S PTS</b> 0 93 0 78 0 24 0 24 0 24 0 24 0 18 0 18	C. Jones Amendola Develin Edelman McCourty Slater Foster J. White	8 180 5 129 2 20 2 25 2 9 2 33 1 30 1 10	Avg I           22.5           25.8           10.0           12.5           4.5           16.5           30.0           10.0           19.0	43 73 14 16 9 18 30 10
TEAM OPPONENTS <b>* SCORING 1</b> Gostkowski Blount 1 Amendola Bennett J. White R. Gronkowski Hogan Mitchell	94 29 <b>D-Ru-Pa-R</b> 0 0 0 13 13 0 4 0 4 4 0 4 4 0 4 3 0 3 3 0 3 3 0 3	75 82 67 40 <b>Rt K-PAT</b> 0 33/36 0 0 0 0 0 0 0 0 0 0 0	71 <b>FG</b>	0 207 <b>S PTS</b> 0 93 0 78 0 24 0 24 0 24 0 24 0 18 0 18 0 18	C. Jones Amendola Develin Edelman McCourty Slater Foster J. White TEAM OPPONENTS	8 180 5 129 2 20 2 25 2 9 2 33 1 30 1 10 23 436 30 582	Avg I           22.5           25.8           10.0           12.5           4.5           30.0           10.0           19.0           19.4	43 73 14 16 9 18 30 10 73 35
TEAM OPPONENTS * SCORING 7 Gostkowski Blount 1 Amendola Bennett J. White R. Gronkowski Hogan Mitchell Edelman	94 29 <b>D-Ru-Pa-R</b> 0 0 0 13 13 0 4 0 4 4 0 4 3 0 3 3 0 3 3 0 3 2 0 2	75 82 67 40 <b>Rt K-PAT</b> 0 33/36 0 0 0 0 0 0 0 0 0 0 0 0 0	71 <b>FG</b>	0 207 <b>S PTS</b> 0 93 0 78 0 24 0 24 0 24 0 24 0 18 0 18 0 18 0 12	C. Jones Amendola Develin Edelman McCourty Slater Foster J. White TEAM OPPONENTS * FIELD GOALS	8 180 5 129 2 20 2 25 2 9 2 33 1 30 1 10 23 436 30 582 1-19 20-29	Avg I 22.5 25.8 10.0 12.5 4.5 16.5 30.0 10.0 19.0 19.4 <b>30-39</b> 40	43 73 14 16 9 18 30 10 73 35 <b>0-49 50</b>
TEAM OPPONENTS * SCORING 1 Gostkowski Blount 1 Amendola Bennett J. White R. Gronkowski Hogan Mitchell Edelman Brissett	94 $29$ <b>TD-Ru-Pa-R</b> $0$ $0$ $13$ $13$ $0$ $4$ $0$ $4$ $0$ $4$ $4$ $0$ $4$ $3$ $0$ $3$ $3$ $0$ $3$ $3$ $0$ $3$ $2$ $0$ $2$ $1$ $1$ $0$	75 82 67 40 <b>Rt K-PAT</b> 0 33/36 0 0 0 0 0 0 0 0 0 0 0 0 0 0 0 0	71 <b>FG</b>	0 207 <b>S PTS</b> 0 93 0 78 0 24 0 24 0 24 0 24 0 18 0 18 0 18 0 12 0 6	C. Jones Amendola Develin Edelman McCourty Slater Foster J. White TEAM OPPONENTS * FIELD GOALS Gostkowski	8 180 5 129 2 20 2 25 2 9 2 33 1 30 1 10 23 436 30 582 <b>1-19 20-29</b> 0/ 0 5/ 5	Avg         I           22.5         25.8           25.8         10.0           12.5         4.5           16.5         30.0           10.0         19.0           19.4         30-39         40           7/9         6	43 73 14 16 9 18 30 10 73 35 <b>0-49</b> 50 7 2/
TEAM OPPONENTS * SCORING 7 Gostkowski Blount 1 Amendola Bennett J. White R. Gronkowski Hogan Mitchell Edelman Brissett Hightower	94 29 <b>D-Ru-Pa-R</b> 3 13 0 4 0 4 4 0 4 4 0 4 3 0 3 3 0 3 3 0 3 2 0 2 1 1 0 0 0 0	75 82 67 40 <b>Rt K-PAT</b> 0 33/36 0 0 0 0 0 0 0 0 0 0 0 0 0 0 0 0 0 0 0	71 FG 20/24	0 207 <b>S PTS</b> 0 93 0 78 0 24 0 24 0 24 0 24 0 18 0 18 0 18 0 12 0 6 1 22	C. Jones Amendola Develin Edelman McCourty Slater Foster J. White TEAM OPPONENTS * FIELD GOALS Gostkowski TEAM	8 180 5 129 2 20 2 25 2 9 2 33 1 30 1 10 23 436 30 582 <b>1-19 20-29</b> 0/ 0 5/ 5	Avg I           22.5           25.8           10.0           12.5           4.5           16.5           30.0           19.0           19.4           30-39 40           7/9           7/9	43 73 14 16 9 18 30 10 73 35 <b>0-49 50</b> 5/ 7 2/
TEAM OPPONENTS * SCORING 7 Gostkowski Blount 1 Amendola Bennett J. White R. Gronkowski Hogan Mitchell Edelman Brissett Hightower TEAM 3	94 29 <b>D-Ru-Pa-R</b> 0 0 0 13 13 0 4 0 4 4 0 4 4 0 4 3 0 3 3 0 3 3 0 3 2 0 2 1 1 0 0 0 0 37 14 23	75 82 67 40 <b>Rt K-PAT</b> 0 33/36 0 0 0 0 0 0 0 0 0 0 0 0 0	71 FG 20/24 20/24	0 207 <b>S PTS</b> 0 93 0 78 0 24 0 24 0 24 0 24 0 18 0 18 0 18 0 12 0 6 1 2 2 319	C. Jones Amendola Develin Edelman McCourty Slater Foster J. White TEAM OPPONENTS <b>* FIELD GOALS</b> Gostkowski TEAM OPPONENTS	8 180 5 129 2 20 2 25 2 9 2 33 1 30 1 10 23 436 30 582 <b>1-19 20-29</b> 0/ 0 5/ 5 0/ 0 5/ 5	Avg I           22.5           25.8           10.0           12.5           4.5           16.5           30.0           19.0           19.4           30-39           7/9           4/4	43 73 14 16 9 18 30 10 73 35 <b>0-49 50</b> 6/ 7 2/ 5/ 7 2/ 5/10 1/
TEAM OPPONENTS * SCORING 7 Gostkowski Blount 1 Amendola Bennett J. White R. Gronkowski Hogan Mitchell Edelman Brissett Hightower TEAM 3	94 29 <b>D-Ru-Pa-R</b> 0 0 0 13 13 0 4 0 4 4 0 4 4 0 4 3 0 3 3 0 3 3 0 3 2 0 2 1 1 0 0 0 0 37 14 23	75 82 67 40 <b>Rt K-PAT</b> 0 33/36 0 0 0 0 0 0 0 0 0 0 0 0 0	71 FG 20/24 20/24	0 207 <b>S PTS</b> 0 93 0 78 0 24 0 24 0 24 0 24 0 18 0 18 0 18 0 12 0 6 1 2 2 319	C. Jones Amendola Develin Edelman McCourty Slater Foster J. White TEAM OPPONENTS * FIELD GOALS Gostkowski TEAM	8 180 5 129 2 20 2 25 2 9 2 33 1 30 1 10 23 436 30 582 <b>1-19 20-29</b> 0/ 0 5/ 5 0/ 0 5/ 5	Avg I           22.5           25.8           10.0           12.5           4.5           16.5           30.0           19.0           19.4           30-39           7/9           4/4	43 73 14 16 9 18 30 10 73 35 <b>0-49 50</b> 6/ 7 2/ 5/ 7 2/ 5/10 1/
TEAM OPPONENTS * SCORING 7 Gostkowski Blount 1 Amendola Bennett J. White R. Gronkowski Hogan Mitchell Edelman Brissett Hightower TEAM 3	$\begin{array}{r} 94\\ 29\\ \hline \textbf{TD-Ru-Pa-R}\\ 0 & 0 & 0\\ 13 & 13 & 0\\ 4 & 0 & 4\\ 4 & 0 & 4\\ 4 & 0 & 4\\ 3 & 0 & 3\\ 3 & 0 & 3\\ 3 & 0 & 3\\ 2 & 0 & 2\\ 1 & 1 & 0\\ 0 & 0 & 0\\ 37 & 14 & 23\\ 23 & 6 & 17\\ \end{array}$	75 82 67 40 <b>xt x-pat</b> 0 33/36 0 0 0 0 0 0 0 0 0 0 0 0 0 0 0 0 0 0 0	71 FG 20/24 20/24	0 207 <b>S PTS</b> 0 93 0 78 0 24 0 24 0 24 0 24 0 18 0 18 0 18 0 12 0 6 1 2 2 319	C. Jones Amendola Develin Edelman McCourty Slater Foster J. White TEAM OPPONENTS <b>* FIELD GOALS</b> Gostkowski TEAM OPPONENTS	8 180 5 129 2 20 2 25 2 9 2 33 1 30 1 10 23 436 30 582 <b>1-19 20-29</b> 0/ 0 5/ 5 0/ 0 5/ 5 0/ 0 5/ 5 3G,32G) (34G,39	Avg I           22.5           25.8           10.0           12.5           4.5           16.5           30.0           10.0           19.0           19.0           19.4           30-39 40           7/9           4/4           N) (24G,2	43 73 14 16 9 18 30 10 73 35 <b>0-49 50</b> 5/7 2/ 5/7 2/ 5/10 1/ 25G) (483
TEAM OPPONENTS * SCORING 1 Gostkowski Blount 1 Amendola Bennett J. White R. Gronkowski Hogan Mitchell Edelman Brissett Hightower TEAM 3 OPPONENTS 2 2-Pt Conv: TM 0-	94 29 <b>D-Ru-Pa-R</b> 3 13 0 4 0 4 4 0 4 3 0 3 3 0 3 3 0 3 3 0 3 2 0 2 1 1 0 0 0 0 37 14 23 23 6 17 -1, OPP 1-	75 82 67 40 <b>Rt K-PAT</b> 0 33/36 0 0 0 0 0 0 0 0 0 0 0 0 0 0 0 0 0 0 0	71 FG 20/24 20/24 20/24 16/22	0 207 <b>S PTS</b> 0 93 0 78 0 24 0 24 0 24 0 24 0 18 0 18 0 18 0 12 0 6 1 2 2 319	C. Jones Amendola Develin Edelman McCourty Slater Foster J. White TEAM OPPONENTS * FIELD GOALS Gostkowski TEAM OPPONENTS Gostkowski: (47G,5 (50N,31G) (46G,31G)	8 180 5 129 2 20 2 25 2 9 2 33 1 30 1 10 23 436 30 582 <b>1-19 20-29</b> 0/ 0 5/ 5 0/ 0 5/ 5 0/ 0 5/ 5 3G,32G) (34G,39 () (51G,32G) (30	Avg I           22.5           25.8           10.0           12.5           4.5           16.5           30.0           10.0           19.0           19.0           19.4           30-39 40           7/9 6           4/4 6           N) (24G,2	43 73 14 16 9 18 30 10 73 35 <b>0-49 50</b> 5/7 2/ 5/7 2/ 5/10 1/ 25G) (483
TEAM OPPONENTS * SCORING 7 Gostkowski Blount 1 Amendola Bennett J. White R. Gronkowski Hogan Mitchell Edelman Brissett Hightower TEAM 3 OPPONENTS 2 2-Pt Conv: TM 0- SACKS: Flowers 4	94 29 <b>D-Ru-Pa-R</b> 0 0 0 4 0 4 4 0 4 4 0 4 3 0 3 3 0 3 3 0 3 2 0 2 1 1 0 0 0 0 37 14 23 23 6 17 -1, OPP 1- 4, Sheard	75 82 67 40 <b>Rt K-PAT</b> 0 33/36 0 0 0 0 0 0 0 0 0 0 0 0 0 0 0 0 0 0 0	71 FG 20/24 20/24 20/24 16/22 g 3,	0 207 <b>S PTS</b> 0 93 0 78 0 24 0 24 0 24 0 18 0 18 0 18 0 12 0 6 1 2 2 319 0 207	C. Jones Amendola Develin Edelman McCourty Slater Foster J. White TEAM OPPONENTS Gostkowski TEAM OPPONENTS Gostkowski: (47G,5 (50N,31G) (46G,31G) 29G,41G) (28G,48G,4	8 180 5 129 2 20 2 25 2 9 2 33 1 30 1 10 23 436 30 582 <b>1-19 20-29</b> 0/ 0 5/ 5 0/ 0 5/ 5 0/ 0 5/ 5 3G,32G) (34G,39 () (51G,32G) (30	Avg I           22.5           25.8           10.0           12.5           4.5           16.5           30.0           19.0           19.4           30-39 40           7/9           4/4           6           10.24G,2           G) (38G) (	43 73 14 16 9 18 30 10 73 35 <b>50-49 50</b> 6/ 7 2/ 5/ 7 2
TEAM OPPONENTS * SCORING 7 Gostkowski Blount 1 Amendola Bennett J. White R. Gronkowski Hogan Mitchell Edelman Brissett Hightower TEAM 3 OPPONENTS 2 2-Pt Conv: TM 0- SACKS: Flowers 4 Ninkovich 3, Hig	94 29 <b>ID-Ru-Pa-R</b> 0 0 0 3 13 0 4 0 4 4 0 4 4 0 4 3 0 3 3 0 3 3 0 3 2 0 2 1 1 0 0 0 0 37 14 23 23 6 17 -1, OPP 1-4, Sheard ghtower 2.	75 82 67 40 <b>Rt K-PAT</b> 0 33/36 0 0 0 0 0 0 0 0 0 0 0 0 0 0 0 33/36 0 0 0 0 3.5, Lon. 5, M. Br	71 FG 20/24 20/24 16/22 g 3, own 2,	0 207 <b>s PTS</b> 0 93 0 78 0 24 0 24 0 18 0 18 0 18 0 18 0 12 0 6 1 2 2 319 0 207	C. Jones Amendola Develin Edelman McCourty Slater Foster J. White TEAM OPPONENTS <b>* FIELD GOALS</b> Gostkowski TEAM OPPONENTS Gostkowski: (47G,5 (50N,31G) (46G,31G) 29G,41G) (28G,48G,4 OPP: (47N) (27G) () (	8 180 5 129 2 20 2 25 2 9 2 33 1 30 1 10 23 436 30 582 <b>1-19 20-29</b> 0/ 0 5/ 5 0/ 0 5/ 5 0/ 0 5/ 5 3G, 32G) (34G, 39 () (51G, 32G) (30 5G, 45G) 34G, 43G, 47N, 44	Avg I           22.5           25.8           10.0           12.5           4.5           16.5           30.0           19.0           19.4           30-39 40           7/9 6           4/4 6           N) (24G,2           G) (38G) (           G) () (256	43 73 14 16 9 18 30 10 73 35 <b>0-49 50</b> 5/ 7 2/ 5/ 7 2/ 5/ 7 2/ 5/ 7 2/ 5/ 7 3 2/ 5/ 7 2/ 5/ 7/
TEAM OPPONENTS * SCORING 1 Gostkowski Blount 1 Amendola Bennett J. White R. Gronkowski Hogan Mitchell Edelman Brissett Hightower TEAM 3 OPPONENTS 2 2-Pt Conv: TM 0- SACKS: Flowers 4 Ninkovich 3, Hig Branch 1, Butler	94 29 <b>D-Ru-Pa-R</b> 0 0 0 13 13 0 4 0 4 4 0 4 3 0 3 3 0 3 3 0 3 3 0 3 2 0 2 1 1 0 0 0 0 37 14 23 23 6 17 -1, OPP 1- 4, Sheard phtower 2. c 1, Chung	75 82 67 40 <b>31</b> 40 <b>31</b> 40 <b>32</b> 40 <b>31</b> 40 <b>31</b> 40 <b>31</b> 50 <b>40</b> 40 <b>40</b> 40 <b>4</b>	71 FG 20/24 20/24 16/22 g 3, own 2,	0 207 <b>s PTS</b> 0 93 0 78 0 24 0 24 0 18 0 18 0 18 0 18 0 12 0 6 1 2 2 319 0 207	C. Jones Amendola Develin Edelman McCourty Slater Foster J. White TEAM OPPONENTS <b>* FIELD GOALS</b> Gostkowski TEAM OPPONENTS Gostkowski: (47G,5 (50N,31G) (46G,31G) 29G,41G) (28G,48G,4 OPF: (47N) (27G) () ( 32G,46G,44G,54N) (2	8 180 5 129 2 20 2 25 2 9 2 33 1 30 1 10 23 436 30 582 <b>1-19 20-29</b> 0/ 0 5/ 5 0/ 0 5/ 5 0/ 0 5/ 5 3G, 32G) (34G, 39 () (51G, 32G) (30 5G, 45G) 34G, 43G, 47N, 44	Avg I           22.5           25.8           10.0           12.5           4.5           16.5           30.0           19.0           19.4           30-39 40           7/9 6           4/4 6           N) (24G,2           G) (38G) (           G) () (256	43 73 14 16 9 18 30 10 73 35 <b>0-49 50</b> 5/ 7 2/ 5/ 7 2/ 5/ 7 2/ 5/ 7 2/ 5/ 7 3 2/ 5/ 7 2/ 5/ 7/
TEAM OPPONENTS <b>* SCORING</b> Gostkowski Blount 1 Amendola Bennett J. White R. Gronkowski Hogan Mitchell Edelman Brissett Hightower TEAM OPPONENTS 2 2-Pt Conv: TM 0- SACKS: Flowers 4 Ninkovich 3, Hige Branch 1, Butler McClellin 1, Rya	94 29 <b>D-Ru-Pa-R</b> 0 0 0 13 13 0 4 0 4 4 0 4 4 0 4 3 0 3 3 0 3 3 0 3 2 0 2 1 1 0 0 0 0 37 14 23 23 6 17 -1, OPP 1-4 , Sheard ghtower 2 c 1, Chung an 1, Vale	75 82 67 40 <b>Rt K-PAT</b> 0 33/36 0 0 0 0 0 0 0 0 0 0 0 0 0 0 0 0 0 0 0	71 FG 20/24 20/24 16/22 g 3, own 2, ins TM	0 207 <b>s PTS</b> 0 93 0 78 0 24 0 24 0 18 0 18 0 18 0 18 0 18 0 12 0 6 1 2 2 319 0 207 1 1,	C. Jones Amendola Develin Edelman McCourty Slater Foster J. White TEAM OPPONENTS <b>* FIELD GOALS</b> Gostkowski TEAM OPPONENTS Gostkowski: (47G,5 (50N,31G) (46G,31G) 29G,41G) (28G,48G,4 OPP: (47N) (27G) () (	8 180 5 129 2 20 2 25 2 9 2 33 1 30 1 10 23 436 30 582 <b>1-19 20-29</b> 0/ 0 5/ 5 0/ 0 5/ 5 0/ 0 5/ 5 3G, 32G) (34G, 39 () (51G, 32G) (30 5G, 45G) 34G, 43G, 47N, 44	Avg I           22.5           25.8           10.0           12.5           4.5           16.5           30.0           19.0           19.4           30-39 40           7/9 6           4/4 6           N) (24G,2           G) (38G) (           G) () (256	43 73 14 16 9 18 30 10 73 35 <b>0-49 50</b> 5/ 7 2/ 5/ 7 2/ 5/ 7 2/ 5/ 7 2/ 5/ 7 3 2/ 5/ 7 2/ 5/ 7/
TEAM OPPONENTS * SCORING 1 Gostkowski Blount 1 Amendola Bennett J. White R. Gronkowski Hogan Mitchell Edelman Brissett Hightower TEAM 3 OPPONENTS 2 2-Pt Conv: TM 0- SACKS: Flowers 4 Ninkovich 3, Hig Branch 1, Butler McClellin 1, Rya Van Noy LG 1, Va	94 29 <b>D-Ru-Pa-R</b> 3 13 0 4 0 4 4 0 4 4 0 4 3 0 3 3 0 3 3 0 3 3 0 3 2 0 2 1 1 0 0 0 0 37 14 23 23 6 17 -1, OPP 1- 4, Sheard ghtower 2. c 1, Chung an 1, Vale an Noy TM	75 82 67 40 <b>Rt K-PAT</b> 0 33/36 0 0 0 0 0 0 0 0 0 0 0 0 0 0 0 0 0 0 0	71 FG 20/24 20/24 16/22 g 3, own 2, ins TM , OPP	0 207 <b>s PTS</b> 0 93 0 78 0 24 0 24 0 18 0 18 0 18 0 18 0 18 0 12 0 6 1 2 2 319 0 207 1 1,	C. Jones Amendola Develin Edelman McCourty Slater Foster J. White TEAM OPPONENTS <b>* FIELD GOALS</b> Gostkowski TEAM OPPONENTS Gostkowski: (47G,5 (50N,31G) (46G,31G) 29G,41G) (28G,48G,4 OPF: (47N) (27G) () ( 32G,46G,44G,54N) (2	8 180 5 129 2 20 2 25 2 9 2 33 1 30 1 10 23 436 30 582 <b>1-19 20-29</b> 0/ 0 5/ 5 0/ 0 5/ 5 0/ 0 5/ 5 3G, 32G) (34G, 39 () (51G, 32G) (30 5G, 45G) 34G, 43G, 47N, 44	Avg I           22.5           25.8           10.0           12.5           4.5           16.5           30.0           19.0           19.4           30-39 40           7/9 6           4/4 6           N) (24G,2           G) (38G) (           G) () (256	43 73 14 16 9 18 30 10 73 35 <b>0-49 50</b> 5/ 7 2/ 5/ 7 2/ 5/ 7 2/ 5/ 7 2/ 5/ 7 3 2/ 5/ 7 2/ 5/ 7/
TEAM OPPONENTS SCORING T Gostkowski Blount 1 Amendola Bennett J. White R. Gronkowski Hogan Mitchell Edelman Brissett Hightower TEAM 3 OPPONENTS 2 2-Pt Conv: TM 0- SACKS: Flowers 4 Ninkovich 3, Hig Branch 1, Butler McClellin 1, Rya Van Noy LG 1, Va FUM/LOST: C. Jon	94 29 <b>D-Ru-Pa-R</b> 0 0 0 13 13 0 4 0 4 4 0 4 4 0 4 3 0 3 3 0 3 3 0 3 2 0 2 1 1 0 0 0 0 37 14 23 23 6 17 -1, OPP 1- 4, Sheard 9htower 2. 5 1, Chung an 1, Vale an Noy TM hes 4/0, A	75 82 67 40 <b>Rt K-PAT</b> 0 33/36 0 0 0 0 0 0 0 0 0 0 0 0 0 0 0 0 0 0 0	71 FG 20/24 20/24 16/22 g 3, own 2, ins TM , OPP 3/1,	0 207 <b>s PTS</b> 0 93 0 78 0 24 0 24 0 18 0 18 0 18 0 18 0 18 0 12 0 6 1 2 2 319 0 207 1 1,	C. Jones Amendola Develin Edelman McCourty Slater Foster J. White TEAM OPPONENTS <b>* FIELD GOALS</b> Gostkowski TEAM OPPONENTS Gostkowski: (47G,5 (50N,31G) (46G,31G) 29G,41G) (28G,48G,4 OPF: (47N) (27G) () ( 32G,46G,44G,54N) (2	8 180 5 129 2 20 2 25 2 9 2 33 1 30 1 10 23 436 30 582 <b>1-19 20-29</b> 0/ 0 5/ 5 0/ 0 5/ 5 0/ 0 5/ 5 3G, 32G) (34G, 39 () (51G, 32G) (30 5G, 45G) 34G, 43G, 47N, 44	Avg I           22.5           25.8           10.0           12.5           4.5           16.5           30.0           19.0           19.4           30-39 40           7/9 6           4/4 6           N) (24G,2           G) (38G) (           G) () (256	43 73 14 16 9 18 30 10 73 35 <b>0-49 50</b> 5/ 7 2/ 5/ 7 2/ 5/ 7 2/ 5/ 7 2/ 5/ 7 3 2/ 5/ 7 2/ 5/ 7/
TEAM OPPONENTS <b>* SCORING T</b> Gostkowski Blount 1 Amendola Bennett J. White R. Gronkowski Hogan Mitchell Edelman Brissett Hightower TEAM 3 OPPONENTS 2 2-Pt Conv: TM 0- SACKS: Flowers 4 Ninkovich 3, Hig Branch 1, Butler McClellin 1, Rya Van Noy LG 1, Va FUM/LOST: C. Jon Brissett 3/1, Ed	94 29 <b>ID-Ru-Pa-R</b> 0 0 0 13 13 0 4 0 4 4 0 4 3 0 3 3 0 3 3 0 3 3 0 3 2 0 2 1 1 0 0 0 0 37 14 23 23 6 17 -1, OPP 1- 4, Sheard ghtower 2. c 1, Chung an 1, Vale an Noy TM nes 4/0, A delman 3/2	75 82 67 40 <b>Rt K-PAT</b> 0 33/36 0 0 0 0 0 0 0 0 0 0 0 0 0 0 0 0 0 0 0	71 <b>FG</b> 20/24 16/22 g 3, own 2, ins TM , OPP 3/1, 2/1,	0 207 <b>s PTS</b> 0 93 0 78 0 24 0 24 0 18 0 18 0 18 0 18 0 18 0 12 0 6 1 2 2 319 0 207 1 1,	C. Jones Amendola Develin Edelman McCourty Slater Foster J. White TEAM OPPONENTS <b>* FIELD GOALS</b> Gostkowski TEAM OPPONENTS Gostkowski: (47G,5 (50N,31G) (46G,31G) 29G,41G) (28G,48G,4 OPF: (47N) (27G) () ( 32G,46G,44G,54N) (2	8 180 5 129 2 20 2 25 2 9 2 33 1 30 1 10 23 436 30 582 <b>1-19 20-29</b> 0/ 0 5/ 5 0/ 0 5/ 5 0/ 0 5/ 5 3G, 32G) (34G, 39 () (51G, 32G) (30 5G, 45G) 34G, 43G, 47N, 44	Avg I           22.5           25.8           10.0           12.5           4.5           16.5           30.0           19.0           19.4           30-39 40           7/9 6           4/4 6           N) (24G,2           G) (38G) (           G) () (256	43 73 14 16 9 18 30 10 73 35 <b>0-49 50</b> 5/ 7 2/ 5/ 7 2/ 5/ 7 2/ 5/ 7 2/ 5/ 7 3 2/ 5/ 7 2/ 5/ 7/
TEAM OPPONENTS * SCORING 1 Gostkowski Blount 1 Amendola Bennett J. White R. Gronkowski Hogan Mitchell Edelman Brissett Hightower TEAM 3 OPPONENTS 2 2-Pt Conv: TM 0- SACKS: Flowers 4 Ninkovich 3, Hig Branch 1, Butler McClellin 1, Rya Van Noy LG 1, Va FUM/LOST: C. Jon	94 29 <b>ID-Ru-Pa-R</b> 0 0 0 13 13 0 4 0 4 4 0 4 3 0 3 3 0 3 3 0 3 3 0 3 2 0 2 1 1 0 0 0 0 37 14 23 23 6 17 -1, OPP 1- 4, Sheard ghtower 2. c 1, Chung an 1, Vale an Noy TM nes 4/0, A delman 3/2	75 82 67 40 <b>Rt K-PAT</b> 0 33/36 0 0 0 0 0 0 0 0 0 0 0 0 0 0 0 0 0 0 0	71 <b>FG</b> 20/24 16/22 g 3, own 2, ins TM , OPP 3/1, 2/1,	0 207 <b>s PTS</b> 0 93 0 78 0 24 0 24 0 18 0 18 0 18 0 18 0 18 0 12 0 6 1 2 2 319 0 207 1 1,	C. Jones Amendola Develin Edelman McCourty Slater Foster J. White TEAM OPPONENTS <b>* FIELD GOALS</b> Gostkowski TEAM OPPONENTS Gostkowski: (47G,5 (50N,31G) (46G,31G) 29G,41G) (28G,48G,4 OPF: (47N) (27G) () ( 32G,46G,44G,54N) (2	8 180 5 129 2 20 2 25 2 9 2 33 1 30 1 10 23 436 30 582 <b>1-19 20-29</b> 0/ 0 5/ 5 0/ 0 5/ 5 0/ 0 5/ 5 3G, 32G) (34G, 39 () (51G, 32G) (30 5G, 45G) 34G, 43G, 47N, 44	Avg I           22.5           25.8           10.0           12.5           4.5           16.5           30.0           19.0           19.4           30-39 40           7/9 6           4/4 6           N) (24G,2           G) (38G) (           G) () (256	43 73 14 16 9 18 30 10 73 35 <b>0-49 50</b> 5/ 7 2/ 5/ 7 2/ 5/ 7 2/ 5/ 7 2/ 5/ 7 3 2/ 5/ 7 2/ 5/ 7/
TEAM OPPONENTS <b>* SCORING</b> Gostkowski Blount 1 Amendola Bennett J. White R. Gronkowski Hogan Mitchell Edelman Brissett Hightower TEAM 3 OPPONENTS 2 2-Pt Conv: TM 0- SACKS: Flowers 4 Ninkovich 3, Hig Branch 1, Butler McClellin 1, Rya Van Noy LG 1, Va FUM/LOST: C. Jon Brissett 3/1, Ed	94 29 <b>ID-Ru-Pa-R</b> 0 0 0 13 13 0 4 0 4 4 0 4 3 0 3 3 0 3 3 0 3 3 0 3 2 0 2 1 1 0 0 0 0 37 14 23 23 6 17 -1, OPP 1- 4, Sheard ghtower 2. c 1, Chung an 1, Vale an Noy TM nes 4/0, A delman 3/2	75 82 67 40 <b>Rt K-PAT</b> 0 33/36 0 0 0 0 0 0 0 0 0 0 0 0 0 0 0 0 0 0 0	71 <b>FG</b> 20/24 16/22 g 3, own 2, ins TM , OPP 3/1, 2/1,	0 207 <b>s PTS</b> 0 93 0 78 0 24 0 24 0 18 0 18 0 18 0 18 0 18 0 12 0 6 1 2 2 319 0 207 1 1,	C. Jones Amendola Develin Edelman McCourty Slater Foster J. White TEAM OPPONENTS <b>* FIELD GOALS</b> Gostkowski TEAM OPPONENTS Gostkowski: (47G,5 (50N,31G) (46G,31G) 29G,41G) (28G,48G,4 OPF: (47N) (27G) () ( 32G,46G,44G,54N) (2	8 180 5 129 2 20 2 25 2 9 2 33 1 30 1 10 23 436 30 582 <b>1-19 20-29</b> 0/ 0 5/ 5 0/ 0 5/ 5 0/ 0 5/ 5 3G, 32G) (34G, 39 () (51G, 32G) (30 5G, 45G) 34G, 43G, 47N, 44	Avg I           22.5           25.8           10.0           12.5           4.5           16.5           30.0           19.0           19.4           30-39 40           7/9 6           4/4 6           N) (24G,2           G) (38G) (           G) () (256	43 73 14 16 9 18 30 10 73 35 <b>0-49 50</b> 5/ 7 2/ 5/ 7 2/ 5/ 7 2/ 5/ 7 2/ 5/ 7 3 2/ 5/ 7 2/ 5/ 7/
TEAM OPPONENTS * SCORING 1 Gostkowski Blount 1 Amendola Bennett J. White R. Gronkowski Hogan Mitchell Edelman Brissett Hightower TEAM 3 OPPONENTS 2 2-Pt Conv: TM 0- SACKS: Flowers 4 Ninkovich 3, Hig Branch 1, Butler McClellin 1, Rya Van Noy LG 1, Va FUM/LOST: C. Jon Brissett 3/1, Ed Brady 2/0, Garop Slater 1/0	94 29 <b>ID-Ru-Pa-R</b> 0 0 0 13 13 0 4 0 4 4 0 4 3 0 3 3 0 3 3 0 3 3 0 3 2 0 2 1 1 0 0 0 0 37 14 23 23 6 17 -1, OPP 1- 4, Sheard ghtower 2. c 1, Chung an 1, Vale an Noy TM nes 4/0, A delman 3/2	75 82 67 40 <b>Rt K-PAT</b> 0 33/36 0 0 0 0 0 0 0 0 0 0 0 0 0 0 0 0 0 0 0	71 FG 20/24 20/24 16/22 g 3, own 2, ins TM , OPP 3/1, 2/1, /1,	0 207 <b>s PTS</b> 0 93 0 78 0 24 0 24 0 18 0 18 0 18 0 18 0 18 0 12 0 6 1 2 2 319 0 207 1 1, 20	C. Jones Amendola Develin Edelman McCourty Slater Foster J. White TEAM OPPONENTS Gostkowski TEAM OPPONENTS Gostkowski: (47G,5 (50N,31G) (46G,31G) 29G,41G) (28G,48G,4 OPP: (47N) (27G) () ( 32G,46G,44G,54N) (2 (51G,54B) (44G)	<pre>8 180 5 129 2 20 2 25 2 9 2 33 1 30 1 10 23 436 30 582 1-19 20-29 0/ 0 5/ 5 0/ 0 5/ 5 0/ 0 5/ 5 0/ 0 5/ 5 3G,32G) (34G,39 () (51G,32G) (30 5G,45G) 34G,43G,47N,44 3G,49N) (27G,31</pre>	Avg I 22.5 25.8 10.0 12.5 4.5 16.5 30.0 19.0 19.0 19.4 <b>30-39 40</b> 7/ 9 6 4/ 4 6 N) (24G,2 G) (38G) ( G) () (250 G,41G,23	43 73 14 16 9 18 30 10 73 35 5 <b>0-49 50</b> 5/7 2/ 5/10 1/ 5/5() (48 (28G, 39) 3) (42N, 3G) (33G
TEAM OPPONENTS * SCORING T Gostkowski Blount 1 Amendola Bennett J. White R. Gronkowski Hogan Mitchell Edelman Brissett Hightower TEAM 3 OPPONENTS 2 2-Pt Conv: TM 0- SACKS: Flowers 4 Ninkovich 3, Hig Branch 1, Butler McClellin 1, Rya Van Noy LG 1, Va FUM/LOST: C. Jon Brissett 3/1, Ed Brady 2/0, Garop Slater 1/0 * PASSING	94 29 <b>ID-Ru-Pa-R</b> 0 0 0 13 13 0 4 0 4 4 0 4 3 0 3 3 0 3 3 0 3 3 0 3 2 0 2 1 1 0 0 0 0 37 14 23 23 6 17 -1, OPP 1- 4, Sheard ghtower 2. c 1, Chung an 1, Vale an Noy TM nes 4/0, A delman 3/2	75 82 67 40 <b>xt K-PAT</b> 0 33/36 0 0 0 0 0 0 0 0 0 0 0 0 0 0 0 0 0 0 0	71 FG 20/24 20/24 16/22 g 3, own 2, ins TM , OPP 3/1, 2/1, /1, Yds	0 207 <b>s PTS</b> 0 93 0 78 0 24 0 24 0 18 0 18 0 18 0 18 0 18 0 12 0 6 1 2 2 319 0 207 1 1, 20	C. Jones Amendola Develin Edelman McCourty Slater Foster J. White TEAM OPPONENTS Gostkowski TEAM OPPONENTS Gostkowski: (47G,5 (50N,31G) (46G,31G) 29G,41G) (28G,48G,4 OPP: (47N) (27G) () ( 32G,46G,44G,54N) (2 (51G,54E) (44G) Yds/Att TD TD% I	<pre>8 180 5 129 2 20 2 25 2 9 2 33 1 30 1 10 23 436 30 582 1-19 20-29 0/ 0 5/ 5 0/ 0 5/ 5 0/ 0 5/ 5 0/ 0 5/ 5 3G, 32G) (34G, 39 (1) (51G, 32G) (30 5G, 45G) 34G, 43G, 47N, 44 3G, 49N) (27G, 31 nt Int% Long S</pre>	Avg I           22.5           25.8           10.0           12.5           4.5           16.5           30.0           10.0           19.0           19.4           30-39 40           7/9 6           4/4 6           N) (24G,2           G) (38G) (           G, 41G,23	43 73 14 16 9 18 30 10 73 35 <b>5-49 50</b> 5/7 2/ 5/10 1/ 5/7 2/ 5/10 1/ 5/3 (48 (28G, 39) 3) (42N, 3G) (33G
TEAM OPPONENTS <b>* SCORING</b> Gostkowski Blount 1 Amendola Bennett J. White R. Gronkowski Hogan Mitchell Edelman Brissett Hightower TEAM OPPONENTS 2 2-Pt Conv: TM 0- SACKS: Flowers 4 Ninkovich 3, Hig Branch 1, Butler McClellin 1, Rya Van Noy LG 1, Va Van Noy LG 1, Va FUM/LOST: C. Jon Brissett 3/1, Ed Brady 2/0, Garop Slater 1/0 <b>* PASSING</b> Brady	94 29 <b>ID-Ru-Pa-R</b> 0 0 0 13 13 0 4 0 4 4 0 4 3 0 3 3 0 3 3 0 3 3 0 3 2 0 2 1 1 0 0 0 0 37 14 23 23 6 17 -1, OPP 1- 4, Sheard ghtower 2. c 1, Chung an 1, Vale an Noy TM nes 4/0, A delman 3/2	75 82 67 40 <b>Rt K-PAT</b> 0 33/36 0 0 0 0 0 0 0 0 0 0 0 0 0 0 0 0 0 0 0	71 <b>FG</b> 20/24 20/24 16/22 g 3, own 2, ins TM , OPP 3/1, /1, <b>Yds</b> 8 2470	0 207 <b>s PTS</b> 0 93 0 78 0 24 0 24 0 18 0 18 0 18 0 18 0 12 0 68 2 319 0 207 1 1, 20	C. Jones Amendola Develin Edelman McCourty Slater Foster J. White TEAM OPPONENTS * FIELD GOALS Gostkowski TEAM OPPONENTS Gostkowski: (47G,5 (50N,31G) (46G,31G) 29G,41G) (28G,48G,4 OPP: (47N) (27G) () ( 32G,46G,44G,54N) (2 (51G,54E) (44G) Yds/Att TD TD% I 0 8.18 19 6.3	<pre>8 180 5 129 2 20 2 25 2 9 2 33 1 30 1 10 23 436 30 582 1-19 20-29 0/ 0 5/ 5 0/ 0 5/ 5 0/ 0 5/ 5 0/ 0 5/ 5 3G,32G) (34G,39 () (51G,32G) (30 5G,45G) 34G,43G,47N,44 3G,49N) (27G,31 nt Int% Long S 1 0.3 63</pre>	Avg I           22.5           25.8           10.0           12.5           4.5           16.5           30.0           10.0           19.4           30-39 40           7/9 6           4/4 6           N) (24G,2)           G) (38G) (           G) () (25G)           G,41G,23	43 73 14 16 9 18 30 10 73 35 <b>5-49 50</b> 5/ 7 2/ 5/ 7 2/ 5/ 7 2/ 5/ 7 2/ 5/ 7 2/ 5/ 7 2/ 5/ ( 42N, 3) (42N, 3) (33G 3) (42N, 3) (33G 3) (42N, 3) (42N, 3) (33G
TEAM OPPONENTS * SCORING 7 Gostkowski Blount 1 Amendola Bennett J. White R. Gronkowski Hogan Mitchell Edelman Brissett Hightower TEAM 3 OPPONENTS 2 2-Pt Conv: TM 0- SACKS: Flowers 4 Ninkovich 3, Hig Branch 1, Butler McClellin 1, Rya Van Noy LG 1, Va FUM/LOST: C. Jon Brissett 3/1, Ed Brady 2/0, Garop Slater 1/0 * PASSING Brady Garoppolo	94 29 <b>ID-Ru-Pa-R</b> 0 0 0 13 13 0 4 0 4 4 0 4 3 0 3 3 0 3 3 0 3 3 0 3 2 0 2 1 1 0 0 0 0 37 14 23 23 6 17 -1, OPP 1- 4, Sheard ghtower 2. c 1, Chung an 1, Vale an Noy TM nes 4/0, A delman 3/2	75 82 67 40 <b>at K-PAT</b> 0 33/36 0 0 0 0 0 0 0 0 0 0 0 0 0 0 0 0 0 0 0	71 <b>FG</b> 20/24 20/24 16/22 g 3, own 2, ins TM 2/1, /1, <b>Yds</b> 8 2470 2 496	0 207 <b>s PTS</b> 0 93 0 78 0 24 0 24 0 24 0 18 0 18 0 18 0 18 0 18 0 12 0 68 2 319 0 207 1 1, 20 <b>Cmp%</b>	C. Jones Amendola Develin Edelman McCourty Slater Foster J. White TEAM OPPONENTS * FIELD GOALS Gostkowski TEAM OPPONENTS Gostkowski: (47G,5 (50N,31G) (46G,31G) 29G,41G) (28G,48G,4 OPF: (47N) (27G) () ( 32G,46G,44G,54N) (2 (51G,54B) (44G) Yds/Att TD TD% I 0 8.18 19 6.3 0 8.27 4 6.7	<pre>8 180 5 129 2 20 2 25 2 9 2 33 1 30 1 10 23 436 30 582 1-19 20-29 0/ 0 5/ 5 0/ 0 5/ 5 0/ 0 5/ 5 0/ 0 5/ 5 3G,32G) (34G,39 () (51G,32G) (30 5G,45G) 34G,43G,47N,44 3G,49N) (27G,31</pre>	Avg I 22.5 25.8 10.0 12.5 4.5 16.5 30.0 19.0 19.4 <b>30-39 40</b> 7/ 9 6 4/ 4 6 7/ 9 6 4/ 4 6 (3) (250 G, 41G, 23 (3) (250 G, 41G, 23) (3) (250 G, 41G, 23)	43 73 14 16 9 18 30 10 73 35 <b>5</b> - <b>49 50</b> 5/ 7 2/ 5/
TEAM OPPONENTS * SCORING 1 Gostkowski Blount 1 Amendola Bennett J. White R. Gronkowski Hogan Mitchell Edelman Brissett Hightower TEAM 3 OPPONENTS 2 2-Pt Conv: TM 0- SACKS: Flowers 4 Ninkovich 3, Hig Branch 1, Butler McClellin 1, Rya Van Noy LG 1, Va FUM/LOST: C. Jon Brissett 3/1, Ed Brady 2/0, Garop Slater 1/0 * PASSING Brissett	94 29 <b>ID-Ru-Pa-R</b> 0 0 0 13 13 0 4 0 4 4 0 4 3 0 3 3 0 3 3 0 3 3 0 3 2 0 2 1 1 0 0 0 0 37 14 23 23 6 17 -1, OPP 1- 4, Sheard ghtower 2. c 1, Chung an 1, Vale an Noy TM nes 4/0, A delman 3/2	75 82 67 40 <b>kt K-PAT</b> 0 33/36 0 0 0 0 0 0 0 0 0 0 0 0 0 0 0 0 0 0 0	71 <b>FG</b> 20/24 20/24 16/22 g 3, own 2, ins TM , OPP 3/1, 2/1, /1, <b>Yds</b> 8 24700 2 4966 4 4000	0 207 <b>s PTS</b> 0 93 0 78 0 24 0 24 0 18 0 18 0 18 0 18 0 18 0 18 0 12 0 68 1 2 2 319 0 207 1 1, 20 <b>Cmp</b> <sup>8</sup> 6 70.6 5 70.0 0 61.8	C. Jones Amendola Develin Edelman McCourty Slater Foster J. White TEAM OPPONENTS * FIELD GOALS Gostkowski TEAM OPPONENTS Gostkowski: (47G,5 (50N,31G) (46G,31G) 29G,41G) (28G,48G,4 OPP: (47N) (27G) () ( 32G,46G,44G,54N) (2 (51G,54B) (44G) Yds/Att TD TD% I 9 8.18 19 6.3 0 8.27 4 6.7 3 7.27 0 0.0	<pre>8 180 5 129 2 20 2 25 2 9 2 33 1 30 1 10 23 436 30 582 1-19 20-29 0/ 0 5/ 5 0/ 0 5/ 5 0/ 0 5/ 5 3G,32G) (34G,39 34G,43G,47N,44 3G,49N) (27G,31 nt Int% Long S 1 0.3 63 0 0.0 37t 0 0.0 58</pre>	Avg I           22.5           25.8           10.0           12.5           4.5           16.5           30.0           10.0           19.0           19.0           19.0           19.0           19.0           19.0           30-39 40           7/9 6           7/9 6           7/9 6           6/4 4 6           N) (24G,2           G) (38G) (           G) () (25G           G,41G,23           ack/Lost           11/62           3/15           6/46	43 73 14 16 9 18 30 10 73 35 5 <b>0-49 50</b> 6/ 7 2/ 6/ 7 2/ 6/ 7 2/ 6/ 7 2/ 6/ 7 2/ 6/ 7 3 2/ 6/ 7 3 35 5 6/ 7 3 2/ 6/ 7 3 2/ 7 3 35 5 6/ 7 3 2/ 6/ 7 3 2/ 6/ 7 3 2/ 6/ 7 3 2/ 6/ 7 3 2/ 6/ 7 3 2/ 7 3 35 5 6/ 7 3 2/ 6/ 7 3 2/ 7 2/ 6/ 7 3 2/ 7 2/ 7 2/ 7 2/ 6/ 7 3 2/ 7 2/ 7 2/ 7 2/ 7 2/ 7 2/ 7 2/ 6/ 7 3 2/ 7 2/ 7 2/ 7 2/ 7 2/ 7 2/ 7 2/ 7 2/
TEAM OPPONENTS <b>* SCORING</b> Gostkowski Blount 1 Amendola Bennett J. White R. Gronkowski Hogan Mitchell Edelman Brissett Hightower TEAM 3 OPPONENTS 2 2-Pt Conv: TM 0- SACKS: Flowers 4 Ninkovich 3, Hig Branch 1, Butler McClellin 1, Rya Van Noy LG 1, Va FUM/LOST: C. Jon Brissett 3/1, Ed Brady 2/0, Garop Slater 1/0 <b>* PASSING</b> Brady Garoppolo Brissett TEAM	94 29 <b>ID-Ru-Pa-R</b> 0 0 0 13 13 0 4 0 4 4 0 4 3 0 3 3 0 3 3 0 3 3 0 3 2 0 2 1 1 0 0 0 0 37 14 23 23 6 17 -1, OPP 1- 4, Sheard ghtower 2. c 1, Chung an 1, Vale an Noy TM nes 4/0, A delman 3/2	75 82 67 40 <b>xt K-PAT</b> 0 33/36 0 0 0 0 0 0 0 0 0 0 0 0 0 0 0 0 0 0 0	71 <b>FG</b> 20/24 16/22 g 3, own 2, ins TM , OPP 3/1, 2/1, /1, <b>Yds</b> 8 2470 2 496 4 400 4 3366	0 207 <b>s PTS</b> 0 93 0 78 0 24 0 24 0 24 0 18 0 18 0 18 0 12 2 319 0 207 1 1, 20 <b>Cmp%</b> 68.9	C. Jones Amendola Develin Edelman McCourty Slater Foster J. White TEAM OPPONENTS <b>* FIELD GOALS</b> Gostkowski TEAM OPPONENTS Gostkowski: (47G,5 (50N,31G) (46G,31G) 29G,41G) (28G,48G,4 OPP: (47N) (27G) () ( 32G,46G,44G,54N) (2 (51G,54B) (44G) <b>Yds/Att TD TD% I</b> 8.18 19 6.3 3.2.7 4 6.7 3.7.27 0 0.00 1.8.07 23 5.5	<pre>8 180 5 129 2 20 2 25 2 9 2 33 1 30 1 10 23 436 30 582 1-19 20-29 0/ 0 5/ 5 0/ 0 5/ 5 3G,32G) (34G,39 () (51G,32G) (30 5G,45G) 34G,43G,47N,44 3G,49N) (27G,31 nt Int% Long S 1 0.3 63 0 0.0 37t 0 0.0 58 1 0.2 63</pre>	Avg I           22.5           25.8           10.0           12.5           4.5           16.5           30.0           10.0           19.4           30-39 40           7/9 6           4/4 6           N) (24G,2           G) (38G) (1           G) (1) (25G           G,41G,23           ack/Lost           11/62           3/15           6/4 46           20/123	43 73 14 16 9 18 30 10 73 35 <b>&gt;-49 50</b> 5/7 2/ 5/10 1/ 5/5(3) (42N, 3G) (33G (33G) (42N, 3G) (33G) (33G) (113.1 113.1 117.1 83.9 109.9
TEAM OPPONENTS * SCORING 1 Gostkowski Blount 1 Amendola Bennett J. White R. Gronkowski Hogan Mitchell Edelman Brissett Hightower TEAM 3 OPPONENTS 2 2-Pt Conv: TM 0- SACKS: Flowers 4 Ninkovich 3, Hig Branch 1, Butler McClellin 1, Rya Van Noy LG 1, Va FUM/LOST: C. Jon Brissett 3/1, Ed Brady 2/0, Garop Slater 1/0 * PASSING Brady Garoppolo Brissett	94 29 <b>ID-Ru-Pa-R</b> 0 0 0 13 13 0 4 0 4 4 0 4 3 0 3 3 0 3 3 0 3 3 0 3 2 0 2 1 1 0 0 0 0 37 14 23 23 6 17 -1, OPP 1- 4, Sheard ghtower 2. c 1, Chung an 1, Vale an Noy TM nes 4/0, A delman 3/2	75 82 67 40 <b>xt K-PAT</b> 0 33/36 0 0 0 0 0 0 0 0 0 0 0 0 0 0 0 0 0 0 0	71 <b>FG</b> 20/24 20/24 16/22 g 3, own 2, ins TM , OPP 3/1, 2/1, /1, <b>Yds</b> 8 24700 2 4966 4 4000	0 207 <b>s PTS</b> 0 93 0 78 0 24 0 24 0 24 0 24 0 18 0 18 0 18 0 18 0 12 2 319 0 207 1 1, 20 <b>Cmp%</b> 68.5 68.5 68.5	C. Jones Amendola Develin Edelman McCourty Slater Foster J. White TEAM OPPONENTS <b>* FIELD GOALS</b> Gostkowski TEAM OPPONENTS Gostkowski: (47G,5 (50N,31G) (46G,31G) 29G,41G) (28G,48G,4 OPP: (47N) (27G) () ( 32G,46G,44G,54N) (2 (51G,54B) (44G) <b>Yds/Att TD TD% I</b> 8.18 19 6.3 3.2.7 4 6.7 3.7.27 0 0.00 1.8.07 23 5.5	<pre>8 180 5 129 2 20 2 25 2 9 2 33 1 30 1 10 23 436 30 582 1-19 20-29 0/ 0 5/ 5 0/ 0 5/ 5 3G,32G) (34G,39 () (51G,32G) (30 5G,45G) 34G,43G,47N,44 3G,49N) (27G,31 nt Int% Long S 1 0.3 63 0 0.0 37t 0 0.0 58 1 0.2 63</pre>	Avg I           22.5           25.8           10.0           12.5           4.5           16.5           30.0           10.0           19.0           19.0           19.0           19.0           19.0           19.0           30-39 40           7/9 6           7/9 6           7/9 6           6/4 4 6           N) (24G,2           G) (38G) (           G) () (25G           G,41G,23           ack/Lost           11/62           3/15           6/46	43 73 14 16 9 18 30 10 73 35 5 <b>0-49 50</b> 6/ 7 2/ 6/ 7 2/ 6/ 7 2/ 6/ 7 2/ 6/ 7 2/ 6/ 7 3 2/ 6/ 7 3 35 5 6/ 7 3 2/ 6/ 7 3 2/ 7 3 35 5 6/ 7 3 2/ 6/ 7 3 2/ 6/ 7 3 2/ 6/ 7 3 2/ 6/ 7 3 2/ 6/ 7 3 2/ 7 3 35 5 6/ 7 3 2/ 6/ 7 3 2/ 7 2/ 6/ 7 3 2/ 7 2/ 7 2/ 7 2/ 6/ 7 3 2/ 7 2/ 7 2/ 7 2/ 7 2/ 7 2/ 7 2/ 6/ 7 3 2/ 7 2/ 7 2/ 7 2/ 7 2/ 7 2/ 7 2/ 7 2/



# **2016 DEFENSIVE STATISTICS**

Tackle Statistics based on Play-by-Play

PLAYER	T/	ACKLES	5		SACKS		IN	TERCE	PTIO	NS		FUM	BLES			SP	. TEAI	MS	
Name	TT	UT	Α	S	Yds	QH	Int	Yds	TD	PD	FF	FR	Yds	TD	TT	UT	Α	FF	FR
Patrick Chung	69	40	29	1.0	12.0	1	1	4	0	3	0	0	0	0	4	4	0	0	0
Logan Ryan	67	54	13	1.0	12.0	3	0	0	0	8	1	0	0	0	0	0	0	0	0
Devin McCourty	56	48	8	0.0	0.0	0	0	0	0	4	0	0	0	0	5	3	2	0	0
Dont'a Hightower	54	28	26	2.5	21.5	6	0	0	0	2	1	0	0	0	0	0	0	0	0
Malcolm Butler	50	39	11	1.0	0.0	1	2	7	0	14	1	1	0	0	0	0	0	0	0
Jamie Collins	43	30	13	1.0	8.0	3	2	31	0	3	1	0	0	0	0	0	0	0	0
Alan Branch	39	20	19	1.0	0.0	1	0	0	0	1	1	0	0	0	0	0	0	0	0
Malcom Brown	38	18	20	2.0	14.0	4	0	0	0	0	1	0	0	0	0	0	0	0	0
Trey Flowers	31	15	16	4.0	24.0	7	0	0	0	1	0	2	0	0	0	0	0	0	0
Elandon Roberts	27	14	13	0.0	0.0	1	0	0	0	0	0	0	0	0	1	0	1	0	0
Chris Long	26	16	10	3.0	17.0	7	0	0	0	2	1	1	0	0	0	0	0	0	0
Jabaal Sheard	25	18	7	3.5	27.5	7	0	0	0	4	0	0	0	0	0	0	0	0	0
Shea McClellin	23	10	12	1.0	7.0	2	0	0	0	0	0	0	0	0	2	0	2	0	0
Rob Ninkovich	22	12	10	3.0	16.0	4	0	0	0	0	1	0	0	0	0	0	0	0	0
Duron Harmon	20	16	4	0.0	0.0	0	1	0	0	1	1	0	0	0	0	0	0	0	1
Eric Rowe	19	15	4	0.0	0.0	0	0	0	0	4	0	0	0	0	0	0	0	0	0
Vincent Valentine	16	10	6	1.0	3.0	1	0	0	0	0	0	0	0	0	0	0	0	0	0
Jonathan Freeny	10	6	4	0.0	0.0	0	0	0	0	0	1	0	0	0	0	0	0	0	0
Anthony Johnson	9	5	4	0.0	0.0	2	0	0	0	0	0	0	0	0	0	0	0	0	0
Kyle Van Noy	9	2	7	1.0	8.0	1	1	0	0	1	0	0	0	0	1	1	0	0	0
Justin Coleman	8	8	0	0.0	0.0	0	0	0	0	З	0	0	0	0	0	0	0	0	0
Woodrow Hamilton	4	2	2	0.0	0.0	0	0	0	0	0	0	0	0	0	0	0	0	0	0
Barkevious Mingo	4	4	0	0.0	0.0	0	0	0	0	0	0	0	0	0	6	4	2	0	0
Cyrus Jones	3	1	2	0.0	0.0	0	0	0	0	0	0	0	0	0	0	0	0	0	0
Jonathan Jones	1	1	0	0.0	0.0	1	0	0	0	1	0	0	0	0	6	3	3	0	0
Geneo Grissom	1	0	1	0.0	0.0	0	0	0	0	0	0	0	0	0	3	1	2	0	0
Brandon King	1	1	0	0.0	0.0	0	0	0	0	0	0	0	0	0	6	3	3	0	0
Joe Cardona	0	0	0	0.0	0.0	0	0	0	0	0	0	0	0	0	3	1	2	0	0
Matthew Slater	0	0	0	0.0	0.0	0	0	0	0	0	0	0	0	0	5	3	2	0	0
Jordan Richards	0	0	0	0.0	0.0	0	0	0	0	0	0	0	0	0	3	1	2	0	1
Julian Edelman	0	0	0	0.0	0.0	0	0	0	0	0	0	0	0	0	1	1	0	0	0
Brandon Bolden	0	0	0	0.0	0.0	0	0	0	0	0	0	0	0	0	3	3	0	1	0
James Develin	0	0	0	0.0	0.0	0	0	0	0	0	0	0	0	0	1	0	1	0	0
Nate Ebner	0	0	0	0.0	0.0	0	0	0	0	0	0	0	0	0	15	9	6	1	0
	675	433	241	26.0	170.0	52	7	42	0	52	10	4	0	0	65	37	28	2	2

FUMBLE	S - LOST	(21-7)				
			Own	-		
	No.	Lost	Rec	0.B.		
Danny Amendola	3	1	2	0		
LeGarrette Blount	2	1	0	1		
Brandon Bolden	0	0	1	0		
Tom Brady	2	0	2	0		
Jacoby Brissett	3	1	1	0		
Patrick Chung	0	0	1	0		
Nate Ebner	0	0	1	0		
Julian Edelman	3	2	0	1		
Jimmy Garoppolo	2	1	0	0		
Chris Hogan	1	1	0	0		
Cyrus Jones	4	0	2	0		
Shea McClellin	0	0	1	0		
Matthew Slater	1	0	0	0		
James White	0	0	1	0		
	21	7	12	2		

TT-Total Tackles UT-Unassisted Tackles A-Assisted Tackles KEY Int/Yds-Interceptions/Yards Returned PD-Passes Defensed

FF-Forced Fumbles

BLOCKED KICKS										
	ХР	FG	Ρ							
Alan Branch	0	1	0							
Shea McClellin	1	0	0							
Totals	1	1	0							

MISC. OFFENSIVE STATS										
	Tkl	Ast	FF	FR						
Danny Amendola	1	0	0	0						
Marcus Cannon	2	0	0	0						
Chris Hogan	1	0	0	0						
Malcolm Mitchell	1	0	0	0						
Joe Thuney	1	0	0	0						
	6	0	0	0						

# NEW ENGLAND PATRIOTS 2016 STATS PACK PATRIOTS PARTICIPATION

S.

b         c	v	Re	egular	Seas	on																
Idea, Ryan         12         0         0         0         sub         sub <th>Player</th> <th>GP</th> <th>GS</th> <th>DNP</th> <th>INA</th> <th></th> <th>MIA</th> <th>пон</th> <th>BUF</th> <th></th> <th>CIN</th> <th></th> <th></th> <th>SEA</th> <th></th> <th></th> <th>LA</th> <th>BAL</th> <th></th> <th>CYN</th> <th></th>	Player	GP	GS	DNP	INA		MIA	пон	BUF		CIN			SEA			LA	BAL		CYN	
numedia, Durny         12         2         4         0         0         sub         sub         NR	Allen Rvan	12	0	0	0		sub	sub	sub		sub			sub			sub		ā		ā
nodews, Davad         12         12         0         0         C        C         C         C        <																					
einemet         12         8         0         0         TE         T				-	-																
Binuch, Legranette         12         7         0         0         2         88         88         78																	-				
biles, Brandon         10         0         0         0         visit         xit         x			-	-	-																
bisdy, Torm         B         B         D <th< td=""><td></td><td></td><td></td><td></td><td></td><td></td><td></td><td></td><td></td><td></td><td></td><td></td><td></td><td></td><td></td><td></td><td></td><td></td><td></td><td></td><td></td></th<>																					
Handm, Alam         12         12         0         OT         DT		-	-	-		54.5	cub	040	040												
rissett, Jacoby 32 2 1 0 0 0 0 0 F DT	Branch, Alan							DT	-	-	-	-	-	-	-						
Inter, Macom         12         11         0         0         DT	Brissett, Jacoby	3	2	1	0	dnp	sub	QB	QB												
amon, Marcus         11         10         0         1         RT	Brown, Malcom	12	11	0	0			-	-	DT	DT	sub	DT	DT	DT	RE	DT				
amon, Marcus         11         10         0         1         RT	Butler, Malcolm	12	12	0	0	LCB	LCB	LCB	LCB	LCB	LCB	LCB	LCB	LCB	LCB	LCB	LCB				
Bardona, Jone         12         0         0         Sub         Su	Cannon, Marcus	11	11	0	1	RT	RT		RT	Х	RT										
Deleman, Justin         7         1         0         5         Sub         Sub         Sub         X <thx< th="">         X         X         X</thx<>	Cardona, Joe	12	0	0	0	sub	sub	sub	sub	sub	sub	sub	sub	sub	sub	sub	sub				
Dalins, Jamiel         7         6         0         1         LB         LB         LB         LB         LB         LB         Sub	Chung, Patrick	12	12	0	0	S	S	S	S	S	S	S	S	S	S	S	S				
Johns, Jamie         7         6         0         1         UB         UB         UB         UB         VI         VIII         VIII         VIIII         VIIII         VIIII         VIIII         VIIIII         VIIIIIIIIIIIIIIIIIIIIIIIIIIIIIIIIIIII	Coleman, Justin	7	1	0	5	sub	DB	sub	sub	Х	Х	sub	sub	sub	Х	Х	Х				
James         4         0         0         3         sub         X         sub	Collins, Jamie	7	6	0	1		LB	LB	LB	LB	Х	LB	sub								
baselin, James       12       1       0       0       sub       <	Cooper, Jonathan	0	0	0	4	Х	Х	Х	Х												
biner, Nate         12         0         0         0         sub         sub <td>Derby, AJ</td> <td>4</td> <td>0</td> <td>0</td> <td>3</td> <td>sub</td> <td>Х</td> <td>Х</td> <td>sub</td> <td>sub</td> <td>sub</td> <td>Х</td> <td></td> <td></td> <td></td> <td></td> <td></td> <td></td> <td></td> <td></td> <td></td>	Derby, AJ	4	0	0	3	sub	Х	Х	sub	sub	sub	Х									
Berning, Julian       12       12       12       0       0       WR       WR <td>Develin, James</td> <td>12</td> <td>1</td> <td>0</td> <td>0</td> <td>sub</td> <td>sub</td> <td>sub</td> <td>sub</td> <td>sub</td> <td>sub</td> <td>sub</td> <td>sub</td> <td>sub</td> <td>RB</td> <td>sub</td> <td>sub</td> <td></td> <td></td> <td></td> <td></td>	Develin, James	12	1	0	0	sub	sub	sub	sub	sub	sub	sub	sub	sub	RB	sub	sub				
iteming, Cameron         12         4         0         0         LT         TE         TE         TE         Sub         Sub </td <td>Ebner, Nate</td> <td>12</td> <td>0</td> <td>0</td> <td>0</td> <td>sub</td> <td></td> <td></td> <td></td> <td></td>	Ebner, Nate	12	0	0	0	sub	sub	sub	sub	sub	sub	sub	sub	sub	sub	sub	sub				
iowers, Trey         12         4         0         0         sub         sub </td <td>Edelman, Julian</td> <td>12</td> <td>12</td> <td>0</td> <td>0</td> <td>WR</td> <td></td> <td></td> <td></td> <td></td>	Edelman, Julian	12	12	0	0	WR	WR	WR	WR	WR	WR	WR	WR	WR	WR	WR	WR				
Soster, D.J.         3         0         0         9         X         sub         X         x         X         Sub         Sub </td <td>Fleming, Cameron</td> <td>12</td> <td>4</td> <td>0</td> <td>0</td> <td>LT</td> <td>TE</td> <td>TE</td> <td>sub</td> <td>RT</td> <td>sub</td> <td>sub</td> <td>sub</td> <td>sub</td> <td>sub</td> <td>sub</td> <td>sub</td> <td></td> <td></td> <td></td> <td></td>	Fleming, Cameron	12	4	0	0	LT	TE	TE	sub	RT	sub										
Freeny, Jonathan       5       4       0       0       LB       LB       LB       LB       LB       LB       Sub       U       U       U       U         Garfney, Tyler       0       0       0       1       U       V <td>Flowers, Trey</td> <td>12</td> <td>4</td> <td>0</td> <td>0</td> <td>sub</td> <td>sub</td> <td>sub</td> <td>sub</td> <td>sub</td> <td>sub</td> <td>sub</td> <td>sub</td> <td>RE</td> <td>RE</td> <td>LE</td> <td>RE</td> <td></td> <td></td> <td></td> <td></td>	Flowers, Trey	12	4	0	0	sub	sub	sub	sub	sub	sub	sub	sub	RE	RE	LE	RE				
affney, Tyler       0       0       0       1       Normal and the state of the state	Foster, D.J.	3	0	0	9	Х	sub	Х	Х	sub	sub	Х	Х	Х	Х	Х	Х				
Saroppolo, Jimmy       4       2       6       2       QB       QB       X       X       sub       dnp       dn	Freeny, Jonathan	5	4		-	LB	LB	LB	LB	sub			_								
Bission Service         12         0         0         0         Sub         Su	Gaffney, Tyler	-	-	-									Х								
arissom, Geneo       7       0       0       0       0       v       sub       su	Garoppolo, Jimmy					QB	QB		Х	sub	dnp	dnp	sub			dnp	dnp				
Baron, Cay       8       6       0       3       X       X       sub       sub       sub       TE       TE       TE       TE       X       TE       X       TE       X       TE       <	Gostkowski, Stephen				-	sub	sub	sub	sub	sub	sub	sub	sub	sub	sub	sub	sub				
tarbor, Clay       3       0       0       1       X       sub       su	Grissom, Geneo	-	-		-			1					sub				sub				
tamilton, Woodrow       2       1       0       6       No       DT       sub       X	Gronkowski, Rob		-	-				sub		TE	TE	TE	TE	TE	Х	TE					
tarmon, Duron       12       3       0       0       sub       sub       DB       sub       DB       sub       DB       sub       DB       sub       Bub       Sub       Su						Х	sub	sub	sub				I			1	г				
Hightower, Dont'a       10       10       0       2       LB       X       X       LB       LB <td></td>																					
Topologan, Chris         11         10         0         1         WR			-														-				
Ohmon, Anthony         4         1         0         1         sub         X         sub         Sub /</td <td></td>																					
ones, Cyrus         8         0         0         4         sub         sub <td>-</td> <td></td> <td></td> <td></td> <td></td> <td></td> <td></td> <td></td> <td>WR</td> <td>WR</td> <td></td> <td></td> <td>WR</td> <td>WR</td> <td>X</td> <td>WR</td> <td>sub</td> <td></td> <td></td> <td></td> <td></td>	-								WR	WR			WR	WR	X	WR	sub				
ones, Jonathan         12         0         0         Sub         S									cub	cub			v	cub	cub		cub				
Karras, Ted       12       1       0       0       RG       sub       s			-																		
Kilgo, Darius       0       0       0       1         Ging, Brandon       12       0       0       0       sub			-	-	-																
Ing, Brandon       12       0       0       sub       <						KG	Sub														
Ant       2       0       0       2       X       sub	-	-	-	-		sub	sub	sub	sub	sub	sub	sub	sub	sub	sub	sub					
Bind Hold         A         C         A         C         A         C         A         C         A         C         A         C         A         C         A         C         A         C         A         C         A         C         A         C         A         C				-		Sub	300	Jub	Sub	300	300	300	Sub								
cong, Chris       12       7       0       0       LE       LB	-	-	-	-																	
Ason, Shaq         12         11         0         0         sub         RG						IF	IF	IF	IF	sub	IF	IF	IF								
Intercention, Shea       10       2       0       2       sub       sub       sub       X       X       sub       sub       LB       L																					
Accourty, Devin       12       12       10       0       S																					
Attingo, Barkevious12000sub </td <td></td> <td></td> <td></td> <td>-</td> <td></td>				-																	
Alitchell, Malcolm11401WRsubsubsubsubsubsubsubsubWRsubSub <t< td=""><td><i>,</i>,</td><td></td><td></td><td></td><td></td><td></td><td></td><td></td><td></td><td></td><td></td><td></td><td></td><td></td><td></td><td></td><td></td><td></td><td></td><td></td><td></td></t<>	<i>,</i> ,																				
Ninkovich, Rob870002Subsub																					
Richards, Jordan10002sub <td></td>																					
Roberts, Elandon9312XsubdnpXsubLBsubLBLBLBLBsubsubsubRowe, Eric6506XXXXXSubRCB				-	-	sub	sub	sub	sub												
Rowe, Eric6506XXXXXXSubRCBRCBXDBDDDBDBDDDBDBDDDBDDDBDD <td></td>																					
Rayan, Logan       12       10       0       0       RCB       RCB <t< td=""><td></td><td>6</td><td></td><td></td><td></td><td></td><td></td><td></td><td></td><td></td><td></td><td></td><td></td><td></td><td></td><td></td><td></td><td></td><td></td><td></td><td></td></t<>		6																			
Gruggs, Greg       0       0       0       2       X       X       X         Sheard, Jabaal       11       8       0       1       RE       Sub       Sub </td <td></td>																					
Sheard, Jabaal11801RERERERERERERERERERERERERUSub <th< td=""><td>1</td><td></td><td></td><td>0</td><td>2</td><td>-</td><td>-</td><td>-</td><td></td><td></td><td>-</td><td></td><td></td><td>-</td><td>-</td><td></td><td></td><td></td><td></td><td></td><td></td></th<>	1			0	2	-	-	-			-			-	-						
Silater, Matthew10002sub	Sheard, Jabaal			-		RE	RE	RE			RE	RE	RE	sub	X	sub	sub				
Solder, Nate       11       11       0       1       X       LT	Slater, Matthew	10	0	0				sub	sub												
Thuney, Joe       12       12       10       0       LG       LG <thlg< th="">       LG       LG</thlg<>	Solder, Nate																				
Yalentine, Vincent       9       0       0       3       sub       sub       sub       xub       X       X       sub       sub <t< td=""><td></td><td></td><td></td><td>0</td><td></td><td></td><td></td><td></td><td></td><td></td><td></td><td></td><td></td><td></td><td></td><td></td><td></td><td></td><td></td><td></td><td></td></t<>				0																	
Yan Noy, Kyle       3       1       0       2       Image: Constraint of the state of	Valentine, Vincent			0	3																
Vaddle, LaAdrian         2         0         0         10         sub         X         X         sub         X	Van Noy, Kyle																				
Vhite, James         12         4         0         0         sub         sub         sub         sub         sub         RB         RB         RB	Waddle, LaAdrian					sub	Х	X	X	sub	X	X									
	White, James																				
	Totals			-	-		-	-	-	-	-	-			-					ı	



#### NEW ENGLAND PATRIOTS 2016 STATS PACK GAME-BY-GAME STARTERS

						2016 OFFENSI	VE STARTER	S BY GAME							
Date	Opp	oonent	WR	LT	LG	С	RG	RT	TE	WR	QB	RB	TE		
C	09/11 at	Arizona	C. Hogan	C. Fleming	J. Thuney	D. Andrews	T. Karras	M. Cannon	M. Benett	J. Edelman	J. Garoppolo	L. Blount	M. Mitchell (WR)		
C	09/18	Miami	C. Hogan	N. Solder	J. Thuney	D. Andrews	S. Mason	M. Cannon	M. Benett	J. Edelman	J. Garoppolo	L. Blount	C. Fleming		
C	09/22	Houston	C. Hogan	N. Solder	J. Thuney	D. Andrews	S. Mason	M. Cannon	M. Benett	J. Edelman	J. Brissett	L. Blount	C. Fleming		
1	10/02	Buffalo	C. Hogan	N. Solder	J. Thuney	D. Andrews	S. Mason	M. Cannon	M. Benett	J. Edelman	J. Brissett	L. Blount	D. Amendola (WR)		
1	10/09 at	Cleveland	C. Hogan	N. Solder	J. Thuney	D. Andrews	S. Mason	C. Fleming	R. Gronkowski	J. Edelman	T. Brady	L. Blount	M. Mitchell (WR)		
1	10/16	Cincinnati	C. Hogan	N. Solder	J. Thuney	D. Andrews	S. Mason	M. Cannon	R. Gronkowski	J. Edelman	T. Brady	L. Blount	M. Bennett		
1	10/23 at	Pittsburgh	C. Hogan	N. Solder	J. Thuney	D. Andrews	S. Mason	M. Cannon	R. Gronkowski	J. Edelman	T. Brady	L. Blount	M. Bennett		
1	10/30 at	Buffalo	C. Hogan	N. Solder	J. Thuney	D. Andrews	S. Mason	M. Cannon	R. Gronkowski	J. Edelman	T. Brady	J. White	M. Bennett		
1	11/13	Seattle	C. Hogan	N. Solder	J. Thuney	D. Andrews	S. Mason	M. Cannon	R. Gronkowski	J. Edelman	T. Brady	J. White	D. Amendola (WR)		
1	11/20 at	San Francisco	M. Mitchell	N. Solder	J. Thuney	D. Andrews	S. Mason	M. Cannon	M. Benett	J. Edelman	T. Brady	D. Lewis	J. Develin (RB)		
1	11/27 at	N.Y. Jets	C. Hogan	N. Solder	J. Thuney	D. Andrews	S. Mason	M. Cannon	R. Gronkowski	J. Edelman	T. Brady	J. White	D. Amendola (WR)		
1	12/04	Los Angeles	M. Mitchell	N. Solder	J. Thuney	D. Andrews	S. Mason	M. Cannon	D. Lewis (RB)	J. Edelman	T. Brady	J. White	D. Amendola (WR)		
1	12/12	Baltimore													
1	12/18 at	Denver													
1	12/24	N.Y. Jets													
0	01/01 at	Miami													
	,		2016 DEFENSIVE STARTERS BY GAME												
Date	Орр	oonent	LE	DT	DT	RE	LB	LB	LB	LCB	RCB	S	S		
Date	<b>Op</b> 09/11 at	Arizona	C. Long	A. Branch	M. Brown	RE J. Sheard	LB J. Collins	LB D. Hightower	J. Freeny	M. Butler	L. Ryan	P. Chung	D. McCourty		
Date (	<b>Op</b> 09/11 at 09/18	oonent	C. Long C. Long	A. Branch A. Branch	M. Brown M. Brown	RE J. Sheard J. Sheard	LB J. Collins J. Collins	LB D. Hightower J. Freeny	J. Freeny J. Coleman (DB)	M. Butler M. Butler	L. Ryan L. Ryan	P. Chung P. Chung	D. McCourty D. McCourty		
Date C	<b>Opp</b> 09/11 at 09/18 09/22	<b>Donent</b> Arizona <mark>Miami</mark> Houston	C. Long C. Long C. Long	A. Branch A. Branch A. Branch	M. Brown M. Brown M. Brown	RE J. Sheard J. Sheard J. Sheard	LB J. Collins J. Collins J. Collins	LB D. Hightower J. Freeny J. Freeny	J. Freeny J. Coleman (DB) D. Harmon (DB)	M. Butler M. Butler M. Butler	L. Ryan L. Ryan L. Ryan	P. Chung P. Chung P. Chung	D. McCourty D. McCourty D. McCourty		
Date () () () () () () () () () () () () ()	<b>Opp</b> 09/11 at 09/18 09/22 10/02	oonent Arizona Miami Houston Buffalo	C. Long C. Long C. Long C. Long	A. Branch A. Branch A. Branch A. Branch	M. Brown M. Brown M. Brown M. Brown	RE J. Sheard J. Sheard J. Sheard J. Sheard	LB J. Collins J. Collins J. Collins J. Collins	LB D. Hightower J. Freeny J. Freeny D. Hightower	J. Freeny J. Coleman (DB) D. Harmon (DB) J. Freeny	M. Butler M. Butler M. Butler M. Butler	L. Ryan L. Ryan L. Ryan L. Ryan	P. Chung P. Chung P. Chung P. Chung	D. McCourty D. McCourty D. McCourty D. McCourty D. McCourty		
Date 0 0 0 1 1	<b>Opp</b> 09/11 at 09/18 09/22 10/02 10/09 at	Arizona Miami Houston Buffalo Cleveland	C. Long C. Long C. Long C. Long A. Branch	A. Branch A. Branch A. Branch A. Branch W. Hamilton	M. Brown M. Brown M. Brown M. Brown M. Brown	RE J. Sheard J. Sheard J. Sheard J. Sheard J. Sheard	LB J. Collins J. Collins J. Collins J. Collins J. Collins	LB D. Hightower J. Freeny J. Freeny D. Hightower D. Hightower	J. Freeny J. Coleman (DB) D. Harmon (DB) J. Freeny R. Ninkovich	M. Butler M. Butler M. Butler M. Butler M. Butler	L. Ryan L. Ryan L. Ryan L. Ryan L. Ryan	P. Chung P. Chung P. Chung P. Chung P. Chung	D. McCourty D. McCourty D. McCourty D. McCourty D. McCourty D. McCourty		
Date 0 0 0 1 1 1	Opr 09/11 at 09/18 09/22 10/02 10/09 at 10/16	Arizona Arizona Miami Houston Buffalo Cleveland Cincinnati	C. Long C. Long C. Long C. Long	A. Branch A. Branch A. Branch A. Branch W. Hamilton A. Branch	M. Brown M. Brown M. Brown M. Brown M. Brown M. Brown	RE J. Sheard J. Sheard J. Sheard J. Sheard J. Sheard J. Sheard	LB J. Collins J. Collins J. Collins J. Collins J. Collins D. Hightower	LB D. Hightower J. Freeny J. Freeny D. Hightower D. Hightower E. Roberts	J. Freeny J. Coleman (DB) D. Harmon (DB) J. Freeny	M. Butler M. Butler M. Butler M. Butler	L. Ryan L. Ryan L. Ryan L. Ryan L. Ryan L. Ryan	P. Chung P. Chung P. Chung P. Chung P. Chung P. Chung P. Chung	D. McCourty D. McCourty D. McCourty D. McCourty D. McCourty D. McCourty D. McCourty		
Date 0 0 0 1 1 1 1 1 1 1	<b>Opp</b> 09/11 at 09/18 09/22 10/02 10/09 at 10/16 10/23 at	Arizona Miami Houston Buffalo Cleveland Cleveland Pittsburgh	C. Long C. Long C. Long C. Long A. Branch C. Long C. Long	A. Branch A. Branch A. Branch W. Branch W. Hamilton A. Branch A. Branch	M. Brown M. Brown M. Brown M. Brown M. Brown M. Brown A. Johnson	RE J. Sheard J. Sheard J. Sheard J. Sheard J. Sheard J. Sheard J. Sheard	LB J. Collins J. Collins J. Collins J. Collins J. Collins D. Hightower J. Collins	LB D. Hightower J. Freeny D. Hightower D. Hightower E. Roberts D. Hightower	J. Freeny J. Coleman (DB) D. Harmon (DB) J. Freeny R. Ninkovich D. Harmon (DB) R. Ninkovich	M. Butler M. Butler M. Butler M. Butler M. Butler M. Butler M. Butler	L. Ryan L. Ryan L. Ryan L. Ryan L. Ryan L. Ryan E. Rowe	P. Chung P. Chung P. Chung P. Chung P. Chung P. Chung P. Chung	D. McCourty D. McCourty D. McCourty D. McCourty D. McCourty D. McCourty D. McCourty D. McCourty		
Date 0 0 0 1 1 1 1 1 1 1 1	Opp1 09/11 at 09/18 09/22 10/02 10/09 at 10/16 10/23 at 10/30 at	Arizona Miami Houston Buffalo Cleveland Cincinnati Pittsburgh Buffalo	C. Long C. Long C. Long C. Long A. Branch C. Long C. Long C. Long	A. Branch A. Branch A. Branch A. Branch W. Hamilton A. Branch A. Branch A. Branch	M. Brown M. Brown M. Brown M. Brown M. Brown M. Brown A. Johnson M. Brown	RE J. Sheard J. Sheard J. Sheard J. Sheard J. Sheard J. Sheard J. Sheard J. Sheard	LB J. Collins J. Collins J. Collins J. Collins D. Hightower J. Collins D. Hightower	LB D. Hightower J. Freeny J. Freeny D. Hightower E. Roberts D. Hightower E. Roberts	J. Freeny J. Coleman (DB) D. Harmon (DB) J. Freeny R. Ninkovich D. Harmon (DB) R. Ninkovich R. Ninkovich	M. Butler M. Butler M. Butler M. Butler M. Butler M. Butler M. Butler M. Butler	L. Ryan L. Ryan L. Ryan L. Ryan L. Ryan L. Ryan E. Rowe E. Rowe	P. Chung P. Chung P. Chung P. Chung P. Chung P. Chung P. Chung P. Chung	D. McCourty D. McCourty D. McCourty D. McCourty D. McCourty D. McCourty D. McCourty D. McCourty		
Date C C C C C C C C C C C C C	Opp11 at 09/18 09/22 10/02 10/09 at 10/16 10/23 at 10/30 at 11/13	Arizona Miami Houston Buffalo Cleveland Cincinnati Pittsburgh Buffalo Seattle	C. Long C. Long C. Long A. Branch C. Long C. Long C. Long A. Branch	A. Branch A. Branch A. Branch W. Hamilton A. Branch A. Branch A. Branch M. Brown	M. Brown M. Brown M. Brown M. Brown M. Brown A. Johnson M. Brown T. Flowers (RE)	RE J. Sheard J. Sheard J. Sheard J. Sheard J. Sheard J. Sheard J. Sheard D. Hightower (LB)	LB J. Collins J. Collins J. Collins J. Collins D. Hightower J. Collins D. Hightower R. Ninkovich	LB D. Hightower J. Freeny D. Hightower D. Hightower E. Roberts D. Hightower E. Roberts E. Roberts	J. Freeny J. Coleman (DB) D. Harmon (DB) J. Freeny R. Ninkovich D. Harmon (DB) R. Ninkovich R. Ninkovich D. Harmon (DB)	M. Butler M. Butler M. Butler M. Butler M. Butler M. Butler M. Butler M. Butler	L. Ryan L. Ryan L. Ryan L. Ryan L. Ryan L. Ryan E. Rowe E. Rowe L. Ryan	P. Chung P. Chung P. Chung P. Chung P. Chung P. Chung P. Chung P. Chung P. Chung	D. McCourty D. McCourty D. McCourty D. McCourty D. McCourty D. McCourty D. McCourty D. McCourty D. McCourty D. McCourty		
Date () () () () () () () () () () () () ()	Opp 09/11 at 09/18 09/22 10/02 at 10/09 at 10/16 10/23 at 10/30 at 11/13 11/20 at	Arizona Miami Houston Buffalo Cleveland Cincinnati Pittsburgh Buffalo Seattle San Francisco	C. Long C. Long C. Long A. Branch C. Long C. Long C. Long A. Branch A. Branch	A. Branch A. Branch A. Branch A. Branch W. Hamilton A. Branch A. Branch A. Branch	M. Brown M. Brown M. Brown M. Brown M. Brown A. Johnson M. Brown T. Flowers (RE)	RE J. Sheard J. Sheard J. Sheard J. Sheard J. Sheard J. Sheard J. Sheard J. Sheard	LB J. Collins J. Collins J. Collins J. Collins D. Hightower J. Collins D. Hightower	LB D. Hightower J. Freeny J. Freeny D. Hightower E. Roberts D. Hightower E. Roberts	J. Freeny J. Coleman (DB) D. Harmon (DB) J. Freeny R. Ninkovich D. Harmon (DB) R. Ninkovich R. Ninkovich	M. Butler M. Butler M. Butler M. Butler M. Butler M. Butler M. Butler M. Butler	L. Ryan L. Ryan L. Ryan L. Ryan L. Ryan L. Ryan E. Rowe E. Rowe	P. Chung P. Chung P. Chung P. Chung P. Chung P. Chung P. Chung P. Chung	D. McCourty D. McCourty D. McCourty D. McCourty D. McCourty D. McCourty D. McCourty D. McCourty		
Date () () () () () () () () () () () () ()	Opp 09/11 at 09/18 a 09/22 10/02 at 10/09 at 10/23 at 10/30 at 11/13 11/20 at 11/27 at	Arizona Miami Houston Buffalo Cleveland Cincinnati Pittsburgh Buffalo Seattle	C. Long C. Long C. Long A. Branch C. Long C. Long C. Long A. Branch	A. Branch A. Branch A. Branch W. Hamilton A. Branch A. Branch A. Branch M. Brown	M. Brown M. Brown M. Brown M. Brown M. Brown A. Johnson M. Brown T. Flowers (RE) T. Flowers (RE) M. Brown (RE)	RE J. Sheard J. Sheard J. Sheard J. Sheard J. Sheard J. Sheard D. Hightower (LB) D. Hightower (LB)	LB J. Collins J. Collins J. Collins J. Collins D. Hightower J. Collins D. Hightower R. Ninkovich	LB D. Hightower J. Freeny D. Hightower D. Hightower E. Roberts D. Hightower E. Roberts E. Roberts	J. Freeny J. Coleman (DB) D. Harmon (DB) J. Freeny R. Ninkovich D. Harmon (DB) R. Ninkovich D. Harmon (DB) E. Rowe (DB) E. Rowe (DB)	M. Butler M. Butler M. Butler M. Butler M. Butler M. Butler M. Butler M. Butler	L. Ryan L. Ryan L. Ryan L. Ryan L. Ryan E. Rowe E. Rowe L. Ryan L. Ryan L. Ryan	P. Chung P. Chung P. Chung P. Chung P. Chung P. Chung P. Chung P. Chung P. Chung	D. McCourty D. McCourty		
Date 0 0 0 0 0 0 0 0 0 0 0 0 0	Opr 29/11 at 29/18 4 29/22 4 10/02 4 10/03 at 10/23 at 10/30 at 11/13 4 11/27 at 12/04 4	Arizona Miami Houston Buffalo Cleveland Cincinnati Pittsburgh Buffalo Seattle Sant Francisco N.Y. Jets Los Angeles	C. Long C. Long C. Long A. Branch C. Long C. Long C. Long A. Branch A. Branch	A. Branch A. Branch A. Branch W. Hamilton A. Branch A. Branch A. Branch M. Brown M. Brown	M. Brown M. Brown M. Brown M. Brown M. Brown A. Johnson M. Brown T. Flowers (RE)	RE J. Sheard J. Sheard J. Sheard J. Sheard J. Sheard J. Sheard J. Sheard D. Hightower (LB) D. Hightower (LB)	LB J. Collins J. Collins J. Collins J. Collins J. Collins D. Hightower J. Collins D. Hightower R. Ninkovich R. Ninkovich	LB D. Hightower J. Freeny D. Hightower D. Hightower E. Roberts D. Hightower E. Roberts E. Roberts E. Roberts S. McLellin	J. Freeny J. Coleman (DB) D. Harmon (DB) J. Freeny R. Ninkovich D. Harmon (DB) R. Ninkovich D. Harmon (DB) E. Rowe (DB)	M. Butler M. Butler M. Butler M. Butler M. Butler M. Butler M. Butler M. Butler M. Butler M. Butler	L. Ryan L. Ryan L. Ryan L. Ryan L. Ryan E. Rowe E. Rowe L. Ryan L. Ryan	P. Chung P. Chung P. Chung P. Chung P. Chung P. Chung P. Chung P. Chung P. Chung P. Chung	D. McCourty D. McCourty		
Date	Opr 29/11 at 29/18 a 29/22 a 10/02 at 10/16 at 10/13 at 11/13 at 11/20 at 11/27 at 12/04 a	Arizona Miami Houston Buffalo Cleveland Cincinnati Pittsburgh Buffalo Seattle San Francisco N.Y. Jets Los Angeles Baltimore	C. Long C. Long C. Long C. Long A. Branch C. Long C. Long A. Branch A. Branch T. Flowers	A. Branch A. Branch A. Branch W. Hamilton A. Branch A. Branch M. Brown M. Brown A. Branch	M. Brown M. Brown M. Brown M. Brown M. Brown A. Johnson M. Brown T. Flowers (RE) T. Flowers (RE) M. Brown (RE)	RE J. Sheard J. Sheard J. Sheard J. Sheard J. Sheard J. Sheard D. Hightower (LB) D. Hightower (LB)	LB J. Collins J. Collins J. Collins J. Collins D. Hightower J. Collins D. Hightower R. Ninkovich R. Ninkovich	LB D. Hightower J. Freeny D. Hightower D. Hightower E. Roberts D. Hightower E. Roberts S. McLellin K. Van Noy	J. Freeny J. Coleman (DB) D. Harmon (DB) J. Freeny R. Ninkovich D. Harmon (DB) R. Ninkovich D. Harmon (DB) E. Rowe (DB) E. Rowe (DB)	M. Butler M. Butler M. Butler M. Butler M. Butler M. Butler M. Butler M. Butler M. Butler M. Butler	L. Ryan L. Ryan L. Ryan L. Ryan L. Ryan E. Rowe E. Rowe L. Ryan L. Ryan L. Ryan	P. Chung P. Chung	D. McCourty D. McCourty		
Date	Opp 09/11 at 19/28 10/02 10/02 at 10/03 at 10/23 at 10/23 at 11/13 11/20 at 11/27 at 12/04 12/12 12/18 at	Arizona Miami Houston Buffalo Cleveland Cleveland Cincinnati Pittsburgh Buffalo Seattle San Francisco N.Y. Jets Los Angeles Baltimore Denver	C. Long C. Long C. Long C. Long A. Branch C. Long C. Long A. Branch A. Branch T. Flowers	A. Branch A. Branch A. Branch W. Hamilton A. Branch A. Branch M. Brown M. Brown A. Branch	M. Brown M. Brown M. Brown M. Brown M. Brown A. Johnson M. Brown T. Flowers (RE) T. Flowers (RE) M. Brown (RE)	RE J. Sheard J. Sheard J. Sheard J. Sheard J. Sheard J. Sheard D. Hightower (LB) D. Hightower (LB)	LB J. Collins J. Collins J. Collins J. Collins D. Hightower J. Collins D. Hightower R. Ninkovich R. Ninkovich	LB D. Hightower J. Freeny D. Hightower D. Hightower E. Roberts D. Hightower E. Roberts S. McLellin K. Van Noy	J. Freeny J. Coleman (DB) D. Harmon (DB) J. Freeny R. Ninkovich D. Harmon (DB) R. Ninkovich D. Harmon (DB) E. Rowe (DB) E. Rowe (DB)	M. Butler M. Butler M. Butler M. Butler M. Butler M. Butler M. Butler M. Butler M. Butler M. Butler	L. Ryan L. Ryan L. Ryan L. Ryan L. Ryan E. Rowe E. Rowe L. Ryan L. Ryan L. Ryan	P. Chung P. Chung	D. McCourty D. McCourty		
Date	Opr 29/11 at 29/18 a 29/22 a 10/02 at 10/16 at 10/13 at 11/13 at 11/20 at 11/27 at 12/04 a	Arizona Miami Houston Buffalo Cleveland Cincinnati Pittsburgh Buffalo Seattle San Francisco N.Y. Jets Los Angeles Baltimore	C. Long C. Long C. Long C. Long A. Branch C. Long C. Long A. Branch A. Branch T. Flowers	A. Branch A. Branch A. Branch W. Hamilton A. Branch A. Branch M. Brown M. Brown A. Branch	M. Brown M. Brown M. Brown M. Brown M. Brown A. Johnson M. Brown T. Flowers (RE) T. Flowers (RE) M. Brown (RE)	RE J. Sheard J. Sheard J. Sheard J. Sheard J. Sheard J. Sheard D. Hightower (LB) D. Hightower (LB)	LB J. Collins J. Collins J. Collins J. Collins D. Hightower J. Collins D. Hightower R. Ninkovich R. Ninkovich	LB D. Hightower J. Freeny D. Hightower D. Hightower E. Roberts D. Hightower E. Roberts S. McLellin K. Van Noy	J. Freeny J. Coleman (DB) D. Harmon (DB) J. Freeny R. Ninkovich D. Harmon (DB) R. Ninkovich D. Harmon (DB) E. Rowe (DB) E. Rowe (DB)	M. Butler M. Butler M. Butler M. Butler M. Butler M. Butler M. Butler M. Butler M. Butler M. Butler	L. Ryan L. Ryan L. Ryan L. Ryan L. Ryan E. Rowe E. Rowe L. Ryan L. Ryan L. Ryan	P. Chung P. Chung	D. McCourty D. McCourty		



# **2016 New England Patriots Roster**

AS OF DECEMBER 6, 2016

NU	MFRT	CAL	ROST	<b>FFR</b>

				ALPH	ABETICAL	ROS	TER		
#	NAME	POS	HT	WT	BORN	YR	COLLEGE	H.S. HOMETOWN	
6	Allen, Ryan	Р	6-2	220	2/28/1990	4	Louisiana Tech	Salem, Ore.	1.1
80	Amendola, Danny	WR	5-11	190	11/2/1985	8	Texas Tech	The Woodlands, Texas	6
60	Andrews, David	С	6-3	295	7/10/1992	2	Georgia	Johns Creek, Ga.	1
88	Bennett, Martellus	TE	6-6	275	3/10/1987	9	Texas A&M	Taylor, Texas	1
29	Blount, LeGarrette	RB	6-0	250	12/5/1986	7	Oregon	Perry, Fla.	1
38	Bolden, Brandon	RB	5-11	220	1/26/1990	5	Mississippi	Baton Rouge, La.	1
12	Brady, Tom	QB	6-4	225	8/3/1977	17	Michigan	San Mateo, Calif.	1
97	Branch, Alan	DL	6-6	350	12/29/1984	10	Michigan	Rio Ranch. N.M.	1
90	Brown, Malcom	DL	6-2	320	2/2/1994	2	Texas	Brenham, Texas	2
21	Butler, Malcolm	CB	5-11	190	3/2/1990	3	West Alabama	Vicksburg, Miss.	2
61	Cannon, Marcus	OL	6-5	335	5/6/1988	6	Texas Christian	Odessa, Texas	2
49	Cardona, Joe	LS	6-3	245	4/16/1992	2	Navy	El Cajon, Calif.	2
23	Chung, Patrick	S	5-11	215	8/19/1987	8	Oregon	Rancho Cucamonga, Calif.	2
22	Coleman, Justin	DB	5-11	190	3/27/1993	2	Tennessee	Brunswick, Ga.	2
46	Develin, James	FB	6-3	255	7/23/1988	4	Brown	Gilbertsville, Pa.	2
43	Ebner, Nate	DB	6-0	220	12/14/1988	5	Ohio State	Dublin, Ohio	2
11	Edelman, Julian	WR	5-10	200	5/22/1986	8	Kent State	Redwood City, Calif.	2
71	Fleming, Cameron	OL	6-6	320	9/3/1992	3	Stanford	Houston, Texas	3
98	Flowers, Trey	DL	6-2	265	8/16/1993	2	Arkansas	Huntsville, Al.	3
27	Foster, D.J.	RB	6-0	195	11/22/1993	R	Arizona State	Scottsdale, Ariz.	3
10	Garoppolo, Jimmy	QB	6-2	225	11/2/1991	3	Eastern Illinois	Arlington, III.	3
3	Gostkowski, Stephen	К	6-1	215	1/28/1984	11	Memphis	Madison, Miss.	3
92	Grissom, Geneo	DL	6-4	265	6/4/1992	2	Oklahoma	Hutchinson, Kan.	3
74	Hamilton, Woodrow	DL	6-3	315	12/20/1992	R	Mississippi	Raleigh, Miss.	3
30	Harmon, Duron	DB	6-1	205	1/24/1991	4	Rutgers	Magnolia, Del.	4
54	Hightower, Dont'a	LB	6-3	265	3/12/1990	5	Alabama	Lewisburg, Tenn.	4
15	Hogan, Chris	WR	6-1	210	10/24/1988	4	Monmouth	Wykoff, N.J.	4
24	Jones, Cyrus	CB	5-10	200	11/29/1993	R	Alabama	Baltimore, Md.	5
31	Jones, Jonathan	DB	5-10	190	9/20/1993	R	Auburn	Carrollton, Ga.	5
75	Karras, Ted	G	6-4	305	3/15/1993	R	Illinois	Indianapolis, Ind.	5
96	Kilgo, Darius	DT	6-3	319	12/14/1991	2	Maryland	Matthews, N.C.	5
36	King, Brandon	DB	6-2	220	6/8/1993	2	Auburn	Alabaster, Ala.	5
82	Lengel, Matt	TE	6-7	266	12/27/1990	1	Eastern Kentucky	Mechanicsburg, Pa.	5
33	Lewis, Dion	RB	5-8	195	9/27/1990	5	Pittsburgh	Blairstown, N.J.	6
95	Long, Chris	DE	6-3	270	3/28/1985	9	Virginia	Charlottesville, Va.	6
69	Mason, Shaq	OL	6-1	310	8/28/1993	2	Georgia Tech	Columbia, Tenn.	6
58	McClellin, Shea	LB	6-3	250	8/1/1989	5	Boise State	Marsing, Idaho	6
32	McCourty, Devin	DB	5-10	195	8/13/1987	7	Rutgers	Montvale, N.J.	6
51	Mingo, Barkevious	LB	6-4	240	10/4/1990	4	LSU	West Monroe, La.	7
19	Mitchell, Malcolm	WR	6-1	200	7/20/1993	R	Georgia	Valdosta, Ga.	7
50	Ninkovich, Rob	LB	6-2	260	2/1/1984	11	Purdue	Blue Island, Ill.	7
37	Richards, Jordan	DB	5-11	210	1/21/1993	2	Stanford	Folsom, Calif.	7
52	Roberts, Elandon	LB	6-0	235	4/22/1994	R	Houston	Port Arthur, Texas	8
25	Rowe, Eric	DB	6-1	205	10/3/1992	2	Utah	Klein, Texas	8
26	Ryan, Logan	CB	5-11	195	2/9/1991	4	Rutgers	Voorhees, N.J.	8
93	Sheard, Jabaal	DL	6-3	265	5/10/1989	6	Pittsburgh	Hollywood, Fla.	9
18	Slater, Matthew	WR	6-0	205	9/9/1985	9	UCLA	Anaheim, Calif.	9
77	Solder, Nate	т	6-8	325	4/12/1988	6	Colorado	Buena Vista, Colo.	9
62	Thuney, Joe	OL.	6-5	305	11/18/1992	R	North Carolina State	Centerville, Ohio	9
99	Valentine, Vincent	DT	6-3	320	2/23/1994	R	Nebraska	Edwardsville, Ill.	9
53	Van Noy, Kyle	LB	6-3	243	3/26/1991	3	Brigham Young	Reno, Nev.	9
68	Waddle, LaAdrian	OL	6-6	315	7/21/1991	4	Texas Tech	Columbus, Texas	9
28	White, James	RB	5-10	205	2/3/1992	3	Wisconsin	Ft. Lauderdale, Fla.	9
<u> </u>		=				-			

ALDHARETICAL DOSTED

	NAME	POS
3	Stephen Gostkowski	К
6	Ryan Allen	P
10	Jimmy Garoppolo	QB
11	Julian Edelman	WR
12	Tom Brady	QB
15	Chris Hogan	WR
18	Matthew Slater	WR
19	Malcolm Mitchell	WR
21	Malcolm Butler	CB
22	Justin Coleman	DB
23	Patrick Chung	S
24	Cyrus Jones	CB
25	Eric Rowe	DB
26	Logan Ryan	СВ
27	D.J. Foster	RB
28	James White	RB
29	LeGarrette Blount	RB
30	Duron Harmon	DB
31	Jonathan Jones	DB
32	Devin McCourty	DB
33	Dion Lewis	RB
36	Brandon King	DB
37	Jordan Richards	DB
38	Brandon Bolden	RB
30 43	Nate Ebner	DB
46	James Develin	FB
49	Joe Cardona	LS
50	Rob Ninkovich	LB
51	Barkevious Mingo	LB
52	Elandon Roberts	LB
53	Kyle Van Noy	LB
54	Dont'a Hightower	LB
58	Shea McClellin	LB
60	David Andrews	С
61	Marcus Cannon	OL
62	Joe Thuney	OL
68	LaAdrian Waddle	OL
69	Shaq Mason	OL
71	Cameron Fleming	OL
74	Woodrow Hamilton	DL
75	Ted Karras	G
77	Nate Solder	т
80	Danny Amendola	WR
82	Matt Lengel	TE
88	Martellus Bennett	TE
90	Malcom Brown	DL
92	Geneo Grissom	DL
93	Jabaal Sheard	DL
95	Chris Long	DE
96	Darius Kilgo	DT
97	Alan Branch	DL
		DL
98	Trey Flowers	

PRA	CTI	CE	SO	UAD

		-
#	NAME	POS
16	Devin Lucien	WR
17	DeAndrew White	WR
35	Tyler Gaffney	RB
44	Trevor Bates	LB
47	Glenn Gronkowski	FB
59	Trevor Reilly	LB
64	Chris Barker	OL
65	Jamil Douglas	OL
66	Chase Farris	OL

RESERVE/P.U.P.

POS

G

т

NAME

Tre' Jackson

Sebastian Vollmer

	RESERVE/P.U.P									
#	NAME	POS	HT	WT	BORN	YR	COLLEGE	H.S. HOMETOWN		#
63	Jackson, Tre'	G	6-4	320	12/14/1992	2	Florida State	Jesup, Ga.	6	63
76	Vollmer, Sebastian	Т	6-8	320	7/10/1984	8	Houston	Kaarst, Germany	7	76

WΤ

ΗТ

6-2 275

6-2 247

6-4 308

6-4 295

6-0 220

6-3 234

6-2 200

6-5 245

6-0 192

POS

OL

LB

OL

OL

RB

FB

WR

LB

WR

BORN

8/3/1990

8/28/1993

2/28/1992

4/8/1993

4/20/1991

3/25/1993

6/26/1993

1/17/1988

10/16/1991

YR COLLEGE

R Maine

2

R

3

R

R

2 Alabama

3 Utah

Nevada

Arizona State

Kansas State

Arizona State

Ohio State

Stanford

#### **RESERVE/INJURED LIST**

PRACTICE SQUAD

NAME

Barker, Chris

Bates, Trevor

Farris, Chase

Gaffney, Tyler

Lucien, Devin

Reilly, Trevor

White, DeAndrew

Gronkowski, Glenn

Douglas, Jamil

#

64 44

65

66

35

47

16

59

17

	RESERVE/INJURED LIST									RESERVE/INJURED LIST		
#	NAME	POS	HT	WT	BORN	YR	COLLEGE	H.S. HOMETOWN	#	NAME	POS	
7	Brissett, Jacoby	QB	6-4	235	12/11/1993	R	North Carolina State	West Palm Beach, Fla.	7	Jacoby Brissett	QB	
55	Freeny, Jonathan	LB	6-2	255	6/15/1989	5	Rutgers	Coconut Creek, Fla.	55	Jonathan Freeny	LB	
87	Gronkowski, Rob	TE	6-6	265	5/14/1989	7	Arizona	Pittsburgh, Pa.	83	Greg Scruggs	TE	
83	Scruggs, Greg	TE	6-3	277	8/17/1990	5	Louisville	Cincinnati, Ohio	87	Rob Gronkowski	TE	

H.S. HOMETOWN

Etiwanda, Calif.

Cypress, Calif.

Elyria, Ohio

Encino, Calif.

Westbrook, Maine

San Diego, Calif.

Williamsville, N.Y.

Valley Center, Calif.

Houston, Texas

#### HEAD COACH: BILL BELICHICK

ASSISTANTS: Steve Belichick, Safeties; Josh Boyer, Cornerbacks; Moses Cabrera, Head Strength and Conditioning; Brian Daboll, Tight Ends; Brendan Daly, Defensive Line; Ivan Fears, Running Backs; Brian Flores, Linebackers; James Hardy, Assistant Strength and Conditioning; Joe Judge, Special Teams; Josh McDaniels, Offensive Coordinator/Quarterbacks; Chad O'Shea, Wide Receivers; Matt Patricia, Defensive Coordinator; Dante Scarnecchia, Offensive Line; Jerry Schuplinski, Assistant Quarterbacks; Ray Ventrone, Asst. Special Teams.

# **2016 NUMERICAL ROSTER**

	December 6, 2016									
#	NAME	POS	HT	WT	AGE	YR	COLLEGE	HOW ACQ.		
3	Stephen Gostkowski	K	6-1	215	32	11	Memphis	D4b-06		
6	Ryan Allen	Р	6-2	220	26	4	Louisiana Tech	FA-13		
10	Jimmy Garoppolo	QB	6-2	225	25	3	Eastern Illinois	D2-14		
11	Julian Edelman	WR	5-10	200	30	8	Kent State	D7a-09		
12	Tom Brady	QB	6-4	225	39	17	Michigan	D6b-00		
15	Chris Hogan	WR	6-1	210	28	4	Monmouth	RFA (BUF)-16		
18	Matthew Slater	WR	6-0	205	31	9	UCLA	D5-08		
19	Malcolm Mitchell	WR	6-1	200	23	R	Georgia	D4-16		
21	Malcolm Butler	CB	5-11	190	26	3	West Alabama	FA-14		
22	Justin Coleman	DB	5-11	190	23	2	Tennessee	FA-15		
23	Patrick Chung	S	5-11	215	29	8	Oregon	FA-13		
24	Cyrus Jones	CB	5-10	200	23	R	Alabama	D2-16		
25	Eric Rowe	DB	6-1	205	24	2	Utah	TR (PHI)-16		
26	Logan Ryan	CB	5-11	195	25	4	Rutgers	D3a-13		
27	D.J. Foster	RB	6-0	195	23	R	Arizona State	FA-16		
28	James White	RB	5-10	205	24	3	Wisconsin	D4b-14		
29	LeGarrette Blount	RB	6-0	250	30	7	Oregon	FA-14		
30	Duron Harmon	DB	6-1	205	25	4	Rutgers	D3b-13		
31	Jonathan Jones	DB	5-10	190	23	R	Auburn	FA-16		
32	Devin McCourty	DB	5-10	195	29	7	Rutgers	D1-10		
33	Dion Lewis	RB	5-8	195	26	5	Pittsburgh	FA-15		
36	Brandon King	DB	6-2	220	23	2	Auburn	FA-15		
37	Jordan Richards	DB	5-11	210	23	2	Stanford	D2-15		
38	Brandon Bolden	RB	5-11	220	26	5	Mississippi	FA-12		
43	Nate Ebner	DB	6-0	220	27	5	Ohio State	D6-12		
46	James Develin	FB	6-3	255	28	4	Brown	FA-12		
49	Joe Cardona	LS	6-3	245	24	2	Navy	D5-15		
50	Rob Ninkovich	LB	6-2	260	32	11	Purdue	FA-09		
51	Barkevious Mingo	LB	6-4	240	26	4	Louisiana State	TR (CLE)-16		
52	Elandon Roberts	LB	6-0	235	22	R	Houston	D6b-16		
53	Kyle Van Noy	LB	6-3	243	25	3	Brigham Young	TR (DET)-16		
54	Dont'a Hightower	LB	6-3	265	26	5	Alabama	D1b-12		
58	Shea McClellin	LB	6-3	250	27	5	Boise State	UFA (CHI)-16		
60	David Andrews	С	6-3	295	24	2	Georgia	FA-15		
61	Marcus Cannon	OL	6-5	335	28	6	Texas Christian	D5a-11		
62	Joe Thuney	OL	6-5	305	24	R	North Carolina State	D3a-16		
68	LaAdrian Waddle	OL	6-6	315	25	4	Texas Tech	CW (DET)-15		
69	Shaq Mason	OL	6-1	310	23	2	Georgia Tech	D4c-15		
71	Cameron Fleming	OL	6-6	320	24	3	Stanford	D4c-14		
74	Woodrow Hamilton	DL	6-3	315	23	R	Mississippi	FA-16		
75	Ted Karras	G	6-4	305	23	R	Illinois	D6c-16		
77	Nate Solder	Т	6-8	325	28	6	Colorado	D1-11		
80	Danny Amendola	WR	5-11	190	31	8	Texas Tech	UFA (STL)-13		
82	Matt Lengel	TE	6-7	266	25	1	Eastern Kentucky	FA-16		
88	Martellus Bennett	TE	6-6	275	29	9	Texas A&M	TR (CHI)-16		
90	Malcom Brown	DL	6-2	320	22	2	Texas	D1-15		
92	Geneo Grissom	DL	6-4	265	24	2	Oklahoma	D3-15		
93	Jabaal Sheard	DL	6-3	265	27	6	Pittsburgh	UFA (CLE)-15		
95	Chris Long	DE	6-3	270	31	9	Virginia	FA-16		
96	Darius Kilgo	DT	6-3	319	24	2	Maryland	CW (DEN)-16		
97	Alan Branch	DL	6-6	350	31	10	Michigan	FA-14		
98	Trey Flowers	DL	6-2	265	23	2	Arkansas	D4a-15		
99	Vincent Valentine	DT	6-3	320	22	R	Nebraska	D3c-16		

ŧ	NAME	POS	HT	WT	AGE	YR	COLLEGE	HOW ACQ.
16	Devin Lucien	WR	6-2	200	23	R	Arizona State	D7-16
17	DeAndrew White	WR	6-0	192	25	2	Alabama	FA-16
35	Tyler Gaffney	RB	6-0	220	25	3	Stanford	CW (CAR)-14
44	Trevor Bates	LB	6-2	247	23	R	Maine	FA-16
47	Glenn Gronkowski	FB	6-3	235	23	R	Kansas State	FA-16
59	Trevor Reilly	LB	6-5	245	28	3	Utah	FA-16
64	Chris Barker	OL	6-2	275	26	2	Nevada	FA-16
65	Jamil Douglas	OL	6-4	308	24	2	Arizona State	FA-16
66	Chase Farris	OL	6-4	295	23	R	Ohio State	FA-16

RESERVE/P.U.P.										
#	NAME	POS	HT	WT	AGE	YR	COLLEGE	HOW ACQ.		
63	Tre' Jackson	G	6-4	320	23	2	Florida State	D4b-15		
76	Sebastian Vollmer	Т	6-8	320	32	8	Houston	D2d-09		

#### **RESERVE/INJURED LIST** NAME ΗT WТ AGE COLLEGE (IR DATE) POS YR # Jacoby Brissett QB 6-4 235 22 North Carolina State (08/07/2016) 7 R 6-2 255 27 (10/15/2016) 55 Jonathan Freeny LB 5 Rutgers 83 Greg Scruggs ΤE 6-3 277 26 5 Louisville (10/15/2016) 87 27 (12/03/2016) TE 265 Rob Gronkowski 6-6 7 Arizona



# 2016 POSITIONAL ROSTER

	December 6, 2016								
		BOS		WT	DEFENSE (2				
# DEFEN	NAME ISIVE LINE (9)	POS	HT	WT	BORN	YR	COLLEGE	H.S. HOMETOWN	
97	Branch, Alan	DL	6-6	350	12/29/1984	10	Michigan	Rio Rancho, N.M.	
90	Brown, Malcom	DL	6-2	320	2/2/1994	2	Texas	Brenham, Texas	
98	Flowers, Trey	DL	6-2	265	8/16/1993	2	Arkansas	Huntsville, Ala.	
92	Grissom, Geneo	DL	6-4	265	6/4/1992	2	Olklahoma	Hutchinson, Kan.	
74	Hamilton, Woodrow	DL	6-3	315	12/20/1992	R	Mississippi	Raleigh, Miss.	
96	Kilgo, Darius	DT	6-3	319	12/14/1991	2 9	Maryland	Matthews, N.C.	
95 93	Long, Chris Sheard, Jabaal	DE DL	6-3 6-3	275 265	3/28/1985 5/10/1989	9 6	Virgina Pittsburgh	Charlottesville, Va. Hollywood, Fla.	
99	Valentine, Vincent	DT	6-3	320	2/23/1994	R	Nebraska	Edwardsville, Ill.	
	ACKER (6)				_,,			,,	
54	Hightower, Dont'a	LB	6-3	265	3/12/1990	5	Alabama	Lewisburg, Tenn.	
58	McClellin, Shea	LB	6-3	250	8/1/1989	5	Boise State	Marsing, Idaho	
51	Mingo, Barkevious	LB	6-4	240	10/4/1990	4	Louisiana State	West Monroe, La.	
50	Ninkovich, Rob	LB	6-2	260	2/1/1984	11	Purdue	Blue Island, Ill.	
52	Roberts, Elandon	LB	6-0	235	4/22/1994	R	Houston	Port Arthur, Texas	
53 DEFEN	Van Noy, Kyle ISIVE BACK (12)	LB	6-3	243	3/26/1991	3	Brigham Young	Reno, Nev.	
21	Butler, Malcolm	CB	5-11	190	3/2/1990	3	West Alabama	Vicksburg, Miss.	
23	Chung, Patrick	S	5-11	215	8/19/1987	8	Oregon	Rancho Cucamonga, Calif.	
22	Coleman, Justin	DB	5-11	190	3/27/1993	2	Tennessee	Brunswick, Ga.	
43	Ebner, Nate	DB	6-0	220	12/14/1988	5	Ohio State	Dublin, Ohio	
30	Harmon, Duron	DB	6-1	205	1/24/1991	4	Rutgers	Magnolia, Del.	
24	Jones, Cyrus	CB	5-10	200	11/29/1993	R	Alabama	Baltimore, Md.	
31	Jones, Jonathan	DB	5-10	190	9/20/1993	R	Auburn	Carrollton, Ga.	
36	King, Brandon	DB	6-2	220	6/8/1993	2	Auburn	Alabaster, Ala.	
32 37	McCourty, Devin Richards, Jordan	DB	5-10 5-11	195	8/13/1987	7 2	Rutgers	Montvale, N.J.	
25	Rowe, Eric	DB DB	6-1	210 205	1/21/1993 10/3/1992	2	Stanford Utah	Folsom, Calif. Klein, Texas	
26	Ryan, Logan	CB	5-11	195	2/9/1991	4	Rutgers	Voorhees, N.J.	
20	rtyany Logan	65	5 11	195	OFFENSE (2		Ratgero	10011003/1151	
#	NAME	POS	нт	WT	BORN	YR	COLLEGE	H.S. HOMETOWN	
OFFEN	SIVE LINE (8)								
60	Andrews, David	С	6-3	295	7/10/1992	2	Georgia	Johns Creek, Ga.	
61	Cannon, Marcus	OL	6-5	335	5/6/1988	6	Texas Christian	Odessa, Texas	
71	Fleming, Cameron	OL	6-6	320	9/3/1992	3	Stanford	Houston, Texas	
75	Karras, Ted	G	6-4	305	3/15/1993	R	Illinois	Indianapolis, Ind.	
69 77	Mason, Shaq Soldor, Nato	OL T	6-1 6-8	310	8/28/1993	2 6	Georgia Tech Colorado	Columbia, Tenn.	
62	Solder, Nate Thuney, Joe	OL	6-5	325 305	4/12/1988 11/18/1992	R	North Carolina State	Buena Vista, Co. Centerville, Ohio	
68	Waddle, LaAdrian	OL	6-6	315	7/21/1991	4	Texas Tech	Columbus, Texas	
	FERBACK (2)	02	00	515	,,21,1551			columbus, rexus	
12	Brady, Tom	QB	6-4	225	8/3/1977	17	Michigan	San Mateo, Calif.	
10	Garoppolo, Jimmy	QB	6-2	225	11/2/1991	3	Eastern Illinois	Arlington Heights, Ill.	
	RECEIVER (5)								
80	Amendola, Danny	WR	5-11	190	11/2/1985	8	Texas Tech	The Woodlands, Texas	
11	Edelman, Julian	WR	5-10	200	5/22/1986	8	Kent State	Redwood City, Calif.	
15	Hogan, Chris	WR	6-1	210	10/24/1988	4	Monmouth	Wykoff, N.J.	
19 18	Mitchell, Malcolm Slater, Matthew	WR WR	6-1 6-0	200 205	7/20/1993 9/9/1985	R 9	Georgia UCLA	Valdosta, Ga. Anaheim, Calif.	
	ING BACK (6)	WK	0-0	205	5/5/1905	9	UCLA	Ananeim, Cain.	
29	Blount, LeGarrette	RB	6-0	250	12/5/1986	7	Oregon	Perry, Fla.	
38	Bolden, Brandon	RB	5-11	220	1/26/1990	5	Mississippi	Baton Rouge, La.	
46	Develin, James	FB	6-3	255	7/23/1988	4	Brown	Gilbertsville, Pa.	
27	Foster, D.J.	RB	6-0	195	11/22/1993	R	Arizona State	Scottsdale, Ariz.	
33	Lewis, Dion	RB	5-8	195	9/27/1990	5	Pittsburgh	Blairstown, N.J.	
28	White, James	RB	5-10	205	2/3/1992	3	Wisconsin	Ft. Lauderdale, Fla.	
	END (2)								
88	Bennett, Martellus	TE	6-6	275	3/10/1987	9	Texas A&M	Taylor, Texas	
82	Lengel, Matt	TE	6-7	266	12/27/1990 SPECIALISTS	1	Eastern Kentucky	Mechanicsburg, Pa.	
#	NAME	POS	нт	WT	BORN	YR	COLLEGE	H.S. HOMETOWN	
	ALISTS (3)								
6	Allen, Ryan	Р	6-2	220	2/28/1990	4	Louisiana Tech	Salem, Ore.	
49	Cardona, Joe	LS	6-3	245	4/16/1992	2	Navy	El Cajon, Calif.	
3	Gostkowski, Stephen	K	6-1	215	1/28/1984	11	Memphis	Madison, Miss.	
					RESERVE/PU				
#	NAME	POS	ΗT	WT	BORN	YR	COLLEGE	H.S. HOMETOWN	
	VE/PUP (2) Jackson, Tre'	G	6-4	220	12/14/1002	2	Elorida State	Josup Ga	
63 76	Vollmer, Sebastian	T	6-8	320 320	12/14/1992 7/10/1984	2	Florida State Houston	Jesup, Ga. Kaarst, Germany	
70	volinici, ocuastian		0-0		ESERVE/INJU			Marsy Germany	
#	NAME	POS	нт	WT	BORN	YR	COLLEGE	H.S. HOMETOWN	
	VE/INJURED (4)								
7	Brissett, Jacoby	QB	6-4	235	12/11/1993	R	North Carolina State	West Palm Beach, Fla.	
55	Freeny, Jonathan	LB	6-2	255	6/15/1989	5	Rutgers	Coconut Creek, Fla.	
87	Gronkowski, Rob	TE	6-6	265	5/14/1989	7	Arizona	Pittsburgh, Pa.	
83	Scruggs, Greg	TE	6-3	277	8/17/1990	5	Louisville	Cincinnati, Ohio	



# HOW THE PATRIOTS WERE BUILT

UPDATED: December 6, 2016

DATED	: December 6, 2016			
<u>YEAR</u> 2000	DRAFTEES (26) Tom Brady (6b)	<u>VETERAN FREE AGENTS (10</u>	WAIVERS (2) / )) <u>TRADES (4)</u>	ROOKIE AND FIRST-YEAR <u>FREE AGENTS (11)</u>
2006	Stephen Gostkowski (4b)			
2008	Matthew Slater (5)			
009	Julian Edelman (7a)	Rob Ninkovich (5) (NO)		
2010	Devin McCourty (1)			
2011	Nate Solder (1) Marcus Cannon (5a)			
2012	Dont'a Hightower (1b) Nate Ebner (6)			Brandon Bolden (fa) James Develin (fa) (CIN)
2013	Logan Ryan (3a) Duron Harmon (3b)	Danny Amendola (fa) (DAL)		Ryan Allen (fa)
2014	Jimmy Garoppolo (2) James White (4b) Cameron Fleming (4c)	LeGarrette Blount (fa) (TEN) Alan Branch (2) (ARI) Patrick Chung (2) (NE)		Malcolm Butler (fa)
2015	Malcom Brown (1) Jordan Richards (2) Geneo Grissom (3) Trey Flowers (4a) Shaq Mason (4c) Joe Cardona (5)	Dion Lewis (5) (PHI) Jabaal Sheard (2) (CLE)	LaAdrian Waddle (fa) CW (DET)	David Andrews (fa) Justin Coleman (fa) (MIN) Brandon King (fa)
2016	Cyrus Jones (2) Joe Thuney (3a) Vincent Valentine (3c) Malcolm Micthell (4) Elandon Roberts (6b) Ted Karras (6c)	Chris Hogan (fa) (SF) Chris Long (1) (STL) Shea McClellin (1) (CHI)	Martellus Bennett (2) (tr-CHI) Darius Kilgo (6) CW (DEN) Barkevious Mingo (1) (tr-CLE) Eric Rowe (2) (tr-PHI) Kyle Van Noy (2) (tr-DET)	D.J. Foster (fa) Woodrow Hamilton (fa) Jonathan Jones (fa) Matt Lengel (fa) (CIN)
	am in parenthesis is the play ates round drafted	ver's prior team	RESERVE/PUP: (2) Tre' Jackson (4b)	RESERVE/INJURED (4) Jacoby Brissett (3b)
_ india	sator non drafted free agent	c	Sobaction Vollmor (2d)	Jonathan Froony (fa) (MIA)

(fa) - indicates non-drafted free agents

Sebastian Vollmer (2d)

Jonathan Freeny (fa) (MIA) Rob Gronkowski (2a) Greg Scruggs (7) (SEA)



10

# **UNOFFICIAL DEPTH CHART**

## Unofficial depth chart compiled by Patriots media relations

	Unomicial depth ch	lart complied by Patriots ma		
WR:	15 Chris Hogan	80 Danny Amendola	18 Matthew Slater	
LT:	77 Nate Solder	68 LaAdrian Waddle		
LG:	62 Joe Thuney	69 Shaq Mason		
C:	60 David Andrews	75 Ted Karras		
RG:	69 Shaq Mason	75 Ted Karras		
RT:	61 Marcus Cannon	71 Cameron Fleming		
TE:	87 Rob Gronkowski	88 Martellus Bennett	82 Matt Lengel	
WR:	11 Julian Edelman	19 Malcolm Mitchell		
QB:	12 Tom Brady	10 Jimmy Garoppolo		
RB:	28 James White	33 Dion Lewis	46 James Develin	
RB:	29 LeGarrette Blount	38 Brandon Bolden	27 D.J. Foster	
LE:	95 Chris Long	DE 92 Geneo Grissom	FENSE	
DT:	97 Alan Branch		06 Doriuo Kilao	
DT:	90 Malcom Brown	74 Woodrow Hamilton 99 Vincent Valentine	96 Darius Kilgo	
RE:	98 Trey Flowers	93 Jabaal Sheard		
LB:	<u>52 Elandon Roberts</u>	51 Barkevious Mingo		
LB:	54 Dont'a Hightower	53 Kyle Van Noy		
LB:	50 Rob Ninkovich	58 Shea McClellin		
RCB:		25 Eric Rowe	24 Cyrus Jones	
LCB:	21 Malcolm Butler	22 Justin Coleman	<u>31</u> Jonathan Jones	
S:	23 Patrick Chung	30 Duron Harmon	37 Jordan Richards	
S:	32 Devin McCourty	43 Nate Ebner	36 Brandon King	
			AL TEAMS	
К:	3 Stephen Gostkowski			
Р:	6 Ryan Allen			
H:	6 Ryan Allen			
PR:	80 Danny Amendola	24 Cyrus Jones	11 Julian Edelman	
KR:	24 Cyrus Jones	80 Danny Amendola	18 Matthew Slater	27 D.J. Foster
LS:	49 Joe Cardona	DRONUNCI		
LeGar Joe C Steph Geneo	y Amendola rette Blount ardona en Gostkowski o Grissom a Hightower	am-men-DOLE-uh LUH-gare-et BLUNT car-DOAN-a gost-COW-ski GEE-no don-TAY	ATION GUIDE Ted Karras Matt Lengel Barkevious Mingo Jabaal Sheard Joe Thuney	CARE-us LENG-guhl bar-KEY-vee-us juh-BALL SHEERD TOO-nee



# **2016 TRANSACTIONS**

7/21/2016 Johnson, C.J.

Released

JULY, 2016

10/1/2016

10/1/2016

10/3/2016 10/5/2016

10/5/2016

10/7/2016

10/8/2016

10/8/2016

10/11/2016

10/12/2016

10/12/2016

Hughes III, John

Brown, Da'Ron

Gause, Quentin

Brissett, Jacoby

Silberman, Ian

Evans, Shaquelle

Gronkowski, Glenn

Hamilton, Woodrow

Cooper, Jonathan

Harbor, Clay Farris, Chase

#### UPD

		4 20	
JAN	UAR	Y, 2U	16

6/16/2016 Bissett, Jacoby

Signed/Draft Choice

UPDATED: December 6, 2016							
JANUARY, 20							
1/25/2016	Barker, Chris	Signed to a future contract					
1/25/2016	Carter, DeAndre	Signed to a future contract					
1/25/2016 1/25/2016	Iosefa, Joey Melvin, Rashaan	Signed to a future contract Signed to a future contract					
1/25/2016	Milton, Keavon	Signed to a future contract					
1/25/2016	Thompson, Cedric	Signed to a future contract					
1/25/2016	Vaughters, James	Signed to a future contract					
1/25/2016	Vereen, Brock	Signed to a future contract					
1/26/2016	Vellano, Joe	Signed to a future contract					
FEBRUARY, 2 2/17/2016	<b>016</b> Johnson, Leonard	Released					
MARCH, 2016	5						
3/2/2016	Chandler, Scott	Released					
3/2/2016 3/4/2016	LaFell, Brandon Fleming, Darius	Released Released					
3/9/2016	Humber, Ramon	Signed					
3/9/2016	Fletcher, Dane	Released					
3/11/2016	Hogan, Chris	Signed					
3/11/2016 3/15/2016	Kearse, Frank Ebner, Nate	Signed Re-signed					
3/15/2016	Cooper, Jonathan	Acquired Via Trade (Arizona)					
3/15/2016	Jones, Chandler	Traded to Arizona					
3/17/2016	Bennett, Martellus	Acquired Via Trade (Chicago)					
3/18/2016 3/18/2016	Brown, Donald Long, Chris	Signed Signed					
3/18/2016	McClellin, Shea	Signed					
3/24/2016	Washington, Nate	Signed					
3/30/2016	Biggers, E.J.	Signed					
APRIL, 2016							
4/4/2016	Harbor, Clay	Signed					
4/4/2016 4/7/2016	Knighton, Terrance Kuhn, Markus	Signed Signed					
4/11/2016	Gaffney, Tyler	Released					
4/12/2016	Blount, LaGarrette	Signed					
4/12/2016	Coleman, Justin	Signed					
4/12/2016	King, Brandon	Signed					
4/13/2016 4/14/2016	Easley, Dominique Gaffney, Tyler	Released Signed					
4/15/2016	Jones, Chris	Released					
4/15/2016	Kitchen, Ishmaa'ily	Released					
4/22/2016	Steward, Tony	Signed					
4/22/2016 4/29/2016	Yount, Christian Jones, Cyrus	Signed Drafted					
4/29/2016	Thuney, Joe	Drafted					
4/29/2016	Brissett, Jacoby	Drafted					
4/29/2016	Valentine, Jacoby	Drafted					
4/30/2016 4/30/2016	Mitchell, Malcolm Grugier-Hill, Kamu	Drafted Drafted					
4/30/2016	Roberts, Elandon	Drafted					
4/30/2016	Karras, Ted	Drafted					
4/30/2016	Lucien, Devin	Drafted					
MAY, 2016							
5/2/2016	Melvin Rashaan	Released					
5/2/2016	Vaughters, James	Released					
5/6/2016	Jones, Cyrus	Signed/Draft Choice					
5/6/2016	Thuney, Joe	Signned/Draft Choice					
5/6/2016 5/6/2016	Valentine, Vincent Mitchell, Malcolm	Signed/Draft Choice Signed/Draft Choice					
5/6/2016	Grugier-Hill, Kamu	Signed/Draft Choice					
5/6/2016	Roberts, Elandon	Signed/Draft Choice					
5/6/2016	Karras, Ted	Signed/Draft Choice					
5/6/2016 5/6/2016	Lucien, Devin Bentley, V'Angeloa	Signed/Draft Choice Signed					
5/6/2016	Foster, D.J.	Signed					
5/6/2016	Hamilton, Woodrow	Signed					
5/6/2016	Johnson, D.J.	Signed					
5/6/2016	Jones, Jonathan	Signed					
5/6/2016 5/6/2016	LeBlanc, Cre'von Scheu, Steven	Signed Signed					
5/6/2016	Williams, Bryce	Signed					
5/6/2016	Iosefa, Joey	Released					
5/9/2016	Johnson, Anthony	Signed					
5/9/2016	Bostic, Jonathan Steward, Tony	Traded to Detroit Released					
5/11/2016 5/13/2016	Iosefa, Joey	Signed					
	2000ru, 500y	0.9.100					
JUNE, 2016	Williams Michael	Peleased					
6/10/2016	Williams, Michael	Released Signed/Draft Choice					

//21/2016	Johnson, C.J.	Released
7/21/2016	Yount, Christian	Released
7/24/2016	Kerbyson, Kyler	Signed
7/24/2016	Sunseri, Vinnie	Signed
		-
7/27/2016	Halapio, Jon	Signed
7/27/2016	Pascoe, Bear	Signed
AUGUST, 20:	16	
8/14/2016	Kerbyson, Kyler	Released
8/16/2016	Vereen, Brock	Released
8/22/2016	Bentley, V'Angelo	Released
8/22/2016	Pascoe, Bear	Released
8/22/2016	Thompson, Cedric	Released
8/23/2016	Biggers, E.J.	Released
8/23/2016	Brown, Donald	Released
8/23/2016	Kearse, Frank	Released
8/24/2016	Washington, Nate	Released
8/25/2016	Mingo, Barkevious	Acquired Via Trade (Cleveland)
8/29/2016	Knighton, Terrance	Released
8/29/2016	Strork, Bryan	Released
8/29/2016	Jackson, Tre'	Placed on Reserve/P.U.P.
	Humber, Ramon	
8/30/2016		Released
8/30/2016	Milton, Keavon	Released
8/30/2016	Scheu, Steven	Released
8/30/2016	Lewis, Dion	Placed on Reserve/P.U.P.
8/30/2016	Vollmer, Sebastian	Placed on Reserve/P.U.P.
SEPTEMBER,	2016	
9/3/2016	Barker, Chris	Released
9/3/2016	Carter, DeAndre	Released
9/3/2016		
	Dobson, Aaron	Released
9/3/2016	Gaffney, Tyler	Released
9/3/2016	Grissom, Geneo	Released
9/3/2016	Grugier-Hill, Kamu	Released
9/3/2016	Halapio, Jon	Released
9/3/2016	Hamilton, Woodrow	Released
9/3/2016	Harper, Chris	Released
9/3/2016	Iosefa, Joey	Released
9/3/2016	Johnson, Rufus	Released
9/3/2016	Kuhn, Markus	Released
9/3/2016	LeBlanc, Cre'von	Released
9/3/2016	Lucien, Devin	Released
9/3/2016	Martin, Keshawn	Released
9/3/2016	Roberts, Darryl	Released
9/3/2016	Snyder, Kevin	Released
9/3/2016	Sunseri, Vinnie	Released
9/3/2016	Vellano, Joe	Released
9/3/2016	Williams, Bryce	Released
9/4/2016	Barker, Chris	Signed to the practice squad
9/4/2016	DeBord, Clay	Signed to the practice squad
9/4/2016	Grissom, Geneo	Signed to the practice squad
9/4/2016	Hamilton, Woodrow	Signed to the practice squad
9/4/2016	Johnson, Rufus	Signed to the practice squad
9/4/2016	Lucien, Devin	Signed to the practice squad
9/5/2016	Sankey, Bishop	Signed to the practice squad
9/5/2016	Street, Devin	Signed to the practice squad
9/6/2016	Hilton, Mike	Signed to the practice squad
9/6/2016	Sunseri, Vinnie	Signed to the practice squad
9/7/2016	Rowe, Eric	Acquired Via Trade (Philadelphia)
9/7/2016	Kline, Josh	Released
9/7/2016	Gause, Quentin	Signed to the practice squad
9/7/2016	Johnson, Rufus	Released from the practice squad
9/13/2016	Hilton, Mike	Released from the practice squad
9/14/2016	White, DeAndrew	Signed to the practice squad
9/15/2017	Silberman, Ian	Signed to the practice squad
9/15/2017	DeBord, Clay	Released from the practice squad
9/26/2017	Johnson, Anthony	Released
9/27/2016	Hughes III, John	Signed
9/27/2016	Brown, Da'Ron	Signed to the practice squad
9/28/2016	Johnson, Anthony	Signed to the practice squad
9/28/2016	Silberman, Ian	Released from the practice squad
		· · · · · · · · · · · · · · · · · · ·
	16	
OCTOBER, 20		Signed
10/1/2016	Scruggs, Greg	Signed
10/1/2016	Gronkowski, Glenn	Signed to the practice squad

Signed to the practice squad Released Released from the practice squad Released Signed to the practice squad Released from the practice squad Placed on Reserve/Injured Signed from the practice squad Released Signed to the practice squad Signed to the practice squad Released from the practice squad

actice squad actice squad ne practice squad



# **2016 TRANSACTIONS**

#### OCTOBER, 2016 (continued)

10/15/2016	Grissom, Geneo
10/15/2016	Johnson, Anthony
10/15/2016	Freeny, Jonathan
10/15/2016	Scruggs, Greg
10/17/2016	Gaffney, Tyler
10/17/2016	Gronkowski, Glenn
10/18/2016	Douglas, Jamil
10/18/2016	Silberman, Ian
10/20/2016	Reilly, Trevor
10/20/2016	Evans, Shaquelle
10/24/2016	Johnson, Anthony
10/24/2016	Sunseri, Vinnie
10/25/2016	Van Noy, Kyle
10/25/2016	Derby, AJ
10/25/2016	Gary, Shamiel
10/26/2016	Johnson, Anthony
10/26/2016	Farris, Chase
10/29/2016	Gaffney, Tyler
10/31/2016	Collins, Jamie

#### NOVEMBER, 2016

11/1/2016	Farris, Chase
11/1/2016	Traylor, Austin
11/2/2016	Lengel, Matt
11/7/2016	Bates, Trevor
11/7/2016	Gronkowski, Glenn
11/10/2016	Gaffney, Tyler
11/12/2016	Lewis, Dion
11/12/2016	Backman, Kennard
11/12/2016	Gaffney, Tyler
11/12/2016	Traylor, Austin
11/15/2016	Backman, Kennard
11/16/2016	Gronkowski, Glenn
11/26/2016	Gary, Shamiel
11/28/2016	Foster, D.J.
11/28/2016	Kiilgo, Darius
11/29/2016	Backman, Kennard
11/30/2016	Foster, D.J.
11/30/2016	Gronkowski, Glenn

#### DECEMBER, 2016

12/2/2016	Gronkowski, Glenn
12/2/2016	Backman, Kennard
12/3/2016	Gronkowski, Rob
12/3/2016	Foster, D.J.

Signed from the practice squad Signed from the practice squad Placed on Reserve/Injured Placed on Reserve/Injured Signed from the practice squad Signed from the practice squad Signed to the practice squad Released from the practice squad Signed to the practice squad Released from the practice squad Released Released from the practice squad Acquired Via Trade (Detroit) Traded to Denver Signed to the practice squad Signed to the practice squad Released from the practice squad Signed from the practice squad Traded to Cleveland

Signed to the practice squad Signed to the practice squad Signed from Cincinnati practice squad Signed to the practice squad Released from the practice squad Released

Activated to the 53-man roster Signed to the practice squad Released from the practice squad Released from the practice squad Released from the practice squad Releases from the practice squad Released Claimed off Waivers (Denver) Signed to the practice squad Released from the practice squad

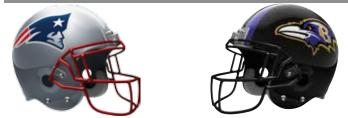
Signed to the practice squad Released from the practice squad Placed on Reserve/Injured Signed from the practice squad





Totals

#### HISTOR EDIES



The Patriots and Ravens have squared off eight times in the regular season and four times in the postseason, including two straight AFC Championship Games in 2011 and 2012, since the Baltimore franchise was founded fol-lowing the Cleveland Browns' move to Baltimore in 1996. All four postseason games have been played at Gillette Stadium. The Patriots are 2-2 against Baltimore all time in postseason play. The team's last met in the 2014 AFC Divisional Playoff game when the patri-

ots erased two different 14-point deficits in a 35-21 victory on Jan. 10, 2015.

ots erased two different 14-point deficits in a 35-21 victory on Jan. 10, 2015. The team's met in the regular season in 2013 in Baltimore on Dec. 22 with the Patriots taking a 41-7 victory. The Patriots and Ravens played in their first postseason meeting following the 2009 season with Baltimore taking a 33-14 win in a Wild Card matchup at Gillette Stadium on Jan. 10, 2010. The Patriots avenged that loss in the 2011 AFC Championship Game with a 23-20 victory over the Ravens at Gillette Stadium on Jan. 22, 2012, to advance to Super Bowl XLVI. The team's met for the second straight season in the 2012 AFC Championship Game at Gillette Stadium on Jan. 20, 2013, with Baltimore getting revenge for the 2011 AFC Championship loss with a 28-13 win to advance to the Super Bowl. The Patriots are 7-1 alltime against Baltimore in the regular season include

The Patriots are 7-1 all-time against Baltimore in the regular season, including 4-0 in home games.

The first meeting between the teams came during the Ravens' first season in Baltimore, when the Patriots prevailed 46-38 on Oct. 6, 1996. The 84 total points scored by both teams in that game rank as the second-highest total number of points in a game in Patriots history to the 86 points in a 43-43 tie with Onlyand in 106 4 with Oakland in 1964

#### REGULAR SEASON - PATRIOTS 7 RAVENS 1

	HEODEAN DEADON TATHIOTO 7, HAVENO T							
Date	Result	Score	H/A	Stadium				
10/06/96	W	46-38	A	Memorial Stadium				
01/02/00	W	20-3	Н	Foxboro Stadium				
11/28/04	W	24-3	Н	Gillette Stadium				
12/03/07	W	27-24	А	M&T Bank				
10/04/09	W	27-21	Н	Gillette Stadium				
10/17/10	W	23-20 (ot)	Н	Gillette Stadium				
09/23/12	L	30-31	Α	M&T Bank Stadium				
12/22/13	W	41-7	Α	M&T Bank Stadium				

PLAYOFFS - PATRIOTS 2, RAVENS 2								
Date	Result	Score	H/A	Stadium				
01/10/10	L	14-33	Н	Gillette Stadium				
01/22/12	W	23-20	Н	Gillette Stadium				
01/20/13	L	13-28	Н	Gillette Stadium				
01/10/15	W	35-31	Н	Gillette Stadium				

## TALE OF THE TAPE

#### PATRIOTS-RAVENS PREDECESSORS

From 1970-83, the Patriots faced the Baltimore Colts 27 times, posting a 12-15 record in those games. The Colts moved to Indianapolis prior to the 1984 season and Baltimore was without an NFL team until the Cleveland Browns moved to Baltimore and became the Ravens in 1996. Prior to the move, the Patriots were 4-11 against the Browns, including a 2-4 record against Cleve-land while Bill Belichick was the Browns' head coach from 1991-95.

#### PASSING PERFORMANCES

Tom Brady is slated to start against Baltimore in the regular season for the seventh time. He is 5-1 against the Ravens in in the regular season. TOM READY VS BALTIMORE (5.1)

REGULAR SEASON								
Date	H/A	Α	С	Yd	TD	1	W/L	Score
11/28/04	Ĥ	30	15	172	0	0	Ŵ	24-3
12/03/07	А	38	18	257	2	1	W	27-24
10/04/09	Н	32	21	258	1	0	W	27-21
10/17/10	Н	44	27	292	1	2	W	23-20 (ot)
09/23/12	Α	41	28	355	1	0	L	30-31`´
12/22/13	Α	26	14	172	1	0	W	41-7

#### TOM BRADY VS. BALTIMORE (2-2)

3

5-1

POSTSEASON								
Date	H/A	Α	С	Yd	TD	1	W/L	Score
01/10/10	Ĥ	42	23	154	2	З	Ĺ	14-33
01/22/12	Н	36	22	239	0	2	W	23-20
01/20/13	Н	54	29	320	1	2	L	13-28
<u>01/10/15</u>	Н	50	33	367	З	1	W	35-31
Total		182	107	1,080	6	8		2-2

211 123 1,486 6

#### **BRADY ON MONDAY NIGHT**

GB Tom Brady owns a 14-6 record when playing on Monday Night Football. His best statistical performance on Monday Night Football was in the 2011 season-opener when he completed 32-of-48 pass attempts for 517 yards and four touchdowns, including a 99-yard touchdown pass to Wes Welker in the win at Miami (9/12).

Brady has thrown three or more touchdowns in a Monday Night game nine including four four-touchdown performant

umes, incluui		Tour-						
<u>Date</u>	OPP.	ATT	CMP	YDS	TD	INT	LG	SCORE
09/09/02	Pit	43	29	294	З	0	40t	W, 30-14
12/16/02	@Ten	29	14	134	0	1	35	L, 7-24
11/03/03	@Den	35	20	350	З	1	66t	W, 30-26
11/22/04	@KC	26	17	315	1	0	48	W, 27-19
12/20/04	@Mia	29	18	171	З	4	31t	L, 28-29
11/07/05	Ind	33	22	265	З	0	35	L, 21-40
12/26/05	@NYJ	29	18	185	2	1	23	W. 31-21
10/30/06	@Min	43	29	372	4	1	45	W. 31-7
10/01/07	@Cin	32	25	231	З	1	23	W. 34-13
12/03/07	@Bal	38	18	257	2	1	43	W, 27-24
09/14/09	Buf	53	39	378	2	1	31	W. 25-24
11/30/09	@NO	36	21	237	Ο	2	47	L, 17-38
10/04/10	@MIA	24	19	153	1	0	17	Ŵ, 41-14
12/06/10	NYJ	29	21	326	4	0	50	W, 45-3
09/12/11	@MIA	48	32	517	4	1	99t	W, 38-24
11/21/11	KC	27	15	234	2	0	52t	W, 34-3
12/10/12	HOU	35	21	296	4	0	63T	W, 42-14
11/18/13	@CAR	40	29	296	1	1	37	L, 20-24
	◎KC	23	14	159	1	2	44t	L, 14-41
11/23/15	BUF	39	20	277	1	1	41	Ŵ, 20-13
Totals		691	441	5447	44	18	99t	14-6

Brady has 44 touchdown passes on Monday Night Football, the fourth most in Monday Night Football history, behind Brett Favre (69), Dan Marino (74) and Drew Brees (46).

#### QUARTERBACKS WITH THE MOST CAREER TOUCHDOWN PASSES ON MONDAY NIGHT FOOTBALL

<u>Player</u>	TD Passes on MNFI	<b>G</b> ames
Dan Marino	74	38
Brett Favre	69	38
Drew Brees	46	20
Tom Brady	44	20
Steve Young	42	25
Peyton Manning	38	18
Joe Montana	36	20

#### BELICHICK ON MONDAY NIGHT

Bill Belichick is 17-10 all-time on Monday Night Football, including 16-7 as head coach of the Patriots.

As head coach of the Patriots, Belichick is 8-6 on the road on Monday and 8-1 13at home.





#### CONSISTENT WINNERS

This week's game will be the second time that the Patriots and Ravens have played on Monday Night Football.

	PATRIOTS VS. RAVENS ON MONDAT MIGHT (1-0)					
Year	Date	Opponent	Score			
2007	12/03	at Baltimore	27-24 (W)			
LAST	REGUL	AR-SEAS	ON MEETING	)		
F	PATRIOT	'S 41, RA	VENS 7			

#### December 22, 2013 ★ M&T Bank Stadium

	1	2	3	4	Final
New England Patriots	14	З	З	21	- 41
Baltimore Ravens	0	0	0	7	- 7

The New England Patriots put on a performance worthy of a division champion as they breezed to a 41-7 victory over the defending Super Bowl Champion Baltimore Ravens. The Patriots were assured of their fifth straight AFC East title before the game started when Miami lost at Buffalo. It was the 21st time in its history and 15th time under owner Robert Kraft that New England qualified for the postseason. It was the 11th division crown for Bill Belichick, tying Don Shula for the most division titles since the 1970 merger.

Tom Brady also set a new NFL record with his 11th division title.

Rookie CB Logan Ryan had two interceptions, RB LeGarrette Blount had two rushing touchdowns and the Patriots snapped a four-game winning streak by Baltimore. The Patriots scored 21 points in the fourth quarter, including two defensive touchdowns to finish the rout.

After Blount scored his second TD on a 7-yard run with 2:05 to play to make it 27-7, DE Chandler Jones recovered an errant snap that eluded backup QB Tyrod Taylor that rolled into the end zone where he recovered the ball. S Tavon Wilson capped the scoring on the ensuing drive when he intercepted Taylor and returned the pick 74 yards for a score to make it 41-7.

The Patriots scored 41 points against a Baltimore defense that entered the game allowing just 14.3 points per game at home.

The Patriots took a 17-0 lead in the second quarter and extended the lead to 20-0 in the third quarter behind a defense that forced four turnovers and registered four sacks.

New England took a 7-0 lead on its second offensive possession when Blount finished a 6-play, 64-yard drive with a 1-yard touchdown run. The Patriots quickly got the ball back three plays later when QB Joe Flacco was intercepted by Ryan to give New England a first down at the Baltimore 47-yard line. A 34-yard pass from Brady to WR Danny Amendola helped get into position for Brady's 4-yard touchdown pass to RB Shane Vereen for a 14-0 first quarter lead.

The Patriots extended their lead to 17-0 on the first play of the third quarter when K Stephen Gostkowski drilled a 45-yard field goal. Midway through the third quarter Ryan intercepted Flacco for the second time and allowed the Patriots to start a drive at the Baltimore 43-yard line. That turnover helped lead to a 42-yard field goal by Gostkowski for a 20-0 New England lead.

Baltimore, who finished O-for-3 on fourth down, reached the New England 4-yard line late in the third quarter but DE Rob Ninkovich and S Duron Harmon stopped RB Ray Rice for no gain to end the scoring threat. New England caught a break in the beginning of the fourth quarter when Baltimore reached the New England 19-yard line. Ravens K Justin Tucker missed on a 37-yard field goal to end a streak of 33 straight successful attempts.

Flacco engineered a 9-play, 90-yard drive on the next series that ended with a 1-yard touchdown run by Flacco. But any chance of a comeback ended on the next offensive series when Flacco failed to connect on a pass to TE Dennis Pitta on fourth-and-10 from the Baltimore 48-yard line with just under seven minutes to play. New England responded by marching 48 yards on nine plays before Blount's 7-yard run made it 27-7 with 2:10 to play.

## LAST POSTSEASON MEETING: AFC DIVISIONAL PLAYOFF PATRIOTS 41, RAVENS 7

#### January 10, 2015 ★ Gillette Stadium

	1	2	3	4	Final
Baltimore Ravens	14	7	7	3	- 31
New England Patriots	7	7	7	14	- 35

Tom Brady passed for three touchdowns as the Patriots rallied from a 14-point second-half deficit to advance to the AFC Championship Game for fourth straight season.

The Patriots came back from two separate 14-point deficits. The Ravens scored on drives of 71 and 79 yards to start the game and build a 14-0 lead. The Patriots responded with a 78-yard drive, keyed by Brady's 16-yard pass to TE Rob Gronkowski on third-and-8, and culminated with his 4-yard scoring scramble.

In the middle of the second quarter, Brady completed a 23-yard pass to Gronkowski on third-and-8 to keep alive a 67-yard drive that ended with WR Danny Amendola's 15-yard game-tying touchdown catch.

The Ravens intercepted a Brady pass at their own 43-yard line with 1:03 left in the half to set up an 11-yard touchdown catch with three seconds remaining to give Baltimore a 21-14 halftime lead.

The Ravens' defense forced a three-and-out to begin the second half, and QB Joe Flacco responded with a 35-yard pass to WR Torrey Smith on a fourthand-6 to set up a 16-yard touchdown pass to RB Justin Forsett for a 28-14 lead with 10:22 to play in the third quarter.

Brady completed 7-of-9 passes on the next drive to pull the Patriots within seven points on a 5-yard touchdown pass to Gronkowski.

The Patriots defense forced a three-and-out and three plays later, Brady through a lateral to WR Julian Edelman, who then completed a 51-yard touchdown pass to Amendola to tie the game at 28-28.

The Ravens drove 16 plays and 73 yards and consumed almost eight minutes off the clock but were forced to settle for a field goal with 10:17 to play. Brady completed 8-of-9 passes on the ensuing drive and his 23-yard touchdown pass to WR Brandon LaFell gave New England its first lead of the game at 35-31 with 5:31 remaining.

The Ravens drove to the New England 36, but Flacco's long pass was intercepted in the end zone by S Duron Harmon with 1:39 left to clinch the victory.





## CONNECTIONS

#### NEW ENGLAND TIES

★ Ravens G Vladimir Ducasse played his college career at UMass.

★ Baltimore defensive line coach Joe Cullen was a four-year starting nose guard at UMass and went on to begin his coaching career at his alma mater as the running backs coach in 1990 and the defensive line coach in 1991.

★ Ravens **FB Kyle Juszczyk** played his college career at Harvard, and senior offensive assistant Craig Van Steeg served on the Crimson Tide coaching staff during the earlier years of his career.

★ Baltimore assistant offensive line coach Todd Washington worked for the Hartford Colonials of the United Football League in 2010.

#### **BALTIMORE AREA TIES**

★ Patriots head coach Bill Belichick was raised in Annapolis, Md. He was a standout prep athlete at Annapolis High and has since been inducted into the school's Hall of Fame. His first NFL coaching stint was served as a special assistant with the Baltimore Colts in 1975 before the team relocated to Indianapolis.

★ New England CB Cyrus Jones attended Gilman School in Baltimore, Md.

★ Patriots DT Darius Kilgo played his college career at Maryland.

#### FORMER PATRIOTS

★ Baltimore QB Ryan Mallett spent the 2011-13 seasons as the backup quarterback to Tom Brady in New England.

★ Ravens defensive coordinator Dean Pees was the Patriots linebackers coach from 2004-05 and went on to serve as the defensive coordinator form 2006-09.

★ Ravens WR Kamar Aiken appeared in one game for the Patriots in 2012.

#### FORMER RAVENS

★ Ravens G Vladimir Ducasse and WR/RS Devin Hester Sr. played with Patriots TE Martellus Bennett and LB Shea McClellin at the Chicago Bears while Baltimore offensive assistant Andy Bischoff also worked with Bennett and McClellin when he was the tight ends coach/staff coordinator in Chicago.

★ Baltimore OLB Elvis Dumervil played for the Broncos when Patriots offensive coordinator Josh McDaniels was the head coach in Denver, and Baltimore linebackers coach Dan Martindale was the defensive coordinator for the Broncos during that time as well.

★ Ravens **RB Terrance West** and Patriots **RB Dion Lewis** were teammates at the Cleveland Browns.

★ Baltimore G/C Jeremy Zuttah and Patriots RB LeGarrette Blount were teammates at the Tampa Bay Buccaneers.

\* Ravens offensive coordinator Marty Mornhinweg and offensive line

## CONNECTIONS (CONT'D)

<mark>coach Juan Castillo</mark> worked for the Eagles when Patriots <mark>WR Danny Amen-</mark> dola and <mark>RB Dion Lewis</mark> played in Philadelphia.

★ Baltimore tight ends coach Richard Angulo played for the Vikings when Patriots defensive line coach Brendan Daly was a defensive assistant and defensive line coach in Minnesota.

★ Ravens defensive line coach Joe Cullen worked in Cleveland when Patriots RB Dion Lewis played for the Browns.

★ Baltimore wide receivers coach Bobby Engram was a wide receiver for the Chicago Bears under Patriots running backs coach Ivan Fears who was the receivers coach in Chicago at the time.

Ravens secondary coach Leslie Frazier worked in Minnesota when Patriots defensive line coach Brendan Daly and wide receivers coach Chad
 O'Shea were with the Vikings.

#### FORMER COLLEGE TEAMMATES

★ Baltimore **RB Kenneth Dixon** and Patriots **P Ryan Allen** were teammates at Louisiana Tech.

★ Ravens G/T Alex Lewis played with Patriots DT Vincent Valentine at Nebraska.

★ Baltimore ILB C.J. Mosley played at Alabama when Patriots special teams coach Joe Judge was a football analyst/special teams assistant and when LB Dont'a Hightower and CB Cyrus Jones played for the team.

★ Ravens CB Jimmy Smith played with Patriots T Nate Solder at Colorado.

★ Baltimore G/T Rick Wagner and New England RB James White were teammates at Wisconsin.

★ Ravens WR Mike Wallace and Patriots RB Brandon Bolden played together at Mississippi.

★ Baltimore G/C Jeremy Zuttah played with New England DB Devin Mc-Courty at Rutgers.

★ Ravens defensive coordinator Dan Pees was the head coach at Kent State when Patriots cornerbacks coach Josh Boyer was a graduate assistant.

★ Baltimore running backs coach Thomas Hammock was the assistant head coach/running backs at Wisconsin when Patriots RB James White played for the Badgers.

★ Ravens defensive backs coach Chris Hewitt was a member of the Rutgers coaching staff when Patriots DB Duron Harmon, DB Devin McCourty and CB Logan Ryan played for the Scarlet Knights. Baltimore senior offensive assistant Craig Van Steeg also worked at Rutgers during McCourty's time with the team.

#### FORMER HIGH SCHOOL TEAMMATES

★ Ravens **S Matt Elam** and Patriots **QB Jacoby Brissett** were teammates at William T. Dwyer High School in Palm Beach Gardens, Fla.





## PATRIOTS 26, RAMS 10

December 4, 2016 ★ Gillette Stadium

	1	2	з	4	Final
Los Angeles Rams	0	0	3	7	- 10
New England Patriots	7	10	6	З	- 26

QB Tom Brady became the NFL's all-time leader in victroies among quarterbacks, earning his 201st career win by throwing for 269 yards and one touchdown to lead the New England Patriots to a 26-10 victory over the Los Angeles Rams.

The win improved the Patriots to 10-2 giving the Patriots 10 wins for the 14 conseuctive season (2003-16), joining San Francoisco (16) as the only teams to accomplish the feat.

New England outgained the Rams 402-162 for the game and held the Rams to just seven first downs. Los Angeles had just 25 yards and one first down at halftime.

K Stephen Gostkowski had a big day, kicking four toal field goals, including three field goals from over 40 yards with two 45-yarders and a 48-yarder.

New England built a 17-0 first half lead. and were in front, 26-3, before the Rams finally scored a touchdown with under two minutes to play.

The Patriots opened the game with an 8-play, 80-yard drive that was finished with a 43-yard touchdown run by RB LeGarrette Blount, his 13th rushing touchdown of the season and one touchdown shy of the Patriots single-season record of 14 by RB Curtis Martin in 1995 and 1996.

CB Malcolm Butler intercpted a QB Jared Goff pass at the Rams 37-yard line late in the first quarter. The Patriots truned the turnover into a touchdown when Brady connected with WR Chris Hogan on a 14-yard pass for a 14-0 lead early in the second quarter.

With 5:30 to play in the first half, the Patruots moved from their own 42yard line before settling for a 28-yard field goal by Gostkowski with 15 seconds to play in the first half for a 17-0 lead.

A 44-yard field goal in the third quarter by the Rams cut the lead to 17-3, but the Patriots next three drives ended in field goals for a 26-3 fourth quarter lead.

Los Angeles scored their only touchdown on a 1-yard touchdown pass from Goff to WR Kenny Britt with 1:20 to play. The score was set up when Goff connected with Britt for a 66-yard pass to the New England 1-yard line.



## **10-WIN SEASONS I**

The win over the Rams improved the Patriots to a 10-2 record. New England has reached at least 10 regular-season wins for 14 consecutive seasons, joining San Francisco [16] as the only teams to accomplish the feat.

Team	Years	Consecutive Seasons with 10+ Wins
San Francisco	1983-1998	16
New England	2003-2016	14
Indianapolis	2002-2010	9

1975-1981

## **10-WIN SEASONS I**

7

New England secured its 23rd 10-win season since the 1970 merger, tied with Pittsburgh and San Francisco for the second-most, behind Dallas' 25 10-win season since the merger.

#### MOST 10-WIN SEASONS SINCE 1970 MERGER

Team	10-win seasons
Dallas	25
New England	23
Pittsburgh	23
San Francisco	23
Denver	21
Miami	21
Philadelphia	20

Dallas

16

#### **DECEMBER REIGN**

The Patriots have the best record in the NFL in the month of December since 2001.

#### BEST WINNING PERCENTAGE IN DECEMBER SINCE 2001

Team	W	L	T	Pct.	
New England Patriots	55	10	0	.846	
Pittsburgh Steelers	47	19	0	.824	
Green Bay Packers	45	20	0	.692	
Indianapolis Colts	44	23	0	.657	
Philadelphia Eagles	43	23	0	.652	

## **CONSISTENT WINNERS**

The Patriots defense has 10 seasons holding opponents under 20 points per game since 2001, including in each of the last two seasons. The 2016 Patriots are allowing just 17.3 points per game after holding the Rams to just 10 points. The defense has held its opponent under 20 points in eight games in 2016. The Patriots held their opponents under 20 points 11 times in 2001 and 2006, the most under Bill Belichick.

#### SEASONS ALLOWING 20 POINTS PER GAME OR FEWER SINCE 2001

<u>Team</u>	Seasons	Years
New England	10	2001, 2003-04, 2006-10, 2014-15
Baltimore	10	2001, 2003-06, 2008-11, 2014
Pittsburgh	10	2001, 2004-08, 2010-12, 2015
Miami	8	2001-03, 2005-06, 2008, 2011-12

## LOW INTERCEPTION MARK

The 2016 Patriots have thrown just one interception in 2016 through the first 12 games of the 2016 season, the fewest interceptions thrown by any team though the first 12 games of the season since the 1970 merger. The 2016 Dallas Cowboys have thrown just two interceptions through the first 12 games. Prior to the Patriots and Cowboys, the fewest interceptions through the first 12 games with three by the 2015 Kansas City Chiefs, the 1993 Dallas Cowboys, the 1990 Chiefs and the 2016 Minnesota Vikings.

## **TEAM APPROACHES INT RECORD**

The Patriots have thrown just one interception in 2016. The NFL record for fewest interceptions thrown in a season by an NFL team since the 1970 merger is five. The Patriots had just five passes intercepted in 2010, tying the NFL mark for fewest interceptions in a single season. New England attempted 507 passes in 2010, with just five resulting in interceptions. The Patriots are the only team of that group to have only five interceptions with over 500 pass attempts.

	FEWEST INTERCE	PTIONS I	N A SEASON
Year	Team	Int.	Pass Attempts
2010	New England	5	507
2011	San Francisco	5	451
1990	Kansas City	5	449
1990	NY Giants	5	398
1966	Green Bay	5	318
1960	Cleveland	5	264
ST	<b>AUNCH 1ST</b>	HAL	F DEFENS

The Patriots defense allowed just 25 total first half yards to the Rams, the lowest total in a half in team history. The previous low was 28 yards by the New York Jets in the first half on Dec. 26, 2005 in a 31-25 New England win.

## **RUSHING LOW**

The Patriots defense yielded just 36 yards rushing to the Rams. Sunday marks the second game of the season New England's defense has held its opponent to fewer than 40 rushing yards. The defense held Cleveland to 27 yards rushing in Week 5.

#### FIRST DOWNS LOW

The Los Angeles Rams gained just seven first downs. It is the lowest total by a Patriots opponent in 2016 and the 18th time in team history that the Patriots have held their opponent to 10 or fewer first downs in a game. It is the lowest total since holding Houston to seven first downs on Dec. 13, 2015.







## BRADY AN ALL-TIME WINNER

Tom Brady won his 201st game overall to become the NFL's all-time winningest quarterback.

#### MOST CAREER WINS BY AN NFL QUATERBACK

(REGULAR SEASON AND POSTSEASON)					
Quarterback Teams Wins					
Tom Brady NE 201 (178 reg. season/22 po	ostseason)				
Peyton Manning IND/DEN 200 (186 reg. season/14 po	stseason)				
Brett Favre ATL/GB/NYJ/MIN 199 [186 reg. season/13 po	stseason)				
John Elway DEN 162 (148 reg. season/14 po	stseason)				

#### MOST GAMES OVER .500 (INCLUDING PLAYOFFS)

Games Over .500	Quarterback	W	L	<u> </u>
140	Tom Brady	201	61	0
108	Peyton Manning	299	92	0

## **BELICHICK EARNS ANOTHER 10-WIN SEASON**

Bill Belichick has coached the Patriots to 14 straight seasons with 10 or more wins, adding to his NFL record streak. In 2011, Belichick became the first coach in NFL history with nine straight seasons with at least 10 victories. George Seifert has the second most consecutive 10-win seasons with eight from 1989-1996 for San Francisco.

## HOME COOKIN'

Since 2007, Brady is 62-6 overall at home in the regular season. That is more wins than five teams have (home and away) combined during that span. Tampa Bay – 61 Oakland – 58 Jacksonville – 52 Cleveland – 47 Los Angeles Rams - 46

## BRADY BIG IN DECEMBER

Tom Brady is 51-10 (.836) in December, the second-best record in December among quarterbacks with at least 20 starts. Roger Staubach is first (17-3, .850) is first. Among active quarterbacks, Philip Rivers is second with a 32-12 record (.727).

## BELICHICK IN DECEMBER

Bill Belichick is 57-12 (.826) in December with New England, the best record in December among head coaches with one team in NFL history (min. 25 games). George Seifert is second (27-6, .818).

## **BLOUNT NEARS TD RECORD**

RB LeGarrette Blount scored on a 43-yard touchdown run in the first quarter for his 13th rushing touchdown of the season. He is one rushing touchdown behind the Patriots all-time mark for a season of 14 by Curtis Martin in 1995 and 1996.

MOST RUSHING TOUCHDOWNS/SEASON IN PATRIOTS HISTORY

14 14	Curtis Martin, 1996 Curtis Martin, 1995
13	LeGarrette Blount, 2016
13	BenJarvus Green-Ellis, 2010
13	Corey Dillon, 2006
12	Stevan Ridley, 2012
12	Corey Dillon, 2005
12	Corey Dillon, 2004
12	Antowain Smith, 2001
12	Steve Grogan, 1976
11	BenJarvus Green-Ellis, 2011
11	Horace Ivory,1978
11	Jim Nance, 1966
10	Tony Collins, 1983

#### **BLOUNT GOES LONG**

RB LeGarrette Blount broke free for a 43-yard touchdown run in the first quarter for his third 40-yard run of the 2016 season. He had a 44-yard run at San Francisco (11/20) and a 41-yard touchdown run vs. Houston (9/22). Blount now has seven career 40-yard runs and four 40-yard touchdown runs. The longest run of his career was a 54-yard touchdown run at Green Bay on Nov. 20, 2011.

BLOUNT 40-YARD TOUCHDOWN RUNS

#### 54-yard TD at Green Bay (November 20, 2011) 47-yard TD at Atlanta (Sept. 29, 2013)

43-yard TD vs. LA Rams (Dec. 4, 2016). 41-yard TD vs. Houston (Sept. 22, 2016

#### NEARING 1,000

Blount has rushed for 957 yards in 2016 and needs 43 yards to reach 1,000 yards. It would be the 15th time in team history and first since 2012 that the Patriots would have a 1,000-yard rusher in a season. Blount is on pace to finish the season with 1,276 yards. It would be his second career 1,000-yard season, after finishing with 1,007 rushing yards as a rookie in 2010 with Tampa Bay.

#### PATRIOTS WITH 1,000 YARDS RUSHING IN A SEASON

<u>Player</u>	Yards	Year
Stevan Ridley	1,263	2012
BenJarvus Green-Ellis	1,008	2010
Corey Dillon	1,635	2004
Antowain Smith	1,157	2001
Robert Edwards	1,115	1998
Curtis Martin	1,160	1997
Curtis Martin	1,152	1996
Curtis Martin	1,487	1995
Leonard Russell	1,088	1993
John Stephens	1,168	1988
Craig James	1,227	1985
Tony Collins	1,049	1983
Sam Cunningham	1,015	1977
Jim Nance	1,216	1967
Jim Nance	1,458	1966

#### MOST YARDS RUSHING IN A SEASON IN PATRIOTS HISTORY

- 1,635 Corey Dillon, 2004
- 1,487 Curtis Martin, 1995

1,458 Jim Nance, 1966 1,263 Stevan Ridley, 2012

1,227 Craig James, 1985

1,216 Jim Nance, 1967

1,168 John Stephens, 1988

#### **CB RYAN SACKS GOFF**

CB Logan Ryan sacked Rams QB Jared Goff for a loss of 12½ yards in the second quarter for his first sack since he recorded 1½ sacks as a rookie in 2013.

#### LB VAN NOYTURNS IT OVER

LB Kyle Van Noy recorded his first NFL interception when he picked off a QB Jared Goff pass in the third quarter.

#### **EDELMAN GOES OVER 100**

WR Julian Edelman finished with 8 receptions for 101 yards. It is his first 100yard game of the 2016 season. He now has eight 100-yard games in the regular season and two in the postseason.

#### **GOSTOWSKI GOOD FROM LONG**

Stephen Gostkowski made three field goals of 40 or more yards (48, 45 and 45) in a single game for the third time in his career. He also made three kicks of 40 or more yards vs. Arizona on Sept. 16, 2012, and most recently at Buffalo on Oct. 12, 2014. It is the 11th time in his career he has made four or more kicks in a single game, with the most recent being Week 15 of the 2015 season.



#### PATRIOTS

\*The Patriots can pass the Oakland Raiders (1973-1977) as the only team to advance to six straight Conference Championship games.

\*The Patriots have won seven straight division titles (2009-15) to match the Los Angeles Rams (1973-79) for the most consecutive division titles and look to pass that mark in 2016.

\*The Patriots have 16 straight winning seasons to tie the San Francisco 49ers (1983-98) and the Dallas Cowboys (1970-85) for the most consecutive winning seasons since the 1970 merger.

\*The Patriots have qualified for the playoffs for seven straight seasons and can become the fifth team in NFL history to play in a postseason game in at least eight consecutive seasons in 2016.

\*The Patriots have advanced in the postseason for five straight seasons and need to advance in the postseason in 2016 to match the record of six straight seasons of postseason advancement by the Dallas Cowboys (1991-96).

## BILL BELICHICK

\*Bill Belichick (6) needs to reach one more Super Bowl as a head coach to break a tie with Don Shula (6) for the most conference titles.

\*Belichick has four Super Bowl wins as a head coach to match Pittsburgh's Chuck Noll for the most wins. With one more Super Bowl win, Belichick will have the most wins by a head coach in Super Bowl history.

\*Belichick is tied with Tom Landry and Don Shula with 13 division titles and needs one more division title to set the record for most among all head coaches.

\*Bill Belichick now has 233 regular seasons wins. He is behind Don Shula (328), George Halas (318) and Tom Landry (250).

\*Belichick's Patriots teams have twice recorded five straight years of playoff advancement (2003-07 and 2011-15), tying the NFL record. If the Patriots advance in 2016, they will set the NFL record. John Harbaugh (2008-12), Mike Holmgren (1993-97), John Madden (1973-77) and Andy Reid (2000-04) also won a playoff game in five consecutive seasons.

#### **TOM BRADY**

\*Tom Brady has 201 wins overall (179 in the regular season and 22 in the postseason) and passed Peyton Manning (200: 186 in the regular season and 14 in the postseason) to become the all-time leader for most wins by an NFL quarterback.

\* Brady (179) needs one more win to become just the third NFL quarterback with 180 career regular-season wins to join Brett Favre (186) and Peyton Manning (186).

\*If Brady reaches 30 or more touchdowns passes in 2016, he will become just the fourth player in NFL history with 30 or more touchdown passes in seven seasons, joining Brett Favre (9), Peyton Manning (9) and Drew Brees (9).

\*Brady is tied with Peyton Manning with four seasons with 35 or more touchdowns and needs to reach 35 touchdowns in 2016 for his fifth season with 35 or more touchdowns to become the all-time leader in this category.

\*Brady became the fifth NFL quarter to reach 60,000 passing yards in the win at the NY Jets 911/27/16}. he now has 60,229 passing yards.

\*Brady has passed for 4,000 yards eight times in his career and if he reaches 4,000 yards in 2016, he will be the third player to reach nine seasons with 4,000 yards, joining Peyton Manning (14) and Drew Brees (10).

\*Brady led the NFL with 36 touchdowns passes in 2015, his fourth time leading the NFL in touchdowns. He tied Drew Brees, Len Dawson, Brett Favre, Peyton Manning, Johnny Unitas and Steve Young for most seasons leading the NFL in touchdown passes.

\*Brady is in his 17th season in 2016 and became the longest tenured Patriots player, surpassing the 16 seasons by Steve Grogan (1975-90).

\*Brady's 17 seasons with one team are tied for the most by an NFL quarterback with John Brodie (San Francisco) and Dan Marino (Miami).

## STEPHEN GOSTKOWSKI

\*If Stephen Gostkowski leads the NFL in scoring in 2016, he will set the NFL mark for most seasons leading the NFL in scoring with six, moving past Don Hutson (5) and Gino Cappelletti (5). Gostkowski has led the NFL in scoring in 2008 and 2012-15.

\*Stephen Gostkowski has led the NFL in scoring in each of the last four seasons (2012-15). He can become just the second player to lead the NFL in scoring in five straight seasons in 2016, joining Don Hutson (1940-44).

 $^{*}$  In 2015, Gostkowski became the first NFL player with four seasons of 150 or more points and can add to that in 2016.

\*Gostkowski has the second-best field goal percentage in NFL history from 50 yards or more (76.0 percent (19-of-25).

\*Gostkowski (4) needs one more 30-field goal season to tie David Akers and John Carney for the most in NFL history with five seasons of 30 or more field goals.

\*Gostkowski has led the NFL in field goals three times (2008, 2013 and 2014). If he leads the NFL in field goals in 2016, he will join Lou Groza (5), Jack Manders (4), Ward Cuff (4) and Mark Moseley (4) as the only NFL players to lead the NFL in field goals in at least four seasons.

# INDIVIDUAL S. TEAM NOTES





Since Robert Kraft purchased the team in 1994, the Patriots have experienced one of the most dramatic turnarounds in the history of sports. Now in his 23rd season of ownership, Kraft has transformed one of the league's least successful clubs into what observers view as a model NFL franchise. In the five seasons immediately preceding his purchase (1989-93), the Patriots were a moribund team, winning just 19 of 80 games (.238 pct.) and logging the worst record in the NFL over that span. When he bought the franchise on Jan. 21, 1994, Kraft announced his intention to bring a championship to New England, a tall



News

OBERT

R S

order considering the team's previous success rate. But under Kraft's leadership, the Patriots have won more division titles (15), conference crowns (7) and Super Bowl championships (4) than any other NFL team. Super Bowl XLIX was the seventh Super Bowl appearance since Kraft purchased the team, a period during which no other team has earned more than four berths. In Kraft's 22 seasons, the Patriots have qualified for the playoffs 17 times, more than doubling the franchise's accomplishments during its first 34 seasons. In 2016, Kraft earned his 20th winning season in 23 years of owning the franchise.

Pre-Kraft <u>1960-93</u>	Pre-Kraft <u>1989-93</u>	Kraft Era <u>1994-16</u>
225-276-9	19-61	276-126
.450	.238	.687
0	0	4
1	0	7
3	0	15
6	0	17
4-6	-	25-13
1	0	21
0-1	-	18-3
	<u>1960-93</u> 225-276-9 .450 0 1 3 6 4-6 1	1960-93         1989-93           225-276-9         19-61           .450         .238           0         0           1         0           3         0           6         0           4-6         -           1         0

## A CHAMPIONSHIP TRADITION

MULTIPLE LEAGUE CHAMPIONSHIPS SINCE 2001

TEAM	LEAGUE	TITLES
Los Angeles Galaxy .	MLS	
New England Patriot	ts NFL	<mark>4</mark>
Los Angeles Lakers .	NBA	
San Antonio Spurs	NBA	4
Boston Red Sox	MLB	
San Francisco Giants	s MLB	
HIGHEST WINN	VING PERCENTAGE IN MAJOR	PROFESSIONAL
	DRTS SINCE 1994 (Regular Sea	ason)
TEAM	LEAGUE	PCT
San Antonio Spurs		

	INDA.	
New England Patriots	NFL.	
Green Bay Packers	NFL .	
Pittsburgh Steelers	NFL .	
Denver Broncos	NFL .	

## 247 GAME SELLOUT STREAK

In the early 1990's, the Patriots seemed destined for relocation until Robert Kraft's purchase of the team rejuvenated local interest. In 1991, the season ticket base was just 17,635, barely enough to support the club. Now, the season tickets are capped and more than 50,000 fans are on a season ticket waiting list. The Patriots have sold out 247 consecutive home games, including playoff and preseason games (dating back to the 1994 season opener).

## SINCE ROBERT KRAFT PURCHASED THE TEAM IN 1994

#### TOTAL VICTORIES SINCE 1994 (Regular Season)

TOTAL VICTORIES SINCE 1994 (Regular Season)	
New England Patriots	
Green Bay Packers	232
Pittsburgh Steelers Denver Broncos	228
Denver Broncos	223
Indianapolis Colts	
TOTAL VICTORIES SINCE 1994 (Incl. Postseason)	
New England Patriots	
New England Patriots Green Bay Packers	250
Green Bay Packers Pittsburgh Steelers	
Green Bay Packers	
Green Bay Packers Pittsburgh Steelers	
Green Bay Packers Pittsburgh Steelers Denver Broncos	

20

#### MOST HOME VICTORIES SINCE 1994 (Incl. Postseason)

Notes

New England Patriots	
Green Bay Packers	
Pittsburgh Steelers	
Denver Broncos	138
Indianapolis Colts	130

#### WINNING PERCENTAGE SINCE 1994 (Incl. Postseason)

			•	
TEAM	W	L	Т	PCT.
New England Patriots	276	126	0	.687
Green Bay Packers	250	146	1	.631
Pittsburgh Steelers	246	147	1	.626
Denver Broncos	237	150	0	.612
Indianapolis Colts	233	160	0	.593
Baltimore Ravens	195	159	1	.551
Philadelphia Eagles	209	176	2	.543

SUPER BOWL CHAMPIONSHIPS SINCE 1994

New England Patriots4
Denver Broncos
Baltimore Ravens
Green Bay Packers2
Pittsburgh Steelers
N.Y. Giants
CONFERENCE CHAMPIONSHIPS SINCE 1994
New England Patriots7
Pittsburgh Steelers4
Denver Broncos
Green Bay Packers
N.Y. Giants
Seattle Seahawks
DIVISION CHAMPIONSHIPS SINCE 1994
New England Patriots
Green Bay Packers
Pittsburgh Steelers 11
Indianapolis Colts
PLAYOFF VICTORIES SINCE 1994
New England Patriots
Green Bay Packers
Baltimore Ravens
Denver Broncos
Indianapolis Colts
San Francisco 49ers
Seattle Seahawks
PLAYOFF GAMES PLAYED SINCE 1994
New England Patriots
Green Bay Packers
Pittsburgh Steelers
Indianapolis Colts
Philadelphia Eagles
Baltimore Ravens
Denver Broncos
Seattle Seahawks
San Francisco 49ers
PLAYOFF SEASONS SINCE 1994
New England Patriots17
Green Bay Packers 17
Indianapolis Colts
Pittsburgh Steelers
Philadelphia Eagles
Denver Broncos
PLAYOFF WINNING PERCENTAGE SINCE 1994

W	L	PCT.
25	13	<mark>658</mark>
15	8	
10	6	
14	9	
18	12	
6	4	
7	5	
	<b>25</b> 15 10 14 18 6	15





## ESTABLISHING A WINNING TRADITION

Kraft's winning percentage with the Patriots (.687) since taking over the team in 1994 is the highest among all owners/ownership groups with at least 200 wins (regular and postseason) with one team. He is just one of five owners with at least 200 wins and a winning percentage over 600

at least 200 mile and a mining per contage of the least			
OWNER	TEAM	YEARS	WINNING PCT.
Robert Kraft	Patriots	1994-present	.687
Eddie DeBartalo, Jr.	49ers	1977-1999	.636
Clint Murchison, Jr.	Cowboys	1960-1983	.634
Pat Bowlen	Denver	1984-present	.613
Joe Robbie	Dolphins	1966-1989	.609

ALL-TIME POSTSEASON WINS BY AN OWNER

Robert Kraft has 25 career postseason wins, which is the third-most in NFL history.

WINS	OWNERSHIP
34	The Rooney Family, Pittsburgh (1933-present)
32	Green Bay Packers (1919-present)
25	Robert Kraft, New England (1994-present)
24	the Mara Family, N.Y. Giants (1925-present)
22	Eddie DeBartalo, Jr., San Francisco (1977-1999)
21	Al Davis, Oakland/Los Angeles (1972-2011)
21	Bowlen Family, Denver (1984-present)

## QB STABILITY

Since 1994, the Patriots have had 15 quarterbacks on their active roster. Of this group, only four quarterbacks have started a regular-season or postseason game for the club, the fewest total of any team in the NFL. Only Drew Bledsoe, Tom Brady and Jimmy Garoppolo have started on Opening Weekend for New England.

Team	Starting QBs since 1994	Opening Day QBs since 1996
New England	5	3
Green Bay	5	2 6
N.Y. Giants	7	6
Pittsburgh	12	7
San Diego	12	6
Cincinnati	13	7
Houston * *	13	5
Indianapolis	14	4
New Orleans	14	6
Seattle	15	6
Carolina	15	7
Kansas City	16	7
Atlanta	16	6
Jacksonville	16	8
Detroit	17	7
Buffalo	18	10
San Francisco	18	8
Philadelphia	18	10
Tennessee	18	7
Tampa Bay	18	10
Baltimore*	19	9
Denver	19	7
N.Y. Jets	20	8
Miami	20	8
Minnesota	21	11
Washington Dallas	21 22	11 6
	23	11
Arizona	23	8
Los Angeles Oakland	25	11
	26	8
Chicago Cleveland	29	14
GIEVEIALIU	EJ	14

#### A MODEL OF CONSISTENCY

With Bill Belichick in his 17th season as head coach, the Patriots have had just three head coaches since 1994, the fewest number by far of any AFC East team.

AFC EAST TEAM	HEAD COACHES SINCE 1994
New England	3
N.Y. Jets	8
Buffalo	9
Miami	11

## COACHING CONSISTENCY

Since Kraft took ownership of the team in 1994, the Patriots have had just three head coaches - Bill Parcells (1994-1996), Pete Carroll (1997-1999) and current head coach Bill Belichick (2000-present). The only team with fewer head coaches since 1994 is the Pittsburgh Steelers, who have had two - Bill Cowher (1992-2006) and Mike Tomlin (2007-present).

TEAM	HEAD COACHES SINCE 1994	
Pittsburgh	2	
New England	3	
Baltimore Ravens*	3	
* Since 1996		

 NFL Average of new head coaches per team since 1994
 Patriots

 6.3
 3

## TWO DECADES OF WINNING

Robert Kraft has earned 20 winning seasons in 23 years of owning the New England Patirots.

## **MILESTONE WIN FOR KRAFT**

The victory over the New York Jets (12/21/14) was the 250th win under Robert Kraft. His 250 wins in his first 368 total games tied Chicago's George Halas for the fastest an owner has reached 250 victories.

#### CONTINUITY BREEDS SUCCESS

New England is the second team (1970s Pittsburgh Steelers) in NFL history – and first in 35 years – to win four Super Bowls with the same owner (Robert Kraft), head coach (Bill Belichick) and quarterback (Tom Brady).

## KRAFT PRODUCES MORE WINS THAN EV-ERY OTHER PATRIOTS OWNER COMBINED

The Patriots have 276 wins overall under Robert Kraft. He has produced more victories than every other Patriots owner combined. Under Kraft, the Patriots are 276-126 overall since he purchased the team in 1994. Kraft's predecessors in the owner's office went 225-276-9 in the 34 years prior to his purchase of the team.





#### The Patriots are 7-1 in Monday night games at home since 2001. This time, they'll meet the Baltimore Ravens who last came to Foxborough when a spot in the 2014 AFC Championship was on the line.

The New England Patriots haven't lost a Monday night game at home since 2005. Their recent Monday triumphs include victories over the Buffalo Bills in Week 11 of the 2015 season, 20-13 and a 42-14 win over Houston in December 2012. There was a 34-3 trumping of the Kansas City Chiefs in Week 11 play during the 2011 season and an even more convincing 45-3 victory over the Jets in 2010. New England slid past Buffalo, 25-24 on Monday, September 14, 2009 to open its season that year, and the streak began in 2008 with a 41-7 win over the Denver Broncos in Week 7. This year, the Patriots will look to keep the trend



alive when the Baltimore Ravens come to town. The last time the Ravens stepped foot on the turf at Gillette Stadium, as they'll do on Monday night, the field played host to a 2014 AFC Divisional Playoff game between Baltimore and the New England Patriots. The Ravens held a 21-14 lead at halftime before the Patriots came back to tie the game at 28 at the end of the third stanza. Baltimore took back to lead minutes into the third quarter on a 25-yard Justin Tucker field goal, but with 5:13 to play, Tom Brady threw a 23-yard touchdown pass to Brandon LaFell and New England held on to seal the 35-31 victory and advance to the 2014 AFC Championship on route to Super Bowl XLIX and its fourth league title in franchise history.







## Patriots Celebrate 15th Anniversary of the 2001 Super Bowl Season

## PATRIOTS ANNOUNCE SERIES OF INITIATIVES THROUGHOUT 2016 SEASON

The New England Patriots will introduce a series of initiatives throughout the 2016 season to celebrate the 15th anniversary of the 2001 Super Bowl Championship team. The season-long celebration kicked off with a special content series that gives fans the opportunity to relive that magical season. The weekly features will run throughout the 2016 season. On Dec. 4, the Patriots held a special reunion of the 2001 team during a halftime ceremony of the Patriots game against the Los Angeles Rams at Gillette Stadium.

The Patriots claimed the first Super Bowl championship in its 42-year history on Feb. 3, 2002, with a 20-17 win over the St. Louis Rams in Super Bowl XXXVI in New Orleans.

The drama of Super Bowl XXXVI rivaled any pro football championship game up to that point. It began with the Patriots, much to the surprise of the TV broadcasters, choosing to be introduced as a team rather than the traditional introduction of individual players. The Patriots then went on to capture its first world championship in thrilling fashion over the heavily favored Rams, as Super Bowl XXXVI was the first to ever be won on the game's final play.

Fans will relive the moments that made 2001 so special through the following Patriots content:

## VIDEO VIGNETTES

The Patriots launched a series of video vignettes on the Patriots Twitter (@Patriots) and Facebook (New England Patriots) accounts as well as on the team's website (www.patriots.com). The vignettes feature key stories from the 2001 season, including the Tom Brady/Drew Bledsoe debate, the infamous Snow Bowl game against the Oakland Raiders in the AFC Divisional playoffs and the events surrounding Super Bowl XXXVI in New Orleans.



(From Right to Left) ESPNBoston's Mike Reiss, The Hall at Patriot Place's Bryan Morry, the Boston Herald's Ron Borges, CSNNE's Tom Curran and Patriots play-by-play voice Bob Socci discuss highlights from the 2001 season.



The Hall at Patriot Place presented by Raytheon will have a special exhibit dedicated to the 2001. The exhibit features artifacts and images from the 2001 season.



## PATRIOTS ALL-ACCESS

The Emmy Award-winning TV show, "Patriots All-Access," will feature "Where Are They Now" segments with many of the key players from that championship team, including Richard Seymour and Lawyer Milloy. Also included in the show will be "Remember When" videos of the 13 best memories from the 2001 season.

## PATRIOTS FOOTBALL WEEKLY

*Patriots Football Weekly*, the official newspaper of the New England Patriots, will run season-long posters of images from the 2001 season.









## DECADE OF DOMINANCE

The Patriots regular-season record of 144-44 (.766) over the past 10 seasons is the best in the NFL. Over the past 10 years, only five NFL teams have posted a winning percentage of .600 or better. The Patriots are the only team over .700.

	DEGT RECOR		2005	
<u>Team</u>	W	L	Т	Pct.
New England	143	44	0	.765
Indianapolis	124	64	0	.660
Pittsburgh	118	70	0	.628
Denver	115	73	0	.612
Green Bay	114	73	1	.609
Seattle	109	78	1	.582
Baltimore	108	80	Ο	.574
Dallas	108	80	Ο	.574
San Diego	106	82	0	.564
DIVIS	IONAL	DO	MIN	AN

The New England Patriots own a 74-22 (.771) record in regular-season AFC East games since the beginning of the 2001 season, compiling the best intra-division record of any team in the NFL.

NFL'S TOP DIVISIONAL RECORDS SINCE 2001						
Team	W	L	Т	Pct.		
New England	74	22	0	.771		
Indianapolis	69	27	0	.719		
Green Bay	66	28	1	.700		
Pittsburgh	66	31	Ο	680		

#### AFC EAST DIVISIONAL RECORDS SINCE 2001

Team	W	L	Т	Pct.	Div. Titles	Years
New England	74	22	0	.771	13	2001, 03-07, 09-15
N.Y. Jets	44	51	0	.463	1	2002
Miami	39	56	0	.411	1	2008
Buffalo	35	61	0	.365	0	-

The New England Patriots have won 12 division titles and have 12 playoff berths since realignment in 2002, most in the NFL.

# MOST DIVISION TITLES SINCE 2002 REALIGNMENT Team Division Titles Playoff Berths New England 12 12

15	16
9	12
8	11
6	9
6	8
	9 8 6

# **ROAD WARRIORS**

Since the start of the 1994 season when Robert Kraft purchased the team, the Patriots have the best regular-season road record in the NFL.

TEAM	RECORD	PCT.
New England	112-70	615
Pittsburgh	99-83	.544
Indianapolis	97-85	.533
Green Bay	94-88	.516
Denver	94-88	.516

## WINNING THE CLOSE ONES

Since 2001, the New England Patriots own the NFL's best record (including postseason) in games decided by three points or fewer. The Patriots are the only team with a winning percentage above .700 in those games. New England is 7-2 in those close games in the playoffs, the only defeats are a 17-14 loss to the N.Y. Giants in Super Bowl XLII and a 20-18 loss in the 2015 AFC Championship game at Denver.

#### BEST RECORD IN GAMES DECIDED BY 3 POINTS OR FEWER (SINCE 2001; Playoffs Included)

Team	w	L	Т	Win Pct
New England Patriots	39	16	0	.709
Indianapolis Colts	40	20	0	.667
Denver Broncos	36	23	0	.610
Chicago Bears	30	21	0	.588
Atlanta Falcons	35	28	1	.556

## **1ST AFL TEAM TO REACH 500**

The Patriots have the most overall wins among the original eight AFL teams. They are the first original AFL team to reach 500 victories.

## OVERALL VICTORY TOTAL OF ORIGINAL AFL TEAMS

(REGULAR AND POSTSEASON)				
TEAM	W	L	<u> </u>	
New England Patriots	501	402	9	
Denver Broncos	487	409	10	
Oakland Raiders	479	417	11	

The Patriots have won at least 12 games 10 times in team history, including six straight from 2010-15. San Francisco owns the NFL record with thirteen 12-win seasons since the NFL merger.

#### CONSECUTIVE 12-WIN SEASONS SINCE 1970 MERGER

CONSCOUNTE IE-WIN SEAS	
Indianapolis Colts	7 (2003-09)
New England Patriots	6 (2010-15)
Dallas Cowboys	4 (1992-95)
12-WIN SEASONS SINCE 19	70 MERGER
1. San Francisco	13
2. Dallas	11
3. Denver	11
4. New England	10
5. Pittsburgh	9
6. Indianapolis	8

#### **BOUNCE BACK PATS**

Since the beginning of 2003, the Patriots are 42-6 (.875) in regular-season games following a loss. They have dropped back-to-back regular season games in 2006, 2009, 2011, 2012 and 2015 (twice). As a starter in his career, Tom Brady is 42-10 in games following a loss.

## STRONG SECOND HALF

Since Robert Kraft purchased the franchise in 1994, the New England Patriots own the NFL's best record in the second half of the season. The Patriots are the only team with a winning percentage over .700 over that span.

## MOST WINS IN THE SECOND HALF SINCE 1994

	(REGI	JLAR SEAS	SON ONLY)		
Team	G	W	L	Т	Pct.
New England	180	130	50	0	.722
Green Bay	180	119	60	1	.664
Pittsburgh	180	114	65	1	.636
Indianapolis	180	111	69	0	.617
Denver	180	107	73	0	.594
Seattle	180	103	77	0	.572





#### DECEMBER REIGN

The Patriots have the best record in the NFL in the month of December since 2001

BST WINNING F	PERCENTA	GE IN	NOV	EMBER	<b>SINCE 2001</b>
Team	W	L	Т	Pct.	
New England Patriots	55	10	0	.846	
Pittsburgh Steelers	47	19	0	.712	
Green Bay Packers	45	20	0	.692	
Indiananolis Colts	44	23	Ο	657	

		20	0	.007	
Philadelphia Eagles	43	23	0	.652	
Carolina Panthers	42	24	1	.636	
Seattle Seahawks	42	25	0	.627	
San Diego Chargers	40	28	0	.588	
			_		

## PROTECTING THE BALL

Since 2008, the Patriots lead the NFL with 56 games without turning the ball over. The Patriots are 51-5 in those games.

2010	1011100VEILOAN
	(SINCE 2008)

Rk	Team	Zero-Turnover Games
1.	New England	56
2.	Green Bay	48
3. 4.	Kansas City	46
4.	San Franciśco	45
5t.	Indianapolis	38
5t.	Baltimore	38

## STELLAR INTER-CONFERENCE RECORD

The New England Patriots own a 48-12 (.800) record vs. NFC teams since realignment in 2002, the best inter-conference record in the NFL during that time. NFL'S BEST INTER-CONFERENCE RECORD SINCE 2002

Team	W	L	Т	Pct.	
New England	48	12	0	.800	
Pittsburgh	40	19	1	.675	
Indianapolis	38	21	0	.644	
Denver	37	23	0	.617	
Cincinnati	35	22	3	.608	
Tennessee	35	23 225 25 25 25 25 25	0	.583	
Baltimore	34	25	0	.576	
Philadelphia	34 34	24	ī	.585	
Atlanta	34	25	1	.575	
Dallas	34	26	Ó	.567	
		_			

The Patriots finished the month of September with a 3-0 record for their 22nd undefeated month since the 2000, the most in the NFL during that time period. Indianapolis is second with 15 undefeated months during that time.

#### PATRIOTS UNDEFEATED MONTHS SINCE THE 2000 SEASON (NOT INCLUDING JANUARY)

- 2001 December 2003 October, November, December
- 2004 September, November
- 2004 September 2005 December 2006 October
- 2007 September, October, November, December
- 2008 December 2010 October, December
- 2011 December 2012 November
- 2013 September
- 2014 October
- 2015 September, October 2016 September



## STINGY DEFENSE SHINES AGAIN

The Patriots defense allowed 19.7 points per game in 2015, marking the 10th season since 2001 that the team kept opponents under 20 points per game, tied with Baltimore and Pittsburgh for the most in the NFL over that span. The Patriots enter this week holding opponents to 17.3 points per game SEASONS ALLOWING 20 POINTS PER GAME OR FEWER SINCE 2001

#### <u>Team</u> Seasons Years 2001, 2003-04, 2006-10, 2014-15 New England 10 Baltimore 10 2001, 2003-06, 2008-11, 2014 Pittsburgh 10 2001, 2004-08, 2010-12, 2015 8 2001-03, 2005-06, 2008, 2011-12 Miami

## MOST SACKS UNDER BELICHICK

The Patriots recorded 49 sacks in 2	015, the sixth-most in team histor	v.
	SACKS IN PATRIOTS HISTORY	<i>.</i>
1. Boston Patriots, 1963	66	
2. New England Patriots, 1977	58	
3. New England Patriots, 1979	57 57	
4. New England Patriots, 1984	55	
5. New England Patriots, 1985	51	
6. New England Patriots, 2015	49	

Bold & Highlighted- NFL leader

#### **RUSH DEFENSE HOLDS STRONG**

New England held Cleveland (10/9/16) to just 27 yards rushing for a 1.2-yard average after they entered the game first in the NFL in rushing with an average of 149.3 yards per game. Browns RB Isaiah Crowell entered the game third in the NEL in rushing yards and was held to 22 yards on 13 carries for a 1.7-yard average. The Patriots have held the opponent under 30 yards rushing 17 times in team history.

FEWES	T RUSHING YARDS	ALLOWED IN PA	ATRIOTS	HISTORY
DATE	OPP	ATT	YDS	AVG.
12/17/61	SD	16	2	O.1
10/11/98	KC	11	14	1.3
12/11/05	BUF	12	14	1.2
10/29/15	MIA	13	15	1.2
11/1/63	HOU	12	19	1.6
11/16/14	IND	16	19	1.2
12/4/88	SEA	19	20	1.1
9/9/12	TEN	16	20	1.3
9/22/63	OAK	10	24	2.4
12/11/77	MIA	19	25	1.3
<mark>10/9/16</mark>	CLE	22	27	1.2
12/9/61	OAK	10	27	2.7
11/17/68	KC	26	27	1.0
11/4/84	DEN	18	28	1.6
10/2/66	NYJ	18	29	1.6
11/15/70	SD	28	29	1.0
9/22/96	JACK	11	29	2.6

## A SAFETY FIRST

The Patriots recorded a safety in back-to-back games for the first time in team history. LB Dont'a Hightower dropped Cincinnati (10/16/16) QB Andy Dalton in the end zone for an 8-yard sack for a safety. At Cleveland (10/9/16) the previous week, Browns QB Cody Kessler fumbled the ball out of the end zone for a safety, forced by a strong rush by Dont'a Hightower



Since 2002, the Patriots are an NFL-best 112-16 when throwing no interceptions

TEAM GAME	S WITH O INTS	W-L-T	WIN PCT.
New England	128	112-16-0	.875
Kansas City	116	75-41-0	.647
San Francisco	106	74-31-1	.703
Philadelphia	104	73-31-0	.702
Jacksonville	103	62-41-0	.602
Indianapolis	102	86-16-0	.843
San Diego	98	73-25-0	.745
Denver	98	76-22-0	.776
Tennessee	96	69-27-0	.719
Baltimore	95	78-17-0	.821





## **RECORD LOW PICK RATE**

The 2016 Patriots have thrown just one interception in 2016. The Patriots had just five passes intercepted in 2010, tying the NFL mark for fewest interceptions in a single season. New England attempted 507 passes in 2010, with just five resulting in interceptions. The other teams to have only five interceptions in a season were the 1960 Cleveland Browns, the 1966 Green Bay Packers, the 1990 Kansas City Chiefs and the 1990 New York Giants. The Patriots are the only team of that group to have only five interceptions with over 500 pass attempts.

#### FEWEST INTERCEPTIONS IN A SEASON

Year	Team	Int.	Pass Attempts
2010	New England	5	507
2011	San Francisco	5	451
1990	Kansas City	5	449
1990	NY Giants	5	398
1966	Green Bay	5	318
1960	Cleveland	5	264

#### RECORD SCORING STREAK

The Patriots set an NFL record by scoring in 38 consecutive quarters from Week 1 to Week 11 in 2015.

#### THE MOST CONSECUTIVE REGULATION QUARTERS WITH AT LEAST ONE POINT:

<u>Team</u>	Year(s)	Consec. quarters with points scored
New England	2015	38
St. Louis	1999-2000	31
Indianapolis	2005	31
New England	1993-94	27
Kansas City	2002	27
Oakland	2002	27

## SCORING PACE

The Patriots finished third in the NFL with 465 points in 2015, the sixth most in team history. They finished third in the NFL with 52 touchdowns in 2015, tied for the fifth-most in team history. The 2016 Patriots have 37 touchdowns and are on pace to finish the year with 49.

MOST PATRIOTS TD/SEASON	MOST PATRIOTS PTS / SEASON
75 in 2007	589 in 2007
67 in 2012	557 in 2012
65 in 2010	518 in 2010
61 in 2011	513 in 2011
52 in 2014	468 in 2014
52 in 2015	465 in 2015
52 in 1980	444 in 2013
52 in 1961	
50 in 2009	

## TWO 100-YARD RECEIVERS

TE Rob Gronkowski (109) and WR Chris Hogan (114) both went over 100 yards receiving at Cleveland (10/09/16). It is 35th time in team history that has occurred and the first time since Oct. 26, 2014, vs. Chicago – Gronkowski (149) and Brandon LaFell (124).

# PROLIFIC COMBINATION



Rob Gronkowski and Tom Brady have connected on 67 touchdown passes, the second-most touchdown connections between a quarterback and a tight end in NFL history.

Quarterback	Tight End	Team TDCom	ections
Philip Rivers	Antonio Gates	San Diego	82
Tom Brady	Rob Gronkowski	New England	67
Drew Brees	Jimmy Graham	New Orleans	51
Drew Bledsoe	Ben Coates	New England	45
Peyton Manning	Dallas Clark	Indianapolis	44
Sonny Jurgensen	Jerry Smith	Washington	43
Dan Fouts	Kellen Winslow	San Diego	41
John Elway	Shannon Sharpe	Denver	41
Ben Roethlisberger	Heath Miller	Pittsburgh	41

## TOP-10 TEAM

The Patriots offense (6th) and defense (9th) both finished in the Top 10 in 2015. The last time the Patriots offense and defense finished in the top 10 in the same season was 2008 when the offense finished No. 5 and the defense No. 10. The 2016 Patriots are ranked 6th in offense and 9th in defense.

## PATRIOTS SEASONS WITH A TOP 10 OFFENSE AND TOP 10 DEFENSE

	(SINCE 1970 ME	RGER)
2016	Offense-6	Defense-9
2015	Offense-6	Defense-9
2008	Offense-5	Defense-10
2007	Offense-1	Defense-4
2004	Offense-7	Defense-9
1985	Offense-9	Defense-7
1980	Offense-10	Defense-8
1979	Offense-8	Defense-3
1978	Offense-1	Defense-9

## RUSH TO VICTORY

Since 2000, New England is 45-1 in the regular season when a Patriot eclipses 100 yards rushing. The only loss during the Bill Belichick era came at Miami on Dec. 20, 2004, when Corey Dillon rushed for 121 yards on 26 carries and the Patriots lost to the Dolphins, 29-28. Since then, New England is 32-0 with a 100-yard rusher.

## PATS SET INT RECORD

The 2016 Patriots set an NFL record by going 258 pass attempts to start the season without an interception to surpass the 2008 Washington Redskins, who went 251 pass attempts without an interception to start the season. Jacoby Brissett (55), Jimmy Garoppolo (60) and Tom Brady (143) combined for the record.

## MOST PASS ATTEMPTS TO START A SEASON WITHOUT AN INTERCEPTION

leam	Pass Attempts
New England Patriots (2016)	258 258
Washington Redskins (2008)	251

## INT STREAK ENDS

The Patriots threw their first interception of the season in the second quarter, vs. Seattle (11/13/16) falling one game shy of the NFL record for most games without an interception to start a season.

#### MOST CONSECUTIVE GAMES TO START A SEASON WITHOUT AN INTERCEPTION 9 1960 Cleveland Browns

- 8 2016 New England Patriots
- 8 2008 Washington Redskins

26





## TEAM

## PATRIOTS 2016 CAPTAINS

The Patriots 2016 team captains were elected by their teammates. OFFENSE

#### ★ QB Tom Brady and TE Rob Gronkowski

- DEFENSE
- ★ LB Dont'a Hightower and DB Devin McCourty
- SPECIAL TEAMS
- ★ Matthew Slater

Brady was selected captain for the 15th time. McCourty and Slater were elected captains for a sixth time, while Gronkowski and Hightower are first-time team captains.

## 2016 HONORS & AWARDS

#### P RYAN ALLEN

★ AFC Special Teams Player of the Week (Wk. 3 vs. Houston) **RB LEGARRETTE BLOUNT** 

- ★ AFC Defensive Player of the Month (September) <u>QB TOM BRADY</u>
- ★ AFC Offensive Player of the Week (Wk 5 at Clev. and Wk 11 SF)
- ★ AFC Offensive Player of the Month (October)
- K STEPHEN GOSTKOWSKI
- ★ AFC Special Teams Player of the Week (Wk. 1 at Arizona)
- ▲ AFC Defensive Player of the Week (Week 6 vs. Cincinnati)

## SEVEN STRAIGHT DIV. TITLES

The Patriots have won seven straight AFC East titles, the longest streak in AFC East history. The Patriots have won 13 of the last 15 division crowns and join the Los Angeles Rams (7: 1973-79) for the most consecutive divisiton titles.

#### MOST CONSECUTIVE DIVISION TITLES

Team	Division	Titles	Years
New England Patriots	AFC East	7	2009-15
Los Angeles Rams	NFC West	7	1973-79
Pittsburgh Steelers	AFC Central	6	1974-79
Minnesota Vikings	NFC Central	6	1973-78
Dallas Cowboys	NFL Capitol/NFC East	6	1966-71
Cleveland Browns	American/Eastern Conf.	6	1950-55
New England Patriots	AFC East	5	2003-07
Denver Broncos	AFC West	5	2011-15
Indianapolis Colts	AFC South	5	2003-07
Dallas Cowboys	NFC East	5	1992-96
San Francisco 49ers	NFC West	5	1986-90
Chicago Bears	NFC Central	5	1984-88
Oakland Raiders	AFC West	5	1972-76

## SUCCESS WITH BALL SECURITY

In 2014, the Super Bowl champion Patriots and the NFC North champion Packers had only 13 giveaways, tied for the third fewest giveaways in a 16-game season in NFL history. The 2015, Patriots again had the fewest giveaways in the NFL with 14. The Patriots joined Seattle (2014), Indianapolis (2013), Washington (2012), Green Bay (2011), Kansas City (2010) and the New York Giants (1990) with only 14 turnovers in a 16-game season.

#### FEWEST GIVEAWAYS IN 16-GAME SEASON

2011 San Francisco	1C
2010 New England	1C
2014 Green Bay	13
2014 New England	13
2008 Miami	13
2008 New York Giants	13

## **BILL BELICHICK**

## **1ST-TIME QBS 6-0 UNDER BELICHICK**

Under head coach Bill Belichick, quarterbacks are now 6-0 in their first career starts after QB Jacoby Brissett picked up a 27-0 win in his first start.

QB	Game	Score
Todd Philcox	Cleveland at LA Rams (9/20/93)	28-16 (W)
Eric Zeier	Cleveland at Cincinnati (10/29/95)	29-26 (W)
Tom Brady	Patriots vs. Indianapolis (9/30/01)	44-13 (W)
Matt Cassel	Patriots at NY Jets (9/14/08)	19-10 (W)
Jimmy Garoppolo	Patriots at Arizona (9/11/16)	23-21 (W)
Jacoby Brissett	Patriots vs. Houston (9/22/16)	27-0 (W)

## TOM BRADY

## MOST CONSEC. DIV. TITLES

Tom Brady set an NFL record by leading the Patriots to their seventh straight division title.

#### NFL RECORD FOR MOST CONSECUTIVE DIVISION TITLES BY A STARTING QB

<u>Player</u>	Team	Consecutive Division Titles
Tom Brady	Patriots	7 (2009-2015)
Terry Bradshaw	Steelers	6 (1974-1979)
Fran Tarkenton	Vikings	6 (1973-1978)

## PLAYER OF THE WEEK

Brady (27) needs one more AFC Offensive Player of the Week honors to break a tie with Peyton Manning (27) for the most player of the week honors in NFL history.

## **STEPHEN GOSTKOWSKI**

## KICKING INTO THE RECORD BOOKS

Gostkowski became the Patriots all-time scoring leader, passing Adam Vinatieri (1,158), with a 35-yard field goal vs. Miami (12/14/14).

#### PATRIOTS ALL-TIME LEADING SCORERS

1. Stephen Gostkowski	<mark>1,423</mark>
2. Adam Vinatieri	1,158
3. Gino Cappelletti	1,130
4. John Smith	692
5. Tony Franklin	442
6. Rob Gronkowski	414

## NFL SCORING LEADER

Stephen Gostkowski led the NFL with 151 points in 2015, the ninth highest total in NFL history. He is the first NFL player to have four seasons of 150 or more points - 158 in 2013, 156 in 2014, 153 in 2012 and 151 in 2015.



#### PATRIOTS ARE MOST FREQUENT SUPER BOWL TEAM OVER LAST 32

PATRIOTS

The Patriots have won eight conference championships since the 1984 season and have more conference titles than any other team over the last 32 years (since 1984). Additionally, the Patriots' seven conference titles over the last 27 years are two more than the next closest team and New England's six conference titles over the last 17 years are more than any other team.

#### Most Super Bowl Wins

in Last 12 Seasons (2004-2015)
New England
Pittsburgh
N.Y. Giants
6 Other Teams

## Most Super Bowl Wins

in Last 22 Seasons (1994-2015)
New England
Denver
Pittsburgh
Green Bay
N.Y. Giants
Baltimore
7 Other Teams

#### Most Super Bowl Wins

n Last 32 Seasons (1984-2015)
New England
N.Y. Giants
San Francisco
Dallas
Denver
1 Other Teams
6 Other Teams

#### Most Conference Championships in Last 9 Seasons (2007-2015)

New England
Denver
Pittsburgh
N.Y. Giants
Seattle
7 Other Teams

#### Most Conference Championships in Last 12 Seasons (2004-2015)

New England
Pittsburgh
Seattle
Denver
Indianapolis
N.Y. Giants
8 Other Teams

## Most Conference Championships

in Last 17 Seasons (1999-2015)
New England 6
Pittsburgh
N.Y. Giants
Seattle
5 other teams

#### Most Conference Championships . . . .

in Last 22 Seasons (1994-2015)
New England
Pittsburgh
Denver
Green Bay
N.Y. Giants
Seattle
5 Other Teams

#### Most Conference Championships - ----4000 00

																	. 7
																	.5
																	.4
																	.4
																	.4
			•	•						•							.З
• • • • •	• • • • • • • • •	· · · ·	· · · · · · · · · · · · · · · · · · ·	· · · · · · · · · · · · · · · · · · ·	· · · · · · · · · · · · · · · · · · ·	· · · · · · · · · · · · · · · · · · ·	· · · · · · · · · · · · · · · · · · ·	· · · · · · · · · · · · · · · · · · ·	· · · · · · · · · · · · · · · · · · ·	· · · · · · · · · · · · · · · · · · ·	· · · · · · · · · · · · · · · · · · ·	· · · · · · · · · · · · · · · · · · ·	· · · · · · · · · · · · · · · · · · ·	· · · · · · · · · · · · · · · · · · ·	· · · · · · · · · · · · · · · · · · ·	· · · · · · · · · · · · · · · · · · ·	sons (1989-2015)

#### Most Conference Championships + 22 6 400400

in Last 32 Seasons (1984-2015)
New England
Denver
N.Y. Giants
San Francisco
Buffalo
Pittsburgh
3 Other Teams

#### WHAT HAVE YOU DONE FOR ME LATELY 17

Since the 2011 season, the Patriots have maintained their spot atop the NFL in terms of regular season winning percentage and regular season points scored. Since the beginning of the 2011 season, the Patriots have the NFL's highest winning percentage and scored the most points in the NFL. The Patriots are tied for the NFL's second highest winning percentage since 2012, have the second highest percentage since 2013, and have scored the most points since 2012. **HIGHEST WINNING PERCENTAGE SINCE 2011** MOST POINTS SCORED SINCE 2011

TEAM	W	L	Т	PCT. I	PF	PA
New England	71	21	0	0.772 2	2766	<mark>1846</mark>
Denver	66	26	0	0.717 2	2519	1957
Green Bay	62	29	1	0.679 2	2559	2096
Seattle	61	30	1	0.668 2	2231	1516
Cincinnati	56	34	2	0.620 2	2194	1830
Pittsburgh	56	35	1	0.614 2	2189	1834
Carolina	51	40	1	0.560 2	2251	2036
San Francisco	50	42	0	0.543	1961	1871

#### **HIGHEST WINNING PERCENTAGE SINCE 2012**

TEAM	w	L	Т	PCT. PF PA
Denver	58	18	0	0.763 2210 1567
New England	58	18	0	0.763 2253 1504
Seattle	54	21	1	0.717 1910 1201
Cincinnati	47	27	2	0.632 1850 1507
Green Bay	47	28	1	0.625 1999 1737
Indianapolis	47	29	0	0.618 1850 1811
Carolina	45	30	1	0.599 1845 1607
Arizona	44	31	1	0.586 1704 1544
Pittsburgh	44	32	0	0.579 1864 1607

#### **HIGHEST WINNING PERCENTAGE SINCE 2013**

TEAM	W	L	Т	PCT. PF	PA
New England	46	14	0	0.767 1696	<u>1173</u>
Denver	45	15	0	0.750 1729	1278
Seattle	43	16	1	0.725 1498	956
Arizona	39	20	1	0.658 1454	1187
Carolina	38	21	1	0.642 1488	1244
Cincinnati	37	21	2	0.633 1459	1187

Success

Team	Points
Team New England	. 2766
New Orleans	
Green Bay	
Denver	
Dallas	2259
Carolina	2251
Philadelphia	
Seattle	
Cincinnati	2194

#### MOST POINTS SCORED SINCE 2012

Team	Points
New England	. 2253
Denver	
New Orleans	
Green Bay	1999
Seattle	1910
Cincinnati	1850
Carolina	1845
Philadelphia	1841

#### MOST POINTS SCORED SINCE 2013

Team														Ρ	oints
Denver															1729
New England						 									<mark>1696</mark>
New Orleans.															1570
Green Bay															1566
Philadelphia .															1561
Pittsburgh															1528
Seattle															1498





### **BY THE NUMBERS**

The Patriots forced two fumbles on kickoffs in the 27-0 win vs. Houston on Sept. 22, 2016.

**2** WR Chris Hogan caught two 40-yard passes (63 and 43) at Cleveland (10/9/16) to become the first Patriots player to do so in a game since Rob Gronkowski (50 and 49) at Washington (12/11/11).

James White is third in the NFL among running backs with 47 receptions.  $\frac{4}{4}$ 

Stephen Gostkowski executed a successful onside kick vs. Washington (11/08/15) and vs. Philadelphia (12/06/15). It was his third [Cleveland - 12/08/13 and the fourth in team history. The first came when Jim Lee Hunt recovered a Gino Cappelletti kick at the end of the first half in a 26-10 win vs. the NY Jets [9/27/64].

TE Martellus Bennett had his fifth career 100-yard game and his third of the 2016 season after finishing with 7 receptions for 102 yards vs. Seattle (11/13/16).

The Patriots became the first team in NFL history in 2014 to earn five straight first-round byes and extended that record with their sixth straight bye in 2015. Dallas and San Francisco earned four straight byes from 1992 through 1995 and Denver earned four straight from 2012-15.

The Patriots have scored on their opening offensive possession of the game in seven of 12 games so far in 2016,

The Patriots and Green Bay Packers are the only teams that have made the playoffs in each of the last seven seasons (2009-2015).

 13

 RB Legarrette Blount leads the NFL with13 rushing otuchdowns in 2016.

 13

The Patriots have now had at least one rookie free agent make the team in 13 straight seasons (Woodrow Hamilton, D.J. Foster and Jonathan Jones), the second-longest streak to 17 by Indianapolis.

Nate Ebner is tied for the NFL lead with Mike Hull and Mitchell Thomas of Miami with 15 special teams tackles.

16 The Patriots have gone 16 straight seasons without being swept by a division opponent after beating each of the AFC East teams in 2016, extending the longest such streak since the 1970 NFL merger. 16

The Patriots have won nine or more games in 16 straight seasons, the most seasons of 9 or more wins since 2001 in the NFL.

The Patriots have held their opponent under 30 yards rushing a total of 17 times after holding Cleveland (10/9/16) to just 27 yards rushing. 20

The Patriots have scored in the final possession of the first half and the opening possession of the second half 20 times since 2009, first in the NFL. New Orleans is second with 14 such scoring drives.

22

Following a perfect 3-0 record in September in 2016, the Patriots now have 22 undefeated months since 2000, the most in the NFL. Indianapolis is second with 15.

#### <u>23</u>

The Patriots have won 23 straight home games against non-division AFC opponents. Their last loss to a non-division AFC team was a 33-10 loss vs. Pittsburgh on Nov. 30, 2008.

#### <u>67</u>

Rob Gronkowski and Tom Brady have connected on 67 touchdown passes. It is the second-most connections between a quarterback and a tight end in NFL history and is sixth overall.

#### <u>85</u>

The Patriots have won 85 straight home games when leading at halftime, adding to their NFL record. The last time the Patriots lost at home after leading at halftime was on Dec. 24, 2000, vs. Miami when they lost 27-24 after leading 21-17 at halftime.

## TOM BRADY BY THE NUMBERS

<u>6</u> Brady won his sixth conference title to pass John Elway (5) for most Super Bowl appearances by a quarterback and matched DL Mike Lodish for the most Super Bowls played. Lodish played in six (four with Buffalo and two with Denver).

## TOM BRADY BY THE NUMBERS (continued)

Brady joined Terry Bradshaw and Joe Montana as the only QBs with four Super Bowl wins. Only Hall of Fame DL Charles Haley (5) has more in NFL history.

**<u>B</u>** Brady has six seasons with 30 or more touchdown passes.

<u>10</u> Brady played in his 10th conference championship game in 2015 to match Gene Upshaw and George Blanda for the most conference championship game appearances.

#### <u>13</u>

The number of division championships won by Tom Brady, the most division titles ever by a quarterback. Peyton Manning is second with 12. **16** 

Brady set a Super Bowl record with 16 straight pass completions in Super Bowl XLVI vs. the New York Giants.

<u>19</u> The longest streak of consecutive pass completions by Brady in a regular season game (Sept. 10, 2015 vs. Pittsburgh), a team record. <u>90.6</u>

The percent of quarterback keepers converted by Brady (106 of 117) for first downs (80-of-87 on third-and-2 or less and 26-of-30 on fourth-and-2 or less).

#### <u>179</u>

Brady has 179 career regular-season wins with the Patriots, the most wins by a starting quarterback with one team. Brett Favre is second with 160 with Green Bay.

## THE KRAFT ERA

The number of Super Bowl championships the Patriots have won since Robert Kraft purchased the team in 1994. That mark is the highest total in the NFL over that span.

#### <u>Z</u>

The number of conference championships the Patriots have won since Robert Kraft purchased the team in 1994, setting a new NFL record for most conference championships as an owner.

#### <u>15</u>

The number of division championships won by the Patriots since Kraft purchased the team in 1994.

#### <u>17</u>

The number of playoff seasons earned by the Patriots in the 22 seasons since Robert Kraft purchased the team.

#### <u>38</u>

The number of playoff games the Patriots have appeared in since 1994, the most in the NFL. Green Bay has the second most with 33.

## <u>247</u>

The number of consecutive home games that have been sold out, including all playoff and preseason games dating back to the 1994 season opener.

#### <u>276</u>

The number of games the Patriots have won since Robert Kraft purchased the franchise in 1994. Prior to Kraft's ownership, the team had won 225 total games in its entire 34-year history from 1960-93.

## THE BELICHICK ERA

#### <u>4</u>

Bill Belichick has won four Super Bowls as a head coach to match Chuck Noll for the most Super Bowl wins by a head coach in NFL history.  $\underline{4}$ 

Bill Belichick is the first coach to lead his team to four 500-point seasons (2007, 2010-12).

<u>4</u> Bill Belichick (256 wins) passed Curly Lambeau (229 wins) for sole possession of fourth place on the NFL wins list.

#### <u>9</u> 9 vinth

Super Bowl XLIX was Belichick's ninth Super Bowl overall, including six as a head coach and three as an assistant coach.

#### <u>13</u>

The number of 11-win seasons by Bill Belichick to tie Don Shula's 13.

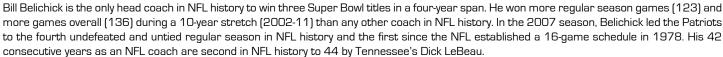




## 22ND SEASON AS HEAD COACH • 42ND NFL SEASON

Overall Record: 256-125 (.672) • Regular Season: 233-115 (.670) • Postseason: 23-10 (.697) With Patriots overall (2000-16): 219-80 (.732)

**Super Bowl Titles:** 6 (86, 90, 01, 03, 04, 14) • **Conf. Titles:** 9 (86, 90, 96, 01, 03, 04, 07, 11, 14) **Division Titles:** 20 (75, 78, 86, 89, 90, 96, 98, 01, 03, 04, 05, 06, 07, 09, 10, 11, 12, 13, 14, 15)





## AMONG THE GREAT

Bill Belichick has recorded 256 career wins, which is fourth in NFL history. Belichick owns a career winning percentage of .672 which is second all-time, behind George Halas (.682).

#### TOP WINNING PERCENTAGE AMONG HEAD COACHES WITH AT LEAST 160 WINS (INCL. POSTSEASON)

HEAD COACH	TEAM(S)	YEARS	W	L	Т	PCT.
George Halas	CHI	1920-29,33-41,46-55,58-67	324	151	31	.682
BILL BELICHICK	CLE/NE	1991-95,00-16	256	125	0	.672
Don Shula	BAL/MIA	1963-95	347	173	6	.666
Curly Lambeau	GB/CHI/WAS	1921-53	229	134	22	.630
NOTE M		A NEL AND A		1 10 1	1 10	

NOTE: Winning percentage calculated using current NFL rules, counting a tie as a half-win, half-loss.

## MOVING ON UP

Bill Belichick is in fourth place on the NFL wins list with 256 career wins.

	IVIU	ST WINS NEL CUACHES			
HEAD COACH	TEAM(S)	YEARS	W	L	Т
Don Shula	BAL/MIA	1963-95	347	173	6
George Halas	CHI	1920-29, 33-41, 46-55, 58-67	324	151	31
Tom Landry	DAL	1960-88	270	178	6
BILL BELICHICK	CLE/NE	1991-95,00-16	256	125	0
Curly Lambeau	GB/CHI/W	/AS1921-53	229	134	22

NOTE: Winning percentage calculated using current NFL rules, counting a tie as a half-win, half-loss.

# SUPER SUCCESS

Bill Belichick has won four Super Bowls, matching Chuck Noll for the most by a head coach. He is the only coach to win four Super Bowls in the post-1993 salary cap era.

, ,	MOST SUPER BOWL VICTORIES	

HEAD COACH	TEAM	TITLES	SEASONS
Bill Belichick	New England	4	2001, 2003, 2004, 2014
Chuck Noll	Pittsburgh	4	1974, 1975, 1978, 1979
Joe Gibbs	Washington	З	1982, 1987, 1991
Bill Walsh	San Francisco	о <u>З</u>	1981, 1984, 1988
NOTE: Sorted by most recent championship. Super Bowls have determined NFL champion since 1966.			

## MOST CONSEC. DIVISION TITLES

Bill Belichick is the first NFL coach to lead his team to seven consecutive division titles. Paul Brown (1950-55), Tom Landry (1966-71), Bud Grant (1973-78) and Chuck Noll (1974-79) led their teams to six straight titles.

#### NFL COACHES WITH THE MOST CONSECUTIVE DIVISION TITLES

<u>Head Coach</u>	Teams	<u>Consecutive Division Titles</u>
Bill Belichick	Patriots	7 (2009-2015)
Paul Brown	Cleveland	6 (1950-1955)
Tom Landry	Dallas	6 (1966-1971)
Bud Grant	Minnesota	6 (1973-1978)
Chuck Noll	Pittsburgh	6 (1974-1979)

30

## ELITE COMPANY


Bill Belichick is one of five NFL head coaches to win four or more championships since the league began postseason play in 1933, but the only one to win three in four years. Belichick joined an exclusive club in which each of the four other members has been enshrined in the Pro Football Hall of Fame.

#### HEAD COACHES WITH FOUR OR MORE NFL TITLES (Listed alphabetically) HEAD COACH CHAMPIONSHIP TEAM(S)

Bill Belichick George Halas Curly Lambeau Vince Lombardi Chuck Noll Patriots (SB XXXVI, XXXVIII, XXXIX, XLIX) Chicago Bears (1921, 33, 40, 41, 46, 63) Green Bay Packers (1929, 30, 31, 36, 39, 44) Green Bay Packers (1961, 62, 65, SB I, II) Pittsburgh Steelers (SB IX, X, XIII, XIV)

## **3X COACH OF THE YEAR**

The Associated Press named Bill Belichick the NFL's Coach of the Year in 2010, the third time that Belichick earned the honor. He was also named Coach of the Year following the 2003 and 2007 seasons, joining Don Shula [4-time winner] and Chuck Knox as the only three-time winners.





# BILL BELICHICK News & Notes

Bill Belichick

## **CAREER MILESTONE FOR BELICHICK**

Belichick (233) is just the sixth NFL head coach to reach 200 career regular-season victories, joining Don Shula (328), George Halas (318), Tom Landry (250), Curly Lambeau (226) and Marty Schottenheimer (200).

#### NUMBER OF GAMES TO 200 REGULAR-SEASON WINS

282 Don Shula 288 George Halas 300 Curly Lambeau **306 Bill Belichick** 319 Tom Landry

327 Marty Schottenheimer

Head Coach	Teams	<u>N-L-T (regular season)</u>
Don Shula	Colts/Dolphins	328-156-6
George Halas	Bears	318-148-6
Tom Landry	Cowboys	250-162-6
Bill Belichick	Browns/Patriots	233-115-0
Curly Lambeau	Packers/Cardinals/Reds	kins 226-132-22

## **BETTER THAN AVERAGE**

Bill Belichick has led the Patriots to 16 straight winning seasons (2001-2016), second all-time, behind 20 by Tom Landry (1966-85).

#### MOST CONSECUTIVE SEASONS WITH A WINNING RECORD

HEAD COACH	TEAM	YEARS
Tom Landry	Dallas	20 - 1966-1985
Bill Belichick	New England	16 - 2001-2016
Curly Lambeau	Green Bay	14 - 1934-1947
Curly Lambeau	Green Bay	12 - 1921-1932
George Halas	Chicago	10 - 1933-1942
John Madden	Oakland	10 - 1969-1978

## **10-WIN SEASONS**

Bill Belichick has coached the Patriots to 14 straight seasons with 10 or more wins, adding to his NFL record streak. In 2011, Belichick became the first coach in NFL history with nine straight seasons with at least 10 victories. George Seifert has the second most consecutive 10-win seasons with eight from 1989-1996 for San Francisco.

#### 11 ON 13

Bill Belichick tied Don Shula for most 11-win seasons in NFL history after leading the Patriots to 11 wins in 2015. Belichich has twelve 11-win seasons with New England and one with Cleveland.

#### NFL HEAD COACHES WITH THE MOST 11-WIN SEASONS

Bill Belichick	13
Don Shula	13
Tom Landry	10

#### <u>A DOZEN TIMES 10</u>

Bill Belichick owns the NFL record among head coaches with 10 seasons of 12 or more wins.

#### NFL HEAD COACHES WITH THE MOST 12-WIN SEASONS

Head Coach	Team(s)	12-win Seasons
Bill Belichick	NE	10
Don Shula	BAL, MIA	8
Tony Dungy	IND	6
Tom Landry	DAL	6
Marty Schottenheimer	CLE, KC, SD	5

## FIRST WITH 14 WINS IN 4 SEASONS

Bill Belichick guided the Patriots to an NFL-best 14-2 record in 2010, becoming the first head coach ever to win at least 14 regular-season games in four separate seasons. Only four other coaches — San Francisco's George Seifert (3), Washington's Joe Gibbs (2), Chicago's Mike Ditka (2) and Miami's Don Shula (2) — have more than one 14-win season.

BELICHI	CK'S DIVISION	IAL SUC	CESS
HEAD COACHES	WITH THE HIGHEST WINN	<b>ING PERCENTA</b>	GE AGAINST
	DIVISION OPPONEN	ITS	
	(SINCE 1970 - MINIMUM 6	60 GAMES)	
Head Coach	Teams	W-L-T	Win Pct.
Mike McCarthy	Green Bay	45-17-1	.722
George Allen	LA Rams, Washington	42-18-2	.700
Bud Grant	Minnesota	69-31-1	.688
Tom Landry	Dallas	101-46-0	.687
Bill Belichick	Cleveland/Patriots	91-45-0	.669
Marty Schottenheir	ner CLE/KC/SD/WAS	95-51-0	.651
	VITH THE MOST WINS AGAINST		
<u>Head Coach</u>	Teams	Wins vs. Div.	
Don Shula	Miami		132
Tom Landry	Dallas		101
Dan Reeves	DEN/NYG/ATL		95
Marty Schottenheimer	CLE/KĆ/SD/WAS		95

## **DIVISION TITLES RECORD**

**CLE**/Patriots

Bill Belichick guided the Patriots to the AFC East title in 2015. His 13 division titles are the most by a head coach since the 1970 merger. Don Shula is second with 11 division titles since the merger. Overall, Belichicks 13 division titles tie Shula and Tom Landry for the most division titles among all NFL head coaches.

## **BELICHICK'S PATRIOTS RENAISSANCE**

Once head coach Bill Belichick implemented his coaching design on the Patriots, his approach has given him the best record of any NFL head coach who has coached over 40 games since 2001 (including the postseason).

## NFL COACHES' RECORDS SINCE 2001

COACH	TEAM	W	L	Т	PCT.
Bill Belichick	New England	214	69	0	.756
Tony Dungy	Tampa Bay/Indianapolis	101	41	0	.711
Jim Harbaugh	San Francisco	49	22	1	.688
Bill Cowher	Pittsburgh	70	35	1	.665
Bruce Arians	Arizona	40	22	1	.643
Pete Carroll	Seattle	76	43	1	.638
Mike McCarth	y Green Bay	118	68	1	.634
Mike Tomlin	Pittsburgh	105	62	0	.629
Mike Martz	St. Louis	46	29	0	.613
Chuck Pagono	Indianapolis	50	32	0	.610
John Harbaugl	nBaltimore	94	61	Ο	.606

#### GOOD IN DECEMBER

Bill Belichick is 57-12 (.826) in December with New England, the best record in December among head coaches with one team in NFL history (min. 25 games). George Seifert is second (27-6, .818).

91





## **ABOVE THE CENTURY MARK**

Bill Belichick has an overall record of 256-125. He joins Don Shula and George Halas as the only coaches with 100 more wins than losses.

	MOST WINS NFL COACHES	
HEAD COACH	TEAM(S)	RECORD
Don Shula	BAL, MIÁ	347-173-6
George Halas	Chicago	324-151-31
Bill Belichick	CLE, NE	256-125-0

## **500+ FOR THREE STRAIGHT YEARS**

Bill Belichick is the first head coach in NFL history to lead a team to three straight 500-point seasons (2010-12). The Patriots are the first franchise in NFL history to score 500 or more points in four seasons (2007-589, 2010-518, 2011-513 and 2012-557). St. Louis is the only other team to have done it three times (1999-526, 2000-540, 2001-503).

## **POSTSEASON PROWESS**

#### BEST POSTSEASON RECORDS IN NFL HISTORY

(minimum of 10 games)				
COACH	TEAM(S)	W	L	PCT.
Vince Lombardi	GB/WAS	9	1	.900
Tom Flores	Oakland	8	З	.727
Bill Walsh	San Francisco	10	4	.714
Joe Gibbs	Washington	17	7	.708
Bill Belichick	CLE/NE	23	10	.697
Jimmy Johnson	DAL/MIA	9	4	.692

## MOST POSTSEASON GAMES AS A HEAD COACH

HEAD CUACH	GAMES
Tom Landry (Dallas)	36
Don Shula (Baltimore/Miami)	36
Bill Belichick (Cleveland/New England)	<mark>33</mark>

## PLAYOFF SUCCESS

MOST F	PLAYOFF WINS BY AN NFL HEAD	COACH
HEAD COACH	TEAM(S)	WINS
	Cleveland Browns, NE Patriots	
Tom Landry	Dallas Cowboys	20
Don Shula	Baltimore Colts, Miami Dolphins	19
Joe Gibbs	Washington Redskins	17
Chuck Noll	Pittsburgh Steelers	16

#### NINE SB APPEARANCES ARE A RECORD

Super Bowl XLIX was Bill Belichick's ninth Super Bowl in his career, the most appearances by an NFL coach in history.

## MOST SUPER BOWL APPEARANCES AS A HEAD COACH OR ASSISTANT

HEAD COACH	SUPER BOWLS
Bill Belichick	9 (six as a head coach)
Dan Reeves	7 (four as a head coach)
Don Shula	6 (six as head coach)
Tom Landry	5 (five as a head coach)
Chuck Noll	5 (four as a head coach)
Marv Levy	5 (four as a head coach)

## **10 CONFERENCE CHAMPIONSHIP GAMES**

Bill Belichick reached his 10th conference championship game as a head coach in 2015, to match the 10 by Tom Landry since the 1970 merger. Head Coach Conference Championships

<u>Head Coach</u>	<u>Conference Cham</u>
Bill Belichick	10
Tom Landry	10
Don Shula	7
Chuck Noll	7
John Madden	6
Bill Cowher	6








## CAREER NOTES

Tom Brady has guarterbacked the Patriots to victories in 179 of his 231 career regular season starts, compiling a .775 winning percentage and giving him the best record of any quarterback in the Super Bowl era (since 1966). Brady's 155 career wins in his first 200 starts are the most in NFL history. Peyton Manning is second with 136 wins in his first 200 career starts.





## RECORDING SUCCESS

TOP WINNING PERCENTAGE IN SUPER BOWL ERA

(Since 1966, Minimum 50 Starts, Regular Season Only)						
PLAYER TEAM(S) YEARS W L						
TOM BRADY	NE	2000-16	179	52	0	.775
Roger Staubach	DAL	1969-79	85	29	0	.746
Russell Wilson	SEA	2012-16	54	21	1	.717
Joe Montana	SF/KC	1979-94	117	47	0	.713

#### ACTIVE QUARTERBACKS WINNING PERCENTAGE

Minimum 32 Starts (two full seasons), Regular Season Only					
QUARTERBACK	TEAM(S)	W	L	Т	PCT.
TOM BRADY	NE	179	52	0	.775
Russell Wilson	SEA	54	21	1	.717
Ben Roethlisberger	PIT	120	60	0	.667
Aaron Rodgers	GB	86	45	0	.656
Andrew Luck	IND	41	25	0	.621
Andy Dalton	CIN	54	33	2	.618
Tony Romo	DAL	78	49	0	.614
Joe Flacco	BAL	82	52	0	.612
Matt Ryan	ATL	81	57	0	.587
Alex Smith	SF/KC	76	55	1	.580
Drew Brees	SD/NO	129	99	0	566

#### **TEN AFC CHAMPIONSHIP GAME APPEARANCES**

The Patriots have reached 10 conference championship game in the Tom Brady - Bill Belichick era (since 2001 with Brady starting at QB). By omitting the season Brady missed due to injury in 2008, the Patriots have made 10 title games in the 14 seasons with Brady as the starter.

## BRADY ALL-TIME LEADER

## MOST CAREER WINS BY AN NFL QUATERBACK

(REGULAR SEASON AND POSTSEASON)

Wins

Teams

NE

**Quarterback** Tom Brady Peyton Manning Brett Favre John Elway

201 (179 reg. season/22 postseason) IND/DEN ATL/GB/NYJ/MIN DEN

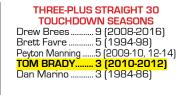
200 (186 reg. season/14 postseason) 199 (186 reg. season/13 postseason) 162 [148 reg. season/14 postseason]

## SIX 30-TD SEASONS

Brady has six 30-touchdown seasons overall. The only other Patriots quarterback to have a 30-touchdown season was Vito "Babe" Parilli in 1964 when he led the AFL with 31. Brady is the fourth quarterback in NFL history to have 30 or more touchdown passes in at least six seasons and the fifth quarterback in NFL history with three or more straight seasons with 30 or more touchdowns.

#### MOST SEASONS WITH 30-PLUS

TOODTDOWNTAFAGGEG	
Brett Favre	9
Peyton Manning	9
Drew Brees	9
TOM BRADY	6
Aaron Rodgers	5
Dan Marino	
Tony Romo	4
Philip Rivers	
Eli Manning	
Kurt Warner	



## PILING UP THE WINS

Brady is one of three NFL guarterbacks with at least 170 career wins.

	(Regular season only)					
<u>RK</u>	NAME	W	L	Т	PCT.	
1t.	Brett Favre	186	112	0	.624	
1t.	Peyton Manning	186	79	Ο	.702	
<u>3.</u>	Tom Brady	179	52	0	.775	
4.	John Elway	148	82	1	.643	
5.	Dan Marino	147	93	0	613	
6.	Drew Brees	129	99	Ο	.566	
7.	Fran Tarkenton	124	109	6	.531	
8.	Ben Roethlisberger	120	60	0	.667	
9.	Johnny Unitas	119	64	4	.647	
10.	Joe Montana	117	47	0	.713	
11.	Terry Bradshaw	107	51	Ο	.677	
12.	Eli Manning	105	90	0	.538	
13.	Warren Moon	102	101	0	.510	

#### FOUR 35-TD SEASONS

Brady, who led the NFL in 2015 with 36 touchdowns, joined Peyton Manning as the only NFL players in history with at least 35 touchdowns passes in four different seasons.

#### **QBS WITH THE MOST 35+ PASSING TOUCHDOWNS IN NFL HISTORY** 25+ TO CEACON

PLATER	<u>35+ 10 SEASUNS</u>
Tom Brady	4 (50 in 2007, 36 in 2010, 39 in 2011, 36 2015)
Peyton Manning	4 (49 in 2004, 37 in 2012, 55 in 2013, 39 in 2014)
Brett Favre	3 (38 in 1995, 39 in 1996 and 35 in 1997)
Drew Brees	3 (46 in 2011, 43 in 2012 and 39 in 2013)
Aaron Rodgers	3 (45 in 2011, 39 in 2012 and 38 in 2014).

33





#### **BRADY ONE OF 11**

#### NFL PLAYERS TO AVG. 250 YARDS PER GAME

	linimum 50 Games)	
PLAYER	TEAM	YARDS/GAME
Drew Brees	SD/NO	
Matthew Stafford		
Peyton Manning	IND / DEN	
Mátt Ryan	ÁTL	
Kurt Warner		
Tom Brady	ŃE	
Aaron Rodgers	GB	
Philip Rivers		
Dan Marino		
Carson Palmer	CIN/ARI	
Ben Roethlisberger.		

#### **BRADY AT 4.000**

Brady reached 4,000 passing yards for the eighth time in his career in 2015. ALL-TIME 4,000 YARD PASSING SEASONS

$\leftarrow$		10 JLAJUNJ
14	Peyton Manning	
10	Drew Brees	
8	Tom Brady	
7	Philip Rivers	
6	Dan Marino	
6	Brett Favre	
5	Carson Palmer, A	Aaron Rodgers,
	Matt Ryan, Eli Ma	nning and Matthew
	Stafford	U
PATRIOTS	TOP PASSING YA	RDS/SEASON
Yards	Player	Year
5,235	Tom Brady	2011
4,827	Tom Brady	2012
4,806	Tom Brady	2007
1 770	Tom Brady	2015

4,000	TOTT Drauy	2007
4,770	Tom Brady	2015
4,555	Drew Bledsoe	1994
4,398	Tom Brady	2009
4,343	Tom Brady	2013
4,110	Tom Brady	2005
4,109	Tom Brady	2014
4,086	Drew Bledsoe	1996

26	6 C	CAF	REER	4	-TD	GAM	ES
		,				044	<b>TD</b>

Brady has thrown four or more touchdowns in 26 games - 21 four-TD games, three five-TD games and two six-TD games. The Patriots are 25-1 when Brady throws four or more TD passes. He has two 4-TD games in 2016

#### MOST GAMES WITH 4+ TOUCHDOWN PASSES

PLAYER	4+ TD GAMES
1. Peyton Manning	35
2. Drew Brees	30
3. Tom Brady	26
4. Brett Favre	23
5. Dan Marino	21
6. Aaron Rodgers	18
MOST GAI	VIES WITH 4+ TDS AND NO INTERCEPTIONS
PLAYER	GAMES
Tom Brady	21
Drew Brees	20
Peyton Manning	18
Aaron Rodgers	13
Brett Favre	12

#### SIX FOR SIX-PLUS

Brady has thrown six touchdowns in a game two times and is one of eight NFL players to have thrown at least six touchdowns in a game two times. Brady threw six touchdowns at Miami (10/21/07) and vs. Tennessee (10/18/09).

NFL PLAYERS WITH AT LEAST TWO 6+TD GAMES	

	PLATER	6+ TU GAIVIES
Peyton Manning		3 (Two 6 TD games and one 7 TD Game)
	George Blanda	2 games with 7 touchdowns
	Y.A. Tittle	2 (1 game with 7 and 1 with 6 TDs)
	Drew Brees	2 (1 game with 7 and 1 with 6 TDs)
	Tom Brady	2 games with 6 touchdowns
	Charley Johnson	2 games with 6 touchdowns
	Ben Roethlisberger	2 games with 6 touchdowns
	Aaron Rodgers	2 games with 6 touchdowns



# **60.000 YAR**

Tom Brady (60,498) became the fifth NFL player to reach 60,000 passing yards after reaching the miletone at the New York Jets on Nov. 27, 2016. .

<u>Player</u>	Passing yards
1. Peyton Manning	71,940
2. Brett Favre	71,838
3. Drew Brees	64,816
4. Dan Marino	61,361
5. Tom Brady	60,498
6. John Elway	51,475
7. Warren Moon	49,325
8 .Eli Manning	47,284
9. Fran Tarkenton	47,003
10. Vinny Testaverde	46,233

#### A GOOD RATIO

Brady ranks first in touchdown-to-interception ratio among quarterbacks with 400 career TD passes. He ranks third in TD-to-INT ratio overall, behind only Aaron Rodgers and Russell Wilson.

## BRADY TOPS 400 CLUB IN TD/INT RATIO

	NFL All-Time Rank in Parentheses			
Player	Touchdowns	Interceptions	s Ratio	
Tom Brady	447 (4)	151 (56)	2.96 (3)	
Peyton Manning	539 (1)	251 (9)	2.15 (7)	
Drew Brees	458 (3)	216 (20)	2.12 (8)	
Dan Marino	420 (5)	252 (8) (	1.67 (24)	
Brett Favre	508 (2)	336 (1)	1.51 (33)	

#### **400-TD CLUB**

#### Tom Brady is one of five NFL players with at least 400 career touchdowns. MOST CAREER TOUCHDOWN PASSES

	(regular season only) Bold indicates active players			
RANK	NAME	TOUCHDOWNS		
1.	Peyton Manning	539		
2.	Brett Favre	508		
З.	Drew Brees	458		
<mark>4.</mark> 5.	Tom Brady	447		
5.	Dan Marino	420		
6.	Fran Tarkenton	342		
7.	Eli Manning	316		
8.	Philip Rivers	306		
9	John Elway	300		
10.	Ben Roethlisberger	297		

## ONE OF THREE WITH 500 TOTAL TDS;

HAS RECORD FOR TD PASSES WITH ONE TEAM

Brady is third in NFL history in all-time touchdown passes (regular season and playoffs) and ranks first for most touchdowns with one team.

ALL-TIME	TOUCHDOWN I	PASS LEADERS	(INCLUE	DING PLAYO	IFFS)
<u>Player</u>	Years	Team(s)	Total TE	Reg. Season	<b>Playoffs</b>
Peyton Manning	1998-Present	IND/DEN	579	539	40
Brett Favre	1991-2010	ATL/GB/NYJ/MIN	552	508	44
Tom Brady	2000-Present	NE	503	447	56
Drew Brees	2001-present	SD/NO	482	458	24
Dan Marino	1983-1999	MIÁ	452	420	32
Fran Tarkenton	1961-1978	MIN/NYG	353	342	11
Eli Manning	2004-present	NYŚ	333	316	17
John Elway	1983-1998	DEN	327	300	27
Ben Roethlisberger	2004-present	PIT	319	297	22

#### MOST TOUCHDOWN PASSES WITH ONE TEAM (INCLUDING PLAYOFFS)

<u>Player</u>	Years	Team(s)	Total TD	Reg. Season	<b>Playoffs</b>
Tom Brady	2000-Present	: NE	503	447	56
Brett Favre	1992-2007	GB	481	442	39
Dan Marino	1983-1999	MIA	452	420	32
Peyton Manning	1998-2010	IND	428	399	29

74





## ECLIPSING 3K

Brady (4,770) once again reached 3,000 yards in 2015 for his 13th 3,000-yard season.

#### NFL RECORD FOR MOST 3,000-YARD SEASONS

- 18 Brett Favre16 Peyton Manning
- 14 Drew Brees
- 13 Tom Brady
- 13 Dan Marino
- 12 John Elway

## FRANCHISE LEADING PASSER

	PATRIOTS ALL-TIME LEADING PASSERS						
PLAYER	YARDS						
Tom Brady	2000-16	8,094	5,161	60,498			
Drew Bledsoe	1993-01	4,518	2,544	29,657			
Steve Grogan	1975-90	3,593	1,879	26,886			

## NFL FRANCHISE WINS LEADER

Tom Brady has 179 career regular-season wins with the Patriots, the most by a starting quarterback with one team. Brady made his 208th career start against Pittsburgh (9/10/15) when he won his 161st game. It took Brett Favre 253 starts to reach 160 wins with Green Bay.

#### MOST WINS AS A STARTING QUARTERBACK FOR ONE TEAM

Player	Wins	Team
Tom Brady	179	New England
Brett Favre	160	Green Bay
John Elway	148	Denver
Dan Marino	147	Miami
Peyton Manning	141	Indianapolis

## BRADY RACKS UP PASSING YARDS

Brady has 75 NFL games with 300 or more yards passing and the Patriots are 62-13 in those games. He is one of three players with 70 300-yard games. NFL QUARTERBACK 300-YARD GAMES (\*ACTIVE)

#### PLAYER 300-YARD GAMES

	COO TAILD OA
Drew Brees*	104
Peyton Manning	93
Tom Brady*	<mark>75</mark>
Dan Marino	63
Brett Favre	62
Kurt Warner	52
Dan Fouts	51
Philip Rivers*	50
Warren Moon	49
Ben Roethlisberger*	49

Brady had a career-best eleven 300-yard games in the 2011 season, tied for third in NFL history behind Drew Brees (13 in 2011) and Peyton Manning (12 in 2013). He had seven 300-yard games in 2015.

TOP QB HO	DME STA	RTING	RECORI	DS (MIN	I. 75 STA	RTS)
SINCE	1970 M	ERGER	(INCLUDES	POSTSE	ASON)	
PLAYER	TEAM(S)	W	L	Т	PCT.	
Tom Brady	NE	114	19	0	. <mark>857</mark>	
Terry Bradshaw	PIT	75	14	0	.843	
John Elway	DEN	104	25	0	.806	

## **40 GAME-WINNING DRIVES**

Brady has 40 game-winning drives in the fourth quarter or overtime in the regular season.

MOST GAME WINNING DRIVES IN THE FOURTH QUARTER OR OVERTIME				
	(Regular S	Season since 1970)		
PLAYER	TEAMS	<b>4TH QTR GAME-WINNING DRIVES</b>		
1. Peyton Manning	IND/DEN	54		
2. Dan Marino	Miami	47		
3. Brett Favre	GB/NYJ/MIN	I 43		
4t. Tom Brady	New England	<u>40</u>		
4t. John Elway	Denver	40		
6. Drew Brees	SD/NO	38		
7. Warren Moon	HÓU/MIN/SE	EA/KC 35		
BRADY'S COMEBACKS				

Brady has engineered 50 career game-winning performances to lead his team to a victory from a fourth-quarter deficit or tie.

to a victory from a fourth-quarter deficit or tie. TIME REMAINING PASSING STATISTICS									
DATE	OF		IN REG.	ATT	CMP	YDS	TD	INT	FINAL
	it NY		10:17	15	10	132	1	0	22-17
	it NYI		15:00	18	11	193	1	1	27-26
10/25/15	NY		15:00	17	14	150	2	Ó	30-23
	SEA		15:00	15	13	124	2	0	28-24
02/01/15	BAI		15:00	8	9	72	1	0	35-31
01/10/15					3	26		1	
/ /	t NY		15:00	6 8	3 7		0	0	17-13
/ /	it SD	13-14	15:00			112	1	-	23-14
12/08/13			15:00	20	16	142	2	0	27-26
, ,	it HO		15:00	12	8	87	0	0	34-31
11/24/13	DEI		15:00	19	12	100	1	0	(ot) 34-31
10/13/13	NO		1:13	5	7	70	1	0	30-27
/ /	it BUI		4:31	7	7	36	0	0	23-21
10/21/12	NY		1:37	9	13	95	0	0	(ot) 29-26
/ /	it BU		15:00	7	4	78	2	0	52-28
01/22/12	BAI		15:00	6	3	20	0	1	23-20
12/24/11	MIA		15:00	11	8	120	0	0	27-24
10/16/11	DA		5:13	9	11	87	1	0	20-16
12/19/10	GB		13:49	6	5	82	1	0	31-27
/ /	it DE		15:00	5	5	86	2	0	45-24
10/17/10	BAI		14:53	24	16	156	1	1	(ot) 23-20
09/14/09	BU		5:32	13	11	112	2	0	25-24
/ /	it NY		15:00	12	8	130	1	0	38-35
, ,	it BAI		14:25	17	7	113	1	0	27-24
11/25/07	PH		15:00	16	11	109	0	0	31-28
/ /	it INE		9:42	10	8	144	2	0	24-20
/ /	it SD		8:35	14	9	122	1	1	24-21
12/03/06	DET		13:07	15	14	101	0	0	28-21
11/26/06	CH		14:46	7	6	98	1	0	17-13
09/10/06	BU		15:00	6	3	58	0	1	19-17
, ,	it MIA		2:53	2	2	76	1	0	23-16
10/30/05	BU		10:07	4	4	69	0	0	21-16
, ,	it ATL		3:52	2	2	17	0	0	31-28
/ /	it PIT		14:19	12	12	167	0	0	23-20
02/06/05	PH		15:00	4	2	33	0	0	24-21
, ,	it BU		15:00	4	2	8	1	0	31-17
02/01/04		R** 29-29	1:08	5	4	47	0	0	32-29
01/10/04	TEN		15:00	11	6	27	0	0	17-14
	it INE		10:21	6	3	31	1	0	38-34
, ,	it HS		3:11	14	10	133	1	0	(ot) 23-20
, ,	it DEI		2:51	4	5	58	1	0	30-26
	it MIA		15:00	10	7	147	1	0	(ot) 19-13
10/05/03	TEN		4:40	1	1	15	0	0	38-30
12/29/02	MIA		4:59	13	8	69	1	0	(ot) 27-24
, ,	it CHI		5:16	14	9	116	2	0	33-30
09/22/02	KC	38-38	0:00	5	4	46	0	0	(ot) 41-38
02/03/02	STL		1:21	8	5	53	0	0	20-17
01/19/02	OAI		15:00	27	20	138	0	0	(ot) 16-13
, ,	it BUI		5:57	13	9	116	0	0	(ot) 12-9
, ,	it NY.	J 14-16 16-26	15:00	7 10	6 12	56 130	0 1	0	17-16
10/14/01	SD		8:48 until the end	18	13				(ot) 29-26

^-Statistics are from the time noted until the end of the game \* Divisional Playoffs \*\* Super Bowl





## LATE GAME WINNER

# Brady now has seven career games in which he threw a game-winning touchdown pass in the final minute of the game to turn a Patriots deficit into a Patriots win. 11/10/02 at Chicago\* W 33-30

The Patriots trailed 30-25 when Brady threw a 20-yard touchdown to David Patten with 21 seconds left to give the Patriots a 33-30 win. \*-Champaign, III.

#### <u>11/3/03 at Denver W 30-26</u>

The Patriots trailed 26-23 when Brady threw an 18-yard touchdown to David Givens with 30 seconds left to give the Patriots a 30-26 win.

#### <u>12/3/07 at Baltimore W 27-24</u>

The Patriots trailed 24-20 when Brady threw an 8-yard touchdown to Jabar Gaffney with 44 seconds left to give the Patriots a 27-24 win.

#### <u>9/14/09 vs. Buffalo W 25-24</u>

The Patriots trailed 24-19 when Brady threw a 16-yard touchdown to Ben Watson with 50 seconds left to give the Patriots a 25-24 win.

#### <u>10/16/11 vs. Dallas W 20-16</u>

The Patriots trailed 16-13 when Brady threw an 8-yard touchdown pass to Aaron Hernandez with 22 seconds left to give the Patriots a 20-16 win.

#### <u>10/13/13 vs. New Orleans W 30-27</u>

The Patriots trailed 27-23 when Brady threw a 17-yard touchdown pass to Kenbrell Thompkins with five seconds left to give the Patriots a 30-27 win.

#### 12/08/13 vs. Cleveland W 27-26

The Patriots trailed 26-21 when Brady threw a 1-yard touchdown pass to Danny Amendola with 31 seconds left to give the Patriots a 27-26 win.

## THREE TD; NO INT

Tom Brady is second in NFL history with 49 games with three or more touchdowns and no interceptions. The Patriots are 47-2 (.958) in such games.

#### PLAYER MOST GAMES WITH 3+ TD PASSES AND 0 INT.

Peyton Manning	51
Tom Brady	<mark>49</mark>
Drew Brees	40
Brett Favre	36
Aaron Rodgers	36

## TOM BRADY'S RECORD AS A STARTER

<b>Overall</b> Home:		<b>22-9</b>	
By Yardage Tota	I		
Less than 200:			
200-299:		11-5.	93-28
300 or more:		7-3.	69-16
Other Records			
On Artificial Turf:.	112-17	11-5.	
Temp Below 40:.			
Thanksgiving or la	nter: 65-17		87-26
Leading at Halftin	ne: 138-16	15-4.	153-20
Leading after 3 Q	trs:148-9		162-12
Overtime:			
Passer rating >1( *-Includes six Super B		11-0.	112-6

#### RECORD TITLE HOLDER

Tom Brady earned his NFL record 13th division championship in 2015. QUARTERBACK CAREER DIVISION TITLES

# Tom Brady 13 Peyton Manning 12 Joe Montana 9

## **12-WIN SEASONS**

Since entering the NFL in 2000, Tom Brady's teams have reached 12 regular-season wins in 10 different seasons, second all-time, behind Peyton Manning.

#### STARTING QBS WITH THE MOST 12-WIN REGULAR SEASONS IN NFL HISTORY PLAYER SEASONS

PLAYER	SEASONS
Peyton Manning	11
Tom Brady	10
Brett Favre	6
John Elway	4
Jim Kelly	4

	STARTS
	UIANIU

Brady had 155 career regular-season wins in his first 200 regular-season starts (.775 win pct.). Peyton Manning is second with 136 victories in his first 200 starts.

#### MOST WINS BY A STARTING QB THROUGH 200 REGULAR SEASON STARTS Quarterback Wins Through 200 Starts

<u>uuarterback</u>	<u>vvins i nrougn 200</u>
Tom Brady	155
Peyton Manning	136
Dan Marino	125
John Elway	124

#### FOURTH TO REACH 5,000 COMPLETIONS

Tom Brady had 28 completions at Cleveland (10/9/16) to move past Dan Marino for the fourth-most completions by an NFL quarterback, He had 29 completions vs. Cincinnati (10/16/16) to become the fourth player with 5,000 completions.

#### MOST PASS COMPLETIONS IN NFL HISTORY

1. Brett Favre	6,300
2. Peyton Manning	6,125
3. Drew Brees	5,722
4. Tom Brady	5,161
5. Dan Marino	4,967
6. John Elway	4,123
7. Warren Moon	3,988

#### THIRD FASTEST TO 4,000 COMPLETIONS

Tom Brady became the third fastest to reach 4,000 completions.
GAMES PLAYED TO 4,000 CAREER COMPLETIONS

Drew Brees	169
Peyton Manning	183
Tom Brady	187
Dan Marino	193
Brett Favre	196
John Elway	227

## FOURTH-BEST QB RATING

PLAYER	YEARS	TEAM	RATING
Aaron Rodgers	2005-16	Green Bay	103.5
Russell Wilson	2012-16	Seattle	100.3
Tony Romo	2004-15	Dallas	97.1
Tom Brady	2000-16	Patriots	<u>97.0</u>
Steve Young	1985-99	TB/SF	96.8
Peyton Manning	1998-15	IND/DEN	96.5
Drew Brees	2001-16	SD/NO	96.4
Philip Rivers	2004-16	SD	95.3





# MOST TD THROWS COACH/QB TANDEM

Tom Brady has thrown 447 career touchdowns under head coach Bill Belichick, the most touchdowns among any head coach/starting quarterback tandem.

MOST TDS/QB TANDEMS				
(Regula	(Regular Season Only)			
<u>Quarterback/Head Coach</u>	Team	<u>Touchdowns</u>		
Tom Brady/Bill Belichick	NE	<mark>447</mark>		
Dan Marino/Don Shula	MIA	352		
Drew Brees/Sean Payton	NO	335		
Elia Manning/Tom Coughlin	NYG	294		

# **BRADY UNDEFEATED AGAINST 7**

Brady is undefeated against seven teams – Atlanta (4-0), Chicago (4-0), Dallas (4-0), Detroit (4-0), Jacksonville (5-0), Minnesota (4-0) and Tampa Bay (3-0). Brady is most successful against Buffalo, with a 26-3 career record and the non-divisional team he has beaten the most is Indianapolis (9-3).

# NO PLACE LIKE HOME

Tom Brady made his 100th career home start against Chicago on Oct. 26, 2014. The win over Chicago gave Brady an 87-13 home record in his first 100 home starts, the best in NFL history since the merger for a quarterback with at least 50 starts.

#### BEST HOME REGULAR SEASON STARTING RECORDS (MINIMUM 40 STARTS)

<u>Player</u>	Record
Tom Brady	99-16 (.861)
Terry Bradshaw	67-12 (.848)
Roger Staubach	49-10 (.831)
John Elway	92-23 (.805)
Aaron Rodgers	51-14(.785)
Joe Flacco	52-16 (.765)

#### BEST HOME REGULAR SEASON STARTING RECORD IN FIRST 100 STARTS

<u>Player</u>	Record
Tom Brady	87-13 (.870)
Brett Favre	82-18 (.820)
John Elway	77-23 (.770)
Peyton Manning	74-26 (.740)

## WINNINGEST COACH/QB TANDEM

Bill Belichick and Tom Brady have the best winning percentage and most wins for a head coach/starting quarterback tandem since the 1970 merger.

WINNINGEST COACH/QB TANDEMS SINCE 1970						
(Regular Season Only - by winning percentage)						
<u>Quarterback/Head Coach</u>	Team	W	L	<u> </u>	Pct.	
Tom Brady/Bill Belichick	NE	179	52	0	.775	
Peyton Manning/Tony Dungy	IND	85	27	0	.759	
Ken Stabler/John Madden	OAK		19		.756	
Jim McMahon/Mike Ditka	CHI	46			.754	
WINNINGEST COA	CH/QB TANI	DEMS S	SINCE	197	0	
(Regular S	eason Only - b	y victorie	es)			
<u>Quarterback/Head Coach</u>	Team	W	<u> </u>	<u> </u>	Pct.	
Tom Brady/Bill Belichick	NE	179		0	.775	
Terry Bradshaw/Chuck Noll	PIT	107	51	0	.677	
Dan Marino/Don Shula	MIA	116	68	0	.630	
WINNINGES	ST COACH/Q	B TANC	DEMS			
	able Combinat					
Quarterback/Head Coach	Wins		ff App	s	<u>NFL Titles</u>	
Tom Brady/Bill Belichick	179	· · · · ·	13		4	
Dan Marino/Don Shula	116		7		0	
Terry Bradshaw/Chuck Noll	107		10		4	
Roger Staubach/Tom Landry	85	,	10		2	
Bart Starr/Vince Lombardi	77		6		5	
Joe Montana/Bill Walsh	75		7		3	

# FRIENDLY CONFINES

Brady is 49-1 at home against the AFC since 2007. His only loss at home against an AFC opponent since 2007 was the season-finale in 2014 when the Patriots lost to Buffalo, 17-9, on Dec. 28. 2014.

Since 2007, Brady is 62-6 overall at home in the regular season. That is more wins than five teams have (home and away) combined during that span. Tampa Bay – 61 Oakland – 58

Jacksonville – 52 Cleveland – 47 Los Angeles Rams - 46

# MOST STARTS UNDER ONE HC

Tom Brady made his 185th career start at Carolina on Nov. 18, 2013, all under Bill Belichick. It is the most starts by a quarterback under one head coach in NFL history. Brady surpassed Dan Marino, who had 184 career starts under head coach Don Shula. Brady now has 231 career starts under Belichick.

#### 14 GAMES WITH 300 YARDS, 4 TDS & 0 INTS

Tom Brady had his 14th NFL game with 300 yards, four touchdowns and no interceptions at Buffalo (10/30/16), second in NFL history to the 17 such games by Drew Brees.

#### NFL RECORD FOR ATTEMPTS BETWEEN INTS

Tom Brady attempted 358 consecutive regular-season passes without an interception, a streak spanning from Oct. 17, 2010-Sept. 1, 2011. Brady eclipsed Bernie Kosar's record on Dec. 26, 2010 at Buffalo.

IVIUS	I CONSECUTIVE PASS ATTEIVIETS WIT		
358	Tom Brady (Patriots)	2010-11	
312	Alex Smith (Kansas City)	2015	
308	Bernie Kosar (Cleveland)	1990-91	
294	Bart Starr (Green Bay)	1964-65	
279	Jeff George (IND/ATL)	1993-94	
277	Rich Gannon (Oakland)	2001	
271	Jason Campbell (Washington)	2007-08	

# TIED FOR FIRST IN DISTINCT HONOR

Tom Brady has earned 27 AFC Player of the Week honors, to tie Peyton Manning for the most in NFL history. Brady was named AFC Offensive Player of the Week for Week 5 and Week 10 in 2016. Brady was named Offensive Player of the Month for October in 2016. It is his 9th Player of the Month award, surpassing Peyton Manning [8] for the most in NFL history.

CAREER PLAYER OF THE WEEK AWARDS					
Career	Team F	<u>POW Awards</u>			
2000-present	Patriots	27			
1998-present	Colts/Broncos	27			
1983-1999	Dolphins	18			
1991-2010	Packers, Jets, Vikin	gs 16			
1983-1998	Broncos	15			
	Career 2000-present 1998-present 1983-1999 1991-2010	CareerTeamF2000-presentPatriots1998-presentColts/Broncos1983-1999Dolphins1991-2010Packers, Jets, Viking			





#### MOST GAMES PLAYED AS A PATRIOT

Tom Brady passed Bruce Armstrong at Dallas (10/11/15) with his 213th game played in a Patriot uniform.

<u>Player</u>	Games Played
Tom Brady	233
Bruce Armstrong	212
Julius Adams	206

#### SECOND PATRIOT WITH 200 STARTS

Tom Brady (231) is the second New England Patriots player to start in at least 200 games. Patriots Hall of Fame OL Bruce Armstrong started in 212 games during his career.

#### 200-PLUS STARTS

Tom Brady is one of nine NFL quarterbacks with at least 200 career starts in the regular season.

MOS	NFL STARTS BY AN NFL QUARTERB	ACK
<u>Player</u>	<u>Starts</u>	
Brett Favre	298	
Peyton Manning	265	
Dan Marino	240	
Fran Tarkenton	239	
John Elway	231	
Tom Brady	231	
Drew Brees	228	
Vinny Testaverde	214	
Warren Moon	203	

#### ELITE COMPANY

Tom Brady (231 starts in the regular season and 30 postseason starts) and Pro Football Hall of Famer Jerry Rice (284 regular season starts and 29 postseason starts) are the only NFL players with at least 200 regular-season starts and at least 25 postseason starts.

## MOST VALUABLE PLAYERS

MOST ASSOCIATED PRESS NFL MVP AWARDS Peyton Manning 5 Brett Favre 3

#### Tom Brady 2\* (2007 and 2010)

Joe Montana 2 Aaron Rodgers 2\* Johnny Unitas 2 Kurt Warner 2 Steve Young 2 \*Active

#### **BRADY BEATS BUFFALO**

Tom Brady owns a 26-3 record against the Buffalo Bills. He has more wins against Buffalo than any other NFL team. The New York Jets are second with 22 wins on Brady's list. Brady's 26 wins against Buffalo are the tied with Brett Favre (26 wins against Detroit) for the most against a single opponent.

MOST WINS BY A STARTING QUARTERBACK AGAINST AN OPPONENT

VVIIIS
26 wins against Buffalo
26 wins against Detroit
23 wins against Chicago
22 wins against New York Jets
22 wins against Indianapolis



#### **BRADY HAS LOW INTERCEPTION PCT.**

Tom Brady has thrown just one interception in 302 pass attempts in 2016. Brady's lowest interception total during his career was in 2010 when he threw just four. NFL INTERCEPTION PERCENTAGE [150 MIN ATTEMPTS]

Rank	Player	Int. Pct.
1.	Damon Huard (KC) 2006 (244-1)	0.41
2.	Josh McCown (CHÍ) 2013 (224-1)	0.45
З.	David Garrard (JAĆ) 2005 (168-1)	0.60
4.	Nick Foles (PHI) 2013 (317-2)	0.63
5.	Joe Ferguson (BUF) 1976 (151-1)	0.66
6.	Tom Brady (NE) 2010 (492-4)	0.81
7.	Steve DeBerg (KC) 1990 (444-4)	0.90
	BRADY GOES LONG	

Brady owns eight of the 10 4,000-yard passing seasons in Patriots history.

#### PATRIOTS TOP PASSING YARDS/SEASON YARDS PLAYER YEAR

TANDO		1601
5,235	Tom Brady	2011
4,827	Tom Brady	2012
4,806	Tom Brady	2007
4,770	Tom Brady	2015
4,555	Drew Bledsoe	1994
4,398	Tom Brady	2009
4,343	Tom Brady	2013
4,110	Tom Brady	2005
4,109	Tom Brady	2014
4,086	Drew Bledsoe	1996

#### BRADY WINS TOUCHDOWN CROWN

Tom Brady finished the 2015 season with an NFL-leading 36 touchdowns. Brady has led the league in touchdown passes four times in his career (2002-28 tds, 2007-50 tds, 2010-36-tds and 2015-36-tds) and ties Drew Brees, Len Dawson, Brett Favre, Peyton Manning, Johnny Unitas and Steve Young for the most seasons leading the league in touchdown passes with four.

#### CAREER HIGH COMPLETIONS

Tom Brady set a career high in completions in 2015 with 402. Brady's previous best was 401 completions in 2011 and 2012. Brady (3) joins Drew Brees (7), Peyton Manning (3) and Matt Ryan (3) for the most seasons with 400 completions.



## **BRADY THROWS FOR SECOND-HIGHEST TOTAL**

Tom Brady threw for 466 yards at Buffalo (9/20/15), the second-highest single-game mark of his career and the most ever against Buffalo, eclipsing the 464 yards by George Blanda in 1961.

MOST PASSING YARDS IN A GAME IN PATRIOTS HISTORY							
Player	Date	Opp	Att	Cmp	Yds	TD	Int
Tom Brady	9/12/11	MIÁ	48	32	517	4	1
Tom Brady	9/20/15	BUF	59	38	466	З	0
Tom Brady	12/16/12	SF	65	36	443	1	2
Tom Brady	11/03/13	PITT	33	23	432	4	0
Drew Bledsoe	11/13/94	MIN	70	45	426	З	0
Drew Bledsoe	11/23/98	MIA	54	28	423	2	2
Tom Brady	9/18/11	SD	40	31	423	З	0

38





#### **50-YARD DOUBLE DOWN**

Brady has thrown at least two 50-yard passes in the same game ten times in his career. His career best came in 2009 with three 50-yard strikes in one game.

#### BRADY'S GAMES WITH AT LEAST TWO 50-YARD PASSES

10/9/05 @ Atlanta -55t (3Q) Bethel Johnson

- -55t (3Q) Bethel Johnson -51 (1Q) Deion Branch
- 1/14/06 @ Denver \*AFC Divisional Playoff Round -73 [40] Deion Branch
  - -51 (20) Andre' Davis

12/31/06 @ Tennessee

- -62t (3Q) Reche Caldwell -52 (1Q) Corey Dillon
- 12/9/07 vs. Pittsburgh -63t (2Q) Randy Moss -56t (3Q) Jabar Gaffney >Flea-flicker w/R. Moss
- 11/15/09 @ Indianapolis -63t (2Q) Randy Moss -55 (1Q) Randy Moss
- 12/06/09 @ Miami

-58t (1Q) Randy Moss -58 (2Q) Wes Welker -81t (3Q) Sam Aiken

- **11/22/12 @ NY Jets** -83t (2Q) Shane Vereen -56t (2Q) Julian Edelman
- 11/03/13 vs. Pittsburgh -57 (2Q) Danny Amendola -81t(4Q) Aaron Dobson
- 11/15/15 at New York Giants -76t (4Q) Rob Gronkowski -54(4Q) Brandon LaFell
- **10/30/16 at Buffalo** -53t (1Q) Chris Hogan -53t(2Q) Rob Gronkowskil

#### PASSING YARD PACE

Tom Brady owns one of the eight 5,000-yard passing seasons in NFL history.

#### MOST PASSING YARDS IN A SEASON

Player	Yards
Peyton Manning (2013)	5,477
Drew Brees (2011)	5,476
Tom Brady (2011)	5,235
Drew Brees (2012)	5,177
Drew Brees (2013)	5,162
Dan Marino (1984)	5,084
Drew Brees (2008)	5,069
Matthew Stafford (2011)	5,038

#### SPREADING THE WEALTH

Brady completed passes to 10 different receivers in the win at Buffalo (10/12/14). It was the 10th time in his career he has completed passes to 10 different receivers in a game and the first time since 12/8/13 vs. Cleveland.

#### **BRADY TD PASS RATE**

Tom Brady threw for 50 touchdown passes in 2007.

#### QUARTERBACKS WITH 40 OR MORE TOUCHDOWN PASSES IN A SEASON

<u>Player</u>	Touchdown Passes
Peyton Manning (2013)	55
Tom Brady (2007)	50
Peyton Manning (2004)	49
Dan Marino (1984)	48
Drew Brees (2011)	46
Aaron Rodgers (2011)	45
Dan Marino (1986)	44
Drew Brees (2012)	43
Matthew Stafford (2011)	41
Kurt Warner (1999)	41
Andrew Luck (2014)	40

THE BRADY SIX	Х
---------------	---

#### Tom Brady was the seventh quarterback selected in the 2000 NFL Draft QUARTERBACKS TAKEN IN THE 2000 NFL DRAFT

Rd	Pick	Player	Taken By
1	18	Chad Pennington	NY Jets
3	65	Giovanni Carmazzi	San Francisco
3	75	Chris Redman	Baltimore
5	163	Tee Martin	Pittsburgh
6	168	Marc Bulger	New Orleans
6	183	Spergon Wynn	Cleveland
6	199	Tom Brady	New England

#### **BRADY HANGS 50**

Brady and the Patriots knocked off Jacksonville, 51-17, on Sept. 27, 2015, the eighth time that New England scored at least 50 points in a game started by Brady, the most in NFL history. Pro Football Hall of Famer Len Dawson (6) is second. Brady's eight 50-point games are more than 20 current teams have in their entire history.

Date	Opponent	Score
10/28/07	vs. Washington	52-7
11/18/07	at Buffalo	56-10
10/18/09	vs. Tennessee	59-0
9/30/12	at Buffalo	52-28
11/18/12	vs. Indianapolis	59-24
11/03/13	vs. Pittsburgh	55-31
10/26/14	vs. Chicago	51-23
9/27/15	vs. Jacksonville	51-17

#### **300 IN A HALF**

Brady had his fourth 300-yard half and his third 300-yard second half after throwing for 323 yards in the second half vs. Cleveland on Dec. 8, 2013.

YARDS	GAME	HALF
367	vs. San Francisco (12-16-12)	2nd half
345	vs. Tennessee (10-18-09)	1st half
323	vs. Cleveland (12-08-13)	2nd half
306	at Miami (9-12-11)	2nd half



# TOM BRADY

#### **BRADY MOVES UP POSTSEASON LISTS**

Tom Brady threw three touchdown passes in the 2014 AFC Divisional Playoff game vs. Baltimore (01/10/15) to move past Joe Montana (45) for the most touchdown passes in the postseason with 46. Brady had a franchise record of 367 yards against the Ravens. He became the all-time postseason passing leader in the AFC title win.

NFL ALL-TIME LEADERS: POSTSEASON TOUCHDOWN PASSES			
PLAYER		TEAM	TOUCHDOWNS
Tom Brady		New England	56
Joe Montana		San Fran./Kansas City	45
Brett Favre		Green Bay/Minnesota	44
Pevton Manning		Indianapólis/Denver	40
Peyton Manning Dan Marino		San Fran./Kansas City Green Bay/Minnesota Indianapolis/Denver Miami	32
Kurt Warner	Indianapolis/Denver 40 Miami 32 St. Louis/Arizona 31		
Terry Bradshaw	Pittsburgh 30		
ron y Bradonaw		r loobal gri	88
NFL ALL-TIME	LEADER	S: POSTSEASON TD PAS	SES, SINGLE GAME
PLAYER	TEAM	GAME	TOUCHDOWNS
Tom Brady	NE	AFC-D: NE vs. DEN '11	6
Darvle Lamonica	OAK	AFC-D: OAK vs. HOU '69	6 6
Daryle Lamonica Steve Young	SF	SB: SF vs. SD '94	6
5			

NFL ALL-TIME LEADERS: POSTSEASON PASSING YARDS

PLAYER	TEAM	YARDS
Tom Brady	New England	7,957
Peyton Manning	Indianapolis/Denver	7,339
Brétt Favre	Green Bay/Minnesota	5,855
Joe Montana	San Fran. / Kansas City	5,772
John Elway	Denver	4,964
Dan Marino	Miami	4,510

# NFL ALL-TIME LEADERS: POSTSEASON COMPLETIONSPLAYERTEAMCOMPLETIONSTom BradyNew England738Peyton ManningIndianapolis/ Denver649Brett FavreGreen Bay/ Minnesota481Joe MontanaSan Fran./ Kansas City460

# NFL ALL-TIME LEADERS: POSTSEASON COMP. PCT., SINGLE GAMEPLAYERTEAMGAMECOMP PCT.Tom BradyNEAFC-D: NE vs. JAX '0792.9 (26-28)Phil SimmsNYGSB: NYG vs. DEN, '8688.0 (22-25)Kurt WarnerARINFC-WC: ARI vs. GB '0987.9 (29-33)

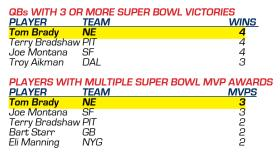
MOST 300-YARD GAMES, POSTSEASON HISTORY PLAYER TEAM 300-YARD GAMES

Tom brady	New England	10
Peyton Manning	Indianapolis/Denver	9
Joé Montana	SF/Kansas City	6
Kurt Warner	ŚTL/Arizona '	6
Drew Brees	San Diego/New Orleans	ē
Dan Fouts	San Diego	5
Dailliouts	Jan Diego	J
	RS: POSTSEASON TD PASSES,	CUNSECUTIVE GAIVIES
PLAYER	TEAM	GAMES
Brett Favre	GB/MIN	20 (1995-2009)
Tom Brady	ŃE	18 (2001-2011)

Tom Brady NE 18 (2001-2011) Dan Marino MIA 13 (1983-1995

# BRADY IN POSTSEASON

With the win in Super Bowl XLIX and another MVP Award, Brady is now tied for most Super Bowl wins as a QB and most Super Bowl MVP awards.



# BRADY HAS MOST PLAYOFF WINS

MOST PLAYOFF WINS BY STARTING QB IN NFL HISTORY				
PLAYER	TEAM			PLAYOFF WINS
Tom Brady	New Englan	d		22
Joe Montana	San Fran./K.	C.		16
Terry Bradshaw	Pittsburgh			14
John Elway	Denver			14
Peyton Manning	Indianapolis/De	nver		14
Brett Favre	Green Bay			13
Troy Aikman	Dallas			11
Roger Staubach	Dallas			11
Ben Roethlisberger	Pittsburgh			11
HIGHEST PLAYOFF WIN PCT. BY STARTING QB IN NFL HISTORY				
	(Minimum 10 S	itarts)		
PLAYER	TEAM	W	L	PCT
Bart Starr	Green Bay	9	1	.900
Jim Plunkett	Oak./L.A. Raiders	8	2	.800
Terry Bradshaw	Pittsburgh	14	5	.737
Troy Aikman	Dallas 11		4	.733
Eli Manning	NY Giants	8	3	.727
Tom Brady	New England	22	9	.710
Joe Montana	San Fran./K.C.	16	7	.696
Kurt Warner	St. Louis/Arizona	9	4	.692
John Elway	Denver	14	7	.667
Joe Flacco	Baltimore	10	5	.667
Ben Roethlisberger	Pittsburgh	11	6	.647

#### MOST PLAYOFF STARTS BY A QUARTERBACK

PLAYER	TEAM	STARTS
Tom Brady	New England	31
Peyton Manning	Indianapolis/Denver	27
Brett Favre	Green Bay/Minnesota	24
Joe Montana	San Fran./Kansas City	23
John Elway	Denver	21

#### **BRADY IN THE SUPER BOWL**

Brady is the all-time leader in Super Bowl passing yards (1,605) and touchdown passes (13). Brady's six Super Bowl starts are also the most among all quaterbacks in NFL history.

SUPER BOWL PASSING YARDS			
PLAYER	ATT	COMP	YARDS
Tom Brady	247	164	1,605
Kurt Warner	132	83	1,156
Joe Montana	122	83	1,142
John Elway	152	76	1,128
Peyton Manning	155	103	1,001
Terry Bradshaw	84	49	932
SUPER BOWL PASSING TOUCHDOWNS			

SUPER BUVIL PASSING TOUCHDOWINS				
PLAYER	APP	PEARA	NCES TDS	
Tom Brady		6	13	
Joe Montana		4	11	
Terry Bradshaw		4	9	
Roger Staubach		4	8	
Kurt Warner		З	6	
Steve Young		2	6	
SUPER BOWL STARTS BY A QUARTERBACK				
STARTING QB	TEAM	#	APPEARANCES	
Tom Brady	NE	6	XXXVI, XXXVIII, XXXIX, XLII,	
			XLVI, XLIX	
John Elway	DEN	5	XXI, XXII, XXIV, XXXII, XXXIII	
Terry Bradshaw	PIT	4	IX, X, XIII, XIV	
Jim Kelly	BUF	4	XXV, XXVI, XXVII, XXVIII	
Peyton Manning	IND/DEN	4	XLI, XLIV, XLVIII, 50	
Joé Montana	SF	4	XVI, XIX, XXIII, XXIV	

4

VI, X, XII, XIII

Roger Staubach

DAL





#### BRADY'S SIX CONFERENCE TITLES ARE THE MOST OF ANY STARTING QB IN SUPER BOWL ERA

The 2014 AFC Championship was Tom Brady's sixth conference title as a starting quarterback, passing John Elway for the most conference titles in NFL history during the Super Bowl Era (since 1966).

#### MOST CONFERENCE CHAMPIONSHIPS AS A STARTING QUARTERBACK IN SUPER BOWL ERA

STARTING QB	TEAM	#	SEASONS	SUPER BOWL APPEARANCES
Tom Brady	New England	6	2001, 2003, 2004, 2007, 2011, 2014	XXXVI, XXXVIII, XXXIX, XLII,
	_			XLVI, XLIX
John Elway	Denver	5	1986, 1987, 1989, 1997, 1998	XXI, XXII, XXIV, XXXII, XXXIII
Terry Bradshaw	Pittsburgh	4	1974, 1975, 1978, 1979	IX, X, XIII, XIV
Jim Kelly	Buffalo	4	1990, 1991, 1992, 1993	XXV, XXVI, XXVII, XXVIII
Joe Montana	San Francisco	4	1981, 1984, 1988, 1989	XVI, XIX, XXIII, XXIV
Roger Staubach	Dallas	4	1971, 1975, 1977, 1978	VI, X, XII, XIII
Peyton Manning	Indianapolis/Denver	4	2006, 2009, 2013, 2015	XLI, XLIV, XLVIII, 50
Troy Aikman	Dallas	З	1992, 1993, 1995	XXXVII, XXXVIII, XXX
Bob Griese	Miami	З	1971, 1972, 1973	VI, VII, VIII
Ben Roethlisberger	Pittsburgh	З	2005, 2008, 2010	XL, XLIII, XLV
Fran Tarkenton	Minnesota	З	1973, 1974, 1976	VII, IX, XI
Kurt Warner	St. Louis/Arizona	З	1999, 2001, 2008	XXXIV, XXXVI, XLIII
	•			· ·

#### SUPER COMBINATION

New England head coach Bill Belichick and quarterback Tom Brady won their sixth conference championship together in 2014, Three other coach/ quarterback duos have qualified for four Super Bowls - Dallas' Tom Landry and Roger Staubach; Buffalo's Marv Levy and Jim Kelly; and Pittsburgh's Chuck Noll and Terry Bradshaw.

MOST CONFERENCE CHAMPIONSHIPS BY A HEAD COACH-QUARTERBACK TANDEM
--

QUARTERBACK	HEAD COACH	TEAM	CONFERE	NCE TITLES YEARS
Tom Brady	Bill Belichick	New England	6	2001, 2003, 2004, 2007, 2011, 2014
Roger Staubach	Tom Landry	Dallas	4	1971, 1975, 1977, 1978
Jim Kelly	Marv Levy	Buffalo	4	1990, 1991, 1992, 1993
Terry Bradshaw	Cuck Noll	Pittsburgh	4	1974, 1975, 1978, 1979

# DIVISION



Tom Brady added to his NFL record with his 13th division championship in 2015 Peyton Manning has the second-most with 12 division titles.

Quarterback	Career Division Titles
Tom Brady	13
Peyton Manning	12
Joe Montana	9
Brett Favre	8
Terry Bradshaw	7
John Elway	7

#### BRADY SETS NFL RECORD FOR MOST CONSECUTIVE DIVISION TITLES

Tom Brady set an NFL record by leading the Patriots to their seventh straight division title in 2015.

<u>Player</u>	Team	Cons. Division Titles
Tom Brady	Patriots	7 (2009-15)
Terry Bradshaw	Steelers	6 (1974-79)
Fran Tarkenton	Vikings	6 (1973-78)

#### BRADY SET NFL RECORD FOR MOST CONSECUTIVE COMPLETIONS IN SUPER BOWL HISTORY

In Super Bowl XLVI, Brady completed a record 16 straight passes to set a new Super Bowl record. The previous record was held by Joe Montana, who had 13 straight completions in Super Bowl XXIV.

#### BRADY TIES NFL RECORD WITH HIS 10TH CONFERENCE CHAMPIONSHIP

Tom Brady appeared in his 10th conference championship game in 2015 to tie Gene Upshaw and George Blanda for the most conference championship game appearances.

#### BRADY POSTSEASON GAMES

The 2015 playoff game vs. Denver was Tom Brady's 31th postseason game, the most in NFL history.

0	,	
<u>Player</u>	Teams	Postseason Games
Tom Brady	Patriots	31
Adam Vinatieri	NE/IND	30
Jerry Rice	SF/OAK/SEA	29
D.D. Lewis	Dallas	27
Peyton Manning	IND/DEN	27

GOOD THINGS COME IN THREES

Tom Brady threw for three or more touchdowns in all three 2014 postseason games with three vs. Baltimore, three vs. Indianapolis and four in the Super Bowl vs. Seattle. Brady now has eight postseason games with three or more touchdown passes. Only Joe Montana has more three TD-pass playoff games since the merger than Tom Brady's seven. Brady is 8-0 in those games.

#### Most 3 Pass TD Playoff Games - Since Merger

Joe Montana	9
Tom Brady	8
Peyton Manning	6
Brett Favre	6







## FOOTBALL FAMILY

David Andrews is the nephew of long-time NFL head coach and player Dan Reeves

Andrews said the bond between the two is still strong and he still seeks Reeves' advice.

"Not many people in my family know what it's like to play in the NFL," he told the Boston Globe. "So he's kind of the only one I can bounce things off or someone who might understand what it's like, so it's definitely cool."



#### WEARING TROY BROWN'S #80 JERSEY

When Danny Amendola joined the Patriots in the 2013 offseason, he was assigned jersey #80, the same number worn by Patriots' Hall of Famer Troy Brown, who finished his career as the team's all-time leading receiver and is punt returner.

Said Amendola on wearing Brown's jersey #80: "I talked to (Troy Brown) a little bit before I came here. I told him he's one of the greatest ever, and it's an honor to wear No. 80. I'm going to try to represent it the best I can."



# **BENNETT GETS CREATIVE**

Martellus, who prefers to go by 'Marty," is known for his sense of humor, creativity and charismatic personality.

Bennett has a spot in his home that he calls the "Imagination Lounge." In this area, he develops creative projects including an animated feature film and a children's book series, "Hey A.J.!" featuring a character based on his daughter, Jett.

He credits Tim Burton, Dr. Seuss, Pixar and Dreamworks as his creative inspirations.

Martellus keeps a journal on his nightstand so he can record his never-ending flow of imaginative thoughts. He told Chicago Magazine, "My mind is like a theme park, because it's fun and there's lots of cool stuff and you can take rides '

# BENNETT GOES OVER 100 AGAIN

TE Martellus Bennett set a single-season best with his third 100-yard game of the 2016 season after finishing with 102 yards on seven receptions. He had 114 vs. Miami on Sept. 18 and 109 vs. Buffalo on Oct. 2. He had two 100-yard games in 2014. Overall, Bennett now has five career 100-yard games.



#### BLOUNT-FORCED TRAUMA

RB LeGarrette Blount gained 105 yards rushing against Houston (9/22), a week after gaining 123 yards vs. Miami (9/18) in 2016. He has now rushed for over 100 yards in back-to-back games three times.

#### <u>10 Tampa Bay</u>

12/19/10 vs. Detroit - 110 yards 12/26/10 vs. Seattle - 164 yards

#### 011 Tampa Bay

11/20/11 at Green Bay - 107 yards 11/27/11 at Tennessee - 103 yards

#### 2016 Patriots

09/18/16 vs. Miami - 123 yards 09/22/16 vs. Houston - 105 yards

BLOUNT ON RECORD PACE

RB LeGarrette Blount has an NFL-leading 13 rushing touchdowns so far in 2016 and neeedsone more to tie Curtis Martin (14) in 1996 and 1995 for the Patriots all-time record.

#### MOST RUSHING TOUCHDOWNS/SEASON IN PATRIOTS HISTORY

- 14 Curtis Martin, 1996
- 14 Curtis Martin, 1995
- <mark>13</mark> 13 LeGarrette Blount, 2016 BenJarvus Green-Ellis, 2010
- 13 Corey Dillon, 2006
- 12 Stevan Ridley, 2012
- 12 Corey Dillon, 2005
- 12 Corey Dillon, 2004
- 12 12 Antowain Smith, 2001
- Steve Grogan, 1976
- 11 BenJarvis Green-Ellis, 2011
- Horace Ivory,1978 Jim Nance, 1966 11
- 11
- 10 Tony Collins, 1983

## **BLOUNT IN A RUSH**

Blount has rushed for 957 in 2016 and needs 43 yards for his second career 1,000-yard season. It would be the 15th time in team history and first since 2012 that the Patriots would have a 1,000-yard rusher in a season. Blount had a career-best 1,007 yards as a rookie with Tampa Bay in 2010. SEASON

PATRIOTS WITH	- 1,000 YARD	S RUSHING IN A SEA
Player	Yards	Year
Stevan Ridley	1,263	2012
BenJarvus Green-Ellis	1,008	2010
Corey Dillon	1,635	2004
Antowain Smith	1,157	2001
Robert Edwards	1,115	1998
Curtis Martin	1,160	1997
Curtis Martin	1,152	1996
Curtis Martin	1,487	1995
Leonard Russell	1,088	1988
Craig James	1,227	1985
Tony Collins	1,049	1983
Sam Cunningham	1,015	1977
Jim Nance	1,216	1967
Jim Nance	1,458	1966

#### MOST YARDS RUSHING IN A SEASON IN PATRIOTS HISTORY

1,635 Corey Dillon, 2004

1,487 Curtis Martin, 1995

1,458 Jim Nance, 1966 1,263 Stevan Ridley, 2012

1,227 Craig James, 1985

1,216 Jim Nance, 1967

1,168 John Stephens, 1988







# **BETTER THAN AVERAGE**

RB Brandon Bolden's 8.6-yard average at Buffalo (9/30/12) is tied for the third highest ever in a single game for the Patriots among running backs with at least 15 rushing attempts. Bolden earned the FedEx Ground Player of the Week for his performance.

#### HIGHEST RUSHING AVERAGE/SINGLE GAME (MIN. 15 RUSHING ATTEMPTS)

<u>Player</u>	Average
Curtis Martin	9.6 (17-164 vs. Washington, Oct. 13, 1996)
Tony Collins	9.2 (23-212 vs. N.Y. Jets, Sept. 18, 1983)
Sammy Morris	8.6 (16-138 vs. Denver, Oct. 20, 2008)
Jim Nance	8.6 (17-146 at Houston, Dec. 11, 1966)
Brandon Bolden	8.6 (16-137 at Buffalo, Sept. 30, 2012)
Stevan Ridley	8.5 (15-127 at St. Louis, Oct. 28, 2012)

#### **BOLDEN FORCES THE ISSUE**

RB Brandon Bolden forced a fumble on a first-quarter kickoff vs. Houston (9/22/16) that was recovered by S Duron Harmon. It was Bolden's third career forced fumble on a kickoff.

He forced a fumble on a kickoff vs. Cincinnati (10/5/14) that was returned 9-yards for a touchdown by DB Kyle Arrington. He also forced a fumble on a kickoff at the New York Giants (11/15/15).

# FOOTBALL FAMILY TRADITION

Bolden's grandfather, Frank Pitts, played 10 years in the NFL (1965-74) as a receiver for Kansas City, Cleveland and Oakland. He was with Kansas City for two Super Bowls, losing Super Bowl I and winning Super Bowl IV. Said Bolden about his grandfather, "I remember being six years old, him popping in a highlight film of Super Bowl I and IV. I've seen that tape at least 500 times."

## **BOLDEN BLOCK PARTY**

Brandon Bolden blocked his first NFL punt in the win at San Diego (12/7/14) to give the Patriots a first down at the Chargers 25-yard line. It was the Patriots first blocked punt since Patrick Chung blocked a punt at Miami on Oct. 4, 2010.



#### **OVERCOMING ADVERSITY**

On April 20, 2011, just days before Texas Christian offensive line prospect Marcus Cannon was to enter the NFL Draft, he was diagnosed with non-Hodgkin's lymphoma, a treatable form of cancer found in lymph tissue. A little more than one week later, the Patriots selected Cannon in the fifth round (138th overall) of the draft with the knowledge of his illness. The Patriots placed Cannon on the Reserve/Non Football Injury list to start the 2011 season while he received treatment and recovered. Cannon was activated to the 53-man roster later that year and is now in his fifth season with the team. Cannon made a full recovery and was named the Patriots 2011 Ed Block Courage Award winner - an annual award presented to select players in the National Football League who are voted by their teammates as role models of inspiration, sportsmanship and courage.



## EDELMAN VERY RECEPTIVE

Julian Edelman has 330 receptions over the last four seasons (2013-16), i

<u>Player</u>	<b>Receptions</b>
Antonio Brown (PIT)	463
Demaryius Thomas (DEN)	374
Julio Jones (ATL)	353
Larry Fitzgerald (ARI)	342
Julian Edelman (NE)	330
A.J. Green (CIN)	319
Brandon Marshall (DEN/MIA/CHI/N	yJ) 319
Golden Tate (SEA/DET)	318



# **RECORD RETURNER**

WR Julian Edelman set a franchise record with his fourth career punt returned for a touchdown when he returned a punt 84 yards for a touchdown vs. Denver on Nov. 2, 2014. He set a franchise record with a 94-yard punt returned for a touchdown vs. Miami [1/2/11]. The previous longest punt return was an 89-yard touchdown return by Mike Haynes vs. Buffalo [11/7/76]. Edelman also returned punts for touchdowns vs. Kansas City [11/21/11-72 yards] and vs. Indianapolis [11/18/12 - 68 yards]. Edelman is now tied for third-most punt return touchdowns in the NFL since 2010.

#### Most Punt Return Touchdowns/Patriots Career

<mark>4 Julian Edelman</mark> 9 Tasu Dasura

#### 3 Troy Brown 3 Irving Fryar

3 Irving Fryar 2 Mike Haynes

#### MOST PUNT RETURN TOUCHDOWNS IN THE NFL SINCE 2010

CHI/ATL/BAL	7
SD/NÓ/PHI	5
MIN	5
NE	4
ARZ	4
PIT	4
LA	3
SF/CAR/ARZ	З
KC/TEN/SD	3
BUF/PHI	3
΄ GΒ	3
CLE/SD	3
ŃYG	3
	SD/NO/PHI MIN ARZ PIT LA SF/CAR/ARZ KC/TEN/SD BUF/PHI GB CLE/SD



# PATRIOTS FENSIV

# ANOTHER TEAM RECORD

Edelman had a 47-yard run in the fourth quarter vs. Indianapolis (11/18/12). It is the longest run ever by a Patriots receiver, topping Troy Brown's 35-yard run vs. Tampa Bay on (9/3/00).

#### EDELMAN'S BIG RETURN

Edelman owns 13 career punt returns of 30 yards or more.

#### MOST 30-YARD PUNT RETURNS IN PATRIOTS HISTORY

<u>Player</u>	<u>30-yard returns</u>
Troy Brown	14
<mark>Julian Edelman</mark>	13
Irving Fryar	13
Mike Haynes	13

# FROM STANDOUT QB TO WR

Edelman began his college football career with a year at the College of San Mateo (Calif.) before transferring to Kent State where as a senior he completed 56 percent of his passes (153 of 275 passes for 1,820 yards) with 13 touchdowns. He was also the leading rusher, gaining 1,551 yards on 215 attempts (an average of 7.5 yards per carry) and scoring 13 touchdowns. His offensive numbers broke Kent State's single-season record for total offense set by Joshua Cribbs in 2003. Said head coach Bill Belichick on the versatility of Edélman: "He played the quarterback position in college at Kent State and all the positions really that he's played in the NFL - covering kicks, returning kicks, slot receiver, outside receiver, slot defender - he didn't do any of those things in college. I think that really speaks to his versatility and how much he's grown as a player and how many things he's learned how to do that he really didn't have much experience with in college. I'd say that's pretty unusual, especially to be as competent in them as he is."

# NOT YOUR AVERAGE RETURNER

Edelman has returned 151 punts for 1,799 yards during his career and is second in team history and tied for sixth in NFL history with a 11.9 average.

#### HIGHEST PUNT RETURN AVERAGE, PATRIOTS CAREER

(20 Returns)			
Player F	Punt Rt Avg.	Year	
Mack Herron 1	12.0	1973-75 (74-888)	
Julian Edelman 1	11.9	2009-16 (151-1,799)	
Carl Garrett 1	11.3	1969-72 (43-487)	
Wes Welker 1	10.4	2007-12 (114-1,185)	
HIGHEST PUNT	<b>RETURN AVERA</b>	GE IN THE NFL	
	(75 Returns)		
<u>Player</u>	Punt Rt Avg.	Year	
George McAfee (Chicago)	12.8 (112-1,43		
Jack Christiansen (Detroit)	12.8 (85-1,084)		
Claude Gibson (SD/OAK)	12.6 (110-1,38		
Bill Dudley (PITT/DEN/WAS)	12.2 (124-1,51)		
Rick Upchurch (DEN)	12.1 (248-3,00)		
Julian Edelman (NE)	11.9 (151-1,79		
Travis Benjamin (CLE/SD)	11.9 (77-916)	2012-present)	
Desmond Howard (WAS/JAC/GB/OAK/DET)			
Devin Hester (CHI/ATL/BAL)	11.8 (314-3,68		
Billy Johnson (HOU/ATL/WAS)	11.8 (282-3,31	7] (1974-88)	

# EDELMAN HITS THE CENTURY MARK

Edelman finished the 2013 season fourth in the NFL with 105 receptions to join Wes Welker (2007-09, 11-12) and Troy Brown (2001) as the only Patriots to reach 100 receptions in a season. Edelman finished eighth in the NFL in 2014 with 92 receptions despite missing the final two games. He joins Troy Brown and Wes Welker as the only Patriots with consecutive 90-catch seasons.

#### PATRIOTS PLAYERS WITH 100 RECEPTIONS

Player	Receptions	<u>Season</u>
Wes Welker	123	2009
Wes Welker	122	2011
Wes Welker	118	2012
Wes Welker	112	2007
Wes Welker	111	2008
Julian Edelman	105	2013
Troy Brown	101	2001

# BEST PUNT RETURN AVERAGE IN A SEASON

Edelman has the two best punt return averages in a single season in New England history. In 2010, Edelman led the AFC and finished second in the NFL with a 15.3 punt return average. Chicago's Devin Hester led the NFL with a 17.1-yard average.

PATRIOTS BEST PUNT RETURN AVERAGE/SEASON (MIN. 15 RETURNS)		
PLAYER	PR AVG.	YEAR
Julian Edelman	15.5	2012
Julian Edelman	15.3	2010
Mack Herron	14.8	1974
Troy Brown	14.2	2001



# OFFENSIVE

#### RETURNS PILING UP

Julian Edelman is third place in team history with 151 punt returns.

MOST PUNT RETURNS	IN PATRIOTS HISTORY
Player	Punt Returns
1. Troy Brown	252
2. Irving Fryar	206
3. Julian Edelman	151
4. David Meggett	142
5. Wes Welker	114
6. Mike Haynes	111

Edelman is in third place in team history with 1,799 punt return yards.

MOST PUNT RETURN Y	ARDS IN PATRIOTS HISTORY
Player	Punt Return Yards
1. Troy Brown	2,625
2. Irving Fryar	2,055
3. Julian Edelman	1,799
4. David Meggett	1,438
5. Wes Welker	1,185

#### EDELMAN ECLIPSES 1,000-YARDS

Edelman finished the 2013 season with 1,056 receiving yards to become the 10th Patriots player to register a 1,000-yard season. He finished the 2014 season with 972 yards despite missing the final two games.

1,000-YARD	RECEIVING SEASONS I	N PATRIOTS HISTO
Player	Yards	Season
Wes Welker	1,569	2011
Randy Moss	1,493	2007
Stanley Morgan	1,491	1986
Wes Welker	1,354	2012
Wes Welker	1,348	2009
Rob Gronkowski	1,327	2011
Randy Moss	1,264	2009
Troy Brown	1,199	2001
Rob Gronkowski	1,176	2015
Wes Welker	1,175	2007
Ben Coates	1,174	1994
Wes Welker	1,165	2008
Terry Glenn	1,147	1999
Terry Glenn	1,132	1996
Rob Gronkowski	1,124	2014
Julian Edelman	1,056	2013
Stanley Morgan	1,029	1981
Irving Fryar	1,014	1991
Harold Jackson	1,013	1979
Randy Moss	1,008	2008
Stanley Morgan	1,002	1979

#### EDELMAN IN A RUSH

WR Julian Edelman has 38 rushing attempts for 251 yards, ths most rushing attempts and rushing yards by a Patriots wide receiver.

Yards

#### MOST RUSHING ATTEMPTS BY A PATRIOTS WIDE RECEIVER Player Rushes Julian Edelman 38

Player	Rus
Julian Edelman	38
Irving Fryar	35
Troy Brown	29
Darryl Stingley	28
Stanley Morgan	21

#### MOST RUSHING YARDS BY A PATRIOTS WIDE RECEIVER

Player	Rushing
Julian Edelman	251
Darryl Stingley	244
Irving Fryar	188
Troy Brown	178

#### EDELMAN TAKES HIS FATHER'S ADVICE

If there is one thing Julian Edelman has never lacked, it's athletic ability. A dual-threat quarterback at Kent State and former baseball standout in high school, Edelman once wowed Toronto Blue Jays players with his impressive footwork while fielding ground balls in an appearance at batting practice in 2011.

Edeman once wowed for onto blue Jays players with his impressive footwork while fielding ground balls in a appearance at batting practice in 2011. This natural ability may have been overlooked by NFL scouts, who let him fall to the Patriots in the seventh round of the 2009 NFL Draft. Edelman remains focused on the lessons his father, Frank Edelman, taught him at a young age. "I'm still constantly trying to learn," Edelman told *The Bostan Herald*. "My dad always put it in my head, when you're green, you're growing, when you're ripe, you're lost. When you're done learning, you're done."



# **GAROPPOLO MAKES FIRST START**

Jimmy Garoppolo became just the fifth quarterback in the last 30 years to make his first regular-season start in a season-opening night game (Sept. 11, 2016 vs. Cardinals). Aaron Rodgers was the last (2008, win vs. Minnesota), with Philip Rivers (2006), David Carr (2002) and Brian Griese (1999) before him. Garoppolo finished 24-of-33 for 264 yards with one touchdown.



# PATRIOTS OFFENSIVE NOTES



# UNCONVENTIONAL JOUNEY

Despite a successful three-year lacrosse career at Penn State, Hogan, also a standout football player in high school, said that playing college football was always in the back of his mind. Having redshirted his sophomore year of lacrosse, Hogan had an extra year of athletic eligibility following his fourth academic year at Penn State. As the football itch still lurked in the back of his mind, Chris played his final year of eligibility with the Monmouth football team, and at the end of the season, joined in on some workouts with teammates who were training for the NFL Combine.

"I honestly didn't know if I had what it took to play in the NFL," Hogan wrote in the Tribune. "Still, it was one of those things where I didn't want to look back in five years and be like, 'Man, I wish I would've tried."

Chris did not get invited to compete in that year's Combine, but turned heads during a Pro Day held at Fordham. Later that summer, he signed with the San Francisco 49ers as an undrafted free agent.



## LIKE FATHER LIKE SON

Matthew Slater is one of 10 sons of Hall of Fame members to be drafted in NFL history.

#### HALL OF FAME FATHERS WITH SONS DRAFTED IN THE NFL

Jackie Slater (class of 2001) - son, Matthew Slater (NE)

Bobby Bell (class of 1983) – son, Bobby Bell (NYJ) Tony Dorsett (class of 1994) – son, Anthony Dorsett (HOU) Bob Griese (class of 1990) – son, Brian Griese (DEN) Russ Grimm (class of 2010) – son, Cody Grimm (TB) Howie Long (class of 2000) – son, Chris Long (STL) son, Kyle Long (CHI) Bruce Matthews (class of 2007) – son, Jake Matthews (ATL)

Don Shula (class of 1997) – son, Mike Shula (TB) Kellen Winslow (class of 1995) – son, Kellen Winslow (CLE)

# ALL-STAR COMBINATION

Matthew Slater was voted to his fifth straight Pro Bowl in 2015. His father, Jackie Slater, went to seven Pro Bowls. The Slater family's 12 combined Pro Bowls are the second most among father-son contingents to have been voted to at least one Pro Bowl each.

MOST FATHER AND SON PRO BOWL SELECTIONS

Players	Pro Bowls
Archie (2), Peyton (14) and Eli Manning (3)	19
Jackie (7) and Matthew Slater (5)	12

## ELECTED TEAM LEADER

Patriots wide receiver Matthew Slater has been named to five straight Pro Bowls (2011-15) for his special teams work, but perhaps more revealing of his value to New England is the fact that he was elected a captain by his teammates for the sixth straight season in 2016.

The special teams ace was willing to share his advice on being a great captain with high school football players in a story published by *The Boston Globe*. "I think first and foremost, you have to be able to put others before yourself. Being a captain and leadership is about serving, and to me, that means a great deal of sacrifice – putting aside personal agendas for the greater common goal. Leadership is equated with sacrifice. I think you have to be willing to do whatever it takes for the unit to succeed. I think you need to lead by example. A lot of times, it's about what you do, not what you say."

## SLATER'S EMERGENCE WAS SPECIAL

Bill Belichick acknowledged Matthew Slater's role as a gunner on special teams: "Matt is one of the best in the league," Belichick said. "Any time the punt return team has to double somebody, that makes it one less guy they can use somewhere else in the return. He almost always draws two guys out there unless they're in an eight-man rush. Most of the time, there's two guys out there — fourth-and-short, where they're trying to protect the box — but he draws a lot of double teams, and deservedly so. He does an outstanding job of covering punts."



## WHITE HAS CAREER DAY

James White set career highs with 10 receptions and 115 receiving yards vs. Philadelphia (12/6/15). White's 115 receiving yards are the second-highest such total for a Patriots running back since the 1970 AFL-NFL merger, trailing only Shane Vereen's team-record 153 receiving yards vs. Cleveland on Dec. 8, 2013. White's 10 catches are the third highest such total of the Bill Belichick era for a running back (since 2000), trailing only Shane Vereen's club record 12 catches vs. Cleveland on Dec. 8, 2013, and Kevin Faulk's 11 catches vs. Tampa Bay on Sept. 3, 2000.

#### PATRIOTS HISTORY / MOST RECEIVING YARDS IN A GAME BY A RUNNING BACK

<u>Player</u>	Date	Opp	Rec
Shane Vereen	12/8/2013	Cle	153
Dick Christy	11/4/1960	Oak	124
Joe Johnson	11/25/1960	Hou	123
James White	12/6/2015	Phi	115
Larry Garron	12/11/1966	Hou	113
Tony Collins	10/27/1985	TB	109
Kevin Faulk	11/10/2002	Chi	109
Kevin Faulk	11/23/2003	Hou	108
Billy Lott	10/22/1961	Buf	108

#### PATRIOTS HISTORY / MOST RECEPTIONS IN A GAME BY A RUNNING BACK

<u>Player</u>	Date	Орр	Rec
Shane Vereen	12/8/2013	CLV	12
Tony Collins	11/29/1987	PHI	11
Kevin Faulk	9/3/2000	TB	11
Leroy Thompson	11/13/1994	MIN	11
James White	12/6/2015	PHI	10
Tony Collins	11/16/1986	LA Rams	10
Tony Collins	9/28/1986	DEN	9
Kevin Faulk	12/29/2002	MIA	9







## WHAT'S IN A NAME

During his rookie season in 2014, Malcolm Butler was nicknamed "Strap" by former teammate Jamie Collins, alluding to his ability to so closely cover receivers on the field. Last year, some teammates started calling him "Scrap" for his scrappy style of play, giving Butler two unique, albeit similar-sounding, nicknames..



#### MAKING THE OLYMPICS



On July 18, Nate Ebner was selected to the 2016 U.S. Olympic Rugby squad and after he was given an excused leave of absence from his football obligations in Foxboro, suited up for Team USA in Rio de Janeiro in August. The Dublin, Ohio native was introduced to the sport of rugby around the age of six and developed a passion and a talent that stemmed from his father and role model, Jeff Ebner, who played the game at the University of Minnesota. Nate did not play football in high school but was a two-time MVP of the USA Rugby team at the Junior World Cup and a standout on the U19 and U20 national teams.

Although his parents were divorced, Nate and his father remained very close. "We were super tight," Nate told the Boston Globe. "I would put my father-son relationship against anyone's. He taught me how to be a man." The two often spent time working together at the family's auto reclamation business, Ebner & Sons in Springfield, Ohio, and would also train in the gym together behind the motto, "Finish Strong," - a message Jeff always preached to his son.

Nate played rugby at Ohio State during his first two years of college, but as an All-American on the school's club team, he decided to walk on to the Buckeyes football team and finish his career with his sights set on reaching the NFL.

WON CHAMPIONSHIP/OLYMPIANS					
<u>Player</u>	Olympics	Event/ Results	Pro Football Champs.		
Jim Thorpe	Stockholm 1912	Pentathlon, decathlon 2x Gold Medal	1916, 17, 1919 w/ Canton Bulldogs		
Jack Torrance	Berlin 1936	Shot put. Placed 5th	1940 w/ Chicago Bears		
Clyde Scott	London 1948	110 hurdles, Silver Medal	1948, 1949 w/ Philadelphia		
<mark>Bob Hayes</mark>	1964 Tokyo	100m, 4x100m relay 2xew Gold Medal	1971 Super Bowl w/ Dallas		
<mark>Michael Carter</mark>	1984 Los Angeles	Shot put, Silver Medal	1985, 1989, 1990 SBs w/ San Francisco		
James Trapp	1992 Barcelona	4x100, alternate	2000 SB w/ Baltimore		
Nate Ebner	2016 Rio	U.S. Rugby team	2014 SB w/ New England		

## SPECIAL TEAMS LEADER

Nate Ebner has a team-leading 15 special teams tackles in 2016, which is tied for the NFL lead. He has had 10 or more tackles in each of his five NFL seasons, including a career-high 17 specials teams tackles as a rookie in 2012.



#### FLOWERS DOUBLES UP AGAIN

DL Trey Flowers had his second straight two-sack game after finishing with two sacks for 15 yards vs. Seattle (11/13). He had a 7-yard sack in the first quarter and an 8-yard sack in the third quarter. Flowers registered his first two career sacks in the win at Buffalo on Oct. 20.



# WEARING BRUSCHI'S JERSEY #54

As a first round draft pick, Dont'a Hightower is used to high expectations. Hightower went to training camp with jersey #45 but was switched to jersey #54 prior to the start of his rookie year in 2012. Former LB Tedy Bruschi wore #54 for 13 seasons.

Hightower understands the importance of the number and hopes to live up to its legacy. "I definitely feel honored to be able to wear this number," Hightower said. "I've read that Tedy didn't want it to be retired and he hoped another



linebacker would come in and be able to wear this number and be able to play as well. I feel honored. Tedy was a great player, and he means a lot to this organization. I'm definitely proud to be able to wear this number."

## **HIGHTOWER HAS A CAREER FIRST**

LB Dont'a Hightower registered his first career two-sack game at Minnesota [09/14/14].

#### **HIGHTOWER SETS CAREER HIGH**

LB Dont'a Hightower registered a 9-yard sack of Green Bay QB Aaron Rodgers [11/30/14] in the second quarter to set a career high with 4½ sacks in 2014. He finished the year with six. His previous best was four sacks as a rookie in 2012.







# THE SKINNY ON LONG

★ In 2013, Long climbed Mt. Kilamanjaro with former teammate James Hall. While on the trip, Chris noticed the horrible water conditions facing the children and natives to Tanzania. Through his charitable organization, the Chris Long Foundation, Long started the Waterboys Initiative to help raise money and build wells in East Africa that could provide a source of clean water in poor areas.

★ Chris's brother, two-time Pro Bowler Kyle Long, plays for the Chicago Bears, while his father, a Charlestown, Mass. Native, Pro Football Hall of Famer and eight-time Pro Bowler, Howie Long, played 13 seasons for the Oakland Raiders. Long's youngest brother, Howie Jr., is a personnel assistant for the Raiders.



#### DOUBLE TROUBLE: DB DEVIN McCOURTY

After being selected by the Patriots in the first round of the 2010 NFL Draft, DB Devin McCourty became part of a select group in league history. McCourty's identical twin brother, Jason, is a cornerback with Tennessee, selected in the sixth round of the 2009 NFL Draft. The two are the 12th set of twins to play in the NFL. Devin redshirted for the 2005 season and therefore was a year behind his brother in eligibility. McCourty is the second twin to suit up for the Patriots, after CB Kato Serwanga was a member of the team from 1998-2000. His twin brother, Wasswa, played for San Francisco and Minnesota from 1999-2001. According to McCourty's mother, the two can only be told apart by tiny scars on their faces left by chickenpox. The McCourty twins are one of two active sets of twins playing in the NFL.

#### Current Twins Playing in the NFL

Devin (NE) and Jason McCourty (TEN)

Maurkice (PIT) and Mike Pouncey (MIA)

#### McCOURTY GOES LONG

Devin McCourty had a 104-yard kickoff return for a touchdown vs. N.Y. Jets (10/21/12), the second longest kickoff return in team history. Ellis Hobbs has the longest in team history with a 108-yard return for a touchdown at N.Y. Jets on Sept. 9, 2007. He was named AFC Special Teams Player of the Week for his performance.

Longest Kickoff return in Patriots History

 Ellis Hobbs
 108TD at New York Jets (9-9-07)

 Devin McCourty
 104TD vs. New York Jets (10-21-12)

#### IN GOOD COMPANY

Devin McCourty earned Associated Press All-Pro Second Team honors at safety in 2013. He also earned Second Team All-Pro Honors as a rookie in 2010 when he played cornerback. McCourty joins Pro Football Hall of Famers Rod Woodson and Ronnie Lott as the only NFL players to earn All-Pro honors at both safety and cornerback.



## A NOSE FOR THE FOOTBALL



Ninkovich has more opponent fumble recoveries [14] over the last seven seasons (2010-2016) than any other NFL player. J.J. Watt is second during that time with 13 opponent fumble recoveries.

# WHERE DID HE COME FROM?

Rob Ninkovich's journey to the Patriots was not easy. He entered the league as a fifth-round pick by the Saints in 2006 and was waived four times by New Orleans and Miami before landing in New England on Aug. 2, 2009. He spent the 2009 offseason trying to make the New Orleans team as a long snapper. Before coming to the Patriots, he had appeared in just eight games over three seasons. He doubled that total in his first year in New England, appearing in 15 games in 2009 and his role on the team has grown since, earning a starting role at linebacker in 2010 and 2011 before moving to a starting role on the defensive line in 2011.

#### **CAREER DAY IN BUFFALO**

Ninkovich finished with a three-sack game for the first time in his career in the win at Buffalo (10/12/14), He has had two two-sack performances - vs. Miami (1/2/11) and at Carolina (11/18/13).

#### **CRAZY EIGHTS**

Ninkovich had eight sacks in three consecutive seasons from 2012-14, becoming the first Patriots player to have at least eight sacks in three consecutive seasons since Pro Football Hall of Famer Andre Tippett achieved the feat from 1985-87 (1985,  $16\frac{1}{2}$ , 1986,  $9\frac{1}{2}$  and 1987,  $12\frac{1}{2}$ ).



# PATRIOTS DEFENSIVE NOTES

#### NINKOVICH SCORED AS A TE IN COLLEGE

Ninkovich played some at tight end in college at Purdue and caught two touchdown passes with a 2-yard touchdown pass from Buffalo QB Kyle Orton and a 1-yard touchdown pass from former New York Giants and Indianapolis QB Curtis Painter.

# DB LOGAN RYAN AND DB DURON HARMON

# CLASSMATES REUNITE IN NEW ENGLAND

Defensive backs Logan Ryan and Duron Harmon are used to working together. Ryan and Harmon began their college football careers together as members of the same recruiting class at Rutgers University and developed a close friendship during their four years in Piscataway, N.J. As fate would have it, Ryan and Harmon would begin their NFL journeys together as well when the Patriots selected the two defensive backs just eight picks apart in the third round of the 2013 NFL Draft.

Reunited once again, the former Scarlet Knights are excited and eager to make their mark, just as they did at Rutgers. "We talked before the draft and said how good it would be to play on the same team again, and for it to happen again, it's exciting and it's a blessing," Harmon told *The Boston Globe.* "It's great [we're contributing], because at the end of the day you want to play, and to contribute to a team like this, it's fun."

## RYAN RETURNS... TO SCHOOL

When Logan Ryan decided to leave Rutgers and enter the NFL Draft after his redshirt junior season in 2012, he made a promise to his parents that after his rookie year, he would return to school and earn his degree.

Ryan kept his promise and graduated in the spring of 2014 with a degree in labor relations and a minor in psychology.

"I committed to Rutgers, not only as a football player, but as a student, so I was going to make sure I finished that end too," Ryan told NJ.com.

"It's a big accomplishment in my life. I held my word to my parents and stuck with it and I'm fortunate. It took a lot of work, but I was able to go back and finish and walk in graduation."

# RYAN'S FIRST PICK FOR SIX

Ryan returned his first NFL interception 79 yards for a touchdown N.Y. Jets on Oct. 20, 2013. The last Patriots player to return their first career interception for a touchdown was Kyle Arrington in 2010. The last rookie Patriots player to return their first career interception for a touchdown was James Sanders in 2005:

#### PATRIOTS PLAYERS TO RETURN THEIR FIRST CAREER INT FOR A TD

TATHOTOTEAT		Ordineen nut i
Season	Player	INT TD Yds
2013	Logan Ryan	79
2010	Gary Guyton	59
2010	Kyle Arrington	36
2005	James Sanders	39
2003	Asante Samuel	55
1999	Andy Katzenmoyer	59
1996	Willie McGinest	46
1992	Chris Singleton	82
1967	John Charles	35
1963	Jim Hunt	78
1961	Don Webb	27

# LOGAN RYAN THE BALL HAWK

Logan Ryan has the seventh-most interceptions by a cornerback since 2013.

#### MOST INTERCEPTIONS BY A CORNERBACK SINCE 2013

<u>Player</u>	Interceptions
Richard Sherman	18
Brent Grimes	15
Trumaine Johnson	14
Aqib Talib	14
Marcus Peters	13
Stephon Gilmore	12
Logan Ryan	11
Patrick Peterson	11




# SPECIAL TEAMS



# FRANCHISE SCORING LEADER

K Stephen Gostkowski became the Patriots alltime leader in points, passing Adam Vinatieri in 2014.

Player	Points
Stephen Gostkowski	1,423
Adam Vinatieri	1,158
Gino Cappelletti	1,130



# TEAM FG RECORD

Stephen Gostkowski moved past Adam Vinatieri (263) to become the Patriots all-time leader with 296 career field goals.

MOST	FIELD	GOALS	TRIOTS	HISTOR
111001	11220	00/120	 	11101011

Stephen Gostkowski	296
Adam Vinatieri	263
Gino Cappelletti	176
John Smith	128

# EVEN STEPHEN

Gostkowski has connected on 87.1 percent of his regular-season field goal attempts in his career, the best percentage in Patriots history. Additionally, Gostkowski's 87.1 field goal percentage is fourth-best among NFL kickers all-time. [Minimum 100 field goals]

#### PATRIOTS ALL-TIME LEADERS / FIELD GOAL PCT.

	(Minimum 50 Attempts)			
Player	Years	FGM	FGA	Pct.
Stephen Gostkowski	2006-16	296	340	.871
Adam Vinatieri	1996-05	263	321	.819
Matt Bahr	1993-95	55	72	.764

#### NFL ALL-TIME LEADERS / FIELD GOAL PCT.

	(Mini	mum 50 Attemp	ts)	
<u>Player</u>	Years	FGM	FGA	Pct.
Dan Bailey	2011-16	165	182	90.7
Justin Tucker	2012-16	158	176	89.8
Steven Hauschka	2008-16	184	211	87.2
Stephen Gostkowski	2006-16	296	340	87.1
Mike Vanderjagt	1998-06	230	266	86.5
Nate Kaeding	2004-12	181	210	86.2
Rob Bironas	2005-13	239	279	85.7
Matt Bryant	2002-16	327	382	85.6
Robbie Gould	2005-16	278	325	85.5
Shayne Graham	2001-15	277	324	85.5

# CONSECUTIVE EXTRA POINTS

Stephen Gostkowski is first in NFL history for most consecutive extra points made in the regular season..

#### Most Consecutive (Kicking) PATS

50

478 Stepher	n Gostkowski, NE, 2006-2016
-------------	-----------------------------

422	Matt Stover, BAL, IND1996-2009
371	Jason Elam, DEN, 1993-2002
371	Jeff Wilkins, STL, 1999-2007
~~~	

360 Jay Feely, ATL, NYG, MIA, NYJ, ARZ, CHI, 2002-14
------------------------------------------------------

# DISTANCE



Stephen Gostkowski has made 76.0 percent of his field goals (19-for-25) from 50 yards or more, converting the second highest percentage of 50-plus yard field goal attempts in NFL history (minimum 15 attempts).

HIGHEST FIELD GOAL PERCENTAGE FROM 50 YARDS

Player	FGM	FGA	PCt
Matt Prater	34	43	79.1
Stephen Gostkowski	19	25	76.0
Dan Bailey	24	32	75.0
Robbie Gould	23	31	74.2

# NFL SCORING LEADER

Stephen Gostkowski finished first in the NFL in 2015 with 151 points. Gostkowski has led the NFL in scoring for four straight seasons and is the first NFL player with four seasons of 150 or more points.

#### Patriots Record for Most Points in a Season

- 158 Stephen Gostkowski, 2013
- 156 Stephen Gostkowski, 2014
- 155 Gino Cappelletti, 1964 (includes 7 TDs)
- 153 Stephen Gostkowski, 2012
- 151 Stephen Gostkowski, 2015
- 148 Stephen Gostkowski, 2008
- 147 Gino Cappelletti, 1961
- 143 Stephen Gostkowski, 2011

#### NFL Record for Most Points by a Kicker

- 166 David Akers (SF) in 2011
- 164 Gary Anderson (MIN) in 1998
- 163 Jeff Wilkins (STL in 2003
- 161 Mark Moseley (WAS) in 1983
- 158 Stephen Gostkowski (NE) in 2013
- 157 Mike Vanderjagt (Indianapolis) in 2003
- 156 Stephen Gostkowski (NE) in 2014
- 153 Stephen Gostkowski (NE) in 2012
- 151 Stephen Gostkowsk (NE) in 2015

## 1,000-POINT BENCHMARK

Stephen Gostkowski (1,423) reached the 1,000 point mark in only his 119th career game. He is the only kicker in NFL history to reach 1,000 career points in less than 120 career games played.

<u> Player</u>	Points	Games
Stephen Gostkowski	1,009	<mark>119</mark>
Mike Vanderjagt	1,004	126
Jason Elam	1,003	132
Ryan Longwell	1,002	136
Jan Stenerud	1,002	136

## **GOSTKOWSKI HAS TEAM MARK**

Gostkowski scored at least one point in 142 straight games, a franchise record. He set the new record in a win vs. Denver on Nov. 24, 2013. The record ended in the shutout loss vs. Buffalo on Oct. 2, 2016.

#### Patriots Record for Most Consecutive Games Scored 142 Stephen Gostkowski (12/17/06-10/02/16)

- 101 Adam Vinatieri (11/24/96-12/29/02)
- 101 John Smith (09/28/75-10/02/80)



# SPECIAL TEAMS

#### FIVE-TIME LEAGUE LEADER

Gostkowski led the NFL in scoring for the fourth straight season in 2015. He led the NFL with 151 points in 2015,156 points in 2014, 158 points in 2013, 153 points in 2012 and 148 points in 2008. He joins Don Hutson and Gino Cappelletti as the only players to lead the NFL in scoring five times.

#### NFL Record for Most Seasons Leading the League in Scoring

#### 5 Stephen Gostkowski (2008, 2012-15)

- 5 Don Hutson Green Bay (1940-44)
- 5 Gino Cappelletti Patriots (1961, 1963-66)
- 3 Earl Clark, Portsmouth (1932), Detroit (1935-36)
- 3 Pat Harder, Chicago Cardinals (1947-49) 3 Paul Hornung, Green Bay (1959-61)

#### **GOSTKOWSKI GAME WINNERS**

Gostkowski has seven career regular-season game-winning kicks and one in the playoffs.

#### GOSTKOWSKI'S CAREER GAME-WINNING FIELD GOALS

TIME LEFT	DISTANCE	FINAL SCORE	OPP	DATE
3:44 4th	32	23-21	ARI	09/11/2016
0:01 4th	54	27-16	NYG	11/15/2015
3:12 4th	53	34-31	HOU	12/01/2013
1:56, OT	31	34-31	DEN	11/24/2013
0:05, 4th	35	23-21	BUF	09/08/2013
1:56, OT	35	23-20	BAL	10/17/2010
11:02 OT	48	29-26	NYJ	10/21/2012
1:10, 4th	31	24-21	SD	01/14/2007*
*Postseason				

## **GOSTKOWSKI BREAKS HIS OWN TEAM RECORD**

Gostkowski set a Patriots franchise record with 38 field goals in 2013 and now owns the top four field goal seasons in team history.

#### MOST FIELD GOALS MADE IN A SEASON/PATRIOTS

<u>Player</u>	Field Goals	Year
Stephen Gostkowski	38	2013
Stephen Gostkowski	36	2008
Stephen Gostkowski	35	2014
Stephen Gostkowski	33	2015
Tony Franklin	32	1986
Adam Vinatieri	31	2004
Adam Vinatieri	31	1998

# **ON THE MARK**

Gostkowski made 94.6 percent of his field goals in 2014 (35-of-37), setting a new team record for field goal percenatge in a single season.

#### PATRIOTS BEST FIELD GOAL PCT./SEASON

(Minimum 30 Attempts)				
<u>Player</u>	Years	FGM	FGA	Pct.
Stephen Gostkowski	2014	35	37	.946
Adam Vinatieri	2004	31	33	.939
Stephen Gostkowski	2013	38	41	.927
Stephen Gostkowski	2015	33	36	.917
Stephen Gostkowski	2008	36	40	.900
Adam Vinatieri	2002	27	30	.900

## **GOSTKOWSKI KICKS CAREER-LONG FG**

Gostkowski connected on a career-long 57-yard field goal at Dallas on Oct. 11, 2015 to tie a franchise record. Adam Vinatieri kicked a 57-yarder at Chicago on Nov. 10, 2002. Gostkowski's previous long was a 54-yader vs. New Orleans (10/13/13).

#### **30-PLUS FIELD GOAL SEASONS**

Stephen Gostkowski is just the sixth player in NFL history to make 30 or more field goals in at least four different seasons after reaching 30 field goal for the third straight season in 2015.

Player	Team	Years	<u>Seasons</u>
John Carney	NYG/NO/SD	1993-94, 1999, 2002, 0	8 5
David Akers	SF/PHI	2002, 2008-11	5
Stephen Gostkowski	NE	2008, 2013-15	4
Adam Vinatieri	IND/NE	1998, 2004, 2013-14	4
Jay Feely	ARI/NYJ/NYG/ATL	2002, 05, 09, 13	4
Matt Stover	BAL	2000-01, 03, 05	4

# FIFTH-MOST FGS IN A SEASON

MOST FIELD GOALS MADE IN A SEASON/NFL				
<u>Player</u>	Field Goals	Year		
David Akers (San Francisco)	44	2011		
Neil Rackers (Arizona)	40	2005		
Olindo Mare (Miami)	39	1999		
Jeff Wilkins (St. Louis)	39	2003		
Stephen Gostkowski (Patriots)	38	2013		
Justin Tucker (Baltimore)	38	2013		
MOST FO MADD FIE				

## MOST 50-YARD FIELD GOALS IN TEAM HISTORY

Gostkowski has the most 50-yard field goals in New England history.

PATRIOTS RECORD FOR MOST 50 YARD FIELD GOALS				
<u>Player</u>	Years	FGM	FGA	Pct.
Stephen Gostkows	ki 2006-16	19	25	76.0
Adam Vinatieri	1996-2005	8	17	47.1
Tony Franklin	1984-87	3	6	50.0

#### MOST 50-YARD FGS IN A SEASON

Gostkowski was 5-of-6 on 50 yard field goals in 2013, the most by a Patriots player in a single season and was 4-of-5 from 50 yards in 2015. The NFL record for most successful 50-yard field goals in a season is 10 by Blair Walsh in 2012 with Minnesota.

#### **KICKING A CAREER HIGH**

Stephen Gostkowski made five field goals vs. Cincinnati (10/5/14), setting a new single-game career high. Gostkowski's five field goals tied the second highest single-game total in Patriots history, trailing only Gino Cappelletti's six successful field goals on Oct. 4, 1964. The last time a Patriots player had five field goals in a game was on Nov.14, 2004, when Adam Vinatieri had five field goals vs. Buffalo.

#### **TWO FROM 50-PLUS**

Gostkowski drilled a 51-yard field goal and a 53-yarder vs. Arizona (9/16/12) and connected on two 53-yard field goals at Houston on (12/1/13). He is the first Patriots player to have two 50-yard field goals in the same game.

#### **RYAN COMES UP BIG**

P Ryan Allen had six of his seven punts downed inside the 20-yard line and helped hold Houston (9/22/16) to no punt return yards. He landed punts at the 11, 10, 10 14, 5 and 4. His only punt that did not land inside the 20, was downed at the 20-yard line. Ryan's previous best was five punts inside the 20-yard line on Oct. 6, 2013 at Cincinnati. He was named AFC Special Teams Player of the Week for his performance.



# PATRIOTS V O T F S

#### ANNUAL ACHIEVEMENT

The Patriots have won more than half of their games for 16 consecutive seasons; the first team to win more than half of their games in 16 straight seasons since free agency began in 1993. Additionally, the Patriots are the only team in the NFL to have recorded nine or more wins in each of the last 16 seasons. MOST CONSECUTIVE WINNING SEASONS (SINCE 1970 MERGER)

140 01
16
16
16
11

#### MOST CONSECUTIVE WINNING SEASONS ALL-TIME

Dallas (1966-85)	20
New England (2001-16)	16
San Francisco (1983-98)	16
Oakland (1965-80)	16
Chicago (1930-44)	15
Green Bay (1934-47)	14
Cleveland (1957-69)	13

#### MOST SEASONS OF 9+ WINS SINCE 2001

New England	<mark>16</mark>
Indianapolis	12
Green Bay	11
Pittsburgh	11
Philadelphia	10
Baltimore	10
Seattle	10

## CONSECUTIVE PLAYOFF SEASONS

The Patriots have have made the playoffs for seven consecutive seasons, two behind the NFL record held by Dallas and Indianapolis

MOST CONSECUTIVE PLAYOFF SEASONS/NFL HISTORY

Dallas Cowboys (1975-83) 9 Indianapolis Colts (2002-10

7

- 8 Pittsbudrgh Steelers (1972-79)
- Los Angeles Rams (1973-80)
- New England Patriots (2009-15) Green Bay Packers (2009-15)
  - Houston Óilers (1987-93)

# MODEL OF CONSISTENCY

The Patriots have 31 winning seasons since the 1970 merger. MOST WINNING SEASONS SINCE THE 1970 MERGER

1. Pittsburgh	33	
2t. New England	31	
2t. Dallas	31	
4. Miami	29	
5t. Denver	28	
5t. Minnesota	28	
7. San Francisco	26	

## PATRIOTS REACH DOUBLE-DIGIT W'S

New England reached at least 10 regular-season wins for 14 consecutive seasons, joining San Francisco (16) as the only teams to accomplish the feat.

Team	Years Con	secutive Seasons with 10+ Wins
San Francisco	1983-1998	16
New England	2003-2016	14
Indianapolis	2002-2010	9
Dallas	1975-1981	7

#### **DIVISIONAL DOMINANCE I**

The Patriots have the highest winning percentage vs. division opponents from November until the end of the season since 2002.

			010 00000		
	Team	W	L	т	Pct.
	New England	36	11	0	.766
	Indianapolis	38	12	0	.760
	Green Bay	37	16	1	.694
-	Pittsburgh	39	18	0	.684
56	Seattle	32	16	0	.667

## STRONG IN THE SECOND HALF

Since 2001, the Patriots have done a remarkable job of finishing the season strong, compiling an NFL-best 91-27 (.771) record in games on or after Thanksgiving.

PATRIOTS	<b>5 BEFORE AND AFTER TH</b>	HANKSGIVING SINCE	2001
Season	Pre-Thanksgiving	Post-Thanksgiving	Overall
2001	5-5 (.500)	9-0 (1.000)	14-5*
2002	6-5 (.545)	3-2 (.600)^	9-7
2003	9-2 (818)	8-0 (1.000)	17-2*
2004	9-1 (.900)	8-1 (.889) 1	17-2*
2005	6-4 (.600)	5-3 (.625)	11-7*
2006	7-3 (.700)	7-2 (.777)	14-5*
2007	10-0 (1.000)	8-1 (.889)	18-1*
2008	7-4 (.636)	4-1 (.800)	11-5
2009	7-3 (.700)	3-4 (.429)	10-7*
2010	8-2 (.800)	6-1 (.857)^	14-3*
2011	7-3 (.700)	8-1 (.889)	15-4*
2012	7-3 (.700)	6-2 (.750)^	13-5*
2013	8-3 (.727)	5-2 (.833)	13-5*
2014	9-2 ((.818)	6-2 (.750)	15-4*
2015	10-0 (1.000)	3-5 (.375)	13-5*
<u>2016</u>	8-2 (.800)	<u>2-0 (1.000)</u>	<u> </u>
Totals	123-42 (.745)	91-27 (.771)	204-67

\*-Includes playoffs ^Includes games played on Thanksgiving

#### BEST RECORDS ON OR AFTER THANKSGIVING SINCE 2001 d playoff games)

	linciudes r	eguiar-s	eason a	and playo
Team	W	Ĺ	Т	Pct.
New England	91	27	0	.771
Pittsburgh	74	35	0	.679
Indianapolis	69	42	0	.622
Green Bay	68	41	0	.624
Seattle	65	43	0	.602

# NEL'S BEST AT HOME

Since Gillette Stadium opened in 2002, the Patriots own the NFL's best record at home overall. The Patriots own an overall record of 99-19 (.839) at home in regular season games and a 113-22 (.837) record including playoffs. The Patriots are an NFL-best 157-46 at home since 1994 when Robert Kraft purchased the team.

#### **BEST HOME RECORDS SINCE 2002** (including playoffs) <u>Team</u> New England 113 22 Π 83 Indianapolis 93 36 0 .721 Seattle 93 35 0 727 Pittsburgh 90 36 1 .713 Baltimore 89 34 0 .724 Denver 86 41 0 .677 Green Bay 86 39 1 .687 76 76 45 0 Minnesota .628 47 0 San Diego .618 75 47 1 Arizona .614 74 Philadelphia 52 0 .587

#### SHARP AT GILLET TE

The Patriots concluded a 20-game home winning streak with a 24-20 loss to the New York Giants on Nov. 6, 2011. It was the longest home win streak in team history. The Patriots own an overall record of 99-19 (.839) at Gillette Stadium in regular season games. The NFL record for most consecutive home victories is 27, achieved by Miami from 1971-74.

#### HIGHEST HOME WINNING PCT. SINCE 1970 (MINIMUM 25 GAMES):

Team	Stadium	W-L-T	WIN PCT.
New England	Gillette Stadium	99-19-0	.839
Miami	Orange Bowl	101-22-1	.819
Minnesota	Metropolitan Stadium	64-23-1	.733
LA Rams	Memorial Coliseum	53-20-2	.726
Pittsburgh	Heinz Field	91-34-1	.726
LONGEST HOME	WINNING STREAK/F	PATRIOTS HI	STORY (REG. SEASON)
Streak	First Win	Last Win	
20	Dec. 12, 2008	Oct. 16, 2	011
20 18			
	Dec. 12, 2008	Oct. 16, 2	005
18	Dec. 12, 2008 Dec. 29, 2002	Oct. 16, 2 Sept. 8, 2	005 2014
18 16	Dec. 12, 2008 Dec. 29, 2002 Dec. 30, 2012	Oct. 16, 2 Sept. 8, 2 Dec. 28, 2	005 2014 008



# PATRIOTS REFERENCE NOTES

# FORCING THE ISSUE

The Patriots lead the NFL with a +179 turnover margin since the 1994 season.

	NFL TURNOVER MARGIN SINCE 1994		
<u>Rank</u>	Team	Turnover Margin	
1.	New England	+181	
2.	Kansas City	+121	
З.	Green Bay	+88	

# WHAT'S THE POINT?

During the past 17 seasons, the Patriots defense has always ranked higher in points allowed than in yards allowed except for 2007, when both ranked fourth and in 2015.

	Avg. Points Allowed	Avg. Yds Allowed
2016	17.3 (2t)	337.3 (9)
2015	19.7 (10)	339.4 (9)
2014	19.5 (8)	344.1 (13)
2013	21.1 (10)	373.1 (26)
2012	20.7 (9t)	373.3 (25)
2011	21.4 (15)	411.1 (31)
2010	19.6 (8)	365.5 (25)
2009	17.8 (5)	320.2 (11)
2008	19.3 (8)	309.0 (10)
2007	17.1 (4)	288.3 (4)
2006	14.8 (2)	294.4 (6)
2005	21.1 (17)	330.2 (26)
2004	16.3 (2t)	310.6 (9)
2003	14.9 (1)	291.6 (7)
2002	21.6 (17)	336.1 (23)
2001	17.0 (6)	334.5 (24)
2000	21.1 (17)	334.6 (20)

#### TOP 10 OFFENSE

Since the 1970 merger, the Patriots offense has finished in the top 10 a total of 20 times, including 10 times under Bill Belichick.

Year	Rank
2016	6 (387.5)
2015	6 (374.4)
2013	7 (384.5)
2012	1 (427.9)
2011	2 (428.0)
2010	8 (363.8)
2009	3 (397.3)
2008	5 (365.4)
2007	1 (411.3)
2005	7 (352.0
2004	7 (411.3)

# TOP OFFENSE

The Patriots had finished in the top-10 in offense for seven straight seasons (2007-13), second only to the nine straight by New Orleans (2006-14). The NFL record for the most consecutive seasons finishing in the top-10 in offense since the merger in 1970 is the San Francisco 49ers with 15 (1982-96).

## IN A RUSH FOR THE END ZONE

Since 2003, the Patriots are the only team to average more than one rushing touchdown per game. The Patriots have 239 rushing touchdowns in 220 games.

#### RUSHING TOUCHDOWNS SINCE 2003 (REGULAR SEASON)

· · · · · · · · · · · · · · · · · · ·	
New England	238
Kansas City	219
Minnesota	211
San Diego	210
Carolina	209
Philadelphia	208
Atlanta	197
Seattle	197

# HISTORIC SCORING CLIP

The Patriots had a historic scoring output over a three-game span in October and November 2014. New England tied a team record by scoring 40 or more points in three consecutive games from Oct. 26 to Nov. 16. The Patriots also scored 40 or more in three straight games in 2007. The Patriots have scored 40 or more points 62 times in team history, including 35 times since Bill Belichick became head coach in 2000, and 19 times since 2010.

#### PATRIOTS HISTORY / MOST CONSECUTIVE GAMES WITH 40+ POINTS

Gm	Year	Game 1	Game 2	Game 3
3	2014	10/26/14 (51-23 v. CHI)	11/02/14 (43-21 v. DEN)	11/16/14 (42-20 @ IND)
3	2007	10/14/07 (48-27 @ DAL)	10/21/07 (49-28 @ MIA)	10/28/07 (52-7 v. WAS)
2	1962	09/21/62 (41-16 v. DEN)	10/06/62 (43-14 @ NYT)	
2	2002	09/15/02 (44-7 @ NYJ)	09/22/02 (41-38 v. KC)	
2	2008	12/14/08 (49-26 @ OAK)	12/21/08 (47-7 v. ARZ)	
2	2010	11/25/10 (45-24 @ DET)	12/06/10 (45-3 v. NYJ)	
2	2012	11/18/12 (59-24 v. IND)	11/22/12 (49-19 @ NYJ)	
2	2015	09/20/15 (40-32 @ BUF)	09/27/15 (51-17 vs. JAĆK)	

#### SCORING FLURRY

The Patriots scored three touchdowns in a 57-second span during the final two minutes of the first half against Chicago on Oct. 26, 2014 to turn a 17-7 lead into a 38-7 cushion. It was the fastest three-touchdown flurry in the NFL since the Patriots had three touchdowns in 52 seconds against the New York Jets on Nov. 22, 2012. The Patriots are one of three teams to score three touchdowns in under a minute since the 1970 merger, and are the only team to have achieved the feat twice.

#### NFL TEAMS TO SCORE THREE TDS IN LESS THAN 1 MINUTE

2014 New England Patriots vs. Chicago Bears (10-26-14) 2012 New England Patriots at New York Jets (11-22-12) 2002 Seattle Seahawks vs. Minnesota Vikings (9-29-02) 1998 Atlanta Falcons vs. Carolina Panthers (10-4-98)

#### HOW THE PATRIOTS SCORED THREE TOUCHDOWNS IN 57 SECONDS:

★ Rob Gronkowski got the scoring started by hauling in a 2-yard touchdown pass from Tom Brady with 1:57 left in the first half to make the score 24-7 and cap off a 10-play, 80-yard drive.

★ After the Patriots defense forced a quick three-and-out, a 42-yard Julian Edelman punt return gave New England possession at the Chicago 9-yard line, and Brady found Brandon LaFell for a 9-yard touchdown on the next play to give the Patriots a 31-7 lead with 1:07 left in the first half.

★ On the Bears' first play following the LaFell touchdown, Zach Moore forced a Jay Cutler fumble that was recovered by Rob Ninkovich and returned for a 15-yard touchdown and a 38-7 Patriots lead with 55 seconds left in the first half.

## A COMEBACK FOR THE AGES

The Patriots came back from a 24-point deficit to defeat the Broncos, 34-31, in overtime in a Sunday Night Football matchup on Nov. 24, 2013, marking the largest comeback win in team history, after trailing 24-0 at halftime.

New England's previous best comeback win was from a 23-0 deficit to win, 38-23, vs. Seattle (9/16/84). The Patriots also came back from 22 points down to win at the New York Giants, 23-22 (12/21/96). The Patriots have come from 21 points down to win four times, most recently vs. Buffalo (1/1/12).



# PATRIOTS PLAYOFF NOTES

#### PATRIOTS IN THE PLAYOFFS

The Patriots have qualified for the playoffs 23 times in their 56-year history. Seventeen of those playoff berths have come in the 22 seasons since Robert Kraft purchased the team in 1994, a dramatic contrast to the six total playoff berths the team earned in its first 34 years of existence. The Patriots have won 18 division crowns, including 13 in the last 15 seasons, and have qualified as a Wild Card team four times (1976, 1985, 1994 and 1998). The Patriots also qualified for the playoffs in 1982 during the strike season.

#### PATRIOTS PLAYOFF SEASONS (23) How Qualified Year Seed Record Result 2015 Division Champions AFC Championship Game 2 1-1 2014 **Division Champions** 1 3-0 Super Bowl Champions 2013 **Division Champions** 2 1-1 AFC Championship Game 2012 2 AFC Championship Game **Division Champions** 1-1 2011 **Division Champions** 1 2-1 AFC Champions 2010 Division Champions <u>0-1</u> AFC Divisional Round 1 2009 **Division Champions** З 0-1 Wild Card Round 2007 **Division Champions** 1 2-1 **AFC Champions** 2006 **Division Champions** 4 2-1 AFC Championship Game 2005 **Division Champions** 1-1 AFC Divisional Round 4 2004 **Division Champions** 2 3-0 Super Bowl Champions 2003 **Division Champions** 1 3-0 Super Bowl Champions 2001 **Division Champions** 2 3-0 Super Bowl Champions 1998 Wild Card 6 Wild Card Round D-1 1997 **Division Champions** З AFC Divisional Round 1-1 1996 **Division Champions** 2 2-1 AFC Champions 1994 Wild Card 5 0-1 Wild Card Round 1986 **Division Champions** З 0-1 AFC Divisional Round 5 1985 Wild Card 3-1 **AFC Champions** 16-Team Format 7 First Round 1982\* D-1 2 D-1 AFC Divisional Round 1978 **Division Champions** 1976 Wild Card 4 O-1 AFC Divisional Round Division Champions 1-1 AFL Championship Game 1963

\*-Strike Year

29-19 Record

# MOST PLAYOFF WINS IN A DECADE

The Patriots won 14 playoff games in the decade from 2000-09, tying the 1970s Pittsburgh Steelers and Dallas Cowboys for the most playoff victories by any NFL team in either the 1930s, 1940s, 1950s, 1960s, 1970s, 1980s, 1990s or 2000s.

#### MOST PLAYOFF VICTORIES IN A DECADE

Team	Decade	Playoff Wi	ns Championships
New England	2000s	14	2001, 2003, 2004
Dallas	1970s	14	1971, 1977
Pittsburgh	1970s	14	1974, 1975, 1978, 1979
San Francisco	1980s	13	1981, 1984, 1988, 1989
Dallas	1990s	12	1992, 1993, 1995
Washington	1980s	11	1982, 1987
Buffalo	1990s	10	-
Pittsburgh	2000s	10	2005, 2008
Green Bay	1960s	9	1961, 1962, 1965, 1966, 1967
Green Bay	1990s	9	1996

#### TITLE TOWN

The Patriots have now won the AFC East for seven straight seasons, besting the five straight the team won from 2003-07 for the longest streak in AFC East division history. The Patriots have won 13 of the last 15 division crowns. The Patriots have won 15 division titles in the 22 seasons since Robert Kraft bought the team in 1994.

# MOST CONSECUTIVE AFC EAST TITLES

leam	Streak	Years
New England Patriots	7	2009-15
New England Patriots	5	2003-07
Buffalo Bills	4	1988-91
Miami Dolphins	4	1981, 1983-85*
Miami Dolphins	4	1971-74
Baltimore Colts	3	1975-77
Buffalo Bills	3	1964-66@

\*Due to 1982 strike, the NFL played just a nine-game season and the standings were not divided into divisions that season. @AFL

The Patriots join the Los Angeles Rams (1973-79) as the only teams to win seven straight division titles. won seven straight NFC West titles.

MUST CONSECUTIVE DIVISION TITLES						
Team	Division	Titles	Years			
New England Patriots	AFC East	7	2009-15			
Los Angeles Rams	NFC West	7	1973-79			
Pittsburgh Steelers	AFC Central	6	1974-79			
Minnesota Vikings	NFC Central	6	1973-78			
Dallas Cowboys	NFL Capitol/NFC East	6	1966-71			
Cleveland Browns	American/Eastern Conf.	6	1950-55			
New England Patriots	AFC East	5	2003-07			
Denver Broncos	AFC West	5	2011-15			
Indianapolis Colts	AFC South	5	2003-07			
Dallas Cowboys	NFC East	5	1992-96			
San Francisco 49ers	NFC West	5	1986-90			
Chicago Bears	NFC Central	5	1984-88			
Oakland Raiders	AFC West	5	1972-76			

# HOME DOMINANCE

The Patriots have an 18-4 (.818) all-time record in home playoff games. The Patriots' .818 winning percentage at home in the postseason is second among teams with at least 10 home playoff games.

TEAM	RECORD	PCT.
Seattle	11-2	.846
New England	18-4	.818
Oakland	19-5	.792
Green Bay	17-5	.773
Denver	17-5	.773
Buffalo	10-3	.769
Washington	13-5	.722
Dallas	20-8	.714



# PATRIOTS PLAYOFF NOTES

#### ALL-TIME PLAYOFF RESULTS

The Patriots have compiled a 29-19 record in their 48 playoff games and their .604 playoff winning percentage is tied for the second-best in NFL history among teams that have played at least 15 playoff games. PATRIOTS PLAYOFF RECORD BY ROUND

FRIOTS PLAYOFF RECORD BY ROUND				
Round	Record			
First Round*	O-1			
Wild Card Round	4-3			
Divisional Round	13-6			
AFC Championship	8-4			
AFL Championship	0-1			
Super Bowl	4-4			
Total	29-19			
*1982 Strike Season				

#### ALL-TIME BEST NFL PLAYOFF RECORDS (Minimum 15 Postseason Games)

	(Minimum 15 Postseason Games)					
Team		Wins	Losses	Win Pct.		
Baltimore Ravens		15	8	.652		
<mark>New England/Bo</mark>	ston Patriots	29	19	.604		
Green Bay Packer	S	32	21	.604		
San Francisco 49	ers	30	20	.600		
Carolina Panthers	6	9	6	.600		
Pittsburgh Steeler	rs	34	23	.596		
Oakland/L.A. Raid	lers	25	18	.581		
Dallas Cowboys		34	26	.567		
	MOST POSTSE	<b>SON WIN</b>	IS ALL-TIME			
	<u>Team</u>		Wins			
	Dallas Cowboys		34			
	Pittsburgh Steel	ers	34			
	Green Bay Pack	ers	32			
	San Francisco 4	9ers	30			
	New England Pa	atriots	29			
	Oakland Raiders		25			

## A GOOD PLAYOFF RUN

Teams to win at least one playoff game in five consecutive postseasons

	(since the 1970 merger)				
Team	Consecuitve seasons	Years	Wins		
Dallas	6	1991-96	12		
Patriots	5	2011-15	8		
Patriots	5	2003-07	11		
Baltimore	5	2008-12	9		
Philadelphia	5	2000-04	7		
Green Bay	5	1993-97	9		
Oakland	5	1973-77	7		

#### 2015 AFC EAST CHAMPIONS

The Patriots claimed the AFC East Division title for the seventh consecutive season and for the 15th time under Robert Kraft.

DIVISION CHAMPIONSHIPS SINCE	1994
New England Patriots	15
Pittsburgh Steelers	11
Green Bay Packers	
Indianapolis Colts	10

#### FIVE STRAIGHT CONFERENCE CHAMPIONSHIP GAMES

The Patriots advanced to the AFC Championship for the fifth striaght season in 2015, joining Oakland as the only teams to reach five straight conference championship games.

#### NFL TEAMS WITH AT LEAST THREE CONSECUTIVE CONFERENCE CHAMPIONSHIP GAME APPEARANCES SINCE 1970 MERGER

leam	Years	Results
New England Patriots	(5) 2011-2015	(2-3) W, L, L,W, L
Oakland Raiders	(5) 1973-1977	[1-4] L, L, L, W, L
Philadelphia Eagles	(4) 2001-2004	(1-3) L, L, L, W
Buffalo Bills	(4) 1990-1993	(4-0) W, W, W, W
Dallas Cowboys	(4) 1970-1973	(2-2) W, W, L, L
Dallas Cowboys	(4) 1992-1995	(3-1) Ŵ, W, L, W
San Francisco 49ers	(3) 2011-2013	(1-2) L, W, L
Dallas Cowboys	(3) 1980-1982	(0-3) L, L, L
Green Bay Packers	(3) 1995-1997	(2-1) L, W, W
Miami Dolphins	(3) 1971-1973	(3-0) W, W, W
Pittsburgh Steelers	(3) 1974-1976	(2-1) W, W, L
San Francisco 49ers	(3) 1992-1994	(1-2) L, L, W
San Francisco 49ers	(3) 1988-1990	(2-1) Ŵ, W, L
St. Louis Rams	(3) 1974-1976	Č(Ó-3) L, L, L

#### ALL-TIME SUPER BOWL BERTHS

New England advanced to its eighth Super Bowl in franchise history in 2014, a total that is tied with Dallas, Denver and Pittsburgh for the most Super Bowl berths.

TEAM	S	U	P	EI	R	В	0	V	VI	LS
New England Patriots										.8
Dallas Cowboys										
Denver Broncos										
Pittsburgh Steelers										
San Francisco 49ers										
GB, NYG, OAK, WAS, MIA										5





The Patriots Football Network (PFN) is the full portfolio of media offerings from the three-time Super Bowl Champion New England Patriots. PFN provides Patriots content produced both in-house and with media partners spanning print, television, radio and the Internet.

# PATRIOTS ALL ACCESS

The Emmy Award-winning "Patriots All-Access" airs weekly throughout the season on WBZ-TV Channel 4 in Boston and regional affiliates in Hartford, Providence and Springfield, MA, Burlington, VT Portland and Bangor ME. "Patriots All-Access" features exclusive behind-the-scenes access and in-depth weekly features on Patriots players and personnel. Hosted by WBZ's Steve Burton, the show features weekly sit-downs with Bill Belichick including the popular "Belestrator" segment where the coach breaks down upcoming opponents with Scott Zolak. The program airs Fridays from 7 p.m.-8 p.m. on WBZ-TV and Sunday from 9 a.m.-10 a.m. on myTV38 in Boston. Check local listings for airtime.



"Patriots All-Access" airs Fridays from 7-8 p.m. on WBZ-TV and Sunday from 9-10 a.m. on myTV38 in Boston. Check local listings for airtime. Check your local listings for airtime.

TOTALLY PATRIOTS



Totally Patriots is a unique, one-of-a-kind Patriots show aimed for the next generation of Patriots fans. This weekly, youth-oriented football show allows school-aged fans unprecedented access to their favorite players, enabling them to ask questions in a relaxed informal setting.

#### PATRIOTS TODAY AND PATRIOTS THIS WEEK

#### PATRIOTS TODAY: Available daily at Patriots.com.

PATRIOTS THIS Week: Insider information. Passionate debate. Timely analysis. That's what "Patriots This Week" delivers. The show, hosted by Bob Socci with former Patriots Scott Zolak and Matt Chatham, is a fastpaced, half-hour of football talk. From breaking down the previous contest to game planning the next opponent, there's no better way to get ready for football than "Patriots This Week" - every Friday night at 10:30 p.m. on Comcast SportsNet

# PATRIOTS.COM

#### NEWS

Patriots.com features daily updates and exclusive content from the writers of Patriots Football Weekly, offering everything from breaking news to player features and the popular "Ask PFW" postings.

#### VIDEO

The first professional sports team website to offer streaming video provides Patriots fans with a variety of exclusive video content. Visitors can choose their channel and watch exclusive video from news to cheerleaders. Patriots.com also features video of every Patriots press conference, including postgame press conferences and Coach Belichick's weekday media updates.

#### AUDIO

Patriots Web Radio programming is available exclusively on Patriots. com beginning at noon each day, Monday through Friday. Kicking off the programming lineup is PFW In Progress, a daily online program that features candid commentary from the writers of Patriots Football Weekly. Following PFW In Progress is Patriots Playbook, hosted by John Rooke, featuring items from around the NFL. Fantasy Football Champs and Football Nation round out the Patriots.com radio lineup. Patriots. com also offers streaming audio of every Patriots press conference, as well as archives of Patriots.com Radio shows and exclusive podcasts.

#### PATIROTS MONDAY ON WEEL

WEEI Sports Radio broadcasts Patriots Monday each week, offering fans unique insight and analysis from Coach Belichick and Tom Brady in addition to other Patriots players. WEEI will broadcast Patriots Monday live from Gillette Stadium each Monday, kicking off with Dennis & Callahan at 6 a.m.

# PATRIOTS FRIDAY ON WAAF

WAAF broadcasts Patriots Friday each week, offering fans a look ahead at the weekend's game, match ups and rivalries. Various Patriots players will be featured on air.WAAF will broadcast Patriots Fridays each week throughout the season with Greg Hill from the Hill-Man Morning Radio Show.

# 98.5 THE SPORTS HUB PATRIOTS **RADIO NETWORK**

98.5 The Sports Hub is the Patriots' flagship station, broadcasting every Patriots game across its FM radio network and featuring broadcasting duo Bob Socci and Scott Zolak. Three hours prior to kickoff, during halftime and after the game, Marc Bertrand and Chris Gasper will be serving up all the pregame and postgame news and notes, including live sound from the postgame press conferences.



FLAGSHIP STAT	rion
WBZ-FMBoston	98.5 FM
Massachuset	ts
	98.5 FM
WAQYSpringfield	102.1 FM
WBEC Pittsfield	1420 AM
WPKZFitchburg	1280 AM
WNAWNorth Adams	1230 AM
WBSM New Bedford	1420 AM
WPVQGreenfield	95.3 FM
WSARFall River	1480 AM
WWFX Worcester	100.1 FM
WXTK Hyannis	95.1 FM
WXTK Hyannis WMRC Milford	1490 AM
Maine	
WBLMPortland	102.9 FM
	985 FM

/EBB Augusta	98.5 FM
/EZQBangor	92.9 FM
/EGP Presque Isle	1390 AM

#### Connecticut

1080 AM
1350 AM
102.3 FM
1490 AM
940 AM

Vew	Ham	pshir	е

r

WHTK . . . . Rochester

FNQ	.Nashua 📩	106.3	FM
PKQ	.North Conway	103.7	FM
SAK	.Hampton	102.1	FM
SHK	.Portsmouth/Dove	r105.3	I FM
NNH	.Concord	99.1	FΜ
LNH		98.3	FΜ
EMJ	.Laconia	1490	AM
INQ	.Keene	98.7	FΜ
XXK	.Lebanon	100.5	FΜ

#### Vermont

WCPVBurlington	101.3 FM					
WDVT Rutland	94.5 FM					
WIKE Newport	1490 AM					
WKVT Brattleboro	92.7 FM					
WRFK Barre/Montpelier						
WSTJ St. Johnsbury	/ 1340 AM					
Rhode Islan WPROProvidence WEANProvidence	d 630 AM 99.7 FM					
New York						
WINU Albany	104.9 FM					
WENUGlens Falls	1410 AM					

1280 AM

WINNINGEST PRO SPORTS TEAM SINCE 1994

#### PATRIOTS ARE SECOND WINNINGEST PRO SPORTS FRANCHISE SINCE 1994

Since the 1994 season, the Patriots have won 69.0 percent of their regular season games (251-113), the second highest winning percentage in major American professional sports over that period. Since 1994, there have been 145 franchises that have fielded teams in the five major American sports leagues (NFL, MLB, NBA, NHL and MLS).

#### SECOND HIGHEST WINNING PERCENTAGE IN MAJOR AMERICAN PROFESSIONAL SPORTS, 1994-PRESENT

(Regular Season – Includes National Football League, Major League Baseball, National Basketball Association, National Hockey League and Major League Soccer)

#### Records updated through games of December 5, 2016

Rk	Records since 1994	Lg.	W	L	T/OT	
1	San Antonio Spurs	NBA	1230	547	0	0.692
2	New England Patriots	NFL	251	113	0	0.690
3	Detroit Red Wings	NHL	975	469	236	0.651
4	Green Bay Packers	NFL	231	131	1	0.638
5	Pittsburgh Steelers	NFL	228	135	1	0.628
6	Denver Broncos	NFL	223	141	0	0.613
7	Indianapolis Colts	NFL	218	145	0	0.601
8	New Jersey Devils	NHL	883	565	230	0.595
9	Los Angeles Lakers	NBA	1054	725	0	0.592
10	Dallas Stars	NHL	873	575	232	0.589
11	New York Yankees	MLB	2141	1514	0	0.586
12	Philadelphia Flyers	NHL	842	568	258	0.582
13	Seattle Sounders FC	MLS	123	81	60	0.580
14	Colorado Avalanche/Quebec Nordiques	NHL	862	605	210	0.577
15	Utah Jazz	NBA	1026	752	0	0.577
16	Oklahoma City/Seattle Thunder	NBA	1021	757	0	0.574
17	St. Louis Blues	NHL	846	596	236	0.574
18	Dallas Mavericks	NBA	1009	767	0	0.568
19	Los Angeles Galaxy	MLS	307	216	139	0.569
20	Miami Heat	NBA	1004	762	0	0.569
21	Pittsburgh Penguins	NHL	852	625	202	0.568
22	Boston Bruins	NHL	823	604	253	0.565
23	San Jose Sharks	NHL	837	618	224	0.565
24	Houston Rockets	NBA	993	784	0	0.559
25	Atlanta Braves	MLB	2040	1617	0	0.558
26	Washington Capitals	NHL	822	628	227	0.558
27	Indiana Pacers	NBA	983	793	0	0.553
28	Phoenix Suns	NBA	982	794	0	0.553
29	Vancouver Canucks	NHL	810	633	236	0.553
30	Ottawa Senators	NHL	813	638	229	0.552
31	Philadelphia Eagles	NFL	198	164	1	0.547
32	Nashville Predators	NHL	656	530	188	0.546
33	Boston Red Sox	MLB	1996	1664	0	0.545
34	Anaheim Ducks	NHL	798	649	233	0.544
35	St. Louis Cardinals	MLB	1984	1673	0	0.543
36	Chicago Blackhawks	NHL	787	643	242	0.543
37	New York Rangers	NHL	807	665	208	0.542
38	Baltimore Ravens	NFL	179	151	1	0.542
39	Montreal Canadiens	NHL	794	658	227	0.541
40	Portland TrailBlazers	NBA	962	816	0	0.541
40	Dallas Cowboys	NFL	197	167	0	0.541
41	Seattle Seahawks	NFL	196	167	1	0.540
42	Minnesota Wild	NHL	570	477	173	0.540
43 44		MLB	1953	1706	0	0.538
44 45	Los Angeles Dodgers Minnosota Vikings					
	Minnesota Vikings	NFL	193	170	1	0.532
46	Buffalo Sabres	NHL	769	682	228	0.526
47	Cleveland Indians	MLB	1922	1733	0	0.526
48	Los Angeles/Anaheim/CA Angels	MLB	1924	1737	0	0.526
49	Calgary Flames	NHL	749	665	232	0.526
50	San Francisco Giants	MLB	1917	1742	0	0.524

**NOTES:** This analysis uses NFL rules when calculating winning percentage, counting ties as a half-win and a half-loss. For NHL teams, overtime losses (OTL) and ties from 2001-2004 (the NHL abolished ties in 2005-2006 and instituted a shootout system) are counted as ties when calculating winning percentage. *\*The Miami Fusion were contracted following the 2001 MLS season.* 

HIGHEST WINNING PERCENTAGE AMONG BOSTON-AREA MAJOR PROFESSIONAL SPORTS TEAMS, 1994-PRESENT

(Rankings listed below are each team's overall ranking among the 145 major American pro sports teams)

#### Records updated through games of December 5, 2016

Rank	Team	Lg.	w	L	T/OTL	Pct.
2	New England Patriots	NFL	251	113	0	0.690
22	Boston Bruins	NHL	823	604	253	0.565
33	Boston Red Sox	MLB	1996	1664	0	0.545
85	Boston Celtics	NBA	879	897	0	0.495
102	New England Revolution	MLS	250	281	132	0.477