# **WEEK 14 GAME RELEASE**

#AZvsMIA

Mark Dalton - Vice President, Media Relations Chris Melvin - Director, Media Relations Matt Storey - Media Relations Coordinator Morgan Tholen - Media Relations Assistant



# **ARIZONA CARDINALS (5-6-1) MIAMI DOLPHINS (7-5)** Hard Rock Stadium | Dec. 11, 2016 | 11:00 AM



### THIS WEEK'S GAME

The Cardinals return to the road this week as they face the Miami Dolphins at Hard Rock Stadium. The game marks Arizona's first trip to Miami since 2004 and the Cards are looking for their fourth straight win in the series. Miami is the only team Arizona has yet to face during the tenure of head coach Bruce Arians.

Arizona comes into the game off a 31-23 victory over Washington last week at University of Phoenix Stadium. Carson Palmer threw three second-half TD passes to help the Cardinals earn the win and improve to 5-6-1 on the season. David Johnson continued his stellar season by scoring two TDs and totaling 175 yards (84 rushing, 91 receiving), giving him 12 straight games with 100+ yards from scrimmage to begin the season. WR Larry Fitzgerald had 10 receptions to move into third place on the NFL's all-time list with 1,106 career catches, passing Hall of Famers Cris Carter and Marvin Harrison in the process.

After taking a 10-6 lead into halftime, the Cardinals fell behind for the first time in the game when the Redskins scored on the opening possession of the second half. A turning point came later in the third quarter when Calais Campbell sacked Redskins QB Kirk Cousins and forced a fumble. Markus Golden recovered and returned to the 10-yard line, setting up a go-ahead TD three plays later.

The Cardinals scored TDs on both of their fourth-quarter possessions, the second of which included converting a 4th-n-1 from their own 34 with a one point lead and then a 42-yard TD pass from Palmer to J.J. Nelson with 1:56 left to make it an eight-point advantage. The Redskins moved inside the 30 on their ensuing drive, but Patrick Peterson intercepted Cousins with 41 seconds left to secure the victory.

Miami saw its six-game winning streak come to an end last week with a 38-6 loss to Baltimore. The loss dropped Miami to 7-5, currently one game out of a Wild Card berth in the AFC.

Next week, the Cardinals host New Orleans in their final regular season home game while the Dolphins play at the Jets on Saturday night.

### THE HIGHLIGHTS

- -This week's game between the Cardinals and Dolphins marks the 12th alltime meeting between the two teams and the first since 2012. Miami is the only NFL team the Cards have yet to face in Bruce Arians' tenure with the team.
- --WR Larry Fitzgerald has at least one reception in 191 consecutive games, the third-longest streak in NFL history. That streak began the last time the Cardinals played the Dolphins in Miami (Week 9 of 2004).
- -RB **David Johnson** leads the NFL in scrimmage yards (1,709) and total TDs (15), ranks 3<sup>rd</sup> in the NFL in rushing yards (1,005), 3<sup>rd</sup> in rushing TDs (11) and leads all NFL RBs in receptions (64) and receiving yards (704) in 2016.
- --The Cardinals (11 INTs and 10 TDs allowed) and Broncos (12 INTs and 10 TDs allowed) are the only teams in the NFL this season that have more INTs than TD passes allowed.
- --QB Carson Palmer has a .683 winning percentage (33-15-1) as the Cardinals starting QB. Dating back to 2013, only Tom Brady (.768) and Russell Wilson (.725) have a better winning percentage among starting QBs.
- --CB Patrick Peterson sealed last week's win over the Redskins with his 20th career INT. In franchise history, only 10 players have more career INTs than Peterson.

### ARIZONA CARDINALS - 2016 SCHEDULE **Regular Season**

<u>Date</u>	<u>Opponent</u>	<u>Location</u>	<u>AZ Time</u>
Sep. 11	NEW ENGLAND+	Univ. of Phoenix Stadium	L, 21-23
Sep. 18	TAMPA BAY	Univ. of Phoenix Stadium	W, 40-7
Sep. 25	@ Buffalo	New Era Field	L, 18-33
Oct. 2	LOS ANGELES	Univ. of Phoenix Stadium	L, 13-17
Oct. 6	@ San Francisco#	Levi's Stadium	W, 33-21
Oct. 17	NY JETS^	Univ. of Phoenix Stadium	W, 28-3
Oct. 23	SEATTLE+	Univ. of Phoenix Stadium	T, 6-6
Oct. 30	@ Carolina	Bank of America Stadium	L, 20-30
Nov. 6	BYE		
Nov. 13	SAN FRANCISCO	Univ. of Phoenix Stadium	W, 23-20
Nov. 20	@ Minnesota	U.S. Bank Stadium	L, 24-30
Nov. 27	@ Atlanta	Georgia Dome	L, 19-38
Dec. 4	WASHINGTON	Univ. of Phoenix Stadium	W, 31-23
Dec. 11	@ Miami	Hard Rock Stadium	11:00 AM
Dec. 18	NEW ORLEANS	Univ. of Phoenix Stadium	2:05 PM
Dec. 24	@ Seattle	CenturyLink Field	2:25 PM
Jan. 1	@ Los Angeles*	L.A. Memorial Coliseum	2:25 PM

- ^ ESPN Monday Night Football + NBC Sunday Night Football
- # Thursday Night Football on NFL Network
- Subject to flexible scheduling decisions

### UPCOMING MEDIA SCHEDULE

The Cardinals practice and media schedule for this week is listed below. Practice is open each day for approximately the first 20 minutes and the locker room will be open for 45 minutes.

All requests for assistant coach availability need to be made in advance through the Cardinals Media Relations staff.

Wed, 12/7 11:20 AM - Practice **Dolphins Conference Calls** 9:40 AM - Adam Gase 2:45 PM - QB Ryan Tannehill

> Head coach **Bruce Arians** and QB **Carson Palmer** available at approx. 1:20 PM and players available in locker room

Thur, 12/8 11:10 AM - Practice

Coordinators James Bettcher (Defense), Harold Goodwin (Offense) and Amos Jones (Special Teams) available following practice at approx. 1:00 PM and players avail. in locker room

11:00 AM - Practice Fri, 12/9

Head coach Bruce Arians available at approx. 12:30 PM and

players available in locker room

Sun, 12/11 Cardinals at Dolphins, 11:00 AM - Hard Rock Stadium

### BROADCAST INFORMATION

Television: FOX / Play-By-Play: Chris Myers Analyst: Ronde Barber Sideline: Holly Sonders

National Radio: ESPN / Play-By-Play: Adam Amin Analyst: Bill Polian

Cardinals Radio: Arizona Sports 98.7 FM / Play-By-Play: Dave Pasch Analyst: Ron Wolfley Sideline: Paul Calvisi





### CARDS-DOLPHINS CONNECTIONS

### **Dolphins Connections**

Cardinals General Manager Steve Keim had a brief stint in the NFL as a free agent with the Dolphins in 1996.

Cardinals T Ulrick John spent parts of the 2015 and 2016 seasons on the Dolphins practice squad. He was signed by the Cardinals from Miami's practice squad on October 8.

Cardinals LBs coach Bob Sanders served in the same role with the Dolphins from 2001-04, after he was an assistant coach at the University of Florida for 11 seasons from 1990-2000.

Cardinals Area Scout John Ritcher worked as a scouting assistant with the Dolphins in 2011.

Cardinals Football Operations Coordinator Matt Caracciolo was a scouting intern with the Dolphins from 2003-04.

<u>Cardinals Connections</u>
Dolphins LB **Donald Butler** was with the Cardinals during training camp in 2016, before being released in final roster cuts on September 3

Dolphins C/G **Anthony Steen** signed with the Cardinals as a rookie free agent in 2014 and spent most of that season and the first two weeks of the 2015 on Arizona's practice squad.

Miami/Florida Connections
Cardinals DT Olsen Pierre went to Miami from 2011-14, playing in 40 games and totaling 96 tackles, nine tackles for loss, 2.5 sacks and two forced fumbles.

Cardinals Pass Rush Specialist Tom Pratt played LB at Miami from 1953-56. earning All-American honors in 1956. He then staved on at his alma mater as an assistant coach from 1957-60. He was inducted into the University of Miami Sports Hall of Fame in 1991.

The following Cardinals are from the state of Florida: WR **John Brown** (Homestead), DT **Rodney Gunter** (Lake Hamilton) and DT **Ed Stinson** (Homestead)

Cardinals T D.J. Humphries played college football at Florida from 2012-14, starting 19 of 29 games played before declaring for the NFL Draft after his junior season. While with the Gators, he was a teammate of Dolphins LB **Jelani Jenkins** and DT **Leon Orr**.

Cardinals Bill Bidwill Fellowship/OLBs coach Levon Kirkland was an assistant coach at Florida A&M from 2013-14.

Cardinals Special Teams Coordinator Amos Jones served as an assistant at Eau Gallie High School in Melbourne, FL from 1993-94.

Arizona Connections

Dolphins DT Earl Mitchell played at the University of Arizona from 200609, appearing in 49 games with 37 starts. He played FB/H-back for his first two years before moving to defense as a junior.

Dolphins RB Damien Williams played at Arizona Western College from 2010-11 prior to transferring to Oklahoma.

Dolphins College Scout Lenny McGill played football at Arizona State from 1990-93, earning honorable mention All-Pac-10 as a senior. He also lettered three season on the Sun Devils' track and field team.

Dolphins President and CEO Tom Garfinkel was the chief operating officer for the Arizona Diamondbacks from 2006-09.

<u>College/Pro Connections</u>
Dolphins Offensive Coordinator Clyde Christensen coached for the Colts from 2002-15, serving with Cardinals Assistant Head Coach/Offense Tom Moore from 2002-10 and then with Head Coach Bruce Arians, Offensive Coordinator Harold Goodwin and Defensive Coordinator James Bettcher in 2012. Christensen first coached with Arians at Temple from 1983-85, when he was on the staff alongside Cardinals Special Teams Coordinator Amos Jones and DBs coach Nick Rapone.

Cardinals QBs coach Freddie Kitchens and Dolphins Head Coach Adam Gase were graduate assistants at LSU in 2000. Gase later served as QBs coach with the Detroit Lions in 2007 when Cardinals QB Drew Stanton was a rookie.

Cardinals S **Tyrann Mathieu** (2010-11), LB **Kevin Minter** (2010-12) and CB **Tharold Simon** (2010-12) were teammates with Dolphins WR **Jarvis** Landry (2011-13) at LSU.

Cardinals RB **Andre Ellington** (2008-12) and K **Chandler Catanzaro** (2009-13) played with Dolphins DE **Andre Branch** (2007-11) and CB **Byron Maxwell** (2006-10) at Clemson.

Cardinals DT Ed Stinson (2009-13) played at Alabama with Dolphins RB Kenyan Drake (2012-15) and C/G Anthony Steen (2009-13).

Cardinals S Tony Jefferson (2010-12) played with Dolphins WR Kenny Stills (2010-12), DT Jordan Phillips (2011-14) and RB Damien Williams (2012-13) at Oklahoma.

In 2004, Cardinals C A.Q. Shipley and Dolphins DE Cameron Wake played together at Penn State.

Cardinals DT **Robert Nkemdiche** and Dolphins G/T **Laremy Tunsil** were part of the same recruiting class at Ole Miss in 2013, and they were teammates with the Rebels from 2013-15 before both being selected in the first round of the 2016 draft.

### SERIES BREAKDOWN

The Cardinals and Dolphins meet for just the 12th time in a series that dates back to 1972. Miami holds an 8-3 advantage in the all-time series, but after meeting the first eight meetings between the two teams, Arizona has taken three in a row. Three of the last four games in this series have been decided by three points or fewer.

This week, the Cardinals make their sixth-ever trip to Miami and first since 2004. Arizona has played a road game in all 30 other NFL cities (and one game in Mexico) since the last time it played in Miami.

The Cardinals enter this week's matchup with a three-game winning streak against the Dolphins that dates back 1999. The last time Arizona played in Miami (Week 9 of the 2004 season), the Cardinals earned their first-ever road win against the Dolphins when WR Larry Fitzgerald caught a TD pass with 19 seconds remaining to secure the 24-23 come-from-behind victory.

### **CARDINALS-DOLPHINS ALL-TIME SERIES**

**Overall Regular Season Series: 3-8** Cardinals on the road at MIA: 1-4 First Meeting: 11/27/72 @ Miami, L, 31-10 Last Meeting: 9/30/12 vs. Miami, W, 24-21 (OT)

Last Cardinals Win @ MIA: 11/7/04 @ Miami, W, 24-23

### 2016 SEASON STATISTICS

Statistic	Cards	Rank	<b>Dolphins</b>	<u>Rank</u>
Points Scored/Game	23.0	17	21.3	22
Points Allowed/Game	20.9	11t	23.2	18
TDs Scored	33	12t	31	16
TDs Allowed	28	11t	31	17
Rushing TDs	12	7t	12	7t
Passing TDs	20	14t	16	18t
Return TDs	1	17t	3	5t
Rushing TDs Allowed	14	26t	9	11t
Passing TDs Allowed	10	1t	21	18t
Return TDs Allowed	4	26t	1	9t
Sacked/Yards Lost	35/249	29t	28/205	19t
Fumbles/Lost	19/6	12t	17/5	8t
Field Goals Made	15/19	25t	13/17	31t
Total Yards/Game	369.1	9	327.8	25
Opp. Total Yards/Game	297.3	2	373.1	25
Rushing Yards/Game	105.3	15	111.5	8
Opp. Rushing Yards/Game	97.9	11t	130.3	30
Passing Yards/Game	263.8	9	216.3	28
Opp. Passing Yards/Game	199.3	3	242.8	11
Turnover Ratio	+1	16t	+1	16t
Average Time of Possession	31:37	3	28:25	28

### THE COACHES

### **Bruce Arians**



49-25-1	* Overall Record	7-5-0
	Regular Season Record	7-5-0
	•	
1-2	Playoff Record	0-0
4th	Years as NFL Head Coach	1st
4th	Years with Team	1st



\*Includes Arians' 9-3 record as interim head coach with the Colts in 2012, for which he earned NFL Coach of the Year honors.

Two-time NFL Coach of the Year (2012, 2014), Bruce Arians is in his fourth season in Arizona and 24th season coaching in the NFL. Arians became an NFL head coach for the first time when the Cardinals hired him on January 17, 2013. Arizona has posted a 40-22-1 record (including postseason) under Arians, who is just the 10th coach in NFL history to post three straight 10+ win seasons in his first three years as a head coach in the NFL. Including his tenure as interim head coach with Indy in 2012, Arians has posted a 48-23-1 regular season record as head coach. Among active NFL head coaches, only Bill Belichick (56) and Pete Carrell (52) have more wise in his last 72 games. Carroll (52) have more wins in his last 72 games.

Named the 12th head coach in Dolphins history on January 9, 2016, Adam Gase is in his first season as a head coach and his 14th season in the NFL coaching ranks. Gase joined the Dolphins after three seasons as the offensive coordinator in Chicago (2015) and Denver (2013-14). During his first season as offensive coordinator in Denver, the Broncos set NFL records in both points (606) and touchdowns (76). A native of Ypsilanti, MI, Gase began his coaching career as a graduate assistant at LSU in 2000. His first job in the NFL came in 2003 as a scouting assistant with the Detroit Lions. He spent five seasons in Detroit and one season (2008) in San Francisco before joining the Broncos staff as wide receivers coach in 2009.

### BACK TO WHERE THE STREAK BEGAN

The last time the Cardinals played in Miami was in Week 9 of the 2004 season. Looking back, it represents a significant game in the career of WR Larry Fitzgerald.

It was the eighth game of his rookie season. The week prior, Fitzgerald was held without a catch against the Bills in Buffalo. It was the first - and only time in his career he has been held without a catch.

Beginning with that game at Miami in '04, when he had five receptions for 92 yards, Fitzgerald has at least one reception in 191 consecutive games, the third-longest streak in NFL history.

### Consecutive Games with a Reception (NFL Record)

Rnk	Player (Team)	Ġms
1	Jerry Rice (1985-2004)	274
2	Toný Gonzalez (2000-2013)	211
3	Larry Fitzgerald (2004-)	191
4	Marvin Harrison (1996-2008)	190
5	Hines Ward (1998-2010)	186

That last time the Cardinals played in Miami, Fitzgerald entered the game with 26 receptions for 371 yards and two TDs in seven career games. He enters this week's contest with 1,106 receptions for 14,246 yards and 103 TDs in 198 career games.

### Speaking of Fitzgerald...

The All-Pro wideout - now in his 13th NFL season - is the only player on either roster who was with their current team the last time the Cardinals and Dolphins squared off in Miami.

In fact, Fitzgerald and Cardinals QB Carson Palmer are the only players on either roster who were even in the NFL the last time the two teams met at what is now Hard Rock Stadium.

### A Pair of 2015 Draft Picks

This week's game between the Cardinals and Dolphins features two of the NFL's top running backs - who were among the 22 RBs selected in the 2015 NFL Draft and who are also in their first season as full-time starters.

Arizona RB David Johnson was the seventh RB selected in 2015 when the Cardinals took him in the third round (86th overall) out of Northern Iowa. Johnson leads the NFL in scrimmage yards in 2016 and ranks third in rushing with 1,005 yards.

Miami RB Jay Ajayi was the 14th RB selected in last year's draft when the Dolphins selected him in the fifth round (149th overall) out of Boise State. Ajayi ranks seventh in the NFL with 908 rushing yards in 2016.

### A LASTING LEGACY AT MIAMI

DT Calais Campbell has left quite a legacy at his alma mater, the University of Miami. A standout defensive tackle for the Hurricanes from 2004-07, Campbell finished his career having started 25 of 36 games played with 158 tackles, 19.5 sacks, 39 tackles for loss and 30 QB pressures.

Campbell's contributions to school didn't end when he was drafted by the Cardinals in 2008. In January of 2015, Campbell donated \$1.6 million to the University of Miami. It was the largest gift from a former student athlete in the school's history.

"For me, it's a representation of just how much the school means to me and to be able to be a part of it," Campbell said of the donation.



The donation was made to establish an endowed scholarship for defensive linemen at the school. Miami re-named its defensive line meeting room in honor of Campbell, who became sixth former Hurricane to have an area of the football offices named after him.

This week's game will mark Campbell's first game in Miami since he was drafted by the Cardinals in '08.

### **POMPANO'S PREP STAR**

CB Patrick Peterson was one of the most highly prized recruits in the country playing at Blanche Ely High School in Pompano Beach, FL, roughly 35 miles north of Miami.

Peterson was named the USA Today Defensive Player of the Year as a senior in 2007 and was named to the Parade All-America team and the USA Today All-America Team. He was also selected to play in the U.S. Army All-American Bowl and



was one of six finalists for the U.S. Army Player of the Year Award.

This week's game will be Peterson's first game in the Miami area since his days at Blanche Ely.

### LAST WEEK'S GAME

### **CARDINALS 31, Redskins 23** December 4, 2016 – University of Phoenix Stadium (64,939)

In a week 13 match-up of NFC teams fighting for their playoff lives, the Cards moved to 5-6-1 with a 31-23 home win over Washington. The Redskins fell to 6-5-1 with the loss. The tight contest featured four 2nd-half lead changes and not surprisingly came down to a handful of key plays. One of the biggest came with 3:47 left to play and AZ holding a 1-point lead. Facing a 4th-n-1 at their own 34, the Cards decided to go for it and RB David Johnson ran for a 14-yard gain. On a 2nd-n-10 three plays later Carson Palmer delivered the dagger with a 42-yard deep strike to WR JJ Nelson. Johnson topped 100 scrimmage yards for the 12th straight game, finishing with 84 and a TD rushing, and 91 with a TD receiving. Larry Fitzgerald had a game-high 10 receptions for 78 yards and eclipsed several career milestones; he moved past Cris Carter & Marvin Harrison into 3rd on the NFL's all-time receptions list, passed Andre Johnson and moved into 10th in receiving vardage, and became the youngest in NFL history to reach Johnson and moved into 10th in receiving yardage, and became the youngest in NFL history to reach 1,100 career receptions.

1,100 career receptions.

For the 2nd straight week the Cardinals scored a TD on the game's opening series. This time it was David Johnson 1-yard run that capped a 15-play, 75-yard drive. Washington would pull to within 7-6 thanks to a pair of Dustin Hopkins FGs on consecutive drives in the 2nd quarter. Chandler Catanzaro's 28-yard FG in the closing seconds of the 1st half gave AZ a 10-6 lead at intermission.

Washington got the ball to start the 3rd quarter and on their 2nd snap, QB Kirk Cousins connected with WR DeSean Jackson on a deep ball down the middle. That 59-yard completion took it to the AZ5 and Cousins' 1-yard sneak put Washington up 13-10. AZ's next drive ended when Catanzaro just missed from 53 yards out. The Cards, however, would quickly get ball back when DT Calais Campbell sacked Cousins forcing a fumble that LB Markus Golden returned to the WAS10. That set-up a 6-yard Palmer TD pass to WR Michael Floyd. Trailing 17-13, the Redskins then moved 75 yards in 8 plays and re-took the lead late in the 3rd when Cousins hit WR Jamison Crowder down the seam with a 26-yard TD pass on 3rd down. AZ would respond with its own 75-yard drive and moved back in front thanks to a 25-yard Johnson catch-n-run TD down the right sideline. A 53-yard Hopkins FG made it a 1-point game with 6:01 remaining. Four plays into the ensuing drive, the Cards executed that crucial 4th down play and subsequent deep TD that put them up 8 with 1:56 left. It was still a one possession game when the Redskins took over at their own 25 with 2 timeouts. Washington advanced to the AZ 28 with :52 left when Patrick Peterson picked off Cousins to seal the victory.

	Redsl CARD	cins INALS	0 7	6 3	14 7	3 14	23 31		
Team CARDS Redskins CARDS Redskins CARDS Redskins CARDS Redskins CARDS	Qtr. 1 2 2 2 3 3 3 4 4 4	Time 6:43 9:48 1:52 0:07 12:36 4:10 1:06 11:09 6:01 1:56	Scoring Pla Johnson 1- Hopkins 20 Catanzaro 2 Cousins 1-y Floyd 6-yar Crowder 2 Johnson 25 Hopkins 53 Nelson 42-	yard run ( -yard FG -yard FG 28-yard FG ard run (I d pass fro 5-yard pas -yard FG -vard FG	G Hopkins kid om Palmer ss from Cou s from Palr	ck) (Catanzard Isins (Hop ner (Catar	kins kick) izaro kick)	Drive 15-75, 8:17 7-40, 3:33 11-47, 5:26 12-65, 1:45 5-74, 2:24 3-10, 0:51 8-75, 3:04 10-75, 4:57 10-40, 5:08 8-75, 4:05	Score 0-7 3-7 6-7 6-10 13-10 13-17 20-17 20-24 23-24 23-31

### WAS First Downs

FIRST DOWNS	19	24
3rd Down Eff. (Pct)	5-11 (45)	10-16 (63)
Total Plays `´´	57 `´	72 ` ´
Avg. Gain	5.8	5.1
Rushes-Yards	18-87	24-88
Net Passing Yards	246	281
Total Net Yards	333	369
Passing (A-C-I)	37-21-1	46-30-0
Sackeď by Opp.	2-25	2-19
Punts-Average	2-44.5	3-39.7
Fumbles-Lost	2-1	1-0
Penalties	7-35	6-51
Time of Possession	26:14	33:46

**STATISTICS** 

Weather: Sunny & clear, 68 degrees, 13% humidity, wind 0 mph.

Redskins: Kelley 14-63; Thompson 2-24; Cousins 2-0, TD. CARDS: DJohnson 18-84, TD; Ellington 5-5; Palmer 1-(-1).

Redskins: Cousins 21-37, 271 yds, 1 TD,1 INT. CARDS: Palmer 30-46, 300 yds, 3 TD, 0 INT.

RECEIVING
Redskins: Garcon 7-78; Davis 5-47; Crowder
3-42, TD; Grant 2-20; Jackson 1-59; Thompson
1-21; Carrier 1-6; Harris 1-(-2).
CARDS: Fitzgerald 10-78; DJohnson 9-91, TD;
Gresham 5-52; Floyd 3-18, TD; Nelson 1-42,
TD; Ellington 1-10; Fells 1-9.

### INTERCEPTIONS

Redskins: None. CARDS: Peterson 1-2.

### 12 STRAIGHT WITH 100+

RB **David Johnson** totaled 175 yards from scrimmage (84 rushing, 91 receiving) against the Redskins last week. *In doing so, he extended his franchise record to 12 consecutive games with 100+ yards from scrimmage. Johnson now joins Edgerrin James* (2000 and 2005 with Indianapolis) as the only players in NFL history with 100+ scrimmage yards in each of his team's first 12 games of a season. James (13 in a row in 2005) holds the longest streak in NFL history to open a season.



Johnson now has 1,709 yards from scrimmage (1,005 rushing, 704 receiving) this season, the most in the NFL. He has 102 more yards than any other player in the NFL.

NFL Scrimmage Yardage Leaders (2016)

<u>Rnk</u>	Player (Team)	<u>Yds</u>	Rush	Rec
1	David Johnson (AZ)	1,709	1,005	704
2	Ezekiel Elliott (Dal)	1,607	1,285	322
3	Melvin Gordon (SD)	1,411	992	419
4	DeMarco Murray (Ten)	1,352	1,043	309
5	Le'Veon Bell (Pit) ` ´	1,318	817	501

Johnson (1,005 rushing; 704 receiving) joins Marshall Faulk (1,037 rushing; 786 receiving in 1998) as the only players in NFL history with 1,000+ rushing yards and 700+ receiving yards through the first 12 games of a season. Johnson has 15 total TDs through 12 games in 2016, compared to Faulk's six TDs in 1998.

Faulk (1,381 rushing and 1,048 receiving in 1999) and Roger Craig (1,050 rushing and 1,016 receiving in 1985) are the only players in NFL history with 1,000+ rushing yards and 1,000+ receiving yards in a single season.



### In 2016, Johnson now:

- Leads the NFL in scrimmage yards (1,709) and TDs (15)
- Ranks third in the NFL in rushing yards (1,005) behind Ezekiel Elliott (1,285) and DeMarco Murray (1,043)
- Ranks third in rushing TDs (11) behind LeGarrette Blount (13) and Elliott (12)
- Leads all NFL running backs in receptions (64) and receiving yards (704)
- Is tied for second among NFL running backs in TD receptions (4) behind only Theo Riddick (5)

### A SEASON FOR THE CARDINALS RECORD BOOKS

Despite having played in just 12 games in 2016. Johnson has become the only player in franchise history to post 1,000+ rushing yards and 700+ receiving yards in a single season.

Johnson ranks fifth in franchise history for scrimmage yards in a single season (1,709), despite playing in just 12 games. He is on pace to shatter the franchise single-season record for scrimmage yards.

Franchise History - Scrimmage Yards (Season)

Rnk	Player (Year)		Yds	Rush	Rec
1	Ottis Anderson	(1979)	1,913	1,605	308
2	Ottis Anderson	(1984)	1,785	1,174	611
3	Ottis Anderson	(1981)	1,763	1,376	387
4	Ottis Anderson	(1983)	1,729	1,270	459
5	David Johnson	2016)	1,709	1,005	704

### **THROUGH 17 CAREER STARTS**

Now in his second season, Johnson has made just 17 starts in his NFL career. He has posted 100+ yards from scrimmage in 16 of those contests. The lone exception was the 2015 regular season finale vs. Seattle (59 yards) when he had just two touches in the second half.

Johnson's Performance in 17 Career Starts

JUIIISUII S PEITUIT	nance n	I I/ Cale	ei Staits	
<u>Opponent</u>	Rush	Rec	<u>Total</u>	TDs (Type)
12/6/15 @ StL	99	21	120	1 (1 receiving)
12/10/15 vs. Min	92	31	123	0
12/20/15 @ Phi	187	42	229	3 (3 rush)
12/27/15 vs. GB	39	88	127	1 (1 rush)
1/3/16 vs. Sea	25	34	59	0
9/11/16 vs. NE	89	43	132	1 (1 rush)
9/18/16 vs. TB	45	98	143	0
9/25/16 @ Buf	83	28	111	2 (2 rush)
10/2/16 vs. LA	83	41	124	0
10/6/16 @ SF	157	28	185	2 (2 rush)
10/17/16 vs. NYJ	111	27	138	3 (3 rush)
10/23/16 vs. Sea	113	58	171	0
10/30/16 @ Car	24	84	108	0
11/13/16 vs. SF	55	46	101	2 (1 rush, 1 receiving)
11/20/16 @ Min	103	57	160	2 (1 rush, 1 receiving)
11/27/16 @ Atl	58	103	161	1 (1 receiving)
12/4/16 vs. Was	84	91	175	2 (1 rush, 1 receiving)
Totals	1,447	920	2,367	20 (15 rush, 5 receiving)

In his 17 career starts dating back to Week 13 of last season, Johnson leads the NFL in scrimmage yards (2,367), rushing yards (1,447) and TDs (20).

### 28 TDS IN 28 GAMES

With two TDs (1 rushing, 1 receiving) against the Redskins last week, RB **David Johnson** now has 28 TDs in 28 career games, adding to his franchise record for a player in his first two seasons. Johnson already has nine more TDs than the previous record holder (Ottis Anderson, 19), despite playing in four fewer games.

# Franchise Record - TDs in 1st Two Seasons Rnk Player (Years) TDs Gms 1 David Johnson (2015-16) 28 28 2 Ottis Anderson (1979-80) 19 32 3t Larry Fitzgerald (2004-05) 18 32 3t Tim Hightower (2008-09) 18 32 3t Ollie Matson (1952-53) 18 22



According to the Elias Sports Bureau, only 10 players in NFL history had more TDs in their first 28 career games than Johnson (28). Of those 10 players, five are inducted in the Hall of Fame.

00	<u>5077 (2077</u> 01 thiose 20 players) have are included in the					
<u>Rnk</u>	History – Touchdowns in 1st 28 Player (Years)	<u>TDs</u>				
1	Gale Sayers (1965-66)*	34				
2t	Edgerriń James (1999-00)	31				
2t	Curtis Martin (1995-96)*	31				
2t	Steve Van Buren (1944-46)*	31				
5t	Billy Sims (1980-81)	30				
5t	Earl Campbell (1978-79)*	30				
5t	Jim Brown (1957-59)* ´	30				
5t	Bill Groman (1960-62)	30				
9t	Clinton Portis (2002-03)	29				
9t	Cookie Gilchrist (1962-63)	29				
11t	David Johnson (2015-16)	28				
11t	Marcus Allen (1982-84)*	28				
11t	Lance Alworth (1962-64)*	28				
44						

Johnson's 28 TDs dating back to last season are the most in the NFL.

NFL Leaders – Total TDs (2015-16)

\*Hall of Fame inductee

Player (Team)	TĎs	s (Type)			
David Johnson (AZ)	28	(19 rushing, 8 receiving, 1 KOR)			
Devonta Freeman (Atl)	23	(18 rushing, 5 receiving)			
Antonio Brown (Pit)	22	(21 rushing, 1 PR)			
Odell Beckham, Jr. (NYG)	21	(21 receiving)			
LeGarrette Blount (NE)	20	(19 rushing, 1 receiving)			
Allen Robinson (Jax)	20	(20 receiving)			
	Player (Team) David Johnson (AZ) Devonta Freeman (Atl) Antonio Brown (Pit) Odell Beckham, Jr. (NYG) LeGarrette Blount (NE)	Player (Team) David Johnson (AZ) Devonta Freeman (Atl) Antonio Brown (Pit) Odell Beckham, Jr. (NYG) LeGarrette Blount (NE)			

Last week's game was Johnson's ninth career multi-TD performance. That is the most in the NFL dating back to last season. <u>Johnson's six multi-TD performances in 2016 are the most in a single season in franchise history.</u> Mal Kutner had five such games in 1948.

BACK-TO-BACK SEASONS WITH 13+

Johnson is one of just 10 players in league history to post 13+ TDs in each of his first two NFL seasons.

NFL History - Players w/ 13+ TDs in Each of 1st 2 NFL Seasons

<u>Player (Team)</u>	i Ds (Year)
David Johnson (Arizona)	13 (2015), 15 (2016)
Clinton Portis (Denver)	17 (2002), 14 (2003)
Edgerrin James (Indianapolis)	17 (1999), 18 (2000)
Curtis Martin (New England)+	15 (1995), 17 (1996)
Barry Sanders (Detroit)+	14 (1989), 16 (1990)
Eric Dickerson (L.A. Rams)+	20 (1983), 14 (1984)
Billy Sims (Detroit)	16 (1980), 15 (1981)
Earl Campbell (Houston)+	13 (1978), 19 (1979)
Bob Hayes (Dallas)+	13 (1965), 13 (1966)
Cookie Gilchrist (Buffalo)	15 (1962), 14 (1963)
+Hall of Fame Enshrinee	. ,, ,

### APPROACHING THE TD RECORD

David Johnson's 15 TDs in 2016 are tied with Sonny Randle (15 in 1960) and Mal Kutner (15 in 1948) for the most in franchise history through the first 12 games of a season. It's also tied for the second-highest single-season total in team history. Johnson is the first Cards player to score 15+ TDs in a season since John David Crow (17) in 1962.

Franchise Record - Touchdowns (Season)

KIIK	<u>Player (Year)</u>	IUS	s (Type)
1	John David Crow (1962)	17	(14 rushing; 3 receiving)
2t	David Johnson (2016)	15	(11 rushing, 4 receiving)
2t	Sonny Randle (1960)	15	(15 receiving)
2t	Mal Kutner (1948)	15	(14 receiving, 1 rushing)
5	Roy Green (1983)	14	(14 receiving)

His 11 rushing TDs are tied for the third-most in team history in a single season.

Franchise Record – Rushing TDs (Season)
Rnk Player (Year) TDs
1 John David Crow (1962) 14
2 Ernie Nevers (1929) 12

 3t
 David Johnson (2016)
 11

 3t
 MacArthur Lane (1970)
 11

 5t
 4 Players tied
 10

### 1,005 AND COUNTING

After rushing for 84 yards against Washington last week, RB **David Johnson** now has 1,005 rushing yards for the season. His 1,005 rushing yards represent the third-best total in the NFL in 2016.

### NFL Leaders - Rushing Yards (2016)

Rnk	Player (Team)	<u>Yards</u>
1	Ezekiel Elliott (Dal)	1,285
2	DeMarco Murray (Ten)	1,043
3	David Johnson (AZ)	1,005
4	Melvin Gordon (SD)	992
5	LeGarrette Blount (NE)	957

Johnson's 11 rushing TDs are tied for third-most in the NFL.

### NFL Leaders - Rushing TDs (2016)

<u>Rnk</u>	Player (Team)	•	TDs
1	LeGarrette Blount (NE)		13
2	Ezekiel Elliott (Dal)		12
3t	David Johnson (AZ)		11
3t	Latavius Murray (Oak)		11
5	Melvin Gordon (SD)		11

### **CLIMBING THE CARDINALS SINGLE-SEASON RUSHING LIST**

Johnson became the 10th player in franchise history to rush for 1,000+ yards in a season and the first since Beanie Wells (1,047) in 2011. It marks the 15th 1,000-yard season by a Cardinals player.

## Franchise History – 1,000-Yard Rushing Seasons

Franc	hise History – 1,000-Yard Ru	ishing Sea
<u>Rnk</u>	Player (Year)	<u>Yards</u>
1	Ottis Anderson (1979)	1,605
2	Ottis Anderson (1981)	1,376
3	Ottis Anderson (1980)	1,352
4	Ottis Anderson (1983)	1,270
5	Edgerrin James (2007)	1,222
6	Ottis Anderson (1984)	1,174
7	Edgerrin James (2006)	1,159
8	Jim Otis (1975)	1,076
9	John David Crow (1960)	1,071
10	Garrison Hearst (1995)	1,070
11	Beanie Wells (2011)	1,047
12	Adrian Murrell (1998)	1,042
13	Ronald Moore (1993)	1,018
14	Stump Mitchell (1985)	1,006
15	David Johnson (2016)	1,005



Johnson joins Ottis Anderson (1,217 in 1979; 1,040 in 1981) and John David Crow (1,071 in 1960) as the only players in team history to rush for 1,000+ yards in the first 12 games of a season.

### Franchise Record - Rushing Yds Thru 12 Games

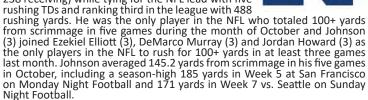
Rnk	Player (Year)	<u>Yards</u>
1	Ottis Anderson (1979)	1,217
2	John David Crow (1960)	1,071
3	Ottis Anderson (1981)	1,040
4	David Johnson (2016)	1,005
5	Ottis Anderson (1980)	955

With 1,005 yards through 12 games, Johnson is currently on pace to rush for 1,340 yards in 2016. Should he reach that total, it would represent the fourth-highest single-season total in franchise history.

### PLAYER OF THE MONTH

RB **David Johnson** was named the "NFC Offensive Player of the Month" for his performance in October, becoming just the third player in franchise history to be named "Offensive Player of the Month" and the first RB to do so.

Johnson finished the month of October with an NFL-high 726 yards from scrimmage (488 rushing, 238 receiving) while tying for the NFL lead with five rushing TDs and ranking third in the league with 488



Besides Johnson, the Cardinals have had a Player of the Month eight other times since the award began in 1986: Lomax (October, 1988), Esiason (November, 1996), S Kwamie Lassiter (November, 2001), K Neil Rackers (October and December, 2005), PR Patrick Peterson (November, 2011), ST Justin Bethel (December, 2014) and S Tyrann Mathieu (November, 2015).

Last season Johnson was selected as the NFL's "Rookie of the Month" for December/January. He was also named "NFC Offensive Player of the Week" for his performance in Week 5 at San Francisco.

### DOUBLE-THREAT IN THE BACKFIELD

In addition to his rushing totals, RB **David Johnson** has 64 receptions for 704 yards and four TDs through the air in 2016. Johnson's 704 receiving yards rank as the third-highest single-season total in franchise history for a RB.

### Franchise Record - Receiving Yards By RB (Season)

<u>Knk</u>	<u>Player (Year)</u>	<u>Yards</u>
1	Larry Centers (1995)	962
2	Larry Centers (1996)	766
3	David Johnson (2016)	704
4	Larry Centers (1994)	647
5t	Ottiś Anderson (1984)	611
5t	Ollie Matson (1954)	611

Johnson's 64 receptions are the eighth-best in team history for a RB.

### Franchise Record – Receptions By RB (Season)

<u>knk</u>	<u>Player (Year)</u>	кесерп
1	Larry Centers (1995)	101
2	Larry Centers (1996)	99
<u>2</u> 3	Larry Centers (1994)	77
	Michael Pittman (2000)	73
1 5 5	Ottis Anderson (1984)	70
5	Larry Centers (1998)	69
7	Larry Centers (1993)	66
3	Davíd Johnson (2016)	64
9	Tim Hightower (2009)	63
10	Earl Ferrell (1986)	56

NFL'S LEADING RECEIVER OUT OF THE BACKFIELD Johnson leads all NFL RBs with 64 receptions in 2016.

### NFL Leaders – Receptions By RB (2016)

Rnk	Player (Team)	<u>Rec</u>
1	David Johnson (AZ)	64
2	Le'Veon Bell (Pit)	63
3	Theo Riddick`(Dét)	53
4	James White (NE)	47
5t	Duke Johnson, Jr. (Cle)	45
5t	DeMarco Murray (Ten)	45
5t	Darren Sproles (Phi)	45

Johnson's 704 receiving yards easily represent the highest total in the NFL by a RB. He has 203 more yards than Le'Veon Bell, who ranks second with 501.

### NFL Leaders - Receiving Yards By RB (2016)

<u>'layer ( leam)</u>	Yas
David Johnson (AZ)	704
e'Veon Bell (Pit)	501
	419
Ouke Johnson, Jr. (Čle)	410
pencer Ware (KC)	395
	David Johnson (AZ) e'Veon Bell (Pit) Melvin Gordon (SD) Duke Johnson, Jr. (Cle)

Johnson is tied for second among NFL RBs with four receiving TDs in 2016.

### NFL Leaders - Receiving TDs By RB (2016)

<u>Rnk</u>	Player (Team)	T
1	Theo Riddick (Det)	5
2t	David Johnson (AZ)	4
2t	Mark Ingram (NO)	4
2t	James White (NE)	4
5t	Frank Gore (Ind)	4
5t	DeMarco Murráy (Ten)	4

### 100 + 3 = FRANCHISE RECORD

RB **David Johnson** rushed for 111 yards and three TDs against the Jets in Week 6. It was the second time in nine starts (Week 15 @ Philly in '15) that he rushed for 100+ yards and three TDs in a game.

Johnson is the only player in Cardinals history to post 100+ rushing yards and three or more rushing TDs in a game multiple times in their career.

Dating back to 2015, there have been just seven players who have rushed for 100+ yards and 3+ TDs in a game. Johnson is the only player in the NFL to do so more than once.



### Players w/ 100+ Rush Yds & 3 Rushing TDs (2015-16)

<u>Player (Team)</u>	Yas/IDs	Opponent
Robert Kelly (Was)	137/3	11/20/16 vs. Green Bay
Jordan Howard (Chi)	117/3	12/4/16 vs. San Francisco
Latavius Murray (Oak)	113/3	11/6/16 vs. Denver
David Johnson (AZ)	111/3	10/17/16 vs. NY Jets
LeSean McCoy (Buf)	140/3	10/16/16 vs. San Francisco
Matt Forte (NÝJ)	100/3	9/15/16 @ Buffalo
David Johnson (AZ)	187/3	12/20/15 @ Philadelphia
Devonta Freeman (Atl)	141/3	9/27/15 @ Dallas ·

### First Since Peterson

In addition to being the only player in Cardinals history to have multiple games with 100+ yards rushing yards and three TD runs, Johnson is the first NFL player with two such games within his first two seasons since Adrian Peterson, who had two such games in his rookie season in 2007.

### 23 HOME WINS SINCE 2013

Playing in front of the 113th consecutive sellout crowd at University of Phoenix Stadium, the Cardinals defeated the Washington Redskins 31-23 last week. With the win, Arizona earned its 23rd home win under head coach Bruce Arians. Arizona's 23 home wins since 2013 represent the fourth-best total in the NFL during that span.

NFL Leaders - Home Wins (2013-16)
Rnk Team Wins

 Rnk
 Team
 Wi

 1
 New England
 26

 2t
 Denver
 25

 2t
 Seattle
 25

 4
 Arizona
 23

 5t
 Carolina
 22

 5t
 Cincinnati
 22



With the victory over the Redskins, the Cardinals improved to 4-2-1 at home in 2016. *In doing so, they secured their fourth consecutive season with a winning record at home (all under Arians) – and seventh in 11 years at University of Phoenix Stadium.* Arizona has now posted four or more wins at home in 10 straight seasons.

### **NOISY IN THE NEST**

The sellout crowd in attendance at University of Phoenix Stadium made its presence felt last week, as Washington was called for four false start penalties in the first half. Dating back to the inaugural year at the stadium in 2006, Cardinals opponents have now accumulated 146 accepted false start penalties in the regular season. That is the most for any home team in the NFL during that span.

### NFL Leaders - Opponent False Start Penalties (2006-Present)

<u>FS</u>	Home Team	<u>Stadium</u>
146	Cardinals	University of Phoenix Stadium
129	Vikings	U.S. Bank Stadium/Metrodome
129	Seahawks	CenturyLink Field
124	Texans	NRG Stadium
124	Lions	Ford Field

Below is a look at the organization's success at University of Phoenix Stadium compared to 18 seasons at Sun Devil Stadium.

Overall Comparison Statistic	10+ seasons at UoP Stadium	SD Stadium
Sellouts	113	12
Regular Season Record	89-82-1 56-30-1	100-188 64-80
Regular Season Home Record Postseason Record	50-50-1 5-4	1-1
Postseason Home Record	4-0	0-0
Overall Record	94-86-1	101-189
Avg. Wins Per Season (2006-15)	8.4	5.5
Seasons with Winning Record	5	1
Seasons with 9+ Wins	5	1
Seasons with 11+ Wins	3	0
Best Regular Season Record	13-3	9-7
Postseason Berths Division Titles	4 3	1
Conference Championship Games	2	0
Super Bowl Appearances	1	0

### CARDS HIT WITH INJURIES

Arizona has had 25 different players combine to miss 103 games due to injury so far this season. The Cardinals have had 11 players land on injured reserve.

### Players Lost To Injury in 2016

<u>Player</u>	Injury	<b>Gms</b>
CB Mike Jenkins	Knee (IR)	12
LB Alani Fua	Knee (IR)	9
TE Troy Niklas	Wrist (IR)	9 8 8 7 7 6 5
RB Chris Johnson	Groin (IR)	8
G Evan Mathis	Foot/Ankle (IR)	8
S Tyvon Branch	Knee (IR - Return)	7
DT Ed Stinson	Toe/Hip	7
P Drew Butler	Ankle	6
WR Jaron Brown	Knee (IR)	
LB Gabe Martin	Knee (IR)	4
TE Ifeanyi Momah	Wrist (IR)	4
T Jared Veldheer	Triceps (IR)	4 3 3 2 2 1
S Tyrann Mathieu	Shoulder	3
LB Kareem Martin	Knee	3
DT Frostee Rucker	Knee	3
TE Darren Fells	Knee	2
CB Tharold Simon	Ankle	2
WR John Brown	Hamstring	1
G Mike Iupati	Ankle	1
DT Josh Mauro	Chest	1
WR J.J. Nelson	Shoulder	1
LB Alex Okafor	Calf	1
QB Carson Palmer	Concussion	1
DT Corey Peters	Foot	1
RB Stepfan Taylor	Knee	1
Total		103

### 62 Have Played In 2016

In 2015, the Cardinals had 56 different players appear in at least one game.

Arizona has already had 62 players appear in at least one game so far this season.

### NFL'S #2 RANKED DEFENSE

Cardinals opponents are averaging 297.3 net yards per game this season, giving Arizona the NFL's #2 ranked defense in 2016. <u>Arizona and Baltimore are the only teams in the NFL allowing fewer than 300 yards per game.</u>

### NFL Leaders - Yards Allowed/Game

Rnk	Team	Y/G
1	Baltimore	296.1
2	Arizona	297.3
3	Minnesota	303.4
4	Jacksonville	311.3
5	Denver	315.5

### WHERE THEY RANK ON DEFENSE IN 2016

Below is a look at where Arizona's defense ranks in a number of categories this season.

Defense		
Statistic	Cards	Rank
Yards Allowed/Game	297.3	2 <sup>nd</sup>
Yards Allowed/Play	4.79	2 <sup>nd</sup>
Passing TDs Allowed	10	t-1st
Pass Yds Allowed/Game	199.3	3 <sup>rd</sup>
Pass Yds Allowed/Play	5.97	$3^{rd}$
1st Downs Allowed/Game	17.7	$3^{rd}$
Yardage Differential/Game	+71.8	$1^{st}$
Sacks	31	t-4 <sup>th</sup>
Sacks/Pass Attempt	7.73%	3 <sup>rd</sup>
Takeaways '	20	8 <sup>th</sup>
Interceptions	11	t-8 <sup>th</sup>

### NO FLY ZONE

Despite facing two of the NFL's top-ranked passing attacks over the last two weeks, <u>Arizona's defense is allowing an average passer rating of 76.6 in 2016. That is the third-lowest total in the NFL this season.</u>

### NFL Leaders - Opposing QB Passer Rating (2016)

Rnk	<u>Team</u>	Rating
1	Denver	68.6
2	Minnesota	75.7
3	Arizona	76.6
4	NY Giants	78.6
5	Seattle	79.9

The Cardinals (11 INTs and 10 TDs allowed) and Broncos (12 INTs and 10 TDs allowed) are the only teams in the NFL this season that have more INTs than TD passes allowed.

Arizona's defense is allowing an average of just 199.3 passing yards per game this season, the third-lowest total in the NFL. <u>Arizona has allowed just 10 passing TDs this season, tied for the fewest in the NFL in 2016.</u>

201C NELL codore - Poss Vdo Alburd - 201C NELL codore - Fourset TD Posset

2016 NFL Leaders – Pass Yds Allwd			2016 NFL Leaders - Fewest 1D Pass Allwd		
<u>Rnk</u>	<u>Team</u>	Yds/G	<u>Rnk</u>	<u>Team</u>	<u>TDs</u>
1	Denver	192.7	1t	Arizona	10
2	Jacksonville	195.8	1t	Denver	10
3	Arizona	199.3	3	Seattle	11
4	Minnesota	199.9	4	NY Giants	12
5	Houston	208.4	5	Buf/Min/Pit	14

### **SCORING ON DEFENSE**

Dating back to the beginning of the 2013 season - the Cardinals first under head coach **Bruce Arians** - Arizona's 16 defensive TDs are the second-most in NFL behind only Kansas City (19).

 NFL Team Leaders - Defensive TDs (2013-16)

 Rnk
 Team
 Touchdowns (Type)

 1
 Kansas City
 19 (14 INT, 5 Fumble)

 2
 Arizona
 16 (12 INT, 4 Fumble)

 3
 Denver
 14 (10 INT, 4 Fumble)

 4
 Carolina
 13 (11 INT, 2 Fumble)

 5
 Los Angeles
 12 (6 INT, 6 Fumble)

In that same span, the Cardinals have 12 INT return TDs, the second-most in the NFL behind KC (14).

### TURNOVER-FREE FOOTBALL

The Cardinals recorded two takeaways and did not commit a turnover last week against the Redskins. With the win, Arizona improved to 4-1 this season (and 25-2 under Bruce Arians) when winning the turnover battle.

Arizona also improved to 17-2-1 in the 20 games it has gone without a turnover under Arians.

### BY THE NUMBERS

Sellouts at University of Phoenix Stadium (including preseason and postseason). The Cardinals have sold out every game played at the stadium since it opened in 2006.

False starts for opposing teams at University of Phoenix Stadium (2006-16). That is the most in the NFL during that span. Washington was called for four false starts in the first half last week.

Home wins for the Cardinals dating back to 2013. Only New England (26), Denver (25) and Seattle (25) have more home wins during that span.

Wins for head coach Bruce Arians during his tenure in Arizona. That ties Jim Hanifan for third on the franchise all-time wins list.

Cardinals record, dating back to 2013, when they win the turnover battle.

Passing TDs allowed by the Arizona defense in 2016, tied with Denver for the fewest in the NFL. Arizona's defense has registered 11 INTs on the year, making the Cardinals and Broncos the only teams in the NFL with more INTs than TD passes allowed.

### 76.6

Passer rating for Cardinals opponents this season. Only Denver (68.6) and Minnesota (75.7) have forced opposing QBs into a lower rating in 2016.

### 28

TDs for RB David Johnson in 28 career games. Johnson's 28 TDs are already nine more than any other Cardinals player in history through their first two seasons.

TDs for David Johnson in 2016. He is the first player since John David Crow (17 in 1962) to score 15 or more TDs in a season.

Consecutive games in which David Johnson has posted at least 100 yards from scrimmage. With one more, he will tie Edgerrin James (13 in 2005) for the NFL record for consecutive games with 100+ scrimmage yards to open a season.

Multi-TD games for Johnson, the most in the NFL dating back to last season. Despite playing less than two full seasons, the only players in Cardinals history with more career multi-TD performances than Johnson are Larry Fitzgerald (18), Sonny Randle (12) and Roy Green (11).

### 1,106

Career receptions for WR Larry Fitzgerald. After catching 10 passes against the Redskins last week, Fitzgerald passed Hall of Fame WRs Cris Carter (1,101) and Marvin Harrison (1,102) for third place on the NFL's all-time receptions list.

Receptions for WR Larry Fitzgerald this season. He is tied with Pittsburgh's Antonio Brown for the NFL receptions lead in 2016.

Career sacks for DT Calais Campbell. That represents the third-highest total in franchise history. Campbell needs one sack to tie Simeon Rice for second on the franchise all-time list.

Combined games missed due to injury by 25 different Arizona players this season.

Games in which QB Carson Palmer has thrown for 300+ yards and 3+ TDs. That is the most such games for any player in franchise history.

### .683

Palmer's winning percentage as the Cardinals starting QB (33-15-1). Dating back to 2013, only Tom Brady (.768) and Russell Wilson (.725) have a better winning percentage among starting QBs.

Career INTs for CB Patrick Peterson. In franchise history, only 10 players have more INTs than Peterson, who sealed last week's victory with his third INT of the season.

TD receptions for WR J.J. Nelson in his last five games. Nelson has more TD receptions in his last five games (3) than he had in his first 17 career games (2).

### WHAT TO LOOK FOR...

### WITH A WIN THIS WEEK...

- Arizona would have four consecutive wins against the Dolphins dating back to 2004.
- The Cardinals would have 40 regular season wins under head coach Bruce Arians, putting him alone in third place on the franchise all-time
- The Cardinals would improve to 12-4 against teams from the AFC under Arians. Arizona would also improve to 29-10 against non-division opponents in that span.

### MILESTONES WITHIN REACH

- WR Larry Fitzgerald

  Fitzgerald will appear in his 199th career game on Sunday, tying Jim Hart for the second-most games played in team history behind only K Jim Bak-
- With a reception, Fitzgerald would extend his consecutive games with a catch streak to 192 straight.
- With 100 receiving yards, Fitzgerald would pass WR Reggie Wayne (14,345) for ninth place on the NFL's all-time receiving yardage list.
- With 12 receptions, Fitzgerald would reach 100 receptions for the season. He would become one of just seven players in NFL history with at least four seasons with 100+ receptions.

### **RB David Johnson**

- With 100+ scrimmage yards, Johnson would extend his franchise record to 13 consecutive games with 100+ scrimmage yards. That would tie Edgerrin James (2005 with Indy) for the longest such streak in NFL history to begin a season.
- With two TDs, Johnson would tie the franchise record for TDs in a season. Crow (17 TDs in 1962) holds the current mark.
- With a rushing TD, Johnson would join John David Crow (14 in 1962) and Ernie Nevers (1929) as the only players in franchise history with at least 12 rushing TDs in a season.
- With a receiving TD, Johnson would become the first Cardinals players since Larry Fitzgerald (2007) with a TD reception in five consecutive games. The franchise record is six straight (Anquan Boldin, 2008).

### **QB Carson Palmer**

- With 300 passing yards, Palmer would have 22 career 300-yard passing performances as a member of the Cardinals, tying Kurt Warner for the most in franchise history.
- With two TD passes Palmer would have 20 TD passes on the year. He would join Kurt Warner (3) and Neil Lomax (3) as the only players in franchise history with 3,000+ passing yards and 20+ TDs in three seperate seasons.

### **DT Calais Campbell**

With a sack, Campbell would have 53.5 sacks for his career. That would tie Simeon Rice for the second-most in franchise history.

### NFL SCHEDULE - WEEK 14

Below is a look at this week's NFL schedule. All times Arizona.

### Thursday, December 8

Oakland Raiders at Kansas City Chiefs - 6:25 PM (NBC-NFLN)

Sunday, December 11 Arizona Cardinals at Miami Dolphins - 11:00 AM (FOX) Pittsburgh Steelers at Buffalo Bills - 11:00 AM (CBS) Denver Broncos at Tennessee Titans - 11:00 AM (CBS Washington Redskins at Philadelphia Eagles - 11:00 AM (FOX) Minnesota Vikings at Jacksonville Jaguars - 11:00 AM (FOX) Houston Texans at Indianapolis Colts - 11:00 AM (CBS) San Diego Chargers at Carolina Panthers - 11:00 AM (FOX) Cincinnati Bengals at Cleveland Browns - 11:00 AM (CBS) Chicago Bears at Detroit Lions - 11:00 AM (CBS) New York Jets at San Francisco 49ers - 2:05 PM (CBS)

New Orleans Saints at Tampa Bay Buccaneers - 2:25 PM (FOX)
Atlanta Falcons at Los Angeles Rams - 2:25 PM (FOX)
Seattle Seahawks at Green Bay Packers - 2:25 PM (FOX) Dallas Cowboys at New York Giants - 6:30 PM (NBC)

### Monday, December 12

Baltimore Ravens at New England Patriots - 6:30 PM (ESPN)

### CARDINALS PRONUNCIATIONS

Evan Boehm \$LB Deone Bucannon DT Calais Campbell K Chandler Catanzaro LB Zaviar Gooden G Mike Iupati S Tyranh Mathieu DT Josh Mauro DT Robert Nkemdiche LB Alex Okafor CB Tharold Simon RB Stepfan Taylor TE Hakeem Valles NT Xavier Williams

BAME (like Name) day-OWN kuh-LAY-us cat-un-ZAIR-oh ZAY-vee-er yoo-PAH-tee TY-run (like Byron) / Matthew MORE-oh kim-DEE-chee OH-kuh-for THAIR-uld stuh-FONN ex-ZAVE-ver

### A DECADE OF DISTINCTION

The Cardinals have been in the Bidwill family since Pro Football Hall of Famer Charles Bidwill purchased the team in 1933. Charles' son Bill handled day-to-day operations for decades before passing the torch to his son, Michael, who is now in his 10th season as team President.

Since Michael Bidwill took over as President in 2007, the Cards have gone .500 or better in seven of nine seasons (just twice in previous 20 years) and posted four double-digit win seasons (none in previous 20).



The 2015 season was a banner year for the organization as the team won the NFC West, set a franchise record for wins in the regular season (13) and earned the first postseason bye in team history.

Of the Cardinals seven all-time postseason wins, five have come during Bidwill's nine years as team President. Arizona has played in nine postseason contests since Bidwill took over in 2007. The Cardinals played just seven total playoff games in their entire history prior to his tenure.

Michael spearheaded the effort that led to the creation of University of Phoenix Stadium, which preceded that aforementioned run of on-field success. The Cardinals have sold out all 113 games played (preseason and post-season included) and the stadium since it opened in 2006; in 18 years at Sun Devil Stadium, just 12 games were sold out in time to be televised locally.

The Cardinals success under Bidwill has greatly elevated the team's popularity both locally and nationally. That fact is best measured in the record-setting ratings for Cardinals game broadcasts. Locally, the team established a host of franchise record for the TV broadcasts in both 2015 and 2014. Nationally, the team's exposure is at an all-time high. Having never appeared in more than three primetimes games in a single season, the Cardinals played an unprecedented five primetime games during the 2015 regular season and posted a perfect 5-0 record those matchups.

Michael was also the driving force behind the critically-acclaimed series "All Or Nothing" that debuted on Amazon Video in July of this year.

Michael was pivotal not only in helping Arizona land Super Bowl XLIX - the second in eight seasons at University of Phoenix Stadium – but he also secured the 2015 Pro Bowl. Played a week apart, the game delivered a record economic impact of \$720 million to the region.

Below is a look at the organization's success in the nine seasons since Michael Bidwill was named team President.

### Cardinals Under Michael Bidwill (2007-Present)

Statistic	Totals
Regular Season Record	84-71-1
Postseason Record	5-4
Overall Record	89-75-1
Regular Season Win Pct.	.542
Win Pct. – NFL Rank	12th
Avg. Wins Per Season (2007-15)	8.8
Regular Season Home Record	53-25-1
Postseason Home Record	4-0
Overall Home Record (RS+post)	57-25-1
Regular Season Home Win Pct.	.677
Home Win Pct. – NFL Rank	7th
Season with .500 Record or Better	7
Seasons with 9+ Wins	5
Seasons with 10+ Wins	4
Best Regular Season Record	13-3
Postseason Berths	4
Division Titles	3
Conference Championship Games	2
Super Bowl Appearances	1
Pro Bowl Selections (Avg/Year)	36 (4)
Primetime Games	23

### KEIM LAYS THE FOUNDATION

The Cardinals are coming off three consecutive 10+ win seasons in **Steve Keim**'s first three years as GM. As soon as he was elevated to the position in January of 2013, Keim began re-shaping the roster.

The overhaul during his first three years was dramatic – and resulted in a 34-14 record in that span. During his first 36 months as GM, Keim made 592 roster moves, including 182 moves in 2015 as the Cards established a franchise record for wins (13).



He was named Pro Football Talk's Executive of the Year in

both 2013 and 2014, and added Sporting News Executive of the Year in 2014.

The 2015 campaign was one of the most successful seasons in franchise history. In addition to establishing a record for wins, the team also set franchise marks for total offense, points scored and total TDs. Arizona had the NFL's #1 ranked offense last season, and the Cardinals finished with a defense that ranked in the top five as well. The roster that has accomplished those feats was built from the ground up by Keim and his staff.

- Of the 53 players on the Cardinals current roster, 35 appeared in at least one game for Arizona last season.
- Of the 37 players who started at least one game for Arizona last season, 27 are on the current roster.
- Of the 53 players on the Cardinals current roster, 48 were acquired by Keim during his time as GM.
- As of this week, the Cardinals have made a total of **204** roster moves dating back to January of this year.

### PUTTING TOGETHER A PRO BOWL ROSTER

All seven Arizona players selected to the Pro Bowl in 2015 - special teamer Justin Bethel, DT Calais Campbell, WR Larry Fitzgerald, G Mike Iupati, S Tyrann Mathieu, QB Carson Palmer and CB Patrick Peterson - are back this season.

In the offseason, the Cardinals acquired 2015 Pro Bowl LB **Chandler Jones** in a trade with the Patriots. The team also signed G **Evan Mathis** (2013 and 2014 Pro Bowler) in free agency.

Arizona has nine players on its roster who have been selected to the Pro Bowl, including eight who were chosen in 2015.

### **Cardinals Pro Bowlers**

Player (Pos)	<b>PBs</b>	(Years)
Larry Fitzgerald (WR)	9	2005, 2007-13, '15
Patrick Peterson (CB)	5	2011-15
Mike Iupati (G)	4	2012-15
Carson Palmer (QB)	3	2005-06, '15
Justin Bethel (ST)	3	2013-15
Calais Campbell (DE/DT)	2	2014-15
Jermaine Gresham (TE)	2	2011-12
Tyrann Mathieu (S)	1	2015
Chandler Jones (LB)	1	2015

During each of his first three offseasons as GM, Keim signed a free agent who went on to make the Pro Bowl that season (Mike Iupati-2015, Antonio Cromartie-2014, John Abraham-2013). The Cardinals were the only team in the NFL to accomplish such a feat.

### Long History with the Organization

Keim was promoted to General Manager on January 8, 2013 after 14 seasons in the Cardinals organization.

The 43-year old originally joined Arizona in May, 1999 as a college scout in the east. He was promoted to Director of College Scouting in 2006, Director of Player Personnel in 2008, and then was promoted to Vice President, Player Personnel in May, 2012.

### **NINE DAYS - TWO GREAT HIRES**

In a nine-day span in January of 2013, Cardinals President **Michael Bidwill** hired GM **Steve Keim** (Jan. 8) and head coach **Bruce Arians** (Jan. 17). In the resulting three seasons, the Cardinals won more games (34) than any other three-year span in franchise history.

In January of 2013 there were eight head coach openings. None were hired later than Arians and four of the eight no longer hold those jobs. Keim was one of seven GMs hired in January of 2013. On the seven, only he and Carolina's Dave Gettleman had their teams in the postseason in both 2014 and 2015.

Head Coaches Hired in .	January 2013	Team Record Since '13
Head Coaches Hired in. Andy Reid, KC Doug Marrone, Buf* Rob Chudzinski, Cle* Mike McCoy, SD Marc Trestman, Chi* Chip Kelly, Phi* Gus Bradley, Jax	January 2013 January 4 January 6 January 10 January 15 January 16 January 16 January 17	Team Record Since '13 40-20 (.667) 29-31 (.483) 14-46 (.233) 27-33 (.450) 22-38 (.367) 32-28 (.533) 14-46 (.233)
Bruce Arians, AZ  * No longer with team	January 17	<b>39-20-1</b> (.658)

GMs Hired in January 2013		Team Record Since '13	
	Steve Keim, AZ	January 8	39-20-1 (.658)
	David Caldwell, Jax	Januarý 8	14-46 (.233)
	Tom Telesco, SD	Januarý 9	27-33 (.450)
	Dave Gettleman, Car	Januarý 9	38-21-1 (.642)
	John Dorsey, KC	Januarý 14	40-20 (.667) ´
	John Idzik, ŃYJ*	January 18	25-34 (.424)
	Mike Lombardi, Cle*	January 18	14-46 (.233)
	* No longer with team	/ ==	- ( /

### ARIANS WINS #39 IN ARIZONA

The victory over Washington last week was Bruce Arians' 39th win as head coach in Arizona. Arians is now tied with Jim Hanifan (39) for third place on the franchise all-time wins list.

In franchise history, only Ken Whisenhunt (49) and Don Coryell (42) have more wins than Arians among head coaches.

### Franchise History - Wins by Head Coach

<u>Rnk</u>	Coach (Years)	Wins
1	Ken Whisenhunt (2007-12)	49
2	Don Coryell (1973-77)	42
3t	Bruce Arians (2013-16)	39
3t	Jim Hanifan (1980-85)	39
5t	Charley Winner (1966-70)	35
5t	Jimmy Conzelman (1940-42, 46-48)	35



Arians is 19 games over .500 as the Cardinals head coach (39-20-1) in the regular season. Including his 9-3 record as an interim head coach with Indy in 2012, he is 25 games over .500 as an NFL head coach (48-23-1). Among active head coaches, only Bill Belichick (56) and Pete Carroll (52) have more wins than Arians (48) in his last 72 games.

### NFL Head Coaches In Their Last 72 Games

<u>W-L</u>	Coach (Team)
56-16	Bill Belichick (New England)
52-19-1	Pete Carroll (Seattle)
48-23-1	Bruce Arians (Arizona/Indianapolis)
47-24-1	Mike McCarthy (Green Bay)
45-27	John Fox (Chicago/Denver)
44-26-2	Marvin Lewis (Cincinnati)

Arizona has a 39-20-1 record during Arians' time as head coach. The Cardinals .658 win percentage during that span represents the fifth-best total in the NFL.

### NFL Leaders - Best Regular Season Record (2013-16)

<u>Team</u>	<u>W%</u>	W	Ī	Ι
New England	.767	46	14	0
Denver	.750	45	15	0
Seattle	.725	43	16	1
Kansas City	.667	40	20	0
Arizona	.658	39	20	1
	New England Denver Seattle Kansas City	New England .767 Denver .750 Seattle .725 Kansas City .667	New England         .767         46           Denver         .750         45           Seattle         .725         43           Kansas City         .667         40	New England     .767     46     14       Denver     .750     45     15       Seattle     .725     43     16       Kansas City     .667     40     20

Below is a breakdown of Arians' regular season record as a head coach:

### Arians as an NFL Head Coach

Team (Year)	W-L	Pct
Indianapolis (2012)	9-3	.750
Arizona (2013)	10-6	.625
Arizona (2014)	11-5	.688
Arizona (2015)	13-3	.813
Arizona (2016)	5-6-1	.458

### CARDS UNDER ARIANS

Below is a breakdown of the Cardinals regular season win-loss record during Bruce Arians' tenure at the helm:

Statistic Record At Home On the Road Primetime Games Indoors Outdoors On Natural Grass Vs. NFC Vs. AFC When Winning Turnover Battle When Scored First When Opp. Scores First Out-Rush Opponent Cardinals Have 100-Yard Rusher Scoring 20 Points or More Allowing 20 Points or Fewer Scoring 30 Points or More Led at Halftime Led After 3rd Quarter Won the Coin Toss Lost the Coin Toss September October November December	W-L 39-20-1 23-7-1 16-13 9-3-1 22-10-1 17-10 32-13-1 28-16-1 11-4 25-2 25-7-1 14-13 31-3-1 9-1-1 32-10 31-3-1 17-0 24-2-1 32-3-1 21-11 18-9-1 9-4 9-7-1 11-4 10-4
--	--

### THREE STRAIGHT WITH 10 WINS

In leading the Cardinals to a franchise record 13 wins in 2015, Bruce Arians became just the 10th head coach in NFL history to win 10+ games in each of his first three seasons as a head coach in the league. Of the 10, Arians is one of three to inherit a team that won fewer than six games the year before.

### Head Coaches With 10+ Wins in 1st 3 Seasons

ı	Coach	<b>Team</b>	<b>Previous Year</b>	Year 1	Year 2	Year 3
ı	<b>Bruce Arians</b>	AZ	5-11 (2012)	(10-6) 2013	(11-5) 2014	(13-3) 2015
ı	Blanton Collier	Clev	7-6-1 (1962)	(10-4) 1963	(10-3-1) 1964	(11-3) 1965
ı	Jim Harbaugh	SF	6-10 (2010)	(13-3) 2011	(11-4-1) 2012	(12-4) 2013
ı	Chuck Knox	L.A.	6-7-1 (1972)	(12-2) 1973	(10-4) 1974	(12-2) 1975
ı	Ted Marchibroda	Bal	2-12 (1974)	(10-4) 1975	(11-3) 1976	(10-4) 1977
ı	Red Miller	Den	9-5 (1976)	(12-2) 1977	(10-6) 1978	(10-6) 1979
ı	Chuck Pagano	Ind	2-14 (2011)	(11-5) 2012	(11-5) 2013	(11-5) 2014
ı	George Seifert	SF	10-6 (1988)	(14-2) 1989	(14-2) 1990	(10-6) 1991
ı	Allie Sherman	NYG	6-4-2 (1960)	(10-3-1) 1961	(12-2) 1962	(11-3) 1963
ı	Barry Switzer	Dal	12-4 (1993)	(12-4) 1994	(12-4) 1995	(10-6) 1996
ı						

### TWO-TIME COACH OF THE YEAR

Bruce Arians was named the Associated Press 2014 NFL Coach of the Year after leading the Cardinals to an 11-5 record and a berth in the postseason.

It marked the second time in three years Arians was awarded NFL Coach of the Year honors (Indianapolis, 2012). He became the first coach in NFL history to be named Coach of the Year multiple times in a three-year span with multiple teams.

Arians is one of 12 coaches in NFL history to win the award multiple times and the sixth to be honored with multiple teams. He is also one of just six coaches in NFL history to earn AP Coach of the Year honors twice in a three-year span.

### Multiple Coach of the Year Award Winners

COY	Coach (Teams and Years)
4	Don Shula (1972 Miami, 1968, 1967*, 1964 Baltimore)
3	Bill Belichick (2010, 2007, 2003 New England)
3	Chuck Knox (1984 Seattle, 1980 Buffalo, 1973 LA Rams)
2	Bruce Arians (2014 Arizona, 2012 Indianapolis)
2	Ron Rivera (2015, 2013 Carolina)
2	Dan Reeves (1998 Atlanta, 1993 NY Giants)
2	Bill Parcells (1994 New England, 1986 NY Giants)
2	Mike Ditka (1988, 1985 Chicago)
2	Joe Gibbs (1983, 1982 Washington)

George Allen (1971 Washington, 1967\* LA Rams) George Halas (1965, 1963 Chicago) Allie Sherman (1962, 1961 NY Giants) 2

\*1967 co-winners Shula and Allen

+Coaches in bold have won with multiple teams

In 2012, Arians was named NFL Coach of the Year after serving 12 games as the Colts interim head coach while Chuck Pagano was treated for leukemia. He led the Colts to a 9-3 record and a playoff berth while tying the NFL record for the most wins ever by an interim coach.

Arians and the Panthers Ron Rivera have combined to win the last four AP Coach of the Year awards.

### **Recent AP NFL Coach of the Year Winners**

Year	Coach (Team)
2015	Ron Rivera (Carolina)
2014	Bruce Arians (Arizona)
2013	Ron Rivera (Carolina)
2012	Bruce Arians (Indianapolis)
2011	Jim Harbaugh (San Francisco)
2010	Bill Belichick (New England)

### WINS BY DIVISION

The Cardinals have a 28-10 record against teams outside the division under Arians. That includes an 11-4 record against teams from the AFC.

### **Cardinals Divisional Records Under Arians**

Division	W-L	Division	W-L
NFC West	10-10-1	AFC West	3-1
NFC East	6-1	AFC East	1-2
NFC North	6-1	AFC North	3-1
NFC South	5-3	AFC South	4-0

This week the Cardinals square off against the Dolphins in Miami. The Dolphins are the only NFL team the Cardinals have yet to face during Arians' tenure as head coach.

### A STRONG 1ST IMPRESSION

Now in his fifth NFL season and fourth season with the Cardinals, James Bettcher is in his second year as the team's defensive coordinator. After he was promoted to the position in February of 2015, Bettcher led one of the league's highest-rated units.

Under their first-year coordinator the Cardinals defense was a major factor in the team's 13-3 record in 2015. Arizona finished the 2015 season with the NFL's fifth-ranked defense.



### NFL Leaders - Total Defense (2015)

Rnk	<u>Team</u>	Y/G
1	Denver	283.1
2	Seattle	291.8
3	Houston	310.2
4	NY Jets	318.6
5	Arizona	321.7

Below are some other highlights for Bettcher's first season in charge:

Cardinals 2015 Defensive Highlights

- Ranked 6th in run def. (91.3 ypg) and 7th in pass def. (230.4 ypg)
  Ranked 2nd in the NFL with 33 total takeaways
- Tied with KC for NFL lead with with 6 defensive TDs
- Tied for NFL lead with 4 INT return TDs
- Ranked 2nd in the NFL with 140 points off turnovers

### A QUICK ASCENT

Bettcher was elevated to defensive coordinator in just his fourth season as an NFL coach, having entered the league in 2012. After nine years in the college ranks, he was hired by the Colts to serve as special assistant to the head coach/outside linebackers coach. When Bruce Arians was hired as head coach in Arizona in 2013, he named Bettcher his linebackers coach, a position he held for two seasons before his promotion to defensive coordinator in 2015.

### HOF SEMI-FINALISTS ANNOUNCED

In early November, the 26 semifinalists for the Hall of Fame's Class of 2017 were announced. Four individuals with ties to the Cardinals were on the list, highlighted by Cardinals Ring of Honor member QB Kurt Warner, who was among the 10 finalsts for the HOF last year.

Warner spent five seasons (2005-09) in Arizona, starting 57 of 61 games while leading Arizona to its first-ever Super Bowl appear-ance in Super Bowl XLIII following the 2008 season. Warner led the Cardinals to back-to-back NFC West titles in 2008-09 while re-writing the franchise record books in the process.



A two-time NFL MVP and Super Bowl XXXIV MVP, Warner played 12 seasons in the NFL with the Rams (1998-2003), Giants (2004) and Cardinals 2005-2009). He is one of just three QBs in NFL history (Peyton Manning and Craig Morton) to take two different teams to the Super

A veteran of 11 NFL seasons, RB Edgerrin James played three seasons (2006-08) with Arizona where he twice topped 1,000 yards rushing (1,159 yards in 2006 and 1,222 yards in 2007). His 1,222 yards in '07 rank as the fifth-best single-season total in franchise history.

A four-time Pro Bowler, James ranks 11th in NFL history with 12,246 career rushing yards and he twice led the NFL in rushing yards in the regular season (1999-2000). He was the 1999 NFL AP Offensive Rookie of the Year and was named the the Pro Football Hall of Fame's 1st-Team All-2000s Team. James spent his first seven NFL seasons with Indianapolis, where he the team's first round (4th overall) selection in the 1999 NFL Draft. He rush for 1,000+ yards in seven of his 11 NFL seasons.

Also up for HOF consideration in 2017 are former coach Don Corvell and former G Alan Faneca. Corvell coached the Cardinals from 1973-77 and his 42 wins as head coach rank as the second-highest total in franchise history. Coryell led the Cards to three consecutive seasons (1974-76) with double-digit wins and won back-to-back division titles in 1974-75. Faneca was a nine-time Pro Bowl guard who spent 13 season in the NFL, including his final season (2010) in Arizona where he started all 16 games.

### FROM 32ND TO 1ST UNDER GOODY

When Harold Goodwin was named the Cardinals Offensive Coordinator in 2013, he was handed the reins of an offense that - in 2012 - finshed the year as the league's 32nd ranked unit. Things changed quickly under his watch.

In 2015 - his third at the helm of the offense - the Cardinals had the top ranked offense in the NFL for the first time in franchise history. The team also set team single-season records for points (489), TDs (59), TD passes (35), total net yards (6,533), first downs (373) and first downs passing (237).

### Cardinals 2015 Offensive Highlights

Outscored opponents 489-313 in 2015. That +176 point differential was the second-best total in franchise history (+184 in 1925)

• After finishing the 2014 season ranked 31st in the NFL in rushing, ranked 8th overall in 2015. Marked the first time since 1984 (9th overall) that the Cardinals finished a season ranked in the top 10 in the NFL in rushing.

• Scored at least 30 points in a franchise record nine games in 2015. Arizona's nine games with 30+ points were the most in the NFL.

• Averaged an NFL-high 6.28 yards per play (6,533 yards on 1,041 plays). The Cards easily led the NFL in average yards per pass play (7.84) last season.

The Cardinals gave up just 27 sacks on 562 pass attempts in 2015. Arizona's

27 sacks allowed tied for the fourth-fewest in the NFL last season.

### A Decade With Arians

The 2016 season is the 10th consecutive season Goodwin has worked under Bruce Arians. The two previously coached together with Pittsburgh (2007-11) and Indianapolis (2012). Goodwin served as an offensive assistant with the Steelers and was the Colts offensive line coach.

### **ALL 23 COACHES RETURN**

All 23 members of the Cardinals coaching staff in 2015 returned for the 2016 season.

### **Combined Coaching Experience**

<u>Coach</u>	NFL	<u>College</u>
Bruce Arians	23	18
Tom Moore	37	13
James Bettcher	4	9
Harold Goodwin	12	9
Amos Jones	9	21
Anthony Blevins	3	-
Brentson Buckner	3	-
Mike Chiurco	1	-
Rick Christophel	3	33
Darryl Drake	12	21
Larry Foote	1	-
Kevin Garver	3	6
Steve Heiden	3	1
Roger Kingdom	2	10
Levon Kirkland	1	2
Freddie Kitchens	10	7
Stump Mitchell	14	7
Buddy Morris	5	19
Tom Pratt	37	7
Nick Rapone	3	32
Kevin Ross	10	-
Bob Sanders	15	22
Larry Zierlein	11	21
Totals	222	258

### **COACHES BY DECADE OF BIRTH**

### 1930s

Tom Pratt, 1935 Tom Moore, 1938

### 1940s

Larry Zierlein, 1945

1950s Bruce Arians, 1952 Rick Christophel, 1952 Bob Sanders, 1953 Nick Rapone, 1956 Darryl Drake, 1956 Buddy Morris, 1957 Stump Mitchell, 1959 Amos Jones, 1959

### 1960s

Kevin Ross. 1962 Roger Kingdom, 1962 Mike Chiurco, 1968 Levon Kirkland, 1969

### 1970s

Brentson Buckner, 1971 Harold Goodwin, 1973 Freddie Kitchens, 1974 Anthony Blevins, 1976 Steve Heiden, 1976 James Bettcher, 1978

### 1980s

Larry Foote, 1980 Kevin Garver, 1987

### HONORING MRS. B

For the duration of the 2016 season, the Cardinals will have the initials "NJB" on stickers on their helmets in honor of Nancy Bidwill, the late wife of owner Bill Bidwill, who passed away in August.

Nancy and Bill married in September of 1960 in a wedding that was featured in the Chicago Tribune - and celebrated their 50th anniversary in 2010. They had five children and nine grand-



Nancy was a trustee at the Columbus School of Law at the Catholic University of America in Washington, D.C., where team President Michael Bidwill received his law degree.

### 33 WINS FOR PALMER IN AZ

QB Carson Palmer has 33 wins in 49 starts with the Cardinals. His 33 victories are fourth-most in franchise history among QBs.

# Franchise Record - Wins By Quarterback Rnk Player (Years) Wins 1 Jim Hart (1966-83) 87 2 Neil Lomax (1981-89) 47 3 Charley Johnson (1961-69) 36 4 Carson Palmer (2013-16) 33 5 Jake Plummer (1997-02) 30

Dating back to his first season with Arizona in 2013, Palmer has a 33-15-1 record as a starter. His .683 winning percentage is the third-best in the NFL among active QBs during that span (min. 40 starts).

QBs with Best Win % (2013 - Present)				
Rnk	Player (Team)	Win%	<del>Ŵ-L</del>	
1	Tom Brady (NE)	.768	43-13	
2	Russell Wilson (Sea)	.725	43-16-1	
3	Carson Palmer (AZ)	.683	33-15-1	
4	Alex Smith (KC) ` ´	.667	38-19	
5	Cam Newton (Car)	.652	36-19-1	

### PALMER PASSES FOR 300+

QB **Carson Palmer** threw for 300 yards against the Redskins last week. He now has 48 career 300-yard passing games, including 21 as a member of the Cardinals. Palmer's 21 300-yard performances are the second-highest total in team history – despite playing in just 49 games.

Franchise Record - Games w/ 300+ Passing Yards (Career) Gms Played 61 Player (Years) Kurt Warner (2005-09) <del>300+</del> 22 <u>Rnk</u> Carson Palmer (2013-16) Neil Lomax (1981-88) 21 49 19 108 4 Jim Hart (1966-83) 14 199 Charley Johnson (1961-69) 87

Dating back to last season - when he threw for 300+ yards in a franchise record nine games - Palmer has thrown for 300+ yards 14 times. Only Drew Brees (18) has more 300-yard games than Palmer during that span.

### HIGHLY RATED

Carson Palmer threw for 300 yards, three TDs and posted a passer rating of 105.3 in last week's victory over Washington. It marked Palmer's 23rd outing with a 100+ passer rating as a member of the Cardinals. The team is now 21-2 in those contests.

Last week's game was Palmer's 15th with a passer rating of 100.0 or higher dating back to last season. That is tied with Drew Brees and Kirk Cousins for the most such games in the NFL during that span.

### NFL Leaders - Games w/ 100+ Passer Rating (2015-16)

KNK	<u>Player (Team)</u>	Gar
1t	Carson Palmer (AZ)	15
1t	Drew Brees (NO)	15
1t	Kirk Cousins (Was)	15
4t	Matt Ryan (Atl)	14
4t	Andy Dalton (Ćin)	14

Last week's game against Washington also marked Palmer's eighth with 300+ passing yards and 3+TD passes as a member of the Cardinals. That is the most such games in franchise history, surpassing the previous mark of seven, held by Charley Johnson.

Only Drew Brees (11) and Ben Roethlisberger (9) have more games with 300+ passing yards and 3+ TDs passes than Palmer (7) dating back to last season.

### ANOTHER GAME-WINNER FOR CARSON

After the 49ers tied the game at 20 with under two minutes remaining in regulation in Week 10, QB Carson Palmer led a 12-play, 69-yard drive that resulted in the game-winning FG as time expired. It was Palmer's 30th career game-winning drive in the regular season and his 10th as a member of the Cardinals.


### Palmer's Game-Winning Drives with Arizona

Opponent	Score	FIIIai
11/13/16 vs. San Francisco	20-20	23-20
12/10/15 vs. Minnesota	20-20	23-20
11/29/15 @ San Francisco	13-13	19-13
11/22/15 vs. Cincinnati	31-31	34-31
11/15/15 @ Seattle	25-29	39-32
10/26/14 vs. Philadelphia	17-20	24-20
9/8/14 vs. San Diego '	6-17	18-17
12/22/13 @ Seattle	9-10	17-10
9/29/13 @ Tampa Bay	0-10	13-10
9/15/13 vs. Detroit	16-21	25-21

### PALMER PASSING ALL-TIME GREATS

With his 300-yard performance against Washington last week, QB **Carson Palmer** (43,267) passed Hall of Fame QB Dan Fouts (43,040) for 14th place on the NFL's all-time passing yardage list. Fouts became the third Hall of Fame QB Palmer has passed on the NFL's all-time passing yardage list this season (Johnny Unitas and Joe Montana).

NFL's All-Time Passing Yardage Leaders (Career)				
Rnk	Plaver	Yards	Yds to Pas	
<u>Rnk</u> 1	Peyton Manning	71,940	28,674	
2 3	Brett Favre#	71,838	28,572	
3	Drew Brees*	64,816	21,550	
	Dan Marino#	61,361	18,095	
4 5 6	Tom Brady*	60,498	17,232	
6	John Elway#	51,475	8,209	
7	Warren Moon#	49,325	6,059	
8	Eli Manning*	47,284	4,018	
9	Fran Tarkenton#	47,003	3,737	
10	Vinny Testaverde	46,233	3,042	
11	Ben Roethlisberger	* 46,029	2,763	
12	Philip Rivers*	44,800	1,534	
13	Drew Bledsoe	44,611	1,345	
14	Carson Palmer*	43,267	-	
15	Dan Fouts#	43,040	-	
#Hall	of Fame Inductee	*Active Player		



After throwing for three TD passes last week, Palmer now has 277 TD passes for his career, passing Vinny Testaverde for 14th place on the NFL's all-time TD passes list. Palmer passed Joe Montana (273) for 15th place on the all-time list in Week 12.

### NFL's All-Time TD Pass Leaders (Career)

Rnk	<u>Player</u>	<u>TDs</u>	TDs to Pass
1	Peyton Manning	539	263
2	Brett Favre#	508	232
3	Drew Brees*	458	182
4	Tom Brady*	447	171
5	Dan Marino#	420	144
6	Fran Tarkenton#	342	66
7	Eli Manning*	316	40
8	Philip Rivers*	306	30
9	John Elway#	300	24
10	Ben Roethlisberger*		21
11	Warren Moon#	291	15
12	Johnny Unitas	290	14
13	Aaron Rodgers*	286	10
14	Carson Palmer*	277	-
15	Vinny Testaverde	275	-
#Hall	of Fame Inductee	*Active Playe	er

Palmer currently has 3,695 career completions, which is good for 13th place on the NFL's all-time list.

### NFL's All-Time Pass Completion Leaders (Career)

	All-Tillic Lass Collip	iction Leaders	(Carcer)
Rnk	Player	Comp	Comp to Pass
1	Brett Favre#	6,300	2,606
2	Peyton Manning	6,125	2,430
3	Drew Brees*	5,722	2,028
4 5	Tom Brady*	5,161	1,467
5	Dan Marino#	4,967	1,273
6	John Elway#	4,123	429
7	Warren Moon#	3,988	294
8	Eli Manning*	3,980	286
9	Drew Bledsoe	3,839	145
10	Vinny Testaverde	3,787	93
11	Ben Roethlisberger		48
12	Philip Rivers*	3,728	34
13	Carson Palmer*	3,695	-
14	Fran Tarkenton	3,686	-
15	Kerry Collins	3,487	-
#Hall	of Fame Inductee	*Active Player	•

Palmer's 5,903 pass attempts put him in 13th place on the NFL's all-time list.

### NFL's All-Time Pass Attempt Leaders (Career)

	, an		a.cc.,
Rnk	<u>Player</u>	Att	Att to Pass
1	Brett Favre#	10,169	4,267
2	Peyton Manning	9,380	3,478
3	Drew Brees*	8,585	2,683
4 5	Dan Marino#	8,358	2,456
5	Tom Brady*	8,094	2,192
6	John Elway#	7,250	1,348
7	Warren Moon#	6,823	1,721
8	Drew Bledsoe	6,717	815
9	Vinny Testaverde	6,701	799
10	Eli Manning*	6,679	777
11	Fran Tarkenton#	6,467	565
12	Kerry Collins	6,261	359
13	Carson Palmer*	5,903	-
14	Ben Roethlisberger*	5,832	-
15	Philip Rivers*	5,764	-
#Hall		Active Playe	r

### FITZGERALD AT 103 TOUCHDOWNS FOR HIS CAREER

With his second TD catch in the 2016 season opener, WR **Larry Fitzgerald** reached 100 TD receptions for his career. He became one of just 10 players in NFL history to reach 100 career TD receptions. In Week 5 against the 49ers, Fitzgerald hauled in #102 and #103. He sits alone in eighth place on the NFL's all-time TD receptions list.

### NFL Career Leaders—Touchdown Receptions

<u>Rnk</u>	<u>TDs</u>	<u>Player (Years)</u>
1	197	WR Jerry Rice (1985-04)+
2	156	WR Randy Moss (1998-12)
3	153	WR Terrell Owens (1996-10)
4	130	WR Cris Carter (1987-02)+
5	128	WR Marvin Harrison (1996-08)
6	111	TE Tony Gonzalez (1997-14)
7	109	TE Antonio Gates (2003-)#
8	103	WR Larry Fitzgerald (2004-)#
9t	100	WR Steve Largent (1976-89)+
9t	100	WR Tim Brown (1988-04)+
+Hall	of Far	ne Inductee #Active Players



Fitzgerald is one of just six players in NFL history to score 100+ receiving TDs with a single team. He and Chargers TE Antonio Gates are the only active players to have done so. The other four are all in the Pro Football Hall of Fame.

### NFL Players to Score 100+ TD with a Team

<u>Player</u>	<u>Team</u>	TDs
Jerry Rice+	San Francisco	176
Marvin Harrison+	Indianapolis	128
Cris Carter+	Minnesota	110
Antonio Gates#	San Diego	109
Larry Fitzgerald#	Arizona	103
Steve Largent+	Seattle	100
+Hall of Fame Indu	ctee #Active I	Players

Including postseason, Fitzgerald's 113 career TD receptions rank as the seventh-best total in NFL history behind Jerry Rice (219), Randy Moss (166), Terrell Owens (158), Cris Carter (138), Marvin Harrison (130) and Tony Gonzalez (115).

### FITZGERALD TOUCHDOWN SPLITS

Below is a breakdown of Fitzgerald's 103 career TD receptions in a number of different categories.

TD R TDs 16 16 11 8 5 4 3 3 3 3 3 2 2 2 2	ec. By Opponent Opponent Los Angeles San Francisco Seattle Philadelphia Chicago Detroit Tampa Bay Green Bay Houston Indianapolis Jacksonville New England	TD Ro TDs 39 24 12 7 5 5 4 2 1 1 1	Kurt Warner Carson Palmer Josh McCown John Skelton Kevin Kolb Matt Leinart Derek Anderson Drew Stanton Max Hall Richard Bartel John Navarre Shaun King	TD B TDs 30 21 20 18 9 5	y Distance <u>Distance</u> 4-9 yards 20-29 yards 10-19 yards 3 or fewer yards 30-59 yards 60+ yards
3	Buffalo	1	Brian St. Pierre	_	/ ===
3	Washington				/ No TDs Against
2	Carolina		By Quarters	<u>Team</u>	<u>Games</u>
2	Cincinnati	<u>TDs</u> 36	<u>Quarter</u> 2 <sup>nd</sup>	Baltimor	re 3 3 3 sh 3
2	Kansas City Miami	31	4 <sup>th</sup>	Denver	3
1	Atlanta	23	3 <sup>rd</sup>	NY Jets Pittsburg	5 th 2
1	Cleveland	13	1 <sup>st</sup>	FILLSDUIE	311 3
1	Dallas	13	_		
1	Minnesota	TD B	y Days		
1	New Orleans	TDs	Day		
1	NY Giants	96	Sunday		
1	Oakland	4	Thursday		

Saturday

Monday

TD B	y Season
TDs	Season
13	2009
12	2008
10	2005
10	2007
10	2013
9	2015
8	2004
8	2011
6	2010
6	2006
5	2016
1	2012

2014

1

San Diego

Tennessee

### NOTES ON THE 100

--Fitzgerald has 36 TD receptions in the  $2^{nd}$  quarter and 31 in the  $4^{th}$  quarter. He has more TDs - of any kind - in both the  $2^{nd}$  and  $4^{th}$  quarters than any other active player in the NFL. His 23 TDs in the  $3^{rd}$  quarter are tied with Vikings RB Adrian Peterson for the most in the NFL.

--Fitzgerald also has 32 career go-ahead TD receptions. Among active NFL players, only Antonio Gates (38) has more.

--Gates (109), Fitzgerald (103) and Peterson (102) are the only active players in the NFL with at least 100 TDs. All three have played their entire careers with one team.

A chronological look at every one of Fitzgerald's 103 TD received	

	ronological look			tzgerald's 103 ID rec
#	Date	<b>Орр</b> @ SF	<u>Yds</u>	<u>Quarterback</u>
1 2	10/10/2004	@ SE v	24	Josh McCown
3	11/7/2004	SEA @ MIA	23	Josh McCown
4	11/21/2004	(Ø CAR	21	Shaun King
5	12/19/2004	STI	Yds 24 25 21 8 4 29 29	Josh McCown Shaun King Josh McCown Josh McCown
9	12/19/2004	ŠŤĪ @ SEA	4	Josh McCown
8	12/26/2004	@ SEA @ SEA	29	Josh McCown Josh McCown
9	9/11/2005	@ SEA @ NYG SF CAR TEN	1	Kurt Warner
10	10/2/2005	SF_	17	Iosh McCown
11	10/9/2005	CAR	26	Josh McCown
12	10/23/2005	@ DET	24	Josh McCown Kurt Warner
14	11/20/2005	മ പോ	7	Kurt Warner
15	11/27/2005	JAX	5	Kurt Warner
16	12/18/2005	(© HUU	12	John Navarre
12	1/1/2006	© PHI @ IND	1 17 26 34 8 7 5 12 25 25	Josh McCown Josh McCown
#T234567891112341567891222345	10/10/2004 10/24/2004 11/21/2004 11/21/2004 12/19/2004 12/19/2004 12/26/2004 12/26/2004 12/26/2005 10/2/2005 10/2/2005 11/20/2005 11/20/2005 11/20/2005 11/20/2005 11/20/2005 11/20/2005		12	Kurt Warner
20	10/8/2006	STL KAN	12 5 11 5 6	Kurt Warner Matt Leinart
21	12/3/2006	@ STL	11	Matt Leinart Matt Leinart
23	12/24/2006	@ SF	6	Matt Leinart
24	12/31/2006	@ STL SEA @ SF @ SD @ STL	ğ	Matt Leinart Kurt Warner
25	10/7/2007	@ STL	7	Kurt Warner
35	11/11/2007	DET	30 T	Kurt Warner Kurt Warner
28	11/18/2007	@ CIN	5	Kurt Warner
29	11/25/2007	@ CIN SF SF	28	Kurt Warner
30	11/25/2007	SF	48	Kurt Warner
31	12/9/200/	(a) SEA	11	Kurt Warner
26 27 28 29 30 31 32 33	12/30/2007	@ NO STL STL	7 1 20 5 28 48 11 18 21 6	Kurt Warner Kurt Warner
<u>3</u> 4	<u>12/30/2</u> 007	<u>š</u> †L	6	Kurt Warner
35 36 37 38 39 40 41 42 43 44 45	9/7/2008	@ SF	1 62 2 2 2 5 1	Kurt Warner Kurt Warner
3b 27	9/21/2008 10/5/2009	@ WAS BUF BUF	52	Kurt Warner Kurt Warner
38	10/5/2008	BUF	5	Kurt Warner
39	10/12/2008	DAL SF @ PHI	2	Kurt Warner
40	11/10/2008	SF	5	Kurt Warner
41	11/2//2008	@ PHI @ PHI	1	Kurt Warner Kurt Warner
42	12/7/2008	CTI	12	Kurt Warner
44	12/21/2008	@ NE	78	Matt Leinart
45	12/28/2008	@ NE SEA SEA	7 12 78 5 38	Matt Leinart Kurt Warner Kurt Warner
46	12/28/2008	SEA SFO	<u> 38</u>	Kurt Warner
48	9/20/2009	@ JAX	22	Kurt Warner Kurt Warner
49	1071172009	HOU	9	Kurt Warner
50	10/11/2009	HŎŬ	26	Kurt Warner
51	10/18/2009	@ SEA	<u> </u>	Kurt Warner Kurt Warner
53	11/8/2009	@ SEA @ CHI @ CHI	5 22 9 26 2 11 17 18 11	Kurt Warner
54	11/15/2009	SEA	18	Kurt Warner
55	11/22/2009	@ STL	11	Kurt Warner
55	12/6/2009	@ DET	34 1	Kurt Warner
58	12/27/2009	STI	10	Kurt Warner Kurt Warner
47 48 49 55 55 55 55 55 55 56 66 66 64	1/3/2010	GNB @ STL OAK	3	Brian St. Pierre Derek Anderson Derek Anderson
60	9/12/2010	@ STL	21	Derek Anderson
67	9/26/2010 10/31/2010	TB	Š	Max Hall
63	10/31/2010	TB	5	Derek Anderson
64	11/21/2010	@ KC	3	<u>Derek Anderson</u>
65	1/2/2011	@ SF @ WAS @ SEA	10	John Skelton
67	9/18/2011	@ WAS	/3 12	Kevin Kolb
68	1176/2011	STI	13	Kevin Kolb John Skelton John Skelton
69	11/13/2011	@ PHI	<u>1</u> 0	John Skelton
/U	11/13/2011	@ PHI @ PHI @ SF	/	ionn skeiton
75	12/11/2011	@ PHI @ SF SF @ CIN	10 321 8 35 35 10 73 12 13 10 7 23 46 30	Richard Bartel John Skelton John Skelton
73	12/24/2011	@ ČİN	3 <u>ŏ</u>	John Skelton
65 667 688 697 71 72 73 745 77 78 77 80 81 83 84 85 88 87	9/23/2012	PHI	37 3 9 31	Kevin Kolb
75 76	9/30/2012 10/14/2012	MIA BUF @ GB	3	Kevin Kolb Kevin Kolb John Skelton
77	11/472615	@ GB	31	John Skelton
78	9/8/2013	@ <u>\$1</u> L	4	Carson Palmer
79	9/8/2013	@ STL @ STL @ TB @ SF	4 24 13 75	Carson Palmer
8U 81	9/29/2013	@ 2E	13	Carson Palmer
85	10/27/2013	@ SF ATL	10	Carson Palmer Carson Palmer
83	11/ <u>1</u> 7/2013	(ω) ΙΑΧ	1/1	Carson Palmer
84	11/24/2013	IND	4 26 43 7	Carson Palmer
85 86	11/24/2013	IND @ PHI	7.p	Carson Palmer
87	12/8/2013	STL	7	Carson Palmer Carson Palmer
<del>88</del>		WAS	24 80	Carson Palmer
οŪ	10/,12/,2014	VV/\	ደበ	Carson Palmer
88 89	9/24/2006 10/8/2006 12/3/2006 12/3/2006 12/3/2006 12/3/2006 12/3/2006 12/3/2006 12/3/2006 12/3/2007 11/11/2007 11/11/2007 11/11/2007 11/11/2007 11/11/2007 11/15/2007 11/25/2007 12/30/2007 12/30/2007 12/30/2007 12/30/2008 10/5/2008 10/5/2008 10/5/2008 10/5/2008 11/27/2008 11/27/2008 11/27/2008 11/27/2008 11/27/2008 11/27/2008 11/27/2008 11/27/2008 11/27/2008 11/27/2008 11/27/2008 11/27/2008 11/27/2008 11/27/2008 11/27/2009 11/22/2009 10/11/2009 10/11/2009 11/8/2009 11/8/2009 11/8/2009 11/8/2009 11/8/2009 11/8/2009 11/8/2009 11/8/2009 11/8/2009 11/8/2009 11/8/2009 11/1/2/2010 9/26/2010 9/26/2010 9/12/2010 9/12/2010 9/12/2010 10/31/2010 11/21/2011 11/13/2013 11/24/2013	PHI	- 60	Carcan Dal
90	10/12/2014 10/26/2014 9/20/2015	PHI ⊚ CHI	80	Carson Palmer
90	10/12/2014 10/26/2014 9/20/2015 9/20/2015 9/20/2015	PHI ⊚ CHI	8 28 9	Carson Palmer Carson Palmer
90	10/12/2014 10/26/2014 9/20/2015 9/20/2015 9/20/2015 9/27/2015	PHI ⊚ CHI	8 28 9 4	Carson Palmer
90	10/12/2014 10/26/2014 9/20/2015 9/20/2015 9/20/2015 9/27/2015 9/27/2015	PHI @ CHI @ CHI @ CHI SF SF	8 28 9 4	Carson Palmer Carson Palmer Carson Palmer Carson Palmer Carson Palmer
90	10/12/2014 10/26/2014 9/20/2015 9/20/2015 9/20/2015 9/27/2015 9/27/2015 10/11/2015	PHI @ CHI @ CHI @ CHI SF SF @ DET	8 28 9 4 8 2	Carson Palmer Carson Palmer Carson Palmer Carson Palmer Carson Palmer Carson Palmer
90 91 92 93 94 95 96	10/12/2014 10/26/2014 9/20/2015 9/20/2015 9/20/2015 9/27/2015 9/27/2015 10/11/2015 11/1/2015	PHI @ CHI @ CHI SF SF @ DET @ CLE	88 28 9 48 26 3	Carson Palmer Carson Palmer Carson Palmer Carson Palmer Carson Palmer Carson Palmer
90 91 93 94 95 96 97 98	9/20/2015 9/20/2015 9/20/2015 9/27/2015 9/27/2015 10/11/2015 11/1/2015 12/27/2016	PHI @ CHI @ CHI @ SF SF @ DET @ CLE GB SEA	8 28 9 4 8 26 317	Carson Palmer
90 91 92 93 94 95 96 97 98	9/20/2015 9/20/2015 9/20/2015 9/27/2015 9/27/2015 10/11/2015 11/1/2015 12/27/2016	PHI @ CHI @ CHI @ CHI SF SF @ DET @ CLE GB SEA NE	88 28 9 4 8 2 6 3 17	Carson Palmer
90 91 92 93 94 95 96 97 98	9/20/2015 9/20/2015 9/20/2015 9/27/2015 9/27/2015 10/11/2015 11/1/2015 12/27/2016	PHI	828 94 82 63 17	Carson Palmer
90 91 92 93 94 95 96 97 98	9/20/2015 9/20/2015 9/20/2015 9/27/2015 9/27/2015 10/11/2015 11/1/2015 12/27/2016	PHI	828 94 82 63 17 31 4	Carson Palmer
90 91 92 93 94 95 96 97 98	9/20/2015 9/20/2015 9/20/2015 9/27/2015 9/27/2015 10/11/2015 11/1/2015 12/27/2015	PHI @ CHI @ CHI @ CHI SF SF @ DET @ CLE GB SEA NE	8 28 9 4 8 2 6 3 17 3 1 4 21 29	Carson Palmer

### THE YOUNG ONE

WR Larry Fitzgerald entered last week's game vs. Washington with 1,096 career receptions and caught 10 passes, giving him 1,106 receptions for his career. At 33 years, 95 days old last Sunday, Fitzgerald became the youngest player in NFL history to reach 1,100 career receptions.

### NFL Record - Youngest to 1,100 Receptions

<u>KNK</u>	<u>Player</u>	<u>Age</u>
1	Larry Fitzgerald	33 years, 95 days
2	Tony Gonzalez	35 years, 238 days
3	Jerry Rice	36 years, 26 days
4	Marvin Harrison	36 years, 125 days
5	Cris Carter	37 years, 20 days

Fitzgerald reached 1,100 career receptions three weeks after he reached a another milestone. In Week 10 against the 49ers, **Fitzgerald** surpassed 14,000 receiving yards for his career. At 33 years, 74 days old, Fitzgerald became the third-youngest player in NFL history to reach 14,000 career receiving yards.

### NFL Record - Youngest to 14,000 Receiving Yards

Rnk	<u>Player</u>	<u>Age</u>
1	Randy Moss	32 years, 275 days
2	Jerry Rice	33 years, 16 days
3	Larry Fitzgerald	33 years, 74 days
4	Andre Johnson	34 years, 162 days
5	Terrell Owens	35 years, 13 days

### CATCHES COMING IN BUNCHES

WR Larry Fitzgerald hauled in 10 receptions for 78 yards last week in the victory over Washington.

Fitzgerald - who established a franchise single-season record with 109 receptions in 2015 - is on pace to eclipse that mark in 2016, in his 13th NFL season. <u>He is now tied with Pittsburgh's Antonio Brown for the NFL lead with 88 receptions this season.</u>

### NFL Leaders – Receptions (2016)

Rnk	Player (Team)	Re
1t	Larry Fitzgerald (AZ)	88
1t	Antonio Brown (Pit)	88
3	Mike Evans (TB)	76
4t	Stefon Diggs (Min)	75
4t	Jarvis Landry (Mia)	75
4t	Odell Beckham, Jr. (NYG)	75

In team history, there have been only four seasons in which a player had 80+ receptions through the first 12 games. Fitzgerald is responsible for all four.

### Franchise Record - Receptions Thru 1st 12 Games

Rnk	Player (Year)	•	Rec
1	Larry Fitzgerald	(2015)	91
2	Larry Fitzgerald	(2016	88 (
3	Larry Fitzgerald	(2009)	83
4	Larry Fitzgerald	(2005)	82

With 100 catches in 2016, Fitzgerald would become one of just seven players in NFL history with at least four 100-catch seasons.

### NFL History - Seasons with 100+ Receptions

Rnk	Player	100+	Years
1	Brandon Marshall	6	<del>2007,</del> 2008, 2009, 2012, 2013, 2015
2t	Andre Johnson	5	2006, 2008, 2009, 2012, 2013
2t	Wes Welker	5	2007, 2008, 2009, 2011, 2012
4t	Marvin Harrison	4	1999, 2000, 2001, 2002
4t	Jerry Rice	4	1990, 1994, 1995, 1996
4t	Reggie Wayne	4	2007, 2009, 2010, 2012

### **13 GAMES WITH AT LEAST 10 RECEPTIONS**

Last week's game marked the 13th time in his career that Fitzgerald has posted at least 10 receptions in a game. That is the most in franchise history. Anquan Boldin (12) held the previous record. Fitzgerald's three games with 10+ receptions in 2016 are the most in a single season in his career.

### FITZ AT 198 GAMES PLAYED

**Fitzgerald** appeared in his 198th career game in the Cardinals victory over the Redskins last week. In franchise history, only K Jim Bakken (234) and QB Jim Hart (199) have appeared in more games with the Cardinals.

### Franchise Record - Career Games Played

<u>Rnk</u>	<u>Player (Years)</u>	Games
1	Jim Bakken (1962-78)	234
2	Jim Hart (1966-83)	199
3t	Larry Fitzgerald (2004-)	198
3t	Jackie Smith (1963-77)	198
5	Roger Wehrli (1969-82)	193

### A STREAK FOR THE AGES

After hauling in 10 receptions against the Redskins last week, WR Larry Fitzgerald now has at least one catch in 191 consecutive games. In addition to representing a franchise record, that also represents the longest active streak in the NFL. The Jets Brandon Marshall is second with a reception in 156 straight games.

<u>Fitzgerald's 191 consecutive games with a reception is the third-longest</u> streak in NFL history.

### Consecutive Games with a Reception (NFL Record)

KIIK	<u>Player (Team)</u>	dms
1	Jerry Rice (1985-2004)	274
2	Toný Gonzalez (2000-2013)	211
3	Larry Fitzgerald (2004-)	191
4	Marvin Harrison (1996-2008)	190
5	Hines Ward (1998-2010)	186

### AMONG THE ALL-TIME GREATS

After hauling in 10 receptions against Washington last week, Fitzgerald (1,106) passed Hall of Fame WRs Cris Carter (1,101) and Marvin Harrison (1,102) into third place on the NFL's all-time receptions list.

NFL All-Time Receptions Leaders				Rec. Needed
#_	Rec	<u>Player</u>	Years	To Pass
# 1 2	1,549	Jerry Rice+	1985-2004	444
2	1,325		1997-2013	220
3	1,106	Larry Fitzgerald*	2004-	-
4	1,102	Marvin Harrison+	1996-2008	-
5	1,101	Cris Carter+	1987-2002	-
6	1,094	Tim Brown+	1988-2004	-
7	1,078	Terrell Owens	1996-2010	-
8	1,072	Jason Witten*	2003-	-
9	1,070	Reggie Wayne	2001-2014	-
10	1,062	Andre Johnson	2003-2016	-
+Hall of Fame Inductee *Active Player				

Fitzgerald had 78 receiving yards against Washington last Sunday, giving him 14,246 receiving yards for his career. <u>Fitzgerald passed Andre Johnson (14,185) for 10th place on the NFL's all-time receiving yardage list in Sunday's win.</u> Fitzgerald enters this week's game against the Dolphins needing 100 yards to pass Reggie Wayne (14,345) for ninth on the NFL's all-time receiving yardage list.

NFL All-Time Receiving Yardage Leaders Yds Needed				
# 1 2	<b>Yards</b>	<u>Player</u>	<u>Years</u>	To Pass
1	22,895	Jerry Rice+	1985-2004	8,650
2	15,934	Terrell Owens	1996-2010	1,689
3	15,292	Randy Moss	1998-2012	1,047
4	15,208	Isaac Bruce	1994-2009	963
5	15,127	Tony Gonzalez	1997-2013	882
6	14,934	Tim Brown+	1988-2004	689
7	14,580	Marvin Harrison+	1996-2008	335
8	14,521	Steve Smith Sr.*	2001-	276
9	14,345	Reggie Wayne	2001-2014	100
10	14,246	Larry Fitzgerald*	2004-	-
+Ha	ll of Fame	e Inductee *Active	Player	

With 103 TD receptions, Fitzgerald ranks eighth on the NFL's all-time TD receptions list.

### NFL Career Leaders—Touchdown Receptions

18)
•
ŧ
F

### OVER 2,000 VS. THE 49ERS

Following his performance vs. the 49ers in Week 10, **Fitzgerald** now has 154 receptions for 2,067 yards in his career vs. San Francisco. In NFL history, only Jerry Rice had more receiving yards against a single opponent.

### NFL History - Receiving Yards vs. Single Opponent

Rnk	Player (Years)	Yds	Opponent
1	Jerry Rice (1985-2004)	2,731	Atlanta
2	Jerry Rice (1985-2004)	2,551	St. Louis/L.A.
3	Larry Fitzgerald (2004-present)	2,067	San Francisco
4	Reggie Wayne (2002-2014)	2,028	Jacksonville
5	Jerry Rice (1985-2004)	2,025	New Orleans

### FITZ FOR 100 YARDS

Arizona's win over the 49ers in Week 10 was Larry Fitzgerald's 42nd career regular season 100-yard receiving game, extending his franchise record. Among active players, only Steve Smith, Sr. (51) and Brandon Marshall (46) have more 100-yard receiving games than Fitzgerald.

### Franchise Record—Career 100-Yard Receiving Games

T00-G	<u>Player (Years)</u>
42	Larry Fitzgerald (2004-)
27	Anquan Boldin (2003-09)
22	Jackie Smith (1963-77)
20	Roy Green (1979-90)
18	Rob Moore (1995-01)

### Including postseason, Fitzgerald has 47 career 100-yard receiving games.

### Fitzgerald's Career 100-Yard Games (Postseason Included)

	Fitzgeraid's Career 100-yard Games (Postseaso			
<u>Yds</u>	Opponent	Rec		
176*	vs. Green Bay, 1/16/16	8		
172	at Minnesota, 11/26/06	11		
171	vs. St. Louis, 12/30/07	11		
166*	at Carolina, 1/10/09	8		
160	vs. Philadelphia, 10/26/14	7		
156	vs. San Francisco, 11/25/07	9		
155	at NY Giants, 9/11/05	13		
153	vs. Miami, 9/14/08	6		
152*	vs. Philadelphia, 1/18/09	9		
151	at Seattle, 11/16/08	10		
149	vs. Seattle, 1/1/12	9		
149	vs. San Francisco, 12/11/11	7		
146	at Philadelphia, 11/13/11	7		
143	vs. Minnesota, 12/6/09	8		
141	at Detroit, 11/13/05	9		
136	at St. Louis, 10/7/07	9		
136	vs. Carolina, 10/9/05	9		
134	vs. San Francisco, 9/27/15	9		
133	at Washington, 9/18/11	7		
133	vs. San Francisco, 9/10/06	9		
132		12		
130	vs. San Francisco, 11/13/16	10		
	@ Seattle, 11/15/15			
130	vs. Seattle, 12/28/08	5		
129	at San Francisco, 12/4/05	8		
127*	vs. Pittsburgh, 2/1/09	7		
125	at San Francisco, 1/2/11	11		
125	at Carolina, 12/19/10	9		
123	at Chicago, 11/8/09	9		
122	at NY Jets, 9/28/08	8		
120	vs. Pittsburgh, 9/30/07	10		
117	@ San Francisco, 10/13/13	6		
115	at Carolina, 10/26/08	7		
114	vs. Philadelphia, 9/23/12	9		
113	vs. San Francisco, 12/29/13	6		
112	@ Chicago, 9/20/15	8		
112	vs. St. Louis, 11/9/14	9		
111	vs. Chicago, 12/23/12	8		
109	at Washington, 9/21/08	7		
107	at Minnesota, 11/7/10	7		
105	at Cincinnati, 12/24/11	6		
104	at St. Louis, 11/20/05	9		
102	vs. NY Giants, 10/2/11	8		
102	vs. Seattle, 11/6/05	8		
102	vs. San Francisco, 10/2/05	7		
101*	vs. Atlanta, 1/3/09	6		
101	at New England, 12/21/08	3		
100	at Seattle, 10/18/09	13		
*Postse				

### Fitzgerald's 100-Yard Games By Season

ritzgera	aid's 100-fard Games by Season
<u>Year</u>	<u>100-G</u>
2016	1
2015	3 (1 more in the postseason)
2014	2
2013	2
2012	2
2011	6
2010	3
2009	3
2008	7 (4 more in the postseason)
2007	4
2006	2
2005	7



### DOMINANT IN THE POSTSEASON

During the 2008 postseason, WR Larry Fitzgerald had the most prolific playoff run of any wide receiver in NFL history. He shattered NFL records for receiving yards in a single postseason (546), receptions (30) and TDs (7). Fitzgerald recorded four 100-yard games in the postseason as well, a new NFL record for consecutive games with 100-yards receiving.

In the Divisional matchup vs. Green Bay last season, Fitzgerald looked just as dominant. He caught eight passes for 176 yards and scored the game-winning TD in the Cardinals OT victory over the Packers. *His 176 receiv* 



<u>ing yards set a new franchise postseason record.</u> Fitzgerald surpassed his own franchise record of 166 yards at Carolina (1/10/09) in the 2008 Divisional round.

## Fitzgerald is the only player in NFL history to average at least 100+ receiving yards and a TD in every game played in the postseason.

<u>Fitzgerald has more receiving yards (942) than any player in NFL history through his first nine career postseason games.</u>

### Receiving Yards In First 9 Postseason Games - NFL History

<u>Rnk</u>	Yds	Player, Years
1	942	Larry Fitzgerald, Arizona (2008-15)
2	856	Steve Smith, Carolina (2003-13)
3	847	Jerry Rice, San Francisco (1985-89)
4	781	Michael Irvin, Dallas (1991-94)
5	759	Isaac Bruce, St. Louis (1999-04)

The win over Green Bay marked Fitzgerald's fifth career 100-yard game in the playoffs. Only Jerry Rice (8) and Michael Irvin (6) have more 100-yard receiving games in the postseason than Fitzgerald.

### Career 100-Yard Receiving Games In The Postseason - NFL History

<u>Rnk</u>	Player (Teams)	Gm
1	Jerry Rice (San Fran/Oakland)	8
2	Michael Irvin (Dallas)	6
3t	Larry Fitzgerald (Arizona)	5
3t	Andre Reed (Buffalo)	5
3t	John Stallworth (Pittsburgh)	5
3t	Hines Ward (Pittsburgh)	5

Fitzgerald has 150+ receiving yards in three postseason games in his career. He is the only player in NFL history with at least three games of 150+ receiving yards in the playoffs.

### NFL Postseason History – Games with 150+ Receiving Yards

<u>Rnk</u>	<u>Player</u>	<u>150</u>
1	Larry Fitzgerald	3
2t	Jerry Rice	2
2t	Fred Biletnikoff	2
2t	Steve Smith, Sr.	2

Fitzgerald and Hall of Fame WR Fred Biletnikoff (2 straight in 1968) are the only players in NFL history with 150+ receiving yards in back-to-back postseason games.

Fitzgerald had 170 yards and a receiving TD in the second half/OT against the Packers. No player in NFL history had more receiving yards in the second half/OT of a postseason game. The previous record was 157 yards by Jerry Rice on 1/22/89 vs. Cincinnati in Super Bowl XXIII.

Fitzgerald now has at least one TD reception in six of nine playoff games. He is one of just seven players in NFL history with at least 10 TD receptions in the postseason. Only Hall of Fame WRs Jerry Rice (22) and John Stallworth (12) have more TD receptions in the postseason.

Of the seven players in NFL history that have at least 10 career TD receptions in the postseason, only Fitzgerald (9) has played in fewer than 15 career playoff games.

### Career TD Receptions In The Postseason - NFL History

<u>Rnk</u>	<b>TDs</b>	<u>Player</u>	<u>Gms</u>
1	22	Jerry Rice	29
2	12	John Stallworth	17
3t	10	Larry Fitzgerald	9
3t	10	Fred Biletnikoff	18
3t	10	Antonio Freeman	16
3t	10	Randy Moss	15
3t	10	Hines Ward	18

### **HEADING TO THE HALL?**

Below is a look at the career of Larry Fitzgerald through his first 198 career games compared to the 25 modern era WRs currently in the HOF and where they stood at that point in their career.

At this point in his career, Fitzgerald has more receptions (1,106) than all of the receivers enshrined in Canton had through 198 games. Fitzgerald also has more receiving yards (14,246) than all HOF receivers through 198 games played except Jerry Rice (17,018) and Marvin Harrison (14,580 in 190 career games).

Fitzgerald Vs. Modern Era WRs in the Hall of Fame (198 Games)						100-		
Player, HOF Year	<u>Years</u>	<u>G</u>	Rec	<u>Yds</u>	Avg.	Y/G	TD	Yd G
Larry Fitzgerald	2004-	198	1,106	14,246	12.9	71.9	103	42
Marvin Harrison, '16	1996-08	190	1,102	14,580	13.2	76.7	128	59
Jerry Rice, '10	1985-04	198	1,099	17,078	15.5	86.3	160	62
Cris Carter, '13	1987-02	198	926	11,714	12.7	59.2	114	35
Tim Brown, '15	1988-04	198	877	12,574	14.3	63.5	87	40
Art Monk, '08	1980-95	198	874	11,930	13.6	60.3	64	32
Andre Reed, '14	1985-00	198	858	12,150	14.2	61.4	83	35
Steve Largent, '95	1976-89	198	816	13,035	16.0	65.8	100	40
Michael Irvin, '07	1988-99	159	750	11,904	15.9	74.9	65	47
James Lofton, '03	1978-93	198	666	12,420	18.6	62.7	63	39
Charley Taylor, 84	1964-77	165	649	9,110	14.0	55.2	79	21
Don Maynard, '87	1958, 60-73	186	633	11,834	18.7	63.6	88	50
Raymond Berry, '73	1955-67	154	631	9,275	14.7	60.2	68	23
Charlie Joiner, '96	1969-86	198	615	10,223	16.6	51.6	51	24
Fred Biletnikoff, '88	1965-78	190	589	8,974	15.2	47.2	76	21
Lance Alworth, '78	1962-72	136	542	10,266	18.9	75.5	85	41
John Stallworth, '02	1974-87	165	537	8,723	16.2	52.9	63	25
Bobby Mitchell, '83	1958-68	148	521	7,954	15.3	53.7	65	25
Tommy McDonald, '98	1957-68	152	495	8,410	17.0	55.3	84	24
Paul Warfield, '83	1964-77	157	427	8,565	20.1	54.6	85	22
Tom Fears, '70	1948-56	87	400	5,397	13.5	62.0	38	15
Elroy "Crazy Legs" Hirsch, '68	1946-57	127	387	7,029	18.2	55.3	60	-
Dante Lavelli, '75	1946-56	123	386	6,488	16.8	52.7	62	-
Pete Pihos, '70	1947-55	107	373	5,619	15.1	52.5	61	14
Bob Hayes, '09	1965-75	132	371	7,414	20.0	56.2	71	23
Lynn Swann, '01	1974-87	116	336	5,462	16.3	47.1	51	11
Avg. of 25 Hall of Fame WRs			634	9,925	15.6	60.8	78	-



In fact, Fitzgerald's career numbers already surpass those of many receivers that are currently in the HOF. He has more career receptions than 24 of the 25 receivers in the HOF: Swann (336), Hayes (371), Pihos (373), Lavelli (386), Hirsch (387), Fears (400), Warfield (427), McDonald (495), Mitchell (521), Stallworth (537), Alworth (542), Biletnikoff (589), Berry (631), Maynard (633), Taylor (649), Irvin (750), Joiner (750), Lofton (764), Largent (819), Monk (940), Reed (951), Brown (1,094), Carter (1,101) and Harrison (1,102).

He has more career receiving yards than 22 of the 25 receivers in the HOF: Fears (5,397), Swann (5,462), Pihos (5,619), Lavelli (6,488), Hirsch (7,029), Hayes (7,414), Mitchell (7,954), McDonald (8,410), Warfield (8,565), Stallworth (8,723), Biletnikoff (8,974), Taylor (9,110), Berry (9,275), Alworth (10,266), Maynard (11,834), Irvin (11,904), Joiner (12,146), Monk (12,721), Largent (13,089), Reed (13,198), Carter (13,899) and Lofton (14,004).

### A Career Full of Accomplishments:

- Franchise career leader in receptions (1,106), receiving yards (14,246), receiving TDs (103), total TDs (103) and 100-yard receiving games (42). His seven 1,000-yard seasons are also a franchise record.
- •One of just five players in NFL history to record at least 1,400 receiving yards in a season four times in their career: Jerry Rice (6), Randy Moss (4), Marvin Harrison (4) and Andre Johnson (4).
- •At 28 years, 74 days old, he became the third-youngest player in NFL history to reach 70 career receiving TDs behind only Randy Moss (26 years, 269 days old) and Hall of Famer Jerry Rice (28 years, one day old).
- •At 32 years, 97 days old, he became the youngest player in NFL history to reach 1,000 career receptions.
- •At 31 years, 102 days old, he became the youngest player in NFL history to reach 900 career receptions.
- •At 30 years, 57 days old, he became the youngest player in NFL history to reach 800 career receptions.
- •At 30 years, 85 days old, he became the youngest player in NFL history to reach 11,000 receiving yards.
- •In 2010, he became the first player in NFL history to record 90+ receptions five times in their first seven seasons.
- •During the 2008 postseason, he broke virtually every major playoff receiving record, establishing new single-season marks for receptions (30), receiving yards (546) and TDs (7). His four 100-yard receiving games in the postseason established a new NFL record for consecutive games with 100 yards receiving.
- •His 10 TD receptions in nine career postseason games are an NFL record for a player in their first nine career playoff contests.
- •With a then franchise-record 103 receptions during the 2005 season, he became the youngest player in NFL history to record a 100-catch campaign when he reached the mark at 22 years, 123 days old.
- •Led the NFL in receiving TDs in both the 2008 (12) and 2009 (13) seasons. In addition to his 10 receiving TDs in 2007, he became the first player in franchise history to record at least 10 TDs in three consecutive seasons.
- •At 29 years, 44 days old, joined Randy Moss (28 years, 314 days) as the only players in NFL history to reach 10,000 career receiving yards before the age of 30.
- •One of just seven players in NFL history to record 14,000+ receiving yards and 100+ TD receptions in their career.

### FLOYD GETS TD #23 IN WEEK 13

Fifth-year WR Michael Floyd - the Cardinals first round selection (13th overall) in the 2012 NFL Draft - hauled in a crucial six-yard TD reception in the third quarter against Washington last week that gave Arizona a 17-13 in a back-and-forth matchup.

It was Floyd's fourth TD reception of the season and the 23rd TD catch of his career.

A BREAK FROM THE NORM FOR FLOYD
All four of Floyd's TD receptions this season have come from fewer than 10 yards out. His four TD catches have conisted of 1, 5, 9 and 6 yards.

That is a distinct break from his first four seasons. Of his his first 19 career TD receptions, 13 covered at least 20 yards. He averaged 29.1 yards TD reception



and just three of his 19 TD catches covered fewer than 10 yards.

Floyd caught five passes for 101 yards against the 49ers in Week 10, including a key 26-yard reception on the Cardinals game-winning drive in the fourth quarter.

It was Floyd's 12th career 100-yard outing and first of the 2016 season.

### Floyd's Career 100-Yard Games

Yas	Opponent	кес
193	@ Jacksonville, 11/17/13	6
166	@ San Francisco, 12/30/12	8
153	@ San Francisco, 12/28/14	8
119	San Diego, 9/8/14	5
114	San Francisco, 9/21/14	5
113	@ Seattle, 11/15/15	7
111	Green Bay, 12/27/15	6
106	@ Cleveland, 11/1/15	4
104	Indianapolis, 11/24/13	7
104	@ St. Louis, 12/6/15	7
102	Minnesota, 12/10/15	5
101	San Francisco, 11/13/16	5

Dating back to last season, Floyd has 100+ receiving yards in six of his last 20 regular season games. Prior to that 20-game stretch, Floyd had posted 100+ receiving yards six times in 55 career games.

### NELSON SEALS IT VS. WASHINGTON

Second-year WR J.J. Nelson - the team's fifth round selection (159th overall) in the 2015 NFL Draft out of Alabama-Birmingham - had one catch against the Redskins last week but he made it count.

His lone reception in the win was his biggest of the season, as he hauled in a 42-yard TD catch with just under two minutes remaining that gave the Cardinals an eight-point lead.



It was Nelson's third TD reception of the season, all three of which have come in the last five games. Nelson has more TD receptions in his last five games (3) than he had in his previous 17 career games (2).

With injuries hitting the Cardinals WR corps, Nelson has been given a bigger role in the offense and has responded with his production. He has 17 receptions for 264 yards and three TDs in the last six games - after totaling just four receptions for 35 yards in his first five games played this season (missed Week 2 with a shoul-

Against Seattle in Week 7, Nelson hauled in three receptions for a game-high 84 yards, including a 40-yard reception in overtime.

For the season, Nelson has 21 receptions for 315 yards and three TDs, and is averaging 15.0 yards per catch.

### Nelson Shined When Called Upon as a Rookie

Nelson seizing his opportunities this season isn't a surprise, as he did the exact same thing as a rookie in 2015, when he saw an increased role against the Bengals in Week 11 due to an injury to WR Michael Floyd. Nelson responded with four receptions for a game-high 142 yards (35.5 avg.) against Cincinnati, including a 64-vard TD catch in the third quarter. Nelson's 142 receiving vards were the most by a rookie in a game in 2015.

### 2015 NFL Rookie Leaders – Receiving Yards (Game)

ıti
)
eans
ity

### GRESHAM ON A HOT STREAK

Following five seasons (2010-14) with the Cincinnati Bengals, where he was twice named to the Pro Bowl, TE Jermaine Gresham signed with the Cardinals in 2015 and went on to catch 18 passes for 223 yards and a TD last season.

He has already surpassed those totals in 2016, with 27 receptions for 264 yards and two TDs.

Much of that production has come in the team's last six games. Last week against the Redskins, Gresham equaled a season-high with five receptions for a season-high 52 yards. Through the first six games this season, Gresham had six total receptions for 59 yards and no TDs. In his last six games, he has 21 receptions for 204 yards and two TDs.

### Gresham - 1st 21 Games w/ AZ vs. Last 6 Games

<u>Stat</u>	1st 21	Last 6	
Receptions	24	21	
Receptions/G	1.1	3.5	
Receiving Yards	282	204	
Receiving Yards/G	13.4	34.0	
Touchdowns	1	2	
Games w/ 3+ Rec	2	4	
Games w/ 30+ Yds	4	5	

Four of Gresham's five catches last Sunday resulted in first downs, including a 14-yard reception on a 3rd-n-12 and a nine-yard reception on a 3rd-n-8.



### BROWN BREAKS OUT AGAINST THE RAMS

WR John Brown has endured an injury-plagued 2016 campaign - his third in the NFL - dating back to a concussion he suffered in training camp. Through the first three games this season, Brown totaled eight receptions for 92 yards.

Then Brown has a breakout game in Week 4 against the Rams and he began to look like the 1,000-yard receiver from a year ago. Brown finished the game vs. Los Angeles having tied a career high with 10 receptions for 144 yards. It marked his fourth career 100-yard outing.



In October it was discovered that Brown carries the sickle-cell trait and the complications that have

arisen from that diagnosis have limited his availability in the last two months. Brown missed the Week 7 contest vs. Seattle and was forced out of the Cardinals Week 12 game in Atlanta. It also significantly limited his playing time in last week's game vs. Washington. So far this season, Brown ranks fourth on the team with 31 receptions and fourth with 399 receiving yards.

### **Brown Shines in First Two Seasons**

In his first two seasons NFL seasons, Brown - the team's third round selection (91st overall) in the 2014 NFL Draft - was a potent weapon in the Arizona passing attack.

In his first 31 career games, he registered 113 receptions for 1,699 yards and 12 TDs. In franchise history, only three players had more receptions than Brown in their first two seasons (Larry Fitzgerald-161, Anguan Boldin-157, Frank Sanders-121).

### Franchise History - Receptions in 1st 2 Seasons

Rnk	Player (Years)	Rec
1	Larry Fitzgerald (2004-05)	161
2	Anguan Boldin (2003-04)	157
3	Frank Sanders (1995-96)	121
4	John Brown (2014-15)	113
5	David Boston (1999-00)	111

Only two players in team history had more receiving yards than Brown (Fitzgerald-2,189 and Boldin-2,000).

### Franchise History - Receiving Yards in 1st 2 Seasons

Rnk	Player (Years)	<b>Yards</b>
1	Larry Fitzgerald (2004-05)	2,189
2	Anguan Boldin (2003-04)	2,000
3	John Brown (2014-15)	1,699
4	Frank Sanders (1995-96)	1,696
5	David Boston (1999-00)	1,629

Only two players (Fitzgerald-18 and Sonny Randle-16) had more TD receptions.

### Franchise History - TD Receptions in 1st 2 Seasons

Rnk	Player (Years)	<b>TDs</b>	
1	Larry Fitzgerald (2004-05)	18	
2	Sonny Randle (1959-60)	16	
3t	John Brown (2014-15)	12	
3t	Mal Kutner (1946-47)	12	
5	Dave Williams (1967-68)	11	

### A PRO BOWL TALENT

CB Patrick Peterson earned his fifth Pro Bowl selection - and fourth at cornerback - (Kick Returner, 2011; Cornerback, 2012-15) in 2015. He was also named first-team All-Pro at corner for the second time in his career (2013, '15).

He joins RBs Jim Brown, Barry Sanders and Emmitt Smith as the only players in NFL history to be chosen to five Pro Bowls before their 26th birthday. He is the only defensive player in NFL history to earn that distinction.

Five Pro Bowls Before the Age of 26 – NFL History				
<u>Player</u>	Pro Bowls	<u>Team</u>		
CB Patrick Peterson	5, 2011-15	Arizona		
RB Jim Brown	5, 1957-61	Cleveland		
RB Barry Sanders RB Emmitt Smith	5, 1989-93	Detroit		
RB Emmitt Smith	5, 1990-94	Dallas		









S Tony Jefferson had the best season of his career in 2015, starting seven of 16 games played during the regular season and both playoff contests and setting career highs with 75 tackles, two INTs, two sacks, five passes defensed and three forced fumbles.

Jefferson is having an even better season in 2016. Through the first 12 games the fourth-year safety has recorded 76 tackles, ranks second on the team with 11 tackles for loss, and has added two sacks, three passes defensed, two forced fumbles, two fumble re-



coveries and three QB hits. Jefferson's 76 tackles this season are a new career high.

JEFFERSON RAISES HIS GAME

According to Stats, INC., Jefferson's 11 tackles for loss are the most in the NFL among defensive backs this season. No other defensive back in the NFL has more than six.

Originally signed by the Cardinals as a rookie free agent out of Oklahoma in 2013, Jefferson has appeared in every game (60 regular season; 3 postseason) during his first three-plus NFL seasons. Jefferson's 12 starts in 2016 already represent a career-high for a single season, nearly doubling his previous high (7) from a year ago.

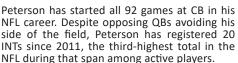
### NO ONE LIKE #21

"By far just one of the best in the game, hands down. He's going to follow you from your house to his house, from the sideline to the cricket field and back."

NY Giants All-Pro WR Odell Beckham, Jr. on CB Patrick Peterson

"I think Patrick Peterson definitely is my number one corner in my book. You know if you're playing the Cardinals and if you're the best receiver on your team, you know 21 is going to be lining up across from you." - Steelers All-Pro WR Antonio Brown

The Cardinals selected CB Patrick Peterson with the fifth overall pick in the 2011 NFL Draft and in his first five NFL seasons he earned five Pro Bowl selections and was named first-team All-Pro three times. He has proven to be one of the most unique talents in NFL history. His most important role has been as a shutdown CB in the AZ secondary.





NFL Leaders – Interceptions (2011-16)			
Rnk	Player (Team)	INTs	
1	Richard Sherman (Sea)	30	
2	Reggie Nelson (Oak)	24	
3	Patrick Peterson (AZ)	20	
4t	Agib Talib (Den)	18	
4t	Earl Thomas (Séa)	18	
4t	Kurt Coleman (Car)	18	

PETERSON SEALS IT WITH 20TH CAREER INTERCEPTION

Peterson sealed last week's win over the Redskins with his 20th career INT. With the Cardinals clinging to an eight-point lead and the Redskins at the AZ 28-yard line with 48 seconds remaining, Peterson made a diving INT on a Kirk Cousins pass attempt and ended Washington's comeback attempt. Only 10 players in franchise history have more career INTs than Peterson, who is now tied for the team lead with three INTs in 2016.

Franc	hise	Career	Interce	ption	Leaders

Rnk R	<u>Player (Years)</u>	<u>INTs</u>
1	Larry Wilson (1960-72)	52
2	Aeneas Williams (1991-2000)	46
3	Roger Wehrli (1969-82)	40
4 5	Night Train Lane (1954-59)	30
5	Pat Fischer (1961-67)	29
6	Adrian Wilson (2001-12)	27
7	Kwamie Lassiter (1995-2002)	24
8	Norm Thompson (1971-76)	22
9t	Jerry Davis (1948-51)	21
9t	Ray Ramsey (1950-53)	21
11t	Patrick Peterson (2011-)	20
11t	Cedric Mack (1983-90)	20
11t	Tim McDonald (1987-92)	20
11t	Jerry Norton (1959-61)	20
11t	Billy Stacy (1959-63)	20
11t	Keń Stoné (1977-80)	20
I	, ,	

### MATHIEU RETURNS WITH AN IMPACT

S Tyrann Mathieu had started every game this season and had just recently begun to display the form that made him a Defensive Player of the Year candidate in 2015 when he suffered a shoulder iniury vs. the Panthers in Week 8 that has kept him out of three of the last four games.

Working his way back from the knee injury that ended his 2015 campaign early, Mathieu began playing his normal safety spot closer to the line of scrimmage for the first time in Week 5 at San Francisco. In the Cardinals victory over the Jets in Week 7 he led the team with six tackles, two passes defensed and also recorded his first INT of the 2016 campaign.



<u>In his first game back from the shoulder injury at Atlanta in Week 12, Mathieu</u> <u>registered two tackles, a tackle for loss, a sack and a pass defensed in perhaps</u> his most productive outing of the season. However, he re-injured the shoulder, forcing him out of action in last week's game vs. Washington.

### All-Pro Season Cut Short in 2015

Mathieu had an All-Pro season in '15 despite the torn ACL he suffered while recording an INT at Philly in Week 15. Mathieu was named to his first career Pro Bowl and earned first-team All-Pro honors from the Associated Press.

In 14 games played last season, Mathieu registered 89 tackles, a team-high 16 passes defensed, 5 INTs (TD), 11 tackles for loss and a forced fumble. His five INTs were tied for third in the NFC at the time of the injury.

### NFC Interception Leaders in 2015 (at time of injury)

Rnk_	Player (Team)	IŇ.
L	Kurt Coleman (Car)	7
2	Trumaine Johnson (StL)	6 <b>5</b>
3t	Tyrann Mathieu (AZ)	5
3t	Rashad Johnson (AZ)	5
2t	Josh Norman (Car) ´	4
2t	Earl Thomas (Sea)	4
P†	Luke Kuechly (Car)	4

### **MATHIEU'S 2015 SEASON HIGHLIGHTS**

### **NFC Player of the Month**

Mathieu was named the "NFC Defensive Player of the Month" for his performance in November. He helped lead the Cardinals to an undefeated record in November (4-0) by posting 27 tackles (24 solo), two INTs and five passes defensed. He became just the second player in team history to be named "Defensive Player of the Month" (Kwamie Lassiter, 2001).

### Wreaking Havoc in the Division

In five division games last season, Mathieu registered four INTs (1 TD), 33 tackles, eight passes defensed and a forced fumble. Mathieu finished the Cardinals Week 12 victory over San Francisco with a career-high 13 tackles, an INT, two passes defensed and a tackle for loss.

### A Career Performance Against the Niners in Week 3

Mathieu played the best game of his NFL career against the 49ers in Week 3, finishing with five tackles, a tackle for loss and two INTs. He returned the first of his two INTs 33 yards for a TD. Mathieu was named NFC Defensive Player of the Week for his effort against the Niners.

### JONES HAVING AN ALL-PRO YEAR

When the Cardinals completed a trade with the Patriots to acquire Pro Bowl LB Chandler Jones in March, they acquired one of the NFL's premier pass rushers. So far this season, Jones has more than lived up to his billing as one of the league's premiere perimeter defenders.

Through 12 games, Jones has 41 tackles, a teamhigh 12 tackles for loss, a team-high 8.0 sacks, three forced fumbles, two fumble recoveries, 11 QB pressures and 19 QB hits. According to ProFootballReference.com, Jones and Oakland's Khalil Mack are the only players in the NFL this season with at least 8.0 sacks, three forced fumbles and two fumble recover-



In the Cardinals matchup against the Vikings in Week 11, Jones recorded five tackles, a sack, two tackles for loss and a forced fumble. That came one week after he posted his 11th career multi-sack performance and first as a member of the Cardinals.

### Jones Career Multi-Sack Games

Sacks	Opponent	Date
3.0	at Buffalo	9/20/15
2.5	at Indianapolis	10/18/15
2.0	San Francisco	11/13/16
2.0	Tennessee	12/20/15
2.0	Miami	10/29/15
2.0	at Minnesota	9/14/14
2.0	Pittsburgh	11/3/13
2.0	at NY Jets	10/20/13
2.0	NY Jets	9/12/13
2.0	at Seattle	10/14/12
1.5	Miami	12/14/14

### AMONG THE NFL SACK LEADERS

Since entering the NFL in 2012, Jones has collected 44.0 sacks, 13 forced fumbles, four fumble recoveries and 256 tackles.

He joins Houston's J.J. Watt, Denver's Von Miller, Washington's Ryan Kerrigan Through the first 12 games this season, Golden has totaled 50 tackles, 11 tackand Cincinnati's Carlos Dunlap as the only five players in the NFL with 200+ tackles, 40+ sacks and 11+ forced fumbles since 2012.

Dating back to the 2013 season, his second in the NFL, Jones now has 38.0 sacks. That is the sixth-best total in the NFL during that span.

### NFL Leaders - Sacks (2013-16)

Rnk	Player (Team)	Sacks
1	J.J. Watt (Hou)	50.0
2	Justin Houston (KC)	44.5
3t	Von Miller (Den)	42.5
3t	Ryan Kerrigan (Was)	41.5
5	Róbert Quinn (LA)	38.5
6	Chandler Jones (AZ)	38.0

### A VERSATILE DEFENDER

When the Cardinals selected **Deone Bucannon** in the first round (27th overall) of the 2014 NFL Draft, he became just the second safety ever selected by the team in the first round - and first since 1978.

As a rookie in 2014, Bucannon was named the PFWA's All-Rookie team at safety after recording 75 tackles, 2.0 sacks, a forced fumble and a fumble recovery. What made Bucannon so unique during his inaugural season was his ability to play inside the box as a dollar linebacker.

Bucannon flourished in that role again last season as the team utilized a player with a rare combination of size and speed.



In his second NFL season, Bucannon led the team with 127 total tackles. He also tied for the team lead with 17 tackles for loss, while adding three forced fumbles, two fumble recoveries, three sacks and an INT he returned 39 yards for a TD. Bucannon led or tied for the team lead in tackles in eight of 16 games last season and he had at least seven tackles in 12 of 16 games.

According to Stats, Inc., Bucannon and Carolina first-team All-Pro LB Thomas Davis were the only players in the NFL last season with 100+ tackles, 3.0+ sacks, an INT, and at least three forced fumbles.

In Week 5 at San Francisco this season, Bucannon established a new career high with 15 total tackles. Two games later he matched that total, as he finished the game against the Seahawks in Week 7 with 15 tackles. After totaling 21 tackles through the first four games, Bucannon now has 73 tackles in the last eight contests - and leads the team with 94 tackles on the season.

### **GOLDEN BEGINS ON A SACK SPREE**

Second-year LB Markus Golden registered 2.0 sacks of 49ers QB Blaine Gabbert in Week 5, giving him at least one sack in each of the first five games this season. That represents the longest streak in franchise history to begin a season and it tied the second-longest streak in franchise history overall.

The streak came to an end in Week 6 vs. the Jets.

### Franchise Record—Consecutive Games with a Sack

гіан	chise Record—consecutive dames with a sack	
<u>Rnk</u>	Player (Year)	<u>Gms</u>
1	DE Curtis Greer (Games 13-16, 1984-Games 1-3, 1985)	7
2t	LB Markus Golden (Games 1-5, 2016)	5
2t	DE Chike Okeafor (Games 12-16, 2006)	5
2t	DE Curtis Greer (Games 6-10, 1984)	5
2t	DE Al Baker (Games 12-16, 1984)	5
6t	LB Chandler Jones (Games 1-4, 2016)	4
6t	LB John Abraham (Games 7-10, 2013)	4
6t	DT Darnell Dockett (Games 8-11, 2009)	4
6t	DE Bertrand Berry (Games 1-3, 6, 2008)	4
6t	DE Bertrand Berry (Games 11-14, 2004)	4
6t	DE Simeon Rice (Games 1-4, 1996)	4
6t	DL Eric Swann (Games 10-13, 1995)	4
6t	DE Curtis Greer (Games 2-5, 1983)	4
	, ,	

Despite playing in just 12 games season, Golden has already established a career-high with 7.0 sacks (had 4.0 in 15 games as a rookie in 2015). He joined DE Curtis Greer (6.5 in 1983) as the only players in franchise history with at least 6.0 sacks through the first five games of a season.

Before he was held without a sack in Week 6 against the Jets, Golden had at least a partial sack in seven consecutive games dating back to last season. He has 9.0 sacks in his last 16 games overall, after totaling 1.0 sack in his first nine career games.

Golden also finished the game vs. San Francisco with career-highs in both tackles (11) and sacks (2.0) while adding three tackles for loss.

les for loss, 7.0 sacks, a pass defensed, two forced fumbles, a fumble recovery.

17 QB pressures and 16 QB hits.

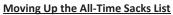
### HISTORIC PERFORMANCE IN WEEK 5

Arizona's longest tenured defensive player (only All-Pro WR Larry Fitzgerald has spent more seasons with the team), DT **Calais Campbell** is in his ninth season with the Cardinals and has appeared in 134 games with the team.

Perhaps none of those games was more impressive than the outing he put together in the Cardinals victory over San Francisco in Week 5. His final tally was four tackles, 2.0 sacks, two tackles for loss, two QB hits, an INT and a safety.

Since individual sacks became an official statistic in 1982, Campbell became just the second player

with 2.0+ sacks, an INT and a safety in a game, joining Baltimore's Adalius Thomas (2.0 sacks, INT, safety) who did so on 9/17/06 vs. Oakland.



Campbell has 4.0 sacks so far this season and 52.5 sacks for his career. He sits alone in third place on the franchise career sacks list.

### Franchise Career Leaders—Sacks

Rnk	Sacks	Player, Years
1	66.0	Freddie Joe Nunn, DE, 1985-93
2	53.5	Simeon Rice, DE, 1996-2000
3	52.5	Calais Campbell, DT, 2008-16
4	50.5	Curtis Greer, DE, 1980-88
5	47.5	Ken Harvey, LB, 1988-93

### **Defending the Pass**

Dating back to 2011, Campbell has registered 35 passes defensed. Among all NFL defensive linemen, only Houston's J.J. Watt and the NY Giants Jason Pierre-Paul have more in that span. Campbell is tied for the team lead with seven passes defensed in 2016.

### NFL Leaders—Passes Defensed, D-Line (2011-16)

Rnk	Player (Team)	PD
1	J.J. Watt (Houston)	45
2	Jason Pierre-Paul (NY Giants)	36
3	Calais Campbell (Àrizona)	35
4	Carlos Dunlap (Cin)	31
5	Cameron Jordan (New Orleans)	26



### CATANZARO CONNECTS FROM 60

K Chandler Catanzaro connected on a 60-yard FG in the fourth quarter against the Bills in Week 3. It represents the second-longest FG in franchise history (Jay Feely, 61 yards).

Franchise Record—Longest FG

<u>Rnk</u>	<u>Player</u>	Dist	<u>Opponent</u>
1	Jay Feely	61	10/14/12 vs. Buf
2	<b>Chandler Catanzaro</b>	60	9/25/16 at Buf
3t	Jay Feely	55	12/12/10 vs. Den
3t	Néil Rackers	55	10/24/04 vs. Sea (2)
3t	Greg Davis	55	9/17/95 at Det `
2t	Greg Davis	55	12/19/93 at Sea



Prior to hitting the 60-yard against Buffalo, Catanza-

ro's career-long was 51 yards. He entered the game having made two FGs of 50+ yards in his career.

Catanzaro became just the 14th player in NFL history to connect on a FG attempt of 60+ yards. It was just the 16th FG of 60+ yards in NFL history.

All-Time FGs of 60+ Yards

<u>Rnk</u>	Player (Team)	<u>Dist</u> 64	<u>Opponent</u>
1	Matt Prater (Den)	64	12/8/13 vs. Tennessee
2t	David Akers (SF)	63	9/9/12 at Green Bay
2t	Sebastian Janikowski (Oak)	63	9/12/11 at Denver
2t	Jason Elam (Den)	63	10/25/98 vs. Jacksonville
2t	Tom Dempsey (NO)	63	11/8/70 vs. Detroit
6	Matt Bryant (TB)	62	10/22/06 vs. Philadelphia
7t	Greg Zuerlein (StL)	61	11/8/15 at Minnesota
7t	Justin Tucker (Bal)	61	12/16/13 at Detroit
7t	Jay Feely (Ari)	61	10/14/12 vs. Buffalo
7t	Sebastian Janikowski (Oak)	61	12/27/09 at Cleveland
11t	Chandler Catanzaro (AZ)	60	9/25/16 at Buffalo
11t	Greg Zuerlein (StL)	60	9/30/12 vs. Seattle
11t	Dan Carpenter (Mia)	60	12/5/10 vs. Cleveland
11t	Rob Bironas (Ten)	60	12/3/06 vs. Indianapolis
11t	Morten Anderson (NO)	60	10/27/91 vs. Chicago
11t	Steve Cox (Cle)	60	10/21/84 at Cincinnati

Catanzaro's 60-yarder against the Bills in Week 3 marked just the fourth FG of 60+ yards made in the last four seasons.

### THIRD GAME WINNER FOR CATANZARO

Third-year K Chandler Catanzaro made all three FG attempts (39, 19 and 34 yards) in the win over the 49ers in Week 10. His 34-yard FG as time expired gave the Cardinals the 23-20 victory. It was the third game-winning FG in Catanzaro's career.



Opponent	Finai	<u>Game-winner</u>
11/13/16 vs. SF	23-20	34 yards with 0:00 remaining
12/10/15 vs. Min	23-20	47 yards with 1:23 remaining
11/22/15 vs. Cin	34-31	32 yards with 0:06 remaining



### **Breakout Year in 2015**

K Chandler Catanzaro connected on 28 FG attempts and tied the franchise record with 53 PATs in '15. His 137 points ranked third in the NFL in 2015.

NFL Leaders - Scoring (2015)

<u>Rnk</u>	Player (Team)	Pts (Scores)
1	Stephen Gostkowski (NE)	151 (33 FG, 52 PAT)
2	Graham Gano (Car)	146 (30 FG, 56 PAT)
3	Chandler Catanzaro (AZ)	137 (28 FG, 53 PAT
4	Blair Walsh (Min) ` ´	135 (34 FG, 33 PAT)
5	Josh Brown (NYG)	134 (30 FG, 44 PAT

Catanzaro's 137 points in 2015 represent the second-highest single-season total in franchise history. Only Neil Rackers (140 in 2005) scored more points in a season.

### MEDIA GUIDE AVAILABLE ONLINE

The Arizona Cardinals 2016 Media Guide is available online through the team's official website. The guide can be accessed by visiting the following link: http://www. azcardinals.com/news/media-guide.html.

The 2016 version of the media guide contains:

- --Front Office/Coaching/Player Bios
- --2015 Season in Review
- --Team Records
- -- Franchise History
- --Media Contacts, Stadium Info, NFL Weekly Schedule



### ONE OF THE BEST IN THE GAME

In December of 2015, CB Justin Bethel signed a three-year contract extension that keeps the three-time Pro Bowler in Arizona through the 2018 season.

The Cardinals sixth-round selection (177th overall) in the 2012 NFL Draft, Bethel has been named to the Pro Bowl as a special teamer each of the last three seasons. Now in his fifth NFL season, Bethel has registered 76 special teams tackles, three blocked FGs and a blocked PAT on special teams. He has led the Cardinals in special teams tackles each of the last three seasons and leads the way in 2016 with nine through 12 games.



- Career Highlights

   The Cardinals first selection of the sixth round (177th overall) of the 2012 draft, Bethel has played in all 76 games in four-plus seasons and totaled 76 like three blocked FGs, a blocked PAT, three forced fumbles special teams tackles, three blocked FGs, a blocked PAT, three forced fumbles and two fumble recoveries on special teams. He has led the team in special teams tackles each of the last three years, including a career-best 21 in 2013.
- Posted the first blocked PAT of his career in the Cardinals matchup vs. the Vikings in Week 11.
- Joins current Cardinals radio analyst Ron Wolfley (1986-89) as the only players in franchise history to earn multiple Pro Bowl selections as a special teams player.
- Saw most significant playing time on defense of his career in 2015, starting five games during the season and both playoff contests. Totaled 29 tackles, two INTs (one returned for TD) and nine passes defensed.
- Signed three-year contract extension with the Cardinals on 12/5/15 that keeps him under contract through the 2018 season.

### ARIZONA BLOCK PARTY

Dating back to 2008, the Cardinals have blocked an NFL-high 19 FG attempts. After registering three blocked kicks in '14, Arizona registered multiple kicks in seven consecutive seasons (2008-14), including five seasons with at least three blocks in that span.

### Most Blocked FG Attempts (2008-present)

INIOST E	olockea ru <i>i</i>
Block	Team
19	Arizona
12	Seattle
11	Chicago
9	Buffalo
9	NY Giants
9	Oakland



Arizona has blocked 22 total kicks (19 FG, 2 Punts, 1 PAT) since 2008, also an NFL-high. CB Justin Bethel blocked his first career PAT at Minnesota in Week 11.

### Most Blocked Kicks (FG, PAT, Punt) - 2008-present

Block	<u>Team</u>	Type '
22	Arizona	FG (19), Punt (2), PAT (1)
21	Oakland	FG (9), Punt (7), PAT (5)
21	Seattle	FG (12), Punt (8), PAT
19	Chicago	FG (11), PAT (5), Punt (3)
17	Miami	Punt (9), FG (6), PAT (2)
17	NY Giants	FG (9), PAT (5), Punt (3)
17	Tampa Bay	Punt (10), PAT (4), FG (3)

Of the Cardinals 19 blocked FG attempts since 2008, the team has gotten nine from CB Justin Bethel and DT Calais Campbell.

### **Bethel's Blocked FG Attempts**

### 11/2/14 @ Dallas

With Arizona holding a 14-10 lead, Cowboys K Dan Bailey lined up for a 35-yard FG attempt with just three seconds remaining in the first half. Bethel came around the end and blocked the kick, preserving the Cards four-point lead.

### 11/10/13 vs. Houston

Just like the attempt in Dallas, Houston was attempting a FG on the final play of the first half. With the Texans leading 17-14, Randy Bullock lined up for a 40-yard attempt with four seconds remaining in the second quarter. Bethel came off the edge to blocked the attempt, and Arizona would come back to win the game by three points (27-24).

### 9/15/13 vs. Detroit

The Cardinals trailed the Lions 21-19 early in the fourth quarter when Bethel blocked a 47-yard FG attempt by Detroit's David Akers. Two possessions later, Arizona scored the go-ahead TD in the 25-19 win.

### Campbell with a Half Dozen

Standing 6-8, Campbell has blocked six FG attempts in his career, the most recent coming in Week 1 of the '12 season vs. Seattle.

During the 2011 season, Campbell tied Seattle's Red Bryant for the NFL lead with three blocked FGs.

### ALL OR NOTHING: A SEASON WITH THE ARIZONA CARDINALS

"Has anyone ever won an Emmy and a Super Bowl in the same calendar year? Because the Cardinals have a pretty good shot, thanks to an unprecedented decision to allow NFL Films behind the scenes for their entire 2015 season. The result is a game-changing sports documentary in "All or Nothing." - Will Brinson, CBSSports.com

In a collaboration with Amazon and NFL Films, the Cardinals are featured in a groundbreaking series, *All or Nothing*, which premiered exclusively on Amazon Video in July.

Drafting off NFL Films' huge success in the sports reality genre, *All or Nothing* offers fans a glimpse into the week-to-week drama that unfolds within the lives of players, coaches and owners of an NFL franchise during the course of the regular season. It is the first series in the history of the NFL to exclusively capture the behind-the-scenes stories – both on and off the field – of a single team over the course of an entire season

"We take tremendous pride in the dedicated and talented people that make up our organization and welcomed this opportunity to showcase them," said **Michael Bidwill**. "This unprecedented look into what it takes to compete in the National Football League is something that we think viewers will find fascinating."

All eight, hour-long episodes of All or Nothing: A Season with the Arizona Cardinals are available to all Amazon Prime customers via the Amazon Video app for TVs, connected devices including Fire TV, and mobile devices or online.

The show takes viewers inside the locker room, on the sidelines, and to the homes of Cardinals players and team personnel for an extraordinary view into the NFL's regular season, one that would culminate with the NFC Championship game and ultimately become the best regular season in franchise history.

- The series picks up with the Cardinals following the season-ending injury to QB Carson Palmer in 2014
- It follows the team's brain trust of Bidwill, general manager **Steve Keim** and head coach **Bruce Arians** starting with the 2015 NFL Draft and continuing throughout the season
- Along the way the series chronicles the on and off-field events in the lives of Arizona players, including Pro Bowlers Palmer, WR Larry Fitzgerald, CB Patrick Peterson and S Tyrann Mathieu, as well as RB David Johnson.

"This show gives customers a front row seat to some of the most exciting, never before seen, football action," said **Michael Paull**, Vice President, Digital Video at Amazon. "There is a thrilling story behind how these athletes compete on the field, and we are very excited to work with the NFL to deliver amazing programming for our customers."



All or Nothing this is available to all Amazon Prime customers.

FIND THE AMAZON HOME PAGE ON YOUR DEVICE: You can access the series from Amazon.com. If watching from a tablet or phone, download the Amazon app.

AFTER SIGNING IN, THERE ARE TWO WAYS TO FIND THE SHOW: You can search "All or Nothing" to take you to the series page. Or you can go to amazon.com/allornothing.

THERE ARE TWO VERSIONS OF THE SERIES TO CHOOSE FROM: You can pick the "Unrated" version, which includes the blue language uttered by Bruce Arians and others. You can pick the "Rated" TV-14 version, which edits the mature language and content. Viewers can also choose to watch with the dialogue in Spanish. All choices are available on the "All or Nothing" page on Amazon.com.

<u>FOR MORE SPECIFIC INSTRUCTIONS FOR VARIOUS DEVICES:</u> Visit www.amazon.com/howtostream to see Amazon's instructions for accessing Amazon from other devices, such as Amazon Fire, game consoles and smart TVs.

INTERNATIONAL INFORMATION: The series is available now on both amazon.co.uk and amazon.de in English. It is also available on amazon.co.jp in Japanese and German.

### **REACTION TO CARDINALS AND ALL-OR-NOTHING SERIES**

"The entire series reaches its hilt with Fitzgerald's catch-and-run, but most of my favorite parts of All or Nothing happen in those quiet moments when the players get together. These take place everywhere — from the practice field to the locker room to various meetings — and are tiny pieces of football nerdery that fans rarely get to see." - Robert Mays, TheRinger.com

"After watching the new All or Nothing series from the Arizona Cardinals, NFL Films, and Amazon.com, one word best describes the most appropriate reaction: More. All or Nothing cements the Cardinals as a team that will attract a lot attention far beyond its home market." - Mike Florio, ProFootballTalk.com

"It has long been established that NFL Films is one of the best things the league has going for it. Along those lines, "Hard Knocks," the now-annual behind-the-scenes look at one team's training camp and preseason has become an incredibly popular franchise. But now NFL Films has taken things one step further, giving viewers an all-access pass for an entire season. The franchise to agree to such a thing? The Arizona Cardinals. Whether you're a fan of the Cardinals or not, if you love "Hard Knocks," "All or Nothing" is even better." - Shalise Manza Young, Yahoo!Sports.com

"All or Nothing" is "Hard Knocks" on steroids. Covers every game like a movie. I was blown away. - Peter Schrager, @PSchrags

Would've loved to have played for this man @BruceArians. #NoRiskIt #NoBiscuit - Dwayne "The Rock" Johnson, @TheRock

This new Amazon show is really great. Highly recommend it. No doubt the future of Sports TV. - Ariel Helwani, @arielhelwani

I'm three episodes into Amazon's "All of Nothing" series on the @AZCardinals & it is absolutely superb. Can't recommend it enough. - Jimmy Traina, @JimmyTraina

Mannnnn, I can't wait for you guys to see #AllOrNothing. Incredible story and even better storytelling. - Rand Getlin, @Rand\_Getlin

It's great in the summer to disconnect & take a break from football ... or watch @NFLFilms' #AllorNothing. So good. - Ian Rapoport, @RapSheet

Just finished All Or Nothing, Fantastic job, NFL Films. Steve and Ed would be proud. - Paul Domowitch, @pdomo

About to hit @amazon - a series about @AZCardinals 2015 March to the NFC Champ gm - it's fantastic. Fans get to see way behind the curtain!!! - Joe Buck, @Buck







### **CARDINALS PLAYER NOTES – OFFENSE**

### **Quarterbacks**

**QB Carson Palmer** – Set single-season franchise records in 2015 with 4,671 passing yards, 35 TD passes and a 104.6 passer rating. Was named second-team All-Pro and earned third career Pro Bowl selection. Threw for 300 yards and three TDs in Week 13 win vs. Was, his 48<sup>th</sup> career 300-yard and 21<sup>st</sup> with the Cardinals (second-most in team history). Ranks 14<sup>th</sup> all-time in passing yards and TD passes.

**QB Drew Stanton** – In his fourth year as Cardinals No. 2 QB. Started Week 5 win at SF and threw two TD passes in place of injured Carson Palmer. Saw most extensive action of his career in 2014, playing in nine games with eight starts.

### **Running Backs**

**RB Andre Ellington** – Topped 1,000 yards from scrimmage in his first two seasons. Moved into No. 2 RB spot after Chris Johnson was placed on IR in Week 5.

**RB David Johnson** – Leads NFL with 1,709 yards from scrimmage and 15 total TDs (11 rushing, four receiving). Has recorded 100+ yards from scrimmage in all 12 games, one shy of tying Edgerrin James (2005) for the longest streak in NFL history to open a season. Has four 100-yard rushing games this season, including three straight in Games 5-7, with a season-high 157 yards in Week 5 win at SF.

RB Stepfan Taylor – Fourth-year pro is a key special teams performer and had career-high four TDs in 2014.

RB Kerwynn Williams - Played in 17 games the last three seasons with the Cardinals as a reserve RB and on special teams.

### **Wide Receivers**

**WR John Brown** – Pittsburg St product had seven TD receptions and 1,003 receiving yards in 2015 for his first career 1,000-yard season. Tied career high with 10 catches for 144 yards in Week 4 vs. LA.

WR Marquis Bundy - Rookie free agent spent most of season on practice squad before moving to active roster in Week 12.

**WR** Larry Fitzgerald – A nine-time Pro Bowler (the most in team history), he is the franchise's all-time leader in receptions, receiving yards, TDs and 100-yard receiving games. Moved into third all-time in receptions and became youngest in NFL history with 1,100 catches in Week 13 win vs. Was. Leads team with 88 receptions for 880 yards and five TDs this season.

**WR Michael Floyd** – Now in his fifth season, led the team with five 100-yard games last season (all in his last eight games played). Tied for second on the team with four TD catches this year and had season-high 101 yards on five receptions in Week 10 win vs. SF.

WR Brittan Golden - Elevated from practice squad in Week 5. Had 49-yard kickoff return in Week 11 at Min.

WR J.J. Nelson – 2015 fifth-round pick has three TD catches this season, including 42-yarder that helped seal Week 13 win vs. Was.

### **Tight Ends**

TE Darren Fells – Former college basketball player set career highs with 21 catches for 311 yards and three TDs in 2015.

**TE Jermaine Gresham** – Two-time Pro Bowler leads the team's TEs with 27 receptions for 264 yards and two TDs in 2016, with 21 of those catches coming in the last six games.

TE Hakeem Valles - Rookie free agent moved up from practice squad prior to Week 5 win at SF.

### Offensive Line

C Evan Boehm - Fourth-round pick from Missouri established a school record with 52 consecutive starts for the Tigers.

**G Taylor Boggs** – Five-year veteran re-signed in Week 9 after spending preseason with Cardinals.

T D.J. Humphries – 2015 first-round pick from Florida has started every game this season (first 10 at RT, last two at LT)

**G Mike Iupati** – Starting LG earned fourth consecutive Pro Bowl selection in 2015, becoming first Cardinals OL to earn Pro Bowl honors since Lomas Brown in 1996.

T Ulrick John - Signed off Dolphins practice squad in Week 6 and has started last two games at RT.

C A.Q. Shipley - Starting C in every game in 2016 after playing in 12 games last year, serving mainly as a FB/lead blocker.

**G Cole Toner** – Fifth-round pick became first offensive lineman from Harvard drafted since Matt Birk was chosen in 1998.

T/G Earl Watford – Fourth-year pro has started six games at RG this season.

G John Wetzel – Started five games this season at three different spots (LG, LT, RG), including the last two at RG.

### **CARDINALS PLAYER NOTES – DEFENSE**

### **Defensive Line**

**DT Calais Campbell** – Earned second consecutive Pro Bowl selection in 2015 and ranks third in franchise history with 52.5 career sacks. Forced a fumble on a sack in Week 13 win vs. Was that helped set up a Cardinals go-ahead TD.

DT Rodney Gunter - 2015 fourth-round pick from Delaware St started 11 games at NT as a rookie last year.

DT Josh Mauro - Started nine games in 2016. Played in 14 games in 2015, recording 22 tackles and a sack.

DT Robert Nkemdiche - First-round pick from Ole Miss was a two-time first-team All-SEC and second-team All-America selection.

DT Corey Peters - Returned after missing all of 2015 season with a torn Achilles and has started 10 games.

DT Olsen Pierre - Made 53-man roster after spending most of 2015 on Cardinals practice squad.

**DT Frostee Rucker** – 11<sup>th</sup>-year pro started 13 games last season and has 9.0 sacks in four seasons since signing with the Cardinals.

DT Ed Stinson - Third-year pro from Alabama played 15 games in 2015, collecting 20 tackles and a sack.

NT Xavier Williams - Made the team as an undrafted free agent in 2015 and has played in 10 career games.

### **Linebackers**

**\$LB Deone Bucannon** – 2014 first-round pick had career-high 15 tackles each in Week 5 at SF and Week 7 vs. Sea and leads Cardinals with 94 tackles this season. Had team-best 127 tackles last season while adding three sacks and an INT (returned for TD).

**LB Markus Golden** – 2015 second-round pick is second on the team with career-high 7.0 sacks this year, including at least one in each of the first five games this season.

LB Zaviar Gooden - Third-year pro elevated from practice squad in Week 11 after Gabe Martin was placed on IR.

**LB Chandler Jones** – Had a sack in each of the first four games and leads the team with 8.0 sacks and three forced fumbles this season. Acquired in trade with the Patriots in March, had career-high 12.5 sacks in 2015 to earn his first career Pro Bowl selection.

LB Kareem Martin – Converted to OLB in 2015 after playing on the D-line as a rookie. Had first sack of the season in Week 8 at Car.

LB Kevin Minter – 2013 second-round pick started every game the last two seasons and has career-high 3.5 sacks this year.

LB Sio Moore - Fourth-year veteran signed with Cardinals in Week 12. Spent time with Colts and Chiefs in 2016.

LB Alex Okafor - Fourth-year pro had his best season in 2014 when he led the team with eight sacks.

### **Defensive Backs**

**CB Justin Bethel** – Three-time Pro Bowl special teamer is leading Cardinals in special teams tackles (nine) for fourth straight season. Recorded fourth career blocked kick when he blocked PAT in Week 11 at Min.

S Tyvon Branch – Free-agent signing from KC was on injured reserve (groin) from Weeks 5-12 before returning in Week 13 win vs. Was.

**CB Marcus Cooper** – Fourth-year pro was acquired in a trade with the Chiefs just prior to the season. Tied for team lead with three INTs, including two (one returned for TD) in Week 2 win vs. TB when he was named NFC Defensive Player of the Week.

**S Tony Jefferson** – Has played in every game since making the team as a rookie free agent in 2013. Ranks second on the team with 76 tackles and also has 11 tackles for loss, two sacks, two forced fumbles and two fumble recoveries.

S Tyrann Mathieu – Named first-team All-Pro and earned first career Pro Bowl honor in 2015 after recording 89 tackles, a sack and five INTs. Collected first INT of the season in Week 6 win vs. NYJ.

**CB Patrick Peterson** – Started every game since being selected fifth overall in the 2011 draft and has three INTs this season, including one to seal Week 13 win vs. Was. Chosen to fifth straight Pro Bowl and earned third career first-team All-Pro selection in 2015.

**CB Tharold Simon** – LSU product was claimed off waivers from Seattle in Week 2.

S D.J. Swearinger - Fourth-year pro is tied for team lead with three INTs on the season, including one in Week 12 at Atl.

CB Brandon Williams – Third-round pick is in just his second year playing CB after converting from RB at Texas A&M.

### <u>CARDINALS PLAYER NOTES – SPECIALISTS</u>

**LS Aaron Brewer** – Signed with Cardinals in Week 4 after serving as Denver's long snapper the last four seasons.

P Drew Butler - Punted in first three games this season before being waived/injured in Week 5. Re-signed in Week 11.

**K Chandler Catanzaro** – 2014 rookie free agent ranked third in the NFL with 137 points in 2015. Made career-long 60-yard FG in Week 3 at Buf (second-longest FG in franchise history) and is 15-19 on FGs this season, including 34-yard game-winner in Week 10 vs. SF.

# ARIZONA CARDINALS 2016 TRANSACTIONS

Fri Dan 2	Anticoded C. Tracer Branch (music) from the IB/Design atod For Between list
Fri., Dec. 2	Activated S Tyvon Branch (groin) from the IR/Designated For Return list
Tue., Nov. 29	Re-signed WR Chris Hubert to the practice squad
Mon., Nov. 28 Fri., Nov. 25	Released S Christian Bryant  Floweted WR Marguin Rundy to the active restor from the practice agued and released WR Chris Hubert
Tue., Nov. 22	Elevated WR Marquis Bundy to the active roster from the practice squad and released WR Chris Hubert  Signed LB Sio Moore and waived LB Joplo Bartu (hamstring) with an injury settlement. Signed LB Reshard Cliett to the practice squad
Fri., Nov. 18	Elevated LB Zaviar Gooden to the active roster from the practice squad and placed LB Gabe Martin (knee) on injured reserve
Wed., Nov. 16	Signed WR Jaron Brown to a one-year contract extension
Tue., Nov. 15	Re-signed P Drew Butler and released P Ryan Quigley
Tue., Nov. 1	Re-signed G Taylor Boggs and elevated S Christian Bryant from the practice squad to the active roster. Placed TE Ifeanyi
146., 1404. 1	Momah (wrist) and T Jared Veldheer (triceps) on injured reserve. Signed LB Zaviar Gooden and TE Brian Leonhardt to the practice squad and released G/T Martin Wallace from the practice squad
Wed., Oct. 26	Elevated WR Chris Hubert from the practice squad to the active roster and re-signed G/T Martin Wallace to the practice squad
Tue., Oct. 25	Placed WR Jaron Brown (knee) on injured reserve. Re-signed WR Chris Hubert to the practice squad and released G/T Martin Wallace from the practice squad
Wed., Oct. 12	Re-signed QB Zac Dysert to the practice squad
Tue., Oct. 11	Re-signed RB Kerwynn Williams
Mon., Oct. 10	Released QB Zac Dysert and signed G/T Martin Wallace to the practice squad
Sat., Oct. 8	Signed G/T Ulrick John from Miami's practice squad and placed G Evan Mathis (ankle) on injured reserve
Thu., Oct. 6	Elevated TE Hakeem Valles from practice squad to active roster and released RB Kerwynn Williams
Tue., Oct. 4	Elevated QB Zac Dysert and WR Brittan Golden from the practice squad to the active roster and re-signed RB Kerwynn Williams. Placed S Tyvon Branch (groin) and RB Chris Johnson (groin) on injured reserve and waived P Drew Butler (calf) with an injury settlement. Signed S Christian Bryan to the practice squad
Mon., Oct. 3	Signed LB Cap Capi to the practice squad
Thu., Sept. 29	Signed G Kaleb Johnson to the practice squad
Wed., Sept. 28	Signed LB Joplo Bartu, LS Aaron Brewer and P Ryan Quigley and placed LB Alani Fua (knee) on injured reserve
Tue., Sept. 27	Elevated TE Ifeanyi Momah from the practice squad to the active roster, placed TE Troy Niklas (wrist) on injured reserve and released LS Kameron Canaday and S Marqui Christian. Signed LB Cam Johnson to the practice squad and released LB Shaq Riddick from the practice squad
Wed., Sept. 14	Awarded waiver claim on CB Tharold Simon from Seattle and waived/injured LB Lamar Louis (quad)
Tue., Sept. 13	Re-signed WR Marquis Bundy to the practice squad and released WR Chris Hubert from the practice squad
Mon., Sept. 12	Re-signed CB Trevon Hartfield to the practice squad and released QB Aaron Murray from the practice squad
Tue., Sept. 6	Signed QB Zac Dysert and QB Aaron Murray to the practice squad
Sun., Sept. 4	Re-signed WR Chris Hubert, WR Brittan Golden, CB Harlan Miller, TE Ifeanyi Momah, RB Elijhaa Penny, T Givens Price, LB Shaq Riddick and TE Hakeem Valles to the practice squad
Sat., Sept. 3	Released 22 players: QB Matt Barkley, C Taylor Boggs, CB Cariel Brooks, DT Red Bryant, WR Marquis Bundy, LB Donald Butler, S Chris Clemons, T Rob Crisp, S Matthias Farley, WR Brittan Golden, CB Trevon Hartfield, WR Chris Hubert, G Antoine McClain, CB Harlan Miller, TE Ifeanyi Momah, RB Elijhaa Penny, T Givens Price, LB Shaq Riddick, WR Jaxon Shipley, TE Hakeem Valles, RB Kerwynn Williams, CB Ronald Zamort. Waived/injured LB Tristan Okpalaugo (knee).
Fri., Sept. 2	Agreed to a trade with Kansas City to acquire CB Marcus Cooper for an undisclosed conditional draft pick in the 2018 NFL Draft
Tue., Aug. 30	Placed CB Elie Bouka (leg) on injured reserve and reached an injury settlement with CB Alan Ball (quad)
Mon., Aug. 29	Released G Jake Bernstein, WR Amir Carlisle, TE Gerald Christian, T Clay DeBord, LS Daniel Dillon, DT Iosia Iosia, CB Asa Jackson, WR Franky Okafor, CB Shaun Prater, P Garrett Swanson, S Tyrequek Zimmerman. Placed CB Mike Jenkins (knee) on injured reserve and waived/injured QB Jake Coker (knee)
Tue., Aug. 16	Activated CB Justin Bethel (foot), S Tyrann Mathieu (knee), and DT Frostee Rucker (foot) from the PUP list
Mon., Aug. 15	Re-signed S Tyrequek Zimmerman and waived/injured S Durell Eskridge (arm)
Sun., Aug. 14	Signed DT losia losia and reached an injury settlement with LB Zack Wagenmann
Fri., Aug. 5	Signed WR Larry Fitzgerald to contract extension through 2017 season and QB Carson Palmer to contract extension through 2018 season
Thu., Aug. 4	Signed CB Alan Ball and released S Tyrequek Zimmerman
Tue., Aug. 2	Agreed to terms with S Tyrann Mathieu on a contract extension through the 2021 season
Sat., July 30	Signed WR Franky Okafor and released WR Rico Richardson
Wed., July 27	Signed LB Donald Butler and released LB Quayshawn Nealy
Tue., July 26	Placed CB Justin Bethel (foot), S Tyrann Mathieu (knee), DT Frostee Rucker (foot) and LB Zack Wagenmann (foot) on the Active/PUP list
Tue., July 19	Signed CB Mike Jenkins and released CB Carrington Byndom

	ARIZONA CARDINALS 2016 TRANSACTIONS (CONTINUED)
Tue., June 7	Signed WR Rico Richardson and waived WR Jeff Beathard
Thu., June 2	Signed G Jake Bernstein, WR Marquis Bundy, and S Tyrequek Zimmerman
Wed., June 1	Waived G Edawn Coughman, WR Chris King, and S Brandon Person
Mon., May 9	Signed CB Brandon Williams (third round), C Evan Boehm (fourth round) and CB Harlan Miller (sixth round) to four-year contracts. Signed WR Chris Hubert and RB Elijhaa Penny and released RB Jared Baker and LB Mike Reilly
Fri., May 6	Signed DT Robert Nkemdiche (first round), S Marqui Christian (fifth round) and G Cole Toner (fifth round) to four-year contracts
Thu., May 5	Released G John Fullington
Wed., May 4	Released CB Kevin White, CB Joel Wilkinson, C Valerian Ume-Ezeoke and S Tyrequek Zimmerman
Mon., May 2	Agreed to terms with 16 free agents: RB Jared Baker, WR Jeff Beathard, CB Eli Bouka, LS Kameron Canaday, WR Amir Carlisle, QB Jake Coker, T Clay DeBord, LS Daniel Dillon, S Matthias Farley, CB Trevon Hartfield, WR Chris King, LB Lamar Louis, T Givens Price, P Garrett Swanson, TE Hakeem Valles, CB Ronald Zamort
Mon., Apr. 18	Restricted free agents WR Jaron Brown, S Tony Jefferson and S D.J. Swearinger signed their one-year contracts for 2016. Released DT Cory Redding
Fri., Apr. 15	Released RB Marion Grice and RB Robert Hughes
Mon., Apr. 11	Hired Adrian Wilson as a scout
Thu., Mar. 17	Agreed to terms on a one-year contract with RB Chris Johnson
Wed., Mar. 16	Agreed to terms on a one-year contract with G Evan Mathis
Tue., Mar. 15	Acquired LB Chandler Jones in a trade with New England for G Jonathan Cooper and Cardinals second-round selection (61st overall) in the 2016 NFL Draft
Mon., Mar. 14	Re-signed DT Red Bryant to a one-year contract and agreed to terms with TE Jermaine Gresham on a one-year contract
Fri., Mar. 11	Re-signed DT Josh Mauro and TE Ifeanyi Momah to one-year contracts. Both players were exclusive rights free agents
Thu., Mar. 10	Signed S Tyvon Branch to a two-year contract
Tue., Mar. 8	Agreed to terms on a two-year contract with QB Drew Stanton
Thu., Mar. 3	Extended one-year contract tenders to restricted free agents WR Jaron Brown, S Tony Jefferson and S D.J. Swearinger. Also offered one-year contract tenders to exclusive rights free agents DT Josh Maruo and TE Ifeanyi Momah
Mon., Feb. 22	Re-signed P Drew Butler
Fri., Feb. 19	Signed LB Tristan Okpalaugo to a one-year contract
Tue., Feb. 16	Re-signed S Chris Clemons to a one-year contract and signed CB Joel Wilkinson
Mon., Feb. 1	Re-signed TE Darren Fells to a one-year contract and signed CB Shaun Prater to a future contract for the 2016 season
Thu., Jan. 28	Signed CB Asa Jackson to a future contract for the 2016 season
Wed., Jan. 27	Signed CB Cariel Brooks to a future contract for the 2016 season
Tue., Jan. 26	Signed CB Carrington Byndom, T Rob Crisp, S Durell Eskridge, RB Marion Grice, RB Robert Hughes, G Antoine McClain, LB Quayshawn Nealy, DT Olsen Pierre, WR Jaxon Shipley, T John Wetzel, and CB Kevin White to future contracts for the 2016 season
Thu., Jan. 7	Signed T Edawn Coughman to a future contract for the 2016 season
Tue., Jan. 5	Signed C Taylor Boggs, LB Mike Reilly, C Valerian Ume-Ezeoke, and S Tyrequek Zimmerman to future contracts for the 2016 season

### Game 1 Patriots 23, CARDINALS 21

### September 11, 2016 - University of Phoenix Stadium (64,864)

Facing the Patriots on Sunday Night Football, the Cardinals suffered a season-opening loss at home reaching the Patriots on Sunday Night Poolibal, the Cardinals stuffered a season-opening loss at nome after missing a go-ahead FG try from 47 yards out with 41 seconds remaining. Arizona had clawed back from an early deficit to take a 1-point 4<sup>th</sup> quarter lead on the second of Larry Fitzgerald's two TDs. They were the 99<sup>th</sup> and 100<sup>th</sup> career scores for the future Hall of Famer who finished with 81 yards on 8 catches. But the Patriots answered. Making his 1<sup>st</sup> career start while filling in for a suspended Tom Brady, QB Jimmy Garoppolo led the Pats on a scoring drive and they went ahead 23-21 on a FG with 3:44 to go. When AZ could not convert its FG try on the ensuing drive, the game was decided in favor of the undermanned Pats, who were without Brady, TE Rob Gronkowski and a number of others.

The Patriots scored on their first two possessions of the game to take a 10-0 lead. First Garoppolo capped an 8-play, 74-yard drive with a 37-yard TD pass to an open WR Chris Hogan down the left sideline. Then Steven Gostkowski's 47-yard FG on the next drive made it 10-0. Arizona's first 3 offensive possessions ended in punts before momentum turned with an Arizona takeaway. With 10:30 to go before Chandler Jones recovered in NE territory. A celebration penalty pushed it back to the AZ46 but the Cards were still in business. They moved to the NE3 in 10 plays - 6 of which were David Johnson runs – before Palmer connected with Fitzgerald on a TD to make it 10-7 at the half.

**Patriots** 

Palmer connected with Fitzgerald on a TD to make it 10-7 at the half.

New England opened the 3<sup>rd</sup> quarter by moving 75 yards in 9 plays and went ahead 17-7 on an 8-yard LeGarrette Blount TD run. A Cards punt turned it back to NE with 7:00 to go in the 3<sup>rd</sup>. However, a Blount fumble forced by DT Frostee Rucker on the next snap was recovered by DT Calais Campbell at the NE33. Five plays later, David Johnson punched it in from a yard out to trim the deficit to 17-13. A 53-yard Gostkowski FG with 12:35 remaining made it 20-14. On the next drive, an incredible run from Johnson covered 45 yards to the NE 12; he initially was stopped at the line of scrimmage, spun outside, steadied himself with a hand on the ground and raced down the right sideline. Four plays later, a sliding, over-the-shoulder TD catch from Fitzgerald in the corner of the end zone put AZ up 21-20 with 9:46 left. The Pats, who were 10-16 on 3<sup>rd</sup> down in the game converted 3 straight on the next drive as they moved 61 yards who were 10-16 on  $3^{rd}$  down in the game, converted 3 straight on the next drive as they moved 61 yards for a go-ahead FG that proved to be the game-winner.

23

C	ARD	INALS	0	7	7	7	2	21	
Team	Qtr.	Time	Scoring Play					Drive	Score
Patriots	1	7:34	Hogan 37-yard pass		aroppolo (Go	stkowski	kick)	8-74, 4:13	7-0
Patriots	1	1:00	Gostkowski 47-yar		,		,	12-63, 5:12	10-0
CARDS	2	4:06	Fitzgerald 3-yard p	ass fror	m Palmer (C	atanzaro	kick)	11-54, 6:20	10-7
Patriots	3	10:00	Blount 8-yard run	Gostko	wski kick) `			9-75, 5:00	17-7
CARDS	3	4:29	D.Johnson 1-yard	run (Ca	tanzaro kick	)		5-33, 1:51	17-14
Patriots	4	12:35	Gostkowski 53-yar	d FĞ		•		11-40, 6:54	20-14
CARDS	4	9:46	Fitzgerald 1-yard p	ass fror	m Palmer (C	atanzaro	kick)	7-79, 2:49	20-21
Patriots	4	3:44	Gostkowski 32-yai	d FG	,		,	13-61, 6:02	23-21

### Game 2 CARDINALS 40, Buccaneers 7 September 18, 2016 - University of Phoenix Stadium (64,230)

The Cardinals evened their record at 1-1 thanks to a 33-point home win over Tampa Bay. It was scoreless after one quarter but AZ exploded for 24 straight in the 2<sup>nd</sup> thanks to Carson Palmer TD passes to 3 different receivers and a FG. In all the Cards enjoyed a 5-0 edge in takeaways (4 Jameis Winston INTs and a fumble). The defensive hero was CB Marcus Cooper, who was acquired by the Cards in a trade with KC 16 days earlier. The 4<sup>th</sup> year player recorded a pair of INTs, including one that he returned 60 yards for a TD. Larry Fitzgerald led all receivers with 6 catches for 81 yards and a TD while David

60 yards for a TD. Larry Fitzgerald led all receivers with 6 catches for 81 yards and a TD while David Johnson had 143 scrimmage yards (98 receiving & 45 rushing). Palmer recorded win #30 in his 40<sup>th</sup> game as Cardinals starter and moved into 16<sup>th</sup> on the NFL's all-time passing yardage list passing Joe Montana The first of AZ's 5 total takeaways came on Tampa's opening drive of the game when Patrick Peterson picked a Winston deep pass intended for Mike Evans at the goal-line. Six seconds into the 2<sup>nd</sup> quarter, Fitzgerald's 4-yard TD catch opened the scoring. On the 2<sup>nd</sup> play of the next series, Winston's pass intended for Vincent Jackson was INT'd by Cooper who returned it to the TB19 and set-up a 22-yard Chandler Catanzaro FG. Down 10-0, the Bucs advanced to the AZ29 with 3:06 left before halftime and faced a 2<sup>nd</sup>-n-9. However Winston had the ball jarred loose in the pocket by a teammate and S Tony Jefferson recovered at the AZ32. A key 27-yard completion to WR Jaron Brown on 3<sup>rd</sup>-n-10 took it to the TB40, a 16-yard David Johnson run took it to the 25, and a 24-yard pass to Fitzgerald – initially ruled a TD – took it to the one. Palmer's TD pass to WR Michael Floyd on 3<sup>rd</sup> down made it 17-0 with 1:30 til intermission. Three Tampa incompletions ran just :17 off the clock and after the punt, AZ took over at its own 16 with 1:05 left. It was more than enough time for another TD as Palmer connected deep with WR Jaron Brown on a 51-yard scoring strike that made it 24-0 at the half.

Tampa opened the 3<sup>rd</sup> quarter with an 11-play, 75-yard drive that ended with their lone score of the day, a 19-yard TD pass from Winston to Evans. On the next play from scrimmage, David Johnson gathered in a short check-down from Palmer and took it 58 yards to the TB17. It led to another Catanzaro FG that made it 27-7. Tampa then moved to the AZ41 before Cooper struck again; he caught a Winston in the part is the total part in the part is the time.

FG that made it 27-7. Tampa then moved to the AZ41 before Cooper struck again; he caught a Winston pass deflected by DT Josh Mauro and returned it 60 yards for a TD. Arizona added another TD early in the when Chris Johnson's 3-yard run capped a 65-yard drive and provided the game's final score.

n

			•	•	•	•	•	
С С	ARD	DINALS	0	24	9	7	40	
Team	Qtr	. Time	Scoring Play				Drive	Score
CARDS	2	14:54	Fitzgerald 4-yard p	pass from	Palmer (Ca	atanzaro	kick) 11-67, 5:13	3 0-7
CARDS	2	11:44	Catanzaro 22-yaro				6-14, 2:21	0-10
CARDS	2	1:30	Floyd 1-yard pass	from Paln	ner (Catanz	zaro kick	8-68, 1:36	0-17
CARDS	2	0:20	JaBrown 51-yard	pass from	Palmer (Ca	atanzaro	kick) 4-74, 0:45	0-24
Bucs	3	10:01	Evans 19-yard pas	ss from W	inston (Agu	iayo kick	) 11-75, 4:59	9 7-24
CARDS	3	7:56	Catanzaro 40-yaro	l FG	, -	•	5-53, 2:05	7-27
CARDS	3	5:03	Cooper 60-yard IN					7-33
CARDS	4	12:11	CJohnson 3-yard	run (Catar	nzaro kick)		8-65, 4:47	7-40
l								

n

n

Ruccaneers

### **STATISTICS**

	NE	AZ
First Downs	19	21
3 <sup>rd</sup> Down Eff. (Pct)	10-16(63	) 6-12 (50)
Total Plays	66	59
Avg. Gain	5.5	5.8
Rushes-Yards	31-106	19-92
Net Passing Yards	257	252
Total Net Yards	363	344
Passing (A-C-I)	33-24-0	37-24-0
Sacked by Opp.	2-7	3-19
Punts-Average	2-44.5	5-36.0
Fumbles-Lost	3-2	1-0
Penalties	8-69	6-58
Time of Possession	33:59	26:01

Weather: Indoor

### RUSHING

Patriots: Blount 22-70, TD; Edelman 3-16; Garoppolo 4-12; White 1-4; Bolden 1-4. CARDS: DJohnson 16-89, TD; CJohnson 1-2; Palmer 2-1.

### **PASSING**

Patriots: Garoppolo 24-33, 264 yds, 1 TD, 0

CARDS: Palmer 24-37, 271 yds, 2 TD, 0 INT.

### **RECEIVING**

Patriots: Edelman 7-66; White 5-40; Hogan 3-60, TD; Amendola 3-48; Bennett 3-14; Mitchell 2-33; Garoppolo 1-3.

CARDS: Fitzgerald 8-81, 2 TD; DJohnson 4-43; Gresham 4-41; Floyd 3-61; Ellington 2-8; Jabrown 1-18: Nelson 1-11: JoBrown 1-8.

### **INTERCEPTIONS**

Patriots: None. CARDS: None.

### **STATISTICS**

	ТВ	AZ
First Downs	21	20
3 <sup>rd</sup> Down Eff. (Pct)	5-13 (38)	6-14 (43)
Total Plays	76	65
Avg. Gain	4.0	6.4
Rushes-Yards	21-85	29-101
Net Passing Yards	221	315
Total Net Yards	306	416
Passing (A-C-I)	52-27-4	35-19-0
Sacked by Opp.	3-22	1-4
Punts-Average	6-47.0	6-46.5
Fumbles-Lost	1-1	0-0
Penalties	5-39	3-30
Time of Possession	30:57	29:03

Weather: Indoor

### RUSHING

Bucs: Rogers 2-29; Sims 9-24; Martin 7-23; Winston 3-9.

CARDS: CJohnson 16-54 TD; DJohnson 12-45; Ellington 1-2.

### **PASSING**

Bucs: Winston 27-52, 243 yds, 1 TD, 4 INT. CARDS: Palmer 18-31, 308 vds, 3 TD, 0 INT; Stanton 1-4, 11 yds, 0 TD, 0 INT.

### **RECEIVING**

Bucs: Evans 6-70, TD; Humphries 6-67; Jackson 4-44; Brate 3-16; Sims 3-4; Shepard 2-16; Sefarian-Jenkins 2-14; Shorts 1-12. CARDS: Fitzgerald 6-81, 1 TD; Fells 4-31; DJohnson 3-98; JaBrown 2-78, TD; Floyd 2-8, TD; JoBrown 1-14; Ellington 1-9.

### **INTERCEPTIONS**

Bucs: None

CARDS: Cooper 2-83, TD; Peterson 1-25; Swearinger 1-0.

### Game 3 Bills 33, CARDINALS 18 September 25, 2016 - New Era Field (68,647)

In a week 3 road game against Buffalo, the Cardinals fell behind early and could never catch up. The

Bills notched their first win of the year with the 33-18 victory while Arizona fell to 1-2.

After the teams exchanged punts on the game's first 4 series, Buffalo took over at its own 22. On the first play, QB Tyrod Taylor rushed 49 yards to the AZ29 setting up a 19-yard Dan Carpenter FG. Buffalo's next drive started near midfield and one play after a 24-yard completion to WR Robert Woods took it to the AZ24, LeSean McCoy ran 24 yards for a TD. Leading 10-0, the Bills took over at the AZ 39 following a 31-yard Brandon Tate return of a Drew Butler punt; Butler injured his ankle on the play and K Chandler Catanzaro had to handle punting duties the rest of the way. The Bills could not capitalize on that field position though, as Patrick Peterson's 1-handed INT while tip-toeing down the right sideline ended the position though, as Patrick Peterson's 1-handed INT while tip-toeing down the right sideline ended the threat. AZ couldn't stop Buffalo on its next drive that also began with a short field. After taking over at their own 48, the Bills went up 17-0 when McCoy's 5-yard TD run capped a 6-play, 52-yard scoring drive. To that point, the Cardinals offense had failed to pick up a first down on its first 6 possessions of the game, However AZ would trim the deficit to 17-7 late in the 2<sup>nd</sup> with a lengthy 17-play drive that consumed 9:34

However AZ would trim the deficit to 17-7 late in the 2<sup>rd</sup> with a lengthy 17-play drive that consumed 9:34 and ended with David Johnson's 4-yard scoring run.

While AZ got the ball to start the 3<sup>rd</sup>, it was the Bills who got the first points when Taylor scrambled for a 20-yard TD on 3<sup>rd</sup>-n-4. Now trailing 23-7, the Cards advanced to the BUF7 but could not convert on 2<sup>nd</sup>-n-1 on 3<sup>rd</sup>-n-1. On the ensuing FG try, a high snap was ultimately recovered but Buffalo's Aaron Williams at the 47 and he raced 53 yards for a TD to make it 30-7 with 2:25 left in the 3<sup>rd</sup>. Forced to go no-huddle, the Cards quickly moved 83 yards in 6 plays and David Johnson's 22-yard TD run made it 30-16 after the 2-point try was unsuccessful. Catanzaro then hit a 60-yard FG - one yard shy of the club record - that made it a 14-point game with 10:36 remaining. Four plays into the next Bills drive, AZ let a golden opportunity slip through its hands when Tyrann Mathieu forced a Taylor fumble but could not gather the loose ball before it went out of bounds. Another Carnenter FG with just inside of 5 minutes to play made it 33-16 and while a went out of bounds. Another Carpenter FG with just inside of 5 minutes to play made it 33-16 and while a late Arizona safety and long return on the free kick would make it interesting, the Cards would not

seriously threaten.

CARDINALS		INALS	0	7	6	5	18	
Bills			10	7	13	3	33	
Team Bills Bills Bills CARDS Bills CARDS CARDS CARDS CARDS Bills CARDS	Qtr 1 1 2 2 3 3 4 4 4	10:31 2:25	Scoring Play Carpenter 19-yard F McCoy 24-yard run (MCCoy 5-yard run (MCCoy 5-yard run (MCCoy 5-yard run (MCCoy 5-yard run (MCCoy 53-yard run (MCCoy 53-yard run (MCCoy tackled in Extension Player 19-yard F McCoy tackled in Extension Player 19-yard F	(Carpe Darpe n (Cat kick fa fumbl un (pa G G	nter kick) <sup>′</sup> tanzaro kick) ailed) e return (Carp ass failed)	oenter kid	Drive 7-77, 3:51 5-53, 1:30 6-52, 2:51 17-84, 9:34 6-47, 2:49 ck) 6-83, 2:13 5-4, 2:19 4-3, 1:42	9-3 0-3 0-10 0-17 7-17 7-23 7-30 13-30 16-30 16-33 18-33

### Game 4 Rams 17, CARDINALS 13 October 2, 2016 - University of Phoenix Stadium (64,622)

In week 4, Arizona hosted the Rams for the first time since their move to Los Angeles. Like most In week 4, Arizona nosted the Rams for the first time since their move to Los Angeles. Like most match-ups between the clubs, it was a close, physical affair that came down to the wire. AZ led in most statistical categories (26-12 in 1st downs, 420-288 in total yards) but it was the Rams who made more pivotal plays and secured a win that upped their record to 3-1 and dropped the Cards to 1-3. WR John Brown led all receivers (10-144) and RB David Johnson had 124 scrimmage yards (83 rushing/41 receiving), becoming the 1st player in franchise history with 100+ in each of the season's 1st 4 games.

The scoring began when LA struck late in the 1st quarter. On 3rd-n-7 from his own 35, Rams QB Case

Keenum threw a 13-yard pass to WR Brian Quick who broke a tackle and took it the rest of the way for a Keenum threw a 13-yard pass to WR Brian Quick who broke a tackle and took it the rest of the way for a 65-yard TD. On Arizona's next series, a pair of Larry Fitzgerald receptions (22 yards) and Chris Johnson runs (26) along with a Rams personal foul took it to the LA13. Chris Johnson then ran it in from there but the TD was negated by a holding penalty. As a result, Chandler Catanzaro's 25-yard FG made it 7-3. On the next drive, a 23-yard reception by TE Lance Kendricks took it to the LA48 and on 3<sup>rd</sup>-n-12 from the LA46, Keenum found an open Kenny Britt on a 34-yarder to the AZ20. That led to a 29-yard Greg Zuerlein FG that extended the LA lead to 10-3. With 3:00 to go in the 1<sup>st</sup> half, the Cards had advanced to the LA33 but Palmer's deep pass was INT'd in the end zone by CB Trumaine Johnson. The Cards forced a 3-n-out on the subsequent Rams drive and regained possession at their own 20 with 1:48 left before intermission. Thanks largely to three John Brown receptions (15, 20, 18 yards) the Cards moved 80 yards in 8 plays and Palmer capped the drive with a 5-yard TD pass to WR Michael Floyd that tied the game at 10.

The Rams got the ball to start the 3<sup>rd</sup> quarter. After reaching the AZ43, Chandler Jones sacked Keenum forcing a fumble that he recovered himself. The Cards soon returned the favor. After they had

The Rams got the ball to start the 3rd quarter. After reaching the AZ43, Chandler Jones sacked Keenum forcing a fumble that he recovered himself. The Cards soon returned the favor. After they had reached the LA26, Palmer was sacked forcing a fumble recovered by the Rams at their own 31. Late in the reached the LA26, Palmer was sacked forcing a fumble recovered by the Rams at their own 31. Late in the 3<sup>rd</sup>, the Cards again marched deep into LA territory. The biggest play came on 3<sup>rd</sup>-n-3 from the AZ39 when Palmer lofted a 24-yard pass to WR JJ Nelson who tapped his toes at the LA37. A 24-yard David Johnson catch-n-run took it to the LA4 but AZ had to settle for another short Catanzaro FG that put the Cards up 13-10 on the last play of the 3<sup>rd</sup> quarter. Early in the 4<sup>th</sup>, the Rams went for it on 4<sup>th</sup>-n-5 at the AZ39 but turned it over on downs when Patrick Peterson knocked down a deep pass attempt. Three plays later though a David Johnson fumble turned it back over to the Rams at their own 41. LA would punt it back to the Cards but on 3<sup>rd</sup>-n-6 at the AZ39, Palmer was sacked and suffered a head injury that would sideline him for the rest of the day. Adding insult to the injury, Tavon Austin returned the ensuing punt 47 yards to the 34 and a tacked-on facemask penalty took it to the AZ19 with 5:09 left. Five plays later, Keenum's 4-yard TD pass to Quick made it 17-13 with 2:36 left. Drew Stanton came on to replace Palmer but on his 6<sup>th</sup> play was INT'd by S Mark Barron. After a 3-n-out and 3 AZ timeouts, the Cards took over at their own 31 with 1:01 left but they could not advance further than the LA37.

Rams			7	3	0	7	17	
C	CARD	INALS	0	10	3	0	13	
Team Rams CARDS Rams CARDS CARDS Rams	1	Time 1:59 12:18 8:42 0:24 0:00 2:36	Scoring Play Quick 65-yard pa Catanzaro 25-yar Zuerlein 29-yard Floyd 5-yard pas Catanzaro 21-yar Quick 4-yard pas	rd FG FG s from Palı rd FG	mer (Cata	nzaro kick)	<b>Drive</b> 6-90, 3:28 12-68, 4:40 8-64, 3:37 8-80, 1:24 12-72, 2:33 5-19, 2:33	7-0 7-3 10-3 10-10 10-13 17-13

### **STATISTICS**

First Downs 3rd Down Eff. (Pct) Total Plays Avg. Gain Rushes-Yards Net Passing Yards Total Net Yards Passing (A-C-I) Sacked by Opp. Punts-Average Fumbles-Lost Penalties	77 4.5 22-88 260 348 50-26-4 5-27 6-35.3 3-0 8-50	BUF 16 4-13 (31) 61 4.9 32-208 88 296 25-14-1 4-31 5-35.6 3-0 9-75
Time of Possession	34:00	26:00

Weather: Sunny &clear; 64 degrees, 44% humidity, winds NNE 8 mph.

### **RUSHING**

CARDS: DJohnson 19-83, 2 TD; CJohnson 2-5: Butler 1-0.

Bills: McCoy 17-110, 2 TD; Taylor 9-76, TD; Gillislee 3-20: JWilliams 3-2.

### **PASSING**

CARDS: Palmer 26-50, 287 yds, 0 TD, 4 INT. Bills: Taylor 14-25, 119 yds, 0 TD, 1 INT.

### **RECEIVING**

CARDS: Fitzgerald 7-60; JoBrown 6-70; Floyd 4-65; JaBrown 3-49; DJohnson 3-28; Fells 2-

Bills: Woods 6-51; Powell 3-28; McCoy 3-6; O'Leary 1-28; Goodwin 1-6.

### INTERCEPTIONS

CARDS: Peterson 1-0.

Bills: Gilmore 2-48; Graham 1-0; White 1-0.

### **STATISTICS**

First Downs 3rd Down Eff. (Pct) Total Plays Avg. Gain Rushes-Yards Net Passing Yards Total Net Yards Passing (A-C-I) Sacked by Opp. Punts-Average	LA 12 6-14 (43) 55 5.2 23-41 247 288 30-18-0 32-19 6-46.2	AZ 26 6-13 (46) 75 5.6 25-118 302 420 47-27-3 3-23 4-42.3
, , , ,		

Weather: Indoor

### RUSHING

Rams: Gurley 19-33; Keenum 3-14; Austin 1-(-

CARDS: DJohnson 17-83; CJohnson 6-34; Fitzgerald 1-1; Ellington 1-0.

### **PASSING**

Rams: Keenum 18-30, 266, 2 TD, 0 INT. CARDS: Palmer 23-36, 288 yds, 1 TD, 1 INT; Stanton 4-11, 37 yds, 0 TD, 2 INT.

### **RECEIVING**

Rams: Kendricks 5-52; Gurley 5-49; Britt 4-82; Quick 2-69, 2TD; Austin 2-14;

CARDS: JoBrown 10-144; Fitzgerald 5-62; DJohnson 4-41; Floyd 3-36, TD; Fells 2-7; Nelson 1-24; JaBrown 1-7; Ellington 1-4.

### INTERCEPTIONS

Rams: Barron 1-1; TJohnson 1-0; McDonald 1-0

CARDS: None.

### Game 5 CARDINALS 33, 49ers 21 October 6, 2016 - Levi's Stadium (70,178)

This Thursday night tilt in San Fran was a match-up of 1-3 teams desperate for a win. The Cardinals were on the road with just three days of preparation and without starting QB Carson Palmer who suffered a concussion the previous Sunday. But Arizona came through with a series of game-changing plays and again relied heavily on the combination of 13<sup>th</sup>-year WR Larry Fitzgerald and 2<sup>nd</sup>-year RB David Johnson. Those two combined for 266 of AZ's 296 yards from scrimmage and scored all 4 Cardinals TDs. Defensively, AZ sacked 49ers QB Blaine Gabbert 7 times – 2 each for DT Calais Campbell & LB Markus Golden - and also came up with 3 key takeaways. Cards back-up QB Drew Stanton delivered a mistakefree, 2-TD game and was sacked just once. All of it added up to a 33-21 Cardinals victory.

While the teams would ultimately combine to score 54, points were hard to come by early as the game's first 9 possessions ended in punts. San Fran got on the scoreboard late in the 2<sup>nd</sup> quarter thanks to a 10-play, 87-yard TD drive that ended with a 9-yard Gabbert TD pass to WR Jeremy Kerley; it was the 4<sup>th</sup> connection between the two on the drive. San Fran held onto that 7-0 at the 2:00 warning and faced a 3<sup>rd</sup>-n-10 at its own 24. But Cards LB Chandler Jones then batted Gabbert's pass in the air and Campbell snatched it for an INT that gave AZ the ball at the SF21. On the very next snap, Stanton and Fitzgerald

**CARDINALS** 

hooked up on a 21-yard TD pass that tied the game going into intermission.

On the opening kickoff of the 2<sup>nd</sup> half, TE Ifeanyi Momah delivered an impressive and athletic play on kick coverage when he forced and recovered a fumble by Niners KR Chris Davis setting AZ up at the SF14. It appeared AZ would have to settle for a FG but a running-into-the-kicker penalty gave the Cards a fresh set of downs. They quickly took advantage on the next snap when Johnson ran it in from 4 yards out to give AZ a 14-7 lead. After a San Fran 3-n-out, the Cards moved 71 yards in 6 plays and went up 21-7 midway through the 3<sup>rd</sup> on a 21-yard Stanton pass to Fitzgerald. San Fran responded with its own lengthy drive, an 11-play, 82-yarder that ended with Carlos Hyde's 1-yard TD run. Down just 7, the 49ers soon got the ball back but on the 1<sup>st</sup> play of the 4<sup>th</sup> quarter, CB Marcus Cooper recorded his 3<sup>rd</sup> INT in 4 games and returned it to the SF24. That led to a 36-yard Catanzaro FG that again made it a two-score game. Another 3-n-out by the Niners was followed by a long AZ drive that consumed nearly half of the 4<sup>th</sup> quarter. On it the Cards passed once - a 21-yard catch-n-run by Johnson - and rushed 11 times including Johnson's 2-yard TD plunge that made it 31-14. The Niners added a late TD on a 1-yard Gabbert run but the Cards added the game's final points with 1:17 left when Campbell sacked Gabbert in the end zone for a safety.

14

12

49	9ers		0	7	7	7	21	
Team 49ers CARDS CARDS CARDS 49ers CARDS CARDS 49ers CARDS 49ers CARDS	2 2 3 3 3	Time 4:12 1:40 12:45 7:35 1:54 13:39 4:44 1:52 1:17	Scoring Play Kerley 9-yard pass Fitzgerald 21-yard DJohnson 4-yard Fitzgerald 29-yard Hyde 1-yard run (I Catanzaro 36-yard DJohnson 2-yard ru Gabbert 1-yard ru Gabbert sacked in	pass from run (Cata pass from Dawson k d FG run (Cata n (Dawso	m Stanton ( inzaro kick) m Stanton ( kick) inzaro kick) on kick)	(Catanzar ) (Catanzar	o kick) 1-21, 0:06 4-14, 2:10	Score 0-7 7-7 14-7 21-7 21-14 24-14 31-14 31-21 33-21

### Game 6 CARDINALS 28, Jets 3 October 17, 2016 - University of Phoenix Stadium (64,709)

In a Monday night home game against the Jets and former coordinator Todd Bowles, the Cards controlled the game from beginning to end. NY entered the night with the NFL's #2 ranked run defense, allowing just 68.4 rushing yards/game and had surrendered just 1 rushing TD in 5 games. But despite starting 2 back-up guards, the Cards offense was committed to the run and RB David Johnson rushed for 111 yards and 3 TDs. Overall, AZ enjoyed a 171-33 edge in rushing yards and did not give up a sack or commit a turnover. The defense surrendered just 230 total yards while recording a pair of takeaways and limiting the Jets to 2 for 13 on third down. It all added up to a decisive 25-point win that evened Arizona's record at 3-3 and gave the Cards their first win since 1975 over the Jets, who fell to 1-5 after dropping their

4th straight.

The Cards opened the scoring on their 2<sup>nd</sup> offensive possession of the game. On the first play after taking over at their own 42 following a Jets punt, Johnson patiently picked his way past several tackles at the line of scrimmage and exploded for a 58-yard TD jaunt down the left sideline. His run gave AZ its first points in the1st quarter in 2016. The Jets trimmed it to 7-3 early in the 2<sup>nd</sup> quarter when Nick Folk's 39-yard FG capped a 7-play, 50-yard drive. On the ensuing drive, AZ moved 75 yards in 11 plays and punctuated it with a 2-yard Johnson TD run. The Cards took that 14-3 lead into the halftime locker room.

After the Jets opened the 3<sup>rd</sup> quarter with a 3-n-out, AZ took over at its own 32. The Cards would chew more than half of the 3<sup>rd</sup> quarter off the clock with a 14-play drive that ended with Johnson's 3<sup>rd</sup> rushing TD of the game, this one from 2 yards out. Down 21-3, the Jets moved deep into AZ territory on their next possession but on 3<sup>rd</sup> nor from the A714 safety DJ Swearinger INT'd a Ryan Fitznatrick pass in the end

of the game, this one from 2 yards out. Down 21-3, the Jets moved deep into AZ territory on their next possession but on 3<sup>rd</sup>-n-7 from the AZ14, safety DJ Swearinger INT'd a Ryan Fitzpatrick pass in the end zone to kill the threat. For the 2<sup>nd</sup> straight possession, the Cards would launch a 14-play drive, this time moving 89 yards thanks in large part to four John Brown receptions that gained 47 yards. It ultimately ended when Carson Palmer and WR Michael Floyd connected on a 9-yard TD pass. Fitzpatrick was then pulled in favor of Geno Smith for what would be NY's final possession of the game. It ended when safety Tyrann Mathieu intercepted Smith to cap the complete team win.

Palmer returned to action after missing the previous game (concussion) and completed 23 of 34 passes for 213 yards; he had a TD but no INTs and was not sacked. Larry Fitzgerald was again the game's leading receiver with 6 catches for 49 yards. Referee Jerome Boger and his crew also played a prominent role in the game, marching off 19 total penalties for 147 yards.

Λ

Jets	U	3	U	U	3	
CARDINALS	7	7	7	7	28	
Team         Qtr. Time           CARDS         1         9:51           Jets         2         12:06           CARDS         2         6:43           CARDS         3         5:24           CARDS         4         8:20	Scoring Play DJohnson 58-yar Folk 39-yard FG DJohnson 2-yard DJohnson 2-yard Floyd 9-yard pas	run (Cata run (Cata	nzaro kick nzaro kick	}	<b>Drive</b> 1-58, 0:12 7-50, 3:11 11-75, 5:23 14-68, 7:37 14-89, 7:26	Score 0-7 3-7 3-14 3-21 3-28

### **STATISTICS**

	AZ	SF
First Downs	17	25
3 <sup>rd</sup> Down Eff. (Pct)	5-16 (31)	4-14 (29)
Total Plays	66	74
Avg. Gain	4.4	3.9
Rushes-Yards	37-172	36-151
Net Passing Yards	116	135
Total Net Yards	288	286
Passing (A-C-I)	28-11-0	31-18-2
Sacked by Opp.	1-8	7-27
Punts-Average	9-42.4	7-49.9
Fumbles-Lost	2-0	2-1
Penalties	7-50	4-34
Time of Possession	31:44	28:16

Weather: Clear; 75 degrees, 34% humidity, winds WNW 16 mph.

### RUSHING

CARDS: DJohnson 27-157, 2 TD; Ellington 6-19; Taylor 2-(-2); Stanton 2-(-2). 49ers: Hyde 22-78, TD; Gabbert 10-70, TD; Davis 2-4; Draughn 2-(-1).

CARDS: Stanton 11-28, 124 yds, 2 TD, 0

49ers: Gabbert 18-31, 162 yds, 1 TD, 2 INT.

### **RECEIVING**

CARDS: Fitzgerald 6-81, 2 TD; DJohnson 3-28; JoBrown 1-11; Gresham 1-4. 49ers: Kerley 8-102; Hyde 6-36; Patton 2-16; Celek 1-4; Bell 1-4.

### **INTERCEPTIONS**

CARDS: Cooper 1-12; Campbell 1-1... 49ers: None.

### **STATISTICS**

	NYJ	ΑZ
First Downs	11	28
3 <sup>rd</sup> Down Eff. (Pct)	2-13 (15)	6-11 (55)
Total Plays	52	70
Avg. Gain	4.4	5.7
Rushes-Yards	14-33	35-171
Net Passing Yards	197	225
Total Net Yards	230	396
Passing (A-C-I)	37-20-2	35-24-0
Sacked by Opp.	1-8	0-0
Punts-Average	7-42.1	5-40.0
Fumbles-Lost	1-0	3-0
Penalties	10-83	9-64
Time of Possession	23:58	36:02

Weather: Indoors

### RUSHING

Jets: Forte 9-19; Powell 3-10; Fitzpatrick 1-2; GSmith 1-2.

CARDS: DJohnson 22-111, 3 TD; Ellington 5-25; Nelson 2-23; Taylor 2-14; Palmer 3-(-1); Stanton 1-(-1).

### **PASSING**

Jets: Fitzpatrick 16-31, 174, 0 TD, 1 INT; GSmith 4-6, 31 yds, 0 TD, 1 INT. CARDS: Palmer 23-24, 213 yds, 1 TD, 0 INT; Stanton 1-1, 12 yds, 0 TD, 0 INT.

Jets: Peake 5-43: Anderson 4-24: BMarshall 3-70; Enuwa 3-42; Powell 3-12; JMarshall 1-11; Forte 1-3.

CARDS: Fitzgerald 6-49; JoBrown 5-54; JaBrown 4-35; DJohnson 3-27; Floyd 2-22, TD: Nelson 2-16: Gresham 1-14: Fells 1-8.

### INTERCEPTIONS

Jets: None

CARDS: Swearinger 1-13; Mathieu 1-4.

### Game 7 CARDINALS 6, Seahawks 6 (OT) October 23, 2016 – University of Phoenix Stadium (65,089)

CARDINALS 6, Seahawks 6 (OT)

October 23, 2016 – University of Phoenix Stadium (65,089)

The Cards hosted Seattle in a pivotal week 7 showdown on Sunday Night Football. A Seahawks win would give them a 5-1 record and commanding lead atop the NFC West. An AZ win would pull the Cards to within half a game of the division lead approaching the season's midway point. But in one of the most unusual and unbelievable games in recent memory, the teams would leave University of Phoenix Stadium with neither a victory nor defeat. They fought to a 3-3 tie through 4 quarters before each squad hit a FG on its opening possession of overtime. Improbably, though, the teams would trade misses on short gamewinning FG tries to close the extra period and the contest ended in a rare 6-6 tie. It was the first tie in Seahawks history and Arizona's first since 1986.

By nearly every statistical measure, the Cardinals dominated the game. They ran 90 offensive plays to Seattle's 57, owned a huge time of possession advantage (46:21-28:39) and against the league's #11 defense had a 443-257 edge in total yards. RB David Johnson carried much of the offensive load with 131 rushing yards and 58 receiving. Defensively, Arizona was completely dominant. AZ forced punts on the 1<sup>181</sup> nine Seattle possessions and didn't allow Seattle to cross midfield until a 4<sup>19</sup> quarter blocked punt set them up at the 22. But the Cardinals could not capitalize and let multiple opportunities for points slip away. The first of those came early in the 2<sup>101</sup> quarter when they reached the SEA21 but Chandler Catanzaro's 39-yard FG try was blocked by LB Bobby Wagner who leapt over the long snapper. It was initially penalized but the flag was picked up by referee Terry McAulay. A 46-yard Catanzaro FG on the next AZ possession would put the Cards up 3-0. They had a chance to add to the lead right before the half after reaching the SEA25 but a Seattle sack resulted in the half expiring before the Cards could try a FG.

On their opening drive of the 3<sup>10</sup> quarter, the Card

FG try with just seconds remaining was wide left and the game ended deadlocked at 6.

Seahawks CARDINALS	0	0 3	0	3 0	3	6 6	
	Hauschka 40-yard Catanzaro 45-yar	d FG d FG		-	<b>Drive</b> 15-53 4-0, 0 9-48, 9-57,	3, 8:24 ):33 3:37	9-3 3-3 3-6 6-6

### Game 8 Panthers 30, CARDINALS 20 October 30, 2016 - Bank of Stadium (74,088)

A week after battling the Seahawks for 75 minutes in a 6-6 Sunday night tie, the Cardinals traveled across the country for an early Sunday game against the Panthers who were coming off a bye. A rematch of the previous year's NFC Championship Game, Carolina scored the game's initial 24 points. The first 7 of them came on the contest's opening drive when officials mistakenly awarded Carolina a 46-yard fumble return TD on a play that was actually an incomplete forward pass. Two short Jonathan Stewart TD runs and a Graham Gano FG made it 24-0 with 2:45 left in the 1<sup>st</sup> half. But the Cards gamely battled back and while they outscored the Panthers 20-6 the rest of the way, it was not enough to make up the entire deficit. The loss dropped AZ to 3-4-1 at the season's midway point while Carolina improved to 2-5.

On the 5<sup>th</sup> play of the game, Carson Palmer was under pressure and tossed a short pass forward to David Johnson that fell incomplete. However, referee Walt Coleman and umpire Carl Paganelli ruled it a fumble that LB Thomas Davis returned 46 yards for a TD. Despite a technical issue that kept the network feed from the instant replay booth, replay official Lou Nazzaro chose to confirm the ruling on the field rather than stop the game for Coleman to review it. The Cards would then pick up just 2 first downs on their next 4 possessions - all of which ended in punts - while the Panthers added to their early lead. With 2:45 left in the 1<sup>st</sup> half and down 24-0, the Cards moved 75 yards in 9 plays as Palmer's 5-yard TD pass to

2:45 left in the 1st half and down 24-0, the Cards moved 75 yards in 9 plays as Palmer's 5-yard TD pass to WR JJ Nelson made it 24-7 at intermission.

The Panthers added Gano FGs on their opening 2 drives of the 3<sup>rd</sup> quarter to go up 30-7. Late in the quarter, Palmer again capped a 75-yard drive with a TD pass to a wide receiver, this time a 17-yarder to John Brown that made it 30-14. After a Panther 3-n-out, AZ found itself with a 1st-n-10 at the Carolina 46 to start the 4<sup>th</sup> quarter. But Coleman and his crew flagged the Cards on 3 straight plays to kill that drive. Their next would start at their own 8 but Palmer moved them 92 yards in 14 plays and with 5:01 left, another TD pass to Nelson made it 30-20 after the 2-point try failed. With3:19 left, a Stewart fumble forced and recovered by S Tony Jefferson gave it to AZ at the CAR40. However, on the next play Palmer was INT'd at the line by DT Kony Ealy to dash any comeback hopes. Palmer would finish with 363 yards passing and 3 TDs but was under duress much of the afternoon and was sacked 8 times. AZ was also hampered by 10 TDs but ẃas under duréss much of the afternoon and was sacked 8 times. AZ was also hampered by 10 total penalties flagged by Coleman and his mates.

CARDINALS	0	7	7	6	20	
Panthers	14	10	6	0	30	
Team         Qtr. Time           Panthers         1         11:48           Panthers         2         11:05           Panthers         2         2:45           CARDS         2         0:20           Panthers         3         11:56           Panthers         3         7:18           CARDS         3         1:45           CARDS         4         5:01	Scoring Play TDavis 46-yard fur Stewart 2-yard run Stewart 1-yard run Gano 43-yard FG Nelson 5-yard pas Gano 52-yard FG Gano 21-yard FG JoBrown 17-yard p Nelson 4-yard pas	(Gano ki (Gano ki s from Pa	ck) ck) almer (Cata Palmer (0	anzaro kic Catanzaro	8-41, 3:04 9-55, 3:07	9-7 0-7 0-14 0-21 0-24 7-24 7-27 7-30 14-30 20-30

### **STATISTICS**

	SEA	ΑZ
First Downs	11	23
3 <sup>rd</sup> Down Eff. (Pct)	3-14 (21)	10-21 (48)
Total Plays	57	90
Avg. Gain	4.5	4.9
Rushes-Yards	19-52	37-132
Net Passing Yards	205	311
Total Net Yards	257	443
Passing (A-C-I)	37-24-0	49-29-0
Sacked by Opp.	1-20	4-31
Punts-Average	9-46.0	7-32.7
Fumbles-Lost	2-0	1-0
Penalties	10-90	6-45
Time of Possession	28:39	46:21

Weather: Indoors

### **RUSHING**

Seahawks: Michael 16-52; Collins 1-2;

Prosise 1-0; Wilson 1-(-2).

CARDS: DJohnson 33-113; Palmer 1-8;

Ellington 2-7; Nelson 1-4.

### **PASSING**

Seahawks: Wilson 24-37, 225 yds, 0 TD, 0

CARDS: Palmer 29-49, 342 yds, 0 TD, 0

### **RECEIVING**

Seahawks: Baldwin 6-69; Graham 5-53; Kerse 3-51; Michael 3-3; Prosise 2-17; Lockett 2-13; Richardson 1-10; McEvoy 1-10; Wilson 1-(-1).

CARDS: Fitzgerald 9-70; DJohnson 8-58; Floyd 5-65; Nelson 3-84; Momah 2-50; Gresham 2-15.

### INTERCEPTIONS

Seahawks: None CARDS: None

### STATISTICS

	AZ	CAR
First Downs	22	19
3 <sup>rd</sup> Down Eff. (Pct)	4-12 (33)	6-14 (43)
Total Plays	64	64
Avg. Gain	5.3	5.5
Rushes-Yards	10-24	36-141
Net Passing Yards	316	208
Total Net Yards	340	349
Passing (A-C-I)	46-35-1	27-14-0
Sacked by Opp.	8-47	1-4
Punts-Average	6-43.1	3-52.3
Fumbles-Lost	2-1	1-1
Penalties	10-88	5-40
Time of Possession	29:12	30:48

Weather: Clear & sunny, 85 degrees, 53% humidity, wind 5 mph SW.

### **RUSHING**

CARDS: DJohnson 10-24.

Panthers: Stewart 25-95. 2 TD: Newton 7-43; Tolbert 2-2; Whittaker 2-1.

### **PASSING**

CARDS: Palmer 35-46, 363 yds, 3 TD, 1

Panthers: Newton14-27, 212 yds, 0 TD, 0

### **RECEIVING**

CARDS: Fitzgerald 10-74; Nelson 8-79, 2 TD; DJohnson 7-84; JoBrown 4-49, TD; Gresham 3-32; Golden 2-29; Ellington 1-16. Panthers: Ginn 5-53; Funchess; Benjamin 2-73; Stewart 1-25; Olsen 1-11; Whittaker1-9; CBrown 1-2.

### INTERCEPTIONS

CARDS: None. Panthers: Ealv 1-7.

### Game 9 CARDINALS 23, 49ers 20

### November 13, 2016 - University of Phoenix Stadium (64,709)

Coming off their bye, the Cardinals opened the 2<sup>nd</sup> half of the season at home against the 49ers. They took a 14-0 lead early in the 2<sup>nd</sup> quarter but allowed SF to stay close and the Niners eventually tied the game at 20 with 1:55 left. However, that was enough time for AZ to move into position for a game-winning FG try and Chandler Catanzaro's 34-yarder won it as time expired. The victory upped the Cards record to 4-4-1 and kept them in the thick of the playoff race while SF dropped its 8th straight to fall to 1-8.

The 49ers seemed intent on not letting the Cards beat them on the ground which opened up AZ's passing game. Larry Fitzgerald caught 12 passes for 133 yards while fellow WR Michael Floyd also eclipsed 100 yards (5-101). Both delivered athletic and critical receptions throughout the game including on the vital game-winning drive. Carson Palmer threw for 376 yards while David Johnson scored 2 TDs.

The team's traded punts on the game's first 4 drives before AZ opened the scoring with a 3-yard Palmer-to-Johnson TD pass on 3<sup>rd</sup>-n-goal. Later in the 1<sup>st</sup> quarter, Jeremy Kerley fumbled a SF punt return and Gabe Martin recovered at the AZ44. A defensive pass interference call on the next snap moved it 38 vards to the SF 18 and on the next play Johnson burst down the left sideline, diving to the pylon for

yards to the SF 18 and on the next play Johnson burst down the left sideline, diving to the pylon for another TD. The Niners answered on the ensuing drive by moving 75 yards in 6 plays and Kerley's 17-yard TD catch of a Colin Kaepernick pass made it 14-7. After the teams traded FGs, AZ led 17-10 with 1:32 remaining in the 1<sup>st</sup> half and got the ball back at its own18 and 2 timeouts. Palmer then completed 7 of 8 passes for 68 yards – including 3 for 40 yards to Floyd – as part of an 81-yard drive that ended with a 19-yard Catanzaro FG as the half expired.

The Cards were poised to add to their 20-10 lead early in the 3<sup>rd</sup> when a flea flicker to Fitzgerald picked up 33 yards to the SF7 but 2 plays later Palmer lost a fumble on a sack by LB Eli Harold. The 49ers would convert the turnover into a 53-yard Phil Dawson FG that made it a 7-point game. Late in the 3<sup>rd</sup> Palmer appeared to hit WR JJ Nelson for a key pick-up but instead the pass ricocheted off Nelson's chest to S Eric Reid for an INT. The 49ers did not capitalize and with 3:24 left, the Cards held a 20-13 lead and had it Eric Reid for an INT. The 49ers did not capitalize and with 3:24 left, the Cards held a 20-13 lead and had it near midfield. But Palmer was INT'd by LB Gerald Hodges and the 49ers took over at their own 43 with 3:13 remaining. By the 2-minute warning they had reached the AZ4 and on 3<sup>rd</sup>-n-2 from there, Kapernick ran it in to tie the game at 20. After the kickoff, the Cards took over at their own 15 with 1:51 left and 3 timeouts. Palmer would complete 4 of his next 6 passes for 60 yards to move into FG range. The first of those completions was a huge leaping catch by Floyd near the sideline that moved it from the AZ15 to 41. AZ ultimately advanced to the SF16 before Catanzaro hit the 34-yard game-winner at the gun.

C	ARD	INALS	7	13	0	3	23		
Team CARDS CARDS 49ers CARDS 49ers CARDS 49ers 49ers 49ers CARDS	1	Time 3:55 14:42 12:12 8:28 1:32 0:00 8:40 1:55 0:00	Scoring Play DJohnson 3-yard DJohnson 18-yard Kerley 17-yard pa Catanzaro 39-yard Dawson 49-yard F Catanzaro 19-yard Dawson 53-yard F Kaepernick 4-yard Catanzaro 34-yard	d run (Cata ss from Ka d FG FG d FG G d run (Daw	anzaro kìck aepernick (	()	1-56 kick) 6-75 8-54 15-5 10-8 5-45 7-57	1, 6:04 5, 0:18	9-7 0-7 0-14 7-14 7-17 10-17 10-20 13-20 20-20 20-23

10

## Game 10 Vikings 30, CARDINALS 24 November 20, 2016 – US Bank Stadium (66,808)

In week 11, the Vikings hosted Arizona in their inaugural season at US Bank Stadium. The game pitted a pair of the league's top defensive teams each needing a victory to keep up with the rest of the NFC playoff pack. Against the NFL's #1 scoring defensive unit, the Cardinals produced 24 points and again enjoyed a sizable advantage in nearly every statistical category. However the Vikings produced a pair 100-yard returns within a 3-and-a-half minute stretch in the late 2nd/early 3rd to seize control. While AZ fought back and closed it to within 6, they couldn't muster a TD on either of 2 late game possessions and fell 30-24. The defeat dropped the Cards to 4-5-1 while Minnesota improved to 6-4.

Minnesota's 1<sup>st</sup> drive of the game started at the AZ44 after a Cards punt. They took advantage by moving the 44 yards in 5 plays and Sam Bradford's 16-yard pass to WR Adam Thielen gave the hosts an early 7-0 lead. The Cards answered with an 11-play, 75-yard drive that RB David Johnson capped with his early 7-0 lead. The Cards answered with an Ti-play, 79-yard drive that RB David Johnson capped with his 1-yard TD run. After a Vikings 3-n-out, Johnson carried 8 times for 54 yards on the next drive helping to set-up Chandler Catanzaro's 34-yard go-ahead FG. Midway thru the 2<sup>nd</sup>, the Vikes had advanced to the AZ31 when they ran a flea-flicker out of the wildcat formation that resulted in a 29-yard pass interference penalty that moved it to the 2. On the next play, RB Matt Asiata ran it in and the score was 13-10 after Justin Bethel blocked the PAT. The Cards were on the verge of moving back on top when they advanced to the MIN9 on the next drive but on 3rd-n-goal from there, disaster struck. Running a quick out, WR John Brown was held up by Captain Munnerlyn at the goal-line and Xavier Rhodes picked off Carson Palmer's pass intended for Brown. No flag was thrown and Rhodes returned it 100-yards for a TD in a momentous swing that made it 20-10 with 3 minutes left in the 1<sup>st</sup> half. The resilient Cards battled back. Four Johnson plays gained 42 yards (2-18 rushing/2-24 receiving) moving it to the MIN29. From there Palmer found Jermaine Gresham down the middle and the TE fought his way to the end zone for a TD.

As the 2<sup>nd</sup> half started the Cards trailed by just 3 and kicked off to the Vikings. However Cordarrelle Patterson fielded the kickoff 4 yards deep and raced 104 yards for a TD. Now down 10, the Cards needed a comeback. With 5:30 left in the 3<sup>rd</sup> they took over at their own 31 and on the 1<sup>st</sup> play Palmer went deep down the middle to Floyd but the pass was INT'd by Rhodes. The Vikings converted the takeaway into a Kai Forbath FG that made it 30-17. Later a Chandler Jones sack of Bradford caused a fumble that Deone Bucannon recovered at the MIN27 and 6 plays later, Palmer tossed a 4-yard TD pass to Johnson to make it 30-24 midway thru the 4<sup>th</sup>. The Cards would twice get the ball back but the Vikings pass rush made it impossible to erase the deficit and MIN held on for the 6-point decision.

ı	CARDINALS 1 10 0 1				24				
l	V	iking	kings 7 13 14 0				30		
l	Team	Qtr.	Time	Scoring Play				Drive	Score
l	Vikings	1	10:25	Thielen 16-yard p	pass from B	radford (F	orbath kic	ck) 5-44, 2:53	0-7
l	CARĎS	1	4:07	DJohnson 1-yard	run (Catan	zaro kick)		11-75, 6:18	7-7
l	CARDS	2	10:04	Catanzaro 34-ya	rd FG	,		12-78, 6:26	10-7
l	Vikings	2	7:16	Asiata 2-yard run	(kick block	ed)		5-75, 2:48	10-13
l	Vikings	2	3:07	Rhodes 100-yard	l ÌNT return	(Forbath k	kick)		10-20
l	CARĎS	2	0:50	Gresham 29-yard	d pass from	Palmer (C	atanzaro	kick) 7-75, 2:17	17-20
l	Vikings	3	14:47	Patterson 104-ya	ırd kickoff re	eturn (Forb	ath kick)	<b></b>	17-27
l	Vikings	3	0:04	Forbath 27-yard	FG	`	,	11-75, 5:06	17-30
١	CARĎS	4	7:24	DJohnson 4-yard	pass from	Palmer (C	atanzaro	kick) 6-27, 1:46	24-30
ĺ				•	•	`			

CARDINALS

### **STATISTICS**

	SF	AZ
First Downs	15	26
3 <sup>rd</sup> Down Eff. (Pct)	7-17 (41)	7-14 (50)
Total Plays	61	74
Avg. Gain	4.6	6.0
Rushes-Yards	28-83	23-80
Net Passing Yards	198	363
Total Net Yards	281	443
Passing (A-C-I)	30-17-0	49-30-2
Sacked by Opp.	3-12	2-13
Punts-Average	7-43.6	4-44.3
Fumbles-Lost	1-1	2-2
Penalties	9-100	2-10
Time of Possession	27:42	32:18

Weather: Indoors

### RUSHING

49ers: Kaepernick 10-55, TD; Hyde 13-14; Harris 5-14

CARDS: DJohnson 19-55, TD; Palmer 1-16; JoBrown 1-10; Ellington 2-(-1).

### **PASSING**

49ers: Kaepernick 17-30, 210 yds, 1 TD, 0

CARDS: Palmer 30-49, 376 yds, 1 TD, 2 INT.

### **RECEIVING**

49ers: Kerley 7-71, TD; McDonald 4-50; Patton 3-52; TSmith 2-26; Streater 1-11. CARDS: Fitzgerald 12-133; Floyd 5-101; DJohnson 5-46, TD; Gresham 4-37; JoBrown 2-30; Nelson 2-29.

### INTERCEPTIONS

49ers: Reid 1-13; Hodges 1-6. CARDS: None.

### **STATISTICS**

	AZ	MIN
First Downs	24	16
3 <sup>rd</sup> Down Eff. (Pct)	4-13 (31)	6-13 (46)
Total Plays	70	54
Avg. Gain	4.1	4.0
Rushes-Yards	28-135	24-72
Net Passing Yards	155	145
Total Net Yards	290	217
Passing (A-C-I)	38-20-2	28-20-0
Sacked by Opp.	4-43	2-24
Punts-Average	5-44.8	4-56.3
Fumbles-Lost	1-0	1-1
Penalties	8-96	10-73
Time of Possession	31:06	28:54

Weather: Indoors

### RUSHING

CARDS: DJohnson 22-103, TD; Ellington 5-21; Palmer 1-11.

Vikings: McKinnon 16-44; Asiata 5-20, TD; Hillman 2-9; Bradford 1-(-1).

### **PASSING**

CARDS: Palmer 20-38, 198 vds. 1 TD, 2 INT

Vikings: Bradford 20-28, 169 yds, 1 TD, 0 INT.

### RECEIVING

CARDS: DJohnson 7-57, TD; Fitzgerald 6-63; Gresham 2-33, TD; Floyd 2-21; Fells 1-22; Ellington 1-2; Nelson 1-0.

Vikings: Diggs 6-37; Thielen 5-65, TD; Patterson 4-53; Rudolph 2-12; Asiata 1-7; Ellison 1-(-2); McKinnon 1-(-3).

### INTERCEPTIONS

CARDS; None.

Vikings: Rhodes 2-100, TD.2

### Game 11 Falcons 38, CARDINALS 19 November 27, 2016 - Georgia Dome (69,233)

In week 12 at Atlanta, a Cards defense ranked #1 in the NFL in yards allowed faced a Falcons offense ranked #1 in points per game. Early on, Arizona's offense matched Atlanta's and scored on its 1<sup>st</sup> two drives for the first time in 2016. But ultimately missed opportunities, drops and untimely penalties proved to be the Cardinals undoing and they fell to 4-6-1 after being outscored 21-6 in the 2<sup>nd</sup> half.

The Cards began the game by taking the opening kickoff and moving 75 yards in 9 plays; Carson Palmer's 1-yard TD pass to TE Jermain Gresham gave them their 1<sup>st</sup> opening drive score of the season. The Falcons answered on the ensuing series when Devonta Freeman's 1-yard run capped an 11-play, 75-yard drive. After the teams traded FGs. the game was field at 10 when a short purple have Atlanta the ball at The Falcons answered on the ensuing series when Devonta Freeman's 1-yard run capped an 11-play, 75-yard drive. After the teams traded FGs, the game was tied at 10 when a short punt gave Atlanta the ball at the AZ45. Two plays later Matt Ryan hit WR Taylor Gabriel on a quick screen that he took 35 yards for a TD. Leading 17-10, Atlanta was at the AZ35 late in the 1<sup>st</sup> half when Ryan's pass bounced from WR Julio Jones to Cards S DJ Swearinger for an INT. AZ took over at its own 37 with :25 left and quickly moved into

position for a 54-yard Chandler Catanzaro FG that made it 17-13 as the half expired.

Atlanta added to its lead on its 2<sup>nd</sup> possession of the 3<sup>rd</sup> quarter when Tevin Coleman's 2-yard TD run made it 24-13. Earlier in the drive the Cards had a chance to take it away when Swearinger had his hands on a Ryan pass but could not hold on for the INT. Down 11, the Cards had the ball at the ATL40 early in the 4<sup>th</sup> and went for it on 4<sup>th</sup>-n-7 but Michael Floyd couldn't hold onto Palmer's pass and they turned it over on downs. The AZ defense forced a Falcons punt on the next ATL possession but DT Calais Campbell jumped offside to extend the drive. It ultimately ended with another Ryan-to-Gabriel TD on a screen pass and the Falcons led 31-13 midway thru the 4<sup>th</sup>. With 4:44 left, Palmer's 3-yard TD pass to David Johnson made it 31-19 after the 2-point try failed. Atlanta recovered the ensuing on-side kick try and converted the short field into another Freeman TD run 6 plays later.

RB David Johnson again led the way for the Cardinals with 58 rushing yards and another 103 on 8 catches. It put him over 100 combined yards for the 11<sup>th</sup> time in 2016, making him just the 2<sup>nd</sup> player in NFL history to top that century mark in his team's 1<sup>st</sup> 11 games of the season (Edgerrin James 2000 & '05). Larry Fitzgerald extended his streak of games with a reception to 190, tying Marvin Harrison for the 3<sup>rd</sup> longer in NFL history. He also passed Tim Brown and moved into 5<sup>th</sup> place on the NFL's all-time receptions list.

19

F	alcons		7	10	7	14	3	8	
Team CARDS Falcons CARDS Falcons Falcons Falcons Falcons CARDS Falcons Falcons	1 2 12 2 8 2 2 2 4 8 4 4 8	9:39 3:38 2:52 8:30 2:19 0:00 2:56 8:48 4:44 2:06	Scoring Play Gresham 1-yard p Freeman 1-yard r Catanzaro 25-yard Bryant 45-yard p Gabriel 35-yard p Catanzaro 54-yard Coleman 2-yard r Gabriel 25-yard pa DJohnson 3-yard Freeman 5-yard r	in (Bryant I FG isss from F I FG in (Bryant ass from F bass from	t kick) Ryan (Brya t kick) Ryan (Brya Palmer (p	nt kick) nt kick)	ick)	Drive 9-75, 5:21 11-72, 6:01 11-68, 5:46 9-48, 4:22 2-45, 0:51 4-27, 0:25 13-77, 6:05 10-60, 5:29 13-75, 4:04 6-46, 2:37	7-0 7-7 10-7 10-10 10-17 13-17 13-24 13-31 19-31

**CARDINALS** 

### **Game 12** CARDINALS 31, Redskins 23 December 4, 2016 - University of Phoenix Stadium (64,939)

In a Week 13 match-up of NFC teams fighting for their playoff lives, the Cards moved to 5-6-1 with a 31-23 home win over Washington. The Redskins fell to 6-5-1 with the loss. The tight contest featured four <sup>2</sup>2nd-half lead changes and not surprisingly came down to a handful of key plays. One of the biggest came with 3:47 left to play and AZ holding a 1-point lead. Facing a 4<sup>th</sup>-n-1 at their own 34, the Cards decided to go for it and RB David Johnson ran for a 14-yard gain. On a 2<sup>nd</sup>-n-10 three plays later Carson Palmer delivered the dagger with a 42-yard deep strike to WR JJ Nelson. Johnson topped 100 scrimmage yards for the 12<sup>th</sup> straight game, finishing with 84 and a TD rushing, and 91 with a TD receiving. Larry Fitzgerald

delivered the dagger with a 42-yard deep strike to Wik JJ Nelson. Johnson topped 100 scrimmage yards for the 12<sup>th</sup> straight game, finishing with 84 and a TD rushing, and 91 with a TD receiving. Larry Fitzgerald had a game-high 10 receptions for 78 yards and eclipsed several career milestones; he moved past Cris Carter & Marvin Harrison into 3<sup>rd</sup> on the NFL's all-time receptions list, passed Andre Johnson and moved into 10<sup>th</sup> in receiving yardage, and became the youngest in NFL history to reach 1,100 career receptions. For the 2<sup>nd</sup> straight week the Cardinals scored a TD on the game's opening series. This time it was David Johnson 1-yard run that capped a 15-play, 75-yard drive. Washington would pull to within 7-6 thanks to a pair of Dustin Hopkins FGs on consecutive drives in the 2<sup>nd</sup> quarter. Chandler Catanzaro's 28-yard FG in the closing seconds of the 1<sup>st</sup> half gave AZ a 10-6 lead at intermission.

Washington got the ball to start the 3<sup>rd</sup> quarter and on their 2<sup>nd</sup> snap, QB Kirk Cousins connected with WR DeSean Jackson on a deep ball down the middle. That 59-yard completion took it to the AZ5 and Cousins' 1-yard sneak put Washington up 13-10. AZ's next drive ended when Catanzaro just missed from 53 yards out. The Cards, however, would quickly get ball back when DT Calais Campbell sacked Cousins forcing a fumble that LB Markus Golden returned to the WAS10. That set-up a 6-yard Palmer TD pass to WR Michael Floyd. Trailing 17-13, the Redskins then moved 75 yards in 8 plays and re-took the lead late in the 3<sup>rd</sup> when Cousins hit WR Jamison Crowder down the seam with a 26-yard TD pass on 3<sup>rd</sup> down. AZ would respond with its own 75-yard drive and moved back in front thanks to a 25-yard Johnson catch-nrun TD down the right sideline. A 53-yard Hopkins FG made it a 1-point game with 6:01 remaining. Four plays into the ensuing drive, the Cards executed that crucial 4<sup>th</sup> down play and subsequent deep TD that put them up 8 with 1:56 left. It was still a one possession game when the Redskins took over at their Cousins to seal the victory.

14

3

	C	ARD	INALS	7	3	7	14	31	
F F C F C	Ceam CARDS Redskins Redskins CARDS Redskins CARDS Redskins CARDS Redskins CARDS	1 2 2 2 3 3 4	6:43 9:48 1:52 0:07 12:36 4:10 1:06 11:09 6:01 1:56	Scoring Play Johnson 1-yar Hopkins 47-ya Hopkins 20-ya Catanzaro 28- Cousins 1-yard Floyd 6-yard p Crowder 26-ya Johnson 25-ya Hopkins 53-ya Nelson 42-yard	rd FG` rd FG yard FG d run (Hopkin: ass from Palr ard pass from ard pass from rd FG	s kick) mer (Catan Cousins (I Palmer (C	Hopkins kick atanzaro kid	źk) 10-75, 4:57 10-40, 5:08	Score 0-7 3-7 6-7 6-10 13-10 13-17 20-17 20-24 23-24 23-31

n

Redskins

### STATISTICS

ΑZ	ATL
23	28
4-11 (36)	4-9 (44)
61	67
5.4	5.4
14-58	30-116
274	244
332	360
45-25-1	34-26-1
2-15	3-25
4-41.5	2-58.0
1-0	0-0
8-60	4-23
25:38	34:22
	23 4-11 (36) 61 5.4 14-58 274 332 45-25-1 2-15 4-41.5 1-0 8-60

Weather: Indoors

### RUSHING

CARDS: DJohnson 13-58: Palmer 1-0. Falcons: Freeman 16-60, 2 TD; Gabriel 1-27; Ryan 4-15; Coleman 8-9; Sanu 1-5.

### PASSING

CARDS: Palmer 24-45, 289 yds, 2 TD, 1 INT.

Falcons: Ryan 26-34, 269 yds, 2 TD, 1 INT.

CARDS: DJohnson 8-103, TD; Gresham 5-35, TD; Fitzgerald 4-53; Floyd 2-31; Nelson 2-30; Ellington 2-19; JoBrown 1-19; Golden 1-(-1).

Falcons: Sanu 8-65; Gabriel 4-75, 2 TD; JJones 4-35; Hardy 3-47; Freeman 2-17; Hooper 2-8; Coleman 2-4; Toiolo 1-18.

### INTERCEPTIONS

CARDS: Swearinger 1-1; Mathieu 0-5. Falcons: Campbell 1-7.

### **STATISTICS**

	WAS	AZ
First Downs	19	24
3 <sup>rd</sup> Down Eff. (Pct)	5-11 (45)	10-16 (63)
Total Plays	57	72
Avg. Gain	5.8	5.1
Rushes-Yards	18-87	24-88
Net Passing Yards	246	281
Total Net Yards	333	369
Passing (A-C-I)	37-21-1	46-30-0
Sacked by Opp.	2-25	2-19
Punts-Average	2-44.5	3-39.7
Fumbles-Lost	2-1	1-0
Penalties	7-35	6-51
Time of Possession	26:14	33:46

Weather: Sunny & clear, 68 degrees, 13% humidity, wind 0 mph.

### RUSHING

Redskins: Kelley 14-63; Thompson 2-24; Cousins 2-0, TD.

CARDS: DJohnson 18-84, TD; Ellington 5-5; Palmer 1-(-1).

### **PASSING**

Redskins: Cousins 21-37, 271 yds, 1 TD,1

CARDS: Palmer 30-46, 300 yds, 3 TD, 0 INT.

### **RECEIVING**

Redskins: Garcon 7-78; Davis 5-47; Crowder 3-42, TD; Grant 2-20; Jackson 1-59; Thompson 1-21; Carrier 1-6; Harris 1-(-

CARDS: Fitzgerald 10-78; DJohnson 9-91, TD; Gresham 5-52; Floyd 3-18, TD; Nelson 1-42, TD; Ellington 1-10; Fells 1-9.

### **INTERCEPTIONS**

Redskins: None. CARDS: Peterson 1-2.

23

### Arizona Cardinals / Week 13 / Through Sunday, December 4, 2016 / Regular Season

Won 5, Lost 6, Tied 1		Rushing D.Johnson	<b>No.</b> 228	<b>Yds</b> 1005	AvgLong 4.4 58t	<b>TD</b> 11
	No. Follows	C.Johnson	25	95	3.8 18	1
9/11/2016 L 21-23	New England Patriots	A.Ellington	27	78	2.9 13	0
9/18/2016 W 40-7	Tampa Bay	C.Palmer J.Nelson	10 3	34 27	3.4 16 9.0 14	0
	Buccaneers	S.Taylor	4	12	3.0 12	0
9/25/2016 L 18- 33 10/2/2016 L 13- 17	at Buffalo Bills Los Angeles Rams	J.Brown	1	10	10.0 10	0
	at San Francisco	L.Fitzgerald	2	5	2.5 4	0
10/6/2016 W 33- 21	49ers	D.Butler D.Stanton	1 3	0 -3	0.0 0 -1.0 -1	0
10/17/2016 W 28-3	New York Jets	Team	304	1263	4.2 58t	12
10/23/2016 T 6- 6	Seattle Seahawks	Opponents	312	1175	3.8 49	14
10/30/2016 L 20- 30 11/13/2016 W 23- 20	at Carolina Panthers San Francisco 49ers	Possiving	No.	Yds	Avalona	TD
11/20/2016 V 23-20 11/20/2016 L 24-30	at Minnesota Vikings	Receiving L.Fitzgerald	88	880	Avg Long 10.0 32	5
11/27/2016 L 19- 38	at Atlanta Falcons	D.Johnson	64	704	11.0 58	4
12/4/2016 W 31-23	Washington	M.Floyd	31	428	13.8 39	4
	Redskins	J.Brown	31	399	12.9 29	1
Total First Downs	Arizona Opponent 279 212	J.Gresham J.Nelson	27 21	264 315	9.8 29t 15.0 42t	2
Rushing	71 70	Ja.Brown	11	187	17.0 51t	1
Passing	178 122	D.Fells	11	92	8.4 22	0
Penalty	30 20	A.Ellington	9	68	7.6 16	0
3rd Down: Made/Att	73/168 62/161	B.Golden	3	28	9.3 17	0
3rd Down Pct. 4th Down: Made/Att	43.5% 38.5% 3/7 5/10	I.Momah T.Niklas	2 1	50 0	25.0 27 0.0 0	0
4th Down Pct.	42.9% 50.0%	C.Johnson	0	0	0.0 0	0
Possession Avg.	31:37 28:23	H.Valles	0	0	0 0	0
Total Net Yards	4429 3567	Team	299	3415	11.4 58	20
Avg. Per Game	369.1 297.3	Opponents	243	2615	10.8 65t	10
Total Plays	843 744 5.3 4.8	Interceptions	No.	Yds	AvgLong	TD
Avg. Per Play Net Yards Rushing	1263 1175	M.Cooper	3	95	31.7 60t	1
Avg. Per Game	105.3 97.9	P.Peterson	3	27	9.0 25	0
Total Rushes	304 312	D.Swearinger	3 1	13 9	4.3 12 9.0 5	0
Net Yards Passing	3166 2392	T.Mathieu C.Campbell	1	1	1.0 1	0
Avg. Per Game	263.8 199.3	Team	11	145	13.2 60t	1
Sacked/Yards Lost Gross Yards	35/249 31/223 3415 2615	Opponents	13	182	14.0 100t	1
Attempts/Completions	504/299 401/243	Punting No Y	ds Avg	n Net	TB In Lg	В
Completion Pct.	59.3% 60.6%	-	16 41.6	-	2 13 55	
Had Intercepted	13 11	D.Butler 2711	14 41.3	35.4	0 9 51	0
Punts/Average	64/40.6 60/46.3			33.0	0 0 47	-
Net Punting Avg. Penalties/Yards	36.3 42.7 79/647 90/745	Team 6425			2 22 55	
Fumbles/Ball Lost	19/6 18/9	Opponents 6027	76 46.3	3 42.7	1 18 72	0
Touchdowns	33 28	Punt Returns		C Yds	AvgLong	TD
Rushing	12 14	J.Brown		1 119	7.0 32	0
Passing	20 10	B.Golden P.Peterson	-	0 30 6 43	4.3 8 7.2 13	0
Returns	1 4	Team		7 192	6.4 32	0
Score By Periods Q1 Team 35	<b>Q2 Q3 Q4 OT Pts</b> 104 60 74 3 276	Opponents	24 2	5 233	9.7 47	0
Opponents 55	69 74 50 3 251	Kickoff Returns	No.	Yds	AvgLong	TD
Scoring TD Ru Pa	Rt PAT FG 2Pt Pts	A.Ellington	10	163	16.3 25	0
D.Johnson 15 11 4	0 0/0 0/0 0 90	B.Golden	3	84	28.0 49	0
C.Catanzaro 0 0 0	0 29/30 15/19 0 74	J.Nelson	2	53	26.5 39	0
L.Fitzgerald 5 0 5	0 0/0 0/0 0 30	J.Brown	1	51	51.0 51	0
M.Floyd 4 0 4 J.Nelson 3 0 3	0 0/0 0/0 0 24 0 0/0 0/0 0 18	P.Peterson <b>Team</b>	0 <b>16</b>	0 <b>351</b>	0 0 <b>21.9 51</b>	0 <b>0</b>
J.Gresham 2 0 2	0 0/0 0/0 0 18	Opponents	18	430	23.9 104t	1
M.Cooper 1 0 0	1 0/0 0/0 0 6					
J.Brown 1 0 1	0 0/0 0/0 0 6	Field Goals 1-1				50+
Jo.Brown 1 0 1	0 0/0 0/0 0 6	C.Catanzaro 1/ Team 1/			5 3/4 5 <b>3/4</b>	2/3 <b>2/3</b>
C.Johnson 1 1 0	0 0/0 0/0 0 6	Opponents 1/			3 7/8	4/4
C.Campbell 0 0 0 0 C.Peters 0 0 0	0 0/0 0/0 0 2 0 0/0 0/0 0 2	Fumbles Lost: C.Pal	mor 2 F	Dutlor	1   Nolcon 1	
Team 33 12 20	1 29/30 15/19 0 276	D.Johnson 1 <b>Total:</b> 6		Dutiei	i, J.iveisoii i,	,
Opponents 28 14 10	4 26/28 19/21 0 251	Opponent Fumble R		es: T.Je	fferson 2,	
2-Pt. Conversions: Team 0/		D.Bucannon 1, G.M.				ell
Sacks: C.Jones 8.0, M.Gold		1, C.Jones 1, Ch.Jo	nes 1, I.I	Momah	1 Total: 9	
K.Minter 3.5, A.Okafor 2.5, 1.0, K.Martin 1.0, D.Swearin						
Opponents: 35.0	ger 1.0 ream. 30.0,					
FF						
Passing Att C	mp Yds Cmp% Yds/Att	TD TD% Int Int%	6LongS	ack I o	st Rating	
	282 3231 61.3% 7.0	18 3.9% 11 2.4%		34/ 24		
D.Stanton 44	17 184 38.6% 4.2	2 4.5% 2 4.5%		1/	8 47.9	
	299 3415 59.3% 6.8	20 4.0% 13 2.6%		35/ 24		
Opponents 401 2	243 2615 60.6% 6.5	10 2.5% 11 2.7%	65t	31/ 22	23 76.6	

					ARI 2016 D						cs						
					(BASEI	ONC	COACH	IES FII	M RE								
Name	TT	UT	АТ	TEI	Sacks/Yds	QB QB IS INT PD FF FR PRS HITS							SPEC UT	AL	TEA FF		BP/K
Deone Bucannon	94	65	29	6	Jacks/Tus	1141	4	•	1	2	2	<b>TT</b> 2	2	Λ1		I IX	DI /IK
Tony Jefferson	76	63	13	11	2/15	-	3	2	2	1	3	4	4	-	_	_	
Kevin Minter	71	47	24	8	3.5/28		1	_	_	7	3	_	_				
Marcus Cooper	54	45	9	1	3.3/20	3	7			-	-						
Markus Golden	50	33	17	11	7/51.5	-	1	2	1	- 17	16			-	_	_	
Calais Campbell	48	35	13	11	4/25	1	7	1	1	18	20						
D.J. Swearinger	43	39	4	2	1/0	3	7	'		-	1	2	2	-	_	_	
Chandler Jones	41	32	9	12	8/59	-	2	3	2	11	19	2	_	-	_		
Patrick Peterson	33	27	6	1	-	3	7	3	2	"	19		-	-	-	-	-
Tyrann Mathieu	30	28	2	3	- 1/11	1	3	1	-	-	-	-	-	-	-	-	-
	26	23	3	1	1/11		3				1	1	1				
Tyvon Branch  Josh Mauro	26	19	3 7		-	-	3 1	-	-	4		'	1	-	-	-	-
			6	9	-	-	'	-	-	8	3	-	-	-	-	-	-
Corey Peters	22	16		5	-	-	-	-	-			-	-	-	-	-	-
Frostee Rucker	22	14	8	4	-	-	1	1	-	3	4	-	-	-	-	-	-
Alex Okafor	12	8	4	2	2.5/26.5	-	-	1	-	2	6	2	2	-		-	
Justin Bethel	11	10	1	1	-	-	2	-	-	-	-	9	9	-	1	-	1
Rodney Gunter	11	7	4	1	-	-	-	-	-	7	2	-	-	-	-	-	-
Xavier Williams	8	3	5	1	-	-	-	-	-	1	2	-	-	-	-	-	-
Ed Stinson	7	6	1	-	-	-	-	-	-	1	1	-	-	-	-	-	-
Tharold Simon	6	5	1	-	-	-		-	-	-	-	-	-	-	-	-	
Brandon Williams	5	3	2	-	-	-	1	-	-	-	-	2	2	-	-	-	-
Gabe Martin	4	1	3	-	-	-	-	-	-	-	-	2	1	1	-	1	-
Robert Nkemdiche	2	1	1	-	-	-	1	-	-	-	1	-	-	-	-	-	-
Kareem Martin	2	2	-	1	1/4	-	-	-	-	-	1	2	2	-	1	-	-
Ifeanyi Momah	-	-	-	-	-	-	-	-	-	-	-	4	4	-	1	1	
Brittan Golden	-	-	-	-	-	-	-	-	-	-	-	3	3	-	-	-	-
Zaviar Gooden	-	-	-	-	-	-	-	-	-	-	-	3	2	1	-	-	-
Ryan Quigley	-	-	-	-	-	-	-	-	-	-	-	2	2	-	1	-	-
Drew Butler	-	-	-	-	-	-	-	-	-	-	-	2	1	1	-	-	-
Christian Bryant	-	-	-	-	-	-	-	-	-	-	-	1	-	1	-	-	
Hakeem Valles	-	-	-	-	-	-	-	-	-	-	-	1	1	-	-	-	-
Kerwynn Williams	-	-	-	-	-	-	-	-	-	-	-	1	1	-	-	-	-
Aaron Brewer	-	-	-	-	-	-	-	-	-	-	-	1	1	-	-	-	-
Jaron Brown	-	-	-	-	-	-	-	-	-	-	-	1	1	-	-	-	-
Alani Fua	-	-	-	-	-	-	-	-	-	-	-	1	-	1	-	-	-
Troy Niklas	-	-	-	-	-	-	-	-	-	-	-	1	1	-	-	-	-

### Miscellaneous:

Marcus Cooper: 60-yard interception return for a TD vs. Tampa Bay, September 18

Corey Peters: Tackled RB LeSean McCoy in end zone for a safety @ Buffalo, September 25

Calais Campbell: Tackled QB Blaine Gabbert in end zone for a safety @ San Francisco, October 6

20	0160	CARD	INAL	s Re	GULA	R SE	ASON	GAM	IE-BY	-GAM	E OF	FENS	IVE S	STATS	5		
	vs. NE	vs. TB	; @ Buf	vs. LA	@ SF	7 vs. NYJ	10/23 vs. Sea	10 @ Car	3 vs. SF	:0 @ Min	.7 @ Atl	vs. Was	1 @ Mia	8 vs. NO	:4 @ Sea	vs. LA	
	9/11	9/18	//25	10/2	10/6	10/17	0/2	10/30	11/13	11/20	11/27	2/4	12/11	2/18	12/24	1/3	Totals
First Downs	21	o	ි 25	26	17	28	23	22	26	24	23	24		-	-	_	279
Rushing	6	4	5	6	10	10	6	2	4	8	3	7					71
Passing	14	15	17	17	6	14	14	19	17	12	17	16					178
Penalty	1	1	3	3	1	4	3	1	5	4	3	1					30
-	12	14	15	13	16	11	21	12	14	13	11	16			-		168
Third Downs Converted	6	6	5	6	5	6	10	4	7	4	4	10					73
Efficiency	50%	43%	33%	46%	31%	55%	48%	33%	50%	31%	36%	63%					43.5%
Fourth Downs	0	0	1	0	0	0	1 0	1	0	1	2	1					7
Converted	0	0 0%	0 0%	0	-	0%	-	1000/	_	0%	1	1000/					3
Efficiency	0%			0%	0%		0%	100%	0%		50%	100%					42.9%
Total Net Yards	344	416	348	420	288	396	443	340	443	290	332	369		[	I	1	4429
Plays	59	65	77	75	66	70	90	64	74	70	61	72					843
Avg./Play	5.8	6.4	4.5	5.6	4.4	5.7	4.9	5.3	6.0	4.1	5.4	5.1					5.3
Net Yards Rushing	92	105	88	118	172	171	132	24	80	135	58	88					1263
Attempts	19	30	22	25	37	35	37	10	23	28	14	24					304
Avg./Rush	4.8	3.5	4.0	4.7	4.6	4.9	3.6	2.4	3.5	4.8	4.1	3.7					4.2
Touchdowns	1	1	2	0	2	3	0	0	1	1	0	1					12
Net Yards Passing	252	311	260	302	116	225	311	316	363	155	274	281					3166
Sacks	3	1	5	3	1	0	4	8	2	4	2	2					35
Yards Lost	19	4	27	23	8	0	31	47	13	43	15	19					249
Gross Yards	271	315	287	325	124	225	342	363	376	198	289	300					3415
Attempts	37	34	50	47	28	35	49	46	49	38	45	46					504
Completions	24	18	26	27	11	24	29	35	30	20	25	30					299
Pct.	64.9%	52.9%	52.0%	57.4%	39.3%	68.6%	59.2%	76.1%	61.2%	52.6%	55.6%	65.2%					59.3%
Touchdowns	2	3	0	1	2	1	0	3	1	2	2	3					20
Interceptions	0	0	4	3	0	0	0	1	2	2	1	0					13
Yards Per Attempt	6.3	8.9	4.7	6.0	4.0	6.4	5.9	5.9	7.1	3.7	5.8	5.9					5.9
Kickoffs-EZ-TB	4-4-3	8-8-7	4-2-1	4-4-3	6-5-4	5-5-5	3-2-1	4-3-2	4-4-3	5-5-4	4-2-2	6-5-3					57-49-38
D. matin a	5	6	6	4	9	5	7	6	4	5	4	3					64
Punting	36.0	46.5	35.3	42.3	42.4	40.0	32.7	43.2	44.3	44.8	41.5	39.7					40.6
Average Net Average	32.4	39.3	28.8	25.5	42.4	40.0	29.9	43.2	37.3	37.8	40.0	34.0					36.3
Had Blocked	0	0	0	0	0	0	1	0	0	0	0	0					1
FG-PAT Had Blocked	0-0	0-0	0-0	0-0	0-0	0-0	1-0	0-0	0-0	0-0	0-0	0-0					1-0
Penalties/Yards	6-58	3-30	8-50	6-45	7-50	9-64	6-45	10-88	2-10	8-96	8-60	6-51					79-647
Fumbles/Lost	1-0	0-0	3-1	2-2	2-0	3-0	1-0	2-1	2-2	1-0	1-0	1-0					19-6
Tauahdawna	3	5	2	1	4	4	0	3	2	3	2	4					33
Touchdowns Rushing	1	1	2	0	2	3	0	0	1	1	0	1					12
Passing	2	3	0	1	2	1	0	3	1	2	2	3					20
Returns	0	1	0	Ó	0	Ó	0	0	0	0	0	0					1
															-		
PAT/ 2-Point Made/Att.	3-3	4-5	1-2	1-1	4-4	4-4	0-0	2-3	2-2	3-3	1-2	4-4					29-33
Kicking Made/Att.	3-3	4-5	1-1	1-1	4-4	4-4	0-0	2-2	2-2	3-3	1-1	4-4					29-30
2-pt Rushing Made/Att.	0-0	0-0	0-0	0-0	0-0	0-0	0-0	0-0	0-0	0-0	0-0	0-0					0-0
2-pt Passing Made/Att.	0-0	0-0	0-1	0-0	0-0	0-0	0-0	0-1	0-0	0-0	0-1	0-0					0-3
Field Goals Made/Att.	0-1	2-2	1-1	2-2	1-1	0-0	2-4	0-0	3-3	1-1	2-2	1-2					15-19
Safeties Awarded	0	0	1	0	1	0	0	0	0	0	0	0					2
Points Scored	21	40	18	13	33	28	6	20	23	24	19	31		-	-	-	276
Time Of Possession	26:01	29:03	34:00	32:09	31:44	36:02	46:21	29:12	32:18	31:02	25:38	33:46			<u> </u>		31:37

20	) 16 C	ARD	INAL:	s REG	SULA	R SEA	SON	GAM	E-BY	GAM	E DE	FENS	IVE S	TATS	3		
	vs. NE	vs. TB	@ Buf	vs. LA	@ SF	7 vs. NYJ	3 vs. Sea	0 @ Car	3 vs. SF	0 @ Min	7 @ Atl	vs. Was	1 @ Mia	8 vs. NO	4 @ Sea	vs. LA	
	9/11	9/18	9/25	10/2	10/6	10/17	10/23	10/30	11/13	11/20	11/27	12/4	12/11	12/18	12/24	1/3 \	Totals
First Downs	19	21	16	12	25	11	11	19	15	16	28	19	,	· `	`	`	212
Rushing	7	5	11	1	10	2	4	9	4	4	8	5					70
Passing	11	14	5	10	12	8	7	10	11	7	15	12					122
Penalty	1	2	0	1	3	1	0	0	0	5	5	2					20
Third Downs	16	13	13	14	14	13	14	14	17	13	9	11					161
Converted	10	5	4	6	4	2	3	6	7	6	4	5					62
Efficiency	63.%	38%	31%	43%	29%	15%	21%	43%	41%	46%	44%	45%					38.5%
Fourth Downs	0	1	0	1	1	2	0	2	1	1	1	0					10
Converted	0 0%	0 0%	0 0%	0 0%	1 100%	1 50%	0 0%	1 50%	100%	0 0%	1 100%	0 0%					5 50.0%
Efficiency																	
Total Net Yards	363	306 76	296 61	288 55	286 74	230	257 57	349 64	281	217 54	360 67	333 57					3567 744
Plays Avg./Play	66 5.5	4.0	4.9	55 5.2	3.9	52 4.4	4.5	64 5.5	61 4.6	4.0	5.4	5.8					4.8
	1			-													
Net Yards Rushing Attempts	106 31	85 21	208 32	41 23	151 36	33 14	52 19	141 36	83 28	72 24	116 30	87 18					1175 312
Avg./Rush	3.4	4.0	6.5	1.8	4.2	2.4	2.7	3.9	3.0	3.0	3.9	4.8					3.8
Touchdowns	1	0	3	0	2	0	0	2	1	1	3	1					14
Net Yards Passing	257	221	88	247	135	197	205	208	198	145	244	246					2392
Sacks	2	3	4	2	7	1	1	1	3	2	3	2					31
Yards Lost	7	22	31	19	27	8	20	4	12	24	25	25					223
Gross Yards	264	243	119	266	162	205	225	212	210	169	269	271					2615
Attempts	33	52	25	30	31	37	37	27	30	28	34	37					401
Completions	24	27	14	18	18	20	24	14	17	20	26	21					243
Pct.	72.7%	51.9%	56.0%	60.0%	58.1%	54.1%	64.9%	51.9%	56.7%	71.4%	76.5% 2	56.8% 1					60.6% 10
Touchdowns Interceptions	1 0	4	1	0	1 2	2	0	0	1 0	0	1	1					11
Yards Per Attempt	7.3	4.0	3.0	7.7	3.6	5.2	5.4	7.4	6.0	4.8	6.6	6.3					5.5
Kickoffs-EZ-TB	6-4-2	2-2-2	8-6-5	4-3-2	5-1-1	2-2-2	4-4-4	7-7-6	5-2-2	6-5-5	7-7-7	6-6-6					62-49-43
Punting	2 44.5	6 47.0	5 35.6	6 46.2	7 49.9	7 42.1	9 46.0	3 52.3	7 43.6	4 56.3	2 58.0	2 44.5					60 46.3
Average Net Average	40.5	42.5	33.2	42.3	46.3	41.6	42.3	50.3	41.7	47.3	52.0	38.0					40.3
Had Blocked	0	0	0	0	0	0	0	0	0	0	0	0					0
FG-PAT Had Blocked	0-0	0-0	0-0	0-0	0-0	0-0	0-0	0-0	0-0	0-1	0-0	0-0					0-1
	8-69	5-39	9-75	9-84	4-34	10-83	10-90	5-40	9-100	10-73	4-23	7-35					90-745
Penalties/Yards					_												
Fumbles/Lost	3-2	1-1	3-0	1-1	2-1	1-0	2-0	1-1	1-1	1-1	0-0	2-1					18-9
Touchdowns	2	1	4	2	3	0	0	3	2	4	5	2					28
Rushing	1	0	3	0	2	0	0	2	1	1	3	1					14
Passing Returns	1 0	1	0	2	1 0	0	0	0	1 0	1 2	2	1 0					10 4
PAT/ 2-Point Made/Att.	2-2 2-2	1-1 1-1	3-4 3-4	2-2 2-2	3-3 3-3	0-0 0-0	0-0 0-0	3-3 3-3	2-2 2-2	3-4 3-4	5-5 5-5	2-2 2-2					26-28 26-28
Kicking Made/Att. 2-pt Rushing Made/Att.	0-0	0-0	0-0	0-0	0-0	0-0	0-0	0-0	0-0	0-0	0-0	0-0					0-0
2-pt Rushing Made/Att.	0-0	0-0	0-0	0-0	0-0	0-0	0-0	0-0	0-0	0-0	0-0	0-0					0-0
Field Goals Made/Att.	3-3	0-1	2-2	1-1	0-0	1-1	2-3	3-3	2-2	1-1	1-1	3-3					19-21
	0	0	0	0	0	0	0	0	0	0	0	0					0
Safeties Allowed																	
Points Allowed	23	7	33	17	21	3	6	30	20	30	38	23					251
Time Of Possession	33:59	30:57	26:00	27:51	28:16	23:58	28:39	30:48	27:42	28:58	34:22	26:14		<u> </u>	<u> </u>	<u> </u>	28:23



# REGULAR SEASON THE LAST TIME

### RUSHING

### 200 Yards Rushing

By Cardinals: 228, Beanie Wells at St. Louis, Nov. 27, 2011 (27 att., TD)

By Opponent: 228, Clinton Portis at Denver, Dec. 29, 2002 (24 att., 2 TD)

### 150 Yards Rushing

By Cardinals: 157, David Johnson at San Francisco, Oct. 6, 2016 (27 att., 2 TDs)
By Opponent: 153, Adrian Peterson at Minnesota, Oct. 21, 2012 (23 att., TD)

### 100 Yards Rushing

By Cardinals: 103, David Johnson at Minnesota, Nov. 20, 2016 (22 att., TD)

By Opponent: 110, LeSean McCoy at Buffalo, Sept. 25, 2016 (17 att., 2 TDs)

### Two 100-Yard Rushers

By Cardinals: 126 yards, Ottis Anderson/102 yards, Wayne Morris at New Orleans, Oct. 5, 1980

By Opponent: 128 yards, Marshawn Lynch/108 yards, Robert Turbin at Seattle, Dec. 9, 2012

### **Three Rushing Touchdowns**

By Cardinals: David Johnson vs. NY Jets, Oct. 17, 2016 (58, 2, 2 yards)

By Opponent: Marshawn Lynch at Seattle, Dec. 9, 2012 (20, 4, 33 yards)

### **Two Rushing Touchdowns**

By Cardinals: David Johnson (3) vs. NY Jets, Oct. 17, 2016 (58, 2, 2 yards)

By Opponent: Devonta Freeman at Atlanta, Nov. 27, 2016 (1, 5 yards)

### **PASSING**

### 500 Yards Passing

By Cardinals: 522 by Boomer Esiason at Washington, Nov. 10, 1996-OT (35 comp., 59 att.)

By Opponent: Never happened

### 400 Yards Passing

By Cardinals: 421 by Carson Palmer at Pittsburgh, Oct. 18, 2015 (29 comp., 45 att.) By Opponent: 411 by Nick Foles vs. Philadelphia, Oct. 26, 2014 (36 comp., 62 att.)

### 300 Yards Passing

By Cardinals: 300 by Carson Palmer vs. Washington, Dec. 4, 2016 (30 comp., 46 att.) By Opponent: 361 by Sam Bradford at Philadelphia, Dec. 20, 2015 (28 comp., 41 att.)

### **Six Touchdown Passes**

By Cardinals: Charley Johnson vs. New Orleans, Nov. 2, 1969 (32, 14, 28, 31, 26, 14 yards)

By Opponent: Brett Favre at NY Jets, Sept. 28, 2008 (12, 34, 2, 17, 40, 24 yards)

### **Five Touchdown Passes**

By Cardinals: Kurt Warner at Chicago, Nov. 8, 2009 (11, 6, 17, 15, 4 yards)
By Opponent: Brett Favre (6) at NY Jets, Sept. 28, 2008 (12, 34, 2, 17, 40, 24 yards)

### Four Touchdown Passes

By Cardinals: Carson Palmer vs. Cincinnati, Nov. 22, 2015 (18, 64, 18, 16 yards) By Opponent: Peyton Manning at Denver, Oct. 5, 2014 (7, 31, 86, 12 yards)

### **Three Touchdown Passes**

By Cardinals: Carson Palmer vs. Washington, Dec. 4, 2016 (6, 25, 42 yards)
By Opponent: Russell Wilson vs. Seattle, Jan. 3, 2016 (7, 8, 24 yards)

### **RECEIVING**

### 200 Yards Receiving

By Cardinals: 217, Anquan Boldin at Detroit, Sept. 7, 2003 (10 receptions, 2 TDs) By Opponent: 226, Demaryius Thomas at Denver, Oct. 5, 2014 (8 rec., 2 TDs)

### 150 Yards Receiving

By Cardinals: 196, John Brown at Pittsburgh, Oct. 18, 2015 (10 rec.)
By Opponent: 159, Jordan Matthews at Philadelphia, Dec. 20, 2015 (8 rec., TD)

### 100 Yards Receiving

By Cardinals: 103, David Johnson at Atlanta, Nov. 27, 2016 (8 rec., TD) By Opponent: 102, Jeremy Kerley at San

Francisco, Oct. 6, 2016 (8 rec., TD)

### Two 100-Yard Receivers

By Cardinals: 133, Larry Fitzgerald (12 rec.), 101, Michael Floyd (5 rec.) vs. San Francisco, Nov. 13, 2016

By Opponent: 139, Luke Willson (3 rec., 2 TD), 113, Doug Baldwin (7 rec.), vs. Seattle, Dec. 21, 2014

### Four Receiving Touchdowns

By Cardinals: Roy Green vs. Seattle, Nov. 13, 1983 (15, 23, 7, 63 yards)

By Opponent: Earnest Gray vs. NY Giants, Sept. 7, 1980 (10, 37, 42, 20 yards)

### **Three Receiving Touchdowns**

By Cardinals: Larry Fitzgerald at Chicago, Sept. 20, 2015 (8, 28, 9 yards)

By Opponent: Greg Olsen at Chicago, Nov. 8, 2009 (33, 3, 20 yards)

### **Two Receiving Touchdowns**

By Cardinals: J.J. Nelson at Carolina, Oct. 30, 2016 (5, 4 yards)

By Opponent: Taylor Gabriel at Atlanta, Nov. 27, 2016 (35, 25 yards)

### 10 or More Receptions in a Game

By Cardinals: Larry Fitzgerald (10 for 78 yards) vs. Washington, Dec. 4, 2016

By Opponent: Theo Riddick (10 for 53 yards) at Detroit, Oct. 11, 2015

### **COMBOS**

### 100-Yard Rusher/100-Yard Receiver

By Cardinals: Chris Johnson, 109 yards rushing/Michael Floyd, 106 yards receiving at Cleveland, Nov. 1, 2015

By Opponent: Marshawn Lynch, 113 yards rushing/Luke Willson, 139 yards receiving/Doug Baldwin, 113 yards receiving vs. Seattle, Dec. 21, 2014

### 100-Yard Rusher/Two 100-Yard Receivers

By Cardinals: Johnny Johnson, 103 yards rushing/Ernie Jones, 117 yards receiving/Roy Green, 120 yards receiving vs. Green Bay, Nov. 18, 1990

By Opponent: Marshawn Lynch, 113 yards rushing/Luke Willson, 139 yards receiving/Doug Baldwin, 113 yards receiving vs. Seattle, Dec. 21, 2014

# 100-Yard Rusher/100-Yard Receiver/300-Yard Passer

By Cardinals: Chris Johnson, 109 yards rushing/Michael Floyd, 106 yards

receiving/Carson Palmer 374 yards passing at Cleveland, Nov. 1, 2015

By Opponent: Marshawn Lynch, 113 yards rushing/Luke Willson, 139 yards receiving/Doug Baldwin, 113 yards receiving/Russell Wilson, 339 yards passing vs. Seattle, Dec. 21, 2014

### Two 100-Yard Receivers/300-Yard Passer

By Cardinals: Larry Fitzgerald, 133; Michael Floyd, 101; Carson Palmer, 376, vs. San Francisco, Nov. 13, 2016

By Opponent: Luke Willson, 139; Doug Baldwin, 113; Russell Wilson, 339, vs. Seattle, Dec. 21, 2014

### **SCORING**

### **Four Total Touchdowns**

By Cardinals: Ronald Moore vs. LA Rams, Dec. 5, 1993 (4 rush)

By Opponent: Brian Westbrook at Philadelphia, Nov. 27, 2008 (2 rush, 2 rec.)

### **Three Total Touchdowns**

By Cardinals: David Johnson at Philadelphia, Dec. 20, 2015 (3 rush)

By Opponent: Marshawn Lynch at Seattle, Dec. 9, 2012 (3 rush)

### **Two-Point Conversion**

By Cardinals: John Carlson reception vs. Kansas City, Dec. 7, 2014

By Opponent: James Jones reception vs. Green Bay, Dec. 27, 2015

### Safety

By Cardinals: Calais Campbell sacked Blaine Gabbert in end zone at San Francisco, Oct. 6, 2016

By Opponent: Corey Lemonier sacked Carson Palmer in end zone at San Francisco, Oct. 13, 2013

### **KICKING**

### Six Field Goals

By Cardinals: Neil Rackers vs. San Francisco, Oct. 2, 2005 (40, 45, 48, 23, 43, 24 yards)
By Opponent: Never happened

### **Five Field Goals**

By Cardinals: Chandler Catanzaro vs. St. Louis, Oct. 4, 2015 (21, 27, 42, 38, 29 yards) By Opponent: Matt Bryant at Atlanta, Nov. 30, 2014 (20, 23, 21, 45, 28 yards)

### **Four Field Goals**

By Cardinals: Chandler Catanzaro (5) vs. St. Louis, Oct. 4, 2015 (21, 27, 42, 38, 29 yards)

By Opponent: Chris Boswell at Pittsburgh, Oct. 18, 2015 (47, 48, 51, 28 yards)

### Three Field Goals

By Cardinals: Chandler Catanzaro vs. San Francisco, Nov. 13, 2016 (39, 19, 34 yards) By Opponent: Dustin Hopkins vs. Washington, Dec. 4, 2016 (47, 20, 53 yards)

# Missed Point-After-Touchdown

By Cardinals: Chandler Catanzaro vs. Tampa Bay, Sept. 18, 2016 (wide left) By Opponent: Kai Forbath at Minnesota, Nov. 20, 2016 (kick blocked)

# **Blocked Punt**

By Cardinals: Quentin Groves at New England, Sept. 16, 2012 (Zoltan Mesko punt) By Opponent: Tanner McEvoy vs. Seattle, Oct. 23, 2016 (Ryan Quigley punt)

# **Blocked Punt Return For Touchdown**

By Cardinals: Monty Beisel (Sean Morey block) vs. Dallas, Oct. 12, 2008, three yards (Mat McBriar punt)

By Opponent: DeDe Dorsey (DeDe Dorsey block) at Cincinnati, Nov. 18, 2007, 19 yards (Mike Barr punt)

# **Blocked Field Goal Attempt**

By Cardinals: Tommy Kelly at Seattle, Nov. 23, 2014 (Steven Hauschka 49-yard attempt) By Opponent: Bobby Wagner vs. Seattle, Oct. 23, 2016 (Chandler Catanzaro 39-yard attempt)

# **Blocked Field Goal Attempt For Touchdown**

By Cardinals: Justin Bethel (Adrian Wilson block) vs. Chicago, Dec. 23, 2012, 82 yards (Olindo Mare kick)

By Opponent: Mike Bass (Verlon Biggs block) at Washington, Sept. 24, 1972, 32 yards (Jim Bakken kick)

# **RETURNS**

# **Punt Return For Touchdown**

By Cardinals: Ted Ginn, Jr. at NY Giants, Sept. 14, 2014, 71 yards (Steve Weatherford punt) By Opponent: Nick Miller at St. Louis, Nov. 27, 2011, 88 yards (Dave Zastudil punt)

# **Kickoff Return For Touchdown**

By Cardinals: David Johnson at Chicago, Sept. 20, 2015, 108 yards (Robbie Gould kickoff)
By Opponent: Cordarrelle Patterson at Minnesota, Nov. 20, 2016, 104 yards (Chandler Catanzaro kickoff)

# Interception Return For Touchdown

By Cardinals: Marcus Cooper vs. Tampa Bay, Sept. 18, 2016 (60 yards, Jameis Winston pass)

By Opponent: Xavier Rhodes at Minnesota, Nov. 20, 2016 (100 yards, Carson Palmer pass)

# **Fumble Return For Touchdown**

By Cardinals: Jerraud Powers vs. Green Bay, Dec. 27, 2015, 7 yards (Aaron Rodgers fumble) By Opponent: Thomas Davis at Carolina, Oct. 30, 2016, 46 yards (Carson Palmer fumble)

### **DEFENSE**

# **Four Interceptions**

By Cardinals: Kwamie Lassiter vs. San Diego,

Dec. 27, 1998

By Opponent: Never happened

# Three Interceptions

By Cardinals: Antrel Rolle at Cincinnati, Nov. 18, 2007

By Opponent: Marcus Trufant at Seattle, Dec. 9, 2007

# **Two Interceptions**

By Cardinals: Marcus Cooper vs. Tampa Bay, Sept. 18, 2016

By Opponent: Xavier Rhodes at Minnesota, Nov. 20, 2016

# Two Interceptions By Teammates

By Cardinals: At Washington, Oct. 16, 1994 (Aeneas Williams and James Williams)
By Opponent: At Seattle, Dec. 9, 2012 (Richard Sherman and Bobby Wagner)

# **Four Quarterback Sacks**

By Cardinals: Bertrand Berry vs. NY Giants, Nov. 14, 2004 By Opponent: Cameron Wake (4.5) vs. Miami,

Sept. 30, 2012

# **Three Quarterback Sacks**

By Cardinals: Dwight Freeney vs. Green Bay, Dec. 27, 2015

By Opponent: Stat Lotulelei at Carolina, Oct. 30, 2016

# Two QB Sacks By Teammates

By Cardinals: at San Francisco, Oct. 6, 2016 (Markus Golden 2.0, Calais Campbell 2.0) By Opponent: at Philadelphia, Dec. 1, 2013 (Brandon Graham and Trent Cole)

# **Two Opponent Fumble Recoveries**

By Cardinals: Jerraud Powers vs. Green Bay, Dec. 27, 2015

By Opponent: J.J. Watt vs. Houston, Nov. 10, 2013

# **TEAM SCORING**

# 50 Points Scored By Team

By Cardinals: St. Louis 56 at Minnesota 14, Oct. 6, 1963

By Opponent: At Seattle 58, Arizona 0, Dec. 9, 2012

# **40 Points Scored**

By Cardinals: At Arizona 40, Tampa Bay 7, Sept. 18, 2016

By Opponent: At Denver 41, Arizona 20, Oct. 5, 2014

# 20 First-Quarter Points

By Cardinals: 21 vs. San Francisco, Sept. 10, 2006

By Opponent: 28 at Minnesota, Oct. 9, 2011

# 20 Second-Quarter Points

By Cardinals: 24 vs. Tampa Bay, Sept. 18, 2016 By Opponent: 20 vs. Seattle, Jan. 3, 2016

# 20 Third-Quarter Points

By Cardinals: 21 vs. Green Bay, Dec. 27, 2015 By Opponent: 21 at San Francisco, Jan. 2, 2011

### 20 Fourth-Quarter Points

By Cardinals: 21 vs. St. Louis, Nov. 9, 2014 By Opponent: 21 vs. Seattle, Dec. 21, 2014

# 30 One-Half Points

By Cardinals: 31 in first half vs. San Francisco, Sept. 27, 2015

By Opponent: 30 in first half vs. Seattle, Jan. 3, 2016

# Score Touchdown In Each Quarter

By Cardinals: vs. NY Jets, Oct. 17, 2016 (7, 7, 7, 7 points)

By Opponent: at Atlanta, Nov. 27, 2016 (7, 10, 7, 14 points)

# **OFFENSE**

# 500 Yards Total Offense

By Cardinals: 524 at St. Louis, Dec. 6, 2015 By Opponent: 596 vs. Seattle, Dec. 21, 2014

# No Sacks/No Interceptions Allowed

By Cardinals: vs. NY Jets, Oct. 17, 2016 By Opponent: at Kansas City, Nov. 21, 2010

### **DEFENSE**

# Shutout

By Cardinals: At Arizona 19, NY Giants 0, Dec. 12, 1992

By Opponent: At Seattle 58, Cardinals 0, Dec. 9, 2012

# **Shutout At Home**

By Cardinals: Cardinals 19, NY Giants 0, Dec. 12, 1992

By Opponent: At Seattle 58, Cardinals 0, Dec. 9, 2012

# **Shutout On The Road**

By Cardinals: Cardinals 38, at Dallas 0, Nov. 16, 1970

By Opponent: Vs. Seattle, 38, Cardinals 0, Sept. 14, 2003

# **MISCELLANEOUS**

### **Overtime Win At Home**

By Cardinals: Sept. 30, 2012 vs. Miami, 24-21 By Opponent: Oct. 14, 2012 vs. Buffalo, 19-16

# **Overtime Win On The Road**

By Cardinals: Dec. 15, 2013 at Tennessee, 37–34

By Opponent: Nov. 7, 2010 at Minnesota, 27–24

# 10 Or More Penalties

By Cardinals: 10, at Carolina, Oct. 30, 2016 (88 vards)

By Opponent: 10, at Minnesota, Nov. 20, 2016 (73 yards)

# **Tie Game**

By Cardinals: Oct. 23, 2016 vs. Seattle, 6-6

# Over 40:00 Time of Possession (Non-OT)

By Cardinals: 42:50 at Seattle, Oct. 18, 2009 By Opponent: 44:16 at San Francisco, Nov. 20, 2011

ARIZONA CARDINALS																		
	E)										TIO							
		pug	>		S)	_				sco	ota		L.		ns		ele	
	•	England	Tampa Bay	Buffalo	Angeles	ר Fran	ts	Φ	Carolina	Francisc	Minnesota	Atlanta	Washington	Ē	New Orleans	Seattle	. Angele	
		New E	amp		Los A	t San	NY Jets	Seattle		San F	at Mir		/ash	at Miami	ew (		t Los	
No.	Player	1	⊢ 2	<b>3</b>	4	<b>5</b>	6	თ <b>7</b>	<b>8</b> at	9	10	ਚ 11	> 12	13	∠ 14	ਜ਼ 15	ਚ 16	GP/GS/DNP/IA Total
54 28	Bartu, Joplo Bethel, Justin	- P	- P	- Р	P P	P P	P P	P P	P P	P DB	P P	- Р	- P					7-0-0-0 12-1-0-0
70	Boehm, Evan	P	P	Р	Р	P	Р	Р	Р	Р	Р	Р	Р					12-0-0-0
65 39	Boggs, Taylor Bouka, Elie	- IR	- IR	- IR	- IR	- IR	- IR	- IR	- IR	DNP IR	P IR	DNP IR	DNP IR					1-0-3-0 N/A
27 46	Branch, Tyvon	DB -	DB -	P -	DB P	IR P	IR P	IR P	IR P	IR P	IR P	IR P	DB P					5-4-0-0 9-0-0-0
13	Brewer, Aaron Brown, Jaron	Р	WR	Р	WR	Р	Р	P	IR	IR	IR	IR	IR					7-2-0-0
12 25	Brown, John Bryant, Christian	P -	P -	P -	WR -	WR PS	WR PS	IAJ PS	P PS	P P	P P	WR IA	P -					11-4-0-1 2-0-0-1
20 18	Bucannon, Deone Bundy, Marquis	\$LB -	\$LB PS	\$LB PS	\$LB PS	\$LB PS	\$LB PS	\$LB PS	\$LB PS	\$LB PS	\$LB PS	\$LB IA	\$LB IA					12-12-0-0 0-0-0-2
2	Butler, Drew	Р	Р	Р	IAJ	-	-	-	-	-	Р	Р	Р					6-0-0-1
93 86	Campbell, Calais Canaday, Kameron	DT P	DT P	DT P	DT -	DT -	DT -	DT -	DT -	DT -	DT -	DT -	DT -					12-12-0-0 3-0-0-0
56 7	Capi, Cap Catanzaro, Chandler	- P	- Р	- Р	- Р	PS P	PS P	PS P	PS P	PS P	PS P	PS P	PS P					N/A 12-0-0-0
25	Christian, Marqui	İΑ	ΙA	ΙA	-	-	-	-	-	-	-	-	-					0-0-0-3
42 41	Cliett, Reshard Cooper, Marcus	- P	- P	- CB	- CB	- CB	- CB	- CB	- CB	- CB	- CB	PS CB	PS CB					N/A 12-10-0-0
4 38	Dysert, Zac Ellington, Andre	PS P	PS P	PS P	PS P	DNP P	PS P	PS P	PS P	PS P	PS P	PS P	PS P					0-0-1-0 12-0-0-0
37	Eskridge, Durell	IR	IR	IR	IR	IR	IR	IR	-	-	-	-	-					N/A
85 11	Fells, Darren Fitzgerald, Larry	P WR	TE WR	P WR	TE WR	IAJ WR	TE WR	TE WR	IAJ WR	TE WR	TE WR	TE WR	P WR					10-7-0-2 12-12-0-0
15 59	Floyd, Michael Fua, Alani	WR P	WR P	WR P	P IR	P IR	P IR	WR IR	P IR	P IR	WR IR	P IR	WR IR					12-6-0-0 3-0-0-0
10	Golden, Brittan	PS	PS	PS	PS	Р	Р	Р	Р	Р	Р	Р	Р					8-0-0-0
44 52	Golden, Markus Gooden, Zaviar	P -	P -	WILL -	P -	WILL -	P -	P -	P -	P PS	WILL P	P P	P P					12-3-0-0 3-0-0-0
84 95	Gresham, Jermaine Gunter, Rodney	TE P	P P	TE P	P P	TE P	TE P	TE P	TE P	TE P	TE DT	TE P	TE P					12-10-0-0 12-1-0-0
45	Hartfield, Trevon	-	PS	PS	PS	PS	PS	PS	PS	PS	PS	PS	PS					N/A
19 74	Hubert, Chris Humphries, D.J.	PS RT	- RT	- RT	- RT	- RT	- RT	- RT	IA RT	IA RT	IA RT	- LT	PS LT					0-0-0-3 12-12-0-0
76 22	lupati, Mike Jefferson, Tony	LG SS	LG SS	LG SS	LG SS	LG SS	IAJ SS	LG SS	LG SS	LG SS	LG SS	LG SS	LG SS					11-11-0-1 12-12-0-0
43	Jenkins, Mike	IR	IR	IR	IR -	IR -	IR DNP	IR DNP	IR DNP	IR DNP	IR	IR	IR					N/A
75 56	John, Ulrick Johnson, Cam	-	-	-	PS	-	-	-	-	-	DNP -	RT -	RT -					2-2-5-0 N/A
23 31	Johnson, Chris Johnson, David	P RB	P RB	P RB	P RB	IR RB	IR RB	IR RB	IR RB	IR RB	IR RB	IR RB	IR RB					4-0-0-0 12-12-0-0
71 55	Johnson, Kaleb Jones, Chandler	- SAM	- SAM	- SAM	PS SAM	PS SAM	PS SAM	PS SAM	PS SAM	PS SAM	PS SAM	PS SAM	PS SAM					N/A 12-12-0-0
86	Leonhardt, Brian	-	-	-	-	-	-	-	-	PS	PS	PS	PS					N/A
52 50	Louis, Lamar Martin, Gabe	P P	IR P	- Р	- Р	- Р	- P	- IAJ	- Р	- Р	- IR	- IR	- IR					1-0-0-0 8-0-0-1
96 32	Martin, Kareem Mathieu, Tyrann	IAJ FS	IAJ FS	IAJ FS	P FS	P FS	P FS	P FS	P FS	P IAJ	P IAJ	P FS	P IAJ					9-0-0-3 9-9-0-3
69	Mathis, Evan	RG	RG	IAJ	RG	RG	IR	IR	IR	IR	IR	IR	IR					4-4-0-1
97 34	Mauro, Josh Miller, Harlan	NT PS	DT PS	P PS	DT PS	IAJ PS	DT PS	DT PS	DT PS	DT PS	P PS	DT PS	DT PS					11-9-0-1 N/A
51 80	Minter, Kevin Momah, Ifeanyi	ILB PS	ILB PS	ILB PS	ILB P	ILB P	ILB P	ILB P	ILB TE	ILB IR	ILB IR	ILB IR	ILB IR					12-12-0-0 5-1-0-0
54	Moore, Sio	-	-	-	-	-	-	-	-	-	-	IA	IA					0-0-0-2
9 14	Murray, Aaron Nelson, J.J.	PS P	- IAJ	- Р	- Р	- Р	- Р	- Р	- WR	- WR	- Р	- Р	- WR					N/A 11-3-0-1
87 90	Niklas, Troy Nkemdiche, Robert	TE P	P IAJ	TE IAJ	IR IA	IR IA	IR P	IR P	IR P	IR IA	IR IA	IR IA	IR IA					3-2-0-0 4-0-0-8
57	Okafor, Alex	Р	Р	Р	Р	Р	Р	Р	IAJ	Р	Р	P -	Р					11-0-0-1
58 3	Okpalaugo, Tristan Palmer, Carson	IR QB	- QB	- QB	- QB	- IAJ	- QB	- QB	QB	- QB	- QB	QB	- QB					N/A 11-11-0-1
35 98	Penny, Elijhaa Peters, Corey	PS P	PS NT	PS NT	PS NT	PS NT	PS NT	PS NT	PS NT	PS NT	PS IAJ	PS NT	PS NT					N/A 11-10-0-1
21	Peterson, Patrick	CB IA	CB IA	CB IA	СВ	СВ	CB	CB IA	CB IA	CB	CB IA	CB IA	CB IA					12-12-0-0 0-0-0-12
72 63	Pierre, Olsen Price, Givens	PS	PS	PS	IA PS	IA PS	IA PS	PS	PS	IA PS	PS	PS	PS					N/A
9 47	Quigley, Ryan Riddick, Shaq	- PS	- PS	- PS	P -	P -	P -	P -	P -	P -	-	-	-					6-0-0-0 N/A
92	Rucker, Frostee Shipley, A.Q.	DT C	IAJ C	IAJ C	IAJ C	P C	P C	P C	P C	P C	P C	P C	P C					9-1-0-3 12-12-0-0
29	Simon, Tharold	-	Р	Р	Р	Р	Р	Р	Р	IAJ	IAJ	Р	Р					9-0-0-2
5 91	Stanton, Drew Stinson, Ed	DNP IA	P P	DNP DT	P P	QB IAJ	P IAJ	DNP IAJ	DNP IAJ	DNP IA	DNP P	DNP IAJ	DNP IA					4-1-8-0 4-1-0-8
36	Swearinger, D.J. Taylor, Stepfan	P	P P	P P	P P	DB P	DB P	DB P	DB P	FS P	FS P	DB P	FS P					12-8-0-0 11-0-0-1
61	Toner, Cole	IA	IA	DNP	IA	IA	DNP	IA	IA	IA	IA	IA	IA					0-0-2-10
89 68	Valles, Hakeem Veldheer, Jared	PS LT	PS LT	PS LT	PS LT	TE LT	IA LT	P LT	P LT	P IR	P IR	P IR	P IR					7-1-0-1 8-8-0-0
64 78	Wallace, Martin Watford, Earl	- Р	- Р	- RG	- P	- P	PS RG	PS RG	PS RG	- RG	- RG	- DNP	- Р					N/A 11-6-1-0
73	Wetzel, John	Р	Р	Р	Р	Р	LG	Р	Р	LT	LT	RG	RG					12-5-0-0
26 33	Williams, Brandon Williams, Kerwynn	CB -	CB -	P -	IA -	P -	IA IA	IA P	P P	P P	P P	P P	P P					9-2-0-3 6-0-0-1
94	Williams, Xavier	IA	Р	IA	IA	Р	IA	IA	IA	Р	NT	Р	Р					6-1-0-6

P-Played, Position-Started, INJ-Injured, DNP-Did Not Play, IA-Inactive, IAJ-Inactive/Injured, IR-Injured Reserve, PS-Practice Squad, PUP-Physically Unable to Perform, SUS-NFL Suspension, NFI-Reserve/Non-Football Injury, RE-Roster Exemption



# ARIZONA CARDINALS 2016 STARTERS

OFFENSE												
Opponent, Date	WR	LT	LG	С	RG	RT	TE	WR	QB	RB	TE	
New England, Sep. 11	Floyd	Veldheer	lupati	Shipley	Mathis	Humphries	Niklas	Fitzgerald	Palmer	D. Johnson	Gresham	
	WR	LT	LG	С	RG	RT	TE	WR	QB	RB	WR	
Tampa Bay, Sep. 18	Floyd	Veldheer	lupati	Shipley	Mathis	Humphries	Fells	Fitzgerald	Palmer	D. Johnson	Ja. Brown	
	WR	LT	LG	С	RG	RT	TE	WR	QB	RB	TE	
at Buffalo, Sep. 25	Floyd	Veldheer	lupati	Shipley	Watford	Humphries	Niklas	Fitzgerald	Palmer	D. Johnson	Gresham	
	WR	LT	LG	С	RG	RT	TE	WR	QB	RB	WR	
Los Angeles, Oct. 2	Jo. Brown	Veldheer	lupati	Shipley	Mathis	Humphries	Fells	Fitzgerald	Palmer	D. Johnson	Ja. Brown	
	WR	LT	LG	С	RG	RT	TE	WR	QB	RB	TE	
at San Fran, Oct. 6	Jo. Brown	Veldheer	lupati	Shipley	Mathis	Humphries	Valles	Fitzgerald	Stanton	D. Johnson	Gresham	
New York Jets, Oct. 17	Jo. Brown	Veldheer	Wetzel	Shipley	Watford	Humphries	Fells	Fitzgerald	Palmer	D. Johnson	Gresham	
Seattle, Oct. 23	Floyd	Veldheer	Iupati	Shipley	Watford	Humphries	Fells	Fitzgerald	Palmer	D. Johnson	Gresham	
at Carolina, Oct. 30	Nelson	Veldheer	Iupati	Shipley	Watford	Humphries	Momah	Fitzgerald	Palmer	D. Johnson	Gresham	
San Francisco, Nov. 13	Nelson	Wetzel	lupati	Shipley	Watford	Humphries	Fells	Fitzgerald	Palmer	D. Johnson	Gresham	
at Minnesota, Nov. 20	Floyd	Wetzel	Iupati	Shipley	Watford	Humphries	Fells	Fitzgerald	Palmer	D. Johnson	Gresham	
at Atlanta, Nov. 27	Jo. Brown	Humphries	Iupati	Shipley	Wetzel	John	Fells	Fitzgerald	Palmer	D. Johnson	Gresham	
	WR	LT	LG	С	RG	RT	TE	WR	QB	RB	WR	
Washington, Dec. 4 at Miami, Dec. 11	Floyd	Humphries	lupati	Shipley	Wetzel	John	Gresham	Fitzgerald	Palmer	D. Johnson	Nelson	

at Miami, Dec. 11
New Orleans, Dec. 18
at Seattle, Dec. 24
at Los Angeles, Jan. 1

New Orleans, Dec. 18 at Seattle, Dec. 24 at Los Angeles, Jan. 1

DEFENSE												
Opponent, Date	DT	NT	DT	SAM	\$LB	ILB	DB	LCB	RCB	SS	FS	
New England, Sep. 11	Campbell	Mauro	Rucker	Jones	Bucannon	Minter	Branch	Peterson	Williams	Jefferson	Mathieu	
Tampa Bay, Sep. 18	Campbell	Peters	Mauro	Jones	Bucannon	Minter	Branch	Peterson	Williams	Jefferson	Mathieu	
	DT	NT	DT	SAM	\$LB	ILB	WILL	LCB	RCB	SS	FS	
at Buffalo, Sep. 25	Campbell	Peters	Stinson	Jones	Bucannon	Minter	Golden	Peterson	Cooper	Jefferson	Mathieu	
	DT	NT	DT	SAM	\$LB	ILB	DB	LCB	RCB	SS	FS	
Los Angeles, Oct. 2	Campbell	Peters	Mauro	Jones	Bucannon	Minter	Branch	Peterson	Cooper	Jefferson	Mathieu	
	DT	NT	SAM	\$LB	ILB	WILL	DB	LCB	RCB	SS	FS	
at San Fran, Oct. 6	Campbell	Peters	Jones	Bucannon	Minter	Golden	Swearinger	Peterson	Cooper	Jefferson	Mathieu	
	DT	NT	DT	SAM	\$LB	ILB	DB	LCB	RCB	SS	FS	
New York Jets, Oct. 17	Campbell	Peters	Mauro	Jones	Bucannon	Minter	Swearinger	Peterson	Cooper	Jefferson	Mathieu	
Seattle, Oct. 23	Campbell	Peters	Mauro	Jones	Bucannon	Minter	Swearinger	Peterson	Cooper	Jefferson	Mathieu	
at Carolina, Oct. 30	Campbell	Peters	Mauro	Jones	Bucannon	Minter	Swearinger	Peterson	Cooper	Jefferson	Mathieu	
San Francisco, Nov. 13	Campbell	Peters	Mauro	Jones	Bucannon	Minter	Bethel	Peterson	Cooper	Jefferson	Swearinger	
	DT	NT	DT	SAM	\$LB	ILB	WILL	LCB	RCB	SS	FS	
at Minnesota, Nov. 20	Campbell	Williams	Gunter	Jones	Bucannon	Minter	Golden	Peterson	Cooper	Jefferson	Swearinger	
	DT	NT	DT	SAM	\$LB	ILB	DB	LCB	RCB	SS	FS	
at Atlanta, Nov. 27	Campbell	Peters	Mauro	Jones	Bucannon	Minter	Swearinger	Peterson	Cooper	Jefferson	Mathieu	
Washington, Dec. 4 at Miami, Dec. 11	Campbell	Peters	Mauro	Jones	Bucannon	Minter	Branch	Peterson	Cooper	Jefferson	Swearinger	

# 2016 ARIZONA CARDINALS INACTIVES

New England, Sep. 11	at San Francisco, Oct. 6	San Francisco, Nov. 13	at Miami, Dec. 11
S Marqui Christian	TE Darren Fells	WR Chris Hubert	
LB Kareem Martin	DT Josh Mauro	S Tyrann Mathieu	
DT Olsen Pierre	DT Robert Nkemdiche	DT Robert Nkemdiche	
DT Ed Stinson	QB Carson Palmer	DT Olsen Pierre	
RB Stepfan Taylor	DT Olsen Pierre	CB Tharold Simon	
G Cole Toner	DT Ed Stinson	DT Ed Stinson	
NT Xavier Williams	G Cole Toner	G Cole Toner	

Tampa Bay, Sep. 18 S Marqui Christian New York Jets, Oct. 17 G Mike Iupati at Minnesota, Nov. 20 WR Chris Hubert New Orleans, Dec. 18 LB Kareem Martin DT Olsen Pierre S Tyrann Mathieu DT Robert Nkemdiche WR J.J. Nelson DT Ed Stinson DT Robert Nkemdiche TE Hakeem Valles DT Corey Peters DT Olsen Pierre CB Brandon Williams DT Olsen Pierre RB Kerwynn Williams CB Tharold Simon DT Frostee Rucker G Cole Toner NT Xavier Williams G Cole Toner

at Buffalo, Sep. 25 Seattle, Oct. 23 at Atlanta, Nov. 27 at Seattle, Dec. 24 S Marqui Christian WR John Brown S Christian Bryant LB Kareem Martin LB Gabe Martin WR Marquis Bundy G Evan Mathis DT Olsen Pierre LB Sio Moore DT Robert Nkemdiche DT Robert Nkemdiche DT Ed Stinson DT Olsen Pierre G Cole Toner DT Olsen Pierre CB Brandon Williams DT Frostee Rucker DT Ed Stinson NT Xavier Williams NT Xavier Williams G Cole Toner

Los Angeles, Oct. 2 at Carolina, Oct. 30 Washington, Dec. 4 at Los Angeles, Jan. 1 P Drew Butler TE Darren Fells WR Marquis Bundy DT Robert Nkemdiche WR Chris Hubert S Tyrann Mathieu DT Olsen Pierre LB Alex Okafor LB Sio Moore DT Frostee Rucker DT Olsen Pierre DT Robert Nkemdiche DT Ed Stinson DT Olsen Pierre G Cole Toner CB Brandon Williams G Cole Toner DT Ed Stinson NT Xavier Williams NT Xavier Williams G Cole Toner



# **ROSTER BY POSITION**

	•						NFL
No.	Name	Pos.	College	Ht.	Wt.	Age	Exp.
						3	•
93	Calais Campbell	DT	<u>Defensive Line (9)</u> Miami	6-8	300	30	9
95	Rodney Gunter	DT	Delaware State	6-5	305	24	2
97	Josh Mauro	DT.	Stanford	6-6	282	25	3
90	Robert Nkemdiche	DT	Mississippi	6-4	296	22	R
98	Corey Peters	DT	Kentucky	6-3	305	28	7
72	Olsen Pierre	DT	Miami	6-5	293	25	1
92	Frostee Rucker	DT	USC	6-3	280	33	11
91	Ed Stinson	DT	Alabama	6-4	287	26	3
94	Xavier Williams	NT	Northern Iowa	6-2	309	24	2
			Linebackers (7)				
44	Markus Golden	LB	Missouri	6-3	260	25	2
52	Zaviar Gooden	LB	Missouri	6-1	231	26	3
55	Chandler Jones	LB	Syracuse	6-5	265	26	5
96	Kareem Martin	LB	North Carolina	6-6	272	24	3
51	Kevin Minter	LB	LSU	6-0	246	26	4
54	Sio Moore	LB	Connecticut	6-1	245	26	4
57	Alex Okafor	LB	Texas	6-4	261	25	4
			Cornerbacks (5)				
28	Justin Bethel	СВ	Presbyterian	6-0	200	26	5
41	Marcus Cooper	СВ	Rutgers	6-2	192	26	4
21	Patrick Peterson	СВ	LSU	6-1	203	26	6
29	Tharold Simon	CB	LSU	6-3	202	25	4
26	Brandon Williams	CB	Texas A&M	6-0	200	24	R
			Safeties (5)				
27	Tyvon Branch	S	Connecticut	6-0	210	30	9
20	Deone Bucannon	\$LB	Washington State	6-1	211	24	3
22	Tony Jefferson	S	Oklahoma	5-11	212	24	4
32	Tyrann Mathieu	S	LSU	5-9	186	24	4
36	D.J. Swearinger	S	South Carolina	5-10	205	25	4
	, and the second		Long Channer (1)				
46	Aaron Brewer	LS	Long Snapper (1) San Diego State	6-5	232	26	5
40	Adion biewei	LJ	· ·	0-3	232	20	5
			Punter (1)				
2	Drew Butler	Р	Georgia	6-1	217	27	4
			Kicker (1)				
7	Chandler Catanzaro	K	Clemson	6-3	200	25	3
			Offensive Line (9)				
70	Evan Boehm	С	Missouri	6-3	310	23	R
65	Taylor Boggs	Ğ	Humboldt State	6-3	302	29	5
74	D.J. Humphries	T	Florida	6-5	307	22	2
76	Mike Iupati	G	Idaho	6-5	331	29	7
75	Ulrick John	Т	Georgia State	6-5	307	24	3
53	A.Q. Shipley	С	Penn State	6-1	307	30	5
61	Cole Toner	G	Harvard	6-5	300	22	R
78	Earl Watford	T/G	James Madison	6-3	300	26	4
73	John Wetzel	G	Boston College	6-7	328	25	1
			Tight Ends (3)				
85	Darren Fells	TE	UC Irvine	6-7	281	30	3
84	Jermaine Gresham	TE	Oklahoma	6-5	260	28	7
89	Hakeem Valles	TE	Monmouth	6-5	260	24	R
			Punning Backs (4)				
38	Andre Ellington	RB	Running Backs (4) Clemson	5-9	199	27	4
31	David Johnson	RB	Northern Iowa	6-1	224	24	2
30	Stepfan Taylor	RB	Stanford	5-9	216	25	4
33	Kerwynn Williams	RB	Utah State	5-8	198	25	3
10	John Drous	WD	Wide Receivers (6)	F 44	170	27	2
12	John Brown	WR	Pittsburg State	5-11 6 4	179	26 22	3
18 11	Marquis Bundy	WR	New Mexico Pittsburgh	6-4	215	22 33	R 13
11 15	Larry Fitzgerald Michael Floyd	WR WR	Notre Dame	6-3 6-2	218 220	33 27	13 5
10	Brittan Golden	WR	West Texas A&M	5-11	186	28	3
14	J.J. Nelson	WR	UAB	5-10	160	24	2
				0			_
2	Carcan Dalman	OB	Quarterbacks (2)	۷.	225	27	1 4
3 5	Carson Palmer Drew Stanton	QB OB	USC Michigan State	6-5 6-3	235	36	14 10
Э	DIEW STALLOUI	QB	Michigan State	0-3	243	32	10

# 2016 ARIZONA CARDINALS — HOW THEY WERE BUILT

	DRAFT	TRADES	WAIVERS	FREE AGENTS
2004	Larry Fitzgerald (1)			
2008	Calais Campbell (2)			
2011	Patrick Peterson (1)			
2012	Michael Floyd (1) Justin Bethel (6a)			
2013	Kevin Minter (2) Tyrann Mathieu (3) Alex Okafor (4a) Earl Watford (4b) Stepfan Taylor (5) Andre Ellington (6b)	Carson Palmer (Oak)		Jaron Brown (R) Darren Fells Brittan Golden Tony Jefferson (R) Frostee Rucker Drew Stanton (Ind)
2014	Deone Bucannon (1) Troy Niklas (2) Kareem Martin (3a) John Brown (3b) Ed Stinson (5)			Drew Butler Chandler Catanzaro (R) Josh Mauro Jared Veldheer (Oak) Kerwynn Williams
2015	D.J. Humphries (1) Markus Golden (2) David Johnson (3) Rodney Gunter (4) J.J. Nelson (5b)			Alani Fua (R) Jermaine Gresham Chris Johnson Mike Iupati (SF) Gabe Martin (R) Ifeanyi Momah Corey Peters (Atl) Olsen Pierre A.Q. Shipley D.J. Swearinger John Wetzel Xavier Williams (R)
2016	Robert Nkemdiche (1) Brandon Williams (3) Evan Boehm (4) Cole Toner (5b)	Chandler Jones (NE) Marcus Cooper (KC)	Tharold Simon (Sea)	Taylor Boggs Elie Bouka (R) Tyvon Branch (KC) Aaron Brewer Marquis Bundy (R) Zaviar Gooden Mike Jenkins Ulrick John Evan Mathis (Den) Sio Moore Hakeem Valles (R)

# **ARIZONA CARDINALS 2016 DEPTH CHART**

# AS PREPARED BY TEAM'S MEDIA RELATIONS DEPARTMENT

# **OFFENSE**

WR	11 Larry Fitzgerald	14 J.J. Nelson	10 Brittan Golden	
LT	74 D.J. Humphries	78 Earl Watford		
LG	76 Mike lupati	65 Taylor Boggs		
С	53 A.Q. Shipley	70 Evan Boehm		
RG	73 John Wetzel	61 Cole Toner		
RT	75 Ulrick John	78 Earl Watford		
TE	85 Darren Fells	89 Hakeem Valles		
WR	15 Michael Floyd	12 John Brown	18 Marquis Bundy	
QB	3 Carson Palmer	5 Drew Stanton		
RB	31 David Johnson	38 Andre Ellington	30 Stepfan Taylor	33 Kerwynn Williams
TE	84 Jermaine Gresham			
		DEFE	INSE	
DT	93 Calais Campbell	90 Robert Nkemdiche	91 Ed Stinson	
NT	98 Corey Peters	94 Xavier Williams	72 Olsen Pierre	
DT	92 Frostee Rucker	97 Josh Mauro	95 Rodney Gunter	
SAM	55 Chandler Jones	57 Alex Okafor		
\$LB	20 Deone Bucannon	52 Zaviar Gooden		
ILB	51 Kevin Minter	54 Sio Moore		
WILL	44 Markus Golden	96 Kareem Martin		
LCB	21 Patrick Peterson	28 Justin Bethel		
RCB	41 Marcus Cooper	29 Tharold Simon	26 Brandon Williams	
SS	22 Tony Jefferson	27 Tyvon Branch		
FS	32 Tyrann Mathieu	36 D.J. Swearinger		
		SPECIA	ALISTS	
K	7 Chandler Catanzaro			
Р	2 Drew Butler			
LS	46 Aaron Brewer			
Н	2 Drew Butler			
KR	10 Brittan Golden	38 Andre Ellington	14 J.J. Nelson	
PR	12 John Brown	21 Patrick Peterson	10 Brittan Golden	

NOTE: Rookies are underlined;

# ARIZONA CARDINALS NUMERIC ROSTER

						NFL		How	2016
No.	Name	Pos.	Ht.	Wt.	Age	Exp.	College	Acquired	GP-GS-DNP-IA
2	Drew Butler	Р	6-1	217	27	4	Georgia	FA-14	6-0-0-1
3	Carson Palmer	QB	6-5	235	36	14	USC	TR-13 (Oak)	11-11-0-1
5	Drew Stanton	QB	6-3	243	32	10	Michigan State	UFA-13 (Ind)	4-1-8-0
7	Chandler Catanzaro	K	6-3	200	25	3	Clemson	FA-14	12-0-0-0
10	Brittan Golden	WR	5-11	186	28	3	West Texas A&M	FA-13	8-0-0-0
11	Larry Fitzgerald	WR	6-3	218	33	13	Pittsburgh	D1-04	12-12-0-0
12	John Brown	WR	5-11	179	26	3	Pittsburg State	D3b-14	11-4-0-1
14	J.J. Nelson	WR	5-10	160	24	2	UAB	D5b-15	11-3-0-1
15	Michael Floyd	WR	6-2	220	27	5	Notre Dame	D1-12	12-6-0-0
18	Marquis Bundy	WR	6-4	215	22	R	New Mexico	FA-16	0-0-0-2
20	Deone Bucannon	\$LB	6-1	211	24	3	Washington State	D1-14	12-12-0-0
21	Patrick Peterson	CB	6-1	203	26	6	LSU	D1-11	12-12-0-0
22	Tony Jefferson	S	5-11	212	24	4	Oklahoma	FA-13	12-12-0-0
26	Brandon Williams	CB	6-0	200	24	R	Texas A&M	D3-16	9-2-0-3
27	Tyvon Branch	S	6-0	210	29	9	Connecticut	UFA-16 (KC)	5-4-0-0
28	Justin Bethel	CB	6-0	200	26	5	Presbyterian	D6a-12	12-1-0-0
29	Tharold Simon	CB	6-3	202	25	4	LSU	WV-16 (Sea)	9-0-0-2
30	Stepfan Taylor	RB	5-9	216	25	4	Stanford	D5-13	11-0-0-1
31	David Johnson	RB	6-1	224	24	2	Northern Iowa	D3-15	12-12-0-0
32	Tyrann Mathieu	S	5-9	186	24	4	LSU	D3-13	9-9-0-3
33	Kerwynn Williams	RB	5-8	198	25	3	Utah State	FA-14	6-0-0-1
36	D.J. Swearinger	S	5-10	205	25	4	South Carolina	FA-15	12-8-0-0
38	Andre Ellington	RB	5-9	199	27	4	Clemson	D6b-13	12-0-0-0
41	Marcus Cooper	CB	6-2	192	26	4	Rutgers	TR-16 (KC)	12-10-0-0
44	Markus Golden	LB	6-3	260	25	2	Missouri	D2-15 ` ´	12-3-0-0
46	Aaron Brewer	LS	6-5	232	26	5	San Diego State	FA-16	9-0-0-0
51	Kevin Minter	LB	6-0	246	26	4	LSU	D2-13	12-12-0-0
52	Zaviar Gooden	LB	6-1	231	26	3	Missouri	FA-16	3-0-0-0
53	A.Q. Shipley	С	6-1	307	30	5	Penn State	FA-15	12-12-0-0
54	Sio Moore	LB	6-1	245	26	4	Connecticut	FA-16	0-0-0-2
55	Chandler Jones	LB	6-5	265	26	5	Syracuse	TR-16 (NE)	12-12-0-0
57	Alex Okafor	LB	6-4	261	25	4	Texas	D4a-13	11-0-0-1
61	Cole Toner	G	6-5	300	22	R	Harvard	D5b-16	0-0-2-10
65	Taylor Boggs	G	6-3	302	29	5	Humboldt State	FA-16	1-0-3-0
70	Evan Boehm	С	6-3	310	23	R	Missouri	D4-16	12-0-0-0
72	Olsen Pierre	DT	6-5	293	25	1	Miami	FA-15	0-0-0-12
73	John Wetzel	G	6-7	328	25	1	Boston College	FA-15	12-5-0-0
74	D.J. Humphries	T	6-5	307	22	2	Florida	D1-15	12-12-0-0
75	Ulrick John	T	6-5	307	24	3	Georgia State	FA-16	2-2-5-0
76	Mike Iupati	G	6-5	331	29	7	Idaho	UFA-15 (SF)	11-11-0-1
78	Earl Watford	T/G	6-3	300	26	4	James Madison	D4b-13	11-6-1-0
84	Jermaine Gresham	TE	6-5	260	28	7	Oklahoma	FA-15	12-10-0-0
85	Darren Fells	TE	6-7	281	30	3	UC Irvine	FA-13	10-7-0-2
89	Hakeem Valles	TE	6-5	260	24	R	Monmouth	FA-16	7-1-0-1
90	Robert Nkemdiche	DT	6-4	296	22	R	Mississippi	D1-16	4-0-0-8
91	Ed Stinson	DT	6-4	287	26	3	Alabama	D5-14	4-1-0-8
92	Frostee Rucker	DT	6-3	280	33	11	USC	FA-13	9-1-0-3
93	Calais Campbell	DT	6-8	300	30	9	Miami	D2-08	12-12-0-0
94	Xavier Williams	NT	6-2	309	24	2	Northern Iowa	FA-15	6-1-0-6
95	Rodney Gunter	DT	6-5	305	24	2	Delaware State	D4-15	12-1-0-0
96	Kareem Martin	LB	6-6	272	24	3	North Carolina	D3a-14	9-0-0-3
97	Josh Mauro	DT	6-6	282	25	3	Stanford	FA-14	11-9-0-1
98	Corey Peters	DT	6-3	305	28	7	Kentucky	UFA-15 (Atl)	11-10-0-1
, 0		٠.	- 0	-00	0	•			

# 2016 Coaching Staff

Head Coach: Bruce Arians

Assistants: Tom Moore (Asst. Head Coach/Offense), James Bettcher (Defensive Coordinator), Harold Goodwin (Offensive Coordinator), Amos Jones (Special Teams Coordinator), Anthony Blevins (Coaching Asst./Special Teams), Brentson Buckner (Defensive Line), Mike Chiurco (Defensive Asst./Asst. Defensive Backs), Rick Christophel (Tight Ends), Darryl Drake (Wide Receivers), Larry Foote (Inside Linebackers), Kevin Garver (Offensive Asst.), Steve Heiden (Asst. Special Teams/Asst. Tight Ends), Roger Kingdom (Asst. Strength & Conditioning), Levon Kirkland (Bill Bidwill Fellowship/OLB's), Freddie Kitchens (Quarterbacks), Stump Mitchell (Running Backs), Buddy Morris (Strength & Conditioning), Tom Pratt (Pass Rush Specialist), Nick Rapone (Defensive Backs), Kevin Ross (Cornerbacks), Bob Sanders (Linebackers), Larry Zierlein (Asst. Offensive Line)

12/6/2016



# ARIZONA CARDINALS ALPHA ROSTER

N۵	Namo	D	LIA	\A/+	Dieth Date	NFL	Collogo	Homotour
<b>No.</b> 28	Name Bethel, Justin	Pos. CB	<b>Ht</b> .	Wt. 200	6/17/1990	<b>Exp.</b> 5	College Presbyterian	Hometown Blythewood, SC
20 70	Boehm, Evan	С	6-3	310	8/19/1993	R	Missouri	Lee's Summit, MO
65	Boggs, Taylor	G	6-3	302	2/20/1987	5	Humboldt State	Pasadena, CA
27	Branch, Tyvon	S	6-0	210	12/11/1986	9	Connecticut	Syracuse, NY
16	Brewer, Aaron	LS	6-5	232	7/5/1990	5	San Diego State	Fullerton, CA
12	Brown, John	WR	5-11	179	4/3/1990	3	Pittsburg State	Homestead, FL
20	Bucannon, Deone	\$LB	6-1	211	8/30/1992	3	Washington State	Fairfield, CA
18	Bundy, Marquis	WR	6-4	215	8/5/1994	R	New Mexico	Anthem, AZ
2	Butler, Drew	P	6-1	217	5/10/1989	4	Georgia	Duluth, GA
93	Campbell, Calais	DT	6-8	300	9/1/1986	9	Miami	Aurora, CO
73 7	Catanzaro, Chandler	K	6-3	200	2/26/1991	3	Clemson	Greenville, SC
, 11	Cooper, Marcus	CB	6-2	192	2/1/1990	4	Rutgers	Hartford, CT
88	Ellington, Andre	RB	5-9	192	2/3/1989	4	Clemson	Moncks Corner, SC
35	Fells, Darren	TE	6-7	281	4/22/1986	3	UC Irvine	Fullerton, CA
1	Fitzgerald, Larry	WR	6-3	218	8/31/1983	13	Pittsburgh	Minneapolis, MN
5	Floyd, Michael	WR	6-2	220	11/27/1989	5	Notre Dame	St. Paul, MN
0	Golden, Brittan	WR	5-11	186	7/20/1988	3	West Texas A&M	Denver City, TX
4	Golden, Markus	LB	6-3	260	3/13/1991	2	Missouri	St. Louis, MO
2		LB	6-1	231	8/31/1990	3	Missouri	•
4	Gooden, Zaviar	TE	6-5	260		3 7	Oklahoma	Pflugerville, TX
5	Gresham, Jermaine Gunter, Rodney	DT	6-5	305	6/16/1988 1/19/1992	2	Delaware State	Ardmore, OK Lake Hamilton, FL
		T	6-5 6-5	305			Florida	
4	Humphries, D.J.	G	6-5 6-5		12/28/1993	2 7	Idaho	Charlotte, NC
6	Iupati, Mike Jefferson, Tony			331	5/12/1987			Vaitogi, American Samoa
2 5	Jefferson, Tony John, Ulrick	S T	5-11 6.5	212 307	1/27/1992	4 3	Oklahoma Georgia State	Chula Vista, CA Hinesville, GA
	John, Ulrick Johnson, David	RB	6-5 6-1	224	5/20/1992 12/16/1991	2	Northern Iowa	Clinton, IA
31	•							
5	Jones, Chandler Martin, Kareem	LB	6-5	265	2/27/1990	5	Syracuse North Carolina	Endicott, NY
6		LB S	6-6 5-9	272	2/19/1992	3 4	North Carolina LSU	Roanoke Rapids, NC New Orleans, LA
2	Mathieu, Tyrann			186	5/13/1992			· ·
7	Mauro, Josh	DT	6-6	282	2/17/1991	3	Stanford	Hurst, TX
1	Minter, Kevin	LB	6-0	246	12/3/1990	4	LSU	Suwanee, GA
4	Moore, Sio	LB	6-1	245	5/2/1990	4	Connecticut	West Haven, CT
4	Nelson, J.J.	WR	5-10	160	4/24/1992	2	UAB	Midfield, AL
0	Nkemdiche, Robert	DT	6-4	296	9/19/1994	R	Mississippi	Loganville, GA
7	Okafor, Alex	LB	6-4	261	2/8/1991	4	Texas	Pflugerville, TX
3	Palmer, Carson	QB	6-5	235	12/27/1979	14	USC	Rancho Santa Margarita, (
8	Peters, Corey	DT	6-3	305	6/8/1988	7	Kentucky	Louisville, KY
21	Peterson, Patrick	CB	6-1	203	7/11/1990	6	LSU	Pompano Beach, FL
12	Pierre, Olsen	DT	6-5	293	8/27/1991	1	Miami	Rahway, NJ
92	Rucker, Frostee	DT	6-3	280	9/14/1983	11	USC	Tustin, CA
53	Shipley, A.Q.	С	6-1	307	5/22/1986	5	Penn State	Moon Township, PA
29	Simon, Tharold	СВ	6-3	202	3/6/1991	4	LSU	Eunice, LA
5	Stanton, Drew	QB	6-3	243	5/7/1984	10	Michigan State	Farmington Hills, MI
91	Stinson, Ed	DT	6-4	287	2/15/1990	3	Alabama	Homestead, FL
36	Swearinger, D.J.	S	5-10	205	9/1/1991	4	South Carolina	Greenwood, SC
30	Taylor, Stepfan	RB	5-9	216	6/9/1991	4	Stanford	Mansfield, TX
1	Toner, Cole	G	6-5	300	3/13/1994	R	Harvard	Greenwood, IN
39	Valles, Hakeem	TE	6-5	260	11/23/1992	R	Monmouth	Sicklerville, NJ
78	Watford, Earl	T/G	6-3	300	6/24/1990	4	James Madison	Philadelphia, PA
73	Wetzel, John	G	6-7	328	7/18/1991	11	Boston College	Pittsburgh, PA
26	Williams, Brandon	CB	6-0	200	9/9/1992	R	Texas A&M	Brookshire, TX
33	Williams, Kerwynn	RB	5-8	198	6/9/1991	3	Utah State	Las Vegas, NV
4	Williams, Xavier	NT	6-2	309	1/18/1992	2	Northern Iowa	Kansas City, MO
					Injured Rese	rve		
					, 1.036	NFL		
o.	Name	Pos.	Ht.	Wt.	Birthdate	Exp.	College	Injury/Date Listed
9	Bouka, Elie	CB	6-1	205	8/15/1992	R	Calgary	Leg/August 30
3	Brown, Jaron	WR	6-2	205	1/8/1990	4	Clemson	Knee/October 25
9	Fua, Alani	LB	6-5	234	1/1/1992	2	BYU	Knee/September 28
3	Jenkins, Mike	CB	5-10	197	3/22/1985	9	South Florida	Knee/August 29
3	Johnson, Chris	RB	5-10	203	9/23/1985	9	East Carolina	Groin/October 4
0	Martin, Gabe	LB	6-2	236	6/5/1992	1	Bowling Green	Knee/November 18
9	Mathis, Evan	G	6-2 6-5	301	11/1/1981	12	Alabama	Ankle/October 8
10	Momah, Ifeanyi	TE	6-7	255	10/23/1989	2	Boston College	Wrist/November 1
17	Niklas, Troy	TE	6-6	270	9/18/1992	3	Notre Dame	Wrist/September 27
8	Veldheer, Jared	T	6-8	321	6/14/1987	3 7	Hillsdale	Triceps/November 1
,0	voluncer, Jareu	'	0-0	JZ 1			ransuale	The partito verificer i
					Practice Squ	ad NFL		
o.	Name	Pos.	Ht.	Wt.	Birthdate	Ехр.	College	Hometown
6	Capi, Cap	LB	6-3	249	7/11/1992	1	Akron	Ocoee, FL
2	Cliett, Reshard	LB	6-2	222	4/29/1992	2	South Florida	Thomasville, GA
4	Dysert, Zac	QB	6-3	223	2/8/1990	2	Miami (Ohio)	Ada, OH
15	Hartfield, Trevon	СВ	6-0	195	11/17/1991	R	SW Oklahoma State	Watonga, OK
9	Hubert, Chris	WR	5-9	170	5/8/1993	R	Fayetteville State	Apex, NC
	Johnson, Kaleb	G	6-4	300	2/22/1993	1	Rutgers	Jacksonville, FL
		TE	6-5	255	4/2/1990	3	Bemidji State	Blaine, MN
	Leonnardt, Brian				, . , , 0			
36	Leonhardt, Brian Miller, Harlan		6-0	182	6/20/1994	R	Southeastern Louisiana	Kentwood, LA
71 36 34 35	Miller, Harlan Penny, Elijhaa	CB RB	6-0 6-2	182 234	6/20/1994 8/17/1993	R R	Southeastern Louisiana Idaho	Kentwood, LA Lakewood, CA



# 2016 SUPPLEMENTAL BIOS

AARON BREWER

COLLEGE: San Diego State
HOMETOWN: Fullerton, CA
YEARS NFL/CARDINALS: 5/1

**HOW ACQUIRED:** FA-16 **DOB:** July 5, 1990

46 // LONG SNAPPER // 6-5 // 232

# **PRO CAREER:**

Originally signed as a rookie free agent with the Chicago Bears on 5/13/12. Released on 9/10/12. Signed with New York Jets on 4/12/13. Released on 8/26/13 and re-signed with Jets on 9/16/13. Signed with Philadelphia Eagles as unrestricted free agent on 4/18/16. Released on 5/23/16. Signed with Jacksonville Jaguars on 6/16/16 and was released on 8/29/16. Signed with Cardinals on 9/28/16.

**2015:** Served as long snapper in every game for the fourth consecutive season ... appeared in all three postseason contests, including the Broncos victory in Super Bowl 50 vs. Car (2/7/16) ... had a special teams tackle in Divisional Playoff vs. Pit (1/17/16).

**2014:** Served as long snapper in all 16 games ... tied career high with three special teams tackles ... snapped for Connor Barth when he tied franchise records for FGs in a game with five in two separate games: @ KC (11/30) and @ SD (12/14) ... snapped in Divisional Playoff vs. Ind (1/11/15).

**2013:** Served as long snapper in every game and collected two special teams tackles ... snapped on Matt Prater's NFL-re-

cord 64-yard FG vs. Ten (12/8) ... also played in all three playoff games, including Super Bowl XLVIII vs. Sea (2/2/14).

**2013:** After winning the long snapper job during training camp as a rookie free agent, played in all 16 games and had a career-high three special teams tackles ... made his NFL post-season debut in Divisional Playoff vs. Bal (1/12/13).

# **COLLEGE:**

Appeared in all 50 games in four years ... was a four-time All-Mountain West Conference selection ... had 15 career special teams tackles, including six as a senior in 2011 ... part of special teams unit that converted 160-of-170 PATs and 41-of-66 FGAs ... contributed to punting team that averaged 42.4 yards on 250 punts.

# **PERSONAL:**

Attended Troy (Fullerton, CA) High School where he was an all-conference linebacker as a senior and served as the team's long snapper ... rated as the No. 3 long snapper in the nation by chrissailerkicking.com after his senior season ... also was a member of the track and field team ... majored in Finance.

# **BREWER CAREER STATS**

Year	Team	GP/GS	STT
2012	Den	16/0	3
2013	Den	16/0	2
2014	Den	16/0	3
2015	Den	16/0	0
Total		64/0	8

BREWER POSTSEASON STATS										
Year	Team	GP/GS	STT							
2012	Den	1/0	0							
2013	Den	3/0	0							
2014	Den	1/0	0							
2015	Den	3/0	1							
Total		8/0	1							

# MARCUS COOPER

COLLEGE: Rutgers
HOMETOWN: Hartford, CT
YEARS NFL/CARDINALS: 4/1

**HOW ACQUIRED:** TR-16 (Chiefs) **DOB:** February 1, 1990



# PRO CAREER:

Originally selected by the San Francisco 49ers in the seventh round (252nd overall) of the 2013 NFL Draft. Released on 8/31/13 and claimed off waivers by the Kansas City Chiefs on 9/1/13. Acquired by the Cardinals in exchange for an undisclosed conditional 2018 draft pick on 9/2/16.

**2015:** Played in 10 games (one start) and had two tackles ... made season debut vs. Den (9/17) ... started and had one solo tackle @ GB (9/28) ... inactive in Games 1 and 5-9 ... notched one solo tackle @ SD (11/22) ... saw action in the remaining six games of the season ... inactive for both playoff contests.

**2014:** Appeared in 13 games (four starts) and finished the season with 18 tackles, three passes defensed and three special teams tackles ... inactive (ankle) for season opener vs. Ten (9/7) ... had five solo tackles and two passes defensed @ Den (9/14) ... recorded a season-high six unassisted tackles @ Mia (9/21) ... had a tackle and a pass defensed vs. NE (9/29) ... collected three solo tackles vs. Oak (12/14) ... inactive for final two games of the season.

**2013:** Played in every game and made six starts as a rookie, setting career highs with 41 tackles, three INTs and 18 passes defensed ... also had a fumble recovery for a TD, one forced fumble and three special teams tackles ... set franchise record for most passes defensed by a rookie and tied for second on the team with his three INTs ... made NFL debut in season opener @ Jax (9/8) and had his first career tackle ... made his first career start vs. NYG (9/29) ... recorded both his first career INT and TD in win @ Ten (10/6); recovered fumble in the end zone on a Titans punt return in the first quarter and then intercepted Ryan Fitzpatrick in the fourth quarter to help set up a Chiefs

FG ... collected an INT for the second straight week vs. Oak (10/13); also had five solo tackles and season-best four passes defensed ... registered three tackles and a forced fumble @ Buf (11/3); forced fumble was recovered by Tamba Hali and returned for a TD in the fourth quarter ... posted a career-best eight solo tackles and intercepted Peyton Manning in the second quarter vs. Den (12/1) ... had four tackles in regular season finale @ SD (12/29) ... made postseason debut and had two tackles and a pass defensed in Wild Card game @ Ind (1/4/14).

# COLLEGE:

Played in 43 games (three starts) at Rutgers, recording 88 tackles, one INT, two fumble recoveries and six passes defensed ... appeared in 13 games (one start) as a senior and notched 42 tackles, including three for loss, one INT, a fumble recovery, three passes defensed and a blocked kick ... posted 30 tackles, one fumble recovery and a pass defensed in 13 games as a junior ... played in nine games (one start) in 2010, finishing the year with 16 tackles and two passes defensed ... appeared in six games (one start) in 2009 after playing in two games as a true freshman in 2008 before being granted a redshirt season.

# **PERSONAL:**

Attended Bloomfield (CT) High School where he was ranked as the eighth-best prospect in the state ... ranked second in Connecticut state history in career receiving yards (3,014), TD catches (43) and consecutive games with a TD reception (13) ... finished as school's all-time leader in receiving yards, TDs, receptions and consecutive games with a TD ... also participated in track and field, running the 100 and competing in the long jump and high jump ... majored in Information Technology and Informatics.

	COOPER CAREER STATS														
			Tackles			Sacks Interceptions									
Year	Team	GP/GS	Solo	Asst.	Ttl	Sk	Yds	Int	Yds	Lg	TD	PD	FR	FF	STT
2013	KC	16/6	38	3	41	0.0	0	3	32	20	0	18	1	1	3
2014	KC	13/4	18	0	18	0.0	0	0	0	0	0	3	0	0	3
2015	KC	10/1	2	0	2	0.0	0	0	0	0	0	0	0	0	0
Total		39/11	58	3	61	0.0	0	3	32	20	0	21	1	1	6

# Single Game Highs:

Single Game Highs: Total Tackles: 8, vs. Denver, 12/1/13; Solo Tackles: 8, vs. Denver, 12/1/13; Interceptions: 1, three times, last vs. Denver, 12/1/13; Fumble Recoveries: 1, @ Tennessee, 10/6/13; Forced Fumbles: 1, @ Buffalo, 11/3/13; TDs: 1, fumble recovery in end zone @ Tennessee, 10/6/13.

					COOPE	R POSTSEA	SON STA	TS							
			Tackles			S	acks	In	terce	otions	5		ı		
Year	Team	GP/GS	Solo	Asst.	Ttl	Sk	Yds	Int	Yds	Lg	TD	PD	FR	FF	STT
2013	KC	1/0	1	1	2	0.0	0	0	0	0	0	1	0	0	0
2015	KC	0/0	0	0	0	0.0	0	0	0	0	0	0	0	0	0
Total		1/0	1	1	2	0.0	0	0	0	0	0	1	0	0	0

# Postseason Single Game Highs:

 $\textbf{Postseason Single Game Highs: Total Tackles: 2, @ Indianapolis, 1/4/14; \textbf{Solo Tackles:} : 1, @ Indianapolis, 1/4/14. \\$ 

# ZAVIAR GOODEN

COLLEGE: Missouri
HOMETOWN: Pflugerville, TX
YEARS NFL/CARDINALS: 3/1

**HOW ACQUIRED:** FA-16 **DOB:** August 31, 1990

52 // LINEBACKER // 6-1 // 231



Single Game Highs:

Originally selected by the Tennessee Titans in the third round (97th overall) of the 2013 NFL Draft. Released on 9/11/15. Signed with Detroit on 5/2/16. Released on 9/3/16 and signed to the Lions practice squad on 9/21/16. Elevated to active roster on 9/24/16. Released on 9/26/16 and added to practice squad on 9/27/16. Released from practice squad on 10/13/16. Signed to Cardinals practice squad on 11/1/16. Elevated to active roster on 11/18/16.

**2016:** Played in one game with Lions, recording three tackles @ GB (9/25) ... signed to Detroit's practice squad on 9/21 and elevated to active roster on 9/24 ... released on 9/26 and re-signed to practice squad on 9/27 before being released on 10/13 ... signed to Cardinals practice squad on 11/1.

**2014:** Appeared in 15 games with two starts and had a career-high 20 tackles, including two for loss ... recorded four solo tackles in season opener @ KC (9/7) ... posted season-high five tackles vs. Dal (9/14) ... started next two games at MLB, tying season high with five tackles @ Ind (9/28) ... had two special teams tackles vs. NYG (12/7) ... inactive (hamstring) @ Jax (12/18).

**2013:** Played in nine games and made one start as a rookie, recording seven tackles and five special teams stops ... inactive for seven games with ankle and hamstring injuries ... made NFL debut vs. NYJ (9/29) and had one special teams tackle ... had two special teams tackles @ StL (11/3) ... made first career start @ Den (12/8) and recorded first tackle on defense ... set career high with six tackles vs. Ari (12/15).

# **COLLEGE:**

Played in 49 games (36 starts) and totaled 256 tackles, 4.0 sacks, 20.5 tackles for loss, 11 passes defensed, five INTs, two forced fumbles and five fumble recoveries ... served as a team captain as a senior in 2012 when he started 10 games and collected 61 tackles, four tackles for loss, two fumble recoveries and one INT returned for a TD ... started all 13 games as a junior and had 80 tackles, six tackles for loss and a sack ... also had two INTs and four passes defensed ... led the team with a career-high 85 tackles as a sophomore in 2010, adding three sacks, 7.5 tackles for loss and two INTs ... earned honorable mention All-Big 12 accolades from league's coaches ... appeared in all 13 games in 2009, finishing with 30 tackles, including three for loss ... received first-team Academic All-Big 12 honors ... redshirted in 2008.

# PERSONAL:

First name pronounced "ZAY-vee-er" ... attended Pflugerville (TX) High School where he played with current Cardinals teammate LB Alex Okafor ... rushed for 1,128 yards and nine TDs as a senior while adding two INTs and a fumble recovery on defense ... helped lead team to a 12-4 record and a second-place finish in Class 5A ... selected as district's 2007 All-Purpose Player of the Year ... started on both sides of the ball as a junior, earning first-team all-district honors at safety and second-team honors at running back ... also spent four years on track and field team ... graduated in December 2012 with a degree in Business Management.

				GOO	DEI	V CA	REER	ST	ATS						
			Т	ackles		Sa	cks	1	Inter	cepti	ons				
Year	Team	GP/GS	Solo	Asst	Ttl	Sk	Yds	Int	Yds	Ĺg	TD	PD	FR	FF	STT
2013	Ten	9/1	4	3	7	0.0	0	0	0	0	0	0	0	0	5
2014	Ten	15/2	13	7	20	0.0	0	0	0	0	0	0	0	0	4
2016	Det	1/0	2	1	3	0.0	0	0	0	0	0	0	0	0	0
Total		25/3	19	11	30	0.0	0	0	0	0	0	0	0	0	9

Single Game Highs: Total Tackles: 6, vs. Arizona, 12/15/13; Solo Tackles: 4, twice, last vs. Dallas, 9/14/14.

# **ULRICK JOHN**

COLLEGE: Georgia State
HOMETOWN: Hinesville, GA
YEARS NFL/CARDINALS: 3/1

**HOW ACQUIRED:** FA-16 **DOB:** May 20, 1992

75 // TACKLE/GUARD // 6-5 // 307



Originally selected by the Indianapolis Colts in the seventh round (232nd overall) of the 2014 NFL Draft. Released on 9/5/15 and signed to Colts practice squad on 9/6/15. Signed by Miami Dolphins off Colts practice squad on 11/2/15. Released on 9/3/16 and signed to Dolphins practice squad on 9/5/16. Signed to Cardinals active roster on 10/8/16.

**2015:** Began the season on Colts practice squad before being signed by Dolphins on 11/2 ... appeared in two games with Miami ... was inactive for six games and DNP in one other ... made NFL debut and saw action at tackle @ SD (12/20) ... played on special teams in regular season finale vs. NE (1/3/16).

**2014:** Spent entire rookie season on injured reserve after suffering ankle injury during preseason.

# **COLLEGE:**

Four-year letterman where he played in 36 games with 25 starts ... started 11 games at left tackle as a senior in 2013 and received honorable mention All-Sun Belt ... made 10 starts in 11 games played at left tackle as a junior ... appeared in 10 games (four starts) as a sophomore, starting games at left tackle, left guard and center ... played in four games as a true freshman during school's inaugural season of football.

# **PERSONAL:**

Attended Bradwell Institute (Hinesville, GA) where he was a first-team All-Savannah selection by the Savannah Morning News as a senior ... played center, defensive end and long snapper ... was a two-time first-team all-region choice ... had 32 knockdown blocks as a senior and 90 for his career ... recorded 26 tackles with nine tackles for loss on defense and returned two fumbles for TDs ... also played basketball and baseball.

JOH	IN CAREE	R STATS	
Year	Team	GP/GS	
2014	Ind	Injured Reserve-Ankle	
<u>2015</u>	Mia	2/0	
Total		2/0	

# SIO MOORE

COLLEGE: Connecticut
HOMETOWN: West Haven, CT
YEARS NFL/CARDINALS: 4/1

**HOW ACQUIRED:** FA-16 **DOB:** May 2, 1990

54 // LINEBACKER // 6-1 // 245

# **PRO CAREER:**

Originally entered the NFL as a third-round pick (66th overall) of the Oakland Raiders in the 2013 NFL Draft. Traded to Indianapolis Colts for a 2016 sixth-round pick on 9/4/15. Released on 10/4/16 and signed with Kansas City Chiefs on 10/7/16. Released on 11/1/16. Signed with the Cardinals on 11/22/16.

**2016:** Started first four games of the season with the Colts and had 28 tackles ... collected a season-high 13 tackles in opener vs. Det (9/11) ... recorded eight tackles vs. SD (9/25) ... released on 10/4 and signed with Chiefs on 10/7 ... inactive for two games and DNP @ Ind (10/30) ... released on 11/1 ... signed with Cardinals on 11/22.

**2015:** Appeared in 12 games with the Colts after being acquired in a trade on 9/4 ... finished season with nine tackles, one tackle for loss and six special teams stops ... collected season-best five tackles, with one for loss @ Hou (10/8) ... totaled three special teams tackles vs. NO (10/25) ... led team with two special teams tackles vs. Den (11/8) ... had two tackles @ Pit (12/6).

**2014:** Started 11 games and had a career-high 90 tackles before suffering a season-ending hip injury ... also had 3.0 sacks, one forced fumble and a pass defensed ... registered a career-best 15 tackles, one sack and a forced fumble in season opener @ NYJ (9/7) ... inactive (ankle) from Weeks 3-4 ... notched a team-high 11 tackles vs. SD (10/12) ... led the team with 13 tackles and added a sack @ Sea (11/2) ... posted team-best 13 tackles vs. KC (11/20) and helped seal the victory with a sack of Alex Smith with 49 seconds remaining ... placed on injured reserve (hip) on 12/16.

**2013:** Played in 15 games with 11 starts as a rookie, totaling 50 tackles, a career-best 4.5 sacks and a forced fumble

... earned PFWA All-Rookie honors ... made NFL debut @ Ind (9/8) and his first career start the next week vs. Jax (9/15) ... recorded first NFL sack when he took down Alex Smith on the game's first play @ KC (10/13) ... totaled eight tackles and 1.5 sacks vs. Pit (10/27); voted the NFL Pepsi Rookie of the Week ... posted season-high nine tackles and forced a fumble on a sack of Eli Manning @ NYG (11/10) ... registered one sack in season finale vs. Den (12/29).

# COLLEGE:

Played in 41 games (31 starts) and recorded 274 tackles, 44.0 tackles for loss, 16.0 sacks, two forced fumbles and one INT ... named first-team All-Big East as a senior after playing in all 12 games (10 starts) and finished with 72 tackles, 15.5 tackles for loss and eight sacks ... started all 12 games as a junior and ranked third on the team with 86 tackles, including a team-best 16.0 tackles for loss, and added 6.5 sacks ... appeared in nine games in 2010, posting a career-high 110 tackles along with 11.5 tackles for loss and 1.5 sacks ... named Big East Defensive Player of the Week and the FWAA National Defensive Player of the Week after recording 17 tackles against West Virginia ... saw action in four games in 2009 and had six tackles with one for loss ... redshirted in 2008.

# **PERSONAL:**

Graduated from Apex (NC) High School where he earned allarea and all-league honors as a fullback and linebacker in his senior season ... played running back as a junior after not playing football during his sophomore year ... began high school career as a freshman at West Haven (CT) High School ... born in Monrovia, Liberia ... majored in Political Science.

				MO	ORE	CAI	REER	STA	TS						
			Т	ackles		<sub>I</sub> Sa	cks	1	Inter	cepti	ons	[			
Year	Team	GP/GS	Solo	Asst	Ttl	Sk	Yds	Int	Yds	Ĺg	TD	PD	FR	FF	STT
2013	0ak	15/11	38	12	50	4.5	29.5	0	0	0	0	0	0	1	0
2014	0ak	11/11	67	23	90	3.0	21	0	0	0	0	1	0	1	0
2015	Ind	12/0	5	4	9	0.0	0	0	0	0	0	0	0	0	6
2016	Ind/KC	4/4	23	5	28	0.0	0	0	0	0	0	0	0	0	0
Total		42/26	133	44	177	7.5	50.5	0	0	0	0	1	0	2	6

# Single Game Highs:

Single Game Highs: Total Tackles: 15, @ NY Jets, 9/7/14; Solo Tackles: 11, @ NY Jets, 9/7/14; Sacks: 1.5, vs. Pittsburgh, 10/27/13; Forced Fumbles: 1, twice, last @ NY Jets, 9/7/14.

# THAROLD SIMON

COLLEGE: LSU
HOMETOWN: EUNICE, LA
YEARS NFL/CARDINALS: 4/1

HOW ACQUIRED: WV-16 (SEAHAWKS)

DOB: March 6, 1991

# 29 // CORNERBACK // 6-3 // 202

# PRO CAREER:

Originally selected by Seattle in the fifth-round (138th overall) of the 2013 NFL Draft. Released on 9/13/16 and claimed off waivers by the Cardinals on 9/14/16.

**2015:** Played in one game before being placed on injured reserve (toe)  $\dots$  appeared on special teams @ GB (9/20)  $\dots$  inactive (toe) for three other games and was placed on IR on 10/10.

**2014:** Appeared in 10 games (one start) and had 11 tackles, one INT and three passes defensed ... inactive (knee) the first five games of the season ... started in his NFL debut and had his first career tackle @ StL (10/19) ... collected two solo tackles @ Car (10/26) ... posted a career-best three tackles vs. NYG (11/9) ... had his first career INT @ Phi (12/7) ... inactive (shoulder) for regular season finale vs. StL (12/28) ... played in all three postseason games ... started at CB and had five solo tackles in Divisional Playoff win vs. Car (1/10/15) ... saw action in NFC Championship Game vs. GB (1/18/15) and Super Bowl XLIX vs. NE (2/1/15); recorded a pass defensed in the Super Bowl.

**2013:** Missed entire season due to foot injury ... placed on Reserve/PUP list on 8/27 and reverted to injured reserve on 12/10.

# **COLLEGE:**

Played in 34 games (15 starts) in three seasons at LSU, recording 99 tackles, seven INTs, 22 passes defensed, 2.5 tackles for loss, a forced fumble and a fumble recovery ... started all 13 games as a junior in 2012 and led the Tigers with four INTs and nine passes defensed ... also had 45 tackles and a fumble recovery ... played in 13 games (two starts) and ranked third in the SEC with 10 passes defensed as a sophomore ... finished season with 42 tackles, 2.5 tackles for loss, two INTs and a forced fumble ... appeared in eight games and had one INT and three passes defensed as a true freshman in 2010.

# **PERSONAL:**

Attended Eunice (LA) High School where he played CB and WR and was a Super Prep All-American ... recorded 13 career INTs ... caught 29 passes for 671 yards and four TDs while rushing for 122 yards and four TDs as a senior ... majored in General Studies.

				S	IMO	N CAI	REER	STAT	S						
			Tackles			S	acks	Ir	iterce	otions	5				
Year	Team	GP/GS	Solo	Asst.	Ttl	Sk	Yds	Int	Yds	Lg	TD	PD	FR	FF	STT
2013	Sea	Injured	Reserve-	Foot											
2014	Sea	10/1	9	2	11	0.0	0	1	0	0	0	3	0	0	2
2015	Sea	1/0	0	0	0	0.0	0	0	0	0	0	0	0	0	0
Total		11/1	9	2	11	0.0	0	1	0	0	0	3	0	0	2

# Single Game Highs:

**Single Game Highs: Total Tackles:** 3, vs. NY Giants, 11/9/14; **Solo Tackles:** 2, twice, last vs. NY Giants, 11/9/14; **Interceptions:** 1, @ Philadelphia, 12/7/14.

					SI	MON POST	SEASON ST	ATS							
			<b>Tackles</b>			Sa	icks	Ir	iterce	otions	;				
Year	Team	GP/GS	Solo	Asst.	Ttl	Sk	Yds	Int	Yds	Lg	TD	PD	FR	FF	STT
2013	Sea	Injured F	Reserve-F	oot											
2014	Sea	3/1	5	0	5	0.0	0	0	0	0	0	1	0	0	0
2015	Sea	Injured F	Reserve-T	oe											
Total		3/1	5	0	5	0.0	0	0	0	0	0	1	0	0	0

# Postseason Single Game Highs:

Postseason Single Game Highs: Total Tackles: 5, vs. Carolina, 1/10/15, 1/13/13; Solo Tackles: 5, vs. Carolina, 1/10/15

# **2016 NFL STANDINGS AND SCHEDULE**

NFC EAST	>	۔	_ □	Div Conf	of Wk1	Wk 2	Wk3	Wk 4	Wk 5	Wk 6	Wk 7	Wk 8	Wk 9	Wk 10	Wk 11	Wk 12	Wk 13	Wk 14	Wk 15	Wk 16	Wk 17
Dallas	11	1	0	3-1 7-1		,		at SF	CIN	at GB	(BYE)	PHI	at Cle	at Pit	BAL	WAS	at Min	at NYG	TB	DET	at Phi
NY Giants	∞	4	0 2	2-1 5-3	at Dal	9	WAS	at Min	at GB	BAL	at LA	(BYE)	H	CIN	핑	at Cle	at Pit	DAL	DET	at Phi	at Was
Washington	9	2	1 2	2-2 4-4	t PIT	DAL	at NYG	CLE	at Bal	H	at Det	at Cin	(BYE)	Ν	GB	at Dal	at AZ	at Phi	CAR	at Chi	NYG
Philadelphia	2	7	0	0-3 3-6	CLE	at Chi	PIT	(BYE)	at Det	at Was	MIN	at Dal	at NYG	ATL	at Sea	GB	at Cin	WAS	at Bal	BYG	DAL
<b>NFC NORTH</b>	≯	_	<u> </u>	Div Conf	if Wk1	Wk 2	Wk3	Wk 4	Wk 5	Wk 6	Wk7	Wk 8	Wk 9	Wk 10	Wk 11	Wk 12	Wk 13	Wk 14	Wk 15	Wk 16	Wk 17
Detroit	8	4	0 2	2-5 6-2	at Ind	I TEN	at GB	at Chi	PHI	ΓA	WAS	at Hou			JAX	MIN	at NO	CHI	at NYG	at Dal	GB
Minnesota	9	9	0 1	1-3 4-6	at Ten	<u>GB</u>	at Car	NYG	HOU	(BYE)	at Phi	at Chi			ΑZ	at Det	DAL	at Jax	IND	at GB	CH
Green Bay	9	9	0 2	2-1 4-4	at Jax	at Min	DET	(BYE)	NYG	DAL	핑	at Atl		at Ten	at Was	at Phi	HON	SEA	at Chi	Z	at Det
Chicago	3	6	0	2-1 3-5	at Hou	ı PHI	at Dal	DET	at Ind	JAX	at GB	Ν			at NYG	TEN	SF	at Det	GB	WAS	at Min
NFC SOUTH	>	_	_ _	Div Conf	ıf Wk1	Wk 2	Wk3	Wk 4	Wk 5	Wk 6	Wk 7	Wk 8			Wk 11	Wk 12	Wk 13	Wk 14	Wk 15	Wk 16	Wk 17
Atlanta	7	2	0 3	3-1 5-3	3 TB	at Oak	at NO	CAR	at Den	at Sea	SD	GB	at TB		(BYE)	AZ	KC	at LA	SF	at Car	NO
Tampa Bay	7	2	0 2	2-1 5-3	3 at Atl	at AZ	۲	DEN	at Car	(BYE)	at SF	OAK	ATL	핑	at KC	SEA	at SD	NO	at Dal	at NO	CAR
New Orleans	2	7	0 1		t OAK	at NYG	ATL	at SD	(BYE)	CAR	at KC	SEA	at SF	DEN	at Car	4	DET	at TB	at AZ	TB	at Atl
Carolina	4	8	0 1.	1-3 4-5	i at Den	SF	MIN	at Atl	TB	at NO	(BYE)	AZ	ΓA	KC	NO	at Oak	at Sea	SD	at Was	ATL	at TB
<b>NFC WEST</b>	8	_	<u>Б</u>	Div Conf	ıf Wk1	Wk 2	Wk3	Wk 4	Wk 5	Wk 6	Wk 7	Wk 8	Wk 9	Wk 10	Wk 11	Wk 12	Wk 13	Wk 14	Wk 15	Wk 16	Wk 17
Seattle	8	3	1 1-	1-1-1 4-3-1	.1 MIA	at LA	SF	at NYJ	(BYE)	ATL	at AZ	at NO	BUF	at NE	PHI	at TB	CAR	at GB	ΓA	AZ	at SF
Arizona	2	9	1 2-	2-1-1 4-4-1	·1 NE	TB	at Buf	≤	at SF	N	SEA	at Car	(BYE)	R	at Min	at Atl	WAS	at Mia	NO	at Sea	at LA
Los Angeles	4	∞	0 2	2-1 3-5	s at SF	SEA	at TB	at AZ	BUF	at Det	NYG	(BYE)	CAR	at NYJ	MIA	at NO	at NE	ATL	at Sea	SF	AZ
San Francisco	П	11	0 1	1-3 1-8		at Car	at Sea	DAL	AZ	at Buf	TB	(BYE)	NO	at AZ	NE	at Mia	at Chi	NYJ	at Atl	at LA	SEA
E2																					
AFC EAST	*		<u> </u>	iv Conf	ıf Wk1	Wk 2	Wk3	Wk 4	Wk 5	Wk 6	Wk7	Wk 8	Wk 9	Wk 10	Wk 11	Wk 12	Wk 13	Wk 14	Wk 15	Wk 16	Wk 17
New England	10	2	0 3	3-1 7-1	at AZ	MIA	HON	BUF	at Cle	CIN	at Pit	at Buf	(BYE)	SEA	at SF	at NYJ	⊴	BAL	at Den	NYJ	at Mia
Miami	7	2	0 2		4 at Sea	10	CE	at Cin	TEN	딤	BUF	(BYE)	Z	at SD	at LA	S	at Bal	ΑZ	at NYJ	at Buf	NE
Buffalo	9	9			(0		ΑZ	at NE	at LA	R	at Mia	NE	at Sea	(BYE)	at Cin	JAX	at Oak	PIT	CLE	MIA	at NYJ
NY Jets	33	6	0	1-2 3-6	CIN	at Buf	at KC	SEA	at Pit	at AZ	BAL	at Cle	at Mia	₹	(BYE)	NE	IND	at SF	MIA	at NE	BUF
AFC NORTH	*	_	<b>□</b>	iv Con	ıf Wk1	Wk 2	Wk3	Wk 4	Wk 5	Wk 6	Wk 7	Wk 8	Wk 9		Wk 11	Wk 12	Wk 13	Wk 14	Wk 15	Wk 16	Wk 17
Baltimore	7	2	0			tol	at Jax	OAK	WAS	at NYG	at NYJ	(BYE)	PIT	CE	at Dal	CIN	MIA	SEA	KC	PIT	at Cin
Pittsburgh	7	2	0 2				at Phi	외	ΙĀ	at Mia	NE	(BYE)			at CLE	at Ind	NYG	at Buf	at Cin	BAL	CLE
Cincinnati	4	7	1				DEN	MIA	at Dal	at NE	CE	WAS		at NYG	BUF	at Bal	H	at Cle	PIT	at Hou	BAL
Cleveland	0	12	0	0-4 0-8	3 at Phi		at Mia	at Was	뮏	at Ten	at Cin	ΓλN		at Bal	PIT	NYG	(BYE)	CIN	at Buf	SD	at Pit
AFC SOUTH	>	_	ь			Wk 2	Wk3	Wk 4	Wk 5	Wk 6	Wk7	Wk 8	Wk 9	Wk 10	Wk 11	Wk 12	Wk 13	Wk 14	Wk 15	Wk 16	Wk 17
Houston	9	9	ю́ О			낈	10	ZEN	at Min	<u>N</u>	at Den	DET	(BYE)	at Jax	at Oak	SD	at GB	at Ind	JAX	CIN	at Ten
Indianapolis	9	9	0 2			at Den		at Jax	됤	at Hou	at Ten	KC	at GB	(BYE)	TEN	PIT	at NYJ	ПОН	at Min	at Oak	JAX
Tennessee	9	9	0 1			at Det	OAK	at Hou	at Mia	SE SE	IND	Ν	at SD	<u>8</u>	at Ind	at Chi	(BYE)	DEN	at KC	at Jax	ПОН
Jacksonville	2	10	0	1-2 1-8	3 GB	at SD	BAL	QN	(BYE)	at Chi	OAK	at Ten	at KC	НОО	at Det	at Buf	DEN	ZΙΣ	at Hou	TEN	at Ind
AFC WEST	8	_	<u>Б</u>				Wk3	Wk 4	Wk 5	Wk 6	Wk7	Wk 8	Wk 9	Wk 10	Wk 11	Wk 12	Wk 13	Wk 14	Wk 15	Wk 16	Wk 17
Oakland	10	7	0 2		σI		at Ten	at Bal	S	KC	at Jax	at TB	DEN	(BYE)	НОП	CAR	BUF	at KC	at SD	IND	at Den
Kansas City	6	m	0	3-0 6-2		at Hou	ΣN	at Pit	(BYE)	at Oak	9	at Ind	ΙΑΧ	at Car	TB	at Den	at Atl	OAK	TEN	DEN	at SD
Denver	∞	4	0 1	1-3 5-3		QN	at Cin	at TB	ATL	at SD	HON	S	at Oak	at NO	(BYE)	KC	at Jax	at Ten	NE	at KC	OAK
San Diego	2	7	0 1	-3 4-5	s at KC	JAX	at Ind	NO	at Oak	DEN	at Atl	at Den	TEN	MIA	(BYE)	at Hou	18	at Car	OAK	at Cle	KC
											Ī		lı								

Bolded and Underlined Opponent - win

onent - win Opponent in Italics - tie