WASHINGTON REDSKINS

21300 Redskin Park Drive | Ashburn, VA 20147 | 703.726.7000 @Redskins | www.Redskins.com | media.Redskins.com



REGULAR SEASON - WEEK 12 WASHINGTON REDSKINS (6-3-1) AT DALLAS COWBOYS (9-1)

Thursday, Nov. 24 | 4:30 p.m. ET AT&T Stadium (80,000) | Arlington, Texas



REDSKINS FACE COWBOYS ON THANKSGIVING DAY

The Washington Redskins will welcome a holiday audience in Week 12 when the team faces the Dallas Cowboys in a nationally televised tilt on Thanksgiving Day for the second time in the last five years. Kickoff at AT&T Stadium is scheduled for 4:30 p.m. ET.

The game marks the first Thanksgiving Day meeting between the two teams since a memorable 38-31 Redskins victory in 2012. The contest featured one of the most explosive quarters in team history, as the Redskins scored touchdowns on four consecutive second-quarter drives to enter halftime with a 28-3 lead. After Dallas cut the score to 38-31 in the final minute, then-cornerback DeAngelo Hall returned an onside kick attempt 43 yards before sliding at the two-yard line to seal the victory.

With a 42-24 victory at FedExField last week, the Redskins won their 350th home game in team history (including postseason play), improving to 350-257-11 all-time at home. This week, the Redskins will look to extend their recent stretch of road success, as Washington is 5-1-1 in its last seven road games, dating back to 2015.

MEDIA CENTER

REDSKINS PR:	RE	OSK	INS	PR:
--------------	----	-----	-----	-----

Tony Wyllie Senior Vice President <u>wylliet@redskins.com</u>
Ross Taylor Director of Communications
Zena Lewis Media Services Coordinator
Alexia Grevious Corporate Communications <u>wylliet@redskins.com</u>
<u>taylorr@redskins.com</u>
<u>lewisz@redskins.com</u>
<u>greviousa@redskins.com</u>

MEDIA INFORMATION:

Media Guide and Online Media Portal: redskins.1stroundmediagroup.com

MEDIA AVAILABILITY:

Monday (11/21): 3 p.m.: Jay Gruden Conference Call

** Reserved for local beat reporters.

RSVP to Zena Lewis to request call-in information. **

Tuesday (11/22): 11:35 a.m.: Jay Gruden Press Conference

Players available in Open Locker Room

Team will not conduct any on-field availability

Wednesday (11/23): No availability

Thursday (11/24): 4:30 p.m.: Washington Redskins at Dallas Cowboys

Friday (11/25): Time TBD: Jay Gruden Conference Call

** Reserved for local beat reporters.

RSVP to Zena Lewis to request call-in information. **

Saturday (11/26): No availability Sunday (11/27): No availability

GAME CENTER

SERIES HISTORY: Redskins trail all-time series, 44-67-2

Redskins trail regular season series, 42-67-2

Last meeting: Sept. 18, 2016 (27-23, DAL)

TELEVISION: FOX

Joe Buck (play-by-play) Troy Aikman (color) Erin Andrews (sidelines)

FOX SPORTS

RADIO: Redskins Radio Network

Larry Michael (play-by-play) Sonny Jurgensen (color) Chris Cooley (analysis) Rick "Doc" Walker (sidelines)

REDSKINS RADIO

Westwood One Sports
John Sadak (play-by-play)

James Lofton (color) Scott Kaplan (sidelines)



REDSKINS 2016 SCHEDULE/RESULTS

PRESEASON			
DATE	OPPONENT	TV	TIME/RESULT
Aug. 11 (Thu.)	at Atlanta Falcons	CSN/NBC4 [^]	23-17 L
Aug. 19 (Fri.)	vs. NEW YORK JETS	CSN/NBC4 [^]	22-18 W
Aug. 26 (Fri.)	vs. BUFFALO BILLS	CSN/NBC4	21-16 W
Aug. 31 (Wed.)	at Tampa Bay Buccaneers	CSN/NBC4	20-13 W

PEGIII AP SEASON

ı	REGULAR SEAS	<u>ON</u>		
I	DATE	OPPONENT	TV	TIME/RESULT
I	Sept. 12 (Mon.)	vs. PITTSBURGH STEELERS #	ESPN	38-16 L
ı	Sept. 18	vs. DALLAS COWBOYS	FOX	27-23 L
ı	Sept. 25	at New York Giants	FOX	29-27 W
ı	Oct. 2	vs. CLEVELAND BROWNS	CBS	31-20 W
ı	Oct. 9	at Baltimore Ravens	FOX	16-10 W
ı	Oct. 16	vs. PHILADELPHIA EAGLES	FOX	27-20 W
ı	Oct. 23	at Detroit Lions	FOX	20-17 L
ı	Oct. 30	at Cincinnati Bengals (London)	# FOX	27-27 T
ı	Nov. 6	BYE		
ı	Nov. 13	vs. MINNESOTA VIKINGS	FOX	26-20 W
ı	Nov. 20	vs. GREEN BAY PACKERS #	NBC	42-24 W
ı	Nov. 24 (Thu.)	at Dallas Cowboys #	FOX	4:30 p.m.
ı	Dec. 4	at Arizona Cardinals	FOX	4:25 p.m.*
ı	Dec. 11	at Philadelphia Eagles	FOX	1:00 p.m.*
ı	Dec. 19 (Mon.)	vs. CAROLINA PANTHERS #	ESPN	8:30 p.m.
I	Dec. 24 (Sat.)	at Chicago Bears	FOX	1:00 p.m.
ı	Jan. 1	vs. NEW YORK GIANTS	FOX	1:00 p.m.*

All times Eastern * Subject to Flexible Scheduling
Home games **bolded** * Nationally televised

<u>Alumni Homecoming Weekend</u> ^ Aired on NBC4 subcarrier Cozi TV 4.2

ALUMNI CENTER

Formally organized in 1958, the Washington Redskins Alumni Association was the first organization of its kind in the country. The organization spearheaded the alumni movement among former professional football players and was the model for other alumni groups that later formed in all NFL cities. Now entering its 58th year, the Alumni Association continues to celebrate those who have contributed to more than eight decades of Redskins football dating back to the team's inception in 1932.

The primary objectives of the Redskins Alumni are promoting a continuing interest in current and past players of the Washington Redskins, as well as promoting and fostering interest and funding for charitable purposes. With respect to the latter, the alumni conduct fundraising events to raise money that can be donated to charitable organizations or used in other ways to help improve the quality of life for youth in the Greater Washington community.

Today, Redskins alumni continue to make their presence known throughout the community. As a very active chapter of the NFL Alumni Association, their motto is "Caring for Kids." In addition to the numerous events and appearances Redskins Alumni participate in throughout the year, they hold two major fundraising events of their own — the Redskins Alumni Charity Golf Classic, now in its 38th year, and the annual Washington Redskins Welcome Home Luncheon, now in its 55th year.

The alumni have an office at Redskins Park and can be reached at 703-726-7488. Since his arrival in Washington in December of 2009, President Bruce Allen has made it a priority to build a bridge to the franchise's historic past. During the Redskins' NFC East titlewinning season in 2012, that mission came to the forefront as the team celebrated its 80th anniversary.

"This year, the Washington Redskins will be celebrating our 80th anniversary season. I'm proud to be with the franchise in our nation's capital, one with such a rich tradition and gloried past on and off the field," Allen said in a July 2012 column filling in for Sports Illustrated's Peter King. "The current Redskins players, coaches, fans and staff owe a big debt of gratitude to the people who have made the Redskins one of the flagship franchises in sports."

Throughout the 2012 offseason, the Redskins traversed the Washington D.C./Maryland/Virginia area as part of the team's 'Thank You Tour,' which brought players, coaches, alumni, cheerleaders, team officials and more to fans throughout the entire region to help celebrate the team's historic heritage.

That heritage continues to be honored amongst the game's elite, as in August 2011, former Redskin great Chris Hanburger was enshrined in the Pro Football Hall of Fame in Canton, Ohio. He was presented by his son, Chris. Hanburger was voted into the Hall after being a nominee of the seniors committee. In all, he waited 28 years to be elected.

Hanburger joined Darrell Green (2008), Art Monk (2008) and Russ Grimm (2010) to make four players who spent the majority of their careers with the Redskins to earn the honor in a four-year span. In addition, former Redskins Bruce Smith (2009) and Deion Sanders (2011) have also been elected over that time. Hanburger said of his election to the Hall of Fame: "It's wonderful, I'm overwhelmed. It's just such a tremendous honor to even be nominated, let alone be voted in. You have to think about all of the men that played before I did, certainly the men that I played with and against, and then you look at the guys playing now. It's just a select few that make it in. I was fortunate to play with players on the Redskins defense that made it all work for me."

On Wednesday, Aug. 31, the Washington Redskins Charitable Foundation and Redskins Alumni Association hosted the 55th annual Welcome Home Luncheon at the Hilton McLean in Tyson's Corner. The annual event celebrates the burgundy and gold and kicks off each football season with Redskins players, coaches and alumni.

The Redskins Welcome Home Luncheon is typically the only annual event where fans and corporate partners have the chance to spend time with the entire Redskins team. Each table is usually guaranteed at least one player or coach seated with the attendees. Proceeds from the event benefit the youth programs of the Washington Redskins Charitable Foundation and Redskins Alumni Association.

This year, the Redskins used the event to honor their players for contributions both on and off the field. Quarterback Kirk Cousins earned 2015 Bobby Mitchell Offensive Player of the Year presented by STS International, defensive end Chris Baker earned the 2015 Sam Huff Defensive Player of the Year presented by comScore and kicker Dustin Hopkins received the 2015 Mark Moseley Special Teams Player of the Year Award presented by MGM National Harbor. Other presented awards included the Redskins Salute Award presented by Lockheed Martin for efforts with the military and the Redskins Community Man of the Year presented by Washington-First Bank.

Also among the Redskins Alumni Association's premier events is the team's annual Alumni Homecoming celebration, which the Redskins hosted in Week 10 this season against the Minnesota Vikings. Not including staff and coaches, players in attendance during the weekend represented more than 650 combined seasons of Redskins service, 110 combined Super Bowl appearances, 69 combined Super Bowl titles, 34 members of the 80 Greatest Redskins, 23 Redskins Ring of Famers and nine Pro Football Hall of Famers.

This year, the Redskins used their 2016 Alumni Homecoming weekend to honor former General Manager Bobby Beathard with induction in the Ring of Fame. The honor was announced by President Bruce Allen during training camp at the Bon Secours Washington Redskins Training Center in Richmond.

Beathard's illustrious career as an NFL executive included 11 seasons as General Manager of the Redskins from 1978-88. After taking the job on Feb. 24, 1978, Beathard guided the organization to three Super Bowl appearances, including victories in Super Bowls XVII and XXII. Many of the players he acquired remained on the roster for the team's Super Bowl XXVI victory as well.

In Beathard's 11 seasons as General Manager, the Redskins averaged 9.5 wins a year. The team posted a regular season winning percentage of .625 (105-63) in that time frame, best in the NFC and second-best in the NFL. No team in that time frame posted a better postseason winning percentage than the Redskins, who went 11-3 in postseason play in his tenure for a winning percentage of .786.

"This is a wonderful occasion for us, and a real honor to be brought back here by Bruce and Dan," Beathard said in August. "Of all the years I was in the NFL, this organization has been the most supportive and the most fun. I've never been with an organization who has done this much for the people in it at present and the people who were in it in the past."

WORLD CHAMPIONSHIP LEGACY

The Washington Redskins' five World Championships are tied for fifth-most in NFL history.

Franchise	Total	SB	NFL/AFL
1. Green Bay Packers	13	4	9
2. Chicago Bears	9	1	8
3. New York Giants	8	4	4
4. Pittsburgh Steelers	6	6	0
5t. Washington Redskins	5	3	2
5t. Dallas Cowboys	5	5	0
5t. San Francisco 49ers	5	5	0
8t. Detroit Lions	4	0	4
8t. Baltimore/Indianapolis Colts	4	2	2
8t. Cleveland Browns	4	0	4
8t. New England Patriots	4	4	0

Combined NFL/AFL Championships (1920-65) and Super Bowls (since 1966)

WHAT TO WATCH FOR THIS WEEK

- » The Redskins entering the contest with an .813 winning percentage in their last eight contests (6-1-1), the team's best eight-game stretch since a 7-1 (.875) mark to close the 2012 season.
- » The Redskins riding a 10-5-1 record (.656) in their last 16 games (including postseason play), the team's best 16-game stretch since an 11-5 run (.688) from Week 13 in 2007 through Week 11 in 2008.
- » The Redskins reaching seven wins through 11 games for the first time since 2008 (7-4) with a victory on Sunday.
- » The Redskins earning a third Thanksgiving Day win all-time. Including a victory in their most recent Thanksgiving game in 2012, a win would give the Redskins victories in consecutive Thanksgiving contests for the first time in team history.
- » The Redskins earning victories in North Texas in three consecutive seasons for the first time since the 1987-89 seasons.
- » The Redskins reaching 500 yards of offense in consecutive games for the first time in team history.
- » The Redskins setting a team record by recording a third 500yard game this season. The 2016 Redskins are currently tied with the 1950, 1981, 1989 and 1999 teams with two.
- » The Redskins exceeding 300 yards of offense in a 15th consecutive regular season game, dating back to last season, for the first time since a team-record 17-game stretch across the 1987-88 seasons.
- » The Redskins rushing for 100 yards in a sixth straight game for the first time since an 11-game span across Weeks 2-13 of the 2013 season.
- » The Redskins reaching 150 rushing yards in consecutive games for the first time since Weeks 1-2 of the 2015 season.
- » The Redskins turning the ball over zero times in a second straight game for the first time since Weeks 16-17 last season.



- » The Redskins recording a sack in a 19th consecutive regular season game, dating back to last season. Washington's active streak ranks second in the NFC and fifth in the NFL. (Note: The Oakland Raiders rank third with 23 and will be subject to the results of Monday Night Football following publication of these notes.)
- » The Redskins recording at least 2.0 sacks in a seventh straight contest. Washington's current six-game streak with 2.0 sacks is the second-longest active streak in the NFL (Seattle, 7).
- » Cornerback Bashaud Breeland (one) intercepting a pass to become the first member of the Redskins since Fred Smoot (2001-03) to open a career with multiple interceptions in three straight seasons.
- » Quarterback **Kirk Cousins** (10,287) chasing Jason Campbell (10,860) for sixth on the Redskins' career passing yardage list.
- » Cousins adding to his team-record 17 career 300-yard games (including 16 in regular season play).
- » Cousins (two) claiming sole possession of the most career 400-yard passing games in team history with his next 400-yard effort. He is presently tied with Sonny Jurgensen and Mark Rypien.
- » Cousins becoming the first player in team history to record multiple 400-yard passing games in a single season.
- » Cousins (17) recording three touchdown passes to post the fifth instance of a quarterback producing back-to-back 20-touchdown seasons in team history (Joe Theismann in 1983-84, Sonny Jurgensen in 1966-67 and 1969-70, and Sammy Baugh in 1947-48).
- » **Cousins** throwing three touchdown passes in consecutive games for the first time since a three-game stretch in Weeks 15-17 last season.
- » Cousins exceeding 350 passing yards in consecutive games for the first time in his career. He would be the first Redskins quarterback to accomplish the feat since Jay Schroeder in Weeks 8-9 of the 1986 season.
- » Cousins (3,091) throwing for 362 yards to place his 2016 passing yardage among the Top 10 in team history.
- » Wide receiver Jamison Crowder recording a touchdown in a fourth consecutive game for the first time in his career. He would be the first member of the Redskins to do so since Fred Davis in Weeks 12-15 of the 2009 season.
- » **Crowder** recording back-to-back 100-yard games for the second time this season (Weeks 7-8).
- » Crowder tying a single-season team record with his second punt return touchdown of the season (Brian Mitchell in 1991 and 1994, Mike Nelms in 1981, Bert Zagers in 1957 and John Williams in 1952).
- » Crowder (47) catching 12 passes to match his single-season career high for receptions (59 in 2015). Crowder has already set career highs in receiving yards (637) and receiving touchdowns (six) this season.
- » Crowder (106) chasing No. 5 Chris Cooley (108), No. 4 Charlie Brown (110) and No. 3 Art Monk (114) on the Redskins' list of receptions across a player's first two NFL seasons.
- » Crowder catching another touchdown to become the first member of the Redskins to post a seven-receiving-touchdown season within the first two years of an NFL career since Chris Cooley (seven in 2005).
- » Tight end **Vernon Davis** adding to his 57 career touchdown receptions, tied for seventh-most of any tight end in NFL history.
- » Davis catching three touchdowns to tie former Redskins great Jerry Smith (60) for sixth-most touchdowns by a tight end in NFL history.

WHAT TO WATCH FOR THIS WEEK (CONT.)

- » Davis (487) catching 13 passes to become the 12th tight end in NFL history to record 500 career receptions.
- » Davis (6,223) gaining 85 receiving yards to pass Steve Jordan (6,307) for 11th-most receiving yards by a tight end in NFL history.
- » Wide receiver **Pierre Garçon** extending his streak of consecutive regular season games played with a reception to 97, the sixth-longest active streak in the NFL (Larry Fitzgerald, 189; Brandon Marshall, 154; Steve Smith Sr., 137; Jason Witten, 129; Michael Crabtree, 104). Sixty-eight of the games in Garçon's streak have come with Washington, the third-longest streak by a member of the Redskins since the 1970 merger.
- » Garçon posting a second straight 100-yard receiving game for the first time since Weeks 15-16 of the 2013 season.
- » Garçon catching a touchdown in back-to-back games for the first time since the final three contests of the 2015 regular season.
- » Garçon (20) chasing No. 12 Jean Fugett (21) and No. 11 Rod Gardner (22) on the team's career receiving touchdowns list.
- » Kicker **Dustin Hopkins** (48) chasing No. 9 Brett Conway (52) on the team's all-time made field goals list.
- » Hopkins (92) scoring eight points to post the 26th 100-point season in team history. He would be the first member of the Redskins to accomplish the feat in consecutive seasons since Graham Gano in 2010-11.
- » Hopkins recording a third four-field-goal game this year to tie Mark Moseley (three in 1983) and Chip Lohmiller (three in 1990) for the most games with four field goals in a single season in team history.
- » Wide receiver DeSean Jackson (24) recording two 50-plusyard touchdowns to tie Steve Smith, Sr. (26) for fourth in total touchdowns of 50 yards or more in the NFL since the 1970 merger.
- » Jackson (20) recording a 60-plus-yard touchdown to tie Devin Hester (21) for second-most total touchdowns of 60 yards or more in NFL history.
- » Jackson catching a touchdown pass in a second straight game for the first time since a three-game stretch in Weeks 11-13 of the 2015 season.
- » Running back Robert Kelley rushing for 100 yards in back-to-back games for the first time in his career.
- » Kelley becoming the first Redskins running back to post consecutive 100-yard rushing games since Alfred Morris in Weeks 8-9 of the 2013 season. He would be the first Redskins rookie to accomplish the feat since Morris in Weeks 11-13 of the 2012 season.
- » **Kelley** rushing for three touchdowns to become the first member of the Redskins with multiple three-touchdown rushing games in a single season since 1999 (Stephen Davis, two).
- » Kelley posting three rushing touchdowns to become the first NFL running back with back-to-back three-rushing-touchdown games since Atlanta's Devonta Freeman in Weeks 3-4 of the 2015 season.
- » Linebacker Ryan Kerrigan starting his 91st consecutive game, tied for second-most among active NFL linebackers. Kerrigan has not missed a start in his NFL career.
- » Kerrigan (8.0) reaching 10.0 sacks this season to become the fifth member of the Redskins (Dexter Manley, 4; Charles Mann, 4; Andre Carter, 2; Brian Orakpo, 2) to post multiple 10-sack seasons since the NFL adopted sacks as an official statistic in 1982.
- » Cornerback Josh Norman forcing a fumble in back-to-back games for the first time in his career.

- » **Norman** (two) matching his single-season career high with his next forced fumble (three in 2015).
- » Tight end **Jordan Reed** (231) chasing No. 14 Brian Mitchell (232) and No. 13 Larry Brown (238) on the Redskins' all-time receptions list.
- » Reed (231) catching 13 passes to tie Don Warren (244) for third-most career receptions by a tight end in team history.
- » Reed (2,451) gaining 86 yards to pass Don Warren (2,536) for fourth-most career receiving yards by a tight end in team history.
- » Reed (17) catching two touchdown passes to tie Clint Didier (19) for fourth-most by a tight end in Redskins history.
- » Linebacker Martrell Spaight picking off a pass to become the first Redskins linebacker with an interception in consecutive games in a single season since a three-game stretch by London Fletcher in Weeks 14-16 of the 2012 season.

A WIN WOULD

- ... improve the Redskins to 7-3-1 this season.
- ... give the Redskins seven wins through 11 games for the first time since 2008 (7-4). At 7-3-1, the Redskins' .682 winning percentage would be the team's best through 11 games since 1996 (.727).
- ... make the Redskins 3-1-1 on the road this season and push the Redskins to 6-1-1 in their last eight road games, dating back to 2015.
- ... improve the Redskins to 3-1 against the NFC East this season and give Washington three consecutive division wins in a single season for the first time since a five-game streak in 2012.
- ... push the Redskins to 2-D against the NFC East on the road this season.
 - ... make Head Coach Jay Gruden 9-7 in NFC East play all-time.
- ... be Gruden's 20th victory with the Redskins. He would be the ninth coach in team history to do so, joining Joe Gibbs (171), George Allen (79), Ray Flaherty (56), Norv Turner (50) Joe Kuharich (26), Jack Pardee (24), Mike Shanahan (24) and Bill McPeak (21).
- ... represent victories in consecutive Thanksgiving Day games for the first time in team history.
- ... improve the Redskins to 3-6 all-time in Thanksgiving Day contests, including a 2-6 mark against the Cowboys.
- ... give the Redskins three consecutive road wins against the Cowboys for the first time since the 1987-89 seasons.
- ... tally the Redskins' 45th all-time victory against the Cowboys, including postseason play. Washington's current 44 all-time victories against Dallas are the team's fourth-most against any single opponent.

HEAD COACH JAY GRUDEN

Jay Gruden is in his third season with the Washington Redskins in 2016 after being named the 29th head coach in franchise history on January 9, 2014.

Previously a decorated quarterback in the college and Arena Football League ranks and a successful NFL assistant, Gruden showcased his offensive acumen honed from his diverse football background in his first two years with the Redskins.

In 2015, Gruden led the Redskins to an NFC East Championship, posting a 9-7 record to complete the second "worst-to-first" turnaround in team history. Gruden became the sixth coach in team history to lead the Redskins to a playoff berth within the first two years at the helm, joining Ray Flaherty, Dutch Bergman, Dudley DeGroot, George Allen and Joe Gibbs.

Under Gruden's guidance, the 2015 Redskins featured one of the most prolific passing attacks in franchise history. Quarterback Kirk Cousins, named the starter in the middle of the preseason, set single-season team records for attempts (543), completions (379), passing yards (4,166) and 300-yard passing games (seven) while throwing 29 touchdown passes, including at least one in all 16 games. Cousins' success coincided with the emergence of thirdyear tight end Jordan Reed, who finished the season with 87 receptions for 952 yards (both team records for a tight end) with 11 receiving touchdowns.

Gruden assumed control of the Redskins in 2014 and guided the team through a campaign in which three different quarterbacks (Robert Griffin III, Kirk Cousins and Colt McCoy) recorded victories as starters. He installed an offensive system that produced two Pro Bowlers in his first season as tackle Trent Williams and running back Alfred Morris earned repeat berths.

Excluding interim coaches, Gruden, 46 at the time of his hiring, became the team's youngest head coaching hire since hiring eventual Pro Football Hall of Famer Joe Gibbs at 40 years of age in 1981. He became the first Redskins head coach hired directly from an offensive coordinator role on another team since Norv Turner in 1994.

Before joining the Redskins, Gruden spent his previous three seasons as offensive coordinator for the Cincinnati Bengals. In his tenure in Cincinnati, the Bengals averaged 10 wins a season, making three consecutive playoff appearances and earning an AFC North championship in 2013. Members of the Bengals' offense accounted for seven Pro Bowl selections in his three seasons in Cincinnati.

Gruden was tasked with the development of quarterback Andy Dalton, a 2011 second-round pick. In three seasons together, Gruden helped Dalton to a 30-18 regular season record as a starter (.625), as Dalton's 30 wins in that time frame ranked tied for fifth-most among NFL quarterbacks. Dalton's 80 passing touchdowns rank third-most in NFL history for a quarterback in his first three seasons, trailing only Dan Marino (98) and Peyton Manning (85).

Prior to joining the Bengals, Gruden served two years with the Florida Tuskers of the United Football League from 2009-10. In 2009, Gruden served as offensive coordinator as the Tuskers compiled a 6-0 regular season record and earned a UFL championship game berth. In 2010, he assumed the roles of head coach and general manager and led the Tuskers to their second consecutive championship game appearance.

Gruden coached for seven seasons (2002-08) with the Tampa Bay Buccaneers, earning a Super Bowl championship ring as an offensive assistant in 2002. There he worked under his brother, Jon (then the Bucs' head coach), and current Redskins President Bruce Allen (the Bucs' general manager from 2004-08). Gruden helped guide the Buccaneers to the team's first league championship, a 48-21 victory in Super Bowl XXXVII.

Gruden also ranks among the most outstanding players and coaches in the history of the Arena Football League, having won six combined league championships - four as a quarterback and two as a head coach. Gruden played quarterback (2002-03) and served as head coach (2004-08) of the AFL's Orlando Predators while simultaneously working as an offensive assistant with the Buccaneers. In all, Gruden served as head coach of the Predators for nine seasons (1998-2001 and 2004-08), leading the Predators to four championship game appearances and two league titles as



GRUDEN FOOTBALL TIMELINE

1985-88 1989 1990 1990 1990-91 1991-96 1997 1998-2001 2002-08* 2002-03* 2004-08* 2009 2010 2011-13 2015-Pres.	Quarterback Student Assistant Quarterback Quarterback Graduate Assistant Quarterback Offensive Coordinator Head Coach Offensive Assistant Quarterback Head Coach Offensive Coordinator Head Coach Offensive Coordinator Head Coach Offensive Coordinator Head Coach
*Held iobs cor	ncurrently

University of Louisville University of Louisville Barcelona Dragons (WLAF) Sacramento Surge (WLAF) University of Louisville Tampa Bay Storm (AFL) Nashville Kats (AFL) Orlando Predators (AFL) Tampa Bay Buccaneers Orlando Predators Orlando Predators Florida Tuskers (UFL) Florida Tuskers Cincinnati Bengals Washington Redskins

a coach. During a two-year hiatus from coaching the Predators in 2002-03, he returned to the playing field as Orlando's quarterback, leading the Predators to playoff appearances in both seasons.

In his eight seasons as a player in the AFL, Gruden completed 1,673-of-2,775 passes (60.3 percent) for 21,578 yards with 398 touchdowns and 99 interceptions. In addition to his time with Orlando, he spent six seasons (1991-96) at quarterback for the Tampa Bay Storm, winning four AFL titles and being named MVP of ArenaBowl VII in 1993. He was also named the 1992 AFL Most Valuable Player and was honored with induction into the AFL Hall of Fame in

Gruden played quarterback for four seasons for former Redskins draft pick Howard Schnellenberger at the University of Louisville (1985-88) and was a two-time team MVP.

Gruden was born March 4, 1967, in Tiffin, Ohio. He and his wife, Sherry, have three sons - J.J., Joey and Jack - and a grandson,

LEAGUE LEADERS (ENTERING MONDAY)

Redskins Offense

- » Ranks first in the NFC and NFL in percentage of 3-and-out drives [10.2%]
 - » Ranks first in the NFC and NFL in receiving yards at catch (1982)
- » Ranks first in the NFC and NFL in percentage of first-down passing plays gaining 4+ yards (63.3%)
 - » Ranks first in the NFC and NFL in passing yards at catch (1980)
- » Ranks second in the NFC and fifth in the NFL in third-and-medium conversion percentage (54.1%)
- » Ranks second in the NFC and NFL in percentage of first-down plays gaining 4+ yards (53.5%)
- » Ranks second in the NFC and third in the NFL in pass completions of 25+ yards [28]
 - » Ranks second in the NFC and NFL in total yards per game (418.5)
 - » Ranks second in the NFC and NFL in yards per play (6.39)
- » Ranks second in the NFC and fourth in the NFL in average rushing yards on second down (5.29)
- » Ranks second in the NFC and sixth in the NFL in average rushing yards (4.57)
- » Ranks third in the NFC and fifth in the NFL in receptions per game [25.9]
- Ranks third in the NFC and fourth in the NFL in pass completions (259)
- » Ranks third in the NFC and fourth in the NFL in percentage of second down plays converted for first-downs (36.0%)
- » Ranks third in the NFC and tied for third in the NFL in pass completions of 20+ yards (41)
 - » Ranks third in the NFC and NFL in receiving yards (3122)
 - » Ranks third in the NFC and NFL in passing yards per game (301.4)
- » Ranks third in the NFC and fourth NFL in percentage of third-down plays converted for first-downs (47.3%)
- » Ranks third in the NFC and NFL in average yards gained on first down (6.32)
 - » Ranks third in the NFC and NFL in receiving yards per game (312.2)
- » Ranks third in the NFC and fourth in the NFL in passing yards per play (7.83)
- » Ranks third in the NFC and tied for fourth in the NFL in passing first-downs (147)
- » Ranks third in the NFC and fifth in the NFL in average passing yards at catch (7.6)
 - » Ranks fourth in the NFC and NFL in first downs per game (23.0)
- » Ranks fourth in the NFC and eighth in the NFL in rushing yards (1171)
- » Ranks fourth in the NFC and 10th in the NFL in rushing yards per game (117.1)
- » Ranks fourth in the NFC and fifth in the NFL in average yards to go on second down (7.72)
- » Ranks fourth in the NFC and fifth in the NFL in total first downs made (230)
- » Ranks fourth in the NFC and fifth in the NFL in passing yards per attempt (8.11)
- » Ranks fifth in the NFC and sixth in the NFL in 3rd-and-long conversion percentage (33.3%)
- » Ranks fifth in the NFC and eighth in the NFL in passing yards per completion (12.05)
- » Ranks fifth in the NFC and eighth in the NFL in average receiving yards (12.1)
- » Ranks sixth in the NFC in percentage of first-down rush attempts gaining 4+ yards (43.8%)
- » Ranks sixth in the NFC and 10th in the NFL in pass attempts per game (38.5)
- » Ranks sixth in the NFC and 10th in the NFL in pass attempts (385)
- » Ranks sixth in the NFC and 10th in the NFL in receiving targets [378]
 - » Ranks sixth in the NFC and 10th in the NFL in targets per game

[37.8]

- » Ranks sixth in the NFC and seventh in the NFL in percentage of pass completions (67.3%)
- » Ranks sixth in the NFC and ninth in the NFL in percentage of rush attempts resulting in a first-down [24.2%]
- » Ranks sixth in the NFC in yards after catch (1140)
- » Ranks tied for sixth in the NFC in passing touchdowns (17)
- » Ranks seventh in the NFC in rushing first-downs (62)
- » Ranks eighth in the NFC in offensive time of possession per game [30:52]

Redskins Defense

- » Ranks third in the NFC and fifth in the NFL in assisted tackles (204)
- » Ranks third in the NFC sixth in the NFL in sacks (27)
- » Ranks tied for third in the NFC and tied for fourth in the NFL in fumbles forced (11)
 - » Ranks fourth in the NFC and fifth in the NFL in tackles for loss (53)
 - » Ranks fourth in the NFC sixth in the NFL in sack yards (179)
 - » Ranks fourth in the NFC and sixth in the NFL in total tackles (620)
- » Ranks sixth in the NFC and eighth in the NFL sacks per pass attempt [7.32%]
- » Ranks eighth in the NFC in solo tackles (416)
- » Ranks eighth in the NFC in opponent time of possession per game (29:08)

Redskins Special Teams

- » Ranks tied for first in the NFC and NFL for longest punt return (85)
- » Ranks tied for first in the NFC and NFL in field goal attempts (27)
- » Ranks tied for first in the NFC and NFL in field goals made (23)
- » Ranks second in the NFC and third in the NFL in percentage of kick-offs for touchbacks (74.6%)
- » Ranks second in the NFC and NFL in average punt return yards [15.3]
- » Ranks second in the NFC and fifth in the NFL in total punt return yards (260)
- » Ranks second in the NFC and third in the NFL in kickoffs for touch-backs [44]
- » Ranks fourth in the NFC and ninth in the NFL in average starting line position after kickoff (25.4)
- » Ranks fourth in the NFC and fifth in the NFL in kickoff yards (3799)
- » Ranks fifth in the NFC and eighth in the NFL in average kickoff yards [64.4]
- » Ranks seventh in the NFC in average kickoff return yards (22.2)
- » Ranks tied for eighth in the NFC in field goal percentage made [85.2%]
- » Ranks tied for eighth in the NFC in total punt returns (17)

Continued on next page

LEAGUE LEADERS (CONT.)

Redskins Players

- » Will Compton ranks second in the NFC and NFL in assisted tackles [39]
- » Kirk Cousins ranks first in the NFC and NFL in passing yards at catch (1952)
- » Cousins ranks third in the NFC and fifth in the NFL in pass completions per game (25.8)
- » Cousins ranks third in the NFC and fourth in the NFL in pass completions (258)
 - » Cousins ranks third in the NFC and NFL in passing yards (3091)
- » Cousins ranks third in the NFC and NFL in pass completions for first-downs (146)
- » Cousins ranks third in the NFC and NFL in passing yards per game [309.1]
- » Cousins ranks fourth in the NFC and sixth in the NFL in pass attempts (384)
- » Cousins ranks fourth in the NFC and fifth in the NFL in passing yards per attempt (8.05)
- » Cousins ranks fourth in the NFC and sixth in the NFL in percentage of pass completions resulting in a first-down (38.0%)
- » Cousins ranks fifth in the NFC and ninth in the NFL in pass attempts per game (38.4)
- $\,\,$ Cousins ranks sixth in the NFC and eighth in the NFL in yards after catch amongst quarterbacks (1139)
- » Cousins ranks sixth in the NFC and eighth in the NFL in pass completion percentage (67.2%)
- » Cousins ranks sixth in the NFC and eighth in the NFL in average passing yards at catch (7.6)
- » Cousins ranks sixth in the NFC and ninth in the NFL in passing yards per completion (11.98)
- » Jamison Crowder ranks first in the NFC and NFL in average punt return yards (16.3)
- » Crowder ranks tied for first in the NFC and NFL in longest punt return (85)
- » Crowder ranks second in the NFC and third in the NFL in punt return yards (244)
- » Vernon Davis ranks first in the NFC and third in the NFL in average yards after catch amongst tight ends (6.5)
- » Davis ranks first in the NFC and second in the NFL in average receiving yards amongst tight ends [14.7]
- » Davis ranks fifth in the NFC and eighth in the NFL in average yards at catch amongst tight ends (8.2)
 » Ductin Hanking ranks tight for first in the NFC and NFL in field goals.
- » Dustin Hopkins ranks tied for first in the NFC and NFL in field goals attempted (27)
- Hopkins ranks tied for first in the NFC and NFL in field goals made
 [23]
- » Hopkins ranks second in the NFC and fourth in the NFL in percent of kickoffs resulting in a touchback (74.6%)
- » Hopkins ranks second the NFC and third in the NFL in touchbacks on kickoffs [44]
- » Hopkins ranks third in the NFC and fourth in the NFL in total kick-offs (59)
- » Hopkins ranks third in the NFC and fourth in the NFL in total kickoff yards (3799)
- » Jones ranks second in the NFC and fourth in the NFL in percentage of rush attempts resulting in a first-down (28.3%)
- » Jones ranks fifth in the NFC in percentage of rush attempts gaining 10+ yards (14.1%)
- » Jones ranks fifth in the NFC in rush attempts of 10+ yards (14)
- » Jones ranks tied for sixth in the NFC in rush attempts for first-downs (28)
- » Jones ranks seventh in the NFC in average rushing yards (4.65)
- » Rob Kelley ranks third in the NFC in average rushing yards amongst rookies (5.0)
- » Kelley ranks third in the NFC and NFL in rushing yards amongst rookies (424)
- » Kelley ranks third in the NFC and NFL in rushing yards per game amongst rookies (47.1)



- $\,\,^{>}\,\,$ Kelley ranks third in the NFC and fourth in the NFL in rush attempts amongst rookies [84]
- » Kelley ranks third in the NFC and fourth in the NFL in rush attempts per game amongst rookies (9.3)
- » Kelley ranks fourth in the NFC and sixth in the NFL in average rushing yards (5.05)
- Kelley ranks fourth in the NFC and eighth in the NFL in longest rush attempt (66)
- » Ryan Kerrigan ranks second in the NFC and NFL in tackles for loss [12]
- » Kerrigan ranks tied for third in the NFC and tied for seventh in the NFL in sacks (8) $\,$
- » Kerrigan ranks fifth in the NFC and sixth in the NFL in sack yards (57)
 - » Trent Murphy ranks tied for sixth in the NFC in sacks (7)
- » Jordan Reed ranks first in the NFC and NFL in targets per game amongst tight ends (8.6)
- » Reed ranks first in the NFC and NFL in receptions per game amongst tight ends (6.1)
- » Reed ranks tied for second in the NFC and NFL in receptions amongst tight ends (49)
- » Reed ranks second in the NFC and NFL in receiving yards per game amongst tight ends (66.9)
- » Reed ranks third in the NFC and fourth in the NFL in targets amongst tight ends (69)
 » Reed ranks third in the NFC and NFL in receptions resulting in a
- first down amongst tight ends (30)
- » Reed ranks third in the NFC and sixth in the NFL in receiving yards amongst tight ends (535)
- » Reed ranks third in the NFC and fourth in the NFL in yards at catch amongst tight ends (354)
- » Reed ranks fourth in the NFC and seventh in the NFL in receptions per game (6.1)
- » Reed ranks tied for fifth in the NFC and tied for ninth in the NFL in yards after catch amongst tight ends (181)

NOTES FROM LAST GAME

- » The Washington Redskins defeated the Green Bay Packers, 42-24, in front of an announced crowd of 77,137 people at FedEx-Field on Sunday.
 - » The victory improved the Redskins to 6-3-1 this season.
- » The Redskins now have six wins through 10 games for the first time since 2008 (6-4). At 6-3-1, the Redskins' .650 winning percentage is the team's best through 10 games since 1996 (.700).
- » The Redskins' 42 points were the second-most by the team since the arrival of Head Coach Jay Gruden in 2014, trailing only a 47-point performance in Week 10 of the 2015 season vs. New Orleans.
- » The 42 points were also the second-most scored by the Redskins in the 36-game all-time series between the Redskins and Packers, trailing a 47-point game on Oct. 17, 1983.
- » The Redskins gained 515 yards of offense. It was the team's second 500-yard game of the season, tying the most 500-yard games in a single season in records dating back to 1950 (accomplished previously in 1950, 1981, 1989 and 1999).
- » The 515 yards were the Redskins' most in a game that did not require overtime since a 559-yard effort in Week 11 of the 1991 season against Atlanta. The Redskins recorded a 546-yard game in Week 8 this season, a game that required a full 15-minute overtime period.
- » The Redskins recorded their sixth 400-yard game on offense this season, tied for third-most in a season in team history.
- » The Redskins exceeded 300 yards of offense in a 14th consecutive regular season game, dating back to last season, for the first time since a 14-game stretch across the 2012-13 seasons.
- » The Redskins gained 151 rushing yards and have now rushed for 100 yards in five straight games for the first time since a fivegame span across Weeks 15-17 of the 2014 season and Weeks 1-2 of the 2015 season.
- » The Redskins finished with two 100-yard receivers (Pierre Garçon and Jamison Crowder) and a 100-yard rusher (Robert Kelley) in a single game for the first time since Sept. 12, 1999 vs. Dallas when receivers Michael Westbrook and Albert Connell and running back Stephen Davis accomplished the feat.
- » Between Garçon (116) and Crowder (102), the Redskins featured two 100-yard receiving performances in a single game for the first time since Week 3 of the 2014 season (Garçon and DeSean Jackson at Philadelphia).
- $\,$ » The game was the Redskins' first appearance on NBC's Sunday Night Football since Dec. 1, 2013, vs. the New York Giants.
- » The Redskins earned their first win on Sunday Night Football since their NFC East-clinching 28-18 victory against the Dallas Cowboys in Week 17 of the 2012 season.
- » Quarterback Kirk Cousins completed 21-of-30 passes for 375 yards and tied his season-high with three touchdown passes and no interceptions.
- » Cousins finished the game with a season-high 145.8 passer rating, surpassing his previous season high of 116.5 in Week 4 vs. Cleveland.
- » Cousins set a team record with his 17th career 300-yard passing game, including postseason play. Sixteen of his 17 career 300-yard games have come in regular season play, passing Sonny Jurgensen for the most in team history.
- » On a 70-yard touchdown pass in the fourth quarter, Cousins became the sixth quarterback in team history to record back-toback 3,000-yard passing seasons (Sonny Jurgensen, 1966-67;


- Joe Theismann, 1983-84; Mark Rypien, 1991-92; Jason Campbell, 2008-09; Robert Griffin III, 2012-13).
- » Cousins has thrown at least one touchdown pass in 25 of 26 regular season games since assuming the starting role prior to the 2015 season, including each of the last nine games dating back to Week 2.
- » On a 26-yard pass to tight end Jordan Reed in the second quarter, Cousins became the seventh quarterback to record 10,000 career passing yards with the Redskins, joining Joe Theismann, Sonny Jurgensen, Sammy Baugh, Mark Rypien, Billy Kilmer and Jason Campbell.
- » The performance was Cousins' 17th career regular season game with multiple touchdown passes.
- » With the touchdowns, Cousins pushed his career passing touchdowns total to 64, including 17 in 2016.
- » Running back Robert Kelley recorded career highs in rushing attempts (24), rushing yards (137) and tied a team record with three rushing touchdowns.
- » Kelley's performance marked the 25th time a member of the Redskins has recorded three rushing touchdowns in a single game and the first since Darrel Young on Nov. 3, 2013.
- » Kelley became the first Redskins rookie to rush for three touchdowns since Alfred Morris on Dec. 30, 2012, coincidentally the team's last victory on Sunday Night Football.
- » Kelley recorded his second rushing touchdown of the season on a 10-yard run in the second quarter.
- » Kelley later added touchdown runs of one yard and four yards in the fourth quarter.
- » Kelley's final touchdown of the game was set up by a 66-yard run, the team's longest run from scrimmage since a 76-yard rush by Robert Griffin III on Oct. 14, 2012. It also marked the longest run by a Redskins rookie since that same Griffin run.
- » Kelley's 100-yard rushing game was the first of his career. According to Kelley, it was his first 100-yard rushing performance since high school.
- $\,$ » Wide receiver Pierre Garçon recorded a season-high 116 yards on six receptions with one touchdown.
- » The game was the 15th 100-yard game of Garçon's career and his first since Week 3 of the 2014 season at Philadelphia. Nine of Garçon's 15 games with 100-plus receiving yards have come as a member of the Redskins.
- » In the fourth quarter, Garçon recorded a 70-yard touchdown reception on a pass from Cousins. With the touchdown, Garçon became the 15th player in Redskins history to post 20 touchdown receptions with the team.
- » The 70-yard touchdown pass to Garçon was the Redskins' longest play from scrimmage this season, surpassing a 57-yard reception by Josh Doctson in Week 2 and a 57-yard rush by Matt Jones in Week 4.
- » The 70-yard touchdown was tied for the third-longest in Garcon's career and his longest since a 70-yard touchdown vs. Tennessee in Week 7 of the 2014 season.
- » The touchdown pass was Cousins' fifth career touchdown pass of 70 yards or more and his first since Week 15 of the 2015 season vs. Buffalo (77-yard pass to DeSean Jackson).
- » With his second reception of the game, a 17-yard gain in the first quarter, Garçon became the 11th player to record 4,000 receiving yards with the Redskins.

NOTES FROM LAST GAME (CONT.)

- » Garçon extended his streak of consecutive regular season games played with a reception to 96, the sixth-longest active streak in the NFL. Sixty-eight of the games in Garçon's streak have come with Washington, the third-longest streak by a member of the Redskins since the 1970 merger.
- » Wide receiver Jamison Crowder gained 102 yards on three receptions, including a 44-yard touchdown.
- » The 100-yard game was Crowder's third of the season and the fourth of his career.
- » Crowder's 34.0-yard average during the game set a career high and was the best by a member of the Redskins with at least three receptions since Matt Jones in Week 10 of the 2015 season [43.7].
- » The 44-yard touchdown was the second-longest receiving touchdown of Crowder's career, trailing a 55-yard receiving touchdown in Week 3 at New York. It was the third-longest total touchdown of his career, including an 85-yard punt return touchdown in Week 5 at Baltimore.
- » Crowder pushed his career-high receiving touchdown total to six, becoming the first member of the Redskins to record at least six touchdowns in a season within the first two years of a career since Fred Davis in 2009 (six in his second NFL season).
- » The Redskins opened the game's scoring with a 17-yard touchdown pass from Cousins to wide receiver DeSean Jackson in the first quarter.
- $\,$ » The receiving touchdown was Jackson's second of the season and the 44th of his career.
- » The touchdown was Jackson's first since Week 3 against the New York Giants.
- » The 17-yard touchdown was the second-shortest score of Jackson's 12 receiving touchdowns as a member of the Redskins. The only touchdown of Jackson's Redskins tenure shorter than the 17-yarder was a 13-yard touchdown reception at Minnesota in Week 9 of the 2014 season. Chronologically, Jackson has receiving touchdowns of 81, 60, 64, 13, 42, 69, 56, 63, 28, 77, 44 and 17 yards with Washington.
- » Tight end Jordan Reed finished the game with five receptions for 79 yards.
- » With the effort, Reed (231) passed Rod Gardner (227) for 15th on the Redskins' all-time receptions list.
- » Linebacker Ryan Kerrigan started his 90th consecutive game, tied for second-most among active NFL linebackers. Kerrigan has not missed a start in his NFL career.
- » With a second-quarter sack, Kerrigan pushed his season sack total to 8.0, joining Jared Allen, Derrick Thomas, DeMarcus Ware and Reggie White as the only players to register at least 7.5 sacks in each of the first six seasons of an NFL career since the NFL adopted sacks as an official statistic in 1982.
- » The Redskins extended their streak of consecutive games with a sack (including postseason play) to 19. Washington, Dallas and Green Bay are tied for the longest active streaks in the NFC.
- » Defensive end Chris Baker recorded a sack in the second quarter, pushing his season sack total to 3.0 and his career sack total to 11.0.
- » Linebacker Will Compton recorded his second career fumble recovery of the season in the fourth quarter.
- » The fumble was forced by cornerback Josh Norman, his second of the season and the sixth of his career.

- » Linebacker Martrell Spaight recorded his first career interception in the fourth quarter, picking off Packers quarterback Brett Hundley.
- » The Redskins forced a three-and-out on Green Bay's opening possession. Including a three-and-out to open the game against Minnesota last week, the Redskins have now recorded three-and-outs on the first defensive possession of consecutive games for the first time since a three-game stretch in Weeks 6-8 of the 2010 season.
- » The Redskins recorded three-and-outs on each of Green Bay's first three possessions, marking the first time the Redskins have opened a game with three straight defensive three-and-outs since Week 2 of the 2014 season vs. Jacksonville.
- » According to the NFL Media Research Group, the three consecutive three-and-outs by the Redskins' defense marked the first time a defense had forced three straight three-and-outs to open a game in the career of Packers quarterback Aaron Rodgers.
- » The Redskins have now won four consecutive games at FedEx-Field and are 4-2 at home this season.
- » After recording a five-game winning streak at FedExField last season, the Redskins have now secured a home winning streak of at least four games in back-to-back seasons for the first time since 1991 (six games) and 1992 (four games).
- » The Redskins evened their all-time Sunday Night Football record at 17-17-1 since the introduction of the broadcast package in 1987.
 - » The Redskins improved to 2-1 against the NFC North in 2016.
- » The Redskins now have victories in five of their last six regular season home games against the Packers dating back to 1972.
- » The Redskins broke a 9-9 tie in Redskins home games in the all-time series and are now 10-9 against Green Bay at home.
- » The Redskins have now defeated NFC North opponents in back-to-back weeks for the first time since divisional realignment in 2002.

THE OPPONENT



The Dallas Cowboys enter Week 12 following a 27-17 win against the Baltimore Ravens in Week 11. The Cowboys currently hold a 9-1 record and sit in first place in the NFC East. Head Coach Jason Garrett is in his sixth full season with the Cowboys. Dallas ended their 2015 campaign with a 4-12 record and fourth place rank in the NFC East.

Rookie quarterback Dak Prescott was selected by the Cowboys in the fourth round of the 2016 NFL Draft [No. 135 overall]. Since assuming the

starting role in the preseason. Prescott has completed 214-of-316 passes (67.7 percent) for 2,640 yards and 17 touchdowns in 2016.

Fellow rookie Ezekiel Elliott leads Dallas' rushing efforts after being selected in the first round of the 2016 NFL raft (No. 4 overall). Elliott has recorded 223 rushing attempts for 1,102 yards with nine touchdowns this season. Fomer Redskins running back Alfred Morris has added 59 carries for 208 yards and two touchdowns this season as well.

Wide receiver Cole Beasley leads the Cowboys in receptions, catching 53 passes for 591 yards and five touchdowns. Veteran tight end Jason Witten has accounted for 49 receptions for 520 yards and two touchdowns.

Linebacker Sean Lee leads the team in tackles with 91 this season (57 solo). Safety Barry Church has contributed the second-most tackles with 45 (34 solo) and leads the team in interceptions with two. Defensive tackle Tyrone Crawford ranks first among the defense in sacks with 3.5 this season.

Kicker Dan Bailey has made 19-of-21 field goal attempts (90.5 percent) this season. Punter Chris Jones has averaged 46.6 yards per punt on 31 punts.

Lucky Whitehead has served as the team's primary return specialist. This season, Whitehead has recorded 17 punt returns for 166 yards (9.8 avq.) and nine kick returns for 216 yards (24.0 avq.).

2016 LEAGUE RANKINGS

	OFFENSE	
REDSKINS		COWBOYS
9	Pts/Game	3t
2	Yds/Play	3
2	Yds/Game	4
10	Rush Yds/Game	2
3	Pass Yds/Game	15
4	3rd Down Pct.	3
12	Time of Poss.	1
	DEFENSE	
REDSKINS	<u>======</u>	COWBOYS
18	Pts/Game	5t
24	Yds/Play	23
23	Yds/Game	13
21	Rush Yds/Game	3
18	Pass Yds/Game	21
28	3rd Down Pct.	20

JASON GARRETT

Jason Garrett enters his sixth full season as head coach of the Dallas Cowboys in 2016 after being awarded the position in January of 2011, becoming the first former Cowboys player to be named to the head coach position. The Cowboys ended last season with a 4-12 record, finishing fourth in the NFC East.

Last season, Dallas posted a 4-12 record after both Tony Romo (collarbone) and Dez Bryant (foot) were sidelined with injuries and ended the season on Reserve/Injured. During the season, running back Darren McFadden recorded a 1,000 yard season (1,089) for the second time in his career.



Garrett got his start in 2005 as a quarterbacks coach (2005-06) with the Miami Dolphins, then under Head Coach Nick Saban. He joined the Dallas Cowboys in 2007 as the team's offensive coordinator. They would finish that season ranked 2nd for scoring in the league (28.4 points per game) and ranked 1st for scoring in the NFC. Under his guidance, the offense scored 24 points-or-more in the first 13 games of the season setting a franchise record.

In 2008, then Head Coach Wade Phillips named Garett the assistant head coach in January. In March of that year Pro Football Weekly named him the NFL's Assistant Coach of the Year. The team would end that season ranked 13th in the league for total offense (344.5 yards per game) and 9th in the league for passing offense (236.8 yards per game).

The 2009 season ended with Dallas ranked 2nd in the league for yards-per-game (399.4) and 6th in passing (267.9). The offense set three franchise records for total offensive yards (6,390), net passing yards (4,387), and pass completions (347). They concluded the season by winning the 2009 NFC East title.

Garrett was assigned head coach halfway through the 2010 season racking up a 5-3 record to end the season. He entered his first full season as the head coach of Dallas in 2011 concluding that season with an 8-8 record. In his 2012 season, Garrett guided the offense to set a record for the third-best all-time total net yardage (5,994 yards). Quarterback Tony Romo set a record for the gross yards (4,903) while the offense posted a team record for net passing yards (4,729).

Under Garrett's tutelage, the Cowboys ended their 2013 season with an 8-8 record and a trip to the NFC East title game for the third consecutive season. They would end the season ranked 2nd in the NFC East. He led the team to a 12-4 record, five-way tie for the best record in the league, and clinched the team's 22nd Division title.

Garrett spent his collegiate career playing football at Princeton University where he was named the Ivy League's Player of the Year and was an All-American honorable mention. He was picked up as a free agent by the New Orleans Saints after going undrafted. He became the assistant coach at Princeton in the fall of 1990 and then went on to play in the World League and Canadian Football League.

He and his wife, Brill, founded the Jason Garrett Starfish Charities in 1997 in an effort to enhance the lives of young people. The organization holds a one-day football camp and leadership forum for athletes in high school.

Garrett and his wife, Brill, reside in Dallas.

NOTABLE REDSKINS/COWBOYS CONNECTIONS

Current practice squad and reserve lists not included

Former Cowboys on Redskins:

Offensive Line Coach Bill Callahan (2012-14)
Tight Ends Coach Wes Phillips (2007-13)
Assistant Offensive Line Coach Kevin Carberry (2014)

Former Redskins on Cowboys:

Tight Ends Coach Michael Pope (1997-99) RB Alfred Morris (2012-15)

Cowboys from the D.C./Maryland/Virginia area:

Strength & Conditioning Coordinator Mike Woicik (Baltimore, Md.)
Offensive Line Coach Frank Pollack (Camp Springs, Md.)
DE Charles Tapper (Baltimore, Md.)
WR Lucky Whithead (Manassas, Va.)

Redskins from Texas:

Tight Ends Coach Wes Phillips (Houston)
WR Ryan Grant (Beaumont)
DE Ziggy Hood (Amarillo)
K Dustin Hopkins (Houston)
OB Colt McCoy (Tuscola)
T Ty Nsekhe (Arlington)

Cowboys who went to college in the D.C./Maryland/Virginia area:

Wide Receivers Coach Derek Dooley (Virginia)

Redskins who went to college in Texas:

Tight Ends Coach Wes Phillips (UTEP) S Deshazor Everett (Texas A&M) QB Colt McCoy (Texas) T Ty Nsekhe (Texas State)

Notable Pro Connections:

Wide Receivers Coach Ike Hilliard played with Cowboys Head Coach Jason Garrett for the New York Giants from 2000-03.

Wide Receivers Coach Ike Hilliard played with Cowboys Running Backs Coach Gary Brown for the New York Giants from 1998-99.

Head Coach Jay Gruden and Defensive Coordinator Joe Barry worked with Cowboys Head Coach Jason Garrett for the Tampa Bay Buccaneers during Garrett's time as a quarterback there in 2004.

Assistant Special Teams Coach Bradford Banta worked with Cowboys Offensive Coordinator Scott Linehan for the Detroit Lions from 2009-13.

Defensive Coordinator Joe Barry (2007-08) and Assistant Special Teams Coach Bradford Banta (2008) worked with Cowboys Defensive Coordinator Rod Marinelli for the Detroit Lions.

Assistant Special Teams Coach Bradford Banta worked with Cowboys Assistant Wide Receivers Coach Kyle Valero for the Detroit Lions from 2010-13.

Head Coach Jay Gruden (2002-05), Defensive Coordinator Joe Barry (2001-05), Outside Linebackers Coach Greg Manusky (2000) and Wide Receivers Coach Ike Hilliard (2005) worked with Cowboys Defensive Coordinator Rod Marinelli for the Tampa Bay Buccaneers.

Head Coach Jay Gruden (2002-08), Defensive Coordinator Joe Barry (2002-06, 09), Offensive Coordinator Sean McVay (2008) and Wide Receivers Coach Ike Hilliard (2005-09) worked with Cowboys Assistant Head Coach and Special Teams Coordinator Rich Bisaccia for the Tampa Bay Buccaneers.

Defensive Coordinator Joe Barry (2012) and Outside Linebackers Coach Greg Manusky (2011) worked with Cowboys Assistant Head Coach and Special Teams Coordinator Rich Bisaccia for the San Diego Chargers.

Defensive Backs Coach Perry Fewell (1998) and Running Backs Coach Randy Jordan (1995-97) worked with Cowboys Secondary Coach Joe Baker for the Jacksonville Jaguars.

Defensive Coordinator Joe Barry and Wide Receivers Coach Ike Hilliard worked with Cowboys Secondary Coach Joe Baker for the Tampa Bay Buccaneers in 2009.

QB Colt McCoy and G Shawn Lauvao worked with Cowboys Running Backs Coach Gary Brown for the Cleveland Browns from 2010-12.

DE Ricky Jean Francois (2011-12), TE Vernon Davis (2011-14), TE Derek Carrier (2013-14), S Donte Whitner Sr. (2011-13) and QB Colt McCoy (2013) worked with Cowboys Safeties Coach Greg Jackson for the San Francisco 49ers.

Wide Receivers Coach Ike Hilliard worked with Cowboys Tight Ends Coach Michael Pope for the New York Giants from 2000-04.

QB Colt McCoy and G Shawn Lauvao worked with Cowboys Passing Game Coordinator/Linebackers Coach Matt Eberflus for the Cleveland Browns in 2010.

Quarterbacks Coach Matt Cavanaugh worked with Cowboys Offensive Line Coach Frank Pollack for the San Francisco 49ers in 1996.

Defensive Backs Coach Perry Fewell worked with Cowboys Quarterbacks Coach Wade Wilson for the Chicago Bears in 2005.

Offensive Line Coach Bill Callahan and Running Backs Coach Randy Jordan worked with Cowboys Quarterbacks Coach Wade Wilson for the Oakland Raiders from 1998-99.

Assistant Special Teams Coach Bradford Banta worked with Cowboys LB Justin Durant for the Detroit Lions from 2011-12. Banta served as the Assistant Linebackers Coach in 2012.

Defensive Coordinator Joe Barry (2012-14), Outside Linebackers Coach Greg Manusky (2011) and Defensive Quality Control Chad Grimm (2013-14) worked with Cowboys LB Andrew Gachkar for the San Diego Chargers.

TĒ Vernon Davis (2012-14), QB Colt McCoy (2013), S Donte Whitner Sr. (2013), TE Derek Carrier (2013-14) and DE Ricky Jean Francois (2012) played with Cowboys OL Joe Looney for the San Francisco 49ers.

General Manager Scot McCloughan worked with Cowboys DE Benson Mayowa for the Seattle Seahawks in 2013.

Special Teams Coordinator Ben Kotwica (2009-13), Offensive Line Coach Bill Callahan (2009-11) and Quarterbacks Coach Matt Cavanaugh (2009-12) worked with Cowboys QB Mark Sanchez for the New York Jets. Cavanaugh served as the Quarterbacks Coach.

Special Projects/Assistant Special Teams Bret Munsey (2013) and WR DeSean Jackson (2011-13) worked with Cowboys DL Cedric Thornton for the Philadelphia Eagles.

Notable College Connections:

Defensive Coordinator Joe Barry worked with Cowboys Defensive Coordinator Rod Marinelli for USC in 1995. Barry served as a Graduate Assistant while Marinelli served as the Defensive Line Coach.

WR Ryan Grant worked with Cowboys Safeties Coach Greg Jackson at Tulane in 2009.

DE Ziggy Hood played for Cowboys Passing Game Coordinator/ Linebackers Coach Matt Eberflus for Missouri from 2005-08. Eberflus served as the Associate Head Coach/Defensive Coordinator/ Safeties Coach.

G Spencer Long played with Cowboys DT Maliek Collins for Nebraska in 2013.

DE Ziggy Hood played with Cowboys LB Andrew Gachkar for Missouri from 2007-08.

CB Quinton Dunbar (2011-14), RB Matt Jones (2012-14), RB Mack Brown (2010-14) and TE Jordan Reed (2010-12) played with Cowboys OL Chaz Green for Florida.

G Brandon Scherff played with Cowboys LB Anthony Hitchens for Iowa from 2011-13.

LS Nick Sundberg succeeded Cowboys LS L.P. LaDouceur at Cal in 2005.

DE Chris Baker played with Cowboys LB Sean Lee for Penn State from 2005-07.

LB Preston Smith and OL Blaine Clausell played with Cowboys QB Dak Prescott for Mississippi State from 2011-14.

SERIES HISTORY

Thursday's matchup between the Redskins and Cowboys will mark the 114th overall meeting between the division rivals. It will be the 112th regular season meeting between the two franchises.

The Redskins trail the all-time regular season series, 42-67-2. Washington won both of the teams' postseason meetings, including victories in the 1972 and 1982 NFC Championship games.

The game will mark the eighth Thanksgiving Day meeting between the two franchises. The Cowboys earned victories in the first six Thanksgiving Day meetings (1968, 1974, 1978, 1990, 1996 and 2002), but the Redskins recorded a 38-31 victory in the teams' most recent Turkey Day clash in 2012.

Included below are the 113 previous games contested between the Redskins and Cowboys:

Date	Game	Result
10/9/1960	vs. Dallas	26-14 W
11/19/1961	at Dallas	28-28
12/17/1961	vs. Dallas	34-24 W
9/16/1962	at Dallas	35-35
11/4/1962	vs. Dallas	38-10 L
9/29/1963	vs. Dallas	21-17 W
11/3/1963	at Dallas	35-20 L
9/20/1964	at Dallas	24-18 L
11/22/1964	vs. Dallas	28-16 W
9/26/1965	at Dallas	27-7 L
11/28/1965	vs. Dallas	34-31 W
11/13/1966	vs. Dallas	31-30 L
12/11/1966	at Dallas	34-31 W
10/8/1967	vs. Dallas	17-14 L
11/19/1967	at Dallas	27-20 W
11/17/1968	vs. Dallas	44-24 L
11/28/1968	at Dallas	29-20 L
11/16/1969	vs. Dallas	41-28 L
12/21/1969	at Dallas	20-10 L
11/22/1970	vs. Dallas	45-21 L
12/6/1970	at Dallas	34-0 L
10/3/1971	at Dallas	20-16 W
11/21/1971 10/22/1972	vs. Dallas vs. Dallas	13-0 L 24-20 W
12/9/1972	at Dallas	34-24 L
12/31/1972**	vs. Dallas	26-3 W
10/8/1973	vs. Dallas	14-7 W
12/9/1973	at Dallas	27-7 L
11/17/1974	vs. Dallas	28-21 W
11/28/1974	at Dallas	24-23 L
11/2/1975	vs. Dallas	30-24 (OT) W
12/13/1975	at Dallas	31-10 L
10/31/1976	vs. Dallas	20-7 L
12/12/1976	at Dallas	27-14 W
10/16/1977	at Dallas	34-16 L
11/27/1977	vs. Dallas	14-7 L
10/2/1978	vs. Dallas	9-5 W
11/23/1978	at Dallas	37-10 L
11/18/1979	vs. Dallas	34-20 W
12/16/1979	at Dallas	35-34 L
9/8/1980	vs. Dallas	17-3 L
11/23/1980	at Dallas	14-10 L
9/6/1981	vs. Dallas	26-10 L
11/22/1981	at Dallas	24-10 L
12/5/1982	vs. Dallas	24-10 L 31-17 W
1/22/1983**	vs. Dallas	31-17 W 31-30 L
9/5/1983 12/11/1983	vs. Dallas at Dallas	31-30 L 31-10 W
10/14/1984	vs. Dallas	34-14 W
12/9/1984	at Dallas	30-28 W
9/9/1985	at Dallas	44-14 L
0, 0, 1000	at Dullus	I L

11/23/1986 10/19/1987 12/13/1987 12/13/1987 10/9/1988 12/11/1988 9/24/1989 11/5/1989 9/23/1990 11/22/1990 9/9/1991 11/24/1991 9/7/1992 12/13/1992 9/6/1993 12/26/1994 10/1/1995 12/3/1996 12/22/1996 10/13/1997 11/16/1997 10/4/1998 12/27/1998 9/12/1999 10/24/1999 9/12/1999 10/24/1999 9/12/2000 11/28/2001 11/28/2002 12/29/2002 11/2/2003 12/14/2003 9/27/2004 12/26/2004 9/19/2005 12/18/2005 9/17/2006 11/18/2007 12/30/2007 9/28/2008 11/16/2008 11/16/2008 11/16/2009 12/27/2010 12/2/2010 12/2/2010 12/2/2011 11/22/2012 12/30/2012 11/3/2016 9/18/2016 **Playoff game **Playoff game **Playoff game **Playoff game **Playoff game **Playoff game	11/10/1985
12/13/1987 10/9/1988 12/11/1988 9/24/1989 11/5/1989 9/23/1990 11/22/1990 9/9/1991 11/24/1991 9/7/1992 12/13/1992 9/6/1993 12/26/1994 11/20/1994 10/1/1995 12/23/1996 12/22/1996 10/13/1997 11/16/1997 10/4/1998 12/27/1998 9/12/1999 10/24/1999 9/18/2000 12/10/2000 10/15/2001 11/28/2002 11/28/2002 11/28/2003 12/14/2003 9/27/2004 12/26/2004 9/19/2005 12/18/2005 9/17/2006 11/18/2007 12/30/2007 9/28/2008 11/16/2008 11/16/2008 11/16/2008 11/16/2008 11/16/2008 11/16/2009 12/27/2009 9/12/2010 12/19/2010 12/19/2010 12/28/2011 11/20/2011 11/20/2011 11/22/2012 12/30/2012 10/13/2013 12/22/2013 10/27/2014 12/28/2014 12/7/2015 1/3/2016 9/18/2016	
12/11/1988 9/24/1989 11/5/1989 9/23/1990 11/22/1990 9/9/1991 11/24/1991 9/7/1992 12/13/1992 9/6/1993 12/26/1994 11/20/1994 10/1/1995 11/28/1996 12/22/1996 10/13/1997 11/16/1997 10/4/1998 12/27/1998 9/12/1999 10/24/1999 9/18/2000 12/10/2000 10/15/2001 11/28/2002 11/28/2002 11/28/2003 12/14/2003 9/27/2004 12/26/2004 9/19/2005 12/18/2005 9/17/2006 11/18/2007 12/30/2007 9/28/2008 11/16/2008 11/16/2008 11/16/2008 11/16/2008 11/16/2008 11/16/2008 11/16/2008 11/16/2008 11/16/2008 11/16/2008 11/16/2008 11/16/2009 12/27/2010 12/27/2010 12/27/2010 12/27/2011 11/22/2012 12/30/2012 10/13/2013 12/22/2013 10/27/2014 12/28/2014 12/7/2015 1/3/2016 9/18/2016	12/13/1987
11/5/1989 9/23/1990 11/22/1990 9/9/1991 11/24/1991 9/7/1992 12/13/1992 9/6/1993 12/26/1994 10/2/1994 10/1/1995 12/3/1995 11/28/1996 10/13/1997 11/16/1997 10/4/1998 12/27/1998 9/12/1999 10/24/1999 9/18/2000 12/10/2000 12/10/2000 12/10/2000 12/10/2000 12/10/2000 12/10/2000 12/10/2000 12/10/2000 12/10/2000 11/28/2001 11/28/2002 11/2/2003 12/14/2003 9/27/2004 12/26/2004 9/19/2005 12/18/2005 9/17/2006 11/15/2006 11/16/2008 11/16/2008 11/16/2008 11/16/2008 11/16/2009 12/27/2010 12/19/2010	12/11/1988
9/23/1990 11/22/1990 9/9/1991 11/24/1991 9/7/1992 12/13/1992 9/6/1993 12/26/1994 10/2/1994 10/1/1995 12/3/1995 11/28/1996 10/13/1997 11/16/1997 10/4/1998 12/27/1998 9/12/1999 10/24/1999 9/18/2000 12/10/2000 10/15/2001 11/28/2002 11/28/2002 11/2/2003 12/14/2003 9/27/2004 12/26/2004 9/19/2005 12/18/2005 9/17/2006 11/15/2006 11/18/2007 9/28/2008 11/16/2008 11/16/2008 11/16/2008 11/16/2009 12/27/2009 9/12/2010 12/19/2010	
9/9/1991 11/24/1991 9/7/1992 12/13/1992 9/6/1993 12/26/1994 11/20/1994 11/20/1994 10/1/1995 12/3/1995 11/28/1996 12/22/1996 10/13/1997 11/16/1997 10/4/1998 12/27/1998 9/12/1999 10/24/1999 9/18/2000 12/10/2000 12/10/2000 12/2/2001 11/28/2002 11/2/2003 12/14/2003 12/14/2003 12/14/2003 12/14/2003 12/14/2003 12/14/2003 12/14/2003 12/14/2003 12/14/2003 12/14/2003 12/14/2003 12/14/2003 12/14/2003 12/14/2003 12/14/2003 12/14/2003 12/14/2003 12/14/2009 12/29/2010 12/29/2010 12/30/2007 9/28/2008 11/16/2008 11/18/2007 12/30/2007 9/28/2010 11/22/2010 12/19/2010	9/23/1990
9/7/1992 12/13/1992 9/6/1993 12/26/1994 11/20/1994 11/20/1994 10/1/1995 12/3/1995 11/28/1996 12/22/1996 10/13/1997 11/16/1997 10/4/1998 12/27/1998 9/12/1999 10/24/1999 9/18/2000 12/10/2000 10/15/2001 11/28/2001 11/28/2002 11/2/2003 12/14/2003 12/14/2003 12/14/2003 12/14/2003 12/14/2003 12/14/2003 12/14/2003 12/14/2003 12/14/2003 12/14/2003 12/14/2003 12/14/2003 12/14/2003 12/14/2009 12/29/2004 11/5/2006 11/18/2007 12/30/2007 9/28/2008 11/16/2008 11/18/2007 12/30/2007 9/28/2010 12/19/2010 12/19/2010 12/19/2010 12/19/2010 12/19/2011 11/22/2012 12/30/2012 10/13/2013 12/22/2013 10/27/2014 12/28/2014 12/7/2015 1/3/2016 9/18/2016	9/9/1991
9/6/1993 12/26/1993 10/2/1994 11/20/1994 10/1/1995 12/3/1995 11/28/1996 12/22/1996 10/13/1997 11/16/1997 10/4/1998 12/27/1998 9/12/1999 10/24/1999 9/18/2000 12/10/2000 12/10/2000 12/10/2000 11/28/2001 11/28/2001 11/28/2002 11/2/2003 12/14/2003 12/14/2003 12/14/2003 12/14/2003 12/14/2003 12/18/2006 11/5/2006 11/5/2006 11/5/2006 11/5/2006 11/18/2007 12/30/2007 9/28/2008 11/16/2008 11/18/2007 12/30/2007 9/28/2009 12/27/2009 9/12/2010 12/19/2010 12/19/2010 12/19/2010 12/19/2011 11/22/2012 12/30/2012 10/13/2013 12/22/2013 10/27/2014 12/28/2014 12/7/2015 1/3/2016 9/18/2016	9/7/1992
10/2/1994 11/20/1994 10/1/1995 12/3/1995 11/28/1996 12/22/1996 10/13/1997 11/16/1997 10/4/1998 12/27/1998 9/12/1999 10/24/1999 9/18/2000 12/10/2000 10/15/2001 11/28/2001 11/28/2002 11/2/2003 12/14/2003 9/27/2004 12/26/2004 12/26/2004 19/19/2005 12/18/2005 11/18/2007 12/30/2007 9/28/2008 11/16/2008 11/18/2007 12/30/2007 9/28/2008 11/16/2008 11/18/2007 12/30/2007 12/30/2007 9/28/2010 12/19/2010 12/19/2010 12/19/2010 12/19/2010 12/19/2010 12/19/2010 12/19/2011 11/20/2011	9/6/1993
10/1/1995 12/3/1995 11/28/1996 12/22/1996 10/13/1997 11/16/1997 10/4/1998 12/27/1998 9/12/1999 10/24/1999 9/18/2000 12/10/2000 10/15/2001 11/28/2001 11/28/2002 11/2/2003 12/14/2003 9/27/2004 12/26/2004 12/26/2004 19/19/2005 12/18/2005 12/18/2005 11/18/2007 12/30/2007 12/30/2007 12/30/2007 12/30/2007 12/30/2007 12/30/2010 12/19/2010 12/19/2010 12/19/2010 12/19/2011 11/20/2011	10/2/1994
11/28/1996 12/22/1996 10/13/1997 11/16/1997 10/4/1998 12/27/1998 9/12/1999 10/24/1999 9/18/2000 12/10/2000 10/15/2001 11/28/2002 11/28/2002 11/2/2003 12/14/2003 9/27/2004 12/26/2004 9/19/2005 12/18/2005 9/17/2006 11/5/2006 11/18/2007 12/30/2007 9/28/2008 11/16/2008 11/16/2008 11/18/2007 12/30/2007 9/28/2010 12/19/2010 12/19/2010 12/19/2010 12/19/2010 12/19/2011 11/20/2011	10/1/1995
10/13/1997 11/16/1997 10/4/1998 12/27/1998 9/12/1999 10/24/1999 9/18/2000 12/10/2000 10/15/2001 11/28/2002 11/28/2002 11/2/2003 12/14/2003 9/27/2004 12/26/2004 9/19/2005 12/18/2005 9/17/2006 11/5/2006 11/5/2006 11/5/2006 11/5/2006 11/18/2007 12/30/2007 9/28/2008 11/16/2008 11/16/2008 11/22/2009 12/27/2009 9/12/2010 12/19/2010 12/19/2010 12/19/2010 12/19/2011 11/20/2011	11/28/1996
10/4/1998 12/27/1998 9/12/1999 10/24/1999 9/18/2000 12/10/2000 10/15/2001 11/28/2002 11/28/2002 11/2/2003 12/14/2003 9/27/2004 12/26/2004 9/19/2005 12/18/2005 9/17/2006 11/5/2006 11/5/2006 11/5/2006 11/18/2007 12/30/2007 9/28/2008 11/16/2008 11/16/2008 11/22/2009 12/27/2009 9/12/2010 12/19/2010 12/19/2010 12/19/2010 12/19/2011 11/20/2011 11/20/2011 11/20/2011 11/22/2012 12/30/2012 10/13/2013 12/22/2013 10/27/2014 12/28/2014 12/7/2015 1/3/2016 9/18/2016	10/13/1997
12/27/1998 9/12/1999 10/24/1999 9/18/2000 12/10/2000 10/15/2001 11/28/2002 11/28/2002 11/2/2003 12/14/2003 9/27/2004 12/26/2004 9/19/2005 12/18/2005 9/17/2006 11/5/2006 11/5/2006 11/18/2007 12/30/2007 9/28/2008 11/16/2008 11/16/2008 11/16/2009 12/27/2009 9/12/2010 12/19/2010 12/19/2010 12/19/2010 12/19/2010 12/19/2010 12/19/2011 11/20/2011	11/16/1997 10/4/1998
10/24/1999 9/18/2000 12/10/2000 12/10/2001 12/2/2001 11/28/2002 12/29/2002 11/2/2003 12/14/2003 9/27/2004 12/26/2004 9/19/2005 12/18/2005 9/17/2006 11/5/2006 11/5/2006 11/18/2007 12/30/2007 12/30/2007 12/30/2007 12/30/2010 12/19/2010 12/19/2010 12/19/2010 12/19/2010 12/19/2011 11/20/2011 11/20/2011 11/22/2012 12/30/2012 10/13/2013 12/22/2013 10/27/2014 12/28/2014 12/7/2015 1/3/2016 9/18/2016	12/27/1998
12/10/2000 10/15/2001 12/2/2001 11/28/2002 12/29/2002 11/2/2003 12/14/2003 9/27/2004 12/26/2004 9/19/2005 12/18/2005 9/17/2006 11/5/2006 11/18/2007 12/30/2007 12/30/2007 12/30/2007 12/30/2010 12/19/2010 12/19/2010 12/19/2010 12/19/2010 12/19/2010 12/19/2011 11/20/2011 11/20/2011 11/20/2011 11/22/2012 12/30/2012 10/13/2013 12/22/2013 10/27/2014 12/28/2014 12/7/2015 1/3/2016 9/18/2016	10/24/1999
12/2/2001 11/28/2002 12/29/2002 11/2/2003 12/14/2003 9/27/2004 12/26/2004 9/19/2005 12/18/2005 9/17/2006 11/5/2006 11/5/2006 11/18/2007 12/30/2007 9/28/2008 11/16/2008 11/16/2008 11/22/2009 12/27/2009 9/12/2010 12/19/2010 12/19/2010 12/19/2010 12/19/2011 11/20/2011 11/20/2011 11/22/2012 12/30/2012 10/13/2013 12/22/2013 10/27/2014 12/28/2014 12/7/2015 1/3/2016 9/18/2016	12/10/2000
12/29/2002 11/2/2003 12/14/2003 9/27/2004 12/26/2004 9/19/2005 12/18/2005 9/17/2006 11/5/2006 11/5/2006 11/18/2007 12/30/2007 9/28/2008 11/16/2008 11/16/2008 11/22/2009 12/27/2009 9/12/2010 12/19/2010 12/19/2010 12/19/2011 11/20/2011 11/20/2011 11/22/2012 12/30/2012 10/13/2013 12/22/2013 10/27/2014 12/28/2014 12/7/2015 1/3/2016 9/18/2016	12/2/2001
12/14/2003 9/27/2004 12/26/2004 9/19/2005 12/18/2005 9/17/2006 11/5/2006 11/18/2007 12/30/2007 9/28/2008 11/16/2008 11/16/2008 11/22/2009 12/27/2009 9/12/2010 12/19/2010 12/19/2010 12/19/2011 11/20/2011 11/20/2011 11/22/2012 12/30/2012 10/13/2013 12/22/2013 10/27/2014 12/28/2014 12/7/2015 1/3/2016 9/18/2016	12/29/2002
12/26/2004 9/19/2005 12/18/2005 9/17/2006 11/5/2006 11/18/2007 12/30/2007 9/28/2008 11/16/2008 11/22/2009 12/27/2009 9/12/2010 12/19/2010 12/19/2010 12/19/2011 11/20/2011 11/20/2011 11/22/2012 12/30/2012 10/13/2013 12/22/2013 10/27/2014 12/28/2014 12/7/2015 1/3/2016 9/18/2016	12/14/2003
12/18/2005 9/17/2006 11/5/2006 11/18/2007 12/30/2007 9/28/2008 11/16/2008 11/22/2009 12/27/2009 9/12/2010 12/19/2010 9/26/2011 11/20/2011 11/20/2011 11/22/2012 12/30/2012 10/13/2013 12/22/2013 10/27/2014 12/28/2014 12/7/2015 1/3/2016 9/18/2016	12/26/2004
11/5/2006 11/18/2007 12/30/2007 9/28/2008 11/16/2008 11/22/2009 12/27/2009 9/12/2010 12/19/2010 9/26/2011 11/20/2011 11/20/2012 12/30/2012 10/13/2013 12/22/2013 10/27/2014 12/28/2014 12/7/2015 1/3/2016 9/18/2016	12/18/2005
12/30/2007 9/28/2008 11/16/2008 11/22/2009 12/27/2009 9/12/2010 12/19/2010 9/26/2011 11/20/2011 11/22/2012 12/30/2012 10/13/2013 12/22/2013 10/27/2014 12/28/2014 12/7/2015 1/3/2016 9/18/2016	11/5/2006
11/16/2008 11/22/2009 12/27/2009 9/12/2010 12/19/2010 9/26/2011 11/20/2011 11/22/2012 12/30/2012 10/13/2013 12/22/2013 10/27/2014 12/28/2014 12/7/2015 1/3/2016 9/18/2016	12/30/2007
12/27/2009 9/12/2010 12/19/2010 9/26/2011 11/20/2011 11/22/2012 12/30/2012 10/13/2013 12/22/2013 10/27/2014 12/28/2014 12/7/2015 1/3/2016 9/18/2016	9/28/2008 11/16/2008
12/19/2010 9/26/2011 11/20/2011 11/22/2012 12/30/2012 10/13/2013 12/22/2013 10/27/2014 12/28/2014 12/7/2015 1/3/2016 9/18/2016	11/22/2009 12/27/2009
9/26/2011 11/20/2011 11/22/2012 12/30/2012 10/13/2013 12/22/2013 10/27/2014 12/28/2014 12/7/2015 1/3/2016 9/18/2016	
11/22/2012 12/30/2012 10/13/2013 12/22/2013 10/27/2014 12/28/2014 12/7/2015 1/3/2016 9/18/2016	
10/13/2013 12/22/2013 10/27/2014 12/28/2014 12/7/2015 1/3/2016 9/18/2016	11/22/2012
10/27/2014 12/28/2014 12/7/2015 1/3/2016 9/18/2016	10/13/2013
12/7/2015 1/3/2016 9/18/2016	10/27/2014
9/18/2016	12/7/2015
	9/18/2016

vs. Dallas

13-7 L 30-6 L 41-14 W 13-7 W 24-20 W 35-17 W 24-17 L 30-7 W 13-3 L 19-15 W 27-17 L 33-31 W 24-21 L 23-10 L 20-17 W 35-16 W 38-3 L
34-7 L 31-7 L 27-23 W 24-17 W 21-10 L 37-10 W 21-16 W 17-14 L 31-10 L 23-7 L 41-35 (OT) L 38-20 L 27-21 L 32-13 L 9-7 L 20-14 L
27-20 L 20-14 W 21-14 L 27-0 L 21-18 L 13-10 L 14-13 W 35-7 W 27-10 L 22-19 W 28-23 L 27-6 W 26-24 W 14-10 L 7-6 L
17-0 L 13-7 W 33-30 L 18-16 L 27-24 (OT) L 38-31 W 28-18 W 31-16 L 24-23 L 20-17 (OT) W 44-17 L 19-16 L 34-23 W 27-23 L

SERIES SUPERLATIVES

REDSKINS

DEFENSE Sacks Interceptions	4 3	Phillip Daniels, 12/18/05 Jim Steffen, 09/29/63
Yards TDs	199 3	Charley Taylor, 11/13/66 2 Times Last Time: Chris Cooley, 12/18/05
RECEIVING Receptions	11	2 Times Last Time: Pierre Garcon, 12/22/13
RUSHING Attempts Yards TDs	36 200 3	John Riggins, 01/22/83 Alfred Morris, 12/30/12 3 Times Last Time: Alfred Morris, 12/30/12
PASSING Completions Attempts Yards TDs	33 54 411 4	Jason Campbell, 11/18/07 Jason Campbell, 11/18/07 Sonny Jurgensen, 11/28/65 5 Times Last Time: Robert Griffin III, 11/22/12

COWBOYS

PASSING Completions Attempts Yards TDs	37 62 441 5	Tony Romo, 11/22/12 Tony Romo, 11/22/12 Tony Romo, 11/22/12 Troy Aikman, 09/12/99
RUSHING Attempts Yards TDs	34 189 3	Emmitt Smith, 11/24/91 Troy Hambrick, 12/14/03 2 Times, Last Time: Emmitt Smith, 11/28/96
RECEIVING Receptions Yards TDs	13 246 4	Lance Rentzel, 11/19/67 Bob Hayes, 11/13/66 Terrell Owens, 11/18/07
DEFENSE Sacks Interceptions	5 3	Jim Jeffcoat, 11/10/85 Terence Newman, 12/14/03

CAREER STATS VS. COWBOYS

Projected Offensive Starters

QB Kirk Cousins (four games):

83-of-128, 956 yards, 6 TD

5 att., 36 yards

RB Robert Kelley (one game):

No offensive stats registered

WR DeSean Jackson (14 games):

52 rec., 1005 yards, 3 TD

5 att., 39 yards

WR Pierre Garçon (10 games):

48 rec., 629 yards, 4 TD

2 att., 18 yards

WR Jamison Crowder (three games):

14 rec., 177 yards, 2 TD

TE Jordan Reed (six games):

32 rec., 316 yards

Projected Defensive Starters

(Stats according to STATS, INC.)

DE Ricky Jean Francois (five games):

9 tackles (4 solo), 0.5 sacks, 1 PD

DL Ziggy Hood (three games):

6 tackles (5 solo)

DE Chris Baker (nine games):

17 tackles (10 solo), 1.0 sack, 1 FF, 1 FR

LB Preston Smith (three games):

3 tackles (2 solo), 1.0 sack, 1 PD

LB Will Compton (five games):

23 tackles (13 solo), 1 INT, 2 PD

LB Mason Foster (five games):

37 tackles (23 solo), 1 FF, 1 FR

LB Ryan Kerrigan (11 games):

39 tackles (28 solo), 5.5 sacks, 1 FF, 2 PD

CB Josh Norman (three games):

11 tackles (9 solo), 1 FF, 4 PD

CB Bashaud Breeland (five games):

35 tackles (30 solo), 1 FF, 8 PD

S Will Blackmon (one game):

2 tackles (2 solo)

S Donte Whitner Sr. (two games):

11 tackles (10 solo), 1 INT, 3 PD

TALE OF THE TAPE

	<u>OFFENSE</u>			<u>DEFENSE</u>	
REDSKINS		COWBOYS	REDSKINS		COWBOYS
254	Points	285	233	Points	187
60	Points in 1st Quarter	61	38	Points in 1st Quarter	35
56	Points in 2nd Quarter	91	91	Points in 2nd Quarter	59
58	Points in 3rd Quarter	65	43	Points in 3rd Quarter	33
80	Points in 4th Quarter	62	61	Points in 4th Quarter	60
26	Offensive Touchdowns	33	26	Offensive Touchdowns	21
9	Rushing TDs	16	13	Rushing TDs	5
17	Passing TDs	17	13	Passing TDs	16
1	Return TDs	0	2	Return TDs	0
23	Field Goals	19	13	Field Goals	15
4185	Yards From Scrimmage	4131	3713	Yards From Scrimmage	3479
418.5	Yards Per Game	413.1	371.3	Yards Per Game	347.9
655	Total Plays	665	640	Total Plays	600
6.4	Avg. Per Play	6.2	5.8	Avg. Per Play	5.8
12/5	Fumbles/Lost	13/5	17/7	Fumbles/Lost	16/6
7	Had Intercepted	2	7	Had Intercepted	4
61/129	Third-down Conversions	60/124	57/124	Third-down Conversions	46/114
47.3	Third-down Percentage	48.4	46.0	Third-down Percentage	40.4
3/9	Fourth-down Conversions	7/7	5/10	Fourth-down Conversions	3/6
33.0	Fourth-down Percentages	100.0	50.0	Fourth-down Percentages	50.0
76/573	Penalties/Yards	66/549	71/737	Penalties/Yards	60/489
30:52	Time of Possession Avg.	33:27	29:08	Time of Possession Avg.	26:33
	PASSING			PASSING	
385	Pass Attempts	318	369	Pass Attempts	381
259	Pass Completions	215	246	Pass Completions	264
67.3	Completion Percentage	67.6	66.7	Completion Percentage	69.3
3122	Passing Yards	2648	2771	Passing Yards	2729
312.2	Avg. Yards/Game	264.8	277.1	Avg. Yards/Game	272.9
17	Passing Touchdowns	17	13	Passing Touchdowns	16
7	Interceptions	2	7	Interceptions	4
99.1	Rating	108.3	92.8	Rating	99.3
14	Times Sacked	14	27	Times Sacked	20
28	Completions of 25+ yards	18	19	Completions of 25+ yards	16
	RUSHING			RUSHING	
256	Rush Attempts	333	244	Rush Attempts	199
1171	Rush Yards	1567	1121	Rush Yards	844
4.6	Yards Per Carry	4.7	4.6	Yards Per Carry	4.2
117.1	Yards Per Game	156.7	112.1	Yards Per Game	84.4
9	Touchdowns	16	13	Touchdowns	5
62	First Downs	97	64	First Downs	50
31	Rushes of 10+ yards	45	30	Rushes of 10+ yards	25
	RECEIVING			RECEIVING	
259	Receptions	215	246	Receptions	264
3122	Receiving yards	2648	2771	Receiving yards	2729
12.1	Yards Per Catch	12.3	11.3	Yards Per Catch	10.3
312.2	Yards Per Game	264.8	277.1	Yards Per Game	272.9
17	Touchdowns	17	13	Touchdowns	16
147	First Downs	131	137	First Downs	141
28	Receptions of 25+ yards	18	19	Receptions of 25+ yards	16

LAST MEETING

Cowboys 27, Redskins 23

Associated Press Sept. 18, 2016

LANDOVER, Md. -- Discussing Dak Prescott after the rookie quarterback's first NFL victory, Dallas Cowboys owner Jerry Jones managed to throw in references to folks such as Troy Aikman, Tom Brady and Ben Roethlisberger -- QBs with nine Super Bowl victories combined.

Not bad company for a guy who was a fourth-round draft pick and is only playing because Tony Romo is out with an injured back.

Prescott ran for a 6-yard TD, went 22 for 30 for 292 yards, and showed a veteran's poise in the pocket, helping the Cowboys beat the Washington Redskins 27-23 on Sunday as he stayed turnoverfree as a pro so far.

"He exudes confidence," Jones said about Prescott. "He's got a great supporting cast, but he's using it."

Dallas (1-1) won for only the second time in its past 16 games without Romo -- and both of those victories came at Washington [0-2].

Alfred Morris scored the go-ahead touchdown on a 4-yard run with under five minutes left against his former club, taking advantage after Washington's Kirk Cousins threw an end-zone interception.

Morris was drafted by Washington in 2012 and played his first four seasons there. But his role was reduced last year and he was allowed to leave as a free agent. His first TD in a Cowboys uniform capped an 80-yard drive that started when Barry Church picked off a pass from Cousins intended for Pierre Garcon.

"This is a quarterback-driven league," Cousins said. "I need to play at a high level, week in and week out."

Through two games, he has three interceptions and only one TD pass, an 11-yarder to Jamison Crowder in the third quarter that gave Washington its first lead, 17-13.

But Cousins and the defending NFC East champion Redskins will rue the second-half chances they wasted. They got the ball inside Dallas' 40 on consecutive possessions -- once because of a failed onside kick, once because cornerback Josh Norman caused one of the two fumbles by Dallas rookie running back Ezekiel Elliott -- but settled for a field goal each time.

Still, Washington led 23-20 and appeared on its way to adding to the margin after Cousins began a drive by completing a 57-yard pass to rookie Josh Doctson. But on third-and-goal at the 6 with 10 1/2 minutes left, Cousins put the ball right in Church's gut.

Garcon stomped his foot coming off the field. Redskins right tackle Morgan Moses threw his helmet on the sideline.

HE SAID IT: "Everybody thinks we're in the morgue or something. We're not dead, by no means." -- Norman on Washington's 0-2 start.

NORMAN'S ASSIGNMENT: One big question entering the game was whether Norman would be assigned to cover Cowboys WR Dez Bryant no matter where the receiver lined up -- or stick to one side of the field, as the \$75 million defensive back primarily did in Week 1, when he stayed on the left side regardless of where Steelers WR Antonio Brown was. The answer: Norman mainly remained on the left side of Washington's defense, often leaving CB Bashaud Breeland on Bryant, early on, but eventually started to "travel" to where Bryant was.

DEZ INVOLVED: After getting only one catch for 8 yards in Week 1, Bryant had seven catches for 102 yards Sunday.

MORE STATS: Elliott finished with 83 yards on 21 carries, including a 1-yard TD run. ... Morris ran five times for a total of 7 yards. ... Redskins RB Matt Jones gained 61 yards on 13 carries with a 14-yard scoring run. ... Cousins went 28 for 46 for 364 yards.

BAD MISS: On third-and-7 from Dallas' 37 on Washington's opening possession, Cousins had Crowder wide open and behind the defense for what should have been an easy-as-can-be TD. But Cousins overthrew the second-year receiver, and that bad miss ended the drive, because coach Jay Gruden chose to punt.

INJURIES: Redskins: NT Kedric Golston injured his right hamstring on the first play from scrimmage, eventually was driven toward the locker room on a cart and did not return. Ziggy Hood took over at nose tackle.

COWBOYS DEF. REDSKINS, 27-23

	Cowboys	Redskins
TOTAL FIRST DOWNS	24	24
By Rushing	8	4
By Passing	13	18
By Penalty	3	2
THIRD DOWN EFFICIENCY	6-12-50%	5-12-42%
FOURTH DOWN EFFICIENCY	1-1-100%	Π-1-Π%
TOTAL NET YARDS	380	432
Total Offensive Plays (inc. times thrown passing)	64	65
Average gain per offensive play	5.9	6.6
NET YARDS RUSHING	102	82
Total Rushing Plays	30	17
Average gain per rushing play	3.4	4.8
Tackles for a loss-number and yards	5-9	0-0
NET YARDS PASSING	278	350
Times thrown - yards lost attempting to pass	4-14	2-14
Gross yards passing	292	364
PASS ATTEMPTS-COMPLETIONS-HAD INTERCEPTED		46-28-1
Avg gain per pass play (inc.# thrown passing)	8.2	7.3
KICKOFFS Number-In End Zone-Touchbacks	6-4-3	6-5-4
PUNTS Number and Average	3-47.3	2-37.5
Had Blocked	0	0
FGs - PATs Had Blocked	0-0	0-0
Net Punting Average	37.3	34.0
TOTAL RETURN YARDAGE (Not Including Kickoffs)	7	30
No. and Yards Punt Returns	1-7	2-30
No. and Yards Kickoff Returns	2-52	2-42
No. and Yards Interception Returns	1-0	0-0
PENALTIES Number and Yards	6-39	8-51
FUMBLES Number and Lost	2-1	0-0
TOUCHDOWNS	3	2
Rushing	3	1
Passing	0	1
EXTRA PÕINTS Made-Attempts	3-3	2-2
Kicking Made-Attempts	3-3	2-2
FIELD GOALS Made-Attempts	2-2	3-3
RED ZONE EFFICIENCY	3-5-60%	2-6-33%
GOAL TO GO EFFICIENCY	2-3-67%	0-2-0%
SAFETIES	0	0
FINAL SCORE	27	23
TIME OF POSSESSION	32:51	27:09

NFL STANDINGS AND RANKINGS

NATIONAL FOOTBALL CONFERENCE

East Division Team Cowboys Giants <i>Redskins</i> Eagles	W 9 7 6 5	L 1 3 3 5	T 0 0 1	Pct .900 .700 . 650 .500	Conf 5-1-0 5-3-0 4-2-0 3-5-0	Div 2-1-0 2-1-0 2-1-0 0-3-0	Streak Won 9 Won 5 Won 2 Lost 1
North Division Team Lions Vikings Packers Bears	W 6 6 4 2	L 4 4 6 8	T 0 0 0	Pct .600 .600 .400	Conf 4-2-0 4-4-0 3-4-0 2-5-0	Div 1-2-0 1-2-0 2-1-0 2-1-0	Streak Won 2 Won 1 Lost 4 Lost 2
South Division Team Falcons Buccaneers Saints Panthers	W 6 5 4	L 4 5 6	T 0 0 0	Pct .600 .500 .400	Conf 4-3-0 4-3-0 3-3-0 4-4-0	Div 3-1-0 2-1-0 1-2-0 1-3-0	Streak Lost 1 Won 2 Lost 2 Won 1
West Division Team Seahawks Cardinals Rams 49ers	W 7 4 4 1	L 2 5 6 9	T 1 1 0	Pct .750 .450 .400	Conf 3-2-1 3-3-1 3-4-0 1-7-0	Div 1-1-1 2-1-1 2-1-0 1-3-0	Streak Won 3 Lost 1 Lost 1 Lost 9

AMERICAN FOOTBALL CONFERENCE

East Division Team Patriots Dolphins Bills Jets	W 8 6 5 3	L 2 4 5 7	T 0 0 0 0	Pct .800 .600 .500	Conf 6-1-0 5-3-0 2-4-0 3-4-0	Div 2-1-0 2-1-0 1-3-0 1-1-0	Streak Won 1 Won 5 Won 1 Lost 2
North Division Team Ravens Steelers Bengals Browns	W 5 5 3 0	L 5 5 6	T 0 0 1	Pct .500 .500 .350	Conf 5-2-0 4-3-0 3-4-0 0-8-0	Div 3-0-0 2-1-0 1-1-0 0-4-0	Streak Lost 1 Won 1 Lost 2 Lost 11
South Division Team Texans Colts Titans Jaguars	W 6 5 5 2	L 3 5 6 8	T 0 0 0	Pct .667 .500 .455 .200	Conf 4-2-0 3-4-0 3-5-0 1-6-0	Div 3-0-0 2-2-0 1-3-0 1-2-0	Streak Won 2 Won 2 Lost 1 Lost 5
West Division Team Raiders Chiefs Broncos Chargers	W 7 7 7 4	L 2 3 3 6	T 0 0 0	Pct .778 .700 .700 .400	Conf 5-1-0 5-2-0 4-2-0 3-5-0	Div 2-1-0 2-0-0 1-2-0 1-3-0	Streak Won 3 Lost 1 Won 1 Lost 1

REDSKINS SEASON RANKINGS

OFFENSE	No.	Rank (NFL/NFC)
Yards / Game	418.5	2/2
Yards / Play	6.39	2/2
Rushing Yards / Game	117.1	10/4
Rushing Yards / Play	4.57	6/2
Passing Yards / Game	301.4	3/3
Passing Yards / Play	7.83	4/3
Interception Rate	1.82%	11/6
Sacks / Pass Attempt	3.64%	4/2
First Downs / Game 3rd Down Pct	23 47.29%	4/4 4/3
4th Down Pct	47.29% 33.33%	4/3 26t/14
Red Zone Pct	33.33% 43.90%	28/15
Goal to Go%	43.90 <i>%</i> 55.56%	28t/14t
Avg Time of Possession	30:52:00	281/141 12/8
Points / Game	25.4	9/4
Pullis / Gaille	23.4	3/4
DEFENSE	No.	Rank (NFL/NFC)
Yards / Game	371.3	23/12
Yards / Play	5.8	24/12
Rushing Yards / Game	112.1	21/14
Rushing Yards / Play	4.59	30/15
Passing Yards / Game	259.2	18/9
Passing Yards / Play	7.02	18/10
Interception Rate	1.90%	20/10
Sacks / Pass Attempt	7.32%	8/6
First Downs / Game	22.6	28/14
3rd Down Pct	45.97%	28/14
4th Down Pct	50.00%	15t/6t
Red Zone Pct	63.64%	27/13
Goal to Go%	87.50%	30/15
Points / Game	23.3	18/9
Point Differential / Game	2.1	13/7
Yard Differential / Game	47.2	3/3
SPECIAL TEAMS	No.	Rank (NFL/NFC)
Field Goals Made	85.19%	15t/8t
Punt Return Avg	15.3	2/2
Kickoff Return Avg	22.2	14/7
Punt Coverage Avg	7.4	10/5
Kickoff Coverage Avg	24.9	28/13

ALL-TIME WINS

The Redskins have the fifth-most victories in NFL history, including both regular season and postseason play.

Franchise (Founded)	Total Wins
1. Chicago Bears (1920)	760
2. Green Bay Packers (1921)	756
3. New York Giants (1925)	704
4. Pittsburgh Steelers (1933)*	629
5. Washington Redskins (1932)	<i>607</i>

^{*} Does not include victories by 1943 combined "Phil-Pitt Steagles" team

SKINFORMATION

PRONUNCIATION GUIDE

ACTIVE ROSTER PRONUNCIATION GUIDE

Bashaud Breeland **BUSH-aud** Blaine Clausell claw-ZELL Su'a Cravens S00-uh Deshazor Everett de-SHAY-zor Pierre Garçon gar-SOAN Duke Ihenacho EE-ah-NAH-cho Matt Ioannidis eve-an-NYE-dis zhon fran-SWAH Ricky Jean Francois Arie Kouandjio R-ree / KWON-joe Shawn Lauvao lah-VOW Ty Nsekhe en-SECK-he Brandon Scherff SCHER-eff Martrell Spaight **SPAYT**

PRACTICE SQUAD & RESERVE LIST PRONUNCIATION GUIDE

David Bruton Jr.BRUTE-inJosh DoctsonDOCK-sunJunior Galetteguh-LET

Kedric Golston KEH-drick / GOAL-stun
Kory Lichtensteiger LICK-ten-STY-grr
Joey Mbu Emm-Boo

COACHING STAFF PRONUNCIATION GUIDE

Robb Akey A-key
Ben Kotwica cot-WEE-kuh
Greg Manusky man-US-key

ROSTER SUPERLATIVES

As of Nov. 15:

Tallest Player	Ty Nsekhe (6'8")
Shortest Player	J. Crowder and C. Thompson (5'8")
Average Height	6' 2.0"
Heaviest Player	M. Moses and T. Nsekhe (335 lbs.)
Lightest Player	DeSean Jackson (175 lbs.)
Average Weight	248.3 lbs
Oldest Player	Cullen Jenkins (35)
Youngest Player	Su'a Cravens (21)
Average Age	26.4 years

A NOTE ON NAMES

Please include suffixes for the names of safety David Bruton Jr., defensive end Anthony Lanier II and safety Donte Whitner Sr. in first references when possible.


In addition, for all text media, please include the cedilla on the "c" in the name of wide receiver Pierre Garçon. On a full keyboard, the ç character can be inserted by holding ALT while typing "0231" on the numpad.

COACH MEDIA AVAILABILITY NOTES

On a typical game week, Head Coach Jay Gruden will address media at 3 p.m. on Monday and following practice on Wednesday, Thursday and Friday.

On such weeks, Defensive Coordinator Joe Barry will address media before practice on Thursday, and Offensive Coordinator Sean McVay will address media following practice on Thursday.

2016 MEDIA GUIDE INFORMATION



A digital edition of the 2016 Washington Redskins Media Guide is available for download by directing your browser to http://redskins.1stroundmediagroup.com.

The bookmarked PDF includes:

- » Bios for executives, coaches, players and other team personnel
- » Rosters and pronunciation guides
- » 2015 recap information
- » Team history and records
- » Information on Redskins facilities and events
- » 2016 media policies and guidelines

The guide is in PDF format and can be viewed with Adobe Acrobat Reader, which can be downloaded for free at get.adobe.com/reader. Furthermore, updated weekly information will be made available throughout the season on the team's online medial portal, located at media.redskins.com.

TOTAL OFFENSE

The Redskins have moved the ball at a record pace in 2016. If the Redskins maintain their current 418.5-yards-per-game average, it would represent the first time in team history the Redskins had eclipsed 400 yards per game in a single season.

YARDS PER GAME (REDSKINS HISTORY)

Team	Yards
1. 2016 Redskins	418.5
2. 1989 Redskins	390.8
3. 1983 Redskins	383.7
4. 2012 Redskins	383.2
5. 1947 Redskins	375.4
6. 1987 Redskins	373.1
7. 1999 Redskins	372.8
8. 2013 Redskins	369.7
9. 1948 Redskins	360.3
10. 1991 Redskins	358.8

The Redskins currently rank second in the NFL in yards per game. The Redskins have previously finished in the Top 10 in the NFL in yards per game 16 times since the 1970 merger.

TOP 10 RANKINGS IN TOTAL OFFENSE (REDSKINS SEASONS SINCE 1970):

Season	Rank	YPG	Postseason?
2016 Redskins	2	418.5	TBD
2013 Redskins	9	369.7	No
2012 Redskins	5	383.2	Yes
1999 Redskins	2	372.8	Yes
1996 Redskins	9	326.8	No
1991 Redskins	4	358.8	Yes*
1990 Redskins	4	347.6	Yes
1989 Redskins	2	390.8	No
1988 Redskins	6	354.9	No
1987 Redskins	3	373.1	Yes*
1986 Redskins	5	350.1	Yes
1984 Redskins	9	334.4	Yes
1983 Redskins	3	383.7	Yes
1982 Redskins	7	331.7	Yes*
1981 Redskins	9	351.4	No
1975 Redskins	8	333.5	No
1970 Redskins	9	294.9	No

^{*}Won Super Bowl

The Redskins gained 3,282 yards in the first half of the season, the team's second-most through eight contests since the 1970 merger.

TOTAL NET YARDS THROUGH EIGHT GAMES [REDSKINS SINCE 1970]:

<u>Team</u>	<u>Yards</u>
1. 1989 Redskins	3,283
2. 2016 Redskins	3,282
3. 2013 Redskins	3,261
4. 2014 Redskins	3,135
5. 1983 Redskins	3,130
6. 2012 Redskins	3,099
7. 1987 Redskins	3,020
8. 1999 Redskins	2,987
9. 1988 Redskins	2,986
10. 2008 Redskins	2,914

CONSECUTIVE 300-YARD GAMES

With a 515-yard effort in their last contest, the Redskins pushed their streak of consecutive regular season games with at least 300 yards to 14 consecutive regular season games, dating back to Week 14 of the 2015 season.

The 14-game streak is tied for the second-longest in team history:

CONSECUTIVE REGULAR SEASON GAMES WITH 300+ OFFENSIVE YARDS (REDSKINS, ALL-TIME):

Streak Start/End	Games
1. Week 1 (1987) — Week 2 (1988)	17
2t. Week 14 (2015) — Present	14
2t. Week 9 (2012) — Week 7 (2013)	14
2t. Week 11 (2011) — Week 7 (2012)	14
5. Week 14 (1988) — Week 9 (1989)	12

The Redskins currently hold the longest active 300-yard game streak in the NFL:

ACTIVE STREAKS. CONSECUTIVE 300-YARD GAMES:

Team	Games
1. Washington Redskins	14
2t. Atlanta Falcons	13
2t. Dallas Cowboys	13
4. Tennessee Titans	11
5. Green Bay Packers	8

CONSECUTIVE 400-YARD GAMES

In Week 8, the Redskins tied a team record by posting a third consecutive effort with at least 400 yards of offense. It marked the second time the Redskins had recorded three straight 400-yard games in Head Coach Jay Gruden's tenure.

CONSECUTIVE REGULAR SEASON GAMES WITH 400+ OFFENSIVE YARDS (REDSKINS, ALL-TIME):

Streak Start/End	Games
1t. Week 6 (2016) — Present	3
1t. Week 15 (2015) — Week 17 (2015)	3
1t. Week 9 (2013) — Week 11 (2013)	3
1t. Week 7 (1983) — Week 9 (1983)	3
1t. Week 15 (1981) — Week 1 (1982)	3
1t. Week 2 (1949) — Week 4 (1949)	3
7t. Many times	2

Since Kirk Cousins assumed the starting quarterback role prior to the 2015 season, the Redskins have reached 400 yards in 12 games, tied for the second-most in the NFL in that time frame.

400-YARD GAMES (NFL SINCE 2015)

Team	Games
1. Arizona Cardinals	13
2t. Washington Redskins	12
2t. Dallas Cowboys	12
4t. New Orleans Saints	11
4t. New England Patriots	11
6t. Atlanta Falcons	10
6t. Philadelphia Eagles	10
6t. Pittsburgh Steelers	10

AVOIDING THREE-AND-OUTS

In the Redskins' 108 offensive possessions during the 2016 season, defenses have limited the Redskins to only 11 three-and-outs. Washington's three-and-out percentage of 10.2 percent ranks first in the NFL this season.

THREE-AND-OUT DRIVES (NFL, 2016):

Team	Drives	3 & Outs	Pct.
1. Washington Redskins	108	11	10.2
2. Atlanta Falcons	110	14	12.7
3. New Orleans Saints	114	17	14.9
4. San Diego Chargers	117	19	16.2
5. Carolina Panthers	116	20	17.2

The Redskins finished 23rd in the NFL in three-and-out percentage a season ago at 24.4 percent. The team's top figure in records available dating back to 2000 was a 17.5 percent mark in 2011.

THREE-AND-OUT DRIVES (REDSKINS SINCE 2000):

Team	Drives	3 & Outs	Pct.
1. 2016 Redskins	108	11	10.2
2. 2011 Redskins	189	33	17.5
3. 2012 Redskins	185	36	19.5
4. 2002 Redskins	198	40	20.2
5. 2000 Redskins	192	40	20.8

The Redskins' 10.2 percent mark in three-and-out percentage is historically strong in records available dating back to 2000, edging out prolific offenses such as the 2001 "Greatest Show on Turf" Rams and the Peyton Manning-led 2008 Colts.

THREE-AND-OUT DRIVES (NFL SINCE 2000):

Team	Drives	3 & Outs	Pct.
1. 2010 Jaguars	177	18	10.2
2. 2016 Redskins	108	11	10.2
3. 2001 Rams	185	19	10.3
4. 2012 Patriots	191	23	12.0
5. 2008 Colts	152	19	12.5

PASS PROTECTION

The Redskins have allowed only 14 sacks in 2016, including two sack-free games. The Redskins have allowed the second-fewest sacks in the NFL this season, continuing a trend of stout pass protection dating back to the start of the 2015 season.

SACKS ALLOWED SINCE 2015:

Team	Sacks All.
1. New York Giants	40
2. Washington Redskins	41
3. STL/LA Rams	42
4. New York Jets	43
5. Oakland Raiders	44

GAMES ALLOWING 0-1 SACKS SINCE 2015:

Team	Games
1t. Washington Redskins	15
1t. New York Jets	15
3. STL/LA Rams	14
4. New York Giants	13
5. Three teams tied	12

YARDS PER PLAY

The Redskins have produced yards per play at a near-record pace during the 2016 season. Washington's 6.39 yards-per-play average currently sits ahead of the 6.17 mark set by the 2012 Redskins, which led the NFL that season and stands as the team's best average since the 1970 merger.

YARDS PER PLAY (REDSKINS SINCE 1970):

Team	Yds/Play	Yards	Plays
1. 2016 Redskins	6.39	4,185	655
2. 2012 Redskins	6.17	6,131	994
3. 1999 Redskins	5.79	5,965	1,031
4. 1991 Redskins	5.76	5,741	996
5. 2014 Redskins	5.70	5,738	1,006
6. 1989 Redskins	5.60	6,253	1116
7. 2015 Redskins	5.60	5,661	1011
8. 1987 Redskins	5.57	5,597	1,005
9. 1983 Redskins	5.45	6,139	1,127
10. 1996 Redskins	5.45	5,229	960

DIVISION PARITY

Parity has been a topic de jour in the National Football League in recent years, and the league-wide trends provide the evidence.

Each year since the 12-team playoff format was adopted in 1990, at least four teams have qualified for the playoffs after missing the postseason the year before.

No division has seen more turnover at the top in the last four years than the NFC East. Prior to the Redskins' division title in 2015, the NFC East held the distinction as the only division in the NFL to have had all four teams earn a division title in a four-season span from 2011-14. With their division title in 2015, the Redskins became the first NFC East team to win two division titles in the last five years.

DIVISION CHAMPIONS, 2011-15

NFC EA	AST	AFC EAST	
2015	Washington Redskins	2015	New England Patriots
2014	Dallas Cowboys	2014	New England Patriots
2013	Philadelphia Eagles	2013	New England Patriots
2012	Washington Redskins	2012	New England Patriots
2011	New York Giants	2011	New England Patriots
NFC NO	ORTH	AFC NO	DRTH
2015	Minnesota Vikings	2015	Cincinnati Bengals
2014	Green Bay Packers	2014	Pittsburgh Steelers
2013	Green Bay Packers	2013	Cincinnati Bengals
2012	Green Bay Packers	2012	Baltimore Ravens
2011	Green Bay Packers	2011	Baltimore Ravens
NFC SC	питн	AFC SC	оитн
2015	Carolina Panthers	2015	Houston Texans
2014	Carolina Panthers	2014	Indianapolis Colts
2013	Carolina Panthers	2013	Indianapolis Colts
2012	Atlanta Falcons	2012	Houston Texans
2011	New Orleans Saints	2011	Houston Texans
NFC W	EST	AFC W	EST
2015	Arizona Cardinals	2015	Denver Broncos
2014	Seattle Seahawks	2014	Denver Broncos
2013	Seattle Seahawks	2013	Denver Broncos
2012			
	San Francisco 49ers	2012	Denver Broncos

TD-FREE DEFENSE

In their Week 6 victory vs. Philadelphia, the Redskins held the Eagles without an offensive touchdown. Across Weeks 5-7, the Redskins held opponents without an offensive touchdown for nine consecutive quarters, a stretch of 152:53 of game time.

The Redskins have produced 23 performances holding opponents without an offensive touchdown since the turn of the century, including 11 in the last 10 years. Week 6 marked the Redskins' first time accomplishing the feat since Week 11 of the 2012 season.

GAMES ALLOWING NO OFFENSIVE TOUCHDOWNS [REDSKINS, LAST 10 YEARS]:

Date	Game	Final
10/16/2016	vs. Philadelphia	27-20 W
11/18/2012	vs. Philadelphia	31-6 W
9/26/2011	at Dallas	18-16 L
11/21/2010	at Tennessee	19-16 W
10/18/2009	vs. Kansas City	16-6 L
12/21/2008	vs. Philadelphia	10-3 W
10/12/2008	vs. St. Louis	19-17 L
12/30/2007	vs. Dallas	27-6 W
12/2/2007	vs. Buffalo	17-16 L
10/7/2007	vs. Detroit	34-3 W
9/17/2007	at Philadelphia	20-12 W

FORCING FUMBLES

En route to every practice, Redskins players pass two tackling dummies. Each dummy has a football attached to its arm via velcro, and each day, Defensive Coordinator Joe Barry commands his players to knock the balls loose before stepping onto the practice field.

The exercise is meant to instill and reinforce a mentality for forcing fumbles, and Washington's performance in that category under Barry appears to support the process.

DEFENSIVE FORCED FUMBLES SINCE 2015:

Team	FF
1. Washington Redskins	32
2. Tampa Bay Buccaneers	30
3t. Arizona Cardinals	29
3t. Carolina Panthers	29
5t. New England Patriots	28

TAKEAWAYS

Prior to a takeaway-free game against Philadelphia in Week 6, the Redskins had recorded a takeaway in seven straight regular season games dating back to 2015.

REDSKINS TAKEAWAY STREAKS SINCE 2000:

Streak Start/End	Games
Week 14 (2012) — Week 10 (2013)	13
Week 14 (1999) — Week 8 (2000)	12
Week 7 (2005) — Week 17 (2005)	11
Week 12 (2013) — Week 4 (2014)	10
Week 16 (2009) — Week 8 (2010)	10
Week 13 (2007) — Week 4 (2008)	9
Week 3 (2007) — Week 11 (2007)	8
Week 17 (2011) — Week 7 (2012)	8
Week 16 (2015) — Week 5 (2016)	7
Week 16 (2010) — Week 6 (2011)	7
Week 4 (2004) — Week 11 (2004)	7
Week 12 (2001) — Week 1 (2002)	7

ICING THE PUNTER

This season, 41.5 percent of all drives in the NFL have resulted in punts. Meanwhile, Redskins punter Tress Way's season has been almost as notable for his work as a passer (1-for-1, 31 yards) as it has for his work as a punter.

The Redskins have punted only 27 times on 108 offensive possessions this season, boasting a 25.9 percent average, second-best in the NFL.

PERCENTAGE OF DRIVES ENDING IN PUNTS (NFL, 2016):

Team	Drives	Punts	Pct.
1. Atlanta Falcons	110	28	25.5
2. Washington Redskins	108	28	25.9
3. Green Bay Packers	110	31	28.2
4. Dallas Cowboys	102	31	30.4
5. San Diego Chargers	117	36	30.8
6. New Orleans Saints	114	37	32.5
7. Indianapolis Colts	115	40	34.8
8. New England Patriots	111	42	37.8
9. Houston Texans	108	41	38.0
10. Philadelphia Eagles	118	45	38.1

RETURN OF THE RETURN GAME

The Redskins received limited contributions from their punt return unit in 2015, averaging 4.8 yards per return, the second-fewest in the NFL. It marked the fifth consecutive season the team had ranked in the bottom half of the NFL in punt return average.

Redskins coaches remained steadfast behind returner Jamison Crowder entering 2016, and early returns have justified their faith. The Redskins rank second the NFL with a 15.3-yard team average on returns this season. The Redskins have not finished in the Top 5 in the NFL in punt return average since leading the league in the category in 1995.

TEAM PUNT RETURN AVERAGE (NFL, 2016):

<u>Team</u>	PR	Yds	Avg	TD
1. Detroit Lions	13	202	15.5	2
2. Washington Redskins	<i>17</i>	260	15.3	1
3. Kansas City Chiefs	23	347	15.1	0
4. Philadelphía Eagles	16	212	13.3	0
5. Houston Texans	23	298	13.0	1

TEAM SINGLE-SEASON PUNT RETURN AVERAGE [REDSKINS HISTORY]:

Team	PR	Yds	Avg	TD
1. 2016 Redskins	17	260	15.3	1
2. 1941 Redskins	45	675	15.0	3
3. 1994 Redskins	32	452	14.1	2
4. 1991 Redskins	46	610	13.3	2
5. 1976 Redskins	52	688	13.2	1

INDIVIDUAL PUNT RETURN AVERAGE (NFL, 2016) MIN. 1.25 PR/TEAM GAME:

Player	Team	PR	Yds	Avg	TD
1. Jamison Crowder	Was	15	244	16.3	1
2. Tyreek Hill	KC	22	347	15.8	0
3. Andre Roberts	Det	13	202	15.5	2
4. Darren Sproles	Phi	15	212	14.1	0
5. Marcus Sherels	Min	17	227	13.4	2

A LOOK BACK AT LONDON

RECORD-BREAKER AT WEMBLEY

The Redskins made their Eurpoean regular season debut at Wembley Stadium in London in Week 8, drawing the Cincinnati Bengals in an entertaining 27-27 tie. The Redskins recorded 546 yards of total offense, including

The Redskins recorded 546 yards of total offense, including 446 net passing yards and 100 rushing yards. The 546 yards of offense were the fourth-most by the team in records dating back to 1950.

500-YARD GAMES (REDSKINS SINCE 1950):

Date	Game	Result	Yds	Rush	Pass
11/4/1990	@ Lions	41-38 W	676	194	482
11/10/1991	vs. Falcons	56-17 W	559	108	451
10/17/1983	@ Packers	48-47 L	552	184	368
10/30/2016	@ Bengals	27-27 T	546	100	446
11/26/1950	vs. Colts	38-28 W	530	249	281
9/20/1981	@ Rams	40-30 L	521	133	388
9/11/1988	vs. Steelers	30-29 W	515	93	422
12/15/1974	vs. Bears	42-0 W	511	182	329
12/26/1999	@ 49ers	26-20 W	511	57	454
9/21/2014	@ Eagles	37-34 L	511	84	427
11/15/2015	vs. Saints	47-14 W	510	209	301
10/8/1989	vs. Cardinals	30-28 W	508	175	333
12/17/1989	@ Falcons	31-30 W	507	131	376
9/12/1999	vs. Cowboys	41-35 L	504	135	369
12/20/1981	@ Rams	30-7 W	502	241	261
9/24/1950	@ Packers	35-21 L	500	204	296
11/9/1958	vs. Cardinals	45-31 W	500	242	258
11/3/2013	vs. Chargers	30-24 W	500	209	291

The performance in London was the Redskins' 15th game with at least 500 yards of offense since the 1970 merger, making the Redskins 10-4-1 in those contests since 1970.

The game featured 65 total first downs, shattering the Redskins' team record for combined first downs by the team and an opponent in a single game.

MOST COMBINED TOTAL FIRST DOWNS (SINGLE-GAME, REDSKINS HISTORY):

Record	Game	Date
65	Redskins (30) vs. Bengals (35)	10/30/16
57	Redskins (25) vs. Cardinals (32)	11/10/96

MOST COMBINED PASSING FIRST DOWNS (SINGLE-GAME, REDSKINS HISTORY):

Record	Game	Date
41	Redskins (24) vs. Bengals (17)	10/30/16
40	Redskins (17) vs. Texans (23)	09/19/10

Quarterback Kirk Cousins completed 38-of-56 passes for 458 yards with two touchdowns and one interception, breaking the team record for single-game completions and threatening the record for passing yards.

MOST COMPLETIONS (SINGLE-GAME, REDSKINS HISTORY):

Record	Player (Opponent)	Date
38	Kirk Cousins (vs. Bengals)	10/30/16
33	Kirk Cousins (vs. Buccaneers)	10/25/15
33	Jason Campbell (vs. Cowboys)	11/18/07

MOST PASSING YARDS (SINGLE-GAME, REDSKINS HISTORY):

Record	Player (Opponent)	Date
471	Brad Johnson (vs. 49ers)	12/26/99
458	Kirk Cousins (vs. Bengals)	10/30/16
446	Sammy Baugh (vs. Yanks)	10/31/48

A DRAW ABROAD

The Redskins' 27-27 tie against the Bengals was the Redskins' 28th all-time tie but only their second since the NFL adopted overtime in 1974. The game marked the Redskins' first tie since Nov. 23, 1997, when the team tied the New York Giants, 7-7.

Included below are all 28 ties in Redskins history:

Date	Game	Final Score
10/23/1932	at New York Giants	0-0
10/30/1932	vs. Chicago Bears	7-7
9/17/1933	at Green Bay Packers	7-7
12/3/1933	at Chicago Cardinals	0-0
12/8/1935	at Brooklyn Dodgers	0-0
9/18/1938	vs. Brooklyn Dodgers	16-16
10/30/1938	at Brooklyn Dodgers	6-6
10/1/1939	vs. New York Giants	0-0
11/7/1943	at Phil-Pitt Steagles	14-14
10/8/1944	at Philadelphia Eagles	31-31
9/29/1946	vs. Pittsburgh Steelers	14-14
10/30/1949	at New York Bulldogs	14-14
10/2/1953	at Philadelphia Eagles	21-21
11/17/1957	vs. Cleveland Browns	30-30
12/7/1958	vs. Pittsburgh Steelers	14-14
10/16/1960	at New York Giants	24-24
10/23/1960	vs. Pittsburgh Steelers	27-27
11/19/1961	at Dallas Cowboys	28-28
9/16/1962	at Dallas Cowboys	35-35
10/14/1962	at St. Louis Cardinals	17-17
10/15/1967	at Atlanta Falcons	20-20
10/22/1967	at Los Angeles Rams	28-28
12/3/1967	vs. Philadelphia Eagles	35-35
10/5/1969	at San Francisco 49ers	17-17
11/9/1969	vs. Philadelphia Eagles	28-28
11/7/1971	vs. Philadelphia Eagles	7-7
11/23/1997	vs. New York Giants	7-7 (OT)
10/30/2016	at Cincinnati Bengals	27-27 (OT)

THREE 90-YARD RECEIVERS

The Redskins' aerial attack at Wembley produced prolific efforts from Jamison Crowder, Jordan Reed and Vernon Davis. The game marked only the sixth time since 1950 that the Redskins have had three players record at least 90 receiving yards in the same game:

Date	Opponent	Player	Yds	Rec
10/30/2016	Bengals	Jamison Crowder	107	9
		Jordan Reed	99	9
		Vernon Davis	93	<u>5</u>
11/4/1990	Lions	Art Monk	168	13
		Gary Clark	132	8
		Ricky Sanders	132	11
11/13/1988	Bears	Craig McEwen	120	3
		Gary Clark	98	8
		Art Monk	91	<u>6</u>
11/2/1986	Vikings	Gary Clark	123	6
		Art Monk	102	6
		Clint Didier	99	<u>5</u>
11/26/1967	Browns	Charley Taylor	123	11
		Bobby Mitchell	106	6
		A.D. Whitfield	102	8
11/28/1965	Cowboys	Charley Taylor	139	7
		Bobby Mitchell	99	6
		Angie Coia	93	5

KIRK COUSINS

Kirk Cousins has repeatedly said he knows he has to prove himself in 2016. But for the fifth-year NFL quarterback, having to prove himself is nothing new.

Cousins entered 2016 following a record-setting 2015 campaign. In his first full season as a starter, he set single-season team marks for attempts (543), completions (379), passing yards (4,166) and 300-yard passing games (seven) in leading the Redskins to an NFC East title. Cousins threw a touchdown pass in all 16 regular season games in 2015, becoming the first player in team history to throw a touchdown in all 16 games in a season since the adoption of the 16-game schedule in 1978.

The year was temporary vindication for Cousins, who did not even earn the starting role until Head Coach Jay Gruden said "It's Kirk's team" on Aug. 31 that year.

"He's always in the meetings, he's on time, he's wanting to do extra work, he's studying the film, he's a gym rat, he's a film rat. That's just what you need to be a successful quarterback in this league," Gruden said in training camp in 2016. "The great quarterbacks are that way in their first year and in their 15th year, that's the way you have to be at the position, and he's got the mental makeup to be a great one."

The 2015 season was another opportunity for Cousins to prove himself in a football career defined by those moments. As a prep quarterback at Holland [Mich.] Christian H.S., he was lightly recruited, fielding a small handful of late scholarship offers, primarily from MAC programs. When Michigan State showed late interest, Cousins mentions that he took his official visit to East Lansing hoping to recruit the coaching staff rather than have the coaching staff recruit him.

That lightly regarded recruit would go on to earn Michigan State's starting role as a sophomore, beating out future NFL quarterback Nick Foles in the process. He became only the second player in Spartan history to be named team captain as a sophomore en route to becoming a three-year captain for the program. He set records in virtually every passing category in school history while appearings in 45 games, starting 39 of his last 40 contests.

Cousins once again had to prove himself upon transitioning to the NFL level. He was the second quarterback selected by the Redskins in the 2012 NFL Draft and entered the league having to compete with veteran Rex Grossman for backup duties. Cousins proved himself capable as a rookie that season in a couple of crucial situations, including leading a game-tying drive in an eventual overtime win against the eventual Super Bowl champion Baltimore Ravens in Week 14 and winning his first career start in Cleveland a week later to keep the team alive for its eventual NFC East title that season.

Now in his fifth season with the Redskins, Cousins has appeared in 40 games with 35 starts, completing 877-of-1,334 passes for 10,287 yards with 64 passing touchdowns. He ranks in the Top 10 in team history in completions, passing touchdowns and passing yardage. Cousins has also accrued 17 career 300-yard games (including 16 in the regular season, the most in franchise history.

So while some observers wait for Cousins to prove himself again, the quarterback has already garnered respect around the NFL.

"I don't know what people are looking for. He threw for over 4,000 yards and over 25 touchdowns [in 2015]. The last six games of the season his quarterback rating was over 100," Pittsburgh Steelers Head Coach Mike Tomlin said prior to Week 1 in 2016. "He needs no endorsement from me."

After his breakout campaign as a starter in 2015, the Redskins franchise tagged Cousins for 2016. Playing on the one-year franchise tag doesn't faze Cousins, who has viewed his entire football career as a series of one-day opportunities.

"In this league it's one year at a time – whether you're on a long-term deal, one-year deal or two-year deal. I mean, I had a four-year deal as a rookie but it didn't feel like a four-year deal, it felt like a one-day deal every single day I was here," Cousins said during training camp. "So I don't think things have changed a whole lot in that regard. I have got to go out there and prove myself each and every game of every season. When you do that, I think the rest will take care of itself."



REDSKINS CAREER LEADERBOARD

PASSING TOUCHDOWNS				
<u>Player</u>	Seasons	TD		
1. Sammy Baugh	1937-52 (16)	187		
2. Sonny Jurgensen	1964-74 (11)	179		
3. Joe Theismann	1974-85 (12)	160		
4. Billy Kilmer	1971-78 (8)	103		
5. Mark Rypien	1988-93 (6)	101		
6. Kirk Cousins	2012-16 (5)	64		
7. Eddie LeBaron	1952-59 (7)	59		
8. Jason Campbell	2006-09 (4)	55		
9. Gus Frerotte	1994-98 (5)	48		
10. Norm Snead	1961-63 (3)	46		

PASS COMPLETIONS


Player	Seasons	Comp.
1. Joe Theismann	1974-85 (12)	2044
2. Sonny Jurgensen	1964-74 (11)	1831
3. Sammy Baugh	1937-52 (16)	1693
4. Mark Rypien	1988-93 (6)	1244
5. Jason Campbell	2006-09 (4)	1002
6. Billy Kilmer	1971-78 (8)	953
7. Kirk Cousins	2012-16 (5)	<i>877</i>
8. Gus Frerotte	1994-98 (5)	744
9. Robert Griffin III	2012-14 (3)	679
10. Brad Johnson	1999-2000 (2)	544

PASSING YARDS

<u>Player</u>	Seasons	<u>Yards</u>
1. Joe Theismann	1974-85 (12)	25,206
2. Sonny Jurgensen	1964-74 (11)	22,585
3. Sammy Baugh	1937-52 (16)	21,886
4. Mark Rypien	1988-93 (6)	15,928
5. Billy Kilmer	1971-78 (8)	12,352
6. Jason Campbell	2006-09 (4)	10,860
7. Kirk Cousins	2012-16 (5)	<i>10,287</i>
8. Gus Frerotte	1994-98 (5)	9,769
9. Norm Snead	1961-63 (3)	8,306
10. Robert Griffin III	2012-14 (3)	8,097

Season ranges listed do not include years in which a player did not appear in game action

@KIRKCOUSINS8



RANKINGS REPORT (2016)

A look at Cousins' Top 10 rankings in various passing categories this season:

Passing Category	No.	NFL Rank	NFC Rank
Attempts/Game	38.4	9	5
Completions/Game	25.8	5	3
Yards/Game	309.1	3	3
Yards/Attempt	8.05	5	4
Passing First Downs	146	3	3
25+ Yard Passes	27	2	2
Sack Percentage	3.5	4	3

GAMES WITH A TD PASS SINCE 2015

Since Cousins assumed the starting role prior to 2015, no NFL quarterback has thrown a touchdown pass in more games:

Player	Games
1t. Kirk Cousins	25
1t. Blake Bortles	25
1t. Aaron Rodgers	25
4t. Matt Ryan	24
4t. Drew Brees	24
6. Eight players tied	22

SINGLE-SEASON RECORD WATCH

Cousins set team records in completions, attempts, passing yards and 300-yard passing games in 2015 and is on pace to break those numbers in 2016.

<u>PASS COMPLETIONS</u> [SINGLE SEASON, REDSKINS HISTORY]

Player	Season	Comp.
Kirk Cousins (16-game pace**)	2016	413**
1. Kirk Cousins	2015	379
2. Jason Campbell	2009	327
3. Brad Johnson	1999	316
4. Jason Campbell	2008	315
5. Joe Theismann	1981	293

PASS ATTEMPTS [SINGLE SEASON, REDSKINS HISTORY]

Player	Season	Att.
Kirk Cousins (16-game pace**)	2016	614**
1. Kirk Cousins	2015	543
2. Jay Schroeder	1986	541
3. Brad Johnson	1999	519
4. Trent Green	1998	509
5. Sonny Jurgensen	1967	508

PASSING YARDS (SINGLE SEASON, REDSKINS HISTORY)

Player	Season	Yards
Kirk Cousins (16-game pace**)	2016	4,946**
1. Kirk Cousins	2015	4,166
2. Jay Schroeder	1986	4,109
3. Brad Johnson	1999	4,005
4. Mark Rypien	1989	3,768
5. Sonny Jurgensen	1967	3,747

300-YARD PASSING GAMES [SINGLE SEASON, REDSKINS HISTORY]

Player	Season	Games
Kirk Cousins (16-game pace**)	2016	8**
1. Kirk Cousins	2015	7
2t. Kirk Cousins	2016	5
2t. Mark Rypien	1989	5
2t. Jay Schroeder	1986	5
2t. Sonny Jurgensen	1967	5

TURNOVER TURNAROUND

Cousins was criticized early in his career for being too prone to interceptions. He now ranks third in team history among passers with 1000 career attempts for lowest interception rate.

LOWEST PERCENTAGE OF PASSES INTERCEPTED [CAREER, REDSKINS HISTORY, MIN. 1000 ATT.]

Player	Years	Att	Int	Int %
1. Robert Griffin III	2012-14 (3)	1,063	23	2.2
2. Jason Campbell	2006-09 (4)	1,637	38	2.3
3. Kirk Cousins	2012-16 (5)	1,334	<i>37</i>	2.8
4. Gus Frerotte	1994-98 (5)	1,422	44	3.1
5. Mark Rypien	1988-93 (6)	2,207	75	3.4

@KIRKCOUSINS8

400-YARD PASSING GAMES

Cousins posted his second career 400-yard passing game in Week 8 in London. He is tied for the most 400-yard passing games in team history.

400-YARD PASSING GAMES (REDSKINS, CAREER)

Player	Seasons	Games
1t. Kirk Cousins	2012-16	2
1t. Sonny Jurgensen	1964-74	2
1t. Mark Rypien	1988-93	2
4. Many tied		1

300-YARD PASSING GAMES

Cousins' seven 300-yard passing games in 2015 broke the Redskins' single-season record. His 17 career 300-yard passing games (16 in regular season play) are the most in team history:

300-YARD PASSING GAMES (REDSKINS, SINGLE-SEASON)

Player	Season	<u>Games</u>
1. Kirk Cousins	2015	7
2t. Kirk Cousins	2016	5
2t. Mark Rypien	1989	5
2t. Joe Schroeder	1986	5
2t. Sonny Jurgensen	1967	5

300-YARD PASSING GAMES [REDSKINS, CAREER, REGULAR SEASON]

Player	Seasons	<u>Games</u>
1t. Kirk Cousins	2012-16	16
1t. Sonny Jurgensen	1964-74	15
3. Joe Theismann	1974-85	14

RED ZONE

Despite early struggles in 2016, Cousins boasts a stout 41:2 career TD:INT ratio inside the 20.

CAREER PASSES BY LOCATION

Location	Att	Cmp	Pct	TD	Int	Rate
Own 1-19	138	85	61.6	1	8	60.7
Own 20-39	442	295	66.7	6	11	89.5
Between 40s	324	222	68.5	7	10	91.0
Opp 39-20	264	180	68.2	9	6	88.5
RED ZONE	166	95	<i>57.2</i>	41	2	100.9

Cousins is responsible for two of the three highest single-season red zone passer ratings by a Redskins quarterback since 1991.

RED ZONE PASSING EFFICIENCY [REDSKINS BY SEASON SINCE 1991]

Player (Year)	Att	Cmp	Pct	TD	Int	Rate
K. Cousins (2015)	78	50	64.1	22	0	113.5
J. Campbell (2009)	66	41	62.1	18	0	110.9
K. Cousins (2014)	22	13	59.1	6	0	107.4

COMPLETIONS

Cousins averaged 23.7 completions per game in 2015 and shattered Jason Campbell's team record for completions in a season.

PASS COMPLETIONS (REDSKINS, SINGLE-SEASON)

Player	Season	Comp.	Att.
1. Kirk Cousins	2015	379	543
2. Jason Campbell	2009	327	507
3. Brad Johnson	1999	316	519
4. Jason Campbell	2008	315	506
5. Joe Theismann	1981	293	496

COMPLETION PERCENTAGE [REDSKINS, SINGLE-SEASON - MIN. 150 ATT.]

Player	Season	Comp.	Att.	Pct.
1. Sammy Baugh	1945	128	182	70.3
2. Kirk Cousins	2015	<i>379</i>	543	69.8
3. Robert Griffin III	2012	258	393	65.6
4. Jason Campbell	2009	327	507	64.5
5. Joe Theismann	1982	161	252	63.9

LEAGUE LEADER

Cousins led the NFL in completion percentage in 2015, marking the 11th time a member of the Redskins accomplished the feat.

REDSKINS TO LEAD NFL IN COMPLETION PERCENTAGE [Qualified Passers]

Player	Season	Att.	Comp.	Pct.
Sammy Baugh*	1940	177	111	62.7
Sammy Baugh*	1942	225	132	58.7
Sammy Baugh*	1943	239	133	55.6
Frankie Filchock	1944	147	84	57.1
Sammy Baugh*	1945	182	128	70.3
Sammy Baugh*	1947	354	210	59.3
Sammy Baugh*	1948	315	185	58.7
Sammy Baugh*	1949	255	145	56.9
Sonny Jurgensen*	1969	442	274	62.0
Sonny Jurgensen*	1970	337	202	59.9
Kirk Cousins	2015	543	<i>379</i>	69.8

^{*} Pro Football Hall of Famer

GOING STREAKING

Cousins threw a touchdown pass in 17 consecutive games (including 16 in regular season play) in 2015, the second-longest streak in team history.

<u>Player</u>	Season(s)	<u>Games</u>
1. Sonny Jurgensen	1966-68	23
2. Kirk Cousins	2015	<i>17</i> *
3. Joe Theismann	1982-83	15*
4. Joe Theismann	1984	13
5. Donovan McNabb	2010	12

^{*}Includes postseason play

JORDAN REED

Early in his career, Jordan Reed flashed his talent, but a myriad of injuries and other factors limited his productivity in his first two NFL seasons from 2013-14. But since the start of the 2015 season, Reed's ability has been on full display.

RECEPTIONS (NFL TIGHT ENDS SINCE 2015)

Player	Team	Rec	Yards	TD
1. Delanie Walker	Ten	140	1,695	11
2. Jordan Reed	Was	136	1,487	14
3. Greg Olsen	Car	131	1,849	10

In 42 career games with 21 starts for Washington, Reed has compiled 231 career receptions for 2,451 yards with 17 receiving touchdowns. In Week 4 of the 2016 season against Cleveland, Reed recorded his 200th career reception in his 38th career game, becoming the fastest tight end to reach 200 career receptions in NFL history, surpassing Pro Football Hall of Famer Kellen Winslow.

CAREER GAMES NEEDED TO REACH 200 RECEPTIONS (TIGHT ENDS, NFL HISTORY)

Player	Team	Games
1. Jordan Reed	Was	38
2. Kellen Winslow Sr.*	SD	39
*Pro Football Hall of Fa	amer	

Including Reed's performance early in the 2016 season, the fourth-year tight end ranks second among all NFL tight ends in total receptions in 2016 and ranks second in number of receptions resulting in first downs since the start of the 2015 campaign.

RECEIVING FIRST DOWNS (NFL TIGHT ENDS SINCE 2015)

Player	Team	Rec. 1st
1. Greg Olsen	Car	90
2. Jordan Reed	Was	84
3. Gary Barnidge	Cle	76


In 2015, Reed's growth stock surged through the ceiling as he compiled arguably the greatest season by a tight end in the Redskins' 84-year history. During the 2015 regular season, Reed recorded 87 receptions for 952 yards (both team records for a tight end) with 11 receiving touchdowns, ranking among the league leaders in nearly every statistical category among tight ends.

RECEPTIONS (NFL TIGHT ENDS, 2015)

Player	Team	Rec	Games	Rec/G
1. Delanie Walker	Ten	94	15	6.3
2. Jordan Reed	Was	87	14	6.2
3. Gary Barnidge	Cle	79	16	4.9
4t. Greg Olsen	Car	77	16	4.8
4t. Jason Witten	Dal	77	16	4.8

RECEIVING TOUCHDOWNS (NFL TIGHT ENDS, 2015):

Player	Team	TD
1. Tyler Eifert	Cin	13
2t. Jordan Reed	Was	11
2t Rob Gronkowski	NF	11



"As I've said before and said every week, I don't know anybody who can guard that young man. When he's on, he's on, and it's tough to stop. He's the best receiving tight end in the NFL, hands down."

- Four-time Pro Bowl tackle Trent Williams on Jordan Reed in 2015, as told to Master Tesfatsion of The Washington Post

Reed led all Redskins players in receptions, receiving yards and receiving touchdowns in 2015, becoming the first Redskins tight end to lead the team in all three categories since Jean Fugett in 1977.

In addition to his 11 regular season receiving touchdowns a year ago, Reed added his first career postseason touchdown in the NFC Wild Card Round last season in the midst of a nine-catch, 120-yard afternoon. Reed's touchdown against Green Bay was his 12th total of the year, as he became the fifth member of the Redskins to record 12 combined receiving touchdowns across a single regular season and postseason (Gary Clark in 1991, Ricky Sanders in 1988, Jerry Smith in 1967, Charley Taylor in 1966 and Hugh Taylor in 1952; all had 121.

@REAL_JORDANREED

CAREER RECORDS BY REDSKINS TIGHT ENDS

<u>CAREER RECEPTIONS</u> [TIGHT ENDS, REDSKINS HISTORY]:

<u>Player</u>	Seasons	Rec.
1. Chris Cooley	2004-12 (9)	429
2. Jerry Smith	1965-77 (13)	421
3. Don Warren	1979-92 (14)	244
4. Jordan Reed	2013-16 (4)	231
5. Bill Anderson	1958-63 (6)	168

<u>CAREER RECEIVING YARDS</u> [TIGHT ENDS, REDSKINS HISTORY]:

<u>Player</u>	Seasons	<u>Yards</u>
1. Jerry Smith	1965-77 (13)	5,496
2. Chris Cooley	2004-12 (9)	4,711
3. Bill Anderson	1958-63 (6)	2,929
4. Don Warren	1979-92 (14)	2,536
5. Jordan Reed	2013-16 (4)	2,451

CAREER RECEIVING TOUCHDOWNS [TIGHT ENDS, REDSKINS HISTORY]:

Player	Seasons	TD
1. Jerry Smith	1965-77 (13)	60
2. Chris Cooley	2004-12 (9)	33
3. Jean Fugett	1976-79 (4)	21
4. Clint Didier	1982-87 (6)	19
5. Jordan Reed	2013-16 (4)	<i>17</i>

MULTI-TD GAMES (SINCE 1960)

Reed's five career games with multiple touchdowns rank seventh in team history.

GAMES WITH MULTIPLE RECEIVING TOUCHDOWNS [CAREER, REDSKINS SINCE 1960]:

<u>Player</u>	Games
1. Charley Taylor	17
2. Art Monk	12
3. Bobby Mitchell	11
4. Jerry Smith	10
5. Gary Clark	8
6. Santana Moss	6
7. Jordan Reed	5

MULTI-TD GAMES (SINCE 1960)

Reed's four games with multiple touchdowns in 2015 tied for the most by a member of the Redskins since 1960. The Redskins were 4-0 in 2015 when Reed caught multiple touchdowns.

GAMES WITH MULTIPLE RECEIVING TOUCHDOWNS [SINGLE-SEASON, REDSKINS SINCE 1960]:

Player	Season	TD
1t. Jordan Reed	2015	4
1t. Bobby Mitchell	1962	4
1t. Jerry Smith	1967	4
4t. Many players tied		3

SINGLE-SEASON TIGHT END RECORDS

Despite missing two games, Reed posted arguably the finest season by a tight end in team history in 2015, breaking or challenging records for a tight end in nearly every single category:

RECEPTIONS IN A SINGLE SEASON (TIGHT ENDS, REDSKINS HISTORY):

<u>Player</u>	Season	Games	Rec.
1. Jordan Reed	2015	14	<i>87</i>
2. Chris Cooley	2008	16	83
3. Chris Cooley	2010	16	77
4. Chris Cooley	2005	16	71
5. Jerry Smith	1967	14	67
6. Chris Cooley	2007	16	66
7. Fred Davis	2011	12	59

RECEIVING YARDS IN A SINGLE SEASON [TIGHT ENDS, REDSKINS HISTORY]:

Player	Season	Games	Yards
1. Jordan Reed	2015	14	952
2t. Chris Cooley	2010	16	849
2t. Chris Cooley	2008	16	849
2t. Jerry Smith	1967	14	849
5. Fred Davis	2011	12	796
6. Chris Cooley	2007	16	786
7. Chris Cooley	2005	16	774

RECEIVING TOUCHDOWNS IN A SINGLE SEASON (TIGHT ENDS, REDSKINS HISTORY):

Player	Season	Games	TD
1. Jerry Smith	1967	14	12
2. Jordan Reed	2015	14	11
3t. Pat Richter	1968	14	9
3t. Jerry Smith	1969	14	9
3t. Jerry Smith	1970	14	9
6. Chris Cooley	2007	16	8
7t. Chris Cooley	2005	16	7
7t. Jean Fugett	1978	14	7
7t. Jerry Smith	1972	14	7

RECEIVING TOUCHDOWNS (SINGLE REG. SEASON)

Reed's 11 receiving touchdowns in 2015 were one shy of the team regular season record of 12, set previously by four different players:

<u>Player</u>	Season	TD
1t. Ricky Sanders	1988	12
1t. Jerry Smith	1967	12
1t. Charley Taylor	1966	12
1t. Hugh Taylor	1952	12
5t. Jordan Reed	2015	11
5t. Bobby Mitchell	1962	11
7t. Gary Clark	1991	10
7t. Bobby Mitchell	1964	10
9t. Many tied		9

DeSEAN JACKSON

There was a familiar feel to the Redskins' pursuit and signing of "surprise" free agent cornerback Josh Norman in the 2016 offseason. Two years earlier, the Redskins made one of the biggest impact signings of the 2014 offseason when electrifying wide receiver DeSean Jackson unexpectedly hit the market and signed with the burgundy and gold.

Though perhaps diminutive in size, there has been nothing small about Jackson's performance in Washington, as the Cal product recorded 86 receptions for 1,697 yards with 10 touchdowns in his first two seasons with the team from 2014-15. His 19.7 yards-perreception average across 2014-15 ranked first in the NFL among players with at least 40 catches.

Jackson made an instant impact in his first year with the team in 2014, finishing the year with an NFL-best average of 20.9 yards per reception, the fifth-best mark in team history. He became the first member of the Redskins to finish a season as the NFL leader in yards per reception since Henry Ellard (19.5 in 1996) and was the fourth player in team history to accomplish the feat (Ellard in 1996, Jim Podoley in 1957 and Hugh Taylor in 1950).

In 2015, Jackson was limited by injury to nine games but still recorded 30 receptions for 528 yards with four touchdowns. Despite limited opportunties, his explosiveness remained on display, as his four scores covered distances of 56 yards, 63 yards, 28 yards and 77 yards, chronologically. The shortest of the four was a game-tying touchdown in the final minute of the team's Week 13 contest on ESPN's Monday Night Football.

"When that ball is in the air, I'm going to track it down. I've practiced a long time, a lot of hours, many weeks, many days doing that."

- Wide receiver DeSean Jackson

The Redskins knew first-hand what kind of playmaking ability Jackson possessed prior to signing him in 2014. In six years as a Philadelphia Eagle, he caught 32 passes for 572 yards (17.9 avg.) with five receiving touchdowns, his most receiving touchdowns against any opponent, in 11 games against Washington.

"The guy gets downfield and can adjust to the ball like nobody else," Head Coach Jay Gruden said.

Jackson's explosiveness has turned heads since he entered the league in 2008. Jackson leads the NFL in receptions of 50-plus yards (33) and total touchdowns of 50-plus yards (24) in that time-frame.

"I think he's talented tracking the football. When the ball is in the air he does a really good job of tracking it and running underneath it," quarterback Kirk Cousins said. "He's obviously fast. He has a good skill in finding the football and locating it and making the tough catch."

50-YARD TOUCHDOWNS

DeSean Jackson is one of 10 players to record at least 20 total touchdowns covering 50 yards or more since the 1970 merger:

Player	50+ TC
1. Jerry Rice	36
2. Randy Moss	29
3. Terrell Owens	27
4. Steve Smith, Sr.	26
5. DeSean Jackson	24
6t. Joey Galloway	22
6t. Devin Hester	22
8. Ken Burrough	21
9t. Mel Gray	20
9t. Stanley Morgan	20

LONG DISTANCE

No NFL player has more total touchdowns (including returns) covering 50+ yards than DeSean Jackson since 2008:

Player	50+ Yard TD
1. DeSean Jackson	24
2t. Chris Johnson	14
2t. Jordy Nelson	14
4. Calvin Johnson	13
5. Two players tied	12

YARDS PER RECEPTION

DeSean Jackson's 17.4 yards per reception since entering the NFL in 2008 leads all players with at least 300 catches:

Player	Avg.
1. DeSean Jackson	17.4
2. Vincent Jackson	16.9
3. Calvin Johnson	15.9
4. T.Y. Hilton	15.6
5. Julio Jones	15.4

DEEP THREAT

No NFL player has more receptions of 50+ yards than DeSean Jackson since 2008:

Player	50+ Rec.
1. DeSean Jackson	<i>33</i>
2. Calvin Johnson	23
3. Mike Wallace	22
4. Jordy Nelson	20
5. A.J. Green	19

IN WASHINGTON

No NFL player (min. 40 rec.) has averaged more yards per catch since DeSean Jackson joined the Redskins in 2014:

Player	Avg
1. DeSean Jackson	18.0
2. Tyrell Williams	18.0
3. Martavis Bryant	17.3
4. Malcom Floyd	17.3
5. Torrey Smith	16.9

60-YARD TOUCHDOWNS

DeSean Jackson's 20 total touchdowns of 60 yards or more are tied for third-most in NFL history:

Player	60+ TD
1. Jerry Rice	23
2. Devin Hester	21
3t. DeSean Jackson	20
3t. Bobby Mitchell	20
4t. Lance Alworth	19

OFFENSIVE PLAYMAKERS

PIERRE GARÇON

When the Redskins signed Pierre Garçon in the first hour of free agency during the 2012 offseason, the Redskins hoped they were getting an ascending 25-year-old talent with a Super Bowl appearance under his belt. What the Redskins have gotten from Garçon in four seasons since has been a reliable target, fierce competitor and tenacious blocker who played a significant role in the Redskins' division titles in 2012 and 2015.

Garçon has appeared in 68 games with 66 starts for the Redskins since 2012, recording 345 receptions for 4,101 yards and 20 receiving touchdowns in four-plus seasons. His 345 receptions with Washington already rank in the Top 10 in team history.

CAREER RECEPTIONS (REDSKINS HISTORY)

Player	Seasons	Rec.
1. Art Monk	1980-93 (14)	888
2. Charley Taylor	1964-77 (13)	649
3. Santana Moss	2005-14 (10)	581
4. Gary Clark	1985-92 (8)	549
5. Chris Cooley	2004-12 (9)	429
6. Jerry Smith	1965-77 (13)	421
7. Ricky Sanders	1986-93 (8)	414
8. Bobby Mitchell	1962-68 (7)	393
9. Pierre Garçon	2012-16 (5)	345
10. Michael Westbrook	1995-2001 (7)	277

In 2013, Garçon rewrote a piece of Redskins history, catching 113 passes to break Pro Football Hall of Famer Art Monk's franchise record for receptions in a season (106 in 1984).

RECEPTIONS IN A SINGLE SEASON (REDSKINS HISTORY)

Player	Season	Rec.
1. Pierre Garçon	2013	113
2. Art Monk	1984	106
3. Santana Moss	2010	93
4. Art Monk	1985	91
5. Laveranues Coles	2004	90
6. Jordan Reed	2015	87
7. Art Monk	1989	86
8. Santana Moss	2005	84
9. Chris Cooley	2008	83
10. Laveranues Coles	2003	82

That season, Garçon became the first member of the Redskins to lead the NFL in receptions since 1984 and also became the third player in NFL history to record at least five receptions in all 16 games of a season since the adoption of the 16-game schedule in 1978 (Jimmy Smith in 2001 and Antonio Brown in 2013).

Garçon has caught a pass in all 68 games he's played with the Redskins, the third-longest streak by a player in Washington since the 1970 merger.

CONSECUTIVE GAMES PLAYED WITH A RECEPTION (REDSKINS SINCE 1970)

Player	Seasons	Games
1. Art Monk	1983-93	164
2. Chris Cooley	2004-09	76
3. Pierre Garçon	2012-16	68
4. Gary Clark	1987-90	56
5. Rod Gardner	2001-04	55

JAMISON CROWDER

Jamison Crowder entered his rookie season in 2015 with expectations of assuming the team's role at punt returner, but Crowder rapidly exceeded those limits and earned the team's top slot receiver role and became another weapon for the Redskins on third down.

"We had a penciled-in punt returner job for him, but for him to win the starting inside slot receiver is a testament to him and how quickly he picked it up and his production," Head Coach Jay Gruden said. "When you draft guys, you have high hopes for them, but you never expect them to be this much of a factor this early, especially fourth-fifth rounders."

In Week 5 of his sophomore campaign in 2016, Crowder ended the Redskins' 124-game punt return touchdown drought with an 85-yard touchdown at Baltimore. His punt return for touchdown was the Redskins' first since Oct. 26, 2008, when Santana Moss returned a punt 80 yards for a touchdown at Detroit.

At 23 years and 114 days old, Crowder became the youngest member of the Redskins to return a punt for a touchdown since Brian Mitchell (23 years, 35 days) at Cincinnati on Sept. 22, 1991, according to records provided by Pro Football Reference.

"He's one of those kids: You can put him in a phone booth and you probably wouldn't get a hand on him."

- Receivers Coach Ike Hilliard to The Washington Post's Liz Clarke

Crowder's 106 career receptions are the sixth-most by a member of the Redskins in the first two years of an NFL career.

RECEPTIONS, FIRST TWO NFL SEASONS (REDSKINS HISTORY):

<u>Player</u>	Years	Rec	Yds	TD
1. Gary Clark	1985-86	146	2,191	12
2. Rod Gardner	2001-02	117	1,747	12
3. Art Monk	1980-81	114	1,691	9
4. Charlie Brown	1982-83	110	1,915	16
5. Chris Cooley	2004-05	108	1,088	13
6. Jamison Crowder	2015-16	106	1,241	8

Last season, Crowder ranked third among NFL rookies in receptions (59) and fourth in receiving yards (604) in 2015.

RECEPTIONS BY A ROOKIE (NFL, 2015):

Player	Team	Rec	Yds	TD
1. Amari Cooper	DAK	72	1,070	6
2. Duke Johnson	CLE	61	534	2
3. Jamison Crowder	<i>WAS</i>	59	604	2
4. Stefon Diggs	MIN	52	720	4
5. Tyler Lockett	SEA	51	664	6

Crowder's 59 receptions were the most in Redskins rookie history, and the second-most among players in their first NFL season, surpassing Pro Football Hall of Famer Art Monk's total of 58 in 1980.

RECEPTIONS BY A ROOKIE (REDSKINS HISTORY):

Player	Year	Rec	Yds	TD
1. Jamison Crowder	2015	59	604	2
2. Art Monk	1980	58	797	3
3. Charley Taylor	1964	53	814	5

YARDS AFTER CONTACT

Under General Manager Scot McCloughan and Head Coach Jay Gruden, the Redskins have prioritized finding tough runners with the ability to power through tackles.

The bulk of the Redskins' rushing yardage in 2016 has come from running backs Robert Kelley and Matt Jones. Kelley is a rookie free agent out of Tulane whom Gruden values for his ability to fall forward and avoid negative plays, while Jones is a 2015 third-round pick notable for his 6-foot-2, 232-pound frame. Even the dimunitive yet deceptively tough Chris Thompson has contributed after contact this season.

The group has helped the Redskins rank among the league leaders in ruhsing yards after contact in 2016. (Note: Numbers below reflect totals through Week 10. Week 11 totals still pending).

RUSHING YARDS AFTER CONTACT [NFL THROUGH WEEK 10, 2016]:

Team	Rush YAC
1. Miami Dolphins	626
2. Buffalo Bills	625
3. Dallas Cowboys	624
4. Washington Redskins	623
5. Tennessee Titans	606
6. Philadelphia Eagles	563
7. Oakland Raiders	548
8. Detroit Lions	547
9. Cincinnati Bengals	497
10. Houston Texans	495

RUSHING YARDS AFTER CONTACT [REDSKINS THROUGH WEEK 10, 2016]:

<u>Team</u>	Rush Yds	Rush YAC
1. Matt Jones	460	304
2. Rob Kelley	287	171
3. Chris Thompson	232	137
4. Kirk Cousins	43	9
5. Jamison Crowder	-2	2

Of the Redskins' 1,020 rushing yards in the first nine games of the season prior the team's Week 11 win vs. Green Bay, 623 came following contact. The Redskins' 61.6 percentage of rushing yards gained after contact was the second-highest in the NFL in that time frame. (Totals for Week 11 still pending).

PERCENTAGE OF RUSHING YARDS GAINED AFTER CONTACT [NFL THROUGH WEEK 10, 2016]:

Team	YAC Pct.	Rush Yds.	Rush YAC
1. Detroit Lions	70.0	781	547
2. Washington Redskins	61.1	1,020	623
3. Miami Dolphins	57.8	1,083	626
4. Baltimore Ravens	57.3	773	443
5. Los Angeles Rams	56.5	743	420
6. Philadelphia Eagles	52.6	1,070	563
7. Chicago Bears	51.7	895	463
8. Tampa Bay Buccaneers	51.3	944	484
9. Jacksonville Jaguars	50.7	793	402
10. Denver Broncos	48.8	974	475

VERNON DAVIS

Washington, D.C. native Vernon Davis came home in free agency in 2016, and while the Redskins may not have known exactly what they were getting from the veteran addition, Davis has delivered with 26 receptions for 382 yards with two touchdowns.

"I have been actually surprised at the impact he's had on this football team both on and off the field," Gruden said. "He's a great guy, he works hard, he's good in the running game, he pays attention in meetings. He's obviously got the speed and skillset that you need at the tight end position. So I think he's been just awesome as far as his contributions."

Davis now ranks in the Top 15 in NFL history in career receptions, receiving yards and receiving touchdowns by a tight end.

<u>CAREER RECEPTIONS</u> [TIGHT ENDS, NFL HISTORY]:

<u>Player</u>	Seasons	Rec.
1. Tony Gonzalez	1997-2013 (17)	1,325
2. Jason Witten	2003-16 (14)	1,069
3. Antonio Gates	2003-16 (14)	874
4. Shannon Sharpe	1990-2003 (14)	815
5. Ozzie Newsome	1978-90 (13)	662
6. Greg Olsen	2007-16 (10)	596
7. Heath Miller	2005-15 (11)	592
8. Jeremy Shockey	2002-11 (10)	547
9. Kellen Winslow	1979-87 (9)	541
10t. Dallas Clark	2003-13 (11)	505
10t. Frank Wycheck	1993-2003 (11)	505
12t. Ben Coates	1991-2000 (10)	499
12t. Todd Heap	2001-12 (12)	499
14. Steve Jordan	1982-94 (13)	498
15. Vernon Davis	2006-16 (11)	487

CAREER RECEIVING YARDS [TIGHT ENDS, NFL HISTORY]:

Player	Seasons	Yards Yards
1. Tony Gonzalez	1997-2013 (17)	15,127
2. Jason Witten	2003-16 (14)	11,735
3. Antonio Gates	2003-16 (14)	10,934
4. Shannon Sharpe	1990-2003 (14)	10,060
5. Ozzie Newsome	1978-90 (13)	7,980
6. Jackie Smith	1963-78 (16)	7,918
7. Pete Retzlaff	1956-66 (11)	7,412
8. Greg Olsen	2007-16 (10)	7,037
9. Kellen Winslow	1979-87 (9)	6,741
10. Heath Miller	2005-15 (11)	6,569
11. Steve Jordan	1982-94 (13)	6,307
12. Vernon Davis	2006-16 (11)	6,223
13. Jeremy Shockey	2002-11 (10)	6,143
14. Rob Gronkowski	2010-16 (7)	6,095
15. Jimmy Graham	2010-16 (7)	5,996

<u>CAREER RECEIVING TOUCHDOWNS</u> <u>(TIGHT ENDS, NFL HISTORY):</u>

Player	Seasons	TD
1. Tony Gonzalez	1997-2013 (17)	111
2. Antonio Gates	2003-16 (14)	109
3. Rob Gronkowski	2010-16 (7)	68
4t. Shannon Sharpe	1990-2003 (14)	62
4t. Jason Witten	2003-16 (14)	62
6. Jerry Smith	1965-77 (13)	60
7t. Vernon Davis	2006-16 (11)	<i>57</i>
7t. Jimmy Graham	2010-16 (7)	57
9. Wesley Walls	1989-2003 (14)	54
10. Dallas Clark	2003-13 (11)	53

RYAN KERRIGAN — #HBKERRIGAN

Call him "Heartbreak Kerrigan" (#HBKerrigan on Twitter) or call him "The Showstopper," either way, Redskins fans can call Ryan Kerrigan their own for the foreseeable future.

On the day Redskins players reported to Richmond, Va., for training camp in 2015, the team announced it had reached a multi-year contract extension to keep the productive, reliable fan favorite in burgundy and gold. The extension came on the heels of a monster year for Kerrigan in 2014, as he started all 16 games for a fourth consecutive season and posted a career-high 13.5 sacks.

"To get to a moment like this where you get a chance to play out the rest of your NFL career with the team that drafted you, the team that you love, the city that you love, it hasn't really hit me yet, but it's an awesome feeling," Kerrigan said on the date of his extension.

If patience is a virtue, the Redskins were virtuous in the first round of the 2011 NFL Draft, as the team opted to trade back from its No. 10 overall selection to the 16th overall pick. With the selection, the Redskins selected Kerrigan, the then-defensive end out of Purdue.

Named to his first career Pro Bowl following the 2012 season, the Muncie, Ind. native registered 8.5 sacks in each of the 2012-13 seasons after posting 7.5 in his rookie season in 2011 and exploded in 2014 with a career-high 13.5 sacks. But his productivity has been matched by his reliability, as he has started all 90 regular season games and two postseason games played by the organization since his selection in 2011. In 2016, he became only the fifth player in NFL history to open a career with at least 7.5 sacks in each of his first six seasons, joining Jared Allen, Derrick Thomas, DeMarcus Ware and Reggie White.

In Week 2 of the 2014 season, Kerrigan launched a simultaneous assault on Jaguars quarterback Chad Henne and the Redskins' record book, tying a franchise record by becoming the fifth player in team history to record four sacks in a game. But more stunning than Kerrigan's four-sack outburst was the way the normally subdued man celebrated.

"Will Compton has been kind of getting in my ear for a while to do the Shawn Michaels from wrestling — the HBK," Kerrigan said of the inspiration for his celebrations. "All he kept saying was, 'Hit the HBK, hit the HBK.' Finally, I did right by him and hit the HBK a couple times. On the second and third ones, when I didn't do it, he was giving me a bunch of hell on the sidelines, like, 'Why didn't you do it? You need to trademark it.' I'm like, 'Well, I can't trademark it, it's HBK,' But that's where it came from."

The gesture resonated with wrestling fans and Redskins fans alike. The celebration was promoted by WWE on Twitter, and Redskins fans immediately began referring to the celebration as the "#HBKerrigan."

Kerrigan is one of six players selected in the 2011 NFL Draft to have already reached 45 career sacks. Houston's J.J. Watt (76.0), Denver's Von Miller (69.5), Kansas City's Justin Houston (56.0), Kerrigan (55.5), Los Angeles' Robert Quinn (53.0) and Oakland's Aldon Smith (47.5) have combined for 357.5 sacks since entering the league together in the 2011 NFL Draft.

The Purdue product ended his college career tied for the Football Bowl Subdivision record with 14 career forced fumbles, and his innate knack for knocking the ball loose has translated to the NFL. Kerrigan has been credited with 18 forced fumbles in his career, the most by a member of the Redskins since 1994 and ranks among the most by any NFL player since 2011.

Kerrigan's impact on the Redskins has transcended football, as he was honored with the team's Walter Payton Man of the Year award in 2015. In addition to participating in numerous events through the Washington Redskins Charitable Foundation, Kerrigan welcomed 185 guests to the Grand Hyatt Washington in 2015 for his third Celebrity Waiter Night, raising more than \$100,000 for his Blitz for the Better Foundation, which provides support to seriously ill, special needs and physically challenged children throughout the Greater Washington D.C. area.

REDSKINS ALL-TIME SACK LEADERS

SINCE SACKS BECAME OFFICIAL IN 1982:						
Seasons	Sacks					
1982-89 (8)	91.0					
1983-93 (11)	82.0					
2011-16 (6)	<i>55.5</i>					
1979-94 (16)	43.5					
1994-98 (5)	41.5					
2009-14 (6)	40.0					
1982-88 (7)	35.5					
	Seasons 1982-89 (8) 1983-93 (11) 2011-16 (6) 1979-94 (16) 1994-98 (5) 2009-14 (6)					

SINGLE-SEASON SACK LEADERS

REDSKINS SINCE SACKS BECAME OFFICIAL IN 1982:					
Player	Season	Sacks			
1. Dexter Manley	1986	18.5			
2. Dexter Manley	1985	15.0			
3. Charles Mann	1985	14.5			
4t. Ryan Kerrigan	2014	13.5			
4t. Ken Harvey	1994	13.5			
4t. Dexter Manley	1984	13.5			
7. Marco Coleman	2000	12.5			

2011 NFL DRAFT

CAREER SACKS BY 2011 NFL DRAFT PICKS:					
<u>Player</u>	Team	Sacks			
1. J.J. Watt	HOU	76.0			
2. Von Miller	DEN	69.5			
3. Justin Houston	KC	56.0			
4. Ryan Kerrigan	WAS	55.5			
5. Robert Quinn	LA	53.0			
6. Aldon Smith	DAK	47.5			

"To get to a moment like this where you get a chance to play out the rest of your NFL career with the team that drafted you, the team that you love, the city that you love, it hasn't really hit me yet, but it's an awesome feeling."

- Kerrigan on his 2015 extension

CORNERBACK CORNER

JOSH NORMAN

When the Carolina Panthers rescinded cornerback Josh Norman's franchise tag and allowed the All-Pro defender to enter unrestricted free agency on April 20, roles instantly became reversed. The 28-year-old lockdown corner became the subject of teams trying to lock down his services.

The Redskins mobilized quickly, dispatching Defensive Coordinator Joe Barry and Defensive Backs Coach Perry Fewell on April 22 to pick up Norman and his family from his Carolina home and bring them to team headquarters. The group arrived back in Ashburn early that afternoon, and after the full press and a family vote, Norman was a member of the Washington Redskins by 9:30 p.m.

"It was an exciting 24 hours there and we're happy as heck to get him," Head Coach Jay Gruden said. "I think he's one of the premier corners in the National Football League. He can matchup with receivers, he can play inside/outside, he's got great ball skills, he's a ball hawk. You can't coach that – you really can't."

Norman joined the Redskins having previously appeared in 53 regular season games with 38 starts for Carolina, recording 178 tackles (136 solo), 36 passes defensed, seven interceptions (two returned for touchdowns), four forced fumbles and three fumbles recovered from 2012-15.

"I'm very, very fortunate enough to be here with this magnitude of an organization. I can't say enough great things about them. The history here is 84-years-plus, so this is the golden age of football when you come down here to the NFC East. So I'm loving it."

- Cornerback Josh Norman

In 2015, Norman started all 16 regular season games and all three postseason games for the Panthers, recording career highs in interceptions (four), forced fumbles (three) and fumbles recovered (two) in addition to tying for the league lead in interceptions returned for touchdowns (two). His highly decorated 2015 campaign resulted in a myriad of honors, including All-Pro selections from both the Associated Press and Pro Football Writers Association in addition to sharing PFWA Co-Most Improved Player of the Year honors with new teammate Kirk Cousins.

Norman's accolades and productivity speak for themselves, but what kind of person were the Redskins getting? Barry learned immediately.

"Obviously to get a player of his caliber, I think anytime you add that on to your roster it's huge, but to get the type of work ethic, the type of character..." Barry said before transitioning into an anecdote. "The story I always tell people is that we walked out of the building with Josh and his family and all of us at about 10:30 on that Friday night, he was going back to the airport to fly back home and I was like, 'OK, bro, when do you think you're going to make it back?' He looked at me literally like I was crazy. He was like, 'What are you talking about? I will be back Sunday night and I will be in the building at 8:00 Monday morning to work.' So, that to me said a lot."

BASHAUD BREELAND

The Redskins believed they found a gem in the fourth round of the 2014 NFL Draft when they selected cornerback Bashaud Breeland out of Clemson. He rewarded their faith as a rookie in 2014, leading the team with two interceptions and starting 15 games — the third-most by a Redskins rookie cornerback in team history behind only Champ Bailey (16 in 1999) and Pro Football Hall of Famer Darrell Green (16 in 1983).

In 2015, the signing of Chris Culliver and the return of DeAngelo Hall from injury was supposed to allow Breeland to flourish in nickel role, but various injuries to the Redskins' secondary once again thrusted him into a starting role. Breeland compiled 81 tackles (59 solo), a team- and career-high 16 passes defensed, two interceptions, three forced fumbles and two fumble recoveries in 15 games, including a Week 9 contest in which he was limited by injury.

In Week 5 last season, Breeland posted four passes defensed and his first interception of the season, playing a key role in helping limit Falcons receiver Julio Jones to only five receptions and no receiving touchdowns. A week later, Breeland turned in a career day, recording an interception, forced fumble and a career-high two fumble recoveries to become only the fifth NFL player since the turn of the century to record two fumble recoveries and an interception in a single game.

1 INT, 2 FR IN A SINGLE GAME (NFL SINCE 2000):

Date	Player	Game	INT	FR
10/18/2015	Bashaud Breeland*	WAS/NYJ	1	2
9/21/2015	Darrelle Revis	DNI/LYN	1	2
12/23/2012	Reshad Jones	MIA/BUF	1	2
11/22/2012	Steve Gregory*	NE/NYJ	1	2
9/8/2002	Shawn Barber	PHI/TEN	1	2

*Accomplished feat in first half

With picks in Weeks 5-6 last year, Breeland became the first member of the Redskins to record an interception in consecutive games since London Fletcher did so in three straight games across Weeks 14-16 of the 2012 season.

However, Breeland's biggest play of the 2015 season may not have even ended with the ball in his hands. In Week 7 against the Tampa Bay Buccaners, the Redskins had fought back from a 24-0 deficit to pull within three points. On a first down with slightly more than four minutes remaining, Tampa Bay running back Doug Martin broke free down the right sideline with a clear path to a game-clinching touchdown. Breeland — coming from the opposite side of the field — was able to push Martin out-of-bounds after 49 yards at the Washington 5-yard line for a touchdown-saving stop.

Breeland injured his hamstring with the monstrous effort, but the Redskins' defense responded by holding the Buccaneers to a field goal on the drive, allowing the Washington offense to drive down the field and score a touchdown to complete the largest comeback in franchise history.

After the game, Head Coach Jay Gruden noted the importance of Breeland's stop in the midst of the second-year cornerback's career-high 13-tackle day.

"At the end of the day, they score there, the game's over. That shows what kind of guy he is," Gruden said. "I talk about Breeland being an ultimate competitor. If he takes that one play off, or one instance and they go up by 10, the game's over, most likely. And he hustled, got them down at the five. We got a big stop, held a field goal, we go down and score."

SPOTLIGHT ON SPECIAL TEAMS

KICKER DUSTIN HOPKINS

The Redskins surprised many in Week 2 of the 2015 season when they elected to move on from kicker Kai Forbath, the franchise leader in field goal percentage among players with at least 50 attempts, in favor of signing kicker Dustin Hopkins.

The results were hard to argue with, as Hopkins supplemented his field goal kicking (25-of-28, third-best single-season percentage in team history) with his status as a much-needed weapon in the field position battle.

"You look at the total package of what a kicker needs to bring to your football team and we were looking for a little bit of a stronger leg, especially on kickoffs," Gruden said on the day the team signed Hopkins. "That's the bottom line."

Across the 2013-14 seasons, the Redskins ranked third-to-last in the NFL in touchback percentage, recording touchbacks on only 34.0 percent of kickoffs. In 2015, Hopkins registered touchbacks on 52-of-76 kickoffs (68.4 percent), the ninth-best percentage of any NFL kicker.

Hopkins is 23-for-27 on field goal attempts this season, with half of his misses coming from beyond 50 yards. In Week 3, he tied a team record with five field goals in a 5-for-5 performance in a victory as part of an NFC Special Teams Player of the Week and Player of the Month performance.

FIVE FIELD GOALS (REDSKINS, SINGLE GAME):

Player	Date	Opp.	FGM/FGA
Dustin Hopkins	9/25/2016	NYG	5/5
Shaun Suisham	11/4/2007	LYN	5/5
Chip Lohmiller	10/25/1992	Min	5/5
Chip Lohmiller	12/22/1991	Phi	5/6
Chip Lohmiller	12/30/1990	Buf	5/5
Mark Moseley	10/26/1980	NO	5/6
Curt Knight	11/18/1973	Bal	5/5
Curt Knight	11/14/1971	Chi	5/6
Curt Knight	10/10/1971	Hou	5/7

Beyond Hopkins' ability to boot the ball through the uprights and through the back of the end zone, his ability to get it to stop and turn on a dime after 10 yards was vital to a Redskins' victory against Tampa Bay in Week 7 last season. After facing an early 24-0 deficit, the Redskins scored late in the first half and at the start of the second half to cut the lead to 24-14, at which point Gruden and Special Teams Coordinator Ben Kotwica turned to Hopkins to deliver a surprise onside kick early in the third. Receiver Rashad Ross batted the skidding ball to safety Trenton Robinson, ending a league-wide 0-for-24 skid on onside kick attempts to start the 2015 season. The onside kick helped jumpstart the Redskins en route to recording the largest comeback victory in franchise history.

"His onside kicks, they're like magic balls. I don't know how he keeps them in play."

- Head Coach Jay Gruden

It was only the fourth successful onside kick by the Redskins since 2000 and ended a streak of 18 unsuccessful onside kick attempts by the Redskins over the previous nine seasons.

SUCCESSFUL ONSIDE KICKS (REDSKINS SINCE 2000):

Year	Week	Qtr.	Opp	Kicker
2015	7	3	TB	Dustin Hopkins
2007	9	2	LYN	Shaun Suisham
2003	5	4	Phi	John Hall
2000	12	3	StL	Scott Bentley

PUNTER TRESS WAY

Since his arrival in January 2015, General Manager Scot Mc-Cloughan has stressed multiple desires. One was to create competition at every position, and another was for the team to reward its own players who performed at high levels.

Punter Tress Way is emblematic of both ideals.

The Redskins spent the majority of the 2014 offseason evaluating a punting battle between newcomers Robert Malone and Blake Clingan, but the race received a darkhorse candidate when the team claimed Way off waivers from Chicago on Aug. 20 that year. Way was given 10 days to stake a claim to the punting job.

Way accomplished the feat and has since posted historically relevant numbers, earned the special teams captaincy in 2015 and been rewarded with a multi-year contract extension in 2016.

In 2014, Way's punting numbers rewarded the coaching staff's faith. Way averaged 47.5 yards per punt, the 35th-best single-season average in NFL history and the highest by a Redskins player since World War II.

Way finished the season averaging 47.5 yards per punt to rank fourth in team history, trailing only Sammy Baugh's full-season NFL record (51.4 yards per punt in 1940) and Baugh's 1941 and 1942 campaigns (48.7 and 48.2). Way became the first member of the Redskins to lead the NFL in punting for a season since Sam Baker in 1958 (45.4). It marked the seventh time a Redskins player had led the league in punting average since 1939.

REDSKINS TO LEAD NFL IN PUNTING SINCE 1939:

Player	Season	Avg.
Tress Way	2014	47.5
Sam Baker	1958	45.4
Sammy Baugh	1945	43.3
Sammy Baugh	1943	45.9
Sammy Baugh	1942	48.2
Sammy Baugh	1941	48.7
Sammy Baugh	1940	51.4

While Way's left leg has been on display since 2014, the Redskins gave their third-year punter a chance to show off his right arm in Week 3 of the 2016 season. Locked in a tight, divisional road game against the New York Giants, Way threw a perfect sprial to cornerback Quinton Dunbar for a 31-yard gain on a fake punt to convert on fourth down. The fake punt was the Redskins' first successful fake kick of any kind since Week 10 of the 2009 season vs. Denver, when punter Hunter Smith connected with fullback Mike Sellers for a 35-yard touchdown.

Though Way was new to Washington in 2014, he was no stranger to playing for the Redskins. The University of Oklahoma product is a native of Tulsa, Okla., where he played his prep career for the Union H.S. Redskins. Part of the school's pregame traditions include chanting "All My Life I Wanted To Be A Redskin."

"I must've got 65, 'All my life I wanted to be a Redskin' texts," Way told multiple news outlets after making the team's roster.

REDSKINS HISTORY

SINGLE SEASO	SINGLE SEASON PUNTING AVERAGE:						
Player	Season	Avg.					
1. Sammy Baugh	1940	51.4**					
2. Sammy Baugh	1941	48.7					
3. Sammy Baugh	1942	48.2					
4. Tress Way	2014	<i>47.</i> 5					
5. Tress Way	2015	46.1					
** NFL Record							

ROSTERS/DEPTH

2016 WASHINGTON REDSKINS ROSTER (ALPHABETICAL) as of November 21, 2016

	LAST	FIRST	POS	HT	WT	D.O.B.	AGE		COLLEGE	HS HOMETOWN	HOW ACQ.
92	Baker	Chris	DE	6-2	320	10/8/1987	29	5	Hampton	Windsor, Conn.	FA-'11
96 41	Bates Blackmon	Houston Will	LB S	6-3 6-0	252 212	12/20/1991	24 32	2 10	Louisiana Tech Boston College	Covington, La.	CFA-'15 FA-'15
41 26	Breeland	Will Bashaud	CB	5-11	200	10/27/1984 1/30/1992	24	3	Clemson	Warwick, R.I. Allendale, S.C.	PA-15 D4-'14
34	Brown	Mack	RB	5-11	215	9/24/1991	25	1	Florida	Lithonia, Ga.	FA-'15
89	Carrier	Derek	TE	6-4	248	7/25/1990	26	4	Beloit	Edgerton, Wisc.	T (SF)-'15
68	Clausell	Blaine	T	6-6	321	1/31/1992	24	1	Mississippi State	Mobile, Ala.	PS (BAL)-'16
51	Compton	Will	LB	6-1	238	9/19/1989	27	3	Nebraska	Bonne Terre, Mo.	CFA-'13
8	Cousins	Kirk	QB	6-3	210	8/19/1988	28	5	Michigan State	Holland, Mich.	D4a-'12
36	Cravens	Su'a	S	6-1	222	7/7/1995	21	R	Southern California	Murrieta, Calif.	D2-'16
80	Crowder	Jamison	WR	5-8	182	6/17/1993	23	2	Duke	Monroe, N.C.	D4a-'15
85 47	Davis	Vernon Ouinton	TE	6-3	248	1/31/1984	32 24	11 2	Maryland	Washington, D.C.	UFA (DEN)-'16
22	Dunbar Everett	Quinton Deshazor	CB S	6-2 6-0	203 198	7/22/1992 2/22/1992	24	2	Florida Texas A&M	Miami, Fla. DeRidder, La.	CFA-'15 FA-'15
54	Foster	Mason	LB	6-1	250	3/1/1989	27	6	Washington	Seaside, Calif.	FA-'15
38	Fuller	Kendall	CB	5-11	196	2/13/1995	21	R	Virginia Tech	Olney, Md.	D3-'16
88	Garçon	Pierre	WR	6-0	211	8/8/1986	30	9	Mount Union	Greenacres, Fla.	UFA (IND)-'12
52	Garvin	Terence	LB	6-3	235	1/1/1991	25	4	West Virginia	Baltimore, Md.	FA-'16
14	Grant	Ryan	WR	6-0	201	12/19/1990	25	3	Tulane	Beaumont, Texas	D5-'14
13	Harris	Maurice	WR	6-3	200	11/11/1992	24	R	California	Greensboro, N.C.	CFA-'16
90	Hood	Ziggy	DE	6-3	305	2/16/1987	29	8	Missouri	Amarillo, Texas	FA-'16
3	Hopkins	Dustin	K	6-2	206	10/1/1990	26	3	Florida State	Houston, Texas	FA-'15
29 98	Ihenacho Ioannidis	Duke Matt	S DE	6-1 6-3	208 308	6/16/1989 1/11/1994	27 22	4 R	San Jose State Temple	Gardena, Calif. Flemington, N.J.	W (DEN)-'14 D5-'16
11	Jackson	DeSean	WR	5-10	175	12/1/1986	29	9	California	Long Beach, Calif.	FA-'14
99	Jean Francois	Ricky	DE	6-3	313	11/23/1986	29	8	LSU	Carol City, Fla.	FA-'15
73	Jenkins	Cullen	DL	6-2	305	1/20/1981	35	13	Central Michigan	Belleville, Mich.	FA-'16
31	Jones	Matt	RB	6-2	232	3/7/1993	23	2	Florida	Seffner, Fla.	D3-'15
32	Kelley	Robert	RB	6-0	228	10/3/1992	24	R	Tulane	New Orleans, La.	CFA-'16
91	Kerrigan	Ryan	LB	6-4	265	8/16/1988	28	6	Purdue	Muncie, Ind.	D1-'11
74	Kouandjio	Arie	G	6-5	325	4/23/1992	24	2	Alabama	Hyattsville, Md.	D4b-'15
72	Lanier II	Anthony	DE	6-6	282	5/8/1993	23	R	Alabama A&M	Savannah, Ga.	CFA-'16
77 61	Lauvao	Shawn Spencer	G G	6-3 6-5	326 324	10/26/1987	29 26	7	Arizona State Nebraska	Honolulu, Hawaii Elkhorn, Neb.	UFA (CLE)-'14 D3b-'14
59	Long Lovato	Rick	LS	6-2	249	11/8/1990 9/9/1992	24	1	Old Dominion	Middletown, N.J.	FA-'16
16	McCoy	Colt	QB	6-1	215	9/5/1986	30	7	Texas	Tuscola, Texas	UFA (SF)-'14
76	Moses	Morgan	T	6-6	335	3/3/1991	25	3	Virginia	North Chesterfield, Va.	D3a-'14
93	Murphy	Trent	LB/DE	6-5	290	12/22/1990	25	3	Stanford	Phoenix, Ariz.	D2-'14
24	Norman	Josh	CB	6-0	200	12/15/1987	28	5	Coastal Carolina	Greenwood, S.C.	UFA (CAR)-'16
79	Nsekhe	Ty	T	6-8	335	10/27/1985	31	2	Texas State	Arlington, Texas	FA-'15
60	Painter	Vinston	OL	6-4	322	10/11/1989	27	2	Virginia Tech	Norfolk, Va.	W (MIA)-'16
86	Reed	Jordan	TE	6-2	246	7/3/1990	26	4	Florida	New London, Conn.	D3-'13
19	Ross	Rashad	WR	6-0	180	2/2/1990	26	2	Arizona State	Vallejo, Calif.	FA-'14
75 94	Scherff Smith	Brandon	G LB	6-5 6-5	323 268	12/26/1991 11/17/1992	24 24	2 2	Iowa Mississippi Stata	Denison, Iowa	D1-'15 D2-'15
50	Spaight	Preston Martrell	LB	6-0	238	8/5/1993	23	2	Mississippi State Arkansas	Stone Mountain, Ga. Little Rock, Ark.	D5-'15
2	Sudfeld	Nate	QB	6-6	235	10/7/1993	23	R	Indiana	Modesto, Calif.	D6-'16
56	Sullivan	John	Č	6-4	310	8/8/1985	31	9	Notre Dame	Greenwich, Conn.	FA-'16
57	Sundberg	Nick	LS	6-0	245	7/29/1987	29	7	California	Phoenix, Ariz.	FA-'10
25	Thompson	Chris	RB	5-8	195	10/20/1990	26	3	Florida State	Madison, Fla.	D5a-'13
20	Toler	Greg	CB	6-0	180	1/2/1985	31	8	St. Paul's	Hyattsville, Md.	UFA (IND)-'16
5	Way	Tress	P	6-1	225	4/18/1990	26	3	Oklahoma	Tulsa, Okla.	W (CHI)-'14
39	Whitner Sr.	Donte	S	5-10	208	7/24/1985	31	11	Ohio State	Cleveland, Ohio	FA-'16
DD A (CTICE SQUAD										
97	Francis	A.J.	DL	6-5	330	5/7/1990	26	3	Maryland	Washington, D.C.	FA-'16
15	Hazel	Matt	WR	6-1	204	1/23/1992	24	2	Coastal Carolina	North Augusta, S.C.	FA-'16
40	Hightower	Lee	DB	6-2	200	7/28/1993	23	R	Houston	Los Angeles, Calif.	FA-'16
95	Mbu	Joey	DL	6-3	310	3/28/1993	23	2	Houston	Richmond, Texas	FA-'16
62	Patrick	Ronald	OL	6-1	310	11/1/1991	25	1	South Carolina	Cocoa, Fla.	FA'-16
35	Phillips	Dashaun	CB	5-11	190	1/3/1991	25	2	Tarleton State	Duncanville, Texas	FA-'15
83	Saxton	Wes	TE	6-4	235	8/13/1993	23	1	South Alabama	Hueytown, Ala.	FA-'16
37	Smith	Tye	CB	6-0	195	5/3/1993	23	2	Towson	Raleigh, N.C.	FA-'16
87	Thompson	Kendal	WR	6-2	192	5/14/1992	24	R	Utah	Oklahoma City, Okla. Cleveland, Ohio	CFA-'16
63	Williams	Isaiah	T	6-3	295	5/5/1993	23	R	Akron	Cieveiand, Ohio	CFA-'16
RESE	RVE/INJURED										
72	Bowen	Kevin	T	6-9	335	7/3/1993	23	R	East Central	La Mesa, Calif.	CFA-'16
30	Bruton Jr.	David	S	6-2	225	7/23/1987	29	8	Notre Dame	Miamisburg, Ohio	UFA (DEN)-'16
53	Daniels	Steven	LB	5-11	245	12/12/1992	23	R	Boston College	Cincinnati, Ohio	D7a-'16
17	Diggs	Reggie	WR	6-4	215	5/8/1993	23	R	Richmond	Dendron, Va.	CFA-'16
18	Doctson	Josh	WR	6-2	206	12/3/1992	23	R	TCU	Mansfield, Texas	D1-'16
64	Golston	Kedric	NT	6-4	330	5/30/1983	33	11	Georgia	Tyrone, Ga.	D6-'06
23	Hall	DeAngelo	S	5-10	202	11/19/1983	33	13	Virginia Tech	Chesapeake, Va.	FA-'08
78	Lichtensteiger	Kory	C	6-2	295	3/22/1985	31	8	Bowling Green	Convoy, Ohio	FA-'10
39 84	Marshall Paul	Keith Niles	RB TE	5-11 6-1	222 242	2/16/1994	22 27	R 6	Georgia Nebraska	Raleigh, N.C. Omaha, Neb.	D7b-'16 D5b-'11
04	ı dui	INHES	IE	0-1	242	8/9/1989	21	0	INCUIASKA	Omana, NCD.	11 -טכע
RESE	CRVE/NON-FOC	TBALL INJURY	,								
58	Galette	Junior	LB	6-2	260	3/27/1988	28	7	Stillman	Montvale, N.J.	FA-'15
RESE	RVE/SUSPEND										
	Redd Jr.	Silas	RB	5-10	200	3/1/1992	24	3	Southern California	Stamford, Conn.	CFA-'14
71	Williams	Trent	T	6-5	320	7/19/1988	28	7	Oklahoma	Longview, Texas	D1-'10

Key: UFA - unrestricted free agent | FA - free agent | RFA - restricted free agent | CFA - college free agent | T - trade | W - waivers | D - draft | SD - supplemental draft | PS - signed from practice squad

Head Coach: Jay Gruden

Assistant Coaches: Joe Barry (Defensive Coordinator), Ben Kotwica (Special Teams Coordinator), Sean McVay (Offensive Coordinator), Robb Akey (Defensive Line), Bradford Banta (Asst. Special Teams), Bill Callahan (Offensive Line), Kevin Carberry (Asst. Offensive Line), Matt Cavanaugh (Quarterbacks), Mike Clark (Strength & Conditioning), Chad Englehart (Asst. Strength & Conditioning), Perry Fewell (Defensive Backs), Chad Grimm (Defensive Quality Control), Re Hilliard (Wide Receivers), Randy Jordan (Running Backs), Paul Kelly (Director of Football Operations), Greg Manusky (Outside Linebackers), Bret Munsey (Asst. Special Teams/Special Projects), Kirk (Divadotti (Inside Linebackers), Wes Phillips (Tight Ends), Aubrey Pleasant (Assistant Defensive Backs), Jake Sankal (Asst. Strength & Conditioning/Nutritionist), Shane Waldron (Offensive Quality Control)

2016 WASHINGTON REDSKINS ROSTER (NUMERIC) as of November 21, 2016

	FIRST	LAST	POS	HIII	WT	D.O.B.	AGE		COLLEGE	HS HOMETOWN	HOW ACQ.
	Nate	Sudfeld	QB	6-6	235	10/7/1993	23	R	Indiana	Modesto, Calif.	D6-'16
	Dustin	Hopkins	K	6-2	206	10/1/1990	26	3	Florida State	Houston, Texas	FA-'15
	Tress	Way	P	6-1	225	4/18/1990	26	3	Oklahoma	Tulsa, Okla.	W (CHI)-'14
	Kirk	Cousins	QB	6-3	210	8/19/1988	28	5	Michigan State	Holland, Mich.	D4a-'12
	DeSean	Jackson	WR	5-10	175	12/1/1986	29	9 D	California	Long Beach, Calif.	FA-'14
	Maurice	Harris	WR	6-3	200	11/11/1992	24	R	California	Greensboro, N.C.	CFA-'16
	Ryan	Grant	WR	6-0	201	12/19/1990	25	3	Tulane	Beaumont, Texas	D5-'14
	Colt	McCoy	QB	6-1	215	9/5/1986	30	7	Texas Arizona State	Tuscola, Texas	UFA (SF)-'14
	Rashad	Ross	WR	6-0	180	2/2/1990	26			Vallejo, Calif.	FA-'14
	Greg	Toler	CB	6-0	180	1/2/1985	31	8	St. Paul's	Hyattsville, Md.	UFA (IND)-'16
	Deshazor	Everett	S	6-0	198	2/22/1992	24	2	Texas A&M	DeRidder, La.	FA-'15
	Josh	Norman	CB	6-0	200	12/15/1987	28	5	Coastal Carolina	Greenwood, S.C.	UFA (CAR)-'10
	Chris	Thompson	RB	5-8	195	10/20/1990	26	3	Florida State	Madison, Fla.	D5a-'13
	Bashaud	Breeland	CB	5-11	200	1/30/1992	24	3	Clemson	Allendale, S.C.	D4-'14
	Duke	Ihenacho	S	6-1	208	6/16/1989	27	4	San Jose State	Gardena, Calif.	W (DEN)-'14
	Matt	Jones	RB	6-2	232	3/7/1993	23	2	Florida	Seffner, Fla.	D3-'15
	Robert	Kelley	RB	6-0	228	10/3/1992	24	R	Tulane	New Orleans, La.	CFA-'16
	Mack	Brown	RB	5-11	215	9/24/1991	25	1	Florida	Lithonia, Ga.	FA-'15
	Su'a	Cravens	S	6-1	222	7/7/1995	21	R	Southern California	Murrieta, Calif.	D2-'16
	Kendall	Fuller	CB	5-11	196	2/13/1995	21	R	Virginia Tech	Olney, Md.	D3-'16
	Donte	Whitner Sr.	S	5-10	208	7/24/1985	31	11	Ohio State	Cleveland, Ohio	FA-'16
	Will	Blackmon	S	6-0	212	10/27/1984	32	10	Boston College	Warwick, R.I.	FA-'15
	Quinton	Dunbar	CB	6-2	203	7/22/1992	24	2	Florida	Miami, Fla.	CFA-'15
	Martrell	Spaight	LB	6-0	238	8/5/1993	23	2	Arkansas	Little Rock, Ark.	D5-'15
	Will	Compton	LB	6-1	238	9/19/1989	27	3	Nebraska	Bonne Terre, Mo.	CFA-'13
	Terence	Garvin	LB	6-3	235	1/1/1991	25	4	West Virginia	Baltimore, Md.	FA-'16
	Mason	Foster	LB	6-1	250	3/1/1989	27	6	Washington	Seaside, Calif.	FA-'15
j	John	Sullivan	C	6-4	310	8/8/1985	31	9	Notre Dame	Greenwich, Conn.	FA-'16
	Nick	Sundberg	LS	6-0	245	7/29/1987	29	7	California	Phoenix, Ariz.	FA-'10
	Rick	Lovato	LS	6-2	249	9/9/1992	24	1	Old Dominion	Middletown, N.J.	FA-'16
	Vinston	Painter	OL	6-4	322	10/11/1989	27	2	Virginia Tech	Norfolk, Va.	W (MIA)-'16
	Spencer	Long	G	6-5	324	11/8/1990	26	3	Nebraska	Elkhorn, Neb.	D3b-'14
	Blaine	Clausell	T	6-6	321	1/31/1992	24	1	Mississippi State	Mobile, Ala.	PS (BAL)-'16
	Anthony	Lanier II	DE	6-6	282	5/8/1993	23	R	Alabama A&M	Savannah, Ga.	CFA-'16
	Cullen	Jenkins	DL	6-2	305	1/20/1981	35	13	Central Michigan	Belleville, Mich.	FA-'16
	Arie	Kouandjio	G	6-5	325	4/23/1992	24	2	Alabama	Hyattsville, Md.	D4b-'15
	Brandon	Scherff	G	6-5	323	12/26/1991	24	2	Iowa	Denison, Iowa	D1-'15
	Morgan	Moses	T	6-6	335	3/3/1991	25	3	Virginia	North Chesterfield, Va.	D3a-'14
	Shawn		G	6-3	326	10/26/1987	29	7	Arizona State	Honolulu, Hawaii	UFA (CLE)-'14
		Lauvao Nsekhe	T	6-8	335		31	2	Texas State		FA-'15
	Ty					10/27/1985				Arlington, Texas	
	Jamison	Crowder	WR	5-8	182	6/17/1993	23	2	Duke	Monroe, N.C.	D4a-'15
	Vernon	Davis	TE	6-3	248	1/31/1984	32	11	Maryland	Washington, D.C.	UFA (DEN)-'1
	Jordan	Reed	TE	6-2	246	7/3/1990	26	4	Florida	New London, Conn.	D3-'13
	Pierre	Garçon	WR	6-0	211	8/8/1986	30	9	Mount Union	Greenacres, Fla.	UFA (IND)-'12
	Derek	Carrier	TE	6-4	248	7/25/1990	26	4	Beloit	Edgerton, Wisc.	T (SF)-'15
	Ziggy	Hood	DE	6-3	305	2/16/1987	29	8	Missouri	Amarillo, Texas	FA-'16
	Ryan	Kerrigan	LB	6-4	265	8/16/1988	28	6	Purdue	Muncie, Ind.	D1-'11
	Chris	Baker	DE	6-2	320	10/8/1987	29	5	Hampton	Windsor, Conn.	FA-'11
	Trent	Murphy	LB/DE	6-5	290	12/22/1990	25	3	Stanford	Phoenix, Ariz.	D2-'14
	Preston	Smith	LB	6-5	268	11/17/1992	24	2	Mississippi State	Stone Mountain, Ga.	D2-'15
5	Houston	Bates	LB	6-3	252	12/20/1991	24	2	Louisiana Tech	Covington, La.	CFA-'15
3	Matt	Ioannidis	DE	6-3	308	1/11/1994	22	R	Temple	Flemington, N.J.	D5-'16
)	Ricky	Jean Francois	DE	6-3	313	11/23/1986	29	8	LSU	Carol City, Fla.	FA-'15
RAC	TICE SQUAR)									
	Matt	Hazel	WR	6-1	204	1/23/1992	24	2	Coastal Carolina	North Augusta, S.C.	FA-'16
	Dashaun	Phillips	CB	5-11	190	1/3/1991	25	2	Tarleton State	Duncanville, Texas	FA-'15
	Tye	Smith	CB	6-0	195	5/3/1993	23	2	Towson	Raleigh, N.C.	FA-'16
	Lee	Hightower	DB	6-2	200	7/28/1993	23	R	Houston	Los Angeles, Calif.	FA-'16
	Ronald	Patrick	OL	6-1	310	11/1/1991	25	1	South Carolina	Cocoa, Fla.	FA'-16
							23	R	Akron	Cleveland, Ohio	
) !	Isaiah	Williams		6-3	295	5/5/1993					CFA-16
	Isaiah Wes	Williams Saxton	T	6-3 6-4	295 235	5/5/1993 8/13/1993					CFA-'16 FA-'16
	Wes	Saxton	T TE	6-4	235	8/13/1993	23	1	South Alabama	Hueytown, Ala.	FA-'16
	Wes Kendal	Saxton Thompson	T TE WR	6-4 6-2	235 192	8/13/1993 5/14/1992	23 24	1 R	South Alabama Utah	Hueytown, Ala. Oklahoma City, Okla.	FA-'16 CFA-'16
	Wes Kendal Joey	Saxton Thompson Mbu	T TE WR DL	6-4 6-2 6-3	235 192 310	8/13/1993 5/14/1992 3/28/1993	23 24 23	1 R 2	South Alabama Utah Houston	Hueytown, Ala. Oklahoma City, Okla. Richmond, Texas	FA-'16 CFA-'16 FA-'16
	Wes Kendal	Saxton Thompson	T TE WR	6-4 6-2	235 192	8/13/1993 5/14/1992	23 24	1 R	South Alabama Utah	Hueytown, Ala. Oklahoma City, Okla.	FA-'16 CFA-'16
	Wes Kendal Joey A.J.	Saxton Thompson Mbu Francis	T TE WR DL	6-4 6-2 6-3	235 192 310	8/13/1993 5/14/1992 3/28/1993	23 24 23	1 R 2	South Alabama Utah Houston	Hueytown, Ala. Oklahoma City, Okla. Richmond, Texas	FA-'16 CFA-'16 FA-'16
D(S) D	Wes Kendal Joey A.J.	Saxton Thompson Mbu Francis	T TE WR DL DL	6-4 6-2 6-3 6-5	235 192 310 330	8/13/1993 5/14/1992 3/28/1993 5/7/1990	23 24 23 26	1 R 2 3	South Alabama Utah Houston Maryland	Hueytown, Ala. Oklahoma City, Okla. Richmond, Texas Washington, D.C.	FA-'16 CFA-'16 FA-'16 FA-'16
D(S) D	Wes Kendal Joey A.J. RVE/INJURE Reggie	Saxton Thompson Mbu Francis D	T TE WR DL DL	6-4 6-2 6-3 6-5	235 192 310 330	8/13/1993 5/14/1992 3/28/1993 5/7/1990 5/8/1993	23 24 23 26	1 R 2 3	South Alabama Utah Houston Maryland	Hueytown, Ala. Oklahoma City, Okla. Richmond, Texas Washington, D.C. Dendron, Va.	FA-'16 CFA-'16 FA-'16 FA-'16
ESE	Wes Kendal Joey A.J. RVE/INJURE Reggie Josh	Saxton Thompson Mbu Francis D Diggs Doctson	T TE WR DL DL WR	6-4 6-2 6-3 6-5	235 192 310 330 215 206	8/13/1993 5/14/1992 3/28/1993 5/7/1990 5/8/1993 12/3/1992	23 24 23 26 23 23 23	1 R 2 3	South Alabama Utah Houston Maryland Richmond TCU	Hueytown, Ala. Oklahoma City, Okla. Richmond, Texas Washington, D.C. Dendron, Va. Mansfield, Texas	FA-'16 CFA-'16 FA-'16 FA-'16 CFA-'16 D1-'16
DSID	Wes Kendal Joey A.J. RVE/INJURE Reggie Josh DeAngelo	Saxton Thompson Mbu Francis D Diggs Doctson Hall	T TE WR DL DL WR WR S	6-4 6-2 6-3 6-5 6-4 6-2 5-10	235 192 310 330 215 206 202	8/13/1993 5/14/1992 3/28/1993 5/7/1990 5/8/1993 12/3/1992 11/19/1983	23 24 23 26 23 23 23 33	1 R 2 3 R R R	South Alabama Utah Houston Maryland Richmond TCU Virginia Tech	Hueytown, Ala. Oklahoma City, Okla. Richmond, Texas Washington, D.C. Dendron, Va. Mansfield, Texas Chesapeake, Va.	FA-'16 CFA-'16 FA-'16 FA-'16 CFA-'16 D1-'16 FA-'08
ESE	Wes Kendal Joey A.J. RVE/INJURE Reggie Josh DeAngelo David	Saxton Thompson Mbu Francis D Diggs Doctson Hall Bruton Jr.	T TE WR DL DL WR WR S S	6-4 6-2 6-3 6-5 6-4 6-2 5-10 6-2	235 192 310 330 215 206 202 225	8/13/1993 5/14/1992 3/28/1993 5/7/1990 5/8/1993 12/3/1992 11/19/1983 7/23/1987	23 24 23 26 23 23 23 33 29	1 R 2 3 R R R 13 8	South Alabama Utah Houston Maryland Richmond TCU Virginia Tech Notre Dame	Hueytown, Ala. Oklahoma City, Okla. Richmond, Texas Washington, D.C. Dendron, Va. Mansfield, Texas Chesapeake, Va. Miamisburg, Ohio	FA-'16 CFA-'16 FA-'16 FA-'16 CFA-'16 D1-'16 FA-'08 UFA (DEN)-'1
ESIE	Wes Kendal Joey A.J. RVE/INJURE Reggie Josh DeAngelo David Keith	Saxton Thompson Mbu Francis D Diggs Doctson Hall Bruton Jr. Marshall	T TE WR DL DL WR WR S S RB	6-4 6-2 6-3 6-5 6-4 6-2 5-10 6-2 5-11	235 192 310 330 215 206 202 225 222	8/13/1993 5/14/1992 3/28/1993 5/7/1990 5/8/1993 12/3/1992 11/19/1983 7/23/1987 2/16/1994	23 24 23 26 23 23 23 33 29 22	1 R 2 3 R R 13 8 R	South Alabama Utah Houston Maryland Richmond TCU Virginia Tech Notre Dame Georgia	Hueytown, Ala. Oklahoma City, Okla. Richmond, Texas Washington, D.C. Dendron, Va. Mansfield, Texas Chesapeake, Va. Miamisburg, Ohio Raleigh, N.C.	FA-'16 CFA-'16 FA-'16 FA-'16 CFA-'16 D1-'16 FA-'08 UFA (DEN)-'1
DSID	Wes Kendal Joey A.J. RVE/INJURE Reggie Josh DeAngelo David Keith Steven	Saxton Thompson Mbu Francis Diggs Doctson Hall Bruton Jr. Marshall Daniels	T TE WR DL DL WR WR S S RB	6-4 6-2 6-3 6-5 6-4 6-2 5-10 6-2 5-11	235 192 310 330 215 206 202 225 222 245	8/13/1993 5/14/1992 3/28/1993 5/7/1990 5/8/1993 12/3/1992 11/19/1983 7/23/1987 2/16/1994	23 24 23 26 23 23 33 29 22 23	1 R 2 3 R R 13 8 R R	South Alabama Utah Houston Maryland Richmond TCU Virginia Tech Notre Dame Georgia Boston College	Hueytown, Ala. Oklahoma City, Okla. Richmond, Texas Washington, D.C. Dendron, Va. Mansfield, Texas Chesapeake, Va. Miamisburg, Ohio Raleigh, N.C. Cincinnati, Ohio	FA-'16 CFA-'16 FA-'16 FA-'16 OI-'16 FA-'08 UFA (DEN)-'1 D7b-'16 D7a-'16
BSID	Wes Kendal Joey A.J. RVE/INJURE Reggie Josh DeAngelo David Keith Steven Kedric	Saxton Thompson Mbu Francis D Diggs Doctson Hall Bruton Jr. Marshall Daniels Golston	T TE WR DL DL WR WR S S RB LB NT	6-4 6-2 6-3 6-5 6-5 6-4 6-2 5-10 6-2 5-11 5-11 6-4	235 192 310 330 215 206 202 225 222 245 330	8/13/1993 5/14/1992 3/28/1993 5/7/1990 5/8/1993 12/3/1992 11/19/1983 7/23/1987 2/16/1994 12/12/1992 5/30/1983	23 24 23 26 23 23 33 29 22 23 33	1 R 2 3 R R 13 8 R	South Alabama Utah Houston Maryland Richmond TCU Virginia Tech Notre Dame Georgia Boston College Georgia	Hueytown, Ala. Oklahoma City, Okla. Richmond, Texas Washington, D.C. Dendron, Va. Mansfield, Texas Chesapeake, Va. Miamisburg, Ohio Raleigh, N.C. Cincinnati, Ohio Tyrone, Ga.	FA-'16 CFA-'16 FA-'16 FA-'16 D1-'16 FA-'08 UFA (DEN)-'1 D7b-'16 D7a-'16 D6-'06
ESIE	Wes Kendal Joey A.J. RVE/INIURE Reggie Josh DeAngelo David Keith Steven Kedric Kevin	Saxton Thompson Mbu Francis D Diggs Doctson Hall Bruton Jr. Marshall Daniels Golston Bowen	T TE WR DL DL WR WR S RB LB NT T	6-4 6-2 6-3 6-5 6-5 6-4 6-2 5-10 6-2 5-11 5-11 6-4 6-9	235 192 310 330 215 206 202 225 222 245 330 335	8/13/1993 5/14/1992 3/28/1993 5/7/1990 5/8/1993 12/3/1992 11/19/1983 7/23/1987 2/16/1994 12/12/1992 5/30/1983 7/3/1993	23 24 23 26 23 23 33 29 22 23 33 23 23	1 R 2 3 R R 13 8 R R 11 R	South Alabama Utah Houston Maryland Richmond TCU Virginia Tech Notre Dame Georgia Boston College Georgia East Central	Hueytown, Ala. Oklahoma City, Okla. Richmond, Texas Washington, D.C. Dendron, Va. Mansfield, Texas Chesapeake, Va. Miamisburg, Ohio Raleigh, N.C. Cincinnati, Ohio Tyrone, Ga. La Mesa, Calif.	FA-'16 CFA-'16 FA-'16 FA-'16 D1-'16 FA-'08 UFA (DEN)-'1 D7b-'16 D7a-'16 D6-'06 CFA-'16
BSID	Wes Kendal Joey A.J. RVE/INJURE Reggie Josh DeAngelo David Keith Steven Kedric Kevin Kory	Saxton Thompson Mbu Francis D Diggs Doctson Hall Bruton Jr. Marshall Daniels Golston Bowen Lichtensteiger	T TE WR DL DL WR WR S S RB LB NT T C	6-4 6-2 6-3 6-5 6-4 6-2 5-10 6-2 5-11 5-11 6-4 6-9 6-2	235 192 310 330 215 206 202 225 222 245 330 335 295	8/13/1993 5/14/1992 3/28/1993 5/7/1990 5/8/1993 12/3/1992 11/19/1983 7/23/1987 2/16/1994 12/12/1992 5/30/1983 3/22/1985	23 24 23 26 23 23 33 29 22 23 33 23 33 23 31	1 R 2 3 R R 13 8 R R 11 R 8	South Alabama Utah Houston Maryland Richmond TCU Virginia Tech Notre Dame Georgia Boston College Georgia East Central Bowling Green	Hueytown, Ala. Oklahoma City, Okla. Richmond, Texas Washington, D.C. Dendron, Va. Mansfield, Texas Chesapeake, Va. Miamisburg, Ohio Raleigh, N.C. Cincinnati, Ohio Tyrone, Ga. La Mesa, Calif. Convoy, Ohio	FA-'16 CFA-'16 FA-'16 FA-'16 D1-'16 FA-'08 UFA (DEN)-'1 D7b-'16 D7a-'16 D6-'06 CFA-'16 FA-'10
DSI D	Wes Kendal Joey A.J. RVE/INIURE Reggie Josh DeAngelo David Keith Steven Kedric Kevin	Saxton Thompson Mbu Francis D Diggs Doctson Hall Bruton Jr. Marshall Daniels Golston Bowen	T TE WR DL DL WR WR S RB LB NT T	6-4 6-2 6-3 6-5 6-5 6-4 6-2 5-10 6-2 5-11 5-11 6-4 6-9	235 192 310 330 215 206 202 225 222 245 330 335	8/13/1993 5/14/1992 3/28/1993 5/7/1990 5/8/1993 12/3/1992 11/19/1983 7/23/1987 2/16/1994 12/12/1992 5/30/1983 7/3/1993	23 24 23 26 23 23 33 29 22 23 33 23 23	1 R 2 3 R R 13 8 R R 11 R	South Alabama Utah Houston Maryland Richmond TCU Virginia Tech Notre Dame Georgia Boston College Georgia East Central	Hueytown, Ala. Oklahoma City, Okla. Richmond, Texas Washington, D.C. Dendron, Va. Mansfield, Texas Chesapeake, Va. Miamisburg, Ohio Raleigh, N.C. Cincinnati, Ohio Tyrone, Ga. La Mesa, Calif.	FA-'16 CFA-'16 FA-'16 FA-'16 D1-'16 FA-'08 UFA (DEN)-'1 D7b-'16 D7a-'16 D6-'06 CFA-'16
DESTE	Wes Kendal Joey A.J. RVE/INJURE Reggie Josh DeAngelo David Keith Steven Kedric Kevin Kory Niles	Saxton Thompson Mbu Francis D Diggs Doctson Hall Bruton Jr. Marshall Daniels Golston Bowen Lichtensteiger Paul	T TE WR DL DL WR WR S S RB LB NT T C	6-4 6-2 6-3 6-5 6-4 6-2 5-10 6-2 5-11 5-11 6-4 6-9 6-2	235 192 310 330 215 206 202 225 222 245 330 335 295	8/13/1993 5/14/1992 3/28/1993 5/7/1990 5/8/1993 12/3/1992 11/19/1983 7/23/1987 2/16/1994 12/12/1992 5/30/1983 3/22/1985	23 24 23 26 23 23 33 29 22 23 33 23 33 23 31	1 R 2 3 R R 13 8 R R 11 R 8	South Alabama Utah Houston Maryland Richmond TCU Virginia Tech Notre Dame Georgia Boston College Georgia East Central Bowling Green	Hueytown, Ala. Oklahoma City, Okla. Richmond, Texas Washington, D.C. Dendron, Va. Mansfield, Texas Chesapeake, Va. Miamisburg, Ohio Raleigh, N.C. Cincinnati, Ohio Tyrone, Ga. La Mesa, Calif. Convoy, Ohio	FA-'16 CFA-'16 FA-'16 FA-'16 D1-'16 FA-'08 UFA (DEN)-'1 D7b-'16 D7a-'16 D6-'06 CFA-'16 FA-'10
ESIE	Wes Kendal Joey A.J. RVE/INJURE Reggie Josh DeAngelo David Keith Steven Kedric Kevin Kory Niles RVE/NON-FO	Saxton Thompson Mbu Francis D Diggs Doctson Hall Bruton Jr. Marshall Daniels Golston Bowen Lichtensteiger Paul	T TE WR DL DL WR WR S RB LB T C TE	6-4 6-2 6-3 6-5 6-4 6-2 5-10 6-2 5-11 5-11 6-4 6-9 6-2 6-1	235 192 310 330 215 206 202 225 222 245 330 335 295 242	8/13/1993 5/14/1992 5/8/1993 5/7/1990 5/8/1993 12/3/1992 11/19/1983 7/23/1987 2/16/1994 12/12/1992 5/30/1983 7/3/1993 3/22/1985 8/9/1989	23 24 23 26 23 23 33 29 22 23 33 23 31 27	1 R 2 3 3 R R R 11 R 8 6 6	South Alabama Utah Houston Maryland Richmond TCU Virginia Tech Notre Dame Georgia Boston College Georgia East Central Bowling Green Nebraska	Hueytown, Ala. Oklahoma City, Okla. Richmond, Texas Washington, D.C. Dendron, Va. Mansfield, Texas Chesapeake, Va. Miamisburg, Ohio Raleigh, N.C. Cincinnati, Ohio Tyrone, Ga. La Mesa, Calif. Convoy, Ohio Omaha, Neb.	FA-'16 CFA-'16 FA-'16 FA-'16 O1-'16 FA-'08 UFA (DEN)-'1 D7b-'16 D7a-'16 D6-'06 CFA-'10 D5b-'11
ESE	Wes Kendal Joey A.J. RVE/INJURE Reggie Josh DeAngelo David Keith Steven Kedric Kevin Kory Niles	Saxton Thompson Mbu Francis D Diggs Doctson Hall Bruton Jr. Marshall Daniels Golston Bowen Lichtensteiger Paul	T TE WR DL DL WR WR S S RB LB NT T C	6-4 6-2 6-3 6-5 6-4 6-2 5-10 6-2 5-11 5-11 6-4 6-9 6-2	235 192 310 330 215 206 202 225 222 245 330 335 295	8/13/1993 5/14/1992 3/28/1993 5/7/1990 5/8/1993 12/3/1992 11/19/1983 7/23/1987 2/16/1994 12/12/1992 5/30/1983 3/22/1985	23 24 23 26 23 23 33 29 22 23 33 23 33 23 31	1 R 2 3 R R 13 8 R R 11 R 8	South Alabama Utah Houston Maryland Richmond TCU Virginia Tech Notre Dame Georgia Boston College Georgia East Central Bowling Green	Hueytown, Ala. Oklahoma City, Okla. Richmond, Texas Washington, D.C. Dendron, Va. Mansfield, Texas Chesapeake, Va. Miamisburg, Ohio Raleigh, N.C. Cincinnati, Ohio Tyrone, Ga. La Mesa, Calif. Convoy, Ohio	FA-'16 CFA-'16 FA-'16 FA-'16 D1-'16 FA-'08 UFA (DEN)-'1 D7b-'16 D7a-'16 D6-'06 CFA-'16 FA-'10
ESE	Wes Kendal Joey A.J. RVE/INJURE Reggie Josh DeAngelo David Keith Steven Kedric Kevin Kory Niles RVE/NON-FO Junior	Saxton Thompson Mbu Francis D Diggs Doctson Hall Bruton Jr. Marshall Daniels Golston Bowen Lichtensteiger Paul OOTBALL INJURY Galette	T TE WR DL DL WR WR S RB LB T C TE	6-4 6-2 6-3 6-5 6-4 6-2 5-10 6-2 5-11 5-11 6-4 6-9 6-2 6-1	235 192 310 330 215 206 202 225 222 245 330 335 295 242	8/13/1993 5/14/1992 5/8/1993 5/7/1990 5/8/1993 12/3/1992 11/19/1983 7/23/1987 2/16/1994 12/12/1992 5/30/1983 7/3/1993 3/22/1985 8/9/1989	23 24 23 26 23 23 33 29 22 23 33 23 31 27	1 R 2 3 3 R R R 11 R 8 6 6	South Alabama Utah Houston Maryland Richmond TCU Virginia Tech Notre Dame Georgia Boston College Georgia East Central Bowling Green Nebraska	Hueytown, Ala. Oklahoma City, Okla. Richmond, Texas Washington, D.C. Dendron, Va. Mansfield, Texas Chesapeake, Va. Miamisburg, Ohio Raleigh, N.C. Cincinnati, Ohio Tyrone, Ga. La Mesa, Calif. Convoy, Ohio Omaha, Neb.	FA-'16 CFA-'16 FA-'16 FA-'16 D1-'16 FA-'08 UFA (DEN)-'1 D7b-'16 D7a-'16 D6-'06 CFA-'16 FA-'10 D5b-'11
	Wes Kendal Joey A.J. RVE/INJURE Reggie Josh DeAngelo David Keith Steven Kedric Kevin Kory Niles RVE/NON-FO	Saxton Thompson Mbu Francis D Diggs Doctson Hall Bruton Jr. Marshall Daniels Golston Bowen Lichtensteiger Paul OOTBALL INJURY Galette	T TE WR DL DL WR WR S RB LB T C TE	6-4 6-2 6-3 6-5 6-4 6-2 5-10 6-2 5-11 5-11 6-4 6-9 6-2 6-1	235 192 310 330 215 206 202 225 222 245 330 335 295 242	8/13/1993 5/14/1992 5/8/1993 5/7/1990 5/8/1993 12/3/1992 11/19/1983 7/23/1987 2/16/1994 12/12/1992 5/30/1983 7/3/1993 3/22/1985 8/9/1989	23 24 23 26 23 23 33 29 22 23 33 23 31 27	1 R 2 3 3 R R R 11 R 8 6 6	South Alabama Utah Houston Maryland Richmond TCU Virginia Tech Notre Dame Georgia Boston College Georgia East Central Bowling Green Nebraska	Hueytown, Ala. Oklahoma City, Okla. Richmond, Texas Washington, D.C. Dendron, Va. Mansfield, Texas Chesapeake, Va. Miamisburg, Ohio Raleigh, N.C. Cincinnati, Ohio Tyrone, Ga. La Mesa, Calif. Convoy, Ohio Omaha, Neb.	FA-'16 CFA-'16 FA-'16 FA-'16 D1-'16 FA-'08 UFA (DEN)-'1 D7b-'16 D7a-'16 D6-'06 CFA-'16 FA-'10 D5b-'11

Key: UFA - unrestricted free agent | FA - free agent | RFA - restricted free agent | CFA - college free agent | T - trade | W - waivers | D - draft | SD - supplemental draft | PS - signed from practice squad

Head Coach: Jay Gruden

Assistant Coaches: Joe Barry (Defensive Coordinator), Ben Kotwica (Special Teams Coordinator), Sean McVay (Offensive Coordinator), Robb Akey (Defensive Line), Bradford Banta (Asst. Special Teams), Bill Callahan (Offensive Line), Kevin Carberry (Asst. Offensive Line), Matt Cavanaugh (Quarterbacks), Mike Clark (Strength & Conditioning), Chad Englehart (Asst. Strength & Conditioning), Perry Fewell (Defensive Backs), Chad Grimm (Defensive Quality Control), Re Hilliard (Wide Receivers), Randy Jordan (Running Backs), Paul Kelly (Director of Football Operations), Greg Manusky (Outside Linebackers), Bret Munsey (Asst. Special Teams/Special Projects), Kirk (Divadotti (Inside Linebackers), Wes Phillips (Tight Ends), Aubrey Pleasant (Assistant Defensive Backs), Jake Sankal (Asst. Strength & Conditioning/Nutritionist), Shane Waldron (Offensive Quality Control)

2016 WASHINGTON REDSKINS ROSTER (POSITIONAL)

as of November 21, 2016

NO.	FIRST	LAST	POS	HT	WT	D.O.B.	AGE	EXP	COLLEGE	HS HOMETOWN	HOW ACQ.
						QUARTE	RBACK				
2	Nate	Sudfeld	QB	6-6	235	10/7/1993	23	R	Indiana	Modesto, Calif.	D6-'16
3	Kirk	Cousins	QB	6-3	210	8/19/1988	28	5	Michigan State	Holland, Mich.	D4a-'12
16	Colt	McCoy	QB	6-1	215	9/5/1986	30	7	Texas	Tuscola, Texas	UFA (SF)-'14
					RU	NNING BACK	S/FULI	BACI	KS (4)		
25	Chris	Thompson	RB	5-8	195	10/20/1990	26	3	Florida State	Madison, Fla.	D5a-'13
31	Matt	Jones	RB	6-2	232	3/7/1993	23	2	Florida	Seffner, Fla.	D3-'15
32	Robert	Kelley	RB	6-0	228	10/3/1992	24	R	Tulane	New Orleans, La.	CFA-'16
34	Mack	Brown	RB	5-11	215	9/24/1991	25	1	Florida	Lithonia, Ga.	FA-'15
						WIDE REC					
1	DeSean	Jackson	WR	5-10	175	12/1/1986	29	9	California	Long Beach, Calif.	FA-'14
3	Maurice	Harris	WR	6-3	200	11/11/1992	24	R	California	Greensboro, N.C.	CFA-'16
4	Ryan	Grant	WR	6-0	201	12/19/1990	25	3	Tulane	Beaumont, Texas	D5-'14
9	Rashad	Ross	WR	6-0	180	2/2/1990	26	2	Arizona State	Vallejo, Calif.	FA-'14
30	Jamison	Crowder	WR	5-8	182	6/17/1993	23	2	Duke	Monroe, N.C.	D4a-'15
8	Pierre	Garçon	WR	6-0	211	8/8/1986	30	9	Mount Union	Greenacres, Fla.	UFA (IND)-'12
						TIGHT		3)			
5	Vernon	Davis	TE	6-3	248	1/31/1984	32	11	Maryland	Washington, D.C.	UFA (DEN)-'16
6	Jordan	Reed	TE	6-2	246	7/3/1990	26	4	Florida	New London, Conn.	D3-'13
9	Derek	Carrier	TE	6-4	248	7/25/1990	26	4	Beloit	Edgerton, Wisc.	T (SF)-'15
						OFFENSIVE					
6	John	Sullivan	C	6-4	310	8/8/1985	31	9	Notre Dame	Greenwich, Conn.	FA-'16
0	Vinston	Painter	OL	6-4	322	10/11/1989	27	2	Virginia Tech	Norfolk, Va.	W (MIA)-'16
1	Spencer	Long	G	6-5	324	11/8/1990	26	3	Nebraska	Elkhorn, Neb.	D3b-'14
8	Blaine	Clausell	T	6-6	321	1/31/1992	24	1	Mississippi State	Mobile, Ala.	PS (BAL)-'16
4	Arie	Kouandjio	G	6-5	325	4/23/1992	24	2	Alabama	Hyattsville, Md.	D4b-'15
5	Brandon	Scherff	G	6-5	323	12/26/1991	24	2	Iowa	Denison, Iowa	D1-'15
6	Morgan	Moses	T	6-6	335	3/3/1991	25	3	Virginia	North Chesterfield, Va.	D3a-'14
7	Shawn	Lauvao	G	6-3	326	10/26/1987	29	7	Arizona State	Honolulu, Hawaii	UFA (CLE)-'14
19	Ty	Nsekhe	T	6-8	335	10/27/1985 DEFENSIVE	31 T INTEN	2 IEN (4	Texas State	Arlington, Texas	FA-'15
12	Amthomy	Lanier II	DE	6-6	282	5/8/1993	23	R	Alabama A&M	Carramah Ca	CFA-'16
12 13	Anthony Cullen	Jenkins	DL	6-2	305	1/20/1993	35	13	Central Michigan	Savannah, Ga. Belleville, Mich.	FA-'16
0				6-3			29	8	Missouri		
92	Ziggy Chris	Hood Baker	DE DE	6-2	305 320	2/16/1987	29	5		Amarillo, Texas	FA-'16
8	Matt	Ioannidis	DE	6-3	308	10/8/1987 1/11/1994	22	R	Hampton Temple	Windsor, Conn.	FA-'11 D5-'16
99			DE	6-3	313		29	8	LSU	Flemington, N.J.	
9	Ricky	Jean Francois	DE	0-3	313	11/23/1986 LINEBA			LSU	Carol City, Fla.	FA-'15
0	Martrell	Spaight	LB	6-0	238	8/5/1993	23	2	Arkansas	Little Rock, Ark.	D5-'15
1	Will	Compton	LB	6-1	238	9/19/1989	27	3	Nebraska	Bonne Terre, Mo.	CFA-'13
		Garvin						4		,	
i2 i4	Terence Mason	Foster	LB LB	6-3 6-1	235 250	1/1/1991 3/1/1989	25 27	6	West Virginia Washington	Baltimore, Md. Seaside, Calif.	FA-'16 FA-'15
14 11			LB LB	6-4	265	3/1/1989 8/16/1988	28	6	Purdue	Muncie, Ind.	D1-'11
3	Ryan Trent	Kerrigan Murahy	LB/DE	6-4 6-5	290		28 25	3	Stanford	Phoenix, Ariz.	D1-11 D2-'14
13 14		Murphy				12/22/1990					
6	Preston Houston	Smith Bates	LB LB	6-5 6-3	268 252	11/17/1992 12/20/1991	24 24	2 2	Mississippi State Louisiana Tech	Stone Mountain, Ga.	D2-'15 CFA-'15
U	TOUSION	Dates	LD	0-3	232	DEFENSIVI				Covington, La.	CI'A- 13
20	Greg	Toler	СВ	6-0	180	1/2/1985	31	(10) 8	St. Paul's	Hyattsville, Md.	UFA (IND)-'16
2	Deshazor	Everett	S	6-0	198	2/22/1992	24	2	Texas A&M	DeRidder, La.	FA-'15
.2 !4	Josh	Norman	CB	6-0	200	12/15/1987	28	5	Coastal Carolina	Greenwood, S.C.	UFA (CAR)-'16
24 26	Bashaud	Breeland	СВ	5-11	200	1/30/1992	26 24	3	Clemson	Allendale, S.C.	D4-'14
.6 !9	Duke	Ihenacho	S	5-11 6-1	208	6/16/1989	24 27	3 4	San Jose State	Gardena, Calif.	W (DEN)-'14
:9 :6	Su'a	Cravens	S S	6-1	208	6/16/1989 7/7/1995	21	4 R	San Jose State Southern California	Murrieta, Calif.	W (DEN)- 14 D2-'16
	Su a Kendall	Fuller	CB			2/13/1995		R R	Virginia Tech	Olney, Md.	D2-16 D3-'16
8 19		Whitner Sr.		5-11 5-10	196	2/13/1995 7/24/1985	21		Ohio State	Cleveland, Ohio	
11	Donte		S		208		31	11			FA-'16
	Will	Blackmon Dunbar	S	6-0	212	10/27/1984	32	10	Boston College	Warwick, R.I.	FA-'15
	Quinton	Dunpar	СВ	6-2	203	7/22/1992 SPECIA	24 LISTS (2 (4)	Florida	Miami, Fla.	CFA-'15
17	Dustin	Hopkins	K	6-2	206	10/1/1990	26	3	Florida State	Houston, Texas	FA-'15
17 3	Dustin Tress	Hopkins Way	K P	6-2 6-1	206 225	10/1/1990 4/18/1990	26 26	3	Florida State Oklahoma	Houston, Texas Tulsa, Okla.	FA-'15 W (CHI)-'14
47 3 5 57	Dustin Tress Nick	Hopkins Way Sundberg	K P LS	6-2 6-1 6-0	206 225 245	10/1/1990 4/18/1990 7/29/1987	26 26 29	3 3 7	Florida State Oklahoma California	Houston, Texas Tulsa, Okla. Phoenix, Ariz.	FA-'15 W (CHI)-'14 FA-'10

2016 WASHINGTON REDSKINS UNOFFICIAL DEPTH CHART

as of November 21, 2016

OFFENSE			

WR 88 Pierre Garçon 13 Maurice Harris LT 79 Ty Nsekhe 68 Blaine Clausell LG 77 Shawn Lauvao 61 Spencer Long C 61 Spencer Long 56 John Sullivan $\mathbf{R}\mathbf{G}$ 75 Brandon Scherff 74 Arie Kouandjio RT 76 Morgan Moses 60 Vinston Painter

TE 86 Jordan Reed 85 Vernon Davis 89 Derek Carrier

WR 80 Jamison Crowder 14 Ryan Grant 11 DeSean Jackson 19 Rashad Ross WR

OB 8 Kirk Cousins 16 Colt McCoy 2 Nate Sudfeld RB 32 Robert Kelley 25 Chris Thompson 31 Matt Jones

34 Mack Brown

DEFENSE

73 Cullen Jenkins LDE 99 Ricky Jean Francois NT 90 Ziggy Hood 98 Matt Ioannidis RDE 92 Chris Baker 72 Anthony Lanier II SLB 94 Preston Smith 93 Trent Murphy MLB 51 Will Compton 50 Martrell Spaight MLB 54 Mason Foster

52 Terence Garvin 36 Su'a Cravens

WLB 91 Ryan Kerrigan 96 Houston Bates CB 26 Bashaud Breeland 20 Greg Toler \mathbf{CB} 24 Josh Norman 47 Quinton Dunbar

38 Kendall Fuller

SS39 Donte Whitner Sr. -OR-29 Duke Ihenacho 41 Will Blackmon FS 22 Deshazor Everett

SPECIAL TEAMS

P 5 Tress Way K 3 Dustin Hopkins

Н 5 Tress Way

LS57 Nick Sundberg 59 Rick Lovato

KOR 25 Chris Thompson 41 Will Blackmon 19 Rashad Ross 80 Jamison Crowder 41 Will Blackmon 19 Rashad Ross PR

Rookies Bolded and Underlined (Injured players in parentheses)

HOW THE 2016 REDSKINS WERE BUILT as of November 21, 2016

YEAR	DRAFT/CFA	FREE AGENT	TRADE	WAIVERS	PRACTICE SQUAD
	25	23	1	3	1
2010		LS Nick Sundberg			
2011	LB Ryan Kerrigan (1)	DE Chris Baker			
2012	QB Kirk Cousins (4a)	WR Pierre Garçon (UFA - IND)			
2013	TE Jordan Reed (3)				
	RB Chris Thompson (5a)				
	LB Will Compton (CFA)				
2014	LB/DE Trent Murphy (2)	WR DeSean Jackson		S Duke Ihenacho (DEN)	
	T Morgan Moses (3a)	G Shawn Lauvao (UFA - CLE)		P Tress Way (CHI)	
	G Spencer Long (3b)	QB Colt McCoy (UFA - SF)			
	CB Bashaud Breeland (4)	WR Rashad Ross			
	WR Ryan Grant (5)				
2015	G Brandon Scherff (1)	CB Will Blackmon	TE Derek Carrier (SF)		
	LB Preston Smith (2)	RB Mack Brown (CFA)			
	RB Matt Jones (3)	CB Deshazor Everett			
	WR Jamison Crowder (4a)	LB Mason Foster			
	G Arie Kouandjio (4b)	K Dustin Hopkins			
	LB Martrell Spaight (5)	DE Ricky Jean François			
	LB Houston Bates (CFA)	T Ty Nsekhe			
	CB Quinton Dunbar (CFA)				
2016	S Su'a Cravens (2)	TE Vernon Davis (UFA - DEN)		OL Vinston Painter (MIA)	T Blaine Clausell (BAL)
	CB Kendall Fuller (3)	LB Terence Garvin			
	DE Matt Ioannidis (5)	DE Ziggy Hood			
	QB Nate Sudfeld (6)	DL Cullen Jenkins			
	WR Maurice Harris (CFA)	LS Rick Lovato			
	RB Robert Kelley (CFA)	CB Josh Norman (UFA - CAR)			
	DE Anthony Lanier II (CFA)	C John Sullivan			
		CB Greg Toler (UFA - IND)			
		S Donte Whitner Sr.			

HOW THE 2016 REDSKINS ENTERED THE NFL as of November 21, 2016

YEAR	1ST ROUND	2ND ROUND	3RD ROUND	4TH ROUND
	5	4	8	6
2006	TE Vernon Davis (SF, 6)			CB Will Blackmon (GB, 115)
	S Donte Whitner Sr. (BUF, 8)			
2008		WR DeSean Jackson (PHI, 49)		
2009	DE Ziggy Hood (PIT, 32)			CB Greg Toler (ARI, 131)
2010			QB Colt McCoy (CLE, 85)	
			G Shawn Lauvao (CLE, 92)	
2011	LB Ryan Kerrigan (WAS, 16)		LB Mason Foster (TB, 84)	
2012				QB Kirk Cousins (WAS, 102)
2013			TE Jordan Reed (WAS, 85)	
2014		LB/DE Trent Murphy (WAS, 47)	T Morgan Moses (WAS, 66)	CB Bashaud Breeland (WAS, 102)
			G Spencer Long (WAS, 78)	
2015	G Brandon Scherff (WAS, 5)	LB Preston Smith (WAS, 38)	RB Matt Jones (WAS, 95)	WR Jamison Crowder (WAS, 105)
				G Arie Kouandjio (WAS, 112)
2016		S Su'a Cravens (WAS, 53)	CB Kendall Fuller (WAS, 84)	

YEAR	5TH ROUND	6TH ROUND	7TH ROUND	FREE AGENT
	5	5	1	19
2003				DL Cullen Jenkins (GB)
2008		C John Sullivan (MIN, 187)		
		WR Pierre Garçon (IND, 205)		
2009			DL Ricky Jean Francois (SF, 244)	DL Chris Baker (DEN)
				LS Nick Sundberg (CAR)
2012	CB Josh Norman (CAR, 143)			TE Derek Carrier (OAK)
				S Duke Ihenacho (DEN)
				T Ty Nsekhe (IND)
2013	RB Chris Thompson (WAS, 154)	OL Vinston Painter (DEN, 173)		LB Will Compton (WAS)
		K Dustin Hopkins (BUF, 177)		LB Terence Garvin (PIT)
				WR Rashad Ross (TEN)
				P Tress Way (CHI)
2014	WR Ryan Grant (WAS, 142)			
2015	LB Martrell Spaight (WAS, 141)			LB Houston Bates (WAS)
				RB Mack Brown (HOU)
				T Blaine Clausell (BAL)
				CB Quinton Dunbar (WAS)
				CB Deshazor Everett (TB)
				LS Rick Lovato (CHI)
2016	DE Matt Ioannidis (WAS, 152)	QB Nate Sudfeld (WAS, 187)		WR Maurice Harris (WAS)
				RB Robert Kelley (WAS)
				DE Anthony Lanier II (WAS)

2016 WASHINGTON REDSKINS PRONUNCIATION GUIDE

ACTIVE ROSTER

Bashaud BreelandBUSH-audBlaine Clausellclaw-ZELLSu'a CravensSOO-uh

Deshazor Everett de-SHAY-zor

Pierre Garçon gar-SOAN

Duke IhenachoEE-ah-NAH-choMatt Ioannidiseye-an-NYE-disRicky Jean Francoiszhon fran-SWAH

Arie Kouandjio R-ree / KWON-joe

Shawn Lauvao lah-VOW

Ty Nsekhe en-SECK-he

Brandon Scherff SCHER-eff

Martrell Spaight SPAYT

PRACTICE SQUAD & RESERVE LISTS

David Bruton Jr.BRUTE-inJosh DoctsonDOCK-sunJunior Galetteguh-LET

Kedric Golston KEH-drick / GOAL-stun

Kory Lichtensteiger LICK-ten-STY-grr

Joey Mbu Emm-Boo

COACHING STAFF

Robb Akey A-key

Ben Kotwica cot-WEE-kuh
Greg Manusky man-US-key

DATE	POS	NAME	TRANSACTION
January 1	DL	Kamal Johnson	Signed to Practice Squad
January 4	DL	Christo Bilukidi	Signed to Fractice Squad Signed Reserve/Future Contract
January 4	LB	Desmond Bishop	Signed Reserve/Future Contract
January 4	DL	Jerrell Powe	Signed Reserve/Future Contract
January 5	CB	Cary Williams	Signed as Free Agent
January 5	C	Kory Lichtensteiger	Activated from Reserve/Injured (Designated for Return)
January 5	DB	Kyshoen Jarrett	Placed on Reserve/Injured List
January 5	C	Brian de la Puente	Waived
January 5	СВ	Al Louis-Jean	Signed to Practice Squad
January 5	LB	Derrick Mathews	Released from Practice Squad
January 11	RB	Mack Brown	Signed Reserve/Future Contract
January 11	WR	LaRon Byrd	Signed Reserve/Future Contract
January 11	Т	Takoby Cofield	Signed Reserve/Future Contract
January 11	DL	Anthony Johnson	Signed Reserve/Future Contract
January 11	СВ	Al Louis-Jean	Signed Reserve/Future Contract
January 11	C	Austin Reiter	Signed Reserve/Future Contract
January 11	LB	Lynden Trail	Signed Reserve/Future Contract
January 12	DL	Corey Crawford	Signed Reserve/Future Contract
January 12	DL	Kamal Johnson	Signed Reserve/Future Contract
January 12	LB	Derrick Mathews	Signed Reserve/Future Contract
January 14	LB	Willie Jefferson	Signed Reserve/Future Contract
January 22		Greg Manusky	Named as Outside Linebackers Coach
February 3	DL	Ziggy Hood	Signed Reserve/Future Contract
February 17		Kevin Carberry	Named as Assistant Offensive Line Coach
February 17		Shane Waldron	Named as Offensive Quality Control
March 1	QB	Kirk Cousins	Franchise Tagged
March 3	QB	Kirk Cousins	Signed Franchise Tender
March 7	S	Dashon Goldson	Released
March 7	QB	Robert Griffin III	Released
March 7	DE	Jason Hatcher	Released
March 7	S	Jeron Johnson	Released
March 9	LB	Mason Foster	Re-signed
March 9	DE	Kedric Golston	Re-signed
March 9	S	Duke Ihenacho	Re-signed
March 9	QB	Colt McCoy	Re-signed
March 11	DE	Kendall Reyes	Signed as Unresricted Free Agent
March 11	TE	Logan Paulsen	Re-signed
March 12	P	Tress Way	Signed Contract Extension
March 15	CB	Will Blackmon	Re-signed
March 15	CB	David Bruton Jr.	Signed as Unresricted Free Agent
March 16	LB	Junior Galette	Re-signed
March 16	OL	Josh LeRibeus	Re-signed
March 17	RB	Chris Thompson	Re-signed
March 18	LB	Terence Garvin	Signed as Free Agent
March 31	TE	Vernon Davis	Signed as Unresricted Free Agent
April 12	RB	Silas Redd Jr.	Suspended
April 13	CB	Greg Toler	Signed as Unresricted Free Agent

			(BT BITTE)
DATE	POS	NAME	TRANSACTION
April 14	LB	Jackson Jeffcoat	Waived
April 18	OL	Cody Booth	Signed as Free Agent
April 18	LB	Will Compton	Re-signed
April 22	CB	Josh Norman	Signed as Unresricted Free Agent
April 28	WR	Josh Doctson	Draft Choice (Round 1, No. 22 Overall)
April 29	S	Su'a Cravens	Draft Choice (Round 2, No. 53 Overall)
April 29	DB	Kendall Fuller	Draft Choice (Round 3, No. 84 Overall)
April 30	DE	Matt Ioannidis	Draft Choice (Round 5, No. 152 Overall)
April 30	QB	Nate Sudfeld	Draft Choice (Round 6, No. 187 Overall)
April 30	LB	Steven Daniels	Draft Choice (Round 7, No. 232 Overall)
April 30	RB	Keith Marshall	Draft Choice (Round 7, No. 242 Overall)
May 2	CB	Chris Culliver	Released
May 2	DL	Christo Bilukidi	Released
May 2	LB	Desmond Bishop	Released
May 2	WR	LaRon Byrd	Released
May 2	DL	Anthony Johnson	Waived
May 2	DL	Kamal Johnson	Waived
May 2	CB	Al Louis-Jean	Waived
May 2	LB	Derrick Mathews	Waived
May 5	TE	Jordan Reed	Signed Contract Extension
May 6	T	Kevin Bowen	Signed as College Free Agent
May 6	S	Tevin Carter	Signed as College Free Agent
May 6	TE	Michael Cooper	Signed as College Free Agent
May 6	LB	Shiro Davis	Signed as College Free Agent
May 6	WR	Reggie Diggs	Signed as College Free Agent
May 6	LB	Ejiro Ederaine	Signed as College Free Agent
May 6	T	Joe Gore	Signed as College Free Agent
May 6	WR	Maurice Harris	Signed as College Free Agent
May 6	G	Dominick Jackson	Signed as College Free Agent
May 6	RB	Robert Kelley	Signed as College Free Agent
May 6	FB	Joe Kerridge	Signed as College Free Agent
May 6	DE	Anthony Lanier II	Signed as College Free Agent
May 6	S	Geno Matias-Smith	Signed as College Free Agent
May 6	WR	Valdez Showers	Signed as College Free Agent
May 9	CB	Lloyd Carrington	Signed as College Free Agent
May 9	LB	Reggie Northrup	Signed as College Free Agent
May 9	WR	Josh Doctson	Signed Contract
May 9	S	Su'a Cravens	Signed Contract
May 9	DE	Matt Ioannidis	Signed Contract
May 9	QB	Nate Sudfeld	Signed Contract
May 9	LB	Steven Daniels	Signed Contract
May 9	RB	Keith Marshall	Signed Contract
May 9	S	Tevin Carter	Waived
May 12	T	Joe Gore	Waived
May 16	T	Al Bond	Signed as Free Agent
May 16	G	Nila Kasitati	Signed as College Free Agent
May 16	LB	Mike Wakefield	Signed as College Free Agent

$\frac{\textbf{2016 WASHINGTON REDSKINS TRANSACTIONS}}{\textbf{(BY DATE)}}$

DATE	POS	NAME	TRANSACTION
May 16	RB	Kelsey Young	Signed as College Free Agent
May 16	G	Dominick Jackson	Waived
May 16	LB	Reggie Northrup	Waived
May 17	DB	Mariel Cooper	Signed as College Free Agent
May 17	WR	Andre Roberts	Released
June 1	LB	James Gayle	Waived
June 2	CB	Kendall Fuller	Signed Contract
June 2	WR	Jarvis Turner	Signed as College Free Agent
June 8	TE	Michael Cooper	Waived
July 18	WR	Dez Stewart	Signed as Free Agent
July 21	LB	Adam Hayward	Released
July 25	DB	Kyshoen Jarrett	Waived (Failed Physical)
July 27	WR	Kendal Thompson	Signed as College Free Agent
July 27	WR	T.J. Thorpe	Signed as College Free Agent
July 28	TE	Derek Carrier	Placed on Active/Physically Unable to Perform List
July 28	WR	Reggie Diggs	Placed on Active/Physically Unable to Perform List
July 28	WR	Josh Doctson	Placed on Active/Physically Unable to Perform List
July 28	G	Shawn Lauvao	Placed on Active/Physically Unable to Perform List
July 28	LB	Perry Riley Jr.	Placed on Active/Physically Unable to Perform List
July 28	LB	Junior Galette	Placed on Reserve/Non-Football Injury List
July 29	LB	Perry Riley Jr.	Activated from Active/Physically Unable to Perform List
August 1	G	Shawn Lauvao	Activated from Active/Physically Unable to Perform List
August 2	WR	Reggie Diggs	Activated from Active/Physically Unable to Perform List
August 3	T	Isaiah Williams	Signed as College Free Agent
August 8	LB	Steven Daniels	Waived with Injured Designation
August 18	T	Kevin Bowen	Waived with Injured Designation
August 24	C	Bryan Stork	Acquired via Trade from New England
August 27	T	Al Bond	Waived
August 27	T	Cody Booth	Waived
August 27	LB	Shiro Davis	Waived
August 27	LB	Ejiro Ederaine	Waived
August 27	CB	Jeremy Harris	Waived
August 27	LB	Willie Jefferson	Waived
August 27	WR	Valdez Showers	Waived
August 27	WR	Dez Stewart	Waived
August 27	WR	Jarvis Turner	Waived
August 27	RB	Kelsey Young	Waived
August 29	C	Bryan Stork	Failed Physical; Trade Rescinded
August 29	DL	Cullen Jenkins	Signed as Unresricted Free Agent
August 29	OL	Vinston Painter	Claimed Off Waivers (Miami)
August 30	DE	Stephen Paea	Released
August 30	LB	Perry Riley Jr.	Released
August 30	TE	Derek Carrier	Placed on Reserve/Physically Unable to Perform List
August 30	WR	Reggie Diggs	Waived with Injured Designation
August 30	RB	Keith Marshall	Placed on Reserve/Injured List
September 3	WR	Josh Doctson	Activated from Active/Physically Unable to Perform List
September 3	DL	Cullen Jenkins	Released

DATE	POS	NAME	TRANSACTION
September 3	OL	Josh LeRibeus	Released
September 3	TE	Logan Paulsen	Released
September 3	NT	Jerrell Powe	Released
September 3	RB	Mack Brown	Waived
September 3	CB	Lloyd Carrington	Waived
September 3	T	Takoby Cofield	Waived
September 3	CB	Mariel Cooper	Waived with Injury Settlement
September 3	DE	Corey Crawford	Waived
September 3	LB	Carlos Fields	Waived
September 3	WR	Maurice Harris	Waived
September 3	DE	Matt Ioannidis	Waived
September 3	TE	Marcel Jensen	Waived
September 3	G	Nila Kasitati	Waived
September 3	FB	Joe Kerridge	Waived
September 3	S	Geno Matias-Smith	Waived
September 3	OL	Vinston Painter	Waived
September 3	WR	Kendal Thompson	Waived
September 3	WR	T.J. Thorpe	Waived
September 3	LB	Lynden Trail	Waived
September 3	LB	Mike Wakefield	Waived
September 3	T	Isaiah Williams	Waived
September 4	RB	Mack Brown	Signed to Practice Squad
September 4	WR	Maurice Harris	Signed to Practice Squad
September 4	DE	Matt Ioannidis	Signed to Practice Squad
September 4	G	Nila Kasitati	Signed to Practice Squad
September 4	FB	Joe Kerridge	Signed to Practice Squad
September 4	OL	Vinston Painter	Signed to Practice Squad
September 4	WR	Kendal Thompson	Signed to Practice Squad
September 4	LB	Lynden Trail	Signed to Practice Squad
September 4	T	Isaiah Williams	Signed to Practice Squad
September 5	DL	Louis Nix III	Signed to Practice Squad
September 5	TE	Wes Saxton	Signed to Practice Squad
September 5	FB	Joe Kerridge	Released from Practice Squad
September 13	C	Austin Reiter	Waived
September 13	G	Nila Kasitati	Released from Practice Squad
September 14	DL	Cullen Jenkins	Signed as Free Agent
September 15	C	Austin Reiter	Signed to Practice Squad
September 19	NT	Kedric Golston	Placed on Reserve/Injured List
September 19	DE	Matt Ioannidis	Signed to Active Roster from Practice Squad
September 19	LB	Jason Fanaika	Signed to Practice Squad
September 19	LB	Amarlo Herrera	Signed to Practice Squad
September 19	DL	Bobby Richardson	Signed to Practice Squad
September 19	DL	Louis Nix III	Released from Practice Squad
September 19	LB	Lynden Trail	Released from Practice Squad
September 20	C	Austin Reiter	Signed to Cleveland's Active Roster from Practice Squad
September 21	OL	Ronald Patrick	Signed to Practice Squad
September 27	S	DeAngelo Hall	Placed on Reserve/Injured List

DATE	POS	NAME	TRANSACTION
September 27	C	Kory Lichtensteiger	Placed on Reserve/Injured List
September 27	OL	Vinston Painter	Signed to Active Roster from Practice Squad
September 27	C	John Sullivan	Signed as Free Agent
September 27	CB	Tye Smith	Signed to Practice Squad
September 27	LB	Amarlo Herrera	Released from Practice Squad
September 28	CB	Lloyd Carrington	Signed to Practice Squad
October 3	CB	Robertson Daniel	Signed to Practice Squad
October 3	CB	Lloyd Carrington	Released from Practice Squad
October 5	S	Josh Evans	Signed as Free Agent
October 5	S	Donte Whitner Sr.	Signed as Free Agent
October 5	S	David Bruton Jr.	Placed on Reserve/Injured List
October 5	DE	Kendall Reyes	Released
October 11	DL	Joey Mbu	Signed to Practice Squad
October 11	LB	Jason Fanaika	Released from Practice Squad
October 11	CB	Robertson Daniel	Released from Practice Squad
October 12	DL	A.J. Francis	Signed to Practice Squad
October 19	LB	Carlos Fields	Signed to Practice Squad
October 19	DL	Bobby Richardson	Released from Practice Squad
October 21	WR	Josh Doctson	Placed on Reserve/Injured List
October 21	WR	Maurice Harris	Signed to Active Roster from Practice Squad
October 25	WR	Matt Hazel	Signed to Practice Squad
October 28	RB	Mack Brown	Signed to Active Roster from Practice Squad
October 28	S	Josh Evans	Released
November 1	T	Trent Williams	Suspended
November 7	TE	Derek Carrier	Started Reserve/PUP 21-Day Practice Window
November 7	T	Blaine Clausell	Signed to Active Roster from Baltimore's Practice Squad
November 8	TE	Niles Paul	Placed on Reserve/Injured List
November 8	DL	Jordan Hill	Signed as Free Agent
November 8	DB	Lee Hightower	Signed to Practice Squad
November 12	TE	Derek Carrier	Activated from Reserve/PUP List
November 12	CB	Dashaun Phillips	Waived
November 15	CB	Dashaun Phillips	Signed to Practice Squad
November 15	LB	Carlos Fields	Released from Practice Squad
November 19	LS	Rick Lovato	Signed as Free Agent
November 19	DL	Jordan Hill	Waived

NAME	POS	TRANSACTION	DATE
Bilukidi, Christo	DL	Signed Reserve/Future Contract	January 4
Bilukidi, Christo	DL	Released	May 2
Bishop, Desmond	LB	Signed Reserve/Future Contract	January 4
Bishop, Desmond	LB	Released	May 2
Blackmon, Will	CB	Re-signed	March 15
Bond, Al	T	Signed as Free Agent	May 16
Bond, Al	T	Waived	August 27
Booth, Cody	OL	Signed as Free Agent	April 18
Booth, Cody	T	Waived	August 27
Bowen, Kevin	T	Signed as College Free Agent	May 6
Bowen, Kevin	T	Waived with Injured Designation	August 18
Brown, Mack	RB	Signed Reserve/Future Contract	January 11
Brown, Mack	RB	Waived	September 3
Brown, Mack	RB	Signed to Practice Squad	September 4
Brown, Mack	RB	Signed to Active Roster from Practice Squad	October 28
Bruton Jr., David	CB	Signed as Unresricted Free Agent	March 15
Bruton Jr., David	S	Placed on Reserve/Injured List	October 5
Byrd, LaRon	WR	Signed Reserve/Future Contract	January 11
Byrd, LaRon	WR	Released	May 2
Carberry, Kevin		Named as Assistant Offensive Line Coach	February 17
Carrier, Derek	TE	Placed on Active/Physically Unable to Perform List	July 28
Carrier, Derek	TE	Placed on Reserve/Physically Unable to Perform List	August 30
Carrier, Derek	TE	Started Reserve/PUP 21-Day Practice Window	November 7
Carrier, Derek	TE	Activated from Reserve/PUP List	November 12
Carrington, Lloyd	СВ	Signed as College Free Agent	May 9
Carrington, Lloyd	СВ	Waived	September 3
Carrington, Lloyd	CB	Signed to Practice Squad	September 28
Carrington, Lloyd	СВ	Released from Practice Squad	October 3
Carter, Tevin	S	Signed as College Free Agent	May 6
Carter, Tevin	S	Waived	May 9
Clausell, Blaine	T	Signed to Active Roster from Baltimore's Practice Squad	November 7
Cofield, Takoby Cofield, Takoby	T	Signed Reserve/Future Contract Waived	January 11
•	T LB	Re-signed	September 3 April 18
Compton, Will Cooper, Mariel	DB	Signed as College Free Agent	May 17
Cooper, Mariel	СВ	Waived with Injury Settlement	September 3
Cooper, Michael	TE	Signed as College Free Agent	May 6
Cooper, Michael	TE	Waived	June 8
Cousins, Kirk	QB	Franchise Tagged	March 1
Cousins, Kirk	QB	Signed Franchise Tender	March 3
Cravens, Su'a	S	Draft Choice (Round 2, No. 53 Overall)	April 29
Cravens, Su'a	S	Signed Contract	May 9
Crawford, Corey	DL	Signed Reserve/Future Contract	January 12
Crawford, Corey	DE	Waived	September 3
Culliver, Chris	СВ	Released	May 2
Daniel, Robertson	СВ	Signed to Practice Squad	October 3
•		-	

NAME	POS	TRANSACTION	DATE
Daniel, Robertson	СВ	Released from Practice Squad	October 11
Daniels, Steven	LB	Draft Choice (Round 7, No. 232 Overall)	April 30
Daniels, Steven	LB	Signed Contract	May 9
Daniels, Steven	LB	Waived with Injured Designation	August 8
Davis, Shiro	LB	Signed as College Free Agent	May 6
Davis, Shiro	LB	Waived	August 27
Davis, Vernon	TE	Signed as Unresricted Free Agent	March 31
de la Puente, Brian	C	Waived	January 5
Diggs, Reggie	WR	Signed as College Free Agent	May 6
Diggs, Reggie	WR	Placed on Active/Physically Unable to Perform List	July 28
Diggs, Reggie	WR	Activated from Active/Physically Unable to Perform List	August 2
Diggs, Reggie	WR	Waived with Injured Designation	August 30
Doctson, Josh	WR	Draft Choice (Round 1, No. 22 Overall)	April 28
Doctson, Josh	WR	Signed Contract	May 9
Doctson, Josh	WR	Placed on Active/Physically Unable to Perform List	July 28
Doctson, Josh	WR	Activated from Active/Physically Unable to Perform List	September 3
Doctson, Josh	WR	Placed on Reserve/Injured List	October 21
Ederaine, Ejiro	LB	Signed as College Free Agent	May 6
Ederaine, Ejiro	LB	Waived	August 27
Evans, Josh	S	Signed as Free Agent	October 5
Evans, Josh	S	Released	October 28
Fanaika, Jason	LB	Signed to Practice Squad	September 19
Fanaika, Jason	LB	Released from Practice Squad	October 11
Fields, Carlos	LB	Waived	September 3
Fields, Carlos	LB	Signed to Practice Squad	October 19
Fields, Carlos	LB	Released from Practice Squad	November 15
Foster, Mason	LB	Re-signed	March 9
Francis, A.J.	DL	Signed to Practice Squad	October 12
Fuller, Kendall	DB	Draft Choice (Round 3, No. 84 Overall)	April 29
Fuller, Kendall	CB	Signed Contract	June 2
Galette, Junior	LB	Re-signed	March 16
Galette, Junior	LB	Placed on Reserve/Non-Football Injury List	July 28
Garvin, Terence	LB	Signed as Free Agent	March 18
Gayle, James	LB	Waived	June 1
Goldson, Dashon	S	Released	March 7
Golston, Kedric	DE	Re-signed	March 9
Golston, Kedric	NT	Placed on Reserve/Injured List	September 19
Gore, Joe	T	Signed as College Free Agent	May 6
Gore, Joe	T	Waived	May 12
Griffin III, Robert	QB	Released	March 7
Hall, DeAngelo	S	Placed on Reserve/Injured List	September 27
Harris, Jeremy	CB	Waived	August 27
Harris, Maurice	WR	Signed as College Free Agent	May 6
Harris, Maurice	WR	Waived	September 3
Harris, Maurice	WR	Signed to Practice Squad	September 4
Harris, Maurice	WR	Signed to Active Roster from Practice Squad	October 21

NAME	POS	TRANSACTION	DATE
Hatcher, Jason	DE	Released	March 7
Hayward, Adam	LB	Released	July 21
Hazel, Matt	WR	Signed to Practice Squad	October 25
Herrera, Amarlo	LB	Signed to Practice Squad	September 19
Herrera, Amarlo	LB	Released from Practice Squad	September 27
Hightower, Lee	DB	Signed to Practice Squad	November 8
Hill, Jordan	DL	Signed as Free Agent	November 8
Hill, Jordan	DL	Waived	November 19
Hood, Ziggy	DL	Signed Reserve/Future Contract	February 3
Ihenacho, Duke	S	Re-signed	March 9
Ioannidis, Matt	DE	Draft Choice (Round 5, No. 152 Overall)	April 30
Ioannidis, Matt	DE	Signed Contract	May 9
Ioannidis, Matt	DE	Waived	September 3
Ioannidis, Matt	DE	Signed to Practice Squad	September 4
Ioannidis, Matt	DE	Signed to Active Roster from Practice Squad	September 19
Jackson, Dominick	G	Signed as College Free Agent	May 6
Jackson, Dominick	G	Waived	May 16
Jarrett, Kyshoen	DB	Placed on Reserve/Injured List	January 5
Jarrett, Kyshoen	DB	Waived (Failed Physical)	July 25
Jeffcoat, Jackson	LB	Waived	April 14
Jefferson, Willie	LB	Signed Reserve/Future Contract	January 14
Jefferson, Willie	LB	Waived	August 27
Jenkins, Cullen	DL	Signed as Unresricted Free Agent	August 29
Jenkins, Cullen	DL	Released	September 3
Jenkins, Cullen	DL	Signed as Free Agent	September 14
Jensen, Marcel	TE	Waived	September 3
Johnson, Anthony	DL	Signed Reserve/Future Contract	January 11
Johnson, Anthony	DL	Waived	May 2
Johnson, Jeron	S	Released	March 7
Johnson, Kamal	DL	Signed to Practice Squad	January 1
Johnson, Kamal Johnson, Kamal	DL	Signed Reserve/Future Contract Waived	January 12
Kasitati, Nila	DL G	Signed as College Free Agent	May 2 May 16
Kasitati, Nila	G	Waived	September 3
Kasitati, Nila	G	Signed to Practice Squad	September 4
Kasitati, Nila	G	Released from Practice Squad	September 13
Kelley, Robert	RB	Signed as College Free Agent	May 6
Kerridge, Joe	FB	Signed as College Free Agent	May 6
Kerridge, Joe	FB	Waived	September 3
Kerridge, Joe	FB	Signed to Practice Squad	September 4
Kerridge, Joe	FB	Released from Practice Squad	September 5
Lanier II, Anthony	DE	Signed as College Free Agent	May 6
Lauvao, Shawn	G	Placed on Active/Physically Unable to Perform List	July 28
Lauvao, Shawn	G	Activated from Active/Physically Unable to Perform List	August 1
LeRibeus, Josh	OL	Re-signed	March 16
LeRibeus, Josh	OL	Released	September 3
•			-

NAME	POS	TRANSACTION	DATE
Lichtensteiger, Kory	С	Activated from Reserve/Injured (Designated for Return)	January 5
Lichtensteiger, Kory	C	Placed on Reserve/Injured List	September 27
Louis-Jean, Al	CB	Signed to Practice Squad	January 5
Louis-Jean, Al	CB	Signed Reserve/Future Contract	January 11
Louis-Jean, Al	CB	Waived	May 2
Lovato, Rick	LS	Signed as Free Agent	November 19
Manusky, Greg		Named as Outside Linebackers Coach	January 22
Marshall, Keith	RB	Draft Choice (Round 7, No. 242 Overall)	April 30
Marshall, Keith	RB	Signed Contract	May 9
Marshall, Keith	RB	Placed on Reserve/Injured List	August 30
Mathews, Derrick	LB	Released from Practice Squad	January 5
Mathews, Derrick	LB	Signed Reserve/Future Contract	January 12
Mathews, Derrick	LB	Waived	May 2
Matias-Smith, Geno	S	Signed as College Free Agent	May 6
Matias-Smith, Geno	S	Waived	September 3
Mbu, Joey	DL	Signed to Practice Squad	October 11
McCoy, Colt	QB	Re-signed	March 9
Nix III, Louis	DL	Signed to Practice Squad	September 5
Nix III, Louis	DL	Released from Practice Squad	September 19
Norman, Josh	CB	Signed as Unresricted Free Agent	April 22
Northrup, Reggie	LB	Signed as College Free Agent	May 9
Paea, Stephen	DE	Released	August 30
Painter, Vinston	OL	Claimed Off Waivers (Miami)	August 29
Painter, Vinston	OL	Waived	September 3
Painter, Vinston	OL	Signed to Practice Squad	September 4
Painter, Vinston	OL	Signed to Active Roster from Practice Squad	September 27
Patrick, Ronald	OL	Signed to Practice Squad	September 21
Paul, Niles	TE	Placed on Reserve/Injured List	November 8
Paulsen, Logan	TE	Re-signed	March 11
Paulsen, Logan	TE	Released	September 3
Phillips, Dashaun	СВ	Waived	November 12
Phillips, Dashaun	СВ	Signed to Practice Squad	November 15
Powe, Jerrell	DL	Signed Reserve/Future Contract	January 4
Powe, Jerrell	NT	Released	September 3
Redd Jr., Silas	RB	Suspended	April 12
Reed, Jordan	TE	Signed Contract Extension	May 5
Reiter, Austin	C	Signed Reserve/Future Contract	January 11
Reiter, Austin	C	Waived	September 13
Reiter, Austin	C	Signed to Practice Squad	September 15
Reiter, Austin	C	Signed to Cleveland's Active Roster from Practice Squad	September 20 March 11
Reyes, Kendall	DE	Signed as Unresricted Free Agent	
Reyes, Kendall	DE	Released Signed to Practice Squad	October 5
Richardson, Bobby	DL	Signed to Practice Squad Released from Practice Squad	September 19 October 19
Richardson, Bobby Riley Jr., Perry	DL 1 B	Placed on Active/Physically Unable to Perform List	July 28
	LB LB	Activated from Active/Physically Unable to Perform List	
Riley Jr., Perry	LD	Activated from Active/Physically Unable to Perform List	July 29

NAME	POS	TRANSACTION	DATE
Riley Jr., Perry	LB	Released	August 30
Roberts, Andre	WR	Released	May 17
Saxton, Wes	TE	Signed to Practice Squad	September 5
Showers, Valdez	WR	Signed as College Free Agent	May 6
Showers, Valdez	WR	Waived	August 27
Smith, Tye	CB	Signed to Practice Squad	September 27
Stewart, Dez	WR	Signed as Free Agent	July 18
Stewart, Dez	WR	Waived	August 27
Stork, Bryan	C	Acquired via Trade from New England	August 24
Stork, Bryan	C	Failed Physical; Trade Rescinded	August 29
Sudfeld, Nate	QB	Draft Choice (Round 6, No. 187 Overall)	April 30
Sudfeld, Nate	QB	Signed Contract	May 9
Sullivan, John	C	Signed as Free Agent	September 27
Thompson, Chris	RB	Re-signed	March 17
Thompson, Kendal	WR	Signed as College Free Agent	July 27
Thompson, Kendal	WR	Waived	September 3
Thompson, Kendal	WR	Signed to Practice Squad	September 4
Thorpe, T.J.	WR	Signed as College Free Agent	July 27
Thorpe, T.J.	WR	Waived	September 3
Toler, Greg	CB	Signed as Unresricted Free Agent	April 13
Trail, Lynden	LB	Signed Reserve/Future Contract	January 11
Trail, Lynden	LB	Waived	September 3
Trail, Lynden	LB	Signed to Practice Squad	September 4
Trail, Lynden	LB	Released from Practice Squad	September 19
Turner, Jarvis	WR	Signed as College Free Agent	June 2
Turner, Jarvis	WR	Waived	August 27
Wakefield, Mike	LB	Signed as College Free Agent	May 16
Wakefield, Mike	LB	Waived	September 3
Waldron, Shane		Named as Offensive Quality Control	February 17
Way, Tress	P	Signed Contract Extension	March 12
Whitner Sr., Donte	S	Signed as Free Agent	October 5
Williams, Cary	CB	Signed as Free Agent	January 5
Williams, Isaiah	T	Signed as College Free Agent	August 3
Williams, Isaiah	T	Waived	September 3
Williams, Isaiah	T	Signed to Practice Squad	September 4
Williams, Trent	T	Suspended	November 1
Young, Kelsey	RB	Signed as College Free Agent	May 16
Young, Kelsey	RB	Waived	August 27

NAME	POS	TRANSACTION	DATE
		QUARTERBACKS	
Cousins, Kirk	QB	Franchise Tagged	March 1
Cousins, Kirk	QB	Signed Franchise Tender	March 3
Griffin III, Robert	QB	Released	March 7
McCoy, Colt	QB	Re-signed	March 9
Sudfeld, Nate	QB	Draft Choice (Round 6, No. 187 Overall)	April 30
Sudfeld, Nate	QB	Signed Contract	May 9
		RUNNING BACKS/FULLBACKS	
Brown, Mack	RB	Signed Reserve/Future Contract	January 11
Brown, Mack	RB	Waived	September 3
Brown, Mack	RB	Signed to Practice Squad	September 4
Brown, Mack	RB	Signed to Active Roster from Practice Squad	October 28
Kelley, Robert	RB	Signed as College Free Agent	May 6
Kerridge, Joe	FB	Signed as College Free Agent	May 6
Kerridge, Joe	FB	Waived	September 3
Kerridge, Joe	FB	Signed to Practice Squad	September 4
Kerridge, Joe	FB	Released from Practice Squad	September 5
Marshall, Keith	RB	Draft Choice (Round 7, No. 242 Overall)	April 30
Marshall, Keith	RB	Signed Contract	May 9
Marshall, Keith	RB	Placed on Reserve/Injured List	August 30
Redd Jr., Silas	RB	Suspended	April 12
Thompson, Chris	RB	Re-signed	March 17
Young, Kelsey	RB	Signed as College Free Agent	May 16
Young, Kelsey	RB	Waived	August 27
		WIDE RECEIVERS	
Byrd, LaRon	WR	Signed Reserve/Future Contract	January 11
Byrd, LaRon	WR	Released	May 2
Diggs, Reggie	WR	Signed as College Free Agent	May 6
Diggs, Reggie	WR	Placed on Active/Physically Unable to Perform List	July 28
Diggs, Reggie	WR	Activated from Active/Physically Unable to Perform List	August 2
Diggs, Reggie	WR	Waived with Injured Designation	August 30
Doctson, Josh	WR	Draft Choice (Round 1, No. 22 Overall)	April 28
Doctson, Josh	WR	Signed Contract	May 9
Doctson, Josh	WR	Placed on Active/Physically Unable to Perform List	July 28
Doctson, Josh	WR	Activated from Active/Physically Unable to Perform List	September 3
Doctson, Josh	WR	Placed on Reserve/Injured List	October 21
Harris, Maurice	WR	Signed as College Free Agent	May 6
Harris, Maurice	WR	Waived	September 3
Harris, Maurice	WR	Signed to Practice Squad	September 4
Harris, Maurice	WR	Signed to Active Roster from Practice Squad	October 21
Hazel, Matt	WR	Signed to Practice Squad	October 25
Roberts, Andre	WR	Released	May 17
Showers, Valdez	WR	Signed as College Free Agent	May 6
Showers, Valdez	WR	Waived	August 27
Stewart, Dez	WR	Signed as Free Agent	July 18
Stewart, Dez	WR	Waived	August 27

NAME	POS	TRANSACTION	DATE
Thompson, Kendal	WR	Signed as College Free Agent	July 27
Thompson, Kendal	WR	Waived	September 3
Thompson, Kendal	WR	Signed to Practice Squad	September 4
Thorpe, T.J.	WR	Signed as College Free Agent	July 27
Thorpe, T.J.	WR	Waived	September 3
Turner, Jarvis	WR	Signed as College Free Agent	June 2
Turner, Jarvis	WR	Waived	August 27
		TIGHT ENDS	
Carrier, Derek	TE	Placed on Active/Physically Unable to Perform List	July 28
Carrier, Derek	TE	Placed on Reserve/Physically Unable to Perform List	August 30
Carrier, Derek	TE	Started Reserve/PUP 21-Day Practice Window	November 7
Carrier, Derek	TE	Activated from Reserve/PUP List	November 12
Cooper, Michael	TE	Signed as College Free Agent	May 6
Cooper, Michael	TE	Waived	June 8
Davis, Vernon	TE	Signed as Unresricted Free Agent	March 31
Jensen, Marcel	TE	Waived	September 3
Paul, Niles	TE	Placed on Reserve/Injured List	November 8
Paulsen, Logan	TE	Re-signed	March 11
Paulsen, Logan	TE	Released	September 3
Reed, Jordan	TE	Signed Contract Extension	May 5
Saxton, Wes	TE	Signed to Practice Squad	September 5
		OFFENSIVE LINE	
Bond, Al	T	Signed as Free Agent	May 16
Bond, Al	T	Waived	August 27
Booth, Cody	OL	Signed as Free Agent	April 18
Booth, Cody	T	Waived	August 27
Bowen, Kevin	T	Signed as College Free Agent	May 6
Bowen, Kevin	T	Waived with Injured Designation	August 18
Clausell, Blaine	T	Signed to Active Roster from Baltimore's Practice Squad	November 7
Cofield, Takoby	T	Signed Reserve/Future Contract	January 11
Cofield, Takoby	T	Waived	September 3
Compton, Will	LB	Re-signed	April 18
de la Puente, Brian	C	Waived	January 5
Gore, Joe	T	Signed as College Free Agent	May 6
Gore, Joe	T	Waived	May 12
Jackson, Dominick	G	Signed as College Free Agent	May 6
Jackson, Dominick	G	Waived	May 16
Kasitati, Nila	G	Signed as College Free Agent	May 16
Kasitati, Nila	G	Waived	September 3
Kasitati, Nila	G	Signed to Practice Squad	September 4
Kasitati, Nila	G	Released from Practice Squad	September 13
Lauvao, Shawn	G	Placed on Active/Physically Unable to Perform List	July 28
Lauvao, Shawn	G	Activated from Active/Physically Unable to Perform List	August 1
LeRibeus, Josh	OL	Re-signed	March 16
LeRibeus, Josh	OL	Released	September 3
Lichtensteiger, Kory	C	Activated from Reserve/Injured (Designated for Return)	January 5

NAME	POS	TRANSACTION	DATE
Lichtensteiger, Kory	С	Placed on Reserve/Injured List	September 27
Painter, Vinston	OL	Claimed Off Waivers (Miami)	August 29
Painter, Vinston	OL	Waived	September 3
Painter, Vinston	OL	Signed to Practice Squad	September 4
Painter, Vinston	OL	Signed to Active Roster from Practice Squad	September 27
Patrick, Ronald	OL	Signed to Practice Squad	September 21
Reiter, Austin	C	Signed Reserve/Future Contract	January 11
Reiter, Austin	C	Waived	September 13
Reiter, Austin	C	Signed to Practice Squad	September 15
Reiter, Austin	C	Signed to Cleveland's Active Roster from Practice Squad	September 20
Stork, Bryan	C	Acquired via Trade from New England	August 24
Stork, Bryan	C	Failed Physical; Trade Rescinded	August 29
Sullivan, John	C	Signed as Free Agent	September 27
Williams, Isaiah	T	Signed as College Free Agent	August 3
Williams, Isaiah	T	Waived	September 3
Williams, Isaiah	T	Signed to Practice Squad	September 4
Williams, Trent	T	Suspended	November 1
		DEFENSIVE LINE	
Bilukidi, Christo	DL	Signed Reserve/Future Contract	January 4
Bilukidi, Christo	DL	Released	May 2
Crawford, Corey	DL	Signed Reserve/Future Contract	January 12
Crawford, Corey	DE	Waived	September 3
Francis, A.J.	DL	Signed to Practice Squad	October 12
Golston, Kedric	DE	Re-signed	March 9
Golston, Kedric	NT	Placed on Reserve/Injured List	September 19
Hatcher, Jason	DE	Released	March 7
Hill, Jordan	DL	Signed as Free Agent	November 8
Hill, Jordan	DL	Waived	November 19
Hood, Ziggy	DL	Signed Reserve/Future Contract	February 3
Ioannidis, Matt	DE	Draft Choice (Round 5, No. 152 Overall)	April 30
Ioannidis, Matt	DE	Signed Contract	May 9
Ioannidis, Matt	DE	Waived	September 3
Ioannidis, Matt	DE	Signed to Practice Squad	September 4
Ioannidis, Matt	DE	Signed to Active Roster from Practice Squad	September 19
Jenkins, Cullen	DL	Signed as Unresricted Free Agent	August 29
Jenkins, Cullen	DL	Released	September 3
Jenkins, Cullen	DL	Signed as Free Agent Signed Reserve/Future Contract	September 14
Johnson, Anthony Johnson, Anthony	DL DL	Waived	January 11 May 2
Johnson, Kamal	DL	Signed to Practice Squad	January 1
Johnson, Kamal			
Johnson, Kamal	DL DL	Signed Reserve/Future Contract Waived	January 12 May 2
Lanier II, Anthony	DE	Signed as College Free Agent	May 6
Mbu, Joey	DE	Signed to Practice Squad	October 11
Nix III, Louis	DL	Signed to Practice Squad Signed to Practice Squad	September 5
Nix III, Louis Nix III, Louis	DL	Released from Practice Squad	September 3 September 19
MIX III, LOUIS	DL	Released from Fractice Squad	September 19

NAME	POS	TRANSACTION	DATE
Paea, Stephen	DE	Released	August 30
Powe, Jerrell	DL	Signed Reserve/Future Contract	January 4
Powe, Jerrell	NT	Released	September 3
Reyes, Kendall	DE	Signed as Unresricted Free Agent	March 11
Reyes, Kendall	DE	Released	October 5
Richardson, Bobby	DL	Signed to Practice Squad	September 19
Richardson, Bobby	DL	Released from Practice Squad	October 19
		LINEBACKERS	
Bishop, Desmond	LB	Signed Reserve/Future Contract	January 4
Bishop, Desmond	LB	Released	May 2
Daniels, Steven	LB	Draft Choice (Round 7, No. 232 Overall)	April 30
Daniels, Steven	LB	Signed Contract	May 9
Daniels, Steven	LB	Waived with Injured Designation	August 8
Davis, Shiro	LB	Signed as College Free Agent	May 6
Davis, Shiro	LB	Waived	August 27
Ederaine, Ejiro	LB	Signed as College Free Agent	May 6
Ederaine, Ejiro	LB	Waived	August 27
Fanaika, Jason	LB	Signed to Practice Squad	September 19
Fanaika, Jason	LB	Released from Practice Squad	October 11
Fields, Carlos	LB	Waived	September 3
Fields, Carlos	LB	Signed to Practice Squad	October 19
Fields, Carlos	LB	Released from Practice Squad	November 15
Foster, Mason	LB	Re-signed	March 9
Hayward, Adam	LB	Released	July 21
Herrera, Amarlo	LB	Signed to Practice Squad	September 19
Herrera, Amarlo	LB	Released from Practice Squad	September 27
Galette, Junior	LB	Re-signed	March 16
Galette, Junior	LB	Placed on Reserve/Non-Football Injury List	July 28
Garvin, Terence	LB	Signed as Free Agent	March 18
Gayle, James	LB	Waived	June 1
Jeffcoat, Jackson	LB	Waived	April 14
Jefferson, Willie	LB	Signed Reserve/Future Contract	January 14
Jefferson, Willie	LB	Waived	August 27
Mathews, Derrick	LB	Released from Practice Squad	January 5
Mathews, Derrick	LB	Signed Reserve/Future Contract	January 12
Mathews, Derrick	LB	Waived	May 2
Northrup, Reggie	LB	Signed as College Free Agent	May 9
Northrup, Reggie	LB	Waived	May 16
Riley Jr., Perry	LB	Placed on Active/Physically Unable to Perform List	July 28
Riley Jr., Perry	LB	Activated from Active/Physically Unable to Perform List	July 29
Riley Jr., Perry	LB	Released	August 30
Trail, Lynden	LB	Signed Reserve/Future Contract	January 11
Trail, Lynden	LB	Waived	September 3
Trail, Lynden	LB	Signed to Practice Squad	September 4
Trail, Lynden	LB	Released from Practice Squad	September 19
Wakefield, Mike	LB	Signed as College Free Agent	May 16

NAME	POS	TRANSACTION	DATE
Wakefield, Mike	LB	Waived	September 3
		DEFENSIVE BACKS	_
Blackmon, Will	CB	Re-signed	March 15
Bruton Jr., David	CB	Signed as Unresricted Free Agent	March 15
Bruton Jr., David	S	Placed on Reserve/Injured List	October 5
Carrington, Lloyd	CB	Signed as College Free Agent	May 9
Carrington, Lloyd	CB	Waived	September 3
Carrington, Lloyd	CB	Signed to Practice Squad	September 28
Carrington, Lloyd	CB	Released from Practice Squad	October 3
Carter, Tevin	S	Signed as College Free Agent	May 6
Carter, Tevin	S	Waived	May 9
Cooper, Mariel	DB	Signed as College Free Agent	May 17
Cooper, Mariel	CB	Waived with Injury Settlement	September 3
Cravens, Su'a	S	Draft Choice (Round 2, No. 53 Overall)	April 29
Cravens, Su'a	S	Signed Contract	May 9
Culliver, Chris	CB	Released	May 2
Daniel, Robertson	CB	Signed to Practice Squad	October 3
Daniel, Robertson	CB	Released from Practice Squad	October 11
Evans, Josh	S	Signed as Free Agent	October 5
Evans, Josh	S	Released	October 28
Fuller, Kendall	DB	Draft Choice (Round 3, No. 84 Overall)	April 29
Fuller, Kendall	CB	Signed Contract	June 2
Goldson, Dashon	S	Released	March 7
Hall, DeAngelo	S	Placed on Reserve/Injured List	September 27
Harris, Jeremy	CB	Waived	August 27
Hightower, Lee	DB	Signed to Practice Squad	November 8
Ihenacho, Duke	S	Re-signed	March 9
Jarrett, Kyshoen	DB	Placed on Reserve/Injured List	January 5
Jarrett, Kyshoen	DB	Waived (Failed Physical)	July 25
Johnson, Jeron	S	Released	March 7
Louis-Jean, Al	CB	Signed to Practice Squad	January 5
Louis-Jean, Al	СВ	Signed Reserve/Future Contract	January 11
Louis-Jean, Al	СВ	Waived	May 2
Matias-Smith, Geno	S	Signed as College Free Agent	May 6
Matias-Smith, Geno	S	Waived	September 3
Norman, Josh	CB	Signed as Unresricted Free Agent	April 22
Phillips, Dashaun	CB	Waived	November 12
Phillips, Dashaun	CB	Signed to Practice Squad	November 15
Smith, Tye	CB	Signed to Practice Squad	September 27
Toler, Greg	СВ	Signed as Unresricted Free Agent	April 13
Whitner Sr., Donte	S	Signed as Free Agent	October 5
Williams, Cary	СВ	Signed as Free Agent SPECIALISTS	January 5
Lovato, Rick	LS	Signed as Free Agent	November 19
Way, Tress	P	Signed Contract Extension	March 12
-		COACHES	

NAME	POS	TRANSACTION	DATE
Carberry, Kevin	OL	Named as Assistant Offensive Line Coach	February 17
Manusky, Greg	OLB	Named as Outside Linebackers Coach	January 22
Waldron, Shane	QC	Named as Offensive Quality Control	February 17

2016 STATISTICS

WON 6, LOST 3, T	WON 6, LOST 3, TIED 1							* RUSHING	No.	Yds	Avq	Long	TD
09/12 L 16-38	Pitt	sbur	gh			79,	124	Jones	99	460	4.6	57	3
09/18 L 23-27	Dall	as				80,	612	Kelley	84	424	5.0	66	4
09/25 W 29-27	at N	ew Y	ork	Gian	ts			C. Thompson	51	242	4.7	20	1
10/02 W 31-20	Cleve							Cousins	20	47	2.4	19t	1
10/09 W 16-10	at B							Crowder	2	-2	-1.0	7	0
10/16 W 27-20	Phil		-					TEAM		1171	4.6	66	9
10/23 L 17-20	at D							OPPONENTS		1121	4.6	35	13
10/30 T 27-27 OT				1				* RECEIVING	No.	Yds 535	Avg	Long 28	
11/13 W 26-20 11/20 W 42-24	Minn							Reed Garcon	49	593	10.9	28 70t	3 2
11/20 W 42-24 11/24	at D		-			/ / /	137	Crowder	47	637	13.6	55t	6
12/04	at A							D. Jackson	34	467	13.7	44t	2
12/11	at P			hia				C. Thompson	31	231	7.5	38	1
12/19	Caro		<u>-</u>					Davis	26	382	14.7	44	2
12/24	at C		go					Jones	8	73	9.1	16	0
01/01	New '	York	Gia	nts				Harris	4	42	10.5	15	0
			WAS			OPP		Grant	4	31	7.8	17	0
TOTAL FIRST DOWN	S		230			226		Doctson	2	66	33.0	57	0
Rushing			62			64		Paul	2	27	13.5	16	0
Passing			147			137		Kelley	2	-1	5	1t	1
Penalty	/a++	C 1	21 /129		E7 /	25		Dunbar	1 1	31 8	31.0	31 8	0
3rd Down: Made 3rd Down Pct.	/ALL	ЮΙ.	47		57/	46.	Λ	Ross TEAM		3122	12.1	70t	17
4th Down: Made	/ A + +		3/9		5	/10	U	OPPONENTS		2771	11.3	54	13
4th Down Pct.	/1100		33		J	50.	Ω	* INTERCEPTIONS	No.	Yds	Avq	Long	TD
POSSESSION AVG.		31	0:52		2.9	:08	0	Breeland	1	26	26.0	26	0
TOTAL NET YARDS			4185			713		P. Smith	1	22	22.0	22	0
Avg. Per Game			418	.5		371.	3	Spaight	1	8	8.0	8	0
Total Plays			655			640		Compton	1	5	5.0	5	0
Avg. Per Play			6	. 4		5.	8	Cravens	1	2	2.0	2	0
NET YARDS RUSHIN	G		1171		1	121		Norman	1	1	1.0	1	0
Avg. Per Game			117	.1		112.	1	Dunbar	1	0	0.0	0	0
Total Rushes	_		256			244		TEAM	7	64	9.1	26	0
NET YARDS PASSIN	G		3014		2	592		OPPONENTS	7	105	15.0	64t	1
3 . D			201			0.50		+ DIMITIO	37 77 1			1	
Avg. Per Game	oo+	1 /	301			259.	2	* PUNTING			Net TB		
Sacked/Yards L	ost		/108		27/	179	2	Way	28 1223 43	3.7 37	.4 4	10 61	1 0
Sacked/Yards L Gross Yards			/108 3122		27/ 2	179 771	2	Way TEAM	28 1223 43 28 1223 43	3.7 37 3.7 37	'.4 4 '.4 4	10 61	1 0
Sacked/Yards L Gross Yards Att./Completio	ns		/108		27/	179 771		Way	28 1223 43 28 1223 43 39 1862 47	3.7 37 3.7 37 7.7 39	7.4 4 7.4 4 9.5 3	10 63 10 63 11 68	1 0 1 0 8 0
Sacked/Yards L Gross Yards	ns •		/108 3122 /259	.3	27/ 2	179 771 246		Way TEAM OPPONENTS	28 1223 43 28 1223 43 39 1862 47	3.7 37 3.7 37 7.7 39 C Yds	7.4 4 7.4 4 9.5 3 8 Avg	10 61 10 61 11 68 Long	1 0 1 0 8 0 TD
Sacked/Yards L Gross Yards Att./Completio Completion Pct	ns •	385	/108 3122 /259 67	.3	27/ 2 369/	179 771 246 66.	7	Way TEAM OPPONENTS * PUNT RETURNS	28 1223 43 28 1223 43 39 1862 47 Ret F 0	3.7 37 3.7 37 7.7 39 2 Yds	7.4 4 7.4 4 9.5 3 8 Avg	10 63 10 63 11 68 Long 8 5t	1 0 1 0 8 0 TD
Sacked/Yards L Gross Yards Att./Completio Completion Pct Had Intercepte	ns •	385	/108 3122 /259 67 7	.3	27/ 2 369/ 39	179 771 246 66.	7	Way TEAM OPPONENTS * PUNT RETURNS Crowder	28 1223 43 28 1223 43 39 1862 47 Ret FO	3.7 37 3.7 37 7.7 39 C Yds	7.4 4 7.4 4 9.5 3 8 Avg 1 16.3	10 61 10 61 11 68 Long 8 85t	1 0 1 0 8 0 TD
Sacked/Yards L Gross Yards Att./Completio Completion Pct Had Intercepte PUNTS/AVERAGE NET PUNTING AVG. PENALTIES/YARDS	ns • d	385 21 21 76	/108 3122 /259 67 7 8/43 8/37 /573	.3	27/ 2 369/ 39 39 71/	179 771 246 66. 7 /47. /39.!	7	Way TEAM OPPONENTS * PUNT RETURNS Crowder Blackmon Dunbar TEAM	28 1223 43 28 1223 43 39 1862 47 Ret FC 15 10 1 1 1 0 17 11	3.7 37 3.7 37 7.7 39 Yds 1.6 Yds 1.6 (0	7.4 4 7.4 4 9.5 3 8 Avg 1 16.3 5 16.0 0 0.0	10 61 10 61 11 68 Long 3 85t 0 16 0 0	1 0 1 0 8 0 TD t 1 0
Sacked/Yards L Gross Yards Att./Completio Completion Pct Had Intercepte PUNTS/AVERAGE NET PUNTING AVG. PENALTIES/YARDS FUMBLES/BALL LOS	ns • d	385 21 21 76	/108 3122 /259 67 7 8/43 8/37 /573	.3	27/ 2 369/ 39 39 71/	179 771 246 66. 7 /47. /39. 737	7	Way TEAM OPPONENTS * PUNT RETURNS Crowder Blackmon Dunbar TEAM OPPONENTS	28 1223 43 28 1223 43 39 1862 47 Ret FC 15 10 1 1 1 0 17 11 13 4	3.7 37 3.7 37 7.7 39 2 Yds 0 244 16 0 0	7.4 4 7.4 4 9.5 3 8 Avg 1 16.3 5 16.0 0 0.0	10 61 10 61 11 68 Long 3 85t 0 16 0 0	1 0 1 0 8 0 TD t 1 0 0 t 1
Sacked/Yards L Gross Yards Att./Completio Completion Pct Had Intercepte PUNTS/AVERAGE NET PUNTING AVG. PENALTIES/YARDS FUMBLES/BALL LOS TOUCHDOWNS	ns • d	385 21 21 76	/108 3122 /259 67 7 8/43 8/37 /573 12/5 27	.3	27/ 2 369/ 39 39 71/	179 771 246 66. 7 /47. /39. 737 7/7	7	Way TEAM OPPONENTS * PUNT RETURNS Crowder Blackmon Dunbar TEAM OPPONENTS * KICKOFF RETURNS	28 1223 43 28 1223 43 39 1862 47 Ret FC 15 10 1 1 0 17 11 13 4 No.	3.7 37 3.7 37 3.7 39 7.7 39 7.7 39 7.7 39 7.7 39 16 16 16 16 16 17 17 18 18 18 18 18 18 18 18 18 18 18 18 18	7.4 4 7.4 4 9.5 3 8 Avg 1 16.3 5 16.0 0 0.0 15.3 7.4 Avg 1	10 63 10 63 11 68 Long 8 85t 0 16 0 0 8 85t 1 18	1 0 1 0 8 0 TD t 1 0 0 0 t 1 0
Sacked/Yards L Gross Yards Att./Completio Completion Pct Had Intercepte PUNTS/AVERAGE NET PUNTING AVG. PENALTIES/YARDS FUMBLES/BALL LOS TOUCHDOWNS Rushing	ns • d	385 21 21 76	/108 3122 /259 67 7 8/43 8/37 /573 12/5 27	.3	27/ 2 369/ 39 39 71/	179 771 246 66. 7 /47. /39. 737 7/7 28 13	7	Way TEAM OPPONENTS * PUNT RETURNS Crowder Blackmon Dunbar TEAM OPPONENTS * KICKOFF RETURNS C. Thompson	28 1223 43 28 1223 43 39 1862 47 Ret FC 15 10 1 1 1 0 17 11 13 4 No.	3.7 37 3.7 39 7.7 39 Yds 160 260 Yds 233	7.4 4 7.4 4 9.5 3 8 Avg 16.3 16.0 0 0.0 15.3 7.4 Avg 1	10 62 10 62 11 68 Long 8 85t 0 16 0 0 8 85t 1 18 Long 28	1 0 1 0 8 0 TD t 1 0 0 t 1 0
Sacked/Yards L Gross Yards Att./Completio Completion Pct Had Intercepte PUNTS/AVERAGE NET PUNTING AVG. PENALTIES/YARDS FUMBLES/BALL LOS TOUCHDOWNS Rushing Passing	ns • d	385 21 21 76	/108 3122 /259 67 7 8/43 8/37 /573 12/5 27 9	.3	27/ 2 369/ 39 39 71/	179 771 246 66. 7 /47. /39. 737 7/7 28 13	7	Way TEAM OPPONENTS * PUNT RETURNS Crowder Blackmon Dunbar TEAM OPPONENTS * KICKOFF RETURNS C. Thompson Blackmon	28 1223 43 28 1223 43 39 1862 47 Ret FC 15 10 1 1 1 0 17 11 13 4 No.	3.7 37 3.7 39 7.7 39 2 Yds 16 10 10 10 10 10 10 10 10 10 10 10 10 10	7.4 4 7.4 4 9.5 3 8 Avg 1 16.3 5 16.0 0 0.0 1 15.3 6 7.4 Avg 1 21.2 30.7	10 62 10 63 11 68 Long 3 85t 0 16 0 0 8 85t 1 18 Long 28 45	1 0 1 0 8 0 TD t 1 0 0 t 1 0 TD
Sacked/Yards L Gross Yards Att./Completio Completion Pct Had Intercepte PUNTS/AVERAGE NET PUNTING AVG. PENALTIES/YARDS FUMBLES/BALL LOS TOUCHDOWNS Rushing Passing Returns	ns d	385, 28 28 76,	/108 3122 /259 67 7 8/43 8/37 /573 12/5 27 9 17	.3	27/ 2 369/ 39 39 71/ 1	179 771 246 66. 7 /47. /39. 737 7/7 28 13 13	7 7 5	Way TEAM OPPONENTS * PUNT RETURNS Crowder Blackmon Dunbar TEAM OPPONENTS * KICKOFF RETURNS C. Thompson Blackmon Harris	28 1223 43 28 1223 43 39 1862 47 Ret FC 15 10 1 1 1 0 17 11 13 4 No. 11 3 1	3.7 37 3.7 39 2.7 39	7.4 4 7.4 4 9.5 3 8 Avg 1 16.3 5 16.0 9 0.0 9 15.3 5 7.4 Avg 1 21.2 30.7 17.0	10 63 10 63 11 68 Long 8 854 0 16 0 0 8 854 1 18 Long 28 45 17	1 0 1 0 8 0 TD t 1 0 0 TD 0
Sacked/Yards L Gross Yards Att./Completio Completion Pct Had Intercepte PUNTS/AVERAGE NET PUNTING AVG. PENALTIES/YARDS FUMBLES/BALL LOS TOUCHDOWNS Rushing Passing Returns * SCORE BY PERIO	ns d	385, 21, 76,	/108 3122 /259 67 7 8/43 8/37 /573 12/5 27 9 17 1	.3 .7 .4	27/ 2 369/ 39 39 71/ 1	179 771 246 66. 7 /47. /39. 737 7/7 28 13 13 2	7 7 5	Way TEAM OPPONENTS * PUNT RETURNS Crowder Blackmon Dunbar TEAM OPPONENTS * KICKOFF RETURNS C. Thompson Blackmon Harris Paul	28 1223 43 28 1223 43 39 1862 47 Ret FC 15 10 1 1 1 0 17 11 13 4 No. 11 3 1	3.7 37 3.7 37 3.7 39 2.7 39	7.4 4 7.4 4 9.5 3 8 Avg 16.3 5 16.0 9 0.0 9 15.3 5 7.4 Avg 1 21.2 30.7 17.0 14.0	10 62 10 63 11 68 Long 8 851 0 0 16 0 0 8 851 1 18 Long 28 45 17 14	1 0 1 0 1 0 8 0 TD t 1 0 0 TD 0 0
Sacked/Yards L Gross Yards Att./Completio Completion Pct Had Intercepte PUNTS/AVERAGE NET PUNTING AVG. PENALTIES/YARDS FUMBLES/BALL LOS TOUCHDOWNS Rushing Passing Returns * SCORE BY PERIO TEAM	ns d	385, 26, 76,	/108 3122 /259 67 7 8/43 8/37 /573 12/5 27 9 17 1 Q2 56	.3 .7 .4	27/ 2369/ 39 39 71/ 1	179 771 246 66 7 /47 /39 737 7/7 28 13 13 2 OT:	7 7 5 254	Way TEAM OPPONENTS * PUNT RETURNS Crowder Blackmon Dunbar TEAM OPPONENTS * KICKOFF RETURNS C. Thompson Blackmon Harris Paul Ross	28 1223 43 28 1223 43 39 1862 47 Ret FC 15 10 1 1 1 0 17 11 13 4 No. 11 1 1 1 1 1 1 1 1 1 1 1 1 1 1 1 1 1	3.7 37 3.7 37 7.7 39 7.7 39 7.7 39 7.7 39 9.0 (0) 1.0	7.4 4 7.4 4 9.5 3 8 Avg 1 16.3 6 16.0 0 0.0 1 15.3 6 7.4 Avg I 221.2 30.7 17.0 14.0 22.0	10 62 10 63 11 68 Long 8 851 0 0 8 851 1 18 Long 28 45 17 14 22	1 0 1 0 8 0 TD t 1 0 0 t 1 0 TD 0 0
Sacked/Yards L Gross Yards Att./Completio Completion Pct Had Intercepte PUNTS/AVERAGE NET PUNTING AVG. PENALTIES/YARDS FUMBLES/BALL LOS TOUCHDOWNS Rushing Passing Returns * SCORE BY PERIO TEAM OPPONENTS	ns d	385, 21, 76, 76,	/108 3122 /259 67 7 8/43 8/37 /573 12/5 27 9 17 1 Q2 56 91	.3 .7 .4	27/ 2369/ 39 39 71/ 1	179 771 246 66 7 /47 /39 737 7/7 28 13 13 2 OT: 0: 0: 0:	7 7 5 PTS 254 233	Way TEAM OPPONENTS * PUNT RETURNS Crowder Blackmon Dunbar TEAM OPPONENTS * KICKOFF RETURNS C. Thompson Blackmon Harris Paul Ross TEAM	28 1223 43 28 1223 43 39 1862 47 Ret FG 15 10 1 1 1 0 17 11 13 4 No. 11 1 1 1 1 1 1 1 1 1 1 1 1 1 1 1 1 1	3.7 37 3.7 37 7.7 39 7.7 39	7.4 4 7.4 4 9.5 3 8 Avg 1 16.3 6 16.0 0 0.0 1 15.3 6 7.4 Avg I 221.2 30.7 17.0 14.0 22.0 22.2	10 62 10 63 11 68 Long 8 851 0 0 8 851 1 18 Long 28 45 17 14 22 45	1 0 1 0 8 0 TD
Sacked/Yards L Gross Yards Att./Completio Completion Pct Had Intercepte PUNTS/AVERAGE NET PUNTING AVG. PENALTIES/YARDS FUMBLES/BALL LOS TOUCHDOWNS Rushing Passing Returns * SCORE BY PERIO TEAM OPPONENTS * SCORING T	ns d T DS	21 76 76 Q1 60 38 Pa-R	/108 3122 /259 67 7 8/43 8/37 /573 12/5 27 9 17 1	.3 .7 .4	27/ 2369/ 39 39 71/ 1 Q4 80 61 F	179 771 246 66.' 7 /47.' /39.' 737 7/7 28 13 13 2 OT 0 0 G S	7 7 5 PTS 254 233 PTS	Way TEAM OPPONENTS * PUNT RETURNS Crowder Blackmon Dunbar TEAM OPPONENTS * KICKOFF RETURNS C. Thompson Blackmon Harris Paul Ross TEAM OPPONENTS	28 1223 43 28 1223 43 39 1862 47 Ret FG 15 10 1 1 1 0 17 11 13 4 No. 11 1 1 1 1 1 1 1 1 1 1 1 1 1 1 1 1 1	3.7 37 3.7 37 3.7 39 2.7 39 2.7 39 2.7 39 2.7 16 2.7 26 2.7 26 2.7 26 2.7 39 2.7 39	7.4 4 7.4 4 9.5 3 8 Avg 1 16.3 6 16.0 0 0.0 1 15.3 7.4 Avg I 21.2 30.7 17.0 14.0 22.0 22.2 24.9	10 63 10 63 11 68 Long 3 85t 0 0 0 8 8 85t 1 18 Long 28 45 17 14 22 45 86t	1 0 1 0 8 0 TD t 1 0 0 t 1 0 0 0 0 0 0 0
Sacked/Yards L Gross Yards Att./Completio Completion Pct Had Intercepte PUNTS/AVERAGE NET PUNTING AVG. PENALTIES/YARDS FUMBLES/BALL LOS TOUCHDOWNS Rushing Passing Returns * SCORE BY PERIO TEAM OPPONENTS * SCORING T Hopkins	ns d	385, 21, 26, 76, 91, 60, 38, 9a-R, 0	/108 3122 /259 67 7 8/43 8/37 /573 12/5 27 9 17 1	.3 .7 .4	27/ 2369/ 39 39 71/ 1	179 771 246 66.' 7 /47.' /39.' 737 7/7 28 13 13 2 OT 0 0 G S	7 7 5 254 233 PTS 92	Way TEAM OPPONENTS * PUNT RETURNS Crowder Blackmon Dunbar TEAM OPPONENTS * KICKOFF RETURNS C. Thompson Blackmon Harris Paul Ross TEAM OPPONENTS * FIELD GOALS	28 1223 43 28 1223 43 39 1862 47 Ret FG 15 10 1 1 1 0 17 11 13 4 No. 11 1 1 1 1 1 1 1 1 1 1 1 1 1 1 1 1 1	3.7 37 3.7 37 3.7 39 C Yds 0 244 160 0 0 260 233 92 17 14 22 378 373 	7.4 4 7.4 4 7.5 3 8 Avg 16.3 0 0.0 0 15.3 7.4 Avg 1 221.2 30.7 17.0 22.0 22.2 24.9 0-39 40	10 63 10 63 11 68 Long 8 851 0 16 0 0 8 851 1 18 1 18 17 14 22 45 86t	1 0 1 0 8 0 TD t 1 0 0 t 1 0 0 0 0 0 0 0
Sacked/Yards L Gross Yards Att./Completio Completion Pct Had Intercepte PUNTS/AVERAGE NET PUNTING AVG. PENALTIES/YARDS FUMBLES/BALL LOS TOUCHDOWNS Rushing Passing Returns * SCORE BY PERIO TEAM OPPONENTS * SCORING T Hopkins Crowder	ns . d . d	385, 26, 76, 76, 91, 60, 38, 9a-R, 0, 6,	/108 3122 /259 67 7 8/43 8/37 /573 12/5 27 9 17 1 Q2 56 91 t K- 0 23	.3 .7 .4	27/ 2369/ 39 39 71/ 1 Q4 80 61 F	179 771 246 66 7 /47 /39 7 7/7 28 13 13 2 OT: 0: 0: GS: 7 0	77 77 55 254 233 PTS 92 42	Way TEAM OPPONENTS * PUNT RETURNS Crowder Blackmon Dunbar TEAM OPPONENTS * KICKOFF RETURNS C. Thompson Blackmon Harris Paul Ross TEAM OPPONENTS	28 1223 43 28 1223 43 39 1862 47 Ret FC 15 10 1 1 1 0 17 11 3 1 1 1 1 7 15 1-19 20- 0 0 0 66	3.7 37 3.7 37 3.7 39 C Yds 0 244 160 0 0 246 1 96 Yds 233 92 17 14 22 378 373 	7.4 4 7.4 4 7.5 3 8 Avg 16.3 6 7.4 Avg 1 21.2 30.7 17.0 14.0 22.0 22.2 24.9 7.4	10 63 10 63 11 68 Long 8 851 0 16 0 0 8 851 1 18 1 18 17 14 22 45 86t	1 0 1 0 8 0 TD t 1 0 0 0 t 1 0 0 0 0 0 0 0 0 0 0 1 1 0 0 0 0 0 0 0
Sacked/Yards L Gross Yards Att./Completio Completion Pct Had Intercepte PUNTS/AVERAGE NET PUNTING AVG. PENALTIES/YARDS FUMBLES/BALL LOS TOUCHDOWNS Rushing Passing Returns * SCORE BY PERIO TEAM OPPONENTS * SCORING T Hopkins Crowder Kelley	ns . d T DS D-Ru- 0 0 0 7 0	385, 21, 76, 76, 80, 38, Pa-R, 0, 6, 1,	/1083122 /25967 7788/4338/37 /573312/5 27917 1002 56691 t K-0 23	.3 .7 .4	27/ 2369/ 39 39 71/ 1 Q4 80 61 F	179 771 246 66 7 /47 /39 737 7/7 28 13 13 2 OT 0 0 G S 7 0 0	77 77 55 PTS 254 233 PTS 92 42 30	Way TEAM OPPONENTS * PUNT RETURNS Crowder Blackmon Dunbar TEAM OPPONENTS * KICKOFF RETURNS C. Thompson Blackmon Harris Paul Ross TEAM OPPONENTS * FIELD GOALS Hopkins	28 1223 43 28 1223 43 39 1862 47 Ret FC 15 10 1 1 1 0 17 11 3 1 1 1 1 1 1 1 1 1 1 1 1 1 1 1 1 1	3.7 37 3.7 37 5.7 39 6.7 39 6.7 39 6.7 39 6.7 39 7.7 39	7.4 4 7.4 4 7.5 3 8 Avg 16.3 5 16.0 0 0.0 0 15.3 6 7.4 Avg 1 21.2 30.7 17.0 14.0 22.0 22.2 24.9 7.11 5 7.11 5	10 62 10 63 11 68 Long 3 85t 0 0 0 3 85t 1 18 Long 28 45 17 14 22 45 86t O 0 0	1 0 1 0 1 0 8 0 TD t 1 0 0 0 t 1 0 0 0 0 0 0 0 1 50+
Sacked/Yards L Gross Yards Att./Completio Completion Pct Had Intercepte PUNTS/AVERAGE NET PUNTING AVG. PENALTIES/YARDS FUMBLES/BALL LOS TOUCHDOWNS Rushing Passing Returns * SCORE BY PERIO TEAM OPPONENTS * SCORING T Hopkins Crowder Kelley Jones	ns . dd dd	21 22 22 76 38 Q1 60 38 Pa-R 0	/1083122 /25967 8/4388/37 /57312/5 2791 1002 5691 t K-0 0 23	.3 .7 .4	27/ 2369/ 39 39 71/ 1 Q4 80 61 F	179 771 246 66. 7 /47. /39. 737 77/7 28 13 22 OT: 0: 0: GS: 7 0 0 0	7 7 5 5 PTS 254 233 PTS 92 42 30 18	Way TEAM OPPONENTS * PUNT RETURNS Crowder Blackmon Dunbar TEAM OPPONENTS * KICKOFF RETURNS C. Thompson Blackmon Harris Paul Ross TEAM OPPONENTS * FIELD GOALS Hopkins TEAM	28 1223 43 28 1223 43 39 1862 47 Ret FC 15 10 1 1 1 0 17 11 3 4 No. 11 1 1 1 1 1 1 1 1 1 1 1 1 1 1 1 1 1	3.7 37 3.7 37 2.7 39 2.7 39 2.7 39 2.7 39 2.7 39 2.8 26 2.9 6 2.9 6 2.3 3 2.2 17 1.4 22 1.7 14 2.2 37 3.7 37 3.7 37 3.7 37 3.7 37 4.7 39 4.7 39 4.7 39 5.7 39 5	7.4 4 7.4 4 7.4 4 7.5 3 8 Avg 1 16.3 5 16.0 0 0 0.0 0 15.3 5 7.4 Avg 1 21.2 30.7 17.0 14.0 22.0 22.2 24.9 7-11 5 6/6 3	10 62 10 63 11 68 Long 8 851 0 16 0 8 851 18 Long 28 45 17 14 22 45 86t 0-49 6/6 6 6/6 6 6/6 7 8/8 4 8/8 4 8/8 6 8	1 0 1 0 1 0 8 0 TD t 1 0 0 0 TD 0 0 0 0 1 1 50+ 2/4 2/4 1/2
Sacked/Yards L Gross Yards Att./Completio Completion Pct Had Intercepte PUNTS/AVERAGE NET PUNTING AVG. PENALTIES/YARDS FUMBLES/BALL LOS TOUCHDOWNS Rushing Passing Returns * SCORE BY PERIO TEAM OPPONENTS * SCORING T Hopkins Crowder Kelley Jones Reed Davis	ns . d T DS D-Ru- 0 0 0 7 0 4 3 3 3 0 2 0	21 22 76 38 0 1 6 1 1 0 1 3 1 2 1	/108 3122 /259 67 7 88/43 88/37 /573 12/5 27 9 17 1 Q2 56 91 t K- 0 23 1 0 0 0 0 0	.3 .7 .4	27/ 2369/ 39 39 71/ 1 Q4 80 61 F	179 771 246 66. 7 7 747. 39.1 7777 28 13 13 2 OT: 0: 0: 0: 0: 0: 0: 0: 0: 0: 0: 0: 0: 0:	7 7 5 PTS 2233 PTS 92 42 30 18 18 12	Way TEAM OPPONENTS * PUNT RETURNS Crowder Blackmon Dunbar TEAM OPPONENTS * KICKOFF RETURNS C. Thompson Blackmon Harris Paul Ross TEAM OPPONENTS * FIELD GOALS Hopkins TEAM OPPONENTS Hopkins: (31G,40G, 25G,37G) (49G) (56N,	28 1223 43 28 1223 43 39 1862 47 Ret FG 15 10 1 1 1 0 17 11 13 4 No. 11 17 15 1-19 20- 0/ 0 6/ 0/ 0 4/ 34G) (36G, 29 27G) (32G, 50	3.7 37 3.7 37 3.7 39 3.7 39 3.7 39 3.7 39 3.7 39 4.16	7.4 4 7.4 4 7.4 4 9.5 3 8 Avg 1 16.3 6 16.0 0 15.3 6 7.4 Avg 1 21.2 30.7 17.0 14.0 22.0 24.9 0-39 40 1/11 5 1/11 5	10 62 10 63 11 68 Long 3 851 0 16 0 0 0 3 851 1 18 45 17 14 22 45 17 14 22 45 66 6 2 66 6 2 67 6 2 67 6 2 68 6 4 68 6 6 68 68 6 68 6 6	1 0 1 0 8 0 TD t 1 0 0 0 t 1 0 0 0 TD 0 0 0 0 1 50+ 1/2/4 2/4 1/2 45G,
Sacked/Yards L Gross Yards Att./Completio Completion Pct Had Intercepte PUNTS/AVERAGE NET PUNTING AVG. PENALTIES/YARDS FUMBLES/BALL LOS TOUCHDOWNS Rushing Passing Returns * SCORE BY PERIO TEAM OPPONENTS * SCORING T Hopkins Crowder Kelley Jones Reed Davis Garcon	DS D-Ru- 0 0 0 7 0 0 3 3 3 3 0 2 0 2 0	21 22 76 38 Q1 60 38 Pa-R 0 (/108 3122 /259 67 7 8/43 8/37 /573 12/5 27 9 17 1 Q2 56 91 t K- 0 23 1 0 0 0 0 0	.3 .7 .4	27/ 2369/ 39 39 71/ 1 Q4 80 61 F	179 771 246 66. 7 /47. /39. 7 77 7 28 13 13 2 OT: 0: 0: 0: 0: 0 0 0 0 0	7 7 5 254 233 PTS 92 42 30 18 18 12	Way TEAM OPPONENTS * PUNT RETURNS Crowder Blackmon Dunbar TEAM OPPONENTS * KICKOFF RETURNS C. Thompson Blackmon Harris Paul Ross TEAM OPPONENTS * FIELD GOALS Hopkins TEAM OPPONENTS Hopkins: (31G,40G, 25G,37G) (49G) (56N, 55N,40G,34N) (30G,3	28 1223 43 28 1223 43 39 1862 47 Ret FG 15 10 1 1 1 3 No. 11 17 15 1-19 20- 0/ 0 6/ 0/ 0 4/ 34G) (36G,29 27G, 50G, 28G)	3.7 37 3.7 37 3.7 38 3.7 38 3.7 38 3.7 38 3.7 38 4.16 6.16	7.4 4 7.4 4 7.4 4 7.5 3 8 Avg 1 16.3 16.0 10.0 17.0 17.0 14.0 14.0 14.0 14.0 16.0 17.0 17.0 17.0 17.0 17.0 18.0 19.0	10 62 10 63 11 68 Long 8 85t 0 0 8 85t 1 18 Long 28 45 17 14 22 45 86t D-49 9 6/ 6 2 3/ 4 3 33G,4	1 0 1 0 1 0 8 0 TD t 1 0 0 0 0 0 0 0 0 0 0 1 1 50+ 2/4 2/4 1/2 4/5 6,
Sacked/Yards L Gross Yards Att./Completio Completion Pct Had Intercepte PUNTS/AVERAGE NET PUNTING AVG. PENALTIES/YARDS FUMBLES/BALL LOS TOUCHDOWNS Rushing Passing Returns * SCORE BY PERIO TEAM OPPONENTS * SCORING T Hopkins Crowder Kelley Jones Reed Davis Garcon D. Jackson	ns . d T DS D-Ru- 0 0 0 7 0 5 4 3 3 3 3 3 3 3 3 3 2 0 2 0 2 0 2 0 2 0 2	21 22 76 38 Q1 60 38 Pa-R 0 (6) 1 (1) 0 (2) 2 (2) 2 (2)	/108 3122 /259 67 78 8/43 8/37 /573 12/5 27 9 17 02 56 91 t K- 0 23 1 0 0 0 0 0 0	.3 .7 .4	27/ 2369/ 39 39 71/ 1 Q4 80 61 F	179 771 246 66. 7 7 737 777 28 13 13 2 OT: 0: 0: 0: 0: 0: 0: 0: 0: 0: 0: 0: 0: 0:	7 7 5 5 254 233 PTS 92 42 30 18 18 12 12	Way TEAM OPPONENTS * PUNT RETURNS Crowder Blackmon Dunbar TEAM OPPONENTS * KICKOFF RETURNS C. Thompson Blackmon Harris Paul Ross TEAM OPPONENTS * FIELD GOALS HOPKINS TEAM OPPONENTS (31G,40G, 25G,37G) (49G) (56N, 55N,40G,34N) (30G,3 OPP: (46G) (22G,31G	28 1223 43 28 1223 43 39 1862 47 Ret FC 15 10 1 1 1 3 No. 11 17 15 1-19 20- 0/ 0 6/ 0/ 0 6/ 0/ 0 6/ 0/ 0 6/ 34G) (36G, 29 27G) (32G, 50G, 28G)) (29G, 30G) (3.7 37 3.7 37 3.7 39 2.7 39 2.7 39 2.7 39 2.7 39 2.8 30 2.8 30 2.8 37 2.9 30 6.1 10 6.1 10	7.4 4 7.4 4 7.4 4 7.5 3 8 Avg 1 16.3 16.0 10.0 17.0 17.0 14.0 14.0 14.0 14.0 16.0 17.0 17.0 17.0 17.0 17.0 18.0 19.0	10 62 10 63 11 68 Long 8 85t 0 0 8 85t 1 18 Long 28 45 17 14 22 45 86t D-49 9 6/ 6 2 3/ 4 3 33G,4	1 0 1 0 1 0 8 0 TD t 1 0 0 0 0 0 0 0 0 0 0 1 1 50+ 2/4 2/4 1/2 4/5 6,
Sacked/Yards L Gross Yards Att./Completio Completion Pct Had Intercepte PUNTS/AVERAGE NET PUNTING AVG. PENALTIES/YARDS FUMBLES/BALL LOS TOUCHDOWNS Rushing Passing Returns * SCORE BY PERIO TEAM OPPONENTS * SCORING T Hopkins Crowder Kelley Jones Reed Davis Garcon D. Jackson C. Thompson	DS D-Ru- 0 0 0 7 0 5 4 3 3 3 3 2 0 2 0 2 0 2 1	21 22 76 38 Q1 60 38 Pa-R 0 1 6 1 1 0 2 1 2 1	/108 3122 /259 67 78 8/43 8/37 /573 12/5 27 9 17 1 02 b k K -0 0 23 1 0 0 0 0 0 0 0	.3 .7 .4	27/ 2369/ 39 39 71/ 1 Q4 80 61 F	179 771 246 66. 7 7 747. 28 13 13 2 OT: 0 0 0 0 0 0 0 0 0 0 0	7 7 5 5 254 233 PTS 92 42 30 18 18 12 12	Way TEAM OPPONENTS * PUNT RETURNS Crowder Blackmon Dunbar TEAM OPPONENTS * KICKOFF RETURNS C. Thompson Blackmon Harris Paul Ross TEAM OPPONENTS * FIELD GOALS Hopkins TEAM OPPONENTS Hopkins: (31G,40G, 25G,37G) (49G) (56N, 55N,40G,34N) (30G,3	28 1223 43 28 1223 43 39 1862 47 Ret FC 15 10 1 1 1 3 No. 11 17 15 1-19 20- 0/ 0 6/ 0/ 0 6/ 0/ 0 6/ 0/ 0 6/ 34G) (36G, 29 27G) (32G, 50G, 28G)) (29G, 30G) (3.7 37 3.7 37 3.7 39 2.7 39 2.7 39 2.7 39 2.7 39 2.8 30 2.8 30 2.8 37 2.9 30 6.1 10 6.1 10	7.4 4 7.4 4 7.4 4 7.5 3 8 Avg 1 16.3 16.0 10.0 17.0 17.0 14.0 14.0 14.0 14.0 16.0 17.0 17.0 17.0 17.0 17.0 18.0 19.0	10 62 10 63 11 68 Long 8 85t 0 0 8 85t 1 18 Long 28 45 17 14 22 45 86t D-49 9 6/ 6 2 3/ 4 3 33G,4	1 0 1 0 1 0 8 0 TD t 1 0 0 0 0 0 0 0 0 0 0 1 1 50+ 2/4 2/4 1/2 4/5 6,
Sacked/Yards L Gross Yards Att./Completio Completion Pct Had Intercepte PUNTS/AVERAGE NET PUNTING AVG. PENALTIES/YARDS FUMBLES/BALL LOS TOUCHDOWNS Rushing Passing Returns * SCORE BY PERIO TEAM OPPONENTS * SCORING T Hopkins Crowder Kelley Jones Reed Davis Garcon D. Jackson C. Thompson Cousins	DS D-Ru- 0 0 0 7 0 5 4 3 3 0 0 2 0 2 0 2 1 1 1	21 22 76 38 21 60 38 Pa-R 0 (6 1 (1) 0 (1) 3 (2) 2 (1) 2 (1) 1 (1)	/108 3122 /259 67 7 8/43 8/43 8/37 /573 112/5 27 9 17 1 Q2 56 91 t K 0 23 1 00 00 00 00 00 00	.3 .7 .4	27/ 2369/ 399 399 71/ 1 24 80 61 F	179 771 246 66. 7 7 47 7 7 7 7 28 13 13 2 0 1 0 0 0 0 0 0 0 0 0 0 0 0 0 0 0	77 755 PTS 254 253 PTS 92 42 30 18 18 12 12 12 12	Way TEAM OPPONENTS * PUNT RETURNS Crowder Blackmon Dunbar TEAM OPPONENTS * KICKOFF RETURNS C. Thompson Blackmon Harris Paul Ross TEAM OPPONENTS * FIELD GOALS HOPKINS TEAM OPPONENTS HOPKINS: (31G,40G, 55N,40G,34N) (30G,3 OPP: (46G) (22G,31G 28G) (49N,43G,27G) (28 1223 43 28 1223 43 39 1862 47 Ret FC 15 10 1 1 1 0 17 11 13 4 No. 11 1 1 17 15 1-19 20- 0/ 0 6/ 0/ 0 6	3.7 37 3.7 37 3.7 39 3.7 39 3.8 39	7.4 4 7.4 4 7.4 4 7.5 3 8 Avg 1 16.3 16.3 17.4 Avg 1 21.2 30.7 17.0 14.0 22.0 22.2 24.9 7.4 7.4 7.4 8.5 9.5 9.5 9.5 9.5 9.5 9.5 9.5 9	10 62 10 63 11 68 Long 3 85t 1 18 28 45 17 14 22 45 86t 27 28 45 17 14 22 45 86t 27 28 45 17 18 28 45 17 18 28 45 17 18 28 45 18 45 18 45 18 45 18 45 18 45 18 45 18 45 18 45 18 45 18 45 18 45 45 45 45 45 45 45 45 45 45	1 0 1 0 1 0 8 0 TD t 1 0 0 0 0 0 0 0 0 0 0 1 1 50+ 2/4 2/4 1/2 4/5 6,
Sacked/Yards L Gross Yards Att./Completio Completion Pct Had Intercepte PUNTS/AVERAGE NET PUNTING AVG. PENALTIES/YARDS FUMBLES/BALL LOS TOUCHDOWNS Rushing Passing Returns * SCORE BY PERIO TEAM OPPONENTS * SCORING T Hopkins Crowder Kelley Jones Reed Davis Garcon D. Jackson C. Thompson Cousins TEAM 2	DS D-Ru- 0 0 7 0 5 4 3 3 0 2 0 2 0 2 1 1 1 7 9 1	21 22 76 38 20 76 38 Pa-R 0 0 1 3 1 2 1 2 1 1 1 0 1 1 1 1 1 1 1 1 1 1 1 1	/108 3122 /259 67 7 8/43 8/43 12/5 27 9 17 1	.3 .7 .4 .4 .4 .8 .8 .8 .8 .8 .9 .7 .7 .2 .5	27/ 2369/ 39 39 71/ 1 24 80 61 F 23/2	179 771 246 66. 7 47. 47. 28 13 13 2 0T: 0: 0: 0: 0: 0: 0: 0: 0: 0: 0: 0: 0: 0:	77 755 254 2733 2773 92 42 30 18 18 12 12 12 12 12 12 12	Way TEAM OPPONENTS * PUNT RETURNS Crowder Blackmon Dunbar TEAM OPPONENTS * KICKOFF RETURNS C. Thompson Blackmon Harris Paul Ross TEAM OPPONENTS * FIELD GOALS Hopkins TEAM OPPONENTS Hopkins: (31G,40G, 25G,37G) (49G) (56N, 55N,40G,34N) (30G,3 OPP: (46G) (22G,31G 28G) (49N,43G,27G) (28 1223 43 28 1223 43 39 1862 47 Ret FC 15 10 1 1 1 0 17 11 13 4 No. 11 1 1 1 7 15 1-19 20- 0/ 0 6/ 0/ 0	3.7 37 3.7 37 2.7 39 2.7 39 2.7 39 2.7 39 2.7 39 2.8 30 2.8 30 2.8 37 2.9 30 2.6 10 2.6 10 2.6 10 2.7 6 10 2.7 6 10 2.7 6 10 2.8 37 3.7 37 3.7 39 3.7 39 3.8 39	7.4 4 7.4 4 7.4 4 7.5 3 8 Avg 1 16.3 6 7.4 Avg 1 21.2 30.7 17.0 14.0 22.0 22.2 24.9 7.11 5 7.6 3 7.7 4 8 3 7.7 4 1.7 0 1.7 0 1.	10 62 10 63 11 68 Long 3 85t 1 18 28 45 17 14 22 45 86t 3/ 6 2 5/ 6 2 3/ 4 3 33G,4 (20G,	1 0 1 0 1 0 8 0 TD t 1 0 0 0 0 0 0 0 0 0 0 1 1 50+ 2/4 2/4 1/2 4/5 6,
Sacked/Yards L Gross Yards Att./Completio Completion Pct Had Intercepte PUNTS/AVERAGE NET PUNTING AVG. PENALITIES/YARDS FUMBLES/BALL LOS TOUCHDOWNS Rushing Passing Returns * SCORE BY PERIO TEAM OPPONENTS * SCORING T Hopkins Crowder Kelley Jones Reed Davis Garcon D. Jackson C. Thompson Cousins TEAM 2 OPPONENTS 2	DS D-Ru- 0 0 0 7 0 0 5 4 3 3 0 2 0 0 2 0 0 2 1 1 1 7 9 8 13	21 22 76 38 20 76 38 20 10 10 11 11 11 11 11 11 11 11 11 11 11	/108 /108 /108 /108 /108 /108 /108 /108	.3 .7 .4 .4 .4 .8 .8 .8 .8 .8 .9 .7 .7 .2 .5	27/ 2369/ 399 399 71/ 1 24 80 61 F	179 771 246 66. 7 47. 47. 28 13 13 2 0T: 0: 0: 0: 0: 0: 0: 0: 0: 0: 0: 0: 0: 0:	77 755 254 2733 2773 92 42 30 18 18 12 12 12 12 12 12 12	Way TEAM OPPONENTS * PUNT RETURNS Crowder Blackmon Dunbar TEAM OPPONENTS * KICKOFF RETURNS C. Thompson Blackmon Harris Paul Ross TEAM OPPONENTS * FIELD GOALS Hopkins TEAM OPPONENTS Hopkins: (31G,40G, 25G,37G) (49G) (56N, 55N,40G,34N) (30G,3 0PP: (46G) (22G,31G,40G) 28G) (49N,43G,27G) (^J. Crowder 85-you *W. Smallwood 86-	28 1223 43 28 1223 43 39 1862 47 Ret FC 15 10 1 1 1 0 17 11 13 4 No. 11 1 1 1 1 1 1 1 1 1 1 1 1 1 1 1 1 1	3.7 37 3.7 37 2.7 39 2.7 39 2.7 39 2.7 39 2.7 39 2.8 30 2.8 30 2.8 37 2.9 30 2.8 37 2.9 30 2.9 30	7.4 4 7.4 4 7.4 4 7.5 3 8 Avg 16.3 5 16.0 0 0.0 0 15.3 5 7.4 Avg 1 21.2 30.7 17.0 14.0 22.0 22.2 24.9 7/11 5 7/15 6 3 7/11 5 7/11	10 62 10 63 11 68 Long 3 851 1 18 28 45 17 14 22 45 86t 6/6 2 6/6 2 6/6 2 6/6 2 6/6 2 6/6 2 6/6 2 6/6 3 6/6 2 6/6 3 6/6	1 0 1 0 1 0 8 0 TD t 1 0 0 0 0 0 0 0 0 0 0 1 1 50+ 2/4 2/4 1/2 4/5 6,
Sacked/Yards L Gross Yards Att./Completio Completion Pct Had Intercepte PUNTS/AVERAGE NET PUNTING AVG. PENALTIES/YARDS FUMBLES/BALL LOS TOUCHDOWNS Rushing Passing Returns * SCORE BY PERIO TEAM OPPONENTS * SCORING T Hopkins Crowder Kelley Jones Reed Davis Garcon D. Jackson C. Thompson Cousins TEAM 2 OPPONENTS 2 2-Pt Conv: TM 0-	DS D-Ru- 0 0 7 0 0 7 0 2 0 2 0 2 1 1 1 7 9 8 13 2 , OP	21 27 76. 21 76. 38 Pa-R 0 1 0 1 0 1 3 2 1 2 2 1 1 1 1 1 7 1 1 1 3 2 1 P 0 - P	/108 /108 /108 /108 /108 /108 /108 /108	.3 .7 .4 .4 .4 .7 .25	27/ 2369/ 399 399 71/ 1 1 Q4 80 61 F 223/2	179 771 246 66. 7 /47. /39. 7 77/7 28 13 13 2 OT: 0 0 0 0 0 0 0 0 0 0 7 0 16 0 :	77 75 5 5 254 233 9 22 42 22 12 12 12 12 12 2 233	Way TEAM OPPONENTS * PUNT RETURNS Crowder Blackmon Dunbar TEAM OPPONENTS * KICKOFF RETURNS C. Thompson Blackmon Harris Paul Ross TEAM OPPONENTS * FIELD GOALS Hopkins TEAM OPPONENTS Hopkins: (31G,40G, 25G,37G) (49G) (56N, 55N,40G,34N) (30G,3 OPP: (46G) (22G,31G 28G) (49N,43G,27G) (28 1223 43 28 1223 43 39 1862 47 Ret FC 15 10 1 1 1 0 17 11 13 4 No. 11 1 1 1 1 1 1 1 1 1 1 1 1 1 1 1 1 1	3.7 37 3.7 37 2.7 39 2.7 39 2.7 39 2.7 39 2.7 39 2.8 30 2.8 30 2.8 37 2.9 30 2.8 37 2.9 30 2.9 30	7.4 4 7.4 4 7.4 4 7.5 3 8 Avg 16.3 5 16.0 0 0.0 0 15.3 5 7.4 Avg 1 21.2 30.7 17.0 14.0 22.0 22.2 24.9 7/11 5 7/15 6 3 7/11 5 7/11	10 62 10 63 11 68 Long 3 851 1 18 28 45 17 14 22 45 86t 6/6 2 6/6 2 6/6 2 6/6 2 6/6 2 6/6 2 6/6 2 6/6 3 6/6 2 6/6 3 6/6	1 0 1 0 1 0 8 0 TD t 1 0 0 0 0 0 0 0 0 0 0 1 1 50+ 2/4 2/4 1/2 4/5 6,
Sacked/Yards L Gross Yards Att./Completio Completion Pct Had Intercepte PUNTS/AVERAGE NET PUNTING AVG. PENALTIES/YARDS FUMBLES/BALL LOS TOUCHDOWNS Rushing Passing Returns * SCORE BY PERIO TEAM OPPONENTS * SCORING T Hopkins Crowder Kelley Jones Reed Davis Garcon D. Jackson C. Thompson Cousins TEAM 2 OPPONENTS 2 2-Pt Conv: TM 0- SACKS: Kerrigan	DS D-Ru- 0 0 5 4 3 3 0 2 0 2 1 1 7 9 8 13 2 , OP 8 , Mu	Q1 60 88 0 1 0 1 0 1 1 1 1 1 1 1 1 1 1 1 1 1	/108 3122 /259 67 78 8/43 88/37 /573 112/5 27 9 17 26 91 t K- 00 00 00 00 00 01 1^23 2*26	.3 .7 .4 .4 .4 .7 .4 .7 .4 .7 .7 .7 .7 .7 .7 .7 .7 .7 .7 .7 .7 .7	27/ 2369/ 39 39 71/ 1 Q4 80 61 F 23/2 13/1 mith	179 771 246 66. 7 /47. /39. 7 77/7 28 13 13 2 OT: 0 0 0 0 0 0 0 0 0 0 7 0 16 0 :	77 75 5 5 254 233 9 22 42 22 12 12 12 12 12 2 233	Way TEAM OPPONENTS * PUNT RETURNS Crowder Blackmon Dunbar TEAM OPPONENTS * KICKOFF RETURNS C. Thompson Blackmon Harris Paul Ross TEAM OPPONENTS * FIELD GOALS Hopkins TEAM OPPONENTS Hopkins: (31G,40G, 25G,37G) (49G) (56N, 55N,40G,34N) (30G,3 0PP: (46G) (22G,31G,40G) 28G) (49N,43G,27G) (^J. Crowder 85-you *W. Smallwood 86-	28 1223 43 28 1223 43 39 1862 47 Ret FC 15 10 1 1 1 0 17 11 13 4 No. 11 1 1 1 1 1 1 1 1 1 1 1 1 1 1 1 1 1	3.7 37 3.7 37 2.7 39 2.7 39 2.7 39 2.7 39 2.7 39 2.8 30 2.8 30 2.8 37 2.9 30 2.8 37 2.9 30 2.9 30	7.4 4 7.4 4 7.4 4 7.5 3 8 Avg 16.3 5 16.0 0 0.0 0 15.3 5 7.4 Avg 1 21.2 30.7 17.0 14.0 22.0 22.2 24.9 7/11 5 7/15 6 3 7/11 5 7/11	10 62 10 63 11 68 Long 3 851 1 18 28 45 17 14 22 45 86t 6/6 2 6/6 2 6/6 2 6/6 2 6/6 2 6/6 2 6/6 2 6/6 3 6/6 2 6/6 3 6/6	1 0 1 0 1 0 8 0 TD t 1 0 0 0 0 0 0 0 0 0 0 1 1 50+ 2/4 2/4 1/2 4/5 6,
Sacked/Yards L Gross Yards Att./Completio Completion Pct Had Intercepte PUNTS/AVERAGE NET PUNTING AVG. PENALTIES/YARDS FUMBLES/BALL LOS TOUCHDOWNS Rushing Passing Returns * SCORE BY PERIO TEAM OPPONENTS * SCORING T Hopkins Crowder Kelley Jones Reed Davis Garcon D. Jackson C. Thompson Cousins TEAM 2 OPPONENTS 2 2-Pt Conv: TM 0-	DS D-Ru- 0 0 0 7 0 5 4 3 3 3 3 3 3 2 0 2 1 1 1 7 9 8 8 13 2 , OP 8, Mu. ancoi.	21 22 76 60 38 76 61 10 11 13 12 11 11 11 11 11 11 11 11 11	/108 3122 /259 67 7 8/43 8/37 /573 12/5 27 9 17 02 56 10 00 00 00 00 00 7, 5, B	.3 .7 .4 .4 .4 .7 .25 .7 .25	27/ 2369/ 399 399 71/ 1 Q4 80 61 F 23/2 13/1 mith n 1,	179 771 246 66. 7 7 737 777 28 13 13 2 OT: 0 0 0 0 0 0 0 0 0 0 0 0 0 0 0 0 0 0 0	7 7 5 5 254 233 PTS 92 42 30 18 18 12 12 12 12 254 233	Way TEAM OPPONENTS * PUNT RETURNS Crowder Blackmon Dunbar TEAM OPPONENTS * KICKOFF RETURNS C. Thompson Blackmon Harris Paul Ross TEAM OPPONENTS * FIELD GOALS Hopkins TEAM OPPONENTS Hopkins: (31G,40G, 25G,37G) (49G) (56N, 55N,40G,34N) (30G,3 0PP: (46G) (22G,31G,40G) 28G) (49N,43G,27G) (^J. Crowder 85-you *W. Smallwood 86-	28 1223 43 28 1223 43 39 1862 47 Ret FC 15 10 1 1 1 0 17 11 13 4 No. 11 1 1 1 1 1 1 1 1 1 1 1 1 1 1 1 1 1	3.7 37 3.7 37 2.7 39 2.7 39 2.7 39 2.7 39 2.7 39 2.8 30 2.8 30 2.8 37 2.9 30 2.8 37 2.9 30 2.9 30	7.4 4 7.4 4 7.4 4 7.5 3 8 Avg 16.3 5 16.0 0 0.0 0 15.3 5 7.4 Avg 1 21.2 30.7 17.0 14.0 22.0 22.2 24.9 7/11 5 7/15 6 3 7/11 5 7/11	10 62 10 63 11 68 Long 3 851 1 18 28 45 17 14 22 45 86t 6/6 2 6/6 2 6/6 2 6/6 2 6/6 2 6/6 2 6/6 2 6/6 3 6/6 2 6/6 3 6/6	1 0 1 0 1 0 8 0 TD t 1 0 0 0 0 0 0 0 0 0 0 1 1 50+ 2/4 2/4 1/2 4/5 6,

TM 27, OPP 14

FUM/LOST: Cousins 6/1, Jones 3/2,
Crowder 1/0, Dunbar 1/1, C. Thompson 1/1

			, -	_								
* PASSING	Att	Cmp	Yds	Cmp%	Yds/Att	TD	TD%	Int	Int%	Long	Sack/Lost	Rating
Cousins	384	258	3091	67.2	8.05	17	4.4	7	1.8	70t	14/ 108	98.8
Way	1	1	31	100.0	31.00	0	0.0	0	0.0	31	0/ 0	118.8
TEAM	385	259	3122	67.3	8.11	17	4.4	7	1.8	70t	14/ 108	99.1
OPPONENTS	369	246	2771	66.7	7.51	13	3.5	7	1.9	54	27/ 179	92.8

2016 WASHINGTON REDSKINS DEFENSIVE AND SPECIAL TEAMS STATISTICS

			REGUI	AR SEA	SON DEFE	ENSIVE S	TATISTICS							
	(TA	CKLES,	QBP/H A	ND PD A	CCORDIN	IG TO CO	DACHES' FI	LM REV	IEW)					
Player	Total	Solo	Asst.	TFL	Sacks	Yds	QBP/H	Ints	Yds	PD	FF	FR	Safety	TDs
Will Compton	96	51	45	3	0	0	2	1	5	5	3	2	0	0
Mason Foster	83	56	27	5	0	0	4	0	0	5	1	0	0	0
Preston Smith	46	31	15	9	3.5	36.5	22	1	22	2	0	0	0	0
Josh Norman	44	32	12	1	0	0	0	1	0	11	2	0	0	0
Donte' Whitner	44	34	10	0	0	0	0	0	0	3	0	0	0	0
Bashaud Breeland	43	35	8	0	0	0	0	1	26	5	0	0	0	0
Chris Baker	34	16	18	2	3	19	17	0	0	1	2	0	0	0
Trent Murphy	34	24	10	9	7	33.5	17	0	0	0	3	0	0	0
Will Blackmon	33	19	14	1	0.5	4	3	0	0	2	1	0	0	0
Duke Ihenacho	32	22	10	2	0	0	2	0	0	1	0	0	0	0
Kendall Fuller	31	26	5	0	0	0	3	0	0	2	0	0	0	0
Su'a Cravens	28	17	11	3	1	4	5	1	0	5	0	0	0	0
David Bruton Jr.	27	21	6	1	1	2	2	0	0	2	0	0	0	0
Ryan Kerrigan	26	21	5	12	8	57	19	0	0	0	1	0	0	0
Ricky Jean Francois	24	11	13	0	1.5	10	5	0	0	0	1	0	0	0
Quinton Dunbar	19	15	4	1	0	0	0	1	0	1	0	1	0	0
Ziggy Hood	19	8	11	1	1	0	4	0	0	0	0	0	0	0
DeAngelo Hall	17	12	5	0	0	0	0	0	0	1	0	0	0	0
Cullen Jenkins	13	5	8	0	0	0	4	0	0	0	0	0	0	0
Greg Toler	7	5	2	0	0	0	0	0	0	1	0	1	0	0
Dashaun Phillips	6	4	2	1	0	0	0	0	0	0	0	1	0	0
Matt Ioannidis	6	1	5	0	0	0	0	0	0	0	0	0	0	0
Kendall Reyes	4	2	2	0	0	0	0	0	0	0	0	0	0	0
Terrance Garvin	3	2	1	0	0.5	4	0	0	0	0	0	0	0	0
Kedric Golston	3	1	2	0	0	0	2	0	0	0	0	0	0	0
Houston Bates	1	1	0	0	0	0	0	0	0	0	0	0	0	0
Martrell Spaight	1	0	1	0	0	0	0	1	8	1	0	0	0	0
Anthony Lanier II	0	0	0	0	0	0	3	0	0	0	0	1	0	0
TOTALS	724	472	252	51	27	170	114	7	61	48	14	6	0	0

REGULAR SEASON SPECIAL TEAMS STATISTICS (ACCORDING TO COACHES' FILM REVIEW)													
Player	Total	Solo	Asst.	FF	FR	PATs Blk	FG Blk	Punts Blk	Inside 20	Safety	TDs		
Deshazor Everett	7	5	2	0	0	0	0	0	0	0	0		
Terrance Garvin	7	3	4	0	0	0	0	0	0	0	0		
Houston Bates	5	4	1	0	0	0	0	0	0	0	0		
Martrell Spaight	4	3	1	0	0	0	0	0	0	0	0		
Duke Ihenacho	4	2	2	0	0	0	0	0	0	0	0		
Niles Paul	3	2	1	0	0	0	0	0	0	0	0		
Will Compton	2	2	0	0	0	0	0	0	0	0	0		
Quinton Dunbar	2	0	2	0	0	0	0	0	0	0	0		
Bashaud Breeland	2	2	0	0	0	0	0	0	0	0	0		
Kendall Fuller	2	1	1	0	0	0	0	0	0	0	0		
Greg Toler	1	0	1	0	0	0	0	0	0	0	0		
David Bruton Jr.	1	0	1	0	0	0	0	0	0	0	0		
Will Blackmon	1	1	0	0	0	0	0	0	0	0	0		
Mason Foster	1	1	0	0	0	0	0	0	0	0	0		
Trent Murphy	1	1	0	0	0	0	0	0	0	0	0		
Su'a Cravens	1	1	0	0	0	0	0	0	0	0	0		
Jamison Crowder	0	0	0	0	0	0	0	0	0	0	1		
Tress Way	0	0	0	0	0	0	0	0	10	0	0		
TOTAL	44	28	16	0	0	0	0	0	10	0	1		

		RECORD WHEN			
	$\underline{\mathbf{W-L}}$		W-L		W-L
Redskins Overall	6-3-1	Redskins score first	4-1-1	Redskins win time of possession	3-1-1
Redskins at FedExField	4-2	Opponent scores first	2-2	Redskins lose time of possession	3-2
Redskins on the road	2-1-1	Redskins score on first possession	3-0-1	Time of possession is even	0-0
Redskins on Sunday Night	1-0	Redskins lead after 1st quarter	4-1	Redskins win turnover battle	3-0-1
Redskins on Monday Night	0-1	Redskins trail after 1st quarter	2-1	Redskins lose turnover battle	2-2
Redskins on Thursday Night	0-0	Score tied after 1st quarter	0-1-1	Turnover battle is even	1-1
Redskins on grass	5-2-1	Redskins lead at halftime	2-0-1	Redskins wear Burgundy pants	2-1-1
Redskins on artificial turf	1-1	Redskins trail at halftime	3-2	Redskins wear Gold pants	3-2
Redskins in a dome	0-0	Score tied at halftime	1-1	Redskins wear White pants	0-0
Redskins in September	1-2	Redskins lead after 3rd quarter	3-1	Redskins wear Throwback pants	1-0
Redskins in October	3-1-1	Redskins trail after 3rd quarter	2-2-1	Redskins wear Burgundy jerseys	3-2
Redskins in November	2-0	Score tied after 3rd quarter	1-0	Redskins wear White jerseys	2-1-1
Redskins in December	0-0	Redskins score under two-minute warning	1-1-1	Redskins wear Throwback jerseys	1-0
Redskins in January	0-0	Opponent scores under two-minute warning	0-2	Redskins score 17 points or less	1-2
Redskins win coin toss	4-2	Game goes to overtime	0-0-1	Opponent scores 17 points or less	1-0
Redskins lose coin toss	2-1-1			Redskins score 18 points or more	5-1-1
		vs. NFC East	2-1	Opponent scores 18 points or more	5-3-1
Redskins total 0-199 net yards	0-0	vs. NFC East at home	1-1		
Redskins total 200-299 net yards	0-0	vs. NFC East on road	1-0		
Redskins total 300-399 net yards	3-1	vs. NFC West	0-0		
Redskins total 400+ net yards	3-2-1	vs. NFC North	2-1		
Redskins total 0-99 rushing yards	2-2	vs. NFC South	0-0		
Redskins total 100-149 rushing yards	2-1-1	vs. NFC	4-2		
Redskins total 150+ rushing yards	2-0				
Redskins have (a) 100-yard rusher(s)	3-0	vs. AFC East	0-0		
Redskins total 0-149 passing yards	0-0	vs. AFC West	0-0		
Redskins total 150-199 passing yards	1-0	vs. AFC North	2-1-1		
Redskins total 200-299 passing yards	3-1	vs. AFC South	0-0		
Redskins total 300+ passing yards	2-2-1	vs. AFC	2-1-1		
Redskins have a 300-yard passer	1-3-1				

							-	. DOTOTT	mroar								
Player	PIT	DAL	@NYG	CLE	@BAL	PHI	@DET	ARTICII @CIN	MIN	GB	@DAL	@ARI	@PHI	CAR	@CHI	NYG	GP-GS-DNP-INA
Baker, Chris	DE	DAL	DE	DE	DE DE	DE	DE	DE	DE	DE	@DAL	@ARI	@PHI	CAR	@CHI	NIG	10-10-0-0
Bates, Houston	SUB	SUB	SUB	SUB	SUB	SUB	SUB	SUB	SUB	SUB							10-0-0-0
Blackmon, Will	SUB	SUB	SUB	FS	FS	FS	FS	FS	SUB	SUB							10-5-0-0
Bowen, Kevin	IR	IR	IR	IR	IR	IR	IR	IR	IR	IR							0-0-0-0
Breeland, Bashaud	CB	CB	CB	INA	INA	CB	CB	CB	CB	CB							8-8-0-2
Brown, Mack	PS	PS	PS	PS	PS	PS	PS	SUB	SUB	SUB							3-0-0-0
Bruton Jr., David	SS	SS	SS	SS	IR	IR	IR	IR	IR	IR							4-4-0-0
Carrier, Derek	PUP	PUP	PUP	PUP	PUP	PUP	PUP	PUP	SUB	SUB							2-0-0-0
Carrington, Lloyd Clausell, Blaine	NWT NWT	NWT NWT	NWT NWT	PS NWT	NWT NWT	NWT NWT	NWT NWT	NWT NWT	NWT INA	NWT INA							0-0-0-0 0-0-0-2
Compton, Will	MIKE	MIKE	MIKE	MIKE	MIKE	MIKE	MIKE	MIKE	MIKE	MIKE							10-10-0-0
Cousins, Kirk	OB	QB	QB	QB	OB	QB	OB	QB	OB	OB							10-10-0-0
Cravens, Su'a	SUB	SUB	SUB	S	INA	INA	SUB	SUB	SUB	МО							8-2-0-2
Crowder, Jamison	WR (3)	SUB	WR (3)	WR (3)	SUB	SUB	WR (3)	SUB	SUB	SUB							10-4-0-0
Daniel, Robertson	NWT	NWT	NWT	NWT	PS	NWT	NWT	NWT	NWT	NWT							0-0-0-0
Daniels, Steven	IR	IR	IR	IR	IR	IR	IR	IR	IR	IR							0-0-0-0
Davis, Vernon	SUB	TE (2)	TE	SUB	TE (2)	TE	TE	TE (2)	TE (2)	TE (2)							10-8-0-0
Diggs, Reggie	IR	IR	IR	IR	IR	IR	IR ID	IR ID	IR ID	IR							0-0-0-0 2-0-0-4
Doctson, Josh Dunbar, Quinton	SUB SUB	SUB SUB	INA SUB	INA CB	INA CB	INA SUB	IR SUB	IR SUB	IR SUB	IR SUB							10-2-0-0
Evans, Josh	NWT	NWT	NWT	NWT	SUB	SUB	INA	NWT	NWT	NWT							2-0-0-1
Everett, Deshazor	SUB	SUB	SUB	SUB	SUB	SUB	SUB	SUB	SUB	SUB							10-0-0-0
Fanaika, Jason	NWT	NWT	PS	PS	PS	NWT	NWT	NWT	NWT	NWT							0-0-0-0
Fields, Carlos	NWT	NWT	NWT	NWT	NWT	NWT	PS	PS	PS	NWT							0-0-0-0
Foster, Mason	MO	MO	MO	SUB	MO	MO	MO	MO	MO	SUB							10-8-0-0
Francis, A.J.	NWT	NWT	NWT	NWT	NWT	PS	PS	PS	PS	PS							0-0-0-0
Fuller, Kendall	INA	INA	INA	CB (3)	SUB	CB (3)	CB (3)	SUB	SUB	CB (3)							7-4-0-3
Galette, Junior	IR	IR	IR	IR	IR	IR	IR	IR	IR	IR							0-0-0-0
Garçon Pierre	WR	WR	WR	WR	WR	WR	WR	WR	WR	WR							10-10-0-0
Garvin, Terence Golston, Kedric	SUB	SUB	SUB IR	SUB	SUB IR	SUB	SUB	SUB	SUB	SUB							10-0-0-0 2-2-0-0
Golston, Kedric Grant, Ryan	NT SUB	NT SUB	SUB	IR SUB	SUB	IR SUB	IR SUB	SUB	IR WR	IR SUB							2-2-0-0 10-1-0-0
Hall, DeAngelo	FS	FS	FS	IR	IR	IR	IR	IR	IR	IR							3-3-0-0
Harris, Maurice	PS	PS	PS	PS	PS	PS	SUB	SUB	SUB	SUB							4-0-0-0
Hazel, Matt	NWT	NWT	NWT	NWT	NWT	NWT	NWT	PS	PS	PS							0-0-0-0
Herrera, Amarlo	NWT	NWT	PS	NWT	NWT	NWT	NWT	NWT	NWT	NWT							0-0-0-0
Hightower, Lee	NWT	NWT	NWT	NWT	NWT	NWT	NWT	NWT	NWT	PS							0-0-0-0
Hill, Jordan	NWT	NWT	NWT	NWT	NWT	NWT	NWT	NWT	INA	NWT							0-0-0-1
Hood, Ziggy	SUB	SUB	DE	DE	NT	NT	NT	NT	NT	NT							10-8-0-0
Hopkins, Dustin	SUB	SUB	SUB	SUB	SUB	SUB	SUB	SUB	SUB	SUB							10-0-0-0
Ihenacho, Duke	INA	SUB	SUB	SUB	SS	SS	SUB	SUB	FS	FS							9-4-0-1
Ioannidis, Matt	PS WR	PS WR	SUB	SUB WR	SUB WR	SUB	SUB WR	INA WR	INA	INA WR							5-0-0-3
Jackson, DeSean Jean Francois, Ricky	SUB	SUB	WR SUB	SUB	DE	WR SUB	SUB	DE	INA DE	SUB							9-9-0-1 10-3-0-0
Jenkins, Cullen	NWT	SUB	SUB	SUB	SUB	SUB	SUB	SUB	SUB	SUB							9-0-0-0
Jones, Matt	RB	RB	RB	RB	RB	RB	RB	INA	INA	INA							7-7-0-3
Kasitati, Nila	PS	NWT	NWT	NWT	NWT	NWT	NWT	NWT	NWT	NWT							0-0-0-0
Kelley, Robert	DNP	SUB	SUB	SUB	SUB	SUB	SUB	RB	RB	RB							9-3-1-0
Kerrigan, Ryan	WLB	WLB	WLB	WLB	WLB	WLB	WLB	WLB	WLB	WLB							10-10-0-0
Kouandjio, Arie	INA	INA	INA	LG	DNP	DNP	SUB	INA	INA	INA							2-1-2-6
Lanier II, Anthony	INA	INA	INA	INA	INA	INA	INA	SUB	SUB	SUB							3-0-0-7
Lauvao, Shawn	LG	LG	LG	INA	LG	LG	LG	LG	LG	LG							9-9-0-1
Lichtensteiger, Kory	C	C	C	IR	IR	IR	IR	IR	IR	IR							3-3-0-0
Long, Spencer	SUB	SUB	SUB	C	C	C NIVE	C NEWT	C NIMT	C	C							10-7-0-0
Lovato, Rick Marshall, Keith	NWT IR	NWT IR	NWT IR	NWT IR	NWT IR	NWT IR	NWT IR	NWT IR	NWT IR	SUB IR							1-0-0-0 0-0-0-0
Mbu, Joey	NWT	NWT	NWT	NWT	NWT	PS	PS	PS	PS	PS							0-0-0-0
McCoy, Colt	DNP	DNP	DNP	DNP	DNP	DNP	DNP	DNP	DNP	DNP							0-0-10-0
Moses, Morgan	RT	RT	RT	RT	RT	RT	RT	RT	RT	RT							10-10-0-0
Murphy, Trent	SUB	SUB	SUB	SUB	SUB	SUB	SUB	SUB	SUB	SUB							10-0-0-0
Nix III, Louis	PS	PS	NWT	NWT	NWT	NWT	NWT	NWT	NWT	NWT							0-0-0-0
Norman, Josh	CB	CB	CB	CB	CB	CB	CB	CB	CB	СВ							10-10-0-0
Nsekhe, Ty	SUB	SUB	SUB	SUB	SUB	SUB	SUB	SUB	LT	LT							10-2-0-0
Painter, Vinston	PS	PS	PS	INA	INA	INA	INA	INA	SUB	SUB							2-0-0-5
Patrick, Ronald	NWT	NWT	PS	PS	PS	PS	PS	PS	PS	PS							0-0-0-0
Paul Niles		CIID	CI ID	CIID			CIID	CI ID									Q 1 N N
Paul, Niles Phillips, Dashaun	SUB	SUB CB (3)	SUB	SUB	SUB	TE (2)	SUB	SUB	IR	IR							8-1-0-0 4-2-0-4
Phillips, Dashaun	SUB CB (3)	CB (3)	SUB	INA	SUB SUB	TE (2) INA	INA	INA	IR NWT	IR PS							4-2-0-4
	SUB CB (3) SUSP	CB (3) SUSP		INA SUSP	SUB SUB SUSP	TE (2)		INA SUSP	IR NWT SUSP	IR PS SUSP							
Phillips, Dashaun Redd Jr., Silas	SUB CB (3)	CB (3)	SUB SUSP	INA	SUB SUB	TE (2) INA SUSP	INA SUSP	INA	IR NWT	IR PS							4-2-0-4 0-0-0-0
Phillips, Dashaun Redd Jr., Silas Reed, Jordan	SUB CB (3) SUSP TE	CB (3) SUSP TE	SUB SUSP SUB	INA SUSP TE	SUB SUB SUSP TE	TE (2) INA SUSP INA	INA SUSP INA	INA SUSP TE	IR NWT SUSP TE	IR PS SUSP TE							4-2-0-4 0-0-0-0 8-7-0-2
Phillips, Dashaun Redd Jr., Silas Reed, Jordan Reiter, Austin	SUB CB (3) SUSP TE INA	CB (3) SUSP TE PS	SUB SUSP SUB NWT INA PS	INA SUSP TE NWT SUB PS	SUB SUB SUSP TE NWT NWT PS	TE (2) INA SUSP INA NWT NWT	INA SUSP INA NWT	INA SUSP TE NWT	IR NWT SUSP TE NWT	IR PS SUSP TE NWT							4-2-0-4 0-0-0-0 8-7-0-2 0-0-0-1 2-0-0-2 0-0-0-0
Phillips, Dashaun Redd Jr., Silas Reed, Jordan Reiter, Austin Reyes, Kendall Richardson, Bobby Ross, Rashad	SUB CB (3) SUSP TE INA SUB NWT INA	CB (3) SUSP TE PS INA NWT INA	SUB SUSP SUB NWT INA PS SUB	INA SUSP TE NWT SUB PS SUB	SUB SUSP TE NWT NWT PS SUB	TE (2) INA SUSP INA NWT NWT PS SUB	INA SUSP INA NWT NWT NWT	INA SUSP TE NWT NWT NWT INA	IR NWT SUSP TE NWT NWT NWT SUB	IR PS SUSP TE NWT NWT NWT INA							4-2-0-4 0-0-0-0 8-7-0-2 0-0-0-1 2-0-0-2 0-0-0-0 5-0-0-5
Phillips, Dashaun Redd Jr., Silas Reed, Jordan Reiter, Austin Reyes, Kendall Richardson, Bobby Ross, Rashad Saxton, Wes	SUB CB (3) SUSP TE INA SUB NWT INA PS	CB (3) SUSP TE PS INA NWT INA PS	SUB SUSP SUB NWT INA PS SUB	INA SUSP TE NWT SUB PS SUB PS	SUB SUSP TE NWT NWT PS SUB PS	TE (2) INA SUSP INA NWT NWT PS SUB PS	INA SUSP INA NWT NWT NWT INA PS	INA SUSP TE NWT NWT NWT INA PS	IR NWT SUSP TE NWT NWT NWT SUB PS	IR PS SUSP TE NWT NWT NWT INA PS							4-2-0-4 0-0-0-0 8-7-0-2 0-0-0-1 2-0-0-2 0-0-0-0 5-0-0-5 0-0-0-0
Phillips, Dashaun Redd Jr., Silas Reed, Jordan Reiter, Austin Reyes, Kendall Richardson, Bobby Ross, Rashad Saxton, Wes Scherff, Brandon	SUB CB (3) SUSP TE INA SUB NWT INA PS RG	CB (3) SUSP TE PS INA NWT INA PS RG	SUB SUSP SUB NWT INA PS SUB PS RG	INA SUSP TE NWT SUB PS SUB PS RG	SUB SUSP TE NWT NWT PS SUB PS RG	TE (2) INA SUSP INA NWT NWT PS SUB PS RG	INA SUSP INA NWT NWT INA PS RG	INA SUSP TE NWT NWT INA PS RG	IR NWT SUSP TE NWT NWT SUB PS RG	IR PS SUSP TE NWT NWT INA PS RG							4-2-0-4 0-0-0-0 8-7-0-2 0-0-0-1 2-0-0-2 0-0-0-0 5-0-0-5 0-0-0-0 10-10-0-0
Phillips, Dashaun Redd Jr., Silas Reed, Jordan Reiter, Austin Reyes, Kendall Richardson, Bobby Ross, Rashad Saxton, Wes Scherff, Brandon Smith, Preston	SUB CB (3) SUSP TE INA SUB NWT INA PS RG SLB	CB (3) SUSP TE PS INA NWT INA PS RG	SUB SUSP SUB NWT INA PS SUB PS RG SLB	INA SUSP TE NWT SUB PS SUB PS RG	SUB SUB SUSP TE NWT NWT PS SUB PS RG SLB	INA SUSP INA NWT NWT PS SUB PS RG	INA SUSP INA NWT NWT INA PS RG SLB	INA SUSP TE NWT NWT INA PS RG	IR NWT SUSP TE NWT NWT SUB PS RG SLB	IR PS SUSP TE NWT NWT INA PS RG SLB							4-2-0-4 0-0-0-0 8-7-0-2 0-0-0-1 2-0-0-2 0-0-0-0 5-0-0-5 0-0-0-0 10-10-0-0
Phillips, Dashaun Redd Jr., Silas Reed, Jordan Reiter, Austin Reyes, Kendall Richardson, Bobby Ross, Rashad Saxton, Wes Scherff, Brandon Smith, Preston Smith, Tye	SUB CB (3) SUSP TE INA SUB NWT INA PS RG SLB NWT	CB (3) SUSP TE PS INA NWT INA PS RG SLB	SUB SUSP SUB NWT INA PS SUB PS RG SLB NWT	INA SUSP TE NWT SUB PS SUB PS RG SLB	SUB SUB SUSP TE NWT NWT PS SUB PS RG SLB PS	TE (2) INA SUSP INA NWT NWT PS SUB PS RG SLB	INA SUSP INA NWT NWT INA PS RG SLB	INA SUSP TE NWT NWT INA PS RG SLB	IR NWT SUSP TE NWT NWT SUB PS RG SLB	IR PS SUSP TE NWT NWT INA PS RG SLB							4-2-0-4 0-0-0-0 8-7-0-2 0-0-0-1 2-0-0-2 0-0-0-0 5-0-0-5 0-0-0-0 10-10-0-0 0-0-0-0
Phillips, Dashaun Redd Jr., Silas Reed, Jordan Reiter, Austin Reyes, Kendall Richardson, Bobby Ross, Rashad Saxton, Wes Scherff, Brandon Smith, Preston Smith, Tye Spaight, Martrell	SUB CB (3) SUSP TE INA SUB NWT INA PS RG SLB NWT SUB	CB (3) SUSP TE PS INA NWT INA PS RG SLB NWT INA	SUB SUSP SUB NWT INA PS SUB PS RG SLB NWT INA	INA SUSP TE NWT SUB PS SUB PS RG SLB PS SUB	SUB SUB SUSP TE NWT NWT PS SUB PS RG SLB PS SUB	TE (2) INA SUSP INA NWT NWT PS SUB PS RG SLB PS SUB	INA SUSP INA NWT NWT INA PS RG SLB PS SUB	INA SUSP TE NWT NWT INA PS RG SLB PS SUB	IR NWT SUSP TE NWT NWT SUB PS RG SLB PS SUB	IR PS SUSP TE NWT NWT NWT INA PS RG SLB PS SUB							4-2-0-4 0-0-0-0 8-7-0-2 0-0-0-1 2-0-0-2 0-0-0-0 5-0-0-5 0-0-0-0 10-10-0-0 0-0-0-0 8-0-0-2
Phillips, Dashaun Redd Jr., Silas Reed, Jordan Reiter, Austin Reyes, Kendall Richardson, Bobby Ross, Rashad Saxton, Wes Scherff, Brandon Smith, Preston Smith, Tye Spaight, Martrell Sudfeld, Nate	SUB CB (3) SUSP TE INA SUB NWT INA PS RG SLB NWT SUB INA	CB (3) SUSP TE PS INA NWT INA PS RG SLB NWT INA	SUB SUSP SUB NWT INA PS SUB PS RG SLB NWT INA	INA SUSP TE NWT SUB PS SUB PS RG SLB PS SUB INA	SUB SUB SUSP TE NWT NWT PS SUB PS RG SLB PS SUB INA	TE (2) INA SUSP INA NWT NWT PS SUB PS RG SLB PS SUB INA	INA SUSP INA NWT NWT NWT INA PS RG SLB PS SUB INA	INA SUSP TE NWT NWT NWT INA PS RG SLB PS SUB INA	IR NWT SUSP TE NWT NWT NWT SUB PS RG SLB PS SUB INA	IR PS SUSP TE NWT NWT NWT INA PS RG SLB PS SUB							4-2-0-4 0-0-0-0 8-7-0-2 0-0-0-1 2-0-0-2 0-0-0-0 5-0-0-5 0-0-0-0 10-10-0-0 10-10-0-0 8-0-0-2 0-0-0-10
Phillips, Dashaun Redd Jr., Silas Reed, Jordan Reiter, Austin Reyes, Kendall Richardson, Bobby Ross, Rashad Saxton, Wes Scherff, Brandon Smith, Preston Smith, Tye Spaight, Martrell	SUB CB (3) SUSP TE INA SUB NWT INA PS RG SLB NWT SUB	CB (3) SUSP TE PS INA NWT INA PS RG SLB NWT INA	SUB SUSP SUB NWT INA PS SUB PS RG SLB NWT INA	INA SUSP TE NWT SUB PS SUB PS RG SLB PS SUB	SUB SUB SUSP TE NWT NWT PS SUB PS RG SLB PS SUB	TE (2) INA SUSP INA NWT NWT PS SUB PS RG SLB PS SUB	INA SUSP INA NWT NWT INA PS RG SLB PS SUB	INA SUSP TE NWT NWT INA PS RG SLB PS SUB	IR NWT SUSP TE NWT NWT SUB PS RG SLB PS SUB	IR PS SUSP TE NWT NWT NWT INA PS RG SLB PS SUB							4-2-0-4 0-0-0-0 8-7-0-2 0-0-0-1 2-0-0-2 0-0-0-0 5-0-0-5 0-0-0-0 10-10-0-0 0-0-0-0 8-0-0-2
Phillips, Dashaun Redd Jr., Silas Reed, Jordan Reiter, Austin Reyes, Kendall Richardson, Bobby Ross, Rashad Saxton, Wes Scherff, Brandon Smith, Preston Smith, Tye Spaight, Martrell Sudfeld, Nate Sullivan, John	SUB CB (3) SUSP TE INA SUB NWT INA PS RG SLB NWT SUB INA NWT	CB (3) SUSP TE PS INA NWT INA PS RG SLB NWT INA INA NWT	SUB SUSP SUB NWT INA PS SUB PS RG SLB NWT INA NWT	INA SUSP TE NWT SUB PS SUB PS RG SLB PS SUB INA SUB	SUB SUB SUSP TE NWT NWT PS SUB PS RG SLB PS SUB INA SUB	ITE (2) INA SUSP INA NWT NWT PS SUB PS RG SLB PS SUB INA SUB	INA SUSP INA NWT NWT INA PS RG SLB PS SUB INA SUB	INA SUSP TE NWT NWT NWT INA PS RG SLB PS SUB INA SUB	IR NWT SUSP TE NWT NWT NWT SUB PS RG SLB PS SUB INA SUB	IR PS SUSP TE NWT NWT INA PS RG SLB PS SUB INA SUB							4-2-0-4 0-0-0-0 8-7-0-2 0-0-0-1 2-0-0-2 0-0-0-0 5-0-0-5 0-0-0-0 10-10-0-0 10-10-0-0 8-0-0-2 0-0-0-10 7-0-0-0
Phillips, Dashaun Redd Jr., Silas Reed, Jordan Reiter, Austin Reyes, Kendall Richardson, Bobby Ross, Rashad Saxton, Wes Scherff, Brandon Smith, Preston Smith, Tye Spaight, Martrell Sudfeld, Nate Sulflvan, John Sundberg, Nick	SUB CB (3) SUSP TE INA SUB NWT INA PS RG SLB NWT SUB INA NWT SUB	CB (3) SUSP TE PS INA NWT INA PS RG SLB NWT INA INA NWT SUB	SUB SUSP SUB NWT INA PS SUB PS RG SLB NWT INA INA SUB	INA SUSP TE NWT SUB PS SUB PS RG SLB PS SUB INA SUB SUB	SUB SUB SUSP TE NWT NWT PS SUB PS RG SLB PS SUB INA SUB SUB	ITE (2) INA SUSP INA NWT NWT PS SUB PS RG SLB PS SUB INA SUB SUB	INA SUSP INA NWT NWT NWT INA PS RG SLB PS SUB INA SUB	INA SUSP TE NWT NWT INA PS RG SLB PS SUB INA SUB SUB	IR NWT SUSP TE NWT NWT NWT SUB PS RG SLB PS SUB INA SUB SUB	IR PS SUSP TE NWT NWT INA PS RG SLB PS SUB INA SUB							4-2-0-4 0-0-0-0 8-7-0-2 0-0-0-1 2-0-0-2 0-0-0-0 5-0-0-5 0-0-0-0 10-10-0-0 0-0-0-0 8-0-0-2 0-0-0-10 7-0-0-0 9-0-0-1
Phillips, Dashaun Redd Jr., Silas Reed, Jordan Reiter, Austin Reyes, Kendall Richardson, Bobby Ross, Rashad Saxton, Wes Scherff, Brandon Smith, Preston Smith, Tye Spaight, Martrell Sudfeld, Nate Sullivan, John Sundberg, Nick Thompson, Chris	SUB CB (3) SUSP TE INA SUB NWT INA PS RG SLB NWT SUB INA NWT SUB SUB	CB (3) SUSP TE PS INA NWT INA PS RG SLB NWT INA INA NWT SUB SUB	SUB SUSP SUB NWT INA PS SUB PS RG SLB NWT INA INA SUB SUB SUB	INA SUSP TE NWT SUB PS SUB PS RG SLB PS SUB INA SUB SUB SUB	SUB SUB SUSP TE NWT NWT PS SUB PS RG SLB PS SUB INA SUB SUB SUB	TE (2) INA SUSP INA NWT NWT PS SUB PS RG SLB PS SUB INA SUB SUB SUB	INA SUSP INA NWT NWT NWT INA PS RG SLB PS SUB INA SUB SUB	INA SUSP TE NWT NWT INA PS RG SLB PS SUB INA SUB SUB SUB	IR NWT SUSP TE NWT NWT SUB PS RG SLB PS SUB INA SUB SUB SUB	IR PS SUSP TE NWT NWT INA PS RG SLB PS SUB INA SUB							4-2-0-4 0-0-0-0 8-7-0-2 0-0-0-1 2-0-0-2 0-0-0-0 5-0-0-5 0-0-0-0 10-10-0-0 10-10-0-0 8-0-0-2 0-0-0-10 7-0-0-0 9-0-0-1 10-0-0-0
Phillips, Dashaun Redd Jr., Silas Reed, Jordan Reiter, Austin Reyes, Kendall Richardson, Bobby Ross, Rashad Saxton, Wes Scherff, Brandon Smith, Tye Spaight, Martrell Sudfeld, Nate Sullivan, John Sundberg, Nick Thompson, Chris Thompson, Kendal	SUB CB (3) SUSP TE INA SUB NWT INA PS RG SLB NWT SUB INA NWT SUB SUB PS	CB (3) SUSP TE PS INA NWT INA PS RG SLB NWT INA INA INA SUB SUB	SUB SUSP SUB NWT INA PS SUB PS RG SLB NWT INA INA SUB SUB PS SUB PS	INA SUSP TE NWT SUB PS SUB PS RG SLB PS SUB INA SUB SUB SUB SUB SUB	SUB SUB SUSP TE NWT NWT PS SUB PS RG SLB PS SUB INA SUB SUB SUB SUB	TE (2) INA SUSP INA NWT NWT PS SUB PS RG SLB PS SUB INA SUB SUB SUB	INA SUSP INA NWT NWT INA PS RG SLB INA SUB SUB PS	INA SUSP TE NWT NWT INA PS RG SLB INA SUB SUB SUB PS	IR NWT SUSP TE NWT NWT SUB PS RG SLB INA SUB SUB SUB SUB SUB	IR PS SUSP TE NWT NWT INA PS RG SLB PS SUB INA SUB PS							4-2-0-4 0-0-0-0 8-7-0-2 0-0-0-1 2-0-0-2 0-0-0-0 5-0-0-5 0-0-0-0 10-10-0-0 10-10-0-0 8-0-0-2 0-0-0-10 7-0-0-0 9-0-0-1 10-0-0-0 0-0-0-0
Phillips, Dashaun Redd Jr., Silas Reed, Jordan Reiter, Austin Reyes, Kendall Richardson, Bobby Ross, Rashad Saxton, Wes Scherff, Brandon Smith, Preston Smith, Tye Spaight, Martrell Sudfeld, Nate Sullivan, John Sundberg, Nick Thompson, Chris Thompson, Kendal Toler, Greg Trail, Lynden Way, Tress	SUB CB (3) SUSP TE INA PS RG SLB NWT SUB INA NWT SUB INA SUB	CB (3) SUSP TE PS INA NWT INA PS RG SLB NWT INA INA SUB SUB PS SUB SUB PS SUB	SUB SUSP SUB NWT INA PS SUB PS RG SLB NWT INA INA SUB SUB PS CB (3) NWT SUB	INA SUSP TE NWT SUB PS SUB PS RG SLB PS SUB INA SUB	SUB SUB SUSP TE NWT PS SUB PS RG SLB PS SUB INA SUB	TE (2) INA SUSP INA NWT PS SUB PS RG SLB PS SUB INA SUB	INA SUSP INA NWT NWT INA PS RG SLB PS SUB INA SUB	INA SUSP TE NWT NWT INA PS RG SLB PS SUB INA SUB	IR NWT SUSP TE NWT NWT NWT SUB PS RG SLB INA SUB	IR PS SUSP TE NWT NWT INA PS RG SLB PS SUB INA SUB INA SUB INA SUB SUB NWT SUB							4-2-0-4 0-0-0-0 8-7-0-2 0-0-0-1 2-0-0-2 0-0-0-0 5-0-0-5 0-0-0-0 10-10-0-0 0-0-0-0 8-0-0-2 0-0-0-10 7-0-0-0 9-0-0-1 10-0-0-0 0-0-0-0 10-10-0-0 0-0-0-0 10-10-0-0 0-0-0-0 10-10-0-0 0-0-0-0 10-10-0-0 0-0-0-0 10-10-0-0
Phillips, Dashaun Redd Jr., Silas Reed, Jordan Reiter, Austin Reyes, Kendall Richardson, Bobby Ross, Rashad Saxton, Wes Scherff, Brandon Smith, Preston Smith, Tye Spaight, Martrell Sudfeld, Nate Sullivan, John Sundberg, Nick Thompson, Chris Thompson, Kendal Toler, Greg Trail, Lynden Way, Tress Whitner Sr., Donte	SUB CB (3) SUSP TE INA SUB NWT INA SLB NWT SLB NWT SUB SUB INA SUB SUB SUB PS SUB PS SUB NWT	CB (3) SUSP TE PS INA PS RG SLB NWT INA INA INA SUB SUB PS SUB PS SUB NWT	SUB SUSP SUB NWT INA PS SLB NWT INA INA INA SUB SUB PS CB (3) NWT SUB NWT	INA SUSP TE NWT SUB PS SUB PS RG SLB PS SUB INA SUB	SUB SUB SUSP TE NWT NWT PS SUB PS RG SLB PS SUB INA SUB	TE (2) INA SUSP INA NWT NWT PS SUB PS RG SLB PS SUB INA SUB	INA SUSP INA NWT NWT INA PS RG SLB PS SUB INA SUB	INA SUSP TE NWT NWT INA PS RG SLB PS SUB INA SUB	IR NWT SUSP TE NWT NWT NWT SUB PS RG SLB PS SUB INA SUB	IR PS SUSP TE NWT NWT NWT INA PS RG SLB PS SUB INA SUB INA SUB PS SUB INA SUB SUB INA SUB							4-2-0-4 0-0-0-0 8-7-0-2 0-0-0-1 2-0-0-2 0-0-0-0 5-0-0-5 0-0-0-0 10-10-0-0 10-10-0-0 9-0-0-1 10-0-0 0-0-0 10-10-0-0 0-0-0 9-0-0-1 10-0-0 0-0-0 10-1-0-0 0-0-0 10-1-0-0 0-0-0 10-1-0-0 0-0-0 10-0-0 10-0-0 10-0-0-0 10-0-0-0 6-4-0-0
Phillips, Dashaun Redd Jr., Silas Reed, Jordan Reiter, Austin Reyes, Kendall Richardson, Bobby Ross, Rashad Saxton, Wes Scherff, Brandon Smith, Preston Smith, Tye Spaight, Martrell Sudfeld, Nate Sullivan, John Sundberg, Nick Thompson, Chris Thompson, Kendal Toler, Greg Trail, Lynden Way, Tress	SUB CB (3) SUSP TE INA PS RG SLB NWT SUB INA NWT SUB INA SUB	CB (3) SUSP TE PS INA NWT INA PS RG SLB NWT INA INA SUB SUB PS SUB SUB PS SUB	SUB SUSP SUB NWT INA PS SUB PS RG SLB NWT INA INA SUB SUB PS CB (3) NWT SUB	INA SUSP TE NWT SUB PS SUB PS RG SLB PS SUB INA SUB	SUB SUB SUSP TE NWT PS SUB PS RG SLB PS SUB INA SUB	TE (2) INA SUSP INA NWT PS SUB PS RG SLB PS SUB INA SUB	INA SUSP INA NWT NWT INA PS RG SLB PS SUB INA SUB	INA SUSP TE NWT NWT INA PS RG SLB PS SUB INA SUB	IR NWT SUSP TE NWT NWT NWT SUB PS RG SLB INA SUB	IR PS SUSP TE NWT NWT INA PS RG SLB PS SUB INA SUB INA SUB INA SUB SUB NWT SUB							4-2-0-4 0-0-0-0 8-7-0-2 0-0-0-1 2-0-0-2 0-0-0-0 5-0-0-5 0-0-0-0 10-10-0-0 10-10-0-0 8-0-0-2 0-0-0-10 7-0-0-0 9-0-0-1 10-0-0-0 0-0-0-0 0-0-0-0 0-0-0-0 0-0-0-0 10-10-0-0 0-0-0-0 10-10-0-0 0-0-0-0 10-10-0-0 0-0-0-0

STARTING LINEUPS

OFFENSE

	WR	LT	LG	C	RG	RT	TE	WR	QB	RB	FB/OTHER
9/12 PIT	D. Jackson	T. Williams	S. Lauvao	K. Lichtensteiger	B. Scherff	M. Moses	J. Reed	P. Garçon	K. Cousins	M. Jones	J. Crowder (WR)
9/18 DAL	D. Jackson	T. Williams	S. Lauvao	K. Lichtensteiger	B. Scherff	M. Moses	J. Reed	P. Garçon	K. Cousins	M. Jones	V. Davis (TE)
9/25 @NYG	D. Jackson	T. Williams	S. Lauvao	K. Lichtensteiger	B. Scherff	M. Moses	V. Davis	P. Garçon	K. Cousins	M. Jones	J. Crowder (WR)
10/2 CLE	D. Jackson	T. Williams	A. Kouandjio	S. Long	B. Scherff	M. Moses	J. Reed	P. Garçon	K. Cousins	M. Jones	J. Crowder (WR)
10/9 @BAL	D. Jackson	T. Williams	S. Lauvao	S. Long	B. Scherff	M. Moses	J. Reed	P. Garçon	K. Cousins	M. Jones	V. Davis (TE)
10/16 PHI	D. Jackson	T. Williams	S. Lauvao	S. Long	B. Scherff	M. Moses	V. Davis	P. Garçon	K. Cousins	M. Jones	N. Paul (TE)
10/23 @DET	D. Jackson	T. Williams	S. Lauvao	S. Long	B. Scherff	M. Moses	V. Davis	P. Garçon	K. Cousins	M. Jones	J. Crowder (WR)
10/30 @CIN	D. Jackson	T. Williams	S. Lauvao	S. Long	B. Scherff	M. Moses	J. Reed	P. Garçon	K. Cousins	R. Kelley	V. Davis (TE)
11/13 MIN	R. Grant	T. Nsekhe	S. Lauvao	S. Long	B. Scherff	M. Moses	J. Reed	P. Garçon	K. Cousins	R. Kelley	V. Davis (TE)
11/20 GB	D. Jackson	T. Nsekhe	S. Lauvao	S. Long	B. Scherff	M. Moses	J. Reed	P. Garçon	K. Cousins	R. Kelley	V. Davis (TE)
11/24 @DAL											
12/4 @ARI											
12/11 @PHI											
12/19 CAR											
12/24 @CHI											
1/1 NYG											

DEFENSE

	LDE	NT	RDE	SLB	MLB	MO	WLB	СВ	СВ	SS	FS
9/12 PIT	D. Phillips (CB)	K. Golston	C. Baker	P. Smith	W. Compton	M. Foster	R. Kerrigan	B. Breeland	J. Norman	D. Bruton	D. Hall
9/18 DAL	D. Phillips (CB)	K. Golston	C. Baker	P. Smith	W. Compton	M. Foster	R. Kerrigan	B. Breeland	J. Norman	D. Bruton	D. Hall
9/25 @NYG	Z. Hood	G. Toler (CB)	C. Baker	P. Smith	W. Compton	M. Foster	R. Kerrigan	B. Breeland	J. Norman	D. Bruton	D. Hall
10/2 CLE	Z. Hood	K. Fuller (CB)	C. Baker	P. Smith	W. Compton	S. Cravens	R. Kerrigan	Q. Dunbar	J. Norman	D. Bruton	W. Blackmon
10/9 @BAL	R. Jean Francois	Z. Hood	C. Baker	P. Smith	W. Compton	M. Foster	R. Kerrigan	Q. Dunbar	J. Norman	D. Ihenacho	W. Blackmon
10/16 PHI	K. Fuller (CB)	Z. Hood	C. Baker	P. Smith	W. Compton	M. Foster	R. Kerrigan	B. Breeland	J. Norman	D. Ihenacho	W. Blackmon
10/23 @DET	K. Fuller (CB)	Z. Hood	C. Baker	P. Smith	W. Compton	M. Foster	R. Kerrigan	B. Breeland	J. Norman	D. Whitner	W. Blackmon
10/30 @CIN	R. Jean Francois	Z. Hood	C. Baker	P. Smith	W. Compton	M. Foster	R. Kerrigan	B. Breeland	J. Norman	D. Whitner	W. Blackmon
11/13 MIN	R. Jean Francois	Z. Hood	C. Baker	P. Smith	W. Compton	M. Foster	R. Kerrigan	B. Breeland	J. Norman	D. Whitner	D. Ihenacho
11/20 GB	K. Fuller (CB)	Z. Hood	C. Baker	P. Smith	W. Compton	S. Cravens	R. Kerrigan	B. Breeland	J. Norman	D. Whitner	D. Ihenacho
11/24 @DAL											
12/4 @ARI											
12/11 @PHI											
12/19 CAR											
12/24 @CHI											
1/1 NYG											

																RED	SKINS/	OPPON	ENTS TO	TALS																	
																		REDSK	INS																		
		FIRST I	OOWNS	3				1	TOTAL	OFFENS	SE .				IN	NT BY R	EDSKI	NS	PUNTS		PUNT R	ETURN	S		KO RE	TURNS		PEN.	FUM				SCO	RING			
	Tot.	Rush	Pass	Pen.	Yds.	Plays	Rush	Att.	Avg.	Pass	Att.	Comp.	Int.	Sk. (Yds.)	No.	Yds.	Long	TD	NoAvg.	No.	Yds.	Avg.	TD	No.	Yds.	Avg.	TD	No. (Yds.)	No. (L)	TD	Rush	Pass	Ret.	PAT	2-pt.	FG	Poss.
9/12 PIT	18	3	14	1	384	55	55	12	4.6	329	43	30	2	0 (0)	1	26	26	0	1-27.0	1	17	17.0	0	1	29	29.0	0	9 (55)	1(0)	1	1	0	0	1	0	3	26:42
9/18 DAL	24	4	18	2	432	65	82	17	4.8	350	46	28	1	2 (14)	0	0	0	0	2-37.5	2	30	15.0	0	2	42	21.0	0	8 (51)	0 (0)	2	1	1	0	2	0	3	27:09
9/25 @NYG	20	5	13	2	403	68	90	30	3.0	313	36	22	0	2 (14)	2	2	2	0	2-45.5	3	58	19.3	0	1	25	25.0	0	8 (70)	3(1)	2	0	2	0	2	0	5	33:26
10/2 CLE	24	10	12	2	301	56	145	26	5.6	156	27	21	1	3 (27)	1	1	1	0	3-48.7	0	0	-	0	1	26	26.0	0	9 (75)	1(0)	4	1	3	0	4	0	1	31:03
10/9 @BAL	18	4	12	2	310	62	60	20	3.0	250	41	29	1	1 (10)	0	0	0	0	6-42.2	2	89	44.5	1	1	45	45.0	0	4 (46)	2(1)	2	0	1	1	1	0	1	29:35
10/16 PHI	26	10	11	5	493	67	230	33	7.0	263	34	18	1	0 (0)	0	0	0	0	4-52.8	3	13	4.3	0	3	52	17.3	0	9 (75)	0 (0)	3	1	2	0	3	0	2	34:13
10/23 @DET	26	12	12	2	413	70	130	29	4.5	283	39	30	0	2 (18)	0	0	0	0	2-43.0	1	16	16.0	0	0	0	-	0	4 (20)	4(2)	2	1	1	0	2	0	1	34:59
10/30 @CIN	30	2	24	4	546	88	100	31	3.2	446	56	38	1	1 (12)	1	5	5	0	3-42.7	2	23	11.5	0	4	70	17.5	0	15 (106)	0 (0)	3	1	2	0	3	0	2	39:42
11/13 MIN	23	6	17	0	388	62	128	28	4.6	260	33	22	0	1 (2)	1	22	22	0	2-46.0	2	6	3.0	0	2	49	24.5	0	4 (35)	1(1)	2	0	2	0	2	0	4	29:56
11/20 GB	21	6	14	1	515	62	151	30	5.0	364	30	21	0	2 (11)	1	8	8	0	3-38.0	1	8	8.0	0	2	40	20.0	0	6 (40)	0 (0)	6	3	3	0	3	0	1	29:37
11/24 @DAL																																					1
12/4 @ARI																																					
12/11 @PHI																																					1
12/19 CAR																																					
12/24 @CHI																																					1
1/1 NYG																																					
TOTALS	230	62	147	21	4185	655	1171	256	4.6	3014	385	259	7	14 (108)	7	64	26	0	28-43.7	17	260	15.3	1	17	378	22.2	0	76 (573)	12 (5)	27	9	17	1	23	0	23	30:52

OPPONENTS

		FIRST I	OOWNS					,	TOTAL	OFFEN	SE				IN'	ГВҮ ОІ	PONE	NTS	PUNTS]	PUNT R	ETURN	S		KO RE	TURNS		PEN.	FUM				SCO	RING			
_	Tot.	Rush	Pass	Pen.	Yds.	Plays	Rush	Att.	Avg.	Pass	Att.	Comp.	Int.	Sk. (Yds.)	No.	Yds.	Long	TD	NoAvg.	No.	Yds.	Avg.	TD	No.	Yds.	Avg.	TD	No. (Yds.)	No. (L)	TD	Rush	Pass	Ret.	PAT	2-pt.	FG	Poss.
9/12 PIT	23	9	14	0	435	68	147	30	4.9	288	37	27	1	1 (12)	2	0	0	0	2-53.5	0	0	0.0	0	1	18	18.0	0	4 (81)	2(0)	5	2	3	0	5	0	1	33:18
9/18 DAL	24	8	13	3	380	64	102	30	3.4	278	30	22	0	4 (14)	1	0	0	0	3-47.3	1	7	7.0	0	2	52	26.0	0	6 (39)	2(1)	3	3	0	0	3	0	2	32:51
9/25 @NYG	28	8	16	4	457	61	120	21	5.7	337	38	25	2	2 (13)	0	0	0	0	3-47.3	1	14	14.0	0	1	15	15.0	0	11 (128)	3 (1)	3	2	1	0	3	0	2	26:34
10/2 CLE	26	8	16	2	380	69	163	28	5.8	217	40	28	1	1 (6)	1	29	29	0	1-55.0	2	20	10.0	0	1	17	17.0	0	7 (101)	3 (2)	2	1	1	0	2	0	2	28:57
10/9 @BAL	18	5	12	1	306	69	118	19	6.2	188	47	30	0	3 (22)	1	12	12	0	8-47.6	1	0	0.0	0	1	19	19.0	0	9 (65)	1(1)	1	0	1	0	1	0	1	30:25
10/16 PHI	12	5	5	2	239	48	94	21	4.5	145	22	11	0	5 (34)	1	64	64	1	6-44.3	3	31	10.3	0	2	111	55.5	1	13 (114)	0 (0)	2	0	0	2	2	0	2	25:47
10/23 @DET	19	5	13	1	344	51	94	19	4.9	250	29	18	0	3 (16)	0	0	0	0	3-51.0	0	0	-	0	0	0	-	0	4 (30)	1(0)	2	1	1	0	2	0	2	25:01
10/30 @CIN	35	10	17	8	415	81	152	36	4.2	263	42	27	1	3 (21)	1	0	0	0	5-52.2	3	9	3.0	0	1	65	65.0	0	7 (85)	2(1)	4	3	1	0	3	0	0	35:18
11/13 MIN	22	4	16	2	331	64	47	21	2.2	284	40	31	1	3 (23)	0	0	0	0	5-43.4	1	5	5.0	0	2	44	22.0	0	4 (35)	0 (0)	3	1	2	0	2	0	0	30:04
11/20 GB	19	2	15	2	424	65	84	19	4.4	340	44	27	1	2 (20)	0	0	0	0	3-46.0	1	10	10.0	0	4	32	8.0	0	6 (59)	3 (1)	3	0	3	0	3	0	1	30:23
11/24 @DAL																																			, '	1 '	1 1
12/4 @ARI																																					
12/11 @PHI																																				1	
12/19 CAR																																			, ,	1	
12/24 @CHI																																			, '	1	
1/1 NYG																																					
TOTALS	226	64	137	25	3711	640	1121	244	4.6	2590	369	246	7	27 (181)	7	105	64	1	39-47.7	13	96	7.4	0	15	373	24.9	1	71 (737)	17 (7)	28	13	13	2	26	0	13	29:08

							MIS	CELLANEOUS	GAME-BY-GAME	STATS					
	Final	Coin Toss	Lead Changes	Score First	Score on 1st Poss.	Score after Q1	Halftime Score	Score after Q3	TOP Advantage	WAS Turnover Margin	WAS AVG. Starting Field Position	OPP AVG. Starting Field Position	More 20+ yard plays	Jersey Color	Pant Color
9/12 PIT	PIT 38-16	PIT (Defer)	2	WAS	NEITHER	WAS 6-0	PIT 14-6	PIT 24-9	PIT-33:18	-1	WAS 30	PIT 27	PIT (5)	Burgundy	Gold
9/18 DAL	DAL 27-23	WAS (Defer)	5	DAL	DAL	DAL 10-0	DAL 13-10	WAS 23-20	DAL-32:51	Even	WAS 31	DAL 28	WAS (6)	Burgundy	Gold
9/25 @NYG	WAS 29-27	WAS (Defer)	6	NYG	WAS	NYG 14-6	NYG 21-16	NYG 24-23	WAS-33:26	+2	WAS 36	NYG 29	NYG (8)	White	Burgundy
10/2 CLE	WAS 31-20	CLE (Defer)	4	WAS	WAS	WAS 14-0	TIED 17-17	CLE 20-17	WAS-31:03	+2	WAS 32	CLE 28	WAS (4)	Burgundy	Gold
10/9 @BAL	WAS 16-10	WAS (Defer)	2	BAL	BAL	BAL 7-6	BAL 10-6	WAS 16-10	BAL-30:25	-1	WAS 24	BAL 26	WAS (3)	White	Burgundy
10/16 PHI	WAS 27-20	WAS (Defer)	2	WAS	NEITHER	WAS 7-0	WAS 21-14	WAS 24-14	WAS-34:13	-1	WAS 21	PHI 24	WAS (8)	Burgundy	Gold
10/23 @DET	DET 20-17	WAS (Defer)	4	DET	NEITHER	TIED 0-0	TIED 3-3	DET 10-3	WAS-34:59	-2	WAS 26	DET 25	DET (5)	White	Burgundy
10/30 @CIN	TIE 27-27	CIN (Defer)	5	WAS	BOTH	TIED 7-7	WAS 10-7	CIN 20-17	WAS-39:42	+1	WAS 25	CIN 26	WAS (9)	White	Burgundy
11/13 MIN	WAS 26-20	WAS (Defer)	3	WAS	WAS	WAS 7-0	MIN 20-14	TIED 20-20	MIN 30:04	Even	WAS 28	MIN 28	MIN (5)	Throwback	Throwback
11/20 GB	WAS 42-24	GB (Receive)	3	WAS	NEITHER	WAS 7-0	WAS 13-10	WAS 22-10	GB 30:23	+2	WAS 30	GB 22	TIE (6)	Burgundy	Gold
11/24 @DAL															i
12/4 @ARI															
12/11 @PHI															
12/19 CAR															
12/24 @CHI															i
1/1 NYG															

					PASSING					
					8 Kirk Cousins					
	ATT	COM	YDS	PERC	YDS/ATT	TD	INT	LG	SK (YDS)	RATE
9/12 PIT	43	30	329	69.8%	7.7	0	2	33	0 (0)	72.7
9/18 DAL	46	28	364	60.9%	7.9	1	1	57	2 (14)	84.0
9/25 @NYG	35	21	296	60.0%	8.5	2	0	55t	2 (14)	106.4
10/2 CLE	27	21	183	77.8%	6.8	3	1	26	3 (27)	116.5
10/9 @BAL	41	29	260	70.7%	6.3	1	1	27	1 (10)	85.4
10/16 PHI	34	18	263	52.9%	7.7	2	1	37	0 (0)	85.8
10/23 @DET	39	30	301	76.9%	7.7	1	0	27	2 (18)	106.9
10/30 @CIN	56	38	458	67.9%	8.2	2	1	44	1 (12)	97.2
11/13 MIN	33	22	262	66.7%	7.9	2	0	38t	1 (2)	110.9
11/20 GB	30	21	375	70.0%	12.5	3	0	70t	2 (11)	145.8
11/24 @DAL										
12/4 @ARI										
12/11 @PHI										
12/19 CAR										
12/24 @CHI										
1/1 NYG										
TOTALS	384	258	3091	67.2%	8.0	17	7	70	14 (108)	98.8

16 Colt McCoy

					10 Con McCoy					
	ATT	COM	YDS	PERC	YDS/ATT	TD	INT	LG	SK (YDS)	RATE
9/12 PIT					Did N	ot Play				
9/18 DAL					Did N	ot Play				
9/25 @NYG					Did N	ot Play				
10/2 CLE					Did N	ot Play				
10/9 @BAL					Did N	ot Play				
10/16 PHI					Did N	ot Play				
10/23 @DET						ot Play				
10/30 @CIN					Did N	ot Play				
11/13 MIN						ot Play				
11/20 GB						ot Play				
11/24 @DAL									l	
12/4 @ARI										
12/11 @PHI										
12/19 CAR										
12/24 @CHI										
1/1 NYG										
TOTALS	0	0	0	0	0	0	0	0	0 (0)	0.0

					PASSING					
					2 Nate Sudfeld					
	ATT	COM	YDS	PERC	YDS/ATT	TD	INT	LG	SK (YDS)	RATE
9/12 PIT					Inac	ctive				
9/18 DAL					Inac	ctive				
9/25 @NYG					Inac	ctive				
10/2 CLE					Inac	ctive				
10/9 @BAL					Inac	ctive				
10/16 PHI					Inac	ctive				
10/23 @DET					Inac	ctive				
10/30 @CIN					Inac	ctive				
11/13 MIN					Inac	ctive				
11/20 GB					Inac	ctive				
11/24 @DAL										
12/4 @ARI										
12/11 @PHI										
12/19 CAR										
12/24 @CHI										
1/1 NYG										
TOTALS	0	0	0	0	0	0	0	0	0 (0)	0.0

5 Tress W	av
-----------	----

	ATT	COM	YDS	PERC	YDS/ATT	TD	INT	LG	SK (YDS)	RATE
9/12 PIT	0	0	0	-	0.0	0	0	0	0 (0)	-
9/18 DAL	0	0	0	-	0.0	0	0	0	0 (0)	-
9/25 @NYG	1	1	31	100.0%	31.0	0	0	31	0 (0)	118.8
10/2 CLE	0	0	0	-	0.0	0	0	0	0 (0)	-
10/9 @BAL	0	0	0	-	0.0	0	0	0	0 (0)	-
10/16 PHI	0	0	0	-	0.0	0	0	0	0 (0)	-
10/23 @DET	0	0	0	-	0.0	0	0	0	0 (0)	-
10/30 @CIN	0	0	0	-	0.0	0	0	0	0 (0)	-
11/13 MIN	0	0	0	-	0.0	0	0	0	0 (0)	-
11/20 GB										
11/24 @DAL										
12/4 @ARI										
12/11 @PHI										
12/19 CAR										
12/24 @CHI										
1/1 NYG										
TOTALS	1	1	31	100.0%	31.0	0	0	31	0 (0)	118.8

RUSHING												
			31 Matt Jones	5				3	2 Robert Kell	ey		
	ATT	YDS	AVG.	LG	TD		ATT	YDS	AVG.	LG	TD	
9/12 PIT	7	24	3.4	12	0	9/12 PIT			Did Not Play			
9/18 DAL	13	61	4.7	14t	1	9/18 DAL	0	0	-	0	0	
9/25 @NYG	17	65	3.8	12	0	9/25 @NYG	4	7	1.8	5	0	
10/2 CLE	22	117	5.3	25	1	10/2 CLE	1	4	4.0	4	0	
10/9 @BAL	14	31	2.2	12	0	10/9 @BAL	3	18	6.0	16	0	
10/16 PHI	16	135	8.4	57	1	10/16 PHI	5	59	11.8	45	0	
10/23 @DET	10	27	2.7	7	0	10/23 @DET	4	15	3.8	5	0	
10/30 @CIN		,	Inactive		•	10/30 @CIN	21	87	4.1	16	1	
11/13 MIN			Inactive			11/13 MIN	22	97	4.4	21	0	
11/20 GB			Inactive			11/20 GB	24	137	5.7	66	3	
11/24 @DAL						11/24 @DAL						
12/4 @ARI						12/4 @ARI						
12/11 @PHI						12/11 @PHI						
12/19 CAR						12/19 CAR						
12/24 @CHI						12/24 @CHI						
1/1 NYG						1/1 NYG						
TOTALS	99	460	4.6	57	3	TOTALS	84	424	5.0	66	4	

		25	Chris Thomp	son				:	8 Kirk Cousir	ıs	
	ATT	YDS	AVG.	LG	TD		ATT	YDS	AVG.	LG	TD
9/12 PIT	4	23	5.8	9	1	9/12 PIT	0	0	-	0	0
9/18 DAL	2	1	0.5	1	0	9/18 DAL	2	20	10.0	10	0
9/25 @NYG	6	23	3.8	8	0	9/25 @NYG	3	-5	-1.7	-1	0
10/2 CLE	3	24	8.0	20	0	10/2 CLE	0	0	-	0	0
10/9 @BAL	2	12	6.0	9	0	10/9 @BAL	1	-1	-1.0	-1	0
10/16 PHI	9	37	4.1	10	0	10/16 PHI	2	8	4.0	9	0
10/23 @DET	12	73	6.1	16	0	10/23 @DET	3	15	5.0	19t	1
10/30 @CIN	7	14	2.0	6	0	10/30 @CIN	3	-1	-0.3	3	0
11/13 MIN	4	25	6.3	9	0	11/13 MIN	1	-1	-1.0	-1	0
11/20 GB	2	10	5.0	9	0	11/20 GB	4	4	1.0	4	0
11/24 @DAL						11/24 @DAL					
12/4 @ ARI						12/4 @ARI					
12/11 @PHI						12/11 @PHI					
12/19 CAR						12/19 CAR					
12/24 @CHI						12/24 @CHI					
1/1 NYG						1/1 NYG					
TOTALS	51	242	4.7	20	1	TOTALS	19	39	2.1	19	1

		80 Jamison Crowder												
	ATT	YDS	AVG.	LG	TD									
9/12 PIT	0	0	-	0	0									
9/18 DAL	0	0	-	0	0									
9/25 @NYG	0	0	-	0	0									
10/2 CLE	0	0	-	0	0									
10/9 @BAL	0	0	-	0	0									
10/16 PHI	1	-9	-9.0	-9	0									
10/23 @DET	0	0	-	0	0									
10/30 @CIN	0	0	-	0	0									
11/13 MIN	1	7	7.0	7	0									
11/20 GB	0	0	-	0	0									
11/24 @DAL														
12/4 @ARI														
12/11 @PHI														
12/19 CAR														
12/24 @CHI														
1/1 NYG														
TOTALS	2	-2	-1.0	7	0									

RECEIVING													
		80 J	lamison Crov	vder		_		8	5 Vernon Dav	ris			
	REC	YDS	AVG.	LG	TD		REC	YDS	AVG.	LG	TD		
9/12 PIT	6	58	9.7	16	0	9/12 PIT	1	20	20.0	20	0		
9/18 DAL	6	39	6.5	11t	1	9/18 DAL	5	51	10.2	32	0		
9/25 @NYG	4	78	19.5	55t	1	9/25 @NYG	0	0	-	0	0		
10/2 CLE	2	21	10.5	15	0	10/2 CLE	1	8	8.0	8	0		
10/9 @BAL	3	35	11.7	23	0	10/9 @BAL	3	15	5.0	6	0		
10/16 PHI	3	52	17.3	21	1	10/16 PHI	2	50	25.0	37	1		
10/23 @DET	7	108	15.4	26	0	10/23 @DET	6	79	13.2	27	0		
10/30 @CIN	9	107	11.9	33t	1	10/30 @CIN	5	93	18.6	44	0		
11/13 MIN	2	37	18.5	14	1	11/13 MIN	3	66	22.0	38t	1		
11/20 GB	3	102	34.0	53	1	11/20 GB	0	0	-	0	0		
11/24 @DAL						11/24 @DAL							
12/4 @ARI						12/4 @ ARI							
12/11 @PHI						12/11 @PHI							
12/19 CAR						12/19 CAR							
12/24 @CHI						12/24 @CHI							
1/1 NYG						1/1 NYG							
TOTALS	45	637	14.2	55	6	TOTALS	26	382	14.7	44	2		

_		1	8 Josh Doctso	n			88 Pierre Garçon				
	REC	YDS	AVG.	LG	TD		REC	YDS	AVG.	LG	TD
9/12 PIT	1	9	9.0	9	0	9/12 PIT	6	51	8.5	19	0
9/18 DAL	1	57	57.0	57	0	9/18 DAL	2	25	12.5	16	0
9/25 @NYG			Inactive		•	9/25 @NYG	5	59	11.8	20	0
10/2 CLE			Inactive			10/2 CLE	4	39	9.8	23	0
10/9 @BAL			Inactive			10/9 @BAL	5	56	11.2	21t	1
10/16 PHI			Inactive			10/16 PHI	6	77	12.8	22	0
10/23 @DET]	Reserve/Injure	d		10/23 @DET	2	22	11.0	17	0
10/30 @CIN]	Reserve/Injure	d		10/30 @CIN	6	67	11.2	23	0
11/13 MIN]	Reserve/Injure	d		11/13 MIN	6	81	13.5	17	0
11/20 GB]	Reserve/Injure	d		11/20 GB	6	116	19.3	70t	1
11/24 @DAL						11/24 @DAL					
12/4 @ARI						12/4 @ARI					
12/11 @PHI						12/11 @PHI					
12/19 CAR						12/19 CAR					
12/24 @CHI						12/24 @CHI					
1/1 NYG						1/1 NYG					
TOTALS	2	66	33.0	57	0	TOTALS	48	593	12.4	70	2

		1	l4 Ryan Gran	t			11 DeSean Jackson				
	REC	YDS	AVG.	LG	TD		REC	YDS	AVG.	LG	TD
9/12 PIT	0	0	-	0	0	9/12 PIT	6	102	17.0	33	0
9/18 DAL	1	5	5.0	5	0	9/18 DAL	3	40	13.3	28	0
9/25 @NYG	0	0	-	0	0	9/25 @NYG	5	96	19.2	55t	1
10/2 CLE	0	0	-	0	0	10/2 CLE	1	5	5.0	5	0
10/9 @BAL	0	0	-	0	0	10/9 @BAL	3	35	11.7	27	0
10/16 PHI	0	0	-	0	0	10/16 PHI	4	55	13.8	35	0
10/23 @DET	1	5	5.0	5	0	10/23 @DET	5	35	7.0	12	0
10/30 @CIN	1	17	17.0	17	0	10/30 @CIN	3	48	16.0	38	0
11/13 MIN	0	0	-	0	0	11/13 MIN		-	Inactive		
11/20 GB	1	4	4.0	4	0	11/20 GB	4	51	12.8	17t	1
11/24 @DAL						11/24 @DAL					
12/4 @ ARI						12/4 @ARI					
12/11 @PHI						12/11 @PHI					
12/19 CAR						12/19 CAR					
12/24 @CHI						12/24 @CHI					
1/1 NYG						1/1 NYG					
TOTALS	4	31	7.8	17	0	TOTALS	34	467	13.7	55	2

RECEIVING													
			84 Niles Paul			_		8	86 Jordan Ree	d			
	REC	YDS	AVG.	LG	TD		REC	YDS	AVG.	LG	TD		
9/12 PIT	0	0	-	0	0	9/12 PIT	7	64	9.1	14	0		
9/18 DAL	1	16	16.0	16	0	9/18 DAL	5	70	14.0	25	0		
9/25 @NYG	0	0	-	0	0	9/25 @NYG	4	56	14.0	24	0		
10/2 CLE	0	0	-	0	0	10/2 CLE	9	73	8.1	26	2		
10/9 @BAL	0	0	-	0	0	10/9 @BAL	8	53	6.6	16	0		
10/16 PHI	0	0	-	0	0	10/16 PHI		•	Inactive				
10/23 @DET	1	11	11.0	11	0	10/23 @DET			Inactive				
10/30 @CIN	0	0	-	0	0	10/30 @CIN	9	99	11.0	23	1		
11/13 MIN]	Reserve/Injured	i		11/13 MIN	2	41	20.5	25	0		
11/20 GB]	Reserve/Injured	i		11/20 GB	5	79	15.8	28	0		
11/24 @DAL						11/24 @DAL							
12/4 @ARI						12/4 @ARI							
12/11 @PHI						12/11 @PHI							
12/19 CAR						12/19 CAR							
12/24 @CHI						12/24 @CHI							
1/1 NYG						1/1 NYG							
TOTALS	2	27	13.5	16	0	TOTALS	49	535	10.9	28	3		

		1	9 Rashad Ros	SS			31 Matt Jones				
	REC	YDS	AVG.	LG	TD		REC	YDS	AVG.	LG	TD
9/12 PIT			Inactive			9/12 PIT	1	9	9.0	9	0
9/18 DAL			Inactive			9/18 DAL	1	4	4.0	4	0
9/25 @NYG	0	0	-	0	0	9/25 @NYG	2	14	7.0	8	0
10/2 CLE	0	0	-	0	0	10/2 CLE	2	21	10.5	16	0
10/9 @BAL	1	8	8.0	8	0	10/9 @BAL	2	25	12.5	13	0
10/16 PHI	0	0	-	0	0	10/16 PHI	0	0	-	0	0
10/23 @DET			Inactive		•	10/23 @DET	0	0	-	0	0
10/30 @CIN			Inactive			10/30 @CIN	Inactive				
11/13 MIN	0	0	-	0	0	11/13 MIN	Inactive				
11/20 GB			Inactive		•	11/20 GB					
11/24 @DAL						11/24 @DAL					
12/4 @ARI						12/4 @ARI					
12/11 @PHI						12/11 @PHI					
12/19 CAR						12/19 CAR					
12/24 @CHI						12/24 @CHI					
1/1 NYG						1/1 NYG					
TOTALS	1	8	8.0	8	0	TOTALS	8	73	9.1	16	0

		25	Chris Thomp	son		_	47 Quinton Dunbar				
	REC	YDS	AVG.	LG	TD		REC	YDS	AVG.	LG	TD
9/12 PIT	2	16	8.0	11	0	9/12 PIT	0	0	-	0	0
9/18 DAL	3	57	19.0	38	0	9/18 DAL	0	0	-	0	0
9/25 @NYG	1	-7	-7.0	-7	0	9/25 @NYG	1	31	31.0	31	0
10/2 CLE	2	16	8.0	11	1	10/2 CLE	0	0	-	0	0
10/9 @BAL	4	33	8.3	10	0	10/9 @BAL	0	0	-	0	0
10/16 PHI	3	29	9.7	13	0	10/16 PHI	0	0	-	0	0
10/23 @DET	7	40	5.7	11	0	10/23 @DET	0	0	-	0	0
10/30 @CIN	5	27	5.4	13	0	10/30 @CIN	0	0	-	0	0
11/13 MIN	3	11	3.7	6	0	11/13 MIN	0	0	-	0	0
11/20 GB	1	9	9.0	9	0	11/20 GB	0	0	-	0	0
11/24 @DAL						11/24 @DAL					
12/4 @ARI						12/4 @ ARI					
12/11 @PHI						12/11 @PHI					
12/19 CAR						12/19 CAR					
12/24 @CHI						12/24 @CHI					
1/1 NYG						1/1 NYG					
TOTALS	31	231	7.5	38	1	TOTALS	1	31	31.0	31	0

RECEIVING

32 Robert Kelley

12	N/I_{α}	urice	IΙ	

	REC	YDS	AVG.	LG	TD		REC	YDS	AVG.	LG	TD
9/12 PIT			Did Not Play			9/12 PIT			Practice Squad		
9/18 DAL	0	0	-	0	0	9/18 DAL	Practice Squad				
9/25 @NYG	0	0	-	0	0	9/25 @NYG			Practice Squad	1	
10/2 CLE	0	0	-	0	0	10/2 CLE			Practice Squad	l	
10/9 @BAL	0	0	-	0	0	10/9 @BAL			Practice Squad	l	
10/16 PHI	0	0	-	0	0	10/16 PHI			Practice Squad	1	_
10/23 @DET	1	1	-	1t	1	10/23 @DET	0	0	-	0	0
10/30 @CIN	0	0	-	0	0	10/30 @CIN	0	0	-	0	0
11/13 MIN	1	-2	-2	-2	0	11/13 MIN	3	28	9.3	15	0
11/20 GB	0	0	-	0	0	11/20 GB	1	14	14.0	14	0
11/24 @DAL						11/24 @DAL					
12/4 @ARI						12/4 @ ARI					
12/11 @PHI						12/11 @PHI					
12/19 CAR						12/19 CAR					
12/24 @CHI						12/24 @CHI					
1/1 NYG						1/1 NYG					
TOTALS	2	-1	-0.5	1	1	TOTALS	4	42	10.5	15	0

89 Derek Carrier

	REC	YDS	AVG.	LG	TD										
9/12 PIT		Physica	lly Unable to	Perform											
9/18 DAL		Physica	lly Unable to	Perform											
9/25 @NYG		Physica	lly Unable to	Perform											
10/2 CLE		Physica	lly Unable to	Perform											
10/9 @BAL		Physica	lly Unable to	Perform											
10/16 PHI		Physica	lly Unable to	Perform											
10/23 @DET		Physically Unable to Perform													
10/30 @CIN	Physically Unable to Perform														
11/13 MIN	0 0 - 0 0														
11/20 GB	0	0	-	0	0										
11/24 @DAL															
12/4 @ARI															
12/11 @PHI															
12/19 CAR															
12/24 @CHI															
1/1 NYG															
TOTALS	0	0	0	15	0										

							DER	ENS	IVE LINE											
			92	Chris Baker					_			64 K	Kedric Golston							
	TOT	SOLO	ASST.	SACKS/YDS	PD	INT.	FR	FF		TOT	SOLO	ASST.	SACKS/YDS	PD	INT.	FR	FF			
9/12 PIT	3	1	2	0/0	0	0	0	0	9/12 PIT	2	2	0	0/0	0	0	0	0			
9/18 DAL	5	1	4	0/0	0	0	0	0	9/18 DAL	0	0	0	0/0	0	0	0	0			
9/25 @NYG	3	3	0	1/12	0	0	0	1	9/25 @NYG		-	Re	serve/Injured	-	-					
10/2 CLE	4	2	2	0/0	0	0	0	0	10/2 CLE			Re	serve/Injured							
10/9 @BAL	0	0	0	0/0	1	0	0	0	10/9 @BAL			Re	serve/Injured							
10/16 PHI	2	1	1	0/0	0	0	0	0	10/16 PHI	PHI Reserve/Injured										
10/23 @DET	3	2	1	0/0	0	0	0	0	10/23 @DET	-										
10/30 @CIN	5	5	0	1/9	0	0	0	1	10/30 @CIN	Reserve/Injured										
11/13 MIN	2	1	1	0/0	0	0	0	0	11/13 MIN			Re	serve/Injured							
11/20 GB	3	1	2	1/10	0	0	0	0	11/20 GB			Re	serve/Injured							
11/24 @DAL									11/24 @DAL											
12/4 @ARI									12/4 @ARI											
12/11 @PHI									12/11 @PHI											
12/19 CAR									12/19 CAR											
12/24 @CHI									12/24 @CHI											
1/1 NYG									1/1 NYG											
TOTALS	30	17	13	3/31	1	0	0	2	TOTALS	2	2	0	0/0	0	0	0	0			

			90	Ziggy Hood								99 Ricl	99 Ricky Jean Francois								
	TOT	SOLO	ASST.	SACKS/YDS	PD	INT.	FR	FF		TOT	SOLO	ASST.	SACKS/YDS	PD	INT.	FR	FF				
9/12 PIT	2	1	1	0/0	0	0	0	0	9/12 PIT	0	0	0	0/0	0	0	0	0				
9/18 DAL	1	1	0	0/0	0	0	0	0	9/18 DAL	5	1	4	0.5/1	0	0	0	0				
9/25 @NYG	2	0	2	0/0	0	0	0	0	9/25 @NYG	2	1	1	0/0	0	0	0	0				
10/2 CLE	1	1	0	0/0	0	0	0	1	10/2 CLE	1	1	0	0/0	0	0	0	0				
10/9 @BAL	2	1	1	1/8	0	0	0	0	10/9 @BAL	1	1	0	0/0	0	0	0	0				
10/16 PHI	1	0	1	0/0	1	0	0	0	10/16 PHI	3	2	1	1/9	0	0	0	0				
10/23 @DET	2	1	1	0/0	0	0	0	0	10/23 @DET	0	0	0	0/0	0	0	0	0				
10/30 @CIN	2	1	1	0/0	0	0	0	0	10/30 @CIN	1	1	0	0/0	0	0	0	0				
11/13 MIN	2	1	1	0/0	0	0	0	0	11/13 MIN	3	0	3	0/0	0	0	0	0				
11/20 GB	1	1	0	0/0	0	0	0	0	11/20 GB	2	1	1	0/0	0	0	0	0				
11/24 @DAL									11/24 @DAL												
12/4 @ARI									12/4 @ARI												
12/11 @PHI									12/11 @PHI												
12/19 CAR									12/19 CAR												
12/24 @CHI									12/24 @CHI												
1/1 NYG									1/1 NYG												
TOTALS	16	8	8	1/8	1	0	0	1	TOTALS	18	8	10	1.5/10	0	0	0	0				

			72 An	thony Lanier II						93 Trent Murphy								
	TOT	SOLO	ASST.	SACKS/YDS	PD	INT.	FR	FF		TOT	SOLO	ASST.	SACKS/YDS	PD	INT.	FR	FF	
9/12 PIT				Inactive					9/12 PIT	0	0	0	0/0	0	0	0	0	
9/18 DAL				Inactive					9/18 DAL	6	2	4	2/10	0	0	0	1	
9/25 @NYG				Inactive					9/25 @NYG	4	1	3	1/1	0	0	0	1	
10/2 CLE				Inactive					10/2 CLE	5	5	0	1/6	0	0	0	0	
10/9 @BAL				Inactive					10/9 @BAL	3	2	1	0.5/4	0	0	0	0	
10/16 PHI				Inactive					10/16 PHI	2	0	2	0.5/4.5	0	0	0	0	
10/23 @DET				Inactive					10/23 @DET	2	2	0	1/2	0	0	0	1	
10/30 @CIN	0	0	0	0/0	0	0	1	0	10/30 @CIN	3	3	0	0/0	0	0	0	0	
11/13 MIN	0	0	0	0/0	0	0	0	0	11/13 MIN	3	2	1	1/7	0	0	0	0	
11/20 GB	0	0	0	0/0	0	0	0	0	11/20 GB	2	0	2	0/0	0	0	0	0	
11/24 @DAL									11/24 @DAL									
12/4 @ARI									12/4 @ARI									
12/11 @PHI									12/11 @PHI									
12/19 CAR									12/19 CAR									
12/24 @CHI									12/24 @CHI									
1/1 NYG									1/1 NYG									
TOTALS	0	0	0	0/0	0	0	1	0	TOTALS	30	17	13	7/34.5	0	0	0	3	

							DER	EN	SIVE LINE								
			97 I	Kendall Reyes								73 C	Cullen Jenkins				
	TOT	SOLO	ASST.	SACKS/YDS	PD	INT.	FR	FF		TOT	SOLO	ASST.	SACKS/YDS	PD	INT.	FR	FF
9/12 PIT	2	1	1	0/0	0	0	0	0	9/12 PIT			No	ot With Team				
9/18 DAL				Inactive	_	•			9/18 DAL	1	1	0	0/0	0	0	0	0
9/25 @NYG				Inactive					9/25 @NYG	2	2	0	0/0	0	0	0	0
10/2 CLE	3	2	1	0/0	0	0	0	0	10/2 CLE	1	1	0	0/0	0	0	0	0
10/9 @BAL			No	ot With Team		-	-		10/9 @BAL	0	0	0	0/0	0	0	0	0
10/16 PHI			No	ot With Team					10/16 PHI	2	1	1	0/0	0	0	0	0
10/23 @DET			No	ot With Team					10/23 @DET	2	1	1	0/0	0	0	0	0
10/30 @CIN			No	ot With Team					10/30 @CIN	1	0	1	0/0	0	0	0	0
11/13 MIN			No	ot With Team					11/13 MIN	0	0	0	0/0	0	0	0	0
11/20 GB			No	ot With Team					11/20 GB	2	0	2	0/0	0	0	0	0
11/24 @DAL									11/24 @DAL								
12/4 @ARI									12/4 @ARI								
12/11 @PHI									12/11 @PHI								
12/19 CAR									12/19 CAR								
12/24 @CHI									12/24 @CHI								
1/1 NYG									1/1 NYG								
TOTALS	5	3	2	0/0	0	0	0	0	TOTALS	11	6	5	0/0	0	0	0	0

98 Matt Ioannidis

	TOT	SOLO	ASST.	SACKS/YDS	PD	INT.	FR	FF							
9/12 PIT			Pr	actice Squad											
9/18 DAL			Pr	actice Squad	_	_	_								
9/25 @NYG	0	0	0	0/0	0	0	0	0							
10/2 CLE	0	0	0	0/0	0	0	0	0							
10/9 @BAL	2	1	1	0/0	0	0	0	0							
10/16 PHI	0	0	0	0/0	0	0	0	0							
10/23 @DET	1	1	0	0/0	0	0	0	0							
10/30 @CIN		Inactive													
11/13 MIN		Inactive													
11/20 GB				Inactive											
11/24 @DAL															
12/4 @ARI															
12/11 @PHI															
12/19 CAR															
12/24 @CHI															
1/1 NYG															
TOTALS	3	2	1	0/0	0	0	0	0							

							LI	NEB.	ACKERS								
			96 I	Iouston Bates								51 V	Will Compton				
	TOT	SOLO	ASST.	SACKS/YDS	PD	INT.	FR	FF		TOT	SOLO	ASST.	SACKS/YDS	PD	INT.	FR	FF
9/12 PIT	1	0	1	0/0	0	0	0	0	9/12 PIT	13	5	8	0/0	0	0	0	0
9/18 DAL	0	0	0	0/0	0	0	0	0	9/18 DAL	10	4	6	0/0	1	0	0	0
9/25 @NYG	0	0	0	0/0	0	0	0	0	9/25 @NYG	3	2	1	0/0	1	0	0	0
10/2 CLE	1	0	1	0/0	0	0	0	0	10/2 CLE	11	5	6	0/0	0	0	1	1
10/9 @BAL	1	1	0	0/0	0	0	0	0	10/9 @BAL	9	8	1	0/0	0	0	0	0
10/16 PHI	1	1	0	0/0	0	0	0	0	10/16 PHI	6	3	3	0/0	1	0	0	0
10/23 @DET	0	0	0	0/0	0	0	0	0	10/23 @DET	7	5	2	0/0	1	0	0	0
10/30 @CIN	2	2	0	0/0	0	0	0	0	10/30 @CIN	10	8	2	0/0	1	1	0	0
11/13 MIN	0	0	0	0/0	0	0	0	0	11/13 MIN	9	1	8	0/0	0	0	0	0
11/20 GB	0	0	0	0/0	0	0	0	0	11/20 GB	9	6	3	0/0	0	0	1	0
11/24 @DAL									11/24 @DAL								
12/4 @ARI									12/4 @ARI								
12/11 @PHI									12/11 @PHI								
12/19 CAR									12/19 CAR								
12/24 @CHI									12/24 @CHI								
1/1 NYG									1/1 NYG								
TOTALS	6	4	2	0/0	0	0	0	0	TOTALS	87	47	40	0/0	5	1	2	1

_			54 N	Mason Foster					_	52 Terence Garvin							
	TOT	SOLO	ASST.	SACKS/YDS	PD	INT.	FR	FF		TOT	SOLO	ASST.	SACKS/YDS	PD	INT.	FR	FF
9/12 PIT	14	9	5	0/0	0	0	0	0	9/12 PIT	1	0	1	0/0	0	0	0	0
9/18 DAL	10	4	6	0/0	0	0	0	0	9/18 DAL	0	0	0	0/0	0	0	0	0
9/25 @NYG	5	5	0	0/0	0	0	0	0	9/25 @NYG	1	0	1	0/0	0	0	0	0
10/2 CLE	5	3	2	0/0	0	0	0	0	10/2 CLE	0	0	0	0/0	0	0	0	0
10/9 @BAL	7	7	0	0/0	0	0	0	0	10/9 @BAL	2	1	1	0.5/4	0	0	0	0
10/16 PHI	5	3	2	0/0	0	0	0	0	10/16 PHI	1	0	1	0/0	0	0	0	0
10/23 @DET	5	2	3	0/0	1	0	0	0	10/23 @DET	0	0	0	0/0	0	0	0	0
10/30 @CIN	5	4	1	0/0	0	0	0	1	10/30 @CIN	0	0	0	0/0	0	0	0	0
11/13 MIN	9	6	3	0/0	1	0	0	0	11/13 MIN	0	0	0	0/0	0	0	0	0
11/20 GB	1	0	1	0/0	0	0	0	0	11/20 GB	3	2	1	0/0	0	0	0	0
11/24 @DAL									11/24 @DAL								
12/4 @ARI									12/4 @ARI								
12/11 @PHI									12/11 @PHI								
12/19 CAR									12/19 CAR								
12/24 @CHI									12/24 @CHI								
1/1 NYG									1/1 NYG								
TOTALS	66	43	23	0/0	2	0	0	1	TOTALS	8	3	5	0.5/4	0	0	0	0

-			91 R	yan Kerrigan					-	94 Preston Smith								
	TOT	SOLO	ASST.	SACKS/YDS	PD	INT.	FR	FF		TOT	SOLO	ASST.	SACKS/YDS	PD	INT.	FR	FF	
9/12 PIT	2	2	0	1/12	0	0	0	1	9/12 PIT	3	0	3	0/0	0	0	0	0	
9/18 DAL	3	3	0	0.5/1	0	0	0	0	9/18 DAL	2	0	2	0.5/2.5	0	0	0	0	
9/25 @NYG	4	4	0	0/0	0	0	0	0	9/25 @NYG	5	4	1	0/0	1	0	0	0	
10/2 CLE	0	0	0	0/0	0	0	0	0	10/2 CLE	4	3	1	0/0	0	0	0	0	
10/9 @BAL	1	1	0	1/6	0	0	0	0	10/9 @BAL	1	1	0	0/0	0	0	0	0	
10/16 PHI	4	3	1	2.5/16	0	0	0	0	10/16 PHI	2	1	1	0.5/4.5	0	0	0	0	
10/23 @DET	1	1	0	1/8	0	0	0	0	10/23 @DET	2	2	0	1/6	0	0	0	0	
10/30 @CIN	3	3	0	1/8	1	0	0	0	10/30 @CIN	3	3	0	0/0	0	0	0	0	
11/13 MIN	3	1	2	0/0	0	0	0	0	11/13 MIN	4	2	2	2/16	1	1	0	0	
11/20 GB	1	1	0	1/10	0	0	0	0	11/20 GB	2	1	1	0/0	0	0	0	0	
11/24 @DAL									11/24 @DAL									
12/4 @ARI									12/4 @ARI									
12/11 @PHI									12/11 @PHI									
12/19 CAR									12/19 CAR									
12/24 @CHI									12/24 @CHI									
1/1 NYG									1/1 NYG									
TOTALS	22	19	3	8/61	1	0	0	1	TOTALS	28	17	11	4/29	2	1	0	0	

LINEBACKERS

			50 M	artrell Spaight				
	TOT	SOLO	ASST.	SACKS/YDS	PD	INT.	FR	FF
9/12 PIT	0	0	0	0/0	0	0	0	0
9/18 DAL		-		Inactive	•	•		
9/25 @NYG				Inactive				
10/2 CLE	0	0	0	0/0	0	0	0	0
10/9 @BAL	0	0	0	0/0	0	0	0	0
10/16 PHI	3	2	1	0/0	0	0	0	0
10/23 @DET	0	0	0	0/0	0	0	0	0
10/30 @CIN	0	0	0	0/0	0	0	0	0
11/13 MIN	0	0	0	0/0	0	0	0	0
11/20 GB	1	0	1	0/0	1	1	0	0
11/24 @DAL								
12/4 @ARI								
12/11 @PHI								
12/19 CAR								
12/24 @CHI								
1/1 NYG								
TOTALS	4	2	2	0/0	1	1	0	0

						Ι	EFF	ENSI	VE BACKS								
			41 V	Vill Blackmon					_			26 Bas	shaud Breeland				
	TOT	SOLO	ASST.	SACKS/YDS	PD	INT.	FR	FF		TOT	SOLO	ASST.	SACKS/YDS	PD	INT.	FR	FF
9/12 PIT	0	0	0	0/0	0	0	0	0	9/12 PIT	9	6	3	0/0	1	1	0	0
9/18 DAL	1	0	1	0/0	0	0	0	0	9/18 DAL	10	9	1	0/0	2	0	0	0
9/25 @NYG	3	2	1	0/0	0	0	0	1	9/25 @NYG	0	0	0	0/0	0	0	0	0
10/2 CLE	7	4	3	0/0	0	0	0	0	10/2 CLE		-		Inactive	-	-	-	
10/9 @BAL	2	2	0	0/0	0	0	0	0	10/9 @BAL				Inactive				
10/16 PHI	6	2	4	0.5/4	0	0	0	0	10/16 PHI	4	2	2	0/0	0	0	0	0
10/23 @DET	4	3	1	0/0	2	0	0	0	10/23 @DET	3	3	0	0/0	1	0	0	0
10/30 @CIN	0	0	0	0/0	0	0	0	0	10/30 @CIN	4	4	0	0/0	0	0	0	0
11/13 MIN	4	3	1	0/0	0	0	0	0	11/13 MIN	7	6	1	0/0	0	0	0	0
11/20 GB	2	2	0	0/0	0	0	0	0	11/20 GB	8	7	1	0/0	1	0	0	0
11/24 @DAL									11/24 @DAL								
12/4 @ARI									12/4 @ARI								
12/11 @PHI									12/11 @PHI								
12/19 CAR									12/19 CAR								
12/24 @CHI									12/24 @CHI								
1/1 NYG									1/1 NYG								
TOTALS	29	18	11	0.5/4	2	0	0	1	TOTALS	45	37	8	0/0	5	1	0	0

			30 Da	avid Bruton Jr.								36 5	Su'a Cravens				
	TOT	SOLO	ASST.	SACKS/YDS	PD	INT.	FR	FF		TOT	SOLO	ASST.	SACKS/YDS	PD	INT.	FR	FF
9/12 PIT	8	4	4	0/0	1	0	0	0	9/12 PIT	4	3	1	0/0	0	0	0	0
9/18 DAL	6	5	1	1/2	0	0	0	0	9/18 DAL	4	3	1	0/0	0	0	0	0
9/25 @NYG	9	8	1	0/0	1	0	0	0	9/25 @NYG	3	1	2	0/0	2	1	0	0
10/2 CLE	4	3	1	0/0	0	0	0	0	10/2 CLE	3	2	1	0/0	1	0	0	0
10/9 @BAL			Re	serve/Injured	-	•		10/9 @BAL Inactive							-		
10/16 PHI			Re	serve/Injured					10/16 PHI				Inactive				
10/23 @DET			Re	serve/Injured					10/23 @DET	1	1	0	0/0	0	0	0	0
10/30 @CIN			Re	serve/Injured					10/30 @CIN	2	2	0	1/4	1	0	0	0
11/13 MIN			Re	serve/Injured					11/13 MIN	5	2	3	0/0	0	0	0	0
11/20 GB			Re	serve/Injured					11/20 GB	5	3	2	0/0	1	0	0	0
11/24 @DAL									11/24 @DAL								
12/4 @ARI									12/4 @ ARI								
12/11 @PHI									12/11 @PHI								
12/19 CAR									12/19 CAR								
12/24 @CHI									12/24 @CHI								
1/1 NYG									1/1 NYG								
TOTALS	27	20	7	1/2	2	0	0	0	TOTALS	27	17	10	1/4	5	1	0	0

-			47 Qı	uinton Dunbar					-			22 De	shazor Everett				
	TOT	SOLO	ASST.	SACKS/YDS	PD	INT.	FR	FF		TOT	SOLO	ASST.	SACKS/YDS	PD	INT.	FR	FF
9/12 PIT	0	0	0	0/0	0	0	0	0	9/12 PIT	0	0	0	0/0	0	0	0	0
9/18 DAL	0	0	0	0/0	0	0	0	0	9/18 DAL	1	1	0	0/0	0	0	0	0
9/25 @NYG	3	3	0	0/0	1	1	0	0	9/25 @NYG	0	0	0	0/0	0	0	0	0
10/2 CLE	3	2	1	0/0	0	0	1	0	10/2 CLE	0	0	0	0/0	0	0	0	0
10/9 @BAL	5	5	0	0/0	0	0	0	0	10/9 @BAL	1	1	0	0/0	0	0	0	0
10/16 PHI	1	1	0	0/0	0	0	0	0	10/16 PHI	0	0	0	0/0	0	0	0	0
10/23 @DET	3	2	1	0/0	0	0	0	0	10/23 @DET	0	0	0	0/0	0	0	0	0
10/30 @CIN	2	2	0	0/0	0	0	0	0	10/30 @CIN	0	0	0	0/0	0	0	0	0
11/13 MIN	1	1	0	0/0	0	0	0	0	11/13 MIN	1	1	0	0/0	0	0	0	0
11/20 GB	0	0	0	0/0	0	0	0	0	11/20 GB	1	1	0	0/0	0	0	0	0
11/24 @DAL									11/24 @DAL								
12/4 @ARI									12/4 @ARI								
12/11 @PHI									12/11 @PHI								
12/19 CAR									12/19 CAR								
12/24 @CHI									12/24 @CHI								
1/1 NYG									1/1 NYG								
TOTALS	18	16	2	0/0	1	1	1	0	TOTALS	4	4	0	0/0	0	0	0	0

						Ι	DEFE	ENSI	VE BACKS								
			38 F	Kendall Fuller								23 I	DeAngelo Hall				
	TOT	SOLO	ASST.	SACKS/YDS	PD	INT.	FR	FF		TOT	SOLO	ASST.	SACKS/YDS	PD	INT.	FR	FF
9/12 PIT				Inactive					9/12 PIT	6	3	3	0/0	0	0	0	0
9/18 DAL				Inactive					9/18 DAL	5	3	2	0/0	1	0	0	0
9/25 @NYG				Inactive					9/25 @NYG	5	4	1	0/0	0	0	0	0
10/2 CLE	8	7	1	0/0	0	0	0	0	10/2 CLE			Re	serve/Injured		-		
10/9 @BAL	3	3	0	0/0	1	0	0	0	10/9 @BAL			Re	serve/Injured				
10/16 PHI	3	1	2	0/0	0	0	0	0	10/16 PHI			Re	serve/Injured				
10/23 @DET	0	0	0	0/0	0	0	0	0	10/23 @DET			Re	serve/Injured				
10/30 @CIN	7	7	0	0/0	0	0	0	0	10/30 @CIN			Re	serve/Injured				
11/13 MIN	5	4	1	0/0	1	0	0	0	11/13 MIN			Re	serve/Injured				
11/20 GB	3	2	1	0/0	0	0	0	0	11/20 GB			Re	serve/Injured				
11/24 @DAL									11/24 @DAL								
12/4 @ARI									12/4 @ARI								
12/11 @PHI									12/11 @PHI								
12/19 CAR									12/19 CAR								
12/24 @CHI									12/24 @CHI								
1/1 NYG									1/1 NYG								
TOTALS	29	24	5	0/0	2	0	0	0	TOTALS	16	10	6	0/0	1	0	0	0

			29 D	uke Ihenacho								24.	Josh Norman				
	TOT	SOLO	ASST.	SACKS/YDS	PD	INT.	FR	FF		TOT	SOLO	ASST.	SACKS/YDS	PD	INT.	FR	FF
9/12 PIT				Inactive					9/12 PIT	6	3	3	0/0	2	0	0	0
9/18 DAL	0	0	0	0/0	0	0	0	0	9/18 DAL	5	4	1	0/0	3	0	0	1
9/25 @NYG	3	3	0	0/0	0	0	0	0	9/25 @NYG	6	5	1	0/0	2	0	0	0
10/2 CLE	2	2	0	0/0	0	0	0	0	10/2 CLE	6	4	2	0/0	1	1	0	0
10/9 @BAL	9	8	1	0/0	1	0	0	0	10/9 @BAL	1	1	0	0/0	0	0	0	0
10/16 PHI	4	3	1	0/0	0	0	0	0	10/16 PHI	2	0	2	0/0	0	0	0	0
10/23 @DET	1	1	0	0/0	0	0	0	0	10/23 @DET	1	1	0	0/0	0	0	0	0
10/30 @CIN	4	4	0	0/0	1	0	0	0	10/30 @CIN	6	6	0	0/0	3	0	0	0
11/13 MIN	2	2	0	0/0	0	0	0	0	11/13 MIN	3	2	1	0/0	0	0	0	0
11/20 GB	1	1	0	0/0	0	0	0	0	11/20 GB	3	3	0	0/0	0	0	0	1
11/24 @DAL									11/24 @DAL								
12/4 @ARI									12/4 @ARI								
12/11 @PHI									12/11 @PHI								
12/19 CAR									12/19 CAR								
12/24 @CHI									12/24 @CHI								
1/1 NYG									1/1 NYG								
TOTALS	26	24	2	0/0	2	0	0	0	TOTALS	39	29	10	0/0	11	1	0	2

			35 Da	shaun Phillips								20	Greg Toler				
	TOT	SOLO	ASST.	SACKS/YDS	PD	INT.	FR	FF		TOT	SOLO	ASST.	SACKS/YDS	PD	INT.	FR	FF
9/12 PIT	2	1	1	0/0	0	0	0	0	9/12 PIT	0	0	0	0/0	0	0	0	0
9/18 DAL	5	3	2	0/0	0	0	1	0	9/18 DAL	1	0	1	0/0	0	0	0	0
9/25 @NYG	0	0	0	0/0	0	0	0	0	9/25 @NYG	1	1	0	0/0	0	0	1	0
10/2 CLE				Inactive					10/2 CLE	0	0	0	0/0	0	0	0	0
10/9 @BAL				Inactive					10/9 @BAL	4	4	0	0/0	0	0	0	0
10/16 PHI				Inactive					10/16 PHI	0	0	0	0/0	0	0	0	0
10/23 @DET				Inactive					10/23 @DET	0	0	0	0/0	1	0	0	0
10/30 @CIN				Inactive					10/30 @CIN	0	0	0	0/0	0	0	0	0
11/13 MIN			No	t With Team					11/13 MIN	0	0	0	0/0	0	0	0	0
11/20 GB			Pr	actice Squad					11/20 GB	0	0	0	0/0	0	0	0	0
11/24 @DAL									11/24 @DAL								
12/4 @ ARI									12/4 @ARI								
12/11 @PHI									12/11 @PHI								
12/19 CAR									12/19 CAR								
12/24 @CHI									12/24 @CHI								
1/1 NYG									1/1 NYG								
TOTALS	7	4	3	0/0	0	0	1	0	TOTALS	6	5	1	0/0	1	0	1	0

							Delet	ENSI	VE BACKS								
			45	Josh Evans					_			39 Do	nte Whitner Sr.				
	TOT	SOLO	ASST.	SACKS/YDS	PD	INT.	FR	FF		TOT	SOLO	ASST.	SACKS/YDS	PD	INT.	FR	FF
9/12 PIT			No	ot With Team					9/12 PIT			No	t With Team				
9/18 DAL			No	ot With Team					9/18 DAL			No	t With Team				
9/25 @NYG			No	ot With Team					9/25 @NYG			No	t With Team				
10/2 CLE			No	ot With Team					10/2 CLE			No	t With Team				
10/9 @BAL	0	0	0	0/0	0	0	0	0	10/9 @BAL	0	0	0	0/0	0	0	0	0
10/16 PHI	1	0	1	0/0	0	0	0	0	10/16 PHI	4	4	0	0/0	0	0	0	0
10/23 @DET			-	Inactive					10/23 @DET	8	4	4	0/0	0	0	0	0
10/30 @CIN			No	ot With Team					10/30 @CIN	9	8	1	0/0	0	0	0	0
11/13 MIN			No	ot With Team					11/13 MIN	8	6	2	0/0	0	0	0	0
11/20 GB			No	ot With Team					11/20 GB	10	8	2	0/0	0	0	0	0
11/24 @DAL									11/24 @DAL								
12/4 @ARI									12/4 @ARI								
12/11 @PHI									12/11 @PHI								
12/19 CAR									12/19 CAR								
12/24 @CHI									12/24 @CHI								
1/1 NYG									1/1 NYG								
TOTALS	1	0	1	0/0	0	0	0	0	TOTALS	39	30	9	0/0	0	0	0	0

NO. YDS AVG. FC LG TD NO. YDS AVG. FC LG TD													
			41 Will E	Blackmon						25 Chris	Гhompson		
	NO.	YDS	AVG.	FC	LG	TD		NO.	YDS	AVG.	FC	LG	TD
9/12 PIT	1	29	29.0	0	29	0	9/12 PIT	0	0	-	0	0	0
9/18 DAL	0	0	-	0	0	0	9/18 DAL	1	28	28.0	0	28	0
9/25 @NYG	0	0	-	0	0	0	9/25 @NYG	1	25	25.0	0	25	0
10/2 CLE	0	0	-	0	0	0	10/2 CLE	1	26	26.0	0	26	0
10/9 @BAL	1	45	45.0	0	45	0	10/9 @BAL	0	0	-	0	0	0
10/16 PHI	1	18	18.0	0	18	0	10/16 PHI	2	34	17.0	0	22	0
10/23 @DET	0	0	-	0	0	0	10/23 @DET	0	0	-	0	0	0
10/30 @CIN	0	0	-	0	0	0	10/30 @CIN	3	53	17.7	0	19	0
11/13 MIN	0	0	-	0	0	0	11/13 MIN	1	27	27.0	0	27	0
11/20 GB	0	0	-	0	0	0	11/20 GB	2	40	20.0	0	24	0
11/24 @DAL							11/24 @DAL						
12/4 @ARI							12/4 @ ARI						
12/11 @PHI							12/11 @PHI						
12/19 CAR							12/19 CAR						
12/24 @CHI							12/24 @CHI						
1/1 NYG							1/1 NYG						
TOTALS	3	92	30.7	0	45	0	TOTALS	11	233	21.2	0	28	0

			19 Rash	ad Ross						84 Nile	es Paul		
	NO.	YDS	AVG.	FC	LG	TD		NO.	YDS	AVG.	FC	LG	TD
9/12 PIT			Inac	ctive			9/12 PIT	0	0	0.0	0	0	0
9/18 DAL			Inac	ctive			9/18 DAL	1	14	14.0	0	14	0
9/25 @NYG	0	0	-	0	0	0	9/25 @NYG	0	0	-	0	0	0
10/2 CLE	0	0	-	0	0	0	10/2 CLE	0	0	-	0	0	0
10/9 @BAL	0	0	-	0	0	0	10/9 @BAL	0	0	-	0	0	0
10/16 PHI	0	0	-	0	0	0	10/16 PHI	0	0	-	0	0	0
10/23 @DET			Inac	tive		•	10/23 @DET	0	0	-	0	0	0
10/30 @CIN			Inac	ctive			10/30 @CIN	0	0	-	0	0	0
11/13 MIN	1	22	22.0	0	22	0	11/13 MIN		_	Reserve	/Injured		
11/20 GB		•	Inac	ctive		•	11/20 GB			Reserve	/Injured		
11/24 @DAL							11/24 @DAL						
12/4 @ARI							12/4 @ARI						
12/11 @PHI							12/11 @PHI						
12/19 CAR							12/19 CAR						
12/24 @CHI							12/24 @CHI						
1/1 NYG							1/1 NYG						
TOTALS	1	22	22.0	0	22	0	TOTALS	1	14	14.0	0	14	0

13 Maurice Harris **YDS** NO. AVG. LG TD 9/12 PIT Practice Squad 9/18 DAL Practice Squad 9/25 @NYG Practice Squad 10/2 CLE Practice Squad 10/9 @BAL Practice Squad 10/16 PHI Practice Squad 10/23 @DET 0 0 0 0 0 10/30 @CIN 17 17.0 0 0 0 11/13 MIN 0 0 0 0 0 11/20 GB 0 0 0 0 0 11/24 @DAL 12/4 @ARI 12/11 @PHI 12/19 CAR 12/24 @CHI 1/1 NYG TOTALS 1 17 17.0 0 0 0

						PUNT F	RETURNS						
			80 Jamison	n Crowder						19 Rash	ad Ross		
	NO.	YDS	AVG.	FC	LG	TD		NO.	YDS	AVG.	FC	LG	TD
9/12 PIT	1	17	17.0	1	17	0	9/12 PIT			Inac	tive		
9/18 DAL	2	30	15.0	0	21	0	9/18 DAL			Inac	tive		
9/25 @NYG	2	58	29.0	0	50	0	9/25 @NYG	0	0	-	0	0	0
10/2 CLE	0	0	-	0	0	0	10/2 CLE	0	0	-	0	0	0
10/9 @BAL	2	89	44.5	1	85t	1	10/9 @BAL	0	0	-	0	0	0
10/16 PHI	3	13	4.3	2	8	0	10/16 PHI	0	0	-	0	0	0
10/23 @DET	0	0	-	0	0	0	10/23 @DET			Inac	tive		
10/30 @CIN	2	23	11.5	2	23	0	10/30 @CIN			Inac	tive		
11/13 MIN	2	6	3.0	3	5	0	11/13 MIN	0	0	-	0	0	0
11/20 GB	1	8	8.0	1	8	0	11/20 GB	0	0	-	0	0	0
11/24 @DAL							11/24 @DAL						
12/4 @ ARI							12/4 @ARI						
12/11 @PHI							12/11 @PHI						
12/19 CAR							12/19 CAR						
12/24 @CHI							12/24 @CHI						
1/1 NYG							1/1 NYG						
TOTALS	15	244	16.3	10	85	1	TOTALS	0	0	0	0	0	0

			47 Quinto	n Dunbar						41 Will F	Blackmon		
	NO.	YDS	AVG.	FC	LG	TD		NO.	YDS	AVG.	FC	LG	TD
9/12 PIT	0	0	-	0	0	0	9/12 PIT	0	0	-	0	0	0
9/18 DAL	0	0	-	0	0	0	9/18 DAL	0	0	-	0	0	0
9/25 @NYG	1	0	0.0	0	0	0	9/25 @NYG	0	0	-	0	0	0
10/2 CLE	0	0	-	0	0	0	10/2 CLE	0	0	-	0	0	0
10/9 @BAL	0	0	-	0	0	0	10/9 @BAL	0	0	-	0	0	0
10/16 PHI	0	0	-	0	0	0	10/16 PHI	0	0	-	0	0	0
10/23 @DET	0	0	-	0	0	0	10/23 @DET	1	16	16.0	1	16	0
10/30 @CIN	0	0	-	0	0	0	10/30 @CIN	0	0	-	0	0	0
11/13 MIN	0	0	-	0	0	0	11/13 MIN	0	0	-	0	0	0
11/20 GB	0	0	-	0	0	0	11/20 GB	0	0	-	0	0	0
11/24 @DAL							11/24 @DAL						
12/4 @ARI							12/4 @ ARI						
12/11 @PHI							12/11 @PHI						
12/19 CAR							12/19 CAR						
12/24 @CHI							12/24 @CHI						
1/1 NYG							1/1 NYG						
TOTALS	1	0	0.0	0	0	0	TOTALS	1	16	16.0	1	16	0

]	KICK	CINC	G											
												3 D	ıstin	Hop	kins											
				Uı	ıder	20	20	-29	Yds	30	-39	Yds	40	-49	Yds	50)+ Y	ds		Tota	ıl	OPPO	NENTS	' KICKOI	F RET	URNS
	XP	-	XPA	FG	-	FGA	FG	-	FGA	FG	-	FGA	FG	-	FGA	FG	-	FGA	FG	-	FGA	NO.	YDS	AVG.	TB	TD
9/12 PIT	1	-	1	0	-	0	0	-	0	2	-	2	1	-	1	0	-	0	3	-	3	1	18	18.0	4	0
9/18 DAL	2	-	2	0	-	0	2	-	2	1	-	1	0	-	0	0	-	0	3	-	3	2	52	26.0	4	0
9/25 @NYG	2	-	2	0	-	0	1	-	1	2	-	2	2	-	2	0	-	0	5	-	5	1	15	15.0	7	0
10/2 CLE	4	-	4	0	-	0	0	-	0	0	-	0	1	-	1	0	-	0	1	-	1	1	17	17.0	5	0
10/9 @BAL	1	-	2	0	-	0	1	-	1	0	-	0	0	-	0	0	-	1	1	-	2	1	19	19.0	3	0
10/16 PHI	3	-	3	0	-	0	0	-	0	1	-	1	0	-	0	1	-	1	2	-	2	2	111	55.5	4	1
10/23 @DET	2	-	2	0	-	0	0	-	0	1	-	1	0	-	1	0	-	0	1	-	2	0	0	-	3	0
10/30 @CIN	3	-	3	0	-	0	1	-	1	0	-	1	1	-	1	0	-	1	2	-	4	1	65	65.0	5	0
11/13 MIN	2	-	2	0	-	0	1	-	1	2	-	2	0	-	0	1	-	1	4	-	4	2	44	22.0	5	0
11/20 GB	3	-	4	0	-	0	0	-	0	1	-	1	0	-	0	0	-	0	1	-	1	4	32	8.0	4	0
11/24 @DAL																										
12/4 @ ARI																										
12/11 @PHI																										
12/19 CAR																										
12/24 @CHI																										
1/1 NYG																										
TOTALS	23	-	25	0	-	0	6	-	6	10	-	11	5	-	6	2	-	4	23	-	27	15	373	24.9	44	1
	9	2.09	%		0.09	%	1	00.0)%		90.99	%	8	33.3	%		50.0	%		85.2	.%					

						PUNTI	NG						
						5 Tress	Way						
				GROSS	NET		INSIDE			OPPONEN	TS' PUNT	RETURNS	
	NO.	YDS	LG	AVG.	AVG.	TB	20	BLK	NO.	YDS	AVG.	FC	TD
9/12 PIT	1	27	27	27.0	27.0	0	1	0	0	0	-	1	0
9/18 DAL	2	75	43	37.5	34.0	0	1	0	1	7	7.0	0	0
9/25 @NYG	2	91	56	45.5	38.5	0	0	0	1	14	14.0	0	0
10/2 CLE	3	146	59	48.7	42.0	0	2	0	2	20	10.0	0	0
10/9 @BAL	6	253	61	42.2	35.5	2	2	0	1	0	0.0	0	0
10/16 PHI	4	211	58	52.8	40.0	1	1	0	3	31	10.3	0	0
10/23 @DET	2	86	59	43.0	33.0	1	1	0	0	0	-	1	0
10/30 @CIN	3	128	51	42.7	39.7	0	1	0	3	9	3.0	0	0
11/13 MIN	2	92	51	46.0	43.5	0	0	0	1	5	5.0	1	0
11/20 GB	3	114	46	38.0	34.7	0	1	0	1	10	10.0	1	0
11/24 @DAL													
12/4 @ARI													
12/11 @PHI													
12/19 CAR													
12/24 @CHI													
1/1 NYG													
TOTALS	28	1223	61	43.7	37.4	4	10	0	13	96	7.4	4	0

			TAKEAWAYS			
			REDSKINS			
	TAKEAWAY	FORCED BY	REC'D BY/INTERCEPTOR	DOWN-DIST-YD LINE-QT	RT YDS	PTS OFF
9/12 PIT	Interception	(Ben Roethlisberger)	Bashaud Breeland	2-10-WAS 46-1	26	3
9/18 DAL	Fumble	Josh Norman (Ezekiel Elliott)	Dashaun Phillips	2-1-DAL 34-3	0	3
9/25 @NYG	Fumble	Will Blackmon (Shane Vereen)	Greg Toler	2-27-WAS 47-2	0	0
9/25 @NYG	Interception	(Eli Manning)	Quinton Dunbar	1-10-WAS 15-4	0	0
9/25 @NYG	Interception	(Eli Manning)	Su'a Cravens	1-10-NYG 39-4	2	0
10/2 CLE	Fumble	Will Compton (Malcolm Johnson)	Quinton Dunbar	1-10-WAS 16-3	0	7
10/2 CLE	Fumble	Ziggy Hood (Duke Johnson)	Will Compton	2-2-50-4	0	0
10/2 CLE	Interception	(Cody Kessler)	Josh Norman	2-2-CLE 10-4	1	7
10/9 @BAL	Fumble	Ty Nsekhe (C.J. Mosley)	(Touchback)	2-8-WAS 3-3	0	3
10/16 PHI			None			
10/23 @DET			None			
10/30 @CIN	Interception	(Andy Dalton)	Will Compton	2-10-WAS 20-4	0	7
10/30 @CIN	Fumble	Chris Baker (Andy Dalton)	Anthony Lanier II	3-1-CIN 46-OT	0	0
11/13 MIN	Interception	(Sam Bradford)	Preston Smith	2-10-WAS 39-4	22	3
11/20 GB	Fumble	Josh Norman (Jared Cook)	Will Compton	2-2-WAS 38-4	0	7

OPPONENTS

Martrell Spaight

4-2-GB 33-4

8

0

(Brett Hundley)

Interception

11/20 GB

			OFFUNENTS			
	TAKEAWAY	FORCED BY (REDSKIN)	REC'D BY/INTERCEPTOR	DOWN-DIST-YD LINE-QT	RT YDS	PTS OFF
9/12 PIT	Interception	(Kirk Cousins)	Ryan Shazier	1-10-WAS 44-3	0	7
9/12 PIT	Interception	(Kirk Cousins)	James Harrison	3-3-PIT 3-4	0	0
9/18 DAL	Interception	(Kirk Cousins)	Barry Church	3-6-DAL 6-4	0	7
9/25 @NYG	Fumble	(Quinton Dunbar muffed punt)	Dwayne Harris	4-6-NYG 29-1	0	7
10/2 CLE	Interception	(Kirk Cousins)	Jamar Taylor	1-10-WAS 25-2	29	7
10/9 @BAL	Fumble	Zachary Orr (Matt Jones)	Zachary Orr	1-10-WAS 17-2	0	0
10/9 @BAL	Interception	(Kirk Cousins)	C.J. Mosley	2-8-WAS 3-3	12	0
10/16 PHI	Interception	(Kirk Cousins)	Malcolm Jenkins	1-10-PHI 38-2	64t	7
10/23 @DET	Fumble	Brandon Copeland (Matt Jones)	Tavon Wilson	1-7-DET 7-1	0	3
10/23 @DET	Fumble	Khyri Thornton (Kirk Cousins)	Kerry Hyder	3-1-DET 34-3	0	3
10/30 @CIN	Interception	(Kirk Cousins)	George Iloka	3-14-WAS 37-2	0	0
11/13 MIN	Fumble	Linval Joseph (Chris Thompson)	Everson Griffen	1-10-WAS 25-2	0	6
11/20 GB			None			

SCORING DRIVES REDSKINS OBTAINED SCORING PLAY DRIVE TIME **PLAYS** YDS WAS-OPP OT REMAINING 9/12 PIT Punt D. Hopkins 31 vd. Field Goal 3-0 6:01 9/12 PIT Interception D. Hopkins 40 yd. Field Goal 5 14 2:38 6-0 1 1:13 9/12 PIT Kickoff D. Hopkins 34 yd. Field Goal 9 52 5:00 9-24 3 6:01 9/12 PIT Punt C. Thompson 1 yd. run (D. Hopkins kick) 77 2:18 16-24 4 13:05 9/18 DAL Kickoff M. Jones 14 yd. run (D. Hopkins kick) 8 75 3:31 7-10 2 13:08 9/18 DAL Kickoff D. Hopkins 36 vd. Field Goal 12 10-13 56 4:08 2 0:31 9/18 DAL Kickoff 8 75 17-13 3 J. Crowder 11 yd. pass from K. Cousins (D. Hopkins kick) 3.44 11:16 9/18 DAL 27 20-20 Kickoff 7 3:35 3 D. Hopkins 29 yd. Field Goal 2:06 9/18 DAL Fumble D. Hopkins 22 yd. Field Goal 5 30 1:35 23-20 3 0:07 9/25 @NYG Kickff D. Hopkins 49 yd. Field Goal 29 2:43 3-7 9:35 1 9/25 @NYG Kickoff D. Hopkins 33 yd. Field Goal 11 60 5:45 6-14 1 0:25 9/25 @NYG Punt D. Hopkins 45 vd. Field Goal 7 9 3:58 9-14 2 8:34 Kickoff 2 9/25 @NYG D. Jackson 44 yd. pass from K. Cousins (D. Hopkins kick) 2 75 16-21 0.323:40 Punt 9/25 @NYG J. Crowder 55 yd. pass from K. Cousins (D. Hopkins kick) 3 50 1:17 23-21 3 9:45 9/25 @NYG Kickoff D. Hopkins 25 yd. Field Goal 15 68 6:32 26-24 4 14:57 6:02 9/25 @NYG Kickoff 10 29-27 4 D. Hopkins 37 yd. Field Goal 56 1:51 10/2 CLE Kickoff J. Reed 8 yd. pass from K. Cousins (D. Hopkins kick) 12 75 7:20 7-0 7:40 10/2 CLE Punt J. Reed 9 yd. pass from K. Cousins (D. Hopkins kick) 8 80 4:14 14-0 0:27 1 10/2 CLE Kickoff D. Hopkins 49 yd. Field Goal 10 32 5:26 17-14 2 2:29 10/2 CLE Fumble C. Thompson 5 yd. pass from K. Cousins (D. Hopkins kick) 10 91 5:28 24-20 4 10:39 10/2 CLE M. Jones 1 yd. run (D. Hopkins kick) 39 2:03 31-20 Interception 4 4:25 4 10/9 @BAL Punt P. Garçon 21 yd. pass from K. Cousins (D. Hopkins kick) 3 50 1:33 13-10 3 8:28 10/9 @BAL 3 Fumble D. Hopkins 27 vd. Field Goal 11 5.55 16-10 0.1410/16 PHI Punt J. Crowder 16 yd. pass from K. Cousins (D. Hopkins kick) 3 71 1:31 7-0 0:51 Punt 10/16 PHI V. Davis 13 yd. pass from K. Cousins (D. Hopkins kick) 9 90 5:31 14-0 2 7:48 10/16 PHI Kickoff M. Jones 1 yd. run (D. Hopkins kick) 13 75 3:49 21-14 2 0:06 65 3 10/16 PHI Kickoff 12 24-14 D. Hopkins 32 yd. Field Goal 6:20 8:40 10/16 PHI Kickoff D. Hopkins 50 yd. Field Goal 58 27-17 4 7 3:13 9:43 10/23 @DET Punt D. Hopkins 38 yd. Field Goal 3-3 10 51 3:17 2 0:00 10/23 @DET Kickoff R. Kelley 1 yd. pass from K. Cousins (D. Hopkins kick) 9 75 4:50 10-13 4 8:20 10/23 @DET Punt K. Cousins 19 yd. run (D. Hopkins kick) 9 76 4:15 17-13 4 1:05 10/30 @CIN Kickoff R. Kelley 4 yd. run (D. Hopkins kick) 15 80 7:22 7-0 7:38 1 10/30 @CIN Punt D. Hopkins 20 yd. Field Goal 9 77 4:04 10-7 2 8:16 10/30 @CIN J. Reed 23 yd. pass from K. Cousins (D. Hopkins kick) 91 3 Kickoff 5 2:13 17-20 3:02 7 83 10/30 @CIN Interception J. Crowder 33 yd. pass from K. Cousins (D. Hopkins kick) 4:18 24-20 4 9:30 10/30 @CIN Punt D. Hopkins 40 yd. Field Goal 10 45 2:08 27-27 1:07 11/13 MIN Punt J. Crowder 4 yd. pass from K. Cousins (D. Hopkins kick) 10 1 68 4:19 9:04 7-0 11/13 MIN 9 2 Punt V. Davis 38 yd. pass from K. Cousins (D. Hopkins kick) 91 4:58 14-0 14:18 11/13 MIN Kickoff D. Hopkins 30 yd. Field Goal 12 55 17-20 3 8:53 6:07 11/13 MIN Punt D. Hopkins 37 yd. Field Goal 49 5:16 20-20 3 11 0.3811/13 MIN Punt 7 60 23-20 4 D. Hopkins 50 yd. Field Goal 3:21 9:33 11/13 MIN Interception D. Hopkins 28 yd. Field Goal 8 32 26-20 4 2:31 3:13 D. Jackson 17 yd. pass from K. Cousins (D. Hopins kick) 11/20 GB Punt 55 3:52 7-0 1 2:56 8 11/20 GB Kickoff R. Kelley 10 yd. run (Two-Point failed) 8 75 2:58 13-10 2 0:39 11/20 GB Kickoff D. Hopkins 37 yd. Field Goal 9 53 5:37 16-10 3 9:23 11/20 GB Missed Field Goal J. Crowder 44 yd. pass from K. Cousins (Two-Point failed) 7 74 3:34 22-10 3 2:00 11/20 GB Kickoff P. Garçon 70 yd. pass from K. Cousins (D. Hopkins kick) 2 75 0:26 29-17 4 14:25 11/20 GB Kickoff R. Kelley 1 yd. run (Kick failed) 11 81 6:10 35-17 4 3:54 11/20 GB Fumble R. Kelley 4 yd. run (D. Hopkins kick) 0:25 42-24 2:26

SCORING DRIVES **OPPONENTS** OBTAINED SCORING PLAY DRIVE TIME WAS-OPP QT REMAINING PLAYS YDS 9/12 PIT Kickoff A. Brown 29 yd. pass from B. Roethlisberger (C. Boswell kick) 5:58 9/12 PIT 2 Downs E. Rogers 3 yd. pass from B. Roethlisberger (C. Boswell kick) 14 67 5:52 6-14 0:31 Kickoff 9/12 PIT C. Boswell 46 yd. Field Goal 3:42 8 47 6-17 3 11:23 9/12 PIT Interception 5 75 2:04 6-24 3 7:08 A. Brown 26 yd. pass from B. Roethlisberger (C. Boswell kick) 9/12 PIT 13 Kickoff D. Williams 15 yd. run (C. Boswell kick) 73 7:13 16-31 4 5:55 Downs 2:23 9/12 PIT D. Williams 6 yd. run (C. Boswell kick) 6 45 16-38 4 1:54 9/18 DAL Kickoff D. Bailey 22 yd. Field Goal 13 76 5:35 0-3 9:25 9/18 DAL Punt E. Elliott 1 yd. run (D. Bailey kick) 94 5:13 0-10 1 1:39 9/18 DAL Punt 4:31 D. Bailey 31 yd. Field Goal 10 43 7-13 2 4:34 9/18 DAL Kickoff D. Prescott 6 yd. run (D. Bailey kick) 10 75 5:35 17-20 3 5:41 9/18 DAL A. Morris 4 yd. run (D. Bailey kick) 80 5:50 23-27 4:45 Interception 11 1:05 12:18 9/25 @NYG Muffed Punt S. Vereen 1 yd. run (J. Brown kick) 3 28 0 - 71 9/25 @NYG Kickoff S. Shepard 23 yd. pass from E. Manning (J. Brown kick) 8 75 3:25 3-14 1 6:10 9/25 @NYG Kickoff O. Darkwa 2 yd. run (J. Brown kick) 8 75 4:22 9-21 2 4:12 9/25 @NYG Kickoff J. Brown 29 yd. Field Goal 9 3:16 23-24 3 64 6:29 9/25 @NYG Punt J. Brown 30 yd. Field Goal a 58 3:07 26-27 4 7:53 10/2 CLE 12 5:54 2 Kickoff I. Crowell 2 yd. run (C. Parkey kick) 81 14-7 9:33 10/2 CLE 2 Interception T. Pryor 9 yd. pass from C. Kessler (C. Parkey kick) 3 12 1:25 14-14 7:55 10/2 CLE Kickoff C. Parkey 51 yd. Field Goal 7 42 2:29 17-17 2 0:00 10/2 CLE Kickoff 48 5:35 17-20 3 9:25 C. Parkey 45 yd. Field Goal 11 10/9 @BAL C. Gillmore 7 yd. pass from J. Flacco (J. Tucker kick) 4:47 Kickoff 9 75 0-7 1 10:13 10/9 @BAL Kickoff J. Tucker 31 vd. Field Goal 12 71 4:56 6-10 2 14:56 10/16 PHI Punt C. Sturgis 38 yd. Field Goal 9 70 3:50 24-17 4 12:56 10/16 PHI Kickoff C. Sturgis 28 yd. Field Goal 8 4:23 27-20 4 5:20 69 10/23 @DET Fumble M. Prater 43 yd. Field Goal 10 55 5:43 0-3 2 9:37 10/23 @DET Punt Z. Zenner 1 yd. run (M. Prater kick) 7 86 2:53 3-10 3 7:20 10/23 @DET Fumble M. Prater 27 yd. Field Goal 10 53 5:12 3-13 4 13:10 10/23 @DET Kickoff A. Boldin 18 yd. pass from M. Stafford (M. Prater kick) 6 75 0:49 17-20 4 0:16 10/30 @ CIN Kickoff G. Bernard 8 yd. run (M. Nugent kick) 36 3:47 7-7 3:47 1 10/30 @ CIN Kickoff T. Eifert 15 yd. pass from A. Dalton (kick failed) 11 75 4:18 10-13 3 10:42 10/30 @ CIN Punt 3:58 10 64 10-20 3 5:15 A. Dalton 1 yd. run (M. Nugent kick) 10/30 @ CIN J. Hill 1 yd. run (M. Nugent kick) Kickoff 75 2:36 24-27 4 6:54 11/13 MIN M. Asiata 1 yd. run (B. Walsh kick) 8 3:52 2 Punt 67 14-7 5:39 7 11/13 MIN 2 Punt K. Rudolph 20 yd. pass from S. Bradford (B. Walsh kick) 75 2:40 14-14 0:58 A. Thielen 3 yd. pass from S. Bradford (kick failed) 2 11/13 MIN Fumble 4 33 0:50 14-20 0:00 11/20 GB Kickoff J. Nelson 13 yd. pass from A. Rodgers (M. Crosby kick) 17 75 8:29 7-7 2 9:27 11/20 GB Punt M. Crosby 36 yd. Field Goal 9 5:22 2 38 7-10 3:37 11/20 GB Kickoff 6 2:09 4 J.Starks 31 yd. pass from A.Rodgers (M.Crosby kick) 75 22-17 14:51 11/20 GB Kickoff J. Cook 6 yd. pass from A. Rodgers (M. Crosby kick) 8 82 4:21 29-24 10:04

									RESULTS						
				FIELD	GOAL	PU	NTS	-	KINS LOST DRIVI	E		DRIVE ENDS	ľ		
	Total	TD	FG	Missed	Blk	No.	Blk	Downs	Fumble	Int.	Safety	Half/Game	Pts.	Scoring %	1st Drive
9/12 PIT	10	1	3	0	0	1	0	2	0	2	0	1/0	16	40.0%	Punt
9/18 DAL	10	2	3	0	0	2	0	1	0	1	0	0/1	23	50.0%	Punt
9/25 @NYG	11	2	5	0	0	2	0	0	0	0	0	1/1	29	63.6%	Field Goal
10/2 CLE	9	4	1	0	0	3	0	0	0	1	0	0/0	31	55.6%	Touchdown
10/9 @BAL	13	1	1	1	0	6	0	1	1	1	0	0/1	16	15.4%	Punt
10/16 PHI	11	3	2	0	0	4	0	0	0	1	0	0/1	27	45.5%	Punt
10/23 @DET	9	2	1	1	0	2	0	0	2	0	0	0/1	17	33.3%	Punt
10/30 @CIN	14	3	2	2	0	3	0	2	0	1	0	1/0	27	35.7%	Touchdown
11/13 MIN	10	2	4	0	0	2	0	0	1	0	0	0/1	26	60.0%	Touchdown
11/20 GB	11	6	1	0	0	3	0	0	0	0	0	0/1	42	63.6%	Punt
11/24 @DAL															
12/4 @ARI															
12/11 @PHI															
12/19 CAR															
12/24 @CHI															
1/1 NYG															
TOTALS	108	26	23	4	0	28	0	6	4	7	0	3/7	254	45.4%	

•	٦ı	DI	D	a	N	E	N	n	٦

											_				
				FIELD	GOAL	PU	NTS	I	OST DRIVI	E		DRIVE ENDS			
	Total	TD	FG	Missed	Blk	No.	Blk	Downs	Fumble	Int.	Safety	Half/Game	Pts.	Scoring %	1st Drive
9/12 PIT	10	5	1	0	0	2	0	0	0	1	0	0/1	38	60.0%	Punt
9/18 DAL	10	3	2	0	0	3	0	0	1	0	0	1/0	27	50.0%	Field Goal
9/25 @NYG	11	3	2	0	0	3	0	0	1	2	0	0/0	27	45.5%	Punt
10/2 CLE	10	2	2	0	0	1	0	1	2	1	0	0/1	20	40.0%	Punt
10/9 @BAL	13	1	1	0	0	8	0	2	0	0	0	1/0	10	15.4%	Touchdown
10/16 PHI	10	1	2	0	0	6	0	0	0	0	0	1/0	20	30.0%	Punt
10/23 @DET	8	2	2	1	0	3	0	0	0	0	0	0/0	20	50.0%	Punt
10/30 @CIN	12	4	0	1	0	5	0	0	1	1	0	0/0	27	33.3%	Touchdown
11/13 MIN	10	3	0	0	0	5	0	1	0	1	0	0/0	20	30.0%	Punt
11/20 GB	11	3	1	1	0	3	0	0	1	1	0	1/0	24	36.4%	Punt
11/24 @DAL															
12/4 @ARI															
12/11 @PHI															
12/19 CAR															
12/24 @CHI															
1/1 NYG															
TOTALS	105	27	13	3	0	39	0	4	6	7	0	4/2	233	38.1%	

				OPENIN	G DRIVES				
		REDS	SKINS		_		OPPO	NENTS	
	PLAYS	YDS	TIME	RESULTS		PLAYS	YDS	TIME	RESULTS
9/12 PIT	7	35	3:44	Punt	9/12 PIT	3	8	1:56	Punt
9/18 DAL	5	37	2:33	Punt	9/18 DAL	13	76	5:35	Field Goal
9/25 @NYG	7	29	2:43	Field Goal	9/25 @NYG	3	4	1:37	Punt
10/2 CLE	12	75	7:20	Touchdown	10/2 CLE	6	20	2:59	Punt
10/9 @BAL	4	21	1:57	Punt	10/9 @BAL	9	75	4:47	Touchdown
10/16 PHI	6	24	3:10	Punt	10/16 PHI	6	17	3:43	Punt
10/23 @DET	9	26	5:19	Punt	10/23 @DET	3	9	1:07	Punt
10/30 @CIN	15	80	7:22	Touchdown	10/30 @CIN	7	36	3:47	Touchdown
11/13 MIN	10	68	4:19	Touchdown	11/13 MIN	3	4	1:37	Punt
11/20 GB	3	-3	1:09	Punt	11/20 GB	3	0	1:01	Punt
11/24 @DAL					11/24 @DAL				
12/4 @ARI					12/4 @ARI				
12/11 @PHI					12/11 @PHI				
12/19 CAR					12/19 CAR				
12/24 @CHI					12/24 @CHI				
1/1 NYG					1/1 NYG				

				IN THE REI	ZONE				
				REDSK	INS				
	POSS	TD	FG	MISS/BLK FG	INT	FUM	DOWNS	HALF/GAME	AVG. POINTS
9/12 PIT	4	1	2	0/0	1	0	0	0/0	3.0
9/18 DAL	5	2	2	0/0	1	0	0	0/0	3.6
9/25 @NYG	4	0	3	0/0	0	0	0	1/0	2.3
10/2 CLE	5	4	1	0/0	0	0	0	0/0	5.4
10/9 @BAL	1	0	1	0/0	0	0	0	0/0	3.0
10/16 PHI	5	3	1	0/0	0	0	0	0/1	4.2
10/23 @DET	3	2	0	0/0	0	1	0	0/0	4.0
10/30 @CIN	4	1	1	1/0	0	0	1	0/0	2.3
11/13 MIN	4	1	3	0/0	0	0	0	0/0	3.8
11/20 GB	5	4	1	0/0	0	0	0	0/0	5.4
11/24 @DAL									
12/4 @ARI									
12/11 @PHI									
12/19 CAR									
12/24 @CHI									
1/1 NYG									
TOTALS	40	18	15	1/0	2	0	1	1/1	3.8

0	PP	ΩN	$\mathbf{E}\mathbf{N}$	T!

	POSS	TD	FG	MISS/BLK FG	INT	FUM	DOWNS	HALF/GAME	AVG. POINTS
9/12 PIT	3	3	0	0/0	0	0	0	0/0	6.0
9/18 DAL	5	3	2	0/0	0	0	0	0/0	4.8
9/25 @NYG	5	2	2	0/0	1	0	0	0/0	3.6
10/2 CLE	3	2	0	0/0	0	1	0	0/0	4.0
10/9 @BAL	3	1	1	0/0	0	0	1	0/0	3.0
10/16 PHI	1	0	1	0/0	0	0	0	1/0	3.0
10/23 @DET	3	2	1	0/0	0	0	0	0/0	5.0
10/30 @CIN	4	4	0	0/0	0	0	0	0/0	6.0
11/13 MIN	2	2	0	0/0	0	0	0	0/0	6.0
11/20 GB	4	2	1	1/0	0	0	0	0/0	3.8
11/24 @DAL									
12/4 @ARI									
12/11 @PHI									
12/19 CAR									
12/24 @CHI									
1/1 NYG									
TOTALS	33	21	8	1/0	1	1	1	1/0	4.5

													31	RD I	DOV	WN I	D) () ()	ICI	EN(CY														
															R	EDS	SKI	NS																
	3	&	1	3	&	2	3	&	3	3	&	4	3	&	5	3	&	6	3	&	7	3	&	8	3	&	9	3	&	10+	CC	NV	/ATT	%
9/12 PIT	0	-	0	1	-	1	0	-	1	0	-	0	0	-	0	0	-	2	1	-	1	0	-	0	0	-	1	1	-	4	3	-	10	30.0%
9/18 DAL	0	-	1	1	-	1	1	-	1	1	-	2	0	-	0	0	-	1	1	-	3	0	-	0	0	-	0	1	-	3	5	-	12	41.7%
9/25 @NYG	1	-	1	0	-	2	0	-	1	3	-	6	0	-	1	1	-	1	0	-	1	0	-	0	0	-	0	2	-	3	7	-	16	43.8%
10/2 CLE	3	-	3	0	-	0	0	-	0	0	-	0	0	-	0	0	-	0	0	-	0	0	-	0	1	-	1	0	-	4	4	-	8	50.0%
10/9 @BAL	1	-	6	1	-	1	0	-	0	1	-	3	0	-	0	0	-	1	0	-	0	0	-	0	0	-	1	0	-	0	3	-	12	25.0%
10/16 PHI	1	-	1	0	-	2	0	-	0	0	-	0	2	-	2	0	-	0	2	-	2	1	-	2	1	-	1	0	-	3	7	-	13	53.8%
10/23 @DET	4	-	5	1	-	1	1	-	2	1	-	1	0	-	0	1	-	1	0	-	0	0	-	0	1	-	2	0	-	3	9	-	15	60.0%
10/30 @CIN	1	-	1	1	-	1	1	-	2	1	-	1	1	-	2	1	-	1	1	-	3	0	-	1	0	-	0	1	-	5	8	-	17	47.1%
11/13 MIN	1	-	1	1	-	2	0	-	0	2	-	3	0	-	0	1	-	2	0	-	0	1	-	1	0	-	0	0	-	3	6	-	12	50.0%
11/20 GB	0	-	0	2	-	3	1	-	1	1	-	2	2	-	2	1	-	2	1	-	1	0	-	0	0	-	1	1	-	2	9	-	14	64.3%
11/24 @DAL																																		
12/4 @ARI																																		
12/11 @PHI																																		
12/19 CAR																																		
12/24 @CHI																																		
1/1 NYG																																		
TOTALS	12	-	19	8	-	14	4	-	8	10	-	18	5	-	7	5	-	11	6	-	11	2	-	4	3	-	7	6	-	30	61	-	129	47.3%
•	(63.29	%	4	57.19	%	4	50.09	%	4	55.69	6	7	1.49	%	4	5.59	6	5	54.59	6	4	50.0%	Ď	4	12.99	%		20.0	%				
				3R	D &	1-3							3RI) & (4-6								3	RD	& 7	+					1			
		24	-	41		5	8.5%	ó			20	-	36		5	5.69	6				17	-	52			3	32.79	%			1			

OPPONENTS

	3	&	1	3	&	2	3	&	3	3	&	4	3	&	5	3	&	6	3	&	7	3	&	8	3	&	9	3	&	10+	CO	N۷	'ATT	%
9/12 PIT	3	-	3	0	-	1	2	-	3	1	-	2	1	-	2	0	-	0	0	-	0	1	-	2	0	-	0	1	-	1	9	-	14	64.3%
9/18 DAL	1	-	2	0	-	0	0	-	0	1	-	2	0	-	1	0	-	0	0	-	1	1	-	1	1	-	1	2	-	4	6	-	12	50.0%
9/25 @NYG	0	-	0	1	-	1	0	-	0	0	-	0	0	-	0	0	-	1	0	-	0	1	-	1	0	-	1	2	-	5	4	-	9	44.4%
10/2 CLE	1	-	1	0	-	0	1	-	1	0	-	0	0	-	1	0	-	1	1	-	2	1	-	1	2	-	2	2	-	3	8	-	12	66.7%
10/9 @BAL	1	-	2	1	-	2	1	-	1	0	-	1	0	-	0	0	-	1	0	-	0	0	-	2	0	-	1	0	-	5	3	-	15	20.0%
10/16 PHI	0	-	0	1	-	1	0	-	0	1	-	2	0	-	0	0	-	1	0	-	0	0	-	0	1	-	3	1	-	5	4	-	12	33.3%
10/23 @DET	0	-	1	0	-	1	0	-	0	0	-	0	0	-	0	1	-	2	0	-	0	0	-	2	1	-	1	1	-	2	3	-	9	33.3%
10/30 @CIN	0	-	1	1	-	1	2	-	2	2	-	2	0	-	0	0	-	0	1	-	1	0	-	3	1	-	2	1	-	3	8	-	15	53.3%
11/13 MIN	1	-	3	2	-	2	1	-	1	0	-	0	1	-	1	0	-	1	0	-	0	0	-	0	0	-	0	0	-	3	5	-	11	45.5%
11/20 GB	0	-	0	0	-	1	4	-	5	0	-	0	1	-	2	0	-	1	0	-	1	0	-	1	0	-	0	2	-	4	7	-	15	46.7%
11/24 @DAL																																		
12/4 @ARI																																		
12/11 @PHI																																		
12/19 CAR																																		
12/24 @CHI																																		
1/1 NYG																																		
TOTALS	7	-	13	6		10	11	-	13	5	-	9	3	-	7	1	-	8	2		5	4	-	13	6	-	11	12	-	35	57	-	124	46.0%
	53.8% 60.0% 84.6%			6	55.6% 42.9% 12.5%			40.0% 30.8% 54.5% 34.3						%																				
	3RD & 1-3					3RD & 4-6			3RD & 7+																									

37.5%

37.5%

66.7%

36

	GAME-BY-GAME INDIVIDUAL HIGHS												
				REDSKINS									
		PASSING		RUS	HING	RECE	IVING	TACKLES					
	Yards	Attempts	Completions	Yards	Attempts	Yards	Receptions	Total					
9/12 PIT	K. Cousins (329)	K. Cousins (43)	K. Cousins (30)	M. Jones (24)	M. Jones (7)	D. Jackson (102)	J. Reed (7)	M. Foster (14)					
9/18 DAL	K. Cousins (364)	K. Cousins (46)	K. Cousins (28)	M. Jones (61)	M. Jones (13)	J. Reed (70)	J. Crowder (6)	Multiple (10)					
9/25 @NYG	K. Cousins (296)	K. Cousins (35)	K. Cousins (21)	M. Jones (65)	M. Jones (17)	D. Jackson (96)	Multiple (5)	D. Bruton Jr. (9)					
10/2 CLE	K. Cousins (183)	K. Cousins (27)	K. Cousins (21)	M. Jones (117)	M. Jones (22)	J. Reed (73)	J. Reed (9)	W. Compton (11)					
10/9 @BAL	K. Cousins (260)	K. Cousins (41)	K. Cousins (29)	M. Jones (31)	M. Jones (14)	P. Garçon (56)	J. Reed (8)	Multiple (9)					
10/16 PHI	K. Cousins (263)	K. Cousins (34)	K. Cousins (18)	M. Jones (135)	M. Jones (16)	P. Garçon (77)	P. Garçon (6)	Multiple (6)					
10/23 @DET	K. Cousins (301)	K. Cousins (39)	K. Cousins (30)	C. Thompson (73)	C. Thompson (12)	J. Crowder (108)	Multiple (7)	D. Whitner Sr. (8)					
10/30 @CIN	K. Cousins (458)	K. Cousins (56)	K. Cousins (38)	R. Kelley (87)	R. Kelley (21)	J. Crowder (107)	Multiple (9)	W. Compton (10)					
11/13 MIN	K. Cousins (262)	K. Cousins (33)	K. Cousins (22)	R. Kelley (97)	R. Kelley (22)	P. Garçon (81)	P. Garçon (6)	Multiple (9)					
11/20 GB	K. Cousins (375)	K. Cousins (30)	K. Cousins (21)	R. Kelley (137)	R. Kelley (24)	P. Garçon (116)	P. Garçon (6)	D. Whitner Sr. (10)					
11/24 @DAL													
12/4 @ARI													
12/11 @PHI													
12/19 CAR													
12/24 @CHI													
1/1 NYG													

	20		

		PASSING		RUS	HING	RECE	IVING	TACKLES
	Yards	Attempts	Completions	Yards	Attempts	Yards	Receptions	Total
9/12 PIT	B. Roethlisberger (300)	B. Roethlisberger (37)	B. Roethlisberger (27)	D. Williams (143)	D. Williams (26)	A. Brown (126)	A. Brown (8)	L. Timmons (8)
9/18 DAL	D. Prescott (292)	D. Prescott (30)	D. Prescott (22)	E. Elliott (83)	E. Elliott (21)	D. Bryant (102)	D. Bryant (7)	S. Lee (10)
9/25 @NYG	E. Manning (350)	E. Manning (38)	E. Manning (25)	S. Vereen (67)	S. Vereen (11)	O. Beckham Jr. (121)	O. Beckham Jr. (7)	D. Harrison (10)
10/2 CLE	C. Kessler (223)	C. Kessler (40)	C. Kessler (28)	I. Crowell (112)	I. Crowell (15)	G. Barnidge (57)	G. Barnidge (7)	Multiple (7)
10/9 @BAL	J. Flacco (210)	J. Flacco (46)	J. Flacco (30)	T. West (95)	T. West (11)	M. Wallace (63)	Multiple (7)	L. Webb (7)
10/16 PHI	C. Wentz (179)	C. Wentz (22)	C. Wentz (11)	R. Mathews (60)	R. Mathews (9)	J. Matthews (75)	Multiple (3)	R. McLeod (14)
10/23 @DET	M. Stafford (266)	M. Stafford (29)	M. Stafford (18)	J. Forsett (33)	Z. Zenner (9)	M. Jones (94)	G. Tate (6)	T. Whitehead (12)
10/30 @CIN	A. Dalton (284)	A. Dalton (42)	A. Dalton (27)	J. Hill (76)	J. Hill (20)	A. Green (121)	Multiple (9)	V. Burfict (10)
11/13 MIN	S. Bradford (307)	S. Bradford (40)	S. Bradford (31)	J. McKinnon (16)	M. Asiata (9)	S. Diggs (164)	S. Diggs (13)	Multiple (7)
11/20 GB	A. Rodgers (351)	A. Rodgers (41)	A. Rodgers (26)	A. Rodgers (33)	J. Starks (9)	J. Cook (105)	J. Cook (6)	L. Gunter (7)
11/24 @DAL								
12/4 @ARI								
12/11 @PHI								
12/19 CAR								
12/24 @CHI								
1/1 NYG								

OVERALL

		PASSING		RUSI	HING	RECE	IVING	TACKLES
	Yards	Attempts	Completions	Yards	Attempts	Yards	Receptions	Total
9/12 PIT	K. Cousins (329)	K. Cousins (43)	K. Cousins (30)	D. Williams (143)	D. Williams (26)	A. Brown (126)	A. Brown (8)	M. Foster (14)
9/18 DAL	K. Cousins (364)	K. Cousins (46)	K. Cousins (28)	E. Elliott (83)	E. Elliott (21)	D. Bryant (102)	D. Bryant (7)	Multiple (10)
9/25 @NYG	E. Manning (350)	E. Manning (38)	E. Manning (25)	S. Vereen (67)	M. Jones (17)	O. Beckham Jr. (121)	O. Beckham Jr. (7)	D. Harrison (10)
10/2 CLE	C. Kessler (223)	C. Kessler (40)	C. Kessler (28)	M. Jones (117)	M. Jones (22)	J. Reed (73)	J. Reed (9)	W. Compton (11)
10/9 @BAL	K. Cousins (260)	J. Flacco (46)	J. Flacco (30)	T. West (95)	T. West (11)	M. Wallace (63)	J. Reed (8)	Multiple (9)
10/16 PHI	K. Cousins (263)	K. Cousins (34)	K. Cousins (18)	M. Jones (135)	M. Jones (16)	P. Garçon (77)	P. Garçon (6)	R. McLeod (14)
10/23 @DET	K. Cousins (301)	K. Cousins (39)	K. Cousins (30)	C. Thompson (73)	C. Thompson (12)	J. Crowder (108)	Multiple (7)	T. Whitehead (12)
10/30 @CIN	K. Cousins (458)	K. Cousins (56)	K. Cousins (38)	R. Kelley (87)	R. Kelley (21)	A. Green (121)	Multiple (9)	Multiple (10)
11/13 MIN	S. Bradford (307)	S. Bradford (40)	S. Bradford (31)	R. Kelley (97)	R. Kelley (22)	S. Diggs (164)	S. Diggs (13)	Multiple (9)
11/20 GB	K. Cousins (375)	A. Rodgers (41)	A. Rodgers (26)	R. Kelley (137)	R. Kelley (24)	P. Garçon (116)	Multiple (6)	D. Whitner Sr. (10)
11/24 @DAL								
12/4 @ARI								
12/11 @PHI								
12/19 CAR								
12/24 @CHI								
1/1 NYG								

		REGULAR SEASON HIGHS /	LOWS	
	R	REDSKINS	Ol	PPONENTS
	HIGH	LOW	HIGH	LOW
Points	42 vs. GB	16 (multiple), last @ BAL	38 vs. PIT	10 @ BAL
First Downs	30 @ CIN	18 (multiple), last @ BAL	35 @ CIN	12 vs. PHI
Total Offense	546 @ CIN	301 vs. CLE	457 @ NYG	239 vs. PHI
Net Yards Rushing	230 vs. PHI	55 vs. PIT	163 vs. CLE	47 vs. MIN
Net Yards Passing	446 @ CIN	156 vs. CLE	340 vs. GB	145 vs. PHI
Offensive Plays	88 @ CIN	55 vs. PIT	81 @ CIN	48 vs. PHI
Rushing Attempts	31 @ CIN	12 vs. PIT	36 @ CIN	19 (multiple), last vs. GB
Pass Attempts	56 @ CIN	27 vs. CLE	47 @ BAL	22 vs. PHI
Pass Completions	38 @ CIN	18 vs. PHI	31 vs. MIN	11 vs. PHI
Passes Had Intercepted	2 vs. PIT	0 (multiple), last vs. GB	2 @ NYG	0 (multiple), last @ DET
Sacks Allowed	3 vs. CLE	0 (multiple), last vs. PHI	5 vs. PHI	1 (multiple), last vs. CLE
Fumbles	3 (multiple), last @ DET	0 (multiple), last vs. GB	3 (multiple), last vs. GB	0 (multiple), last vs. MIN
Fumbles Lost	2 @ DET	0 (multiple), last vs. GB	2 vs. CLE	0 (multiple), last vs. MIN
Total Turnovers	2 (multiple), last @ DET	0 vs. GB	3 (multiple), last vs. CLE	0 @ DET
Penalties	15 @ CIN	4 (multiple), last vs. MIN	13 vs. PHI	4 (multiple), last vs. MIN
Yards Penalized	106 @ CIN	20 @ DET	128 @ NYG	30 @ DET
Time of Possession	39:42 @ CIN	26:42 vs. PIT	35:18 @ CIN	25:01 @ DET
Defensive Interceptions	2 @ NYG	0 (multiple), last @ DET	2 vs. PIT	0 (multiple), last vs. GB
Total Takeaways	3 (multiple), last vs. CLE	0 (multiple), last @ DET	2 (multiple), last @ DET	0 vs. GB
Drive (plays)	15 (multiple), last @ CIN	1 (multiple), last vs. MIN	17 vs. GB	1 (multiple), last vs. GB
Drive (yards)	91 vs. MIN	-5 (multiple), last vs. GB	94 vs. DAL	-10 vs. GB
Third Down Conversions	9 (multiple), last vs. GB	3 (multiple), last @ BAL	9 vs. PIT	3 (multiple), last @ DET

	REGULAR SEASON INDIVIDUA	LHIGHS
	REDSKINS	OPPONENTS
Yards Rushing	137 by Robert Kelley vs. GB	143 by DeAngelo Williams vs. PIT
Rushing Attempts	24 by Robert Kelley vs. GB	26 by DeAngelo Williams vs. PIT
Rushing TDs	3 by Robert Kelley vs. GB	2 by DeAngelo Williams vs. PIT
Receptions	9 (multiple), last by Jordan Reed and Jamison Crowder @ CIN	13 by Stefon Diggs vs. MIN
Yards Receiving	116 by Pierre Garçon vs. GB	164 by Stefon Diggs vs. MIN
Receiving TDs	2 by Jordan Reed vs. CLE	2 by Antonio Brown vs. PIT
Combined Yards (rush/rec)	138 by Matt Jones vs. CLE	171 by DeAngelo Williams vs. PIT
All-Purpose Yards (rush/rec/ret)	138 by Matt Jones vs. CLE	171 by DeAngelo Williams vs. PIT
Yards Passing	458 by Kirk Cousins @ CIN	351 by Aaron Rodgers vs. GB
Pass Attempts	56 by Kirk Cousins @ CIN	46 by Joe Flacco @ BAL
Pass Completions	38 by Kirk Cousins @ CIN	31 by Sam Bradford vs. MIN
TD Passes	3 (multiple), last by Kirk Cousins vs. GB	3 (multiple), last by Ben Roethlisbeger vs. GB
Interceptions Thrown	2 by Kirk Cousins vs. PIT	2 by Eli Manning @ NYG
Longest Run	66 by Robert Kelley vs. GB	35 by Terrance West @ BAL
Longest Pass Completion	70t from Kirk Cousins to Pierre Garçon vs. GB	54 from Carson Wentz to Jordan Matthews vs. PHI
Longest Kickoff Return	45 by Will Blackmon @ BAL	86t by Wendell Smallwood vs. PHI
Longest Punt Return	85t by Jamison Crowder @ BAL	18 by Duke Johnson vs. CLE
Longest Interception Return	26 by Bashaud Breeland vs. PIT	64t by Malcolm Jenkins vs. PHI
Longest Punt	61 by Tress Way @ BAL	68 by Sam Koch @ BAL
Longest Field Goal	50 (multiple), last by Dustin Hopkins vs. MIN	51 by Cody Parkey vs. CLE
Touchdowns Scored	3 by Robert Kelley vs. GB	2 by DeAngelo Williams and Antonio Brown vs. PIT
Points Scored	18 by Robert Kelley vs. GB	12 (Multiple) vs. PIT

20-YARD PLAYS FROM SCRIMMAGE

	REDSKINS
YDS	PLAY
33	Kirk Cousins pass to DeSean Jackson
31	Kirk Cousins pass to DeSean Jackson
20	Kirk Cousins pass to Vernon Davis
57	Kirk Cousins pass to Josh Doctson
38	Kirk Cousins pass to Chris Thompson
32	Kirk Cousins pass to Vernon Davis
28	Kirk Cousins pass to DeSean Jackson
25	Kirk Cousins pass to Jordan Reed
25	Kirk Cousins pass to Niles Paul (16) + PEN (9)
55t	Kirk Cousins pass to Jamison Crowder
44t	Kirk Cousins pass to DeSean Jackson
31	Kirk Cousins pass to DeSean Jackson
31	Tress Way pass to Quinton Dunbar
24	Kirk Cousins pass to Jordan Reed
20	Kirk Cousins pass to Pierre Garçon
26	Kirk Cousins pass to Jordan Reed
25	Matt Jones run
23	Kirk Cousins pass to Pierre Garçon
20	Chris Thompson run
27	Kirk Cousins pass to DeSean Jackson
23	Kirk Cousins pass to Jamison Crowder
21t	Kirk Cousins pass to Pierre Garçon
57	Matt Jones run
45	Robert Kelley run
37	Kirk Cousins pass to Vernon Davis
35	Kirk Cousins pass to DeSean Jackson
22	Matt Jones run
22	Kirk Cousins pass to Pierre Garçon
21	Kirk Cousins pass to Jamison Crowder
20	Kirk Cousins pass to Pierre Garçon
27	Kirk Cousins pass to Vernon Davis
26	Kirk Cousins pass to Jamison Crowder
22	Kirk Cousins pass to Vernon Davis
44	Kirk Cousins pass to Vernon Davis
38	Kirk Cousins pass to DeSean Jackson
33t	Kirk Cousins pass to Jamison Crowder
26	Kirk Cousins pass to Vernon Davis
23	Kirk Cousins pass to Pierre Garçon
23t	Kirk Cousins pass to Jordan Reed
21	Kirk Cousins pass to DeSean Jackson (6) + PEN (15)
21	Kirk Cousins pass to Pierre Garçon (6) + PEN (15)
20	Kirk Cousins pass to Jamison Crowder
38t	Kirk Cousins pass to Vernon Davis
25	Kirk Cousins pass to Jordan Reed
21	Robert Kelley run
70t	Kirk Cousins pass to Pierre Garçon
66	Robert Kelley run
53	Kirk Cousins pass to Jamison Crowder
44t	Kirk Cousins pass to Jamison Crowder
28	Kirk Cousins pass to Jordan Reed
26	Kirk Cousins pass to Jordan Reed
	33 31 20 57 38 32 28 25 25 55t 44t 31 31 24 20 26 25 23 20 27 23 21t 57 45 37 35 22 22 21 20 27 26 22 21 20 27 26 21 20 27 26 21 20 21 21 21 21 21 21 21 21 21 21 21 21 21

_		OPPONENTS
	YDS	PLAY
9/12 PIT	42	Ben Roethlisberger pass to Sammie Coates
9/12 PIT	29t	Ben Roethlisberger pass to Antonio Brown
9/12 PIT	26t	Ben Roethlisberger pass to Antonio Brown
9/12 PIT	21	Ben Roethlisberger pass to Antonio Brown
9/12 PIT	20	Ben Roethlisberger pass to Eli Rogers
9/18 DAL	29	Dak Prescott pass to Jason Witten
9/18 DAL	28	Dak Prescott pass to Cole Beasley
9/18 DAL	28	Dak Prescott pass to Geoff Swaim
9/18 DAL	21	Ezekiel Elliott run
9/18 DAL	21	Dak Prescott pass to Dez Bryant
9/25 @NYG	37	Eli Manning pass to Victor Cruz
9/25 @NYG	33	Eli Manning pass to Sterling Shepard
9/25 @NYG	27	Eli Manning pass to Sterling Shepard
9/25 @NYG	26	Eli Manning pass to Odell Beckham Jr.
9/25 @NYG	25	Shane Vereen run
9/25 @NYG	24	Eli Manning pass to Bobby Rainey
9/25 @NYG	24	Eli Manning pass to Odell Beckham Jr.
9/25 @NYG	23t	Eli Manning pass to Sterling Shepard
10/2 CLE		None
10/9 @BAL	35	Terrance West run
10/9 @BAL	27	Terrance West run
10/16 PHI	54	Carson Wentz pass to Jordan Matthews
10/16 PHI	23	Carson Wentz pass to Dorial Green-Beckham
10/16 PHI	22	Ryan Mathews run
10/16 PHI	22	Carson Wentz pass to Zach Ertz
10/23 @DET	52	Matthew Stafford pass to Marvin Jones
10/23 @DET	27	Matthew Stafford pass to Golden Tate
10/23 @DET	23	Matthew Stafford pass to Marvin Jones
10/23 @DET	22	Matthew Stafford pass to Golden Tate
10/23 @DET	20	Matthew Stafford pass to Andre Roberts
10/30 @CIN	40	Andy Dalton pass to A.J. Green
10/30 @CIN	22	Andy Dalton pass to Tyler Eifert
10/30 @CIN	20	Giovani Bernard run (5) + PEN (15)
11/13 MIN	36	Sam Bradford pass to Stefon Diggs
11/13 MIN	28	Sam Bradford pass to Stefon Diggs
11/13 MIN	23	Sam Bradford pass to Stefon Diggs
11/13 MIN	20	Sam Bradford pass to Kyle Rudolph
11/13 MIN	20t	Sam Bradford pass to Kyle Rudolph
11/20 GB	47	Aaron Rodgers pass to Jared Cook
11/20 GB	47	Aaron Rodgers pass to Randall Cobb
11/20 GB	37	Aaron Rodgers pass to Davante Adams
11/20 GB	31t	Aaron Rodgers pass to James Starks
11/20 GB	29	Aaron Rodgers pass to Jared Cook
11/20 GB	27	Aaron Rodgers pass to Randall Cobb (22) + PEN (5)

					CHALLENGE BY REDSKINS		
	QT	TIME	DOWN	YDS	PLAY	RULING ON THE FIELD	REVIEW RESULT
9/12 PIT	2	11:01	2	8	Ben Roethlisberger incomplete pass to Antonio Brown	Incomplete, not Fumble	Upheld
9/18 DAL					None		
9/25 @NYG	3	6:40	3	11	Eli Manning incomplete pass	Incomplete pass	Upheld
10/2 CLE					None		
10/9 @BAL					None		
10/16 PHI					None		
10/23 @DET					None		
10/30 @CIN					None		
11/13 MIN					None		
11/20 GB					None		

CHALLENGE BY OPPONENTS

	QT TIME DOW	N YDS	PLAY	RULING ON THE FIELD	REVIEW RESULT
9/12 PIT			None		
9/18 DAL			None		
9/25 @NYG			None		
10/2 CLE			None		
10/9 @BAL			None		
10/16 PHI			None		
10/23 @DET			None		
10/30 @CIN	2 12:20 1	10	Kirk Cousins pass to Vernon Davis	Runner in bounds	Upheld
11/13 MIN			None	·	
11/20 GB		·	None	_	

CHALLENGE BY REVIEW ASSISTANT

					CHALLENGE BY REVIEW ASSISTANT		
	QT	TIME	DOWN	YDS	PLAY	RULING ON THE FIELD	REVIEW RESULT
9/12 PIT					None		
9/18 DAL	2	13:08	1	10	Matt Jones 14 yd. run	Touchdown	Upheld
9/25 @NYG	2	3:49	1	10	Kirk Cosuins pass to DeSean Jackson	Completion/Touchdown	Upheld
9/25 @NYG	2	1:18	2	27	Shane Vereen run and fumble	Fumble	Upheld
10/2 CLE					None		
10/9 @BAL	4	0:48	1	10	Joe Flacco pass to Mike Wallace	Completion	Upheld
10/9 @BAL	4	0:39	1	10	Joe Flacco pass to Breshad Perriman	Completion/Touchdown	Reversed
10/16 PHI					None		
10/23 @DET					None		
10/30 @CIN					None		
11/13 MIN					None		
11/20 GB	2	9:27	3	13	Aaron Rodgers pass to Jordy Nelson	Completion/Touchdown	Upheld

TEAM TOTALS

Won in Overtime

By Redskins: 12/20/14 at Dallas Cowboys, 20-17 OT (last score at 9:43 on 40-yard field goal by Kai Forbath)

By Opponent: 10/11/15 at Atlanta Falcons, 25-19 OT (last score at 12:15 on 59-yard interception return by Robert Alford)

Won by Scoring in the Last Two Minutes of Regulation

By Redskins: 9/25/16 at New York Giants, 29-27 (last score at 1:51 on 37-yard field goal by Dustin Hopkins)

By Opponent: 10/23/16 at Detroit Lions, 20-17 (last score at :16 on 18-yard touchdown pass to Anquan Boldin from Matthew Stafford)

Tied Game by Scoring in the Last Two Minutes of Regulation

By Redskins: 10/30/16 tie at Cincinnati Bengals, 27-27 OT (tied game, 27-27, at 1:07 on 40-yard field goal by Dustin Hopkins)
By Opponent: 11/3/13 tie at Cincinnati Bengals, 27-27 OT (tied game, 27-27, at 1:07 on 40-yard field goal by Dustin Hopkins)
win vs. San Diego Chargers, 30-24 OT (tied game at 24 with 0:03 by Nick Novak 19-yard field goal)

Shutout

By Redskins: 9/30/91 vs. Philadelphia Eagles, 23-0 By Opponent: 12/7/14 vs. St. Louis Rams, 24-0

Held Opponent without a Touchdown

By Redskins: 11/18/12 win vs. Philadelphia Eagles, 31-6 By Opponent: 12/7/14 loss vs. St. Louis Rams, 24-0

Game Finished in a Tie

Redskins Home: 11/23/97 vs. New York Giants, 7-7 Redskins Away: 10/30/16 at Cincinnati Bengals, 27-27

Scoreless First Half, Both Teams

Redskins Home: 10/19/08 win vs. Cleveland Browns, 14-11

Redskins Away: None since 1970

Held Opponent Scoreless in First Half

By Redskins: 12/20/15 win vs. Buffalo Bills, 35-25 (led 21-0 at halftime)
By Opponent: 12/7/14 loss vs. St. Louis Rams, 24-0 (trailed 6-0 at halftime)

Won by 20 or More Points

By Redskins: 11/15/15 vs. New Orleans Saints, 47-14 By Opponent: 9/12/16 vs. Pittsburgh Steelers, 38-16

Won After Trailing by 20 or More Points

By Redskins: 10/25/15 vs. Tampa Bay Buccaneers, 31-30 (trailed 24-0 in 2nd quarter)
By Opponent: 9/12/99 vs. Dallas Cowboys, 41-35 OT (trailed 14-35 in 4th quarter)

Held a 28 or More Point Lead

By Redskins: 11/15/15 win vs. New Orleans Saints, 47-14 (33)
By Opponent: 11/22/15 loss at Carolina Panthers, 44-16 (28)

Held a 21 or More Point Lead

By Redskins: 1/3/16 win at Dallas Cowboys, 34-23 (led 24-0 in the 2nd quarter)
By Opponent: 9/12/16 loss vs. Pittsburgh Steelers, 38-16 (trailed 38-16 in the 4th quarter)

Scored 20 or More Points in a Quarter

By Redskins: 11/20/16 win vs. Green Bay Packers, 42-24 (20 points in 4th quarter)
By Opponent: 11/13/16 win vs. Minnesota Vikings, 26-20 (20 points in 2nd quarter)

Scored 20 or More Points in a Half

By Redskins: 11/20/16 win vs. Green Bay Packers, 42-24 (29 points in 2nd half) By Opponent: 11/13/16 win vs. Minnesota Vikings, 26-20 (20 points in 1st half)

Touchdowns Scored by Offense and Defense

By Redskins: 12/26/15 win at Philadelphia Eagles, 38-24 (4 offense, 1 defense)
By Opponent: 10/25/15 win vs. Tampa Bay Buccaneers, 31-30 (2 offense, 1 defense)

Touchdowns Scored by Offense, Defense and Special Teams

By Redskins: 12/7/97 win vs. Arizona Cardinals, 38-28 (3 offense, 1 defense, 1 special teams)
By Opponent: 9/5/88 loss at New York Giants, 27-20 (1 offense, 1 defense, 1 special teams)

Safety Scored

By Redskins: 1/10/16 Preston Smith vs. Green Bay Packers (NFC Wild Card) (Sacked QB Aaron Rodgers in end zone)
By Opponent: 1/3/16 J.J. Wilcox and DeMarcus Lawrence at Dallas Cowboys (Alfred Morris tackled in end zone)

Two-Point Conversion

By Redskins: 12/26/15 Kirk Cousins pass to Jamison Crowder at Philadelphia Eagles
By Opponent: 1/10/16 Aaron Rodgers pass to Jared Abbrederis vs. Green Bay Packers

TEAM TOTALS

No Penalties in Game

By Redskins: 11/16/03 loss at Carolina Panthers, 20-17 By Opponent: 11/5/89 loss vs. Dallas Cowboys, 13-3

50 or More Points Scored in a Game

By Redskins: 10/23/05 win vs. San Francisco 49ers, 52-17 By Opponent: 11/15/10 loss vs. Philadelphia Eagles, 59-28

40 or More Points Scored in a Game

By Redskins: 11/20/16 win vs. Green Bay Packers, 42-24 By Opponent: 11/22/15 loss at Carolina Panthers, 44-16

OFFENSIVE TOTALS

500 or More Total Net Yards of Offense

By Redskins: 11/20/16 win vs. Green Bay Packers, 42-24 (515; 151 rushing, 364 passing) By Opponent: 1/3/16 win at Dallas Cowboys, 34-23 (512; 100 rushing, 412 passing)

400 or More Total Net Yards of Offense

By Redskins: 11/20/16 win vs. Green Bay Packers, 42-24 (515; 151 rushing, 364 passing) By Opponent: 11/20/16 win vs. Green Bay Packers, 42-24 (424; 84 rushing, 340 passing)

300 or More Net Yards Rushing by Team

By Redskins: 11/3/85 win at Atlanta Falcons, 44-10 (307) By Opponent: 11/29/59 loss at New York Giants, 45-14 (351)

200 or More Net Yards Rushing by Team

By Redskins: 10/16/16 win vs. Philadelphia Eagles, 27-20 (230) By Opponent: 12/20/15 win vs. Buffalo Bills, 35-25 (240)

Individual 200-Yard Rushing Game

By Redskins: 12/30/12 Alfred Morris (33-200-3 TDs) vs. Dallas Cowboys By Opponent: 12/30/06 Tiki Barber (23-234-3 TDs) vs. New York Giants

Individual 150-Yard Rushing Game

By Redskins: 12/30/12 Alfred Morris (33-200-3 TDs) vs. Dallas Cowboys By Opponent: 10/11/15 Devonta Freeman (27-153-1 TD) at Atlanta Falcons

Individual 100-Yard Rushing Game

By Redskins: 11/20/16 Robert Kelley (24-137-3 TDs) vs. Green Bay Packers By Opponent: 10/2/16 Isaiah Crowell (15-112-1 TD) vs. Cleveland Browns

Two 100-Yard Rushers in the Same Game

By Redskins: 12/4/05 Clinton Portis (27-136-2 TDs) & Rock Cartwright (9-118) at St. Louis Rams
By Opponent: 11/3/96 Darick Holmes (22-122-3 TDs) & Thurman Thomas (23-107-1 TD) at Buffalo Bills

Consecutive 100-Yard Rushing Games (Same Season)

By Redskins: $\frac{9/13/15}{9/20/15} - \frac{9/20/15}{9/20/15}$ Alfred Morris (25-121) vs. Miami Dolphins / Matt Jones (19-123-2 TDs) vs. St. Louis Rams

10/11/15 - Devonta Freeman (27-153-1 TD) at Atlanta Falcons / Chris Ivory (20-146-1 TD) at New York Jets /

By Opponent:

11/8/15

Doug Martin (19-136-0) vs. Tampa Bay Buccaneers / LaGarrette Blount (29-129-1 TD) at New England Patriots

Combined 200-Yard Rushing by Two Players

By Redskins: 12/30/12 263 by Alfred Morris (33-200-3 TDs) & Robert Griffin III (6-63-1 TD) vs. Dallas Cowboys

By Opponent: 9/9/13 238/212 by LeSean McCoy (31-184-1 TD) & Michael Vick (9-54-1 TD)/Bryce Brown (9-28) vs. Philadelphia Eagles

Individual with 30 or More Carries

By Redskins: 12/30/12 Alfred Morris (33-200-3 TDs) vs. Dallas Cowboys By Opponent: 9/9/13 LeSean McCoy (31-184-1 TD) vs. Philadelphia Eagles

Individual with 25 or More Carries

By Redskins: 9/13/15 Alfred Morris (25-121) vs. Miami Dolphins By Opponent: 9/12/16 DeAngelo Williams (26-143) vs. Pittsburgh Steelers

Rushing Play of 60 or More Yards

By Redskins: 11/20/16 66 by Robert Kelley vs. Green Bay Packers By Opponent: 12/20/15 60t by Mike Gillislee vs. Buffalo Bills

OFFENSIVE TOTALS

Rusning Play of 40 c	or More Yarus	
By Redskins:	11/20/16	66 by Robert Kelley vs. Green Bay Packers
By Opponent:	12/20/15	60t by Mike Gillislee vs. Buffalo Bills

Individual with Two or More Rushing Touchdowns

Robert Kelley (24-137-3 TDs) vs. Green Bay Packers By Redskins: 11/20/16 9/12/16 By Opponent: DeAngelo Williams (26-143-2 TDs) vs. Pittsburgh Steelers

400 Net Yards Passing by Team

By Redskins: 10/30/16 tie at Cincinnati Bengals, 27-27 OT (446) By Opponent: 1/3/16 win at Dallas Cowboys, 34-23 (412)

300 Net Yards Passing by Team

By Redskins: 11/20/16 win vs. Green Bay Packers, 42-24 (364) By Opponent: 11/20/16 win vs. Green Bay Packers, 42-24 (340)

Individual with 50 or More Pass Attempts

By Redskins: 10/30/16 Kirk Cousins (56-38-458-2 TDs-1 INT) at Cincinnati Bengals By Opponent: 12/26/15 Sam Bradford (56-37-380-1 TD-0 INT) at Philadelphia Eagles

Individual with 40 or More Pass Attempts

By Redskins: 10/30/16 Kirk Cousins (56-38-458-2 TDs-1 INT) at Cincinnati Bengals 11/20/16 By Opponent: Aaron Rodgers (41-26-351-3 TDs) vs Green Bay Packers

Individual with 30 or More Pass Completions

By Redskins: 10/30/16 Kirk Cousins (56-38-458-2 TDs-1 INT) at Cincinnati Bengals By Opponent: 11/13/16 Sam Bradford (40-31-307-2 TDs-1 INT) vs Minnesota Vikings

Individual with 25 or More Pass Completions

By Redskins: 10/30/16 Kirk Cousins (56-38-458-2 TDs-1 INT) at Cincinnati Bengals By Opponent: 11/20/16 Aaron Rodgers (41-26-351-3 TDs) vs Green Bay Packers

No Sacks Allowed

By Opponent:

By Redskins: 10/16/16 win vs. Philadelphia Eagles (34 attempts by Kirk Cousins) By Opponent: 11/8/15 loss at New England Patriots (39 attempts by Tom Brady)

Individual 400-Yard Passing Game

By Redskins: 10/30/16 Kirk Cousins (56-38-458-2 TDs-1 INT) at Cincinnati Bengals 1/3/16 By Opponent: Kellen Moore (48-33-435-3 TDs-2 INTs) at Dallas Cowboys

Individual 300-Yard Passing Game

By Redskins: 11/20/16 Kirk Cousins (30-21-375-3 TDs) vs. Green Bay Packers By Opponent: 11/20/16 Aaron Rodgers (41-26-351-3 TDs) vs. Green Bay Packers

Consecutive 300-Yard Passing Games (Same Season)

10/23/16 -By Redskins: Kirk Cousins (39-30-301-1 TD) at Detroit Lions; Kirk Cousins (56-38-458-2 TDs-1 INT) at Cincinnati Bengals 10/30/16

11/13/16-Sam Bradford (40-31-307-2 TD-1 INT) vs. Minnesota Vikings; Aaron Rodgers (41-26-251-3 TDs-0 INTs) vs. Green Bay Packers 11/20/16

Individual with Four or More Touchdown Passes

By Redskins: 12/26/15 Kirk Cousins (46-31-365-4 TDs) at Philadelphia Eagles By Opponent: 11/22/15 Cam Newton (34-21-246-5 TDs) at Carolina Panthers

Individual with Five or More Touchdown Passes

11/10/91 By Redskins: Mark Rypien (31-16-442-6 TDs) vs. Atlanta Falcons 11/22/15 Cam Newton (34-21-246-5 TDs) at Carolina Panthers By Opponent:

Individual with 10 or More Receptions

By Redskins: 10/25/15 Jordan Reed (11-72-2 TDs) vs. Tampa Bay Buccaneers 11/13/16 By Opponent: Stefon Diggs (13-164) vs. Minnesota Vikings

Individual 200-Yard Receiving Game

By Redskins: Rod Gardner (6-208-1 TD) vs. Carolina Panthers 10/21/01 By Opponent: 11/16/14 Mike Evans (7-209-2 TDs) vs. Tampa Bay Buccaneers

OFFENSIVE TOTALS

Individual 150-Yard Receiving Game By Redskins: 12/20/15 DeSean Jackson (6-153-1 TD) vs. Buffalo Bills By Opponent: 11/13/16 Stefon Diggs (13-164) vs. Minnesota Vikings

Individual 100-Yard Receiving Game

By Redskins: 11/20/16 Pierre Garcon (6-116-1 TD) & Jamison Crowder (3-102-1 TD) vs. Green Bay Packers

11/20/16 By Opponent: Jared Cook (6-105) vs. Green Bay Packers

Two 100-Yard Receivers in the Same Game

By Redskins: 11/20/16 Pierre Garçon (6-116-1 TD) & Jamison Crowder (3-102-1 TD) vs. Green Bay Packers

By Opponent: 10/30/16 A.J. Green (9-121) & Tyler Eifert (9-102-1 TD) at Cincinnati Bengals

Consecutive 100-Yard Receiving Games (Same Season)

10/23/16 -By Redskins: Jamison Crowder (7-108) at Detroit Lions; Jamison Crowder (9-107-1 TD) at Cincinnati Bengals 10/30/16

11/13/16-

By Opponent: Stefon Diggs (13-164) vs. Minnesota Vikings; Jared Cook (6-105-1 TD) vs. Green Bay Packers 11/20/16

Pass Play of 80 or More Yards

By Redskins: 9/21/14 81t by Kirk Cousins to DeSean Jackson at Philadelphia Eagles

11/22/12 By Opponent: 85t by Tony Romo to Dez Bryant at Dallas Cowboys

Pass Play of 60 or More Yards

By Redskins: 11/20/16 70t by Kirk Cousins to Pierre Garçon vs. Green Bay Packers By Opponent: 11/15/15 60t by Drew Brees to Brandin Cooks vs. New Orleans Saints

Pass Play of 40 or More Yards

By Redskins: 11/20/16 70t by Kirk Cousins to Pierre Garcon & 53 by Kirk Cousins to Jamison Crowder vs. Green Bay Packers

By Opponent: 11/20/16 47 by Aaron Rodgers to Jared Cook & 47 Aaron Rodgers to Randall Cobb vs. Green Bay Packers

Individual with Four or More Touchdown Receptions

By Redskins: Never

By Opponent: 11/18/07 Terrell Owens (8-173-4 TDs) at Dallas Cowboys

Individual with Three or More Touchdown Receptions

By Redskins: 10/1/06 Santana Moss (4-138-3 TDs) vs. Jacksonville Jaguars 12/14/14 By Opponent: Odell Beckham (12-143-3 TDs) at New York Giants

Led Team in Both Rushing and Receiving Yards in the Same Game

By Redskins: 1/1/12 Evan Royster (20-113 rushing, 5-52 receiving) at Philadelphia Eagles By Opponent: 10/27/14 DeMarco Murray (19-141 rushing, 4-80 receiving) at Dallas Cowboys

100-Yard Rusher & 100-Yard Receiver in the Same Game

By Redskins: 11/20/16 Robert Kelley (24-137-3 TDs) & Pierre Garçon (6-116-1 TD) & Jamison Crowder (3-102-1 TD) vs. Green Bay Packers

By Opponent: 9/12/16 DeAngelo Williams (26-143-2 TDs) & Antonio Brown (8-126) vs. Pittsburgh Steelers

100-Yard Rusher, 100-Yard Receiver & 300-Yard Passer in the Same Game

Kirk Cousins (30-21-375-3 TDs) Robert Kelley (24-137-3 TDs) Pierre Garçon (6-116-1 TD) Jamison Crowder (3-102-1 TD) vs. 11/20/16

By Redskins: Green Bay Packers

DeAngelo Williams (26-143-2 TDs) Antonio Brown (8-126-2 TDs) Ben Roethlisberger (32-27-300-3 TDs-1 INT) vs. Pittsburgh Steele 9/12/16 By Opponent:

Individual with at Least One Rushing Touchdown and One Receiving Touchdown in the Same Game

By Redskins: 11/15/10 Keiland Williams (16-89-2 TDs rushing, 4-50-1 TD receiving) vs. Philadelphia Eagles

By Opponent: 12/29/13 Jerrel Jernigan (2-57-1 TD rushing, 6-90-1 TD receiving) at New York Giants

Individual with at Least One Rushing Touchdown and One Touchdown Pass in the Same Game

By Redskins: 10/23/16 Kirk Cousins (39-30-301-1 TD passing; 3-19-1 TD rushing) at Detroit Lions 10/18/15 Ryan Fitzpatrick (26-19-253-2 TDs passing, 4-31-1 TD rushing) at New York Jets By Opponent:

No Turnovers

11/20/16 win vs. Green Bay Packers, 42-24 By Redskins: By Opponent: 10/16/16 win vs. Philadelphia Eagles, 27-20

Touchdown Scored on First Drive

By Redskins: 11/13/16 win vs. Minnesota Vikings, 26-20 By Opponent: 10/30/16 tie at Cincinnati Bengals, 27-27 OT

DEFENSIVE TOTALS

Held Opponent Under 200 Net Yards of Total Offense

By Redskins: 9/14/14 win vs. Jacksonville Jaguars, 41-10 (148; 25 rushing, 123 passing) By Opponent: 11/22/15 loss at Carolina Panthers, 44-16 (186; 14 rushing, 172 passing)

Held Opponent Under 300 Net Yards of Total Offense

By Redskins: 10/16/16 win vs. Philadelphia Eagles, 27-20 (239; 94 rushing, 145 passing)
By Opponent: 12/7/15 loss vs. Dallas Cowboys, 19-16 (267; 74 rushing, 193 passing)

Held Opponent Under 50 Yards Rushing

By Redskins: 11/13/16 win vs. Minnesota Vikings, 26-20 (47) By Opponent: 11/22/15 loss at Carolina Panthers, 44-16 (14)

Held Opponent Under 75 Yards Rushing

By Redskins: 11/13/16 win vs. Minnesota Vikings, 26-20 (47)
By Opponent: 10/9/16 win at Baltimore Ravens, 16-10 (60)

Held Opponent Under 100 Yards Rushing

By Redskins: 11/20/16 win vs. Green Bay Packers, 42-24 (84) By Opponent: 10/9/16 win at Baltimore Ravens, 16-10 (60)

Held Opponent Under 100 Net Yards Passing

By Redskins: 11/23/08 win at Seattle Seahawks, 20-17 (89) By Opponent: 11/23/14 loss at San Francisco 49ers, 17-13 (77)

Held Opponent Under 150 Net Yards Passing

By Redskins: 10/16/16 win vs. Philadelphia Eagles, 27-20 (145) By Opponent: 11/23/14 loss at San Francisco 49ers, 17-13 (77)

Interception Return for a Touchdown

By Redskins: 11/15/15 Dashon Goldson vs. New Orleans Saints (35 yards)
By Opponent: 10/16/16 Malcolm Jenkins vs. Philadelphia Eagles (64 yards)

Individual with Three or More Interceptions

By Redskins: 10/24/10 DeAngelo Hall at Chicago Bears (4)
By Opponent: 10/16/11 Kurt Coleman vs. Philadelphia Eagles (3)

Individual with Two or More Interceptions

By Redskins: 11/3/13 DeAngelo Hall at Denver Broncos (2) By Opponent: 10/11/15 Robert Alford at Atlanta Falcons (2)

Seven or More Sacks by Team

 By Redskins:
 9/14/14
 win vs. Jacksonville Jaguars, 41-10 (10)

 By Opponent:
 12/14/14
 loss at New York Giants, 24-13 (7)

Six or More Sacks by Team

By Redskins: 9/14/14 win vs. Jacksonville Jaguars, 41-10 (10) By Opponent: 1/10/16 loss vs. Green Bay Packers (NFC Wild Card) (6)

Five or More Sacks by Team

By Redskins: 10/16/16 win vs. Philadelphia Eagles, 27-20 (5)

By Opponent: 1/10/16 loss vs. Green Bay Packers (NFC Wild Card) (6)

Individual with Four or More Sacks

By Redskins: 9/14/14 Ryan Kerrigan vs. Jacksonville Jaguars (4)
By Opponent: 12/1/13 Justin Tuck vs. New York Giants (4)

Individual with Three or More Sacks

By Redskins: 12/26/15 Preston Smith at Philadelphia Eagles (3) By Opponent: 12/1/13 Justin Tuck vs. New York Giants (4)

Individual with Two or More Sacks

By Redskins: 11/13/16 Preston Smith vs. Minnesota Vikings (2)
By Opponent: 10/2/16 Cam Johnson (2) vs. Cleveland Browns

Fumble Returned for Touchdown

By Redskins: 12/26/15 DeAngelo Hall at Philadelphia Eagles (17 yards)
By Opponent: 10/25/15 Howard Jones vs. Tampa Bay Buccaneers (43 yards)

SPECIAL TEAMS TOTALS

Kickoff Return for a TouchdownBy Redskins: 11/22/15 Andre Roberts at Ca

By Redskins: 11/22/15 Andre Roberts at Carolina Panthers (99 yards)
By Opponent: 10/16/16 Wendell Smallwood vs. Philadelphia Eagles (86 yards)

Punt Return for a Touchdown

By Redskins: 10/9/16 Jamison Crowder at Baltimore Ravens (85 yards) By Opponent: 9/13/15 Jarvis Landry vs. Miami Dolphins (69 yards)

Blocked Punt

By Redskins: 10/18/15 Jeron Johnson at New York Jets
By Opponent: 9/24/15 Rashad Jennings at New York Giants

Missed Extra Point Attempt

By Redskins: 11/20/16 Dustin Hopkins vs. Green Bay Packers (hit right upright)
By Opponent: 11/13/16 Blair Walsh vs. Minnesota Vikings (wide right)

Blocked Field Goal Attempt

By Redskins: 11/4/12 DeAngelo Hall vs. Carolina Panthers By Opponent: 11/29/15 Jay Bromley vs. New York Giants

Blocked Field Goal returned for a TD

By Redskins: 9/24/72 Mike Bass vs. St. Louis Cardinals (32 yards) By Opponent: 1/8/00 Ron Rice vs. Detroit Lions (94 yards)

Individual with Five or More Field Goals

By Redskins: 9/25/16 Dustin Hopkins at New York Giants (5) By Opponent: 9/26/11 Dan Bailey at Dallas Cowboys (6)

Individual with Four or More Field Goals

By Redskins: 11/13/16 Dustin Hopkins vs. Minnesota Vikings (4) By Opponent: 12/7/15 Dan Bailey vs. Dallas Cowboys (4)

Individual with Three or More Field Goals

By Redskins: 11/13/16 Dustin Hopkins vs. Minnesota Vikings (4) By Opponent: 12/7/15 Dan Bailey vs. Dallas Cowboys (4)

Individual with 70-yard or More Punt

By Redskins: 9/25/14 Tress Way vs. New York Giants (77 yards)
By Opponent: 11/17/13 Donnie Jones at Philadelphia Eagles (70 yards)

Individual with 60-yard or More Punt

By Redskins: 10/9/16 Tress Way at Baltimore Ravens (61 yards) By Opponent: 10/30/16 Kevin Huber at Cincinnati Bengals (61 yards)

Individual with 50-yard or More Field Goal

By Redskins: 11/13/16 Dustin Hopkins vs. Minnesota Vikings (50 yards)
By Opponent: 10/2/16 Cody Parkey vs. Cleveland Browns (51 yards)

Back to Back Kickoff Returns for Touchdowns

By Redskins: 9/23/73 Herb Mul-Key at St. Louis Cardinals (97 yards)
By Opponent: 9/23/73 Don Shy at St. Louis Cardinals (97 yards)

Blocked Punt, Returned for Touchdown

By Redskins: 10/18/15 Rashad Ross at New York Jets (recovery in end zone)

By Opponent: 9/7/14 Alfred Blue at Houston (5 yards)

Successful Onside Kicks

By Redskins: 10/25/15 vs. Tampa Bay Buccaneers (kicked by Dustin Hopkins, recovered by Trenton Robinson)
By Opponent: 11/8/15 vs. Tampa Bay Buccaneers (kicked by Dustin Hopkins, recovered by Trenton Robinson)
at New England Patriots (kicked by Stephen Gostkowski, recovered by Jonathan Freeny)

No Punts

By Redskins: 11/5/00 loss at Arizona Cardinals, 16-15 By Opponent: 9/30/62 win vs. St. Louis Cardinals, 24-14

Sept. 12, 2016 GAME 1 FedExField (Landover, Md.)

STEELERS 38, REDSKINS 16

LANDOVER, Md. – The Washington Redskins fell to the Pittsburgh Steelers, 38-16, in front of an announced crowd of 79,124 people at FedEx-Field in Week 1.

The Redskins opened the season on Monday Night Football for the 11th time since the introduction of the broadcast package in 1970. It was also the team's third straight opener against an AFC opponent, marking the first time the team opened with AFC opponents in three straight seasons since the formation of conferences following the 1970 AFL-NFL merger.

Washington ran out to an early 6-0 lead on two field goals by kicker Dustin Hopkins in the first quarter. Facing a fourth-and-1 at the Washington 29-yard line early in the second quarter, Steelers Head Coach Mike Tomlin opted to go for it, as quarterback Ben Roethlisberger connected with Antonio Brown for a 29-yard score to take the lead.

The Steelers added two more passing touchdowns and a field goal before the Redskins responded with 10 points on a Hopkins field goal and a one-yard Chris Thompson touchdown run in the second half to cut the Steelers' lead to eight points. However, the Steelers put the game away with two fourth quarter drives culminating in rushing touchdowns by running back DeAngelo Williams.

The game marked the end of a couple of noteworthy streaks for quarterback Kirk Cousins. With a third quarter interception on his 21st pass attempt of the game, Cousins snapped a streak of 252 consecutive regular season pass attempts at FedExField without an interception, dating back to Week 1 of the 2015 season. The streak – which extends to 298 consecutive attempts when including postseason play – was the longest streak of consecutive home pass attempts without an interception in team history.

The game was also Cousins' first without a passing touchdown since assuming the starting role prior to the 2015 season. His streak of consecutive games with a touchdown pass ended at 17, including postseason play, which ranked as the second-longest in team history (23, Sonny Jurgensen).

TEAM	QTR	TIME	SCORING PLAY	DRIVE	PIT	WAS
WAS	1	5:56	D. Hopkins 31 yd. Field Goal	9-54, 3:24	0	3
WAS	1	1:08	D. Hopkins 40 yd. Field Goal	5-14, 2:38	0	6
PIT	2	10:10	A. Brown 29 yd. pass from B. Roethlisberger (C. Boswell kick)	11-75, 5:58	7	6
PIT	2	0:27	E. Rogers 3 yd. pass from B. Roethlisberger (C. Boswell kick)	14-67, 5:52	14	6
PIT	3	11:18	C. Boswell 46 yd. Field Goal	8-47, 3:42	17	6
PIT	3	7:01	A. Brown 26 yd. pass from B. Roethlisberger (C. Boswell kick)	5-75, 2:04	24	6
WAS	3	2:01	D. Hopkins 34 yd. Field Goal	9-52, 5:00	24	9
WAS	4	13:01	C. Thompson 1 yd. run (D. Hopkins kick)	7-77, 2:18	24	16
PIT	4	5:48	D. Williams 15 yd. run (C. Boswell kick)	13-73, 7:13	31	16
PIT	4	1:54	D. Williams 6 yd. run (C. Boswell kick)	6-45, 2:23	38	16

PASSING

WAS: K. Cousins 30-43 329, 1 INT

PIT: B. Roethlisberger 27-37 300, 3 TD, 1 INT

RUSHING

WAS: M. Jones 7-24, C. Thompson 4-23, K. Cousins 1-8

PIT: D. Williams 26-143 2 TD, F. Toussaint 3-6, B. Roethlisberger 1--2

RECEIVING

WAS: J. Reed 7-64, D. Jackson 6-102, J. Crowder 6-58, P. Garçon 6-51, C. Thompson 2-16, V. Davis 1-20, M. Jones 1-9, J. Doctson 1-9 PIT: A. Brown 8-126, E. Rogers 6-59, D. Williams 6-28, J. James 5-31, S. Coates 2-56

PUNT RETURNS

WAS: J. Crowder 1-17

PIT: None

KICKOFF RETURNS

WAS: W. Blackmon 1-29 PIT: F. Toussaint 1-18

SACKS

WAS: R. Kerrigan 1-12

PIT: None

Sept. 18, 2016 GAME 2 FedExField (Landover, Md.)

COWBOYS 27, REDSKINS 23

LANDOVER, Md. – The Washington Redskins fell to the Dallas Cowboys, 27-23, in front of an announced crowd of 80,612 people at FedEx-Field in Week 2.

After facing an early 10-0 deficit, the Redskins rallied back to take a 17-13 lead on the first drive of the third quarter when quarterback Kirk Cousins connected with wide receiver Jamison Crowder for an 11-yard touchdown. The score was the first of four lead changes in the second half.

The Cowboys responded with a six-yard touchdown run by quarterback Dak Prescott to take a 20-17 lead, but kicker Dustin Hopkins responded with two field goals in the third quarter to give Washington a 23-20 lead entering the fourth quarter. However, the Cowboys retook the lead for good on an 11-play, 80-yard drive culminating in a touchdown by former Redskins running back Alfred Morris.

For the game, Cousins completed 28-of-46 passes for 364 yards with one touchdown and one interception. The 300-yard game was the 14th of Cousins' career, including postseason play, tying him with Joe Theismann (14) for second-most in team history. The game snapped Cousins' streak of nine consecutive regular season games with a completion percentage of 65.0 or better, dating back to 2015. The streak was tied for the second-longest in the NFL since 1960, trailing only Joe Montana (10 in 1989).

Running back Matt Jones recorded his first rushing touchdown of the season, the fourth of his career, on a 14-yard run in the second quarter. The rushing touchdown was his first since Week 5 of the 2015 season at Atlanta.

The contest was safety DeAngelo Hall's 100th career regular season game with the Redskins, joining Darrell Green (295), Brig Owens (158), Pat Fischer (126), Ken Houston (112), Mark Murphy (109), Reed Doughty (107), Fred Smoot (101) and Todd Bowles (100) as the only defensive backs to play 100 regular season games for the team.

TEAM	QTR	TIME	SCORING PLAY	DRIVE	DAL	WAS
DAL	1	9:25	D. Bailey 22 yd. Field Goal	13-76, 5:35	3	0
DAL	1	1:39	E. Elliott 1 yd. run (D. Bailey kick)	9-94, 5:13	10	0
WAS	2	13:08	M. Jones 14 yd. run (D. Hopkins kick)	8-75, 3:31	10	7
DAL	2	4:34	D. Bailey 31 yd. Field Goal	10-43, 4:31	13	7
WAS	2	0:26	D. Hopkins 36 yd. Field Goal	12-56, 4:08	13	10
WAS	3	11:16	J. Crowder 11 yd. pass from K. Cousins (D. Hopkins kick)	8-75, 3:44	13	17
DAL	3	5:41	D. Prescott 6 yd. run (D. Bailey kick)	10-75, 5:35	20	17
WAS	3	2:06	D. Hopkins 29 yd. Field Goal	7-27, 3:35	20	20
WAS	3	0:04	D. Hopkins 22 yd. Field Goal	5-30, 1:35	20	23
DAL	4	4:45	A. Morris 4 yd. run (D. Bailey kick)	11-80, 5:50	27	23

PASSING

WAS: K. Cousins 28-46 364, 1TD, 1 INT

DAL: D. Prescott 22-30 292

RUSHING

WAS: M. Jones 13-61 1 TD, K. Cousins 2-20, C. Thompson 2-1

DAL: E. Elliott 21-83 1 TD, 1 FUM, A. Morris 5-7 1 TD, L. Dunbar 3-6, D. Prescott 1-6 1 TD

RECEIVING

WAS: J. Crowder 6-39 1 TD, J. Reed 5-70, V. Davis 5-51, C. Thompson 3-57, D. Jackson 3-40, P. Garçon 2-25, J. Doctson 1-57, N. Paul 1-16, R. Grant 1-5. M. Jones 1-4

DAL: D. Bryant 7-102, C. Beasley 5-75, J. Witten 3-51, G. Swaim 2-29, L. Dunbar 2-26, E. Elliott 2-4, K. Smith 1-5

PUNT RETURNS

WAS: J. Crowder 2-30 DAL: L. Whitehead 1-7

KICKOFF RETURNS

WAS: C. Thompson 1-28, N. Paul 1-14 DAL: L. Whitehead 1-33, R. Smith 1-19

SACKS

WAS: T. Murphy 1.5-7.5, P. Smith 0.5-2.5, R. Kerrigan 0.5-1, R. Jean Francois 0.5-1

DAL: T. Crawford 1-8. J. Crawford 1-6

Sept. 25, 2016 GAME 3

MetLife Stadium (East Rutherford, N.J.)

REDSKINS 29, GIANTS 27

EAST RUTHERFORD, N.J. – The Washington Redskins earned their first victory of the 2016 season with a 29-27 win against the New York Giants in front of an announced crowd of 78,368 people at MetLife Stadium in Week 3.

The back-and-forth affair featured six lead changes, including five in the second half alone. The Giants stormed out to a 14-3 first quarter lead, but three Dustin Hopkins field goals and a 44-yard touchdown pass from Kirk Cousins to DeSean Jackson allowed the Redskins to cut the score to 21-16 at halftime. On his touchdown reception, Jackson surpassed 8,000 career receiving yards in regular season play, becoming the ninth active player to reach the mark.

The Redskins took their first lead of the game in the third quarter when wide receiver Jamison Crowder took a screen pass 55 yards for a touchdown on third-and-15. On the play, Pro Bowl left tackle Trent Williams — who spent the majority of the second half at left guard following a rash of injuries to the Redskins' offensive line — erased two Giants defenders with a single block. As the two teams traded field goals and exchanged the lead, the Redskins made a number of key momentum-shifting plays in the second half.

Punter Tress Way hit cornerback Quinton Dunbar for a 31-yard gain on a fake punt on fourth-and-12, leading to a Hopkins field goal. Early in the fourth quarter, Dunbar later came up with a highlight reel, one-handed interception in the red zone to deny the Giants points. In doing so, Dunbar became the first member of the Redskins to record a reception and an interception in the same game since cornerback Champ Bailey on Dec. 24, 2000, vs. Arizona.

Trailing by one in the fourth quarter, the Redskins engineered a 10-play, 56-yard scoring drive featuring eight runs and culminating in a 37-yard go-ahead field goal by Hopkins, his team-record-tying fifth of the day. On the Giants' final possession, Su'a Cravens picked off Eli Manning, securing the win for Washington.

TEAM	QTR	TIME	SCORING PLAY	DRIVE	WAS	NYG
NYG	1	12:18	S. Vereen 1 yd. run (J. Brown kick)	3-29, 1:05	0	7
WAS	1	9:35	D. Hopkins 49 yd. Field Goal	7-29, 2:43	3	7
NYG	1	6:10	S. Shepard 23 yd. pass from E. Manning (J. Brown kick)	8-75, 3:25	3	14
WAS	1	0:25	D. Hopkins 33 yd. Field Goal	11-60, 5:45	6	14
WAS	2	8:34	D. Hopkins 45 yd. Field Goal	7-9, 3:58	9	14
NYG	2	4:12	O. Darkwa 2 yd. run (J. Brown kick)	8-75, 4:22	9	21
WAS	2	3:40	D. Jackson 44 yd. pass from K. Cousins (D. Hopkins kick)	2-75, 0:32	16	21
WAS	3	9:45	J. Crowder 55 yd. pass from K. Cousins (D. Hopkins kick)	3-50, 1:17	23	21
NYG	3	6:29	J. Brown 29 yd. Field Goal	9-64, 3:16	23	24
WAS	4	14:57	D. Hopkins 25 yd. Field Goal	15-68, 6:32	26	24
NYG	4	7:53	J. Brown 30 yd. Field Goal	9-58, 3:07	26	27
WAS	4	1:51	D. Hopkins 37 yd. Field Goal	10-56, 6:02	29	27

PASSING

WAS: K. Cousins 21-35 296 2 TD, T. Way 1-1 31 NYG: E. Manning 25-38 350 1 TD, 2 INT

RUSHING

WAS: M. Jones 17-65, C. Thompson 6-23, R. Kelley 4-7, K. Cousins 3-(-5)

NYG: S. Vereen 11-67 1 TD, 1 FUM, O. Darkwa 10-53 1 TD

RECEIVING

WAS: D. Jackson 5-96 1 TD, P. Garcon 5-59, J. Crowder 4-78 1 TD, J. Reed 4-56, M. Jones 2-14, Q. Dunbar 1-31, C. Thompson 1-(-7) NYG: D. Beckham Jr. 7-121, S. Shepard 5-73 1 TD, V. Cruz 3-70, W. Tye 3-14, L. Donnell 3-11, S. Vereen 2-28, B. Rainey 1-24, D. Darkwa 1-9

PUNT RETURNS

WAS: J. Crowder 2-58, Q. Dunbar 1-0 1 FUM

NYG: D. Harris 1-14

KICKOFF RETURNS

WAS: C. Thompson 1-25 NYG: D. Harris 1-14

SACKS

WAS: C. Baker 1-12, T. Murphy 1-1 NYG: O. Vernon 1-8, J. Pierre-Paul 1-6

Oct. 2, 2016 GAME 4 FedExField (Landover, Md.)

REDSKINS 31, BROWNS 20

LANDOVER, Md. – The Washington Redskins defeated the Cleveland Browns, 31-20, and earned their first home win of the season in front of an announced crowd of 76,249 people at FedExField in Week 4.

The Redskins shot out to an early 14-0 lead, capping each of the team's first two offensive possessions with touchdown passes to tight end Jordan Reed. The first touchdown pass of the game, an eight-yard pass from quarterback Kirk Cousins to Reed, came on Reed's 200th career reception. With the catch, Reed became the fastest tight end in NFL history to reach 200 career receptions, reaching the milestone in 38 career games and surpassing the mark set by Pro Football Hall of Famer Kellen Winslow, who did so in 39 career games.

The Browns responded in the second quarter, tying the game at 14-14 with a rushing touchdown by running back Isaiah Crowell and a passing touchdown from quarterback Cody Kessler to wide receiver Terrelle Pryor Sr. Kickers Dustin Hopkins and Cody Parkey traded field goals at the end of the second quarter, evening the score at 17-17 at the half.

The Redskins defense responded in the second half with three takeaways, the franchise's first three-takeaway second half since forcing four turnovers at Denver on Oct. 27, 2013. The Redskins trailed 20-17 entering the fourth quarter, but running back Chris Thompson scored on a five-yard reception and running Matt Jones capped a 117-yard rushing day with a one-yard touchdown plunge.

With the comeback, the Redskins recorded come-from-behind victories in the fourth quarter in consecutive games for the first time since Weeks 13-14 of the 2012 season.

TEAM	QTR	TIME	SCORING PLAY	DRIVE	CLE	WAS
WAS	1	7:40	J. Reed 8 yd. pass from K. Cousins (D. Hopkins kick)	12-75, 7:20	0	7
WAS	1	0:27	J. Reed 9 yd. pass from K. Cousins (D. Hopkins kick)	8-80, 4:14	0	14
CLE	2	9:33	I. Crowell 2 yd. run (C. Parkey kick)	12-81, 5:54	7	14
CLE	2	7:55	T. Pryor 9 yd. pass from C. Kessler (C. Parkey kick)	3-12, 1:25	14	14
WAS	2	2:29	D. Hopkins 49 yd. Field Goal	10-32, 5:26	14	17
CLE	2	0:00	C. Parkey 51 yd. Field Goal	7-42, 2:29	17	17
CLE	3	9:25	C. Parkey 45 yd. Field Goal	11-48, 5:35	20	17
WAS	4	10:39	C. Thompson 5 yd. pass from K. Cousins (D. Hopkins kick)	10-91, 5:28	20	24
WAS	4	4:25	M. Jones 1 yd. run (D. Hopkins kick)	4-39, 2:03	20	31

PASSING

WAS: K. Cousins 21-27 183, 3 TD, 1 INT CLE: C. Kessler 28-40 223, 1 TD, 1 INT

RUSHING

WAS: M. Jones 22-117 1 TD, C. Thompson 3-24, R. Kelley 1-4

CLE: I. Crowell 15-112 1 TD, D. Johnson 9-53 1 FUM, C. Kessler 2-2, M. Johnson 1-2 1 FUM, T. Pryor 1-[-6]

RECEIVING

WAS: J. Reed 9-73 2 TD, P. Garçon 4-39, J. Crowder 2-21, M. Jones 2-21, C. Thompson 2-16 1 TD, V. Davis 1-8, D. Jackson 1-5 CLE: G. Barnidge 7-57, D. Johnson 6-31, T. Pryor 5-46, R. Louis 3-28, A. Hawkins 3-28, I. Crowell 3-22, M. Johnson 1-11

PUNT RETURNS

WAS: None

CLE: D. Johnson 1-18, J. Poyer 1-2

KICKOFF RETURNS

WAS: C. Thompson 1-26 CLE: G. Atkinson 1-17

SACKS

WAS: T. Murphy 1-6

CLE: C. Johnson 2-17, B. Boddy-Calhoun 1-10

Oct. 9, 2016 GAME 5 M&T Bank Stadium (Baltimore)

REDSKINS 16, RAVENS 10

BALTIMORE – The Washington Redskins defeated the Baltimore Ravens, 16-10, in front of an announced crowd of 71,318 people at M&T Bank Stadium in Week 5.

With the victory, the Redskins improved to 3-2 on the season and earned their first regular season win in the city of Baltimore since defeating the Baltimore Colts, 14-13, at Memorial Stadium on Oct. 23, 1955.

The Ravens opened the game with a nine-play, 75-yard touchdown drive to take a 7-0 lead less than five minutes into the contest. However, the Redskins' defense would stiffen the rest of way, holding the Ravens to 10 points during the contest, the Redskins' fewest points allowed since Week 2 of the 2015 season.

Wide receiver Jamison Crowder scored his first career punt return for touchdown on an 85-yard return in the first quarter. The punt return for touchdown was the Redskins' first since Oct. 26, 2008, when Santana Moss returned a punt 80 yards for a touchdown at Detroit. Crowder's touchdown snapped a streak of 124 regular season games without a punt return for touchdown for the Redskins, which had been the longest active streak in the NFL. However, swirling winds resulted in a missed PAT, leaving the score at 7-6 in favor of the Ravens.

After a 21-yard touchdown pass from Kirk Cousins to Pierre Garcon gave the Redskins the lead early in the second half, the game swung in later in the third quarter when Ravens linebacker C.J. Mosley intercepted a pass by quarterback Kirk Cousins and raced toward the end zone, only to fumble the ball for a touchback at the goal line. The Redskins responded with an 11-play field goal drive to pushed their lead to six.

The Ravens mounted a final drive that appeared to end with receiver Breshad Perriman hauling in a 23-yard touchdown pass with 30 seconds remaining. However, an official review revealed that Perriman's second foot landed out of bounds, erasing the score and allowing the Redskins to force a game-winning turnover on downs three plays later.

TEAM	QTR	TIME	SCORING PLAY	DRIVE	WAS	BAL
BAL	1	10:13	C. Gillmore 7 yd. pass from J. Flacco (J. Tucker kick)	9-75, 4:47	0	7
WAS	1	4:52	J. Crowder 85 yd. punt return (kick failed)	_	6	7
BAL	2	14:56	J. Tucker 31 yd. Field Goal	12-71, 4:56	6	10
WAS	3	8:28	P. Garçon 21 yd. pass from K. Cousins (D. Hopkins kick)	3-50, 1:33	13	10
WAS	3	0:14	D. Hopkins 37 yd. Field Goal	11-72, 5:55	16	10

PASSING

WAS: K. Cousins 29-41 260, 1 TD, 1 INT BAL: J. Flacco 30-46 210, 1 TD, J. Tucker 0-1

RUSHING

WAS: M. Jones 14-31, R. Kelley 3-18, C. Thompson 2-12 BAL: T. West 11-95, J. Allen 4-18, K. Dixon 1-6, J. Flacco 3-[-1]

RECEIVING

WAS: P. Garçon 5-56 1 TD, J. Reed 8-53, D. Jackson 3-35, J. Crowder 3-35, C. Thompson 4-33, M. Jones 2-25, V. Davis 3-15, R. Ross 1-8 BAL: M. Wallace 7-63, D. Pitta 7-59, S. Smith 3-29, C. Gillmore 4-28 1 TD, K.Juszczyk 3-20, B. Perriman 2-11, K. Dixon 1-6, J. Allen 1-0, T. West 2-[-6]

PUNT RETURNS

WAS: J. Crowder 2-89 1 TD BAL: D. Hester 1-0

KICKOFF RETURNS

WAS: W. Blackmon 1-45 BAL: D. Hester 1-19

SACKS

WAS: Z. Hood 1-8, R. Kerrigan 1-6, T. Garvin 0.5-4, T. Murphy 0.5-4

BAL: T. Suggs 1-10

Oct. 16, 2016 GAME 6 FedExField (Landover, Md.)

REDSKINS 27, EAGLES 20

LANDOVER, Md. – The Washington Redskins earned their fourth consecutive victory with a 27-20 win against the Philadelphia Eagles in front of an announced crowd of 78,934 people at FedExField in Week 6. With the victory, the Redskins improved to 4-2 through six games for the first time since 2008.

The Redskins dominated the Eagles in total yardage, 493-239. The Redskins took an early 14-0 lead on touchdown passes from Kirk Cousins to Jamison Crowder and Kirk Cousins. However, the Eagles tied the game at 14-14 without the benefit of an offensive play, scoring on an 86-yard kickoff return for touchdown by Wendell Smallwood and a 64-yard interception return for touchdown by Malcolm Jenkins.

The two Philadephia scores led to an odd stretch in which the Redskins ran 39 consecutive plays from scrimmage across the second and third quarters without Philadelphia running an offensive play (excluding a kneeldown to end the first half). According to the Elias Sports Bureau, it was the first such streak of 35-plus plays (excluding kneeldowns) in the last 25 years. One hour and 16 minutes of real time elapsed between offensive snaps for Philadelphia.

The Redskins asserted their will offensively throughout the contest. Washington gained a season-high 493 yards, the team's most since accruing 510 yards vs. New Orleans in Week 10 of the 2015 season. The team tallied 230 rushing yards, its largest rushing total since Week 17 of the 2012 season vs. Dallas (274). Running back Matt Jones recorded a career-high 135 yards on 16 carries with one touchdown, sealing the victory with a career-long 57-yard run on the game's final drive.

Washington got to Eagles rookie quarterback Carson Wentz early and often, sacking him on the game's first offensive play as part of the team's five sacks on the day. In total, the Redskins held the Eagles to 239 yards, the fewest allowed by the Redskins since holding St. Louis to 213 yards in Week 2 of the 2015 season. The Redskins also held the Eagles to 94 rushing yards, snapping a streak of five consecutive games allowing 100-plus rushing yards this season.

With the win, the Redskins earned a fourth consecutive victory against the Eagles, their first four-game winning streak in the series since the 1985-87 seasons. They also secured their first three-game home winning streak vs. Philadelphia since the 1997-99 seasons.

TEAM	QTR	TIME	SCORING PLAY	DRIVE	PHI	WAS
WAS	1	0:51	J. Crowder 16 yd. pass from K. Cousins (D. Hopkins kick)	3-71, 1:31	0	7
WAS	2	7:48	V. Davis 13 yd. pass from K. Cousins (D. Hopkins kick)	9-90, 5:31	0	14
PHI	2	7:37	W. Smallwood 86 yd. kickoff return (C. Sturgis kick)	-	7	14
PHI	2	3:55	M. Jenkins 64 yd. interception return (C. Sturgis kick)	-	14	14
WAS	2	0:06	M. Jones 1 yd. run (D. Hopkins kick)	13-75, 3:49	14	21
WAS	3	8:40	D. Hopkins 32 yd. Field Goal	12-65, 6:20	14	24
PHI	4	12:56	C. Sturgis 38 yd. Field Goal	9-70, 3:50	17	24
WAS	4	9:43	D. Hopkins 50 yd. Field Goal	7-58, 3:13	17	27
PHI	4	5:20	C. Sturais 28 vd. Field Goal	8-69. 4:23	20	27

PASSING

WAS: K. Cousins 18-34 263, 2 TD, 1 INT

PHI: C. Wentz 11-22 179

RUSHING

WAS: M. Jones 16-125 1 TD, R. Kelley 5-59, C. Thompson 9-37, K. Cousins 2-8, J. Crowder 1-(-9)

PHI: R. Mathews 9-60, D. Sproles 4-20, W. Smallwood 4-6, K. Barner 2-6, C. Wentz 2-2

RECEIVING

WAS: P. Garçon 6-77, D. Jackson 4-55, J. Crowder 3-52 1 TD, C. Thompson 3-29, V. Davis 2-50 1 TD

PHI: J. Matthews 3-75, N. Agholor 3-34, D. Green-Beckham 1-23, Z. Ertz 1-22, W. Smallwood 1-14, T. Burton 1-7, D. Sproles 1-4

PUNT RETURNS

WAS: J. Crowder 3-13 PHI: D. Sproles 3-31

KICKOFF RETURNS

WAS: C. Thompson 2-34, W. Blackmon 1-18 PHI: W. Smallwood 1-86 1 TD, J. Huff 1-25

SACKS

WAS: R. Kerrigan 2-12, R. Jean Francois 1-9, W. Blackmon 1-4, T. Murphy 0.5-4.5, P. Smith 0.5-4.5

PHI: None

Oct. 23, 2016 GAME 7 Ford Field (Detroit)

LIONS 20, REDSKINS 17

DETROIT - The Washington Redskins lost to the Detroit Lions, 20-17, in front of an announced crowd of 60,461 people at Ford Field in Week 7.

The defeat snapped a four-game winning streak this season and also marked the team's first road loss since Week 11 of the 2015 season. The Redskins gained 417 yards of offense in the contest, exceeding 400 yards for a second straight game.

The teams entered halftime tied, 3-3. Halfway through the third quarter, the Lions scored the first touchdown of the game on a 1-yard touchdown run by running back Zach Zenner. The touchdown snapped the Redskins' streak of nine consecutive quarters without allowing an offensive touchdown. The Redskins went 152:53 between offensive touchdowns allowed (55:13 at Baltimore, 60:00 vs. Philadelphia and 37:40 at Detroit). The touchdown was also the first allowed by the Redskins in the second half of a game since Week 3 against the New York Giants.

After a Matt Prater field goal early in the fourth quarter pushed the Lions' lead to 10 points, the Redskins responded with running back Robert Kelley's first career touchdown on a 1-yard reception. Late in the quarter, quarterback Kirk Cousins kept the ball on a read option and scampered a career-long 19 yards for a go-ahead touchdown with 1:05 remaining. However, Lions quarterback Matthew Stafford engineered a six-play, 75-yard drive in the final minute, hitting wide receiver Anguan Boldin for an 18-yard touchdown with 0:16 to play.

Wide receiver Jamison Crowder recorded seven receptions for 108 yards, both season highs. The 100-yard receiving performance was the second of Crowder's career and his first since Week 17 of the 2015 season. Tight end Vernon Davis (6,064) became the 13th tight end in NFL history to record 6,000 career receiving yards on a 22-yard reception in the first quarter.

TEAM	QTR	TIME	SCORING PLAY	DRIVE	WAS	DET
DET	2	9:37	M. Prater 43 yd. Field Goal	10-55, 5:43	0	3
WAS	2	0:00	D. Hopkins 38 yd. Field Goal	10-51, 3:17	3	3
DET	3	7:20	Z. Zenner 1 yd. run (M. Prater kick)	7-86, 2:53	3	10
DET	4	13:10	M. Prater 27 yd. Field Goal	10-53, 5:12	3	13
WAS	4	8:20	R. Kelley 1 yd. pass from K. Cousins (D. Hopkins kick)	9-75, 4:50	10	13
WAS	4	1:05	K. Cousins 19 yd. run (D. Hopkins kick)	9-76, 4:15	17	13
DET	4	0:16	A. Boldin 18 yd. pass from M. Stafford (M. Prater kick)	6-75, 0:49	17	20

PASSING

WAS: K. Cousins 30-39 301, 1 TD DET: M. Stafford 18-29 266, 1 TD

RUSHING

WAS: C. Thompson 12-73, M. Jones 10-27 1 FUM, K. Cousins 3-19 1 TD, 1 FUM, R. Kelley 4-15

DET: J. Forsett 8-33, M. Stafford 2-32, Z. Zenner 9-29 1 TD

RECEIVING

WAS: J. Crowder 7-108, C. Thompson 7-40, V. Davis 6-79, D. Jackson 5-35, P. Garçon 2-22, N. Paul 1-11, R. Grant 1-5, R. Kelley 1-11TD DET: G. Tate 6-93, M. Jones 4-94, A. Boldin 3-28 1 TD, C. Harbor 2-16, J. Forsett 2-15, A. Roberts 1-20

PUNT RETURNS

WAS: W. Blackmon 1-16

DET: None

KICKOFF RETURNS

WAS: None DET: None

SACKS

WAS: R. Kerrigan 1-8, P. Smith 1-6, T. Murphy 1-2

DET: A. Bryant 1-9, R. Bush 1-9

Oct. 30, 2016 GAME 8 Wembley Stadium (London)

REDSKINS 27, BENGALS 27

LONDON – The Washington Redskins tied the Cincinnati Bengals, 27-27, in front of an announced crowd of 84,488 people at Wembley Stadium in London in Week 8. The game marked the Redskins' European regular season debut. It was the Redskins' second regular season game outside the United States all-time, joining the team's 2011 contest against the Buffalo Bills in Toronto.

The international stage illuminated an entertaining contest between cross-conference foes, albeit one that ended without resolution. The tie was the Redskins' 28th all-time but only their second since the NFL adopted overtime in 1974. The game marked the Redskins' first tie since Nov. 23, 1997, when the team tied the New York Giants, 7-7.

Washington opened the game with a methodical 15-play, 80-yard drive culminating in the first touchdown run of running back Robert Kelley's career. The Redskins outgained the Bengals, 226-82, in the first half but led only 10-7 at the break.

The Bengals scored the first 14 points of the second half to take a 10-point lead late in the third quarter. However, Cousins connected on touchdown passes to Jordan Reed and Jamison Crowder to retake the lead. Cincinnati responded with a six-play touchdown drive of their own. Eventually, the Redskins would send the game to overtime with a 40-yard field goal by Dustin Hopkins with 1:07 remaining and a late stop of the Bengals.

The seesaw affair continued in overtime. The teams traded punts on their first possessions of the extra frame. Cousins then drove the Redskins 62 yards in eight plays, but after a Cincinnati timeout, a potential game-winning field goal for the Redskins sailed wide left. However, with the Bengals driving with a chance to win, defensive lineman Chris Baker forced an Andy Dalton fumble that was recovered by defensive end Anthony Lanier II, who was making his NFL debut. A Redskins hail mary attempt on the final play landed out of bounds, sealing the 27-27 draw overseas.

The Redskins recorded 546 yards of offense, the fourth-most by the team in records dating back to 1950. It was the team's largest offensive output since a 559-yard effort vs. Atlanta on Nov. 10, 1991. The Redskins tied a team record by reaching 400 yards of offense for a third consecutive game.

Cousins completed 38-of-56 passes for 458 yards with two touchdowns and one interception. Cousins' 38 completions set a team record, and his career-high 458 passing yards were the second-most in a single game in team history, trailing only Brad Johnson's 471-yard performance on Dec. 26, 1999. The game was the second 400-yard passing game of Cousins' career, tying him with Mark Rypien and Sonny Jurgensen for the most 400-yard passing games in team history.

TEAM	QTR	TIME	SCORING PLAY	DRIVE	WAS	CIN
WAS	1	7:38	R. Kelley 4 yd. run (D. Hopkins kick)	15-80, 7:22	7	0
CIN	1	3:51	G. Bernard 8 yd. run (M. Nugent kick)	7-36, 3:47	7	7
WAS	2	8:16	D. Hopkins 2Ó yd. Field Goal	9-77, 4:04	10	7
CIN	3	10:42	T. Eifert 15 yd. pass from A. Dalton (kick failed)	11-75, 4:18	10	13
CIN	3	5:15	A. Dalton 1 yd. run (M. Nugent kick)	10-64, 3:58	10	20
WAS	3	3:02	J. Reed 23 yd. pass from K. Cousins (D. Hopkins kick)	5-91, 2:13	17	20
WAS	4	9:30	J. Crowder 33 yd. pass from K. Cousins (D. Hopkins kick)	7-83, 4:18	24	20
CIN	4	6:54	J. Hill 1 yd. run (M. Nugent kick)	6-75, 2:36	24	27
WAS	4	1:07	D. Hopkins 40 yd. Field Goal	10-45, 2:08	27	27

PASSING

WAS: K. Cousins 38-56 458, 2 TD, 1 INT CIN: A. Dalton 27-42 284, 1 TD, 1 INT

RUSHING

WAS: R. Kelley 21-87 1 TD, C. Thompson 7-14, K. Cousins 3-(-1)

CIN: J. Hill 20-76 1 TD, G. Bernard 11-52 1 TD, A. Dalton 4-21 1 TD, 1 FUM, T. Boyd 1-3

RECEIVING

WAS: J. Crowder 9-107 1 TD, J. Reed 9-99 1 TD, P. Garçon 6-67, V. Davis 5-93, C. Thompson 5-27, D. Jackson 3-48, R. Grant 1-17 CIN: A. Green 9-121, T. Eifert 9-102 1 TD, T. Boyd 5-38, G. Bernard 1-14, B. LaFell 1-6, T. Kroft 1-6, J. Hill 1-(-3)

PUNT RETURNS

WAS: J. Crowder 2-23

CIN: A. Jones 2-2, A. Erickson 1-7

KICKOFF RETURNS

WAS: C. Thompson 3-53, M. Harris 1-17 CIN: A. Erickson 1-65

SACKS

WAS: C. Baker 1-9, R. Kerrigan 1-8, S. Cravens 1-4 CIN: G. Atkins 1-12

Nov. 13, 2016 GAME 9 FedExField (Landover, Md.)

REDSKINS 26, VIKINGS 20

LANDOVER, Md. – The Washington Redskins defeated the Minnesota Vikings, 26-20, in front of an announced crowd of 78,216 people at FedExField in Week 10. With the victory, the Redskins improved to 5-3-1 in 2016 and earned their third consecutive home win.

After the Redskins defense opened the game with a three-and-out, the Washington offense ran out to a quick 14-0 lead with Kirk Cousins completing passing touchdowns to wide receiver Jamison Crowder and tight end Vernon Davis on the team's first two possessions. However, Minnesota's dormant offense awoke in the second quarter, scoring three touchdowns in the final six minutes. After tying the game at 14-14, a Chris Thompson fumble in the final minute of the half allowed the Vikings the field position to take the lead on the final play of the first half. A missed extra point by Blair Walsh left the Vikings' halftime lead at 20-14.

The Redskins' defense was the story of the game's second half, posting their second second-half shutout of the season. Offensively, the Redskins had four offensive possessions in the second half (excluding a kneeldown to end the game), capping all four drives with field goals from kicker Dustin Hopkins.

Trailing 26-20, the Vikings received the ball with 2:31 remaining and promptly drove to the Redskins' 21-yard line. However, a sack by linebacker Trent Murphy on second down and a sack by linebacker Preston Smith on fourth down sealed the victory by giving the Redskins the ball on downs.

Smith tallied four tackles (two solo), two sacks and his first career interception during the game. Since the NFL adopted sacks as an official statistic in 1982, Smith became only the fourth member of the Redskins to record two sacks and an interception in a single game, joining Marcus Washington (Dec. 18, 2005 vs. Dallas), Shawn Springs (Dec. 26, 2004 at Dallas) and Monte Coleman (Dec. 19, 1993 vs. Atlanta).

The game was the culmination of the team's 2016 Alumni Homecoming Weekend. Not including staff and coaches, players in attendance during the weekend represented more than 650 combined seasons of Redskins service, 110 combined Super Bowl appearances, 69 combined Super Bowl titles, 34 members of the 80 Greatest Redskins, 23 Redskins Ring of Famers and nine Pro Football Hall of Famers. The Redskins have now won their last four Alumni Homecoming Weekend contests.

TEAM	QTR	TIME	SCORING PLAY	DRIVE	MIN	WAS
WAS	1	9:04	J. Crowder 4 yd. pass from K. Cousins (D. Hopkins kick)	10-68, 4:19	0	7
WAS	2	14:18	V. Davis 38 yd. pass from K. Cousins (D. Hopkins kick)	9-91, 4:58	0	14
MIN	2	5:39	M. Asiata 1 yd. run (B. Walsh kick)	8-67, 3:52	7	14
MIN	2	0:58	K. Rudolph 20 yd. pass from S. Bradford (B. Walsh kick)	<i>7-</i> 75, 2:40	14	14
MIN	2	0:00	A. Thielen 3 yd. pass from S. Bradford (kick failed)	4-33, 0:50	20	14
WAS	3	8:53	D. Hopkins 30 yd. Field Goal	12-55, 6:07	20	17
WAS	3	0:38	D. Hopkins 37 yd. Field Goal	11-49, 5:16	20	20
WAS	4	9:33	D. Hopkins 50 yd. Field Goal	<i>7</i> -60, 3:21	20	23
WAS	4	2:31	D. Hopkins 28 yd. Field Goal	8-32, 3:13	20	26

PASSING

WAS: K. Cousins 22-33 262, 2 TD MIN: S. Bradford 31-40 307, 2 TD, 1 INT

RUSHING

WAS: R. Kelley 22-97, C. Thompson 4-25 1 FUM, J. Crowder 1-7, K. Cousins 1-(-1) MIN: J. McKinnon 6-16, M. Asiata 9-13 1 TD, A. Thielen 1-11, Z. Line 1-5, R. Hillman 4-2

RECEIVING

WAS: P. Garçon 6-81, J. Crowder 4-37 1 TD, V. Davis 3-66 1 TD, M. Harris 3-28, C. Thompson 3-11, J. Reed 2-41, R. Kelley 1-(-2) MIN: S. Diggs 13-164, K. Rudolph 5-69 1 TD, A. Thielen 3-21 1 TD, J. McKinnon 3-17, C. Patterson 3-17, R. Ellison 2-8, J. Wright 1-9, M. Asiata 1-2

PUNT RETURNS

WAS: J. Crowder 2-6 MIN: S. Diggs 1-5

KICKOFF RETURNS

WAS: C. Thompson 1-27, R. Ross 1-22

MIN: C. Patterson 2-44

SACKS

WAS: P. Smith 2-16, T. Murphy 1-7

MIN: D. Hunter 1-2

Nov. 20, 2016 GAME 10 FedExField (Landover, Md.)

REDSKINS 42, PACKERS 24

LANDOVER, Md. – The Washington Redskins defeated the Green Bay Packers, 42-24, in front of an announced crowd of 77,137 people at FedExField on Sunday Night Football in Week 11.

The Redskins' 42 points were the second-most by the team since the arrival of Head Coach Jay Gruden in 2014, trailing only a 47-point performance in Week 10 of the 2015 season vs. New Orleans. The 42 points were also the second-most scored by the Redskins in the 36-game all-time series between the Redskins and Packers, trailing a 47-point game on Oct. 17, 1983.

The Redskins gained 515 yards of offense. It was the team's second 500-yard game of the season, tying the most 500-yard games in a single season in records dating back to 1950 (accomplished previously in 1950, 1981, 1989 and 1999). The 515 yards were the Redskins' most in a game that did not require overtime since a 559-yard effort in Week 11 of the 1991 season against Atlanta. The Redskins recorded a 546-yard game in Week 8 this season, a game that required a full 15-minute overtime period.

The Redskins finished with two 100-yard receivers (Pierre Garçon and Jamison Crowder) and a 100-yard rusher (Robert Kelley) in a single game for the first time since Sept. 12, 1999 vs. Dallas when receivers Michael Westbrook and Albert Connell and running back Stephen Davis accomplished the feat.

Quarterback Kirk Cousins completed 21-of-30 passes for 375 yards and tied his season high with three touchdown passes and no interceptions. Cousins set a team record with his 17th career 300-yard passing game, including postseason play. Sixteen of his 17 career 300-yard games to date had come in regular season play, passing Sonny Jurgensen for the most in team history. He also became the sixth quarterback in team history to record back-to-back 3,000-yard passing seasons (Sonny Jurgensen, 1966-67; Joe Theismann, 1983-84; Mark Rypien, 1991-92; Jason Campbell, 2008-09; Robert Griffin III, 2012-13).

Running back Robert Kelley recorded career highs in rushing attempts (24), rushing yards (137) and tied a team record with three rushing touchdowns. Kelley's performance marked the 25th time a member of the Redskins has recorded three rushing touchdowns in a single game and was the first since Darrel Young on Nov. 3, 2013.

TEAM	QTR	TIME	SCORING PLAY	DRIVE	GB	WAS
WAS	1	2:56	D. Jackson 17 yd. pass from K. Cousins (D. Hopkins kick)	8-55, 3:52	0	7
GB	2	9:27	J. Nelson 13 yd. pass from A. Rodgers (M. Crosby kick)	17-75, 8:29	7	7
GB	2	3:37	M. Crosby 36 yd. Field Goal	9-38, 5:22	10	7
WAS	2	0:39	R. Kelley 10 yd. run (Two-Point failed)	8-75, 2:58	10	13
WAS	3	9:23	D. Hopkins 37 yd. Field Goal	9-53, 5:37	10	16
WAS	3	2:00	J. Crowder 44 yd. pass from K. Cousins (Two-Point failed)	7-74, 3:34	10	22
GB	4	14:51	J. Starks 31 yd. pass from A. Rodgers (M. Crosby kick)	6-75, 2:09	17	22
WAS	4	14:25	P. Garçon 70 yd. pass from K. Cousins (D. Hopkins kick)	2-75, 0:26	17	29
GB	4	10:04	J. Cook 6 yd. pass from A. Rodgers (M. Crosby kick)	8-82, 4:21	24	29
WAS	4	3:54	R. Kelley 1 yd. run (Kick failed)	11-81, 6:10	24	35
WAS	4	2:26	R. Kellev 4 vd. run (D. Hopkins kick)	3-72. 0:33	24	42

PASSING

WAS: K. Cousins 21-30 375 3 TD

GB: A. Rodgers 26-41 351 3 TD, B. Hundley 1-3 9 1 INT

RUSHING

WAS: R. Kelley 24 137 3 TD, C. Thompson 2-10, K. Cousins 4-4

GB: A. Rodgers 3-33, J. Starks 9-25, T. Montgomery 4-17, A. Ripkowski 2-9, B. Hundley 1-0

RECEIVING

WAS: P. Garçon 6-116 1 TD, J. Reed 5-79, D. Jackson 4-51 1 TD, J. Crowder 3-102 1 TD, M. Harris 1-14, C. Thompson 1-9, R. Grant 1-4 GB: J. Cook 6-105 1 TD, 1 FUM, J. Starks 5-46 1 TD, R. Rodgers 4-28, R. Cobb 3-84, D. Adams 3-42, J. Nelson 3-28 1 TD, T. Montgomery 3-27

PUNT RETURNS

WAS: J. Crowder 1-8 GB: R. Cobb 1-10

KICKOFF RETURNS

WAS: C. Thompson 2-40

GB: T. Montgomery 2-25, J. Janis 1-7, R. Rodgers 1-0

SACKS

WAS: C. Baker 1-10, R. Kerrigan 1-10 GB: N. Perry 1-7, J. Peppers 1-4

Green Bay Packers vs Washington Redskins Sunday, November 20, 2016 at FedExField

REDSKINS	EDSKINS REDSKINS OFFENSE						-			REDS		PACKERS						
No Name	Pos	WR	88	P.Garcon	13	M.Harris			LDE	99	R.Jean Francois	73	C.Jenkins			No I	Name	Pos
2 Sudfeld, Nate	QB	LT	79	T.Nsekhe	68	B.Clausell			NT	90			M.loannidis			2	Crosby, Mason	K
3 Hopkins, Dustin	K	LG		S.Lauvao		S.Long			RDE		C.Baker		A.Lanier				Hundley, Brett	QB
5 Way, Tress	P QB					0				-							Schum, Jacob	P WR
8 Cousins, Kirk11 Jackson, DeSean	WR	С		S.Long		J.Sullivan			SLB		P.Smith		T.Murphy				Davis, Trevor Rodgers, Aaron	QB
13 Harris, Maurice	WR	RG	75	B.Scherff	74	A.Kouandjio			MLB	51	W.Compton	50	M.Spaight				Adams, Davante	WR
14 Grant, Ryan	WR	RT	76	M.Moses	60	V.Painter			MLB	54	M.Foster	36	S.Cravens	52	T.Garvin		Cobb, Randall	WR
16 McCoy, Colt19 Ross, Rashad	QB WR	TE	86	J.Reed	85	V.Davis	89	D.Carrier	WLB	91	R.Kerrigan	96	H.Bates				Clinton-Dix, Ha Ha Ripkowski, Aaron	S FB
20 Toler, Gregory	СВ	WR	80	J.Crowder	14	R.Grant			СВ	26	B.Breeland	20	G.Toler				Randall, Damarious	СВ
22 Everett, Deshazor	S	WR		D.Jackson		R.Ross			СВ		J.Norman		Q.Dunbar	20	K.Fuller		Rollins, Quinten	СВ
24 Norman, Josh25 Thompson, Chris	CB RB						0	N. Condeda						50	IX.I UIIGI		Evans, Marwin Hawkins, Josh	S CB
26 Breeland, Bashaud	СВ	QB		K.Cousins		C.McCoy	2	N.Sudfeld	SS		D.Whitner		D.Ihenacho				Brice, Kentrell	S
29 Ihenacho, Duke	S	RB	32	R.Kelley	25	C.Thompson	31	M.Jones	FS	41	W.Blackmon	22	D.Everett				Michael, Christine	RB
31 Jones, Matt32 Kelley, Rob	RB RB	RB					34	M.Brown									Hyde, Micah Gunter, Ladarius	DB CB
34 Brown, Mack	RB																Goodson, Demetri	CB
36 Cravens, Su'a	S															40	Kerridge, Joe	FB
38 Fuller, Kendall39 Whitner, Donte	CB S			D 4 01	<i>-</i>	0.0555105					D 4 01	<i>-</i>	0.0555105				Burnett, Morgan	S RB
41 Blackmon, Will	S			PACE	(EH	S DEFENSE					PACE	(EK	S OFFENSE				Starks, James Ryan, Jake	LB
47 Dunbar, Quinton	CB	DE	97	K.Clark	94	D.Lowry	64	M.Pennel	WR	87	J.Nelson	17	D.Adams	83	J.Janis		Thomas, Joe	LB
50 Spaight, Martrell51 Compton, Will	LB LB	NT	98	L.Guion	99	C.Ringo			LT	69	D.Bakhtiari	78	J.Spriggs				Martinez, Blake Fackrell, Kyler	LB LB
52 Garvin, Terence	LB	DT	76	M.Daniels	97	K.Clark			LG	65	L.Taylor		D.Barclay				Matthews, Clay	LB
54 Foster, Mason	LB	LOLB	-	N.Perry		J.Peppers	Q1	J.Elliott	С		J.Tretter		C.Linsley				Perry, Nick	LB
56 Sullivan, John57 Sundberg, Nick	C LS	ILB		J.Ryan		• • •	J 1	J.Lillott					•				Bradford, Carl Peppers, Julius	LB LB
59 Lovato, Rick	LS					J.Thomas			RG		T.Lang		D.Barclay				Goode, Brett	LS
60 Painter, Vinston	OL	ILB		B.Martinez		J.Thomas			RT		B.Bulaga		K.Murphy				Linsley, Corey	С
61 Long, Spencer 68 Clausell, Blaine	G T	ROLB	52	C.Matthews	95	D.Jones	51	K.Fackrell	TE	89	J.Cook	82	R.Rodgers				Pennel, Mike Taylor, Lane	DT G
72 Lanier, Anthony	DE	LCB	23	D.Randall	39	D.Goodson			WR	18	R.Cobb	88	T.Montgomery	11	T.Davis		Barclay, Don	T/G
73 Jenkins, Cullen	DL	RCB	24	Q.Rollins	36	L.Gunter	28	J.Hawkins						81	G.Allison		Murphy, Kyle	Т
74 Kouandjio, Arie75 Scherff, Brandon	G G	SS	42	M.Burnett	33	M.Hyde	25	M.Evans	QB	12	A.Rodgers	7	B.Hundley				Bakhtiari, David Lang, T.J.	T G
76 Moses, Morgan	T	FS		H.Clinton-Dix		K.Brice			RB		J.Starks		,				Tretter, J.C.	C/G
77 Lauvao, Shawn	G	10	21	TI.OIIIIIOII DIX	25	IX.DITOC			FB			40	l Marridae				Bulaga, Bryan	T
79 Nsekhe, Ty80 Crowder, Jamison	T WR								ГБ	22	A.Ripkowski	40	J.Kerridge				Daniels, Mike Spriggs, Jason	DT T
85 Davis, Vernon	TE																Allison, Geronimo	WR
86 Reed, Jordan	TE																Rodgers, Richard	TE
88 Garcon, Pierre 89 Carrier, Derek	WR WR			REDSK	INS	SPECIALIST	S				PACKE	RS	SPECIALIST	S		83	Janis, Jeff	WR WR
90 Hood, Evander	DE	Р	E			0. 20	•		V	2			J.Schum	•			Nelson, Jordy Montgomery, Ty	WR
91 Kerrigan, Ryan	LB	-	5	T.Way					K	2	M.Crosby						Cook, Jared	TE
92 Baker, Chris	DE LD/DE	K	3	D.Hopkins					Р		J.Schum	2	M.Crosby				Elliott, Jay	LB DE
93 Murphy, Trent 94 Smith, Preston	LB/DE LB	Н	5	T.Way					Н	10	J.Schum	18	R.Cobb				Lowry, Dean Jones, Datone	DE/LB
96 Bates, Houston	LB	LS	57	N.Sundberg					PR	33	M.Hyde	11	T.Davis			97	Clark, Kenny	DT
98 Ioannidis, Matt 99 Jean Francois, Ricky	DE DE	KOR	25	C.Thompson	41	W.Blackmon	19	R.Ross	KR	88	T.Montgomery	83	J.Janis				Guion, Letroy Ringo, Christian	DT DT
99 Jean Francois, Ricky	DE	PR		J.Crowder	41	W.Blackmon	19	R.Ross	LS		B.Goode		D.Barclay			99	ningo, omistian	וט
			00	5.5.6				1000		01	2.30000	٠.	a. o. a y					

Green Bay Packers vs Washington Redskins Sunday, November 20, 2016 at FedExField

Washington Redskins

Green Bay Packers

No	Name	Pos	No Name	Pos	Ht	Wt A	ge E	k School	No Name	Pos	Ht	Wt A	ge E	x School	No	Name	Pos
92	Baker, Chris	DE	2 Nate Sudfeld	QB	6'06	240	23 F	Indiana	2 Mason Crosby	K	6'01	207	32 10) Colorado	17	Adams, Davante	WR
96	Bates, Houston	LB	3 Dustin Hopkins	K	6'02	193	26 2	Florida State	7 Brett Hundley	QB	6'03	226	23	UCLA	81	Allison, Geronimo	WR
41	Blackmon, Will	S	5 Tress Way	Р	6'01	215	26 3	Oklahoma	10 Jacob Schum	Р	5'11	211	27 2	2 Buffalo	69	Bakhtiari, David	Т
26	Breeland, Bashaud	СВ	8 Kirk Cousins	QB	6'03	202	28 5	Michigan State	11 Trevor Davis	WR	6'02	185	23 F	R California	67	Barclay, Don	T/G
34	Brown, Mack	RB	11 DeSean Jackson	WR	5'10	178	30 9	California	12 Aaron Rodgers	QB	6'02	225	33 12	2 California	54	Bradford, Carl	LB
89	Carrier, Derek	WR	13 Maurice Harris	WR	6'03	195	24 F	California	17 Davante Adams	WR	6'02	215	24 3	Fresno State	29	Brice, Kentrell	S
68	Clausell, Blaine	Т	14 Ryan Grant	WR	6'00	193	26 3	Tulane	18 Randall Cobb	WR	5'10	192	26	6 Kentucky	75	Bulaga, Bryan	Т
51	Compton, Will	LB	16 Colt McCoy	QB	6'01	215	30 7	Texas	21 Ha Ha Clinton-Dix	S	6'01	208	24 3	3 Alabama	42	Burnett, Morgan	S
8	Cousins, Kirk	QB	19 Rashad Ross	WR	6'00	181	26 2	Arizona State	22 Aaron Ripkowski	FB	6'01	246	24 2	2 Oklahoma	97	Clark, Kenny	DT
36	Cravens, Su'a	S	20 Gregory Toler	CB	6'00	190	31 7	St. Paul's, Va.	23 Damarious Randall	CB	5'11	196	24 2	2 Arizona State	21	Clinton-Dix, Ha Ha	S
80	Crowder, Jamison	WR	22 Deshazor Everett	S	6'00	193	24 2	Texas A&M	24 Quinten Rollins	CB	5'11	195	24 2	2 Miami, O.	18	Cobb, Randall	WR
85	Davis, Vernon	TE	24 Josh Norman	CB	6'00	195	29 5	Coastal Carolina	25 Marwin Evans	S	6'00	210	23 F	t Utah State	89	Cook, Jared	TE
47	Dunbar, Quinton	СВ	25 Chris Thompson	RB	5'08	193	26 3	Florida State	28 Josh Hawkins	CB	5'10	185	23 F	R East Carolina	2	Crosby, Mason	K
22	Everett, Deshazor	S	26 Bashaud Breeland	CB	5'11	197	24 3	Clemson	29 Kentrell Brice	S	5'11	197	22 F	R Louisiana Tech	76	Daniels, Mike	DT
54	Foster, Mason	LB	29 Duke Ihenacho	S	6'01	207	27 3	San Jose State	32 Christine Michael	RB	5'10	221	26	Texas A&M	11	Davis, Trevor	WR
38	Fuller, Kendall	СВ	31 Matt Jones	RB	6'02	231	23 2	! Florida	33 Micah Hyde	DB	6'00	197	26	l Iowa	91	Elliott, Jay	LB
88	Garcon, Pierre	WR	32 Rob Kelley	RB	6'00	220	24 F	Tulane	36 Ladarius Gunter	CB	6'02	201	24 2	2 Miami	25	Evans, Marwin	S
52	Garvin, Terence	LB	34 Mack Brown	RB	5'11	214	25 1	Florida	39 Demetri Goodson	CB	5'11	197	27 3	B Baylor	51	Fackrell, Kyler	LB
14	Grant, Ryan	WR	36 Su'a Cravens	S	6'01	225	21 F	Southern California	40 Joe Kerridge	FB	6'00	249	24 F	R Michigan	61	Goode, Brett	LS
13	Harris, Maurice	WR	38 Kendall Fuller	CB	6'00	190	21 F	Virginia Tech	42 Morgan Burnett	S	6'01	209	27	Georgia Tech	39	Goodson, Demetri	CB
90	Hood, Evander	DE	39 Donte Whitner	S	5'10	208	31 11	Ohio State	44 James Starks	RB	6'02	218	30	7 Buffalo	98	Guion, Letroy	DT
3	Hopkins, Dustin	K	41 Will Blackmon	S	6'00	204	32 10	Boston College	47 Jake Ryan	LB	6'02	240	24 2	2 Michigan	36	Gunter, Ladarius	CB
29	Ihenacho, Duke	S	47 Quinton Dunbar	CB	6'02	201	24 2	Florida	48 Joe Thomas	LB	6'01	227		2 South Carolina State	28	Hawkins, Josh	CB
98	Ioannidis, Matt	DE	50 Martrell Spaight	LB	6'00	236	23 1	Arkansas	50 Blake Martinez	LB	6'02	245	22 F	R Stanford	7	Hundley, Brett	QB
11	Jackson, DeSean	WR	51 Will Compton	LB	6'01	230	27 3	Nebraska	51 Kyler Fackrell	LB	6'05	250	25 F	t Utah State	33	Hyde, Micah	DB
99	Jean Francois, Ricky	DE	52 Terence Garvin	LB	6'03	221	25 4	West Virginia	52 Clay Matthews	LB	6'03	255	30 8	Southern California	83	Janis, Jeff	WR
73	Jenkins, Cullen	DL	54 Mason Foster	LB	6'01	237	27 6	Washington	53 Nick Perry	LB	6'03	265	26	Southern California	95	Jones, Datone	DE/LB
31	Jones, Matt	RB	56 John Sullivan	С	6'04	310	31 8	Notre Dame	54 Carl Bradford	LB	6'01	248	24	Arizona State	40	Kerridge, Joe	FB
32	Kelley, Rob	RB	57 Nick Sundberg	LS	6'00	264	29 7	California	56 Julius Peppers	LB	6'07	287	36 1	North Carolina	70	Lang, T.J.	G
91		LB	59 Rick Lovato	LS	6'02	233		Old Dominion	61 Brett Goode	LS	6'01	255		Arkansas	63		С
74		G	60 Vinston Painter	OL	6'04	310		Virginia Tech	63 Corey Linsley	С	6'03	301		3 Ohio State		Lowry, Dean	DE
72	Lanier, Anthony	DE	61 Spencer Long	G	6'05	311		Nebraska	64 Mike Pennel	DT	6'04	332		Colorado State-Pueblo		Martinez, Blake	LB
77		G	68 Blaine Clausell	Т	6'07	315		Mississippi State	65 Lane Taylor	G	6'03	324		Oklahoma State	52		LB
61		G	72 Anthony Lanier	DE	6'06	265		Alabama A&M	67 Don Barclay	T/G	6'04	305		West Virginia	32		RB
	Lovato, Rick	LS	73 Cullen Jenkins	DL	6'02	305		Central Michigan	68 Kyle Murphy	Т	6'07	301		R Stanford		Montgomery, Ty	WR
16		QB	74 Arie Kouandjio	G	6'05	310		Alabama	69 David Bakhtiari	T	6'04	310		l Colorado	68	. 1 2/ 2 .	Т
	Moses, Morgan	Т	75 Brandon Scherff	G	6'05	319		lowa	70 T.J. Lang	G	6'04	318		B Eastern Michigan	87	Nelson, Jordy	WR
93	. 1 27	LB/DE	76 Morgan Moses	T	6'06	318		Virginia	73 J.C. Tretter	C/G	6'04	307		3 Cornell	64	Pennel, Mike	DT
	Norman, Josh	СВ	77 Shawn Lauvao	G	6'03	315		Arizona State	75 Bryan Bulaga	Т	6'05	314		6 Iowa	56		LB
	Nsekhe, Ty	Т	79 Ty Nsekhe	Т	6'08	325		Texas State	76 Mike Daniels	DT	6'00	310		5 Iowa	53	* *	LB
60		OL	80 Jamison Crowder	WR	5'08	185		Duke	78 Jason Spriggs	T	6'07	305		R Indiana	23	Randall, Damarious	CB
86		TE	85 Vernon Davis	TE	6'03			Maryland	81 Geronimo Allison	WR	6'04	200		R Illinois	99	Ringo, Christian	DT
	Ross, Rashad	WR	86 Jordan Reed	TE	6'03	237		Florida	82 Richard Rodgers	TE	6'04	257		3 California		Ripkowski, Aaron	FB
75		G	88 Pierre Garcon	WR	6'00	216		Mount Union	83 Jeff Janis	WR	6'03	219		B Saginaw Valley State	12	o ,	QB
	Smith, Preston	LB	89 Derek Carrier	WR	6'04	241	26 4		87 Jordy Nelson	WR	6'03	217		Ransas State	82		TE
	Spaight, Martrell	LB	90 Evander Hood	DE	6'03	300		Missouri	88 Ty Montgomery	WR	6'00	206		2 Stanford		Rollins, Quinten	СВ
2		QB	91 Ryan Kerrigan	LB	6'04	260		Purdue	89 Jared Cook	TE	6'05	254		South Carolina	47	Ryan, Jake	LB
	Sullivan, John	С	92 Chris Baker	DE	6'02	325		Hampton	91 Jay Elliott	LB	6'03	255		3 Toledo	10		P
57		LS	93 Trent Murphy	LB/DE	6'05	258		Stanford	94 Dean Lowry	DE	6'06	290		R Northwestern	78	- 1 .4.4-7	T
25		RB	94 Preston Smith	LB	6'05	271		Mississippi State	95 Datone Jones	DE/LB	6'04	285		I UCLA	44		RB
	Toler, Gregory	СВ	96 Houston Bates	LB	6'03	250		Louisiana Tech	97 Kenny Clark	DT	6'03	310		R UCLA	65		G
	Way, Tress	Р	98 Matt Ioannidis	DE	6'04	292		Temple	98 Letroy Guion	DT	6'04	322		B Florida State		Thomas, Joe	LB
39	Whitner, Donte	S	99 Ricky Jean Francois	DE	6'03	297	30 8	Louisiana State	99 Christian Ringo	DT	6'01	298	24	Louisiana-Lafayette	73	Tretter, J.C.	C/G

Head Coach: Jay Gruden

Assistant Coaches: Robb Akey (Defensive Line), Bradford Banta (Assistant Special Teams), Joe Barry (Defensive Coordinator), Bill Callahan (Offensive Line), Kevin Carberry (Assistant Offensive Line), Matt Cavanaugh (Quarterbacks), Mike Clark (Strength and Conditioning), Chad Englehart (Assistant Strength and Conditioning), Perry Fewell (Defensive Backs), Chad Grimm (Defensive Quality Control), Ike Hilliard (Wide Receivers), Randy Jordan (Running Backs), Paul Kelly (Director of Football Operations), Ben Kotwica (Special Teams Coordinator), Greg Manusky (Outside Linebackers), Sean McVay (Offensive Coordinator), Bret Munsey (Assistant Special Teams/Special Projects), Kirk Olivadotti (Inside Linebackers), Wes Phillips (Tight Ends), Aubrey Pleasant (Assistant Defensive Backs), Jake Sankal (Assistant Strength and Conditioning/Nutritionist), Shane Waldron (Offensive Quality Control)

Head Coach: Mike McCarthy

Assistant Coaches: Brian Angelichio (Tight Ends), Edgar Bennett (Offensive Coordinator), James Campen (Offensive Line), Dom Capers (Defensive Coordinator), Tom Clements (Associate Head Coach/Offense), Ejiro Evero (Quality Control — Defense), Luke Getsy (Wide Receivers), Mark Lovat (Strength and Conditioning Coordinator), Scott McCurley (Assistant Linebackers), Jerry Montgomery (Assistant Defensive Line), Winston Moss (Associate Head Coach/Linebackers), Darren Perry (Secondary/Safeties), David Raih (Assistant Offensive Line), Jason Simmons (Assistant Special Teams), Ben Sirmans (Running Backs), Mike Trgovac (Defensive Line), Alex Van Pelt (Quarterbacks), Joe Whitt (Secondary/Cornerbacks), Ron Zook (Special Teams Coordinator)

National Football League Game Summary

NFL Copyright © 2016 by The National Football League. All rights reserved. This summary and play-by-play is for the express purpose of assisting media in their Updated: 11/21/2016

coverage of the game; any other use of this material is prohibited without the written permission of the National Football League. Start Time: 8:30 PM Eastern Date: Sunday, 11/20/2016 **Green Bay Packers at Washington Redskins** at FedExField, Landover MD Game Day Weather -Game Weather: Clear Temp: 38° F (3.3° C) Humidity: 44%, Wind: WNW 23 mph Played Outdoor on Turf: Grass Outdoor Weather: Clear, Wind Chill: 27 Officials -Referee: Hussey, John (35) Umpire: Michalek, Tony (115) Head Linesman: Mackie, Wayne (106) Line Judge: Marinucci, Ron (107) Side Judge: Baynes, Allen (56) Field Judge: Buchanan, Jimmy (86) Back Judge: Ferguson, Keith (61) Replay Official: Wimmer, Mike () Lineups **Green Bay Packers Washington Redskins** Offense Offense Defense Defense WR 87 J.Nelson 33 M.Hvde WR 88 P.Garcon LDE 38 K.Fuller LT 69 D.Bakhtiari NT 98 L.Guion ΙT 79 T.Nsekhe NT 90 E.Hood 65 L.Taylor 76 M.Daniels 77 S.Lauvao **RDE** 92 C.Baker DT C 61 S.Long 94 P.Smith C 63 C.Linsley LOLB 53 N.Perry SI B RG 67 D.Barclay TI B 48 J.Thomas 75 B.Scherff MLB 51 W.Compton 36 S.Cravens 75 B.Bulaga ILB 50 B.Martinez RT 76 M.Moses MLB RT TF 89 J.Cook ROLB 52 C.Matthews TF 86 J.Reed WLB 91 R.Kerrigan WR 18 R.Cobb RCB 36 L.Gunter WR 85 V.Davis CB 26 B.Breeland WR 17 D.Adams LCB 39 D.Goodson WR 11 D.Jackson 24 J.Norman QB 12 A.Rodgers SS 42 M.Burnett QB 8 K.Cousins SS 39 D.Whitner RB 44 J.Starks FS 21 H.Clinton-Dix RB 32 R.Kelley FS 29 D.Ihenacho **Substitutions Substitutions** K 2 M.Crosby, QB 7 B.Hundley, P 10 J.Schum, WR 11 T.Davis, FB 22 K 3 D.Hopkins, P 5 T.Way, WR 13 M.Harris, WR 14 R.Grant, CB 20 G.Toler, S A.Ripkowski, CB 24 Q.Rollins, S 25 M.Evans, CB 28 J.Hawkins, S 29 K.Brice, FB 22 D.Everett, RB 25 C.Thompson, RB 34 M.Brown, S 41 W.Blackmon, CB 47 40 J.Kerridge, LB 51 K.Fackrell, LB 54 C.Bradford, LB 56 J.Peppers, LS 61 Q.Dunbar, LB 50 M.Spaight, LB 52 T.Garvin, LB 54 M.Foster, C 56 J.Sullivan, B.Goode, DT 64 M.Pennel, T 68 K.Murphy, T 78 J.Spriggs, WR 81 G.Allison, TE LS 59 R.Lovato, OL 60 V.Painter, DE 72 A.Lanier, DL 73 C.Jenkins, WR 80 82 R.Rodgers, WR 83 J.Janis, WR 88 T.Montgomery, DE 94 D.Lowry, DE/LB 95 J.Crowder, WR 89 D.Carrier, LB/DE 93 T.Murphy, LB 96 H.Bates, DE 99 R.Jean D.Jones, DT 97 K.Clark Did Not Play -Did Not Play -QB 16 C.McCoy Not Active Not Active QB 2 N.Sudfeld, WR 19 R.Ross, RB 31 M.Jones, LS 57 N.Sundberg, T 68 CB 23 D.Randall, RB 32 C.Michael, LB 47 J.Ryan, G 70 T.Lang, C/G 73 J.Tretter, LB 91 J.Elliott, DT 99 C.Ringo B.Clausell, G 74 A.Kouandjio, DE 98 M.Ioannidis — Field Goals (made () & missed) – (37)M.Crosby (36) 36WL **D.Hopkins** 2 3 OT 1 4 **Total** 0 10 0 14 0 24 VISITOR: Green Bay Packers 7 6 9 20 0 42 HOME: Washington Redskins Scoring Plays Time Play Description (Extra Point) (Drive Info) Visitor **Team** Otr Home Redskins 1 2:56 D.Jackson 17 yd. pass from K.Cousins (D.Hopkins kick) (8-55, 3:52) n 7 2 9:27 J.Nelson 13 yd. pass from A.Rodgers (M.Crosby kick) (17-75, 8:29) 7 7 **Packers Packers** 7 2 3:37 M.Crosby 36 yd. Field Goal (9-38, 5:22) 10 Redskins 2 0:39 R.Kelley 10 yd. run (run failed) (8-75, 2:58) 10 13 3 9:23 D.Hopkins 37 yd. Field Goal (9-53, 5:37) Redskins 10 16 Redskins 3 2:00 J.Crowder 44 yd. pass from K.Cousins (run failed) (7-74, 3:34) 10 22 17 22 **Packers** 4 14:51 J.Starks 31 yd. pass from A.Rodgers (M.Crosby kick) (6-75, 2:09)

14:25 P.Garcon 70 yd. pass from K.Cousins (D.Hopkins kick) (2-75, 0:26)

10:04 J.Cook 6 yd. pass from A.Rodgers (M.Crosby kick) (8-82, 4:21)

17

24

29

29

4

Redskins **Packers**

National Football League Game Summary

NFL Copyright © 2016 by The National Football League. All rights reserved. This summary and play-by-play is for the express purpose of assisting media in their coverage of the game; any other use of this material is prohibited without the written permission of the National Football League.

Updated: 11/21/2016

Redskins	4	3:54	R.Kelley 1 yd. run (kick failed, hru) (11-81, 6:10)	24	35
Redskins	4	2:26	R.Kelley 4 yd. run (D.Hopkins kick) (3-72, 0:33)	24	42
Paid Attendance	e: 77,137	7		Time	: 3:16

Final Individual Statistics

	Gree	en Bay	/ Pacl	kers						,	Wash	ningto	n Red	dskins			
RUSHING		•	ATT	YDS	AVG	LG	TD	RUSH	ING			-	ATT	YDS	AVG	LG	TD
A.Rodgers			3	33	11.0	17	0	R.Kelle	еу				24	137	5.7	66	3
J.Starks			9	25	2.8	8	0	C.Tho	mpson				2	10	5.0	9	0
T.Montgomery			4	17	4.3	7	0	K.Cou	sins				4	4	1.0	4	0
A.Ripkowski			2	9	4.5	7	0										
B.Hundley			1	0	0.0	0	0										
Total			19	84	4.4	17	0	Total					30	151	5.0	66	3
PASSING	ATT	СМР	YDS	SK/YD	TD L	G IN	RT	PASS	ING		ATT	СМР	YDS	SK/YD	TD I	.G IN	RT
A.Rodgers	41	26	351	2/20	3 4	7 0	115.0	K.Cou	sins		30	21	375	2/11	3	70 0	145.8
B.Hundley	3	1	9	0/0	0	9 1	2.8										
Total	44	27	360	2/20	3 4	7 1	100.6	Total			30	21	375	2/11	3	70 0	145.8
PASS RECEIVING		TAR	REC	YDS	AVG	LG	TD	PASS	RECE	IVING		TAR	REC	YDS	AVG	LG	TD
J.Cook		11	6	105	17.5	47	1	P.Gard	con			7	6	116	19.3	70	1
J.Starks		6	5	46	9.2	31	1	J.Reed	i			6	5	79	15.8	28	0
R.Rodgers		4	4	28	7.0	11	0	D.Jack	son			6	4	51	12.8	17	1
R.Cobb		5	3	84	28.0	47	0	J.Crov	<i>ı</i> der			3	3	102	34.0	53	1
D.Adams		6	3	42	14.0	37	0	M.Har	ris			1	1	14	14.0	14	0
J.Nelson		5	3	28	9.3	13	1	C.Tho	mpson			3	1	9	9.0	9	0
T.Montgomery		4	3	27	9.0	10	0	R.Grar	nt			1	1	4	4.0	4	0
J.Janis		1	0	0	0.0	0	0	R.Kelle	Э У			2	0	0	0.0	0	0
G.Allison		1	0	0	0.0	0	0	V.Dav	is			1	0	0	0.0	0	0
Total		43	27	360	13.3	47	3	Total				30	21	375	17.9	70	3
INTERCEPTIONS			NO	YDS	AVG	LG	TD	INTE	RCEPT	TIONS			NO	YDS	AVG	LG	TD
Total			0	0	0	0	0	M.Spa Total	ight				1	8 8	8.0 8.0	8 8	0
PUNTING	NO	YDS	AVG	NET	ТВ	IN20	LG	PUNT	ING		NO	YDS	AVG	NET	ТВ	IN20	LG
J.Schum	3	138	46.0	43.3	0	1	58	T.Way	,		3	114	38.0	34.7	0	1	46
Total	3	138	46.0	43.3	0	1	58	Total			3	114	38.0	34.7	0	1	46
PUNT RETURNS		NO	YDS	AVG	FC	LG	TD	PUNT	RETU	JRNS		NO	YDS	AVG	FC	LG	TD
R.Cobb		1	10	10.0	1	10	0	J.Crov	<i>ı</i> der			1	8	8.0	1	8	0
[OUT OF BOUNDS]		1	0	0.0	0	0	0	[DOW	NED]			1	0	0.0	0	0	0
Total		1	10	10.0	1	10	0	Total				1	8	8.0	1	8	0
KICKOFF RETURNS		NO	YDS	AVG	FC	LG	TD	KICK	OFF R	ETURNS		NO	YDS	AVG	FC	LG	TD
T.Montgomery		2	25	12.5	0	14	0	C.Tho	mpson			2	40	20.0	0	24	0
J.Janis		1	7	7.0	0	7	0	[TOUC	CHBACI	K]		3	0	0.0	0	0	0
R.Rodgers		1	0	0.0	0	0	0										
[TOUCHBACK]		4	0	0.0	0	0	0										
Total		4	32	8.0	0	14	0	Total				2	40	20.0	0	24	0
Green Bay Pa	ackers																
FUMBLES				FUM			WN-REC		TD	FORCED	OPP	-REC	YDS	TD	OUT-		
A.Rodgers				1			1		0	0		0	0	0		0	
B.Hundley				1			1		0	0		0	0	0		0	
J.Cook				1			0		0	0		0	0	0		0	
Total				3	1		2	-1	0	0		0	0	0		0	
Washington	Redski	ns					MM 8=0	VDC	T C	F000=0		DEC	VDC	TE	o:	DDC	
FUMBLES				FUM			WN-REC		TD	FORCED	UPP	P-REC	YDS	TD	OUT-		
J.Norman				0			0		0	1		0	0	0		0	
W.Compton				0			0		0	0		1	0	0		0	
Total				0	0	1	0	0	0	1		1	0	0		0	

Final Team Statistics

TOTAL FIRST DOWNS 19 21 By Rushing 2 6 By Passing 15 14 By Passing 15 14 By Panaly 2 1 THIRD DOWN EFFICIENCY 7-15-77% 9-14-44% FOURTH DOWN EFFICIENCY 12-250% 1-11-100% TOTAL NET YARDS 424 515 TOTAL Offensive Plays (inc. times thrown passing) 6.5 6.8 Average gain per offensive play 6.5 8.8 NET YARDS RUSHING 84 151 Total Rushing Plays 19 30 Average gain per utshing play 4.4 5.0 Tackles for a loss-number and yards 2.4 4.11 NET YARDS ASSING 340 364 Times thrown - yards lost attempting to pass 2.20 2.21 Gross yards passing 360 375 PASS ATTEMPTS-COMPLETIONS-HAD INTERCEPTED 44-27.1 30-21-0 Ayage pin per pass play (inc.# thrown passing) 7.4 11.4 KICKOFFS Number and Exverage 3		Visitor	Home Podekine
By Rushing 2 68 By Passing 15 14 By Penalty 2 1 THIRD DOWN EFFICIENCY 7-15-47% 9-14-64% FOURTH DOWN EFFICIENCY 12-50% 11-100% TOTAL NET YARDS 424 6-15 Total Offensive Plays (inc. times thrown passing) 65 6-8 Average gain per offensive play 65 8-8 NET YARDS SHING 84 6-15 Total Rushing Plays 19 3-0 Average gain per unshing play 44 5-0 Acrise I oses-number and yards 24 4-11 NET YARDS PASSING 30 364 Times thrown - yards lost attempting to pass 2-20 2-11 Acrise passing 30 364 Times thrown - yards lost attempting to pass 2-20 2-11 Acrise yards passing 30 364 PASS ATTEMPTS-COMPLETIONS-HAD INTERCEPTED 4-27 30-24 Acrise yards passing 30 3-34 PASS ATTEMPTS-COMPLETIONS-HAD INTERCEPTED	TOTAL FIRST DOMAIS	Packers	Redskins
By Passing 15 14 by Panalty 2 1 THIRD DOWN EFFICIENCY 71-54-78 -94-46-78 FOURTH DOWN EFFICIENCY 12-50% -11-100% TOTAL NET YARDS 424 611-100% TOTAL Offensive Plays (inc. times thrown passing) 65 68-68 Average gain per cliensive play 65 8-83 NET YARDS RUSHING 16 9-30 Average gain per ushing plays 14 9-50 Tackles for a loss-number and yards 24 9-41 NET YARDS PASSING 34 9-61 Times thrown- yards lost attempting to pass 2-20 9-21 Gross yards passing 36 3-35 Gross yards passing 36 3-35 PASS ATTEMPTS-COMPLETIONS-HAD INTERCEPTED 44-27-1 30-21-1 Aug gain per pass play (inft thrown passing) 7-4 11-4 KICKOFFS Number in End Zone-Touchbacks 5-3 3-8 Had Blocked 0 0 0 PUNTS Number and Average 3-6 0			
By Panally 2 1 THIRD DOWN EFFICIENCY 7.15-47% 9.14-64% FOURTH DOWN EFFICIENCY 1.2-50% 9.14-160% TOTAL NET YARDS 1.2-5 6.5 6.62 Average gain per offensive play 6.5 8.3 8.3 NET YARDS RUSHING 8.4 9.15 Total Rushing Plays 1.9 3.0 9.0 Average gain per urshing play 4.4 5.0 3.0 Tackles for a loss-number and yards 2.4 4.11 4.5 Tackles for a loss-number and yards 2.4 4.11 4.5 Tackles for a loss-number and yards 2.4 4.11 4.5 Tackles for a loss-number and yards 2.4 4.11 4.5 Tackles for a loss-number and yards 2.4 4.11 4.5 EXEX ATTEMPTS-COMPLETIONS-HAD INTERCEPTED 3.4 4.21 3.2 2.1 Goss yards passing 4.221 3.2 2.4 1.1 4.4 1.1 4.4 1.1 4.4 1.1 4.2 1.2			_
THIRD DOWN EFFICIENCY 7-15-47% 9-14-66% FOURTH DOWN EFFICIENCY 11-250% 9-11-100% TOTAL NET YARDS 424 9-15-15 TOTAL PAT YARDS 65 6-8-8 Average gain per offensive play 6.5 8-8-3 NET YARDS RUSHING 84 9-15-15 Total Rushing Plays 19 3-0 Average gain per rushing play 44 9-5-5 Tackles for a loss-number and yards 24 4-11 NET YARDS PASSING 34 6-6-6 Times thrown - yards lost attempting to pass 2-20 2-2-11 Gross yards passing 3-20 2-2-11 Gross yards passing 3-6-7 3-2-12 Avg gain per pass play (inc.# thrown passing) 7-4 1-11-4 KICKOFFS Number-In End Zone-Touchbacks 5-3-3 8-4-4 PUNTS Number and Average 3-40 9-3-8 PAS PATS Had Blocked 0-0 0-0 Rep Punting Average 3-40 9-2-15 Rep Punting Average 3-10 9-2-15	•		
FOURTH DOWN EFFICIENCY 1.2-60% 1.1-100% TOTAL NET YARDS 424 6.76 Total Offensive Plays (inc. times thrown passing) 65 6.2 Average gain per offensive play 6.5 8.2 NET YARDS RUSHING 84 9.3 Average gain per rushing play 4.4 9.3 Total Rushing Plays 4.4 9.4 Taxles for a loss-number and yards 2.4 4.4.1 NET YARDS PASSING 30 3.6 Times thrown - yards lost attempting to pass 2.2 2.1 Goss yards passing 30 3.7 PASS ATTEMPTS-COMPLETIONS-HAD INTERCEPTED 44.27 3.2 Ave gain per pass play (inc.# thrown passing) 7.4 1.1 KICKOFFS Number-In End Zone-Touchbacks 5.3 8.4 PUNTS Number and Average 34.0 9.0 FGS - PATS Had Blocked 0.0 0.0 FG - PATS Had Blocked 0.0 0.0 Ket Punting Average 3.1 1.6 Ro PATS Had Blocked flotal Including Kickofffs 3.2			
TOTAL NET YARDS 424 615 Total Offensive Plays (inc. times thrown passing) 65 62 Average gain per offensive play 61 62 NET YARDS RUSHING 68 615 Total Rushing Plays 10 30 Average gain per rushing play 44 61 Tackles for a loss-number and yards 24 4-11 NET YARDS PASSING 30 36 Times thrown - yards lost attempting to pass 220 2-11 Gross yards passing 30 37 PASS ATTEMPTS-COMPLETIONS-HAD INTERCEPTED 44-271 30-21 Aygain per pass play (inc.# thrown passing) 74 11.4 KICKOFFS Number and Average 34 34-6 HAD Blocked 0 0 FGs - PATS Had Blocked (Not Including Kickoffs) 10 0 No. and Yards Kickoff Returns 11 0 No. and Yards Kickoff Returns 45 6-6 No. and Yards Kickoff Returns 3 6-6 RUBMLES Number and Vards 6 6-6			
Total Offensive Plays (inc. times thrown passing) 65 8.3 Net YARDS RUSHING 84 151 Total Rushing Plays 194 3.0 Average gain per rushing play 44 5.0 Tackles for a loss-number and yards 24 4-11 NET YARDS PASSING 340 3.0 FIST YARDS PASSING 360 375 PASS ATTEMPTS-COMPLETIONS-HAD INTERCEPTED 44-271 30-21-0 Avg gain per pass play (inc.# thrown passing) 74 11.4 KICKOFFS Number-In End Zone-Touchbacks 5-3 8-44 PUNTS Number and Average 340 30 Had Blocked 90 90 NE PATS Had Blocked 90 90 NE PATS Had Blocked 90 90 No. and Yards Purit Returns 10 16 No. and Yards Purit Returns 10 16 No. and Yards Interception Returns 90 6-40 PENALTIES Number and Yards 33 6-40 Rushing 30 3-3 Passing 3<			
Average gain per offensive play 6.5 8.3 NET YARDS RUSHING 84 151 Total Rushing Plays 19.0 3.00 Average gain per rushing play 4.4 5.00 Tackles for a loss-number and yards 2.4 4.11 NET YARDS PASSING 3.0 3.61 Times thrown - yards lost attempting to pass 2.20 2.11 Gross yards passing 3.0 3.75 PASS ATTEMPTS-COMPLETIONS-HAD INTERCEPTED 44-27.1 30-21-0 Avg gain per pass play (incet thrown passing) 7.4 11.1 KICKOFFS Number - In End Zone-Touchbacks 5-3 8-44 PUNTS Number and Average 3.40.0 0 FGs - PATS Had Blocked 0 0 FGs - PATS Had Blocked 0 0 No. and Yards Punt Returns 1.0 1.6 No. and Yards Punt Returns 1.0 1.6 No. and Yards Inchird Returns 3.0 3.4 No. and Yards Kickoff Returns 3.0 3.0 FUNLES Number and Lost 3.0 3.0 </td <td></td> <td></td> <td></td>			
NETYARDS RUSHING 84 151 Total Rushing Plays 19 30 Average gain per rushing play 44 5.0 Tackles for a loss-number and yards 24 4-11 NETYARDS PASSING 30 364 Imms thrown - yards lost attempting to pass 2-20 2-11 Gross yards passing 308 375 PASS ATTEMPTS-COMPLETIONS-HAD INTERCEPTED 44-27 30-21 Avg gain per pass play (inc.# thrown passing) 7.4 11.4 KICKOFFS Number-In End Zone-Touchbacks 5-3-3 8-4-4 PUNTS Number and Average 40 3-8 UNTS Number and Average 40 3-8 Had Blocked 0 0 0 FOS - PATs Had Blocked 0 0 0 No. and Yards Punt Returns 10 16 16 No. and Yards Fund Returns 110 16 18 No. and Yards Interception Returns 3 6 6 PENALTIES Number and Lost 3 6 6 TOUCHOWN	, ,		
Total Rushing Plays 19 3.0 Average gain per rushing play 4.4 5.0 Tackles for a loss-number and yards 2.4 4.11 NET YARDS PASSING 30 364 Times thrown - yards lost attempting to pass 2.20 2.11 Gross yards passing 360 375 PASS ATTEMPTS-COMPLETIONS-HAD INTERCEPTED 44.271 30-21-1 Avg gain per pass play (inc.# thrown passing) 7.4 11.4 KICKOFFS Number-In End Zone-Touchbacks 5-3 8-4-4 PUNTS Number and Average 3-60 3-38.0 Had Blocked 0 0 0 FGS - PATS Had Blocked 0 0 0 FGS - PATS Had Blocked 0 0 0 No. and Yards Blocked (Not Including Kickoffs) 10 16 No. and Yards Kickoff Returns 10 16 No. and Yards kickoff Returns 3 6 No. and Yards Interception Returns 3 6 FUMBLES Number and Lost 3 3 Rushing 3 <td></td> <td></td> <td></td>			
Average gain per rushing play 4.4 4.11 Tackles for a loss-number and yards 2.4 4.11 NET YARDS PASSING 3.04 3.04 Times thrown - yards lost attempting to pass 2.20 2.11 Gross yards passing 3.09 3.75 PASS ATTEMPTS-COMPLETIONS-HAD INTERCEPTED 44-27-1 30-21-0 Ayg gain per pass play (inc.# thrown passing) 7.4 1.11 KICKOFFS Number-in End Zone-Touchbacks 5-3-3 8-4-4 PUNTS Number and Average 3.46 3.38 Had Blocked 0 0 0 FGS - PATS Had Blocked for the contraction of the state of t			_
Tackles for a loss-number and yards 2-4 4-11 NET YARDS PASSING 340 364 Times thrown - yards lost attempting to pass 2-20 2-11 Gross yards passing 360 375 PASS ATTEMPTS-COMPLETIONS-HAD INTERCEPTED 44-271 30-21-0 Avg gain per pass play (inc.# thrown passing) 7.4 11.4 KICKOFFS Number-In End Zone-Touchbacks 5-3-3 8-4-4 PUNTS Number and Average 3-60 0 Had Blocked 0-0 0 FGS - PATS Had Blocked 0-0 0 NEVEL PUNTING AVERAGE (Not Including Kickoffs) 10 0 No. and Yards Punt Returns 1-10 1-18 No. and Yards Punt Returns 1-10 1-18 No. and Yards Event Returns 1-10 1-18 No. and Yards Kickoff Returns 4-24 2-24 No. and Yards Interception Returns 1-0 1-18 PENALTIES Number and Lost 3-1 0 Rushing 3-3 6-6 Rushing 3-3 3-6 <t< td=""><td></td><td></td><td></td></t<>			
NET YARDS PASSING 340 364 Times thrown - yards lost attempting to pass 220 2-11 Gross yards passing 360 375 PASS ATTEMPTS-COMPLETIONS-HAD INTERCEPTED 44-27-1 30-21-1 Avg gain per pass play (inc.# thrown passing) 7-4 11-1 KICKOFFS Number-In End Zone-Touchbacks 5-3 8-44-4 PUNTS Number and Average 3-60 3-80-8 Had Blocked 0 0 FGs - PATS Had Blocked 0 0 No. and Yards Bulled (Not Including Kickoffs) 10 16-8 No. and Yards Punt Returns 4-1 1-8 No. and Yards Kickoff Returns 4-2 2-2 No. and Yards Interception Returns 4-3 6-64 FUMBLES Number and Lost 3-1 6-64 Rushing 3-3 6-64			
Times thrown - yards lost attempting to pass 2-01 Gross yards passing 360 375 PASS ATTEMPTS-COMPLETIONS-HAD INTERCEPTED 44-271 30-21-10 Avg gain per pass play (inc.# thrown passing) 7.4 11.4 KICKOFFS Number-In End Zone-Touchbacks 5-3-3 8-8-4-8 PUNTS Number and Average 3-46.0 3-38.0 Had Blocked 0 0 0 FGS - PATS Had Blocked 0 0 0 Net Punting Average 43.3 3-45 Net Punting Average 43.3 3-45 No. and Yards Punt Returns 10 16 No. and Yards Punt Returns 11 6 No. and Yards Kickoff Returns 43 3-4 PENALTIES Number and Yards 65 6-4 FUMBLES Number and Lost 3-1 0-0 TOUCHDOWNS 3 3-6 Rushing 3-3 3-6 Passing 3-3 3-6 Kicking Made-Attempts 3-3 3-6 Kicking Made-Attempts			
Gross yards passing 360 375 PASS ATTEMPTS-COMPLETIONS-HAD INTERCEPTED 44-27-1 30-21-0 Avg gain per pass play (inc.# thrown passing) 7.4 11.4 KICKOFFS Number-In End Zone-Touchbacks 5-3-3 8-44 PUNTS Number and Average 34-60 3-36 PUNTS Number and Average 46-60 0 FGS - PATs Had Blocked 0-0 0 Net Punting Average 43-3 3-47 TOTAL RETURN YARDAGE (Not Including Kickoffs) 10 16 No. and Yards Number and Yards Punt Returns 1-10 1-8 No. and Yards Kickoff Returns 4-10 1-8 No. and Yards Interception Returns 6-9 6-64 FUMBLES Number and Yards 5-9 6-64 FUMBLES Number and Lost 3-1 9-64 FUMBLES Number and Lost 3-1 9-64 FUMBLES Number and Yards 3-1			
PASS ATTEMPTS-COMPLETIONS-HAD INTERCEPTED 44-27-1 30-21-10 Avg gain per pass play (inc.# thrown passing) 7.4 11.4 KICKOSFS Number-In End Zone-Touchbacks 5-3-3 8-4-4 PUNTS Number and Average 3-46.0 3-38.0 Had Blocked 0 0 FGS - PATS Had Blocked 0 0 FGS - PATS Had Plocked 43.3 3-47.7 TOTAL RETURN YARDAGE (Not Including Kickoffs) 10 1-6 No. and Yards Punt Returns 1-10 1-8 No. and Yards kickoff Returns 4-32 2-4-0 No. and Yards Interception Returns 4-32 3-6 FUMBLES Number and Yards 5-5 3-6 FUMBLES Number and Lost 3-1 0-0 TOUCHDOWNS 3-3 6-6 Rushing 3-3 6-6 Rushing 3-3 3-6 Kicking Made-Attempts 3-3 3-6 Kicking Made-Attempts 3-3 3-6 Kicking Made-Attempts 3-2 3-7 TED ZONE EFFICIENCY			
Avg gain per pass play (inc.# thrown passing) 7.4 11.4 KICKOFFS Number-In End Zone-Touchbacks 5-3-3 8-44 PUNTS Number and Average 3-46.0 3-38.0 Had Blocked 0 0 FS - PATS Had Blocked 0 0 Not Punting Average 43.3 34.7 TOTAL RETURN YARDAGE (Not Including Kickoffs) 10 16 No. and Yards Punt Returns 1-10 1-8 No. and Yards Kickoff Returns 4-32 2-40 No. and Yards Interception Returns 0 1-8 PENALTIES Number and Yards 6-59 6-64 FUMBLES Number and Lost 3 6 FUMBLES Number and Lost 3 6 TOUCHDOWNS 3 6 Rushing 0 3 3 Passing 3 3 3 EXTRA POINTS Made-Attempts 3-3 3-3 Kicking Made-Attempts 3-3 3-4 Rushing Made-Attempts 3-3 3-4 ReD ZONE EFFICIENCY 2-4-50% 4-5-80% GOAL TO GO EFFICIENCY 2-2-100%	• • •		
KICKOFFS Number-In End Zone-Touchbacks 5-3-3 8-44 PUNTS Number and Average 3-46.0 3-38.0 Had Blocked 0 0 FGS - PATs Had Blocked 0 0 NE PUnting Average 43.3 34.7 TOTAL RETURN YARDAGE (Not Including Kickoffs) 10 16 No. and Yards Punt Returns 1-10 1-8 No. and Yards kickoff Returns 4-32 2-40 No. and Yards Interception Returns 0 1-8 PENALTIES Number and Yards 6-59 6-40 FUMBLES Number and Lost 3 6-59 TOUCHDOWNS 3 3 Rushing 0 3 Passing 3 3 EXTRA POINTS Made-Attempts 3-3 3 Kicking Made-Attempts 3-3 3-4 Rushing Made-Attempts 0 0 FIELD GOALS Made-Attempts 1-2 1-1 RED ZONE EFFICIENCY 2-4-50% 4-5-80% GOAL TO GO EFFICIENCY 2-2-100% 1-2-20%			
PUNTS Number and Average 3-46.0 3-38.0 Had Blocked 0 0 FGS - PATS Had Blocked 0-0 0 Net Punting Average 43.3 3.47 TOTAL RETURN YARDAGE (Not Including Kickoffs) 10 1.6 No. and Yards Punt Returns 1-10 1.8 No. and Yards Kickoff Returns 4.32 2-40 No. and Yards kickoff Returns 6.5 6-64 PENALTIES Number and Yards 6.5 6-64 FUMBLES Number and Lost 3.1 0.0 TOUCHDOWNS 3.3 6 Rushing 3.3 3.6 Passing 3.3 3.3 EXTRA POINTS Made-Attempts 3.3 3.3 Kicking Made-Attempts 3.3 3.4 Rushing Made-Attempts 1.2 1.1 RED ZONE EFFICIENCY 2-4-50 4-5-80 GOAL TO GO EFFICIENCY 2-2-100 3.0 SAFETIES 1.0 1.0 TOUCHDOWLS 2-2-100 2-2-100			
Had Blocked 0 0 FGs - PATs Had Blocked 0.0 0.0 Net Punting Average 43.3 34.7 TOTAL RETURN YARDAGE (Not Including Kickoffs) 10 16 No. and Yards Punt Returns 1-10 1-8 No. and Yards Kickoff Returns 4-32 2-40 No. and Yards Interception Returns 0-0 1-8 PENALTIES Number and Yards 6-59 6-40 FUMBLES Number and Lost 3 6-69 FUMBLES Number and Lost 3 6-69 FUNDATION Summer and Lost 3 6-69 Rushing Rushing 3 6-69 Passing 3 6-69 Passing 3 6-69 Passing 3 3 EXTRA POINTS Made-Attempts 3-3 3-6 Kicking Made-Attempts 3-3 3-6 Kicking Made-Attempts 1-2 1-1 RED ZONE EFFICIENCY 24-50 4-5-80% GOAL TO GO EFFICIENCY 2-2-100% 2-2-100% SAFETIES<			
FGS - PATS Had Blocked 0.0 0.0 Net Punting Average 43.3 34.7 TOTAL RETURN YARDAGE (Not Including Kickoffs) 10 16 No. and Yards Punt Returns 1-10 1-8 No. and Yards Kickoff Returns 4-32 2-40 No. and Yards Kickoff Returns 4-52 3-40 PENALTIES Number and Yards 6-59 6-40 FUNDLES Number and Lost 3-1 0-0 TOUCHDOWNS 3-3 6-64 Rushing 3-3 6-64 Passing 3-3 3-6 EXTRA POINTS Made-Attempts 3-3 3-6 Kicking Made-Attempts 3-3 3-6 Rushing Made-Attempts 3-3 3-6 RED ZONE EFFICIENCY 2-4-50 4-5-80 SOLL TO GO EFFICIENCY 2-2-100	-		
Net Punting Average 43.3 34.7 TOTAL RETURN YARDAGE (Not Including Kickoffs) 10 16 No. and Yards Punt Returns 1-10 1-8 No. and Yards Kickoff Returns 4-32 2-40 No. and Yards Interception Returns 0 1-8 PENALTIES Number and Yards 6-59 6-64 FUMBLES Number and Lost 3-1 0 TOUCHDOWNS 3 6 Rushing 0 3 Passing 3-3 3 EXTRA POINTS Made-Attempts 3-3 3-3 Kicking Made-Attempts 3-3 3-3 Rushing Made-Attempts 3-3 3-3 FIELD GOALS Made-Attempts 1-2 1-1 RED ZONE EFFICIENCY 2-4-50% 4-5-80% GOAL TO GO EFFICIENCY 2-2-100% 2-2-100% SAFETIES 0 0 FINAL SCORE 2-2 4-2		0	0
TOTAL RETURN YARDAGE (Not Including Kickoffs) 10 16 No. and Yards Punt Returns 1-10 1-8 No. and Yards Kickoff Returns 4-32 2-40 No. and Yards Interception Returns 0-0 1-8 PENALTIES Number and Yards 6-59 6-40 FUMBLES Number and Lost 3-1 0-0 TOUCHDOWNS 3 6 Rushing 0 3 Passing 3 3-3 Kicking Made-Attempts 3-3 3-3 Kicking Made-Attempts 3-3 3-4 Rushing Made-Attempts 3-3 3-4 RUSD GOALS Made-Attempts 1-2 1-1 RED ZONE EFFICIENCY 2-4-50 4-5-80 GOAL TO GO EFFICIENCY 2-2-100 0 SAFETIES 0 0 FINAL SCORE 24 4	FGs - PATs Had Blocked	0-0	0-0
No. and Yards Punt Returns 1-10 1-8 No. and Yards Kickoff Returns 4-32 2-40 No. and Yards Interception Returns 0-0 1-8 PENALTIES Number and Yards 6-59 6-40 FUMBLES Number and Lost 3-1 0-0 TOUCHDOWNS 3 6 Rushing 0 3 Passing 3 3-3 EXTRA POINTS Made-Attempts 3-3 3-6 Kicking Made-Attempts 3-3 3-4 Rushing Made-Attempts 0-0 0-2 FIELD GOALS Made-Attempts 1-2 1-1 RED ZONE EFFICIENCY 2-4-50% 4-5-80% GOAL TO GO EFFICIENCY 2-2-100% 3-2-2-100% SAFETIES 0 0 FINAL SCORE 24 4-2-2-100%	Net Punting Average	43.3	34.7
No. and Yards Kickoff Returns 4-32 2-40 No. and Yards Interception Returns 0-0 1-8 PENALTIES Number and Yards 6-59 6-40 FUMBLES Number and Lost 3-1 0-0 TOUCHDOWNS 3 6 Rushing 0 3 Passing 3-3 3-3 EXTRA POINTS Made-Attempts 3-3 3-4 Kicking Made-Attempts 3-3 3-4 Rushing Made-Attempts 0-0 0-2 FIELD GOALS Made-Attempts 1-1 1-1 RED ZONE EFFICIENCY 2-4-50% 4-5-80% GOAL TO GO EFFICIENCY 2-2-100% 2-2-100% SAFETIES 0 0 FINAL SCORE 24 0 0	TOTAL RETURN YARDAGE (Not Including Kickoffs)	10	16
No. and Yards Interception Returns 0-0 1-8 PENALTIES Number and Yards 6-59 6-40 FUMBLES Number and Lost 3-1 0-0 TOUCHDOWNS 3 6 Rushing 0 3 Passing 3 3-3 EXTRA POINTS Made-Attempts 3-3 3-4 Kicking Made-Attempts 3-3 3-4 Rushing Made-Attempts 0-0 0-2 FIELD GOALS Made-Attempts 1-2 1-1 RED ZONE EFFICIENCY 2-4-50% 4-5-80% GOAL TO GO EFFICIENCY 2-2-100% 0-2-100% SAFETIES 0 0 FINAL SCORE 24 0	No. and Yards Punt Returns	1-10	1-8
PENALTIES Number and Yards 6-59 6-40 FUMBLES Number and Lost 3-1 0-0 TOUCHDOWNS 3 6 Rushing 0 3 Passing 3 3-3 EXTRA POINTS Made-Attempts 3-3 3-6 Kicking Made-Attempts 3-3 3-4 Rushing Made-Attempts 0-0 0-2 FIELD GOALS Made-Attempts 1-2 1-1 RED ZONE EFFICIENCY 2-4-50% 4-5-80% GOAL TO GO EFFICIENCY 2-2-100% 3-2-2-100% SAFETIES 0 0 FINAL SCORE 24 3-2	No. and Yards Kickoff Returns	4-32	2-40
FUMBLES Number and Lost 3-1 0-0 TOUCHDOWNS 3 6 Rushing 0 3 Passing 3 3 EXTRA POINTS Made-Attempts 3-3 3-6 Kicking Made-Attempts 3-3 3-4 Rushing Made-Attempts 0-0 0-2 FIELD GOALS Made-Attempts 1-2 1-1 RED ZONE EFFICIENCY 2-4-50% 4-5-80% GOAL TO GO EFFICIENCY 2-2-100% 3-2-2-100% SAFETIES 0 0 FINAL SCORE 24 3-2-2-100%	No. and Yards Interception Returns	0-0	1-8
TOUCHDOWNS 3 6 Rushing 0 3 Passing 3 3 EXTRA POINTS Made-Attempts 3-3 3-6 Kicking Made-Attempts 3-3 3-4 Rushing Made-Attempts 0-0 0-2 FIELD GOALS Made-Attempts 1-2 1-1 RED ZONE EFFICIENCY 2-4-50% 4-5-80% GOAL TO GO EFFICIENCY 2-2-100% 3-2-2-100% SAFETIES 0 0 FINAL SCORE 24 42	PENALTIES Number and Yards	6-59	6-40
Rushing 0 3 Passing 3 3 EXTRA POINTS Made-Attempts 3-3 3-6 Kicking Made-Attempts 3-3 3-4 Rushing Made-Attempts 0-0 0-2 FIELD GOALS Made-Attempts 1-2 1-1 RED ZONE EFFICIENCY 2-4-50% 4-5-80% GOAL TO GO EFFICIENCY 2-2-100% 3-2-100% SAFETIES 0 0 FINAL SCORE 24 3 42	FUMBLES Number and Lost	3-1	0-0
Passing 3 3 EXTRA POINTS Made-Attempts 3-3 3-6 Kicking Made-Attempts 3-3 3-4 Rushing Made-Attempts 0-0 0-2 FIELD GOALS Made-Attempts 1-2 1-1 RED ZONE EFFICIENCY 2-4-50% 4-5-80% GOAL TO GO EFFICIENCY 2-2-100% 2-2-100% SAFETIES 0 0 FINAL SCORE 24 42	TOUCHDOWNS	3	6
EXTRA POINTS Made-Attempts 3-3 3-6 Kicking Made-Attempts 3-3 3-4 Rushing Made-Attempts 0-0 0-2 FIELD GOALS Made-Attempts 1-2 1-1 RED ZONE EFFICIENCY 2-4-50% 4-5-80% GOAL TO GO EFFICIENCY 2-2-100% 2-2-100% SAFETIES 0 0 FINAL SCORE 24 42	Rushing	0	3
Kicking Made-Attempts 3-3 3-4 Rushing Made-Attempts 0-0 0-2 FIELD GOALS Made-Attempts 1-2 1-1 RED ZONE EFFICIENCY 2-4-50% 4-5-80% GOAL TO GO EFFICIENCY 2-2-100% 2-2-100% SAFETIES 0 0 FINAL SCORE 24 42	Passing	3	3
Rushing Made-Attempts 0-0 0-2 FIELD GOALS Made-Attempts 1-2 1-1 RED ZONE EFFICIENCY 2-4-50% 4-5-80% GOAL TO GO EFFICIENCY 2-2-100% 2-2-100% SAFETIES 0 0 FINAL SCORE 24 42	EXTRA POINTS Made-Attempts	3-3	3-6
FIELD GOALS Made-Attempts 1-2 1-1 RED ZONE EFFICIENCY 2-4-50% 4-5-80% GOAL TO GO EFFICIENCY 2-2-100% 2-2-100% SAFETIES 0 0 FINAL SCORE 24 42	Kicking Made-Attempts	3-3	3-4
RED ZONE EFFICIENCY 2-4-50% 4-5-80% GOAL TO GO EFFICIENCY 2-2-100% 2-2-100% SAFETIES 0 0 FINAL SCORE 24 42	Rushing Made-Attempts	0-0	0-2
GOAL TO GO EFFICIENCY 2-2-100% 2-2-100% SAFETIES 0 0 FINAL SCORE 24 42	FIELD GOALS Made-Attempts	1-2	1-1
SAFETIES 0 0 FINAL SCORE 24 42	RED ZONE EFFICIENCY	2-4-50%	4-5-80%
FINAL SCORE 24 42	GOAL TO GO EFFICIENCY	2-2-100%	2-2-100%
	SAFETIES	0	0
TIME OF POSSESSION 30:23 29:37	FINAL SCORE	24	42
	TIME OF POSSESSION	30:23	29:37

Ball Possession And Drive Chart

Green Bay Packers

#	Time Recd	Time Lost		How Ball Obtained	Drive Began	# Play	Yds Gain	Yds Pen	Net Yds	1st Down	Last Scrm	How Given Up
1	15:00	13:59	1:01	Kickoff	GB 25	3	0	0	0	0	GB 25	Punt
2	12:50	11:29	1:21	Punt	GB 34	3	2	0	2	0	GB 36	Punt
3	8:00	6:48		Punt	GB 10	3	7	0	7	0	GB 17	Punt
4	2:56	9:27		Kickoff	GB 25	17	85	-10	75	7	* WAS 13	Touchdown
5	8:59	3:37	5:22	Punt	GB 44	9	43	-5	38	3	* WAS 18	Field Goal
6	0:39	0:00	0:39	Kickoff	GB 18	1	-10	0	-10	0	GB 18	End of Half
7	9:23	5:34		Kickoff	GB 2	9	80	0	80	2	* WAS 18	Missed FG
8	2:00	14:51		Kickoff	GB 25	6	75	0	75	2	WAS 31	Touchdown
9	14:25	10:04	4:21	Kickoff	GB 18	8	82	0	82	4	* WAS 6	Touchdown
10	3:54	2:59	0:55	Kickoff	GB 17	4	51	0	51	1	WAS 38	Fumble
11	2:26	1:21	1:05	Kickoff	GB 25	4	8	0	8	0	GB 33	Interception

(243) Average GB 22

Wa	shin	aton	Rec	lskins

#	Time Recd	Time Lost		How Ball Obtained	Drive Began	# Play	Yds Gain	Yds Pen	Net Yds	1st Down	Last Scrm	How Given Up
1	13:59	12:50	1:09	Punt	WAS 41	3	-3	0	-3	0	WAS 38	Punt
2	11:29	8:00	3:29	Punt	WAS 6	7	44	0	44	2	50	Punt
3	6:48	2:56	3:52	Punt	WAS 45	8	55	0	55	3	* GB 17	Touchdown
4	9:27	8:59	0:28	Kickoff	WAS 25	3	0	-5	-5	0	WAS 20	Punt
5	3:37	0:39	2:58	Kickoff	WAS 25	8	75	0	75	4	* GB 10	Touchdown
6	15:00	9:23	5:37	Kickoff	WAS 28	9	39	14	53	2	* GB 19	Field Goal
7	5:34	2:00	3:34	Missed FG	WAS 26	7	79	-5	74	3	GB 44	Touchdown
8	14:51	14:25	0:26	Kickoff	WAS 25	2	75	0	75	1	WAS 30	Touchdown
9	10:04	3:54	6:10	Kickoff	WAS 19	11	81	0	81	4	* GB 1	Touchdown
10	2:59	2:26	0:33	Fumble	WAS 28	3	72	0	72	2	* GB 4	Touchdown
11	1:21	0:00	1:21	Interception	GB 33	2	-2	0	-2	0	GB 34	End of Game

(335) Average WAS 30

^{*} inside opponent's 20

Time of	Possession by Quarter	1st	2nd	3rd	4th	ОТ	Total
Visitor	Green Bay Packers	6:30	11:34	5:49	6:30		30:23
Home	Washington Redskins	8:30	3:26	9:11	8:30		29:37

Kickoff Drive No.-Start Average Packers: 8 - GB 19 Redskins: 5 - WAS 24

Final Defensive Statistics

Green Bay Packers			R	egular	Defens	ive P	lays					S	Special '	Team	ıs			Misc		
	TKL	AST	СОМВ	SK	/ YDS	TFL	Q	IN	PD	FF	FR	TKL	AST	FF	FR	BL	TKL	AST	FF	FR
L.Gunter	5	2	7	0	0	0	0	0	1	0	0	0	0	0	0	0	0	0	0	0
B.Martinez	3	2	5	0	0	1	. 0	0	1	0	0	0	0	0	0	0	0	0	0	0
J.Thomas	3	2	5	0	0	1	. 0	0	0	0	0	0	0	0	0	0	0	0	0	0
N.Perry	4	0	4	1	7	1	. 1	0	0	0	0	0	0	0	0	0	0	0	0	0
H.Clinton-Dix	4	0	4	0	0	0	0	0	0	0	0	0	0	0	0	0	0	0	0	0
M.Burnett	3	1	4	0	0	0	0	0	1	0	0	0	0	0	0	0	0	0	0	0
M.Daniels	3	1	4	0	0	1	. 0	0	0	0	0	0	0	0	0	0	0	0	0	0
Q.Rollins	3	0	3	0	0	0	0	0	0	0	0	0	0	0	0	0	0	0	0	0
K.Brice	3	0	3	0	0	0	0	0	0	0	0	0	0	0	0	0	0	0	0	0
M.Hyde	2	1	3	0	0	0	0	0	0	0	0	0	0	0	0	0	0	0	0	0
K.Clark	2	1	3	0	0	0	0	0	0	0	0	0	0	0	0	0	0	0	0	0
J.Peppers	1	1	2	1	4	1	. 1	0	1	0	0	0	0	0	0	0	0	0	0	0
L.Guion	1	1	2	0	0	0	0	0	0	0	0	0	0	0	0	0	0	0	0	0
C.Matthews	1	0	1	0	0	0	0	0	0	0	0	0	0	0	0	0	0	0	0	0
D.Jones	0	1	1	0	0	0	0	0	0	0	0	0	0	0	0	0	0	0	0	0
K.Fackrell	0	0	0	0	0	0	0	0	0	0	0	2	0	0	0	0	0	0	0	0
A.Ripkowski	0	0	0	0	0	0	0	0	0	0	0	0	1	0	0	0	0	0	0	0
J.Kerridge	0	0	0	0	0	0	0	0	0	0	0	0	1	0	0	0	0	0	0	0
J.Cook	0	0	0	0	0	0	0	0	0	0	0	0	0	0	0	0	1	0	0	0
K.Murphy	0	0	0	0	0	0	0	0	0	0	0	0	0	0	0	0	1	0	0	0
A.Rodgers	0	0	0	0	0	0	0	0	0	0	0	0	0	0	0	0	0	0	0	1
B.Hundley	0	0	0	0	0	0	0	0	0	0	0	0	0	0	0	0	0	0	0	1
Total	38	13	51	2	11	5	2	0	4	0	0	2	2	0	0	0	2	0	0	2

TKL = Tackle AST = Assist COMB = Combined QH=QB Hit IN = Interception PD = Pass Defense FF = Forced Fumble FR = Fumble Recovery

Washington Redskins			R	egular	Defens	ive Pla	ays					5	pecial '	Team	S			Misc		
	TKL	AST	СОМВ	SK	/ YDS	TFL	QН	IN	PD	FF	FR	TKL	AST	FF	FR	BL	TKL	AST	FF	FR
D.Whitner	8	2	10	0	0	0	0	0	0	0	0	0	0	0	0	0	0	0	0	0
W.Compton	6	3	9	0	0	1	0	0	0	0	1	0	0	0	0	0	0	0	0	0
B.Breeland	7	1	8	0	0	0	0	0	1	0	0	0	0	0	0	0	0	0	0	0
S.Cravens	3	2	5	0	0	1	0	0	1	0	0	0	0	0	0	0	0	0	0	0
J.Norman	3	0	3	0	0	0	0	0	0	1	0	0	0	0	0	0	0	0	0	0
K.Fuller	2	1	3	0	0	0	0	0	0	0	0	0	1	0	0	0	0	0	0	0
C.Baker	1	2	3	1	10	1	2	0	0	0	0	0	0	0	0	0	0	0	0	0
W.Blackmon	2	0	2	0	0	0	0	0	0	0	0	0	0	0	0	0	0	0	0	0
R.Jean Francois	1	1	2	0	0	0	0	0	0	0	0	0	0	0	0	0	0	0	0	0
P.Smith	1	1	2	0	0	0	0	0	0	0	0	0	0	0	0	0	0	0	0	0
C.Jenkins	0	2	2	0	0	0	0	0	0	0	0	0	0	0	0	0	0	0	0	0
T.Murphy	0	2	2	0	0	0	0	0	0	0	0	0	0	0	0	0	0	0	0	0
R.Kerrigan	1	0	1	1	10	1	1	0	0	0	0	0	0	0	0	0	0	0	0	0
D.Ihenacho	1	0	1	0	0	0	0	0	0	0	0	1	0	0	0	0	0	0	0	0
E.Hood	1	0	1	0	0	0	0	0	0	0	0	0	0	0	0	0	0	0	0	0
M.Foster	0	1	1	0	0	0	1	0	0	0	0	0	0	0	0	0	0	0	0	0
M.Spaight	0	1	1	0	0	0	0	1	1	0	0	0	1	0	0	0	0	0	0	0
A.Lanier	0	0	0	0	0	0	1	0	0	0	0	0	0	0	0	0	0	0	0	0
T.Garvin	0	0	0	0	0	0	0	0	0	0	0	2	1	0	0	0	0	0	0	0
D.Everett	0	0	0	0	0	0	0	0	0	0	0	1	0	0	0	0	0	0	0	0
Total	37	19	56	2	20	4	5	1	3	1	1	4	3	0	0	0	0	0	0	0

First Half Summary

PERIOD SCORES

TIME OF POSSESSION

		Scoling Flays	
		Scoring Plays —	
Redskins	7 6 = 13	Redskins	11:56
Packers	0 10 = 10	Packers	18:04

			20011119 1 1475		
Team	Qtr	Time	Play Description (Extra Point) (Drive Info)	Visitor	Home
Redskins	1	2:56	D.Jackson 17 yd. pass from K.Cousins (D.Hopkins kick) (8-55, 3:52)	0	7
Packers	2	9:27	J.Nelson 13 yd. pass from A.Rodgers (M.Crosby kick) (17-75, 8:29)	7	7
Packers	2	3:37	M.Crosby 36 yd. Field Goal (9-38, 5:22)	10	7
Redskins	2	0:39	R.Kelley 10 yd. run (run failed) (8-75, 2:58)	10	13

	Green Bay Packers	Washington Redskins
TOTAL FIRST DOWNS	10	9
First Downs Rushing-Passing-by Penalty	1 - 7 - 2	2 - 7 - 0
THIRD DOWN EFFICIENCY	3-9-33%	4-7-57%
TOTAL NET YARDS	127	171
Total Offensive Plays	35	29
NET YARDS RUSHING	47	48
NET YARDS PASSING	80	123
Gross Yards Passing	100	130
Times thrown-yards lost attempting to pass	2-20	1-7
Pass Attempts-Completions-Had Intercepted	22 - 13 - 0	18 - 11 - 0
Punts-Number and Average	3 - 46	3 - 38
Penalties-Number and Yards	3 - 25	4 - 30
Fumbles-Number and Lost	1 - 0	0 - 0
Red Zone Efficiency	1-2-50%	2-2-100%
Average Drive Start	GB 26	WAS 28

	Washington Redskins																
RUSHING			ATT	YDS	AVC	3	LG	TD	RUSHING			ATT	YDS	AV	G	LG	TD
A.Rodgers			2	24	12.0	0	17	0	R.Kelley			8	35	4.	4	18	1
J.Starks			5	11	2.2	2	7	0	C.Thompson			1	9	9.	0	9	0
T.Montgomery			3	10	3.3	3	4	0	K.Cousins			1	4	4.	0	4	0
A.Ripkowski			1	2	2.0	0	2	0									
Total			11	47	4.3	3	17	0	Total			10	48	4.	8	18	1
PASSING	ATT	СМР	YDS	SK/YD	TD	LG	IN	RT	PASSING	ATT	СМР	YDS	SK/YD	TD	LG	IN	RT
A.Rodgers	22	13	100	2/20	1	15	0	85.4	K.Cousins	18	11	130	1/7	1	26	0	101.6
Total	22	13	100	2/20	1	15	0	85.4	Total	18	11	130	1/7	1	26	0	101.6
PASS RECEIVING		TAR	REC	YDS	AVC	3	LG	TD	PASS RECEIVING		TAR	REC	YDS	AVO	G	LG	TD
R.Rodgers		3	3	26	8.7	7	11	0	P.Garcon		4	4	41	10.	3	17	0
J.Starks		4	3	9	3.0	0	5	0	J.Reed		4	3	49	16.	3	26	0
J.Nelson		4	2	19	9.	5	13	1	D.Jackson		3	1	17	17.	0	17	1
T.Montgomery		2	2	19	9.5	5	10	0	M.Harris		1	1	14	14.	0	14	0
R.Cobb		3	1	15	15.0	0	15	0	J.Crowder		1	1	5	5.	0	5	0
J.Cook		3	1	9	9.0	0	9	0	R.Grant		1	1	4	4.	0	4	0
D.Adams		2	1	3	3.0	0	3	0	C.Thompson		2	0	0	0.	0	0	0
J.Janis		1	0	0	0.0	0	0	0	V.Davis		1	0	0	0.	0	0	0
									R.Kelley		1	0	0	0.	0	0	0
Total		22	13	100	7.	7	15	1	Total		18	11	130	11.	8	26	1

Green Bay Packers			Regular Defensive Plays					Special Teams						Misc						
	TKL	AST	СОМВ	SK	/ YDS	TFL	Q	IN	PD	FF	FR	TKL	AST	FF	FR	BL	TKL	AST	FF	FR
L.Gunter	3	1	4	0	0	0	0	0	0	0	0	0	0	0	0	0	0	0	0	0
J.Thomas	2	2	4	0	0	1	0	0	0	0	0	0	0	0	0	0	0	0	0	0
H.Clinton-Dix	3	0	3	0	0	0	0	0	0	0	0	0	0	0	0	0	0	0	0	0
Q.Rollins	3	0	3	0	0	0	0	0	0	0	0	0	0	0	0	0	0	0	0	0
Total	11	3	14	0	0	1	0	0	0	0	0	0	0	0	0	0	0	0	0	0

First Half Summary

Washington Redskins			R	egular	Defens	ive Pla	ays					9	pecial '	Team	ıs			Misc		
	TKL	AST	СОМВ	SK	/ YDS	TFL	QН	IN	PD	FF	FR	TKL	AST	FF	FR	BL	TKL	AST	FF	FR
B.Breeland	7	1	8	0	0	0	0	0	1	0	0	0	0	0	0	0	0	0	0	0
D.Whitner	4	1	5	0	0	0	0	0	0	0	0	0	0	0	0	0	0	0	0	0
W.Compton	3	1	4	0	0	1	0	0	0	0	0	0	0	0	0	0	0	0	0	0
J.Norman	2	0	2	0	0	0	0	0	0	0	0	0	0	0	0	0	0	0	0	0
Total	16	3	19	0	0	1	0	0	1	0	0	0	0	0	0	0	0	0	0	0

Play By Play First Quarter 11/20/2016

GB wins toss, elects to Receive, and WAS elects to defend the East goal.

D.Hopkins kicks 65 yards from WAS 35 to end zone, Touchback.

Green Bay Packers at 15:00

1-10-GB 25 (15:00) (Shotgun) A.Rodgers pass incomplete short right to R.Cobb.	1-10-GB 25	(15:00) (Shotgun) A.Rodgers pass incomplete short right to R.Cobb.
---	------------	--

 $2\text{-}10\text{-}GB\ 25 \hspace{1cm} (14\text{:}52)\ (Shotgun)\ J.Starks\ right\ tackle\ to\ GB\ 25\ for\ no\ gain\ (K.Fuller;\ C.Baker).$

3-10-GB 25 (14:15) (Shotgun) A.Rodgers pass incomplete short right to J.Cook.

4-10-GB 25 (14:07) J.Schum punts 34 yards to WAS 41, Center-B.Goode, fair catch by J.Crowder.

Washington Redskins at 13:59

1-10-WAS 41	(13:59) R.Kelley right end to WAS 45 for 4 yards (B.Martinez).
2-6-WAS 45	(13:35) (No Huddle) K.Cousins pass incomplete short middle to D.Jackson.
3-6-WAS 45	(13:31) (Shotgun) K.Cousins sacked at WAS 38 for -7 yards (N.Perry).
4-13-WAS 38	(12:58) T.Way punts 28 yards to GB 34, Center-R.Lovato, out of bounds.

Green Bay Packers at 12:50

1-10-GB 34	(12:50) (Shotgun) A.Ripkowski right tackle to GB 36 for 2 yards (W.Compton).
2-8-GB 36	(12:21) (Shotgun) A.Rodgers pass incomplete short right to J.Nelson.
3-8-GB 36	$(12:16) \ (Shotgun) \ A. Rodgers \ pass \ short \ left \ to \ J. Starks \ to \ GB \ 36 \ for \ no \ gain \ (B. Breeland).$
4-8-GB 36	(11:41) J.Schum punts 58 yards to WAS 6, Center-B.Goode, downed by GB-J.Janis.

(11:29) R.Kelley right guard to WAS 3 for -3 yards (J.Thomas).

Washington Redskins at 11:29

1-10-WAS 6

2-13-WAS 3	(10:49) (Shotgun) K.Cousins pass short left to P.Garcon ran ob at WAS 14 for 11 yards.
3-2-WAS 14	(10:16) (Shotgun) R.Kelley up the middle to WAS 32 for 18 yards (H.Clinton-Dix).
<u>1-10-WAS 32</u>	(9:40) K.Cousins pass short middle to P.Garcon to WAS 49 for 17 yards (L.Gunter).
<u>1-10-WAS 49</u>	(9:00) R.Kelley right end to 50 for 1 yard (D.Jones; J.Thomas).
2-9-50	(8:19) (Shotgun) K.Cousins pass incomplete short left to J.Reed (B.Martinez).
3-9-50	(8:14) (Shotgun) K.Cousins pass incomplete short left to D.Jackson.

(8:07) T.Way punts 40 yards to GB 10, Center-R.Lovato, fair catch by R.Cobb.

Green Bay Packers at 8:00

4-9-50

1-10-GB 10	(8:00) T.Montgomery left end to GB 14 for 4 yards (B.Breeland).
2-6-GB 14	(7:34) (No Huddle) T.Montgomery right end to GB 17 for 3 yards (R.Jean Francois).
3-3-GB 17	(7:02) (Shotgun) A.Rodgers pass incomplete short left to D.Adams (B.Breeland).
4-3-GB 17	(6:58) J.Schum punts 46 yards to WAS 37, Center-B.Goode. J.Crowder pushed ob at WAS 45 for 8 yards (K.Fackrell).

Washington Redskins at 6:48

1-10-WAS 45	(6:48) K.Cousins pass short left to P.Garcon to GB 47 for 8 yards (H.Clinton-Dix, L.Gunter).	
2-2-GB 47	(6:26) (No Huddle) K.Cousins pass short right to R.Grant to GB 43 for 4 yards (Q.Rollins).	P3
<u>1-10-GB 43</u>	(5:45) (Shotgun) K.Cousins pass incomplete short middle to V.Davis (M.Burnett).	
2-10-GB 43	(5:40) (Shotgun) K.Cousins scrambles right end pushed ob at GB 39 for 4 yards (Q.Rollins).	
3-6-GB 39	(5:05) (Shotgun) K.Cousins pass short middle to M.Harris to GB 25 for 14 yards (L.Gunter).	P4
<u>1-10-GB 25</u>	(4:23) (Shotgun) K.Cousins pass short left to P.Garcon to GB 20 for 5 yards (L.Gunter, M.Hyde).	
2-5-GB 20	(3:46) R.Kelley up the middle to GB 17 for 3 yards (J.Thomas).	
3-2-GB 17	(3:03) (Shotgun) K.Cousins pass short middle to D.Jackson for 17 yards, TOUCHDOWN.	P5
	Penalty on GB-L.Gunter, Illegal Use of Hands, declined.	
	D.Hopkins extra point is GOOD, Center-R.Lovato, Holder-T.Way.	

R1 P2

GB 0 WAS 7, 8 plays, 55 yards, 3:52 drive, 12:04 elapsed

D.Hopkins kicks 65 yards from WAS 35 to end zone, Touchback.

Green Bay Packers at 2:56

1-10-GB 25	(2:56) (Shotgun) A.Rodgers pass short right to R.Rodgers to GB 30 for 5 yards (S.Cravens).	
2-5-GB 30	(2:32) (No Huddle, Shotgun) A.Rodgers pass incomplete short left to R.Cobb.	
3-5-GB 30	(2:28) (Shotgun) A.Rodgers pass short right to T.Montgomery to GB 39 for 9 yards (D.Whitner).	P1
1-10-GB 39	(1:49) (Shotgun) A.Rodgers pass short left to R.Rodgers to GB 49 for 10 yards (D.Whitner, B.Breeland).	P2
<u>1-10-GB 49</u>	(1:09) (Shotgun) A.Rodgers pass short left to T.Montgomery pushed ob at WAS 41 for 10 yards (B.Breeland).	P3

 $\underline{\text{1-10-WAS 41}} \hspace{1cm} \text{(:30) J.Starks left end to WAS 39 for 2 yards (W.Compton, R.Jean Francois)}.$

END OF QUARTER		Time	F	irst D	owns		Efficiencies			
	Score	Poss	R	P	X	T	3 Down	4 Down		
Green Bay Packers	0	6:30	0	3	0	3	1/4	0/0		
Washington Redskins	7	8:30	1	4	0	5	3/5	0/0		

Green Bay Packers vs Washington Redskins at FedExField Second Quarter **Play By Play** 11/20/2016 Green Bay Packers continued. 2-8-WAS 39 (15:00) (Shotgun) A.Rodgers pass short left to J.Nelson pushed ob at WAS 33 for 6 yards (B.Breeland). 3-2-WAS 33 (14:23) (Shotgun) PENALTY on GB-A.Rodgers, Delay of Game, 5 yards, enforced at WAS 33 - No Play. 3-7-WAS 38 (14:00) (Shotgun) A.Rodgers pass incomplete short right to J.Nelson (S.Cravens). 4-7-WAS 38 (13:56) (Shotgun) A.Rodgers pass incomplete short right to R.Cobb. PENALTY on WAS-B.Breeland, Illegal Use of Hands, 5 yards, enforced at WAS 38 - No Play. X4 1-10-WAS 33 (13:49) J.Starks right end to WAS 29 for 4 yards (E.Hood). 2-6-WAS 29 (13:06) (Shotgun) A.Rodgers pass incomplete short middle to J.Starks. 3-6-WAS 29 (13:02) (Shotgun) A.Rodgers pass short left to J.Starks pushed ob at WAS 25 for 4 yards (J.Norman, D.Whitner). 4-2-WAS 25 (12:20) (Shotgun) A.Rodgers scrambles right end to WAS 18 for 7 yards. R5 1-10-WAS 18 (11:40) (Shotgun) T.Montgomery left guard to WAS 15 for 3 yards (W.Compton; C.Jenkins). 2-7-WAS 15 (11:01) (Shotgun) A.Rodgers pass short left to J.Cook pushed ob at WAS 6 for 9 yards (B.Breeland). P6 <u>1-6-WAS 6</u> (10:22) (Shotgun) A.Rodgers pass incomplete short left to J.Cook. 2-6-WAS 6 (10:17) (Shotgun) A.Rodgers pass short left to D.Adams to WAS 3 for 3 yards (B.Breeland). 3-3-WAS 3 (9:39) (Shotgun) A.Rodgers pass short left to T.Montgomery for 3 yards, TOUCHDOWN NULLIFIED by Penalty. PENALTY on GB-D.Barclay, Offensive Holding, 10 yards, enforced at WAS 3 - No Play. 3-13-WAS 13 (9:34) (Shotgun) A.Rodgers pass short right to J.Nelson for 13 yards, TOUCHDOWN. **P7** PENALTY on WAS-S. Cravens, Roughing the Passer, 15 yards, enforced between downs. The Replay Official reviewed the pass completion ruling, and the play was Upheld. The ruling on the field stands. M.Crosby extra point is GOOD, Center-B.Goode, Holder-J.Schum. GB 7 WAS 7, 17 plays, 75 yards, 1 penalty, 8:29 drive, 5:33 elapsed M.Crosby kicks 50 yards from 50 to end zone, Touchback. Washington Redskins at 9:27 1-10-WAS 25 (9:27) K.Cousins pass incomplete short left to R.Kelley. 2-10-WAS 25 (9:21) (Shotgun) K.Cousins pass incomplete short right to C.Thompson. 3-10-WAS 25 (9:16) (Shotgun) PENALTY on WAS-J.Crowder, False Start, 5 yards, enforced at WAS 25 - No Play. 3-15-WAS 20 (9:16) (Shotgun) K.Cousins pass incomplete short right to C.Thompson (J.Peppers). 4-15-WAS 20 (9:10) T.Way punts 46 yards to GB 34, Center-R.Lovato. R.Cobb to GB 44 for 10 yards (T.Garvin). GB-D.Goodson was injured during the play. He is Out. 39 - Goodson has an injured knee Green Bay Packers at 8:59 1-10-GB 44 (8:59) J.Starks right tackle to WAS 49 for 7 yards (D.Whitner). 2-3-WAS 49 (8:20) A.Rodgers pass incomplete deep middle to J.Janis [M.Foster]. 3-3-WAS 49 (8:13) (Shotgun) A.Rodgers pass short middle to R.Cobb to WAS 34 for 15 yards (K.Fuller) [C.Baker]. P8 (7:35) (Shotgun) A.Rodgers pass short middle to J.Starks to WAS 29 for 5 yards (J.Norman, S.Cravens). 1-10-WAS 34 PENALTY on WAS-J.Norman, Delay of Game, 5 yards, enforced at WAS 29. X9 1-10-WAS 24 (6:56) (Shotgun) A.Rodgers pass short right to R.Rodgers pushed ob at WAS 13 for 11 yards (D.Whitner). P10 1-10-WAS 13 (6:17) (Shotgun) J.Starks up the middle to WAS 10 for 3 yards (A.Lanier; R.Kerrigan). PENALTY on GB-D.Barclay, Offensive Holding, 10 yards, enforced at WAS 13 - No Play. 1-20-WAS 23 (5:47) (Shotgun) A.Rodgers scrambles left end pushed ob at WAS 6 for 17 yards (B.Breeland). Timeout #1 by GB at 05:02. 2-3-WAS 6 (5:02) J.Starks left end pushed ob at WAS 8 for -2 yards (W.Compton). 3-5-WAS 8 (4:19) (Shotgun) A.Rodgers sacked at WAS 18 for -10 yards (R.Kerrigan). 4-15-WAS 18 (3:41) M.Crosby 36 yard field goal is GOOD, Center-B.Goode, Holder-J.Schum. GB 10 WAS 7, 9 plays, 38 yards, 1 penalty, 5:22 drive, 11:23 elapsed M.Crosby kicks 65 yards from GB 35 to end zone, Touchback. Washington Redskins at 3:37 1-10-WAS 25 (3:37) R.Kelley up the middle to WAS 22 for -3 yards (M.Daniels, K.Clark). Timeout #2 by GB at 03:29.

(3:29) (Shotgun) C.Thompson right tackle to WAS 31 for 9 yards (H.Clinton-Dix).

(2:18) R.Kelley right tackle to GB 38 for 5 yards (M.Burnett).

(2:57) (Shotgun) K.Cousins pass short middle to J.Reed to GB 43 for 26 yards (K.Brice, M.Burnett).

P6

2-13-WAS 22

3-4-WAS 31

1-10-GB 43

Two-Minute Warning

2-5-GB 38	(2:00) K.Cousins pass short middle to J.Reed to GB 33 for 5 yards (B.Martinez; J.Thomas).	P7
<u>1-10-GB 33</u>	(1:24) (Shotgun) K.Cousins pass short right to J.Reed to GB 15 for 18 yards (Q.Rollins).	P8
<u>1-10-GB 15</u>	(:52) (No Huddle, Shotgun) K.Cousins pass short left to J.Crowder to GB 10 for 5 yards (M.Hyde).	
	Timeout #1 by WAS at 00:45.	
2-5-GB 10	(:45) R.Kelley right guard for 10 yards, TOUCHDOWN.	R9
	TWO-POINT CONVERSION ATTEMPT, C.Thompson rushes right guard. ATTEMPT FAILS.	

GB 10 WAS 13, 8 plays, 75 yards, 2:58 drive, 14:21 elapsed

D.Hopkins kicks 54 yards from WAS 35 to GB 11. J.Janis to GB 18 for 7 yards (T.Garvin, M.Spaight).

Green Bay Packers at 0:39, (1st play from scrimmage 0:32)

1-10-GB 18 (:32) (Shotgun) A.Rodgers to GB 12 for -6 yards. FUMBLES, and recovers at GB 12. A.Rodgers sacked at GB 8 for -10 yards (C.Baker).

END OF QUARTER		Time	First Downs				Efficiencies	
	Score	Poss	R	P	\mathbf{X}	T	3 Down	4 Down
Green Bay Packers	10	11:34	1	4	2	7	2/5	1/1
Washington Redskins	13	3:26	1	3	0	4	1/2	0/0

Third Quarter Play By Play 11/20/2016

WAS elects to Receive, and GB elects to defend the West goal.

M.Crosby kicks 61 yards from GB 35 to WAS 4. C.Thompson to WAS 28 for 24 yards (A.Ripkowski; J.Kerridge).

Washington	Redskins at	15:00. (1st play	from	scrimmage	14:49)

1-10-WAS 28	(14:49) R.Kelley right tackle to WAS 31 for 3 yards (C.Matthews).	
2-7-WAS 31	(14:13) (Shotgun) C.Thompson right end pushed ob at WAS 32 for 1 yard (M.Burnett).	
3-6-WAS 32	(13:41) (Shotgun) K.Cousins pass incomplete short right to D.Jackson [M.Daniels].	
	PENALTY on GB-M.Daniels, Roughing the Passer, 14 yards, enforced at WAS 32 - No Play.	X10
1-10-WAS 46	(13:35) R.Kelley left guard to WAS 48 for 2 yards (N.Perry).	
2-8-WAS 48	(12:58) (Shotgun) R.Kelley up the middle to GB 49 for 3 yards (N.Perry).	
3-5-GB 49	(12:20) (Shotgun) K.Cousins pass deep middle to J.Reed to GB 21 for 28 yards (K.Brice, L.Gunter).	P11
<u>1-10-GB 21</u>	(11:36) R.Kelley right tackle to GB 14 for 7 yards (K.Clark).	
2-3-GB 14	(10:48) R.Kelley up the middle to GB 15 for -1 yards (J.Peppers; L.Guion).	
3-4-GB 15	(10:06) (Shotgun) K.Cousins sacked at GB 19 for -4 yards (J.Peppers).	
4-8-GB 19	(9:28) D.Hopkins 37 yard field goal is GOOD, Center-R.Lovato, Holder-T.Way.	_

GB 10 WAS 16, 9 plays, 53 yards, 1 penalty, 5:37 drive, 5:37 elapsed

D.Hopkins kicks 63 yards from WAS 35 to GB 2, impetus ends at GB 4. R.Rodgers (didn't try to advance) to GB 2 for no gain.

Green Bay Packers at 9:23, (1st play from scrimmage 9:20)

	1-10-GB 2	(9:20) (Shotgun) A.Ripkowski up the middle to GB 9 for 7 yards (D.Whitner; P.Smith).	
	2-3-GB 9	(8:41) (Shotgun) A.Rodgers pass incomplete short right to D.Adams.	
	3-3-GB 9	(8:36) (Shotgun) A.Rodgers pass deep right to J.Cook pushed ob at WAS 44 for 47 yards (W.Blackmon).	P11
	<u>1-10-WAS 44</u>	(7:58) (Shotgun) A.Rodgers pass short right to R.Rodgers to WAS 42 for 2 yards (D.Whitner).	
	2-8-WAS 42	(7:17) (Shotgun) A.Rodgers pass deep left to R.Cobb to WAS 20 for 22 yards (K.Fuller).	P12
		PENALTY on WAS-B.Breeland, Delay of Game, 5 yards, enforced at WAS 20.	
	<u>1-10-WAS 15</u>	(6:32) (Shotgun) A.Rodgers pass incomplete short left to J.Cook.	
	2-10-WAS 15	(6:28) (Shotgun) A.Rodgers pass short left to D.Adams to WAS 13 for 2 yards (S.Cravens).	
	3-8-WAS 13	(6:28) (No Huddle, Shotgun) PENALTY on GB-J.Spriggs, False Start, 5 yards, enforced at WAS 13 - No Play.	
	3-13-WAS 18	(5:45) (Shotgun) A.Rodgers pass incomplete short left to G.Allison.	
	4-13-WAS 18	(5:39) (Field Goal formation) M.Crosby 36 yard field goal is No Good, Wide Left, Center-B.Goode, Holder-J.Schum.	
w	ashington Redskin	s at 5:34	

Washington Redskins at 5:34

1-10-WAS 26	(5:34) (Shotgun) R.Kelley left guard to WAS 29 for 3 yards (M.Burnett, M.Daniels).	
2-7-WAS 29	(4:57) (Shotgun) K.Cousins pass short left to J.Reed to WAS 31 for 2 yards (M.Hyde).	
3-5-WAS 31	(4:10) (Shotgun) K.Cousins pass short left to C.Thompson pushed ob at WAS 40 for 9 yards (J.Thomas).	P12
<u>1-10-WAS 40</u>	(3:38) K.Cousins pass short middle to D.Jackson to GB 43 for 17 yards (L.Gunter).	P13
<u>1-10-GB 43</u>	(2:56) R.Kelley right end to GB 39 for 4 yards (M.Daniels, B.Martinez).	
2-6-GB 39	(2:13) K.Cousins pass incomplete short left to R.Kelley.	
3-6-GB 39	(2:07) (Shotgun) PENALTY on WAS-K.Cousins, Delay of Game, 5 yards, enforced at GB 39 - No Play.	
3-11-GB 44	(2:07) (Shotgun) K.Cousins pass deep middle to J.Crowder for 44 yards, TOUCHDOWN.	P14
	(Pass formation) TWO-POINT CONVERSION ATTEMPT. K.Cousins rushes right end. ATTEMPT FAILS.	

GB 10 WAS 22, 7 plays, 74 yards, 3:34 drive, 13:00 elapsed

D.Hopkins kicks 65 yards from WAS 35 to end zone, Touchback.

Green Bay Packers at 2:00

1-10-GB 25 (2:00) (Shotgun) J.Starks right end to GB 28 for 3 yards (S.Cravens; W.Compton). 2-7-GB 28 (1:33) (No Huddle) J.Starks right tackle to GB 33 for 5 yards (T.Murphy; W.Compton). 3-2-GB 33 (:52) (Shotgun) A.Rodgers pass deep left to J.Cook to WAS 38 for 29 yards (D.Ihenacho). 1-10-WAS 38 (:14) (No Huddle, Shotgun) A.Rodgers pass incomplete short right to D.Adams. 2-10-WAS 38 (:09) T.Montgomery left end to WAS 31 for 7 yards (W.Blackmon).	OTTO ALLA DE CINE	Time	First Downs	Efficiencies		
2-7-GB 28 (1:33) (No Huddle) J.Starks right tackle to GB 33 for 5 yards (T.Murphy; W.Compton). 3-2-GB 33 (:52) (Shotgun) A.Rodgers pass deep left to J.Cook to WAS 38 for 29 yards (D.Ihenacho).	2-10-WAS 38	(:09) T.Montgomery left end to WAS 31	or 7 yards (W.Black	kmon).		
2-7-GB 28 (1:33) (No Huddle) J.Starks right tackle to GB 33 for 5 yards (T.Murphy; W.Compton).	1-10-WAS 38	(:14) (No Huddle, Shotgun) A.Rodgers pass incomplete short right to D.Adams.				
, , , , , , , , , , , , , , , , , , ,	3-2-GB 33	(:52) (Shotgun) A.Rodgers pass deep left	to J.Cook to WAS 38	8 for 29 yards (D.Ihenacho).		
1-10-GB 25 (2:00) (Shotgun) J.Starks right end to GB 28 for 3 yards (S.Cravens; W.Compton).	2-7-GB 28	(1:33) (No Huddle) J.Starks right tackle to	GB 33 for 5 yards ((T.Murphy; W.Compton).		
	1-10-GB 25	(2:00) (Shotgun) J.Starks right end to GB	28 for 3 yards (S.Cra	avens; W.Compton).		

END OF QUARTER		Time	First Downs				Efficiencies		
	Score	Poss	R	P	\mathbf{X}	T	3 Down	4 Down	
Green Bay Packers	10	5:49	0	3	0	3	2/3	0/0	
Washington Redskins	22	9:11	0	4	1	5	3/4	0/0	

Play By Play

Fourth Quarter

11/20/2016

Green Bay Packers continued.

3-3-WAS 31 (15:00) A.Rodgers pass short right to J.Starks for 31 yards, TOUCHDOWN. P14

M.Crosby extra point is GOOD, Center-B.Goode, Holder-J.Schum.

GB 17 WAS 22, 6 plays, 75 yards, 2:09 drive, 0:09 elapsed

M.Crosby kicks 65 yards from GB 35 to end zone, Touchback.

Washington Redskins at 14:51

2-1-WAS 28

1-10-WAS 25 (14:51) K.Cousins pass short right to P.Garcon ran ob at WAS 30 for 5 yards.

2-5-WAS 30 (14:36) (No Huddle) K.Cousins pass deep middle to P.Garcon for 70 yards, TOUCHDOWN. P15

P15

R16

P17

P18

D.Hopkins extra point is GOOD, Center-R.Lovato, Holder-T.Way.

GB 17 WAS 29, 2 plays, 75 yards, 0:26 drive, 0:35 elapsed

D.Hopkins kicks 58 yards from WAS 35 to GB 7. T.Montgomery to GB 18 for 11 yards (D.Ihenacho, T.Garvin).

Green Bay Packers at 14:25, (1st play from scrimmage 14:18)

1-10-GB 18	4:18) (Shotgun) J.Starks right guard to GB 16 for -2 yards (T.Murphy; C.Jenkin	ıs).

2-12-GB 16 (13:42) (Shotgun) A.Rodgers pass incomplete short middle to J.Cook.

3-12-GB 16 (13:35) (Shotgun) A.Rodgers pass short middle to R.Cobb to WAS 37 for 47 yards (D.Whitner).

1-10-WAS 37 (12:51) (Shotgun) A.Rodgers scrambles up the middle to WAS 28 for 9 yards (W.Compton).

(12:09) (Shotgun) J.Starks left guard to WAS 20 for 8 yards (D.Whitner).

(11:30) (Shotgun) A.Rodgers pass short right to J.Starks to WAS 14 for 6 yards (W.Compton, C.Baker). <u>1-10-WAS 20</u>

2-4-WAS 14 (10:46) (Shotgun) A.Rodgers pass short left to J.Cook to WAS 6 for 8 yards (W.Compton). WAS-C.Baker was injured during the play.

1-6-WAS 6 (10:08) (Shotgun) A.Rodgers pass short left to J.Cook for 6 yards, TOUCHDOWN.

M.Crosby extra point is GOOD, Center-B.Goode, Holder-J.Schum.

GB 24 WAS 29, 8 plays, 82 yards, 4:21 drive, 4:56 elapsed

M.Crosby kicks 62 yards from GB 35 to WAS 3. C.Thompson to WAS 19 for 16 yards (K.Fackrell).

Washington Redskins at 10:04, (1st play from scrimmage 9:55)

1-10-WAS 19	(9:55) R.Kelle	y left tackle to WAS	15 for -4 yards	(B.Martinez).
-------------	----------------	----------------------	-----------------	---------------

2-14-WAS 15 (9:18) (Shotgun) K.Cousins pass short right to D.Jackson ran ob at WAS 26 for 11 yards.

3-3-WAS 26 (8:46) (Shotgun) K.Cousins pass incomplete short right to J.Crowder.

Penalty on GB-B.Martinez, Defensive Pass Interference, offsetting, enforced at WAS 26 - No Play.

Penalty on WAS-T.Nsekhe, Offensive Holding, offsetting.

3-3-WAS 26 (8:35) (Shotgun) K.Cousins pass short right to D.Jackson ran ob at WAS 32 for 6 yards. P16

1-10-WAS 32 (8:11) R.Kelley left tackle to WAS 38 for 6 yards (B.Martinez).

2-4-WAS 38 (7:26) R.Kelley left tackle to WAS 40 for 2 yards (M.Daniels).

3-2-WAS 40 (6:45) (Shotgun) R.Kelley up the middle to WAS 41 for 1 yard (N.Perry). GB-N.Perry was injured during the play.

4-1-WAS 41 (6:12) K.Cousins right guard to WAS 43 for 2 yards (L.Guion). QB sneak R17

1-10-WAS 43 (5:28) R.Kelley left guard to WAS 46 for 3 yards (H.Clinton-Dix). GB-B.Martinez was injured during the play. His return is Questionable. 50 -

Martinez injured his knee 2-7-WAS 46

(4:51) (Shotgun) K.Cousins pass incomplete short left to P.Garcon (L.Gunter).

3-7-WAS 46 (4:44) (Shotgun) K.Cousins pass deep middle to J.Crowder to GB 1 for 53 yards (K.Brice). GB-K.Brice was injured during the play.

> (3:59) H.Bates reported in as eligible. R.Kelley left end for 1 yard, TOUCHDOWN. D.Hopkins extra point is No Good, Hit Right Upright, Center-R.Lovato, Holder-T.Way.

GB 24 WAS 35, 11 plays, 81 yards, 6:10 drive, 11:06 elapsed

D.Hopkins kicks 62 yards from WAS 35 to GB 3. T.Montgomery to GB 17 for 14 yards (D.Everett, K.Fuller).

Green Bay Packers at 3:54, (1st play from scrimmage 3:47)

1-10-GB 17 (3:47) (Shotgun) A.Rodgers pass incomplete short left.

2-10-GB 17 (3:40) (Shotgun) A.Rodgers pass short middle to D.Adams pushed ob at WAS 46 for 37 yards. P19

P18

R19

(3:29) (Shotgun) A.Rodgers pass short left to T.Montgomery to WAS 38 for 8 yards (P.Smith, M.Foster) [A.Lanier]. 1-10-WAS 46

(3:05) (No Huddle, Shotgun) A.Rodgers pass short right to J.Cook to WAS 32 for 6 yards (J.Norman). FUMBLES (J.Norman), RECOVERED by 2-2-WAS 38

WAS-W.Compton at WAS 28. W.Compton to WAS 28 for no gain (J.Cook).

Washington Redskins at 2:59

1-1-GB 1

1-10-WAS 28 (2:59) R.Kelley right tackle to WAS 30 for 2 yards (K.Clark).

Timeout #1 by GB at 02:52.

2-8-WAS 30 (2:52) R.Kelley right end to GB 4 for 66 yards (L.Gunter). R20

Timeout #2 by GB at 02:30.

1-4-GB 4 (2:30) R.Kelley right guard for 4 yards, TOUCHDOWN.

PENALTY on GB-D.Jones, Unnecessary Roughness, 15 yards, enforced between downs.

D.Hopkins extra point is GOOD, Center-R.Lovato, Holder-T.Way.

GB 24 WAS 42, 3 plays, 72 yards, 0:33 drive, 12:34 elapsed

D.Hopkins kicks 50 yards from 50 to end zone, Touchback.

Green Bay Packers at 2:26

1-10-GB 25 (2:26) (Shotgun) B.Hundley FUMBLES (Aborted) at GB 20, and recovers at GB 20. B.Hundley to GB 24 for 4 yards (S.Cravens).

Two-Minute Warning

2-11-GB 24 (2:00) B.Hundley pass short right to J.Nelson to GB 33 for 9 yards (D.Whitner, M.Spaight).

3-2-GB 33 (1:36) (Shotgun) B.Hundley pass incomplete short left to J.Cook.

4-2-GB 33 (1:31) (Shotgun) B.Hundley pass short middle intended for T.Montgomery INTERCEPTED by M.Spaight at GB 41. M.Spaight to GB 33 for 8

yards (K.Murphy).

Washington Redskins at 1:21

1-10-GB 33 (1:21) K.Cousins kneels to GB 34 for -1 yards.

2-11-GB 34 (:41) K.Cousins kneels to GB 35 for -1 yards.

END OF QUARTER		First Downs				Efficiencies		
	Score	Poss	R	P	\mathbf{X}	T	3 Down	4 Down
Green Bay Packers	24	6:30	1	5	0	6	2/3	0/1
Washington Redskins	42	8:30	4	3	0	7	2/3	1/1

R21

Miscellaneous Statistics Report

Green Bay Packers vs Washington Redskins 11/20/2016 at FedExField

Ten Longest	Dlave	for	Groon	Day.	Dackers
ren Londest	Plavs	IOF	Green	Dav	Packers

Yards	Qtr	Play Start	Play Description
47	3	3-3-GB 9	(8:36) (Shotgun) A.Rodgers pass deep right to J.Cook pushed ob at WAS 44 for 47 yards (W.Blackmon).
47	4	3-12-GB 16	(13:35) (Shotgun) A.Rodgers pass short middle to R.Cobb to WAS 37 for 47 yards (D.Whitner).
37	4	2-10-GB 17	(3:40) (Shotgun) A.Rodgers pass short middle to D.Adams pushed ob at WAS 46 for 37 yards.
31	4	3-3-WAS 31	(15:00) A.Rodgers pass short right to J.Starks for 31 yards, TOUCHDOWN.
29	3	3-2-GB 33	(:52) (Shotgun) A.Rodgers pass deep left to J.Cook to WAS 38 for 29 yards (D.Ihenacho).
27	3	2-8-WAS 42	(7:17) (Shotgun) A.Rodgers pass deep left to R.Cobb to WAS 20 for 22 yards (K.Fuller). PENALTY on WAS-B.Breeland, Delay of Game, 5 yards, enforced at WAS 20.
17	2	1-20-WAS 23	(5:47) (Shotgun) A.Rodgers scrambles left end pushed ob at WAS 6 for 17 yards (B.Breeland).
15	2	3-3-WAS 49	(8:13) (Shotgun) A.Rodgers pass short middle to R.Cobb to WAS 34 for 15 yards (K.Fuller) [C.Baker].
13	2	3-13-WAS 13	(9:34) (Shotgun) A.Rodgers pass short right to J.Nelson for 13 yards, TOUCHDOWN. PENALTY on WAS-S.Cravens, Roughing the Passer, 15 yards, enforced between downs. The Replay Official reviewed the pass completion ruling, and the play was Upheld. The ruling on the field stands.
11	2	1-10-WAS 24	(6:56) (Shotgun) A.Rodgers pass short right to R.Rodgers pushed ob at WAS 13 for 11 yards (D.Whitner).

Ten Longest Plays for Washington Redskins

Touchdown Scoring Information

WAS D.Jackson

WAS J.Crowder

WAS D.Hopkins

Yards	Qtr	Play Start	Play Description
70	4	2-5-WAS 30	(14:36) (No Huddle) K.Cousins pass deep middle to P.Garcon for 70 yards, TOUCHDOWN.
66	4	2-8-WAS 30	(2:52) R.Kelley right end to GB 4 for 66 yards (L.Gunter).
53	4	3-7-WAS 46	(4:44) (Shotgun) K.Cousins pass deep middle to J.Crowder to GB 1 for 53 yards (K.Brice). GB-K.Brice was injured during the
44	3	3-11-GB 44	(2:07) (Shotgun) K.Cousins pass deep middle to J.Crowder for 44 yards, TOUCHDOWN.
28	3	3-5-GB 49	(12:20) (Shotgun) K.Cousins pass deep middle to J.Reed to GB 21 for 28 yards (K.Brice, L.Gunter).
26	2	3-4-WAS 31	(2:57) (Shotgun) K.Cousins pass short middle to J.Reed to GB 43 for 26 yards (K.Brice, M.Burnett).
18	1	3-2-WAS 14	(10:16) (Shotgun) R.Kelley up the middle to WAS 32 for 18 yards (H.Clinton-Dix).
18	2	1-10-GB 33	(1:24) (Shotgun) K.Cousins pass short right to J.Reed to GB 15 for 18 yards (Q.Rollins).
17	1	1-10-WAS 32	(9:40) K.Cousins pass short middle to P.Garcon to WAS 49 for 17 yards (L.Gunter).
17	1	3-2-GB 17	(3:03) (Shotgun) K.Cousins pass short middle to D.Jackson for 17 yards, TOUCHDOWN.

VISIT	ΓOR	Green Bay Packers					3		0		0					
HOME		Washington Redskins					6		0		0					
Playe	er Scoring	Information														
Club	Player		TD	Rush TD	Rec K	O TD	Punt In	t TD	Fum TD	Misc TD	FG	ХP	2Pt Rush	2Pt Rec	Sfty	Points
GB	J.Cook		0	0	1	0	0	0	0	0	0	0	0	0	0	6
GB	J.Starks		0	0	1	0	0	0	0	0	0	0	0	0	0	6
GB	J.Nelson		0	0	1	0	0	0	0	0	0	0	0	0	0	6
GB	M.Crosby		0	0	0	0	0	0	0	0	1	3	0	0	0	6
WAS	R.Kelley		0	3	0	0	0	0	0	0	0	0	0	0	0	18
WAS	P.Garcon		0	0	1	0	0	0	0	0	0	0	0	0	0	6

Offense

Defense Special Teams

Possession Detail	First H	alf	Second I	Half	Game			
	Visitor	Home	Visitor	Home	Visitor	Home		
Largest Lead	3	7	0	18	3	18		
Drives Leading	0	0	0	6	0	6		
Time of Possession Leading	0:00	0:00	0:00	17:41	0:00	17:41		
Largest Deficit	-7	-3	-18	0	-18	-3		
Drives Trailing	2	1	5	0	7	1		
Time of Possession Trailing	9:08	2:58	12:19	0:00	21:27	2:58		
Times Score Tied Up		1		0		1		
Lead Changes		3		0		3		

Playtime Percentage

Percent of playtime per player on offense, defense and special teams

Percent of playtime per player on offense, defense Green Bay Packers									e and special teams Washington Redskins							
	Offense				Defense Special Teams				Offense				Defense Special T			
B Bulaga	Т	70 100				5		S Lauvao	G		100%			5	17%	
L Taylor	G	70 100				4		B Scherff	G		100%			5	17%	
C Linsley	С	70 100				•		S Long	G		100%			5	17%	
J Nelson	WR	70 100						M Moses	T		100%			3	17 70	
D Adams	WR	67 96						K Cousins	QB		100%					
D Bakhtiari	T	66 94				1	3%	T Nsekhe	QБ Т	66	97%			5	17%	
A Rodgers	QB	66 94				_	0 70	J Reed	TE	59	87%			3	17 70	
R Cobb	WR	60 86				4	14%	P Garcon	WR	52	76%			1	3%	
J Cook	TE	43 61				1	3%	D Jackson	WR	49	70%			1	370	
D Barclay	T	39 56				2	7%	J Crowder	WR	41	60%			4	14%	
J Starks	RB	33 47				_	, , ,							4	14%	
J Spriggs	T	31 44				5	17%	R Kelley V Davis	RB	41	60%				20/	
T Montgomery	WR	29 41				13	45%		TE	37	54%			1	3%	
R Rodgers	TE	21 30				8	28%	C Thompson	RB	25	37%			5	17%	
A Ripkowski	FB	14 20				18	62%	D Carrier	TE	13	19%			8	28%	
G Allison	WR	11 16				2	7%	M Harris	WR	12	18%			7	24%	
K Murphy	T		%			3	10%	R Grant	WR	8	12%			4	14%	
B Hundley	QB		%			J	1070	M Brown	RB	2	3%			11	38%	
J Janis	WR		%			19	66%	V Painter	Т	2	3%			5	17%	
J Thomas	LB	2 3	70	68	100%	11	38%	H Bates	LB	1	1%	4	6%	24	83%	
H Clinton-Dix	FS				100%	10	34%	W Compton	LB			67	96%	9	31%	
M Burnett	SS				100%	6	21%	J Norman	СВ			66	94%	4	14%	
L Gunter	СВ			66	97%	6	21%	K Fuller	СВ			65	93%	11	38%	
M Hyde	SS			65	96%	13	45%	D Whitner	SS			65	93%			
C Matthews	LB			56	82%	5	17%	S Cravens	LB			60	86%	13	45%	
N Perry	LB			54	79%	3	17 70	B Breeland	СВ			60	86%	12	41%	
Q Rollins	СВ			52	76%	5	17%	R Kerrigan	LB			53	76%	5	17%	
B Martinez	LB			45	66%	8	28%	D Ihenacho	SS			52	74%	13	45%	
M Daniels	DT			44		5	17%	P Smith	LB			42	60%	5	17%	
L Guion	NT			36	53%	5	17%	T Murphy	LB			41	59%	9	31%	
J Peppers	LB			28	41%	9	31%	C Baker	DE			40	57%			
D Jones	LB			25	37%	12	41%	E Hood	DE			37	53%	5	17%	
K Clark	DT			24	35%	5	17%	R Jean Francois	DE			33	47%	5	17%	
K Brice	FS			17	25%	17	59%	W Blackmon	FS			24	34%			
M Pennel	DT			11	16%	6	21%	C Jenkins	DT			21	30%	5	17%	
D Goodson	СВ			10	15%	4	14%	A Lanier	DE			15	21%	12	41%	
C Bradford	LB			7	10%	20	69%	Q Dunbar	СВ			8	11%	15	52%	
K Fackrell	LB			2	3%	22	76%	M Foster	LB			7	10%	13	45%	
D Lowry	DE			2	3%		7070	G Toler	СВ			4	6%	3	10%	
M Evans	SS			_	370	16	55%	T Garvin	LB			3	4%	18	62%	
J Kerridge	FB					15	52%	M Spaight	LB			3	4%	18	62%	
M Crosby	K					10	34%	D Everett	FS					19	66%	
B Goode	LS					10	34%	D Hopkins	K					13	45%	
J Schum	P					7	24%	T Way	Р					8	28%	
J Hawkins	CB					4	14%		LS					8	28%	
J HOWKING	CD					7	11/0		-					-		

T Davis WR 2 7% J Sullivan C 5 17%

GM SCOT MCCLOUGHAN

'Look at the film. It doesn't lie'

By Charles Robinson, Yahoo! Sports June 15, 2016

ASHBURN, Va. – On many days, before most people were rubbing the sleep out of their eyes, Washington Redskins general manager Scot McCloughan was climbing a staircase around the corner from his office at the team's headquarters. Often, he would sit down and swivel his chair in the direction of a conference room where an endless stream of practice tape awaited his staff. On his left, a wall of televisions might be flickering with some form of NFL Films. Highlights of Jerry Rice or Joe Greene. A top-10 list of running backs. Maybe a documentary on quarterbacks.

It has been like this for McCloughan for a few years now. Visitors might come in and stare over their shoulder, making conversation about a particular player. But to McCloughan, he would always see teams in the footage, not players. He would see cultures. That's what commanded his attention. So while a visitor on Tuesday arrived and asked about cornerback Josh Norman, McCloughan's entry into the conversation was to speak about the team around him.

"We're quicker," McCloughan said Tuesday. "Bigger, younger, faster, more competitive."

He leaned forward.

"The culture is what I want to build," he said. "If we win a championship, that would be awesome. But I want guys to understand the importance of being a team. It's not about the individuals. It's the sum of the parts. ... We're not close to where we need to be yet, but it's going in the right direction. Definitely."

Make no mistake, the Redskins are better. But they are still a Josh Norman story. Rarely is a team gifted the unexpected opportunity to sign an All-Pro cornerback, especially one who was coming off a career season and a Super Bowl appearance. That said, Norman is only one point of light for a Redskins franchise that is suddenly looking remarkably intriguing heading into the offseason break. And McCloughan is at the center of that.

A little over 17 months ago, the Redskins hired him to revamp the talent base. And with his second training camp less than two months away, the results are already obvious. The NFL is no longer a league of three-year plans. Every position is basically an annual scholarship – and renewal is never a given. As McCloughan put it, "You've got to rock and roll." That, or the NFL tour moves on without you.

So here the Redskins are, with energy and airiness that is a departure from this time one year ago. Quarterback Robert Griffin is gone, taking with him an atmosphere of anxiety over what might be said next, what might be tweeted, whether or not the next day would feature an unexpected news conference or disjointed quote in the media. That alone has made the quarterbacks meeting room more manageable. Meanwhile, Griffin's presumed long-term replacement, Kirk Cousins, hasn't locked in a long-term deal – yet there is little worry on either side of the negotiating table that things will take a turn for the ugly. If Cousins gets his deal done, both sides will trejoice. If he doesn't, both sides still know it's in everyone's best interests that he take a step forward in his development. If that happens, everyone wins. It will cost the Redskins more, but the price tag will also come with some peace of mind.

As for Norman, he was an unexpected blessing. But one that Washington deserves some credit for reeling in. The New Orleans Saints were readying themselves to take their best shot at Norman in free agency, but never got their chance. Once they saw the red carpet treatment Norman was getting on his visit to Washington, they began shutting down some salary cap shuffling that would have allowed them to make an offer. The Saints saw it quickly. Once McCloughan got Norman into the building, he wasn't leaving without a deal in place.

HEAD COACH JAY GRUDEN

Jay Gruden defies the odds in winning over the Redskins' locker room

By Dan Steinberg, The Washington Post September 11, 2016

Becoming head coach of the Redskins is something like appearing on "Bachelor in Paradise": The experience won't last long, it'll definitely make you famous, and yet it's hard to leave with your reputation intact.

Mike Shanahan still hasn't gotten another job after his meltdown in Washington, if you don't count his commercials for NFL Ticket Exchange. Jim Zorn was done in by a bingo caller. Marty Schottenheimer lasted one year. Steve Spurrier wrote in his new memoir that he knew he was sunk after his first season in Ashburn; "this has no chance of working," he remembers telling his wife before his second and final season.

A year ago, Jay Gruden appeared set to join that crew. After winning four games in 2014 and then benching the quarterback he had ostensibly been hired to rescue, Gruden felt like a short-timer, in charge of counting life vests as the ship went down yet again.

Gruden's response? He swapped out several of his assistant coaches, but he didn't change his approach, remaining the same player-friendly, wise-cracking, ball-chucking extrovert who got the job. If it worked, this approach would seem charmingly refreshing. If it didn't, he would be lumped in with Spurrier and Zorn: first-time NFL head coaches who were in over their heads in Washington. The latter felt like the betting favorite.

But for the 2015 season, at least, charm won out. Only two coaches in the Dan Snyder era have produced a winning record within two years: Joe Gibbs and now Gruden. Only two coaches Snyder hired have won a division title: Shanahan and now Gruden. Things that would have been used against him in a flailing campaign — labeling one game a "Code Red," chasing wide receivers around during practice, getting his nipple twisted on-camera by DeSean Jackson — became endearing instead. In the process, Gruden won not just the division, but the locker room.

"He's a real players coach, that's the only way I can describe it," as long snapper Nick Sundberg put it. "He's absolutely, 100 percent a players coach, and everybody on the team frickin' loves him."

Washington has had a flip-flop approach to head coaches: a Very Serious veteran (Schottenheimer, Gibbs, Shanahan) followed by an inexperienced fun-loving first-timer (Spurrier, Zorn, Gruden). Can you imagine Jackson grabbing Schottenheimer's nipple? Or Shanahan face-washing his biggest star during a locker room scrum, as Gruden recently did to Josh Norman? But this is one-of-the-guys Gruden, so it apparently works. The atmosphere is professional, but not uptight. Business casual, call it.

"He hasn't changed since day one," said veteran Kedric Golston, who's on his fourth head coach in Washington. "He's not trying to fit into what some would say a 'disciplined' head coach is. He's a coach that will joke around with you. He lets his personality come out. But the expectation doesn't change, from one end of the spectrum to the next. He is who he is, he lets his personality come out, but he still expects great things out of the group."

"He's a players guy. In this league, a lot of coaches don't really have relationships with their players," Jackson added. "He's just staying himself and staying true to who he is."

[And that famous nipple pinch? "You know, he's a touchy guy; every time he walks by he wants to hit you and rough you up and stuff," Jackson explained, "so that was my little time to get him back."]

The next challenge for Gruden? To make that approach — more pal than dictator — work for a second straight year, with the Redskins facing not preseason scorn, but significant expectations. The past two seasons, there weren't enough hopes for anyone to be disappointed. Gruden's third season here will be the first in which a letdown is even possible.

If this weighs on Gruden, he does a terrific job covering it up. He still makes the same one-liners at his players' expense. (Asked re-

cently about oft-injured rookie Josh Doctson's promise that it was "go time," Gruden publicly wondered if this meant "go back to the training room.") He still intentionally refers to players by the wrong names, smiling at them when they turn their heads in surprise. And he still takes the same relationship-building approach with his players, even the youngest ones.

"I didn't get the hard-nosed, angry-all-the-time vibe from him," said rookie Su'a Cravens. "It feels like he's like another one of your teammates. ... He handles his business, and he knows how to build

relationships with his players."

Asked to explain Gruden's charm, one player pointed to lunch time at Redskins Park. Shanahan didn't show up much in the team cafeteria, and players assumed he was in his office, poring over videotapes to see how they had acted in team meetings. Gruden? He regularly joins different groups of players at lunch, asking about their families, making non-football conversation, telling jokes and busting [chops], as more than one player put it.

Some of this feels like more than just Jay Gruden being Jay Gruden. It feels like a coach who has apparently proved that the Redskins job isn't too big for him, that he won't be swept out of here in a year or two like some of his predecessors. Gruden said last week that "everybody is a lot more comfortable" in year three; include him high on that list.

"He's way more relaxed," said Jack Gruden, Jay's 19-year old son, who is often around the team. "I don't think he's changed in his coaching. I think he just got more confident working and being around the guys he's with now. He's just more comfortable being a head coach."

That Gruden advanced to this point feels like an upset. A year ago this week, he was listed by one oddsmaker as the second-most likely NFL coach to lose his job. But more than a dozen NFL coaches have been fired since his arrival in Washington. The Wizards and Nationals both made coaching changes. And the first-time head coach in Ashburn — sticking with his offense, his gut feeling and his unpretentious style — made it to year three. Asked to sum up his coach, Sundberg went with this: so [bleeping] smart at Xs and Os, and yet a blast to be around.

Last year's division title will still seem like a fluke if Gruden can't repeat the trick, and there are plenty of non-believers. Still, he'll have a chance to redefine what it is to be the head coach of the Redskins. Fate attempted to twist Gruden's nipple, in other words, and Gruden grinned and twisted it right back.

OFFENSIVE COORDINATOR SEAN McVAY

He's the NFL's Best Head Coaching Candidate. And He's 30. Meet Sean McVay.

By Andy Benoit, MMQB August 2, 2016

It's a Tuesday night in June, and Washington's football headquarters are mostly empty. It's been a few hours since the second day of the team's final minicamp practice wrapped up, and offensive coordinator Sean McVay is in his spacious corner office, watching film on a flat screen. There's a light tap on the open door.

It's Bill Callahan, the coaching lifer who now oversees Washington's O-line. His eyes are twinkling. Really twinkling, like in a Disney

cartoon. He has an idea for a new run play.

From behind his desk McVay leans forward as Callahan draws on a white board. "And so you know how we usually do this against these defensive fronts?" Callahan says. "Well, OK, OK, OK, follow me here. What if we, instead, were to do this?" He redraws the running back's path to the other side of the formation, and now his eyes are twinkling even more.

So are McVay's. "I love it," McVay says, adding that Washington could also use it as a check (an audible) at the line of scrimmage. For the next 10 minutes, McVay, the NFL's youngest coordinator at 30, and Callahan, a month shy of his 60th birthday, go back and forth, rapid fire, about when and how they can practice this new play; what they'll tell the guards and centers to do; what they'll tell the quarterback to look for; and how they'll instruct the running

backs to set up the cut.

Callahan got his first coaching job, at the University of Illinois, six years before McVay was born. He was head coach of the Oakland Raiders in Super Bowl XXXVII, when McVay was 16. Asked whether he has any issue working under someone half his age, Callahan quickly answers no. "[He] is in this position for a reason... he's earned it."

And at this rate, McVay won't be in this position for much longer. Last season, his seventh as an NFL coach and first as a play-caller, he and head coach Jay Gruden took an unproven first-year starting quarterback and turned Washington into the league's sixth most efficient passing game and 10th highest scoring offense.

"I'm sure," says Gruden, "he'll be a head coach a lot sooner than people think."

After Callahan leaves, McVay restarts the film. There are no wife and kids to get home to. He watches spring practice and raves about Kirk Cousins' underrated quick release. "OK, OK, let's look at just one more throw," he says for a fourth time. Jordan Reed catches a touchdown. "Now that's a dime. Look at that throw! That's a dime!"

When the film ends, McVay puts on an old TV copy of the 1981 NFC championship, when Joe Montana and the 49ers defeated the Cowboys on a come-from-behind drive, culminating with The Catch. "Look at them march down the field," he announces. "People think it's Joe Montana winning this game. No sir. It's this [smashmouth run play] '18-19 Bob!' Look at all these extra bodies in the backfield. Here's '18-19 Bob' again!"

Dwight Clark makes The Catch. All done now, time for dinner?

"People also forget how much of an opportunity Dallas had after this play," McVay says, settling in to now watch the forgotten proceeding Cowboys drive. (It ended with a lost sack-fumble on San Francisco's 44-yard line.)

McVay wasn't born until four years after the '81 Niners' Super Bowl run, but he has a special connection to the team: His grandfather, John McVay, was its VP/Director of Football Operations. That year produced the first of John's astounding five Super Bowl rings during his 20 years heading San Francisco's front office.

Sean, of course, grew up during the back half of his grandfather's tenure. He lived in Atlanta and played catch with Jerry Rice and Steve Young whenever the Niners made their annual trip to town.

"I can remember being around those guys, being around Jeff Garcia and Terrell Owens," he says. "They were always so great to me. At the time I was so young, you don't realize what a unique and neat experience it was."

McVay played soccer as a youth. He took up football formally in eighth grade and went on to be a star option quarterback at Marist High, in Georgia's ultra-competitive 4A class. "He was like a coach on the field," says Marist coach Alan Chadwick, who's been at the school for 30 years. "He saw things that a lot of players don't see. He felt things a lot players don't feel. And he was able to adapt and make things happen on his own."

An elected captain, McVay after the season would take all of his offensive linemen to the Brazilian Steakhouse Fogo de Chão. "You don't hear about that very often in high school," says Chadwick. "You hear about it in college. Maybe in pros."

McVay grew up in a traditional two-parent household. His father, Tim, a veteran TV news executive, played safety for Lee Corso at Indiana. There Tim met Sean's mother, Cindy, who now owns an interior design business and helped her son buy and furnish his first town home after getting promoted to coordinator.

"Sean's mom and dad are very comfortable in their skin," says Chadwick. "And very comfortable in any atmosphere, any situation. Socially. In groups. Speaking in front of people. They're just such class individuals. And so much of that, you can tell, rubbed off on Sean."

When visiting with McVay, you notice the confidence and vibrancy. You also notice the uncanny similarities to Jon Gruden. From the eyebrow cocking to the affirmative nodding and exaggerated, slow-motion hand gestures; it can feel like McVay is flat-out impersonating the Super Bowl winning coach. "Everyone teases him that he's Baby Jon," says former Washington tight end Chris Cooley. "His mannerisms are more like Jon's than Jay [Gruden]'s are."

There's an explanation for that. In 2008, shortly before McVay

graduated from Miami (Ohio), where his career as a receiver and return specialist was hindered by injuries, he went to the NFL combine in Indianapolis and interviewed for a job with Jon Gruden, a long-time family friend. Gruden hired him as an assistant wide receivers coach. McVay started immediately after graduating, skipping the graduation ceremony to get to the team's offseason program.

After that first year, Gruden and his entire staff were fired—something McVay calls a blessing in disguise. He spent the 2009 season with the UFL's Florida Tuskers, under head coach Jim Haslett (fired by the Rams after '08) and with a little-known offensive coordinator named Jay Gruden. The Tuskers started 6-0 and reached the championship, but really, what defined that season for the coaches was the creation of Jon Gruden's now famous Fired Football Coaches Association (FFCA). McVay spent hours each day in the classroom with Haslett and the Grudens. Reputed football experts from all over were flown in as speakers. Jon ran most of the meetings, and there was nowhere to hide. Attendees had to answer pop questions, get up and draw on the board and think miles outside the box. It was, as Cindy McVay puts it, like getting your masters in coaching.

Jay even says "I learned more about coaching football in those FFCA meetings than I probably did in seven years working for my brother."

In 2010, McVay got an opportunity to interview with Washington's Mike Shanahan for an offensive quality control job. The conversation transitioned from computers and data processing to actual football, and after a few hours Shanahan hired him on the spot. That year McVay worked quality control and also as an assistant to receivers coach Keenan McCardell. Then, with four weeks left in the season, tight ends coach Jon Embree left to take the head job at Colorado. McVay was promoted, and just like that, Washington had a 24-year-old running its tight ends meetings. In those meetings was the 28-year-old Cooley, a two-time Pro Bowler, and 24-year-old Fred Davis, who had been a second-round pick three years earlier.

"It didn't matter where Sean came from, how old he was—the dude knew it better than anyone else," says Cooley. "He was the hest

"I remember, in the first week that he took over, I was finally being coached intricately on some of the things that go into the tight end position. He taught every tiny nuance. I wish I would've gotten to work with him a lot longer. I loved all the coaches that I played for. I absolutely did. But I would've been better if I had worked with Sean for my entire career. I have no doubt about that."

Shanahan never had any concerns about appointing such a young coach. "Players want to be taught," he says. "If you can teach a player something that can keep him in the game, whatever it may be, they don't care about your age.

"Getting a chance to watch Sean coach and handle himself, I knew he was going to be a coordinator and eventually a head coach in the National Football League."

In 2014, Shanahan was fired and replaced by Jay Gruden, who had been the offensive coordinator in Cincinnati. At his introductory press conference, a reporter told Gruden there was a rumor that he would tab McVay as his offensive coordinator. "Nice, good for Sean," Gruden said. And that, essentially, was how people learned who the new offensive coordinator was.

As Gruden explains, "Sean was here with Robert Griffin before I got the job, and with Kirk. He kind of knew the players that we had and the system that they ran. So I could try to transform a lot of my stuff into their language and it would be a smooth process."

In 2015, Gruden quietly handed play-calling duties to McVay. Kirk Cousins was the new starting QB after spending the entire off-season working behind Griffin. (A lot of wasted practice reps those turned out to be.) In the second half of the season, Cousins threw for 2,212 yards, 19 touchdowns and two interceptions (passer rating: 126.1). Washington surged to an NFC East title.

What stood out again and again on film was how few plays the quarterback himself had to actually create. Washington's system, with its array of formations, intertwined route combinations and zone running game married to play-action, was often defining the plays for him. Schematically, there may not have been a better-designed offense in football. Cousins, to his credit, allowed it to function and prospered under the circumstances.

"I could be here a long time talking about Sean's help in my development and his ability to call plays for our offense and lead our offense," says Cousins. "In the 2015 offseason I was coming off a year when I had been benched halfway through and was going into the next year with the chance to really only compete as a backup. I was a little disappointed with that and Sean was a great encourager through that process, challenging me to stay the course. I think his belief in me and his support and his encouragement was what enabled me to eventually have the opportunities that I had."

From a pure strategic standpoint, Cousins explains that "part of the reason our offense has a lot of depth is because a lot of different guys get to touch the ball. That goes back to play-calling and the way Sean aligns players. You have to be creative with [weapons like] Jordan Reed, DeSean Jackson. That takes a lot of preparation and creativity and Sean does it on a week-in, week-out basis."

Jackson took the rare personal measure of sitting down with an unknown media member to laud his coach. "Sean's young but he's still one of those guys that wants everything done right," Jackson says. "He wants you to pay attention. He wants you to know what you need to do. And he's very detailed about it. He breaks everything down in meetings. There's nothing he doesn't notice. He hits every part of the game."

America wasn't introduced to McVay until last season's Wild-Card round, when FOX put him on full screen and analyst Troy Aikman sang his praises. Washington lost that day, scoring only 18 points, but that was not reflective of the game-planning. In the first quarter Jackson left a touchdown on the field by failing to explode to the front pylon on a crossing route. (Washington had first-andgoal from the one-yard-line and wound up kicking a field goal. Mc-Vay regrets running the ball twice on the first two downs that followed.) On the following series, a designed play-action deep shot got Jackson wide open over the top for a touchdown. However, the TV audience didn't see that because Green Bay's Julius Peppers beat offensive tackle Mike Compton around the edge to create a sack for Clay Matthews. People in the NFL noticed it on film, though. The score at that point would have been 12-0 Washington, if not for the sack.

Only two men in NFL history have become head coaches before age 32: Lane Kiffin with the 2007 Raiders and Harland Svare with the 1962 Rams. Both were short-tenured and neither had a season above .500. Perhaps that's why McVay is eager but not necessarily antsy to land a head job.

"What's absolutely incredible is Sean doesn't have any ego," says Cooley. "He will never say he believes he's great. He knows he's great at what he's doing, but he'll never tell you. He'll be a head coach. And it won't be long."

McVay frequently uses the word "process" and values the personal growth that "processes" can bring. But another strong season as a play-caller, and NFL executives could stop whispering his name and actually start knocking. Like Callahan did after that minicamp, they'll find the door open, McVay at his desk, ready to talk football.

OLB COACH GREG MANUSKY

Greg Manusky pushes Redskins outside linebackers with energy, zeal

By Anthony Gulizia, The Washington Times August 23, 2016

ASHBURN | Practice had commenced for all of five minutes before Greg Manusky was hurling agility bags at his outside linebackers' legs.

"I'm your fullback," he bellowed. "Five bucks every time I cut you down."

The drill was simple. The Washington Redskins' outside linebackers coach instructed his players to engage the blocking sled, then charge at him as if they were pursuing the quarterback. Manusky threw the bags at their feet to simulate a block from an oncoming running back or fullback in pass protection, challenging them not to break their stride.

"This is like taking candy from a baby," Manusky howled after

the first two reps. "Cuttin' 'em down like lawn dogs today."

On the third rep, Trent Murphy engaged the blocking sled and karate-kicked the bag when Manusky tossed it, causing his fellow outside linebackers and the coach to nearly keel over with laughter. Murphy regained his concentration, restarted his rep and the drill continued.

Throughout the preseason, Manusky, who's in his first year as the Redskins' outside linebackers coach, has buzzed around practices with unabated enthusiasm. On the field he's as relentless as a jackhammer, pushing his players through drills with an energy more suited for gamedays than a sunny Tuesday in August.

"My heart's probably going to explode, but I want enthusiasm," Manusky, 50, says with a grin. "The thing is, as a coach or as a teacher, you want them to be involved and have some excitement. The way you coach your players is the way they're going to act and how they're going to perform. I like energy and that's what they're giving me."

In the meeting room Manusky is sharp, keying in on what he wants to see from his outside linebackers as well as the rest of the defense, pointing out little nuances such as the expected safety rotations on a certain play.

The players have responded well to Manusky's presence, especially after not having an outside linebackers coach last season. The responsibilities were split among defensive coordinator Joe Barry and his assistants. During pass-rush meetings, the outside linebackers piled in with the defensive linemen and coach Robb Akey. Other times, they worked with inside linebackers coach Kirk Olivadotti

"It helps a lot because you have that individual attention," said second-year outside linebacker Preston Smith. "He breaks down film only for us, only for the outside linebackers and it's great because we sit down and get to break it down one by one."

Manusky swears that his energy on the field now is dialed down from his playing career. He played 12 NFL seasons with the Redskins, Minnesota Vikings and Kansas City Chiefs from 1988-99 after going undrafted out of Colgate. The hard hits he'd deliver to opponents matched his intensity.

"I was throwing up, psyched out, butting heads and stuff like that," Manusky said of his pregame routine when he was a player. "I'm downplaying it now as a coach, but I emphasize every [freaking] snap is important because it is, it can turn the tide and they're in that position to turn the game around."

What has helped the Redskins' outside linebackers the most throughout the preseason is that Manusky can break things down from different perspectives. He's as intense as he is educated, having spent the last nine seasons as a defensive coordinator for the Indianapolis Colts, San Diego Chargers and San Francisco 49ers. He coached the Redskins linebackers in 2001 and moved on to the same position with the Chargers from 2002-06.

"He's awesome, I haven't been with him too long and he's one of my all-time favorites ever," said Trent Murphy, who had transitioned to defensive end this offseason but switched back to outside linebacker after Junior Galette tore his right Achilles tendon before training camp.

"He's hilarious. He talks about it all the time, that it's a long season with camp and preseason and postseason, so you've got to be able to get your work done and keep it light, take time for that too and he does a good job balancing it. I appreciate him a lot for that. He's a damn good coach."

Greg Toler, who played cornerback with the Colts from 2013-15 while Manusky was the defensive coordinator, has had a first-hand look at the coach's positive influence. Toler pointed to Manusky's ability to breakdown a defense through every assignment and how it helped him develop into a more consistent cornerback.

Toler was eager to sign with the Redskins this offseason and join Manusky, even though he'd be working solely with the outside linebackers.

"When you don't see him, it's a drag of a day for me personally," Toler said.

DL CHRIS BAKER

Baker's Double: Chris Baker settles into comfortable roles with Redskins. family

By Anthony Gulizia, The Washington Times April 14, 2016

Chris Baker waited anxiously at Reston Hospital Center. Hours later, on this early Thursday morning in January, his Washington Redskins teammates would be preparing for their playoff matchup against the Green Bay Packers. The defensive end was not going to be there

His wife, Jamila, was ready to give birth to their daughter, Aria, and Baker was not going to miss it. He didn't want to fall behind on the field, either, so he watched film of the Packers on his iPad while he waited.

The Packers' offensive line, mangled by injuries, limped through the last two games of the regular season and allowed 13 sacks. Baker anticipated opportunities to get to quarterback Aaron Rodgers, which also meant a chance to dance, something Baker did frequently last season as he recorded a career-high six sacks.

"Man, it feels so good to really go out there and let loose," Baker said. "Every time I get a big play, I need the people to know who I am, so I celebrate."

If Baker sacked Rodgers — and he nearly did on the second play of the game — his fun-loving personality was going to take a back-seat to the feelings of a proud, new father.

"I was going to rock the baby," Baker recalled recently, his voice still bubbling with excitement at the idea of it.

Baker had to shelf the celebration — he never sacked Rodgers — but he hasn't stopped enjoying what has been the best year of his life. He married Jamila on March 14, 2015, a perfect prelude to having a breakout season while playing alongside his childhood friend, nose tackle Terrance Knighton. The loss to the Packers was disappointing, but Baker was buoyed by the birth of his daughter and the excitement of spending the offseason with his new family.

Now, as Baker enters the final season of his three-year contract, he's not stressed about what lies ahead. Instead, he is sharply focused on making sure his future, both on and off the field, just keeps getting better from here.

"They say a man that finds his wife finds favor in the Lord," Baker said. "Ever since I've gotten married, it's been a great story. I had my best season as a professional, now having my daughter. It's just blessing after blessing."

Earning his keep

The timing was too perfect to let the opportunity slip last offseason. The Redskins were originally interested in Knighton, then a free agent after two seasons with the Denver Broncos, and Knighton was in Washington to stand by Baker's side as the best man in his wedding.

"I talked to anybody who would listen about bringing the guy in," Baker said.

Baker and Knighton had dinner on Thursday night, and Knighton signed a one-year deal with the Redskins the next morning, the day before Baker's wedding. Their childhood dream of playing in the NFL together, one that manifested from a friendship rooted at the intersection of Westland and Garden streets in Hartford, Connecticut, was coming true.

"I was extremely happy," Baker said. "I knew how good of a player Terrance is and I knew how good he could make me. To have a guy like Terrance take up two people, that had to leave me one-on-one with anybody."

Although the two were now teammates, it was unclear how often they'd actually see the field together. Baker had a strong season in 2014 — the first of a three-year, \$12 million deal he signed that February — and anticipated being the starting left defensive end in 2015. There was a roadblock, though, and it was an expensive one. The Redskins signed defensive end Stephen Paea to a four-year, \$21 million contract. After campaigning for his best friend to join the team, Baker was uncertain about his future.

In Week 3 of the preseason, the team's final dress rehearsal against the Baltimore Ravens, Baker had a sack and a forced fum-

ble. However, Paea remained the starter on the depth chart to start the regular season, though Baker played more snaps than Paea and outperformed him in each of the first three games. "It was just stressful for me," Baker said. "It was frustrating

"It was just stressful for me," Baker said. "It was frustrating those first three weeks, because I'm [wondering], 'Why am I not

starting? What didn't I do to earn my starting position?"

Against the Philadelphia Eagles in Week 4, the Redskins opened in their nickel formation, which meant only two linemen, Knighton and Jason Hatcher, were on the field. Baker was finally going to get his chance. On the Eagles' third offensive play, Baker sacked quarterback Sam Bradford. He added another in the second quarter for the first multi-sack performance of his career.

"It's a performance-based business," Redskins coach Jay Gruden said the next day, explaining why he gave Baker the unofficial start. "In order to keep your job, you have got to perform at a high level. That's what we're expecting from all our guys."

The following week against the Atlanta Falcons, Baker started and recorded another sack. It became more obvious than ever that the starting job was his. Baker, once an undrafted free agent from Hampton and practice squad player for three teams, including the Redskins, went on to start nine of the next 11 games. He emerged as the Redskins' most consistent pass rusher along the defensive line.

"I understood what it was about, the business, but at the same time I'm a competitor," Baker said. "And when I earn something, give it to me. It's not like you're giving me something I didn't earn. I knew when the team pays a guy X amount of dollars, they're going to see if he works out and see what he can do, but I just always felt like all I needed was a chance."

That chance meant regular playing time together for Baker and Knighton, which was the way they always intended for it to be. Back in Connecticut, Ken Smith beamed with pride each week as the season unfolded. Before Baker and Knighton starred on the football field together — Baker didn't start playing until Knighton convinced him to do so his junior year at Windsor High School — they dominated opponents as bullish post players on Smith's basketball team.

Smith would drive his team along the East Coast in a ragged, gray van courtesy of the police department — the words "Police Athletic League" stamped on the side — each year to play the sum-

mer circuit. Once, Baker and Knighton made a promise.

"The both of them stopped and said, 'Coach, when we make it, we're gonna buy you a new van,'" Smith recalled. "And I said, 'Wow, that's nice of you,' but I didn't think nothing of it then. I'm just so glad that they made it."

Then Smith paused, before letting out a laugh.

"But I'm still waiting on that van."

'A valuable lesson'

Marion Baker always warned his son to run away from trouble, not toward it.

"Don't be the first one to get there and the last one to leave," he cautioned. "If something breaks out, you're going to be the last face they remember."

Baker could hardly help himself. With an infectious personality and an unmistakable laugh, Baker sought to entertain in any setting. That also meant telling juicy stories, letting nothing stop him from getting the details, which almost always lead him to trouble.

"If I saw a fight, I need to see it all," Baker said. "I needed to tell you who threw the first punch, who threw the last, who won, who

said what. I was always that person."

That's why in April 2007, the spring after Baker's redshirt freshman season at Penn State, he ended up in downtown State College when a massive brawl broke out at an off-campus apartment. Baker and several teammates arrived after safety Anthony Scirrotto was involved in an altercation in the street, which started after somebody insulted Scirrotto's girlfriend.

Later in October, during a fraternity party at the university's student union, a fight began outside between linebacker NaVorro Bowman and another fraternity brother from another university. When police arrived, a group of football players was surrounding the fight. Baker, along with Bowman, was identified as a main suspect.

Baker initially received felony charges in both incidents, though

he maintains he never threw a punch.

"When the [April] fight started happening, I realized there was no need for me to fight," Baker said. "The bad part was a fight happened and I went there. I was stuck in a bad position because I wasn't going to snitch on my teammates, but I wasn't going to go to jail for something I didn't do, either."

In the October incident, Baker tried breaking up the altercation and was misidentified as defensive tackle Phil Taylor, who was later charged for his role in the fight. Penn State's office of judicial affairs cleared Baker from the incident, but he was still being charged in Centre County Court.

According to public records, Baker ultimately pleaded guilty to simple assault, a misdemeanor of the second degree, in both incidents. He also pleaded guilty to defiant trespassing, a misdemeanor of the third degree, from the April incident. He was sentenced to two years probation in May 2008, and in two months later coach Joe Paterno kicked Baker and Taylor off the team.

"That was the hardest time of my son's life, but as a father, my words of encouragement were, 'It's going to be OK,'" Marion Baker said. "It was an unfortunate situation what happened, but it taught him a valuable lesson."

From that troubling moment, Baker's path to becoming a prominent NFL pass rusher was a winding one that tested his faith. After a year at Hampton in which Baker excelled, he declared for the 2009 draft but wasn't selected. There were short stints with the Denver Broncos and Miami Dolphins before Baker signed with the Redskins' practice squad in 2011.

After spending most of the year on the practice squad, he was signed to the active roster on Dec. 6. The next day, he tore his right quadriceps trying to dunk a basketball before a walkthrough, which ended his season and crushed his hopes of playing against the New England Patriots that week.

"When it happened, I was so embarrassed because I didn't want to get cut," Baker said. "For some reason, they kept me. I was supposed to be out of there. I never knew if I would be back in the

league again."

Baker played in 29 games the next two seasons. In 2012, he was the backup nose tackle after Chris Neild tore an ACL in the preseason. Retained as a restricted free agent in 2013, Baker started the final three games of the season and was rewarded with his current three-year deal.

"That year, I didn't know what my worth was," Baker said. "In my mind, if I got a two-year deal for \$4 million, I would've been happy with that. I just kept on praying. When my agent called me and said the Redskins offered three years for \$12 million, I broke down crying."

For Baker, solidifying his role on the Redskins' roster required a feverish work ethic, but that was never an issue. In order for all this to happen, he had to mature as an individual. That was an equally gradual process, one that began in earnest his first day at Hampton and continued during his ascent to the top of the Redskins' depth chart in 2015.

Those close to Baker have seen him come full circle. Ohio State assistant head coach and defensive line coach Larry Johnson Sr. visited Baker during organized team activities last spring. Johnson, who coached Baker on the defensive line at Penn State, helped guide him to Hampton and supported him following the expulsion.

While Johnson has kept in touch with Baker, last year marked the first time that Johnson saw Baker in person since he was kicked off the team.

"When you face adversity early in your life, that changes you, and it changed Chris in the right ways," Johnson said. "When I saw him at camp, we just hugged like little kids. The first thing he said was, 'Thanks, Coach,' and I said 'No, thank you for being who you are.' That's what coaching is all about. You cheer for guys like that. I'm happy with where he's at in his life right now. I really am."

Embracing change

This offseason started the same as the last, with Baker making a spirited pitch to Knighton to remain with the Redskins. The nose tackle ultimately chose to sign with the Patriots, marking a bitter-sweet ending to their single season together.

With Hatcher gone as well, Baker expects an increased role in the locker room, one that began manifesting itself last season.

"I felt like I took on that leadership role," Baker said. "Just seeing the younger guys and giving them advice on how to become a professional, or what I did to last in this league as long as I've been

in it as an undrafted quy."

Part of that longevity is finding ways to keep improving, which is why Baker has been working tirelessly with Tobe Stevens at Enhanced Training Champions in Largo, Maryland. The goal is for Baker to increase his speed off the line of scrimmage, something he struggled with last season. With a quicker jump, he can pressure the quarterback more consistently — the key to remaining a prominent defensive end.

Better pressure means more sacks — and most importantly — more chances for Baker to let loose and celebrate.

After all, he never did get to rock the baby in that loss to the Packers. Perhaps he'll save it.

OB KIRK COUSINS

Kirk Cousins says he won't change, even with \$20 million deal

By Jim Trotter, ESPN.com March 18, 2016

KAPALUA, Hawaii -- The thick beard has been replaced by stubble that comes from going a day without shaving. That might be the only thing different about Washington quarterback Kirk Cousins since he signed his franchise tender, a one-year contract worth nearly \$20 million.

The intensity and drive that marked his surprising rise last year in his first full season as a starter are still evident when you speak to him. He insists that determination won't diminish despite being scheduled to earn nearly \$17.5 million more than he did in his first four seasons combined.

"I never played football thinking about money, and going forward I never want to play football thinking about money," Cousins said. "That's why I think it's important for me to play with a salary that's just locked in. I don't want to be thinking about individual accomplishments or rewards that would boost my salary or up my numbers. I just want to go out and play football and try and win games. So whether I'm making what I made last year [\$660,000] or this year, I just want to play football and treat it like I did back in high school and love playing. It's a tremendous blessing to be paid to play this game the way I will this year."

Cousins and Washington have until July 15 to negotiate a multiyear contract, but the former Michigan State star said he's comfortable playing under the franchise tag for 2016 if a long-term agreement fails to materialize.

"Discussions are always ongoing," he said. "You're never really finished. It's a process and I think much like the process of preparing for a football game, you're not ready to play the game on Wednesday; you prepare to get ready for Sunday. I think negotiations often work that way. You know that maybe it's not Sunday yet — it's Wednesday in this negotiation — and we're just taking steps toward what will eventually be Sunday. So we'll see. Obviously it gets more interesting as it gets closer to 'game day,' if you will.

"But I'm not too worried about it. I'm very content in the situation I'm in and love the opportunity to prove myself again next season. I feel like it's only fair if that's what's asked of me -- to go out and prove it, that I ought to be a starting quarterback. That's OK with me."

Many were stunned last year when Cousins was named the starter shortly before the season opener. The job was supposed to belong to Robert Griffin III, for whom Washington surrendered three first-round picks and a second-round selection to move up four spots and draft No. 2 overall in 2012. Cousins was taken three rounds and 100 picks later in the same draft.

Griffin started his career spectacularly, winning offensive rookie of the year after completing 65.5 percent of his passes for 3,200 yards and 20 touchdowns, with just five interceptions. He also rushed for 815 yards and seven scores. But injuries and inconsistency took hold from there, eventually prompting coach Jay Gruden to name Cousins the starter before Week 1 last season.

It was a bumpy ride early. Cousins had only limited opportunities to work with the starters in training camp, and the lack of chemistry showed. He threw multiple interceptions in four of his first six games, each contributing to a loss. Things got worse in Week 7, when Washington fell behind Tampa Bay 24-0 midway through the second quarter. Did Gruden make a mistake naming the starter? Was Cousins in over his head?

Cousins answered by leading the biggest comeback in franchise history, his 6-yard touchdown pass to Jordan Reed with 24 seconds to play producing a 31-30 victory that kicked off a march to the playoffs. Washington finished 7-3 over its final 10 games, with Cousins throwing for 23 touchdowns and only three interceptions during that time. It marked not only a tremendous finish to the season, but an interesting start to contract negotiations. In essence, Washington has said to him: We like you a lot, but we'd like you even more if you showed us you could do it again.

"There's no doubt that next year if I'm playing on the tag it's a great opportunity to prove yourself again, and that's OK," Cousins said. "I think that's part of playing in this league and being in a lot of pressure situations and facing a lot of scrutiny. ... I was a much better quarterback going into that playoff game than I was going into Week 1, and I guess that's why there's a lot of excitement going forward 'cause you feel like if that much growth could take place -- not just in me as a player, but in our offense and in our team in 17 weeks -- why can't we continue to grow and take steps forward in our offseason program and training camp and go into another season? I think a lot of us are excited, especially on the offensive side of the ball, for some of the chemistry we've been able to build and the future that lies ahead. I think the key is to not get complacent."

The team and the offense now belong to Cousins for the foreseeable future. Washington left no doubt when it released Griffin on March 7.

"It was a good relationship," Cousins said of his time with Griffin. "I go back to the very first day in Washington. He and I were roommates in the hotel at rookie minicamp and he had a laptop already and had already picked up some of the offense, and he sat me down and started showing me some of the plays he'd already learned and gave me the chance to continue to get a head start at rookie minicamp. That kind of relationship continued on from there for four years, and it wasn't a distraction at all in Year 4.

"He was a great teammate throughout the season and supportive, and he had a lot of experience having played a lot and was able to be a big help to me. So, it was a positive thing. ... It was a good relationship and I've always felt that way."

Cousins is in Hawaii for the NFL Players Association meetings. Executive director DeMaurice Smith repeatedly stresses the need for players to see football as a business and not just a game. Cousins took those words to heart during contract negotiations, acknowledging that he heard outside comments that he should take a lesser salary so the team could have more money to sign other players.

"I understand all perspectives on the issue," he said. "I, as a fan, would understand why you'd say 'take a discount.' It certainly opens up salary cap space; it's gonna make it a lot easier on a general manager, on a team, to be able to have success. I understand where they're coming from. It's a little more complicated than that, but everybody's entitled to their own opinion and I'm certainly not gonna tell them that they have to think a certain way."

Will money change Cousins? Those who know him doubt it. But the fifth-year veteran does admit that financial stability will bring about one change. That 2000 GMC van he drove to and from work in the past? It will be replaced -- or dare we say complemented? -- by a new vehicle.

"I'm gonna have that van as long as possible. Even when it dies I may just put a new engine in it and rebuild it for the sentimental value," Cousins said. "Whether I drive it to work or not on a daily basis, like I did last year, that probably won't happen. I'll probably get a car to go to work back and forth. But it becomes a great car when family comes to town for games. FedEX Field's an hour and a half away from where I live in Ashburn, Virginia, so it's a nice, comfortable ride for seven to eight people. They'll come into town and all need a way to go to the game and we've got a TV in there, we've got a lot of leg room. So the van will stay and, if nothing else, will be a great way to get to and from games.

"So if you come to FedEx Field you'll see me driving off in that. Hopefully after a big win."

It's time for Kirk Cousins to prove his play is as steady as his character

By Jerry Brewer, The Washington Post July 28, 2016

 $\ensuremath{\mathsf{RICHMOND}}$ — Kirk Cousins addressed the most pressing matter first.

No, he didn't drive his conversion van to training camp. What? Was there something else you expected him to discuss?

"The conversion van didn't make it down because I left it at Redskins Park for the summer, and I went to turn it back on, and the battery was dead," said the Washington quarterback, who is known to drive the 16-year-old van he bought from his grandparents around Ashburn. "I didn't even get a start at all."

So he drove his pickup truck here to begin the most important — and potentially the most illuminating — season of his career. It's the same truck that he photographed on Instagram last week with the bed wrapped in plastic.

"Rainproofing the truck bed for our drive back to Virginia," he wrote. "Investing in a cover when I get home."

That's Cousins for you. He will make \$19.95 million this season, but he's still frugal. You might say he's pinching pennies, but he probably considers those too valuable even to pinch.

In just about every aspect of his life, there is little concern about whether Cousins will change. He'll always have a self-effacing grace about him. He'll always be a non-controversial face of the franchise. He'll always save — like, a lot — before he spends.

Still, despite setting franchise passing records a year ago and measuring off the charts in reliability, Cousins faces a 2016 season of necessary confirmation. He doesn't need to climb the depth chart and prove he can be an NFL starter anymore. He does need to show that the steadiness of his game matches his character.

Can Cousins repeat success? Does the quarterback who threw for 4,166 yards and 29 touchdowns in 2015 represent the true Cousins? Has the young player who lost seven of his first nine career starts and displayed shaky confidence evolved into the solution for Washington's long-standing quarterback problem?

It's easy to get sidetracked worrying about what Cousins is worth. He's playing under the franchise tag, a one-year contract, so that Washington can be certain of who he is. As you play armchair general manager, you can get carried away trying to figure out the best long-term contract for the player and the team. You can grow too concerned about the cost if Cousins performs as well or — crazy thought — better than he did in the final 10 games of last season, when he completed 72.4 percent of his passes and posted a 119.1 passer rating.

Take those thoughts too far, and you can wind up rooting against the team making progress because Cousins's performance is so crucial to results. It's far more important to Washington's future that Cousins, who exudes stability, provide the clarity that the team needs to do whatever's necessary to sign him to a multiyear deal. For a franchise that has endured a seemingly endless search for quarterback stability, this is an opportunity to remove another burden to this building process.

How much is Cousins worth?

Well, how much is it worth to have a dependable quarterback year in and year out?

For nearly 25 years, the team's quarterback situation has doubled as a trivia question. Heck, you could do a whole trivia night asking questions about the Washington players who have held that position since Mark Rypien made his last start in 1993. Twenty-four quarterbacks have started at least one game the past 23 seasons. When Cousins played all 16 regular season games in 2015, he became the first Washington quarterback to do so since Jason Campbell in 2009. Brad Johnson and Gus Frerotte are the only others to make 16 starts during that time. Campbell is the only one to start 16 in back-to-back seasons.

The Redskins have spent high draft picks, turned to accomplished veterans and rolled with the odd preferences of quarter-

back-guru head coaches. Nevertheless, they haven't had a quarterback start the majority of their games for five consecutive seasons since Rypien. They haven't had a quarterback hold down the starting job for longer than that since Joe Theismann (1978-85).

Cousins is the latest hope, and while he doesn't excite you like Robert Griffin III once did, there's something about Cousins's journey that makes his promise feel legitimate. It's the way he earned it, rising from a fourth-round pick, rising from early failure, seizing the opportunity last season when it was finally his. And it's the growing sense of stability that surrounds him, making it seem like there is support in place to help a quarterback grow.

Cousins has a good receiving corps, possibly a great one. There is a commitment to improving the running game and developing a potent defense. Cousins has solid relationships throughout the organization. He doesn't need to be a savior, but the front office is still open to paying him like an elite quarterback if he performs like one in a system designed to highlight his strengths and minimize his weaknesses.

He doesn't sound like a man under pressure to prove he's worthy of a big contract. The quarterback and franchise couldn't agree on a deal this offseason, but Cousins still sounds like the happiest man ever to get the franchise tag. Most players bemoan the lack of long-term security. Cousins welcomes the chance to bet on himself and show he's worth even more.

"I think the franchise tag says a lot," Cousins said when asked about the team's confidence in him. "They didn't have to tag me. No one forced them to do that. They chose to do that of their own accord. In this league, it's one year at a time — whether you're on a long-term deal, one-year deal or two-year deal. I mean, I had a four-year deal as a rookie, but it didn't feel like a four-year deal. It felt like a one-day deal every single day I was here. So I don't think things have changed a whole lot in that regard."

In case he wasn't clear enough about his approach, Cousins later added: "I'm okay. I'm not lying awake at night. I'm good. I feel comfortable. I got a pretty good raise this year."

Pretty good? Cousins made \$660,000 last season. This is about a \$19.3 million raise. Yeah, pretty good. It's just not enough for him to spare all costs to get the battery fixed in his van. Instead, when he realized it was dead, he called AAA. When he was told it would be a while before they could come, he abandoned the quick fix. He had to get to training camp. He had to go and show that last season wasn't a fluke.

"The van will be waiting for me when I get back," Cousins said. "Hopefully, my wife will be able to replace the battery while I'm gone."

The van will be fine. And if Cousins confirms that he is — finally — a quarterback that Washington can rely on, his contract will be resolved, too, no matter the cost.

Washington has had a quarter-century to understand how valuable dependability is at quarterback. The past is why the franchise was reluctant to go all-in long term this offseason. And the past is why, if Cousins thrives again, it can't be shy about rewarding a man who epitomizes dependability.

S SU'A CRAVENS

Redskins expect Su'a Cravens to man one 'position' — playmaker

By Mike Jones, The Washington Post August 2, 2016

RICHMOND — Grab an ink pen and scratch out the 'S' next to Su'a Cravens's name on your Redskins roster.

Don't bother scribbling in ILB to represent inside linebacker, the position at which he has worked during offseason practices and the first week of training camp. He's more of that than he is a safety, the position at which the team listed Cravens shortly after drafting him in the second round in April. In truth, Cravens — a 6-foot-1, 222-pound Southern California product, who wears No. 36 to honor his idol, the late Sean Taylor — is probably too athletic and talented to confine to one position.

So, if you must list something in that column of the roster, just

go with 'A' for athlete, or 'PM' for playmaker. Because that's the image of Cravens defensive coordinator Joe Barry has dancing in his mind.

"In college he changed positions almost every week. He played safety, he played rover, he played inside, he played outside linebacker," explained Barry, who recruited Cravens to USC but never got to coach him there. "But [GM Scot McCloughan], when we draft players, does a really good job of asking, 'Where will he play?' We don't get him and then figure out. So my approach from Day 1, was he's a linebacker. Does he have some traits where he could play safety, or a back-end position? Sure. But I think what would benefit him best was let him play dime linebacker, let's teach him and throw him into the fire and have him play inside linebacker — the hardest position — in base and see where it goes."

As Barry identified needs for the defense, which surrendered 380.6 yards per game last season, 28th in the league, he believed he needed a versatile player. One who could cover tight ends and running backs, run across the field to make a first down-saving tackle, blitz off the edge, or stonewall a ball carrier at the line. The player also needed the instincts to know when to remain disciplined, and when to break the rules and make a play.

Barry says that Cravens, who turned 21 last month, fits that bill and has all of the "God-given linebacker instincts that you just can't teach." However, the coach has lots of other things to teach his player: terminology, the tricks to reading quarterbacks and offenses, and how to react accordingly.

And so, to Cravens, outside observers and even some of his teammates, the going has seemed slow thus far. He spends some days limited to second- and third-string reps in the base 3-4 defense, playing outside linebacker. Other days, he receives a handful of snaps with the first team in its nickel package, where he plays weak-side linebacker. Other times, he has watched more than he has played. But it's all part of the education process, and Cravens understands that.

"I'm just getting used to the playbook right now. I'm a lot more familiar with the playbook. I'm just trying to be an athlete and make plays," Cravens said.

He has made some plays, like the forced fumble in last Friday's practice, or the impressive interception of Colt McCoy, where Cravens displayed a great vertical leap and snatched a throw over the middle.

But some days, Cravens has struggled. He'll overrun an assignment and find himself out of position to stop a running back in a cutback lane or get frozen in coverage by a pump fake and fail to recover in time.

"Unfortunately, some days you get discouraged because you're used to making plays. But I'll be all right," Cravens said. "Limited reps, it happens. What do you do? Just a lot of film work and a lot of mental reps. Even if I'm not in, I put myself in a place where I feel like I am because I stand there and assess guys as if I was on the field and take it from there."

Cravens never relents in his quest for knowledge. Barry said "Over the summer, there wouldn't be three days that would go by that he wouldn't text me and say, 'Hey, I was thinking about in this defense, you know, where should my eyes be? Where should my hands be?' And as a coach, you love that because you know he's always thinking, 'Ball.'"

Said seventh-year veteran Perry Riley Jr.: "He has a knack for learning. He's always asking questions, always wants to know everybody's position – not necessarily just what they're telling him to know. But that's good, because it helps you learn more when you know everyone's responsibilities."

Barry said he's "insanely pleased" with the progress Cravens has displayed, and veteran Redskins like what they have seen too, even if they haven't yet fully visualized the finished product like

"I haven't seen a lot," safety DeAngelo Hall said, "just whenever he's kind of out there with us, he's making a play. . . . He's a 'tweener, but he can bang like a linebacker and he can run like a safety. So right now we're asking him to play a little linebacker for us. Who knows in the future where he might be playing. He might back there playing some safety too."

Cravens said, "I have no idea," when asked what the full-fledged

job description will entail. "I'm just trying to use my athleticism and make plays. They said to expect to be used in a lot of passing situations."

Clarity will come. By the time the preseason concludes, Barry hopes to have molded Cravens into a smart, aggressive difference-maker. He might not start, and he won't be perfect, but Cravens still should make his presence felt.

"As a coach, I've come to a realization of 'let a guy go play.' You've got to give him a rule, a responsibility. But sometimes guys, especially like that, that have that instinct and awareness, they might go rogue and make a play. You'll be like, 'Now, dude, you know you were supposed to be over here.' And he'll be like, 'Yeah, but I just felt it and ran through the gap and made a play.' As a coach, you can't yell at him for that. You can't take that away.

"Monday night against Pittsburgh, Week 1, I want him making plays," Barry continued. "I don't ever say, 'I'm going to spoon-feed this kid along and hopefully by midseason he's ready to go.' Forget that. I'm greedy and putting the pressure on him right now. I want him to be a playmaker Week 1."

Redskins expanding role of rookie 'hybrid' Su'a Cravens

By Stephen Whyno, Associated Press November 18, 2016

ASHBURN, Va. (AP) — Su'a Cravens figured out a few practices into his NFL career what life in the trenches was like.

"I was about 217 pounds playing (middle) linebacker with no pads on going against guys like (tackles Ty Nsekhe and Trent Williams)," Cravens recalled, "and I didn't know Trent was as fast as me so I got thrown out the club about three or four times in the first couple OTA practices before I was like, 'OK let me just make a decision and live with it."

The second-round pick out of USC who coach Jay Gruden wanted to list as a "hybrid" on the roster got his crash course and is now delivering hits. Despite being small for the position at 6-foot-1, 220 pounds, Cravens is working at linebacker and drawing attention from opponents for his versatility and how his role has rapidly expanded.

"You can just see the way they are using him," said Packers coach Mike McCarthy, whose team will face Cravens and the Redskins on Sunday night. "He's the pressure player in key moments of the game, so I think it tells you what the defensive staff thinks of him and just the confidence they have in him."

Gruden and defensive coordinator Joe Barry want to keep Cravens on the field as much as possible, and the 21-year-old played a season-high 55 percent of snaps last week against Minnesota. The coaching staff is challenging Cravens more and more, and he oozes the confidence to be able to handle the tasks and assignments thrown at him.

Cravens knew coaches trusted him when they left him in the game to defend a crucial Vikings drive late in the fourth quarter. He wasn't surprised to be out there, though.

"I know what kind of player I am," Cravens said. "I'm all about being humble, but I'm not a slouch. If a team wants to try me or a team wants to attack me in those late moments where the coaches do trust me and put me in the game, then so be it."

Cravens likely would've been an even bigger part of the Redskins' improving defense had he not missed two games because of a concussion. Barry conceded that stunted the plans for him, but Cravens said the different blitz packages and formations that were being worked on in Weeks 3 and 4 are now being implemented and will be built on.

"Su'a is a playmaker, and I think if we can be creative with putting him in different positions, whether it's standard just linebacker positions or other positions around the formation to be able to make plays," Barry said. "He's getting into a nice flow, a nice rhythm."

What makes Cravens valuable is his ability to pick up different positions with ease, something Gruden credits to instincts and football IQ. In a roundabout way, it helped having five different coaches in three seasons in college.

"It prepared me to play D-end, rush end, outside linebacker, corner, nickel, whatever — just athlete," Cravens said. "Being versatile isn't a bad thing these days."

Versatility isn't just about playing multiple positions. Cravens has the speed to play in the secondary, the willingness to engage in physicality to stop the run and go up against offensive linemen and the mindset to rush the passer.

All-Pro cornerback Josh Norman is "super impressed" with how Cravens has adjusted to doing all that in the NFL.

"He has that instinct in him," Norman said. "You sparkplug that, and you see what you see out there. I enjoy playing with him. He's one of the little dogs we can let off the leash here and there and let him go out there and crash-dummy some people. It's fun to see. It's fun for everybody to see. It gets everybody fired up. It electrifies people."

Cravens' electrifying personality shows through on the field and even on film. As impressed as McCarthy is in Cravens from video, Green Bay quarterback Aaron Rodgers is also well aware of him.

"He's moving around a lot," Rodgers said. "He's a very good blitzer, he's a good tackler, plays in space well. He's obviously the kind of guy who might not fit into one specific role for a team, but he's just so talented you have to find a way to get him out there."

LB WILL COMPTON

When opportunity arrived, Redskins linebacker Will Compton was ready

By Paul Woody, Richmond Times-Dispatch July 29, 2016

Will Compton did what every young player should do, but few actually accomplish.

He studied.

He came to the Washington Redskins as an undrafted free agent out of Nebraska, which automatically meant he was a long shot to make the team.

Compton didn't spend a lot of time engulfed in a "Woe is me. What's the use?" attitude.

Instead, he got ready to play, not knowing if he'd ever get a chance to play.

But he knew if the chance came and he wasn't prepared, he'd regret wasting an opportunity.

So he studied the Redskins' offense. He knew what was coming as well as — and probably better than — some of the players who lined up when the second and third groups took the field in training camp

"I did the same thing to our offense I do now to another team's offense so I could know everything, their verbiage, what they did when they lined up, I tried understanding all that." Compton said.

"When I got my few reps, I was able to be very loud, vocal and confident in what I was saying and very fast."

Coaches like confident players. They notice those who play fast, hard and correctly. Compton could do all that because he was informed. He was well-versed in the Redskins' offense.

And when his chance to play came in a regular-season game in 2014 because of an injury to inside linebacker Perry Riley Jr., Compton didn't have to think about what to do. He knew what to do.

"I got an opportunity, and I was prepared and took advantage of it," Compton said. "That creates more opportunity. There's definitely some luck involved, but the big emphasis was to control what I could control, and that was my attitude and effort every day and preparation away from here [practice]."

Compton stepped in as the starter in 2015 when inside linebacker Keenan Robinson was out with an injury. Compton stayed on the field. He started 10 games last season and enters the 2016 season as the starter and leader of the defense.

"He's a great communicator," said Redskins coach Jay Gruden. "He's a studier of the position. He's got natural instincts, and he helps people around him. He gets the calls out. He anticipates plays, he studies formations, he studies the game plan and gets people in the right spot and lined up. "It can become chaotic out there with all the non-huddle teams, so communication is at a premium, and Will's excellent at it. He made our defense better once he was inserted into the starting lineup."

Compton, 26, is single.

"Married to the game," he said.

He studies film five to six days a week. He starts with the coming opponent's running game. Day 2, the focus is on the passing game. Day 3 is devoted to run and pass formations a team seldom uses but, "You've got to be ready for, just in case," he said.

Days 4 and 5 concern specific situations — what a team does on third and short and third and long; what a team prefers to run in the red zone.

By Sunday, "I hope I've got it all figured out," he said.

This exercise in film criticism isn't done in a matter of minutes. Some days, Compton arrives at the practice facility at 6 a.m. and doesn't leave before 8 p.m. He's not much for down time. His social life practically is non-existent during the season.

"I'm in bed at a good hour," Compton said. "I'm not up all night watching film. I'm a proponent of putting in good quality time, and it ends up working out for me."

It works out for everyone.

This would be pretty heady stuff for an undrafted free agent if Compton were the type to consider "heady" stuff. He's too busy preparing for the next walk-through, practice or game.

"I never doubted myself as far as being able to play in this league," Compton said. "It comes down to getting an opportunity and taking advantage of your opportunity. They're few and far between and depend on what happens. If everybody stayed healthy while I was here, the chances of me being here now are slim to none."

Compton is a case study in what can happen at the confluence of talent, opportunity and preparation. They form success.

More young players, and even a few older ones, would do well to study that formula.

Redskins' Will Compton still standing, and stepping to the fore

By Master Tesfatsion, The Washington Post November 12, 2016

Ask the Washington Redskins' coaches about Will Compton, and they'll rave about his leadership. Ask the other inside linebackers, and they'll praise his raspy voice.

"He knows how to sing, but he don't tell nobody that side, though," linebacker Martrell Spaight said. "He's going to deny it, but he's got a little country singing in him."

As predicted, Compton refuted Spaight's claim after Thursday's practice, but Mason Foster and Su'a Cravens backed up Spaight, noting how often Compton sings in the car during trips to the team hotel before home games.

Compton finally caved and belted the chorus to Creed's "One Last Breath." The episode was illustrative: He can't sing, but that didn't stop his teammates from listening to an awful rendition of an awful song with mischievous grins.

Compton, a scrappy undrafted free agent who worked his way from the practice squad to full-time starter in four NFL seasons, is one of the most beloved players in the locker room, who will do anything to crack a smile.

"Nutjob on the field. Crazy. Team spirit 101," Cravens said. "Comp's a dude that'll paint his whole face a team color and go out and play a game. That's just how that man is."

The Redskins will need to rely on the 27-year-old now more than ever. As they open the second half of their season Sunday against the Minnesota Vikings, they'll be down to just two of their five captains. Left tackle Trent Williams began his four-game suspension for violating the league's substance-abuse policy this week, and tight end and special-teams captain Niles Paul was placed on injured reserve Monday because of a shoulder injury. A torn anterior cruciate ligament ended safety DeAngelo Hall's season in September.

That leaves Washington with just quarterback Kirk Cousins and

"Coach Jay Gruden was like, 'Comp, you better watch yourself, man. Them captains are dropping like flies out there,' "Compton said. "I'm like, 'I know, man. I was thinking about that.' It's just me and Kirk left. I never imagined being in a spot like this, but adversity builds character."

Compton was rated as the third-best player in Missouri coming out of high school and racked up 247 tackles at Nebraska. But after going undrafted in 2013, he signed as a free agent with Washington. He didn't make the team initially in Mike Shanahan's final season as coach, but after spending the first 16 weeks on the practice squad, he was promoted to the active roster in the season finale against the New York Giants.

He climbed the depth chart because of his goal-oriented mentality, his work ethic, his unmistakable enthusiasm and his natural leadership. Compton developed those traits at Nebraska and has drawn inspiration from future Hall of Fame linebacker Ray Lewis, motivational speakers Eric Thomas and Tony Robbins, and Kenneth Baum's sports psychology book "The Mental Edge." Players and coaches rave about Compton's football intelligence.

"I refer to the Mike linebacker on defense as the quarterback — no different than the quarterback on offense," defensive coordinator Joe Barry said. "You've got to play the mental aspect of it. You've got to play the chess match, and Will is outstanding with that: getting everybody lined up, communicating both to the D-line in front of him, the backers next to him, the [defensive backs] behind him. He does a wonderful job with that."

For an NFL player with an ordinary physique — Compton is 6 foot 1 and 238 pounds — praise for intelligence can be code for limited ceiling.

"No matter what, I'm going to battle the criticisms of an undrafted, Caucasian white guy playing and I'm good because of my work ethic, IQ and things like that," Compton said. "It goes really deep, and it starts with the mind because I'm not the biggest, the strongest, the fastest — none of that. I'm pretty exceptional at all of it, but that will never be at the surface of what my résumé is. It will always be an 'effort' quy and this and that."

The perception angers Compton, who ranks 14th in the league with 70 combined tackles and recorded his second career interception two weeks ago against the Cincinnati Bengals. He has often exchanged comments on social media with fans who have criticized his play.

"Every year I feel like I've went over the top on some barrier," Compton said. "But it's never been nothing that I haven't thought about on a daily basis to where I've made it a mission of mine — not against naysayers — but just for myself to know whenever I'm done, I know I put everything I had to max out my ability."

The latest challenge involves his leadership in a locker room that has lost three prominent voices. Compton has sensed a little more pressure as one of two captains available during this upcoming four-game stretch against NFC teams vying for a playoff spot: the Vikings, Green Bay Packers, Dallas Cowboys and Arizona Cardinals. He has received encouragement from other players in the locker room this week.

"Something that's unique about Will is that he can relate to everybody in the locker room," Cousins said. "He really has a relationship and connects with just about everybody. No matter what their background is, the demographic they're from, Will connects with them. I think that's a great sign of a leader. You want a few of those guys in your locker room to bring the team together and create chemistry, and I think Will's done that. He's a natural leader."

The inside linebackers occupy the most rambunctious corner in the Redskins' locker room. They're always cracking jokes on each other, and Compton always seems to be the ringleader. But he also has served as a mentor to Cravens and Spaight, two promising backups at the position.

"I'm just a result of what my daily standards and principles have always been," Compton said. "I think that kind of came into fruition and manifested this image that I am now, and it all goes back to what it took to get there.

"Now that I'm there, you stay in that same mentality. You just have more of a face, more of a voice and more of an image. Now you

try to project it on other people."

Said Cravens: "It makes things fun. It makes things a lot less tense. Even in close games when you're tied up or up by two on the two-minute drill, it's like you're having fun because you've got your brother out there."

WR JAMISON CROWDER

Jamison Crowder has been overlooked, and he wants to keep it that way

By Master Tesfatsion, The Washington Post August 1, 2016

RICHMOND — Washington Redskins wide receiver Jamison Crowder was one of quarterback Kirk Cousins's top targets last year. He set the franchise rookie record with 59 receptions and averaged 10.2 yards per reception in 16 games as the team's slot receiver. Still, he's been overlooked this offseason.

Former Redskins general manager and current NFL Network analyst Charley Casserly sparked an exhausting debate back in May about which team had the best wide-receiver unit in the league. Somehow, he didn't mention Crowder.

With DeSean Jackson, Pierre Garcon, Jordan Reed (who's technically a tight end but often lines up at wide receiver) and first-round draft pick Josh Doctson on the roster, Crowder has barely been mentioned ahead of his second season. And that's exactly how he likes it.

"I know we have some weapons, but for me I feel like it's good when I kind of go under the radar," Crowder said. "It's not any pressure. I don't have to live up to any kind of hype from the media or anything like that. I actually kind of like it when I'm not mentioned."

In Monroe, N.C., a town with almost 33,000 people, Crowder played 1A football and basketball before going to Duke. He was then taken in the fourth round of the 2015 NFL draft, with 14 wide receivers picked before him in a deep class.

"I've always kind of been overlooked to a certain point," Crowder said. "It really doesn't faze me. I just come out here and do what I can day in and day out. I guess some would say they'd use it as motivation, but for me, I don't really care about it. I just want to come out here and be the best player I can be and do my best to help out the team."

It's an ideal situation for him given the recognizable faces around him, but Crowder will still play a significant role once again in this offense. He finished third on the team in receptions and receiving yards (604) last year in 16 games (six starts). He has continued to show in training camp why he's a reliable target for Cousins, with good route-running and hands through three practices.

Crowder began to build confidence during his first camp, and he said he feels much more comfortable in his role now after his rookie results.

"I don't really pay attention to a lot of outside opinions," Crowder said. "It is what it is. My main thing is just to come out here and work. Whenever the ball comes my way or whatever assignment I have to do, I try to go out there and do it to the best of my ability."

Jamison Crowder showing those who only notice his height everything they miss

By Liz Clarke, The Washington Post November 11, 2016

There's a quirk about Jamison Crowder's physique that Washington Redskins quarterback Kirk Cousins has come to appreciate. Just 5 feet 8, Crowder is blessed with longer arms than his height suggests, translating to a deceptively broad catch-radius. And that makes him what Cousins calls "a friendly target."

"I feel like sometimes he makes me a more accurate quarterback with the way that he chases down the football and brings it in," Cousins explained of Crowder, who midway through the season

leads the Redskins' talent-laden corps of wide receivers in catches (40), receiving yards (498) and touchdown receptions (four).

But physical qualities go only part of the way toward explaining how Crowder, in his second NFL season, has carved out a role far bigger than the one Coach Jay Gruden envisioned when the team chose him with a fourth-round pick in the 2015 NFL draft.

As a prospect on their draft board, Crowder was viewed by Redskins officials primarily as a return specialist and inside slot receiver

It was only after Crowder took the field during training camp his rookie season that the coaching staff began seeing broader possibilities for the Duke graduate, whose NFL scouting report, after listing upsides of acceleration, route-running and blocking effort, noted: "Lacks desired NFL size."

What stood out about Crowder from Day 1 was the way he went about his work, with uncommon professionalism for a 22-year-old rookie. There was a singleness of purpose in the way he approached meetings and practice. And he delivered virtually every chance he got in passing drills, scrimmages and games.

He ran precise routes. He secured the ball with sure hands yet exploded quickly enough to slip past defenders or fight through contact, if need be, for extra yards. And he showed qualities that aren't necessarily taught.

"He understands concepts — how to get there, when to get there, how to set up the defender, man, zone, all that stuff," Gruden said Thursday. "That's so crucial as far as a receiver is concerned. You can't really coach all the nuances of the coverages. But he just naturally sees it, feels it and reacts."

As the Redskins' fortunes have waxed and waned, both this season and last, other receivers have found ways of making their discontent known over balls that weren't thrown on target or on time — or didn't come their way at all.

Crowder, by contrast, has been as steady as the sun on a sweltering summer day. He is an old soul in a young man's body, confident that time, effort and patience will take care of most everything.

That quality was steeped in him as a child growing up in Monroe, N.C., a town of 34,000 about 25 miles southeast of Charlotte.

Neither a city nor a one-stoplight town, Monroe is a close-knit community with just enough things for young people to do to make few ever contemplate leaving. Crowder went to elementary school, middle school and Monroe High School with the same group of friends. No one in his crowd ever got in trouble because everywhere you went, somebody would know your mother or father.

To Crowder and the boys he grew up with, the year was divided into two seasons rather than four: basketball season and football season.

Crowder excelled in both, leading the Monroe Redhawks to North Carolina's 1A championship in basketball and three state playoff berths in football.

It was during a Redhawks basketball game, in fact, that a Duke football recruiter spotted him. The coach had made the trek to Monroe to scout Issac Blakeney, a 6-6 wide receiver who, like Crowder, also played basketball. In the game, Crowder got three dunks and scored 24 points. So after talking with Blakeney, the recruiter told Crowder how much he enjoyed watching him play, too.

Two days later, Crowder's high school coach, Johnny Sowell, called him in to inform him that Duke wanted to offer him a football scholarship.

Much as he would do four years later with the Redskins, Crowder stood out right away.

"We all thought, 'Who is this guy?'" former Duke safety Jeffrey Faris recalled. "He was outworking everybody, at 17, 18 years old."

Faris joined Duke Coach David Cutcliffe's staff after graduating and became Crowder's wide receivers coach. As their bond grew, Faris came to appreciate the relationship Crowder had with his younger brother, Jamaris, who was born with Down syndrome and is unable to communicate with words. Helping his parents rear Jamaris was a role Jamison treasured and a responsibility he shouldered with pride.

"It kind of forced him to grow up a little earlier than most of his classmates," Faris said. "Jamison always had this sense of maturity. And because of the person he was, he set the tone [among Duke's receivers]."

Though separated by 400 miles, the brothers are never far apart. They FaceTime during the week. And Jamaris makes the long car trip with his parents for nearly every Redskins home game to watch Jamison play.

"Dealing with my brother, it has made me a patient person," Crowder explained of Jamaris, who is 13 and attends a special-needs school in Monroe. "You have to take your time. But seeing him make strides and learn to do different things makes me proud and makes my family proud."

Jamaris is who Jamison thinks about when he suits up for games. "My brother is my inspiration. I try to do things that he can't do."

Crowder has been a bright spot in the uneven first half of the season, which has left the Redskins 4-3-1 heading into Sunday's game against Minnesota.

While fans have clamored for spectacular deep throws to De-Sean Jackson, it is the short and midrange throws to Crowder that have proved so pivotal in keeping the offense moving. And on several occasions, he has spun them into gold.

With the Redskins staring at the prospect of an O-3 start as the clock ticked down on their Week 3 clash with the New York Giants, Crowder caught a short ball on third and long and took off, getting key blocks from Trent Williams and Jordan Reed, then outran a safety up the sideline for a 55-yard go-ahead touchdown.

In the Week 7 tie with the Bengals, he showed his toughness boring in for a touchdown as a defender, committing a flagrant face-mask penalty, tried ripping his head off his shoulders.

"The guy just plays with all-out heart," said center Spencer Long, an unabashed Crowder fan. "Every time he touches the ball, it's a dangerous threat."

DE ZIGGY HOOD

Redskins DE Ziggy Hood finds inspiration through son's journey

By John Keim, ESPN.com September 11, 2016

ASHBURN, Va. -- Emotion overwhelmed Washington Redskins defensive lineman Ziggy Hood as he thought about his son's smile. It's not just a simple gesture for his son; it represents a moment others might take for granted. Hood dabbed at his eyes and lowered his head, ignoring teammates walking past him after a training camp practice in Richmond.

He paused for 10 seconds. And then 10 more. "My goodness," Hood said, shaking his head. Another 10 seconds. More dabbing at his eyes.

Forty-eight seconds passed before Hood could resume. You see, that smile means the world to Hood because his oldest son, Josiah, now 6, has autism, and he and his wife, Sara, had been told plenty of things their son would never do. So that smile -- just thinking about it -- represents the journey the Hoods have traveled. Dealing with career issues is one thing, but the Hoods have had much more to handle.

Here Hood is, starting for the Redskins at defensive end Monday night against the Pittsburgh Steelers, the same organization that drafted him in the first round seven years ago. Hood always has been known as a hard worker, but his oldest son provided a bump of inspiration in Hood's quest for a long career.

"It not only helped me become a better person, but it fed me to keep pushing," Hood said.

The Hood's have another son, James, who is one year younger than Josiah. Hood's wife and his mother typically take care of the kids during the season. Last season, after being cut by Jacksonville following an injured plantar fasciitis, Hood realized even more the daily challenges Josiah faced. Hood's daily presence at home with his sons while he waited to join another team created an inspirational experience.

"As Josiah pushed, Ziggy pushed harder," Sara said. "Our son never complains or fusses; he's the most incredible son you've ever met in your life. Every time Ziggy felt like it was getting too hard, he would stop and say, 'Baby Jo doesn't complain, I don't complain.

If he's not fussing, I need to get through this.' Then our son James does something incredible and it's a huge milestone. Not that football doesn't matter anymore, but it's so much greater than that. The boys are his everything."

Hood wrote about Josiah and their experiences for the Players' Tribune last year. Hood admitted to having difficulties with the situ-

ation from the time his son was diagnosed.

"When you're 22 or 23 and you have your first kid, you have all these dreams and expectations," Hood said during training camp. "And then, boom, you get hit with this curveball. I wasn't prepared for it. I didn't know how to deal with stuff like that, and it took me some time. When I'd go to work, I'm thinking, 'Damn, what did I do wrong for this to happen? Was this God's intent for this to happen to me?' A lot of questions, a lot of whys."

Hood said it took him two or three years to accept the diagnosis. "When I finally accepted it, I was like, 'What do I have to do to make sure everyone's comfortable," he said. "That's when I started getting involved and becoming more familiar with it, and instead of letting it hold me back I was able to push through it and let it be the fuel for what I need to do to make it work."

There have been victories throughout Josiah's life. The Hoods were told Josiah would never walk -- but he did, by age 2 and a half. The Hoods use cards with pictures on them so Josiah can let them know what he wants. Sara said one therapist told them this would never work with Josiah. Within three months it was working.

"Every time they say he can't do something, he masters it," Sara said. "I know these are small things for most people ... But he's amazing."

Sticking in the NFL

Hood's sons could be considered a big reason he's still pushing to stick around in the NFL. Hood became a solid player for Pittsburgh, though in the Steelers' 3-4 defense the linemen's job is to protect the linebackers so they can make plays. He did well enough that Jacksonville signed him to a four-year, \$16 million deal in 2014. A year later, after Hood suffered plantar fasciitis, the Jaguars released him. Chicago signed him in October, only to release him two months later. Hood was an under-the-radar signing by Washington on Feb. 2, receiving a one-year deal that some with the Redskins say might have been one of their best in the offseason.

It helps that Hood never lost his work ethic. Hood, whose given first name is Evander, grew up in Amarillo, Texas. Later, at the University of Missouri, he gave up date nights with his now wife be-

cause he had to work out. That drive hasn't changed.

"He's an interesting guy," said Chip Smith, who trains NFL players in the offseason in Atlanta. "I've put over 1,600 guys in the NFL and have 250 clients on rosters. I've been doing this a long time, and he is by far the hardest-working player I've ever trained. His [workouts] were six hours. Most vets don't put in that kind of time. This year I saw some serious enthusiasm. He was very excited and had a renewed vigor."

Hood also worked on altering the way he attacked linemen after working with trainer Jay Caldwell for three years. After an OTA session this spring, Caldwell phoned Hood's agent, Andy Ross, to let him know it was finally clicking for his client.

"I've never seen him this dedicated or focused," Caldwell said.

Discovering motivation

A lot of that goes back to the journey with his family.

The Hoods see that Josiah shares a lot of the same qualities as his father, which has helped him reach milestones.

"He looks just like me but acts like Zig," Sara said. "Just as calm as can be, quiet as can be. Sometimes you forget Zig is in the room; if he wasn't so huge you wouldn't know he was there. That's how Josiah is. Never gets mad. Chill as can be, but works incredibly hard and does not complain."

When Hood was a free agent in 2014, he told Ross to research medical care in each city that showed interest; they were leaving Pittsburgh, where they had received good care for their son. In Jacksonville, they had 17 different doctors and six different thera-

"It was more important than his contract," Ross said of the medical care. "That says a lot about him. He was prepared with all that information before he got to free agency."

While Hood found a home with Washington, there are still strug-

gles. Hood doesn't open up much about his son's journey, though he and his wife aren't hiding from it, either. She didn't help him with the Tribune essay but said she cried after reading his words. They want others to know that they're human, too. Playing football makes you popular; it doesn't make you immune from life's issues.

"It's important for people to see us who we really are off the field," Sara said.

Not that everything is now easy. The struggles to accept also remain, though it's a battle that has decreased over time.

"I still pray that I wake up in the morning and he's standing there waving at me and everything's normal," Hood said. "But I love him."

When Hood comes home, that smile is waiting for him. Sara said Josiah is so happy, "he loses it" when he sees his father. They've all traveled a long way together, and for Hood, victories are seen all the time. He's back on the field as a starter. His son has taken steps that are just as monumental in their own way.

Perhaps one of the biggest? The Hoods were told that Josiah would never talk, but now he can repeat words that he hears. While in the car about two years ago, his wife heard him say something for the first time. That word? Da-da.

WR DeSEAN JACKSON

DeSean Jackson downplays his rejuvenation, but Redskins say he's sharper than ever

By Mike Jones, The Washington Post August 24, 2016

DeSean Jackson will chuckle and deny it. But ask anyone around him, and they all agree something has changed.

Accurately or not, Jackson has always had a reputation for lacking zeal for offseason practices, training camp and the preseason.

His spotty attendance during voluntary practices in the spring sparks an annual debate about his commitment to his team and the game. Last training camp, he seemed to take his sweet time returning from a shoulder injury, missing the entire preseason instead of the anticipated week or two.

But that's the past. The Washington Redskins have seen a different DeSean Jackson from the start of this training camp until now — as they prepare for what will be the starters' final dress rehearsal for the regular season.

The wide receiver has displayed a different approach to the preseason and to football. Teammates say it's a renewed commitment and a stronger sense of determination.

"He seems a little motivated, man," said safety DeAngelo Hall, who matched up with the wide receiver regularly during Jackson's six seasons in Philadelphia and does so now in Redskins practices. "He's playing hungry right now. So I think he feels the pressure and the need to show everybody he's still got it and that joker still got it. ... This is the best I've ever seen him look.'

Wide receivers coach Ike Hilliard said Jackson always has been highly motivated. But he did say Jackson has displayed a greater focus and attention to detail this preseason.

But Jackson?

"I don't really notice too much different," he said with a crooked smile. "Just enjoying being in the game, man."

Jackson is indeed enjoying the game after an injury-marred 2015 season in which he posted career-low numbers.

Now 29 and entering his ninth NFL season, Jackson established himself as a star in the NFL while recording three Pro Bowl and 1,000-yard campaigns in Philadelphia from 2008 to 2013 and another 1,000-yard year in Washington in 2014.

But last season, his star started to fade. The training-camp injury and prolonged recovery got things started on a bad note, and a hamstring strain in the regular season opener — an injury some attributed to inadequate preparation — cost Jackson seven games. He returned with nine games left and caught 30 passes for 528 yards and four touchdowns.

That marked only the second time in his career that Jackson hadn't played in at least 14 games and recorded at least 900 receiving yards. The diminished returns and a projected 2016 salary cap

hit of \$9.25 million raised questions about whether the Redskins would deem Jackson expendable either this season or next offseason when his contract expires.

But the team hung on to Jackson, banking on him returning highly motivated this season. And it looks like that's exactly what's taking place.

As was the case in years past, Jackson attended only a handful of offseason practices, forfeiting a \$500,000 roster bonus. He deemed spending time with his family — including his baby son, who turns a year old this October — more important. But he kept working on his own with his trainer to prime himself for an effective preseason.

Discussing his offseason work a few weeks ago, Jackson said, "I think the physical part, first off, being able to add six pounds to me and not lose the speed ... just this offseason, I kind of triggered me being in the weight room, just working as far as getting stronger, eating a little more and things like that.

"But still not, not only just doing that and not sitting around, not triggering my speed and not working on my speed, I've stayed on the track. I stayed doing my cone drills and things like that, things that I've been doing since I've been young. That's the challenge about being 29 now, going on my ninth year. People might be like, 'He's almost 30. He's getting old.' But I still feel like my speed is a great threat that I use to my ability."

Jackson verified that from the start of training camp as he regularly won one-on-one matchups with talented cornerbacks Josh Norman and Bashaud Breeland while also displaying improved effectiveness on shorter routes.

"He's been a joy to watch this preseason," Hilliard said. "He's been detailed, he's been disciplined, he's worked on some things he maybe wasn't as good on, and I think D-Jack is getting better. His straight stem routes were lacking in detail to some degree in terms of angles that we come out and get separation.

"Of course, he's going to get separation on his own because of his speed, but ... understanding where we need him from a timing and spacing standpoint, it was a little different trying to get that down over the years. But there's been less harping on it this year, and he's been more detailed."

Hilliard added, "He's come here with a focus, there's no question about it. He looks great. He's happy. He gloats about his son any chance he gets, and he's been fun to be around."

It's only natural, both Hall and Hilliard agree, for Jackson's impending free agency to serve as the incentive behind the sharper form

Jackson shrugs.

"It's just being a professional. Taking care of my business on my end. That's all," he said. "I don't really get too deep into that. I just really work to better myself and my career. I don't put too much extra pressure on myself. I'm just happy to be playing and playing at a high level. The rest will take care of itself."

Jackson will admit to wanting to avoid the injuries of a year ago. A fierce competitor, he wants to win, whether it's a one-on-one drill ("I don't think it matters if it's Josh or the 53rd man in the roster," Hilliard said) or actual games. Ever confident, Jackson believed that he could have gotten Washington another win or two had he not dealt with injury. So whether for contract, pride or record's sake, he's doing what he can now to lay the foundation for a big year. But Jackson plays it down, declining to make bold predictions.

"I'm just taking the necessary steps to get myself ready for a long season," he said. "I didn't get to play a full year, so I'm trying the best I can so I know I'm in the best shape I can be.

"But you can't predict how a season is going to go regardless of how big a camp or preseason you have."

DeSean Jackson is speaking out against injustices

By Mike Jones, The Washington Post October 14, 2016

One after another, the reports gnawed at DeSean Jackson. Senseless killings. Lives snuffed out as a result of police brutality against unarmed African Americans. Lives cut short as a result of black-on-black violence.

The 29-year-old Washington Redskins wide receiver had conversations with people close to him, wondering what would put an end to it all. But he reserved those discussions for private settings — his home, on his phone with his brother in California, in the locker room with some of his teammates.

But finally, a month after San Francisco 49ers quarterback Colin Kaepernick's decision not to stand for the national anthem in protest, Jackson decided to take a public stance as well.

At MetLife Stadium in New Jersey on Sept. 25, just before the Redskins took on the New York Giants, Jackson, cornerback Greg Toler, tight end Niles Paul and wide receiver Rashad Ross stood in a row behind the rest of their teammates and coaches, heads down, right fists raised to the sky.

"It was just before the game," Toler, an eighth-year veteran and native of the District, recalled. "Me, D-Jack and Niles were talking about it, and we said, 'We don't want to disrespect any of our armed forces or any of the men or women in blue, anyone that protects our well-being. But at the same time, we want to stand up for injustice.'"

The move drew some attention, but caused little stir.

At home against the Cleveland Browns the following week, Jackson donned a pair of custom-made cleats — sky blue with yellow police caution tape painted on; it looked as if the cleats were wrapped in the tape. The Redskins released a statement on behalf of the wide receiver and another statement expressing support for his desire to see senseless killings end.

Initially, Jackson intended only to wear the cleats during warmups. He wound up deciding not to raise his fist during the national anthem but kept the cleats on the entire game, aware it would draw a fine from the NFL in the neighborhood of \$6,000. Jackson did get fined, but he said this past week, "it was worth it." He didn't appeal the punishment.

"I just felt like I was silent enough," Jackson said after the game. 'Crisis in our society'

Asked about his motivations this past week, Jackson said, "Crisis in our society and community with the things going on, I just felt like my position, and the platform that we have as NFL athletes, there's a stand that needed to be stood.

"Colin Kaepernick obviously started by doing it on the national anthem," he continued. "But, I didn't really want to be disrespectful to our service members and things of that nature. I've tried to take a different stand by raising my fist and not taking a knee, then that kind of raised eyebrows and people still thought it was a sign of disrespect. I really didn't want to be a confusion, and I didn't want to disrupt. But I wanted to do it in a time that people would notice it, and I think I did that. That's where it starts."

That image contrasts starkly from the portrayal of Jackson two years ago, when the Philadelphia Eagles released him following an outstanding season — 82 catches, 1,332 yards and nine touchdowns — and even though he had another three years and \$30.5 million remaining on his contract.

According to reports out of Philadelphia at the time, the Eagles cut the speedy, 5-foot-10, 175-pound receiver because of fears about him setting poor examples for his younger teammates and because of his alleged affiliations with Los Angeles gang activity.

Those close to Jackson call those depictions inaccurate. Jackson did have a reputation for a fondness for the Los Angeles party scene. But locker room trouble-maker? Not in Washington, people familiar within the organization have said both privately and publicly. And Jackson has had no run-ins with the law.

Jackson's social activism, those close to him say, is consistent with the person they know.

"It just shows how unselfish he is because he easily could go about his day and collect his check and not use his platform for anything or not even want that negative attention that speaking out brings," said left tackle Trent Williams, one of Jackson's closest friends on the Redskins. "It just shows how unselfish he is and how caring he is for other people. ... So, I commend him for speaking his mind, and I commend anyone for speaking up and asking for a better place."

Said Jackson's older brother, Byron, "DeSean has always been a guy that feels strongly about right and wrong. He sees something

not being done the right way, he's not hesitant to voice his opinion. He's passionate about that. I think being a smaller guy, or smaller player, he's always had that mind-set of, 'Look, my stature may be small, but I'm not backing down,' and he's like that in life, too."

Those tendencies have something to do with the anti-bullying campaign that Jackson started in 2013 — he wrote a book on the topic — and preaching that message to children at his annual football camps.

Now Jackson has felt the urge to take on another problem area. "I'm just tired of seeing caution tape, whether it's black-on-black crime or police brutality, or whatever," Jackson said. "I remember, growing up, someone was killed, or a shooting, or a violent crime, that's what you saw. I wanted to raise awareness to that for it to stop. We need to find a way to stop that. That's what my awareness was."

'I've got a son now'

Jackson said his desire to help spark change comes from a stronger source of motivation than seeing news reports or Kaepernick speaking out.

He became a father last year, and as his brother puts it, "father-hood has definitely slowed him down, as it does most people, and he feels that sense of responsibility to his son."

Jackson said, "I've got a son now, and I want him to grow up in a different community or different society from what's going on now. I don't want to see him or anyone close to me go through what's going on now. There's a lot of hashtag-RIP's going around now. You don't want to continue to see it. You want to put a stop to it. Let's try to do it."

Jackson hopes to soon begin hosting community outreach events to curtail black-on-black crimes and to unite civilians and law enforcement members in a partnership.

Jackson and his brother also are in the planning stages to introduce a number of school districts in the Los Angeles, Philadelphia and D.C. areas to an after-school program curriculum that they initially began discussing in 2009. They have spent the last several years refining it and introducing it to education officials.

"It's a sports-based curriculum that also has an academic component," said Byron Jackson, a college football wide receiver who spent two years in the Kansas City Chiefs organization and now works as a freelance editor for Fox Sports in Los Angeles. "Its core values center on five points — desire, dream, vision, believe and power — and it's designed to teach character, ethics, help kids identify their passions and then help them pursue them.

"DeSean definitely knows he can have a strong impact because of his platform, and his gift of relating to kids. He just wants to help people make good decisions and never stop growing."

The Jackson brothers declined to reveal the school districts they're working with because the programs remain in the planning stages. But they hope to announce the localities later this year.

These efforts, according to the Jacksons, will ultimately have a greater impact than a raised fist during the anthem, or the caution tape cleats, which the wide receiver says he will not wear again.

"It's a lot that can be said, it's a lot of stances people can take. But you've got to take it a step further than that," Jackson said. "Donating money, starting nonprofits, really attacking the cause of what's going on. ... Having the youth and a lot of other children out there, and wanting them to live in a society of peace and not all these killings. If you can save some lives. You might not save 100 right away, but if you can save 10 or 20, then as long as you can start somewhere, that's doing something."

WR PIERRE GARÇON

Former John I. Leonard WR Pierre Garcon, now with Redskins, gives away four scholarships

By Jodie Wagner, Palm Beach Post April 13, 2016

Former John I. Leonard football standout Pierre Garcon returned to his alma mater Monday to hand out college scholarship to four unsuspecting students.

Garcon, a wide receiver with the Washington Redskins, presented John I. Leonard seniors Frankeria Henderson, Cody Brown, Dayeel Dauphine and Daneyika Dauphine with scholarships worth \$2,500 through his Helping Hands Foundation. The students were chosen for demonstrating growth and improvement both academically and socially.

The winners applied for the scholarships, but were not aware they were selected to receive them until Monday's awards presentation

Garcon, 29, played football at John I. Leonard and later at Norwich (Vt.) University and Mount Union College in Ohio. As a senior in 2007, he caught 67 passes for 955 yards and 14 touchdowns. He was an Ohio Athletic Conference first-team selection.

The Indianapolis Colts drafted Garcon in the sixth round of the 2008 NFL Draft. He's played eight seasons in the NFL with the Colts and Redskins, catching 485 passes for 6,027 yards and 34 touchdowns.

He was the NFL's receptions leader in 2013, catching 113 passes for 1,346 yards.

Pierre Garcon and Ricky Jean Francois reflect on day trip to Haiti following Hurricane Matthew

By Master Tesfatsion, The Washington Post October 11, 2016

Ricky Jean Francois was in the process of celebrating the Washington Redskins' victory over the Baltimore Ravens on Sunday evening when he received a text from his teammate, wide receiver Pierre Garcon. It had nothing to do with football. Instead, it was a sobering reminder of the world around them.

Garcon asked the defensive end if he wanted to travel to Haiti, an idea pitched to the wide receiver by Redskins owner Daniel Snyder in response to the devastation after Hurricane Matthew hit the island nation last week.

"Okay, sure," Francois responded. "Why wouldn't I?"

Garcon and Jean Francois, both of Haitian descent, made the trek on Snyder's private jet Monday morning to Port-au-Prince, a powerful 24-hour experience for both players. They landed just after 1 p.m. ET in the country's capital with medical supplies to provide to Hospital Bernard Mevs. Garcon said Snyder, who also sent a plane full of supplies to the Bahamas as well following the hurricane, had asked him about the hurricane and his family's safety prior to landfall.

The death toll of the Category 4 storm has reportedly risen to 1,000 people. The United Nations humanitarian agency said about 750,000 people in southwest Haiti will need "life-saving assistance and protection" over the next three months. It estimated that at least 2.4 million people have been affected by the hurricane in a country with a population of about 11 million.

Snyder asked Garcon, who was born in upstate New York but attended high school in South Florida, if there was anything he could do, then asked if he wanted to fly down to Haiti and help. Garcon agreed, and asked Jean Francois to tag along as they stocked up on IVs and saline.

"Port-au-Prince is definitely an eye-opening place where they actually didn't get hit as bad as they anticipated by the hurricane," Garcon said prior to heading back to the D.C. area. "There's different parts that were badly hurt, but there's still a lot of people in Port-au-Prince that need a lot of medical attention, and they flew in a lot of people from different parts of the country to Port-au-Prince to give them even more medical attention because that's where most of the better hospitals are at."

Garcon also went down to Haiti following a devastating earthquake in 2010 that left a death toll of more than 100,000. He said these natural disasters continue to set back Haiti, the world's first black republic, which declared its independence from France in 1804, but Garcon believes the people will bounce back with the same resiliency they've always displayed.

"We're from an area where you have to keep fighting to survive, keep fighting to live," Garcon said. "You have to keep working hard

regardless and at some point your break will come. But that's where we get our mentality, our toughness, our grind and our hustle. It's where we're from. I guess it's instilled in us when we're born or the culture that we grew up in. You have to keep fighting regardless of what life throws at you. You have to keep working hard and keep living."

Jean Francois, a Miami native, said it felt like a normal day in the capital, given how much of the destruction occurred in the southwestern peninsula.

"I'm used to seeing big, great hospitals like massive hospitals the size of a college campus," Jean Francois said. "You come in here and got 20-30 beds in a room that's not even that big that can't actually fit all those in the room. You're seeing nurses work with what they have. They don't have the equipment we have. They don't have some of the things we have. Just sitting down to talk to one of the head ladies in the building with me asking her about certain things going on and just hearing her answers back, it gave me the reality check."

The experience of aiding the nation in need left Garcon and Jean Francois both thankful and hoping others step up and do the same over the next few months by giving their money, resources and time.

"I understand it's easy to pick up the phone and put your debit card down or your credit card down and donate \$100 or \$200, but what's really real to us, our people of Haiti, is to see your face here and seeing you put the time in, put the work in, put the sweat in to rebuild our country," Jean Francois said. "And it's a beautiful country. I understand in the media's eyes, they're going to show the disaster and all. Before the disaster struck, you've seen happy people. You've seen people with pride. You've seen people that had so much going for themselves, and they still have that right now. The money and stuff, that's okay. But you coming here, you giving supplies and bringing it here yourself, showing your face and knowing that you want to be a part of this to help other human beings — because if you was in the same position, you would like the same too — it's a blessing. The last 24 hours has been a blessing."

NT KEDRIC GOLSTON

Survive and advance: Kedric Golston Appreciation Tour continues with Redskins

By John Keim, ESPN.com August 3, 2016

RICHMOND, Va. -- Washington Redskins defensive lineman Kedric Golston has spent the last 11 years feeling uncomfortable. The last thing he wanted to assume -- as a 2006 sixth-round pick who has rarely been a full-time starter -- was that he had a roster spot.

He watched three head coaches come and go. He watched his entire draft class from 2006 start and end their careers. He watched regime change in the front office. And, yet, here sits Golston: Entering his 11th season with the same team that drafted him.

During that time, he has started 51 games -- only eight since 2010 and none the past two years. Yet he's become an invaluable member of the franchise. It's not that they can't get rid of him; it's that they don't want to. So a fourth head coach now wants him to start at nose tackle. And the Golston Appreciation Tour continues.

"I think the best way to sum him up is he does whatever is asked of him and he does his job," Redskins coach Jay Gruden said. "We don't ask him to do a whole lot, but what we do ask of him, he's going to give it his best every snap, no matter what. That's Kedric's style. It's hard to separate yourself from a guy like that because he's such a great team player, he's a great leader, works extremely hard and does exactly what's asked of him."

That's one of the secrets to lasting this long with one team, something Golston understands. He's always in shape and professional. Even when he's not starting, he's a voice of reason in the Redskins' locker room, sought out by media and teammates. His nickname: Uncle Ked. That speaks to his experience -- Golston is 33 years old, close to a senior citizen in NFL years.

"He's a grinder, he's gritty," Redskins linebacker Will Compton said. "He's never been the big-name quy. There's a lot you can take

from him. He's very big in his faith, a very disciplined individual. He has a lot of knowledge and wisdom and takes tremendous care of his body. The big thing with him is he's the same guy on and off the field. He's as much into his family as he is with football."

When Golston discusses his wife's growing real estate business -- she now has three offices -- his smile is wide, much bigger than it is when talking about his own career.

Still, it's not easy to last this long with one team. Joe Gibbs drafted him only to retire a second time and then came Jim Zorn for two years and Mike Shanahan for four. Vinny Cerrato was in the front office when the Redskins drafted Golston; Cerrato was fired during the 2009 season. Golston continues on despite now playing for his fourth defensive coordinator -- and a switch from a 4-3 to a 3-4 front.

Losing always brings about change and the Redskins have posted losing records in six of his 10 seasons, with three trips to the playoffs. Cleaning house, though, never included getting rid of Golston. He not only could serve a role along the line, but he also was excellent on special teams. In many ways, he's easy to keep around because of that and his approach. But Golston admitted he's never felt secure in his standing. Early in his career, he recalled former Redskins linebacker Marcus Washington reminding him of other players who had been cut.

"Whether you're comfortable or not in this business, you should never be comfortable," Golston said. "Jerry Rice got cut. Peyton Manning got cut. If they cut those guys they'll cut anybody."

Golston said he doesn't get caught up in what's being said about him. He just pushes forward.

"I knew I had an opportunity and it was up to me to make the most of it, no matter what role was asked of me," he said. "I tried to do my best, be a good teammate, always come out here and be professional. ... I was always confident in my ability, but a lot of things have to happen for a guy no matter where they started to be in the same place for 11 years."

Yes, it does. But it starts with his mentality.

"When you understand your coach is your boss and you do what you're asked, it makes life a whole lot more simple," Golston said. "It doesn't matter what the last coach or the last coordinator did, it's a new coach so you try to do what they ask and do it at a high level and let the rest take care of itself."

Gruden said Golston rarely makes mental mistakes and always knows the system "inside and out." That, too, is important. His wisdom can then be dispersed like he's the wise, old uncle. Hence, the nickname. Rather than shun it, perhaps as a reminder of his age, Golston welcomes the nickname. He hopes to keep it for another few seasons as his playing career continues -- not that he's thinking that far ahead.

"It's a sign of respect," he said. "These guys have been very good to me. I embrace it. Not many years ago I was calling Phillip Daniels 'Uncle Phil' and getting on his nerves. It's a good position to be in."

K DUSTIN HOPKINS

In 'machine' Dustin Hopkins, Redskins might finally put an end to kicker churn

By Dan Steinberg, The Washington Post October 20, 2016

Washington has its share of high-turnover jobs. GM of Metro. Wizards beat writer. Trump campaign manager.

But none of those can match the volatility of "Redskins place kicker." Over the last 22-plus seasons, the franchise has employed 21 kickers — an average of one every 17 games. No other NFL team has used more than 15.

That's not all. Every team but one in that span has found a kicker who could last at least 80 games — the equivalent of five full seasons. The 32nd team is the Redskins. More than two-thirds of NFL teams have asked a kicker to attempt at least 200 field goals since 1994. Shaun Suisham leads Washington with 101 tries.

This constant kicking churn isn't as important as Washington's revolving doors at quarterback or head coach. Still, it hints

at the years of instability and change in Ashburn. Which is why the emergence of Dustin Hopkins in this latest rebuild seems like such a promising omen. For the first time in a generation, the Redskins seem to have found their franchise kicker.

(I know, I know. The parade starts at the corner of Pennsylvania and Third. Bring your kicking tees.)

Sure, Hopkins has been here just 21 games. That's barely longer than Cary Blanchard or Billy Cundiff lasted, barely more games than

Ola Kimrin or Jose Cortez logged in Washington.

But look at the numbers. Since his arrival early last season, Hopkins has made 90.9 percent of his field goals. That's sixth in the NFL. He's knocked touchbacks on 77 percent of his kickoffs this season. (That's second in the NFL, although the new touchback rule has led some teams to change their strategy.) And he's supplanted predecessor Kai Forbath as the most accurate kicker in franchise history.

That's why GM Scot McCloughan has said — in all seriousness — that signing Hopkins was one of his best personnel moves in Washington. McCloughan's arrival was supposed to inaugurate a new era of personnel excellence. I don't think anyone imagined that would include discovering a kicker.

"Scot found him off the street," marveled safety Will Blackmon,

another one of McCloughan's guys. "We got a steal."

Hopkins already had a sparkling resume before he arrived in D.C. last September. He was a high school all-American, set NCAA records for scoring and field goals made at Florida State, and was a Bills sixth-round draft pick in 2013. But he missed his rookie season with a groin injury, and had to restart his career, training with soccer balls and deflated footballs during a lengthy rehab. He didn't get a job in 2014, and was cut by the Saints last preseason after losing a competition with the since-released Zach Hocker, a 2014 Redskins draft pick. Less than two weeks later, Hopkins and Caleb Sturgis came to Redskins Park for a tryout.

"It's funny; we weren't necessarily looking to make a change at the kicker spot," Gruden said this week. "[But] we saw this guy work out. We heard the explosion off his foot. ... So we decided to take a

chance."

Hopkins was supposed to fly home that same day; he had dinner plans with his wife and some friends. The Redskins instead told him to wait in Director of Pro Personnel Alex Santos's office. Hopkins sat there for hours, "twiddling my thumbs basically," while the team sorted out its plans. Before he heard anything from the front office, his wife read on social media that the Redskins were signing him. "Hey do we need to pack our bags?" she texted.

Gruden soon explained why the team was making the change. Forbath had once seemed like Washington's long-sought-after solution, making 87 percent of his field goals, many in clutch situations. But he had been erratic at kickoffs, with touchbacks on well below half of his attempts, a weakness that frustrated both fans

and the coaching staff.

"It would be nice to kick the ball off through the end zone at a consistent rate," Gruden said after making the change. "That's really the main reason."

That's paid off rather nicely. Hopkins has recorded touchbacks on 69 percent of his attempts with Washington, regularly sending footballs into the FedEx Field stands. And Gruden hasn't been the only one struck by the noise when Hopkins makes contact. Long snapper Nick Sundberg even laid on the ground next to the tee during practice, so he could stare at the ball when Hopkins strikes it.

"It's just different," Sundberg said. "It's such a violent movement. ... He just crushes the ball when he hits it. I don't know how else to put it. The ball molds around his foot so much. I think that's what Jay's talking about. When his foot makes contact, the whole ball folds around his foot before it takes off. It's crazy-looking."

That's why the team brought him here, although it turns out he's been just as good at making kicks. Hopkins has converted 20 of his past 21 field-goal attempts, with the one miss a 56-yarder in the wind at Baltimore that Gruden said he probably shouldn't have tried. From 50 yards or less, he's made an eye-popping 97.4 percent of his kicks. That's tops among active kickers, and the best mark in NFL history of anyone who's tried at least 10 field goals, according to Pro Football Reference.

"The guy's a machine," said center Spencer Long. "I even told

him that — 'You're a frickin' machine.' Just the same thing over and over: Boom, boom, boom."

Some of these things are likely taken for granted in other cities, where kickers can get comfortable and register to vote and maybe even buy a house. (Don't worry, Hopkins still rents.) Accuracy around the league is spiking, and you almost expect kickers to drill all their 50-yarders, like the one Hopkins made rather easily last week against the Eagles. (NFL kickers this season have made 53 percent of their attempts from 50 yards or longer.) We've thought before that the Redskins found their forever kicker: with Forbath, with Graham Gano, with Shaun Suisham.

So it's okay to be cautious. Just remember: over the past 12 months, there's been a new Metro GM, a new Wizards beat writer and more than one new Trump campaign manager. But there's only

been one Redskins kicker.

RB MATT JONES

NFL teams trying to reduce fumbles with beeping footballs

By Stephen Whyno, Associated Press June 25, 2016

ASHBURN, Va. (AP) -- Amid the hooting and hollering at Washington Redskins minicamp, there's a different sound in the air during running back drills.

Coaches whack at the football with Matt Jones carrying it, and it beeps. Then it beeps longer.

That's a good sign.

The Redskins are one of five NFL teams using so-called beeping or whistling footballs to emphasize ball security. When the ball is being held correctly with the fundamental five points of pressure, it emits an audible beeping sound at about 80 decibels to tell a player he's doing it right.

"If I had that ball in high school, I don't think I would've had a fumble," Jones said. "It's teaching me how to squeeze the ball at the point of contact. Everything has changed about me holding the

ball."

Cutting down on fumbles is the goal of the ball, developed by Division II Northwood University assistant coach Tom Creguer and used by the Redskins, Dallas Cowboys, Indianapolis Colts, Baltimore Ravens, Tampa Bay Buccaneers and several college teams, including Tennessee and Michigan State. The San Diego Chargers plan to start using them at training camp.

Creguer said practicing with "High and Tight" footballs, which cost about \$150 each, reduced Northwood's fumbles by 63 percent last season. Many NFL position coaches got the lowdown on them

at the scouting combine.

"It basically reinforces the proper hold by teaching the athlete to put their forearm to the panel, their panel to the chest and to compress the ball evenly with equal distribution of pressure, therefore creating basically a vice around the football, creating that muscle memory of what it feels like to have the ball secured to their body at all times," Creguer said in a phone interview.

Coaches have taught ball security for decades, but this technology adds another element. Creguer said Cowboys running backs coach Gary Brown texted him that he'll use the beeping footballs as

long as he's working.

That doesn't mean Cowboys players warmed up to them right away.

"They didn't like it at first," Brown said. "I think it was just the pressure you had to do it. They're not used to squeezing it that hard."

Players aren't the only ones adjusting to how to squeeze a football tight enough. During a presentation on ball security, Ravens running backs coach Thomas Hammock demonstrated and then tossed the ball to coach John Harbaugh, who couldn't get it to beep.

"I've been working out; I feel like I'm pretty strong right now," Harbaugh said with a laugh. "Found out later the battery was dead, for the record. I'm sticking to it, that's right."

On the field, though, it seems to be working. Brown said Cowboys running backs Ezekiel Elliott and Alfred Morris fumbled less

during organized team activates and minicamp after working with the beeping balls in drills.

Morris said he got a cramp in his forearm the first day but thinks it'll help in games when there are defenders bearing down on him and trying to strip the ball. With so much to think about, he wants holding the ball to be second nature.

"It's easy to just, like, 'I got to make this guy miss.' You don't think about, 'I need to keep the ball tight too,'" Morris said. "So doing something like that can kind of reiterate like, hey, keep the ball tight."

Colts running back Robert Turbin has only lost one fumble in 281 career carries but is open to new ideas about how to get better. He had never seen anything like the beeping footballs.

"All running backs fumble, but as they say, iron sharpens iron, so just because you're good at something doesn't mean you can't get better at it," Turbin said.

For Jones and the Redskins it's about fixing a known problem. Jones lost four fumbles as a rookie, and with Morris gone he must improve in that area as Washington's top back.

Running backs coach Randy Jordan, who played nine seasons for the Raiders and Jaguars, struggled to get the football to beep at first. After he and his players figured it out, Jordan has noticed a major improvement, especially from Jones.

"It's got to a point now when he goes through his drills, he's looking for that football," Jordan said last week. "I can say when we're going through the drill, 'When you get collision or you get ready for somebody to strip the ball, I want to hear the beep.' So you go from kind of casually holding it to like gripping it really tight."

Jones doesn't want to let go. He's planning to buy a ball to use over the summer break in Florida before training camp begins to keep up the practice.

Other running backs may soon follow suit.

"Ball security, that's the most important thing on the field," Morris said. "That's one thing you don't want to do is turn the ball over."

Redskins running back Matt Jones believes he's finally gained an edge

By Mike Jones, The Washington Post October 7, 2016

A vicious blow to the head lit the fire.

Redskins running back Matt Jones had taken a handoff late in the third quarter of Washington's game against the Giants on Sept. 25. He barreled through a hole on the right side of the line and picked up five yards before New York linebacker Devon Kennard got him by the leg and sent him stumbling to the turf. Then safety Nat Berhe flew in from the secondary and drilled Jones in the back of the head with his helmet.

Jones fumbled but, despite seeing stars, quickly recovered.

The hit — completely unnecessary in Jones's mind — didn't draw a penalty. But it did take some time for the running back to get up, and trainers tended to him before ushering him to the sideline against his will.

"I was so mad after that hit," Jones recalled. "It was — I kind of snapped. I was like, 'I've got kids, man! I love my little girls!"

"J-Reed was asking me, 'Bro, you good?'" Jones continued, referring to tight end Jordan Reed. "I was so locked in on my family and my girls, and from that point on, I was like, 'I'm playing football for those girls. That's what my motivation is. That's what I'm playing for.'"

Jones returned in the fourth quarter a different back. After gaining 19 yards on seven carries during the first three quarters of the game, Jones accumulated 46 yards on 10 carries and helped lead Washington's 29-27 comeback victory.

Against Cleveland last Sunday, Jones ran with the same fire, rushing for 117 yards and a touchdown on 22 carries. The second half saw him produce his best work: 79 yards and the touchdown on 11 carries as the Redskins came from behind to beat the Browns, 31-20.

Jones finally looked like the back General Manager Scot Mc-

Cloughan had touted so highly since drafting him in the third round out of Florida in 2015. It was the type of performance McCloughan and Coach Jay Gruden had hoped for when they let three-time 1,000-yard rusher Alfred Morris depart to the Dallas Cowboys via free agency last spring.

It was a welcome departure from the inconsistency Jones exhibited last season and the first 2% regular season games this sea-

son. "I didn't have that edge," Jones acknowledged.

Jones paused as he sat on a plush leather couch outside the locker room at Redskins Park. The player whose jersey is No. 31 looked down at the football in his hands. It was labeled, "31 2 yd TD run 10/2/16 4th Qtr vs Browns" and will soon be shipped to his mother in Florida, who last week attended her first pro football game at FedEx Field.

'Fighting my tail off'

"You talk about needing to dig deep and fight out what you're playing for, and for me, I had nothing," Jones, 23, said. "I don't want to say nothing, but I just was like, I'm playing football because. You know how they have the speakers that come in and talk about motivation, and they say, 'Find why you're playing this game.' I'm always sitting in the back, just like, 'I don't know. I'm just good at it.' Now it feels good knowing why I'm playing football."

Jones doesn't know why it took so long for things to click. Daughters Aniyah, 4, and Katlin, 2, were born while he attended the University of Florida. But the hit to his head two weeks ago sent his thoughts to them, his stepdaughter and his unborn son, who is due in the spring. Suddenly, Jones said, he realized the importance of

the opportunity at hand.

"I feel like I'm at the point of my life where I'm a starter right now, and I don't want to take it for granted because stuff can happen just like that," he said. "So, I'm fighting my tail off now to be great. Fighting my tail off for my girls and my family."

Jones is the youngest of three boys raised by their mother, Barbara Singleton, in Tampa. She got all three involved in youth football, and since Jones never knew his father, his brother Daryl Jones Jr., who is six years older, took him under his wing. (His oldest brother, Josh Jenrette, is nine years Jones's senior.)

Jones was 12 when his mother remarried, but those early years left a painful mark.

"Throughout my whole life, I watched my mama struggle. It took a toll on me," Jones said. "Sometimes I would just sit and cry to see my mama come home and working her tail off for me. Sometimes I couldn't get the shoes I wanted. I was still so spoiled to the point where I didn't understand, and I'd be like, 'Ma, why can't I get these shoes?' She'd tell me, 'I can't afford it right now.'"

He continued, "I didn't know my daddy. I look at my two little girls and I could never see myself walking away from them or saying, 'I don't have it right now.' So, it hurts me to my heart seeing what I had to go through for my mom, and it makes me a stronger dad today."

Jones's mother and brothers stressed to him that football could serve as his ticket to college, to the NFL and out of poverty. Daryl ran his little brother through training exercises and football drills that he himself had learned from high school practices.

"I challenged and pushed him because you could tell he had a chance to be something special," said Daryl, who played football for four years for the University of New Mexico and had a short stint with the Arena League's Tampa Bay Storm. "Every week, he'd go to my high school games on Friday nights, and Saturday mornings I'd get up and go to his games, and however many touchdowns I had scored the night before, Matt would try to double them. I might've score only one, but you could bet that he'd score three or five."

In addition to the training from his big brother, Jones had size on his side. Because he dwarfed his teammates and foes, his youth football coaches always had to provide officials a copy of Jones's birth certificate.

"I basically did whatever I wanted to do in Little League and high school," Jones recalled. "Run over kids, run around kids, had a bunch of crazy records."

A work in progress

Jones followed his brothers' footsteps and earned a college scholarship (Jenrette played football at Fordham). At Florida, he platooned at the running back position as a freshman and during an injury-shortened sophomore year and as a junior. His best season

came as a junior when he averaged 4.9 yards a carry and scored six rushing touchdowns and one receiving touchdown.

Jones knows he remains very much a work in progress. When McCloughan drafted him, he compared Jones to former Seattle Seahawks running back Marshawn Lynch. But the 6-foot-2, 232-pound Jones still is learning how to use his size and strength to his advantage. Accustomed to outrunning opponents, Jones has had to learn and study how to run with a more physical style that will better suit him in the NFL, where defenders are just as fast — and in many cases the same size or bigger.

Washington running backs coach Randy Jordan also continues to work with Jones on being more decisive as a runner. Many times, Jones has gotten stopped for minimal games because he'd stutter-

step instead of just running hard.

As Jordan has preached to Jones, second-guessing yourself proves costly in the NFL.

"Because he's still young, it's really important to remind him, 'Where's your eyes?'" the coach said. "But most importantly, whatever decision you make, put your foot in the ground, and you make it. We all succumb to once you make a decision, the decision is done,"

Jones admitted he still missed some opportunities against the Browns last weekend. He pointed to two carries in particular on which, after reviewing film of the game, he realized he could have turned decent runs into big gainers had he recognized openings more quickly.

Jones believes those kind of missed opportunities could soon

become a thing of the past.

"Running like that, finishing, having fun doing it, it's kind of scary what I could do, but in a great way," he said. "I think I feel better about myself now that I know why I'm doing this, and what I'm capable of doing. I'll be more capable of getting downfield. I'll be a tougher load and will be a better asset for this team."

G ARIE KOUANDJIO

Clutching his tiny American flag, Redskins lineman becomes a U.S. citizen

By Dan Steinberg, The Washington Post September 13, 2016

The latest story about an NFL player and a flag began Tuesday morning just after 11, in the great hall of the U.S. Department of Labor's Frances Perkins building. All 45 candidates for naturalization held miniature American flags as they sat in plastic chairs and listened to government officials deliver paeans to the power of immigration. Those included the first two candidates in the front row, perhaps the smallest and the biggest of the 45.

There was tiny Dahlia Lyons, a native of the Philippines and the only military spouse in the ceremony. And next to her was the 6-foot-5 and 325-pound Arie Kouandjio, a native of Cameroon and

a reserve guard for the Redskins.

Kouandjio caressed his little flag as Deputy Secretary of Homeland Security Alejandro Mayorkas described the United States as a country "like no other, a country that always has been and forever will be a nation of immigrants." He held it as U.S. Labor Secretary Thomas E. Perez praised the assembled teachers and custodians and engineers and housewives (and professional athletes) for "adding such tremendous value to our nation." He held it when the candidates were asked to stand by their country of origin, 38 in all. [Cameroon came after Cambodia and before Canada.] And when Perez read out some of the comments the candidates had written down, Kouandjio heard his own words quoted.

"I'm the one who said that I can finally call myself an American," he said after the ceremony.

The 24-year-old came to this country with his family at the age of 6 and has spent three-quarters of his life here, mostly in the Washington area. His brother Cyrus, who plays for the Buffalo Bills, also plans on becoming a citizen, and Kouandjio talked about the new rights he now enjoys: He can get a passport, he can vote, he can run for office.

"Before, all I could do is just watch CNN or just watch Fox or just

watch; I wasn't a participating member in all decisions," he said. "I [still] can't be the president, which is something that I've always wanted to do, but I can do other things, so it's awesome."

If you've ever seen clips of one of these ceremonies, you can probably guess what it was like: lots of hugs and happiness and family members snapping photos, lots of talk of melting pots and e pluribus unum, and if it didn't make you feel warm inside, you should probably fiddle with your thermostat. Do you still get those tingles if you've been to more than one of these events?

"Every single time," said Mayorkas, himself an immigrant. ["You've got to put me in; this is my only chance of getting in the

sports page!" he also told me. Yes, we take requests.)

But seeing Kouandjio standing for the national anthem, and reciting the Oath of Allegiance and Pledge of Allegiance, and clutching his little flag, it was also impossible not to think about what's been happening in the NFL this fall. The same flag has provided an opportunity for athletes to express sometimes controversial opinions, and to start sometimes uncomfortable conversations. Now Kouandjio was being mobbed for photographs, and speaking into cameras, and posing with a U.S. cabinet secretary after pledging allegiance to that same flag.

"I was thinking about that yesterday, when everything was going on," he said, referring to the pregame ceremony at FedEx Field, when virtually the entire Redskins roster helped hold a massive flag.

Despite his line about running for office, Kouandjio — who has a Master's degree in applied economics — mostly steers clear of politics. So he paused often and spoke carefully when asked to put this ceremony in the context of current league events. His parents, he said, came to this country to give their children a better education and a better life. He said it was "only right" for him to become a citizen, and he said there was "a little pep in my step this morning" because of the occasion. Protesting during the anthem, as some of his NFL colleagues have done, is "not the way I'd go about it," he said.

But he also has been studying to become an American citizen.

"Like many people have pointed out, people fought for their rights to do that," he said of the protesters. "They have the right to do what they're doing. I mean, they're using their platform in a different way, to get their values across. That's part of what America is."

This was an event, in any case, that seemed to offer good feelings without reservations. And while there was a large hall full of immigrant stories — "45 people, 45 journeys," as the labor secretary put it — only one of them was surrounded by officials after the event.

Perez, a Bills fan, showed pictures on his phone of Arie's brother taken Sunday afternoon in Baltimore, and chatted with Kouandjio about the White Oak neighborhood where they both have spent time. Labor Department employees who root for the Redskins streamed toward the stage, looking for photos. Deputy Labor Secretary Christopher Lu grabbed his Redskins hat from his office when he read the memo about the ceremony and presented it for an autograph.

"Look, even those of us here can be a little bit starstruck every now and then," he said.

Kouandjio had adjusted some of his work schedule for interviews and appointments as he prepared for this event. His teammates, he said, gave him "a lot of congratulations and attaboys." One even attempted to attend Tuesday's ceremony, although he was foiled either by impossible traffic or impossible parking. A television reporter asked Kouandjio to compare becoming a citizen with potentially winning a Super Bowl. "Gosh, we've got to say both of them are as American as you can get, right?" he replied.

"It feels great," Kouandjio said. "I've been waiting for this for a very long time, and I'm happy to finally be able to call myself an American."

T TY NSEKHE

Ty Nsekhe's road to Redskins starter wound through lower leagues and odd roles

By Mike Jones, The Washington Post November 9, 2016

Ty Nsekhe plopped down on the seat in front of his locker, his back turned to the rest of the room, and began peeling off his sweaty socks, completely unaware of the swarm of reporters that had just materialized.

At 6 feet 8 and 335 pounds, Nsekhe is impossible to miss. But any other day, the 31-year-old backup swing tackle, officially listed as a second-year pro, is an afterthought. However, with Pro Bowl left tackle Trent Williams suspended for the next four weeks for violating the league's substance-abuse policy, Nsekhe suddenly had entered the spotlight.

Feeling eyes on him, Nsekhe stole a glance over his shoulder and almost jumped upon seeing his new friends. One reporter had such limited familiarity with Nsekhe that he had to ask how to pronounce his last name. (It's en-SEK-he).

"Big Ty" swirled around on his stool and began answering questions with ease. After a trying road, Nsekhe sees himself as well prepared to handle whatever comes his way while stepping in for Williams.

"I always knew I was destined to be here," Nsekhe said. "I've had a lot of peaks and valleys. It took me five, six years to get where I am now. I kept my faith in God and kept grinding and just won't stop."

Until catching on with the Washington Redskins last season, Nsekhe spent five years bouncing around the NFL, the Canadian Football League and the Arena Football League.

Undrafted out of Texas State in 2009, Nsekhe got his first pro opportunity in the Arena Development League. There, players played for roughly \$100 per game and, if they won, would earn \$50 honuses.

"So after taxes it was \$100," Nsekhe laughed.

Nsekhe got a tryout with the Miami Dolphins in 2011, and the team planned to sign him, he said. But then came the NFL lockout, which killed those plans.

In 2012, after stops with the AFL's Dallas Vigilantes and Philadelphia Soul, Nsekhe started to wonder whether he should give up on football. He had started his own private-security business when the San Antonio Talons extended an offer, prompting him to give football one more shot.

Nsekhe played tackle for the Talons, but he went out for the occasional pass, recording three touchdown catches. He played well enough to catch the attention of the Indianapolis Colts. But he stuck around for only the offseason. Nsekhe appeared in two games for the St. Louis Rams in 2012 but got cut the following fall. The next offseason featured a stop with the New Orleans Saints, a brief stint with the Montreal Alouettes and then a return to the AFL with the Los Angeles Kiss. In 2015, Nsekhe got a tryout with the Redskins and wound up signing a two-year contract.

"It was some tough times that he went through," says Chris Poux, Nsekhe's best friend and Pop Warner, high school and college teammate. "But Ty never gave up. He's always been that way. You tell him he can't do something, and he'll try to prove you wrong."

In basketball, Nsekhe at times would neglect his position in the post to guard point guards, just to show his teammates he had the quickness to do so. He even tried to walk on to his college basketball team just to prove those coaches wrong.

Nsekhe's ambition did get him into trouble in one instance, which Poux enjoys bringing up.

"We were in fourth grade, and Ty was a defensive end then, and I was a safety," Poux recalled. "He always told me he was faster than me, if it was game speed. So I picked off a pass and was running it back. Ty is trying to race me to the end zone to prove he could run as fast as me at game speed. He wound up running into a guy and accidentally blocking him in the back. The touchdown got called back, and we lost by one point! I still have to remind him of that all the time."

Nsekhe laughed and rolled his eyes when asked about that game.

"Yeah, that was the championship. Lost it by one point because of me. Second place," he said.

The Redskins don't plan on using him as a pass catcher, like in the AFL, and he will leave races to the end zone to someone else. But Nsekhe sees the next four weeks as a prime opportunity to display his blocking potential and the fruits of his growth in the past year and a half.

Although slotted behind Williams and right tackle Morgan Moses, Nsekhe appeared in 13 games last season. He played primarily on special teams but made two starts at tackle. This season, he has been used as an extra blocker in Washington's "jumbo" packages, and three times he has finished out games for a hobbled starter [Moses twice, Williams once].

Nsekhe proved solid in that limited action, and now the Redskins turn to him for a role of great importance. General Manager Scot McCloughan has said he believes Nsekhe could start for half the teams in the NFL, and Coach Jay Gruden on Wednesday gushed over Nsekhe's improvement.

"He was very raw when we got him," Gruden said, "and [offensive line] coach Bill Callahan has done a great job with him. ... He's always working on his craft, whether it's scout team, in the games he's gotten opportunities. But he's a physical specimen, and he's always made up for his inefficiencies technique-wise with his size. But in the NFL, that's not always easy to do. But now he's got the technique. He's working on his technique, and he's very sound. Plus, he's a huge man and, I think, a great tackle."

Over the next four weeks, opponents figure to target Nsekhe, hoping his lack of experience will make him vulnerable. But the Redskins believe their big backup-turned-starter will play well.

"Ty's a great ballplayer, man," left guard Shawn Lauvao said. "I'm not worried at all. ... He's a tremendous player. I'm happy that we have him because that's a tremendous loss with Trent. But Ty can play some ball. I'm not going to cry, even though my heart still hurts."

CB JOSH NORMAN

Josh Norman is the 'Dark Knight' on the field, a son of rural South Carolina off it

By Master Tesfatsion, The Washington Post July 22, 2016

GREENWOOD, S.C. — The line was unorganized, and it was all Josh Norman's fault. He just can't say no to children, especially those from his home town. The Washington Redskins cornerback already had spent a considerable portion of his fourth "Fun Day in the Park" signing autographs and posing for pictures. Still, there were about 50 people in line.

Keshia Walker, executive director of Starz24, Norman's foundation that aims to support the community that raised him, attempted to establish two lines — one for autographs and one for photos. But the children kept swarming around Norman. And he kept signing.

"Josh, one per person, baby," Walker said as Norman signed the brim of a little boy's turquoise Kevin Durant snapback hat. "Everyone's getting photos and autographs. See, you the one causing the trouble!"

They smiled. Norman finally gave in to her rules, though he bent them for a few kids. He wanted to leave a positive experience for the 1,213 children running around Brewer Field on this humid June day because, less than a mile away, his childhood memories have been boarded up and abandoned for the past seven years.

Seaboard Recreation Center once served as a safe haven for Norman, his four brothers and generations of Greenwood natives. Now it's an asbestos-filled gym with an adjacent, uninhabited swimming pool. The only signs of life reside on the two outdoor courts, where locals play pickup basketball games with shards of glass scattered on the court, and in the pool, where weeds have bloomed through the cracks of the inert foundation.

This bulky red building and the caged-in swimming pool played a significant role, along with his supportive family, in shaping Norman into the 28-year-old man he is today. And he's yearning to create another Greenwood sanctuary for the next generation.

"I can't forget that," Norman said. "It was a part of me when I was young coming up, and it's stuck with me all the way up to now when I'm an adult. It's still with me today. If I didn't go to the rec center, I don't know where I'd probably be at this point in time. If there was no rec center, we wouldn't be here having this conversa-

tion "

Before he was the highest-paid cornerback in the NFL, signing a five-year deal worth \$75 million in April, before he was a first-team all-pro and before he was name-dropped by Jay Z on DJ Khaled's "I Got the Keys" track, Norman was just another scrawny Greenwood kid. The second youngest of five brothers, nicknamed "5 Strong," with two parents rooted in their Christian faith, Norman grew up 90 minutes west of Columbia in Greenwood, the town that now has a population of more than 23,000 people.

The family lived in a double-wide trailer on a few acres where Norman and his brothers shared a room sleeping on bunk twin beds. They had to twist around the antenna out back to get a signal strong enough to receive a few TV channels. Their first basketball hoop was a plyboard and a tire rim nailed to an oak tree. What the Normans lacked in material possessions, they made up in competitive spirit. It's the same one Norman displayed for four seasons with the Carolina Panthers.

Everything was a game with bragging rights on the line. He received tough love from his older brothers playing "throw-up-tackle" football, an aggressive game they all loved, in which Norman had to outrun his siblings from one end zone to the other to avoid what was likely a brutal takedown.

"That's why we call ourselves '5 Strong' because we grew up in that trailer, in that environment, where we was right there on top of each other," said Marrio Norman, the third-oldest brother. "Every man fend for themselves. That's what gave us that mentality."

The mind-set stems further than that, back to Norman's grandparents, who grew up in the segregated South. They stressed the significance of education to Norman's parents, Sandra and Roy, in a period when African Americans were typically limited to industrial or service jobs. Sandra felt a calling to become a nurse at 10 years old. Excelling at McCormick High School in the classroom while participating in track, she went to college and achieved her dream. Roy was one of two black students during desegregation to attend the all-white Northside Middle School in Greenwood. He was driven to prove himself while white students called him the N-word and threw biscuits at him. Roy felt a calling to get into ministry.

"Something happened to me at Northside Middle School that was sort of like a volcano that was building," Roy Norman said. "Something was happening down on the inside that would eventually explode, but I knew that the only way I could ascend to the top was through the educational system. So I had to play the game."

Sandra and Roy instilled that same spirit in their five sons, Renaldo, Orlando, Marrio, Josh and Phillip: Use the gifts God gave you. If you have faith, regardless of the circumstances, you will succeed.

From the ground up

Norman's parents separated when Josh was about 11 years old. Roy still played a significant role in his sons' lives, but they all lived with their mother in north Greenwood. She had to balance working long hours as a nurse while raising five boys, which became a financial burden.

"I can tell you about times when my mama was scrapping up pennies to put gas in a station wagon," said Orlando, the secondoldest brother who works in real estate. "I feel like if nobody can reach out and understand what I'm saying with that, then they can't understand nothing. It wasn't like we were born with silver spoons. We had to work from the ground up."

Instead of letting them wrestle with each other throughout the summer at the house, Sandra took the boys to Seaboard Recreation Center. Sometimes they would walk on their own. It was a staple in west Greenwood, a predominately African American area, where children swam and played basketball, football and baseball from dusk till dawn for free. While there is a YMCA in the town, many households can't afford a membership. The average household income in Greenwood is currently less than \$23,000.

"The rec center was the community that couldn't afford to go to the Y," said Renaldo Norman, the oldest brother who like his father is a minister. "So everybody got to go over there for free to the swimming pool, playing basketball. A lot of those hard-core basketball games, it's where we got a lot of our toughness from really being at the rec."

Trash talk was necessary, not optional, at Seaboard. People stepped on the court oozing confidence. At the time, Josh wasn't

the chatty individual he is on Sundays nowadays. His mother said he always loved attention in public, especially in the classroom, where he often distracted his classmates, but Norman was too busy as an 8-year-old fighting for a spot on the court. Norman had to play up to the level of those older than him who didn't trust him or didn't want to play with him. Every opportunity he received, Norman had to prove he belonged.

"It honed me to my skills and who I am today," Norman said. "It did because I was always hearing, 'No, no, no, no, no, no.' And once I got that one 'yes,' it was like I couldn't get off the court. Then I'd get a 'no,' then a 'no,' then a 'yes.' And it took off from there. So it was always going back and forth at first, and then finally I hit the court where they were like, 'Okay, he can play.'"

A winding route

There have been doubters throughout Norman's football career as well. Norman, a safety on the Greenwood High team, had aspirations of a state championship and visions of playing in the NFL. His junior season ended in disappointment in the playoffs. A year later, in 2006, he accomplished his first goal as the leader and best player on the school's state championship team.

But Norman was searching for a plan after graduation, and he didn't have any scholarship offers from Division I schools.

Georgia showed interest but moved on because of Norman's academic record. The only offer Norman received was from Mars Hill, a Division II school in North Carolina that his high school position coach, Tony Temple, helped secure. Norman wasn't interested. Instead, he followed his brother Marrio to Myrtle Beach, where he crashed on his couch with two other people living in the apartment. Norman worked on receiving a Spanish online credit to bridge his transition from high school to college and took a few college courses at Horry Georgetown Tech that year as well. From there, he planned to transfer to Coastal Carolina, where Marrio was a defensive back.

"I was worried because, as a coach, I witness so many kids leave high school, get out of playing and then they never get an education," Temple said. "They never get back in it. I said, 'Buddy, it's just so hard to do that.'"

Norman persevered, but he gets emotional reflecting on that year. He slept in his green Toyota Camry with no door handles one weekend because he forgot to grab the apartment key from Marrio before a Coastal Carolina road game. He often spent his weekdays working out, attending class and working 40 hours a week as a mental health technician at Lighthouse Care Center, an inpatient psychiatric hospital. If he wasn't scheduled to work on a weekday, Norman watched Marrio's practices.

"He would stand like we're standing right here and just watch," Marrio said. "Just watch, waiting for his moment. I remember it like it was yesterday. That continued to keep that fire going in him, ignite that fire and kept it going. He just kept feeding it."

Norman walked on the Coastal Carolina team and earned a scholarship before his sophomore year. Marrio's collegiate career came to end just as his younger brother was getting started when Marrio hurt his ankle during Coastal Carolina's 2008 season opener at Penn State. His brother's injury opened an opportunity for Norman. He started seven games that season, recording two interceptions. Norman ended his career with 13 interceptions, the second most in school history. He passed Marrio, who had 11.

"It was tough because that was my senior year, but it was bittersweet," said Marrio, a freight broker who still hopes to catch on with an NFL team. "If I want anybody to do it, it'd be my brother. I always say that. One of those things where you can't be salty, especially if it's a family member doing everything you wanted to do. It's love at the end of the day, man."

Norman graduated from Coastal Carolina with a degree in communication in 2012, the same year the Carolina Panthers selected him in the fifth round of the NFL draft.

His journey to the NFL is why Norman scoffs at skeptics. He has heard about how he wasn't worth the money. He has heard about how he will fall off now that he's the NFL's highest-paid cornerback. He has heard about how he won't succeed with a new team and defensive scheme in Washington.

Norman tilts his head sideways, releasing a devious grin in the empty Mt. Zion African Methodist Episcopal Church, where Renaldo

preached an hour ago.

"Is that even a question to ask? Do you think I still got it?" Norman said. "I don't even feel like I've got 75 [million].

"I don't even feel like I've made it yet. If somebody don't feel like they've made it, you might want to watch out because they'll do everything they can in their power to — regardless of what it is."

The city stays with him

Norman's older brothers always set the bar for him. They showed him how to be ruthless in competition but respectful after the game, whether it involved family or other people at Seaboard.

The unwritten rules were simple — between the lines, anything goes. Phillip, who plans to live with Josh in Ashburn this season, said that included pushing, shoving, throwing an elbow or even a punch. If the physical altercation escalated into a fight, the initiator would usually apologize as a sign of respect. Grudges weren't held once everyone stepped outside the lines, and they would play again the next day like nothing happened.

"Every time I step on the field, that's what I bring — I bring Greenwood with me," Norman said on stage to 1,800 people at his "Fun Day in the Park" event in Greenwood in June at which he received a key to the city. On display was Norman's American Saddlebred horse Delta, which he bought shortly after he was drafted — a nod to his father, Roy, who says his family owns 11 horses on three

farms, one in Greenwood and two in Georgia.

"The thing is, I come from somewhere where hard work is all we know. It's all we ever know," Norman said. "If you sit up there and look at the people you go against — Julio Jones, [Odell Beckham] and people like that. You sit in front of them, [Dez Bryant] and all those guys on the Cowboys.... We sit in front of them, and we check them every time. Every time we look in their face, we like to see their heart. We really do because that's where we come from. Gritty, nose-grinding people."

Seven months after a heated matchup between Norman and Beckham, the New York Giants' star wide receiver, last season, it's still a sensitive subject for Norman and his family. Norman threw Beckham to the turf after a play on the Giants' second drive, and Beckham attempted to retaliate throughout the rest of the game,

earning a one-game suspension.

Norman's brother Phillip took issue with Beckham's actions and how he has responded since. "We weren't raised to respect that,"

Phillip said. "Especially since he gave them no apology."

Phillip continued: "Í just see the things [Beckham is] doing — the dancing and the Michael Jackson stuff — and none of that is Greenwood. You can't do all that and then try to be this whole 'nother, different guy on the field. That's the different thing about my brother. He's always been a trash talker, so he's always been that guy. For him to take it to the field, it's okay. He can play through it. You see somebody that carry themselves and be somebody they not, they can't play through it. And you seen that in [Beckham's] play. He's not that guy. Don't be that guy. He wants to be Joker. Is he really the Joker to the Batman? That's what he wants to be."

"Batman" refers to Norman's "Dark Knight" persona. It started in college and grew over time with his infatuation with the superhero and Christian Bale's performance in the movie of the same name. Norman becomes this alter ego when the lights turn on and the cameras watch his every move on the field, in the locker room and during an interview. A minor in dramatic arts, this is Norman's stage.

"The Dark Knight" also draws out his dark side on the field to break his opponent mentally between the lines.

"I see through people in a way that it's just the competitive side of me I guess that feeds off their bitter side," Norman said. "Sometimes I get blood drunk, when I get drunk into the game. It's like I'm on a bottle of straight Adderall aggression and fire. I'm out of it. I'm seeing red. I see it and look at it, and it's just like, 'Yeah, I know I got you today because of your armor or your flinch.'

"It's just like Mike Tyson said. When you look at someone, you look at them and look at them, then they look down. You know

you've got them."

The broadcasters during the Giants-Panthers game last season noted in the second half how Norman was winning "the mental game" with Beckham, but Norman later told Temple that his emotions got the best of him as well. Norman is still attempting to learn

how to turn off his alter ego, which has been more difficult than turning it on. He will have to be even more cautious now that he plays Beckham twice a season in the NFC East.

The rivalry shows every sign of continuing. Beckham told GQ magazine in its August issue that Norman's status in the NFL as

one of its highest-paid defenders "is because of me."

"I can go from having a conversation with you cool and quiet, but once you talk about something that hits a trigger, I go into a whole different phase and side of me," Norman said. "That's what I mean by inside the white lines and outside of it. That switch automatically comes on, and if someone rubs me the wrong way, it's on until I go to sleep at night. I'm trying, trying to work on killing it after the game, but it's so hard."

A fresh opportunity

You'll see "The Dark Knight" at FedEx Field, but you won't find him in Greenwood. The mask comes off when Norman is back home, and he's the caring person all the locals know him to be. Norman holds events like "Fun Day in the Park" to raise awareness and funds to build his own recreation center. There have been NFL players to come out of Greenwood — including defensive ends Gaines Adams and Sam Montgomery, wide receivers Robert Brooks and John Gilliam, tight end Ben Coates and current Arizona Cardinals safety D.J. Swearinger — but they haven't been as devoted to the community as Norman.

"It means so much not only just for the contributions that he's already made, but the spirit of the community," Greenwood Mayor Welborn Adams said. "For those kids to know that there's somebody willing to come and give up their time, you can't put a price on

that. It's so inspiring."

Seaboard Recreation Center was shut down by Greenwood County in 2009 as part of the cutbacks during the recession. The building and swimming pool were given to resident Darlene Saxon, who changed the name to Beyond The Walls Family Restoration Center but hasn't done anything with the property. The neighboring community has suffered without the center that was a mainstay for almost 60 years.

"Growing up with my friends and playing with my friends, a lot of them grew up in single-family homes," said Anthony Coates, a city native who now serves as the linebackers coach at Greenwood High. "They didn't see a lot of parent stuff going on. But growing up at the rec, you had the role models over there that would teach you the things that you couldn't get at home. That made me want to be a better person, want to be the better husband and father that I am today. I knew what it took to get from there to here.

"If you go to the rec now, you don't see anything. That's because they don't have anything to do. So now, what are they doing? They're finding other stuff to do, and most of the time, it's not the

right thing."

Residents believe violent and property crimes rose during the recession in Greenwood, and there are many in the community who believe the absence of the center has played a role. While another center, Brewer Recreation Center, exists, residents say kids aren't going to it because of inconsistent open-gym hours. Seaboard kept the outdoor court lights on until 11 p.m., and by the time everyone left, the teenagers were too tired to do anything else.

"They go home, take a bath, go to bed and do it all over again tomorrow," said George Brennon, who was a volunteer coach at the center. "Now, he done slept all day or sat around the house all day. When it gets dark, he got more energy than a lift. He's ready to run

the streets."

Norman has been trying to change the perception of Greenwood by starting Starz24 during his rookie season, and he believes a new complex will keep the kids occupied with an emphasis on athletics and academics.

Sign up

"We have an opportunity as a ministry to talk to them and tell them what you can do instead of what you can't do," said Norman's mother, Sandra, who recently retired as a nurse and devotes her time to her grandchildren and Norman's foundation. "Just because your uncle was this or your brother was that don't mean that you have to be that. You can be something different. You are different. You're an individual. God gave you something different, and you don't have to settle."

Sandra oversaw the "Fun Day in the Park" with Walker, Starz24's executive director, in what was considered a success. They were all amazed by the turnout, which exceeded Sandra's expectations by more than 900 kids. Norman was proud that it brought the community together regardless of race or class.

"It's a town that is divided in a way," Norman said. "You can bring a strong force to come back and sever that gap and bring everybody together on common ground. It wasn't just black people out there. It wasn't just white people out there. They was all together and having a good time. That's what I want Greenwood to have."

A new center would bring it all back for that scrawny kid from Greenwood in a way that no play on the field could duplicate — a lasting impact to the people he can't forget, who know better than anyone else that Norman can make the most unfathomable dreams a reality.

"It's going to be the jewel of this town," Norman said. "It really will be, a state of the art. That's what it'll be. Something that nice where everyone there in the community will have a hand on it to call and say, 'This is mine."

TE NILES PAUL

Niles Paul, and his viking-style beard, is back to claim his spot on the Redskins

By Dan Steinberg, The Washington Post August 1, 2016

RICHMOND — Here's how to find Niles Paul at Redskins training camp: Look for the cactus-sized beard surrounding the electric gold teeth. If the bearer of said teeth is throwing punches, you've probably found Paul.

"He's a grizzly man," starting tight end Jordan Reed said of his presumed backup. "That's the type of person he is. He's a hardcore dude."

"I think it's more like an Ice Age look," said linebacker Martrell Spaight, who attempted to punch that cactus and those teeth during this year's first training-camp skirmish. "He's got the caveman beard — but it just describes his personality."

"Like a barbarian, like a viking," Paul said. (That's a small-v viking, obviously.) "I mean, I'm an aggressive style of player," Paul added. "I think this look matches the way I play."

How Paul will play, though, isn't exactly clear. Last year at this time, Coach Jay Gruden surprised us all by announcing that Paul would be his starting tight end — ahead of Reed, perhaps Washington's most talented offensive player.

Since then? Reed had maybe the best season of any tight end in Redskins history, setting records with 87 catches and 952 yards. The team imported veteran Vernon Davis, who ranks in the top 10 in tight end receptions and yards over the past decade. And Paul missed the 2015 season with a broken and dislocated ankle. Instead of being asked about the starting job this week, Paul has been asked where he fits on this roster.

His response? Call it joy. Well, joy peppered with the occasional brawl

"I feel so blessed and grateful just to be out here running again and to be 100 percent," he said on Monday. "Every practice is a blessing to me. I think I took that for granted last year — the practices, training camp. I'd be like 'Oh, it's a hot day.' Now I'm just happy to be here."

(Same, obviously. As usual, I am filled with happiness.)

Paul seemed set for a breakout last season, even if his starting designation may have been ceremonial. He set career highs in everything in 2014, and was one of the stars of last summer's training camp, when Gruden slathered him with praise. Did he think last year would be special?

"I knew last year was going to be something special for me," Paul said. "I thought I had everything right there for me. And it was taken away."

Paul went down in the first preseason game. He tried to walk the injury off, but instead fell over. Then he started crying. He mostly avoided going to FedEx Field last season — "it was really hard for

me to go to games; it was painful," he said — and he felt both happy and empty during Washington's run to the playoffs.

"It was depressing, man," he said, a word Paul has used over and over in recent months. [Again, same!] "I was sad. I couldn't help that. You're talking to a guy who spent every year for the past 10-plus years playing football around this time of year, and to have that taken away from me like that, it hurt."

He wasn't the only one hurting. After the injury, tight ends coach Wes Phillips was so upset that he composed a handwritten note to Paul about his meaning to the team and how badly everyone felt, and then delivered it to Paul in his room.

"Better than me just trying to spit it out," Phillips explained on Monday. "I just wanted to kind of express how I felt about it in some way. ... Coaches love him. When you lose a guy like that, it's more than just what you lose on the field."

The note also assured Paul that he would be able to make it back onto the field in 2016. But in the meantime, the Redskins transformed into a team overflowing with pass-catching options. It isn't just Reed and Davis; there's slot receiver Jamison Crowder, and rookie wideout Josh Doctson, and fourth tight end Logan Paulsen.

Paul's counter is his versatility. He's starred on special teams. He might offer Washington's best combination of blocking and pass catching at the position. And he's also become the team's default fullback, after the offseason release of Darrel Young. You won't see Paul on many fantasy football draft lists, and the opportunity from a year ago might have drifted away, but a role remains.

"Niles is a football player," Phillips said, using GM Scot Mc-Cloughan's favorite term of endearment. "Any kind of guy like that, we're going to find ways to use him. He has played the [in-line] tight end, the [receiving] tight end, the fullback-type position. We can line him out wide, he can be in the core. We really feel like he can do just about anything."

He's also developed into something of a veteran leader on a roster that has churned for years. Paul is one of just eight Mike Shanahan draft picks who remain with the team. And he's one of just three Washington players to have earned reserved parking spots at Redskins Park two years in a row, based on their offseason work. (The others are Pierre Garcon and Ryan Kerrigan.) Paul visited the practice facility daily, Monday through Friday, throughout the spring. That's why his parking sign is the only one with an extra note, reading "Niles Paul is here everyday, please do not park in space."

Now, how much is all of this worth? After all, the team won a division title without Paul last year. Davis has far more accolades, and certainly attracts more attention. ("We weren't sure how Niles was going to come back from his injury, we had to protect ourselves, and Vernon was staring us right in our face," Gruden said.) The team's annual yearbook pictures five receivers over an "Aerial Assault" headline; Paul didn't make the cut. To teammates, though, Paul is anything but an afterthought.

"He's a different guy this year," running back Chris Thompson said. "He's relentless, man. I mean, he's out there to just knock heads off."

Which is sort of the impression you'd get from the beard and the teeth. In truth, the beard arrived because Paul was losing his hair on top, and the grill came because it felt more comfortable than a mouthquard. Just don't tell anyone that. The look kind of works.

"That's all what makes Niles Paul what he is," Thompson said. "He's got the whole Rambo thing going on right now. That's just who he is. He's that type of player."

TE JORDAN REED

Jordan Reed's confidence increases, but steady work ethic key to his rise

By John Keim, ESPN.com July 26, 2016

ASHBURN, Va. -- He shared a simple desire for the upcoming season with one of his trainers: stay healthy. That's what Washington Redskins tight end Jordan Reed wanted in 2015. He wanted to prove he was durable. If he did that, he was sure he'd also prove his

worth.

Reed fell two games shy of his goal, but his season motivated him for this one. And he shared that motivation with one of the men who trained him, David Robinson.

"He's hungry. He really believes he has the chance to be the best tight end in the game," said Robinson, who trains players in Houston and has worked with Reed the past two offseasons. "Last year, he wasn't talking like that. This year he's saying, 'I want to make it to the Pro Bowl. I want to prove I'm the best tight end in the game.' You can tell the difference in his confidence."

Reed is coming off his best season, totaling 87 catches for 952 yards and 11 touchdowns in 2015. Quarterback Kirk Cousins owned a 130.1 passer rating when targeting Reed.

The Redskins rewarded Reed with a multiyear extension this off-

"I still want to be durable," Reed said. "I still haven't played 16 games. I want to be the best because last year I had a little taste of success and I feel I could keep improving. If I do that, then my name will be up there with some of the top guys."

To get there, Reed again worked out at various times in Houston with Robinson and in Miami with Pete Bommarito, before and after the Redskins' offseason work. Reed is a low-key player, so certain traits might get missed; his trainers witness his intensity and work ethic first-hand. It's why Bommarito recruited him to work out after Reed left the University of Florida. His first two seasons in Washington were a mix of production (95 combined catches) and injuries [12 missed games].

But Reed altered his workouts and his habits last offseason, changing his diet -- no bread, no fried foods -- and incorporated more stretching exercises. He said it helped him recover faster than in the nast

"Right now, we're finally realizing the true Jordan Reed," Bommarito said. "It's not like he wasn't good before, but here's a guy who hasn't yet reached his full growth potential. That's scary, with just how strong he is and how much muscle he can put on his frame and gain speed. You just don't see that type player built the way he's built who can move like he moves."

Robinson focused on creating more separation from defenders, something Reed already does well. Robinson would line up cones in tight spaces and have Reed focus on footwork and being under control going around the cone -- and as he comes out of the cone, as if breaking, he'd have him push forward. This was designed to help against players aligned several yards off him.

"He has to make the move on the run rather than at a standstill position," Robinson said. "We worked on not being lackadaisical and still run full speed out of cuts and create more separation.

"[Before] he was doing things off natural, raw talent. The things we've worked on are his IQ at the receiver position and teaching him different release techniques and different moves at the top of his routes."

Bommarito said earlier in Reed's career they did not want to overstress his joints after seasons in which he dealt with numerous injuries. But, in the past two offseasons, they've worked more on building strength. Also, Bommarito said Reed has listened to his suggestions for acupuncture, nutrition and supplements.

"He does every single thing we ask him to do," Bommarito said. "Usually it takes a few years and then players get their act together. With Jordan, he learned at a young age and implemented it into his lifestyle. Now we can train him the way we really want to. And he's just so genetically gifted."

During drills, Reed impressed his trainers with his ability to cut.

"We're watching him make these sharp cuts off the outside edge at tremendous speed and he gains speed out of his cuts," Bommarito said. "We're looking at each other shaking our heads like, 'How did he do that?'"

Bommarito said Reed moves more like a running back than a tight end.

"It's hard to find a guy that tall who gets that low," Bommarito said. "It's not like he's super fast. He's just fast when he cuts because he's so strong in and out of breaks and gets so low."

That's what the coaches see on the field, too. That's why they're excited about what Reed can continue to do, and the matchup problem he'll remain for defenses. He worked on making his cuts strong

regardless of the direction.

"I noticed in practice where one side wasn't as strong as the other on certain cuts," Reed said. "That's when I knew I could improve, to make sure both sides are as strong and explosive. I was able to do some routes that I had stopped doing because of knee injuries."

Which is why Bommarito has touted Reed to anyone calling for fantasy football advice. In the past, Bommarito has recommended other clients such as Le'Veon Bell, Antonio Brown and Lamar Miller.

"When people call [now], I always refer back to Jordan Reed," Bommarito said. "I know tight ends aren't fantasy football gods, but what I anticipate him doing based on his work ethic is tremendous."

Jordan Reed, driven by more than money, thinks he can top his breakout season

By Mike Jones, The Washington Post August 8, 2016

RICHMOND — As he watched Washington Redskins tight end Jordan Reed tear through secondaries en route to a career year last season, Trent Williams sensed that his friend had something special fueling him.

Reed, who had always flashed loads of potential during his first two seasons in the NFL, had financial incentive. He wanted to finally avoid serious injury and stay healthy long enough and play well enough in 2015 to earn a contract extension during the offseason.

But Williams had seen plenty of financially motivated guys before. This was something different.

"He was so intense, man, I never felt like it was about the money for him," Williams said. "I always felt like he wanted to leave his legacy on this game. I'm real close friends with him, so I see the fire in his eyes every day."

Reed impressed, recording 87 catches for 952 yards and 11 touchdowns. Last spring, he earned a five-year, \$46.75 million deal, which made him the third-highest-paid tight end in the league behind Seattle's Jimmy Graham and Kansas City's Travis Kelce.

Although the pay day proved gratifying, the tight end confirmed Williams's suspicions of a stronger driving force throughout his 2015 season. Actually, there are two, Reed said.

"One thing that I always think about is my last name on my back, representing my family," he said. "And, I'm a very competitive person. I always want to be the best at whatever I do. That's what drives me."

Because of those two factors, Reed hasn't felt a true sense of satisfaction while reflecting on last season nor his offseason pay day

He still wants to meet the expectations of his family members. He still feels the lingering presence of his grandfather and grandmother.

"It's just a love for my family and the pride that we all have," Reed explained. "My grandfather was a great man, my grandmother a great woman. I think about those people when I go out and play, and I carry them with me. I try to make them proud and make my family proud. It doesn't put pressure on me at all. They're gone. I ask for them to be with me, and when I do that, I feel more comfortable, like there are angels with me or something like that."

For some, just reaching the NFL would be rewarding enough. But the Reed family already has witnessed one of their sons make it. Reed's older brother, David, enjoyed a record-setting career as a wide receiver at Utah and then reached the NFL as a fifth-round pick by Baltimore in 2010. Primarily a special teams player, David Reed (three years older than Jordan) played three seasons for the Ravens and one for Indianapolis and was a member of Baltimore's Super Bowl-winning team in 2012.

"He always helps me out," Reed said. "He's my big brother so I look up to him in a lot of ways. We both know how hard it is to be successful in this league."

Avoiding complacency is one of the biggest keys to achieving success in the NFL. After a season like last, Reed feels like he has a target on his back. He expects more attention from defenses

than he already commanded. In an effort to continue growing, Reed keeps his sights on players such as Graham and New England's Rob Gronkowski and tries to implement their strengths into his game.

"Seeing guys like Gronkowski and the things he's been able to do makes me believe I can do those kinds of things, too," Reed said. "That's the mind-set that I take: 'If someone else can, why can't I, too?'"

Reed also spent the offseason working to become stronger and more explosive. He also continued to glean knowledge from position coach Wes Phillips and veteran teammates Vernon Davis, Logan Paulsen and Niles Paul in an attempt to improve his blocking techniques. Reed's teammates and coaches have already started to notice a difference.

"I think he's stronger. He was a puppy when he came in here physically; now he's filling out and he's a bigger guy," Coach Jay Gruden said. "He's playing with a ton of confidence. Now he's been in the same system with the same route tree. We can move him around and do a lot of different things with him. He's a smart player. He can see coverages, he can work off leverage of the defenders, he's got big strong hands and he's excellent after the catch. Really, the sky is the limit for Jordan."

Reed continues to strive for perfection, however, and says he can still improve every aspect of his game.

Thanks to that drive, teammates believe Reed can have a greater impact this year than he did last year.

"I can't wait to watch him play this year," inside linebacker Will Compton said. "Jordan is really one of the best receivers in the whole league, in my opinion. I mean, the dude, his routes, his stems and stunners, he's very polished when it comes to running routes, and he's really athletic. ... God willing, he stays healthy a full year, and he's really going to emerge as the best tight end in the NFL."

Jordan Reed could have been a statistic. Now, he's on the verge of being the NFL's best tight end.

By Thomas George, SB Nation August 31, 2016

Watch Jordan Reed practice and there is guts to his work that is absolute. Watch Jordan Reed play and there is an inferno that is furious. Look at his eyes when he speaks and there is natural power that oozes severity.

There is no clown in Jordan Reed.

His on switch is always on.

He is not a flippant talker. The Washington tight end sat near his home here last week and surprised himself with what he was willing to reveal from his past and where he was willing to navigate about his future. It was an atypical, in-the-moment acknowledgement for Reed where he affirmed that his NFL career and life justly have reached elusive stature.

As the 2016 NFL season approaches, Reed is a pinnacle player. He is a tight end with wide receiver-like skills, with a recent contract worth nearly \$50 million. He is the freshest face among the NFL's supreme. He could become an exciting architect of this entire season. He is a core in his team's bid to defend its NFC East crown. He will be a taxing matchup for defenses because of his athleticism, his growth and his will.

At age 26, with his 6'3, 240-pound edge, he is intent on proving that his team-best 87 receptions, 952 yards and 11 touchdowns last year in his third pro season were only a taste of what's next.

"I always shy away, stay to myself, keep my head down," Reed said. "I'm still playful. I have fun with my teammates. But even with them, I sort of keep to myself. When you are all out there in the open, more distractions, more negative things come. I don't want to really focus on me too much.

"I am humble, I'm not cocky, but I do feel like on the field, I'm going to win matchups. Make plays. Last year God blessed me with that kind of opportunity. I'm even more hungry, determined and focused. You still have to earn a contract. If you don't, you won't see your entire contract. You've got to keep performing. I see guys all around me who want to compete, want to be No. 1 and that is our mindset.

Whenever I do something, I work like a champion in it. I hope to really emerge as the best tight end in the league this year. That is definitely motivation. Play all 16 games. Bring the best. I learn to see what works and what doesn't. I'm not perfect. But I see."

Reed spent his earliest years in New Britain, Conn. His brother, David, who is three years older, was more like his father. David played wide receiver at Utah and was a member of the Baltimore Ravens' 2012 Super Bowl championship team. Jordan played at the University of Florida before being drafted by Washington in 2013.

Jordan Reed said New Britain was full of challenges, full of danger. He could have been a statistic, a victim of the prevalent gun violence. He escaped.

Not once, but twice.

"Once my brother made the NFL," said Reed, "I was 19, and he got me a gold chain with diamonds and a cross. I was home from Florida one weekend and me and my boys were walking up a street. A car swerved at us. A guy from inside says, `Yo!' I thought it was a friend. I looked closely. Not one of our friends. They asked, `Where's the weed at?' We said we don't know, we're just walking to the crib. The street light hit my chain. It was shining. He asked me if the chain was real. Then he said, `Give it to me!' I tucked it inside my shirt. Another guy in the car pulled a gun out. He was getting ready to cock it. We took off. We ran into an area where there were trees. We stayed there for about 15 minutes. We knew the area and they didn't. That helped save us."

And then at age 21 ...

"I was home from Florida again and went to a party. I could quickly see it was a trash party. I thought, let me get out of here. There were five guys at the door who weren't going to let me leave. I didn't back down. A guy pulled out a gun. It was only a few inches away from me. He talked a lot of junk. But I just walked away. And he let me."

Jordan Reed realizes it only takes an instant to change a life. For his lifetime, he has been watching, absorbing, seeing what works and what doesn't. He sees.

His mother, Karen, and his father, David Lott, are from Dubuque, Iowa. So were his grandparents, Robert and Emily Lott and Lyle and Dorothy Reed. He would often visit the farms there in Iowa up until age six. He even had his own tractor there, where he was allowed to climb it and play as if he were driving it. His grandparents called him "scud missile." Even then, Reed was assertive. His uncle Roscoe from Watts was a drug kingpin, Reed said. There were models, all types of models. There were men like Jack Cochran, his high school football coach, too.

"Coach Cochran started out in New Britain but then got a job in New London (Conn.), about 45 miles away," Reed said. "He asked my mother if we could move to New London, if he could continue to coach us. I was 14 when me and my brother moved there. My mother stayed back and was transitioning and we moved into a house in New London, me and my brother. This is how he became more like my dad, the man of the house, like a father to me."

Reed was a quarterback. He threw touchdown passes to David. In his best season Reed threw 38 touchdown passes and only two interceptions. David went off to college and Reed stayed behind in high school in the house. Alone.

"When David went to college, he had some trouble before that and some trouble after, and all the while I was learning from him and learning from his mistakes," Reed said. "Nobody was there to lead him. He had to learn from his own. When he left for college, I was there by myself. The electricity was off for a couple of weeks. One of my friends, Tyler, came by with his mom, Mrs. Major, to pick me up. She saw the electricity situation and said, `No, uh-uh, this won't do.' She insisted I come to live with them. I did. Her husband, Coach Major, was coach of the defense. I was a sophomore. They made a huge impact on me.

"Coach Major was a very serious person. He was not a clown. He was a man of service. He took care of his family. Those kinds of people have molded me. My brother helped mold me. My mother is a positive, caring person who is close by now. My father is in contact with me now and we are building our relationship. I have a friend here, Vinny Fur, a retired master chief of the Navy, who was a neighbor. He has taught me how to run the business of owning a home, how to be organized. I watched him. I admired him. He taught me

what works."

Sometimes the quietest people are the ones paying the most attention.

Sometimes quiet is the way to reach them, inspire them.

This is what Reed says about the coach who drafted him, Mike Shanahan, in the third round, pick No. 85 of the 2013 draft:

"Mike Shanahan helped me mature. One day after practice after a preseason game, I didn't know the plays. I had some mental errors. He walked off the field with me.

"He said, `Jordan, I know you can play, but we're not going to let you play if you don't know the plays. You just can't.' He was calm and stern. I looked at him. He really got to me.

"I said, `I promise you, I will learn the plays.' And he said, `Okay.' And he walked off. And I thought, man, I really have to learn these plays. This coach just took my word and trusted my word. It was the ultimate spirit of coaching. I will always have a place in my heart for him. That was a big step in me becoming a real pro."

At Florida, Reed was lost in the shuffle early, waffling back and forth from quarterback to tight end, but for his last two seasons there he insisted on playing tight end. And he did.

Think about the 84 players drafted before him -- including EJ Manuel and Geno Smith and Montee Ball and Damontre Moore --

and it is clear that Reed has already risen far above most of them.

Consider that he has only played tight end for two college and three pro seasons. That's five total seasons, barely a blip for learning the nuances of the position. But being a former quarterback, he says, is a benefit.

"I can feel what the defense is thinking," Reed said. "In zone coverages, I know where to flatten to the soft spot. Where to get open against the safety. Where to make it an easy throw for the quarterback. I know more about pre-snap reads than most tight ends. I know who's going to cover me and that helps me decide how to get leverage. Leverage is all about positioning. Both make the difference in winning matchups."

He enjoys the bond he is building with quarterback Kirk Cousins. It is still raw, he reminds all. They have played only one season together. But he envisions and hopes for a long union, the one like, he said, San Diego's Philip Rivers and Antonio Gates share.

He fought through injuries at his career start but is healthy now. He knows he can become a better blocking tight end. That has been a focus of his offseason work. But this team wants Jordan Reed to run free, to catch the ball short and catch it deep, to catch it in the end zone and become the dominant tight end in today's NFL game.

Jordan Reed's answer is no clowning -- he wants that, too.

"My daughter, Jada, is almost 2," Reed said. "I was married to her mother for a brief time. We separated. But we are back together now. I've got to be there for my daughter every day. I've got to get that right. And I am."

That's because, said Reed, he has learned to see what works and what doesn't.

He sees.

LB PRESTON SMITH

Preston Smith eager to assume Redskins' pass-rush burden after Junior Galette injury

By Master Tesfatsion, The Washington Post July 28, 2016

RICHMOND — In the midst of Washington Redskins Coach Jay Gruden's first training camp news conference Thursday, pass rusher Junior Galette fired off a tweet at 1:51 p.m. Galette tends to use social media as often as a Gen-Z high school student, but the tweet wasn't about him.

It was about the next man up, second-year outside linebacker Preston Smith.

"@PrestonSmith94 never seen a guy going into his 2nd year work so hard Superstar in the making bro the world is yours rumble young Prince," Galette wrote.

Galette is out for the season with a torn Achilles' tendon for the second straight year, and the Redskins are caught in the same situ-

ation they were in this time last year, losing a valuable pass rusher. They remain optimistic because their success at outside linebacker now hinges on Smith, who has made strides over the past year.

"He's bigger, he's stronger, and he's faster this year," Gruden said. "I think he's going to be a heck of a pass rusher for us here for a long time, but out here it's going to be real important for him to get even better."

The Mississippi State product led all NFL rookies in sacks last season, but five of his eight came during the final three weeks of the regular season. Everything started to click for Smith during December, when he sensed the need for consistency. He entered the league as a second-round pick in 2015 and placed an ample amount of pressure on himself to succeed immediately, although his work ethic from college didn't necessarily change.

"You kind of assume the success you had in college you can roll over in the NFL and have some similar type of success, but it's not that easy," Smith said. "You've got to realize that you've still got to work hard or work harder to take it to another level."

Smith's teammates and coaches wanted to get the most out of him, too. They spoke out privately and publicly about how Smith was lethargic at practice during the first half of the season. The Redskins saw his potential and, even though he was a rookie, believed he had more to give.

"We all knew the ability he had once he came in with his size and strength," defensive end Chris Baker said of Smith. "He just had to learn how to become a true professional, so we stayed on him all year to help him continue to get better and better. With the loss of Junior, he has to step up even more and be a vocal leader and a great player out there on the field."

Listed at 6 feet 5 and 268 pounds, Smith wasn't treating his gifted physique properly. He continued to rely on sweets for nourishment, and it produced sluggish performances during practice. Smith credited former Redskins defensive end Jason Hatcher for teaching him how to treat his body, and he cut out certain sugary treats, such as candy bars, that he has been consuming his entire life.

"It was kind of hard at times, but I'm just trying to stop and cut it down," Smith said. "I had to realize that this was my job, and I've got to be more disciplined so I can continue to do great things on the field."

The nutritional change, along with an improved work ethic, produced some much-needed results for a Redskins front seven that had an inconsistent pass rush. Smith recorded three sacks and a forced fumble in Week 16 against the Philadelphia Eagles to help Washington clinch the NFC East title. Smith also had the team's only sack — which resulted in a safety — during Washington's first-round playoff loss to the Green Bay Packers.

Smith continued to build his work ethic during the offseason, which featured multiple workouts with Galette. The two got together often and participated in on-field pass rushing drills if they were both in town. Smith learned some tips about the art of pass rushing from Galette, and he was disappointed to receive a text earlier this week from Galette about the season-ending injury.

But Smith knows Galette, like the rest of the organization, is in his corner as a full-time starter this year.

"That was a great shoutout from him," Smith said of Galette's tweet. "He saw how hard I worked, and we always talked about the things we want to do this season, how great the team was going to be having a great pass rush and a lot of weapons in the pass rush. The great things we was looking forward to this season and having high sack numbers as a group and just working hard together.

"Nothing is going to change [with Galette gone]. I'm just going to continue to work hard, work on our pass rush and continue to get pressure on the quarterback."

T TRENT WILLIAMS

Washington's Trent Williams hosts Hogs 2.0 workout in Houston

By Aaron Wilson, Houston Chronicle July 14, 2016

In the old tradition of the legendary Hogs, Pro Bowl offensive tackle Trent Williams organized a series of workouts and teambonding exercises in Houston.

Williams gathered the majority of the Washington offensive line - including Morgan Moses, Cody Booth, Spencer Long, Austin Reiter, Josh LeRibeus, Nila Kasitati, Al Bond, Takoby Cofield, Kevin Bowen, Arie Kouandjio, Shawn Lauvao, Ty Nsekhe - for a Hogs 2.0 workout.

The workouts were held at O Athletik, a new state-of-the-art, 35,000-square foot training facility in The Heights that includes a boxing gym, a sand pit, hot yoga, indoor artificial turf surface, a steep man-made running hill covered in artificial turf, organic juice bar and underwater treadmills. The gym is owned by Williams, Minnesota Vikings star running back Adrian Peterson and four partners

"Hogs 2.0 is an attitude we're trying to bring back," said Williams, a Longview native who played collegiately at Oklahoma. "We had one of the most legendary offensive lines in the Hogs. That's our tradition. We're trying to pay our respects to them. We can probably never live up to those standards, but we've got our goals set high and we try to live up to those standards. As long as we chase the stars, maybe we'll land on the moon."

Williams and the other linemen along with tight end Jordan Reed and linebacker Perry Riley worked out in Houston under the direction of trainer and O Athletik partner James Cooper for the past three days

"I think it's amazing that Trent thought to reinvent it, and a lot of it comes back to the mentality and the culture that has changed in Washington," said Vince Taylor, Williams' Dallas-based agent. "It's going to be an exciting season. Moving forward, they can leave their imprint on the game. It's a good thing."

"It was a lot of fun getting to do this," Moses said. "Just to be able to get some time together before training camp, this was outstanding."

That included hot yoga, conditioning drills, weightlifting, running up the hill, working in the sandpit and doing drills. The linemen also feasted on a big dinner at Steak 48.

"We got some pretty good work in," Williams said. "We got everybody brushed up and knocked the rust off. The biggest thing for me is as guys we can bond. It's been a great experience."

A former Alabama standout, Kouandjio enjoyed his time in Houston.

"Trent looked out for us, had all of us come out here," Kouandjio said. "Just to be around each other for a few days was awesome. The workouts were no joke. Hot yoga was pretty tough. We did some good drill work, a bunch of cardio, ran up the hill backwards. And we had an awesome steak dinner. It was a great time all-around."