



JACKSONVILLE JAGUARS

AT

DETROIT LIONS

2016 NFL WEEK 11 GAME RELEASE

SUNDAY, NOV. 20 | 1:00 P.M. EST | FORD FIELD




TABLE OF CONTENTS

- 2..... **Media Information**
- 3..... **Game Notes**
- 5..... **Team Comparison**
- 6..... **Series History**
- 7..... **Hometown Heroes**
- 8..... **Bradley Notes**
- 9..... **Coaching Notes**
- 10..... **Offensive Notes**
 - 10-11..... Blake Bortles
 - 11-12..... Allen Robinson
 - 12 Allen Hurns
 - 13 Julius Thomas
 - 13 Mercedes Lewis
 - 13 Arrelious Benn
- 14..... **Defensive Notes**
 - 14 Paul Posluszny
 - 14-15..... Telvin Smith
 - 15 Malik Jackson
 - 15 Tashaun Gipson
 - 15 Johnathan Cyprien
 - 16 Yannick Ngakoue
 - 16 Tyson Alualu
 - 16 Jarrod Wilson
- 17..... **Special Teams**
 - 17 Jason Myers
 - 17 Brad Nortman
 - 17 Rashad Greene Sr.
- 18..... **Last Time It Happened**
- 20..... **Jaguars 2016 Report**
- 22..... **Lions 2016 Report**

Back Portion of Release

- Roster Information
- 2016 Statistics
- Player Bios
- Game Summaries
- Year-by-Year Statistics
- Jaguars Record Book
- League Statistics



JACKSONVILLE JAGUARS

ONE EVERBANK FIELD DRIVE | JACKSONVILLE, FL | 32202



WEEKLY GAME RELEASE

WWW.JAGUARS.COM | (904) 633-6000 | @JAGUARS

FOR IMMEDIATE RELEASE

TUESDAY, NOV. 15, 2016



JACKSONVILLE JAGUARS (2-7) AT DETROIT LIONS (5-4)

SUNDAY, NOV. 20, 2016 • 1:00 P.M. EST • FORD FIELD (65,000)



Tad Dickman - Sr. Manager, Public Relations • Amanda Holt - Business Public Relations Strategy Manager • Alex Brooks - Public Relations Coordinator
Andy Esworthy - Public Relations Assistant • Gaby Moran - Public Relations Assistant • Dan Edwards - Senior Vice President, Communications

THE OVERVIEW

The Jacksonville Jaguars (2-7) travel to the Motor City to face the Detroit Lions (5-4) on Sunday, Nov. 20 at 1:00 p.m. EST at Ford Field. The Jaguars have faced the Lions five times in the regular season, with Jacksonville leading the series, 3-2. In their last meeting, the Lions defeated the Jaguars at EverBank Field, 31-14, in Week 9 of the 2012 regular season. The Jaguars have a 1-1 record when facing the Lions on the road and the last time the two teams squared off at Ford Field was when Jacksonville defeated Detroit, 38-14, on Nov. 9, 2008.

BORTLES THROWS FOR 265 AND TWO SCORES

In Week 10 against Houston, third-year QB **Blake Bortles** completed 32 of 49 passes (65.3 comp. pct.) for 265 yards, two TDs and one INT for an 84.1 passer rating. Bortles' 32 completions were tied for the second-most in his 39-game career, while his 65.3 comp. pct. was the eighth-highest of his career. Since 2015, Bortles has thrown for multiple TDs in 17 games, tied with Green Bay's **Aaron Rodgers** and New England's **Tom Brady** for the most such games in the NFL over that span.

Sunday's game vs. Houston marked Bortles' third consecutive game with 250-plus passing yards and multiple TD passes, which is tied for the longest streak in franchise history (previously done by Bortles from 11/29/15 - 12/13/15 and **David Garrard** from 10/31/10 - 11/21/10).

THOMAS TOUCHDOWN

Sixth-year TE **Julius Thomas** caught a five-yard TD pass from QB **Blake Bortles** in the first quarter against Houston, which marked Thomas' 33rd receiving TD since 2013. Thomas' 33 receiving TDs since 2013 are the most in the NFL over that span by a tight end and the fifth-most overall. Thomas, a two-time Pro Bowl selection in 2013 and 2014, ranks second on the team with four receiving TDs in 2016. Thomas joins S.D.'s **Antonio Gates** and TEN's **Delanie Walker** as the only tight ends to register four or more receiving TDs in four consecutive seasons (2013-16).

MYERS WITH THE MAKES

Second-year K **Jason Myers** converted a 54-yard FG in the second quarter and a 44-yard FG in the fourth quarter, finishing 2-of-2 on FGs and 1-of-1 on PATs against the Texans. Myers has now made 31 of his last 34 FG attempts (91.2 pct.) dating back to Week 5 of the 2015 season. Myers, who has appeared in 25 career games since signing with the team in 2015, has made 39 of 46 career FG attempts (84.8 pct.). Myers' 84.8 career FG pct. is the highest in franchise history among kickers with at least 25 career FG attempts. In 2016, Myers is 13 of 16 on FGs (81.3 pct.) and 17 of 17 on PATs.

TELVIN TAKEDOWNS

Third-year OLB **Telvin Smith** led the team with six tackles (four solo) against the Texans. It marked Smith's 29th consecutive game with five-plus tackles, the second-longest active streak in the NFL (CAR's **Luke Kuechly** has registered five-plus tackles in 48 consecutive games). MLB **Paul Posluszny** finished third on the team with five tackles (four solo), extending his streak of consecutive games with five-plus tackles to 24 games, the third-longest active streak in the NFL.

DIVISION STANDINGS

Team	W	L	T	PF	PA	Home	Road	Div	Conf	Streak
Texans	6	3	0	161	188	5-0	1-3	3-0	4-2	2W
Titans	5	5	0	264	251	3-3	2-2	1-2	3-4	1W
Colts	4	5	0	239	256	2-2	2-3	1-2	2-4	1W
Jaguars	2	7	0	174	239	1-4	1-3	1-2	1-6	4L

ON THE CALL

TV BROADCAST INFORMATION: This week's game will be broadcast regionally on CBS and locally on WJAX 47. **Andrew Catalon** will handle the play-by-play duties with **Steve Tasker** and **Steve Beuerlein** providing analysis.

LOCAL RADIO BROADCAST INFORMATION: WJXL 1010-AM/92.5-FM continues as the team's radio broadcast partner in 2016, along with simulcast partner WGNE 99.9-FM. Jaguars radio broadcasts feature play-by-play announcer **Frank Frangie** joining former Jaguars **Jeff Lageman** and **Tony Boselli** in the booth, with **Rick Ballou** reporting from the sidelines. Jaguars.com reporter **J.P. Shadrick** co-hosts game day studio coverage alongside **Mike Dempsey** for the Jaguars radio network. The Publix tailgate show starts the gameday broadcast three hours prior to kickoff.

MEDIA SCHEDULE

Wednesday, Nov. 16

11:55 a.m. QB **Blake Bortles** available in TV studio
 12:00-12:45 p.m. Locker room open for interviews
 12:45 p.m. DC **Todd Wash** available in TV studio
 1:15-1:40 p.m. Practice open to media
 3:20 p.m. Head Coach **Gus Bradley** available in TV studio

WEDNESDAY CONFERENCE CALLS

Lions: Player at 11:40 a.m., Coach **Jim Caldwell** at 12:00 p.m.
 Jaguars: **Gus Bradley** at 10:30 a.m., QB **Blake Bortles** at 3:20 p.m.

Thursday, Nov. 17

10:30 a.m. OC **Nathaniel Hackett** available in TV studio
 11:50-12:20 p.m. Practice open to media
 1:30 p.m. Head Coach **Gus Bradley** available in TV studio
 1:35-2:20 p.m. Locker room open for interviews

Friday, Nov. 18

10:00-10:20 a.m. Practice open to media
 11:05 a.m. Head Coach **Gus Bradley** available in TV studio
 11:10-12:00 p.m. Locker room open for interviews

Saturday, Nov. 19

(Travel day -- No media availability)

Sunday, Nov. 20

1:00 p.m. Kickoff vs. Detroit Lions

JAGUARS MEDIA

The Jaguars Public Relations department utilizes Jaguars.com/media to keep the media up-to-date with relevant materials. At this site, you will find press releases, weekly game releases, transcripts, updated player biographies, results, game books, as well as the 2016 Jaguars media guide. For a PDF version of the media guide, please visit: <http://prod.static.jaguars.clubs.nfl.com/assets/PDFs/MediaGuide/Jacksonville-Jaguars2016MediaGuide.pdf>

To be added to the Jaguars distribution list, please email **Gaby Moran** (morang@nfl.jaguars.com).

MEDIA INFORMATION

2016 SCHEDULE (2-7)

Date	Opponent	Time/Result
Sun. Sept. 11	GREEN BAY PACKERS	L, 27-23
Sun. Sept. 18	at San Diego Chargers	L, 38-14
Sun. Sept. 25	BALTIMORE RAVENS	L, 19-17
Sun. Oct. 2	INDIANAPOLIS COLTS	W, 30-27
Sun. Oct. 9	BYE WEEK	
Sun. Oct. 16	at Chicago Bears	W, 17-16
Sun. Oct. 23	OAKLAND RAIDERS	L, 33-16
Thur. Oct. 27	at Tennessee Titans	L, 36-22
Sun. Nov. 6	at Kansas City Chiefs	L, 19-14
Sun. Nov. 13	HOUSTON TEXANS	L, 21-24
Sun. Nov. 20	at Detroit Lions	1:00 p.m. (CBS)
Sun. Nov. 27	at Buffalo Bills	1:00 p.m. (CBS)
Sun. Dec. 4	DENVER BRONCOS	1:00 p.m. (CBS)
Sun. Dec. 11	MINNESOTA VIKINGS	1:00 p.m. (FOX)
Sun. Dec. 18	at Houston Texans	1:00 p.m. (CBS)
Sat. Dec. 24	TENNESSEE TITANS	1:00 p.m. (CBS)
Sun. Jan. 1	at Indianapolis Colts	1:00 p.m. (CBS)

All Game Times Eastern • Bold games: HOME

NFL SCHEDULE

Week 11 Thursday, November 17

New Orleans at Carolina 8:25 PM

Sunday, November 20

Buffalo at Cincinnati 1:00 PM
 Pittsburgh at Cleveland 1:00 PM
 Baltimore at Dallas 1:00 PM
Jacksonville at Detroit 1:00 PM
 Tennessee at Indianapolis 1:00 PM
 Tampa Bay at Kansas City 1:00 PM
 Arizona at Minnesota 1:00 PM
 Chicago at New York Giants 1:00 PM
 Miami at Los Angeles 4:05 PM
 New England at San Francisco 4:25 PM
 Philadelphia at Seattle 4:25 PM
 Green Bay at Washington 8:30 PM

Monday, November 21

Houston at Oakland 8:30 PM

All Game Times Eastern

Bye Week: Atlanta, Denver, New York Jets, San Diego

PRONUNCIATION GUIDE

Tyson Alualu	AH-loo AH-loo
Prince Amukamara	ah-MOO-kah-MAR-uh
A.J. Cann	CAN
Johnathan Cyprien	SIP-ree-en
Tashaun Gipson	tuh-SHAWN
Davon House	duh-VON
Abry Jones	A-bree
Yannick Ngakoue	yah-NEEK in-GAH-kway
Jared Odrick	ODD-rick
Patrick Omameh	oh-MAH-meh
Jermey Parnell	Jeremy
Paul Posluszny	puz-LUZ-nee
Hayes Pullard III	puh-LARD
Robert Saleh	SAHL-uh
Dan Skuta	SKOO-tuh
Jarrod Wilson	Jared

RADIO AFFILIATES (17)

WJXL 1010 AM/92.5 FM Jacksonville (flagship)

Station	City	AM/FM	Station	City	AM/FM
WGNE	Jacksonville	99.9 FM	WIXC	Melbourne	1060 AM
WFOY	St. Augustine	102.1 FM	WBAW	Savannah, GA	1400 AM
WRUF	Gainesville	850 AM	WHFX	Brunswick, GA	107.7 FM
WHOG	Daytona Beach	95.7 FM	WIFO	Jesup, GA	105.5 FM
WDBO	Orlando	96.5 FM	WJEM	Valdosta, GA	1150 AM
WJHC	Jasper	107.5 FM	WKBX	Kingsland, GA	106.3 FM
WGLF	Tallahassee	104 FM	WZBX	Statesboro, GA	106.5 FM
WNZF	Palm Coast	1550 AM	WAYX	Waycross, GA	96.3 FM

TV AFFILIATES (12)

WJXT4 Jacksonville (flagship)

Station	City	Station	City
WSAV	Savannah, GA	WTAT	Charleston, S.C.
WJTC	Mobile, AL	WTVM	Columbus, GA
WJHG	Panama City	WNBW	Gainesville
WTVY	Dothan, AL	WIYC	Montgomery, AL
WCTV	Tallahassee	WKMG	Orlando
WSWG	Albany, GA		

2016 WEEKLY BROADCAST LINEUP

DAY	SHOW NAME	SHOW HOSTS	TIME	STATION
Monday	Jaguars Monday presented by Kangaroo	J.P. Shadrick, Tony Boselli, Pete Prisco	6-8 p.m.	1010 XL, 92.5, 99.9
	Jaguars All Access	Sam Kouvaris, Jeff Lageman, Dan Skuta	7-7:30 p.m.	WJXT-TV
Wednesday	Jaguars Live		8-8:30 p.m.	WJXT-TV
Thursday	The Gus Bradley Show	Gus Bradley, Jeff Lageman	6-7 p.m.	1010 XL, 92.5, 99.9
	Jaguars Thursday presented by Kangaroo	J.P. Shadrick, Jeff Lageman, Tony Boselli	7-8 p.m.	1010 XL, 92.5, 99.9
Saturday Game day	Jaguars Weekend		10:30-11 p.m.	WJXT-TV
	Publix Tailgate Show	J.P. Shadrick, Mike Dempsey, others	3 hours before game	1010 XL, 92.5, 99.9
	Countdown to Kickoff	J.P. Shadrick, Mike Dempsey, others	1 hour before game	1010 XL, 92.5, 99.9
	Jaguars Game Day	Frank Frangie, Jeff Lageman, Tony Boselli, Rick Ballou		1010 XL, 92.5, 99.9
	Jaguars Postgame	J.P. Shadrick, Mike Dempsey, Jeff Lageman, Fred Taylor	Postgame	1010 XL, 92.5, 99.9
Scoreboard Show	J.P. Shadrick, Mike Dempsey	1 hour after game ends	1010 XL, 92.5, 99.9	

GAME NOTES

BY THE NUMBERS

203.7

After allowing only 92 passing yards against Houston, the Jaguars defense ranks fourth in the NFL in passing yards per game (203.7), trailing Denver, Arizona and Houston.

107

Third-year WR **Allen Robinson** caught nine passes for 107 yards (11.9 rec. avg.) and caught a 14-yard TD pass from QB **Blake Bortles** in the fourth quarter against Houston on Sunday. It marked Robinson's first 100-yard receiving game of the season and his fourth career game with 100-plus receiving yards and at least one TD reception.

97

LB **Paul Posluszny** has produced 97 games with seven-or-more tackles, the most such games in the NFL since 2007. IND's **D'Qwell Jackson** trails Posluszny with 96.

54

K **Jason Myers** converted a 54-yard FG in the second quarter against the Texans, marking his longest FG of the 2016 season and longest since Week 2 of 2015 when Myers converted a 58-yarder.

5.0

In Week 10, CB **Aaron Colvin** registered a seven-yard sack on Texans QB Brock Osweiler in the fourth quarter. It was Colvin's first sack of the season and fifth of his career. Since 2015, Colvin's 5.0 sacks are the most in the NFL by a cornerback and tied for the most by a defensive back (K.C.'s **Ron Parker** also has 5.0 sacks since 2015).

JAGUARS MILESTONES

S **Tashaun Gipson** needs one INT to register his fourth consecutive season with multiple INTs. Below is a look at other Jaguars milestones on the horizon:

- QB **Blake Bortles** needs 250-plus passing yards and two-plus passing TDs in Week 11 at Detroit to set the franchise record for the most consecutive games with 250-plus passing yards and multiple passing TDs.
- TE **Marcedes Lewis** (28 career receiving TDs) needs three receiving TDs to surpass **Keenan McCardell** (30) and move into second on the Jaguars' all-time receiving TDs list. WR **Jimmy Smith** holds the career franchise record with 67 receiving TDs.
- DT **Malik Jackson** needs 1.5 sacks to mark his fourth consecutive season with 3.0-plus sacks. Jackson set a career-high in 2013 when he registered 6.0 sacks.
- OLB **Telvin Smith** and MLB **Paul Posluszny** need at least five tackles each on Sunday against Detroit to extend their consecutive games with five-plus tackles to 30 games (Smith) and 25 games (Posluszny).
- WR **Allen Robinson** (2,497) needs four scrimmage yards to surpass **Kyle Brady** (2,500) to move to seventh place on Jaguars all-time list.

2016 NFL STANDINGS

AFC East

Team	W	L	T	PF	PA	Home	Road	Div	Conf	Streak
Patriots	7	2	0	241	163	3-2	4-0	2-1	6-1	1L
Dolphins	5	4	0	204	206	4-1	1-3	2-1	5-3	4W
Bills	4	5	0	237	203	2-2	2-3	1-3	1-4	3L
Jets	3	7	0	179	244	1-3	2-4	1-1	3-4	2L

AFC North

Team	W	L	T	PF	PA	Home	Road	Div	Conf	Streak
Ravens	5	4	0	182	160	3-2	2-2	3-0	5-2	2W
Steelers	4	5	0	214	206	3-2	1-3	1-1	3-3	4L
Bengals	3	5	1	187	210	2-1-1	1-4	1-1	3-3	1L
Browns	0	10	0	175	301	0-4	0-6	0-3	0-7	10L

AFC South

Team	W	L	T	PF	PA	Home	Road	Div	Conf	Streak
Texans	6	3	0	161	188	5-0	1-3	3-0	4-2	2W
Titans	5	5	0	264	251	3-3	2-2	1-2	3-4	1W
Colts	4	5	0	239	256	2-2	2-3	1-2	2-4	1W
Jaguars	2	7	0	174	239	1-4	1-3	1-2	1-6	4L

AFC West

Team	W	L	T	PF	PA	Home	Road	Div	Conf	Streak
Chiefs	7	2	0	205	168	4-0	3-2	2-0	5-2	5W
Raiders	7	2	0	245	223	2-2	5-0	2-1	5-1	3W
Broncos	7	3	0	239	189	4-1	3-2	1-2	4-2	1W
Chargers	4	6	0	292	278	3-2	1-4	1-3	3-5	1L

NFC East

Team	W	L	T	PF	PA	Home	Road	Div	Conf	Streak
Cowboys	8	1	0	258	170	3-1	5-0	2-1	5-1	8W
Giants	6	3	0	182	184	4-1	2-2	2-1	4-3	4W
Redskins	5	3	1	212	209	3-2	2-1-1	2-1	3-2	1W
Eagles	5	4	0	226	160	4-0	1-4	0-3	3-4	1W

NFC North

Team	W	L	T	PF	PA	Home	Road	Div	Conf	Streak
Lions	5	4	0	205	206	3-1	2-3	1-2	4-2	1W
Vikings	5	4	0	175	152	3-1	2-3	1-2	3-4	4L
Packers	4	5	0	223	234	3-2	1-3	2-1	3-3	3L
Bears	2	7	0	141	215	2-2	0-5	2-1	2-4	1L

NFC South

Team	W	L	T	PF	PA	Home	Road	Div	Conf	Streak
Falcons	6	4	0	320	283	2-2	4-2	3-1	4-3	1L
Buccaneers	4	5	0	216	242	1-4	3-1	2-1	4-3	1W
Saints	4	5	0	265	263	2-3	2-2	1-1	3-2	1L
Panthers	3	6	0	221	226	2-3	1-3	0-3	3-4	1L

NFC West

Team	W	L	T	PF	PA	Home	Road	Div	Conf	Streak
Seahawks	6	2	1	193	158	4-0	2-2-1	1-1-12-2-1		2W
Cardinals	4	4	1	202	160	3-2-1	1-2	2-1-13-2-1		1W
Rams	4	5	0	139	173	1-3	3-2	2-1	3-4	1W
49ers	1	8	0	187	283	1-4	0-4	1-3	1-7	8L

2016 TEAM CAPTAINS

Third-year QB **Blake Bortles**, who set multiple franchise records in 2015, will serve as the team's offensive captain for the second consecutive season. On defense, 10th-year LB **Paul Posluszny**, who has amassed 1,281 tackles in 122 games (all starts), serves as Jacksonville's defensive captain for the third consecutive season. For the special teams unit, LS **Carson Tinker** serves as the captain for the first time in his career. Tinker has played in all 58 games to begin his career.

GAME NOTES

2016 ROSTER FACTS

Oldest Jaguars Player: Mercedes Lewis, 32, 5/19/84

Youngest Jaguars Player: Myles Jack, 21, 9/3/95

Heaviest Jaguars Player: Jermeay Parnell, 323

Lightest Jaguars Player: Peyton Thompson, 189

Tallest Jaguars Player: Brandon Linder, Bryce Harris & Jermeay Parnell, 6-6

Shortest Jaguars Player: Jason Myers & Josh Johnson, 5-10

Coaches who played football professionally: Doug Marrone (assistant head coach-offense & offensive line coach), Ron Middleton (tight ends coach/ assistant special teams coach), Tom Myslinski (strength and conditioning coordinator), Cedric Scott (assistant strength and conditioning coach), DeWayne Walker (defensive backs coach)

Most seasons with the Jaguars: Mercedes Lewis, 11th season

Most NFL Seasons: Mercedes Lewis, 11th season

College with the most Jaguars: Michigan, 4 – QB Chad Henne, RB Denard Robinson, S Jarrod Wilson, OL Patrick Omameh; Florida State, 3 – CB Jalen Ramsey, LB Telvin Smith, WR Rashad Greene Sr.; Penn State, 3 – WR Allen Robinson, Paul Posluszny, DL Jared Odrick

Former 1st round picks: 7 – TE Mercedes Lewis (2006 – Jaguars), DE Tyson Alualu (2010 – Jaguars), DL Jared Odrick (2010 – Dolphins), CB Prince Amukamara (2011 – Giants), QB Blake Bortles (Jaguars - 2014), Dante Fowler Jr. (Jaguars - 2015), CB Jalen Ramsey (2016 – Jaguars)

Players with Super Bowl rings: 4 – CB Prince Amukamara, LB Arthur Brown, DL Malik Jackson, WR Bryan Walters

JAGUARS/LIONS REG. SEASON SERIES BREAKDOWN

Series Meetings:	5
Jaguars' Record:	3-2 (Home: 2-1/ Away 1-1)
First Game:	at JAX 37, DET 22 (12/06/98)
Last Game:	at JAX 14, DET 31 (11/04/12)
Current Streak:	1 Loss
Longest JAX Win Streak:	3 (12/06/98 – 11/09/08)
Longest DET Win Streak:	N/A
Last JAX Home Win:	(11/14/2004): at JAX 23, DET 17
Last JAX Home Loss:	(11/04/2012): DET 31, at JAX 14
Last JAX Road Win:	(11/09/08): at DET 14, JAX 38
Last JAX Road Loss:	(12/17/95) at DET 44, JAX 0
JAX Shutouts:	none
DET Shutouts:	1: (12/17/96): at DET 44, JAX 0
Most JAX points:	38, (11/09/08): at DET 14, JAX 38
Most DET points:	44, (12/17/95): at DET 44, JAX 0
Total JAX points:	112
Total DET points:	128
Average JAX points:	22.4
Average DET points:	25.6
Largest JAX Win:	24, (11/09/08): at DET 14, JAX 38
Largest DET Win:	44, (12/17/95): at DET 44, JAX 0
Most Pts., Both Teams:	59, (12/06/98): at JAX 37, DET 22
Fewest Pts., Both Teams:	40, (11/14/04): at JAX 23, DET 17

JAGUARS/LIONS 2016 TEAM COMPARISONS

*All based on NFL Rankings

	Jaguars	Lions
Record	2-7	5-4
Division Standing	4th (AFCN)	1st (NFCN)
Turnover Margin	-14 (32nd)	+1 (T13th)
Offense		
Yds Per Game	343.3 (19th)	337.8 (23rd)
Yds Per Play	5.25 (25th)	5.66 (13th)
Points Per Game	19.3 (27th)	22.8 (T17th)
Possession Average	27:53 (T27th)	29:30 (22nd)
Rushing Yds Per Game	88.1 (26th)	86.8 (27th)
Passing Yds Per Game	255.2 (13th)	251.0 (18th)
Had Intercepted	11	5
Sacks Allowed/Yards	21/124	20/114
Fumbles/Lost	13/8	2/1
Third Down Pct.	35.3% (27th)	43.8% (7th)
Red Zone TD Pct.	59.3% (15th)	64.0% (9th)
Give-Aways	19	6
Defense		
Yds Per Game	327.7(8th)	366.3 (23rd)
Yds Per Play	4.98 (5th)	5.92 (25th)
Points Per Game	26.6 (25th)	22.9 (T14th)
Rushing Yds Per Game	124.0 (29th)	107.0 (18th)
Passing Yds Per Game	203.7 (4th)	259.3 (18th)
Interceptions	3	4
Sacks/Yards	16/102	20/115
Opponents Fumbles/Lost	8/2	9/3
Third Down Pct.	42.6% (25th)	48.7% (31st)
Red Zone TD Pct.	51.5% (8th)	66.7% (30th)
Take-Aways	5	7
Special Teams		
Punt-Average Yds (Gross)	47.3	49.8
Punt-Average Yds (Net)	39.7	45.4
Punt Returns-Avg. Per	6.4	13.4
Punt Returns-Avg. Per Allowed	12.1	6.5
Kickoff Returns-Avg. Per	21.6	21.7
Kickoff Returns-Avg. Per Allowed	17.6	20.4
Field Goals Made/Attempts	13/16	16/19
Penalties		
Penalties Against/Yds	75/723	66/612
Opp. Penalties Against/Yd	63/605	69/524

JAGUARS-LIONS CONNECTIONS

Lions/ Jaguars Coaching Connections

Assistant head coach/offensive line **Ron Prince** worked as the assistant offensive line coach for the Jaguars in 2012... Director of football research **Randy Edsall** was the Jaguars defensive backs coach for four seasons (1994-1997)... Defensive backs/cornerbacks Coach **Tony Oden** was with the Jaguars for the 2012 season as the defensive backs coach ... Wide Receivers Coach **Robert Prince** spent two seasons (2007-2008) as the Jaguars assistant wide receivers coach.

Jaguars/ Lions Coaching Connections

Assistant defensive back coach **Daniel Bullocks** was a second round pick in the 2006 NFL Draft and played for four years with the Lions (2006-2010)... Wide receivers coach **Jerry Sullivan** served as the wide receivers coach for the Lions for four seasons (1997-2000).

Player Connections

Lions Safety **Don Carey** was claimed off waivers by the Jaguars on August 8, 2009 and later released on September 3, 2011 before being signed by the Lions.

2016 TEAM COMPARISON

JACKSONVILLE JAGUARS



STATISTIC	JAX	OPP
TOTAL FIRST DOWNS	191	178
Rushing	37	63
Passing	130	92
Penalty	24	23
3rd Down: Made/Att	42/119	58/136
3rd Down Pct.	35.3%	42.6%
4th Down: Made/Att	5/11	4/8
4th Down Pct.	45.5%	50.0%
POSSESSION AVG.	27:53	32:07
TOTAL NET YARDS	3,090	2,949
Avg. Per Game	343.3	327.7
Total Plays	589	592
Avg. Per Play	5.2	5.0
NET YARDS RUSHING	793	1,116
Avg. Per Game	88.1	124.0
Total Rushes	188	266
NET YARDS PASSING	2,297	1,833
Avg. Per Game	255.2	203.7
Sacked/Yards Lost	21/124	16/102
Gross Yards	2,421	1,935
Attempts/Completions	380/228	2310/199
Completion Pct.	60.0%	64.2%
Had Intercepted	11	3
PUNTS/AVERAGE	40/47.3	41/47.0
NET PUNTING AVG.	39.7	42.8
PENALTIES/YARDS	75/723	63/605
FUMBLES/BALL LOST	13/8	8/2
TOUCHDOWNS	19	24
Rushing	3	9
Passing	16	14
Returns	0	1

STATISTIC	DET	OPP
TOTAL FIRST DOWNS	185	196
Rushing	44	63
Passing	117	116
Penalty	24	17
3rd Down: Made/Att	46/105	56/115
3rd Down Pct.	43.8%	48.7%
4th Down: Made/Att	5/6	3/6
4th Down Pct.	83.3%	50.0%
POSSESSION AVG.	29:30	30:30
TOTAL NET YARDS	3,040	3,297
Avg. Per Game	337.8	366.3
Total Plays	537	557
Avg. Per Play	5.7	5.9
NET YARDS RUSHING	781	963
Avg. Per Game	86.8	107.0
Total Rushes	199	224
NET YARDS PASSING	2,259	2,334
Avg. Per Game	251.0	259.3
Sacked/Yards Lost	20/114	20/115
Gross Yards	2,373	2,449
Attempts/Completions	318/214	313/232
Completion Pct.	67.3%	74.1%
Had Intercepted	5	4
PUNTS/AVERAGE	34/49.8	27/45.2
NET PUNTING AVG.	45.4	36.8
PENALTIES/YARDS	66/612	69/524
FUMBLES/BALL LOST	2/1	9/3
TOUCHDOWNS	22	24
Rushing	3	4
Passing	18	20
Returns	1	0

2016 OFFENSIVE LEADERS		
Category	Player	Total
Scoring	Jason Myers	56
Pass Completions	Blake Bortles	228
Pass Attempts	Blake Bortles	380
Completion Pct.	Blake Bortles	60.0%
Passing Yards	Blake Bortles	2,421
Passing TDs	Blake Bortles	16
Passing INTs	Blake Bortles	11
Passer Rating	Blake Bortles	80.6
Yards Per Attempt	Blake Bortles	6.4
Rushes	T.J. Yeldon	79
Rushing Yards	T.J. Yeldon	285
Rushing Avg.	Chris Ivory	4.0
Rushing TDs	Three players	1
Receptions	Allen Robinson	48
Receiving Yards	Allen Robinson	549
Reception Avg.	Allen Hurns	13.8
Receiving TDs	Allen Robinson	5

2016 OFFENSIVE LEADERS		
Category	Player	Total
Scoring	Matt Prater	67
Pass Completions	Matthew Stafford	318
Pass Attempts	Matthew Stafford	214
Completion Pct.	Matthew Stafford	2,373
Passing Yards	Matthew Stafford	67.3%
Passing TDs	Matthew Stafford	18
Passing INTs	Matthew Stafford	5
Passer Rating	Matthew Stafford	101.6
Yards Per Attempt	Matthew Stafford	7.5
Rushes	Theo Riddick	75
Rushing Yards	Theo Riddick	297
Rushing Avg.	Theo Riddick	4.0
Rushing TDs	Three players	3
Receptions	Golden Tate	49
Receiving Yards	Marvin Jones Jr.	661
Reception Avg.	Marvin Jones Jr.	17.9
Receiving TDs	Anquan Boldin	5

SERIES HISTORY



DETROIT LIONS 31, JACKSONVILLE JAGUARS 14
Nov. 4, 2012 • EverBank Field • Jacksonville, FL



	1	2	3	4	OT	TOTAL	FG (MADE) & MISSED
JACKSONVILLE JAGUARS	0	0	0	14	-	14	---
DETROIT LIONS	0	21	0	10	-	31	Hanson (42)

Playing at home for the first time in four weeks, the Jaguars hoped to get their first home win in four tries but Detroit pounded out 434 total yards and four rushing touchdowns en route to a 31-14 win. The Jaguars were forced to punt on their first four possessions while Detroit turned in three touchdown drives in the second quarter for a 21-0 halftime lead. By halftime the Lions' domination included a 22:05 to 7:55 margin in the time of possession, as well as 18 first downs to three by Jacksonville, 285 total yards to 57, and 216 passing yards to 36. The Lions' Mikel Leshoure tallied the first three Detroit touchdowns on runs of seven, one and eight yards. In the second half the Jaguars had just four possessions, with both in the third quarter ending on Blaine Gabbert interceptions and both in the fourth quarter on Gabbert touchdown passes. A Jason Hanson 42-yard field goal early in the fourth quarter made it 24-0 before the Jaguars put together an 11-play, 80-yard drive which Gabbert capped with a five-yard touchdown pass to Michael Spurlock. He then threw to Rashad Jennings for the two-point conversion to make it 24-8. Detroit countered with an 80-yard drive of its own, with Joique Bell running in from 10 yards out for a 31-8 lead. On the Jaguars' final possession Gabbert completed nine of 12 passes including a six-yarder to Justin Blackmon in the back of the end zone for Blackmon's first NFL touchdown. Gabbert finished with a career-best 71.0 completion percentage, completing 27 of 38 passes. Mercedes Lewis caught four passes to eclipse Kyle Brady's franchise record for career receptions by a tight end, finishing with 243. The Jaguars fell to 1-7 at mid-season for just the second time in franchise history and the first time since 2003.

Team	Q	Time	Scoring Play	Drive
DET	2	12:16	M. Leshoure 7 yd. run (J. Hanson kick)	13-91, 5:50
DET	2	7:58	M. Leshoure 1 yd. run (J. Hanson kick)	7-53, 3:21
DET	2	0:29	M. Leshoure 8 yd. run (J. Hanson kick)	10-81, 4:11
DET	4	13:56	J. Hanson 42 yd. Field Goal	7-40, 3:01
JAX	4	8:36	Spurlock 5 yd. pass from Gabbert (Gabbert-Jennings pass)	11-80, 5:20
DET	4	2:42	J. Bell 10 yd. run (J. Hanson kick)	9-80, 5:54
JAX	4	0:50	J. Blackmon 6 yd. pass from B. Gabbert (pass failed)	12-72, 1:52

TEAM STATS

	JAX	DET
First Downs (Run-Pass-Pen)	19 (6-11-2)	26 (8-16-2)
Total Yards-Plays-Avg.	279-59-4.7	434-68-6.4
Rushing Yards-Attempts-Avg.	64-20-3.2	149-34-4.4
Net Yards Passing (Sacked-Yds)	215 (1-5)	285 (1-0)
Att-Comp-Int	38-27-2	33-22-0
Third Down Conversions (%)	6-11 (55%)	8-12 (67%)
Fourth Down Conversions (%)	1-1 (100%)	0-0 (0%)
Punts-Avg.	4-50.5	2-49.5
Fumbles-Lost	0-0	0-0
Penalties-Yards	3-40	5-42
Time of Possession	24:30	35:30

INDIVIDUAL STATS

JAGUARS						LIONS											
RUSHING	ATT	YDS	AVG	LG	TD	RUSHING	ATT	YDS	AVG	LG	TD						
R. Jennings	12	45	3.8	8	0	J. Bell	13	73	5.6	14	1						
J. Parmele	5	15	3.0	5	0	M. Leshoure	16	70	4.4	14	3						
B. Gabbert	3	4	1.3	2	0	K. Smith	3	8	2.7	5	0						
Total	20	64	3.2	8	0	M. Stafford	2	-2	-1.0	-1	0						
Total	34	149	4.4	14	4												
PASSING	ATT	CMP	YDS	SK/YD	TD	LG	IN	RT	PASSING	ATT	CMP	YDS	SK/YD	TD	LG	IN	RT
B. Gabbert	38	27	220	1/5	2	25	2	81.0	M. Stafford	33	22	285	1/0	0	38	0	93.6
Total	38	27	220	1/5	2	25	2	81.0	Total	33	22	285	1/0	0	38	0	93.6
RECEIVING	REC	YDS	AVG	LG	TD	RECEIVING	REC	YDS	AVG	LG	TD						
L. Robinson	6	41	6.8	10	0	C. Johnson	7	129	18.4	38	0						
M. Spurlock	5	35	7.0	13	1	R. Broyles	6	52	8.7	13	0						
J. Blackmon	5	32	6.4	12	1	J. Bell	3	36	12.0	14	0						
M. Lewis	4	41	10.3	20	0	T. Scheffler	2	28	14.0	28	0						
C. Shorts	3	56	18.7	25	0	T. Young	2	20	10.0	17	0						
R. Jennings	3	7	2.3	4	0	B. Pettigrew	1	11	11.0	11	0						
J. Parmele	1	8	8.0	8	0	K. Smith	1	9	9.0	9	0						
Total	27	220	8.1	25	2	Total	22	285	13.0	38	0						

INTERCEPTION: None

SACKS: 1.0 G. Selvie (0 yds)

TACKLES (TOP 3): P. Posluszny 8 (7 solo), A. Ross 7 (6 solo), R. Allen 6 (6 solo)

INTERCEPTION: 2 (J. Green, E. Coleman)

SACKS: 1.0 L. Jackson (-5 yds)

TACKLES (TOP 3): J. Durant 7 (7 solo), J. Green 5 (5 solo), S. Tulloch 5 (5 solo)

JAGUARS ALL-TIME 100+ RUSHING GAMES VS. DETROIT

The Jaguars have posted two 100-yard rushing games vs. the Lions in franchise history. The Jaguars have a 2-0 record in such games.

PLAYER	PERFORMANCE	DATE	RESULT
Fred Taylor	144 yards	Nov. 14, 2004, vs. Detroit	W 23-17 (OT)
Fred Taylor	183 yards	Dec. 6, 1998, vs. Detroit	W, 37-22

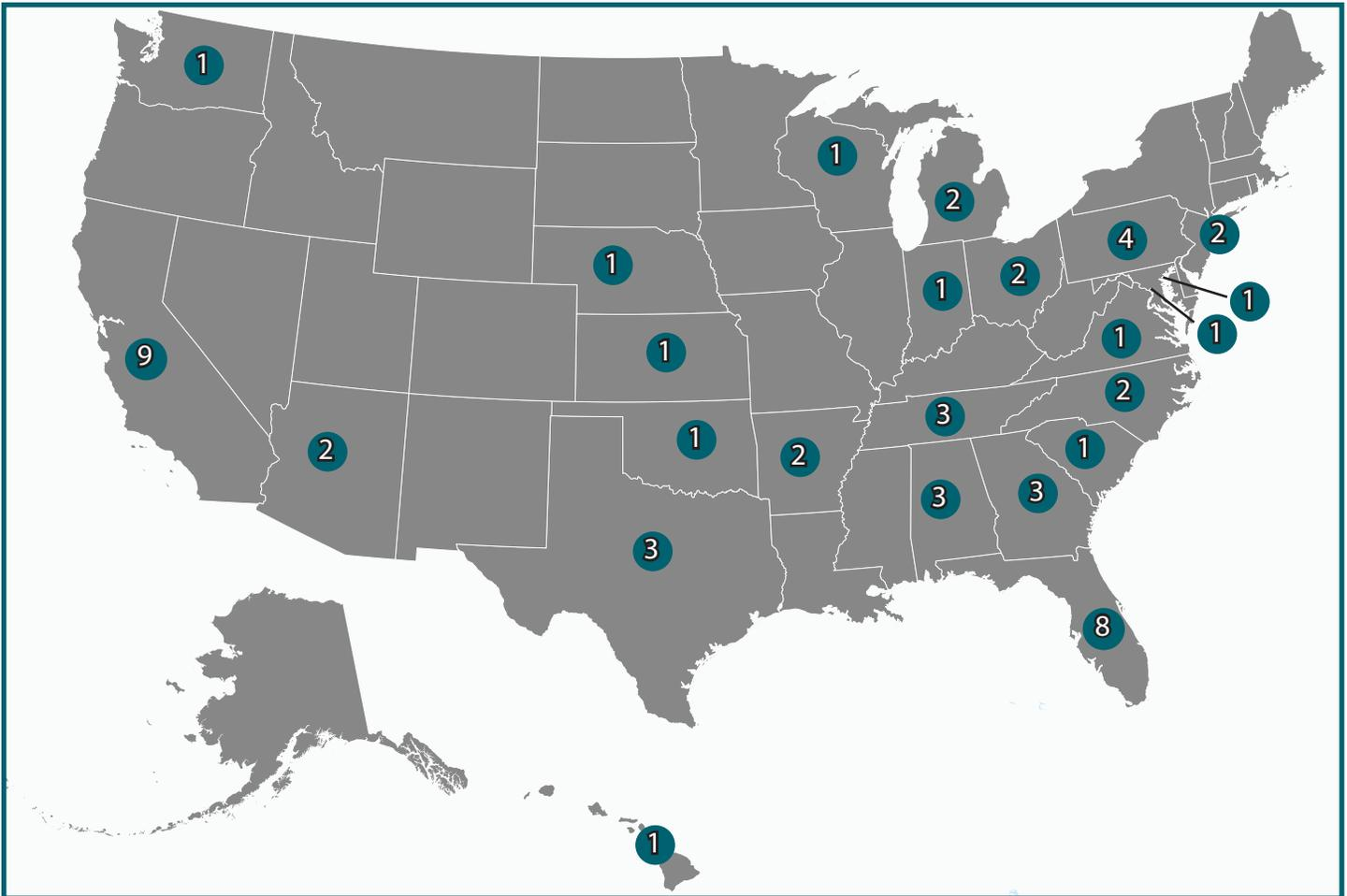
JAGUARS ALL-TIME 100+ RECEIVING GAMES VS. DETROIT

The Jaguars have posted two 100-yard receiving games vs. the Lions in franchise history. The Jaguars have a 2-0 record in such games.

PLAYER	PERFORMANCE	DATE	RESULT
Jimmy Smith	109 yards	Nov. 14, 2004, vs. Detroit	W, 23-17 (OT)
Jimmy Smith	112 yards	Dec. 6m 1998, vs. Detroit	W, 37-22

HOMETOWN HEROES

The Jaguars players represent 23 states. Below is a breakdown.



ALABAMA (3)

Corey Grant
Sen'Derrick Marks
T.J. Yeldon

ARKANSAS (2)

Brandon Allen
Jermei Parnell

ARIZONA (1)

Myles Jack

CALIFORNIA (9)

Marqise Lee
Peyton Thompson
Davon House
Hayes Pullard III
Julius Thomas
Mercedes Lewis
Malik Jackson
Jason Myers
Bryce Harris

FLORIDA (8)

Blake Bortles
Denard Robinson
Josh Johnson
Johnathan Cyprien
Dante Fowler Jr.
Brandon Linder
Allen Hurns
Richard Ash

GEORGIA (3)

Rashad Greene
Abry Jones
Telvin Smith

HAWAII (1)

Tyson Alualu

INDIANA (1)

Sheldon Day

KANSAS (1)

Arthur Brown

MARYLAND (1)

Yannick Ngakoue

MASSACHUSETTS (1)

Prince Amukamara

MICHIGAN (2)

Allen Robinson
Dan Skuta

NEBRASKA (1)

Chris Reed

NEW JERSEY (1)

Neal Sterling

NORTH CAROLINA (2)

Tyler Shatley
Chris Smith

OHIO (2)

Jarrod Wilson
Patrick O'mameh

OKLAHOMA (1)

Aaron Colvin

PENNSYLVANIA (4)

Chad Henne
Paul Posluszny
Jared Odrick
Ben Koyack

SOUTH CAROLINA (1)

A.J. Cann

TENNESSEE (2)

Jalen Ramsey
Carson Tinker

TEXAS (3)

Chris Ivory
Tashaun Gipson
Kelvin Beachum

WASHINGTON (1)

Bryan Walters

WASHINGTON D.C. (1)

Arrelious Benn

WISCONSIN (1)

Brad Nortman

BRADLEY NOTES

BRADLEY'S BIO



Gus Bradley was named the fifth head coach in Jacksonville Jaguars history on Jan. 17, 2013, and has led the Jaguars to a 14-43 (.246) record in his four seasons at the helm. Bradley improved the offense from 31st in the NFL in 2014 to 18th in 2015, when the team finished 5-11 (0.313). The 24-year coaching veteran (10th NFL season) oversaw the NFL's youngest roster in 2014, (Jacksonville rookies combined for an NFL-leading 82 starts) finishing third in the AFC South at 3-13 (.188).

In 2013, Bradley's debut as head coach, the Jaguars posted a 4-12 (.250) record, also finishing third in the division standings. That season, Jacksonville saw 31 newcomers and rookies combine to make 44 starts, with 20 rookies or first-year players listed on the final 53-man roster. Six of the Jaguars' first eight games were against 2013 playoff teams and the club played seven games overall against postseason contenders, including both Super Bowl XLVIII participants (Denver and Seattle).

BRADLEY'S SPLITS AS HEAD COACH (2013-16 seasons)

Career Record: 14-43 (.246)
at Home: 9-20 (.310)*
on Road: 5-23 (.179)
vs. AFC: 12-31 (.279)
vs. AFC South: 7-14 (.333)
vs. NFC: 2-12 (.143)

* Includes 2-2 at Wembley Stadium

SIGNATURE IMPACT

Following Head Coach **Gus Bradley's** "All About The Ball" philosophy, the Jaguars rank among the NFL's best in several defensive categories since the start of 2013.

JAGUARS TEAM DEFENSIVE RANKINGS (2013-16 seasons)

Category	Total	NFL Rank
Defensive Sack-Fumbles.....	30	1
Def. Fumble Rec. TDs	5	1t
Def. Fumble Recoveries	35	13t
Forced Fumbles	52	14
Opponent Rushing Avg.	4.03	15



JAX COACHING HISTORY

Name (Years)	W-L	W%
Gus Bradley (2013-16)	14-43246
Mike Mularkey (2012)	2-14125
Mel Tucker* (2011)	2-3400
Jack Del Rio (2003-11)	68-71489
Tom Coughlin (1995-2002)	68-60531

* Tucker was interim head coach for last five games in 2011

BRADLEY'S TIMELINE

Team	Position	Years
Jacksonville Jaguars	Head Coach	2013-16
Seattle Seahawks	Defensive Coordinator	2009-12
Tampa Bay Buccaneers	Linebackers Coach	2007-08
Tampa Bay Buccaneers	Defensive Quality Control	2006
North Dakota State	Asst. HC/Defensive Coordinator/LBs	2005
North Dakota State	Asst. Head Coach/Linebackers	2003-04
North Dakota State	Asst. HC/Defensive Coordinator/LBs	2000-02
North Dakota State	Defensive Coordinator/Linebackers	1997-99
North Dakota State	Linebackers Coach	1996
Fort Lewis College	Defensive Coordinator/Linebackers	1992-95
North Dakota State	Graduate Assistant	1990-91

NFL BACKGROUND

WITH THE SEAHAWKS (2009-12): Bradley spent four seasons (2009-12) with the Seattle Seahawks as defensive coordinator and played a vital role in the club advancing to the postseason twice. The Seahawks posted an 11-5 mark in 2012, the third-best in franchise history, and advanced to the divisional round of the playoffs.

- Bradley developed the Seattle defense into one of the NFL's top units during his tenure. The Seahawks ranked sixth in the NFL in total defense (319.2 yards per game) from 2011-12, third in points per game (17.5), fifth in takeaways (62), first in opponents passer rating (73.2) and fifth in interceptions (40).

- Under Bradley's direction in 2012, the Seahawks led the NFL by allowing a franchise-record low 15.3 points per game despite playing with the third-youngest (25 years, 195 days) defensive starting unit in the league. The Seahawks allowed a franchise-low 306.2 yards per game which ranked fourth in the NFL, finishing 10th against the run (103.1) and sixth against the pass (203.1).

- Also in 2012, Seattle ranked in the top 10 in multiple categories. They were second in fewest TDs allowed in the second half (11), third in second half points allowed (119), fourth in opponent yards per rush attempt (3.79), fifth in turnover differential (+8), fifth in most takeaways (31) and seventh in points allowed per game (19.7).

- Bradley's group sent three players to the 2012 Pro Bowl, with S **Earl Thomas** voted as a starter. He was joined in Hawaii by fellow secondary mates, S **Kam Chancellor** and CB **Brandon Browner**. In Bradley's first year as defensive coordinator, the Seahawks posted two shutouts at home, their first time doing so since 1986.

WITH THE BUCCANEERS (2006-08): Bradley spent three years (2006-08) with the Tampa Bay Buccaneers under Defensive Coordinator **Monte Kiffin**, serving the last two as linebackers coach after joining the Bucs in 2006 as their defensive quality control coach. LB **Derrick Brooks** earned Pro Bowl appearances in 2007 and 2008 under Bradley's guidance.

COACHING NOTES

JAGUARS COACHING STAFF

Position	Name	Yrs w/JAX	NFL Exp.	Previous Position (Team, Years)
Head Coach	Gus Bradley	4	10 years	Defensive Coordinator (Seahawks, 2009-12)
Assistant to Head Coach	Tyler Wolf	4	4 years	Special Teams Coordinator (Tenn. Tech, 2011-12)
OFFENSE:				
Offensive Coordinator	Nathaniel Hackett	2	8 years	Quarterbacks Coach (Jaguars, 2015-16)
Asst. Head Coach-Offense/Offensive Line Coach	Doug Marrone	2	11 years	Head Coach (Bills, 2013-14)
Wide Receivers Coach	Jerry Sullivan	5	23 years	Wide Receivers Coach (49ers, 2005-10)
Assistant Wide Receivers Coach	Tony Sorrentino	4	4 years	Offensive Quality Control (Jaguars, 213-15)
Running Backs Coach	Kelly Skipper	2	10 years	Running Backs Coach (Raiders, 2009-14)
Tight Ends/Assistant Special Teams Coach	Ron Middleton	4	7 years	Special Teams Coordinator (Duke, 2008-12)
Offensive Coaches Associate	Chris O'Hara	3	3 years	Defensive Assistant (Miami, 2011-13)
Assistant Offensive Line Coach	John Benton	1	13 years	Offensive Line Coach (Miami, 2014-15)
Offensive Quality Control Coach	John Donovan	1	1 year	Offensive Coordinator/TEs (Penn State, 2014-15)
DEFENSE:				
Defensive Coordinator	Todd Wash	4	10 years	Def. Line/Run Game Coordinator (Jaguars, 2013-15)
Linebackers Coach	Robert Saleh	3	12 years	Defensive Quality Control Coach (Seattle, 2011-13)
Defensive Backs Coach	DeWayne Walker	4	11 years	Head Coach (New Mexico St., 2009-12)
Assistant Linebackers Coach	Scottie Hazelton	3	3 years	Defensive Coordinator (Nevada, 2013)
Defensive Assistant	Mike Rutenberg	4	7 years	Defensive Backs Coach (UNM, 2009-12)
Defensive Quality Control Coach	Dan Shamash	3	9 years	Quality Control to Head Coach (Tampa Bay, 2013)
Assistant Defensive Line Coach	Aaron Whitecotton	4	4 years	Assistant to the Defense (Jaguars, 2013-15)
Assistant Defensive Backs Coach	Daniel Bullocks	1	1 year	Assistant Coach/Cornerbacks (East. Michigan, 2015)
Defensive Assistant	Monte Kiffin	1	28 years	Asst. Head Coach/Defense (Dallas, 2014)
SPECIAL TEAMS:				
Special Teams Coordinator	Mike Mallory	4	9 years	Assistant Special Teams Coach (Saints, 2008-12)
Assistant Special Teams Coach	Matthew Smiley	4	4 years	Special Teams Coordinator (Charleston Southern, 2012)
STRENGTH AND CONDITIONING:				
Strength and Conditioning Coordinator	Tom Myslinski	5	9 years	Strength and Conditioning Coach (UNC, 2011)
Assistant Strength and Conditioning Coach	Cedric Scott	5	5 years	Strength Assistant (UNC, 2012)
Strength and Conditioning Associate	Alex Hampton	4	4 years	Assistant Director of Sport Science (FSU, 2012)
Strength and Conditioning Associate	Jess Langvardt	4	4 years	Assistant Strength Coach (Tulane, 2012)

COMBINED EXPERIENCE

• The Jaguars coaching staff (26 coaches) has 475 years of coaching experience at the NFL (214) and collegiate (261) levels.

JAGUARS COMBINED COACHING EXPERIENCE (NFL & COLLEGE)

Coach	Position	NFL	College	Total
Gus Bradley	Head Coach	10	16	26
Nathaniel Hackett	Offensive Coordinator	8	6	14
Todd Wash	Defensive Coordinator	10	11	21
Mike Mallory	Special Teams Coordinator	9	22	31
John Benton	Assistant Offensive Line	13	17	30
Daniel Bullocks	Assistant Defensive Backs	1	4	5
John Donovan	Offensive Quality Control Coach	1	19	20
Scottie Hazelton	Assistant Linebackers	3	18	21
Monte Kiffin	Defensive Assistant	28	21	49
Doug Marrone	Asst. Head Coach-Off./OL	11	9	21
Ron Middleton	TEs/Asst. Special Teams	7	13	20
Chris O'Hara	Offensive Associate	3	5	8
Mike Rutenberg	Defensive Assistant	7	7	14
Robert Saleh	Linebackers	12	4	16
Dan Shamash	Defensive Quality Control	9	1	10
Kelly Skipper	Running Backs	10	18	28
Matt Smiley	Assistant Special Teams	4	8	12
Tony Sorrentino	Off. Asst./Quality Control	4	6	10
Jerry Sullivan	Wide Receivers	23	21	44
DeWayne Walker	Defensive Backs	11	18	29
Aaron Whitecotton	Assistant Defensive Line	4	1	5
Tyler Wolf	Assistant to Head Coach	4	2	6
Tom Myslinski	Strength & Conditioning	9	4	13
Cedric Scott	Strength & Conditioning	5	4	9
Alex Hampton	Strength & Conditioning	4	1	5
Jess Langvardt	Strength & Conditioning	4	4	8

JAGUARS IN LONDON

• On Aug. 21, 2012, the Jaguars made history by becoming the first NFL team to commit to playing four home games at London's historic Wembley Stadium. Jaguars Owner **Shad Khan**, along with NFL Commissioner **Roger Goodell**, declared that the Jaguars would play one game each season in the United Kingdom from 2013-16. The deal has been extended through 2020.

• The Jaguars defeated AFC South rival Indianapolis, 30-27, in a Week 4 matchup at Wembley Stadium, which was the team's first divisional matchup being played in the UK.

• Last season, Jacksonville defeated Buffalo, 34-31, in Week 7 at Wembley Stadium in London, marking the club's first-ever victory on foreign soil. Yahoo! Inc. served as the NFL's exclusive partner to deliver the first-ever live stream of an NFL game to a global audience across mobile devices for free.

JAGUARS ALL-TIME RECORD IN LONDON (2013-16 seasons)

Date	Week	Opponent	Result	Attendance
10/2/16	4	Indianapolis Colts	W, 30-27	83,764
10/25/15	7	Buffalo Bills	W, 34-31	84,021
11/9/14	10	Dallas Cowboys	L, 17-31	83,603
10/27/13	8	San Francisco 49ers	L, 10-42	83,559

"Our four-year London initiative has been every bit as rewarding as we anticipated, certainly due in large part to the league's commitment to the UK and the world class experience that Wembley Stadium has provided the Jaguars, our fans and our partners," says Jaguars owner **Shad Khan**. "Our interest in extending our agreement to play a home game each season in London is nothing new."

OFFENSIVE NOTES

BLAKE THE BUILDER



In 2015, **Blake Bortles'** 35 passing TDs were the most in single-season in franchise history. Bortles, who was 23 last season, became the youngest QB in NFL history to record at least 4,000 passing yards, 35 passing TDs and 300 rushing yards in a single season.

For the first time in NFL history, five quarterbacks recorded at least 35 passing TDs in a single season in 2015. Bortles was one along with NE's **Tom Brady**, CAR's **Cam Newton**, NYG's **Eli Manning** and ARI's **Carson Palmer**.

BLAKE BORTLES CAREER STATISTICS

	G/GS	ATT	CMP	YDS	SK/YD	TD	LG	IN	RT
2014	14/13	475	280	2,908	55/345	11	63t	17	69.5
2015	16/16	606	355	4,428	51/320	35	90t	18	88.2
2016	9/9	380	228	2,421	21/124	16	51t	11	80.6
Career	39/38	1,461	863	9,757	127/789	62	90t	46	80.2

Single-Season Franchise Record

LETTING IT FLY



QB **Blake Bortles** has thrown for multiple TDs 16 times dating back to 2015, including three times in 2016, tied for the most in the NFL among active QBs. Bortles' 11 multi-TD games in 2015 were the most such games in Jaguars single-season history.

MOST GAMES WITH MULTIPLE PASSING TOUCHDOWNS BY ACTIVE QBs, NFL, 2015-PRESENT

Rk.	Player (Team)	Gms	TDs
1.	Blake Bortles (Jax.)	17	44
	Tom Brady (N.E.)	17	46
	Aaron Rodgers (G.B.)	17	46
4.	Matthew Stafford (Det.)	16	44
	Drew Brees (N.O.)	16	49
	Philip Rivers (S.D.)	16	43
7.	Derek Carr (Oak.)	15	42
8.	Marcus Mariota (Ten.)	14	39
	Carson Palmer (Ari.)	14	39
	Eli Manning (NYG)	14	42

THE RUNNING MAN



Since 2014, QB **Blake Bortles** has a 6.52 rushing avg., the highest among all QBs in the NFL with a minimum of 100 attempts. So far this season, Bortles has 210 yards on 36 carries (5.83 rushing avg.), including one TD.

MOST YARDS PER CARRY BY A QUARTERBACK, NFL, 2014-PRESENT (minimum 100 attempts)

Rk.	Player	Att.	Rushing Avg.
1.	Blake Bortles	144	6.52
2.	Colin Kaepernick	181	6.20
3.	Aaron Rodgers	138	6.08
4.	Russell Wilson	252	5.80
5.	Tyrod Taylor	162	5.72

GOAL TO GO GUY



Since 2015, QB **Blake Bortles** has 25 goal-to-go TDs, the second most in the NFL trailing DET's **Matthew Stafford** (27). So far this season, Bortles has eight goal to go TDs, including a five-yard pass to **Julius Thomas** against Houston in Week 10.

GOAL TO GO PASSING TOUCHDOWNS, NFL, 2015-PRESENT

Rk.	Player	TEAM	TDS
1.	Matthew Stafford	DET	127
2.	Blake Bortles	JAX	25
3.	Aaron Rodgers	G.B.	24
4.	Drew Brees	N.O.	23
5.	Three players		20

CONSISTENCY IS KEY



Since Week 1 of 2016, **Blake Bortles** has registered nine consecutive games with at least one TD, tying for the fourth-most in Jaguars history (**Mark Brunell**, Oct. 22-Dec. 23, 2000). Bortles needs one TD against the Lions to move into solo fourth place.

CONSECUTIVE GAMES WITH TD PASS, JAGUARS HISTORY

Rk.	Player (Dates)	Games
1.	Blake Bortles (Sept. 13-Dec. 27, 2015)	15
2.	Mark Brunell (Oct. 7, 2001-Sept. 15, 2002)	14
3.	Byron Leftwich (Nov. 30, 2003-Oct. 24, 2004)	12
4.	Blake Bortles (Sept. 11, 2016-Pres.)	9
	Mark Brunell (Oct. 22-Dec. 23, 2000)	9

KEEP CALM AND COMPLETE ON



Blake Bortles has registered 26 completions of 20-plus yards this season, which is ninth in the AFC with IND's **Andrew Luck** (37) and TEN's **Marcus Mariota** (37) leading the conference.

MOST 20+ YARD PASS COMPLETIONS, AFC, 2016

Rk.	Player (Team)	20+ Yds
1.	Andrew Luck (Ind.)	37
	Marcus Mariota (Ten.)	37
3.	Philip Rivers (S.D.)	36
4.	Andy Dalton (Cin.)	33
5.	Ben Roethlisberger (Pit.)	32
	Derek Carr (Oak.)	32
7.	Ryan Tannehill (Mia.)	30
8.	Ryan Fitzpatrick (NYJ)	27
9.	Blake Bortles (Jax.)	26
10.	Joe Flacco (Bal.)	24

THRICE AS NICE



QB **Blake Bortles** surpassed former Jaguars **Byron Leftwich** in Week 8 against Tennessee and ranks third in Jaguars history in career pass attempts (1,461), career pass completions (863) and career passing yards (9,757).

CAREER PASSING YARDS IN JAGUARS HISTORY

Rk	Player	Yards
1.	Mark Brunell	25,698
2.	David Garrard	16,003
3.	Blake Bortles	9,757
4.	Byron Leftwich	9,042

CAREER PASS ATTEMPTS IN JAGUARS HISTORY

Rk	Player	Att.
1.	Mark Brunell	3,616
2.	David Garrard	2,281
3.	Blake Bortles	1,461
4.	Byron Leftwich	1,344

CAREER PASS COMPLETIONS IN JAGUARS HISTORY

Rk	Player	Comp.
1.	Mark Brunell	2,184
2.	David Garrard	1,406
3.	Blake Bortles	863
4.	Byron Leftwich	789

OFFENSIVE NOTES

RECORD BREAKER

Blake Bortles' 4,428 passing yards in 2015 were the most in a single season in Jaguars history. In 2015, Bortles threw for 250 yards in a franchise-record-tying five straight games (**Mark Brunell** from Nov. 16-Dec. 14, 1997), including three 300-plus-yard performances (368 in Week 16 at NO; 322 in Week 13 at TEN; 329 in Week 12 vs. SD).

Through eight games in 2016, Bortles is on pace for 4,304 passing yards this season, which would be the third-most by a Jaguar in a season.

MOST PASSING YARDS IN A SEASON WITH JAGUARS

Rk.	Player (Year)	Yds
1.	Blake Bortles (2015)	4,428
2.	Mark Brunell (1996)	4,367
3.	Mark Brunell (2000)	3,640
4.	David Garrard (2008).....	3,620

BORTLES 300

Third-year QB **Blake Bortles** engineered six 300-plus-yard passing games in 2015 to tie with **Mark Brunell** for the Jaguars' single-season record. Overall, Bortles has produced 10 300-yard performances in his 37-game NFL career, the second-most ever by a Jaguars QB (Mark Brunell, 1995-2003 - 22 games). Through seven games of the 2016 season, Bortles has already notched three 300-yard performances (320 vs. G.B.; 329 at S.D.; 337 at TEN), tied for third-most.

MOST 300-YARD PASSING GAMES IN A SEASON WITH JAGUARS

Rk.	Player (Year)	Games
1.	Blake Bortles (2015)	6
	Mark Brunell (1996)	6
3.	Blake Bortles (2016)	3
	Mark Brunell (2000, '99, '97) ...	3
5.	six other occurrences	2

RISING RECEIVER

Third-year WR **Allen Robinson** tied SEA's **Doug Baldwin** and NYJ's **Brandon Marshall** for the NFL's most receiving TDs (franchise-record 14) in 2015, while also setting Jaguars single-season records in receiving average (17.5, min. 60 receptions) and 20-plus-yard receptions (31). The 23-year-old's 1,400 receiving yards were the second-most in single-season franchise history, trailing only **Jimmy Smith** (1,636) in 1999.

RED HOT ROBINSON

In 2015, WR **Allen Robinson** tied for the most red zone TD receptions (12) since N.E.'s **Randy Moss** (14) in 2007. Impressively, Robinson is one of only five NFL players to post at least 12 red zone receiving TDs in a single season since at least 2001.

So far in 2016, Robinson has five red zone TD receptions, including a 14-yard pass from **Blake Bortles** against Houston last Sunday.

MOST SINGLE-SEASON RED ZONE RECEIVING TDs (NFL players since at least 2001)

Rk.	Player (Team)	Year	RZ TDs
1.	Randy Moss (N.E.)	2007	14
2.	Allen Robinson (Jax.)	2015	12
	Rob Gronkowski (N.E.)	2011	12
	Muhsin Muhammad (Car.)	2004	12
	Antonio Gates (S.D.).....	2004	12
6.	Tyler Eifert (Cin.)	2015	11
	Jimmy Graham (N.O.).....	2013	11
	Eric Decker (Den.)	2012	11
	James Jones (G.B.).....	2012	11
	Visanthe Shiancoe (Min.).....	2009	11

PRO BOWL PASS CATCHER

On Jan. 7, 2016, WR **Allen Robinson** was named to the Pro Bowl for the first time in his NFL career, replacing Lions injured WR **Calvin Johnson**. At 22 years old, Robinson was the youngest Jaguars player ever to be named to the Pro Bowl.

Robinson, who joins **Keenan McCardell** and **Jimmy Smith** as the only Pro Bowl WRs in franchise history, is the first Jaguars WR to be named to the NFL's all-star game since Smith in 2001. He is also the club's first offensive representative at the Pro Bowl since RB **Maurice Jones-Drew** in 2011.

JAGUARS ALL-TIME PRO BOWL SELECTIONS

Season	Pos.	Player	w/ Jax.
2015	WR	Allen Robinson	1st
2013	LB	Paul Posluszny	1st
2011	RB	Maurice Jones-Drew	3rd
	ST	Montell Owens	2nd
2010	RB	Maurice Jones-Drew*	2nd
	TE	Mercedes Lewis	1st
	ST	Montell Owens	1st
2009	QB	David Garrard	1st
	RB	Maurice Jones-Drew	1st
2007	RB	Fred Taylor	1st
2006	CB	Rashean Mathis*	1st
	DT	John Henderson	2nd
2005	DT	Marcus Stroud	3rd
2004	DT	Marcus Stroud	2nd
	DT	John Henderson	1st
2003	DT	Marcus Stroud	1st
2002	P	Chris Hanson	1st
2001	WR	Jimmy Smith*	5th
	DT	Gary Walker	1st
2000	OT	Tony Boselli*	5th
	WR	Jimmy Smith	4th
1999	OT	Tony Boselli*	4th
	WR	Jimmy Smith	3rd
	DE	Tony Brackens	1st
	LB	Kevin Hardy	1st
	S	Carnell Lake	1st
	QB	Mark Brunell	3rd
	OT	Leon Searcy	1st
1998	OT	Tony Boselli	3rd
	WR	Jimmy Smith	2nd
1997	OT	Tony Boselli	2nd
	P	Bryan Barker	1st
	PK	Mike Hollis	1st
	QB	Mark Brunell^	2nd
	WR	Jimmy Smith	1st
1996	OT	Tony Boselli	1st
	QB	Mark Brunell	1st
	WR	Keenan McCardell	1st

* Did not play due to injury

Bold: Pro Bowl starter • ^ Pro Bowl MVP

19 TOUCHDOWNS AND COUNTING

Since the start of 2015, WR **Allen Robinson** has recorded 19 receiving TDs, tied for most in the NFL with SEA's **Doug Baldwin**. Robinson's franchise-record 14 receiving TDs in 2015 tied SEA's **Doug Baldwin** and NYJ's **Brandon Marshall** for the most in the NFL.

MOST RECEIVING TOUCHDOWNS, NFL, 2015-PRESENT

Rk.	Player (Team)	TDs
1.	Allen Robinson (Jax.)	19
	Doug Baldwin (Sea.).....	19
3.	Odell Beckham Jr. (NYG).....	18
4.	Antonio Brown (Pit.)	17
5.	Brandon Marshall (NYJ).....	16
6.	Michael Crabtree (Oak.).....	15
	Brandin Cooks (N.O.)	15
7.	Rob Gronkowski (N.E.)	14
	Eric Decker (NYJ)	14
	DeAndre Hopkins (Hou.).....	14
	Larry Fitzgerald (Ari.)	14
	Tyler Eifert (Cin.)	14
	Jordan Reed (Was.)	14

OFFENSIVE NOTES

ONE, TWO TOUCHDOWN

WR **Allen Robinson** has caught multiple TDs in a single game four times in his career, tied for the third-most in the NFL among all players since 2015. In Week 3 vs. Baltimore, Robinson caught a three-yard TD pass and a one-yard TD pass from QB **Blake Bortles** for his first multiple TD game of the season.

MULTIPLE RECEIVING TOUCHDOWNS IN A SINGLE GAME, NFL, 2015-PRESENT

Rk.	Player	Games	TDs
1.	Doug Baldwin (Sea.)	5	13
	Antonio Brown (Pit.)	5	10
	Jordan Reed (Was.)	5	10
4.	Allen Robinson (Jax.)	4	9
	Ted Ginn (Car.)	4	8
	Tyler Eifert (Cin.)	4	9
	Larry Fitzgerald (Ari.)	4	9
	Odell Beckham Jr. (NYG)	4	9

SCRIMMAGE YARD STRONG

Since 2014, WR **Allen Robinson** has gained 2,497 scrimmage yards as a Jaguar. He is currently ranked eighth on the Jaguars all-time list for scrimmage yards and needs four yards to surpass **Kyle Brady** (2,500) to move to seventh place.

FEELIN' THE HURNS

Third-year WR **Allen Hurns** ranked second among Jaguars players in receptions (64), receiving yards (1,031), receiving average (16.1) and receiving TDs (10) in 2015. Hurns, 24, became the youngest undrafted player in NFL history to record 1,000-plus receiving yards and 10-plus receiving TDs in a single season. His 10 receiving TDs were tied for the second-most in single-season franchise history (**Allen Robinson** - 14 in 2015).

ABOVE AVERAGE

WR **Allen Hurns** has posted a 15.3 receiving average since 2015, the NFL's third-highest mark among players with at least 90 receptions. Behind Hurns is Jaguars teammate **Allen Robinson**, with a 15.2 receiving average, at fifth-highest.

MOST YARDS PER RECEPTION, NFL, 2015-PRESENT (min. 90 receptions)

Rk.	Player (Team)	Avg.	Rec.	Yds
1.	Rob Gronkowski (N.E.)	17.7	97	1,716
2.	T.Y. Hilton (Ind.)	15.8	121	1,915
3.	Allen Hurns (Jax.)	15.3	97	1,487
	Alshon Jeffrey (Chi.)	15.3	94	1,437
4.	Allen Robinson (Jax.)	15.2	128	1,949

DYNAMIC DUO

Since Week 1 of the 2015 season, WRs **Allen Robinson** and **Allen Hurns** have become one of the top receiving duos in the NFL. The two currently are first with 31 combined TDs among receiving duos.

MOST COMBINED RECEIVING TDs, NFL, WEEK 1 2015 to PRESENT

Rank	Players	Team	Yards	TDs
1.	Allen Robinson, Allen Hurns	JAX	3,436	31
2.	Brandon Marshall, Eric Decker	NYJ	3,308	30
3.	A.J. Green, Tyler Eifert	CIN	3,083	28
4.	Doug Baldwin, Tyler Lockett	SEA	2,648	25
5.	Michael Crabtree, Seth Roberts	OAK	2,275	24
6.	Larry Fitzgerald, Michael Floyd	ARI	3,109	23
7.	Rob Gronkowski, Julian Edelman	N.E.	2,865	22
	Willie Snead, Brandin Cooks	N.O.	3,338	22

DOUBLE A'S

WRs **Allen Hurns** (14.6) and **Allen Robinson** (14.2) rank first and third, respectively, in Jaguars history in receiving average (min. 100 receptions).

MOST YARDS PER RECEPTION IN JAGUARS HISTORY (min. 100 receptions)

Rk.	Player (Year)	Avg.	Rec.	Yds.
1.	Allen Hurns (2014-16)	14.6	148	2,164
2.	Jimmy Smith (1995-2005)	14.3	862	12,287
3.	Allen Robinson (2014-16)	14.2	176	2,497
4.	Ernest Wilford (2004-10)	13.9	153	2,120
5.	Mike Sims-Walker (2008-11)	13.5	107	1,442

THE UNRAFTED

WR **Allen Hurns** is in his third season in the NFL as an undrafted player. Below are where he ranks among undrafted WRs through the first three seasons in receiving yards (ninth), touchdowns (eighth) and receptions (eighth).

YARDS IN FIRST THREE SEASONS

Rk	Player (Years)	Yards
8.	Drew Pearson (1973-75)	2,297
9.	Allen Hurns (2014-16)*	2,164
10.	Alfred Jenkins (1975-77)	2,154

TDs IN FIRST THREE SEASONS

Rk	Player (Years)	TDs
6.	V. Cruz, O. Gadsden	19
8.	Allen Hurns (2014-16)*	18
9.	L. Taylor, A. Jenkins	16

RECEPTIONS IN FIRST THREE SEASONS

Rk	Player (Years)	Recs
7.	Oronde Gadsden (1998-2000)	152
8.	Allen Hurns (2014-16)*	148
9.	Bill Groman (1960-62)	143

LUCKY NUMBER SEVEN

Since 2010, only five NFL players have caught a TD pass in at least seven consecutive games: **Allen Hurns** (seven) in 2015, N.E./DEN's **Wes Welker** (eight) from 2012-13, DAL's **Dez Bryant** (seven) in 2012, CIN's **A.J. Green** (nine) in 2012 and K.C.'s **Dwayne Bowe** (seven) in 2010. Hurns' seven-game streak with a receiving TD was the longest since N.E./DEN's **Wes Welker** (eight games) from Dec. 23, 2012-Oct. 13, 2013.

MOST CONSECUTIVE GAMES WITH A RECEIVING TD, 2010-PRESENT

Rk.	Player	Streak	Games
1.	A.J. Green (Cin.)	Sept. 16-Nov. 18, 2012	9
2.	Wes Welker (N.E./Den.)	Dec. 23, 2012-Oct. 13, 2013	8
3.	Allen Hurns (Jax.)	Sept. 27-Nov. 15, 2015	7
	Dez Bryant (Dal.)	Nov. 11-Dec. 23, 2012	7
	Dwayne Bowe (K.C.)	Oct. 17-Nov. 28, 2010	7

FINAL FIVE

Only five undrafted players since the 1970 NFL merger have registered at least 1,000 receiving yards, 10 receiving TDs and a 16.0 receiving average in a single season: **Allen Hurns** (1,031-10-16.1) in 2015, DAL's **Miles Austin** (1,320-11-16.3) in 2009, DEN's **Rod Smith** (1,180-12-16.9) in 1997, ATL's **Alfred Jenkins** (1,358-13-19.4) in 1981 and DEN's **Steve Watson** (1,244-13-20.7) in 1981. Hurns is the first undrafted player age 24-or-younger to accomplish the feat since Watson (24) with DEN in 1981.

1,000+ RECEIVING YARDS, 10+ RECEIVING TDs, 16.0+ YARDS PER RECEPTION BY UNRAFTED PLAYERS, 1970-PRESENT

Name (Team)	Year	Age	Rec. Yds	Rec. TDs	Yds/Rec.
Allen Hurns (Jax.)	2015	24	1,031	10	16.1
Miles Austin (Dal.)	2009	25	1,320	11	16.3
Rod Smith (Den.)	1997	27	1,180	12	16.9
Alfred Jenkins (Atl.)	1981	29	1,358	13	19.4
Steve Watson (Den.)	1981	24	1,244	13	20.7

OFFENSIVE NOTES

LEADER OF THE PACK

Dating back to 2013, TE **Julius Thomas**' 33 receiving TDs are the most by a TE and the fifth-most in the NFL over that span, trailing only PIT's **Antonio Brown** (38), NYJ's **Brandon Marshall** (36), DEN's **Demaryius Thomas** (36) and DAL's **Dez Bryant** (35).

MOST RECEIVING TOUCHDOWNS BY A TIGHT END, 2013-PRESENT

Rk.	Player (Team)	TDs
1.	Julius Thomas (Jax.)	33
2.	Jimmy Graham (Sea.).....	31
3.	Rob Gronkowski (N.E.)	30
4.	Antonio Gates (S.D.).....	26
5.	Greg Olsen (Car.).....	22

FRANCHISE 4000

In Week 17 last season, TE **Mercedes Lewis** caught one pass for 45 yards, his longest reception of the 2015 season. On that catch, Lewis eclipsed the 4,000-yard mark for his NFL career. Lewis (4,168) joined **Jimmy Smith** (12,287 from 1995-2005) and **Keenan McCardell** (6,393 from 1996-2001) as the only players in Jaguars history to record at least 4,000 career receiving yards.

MOST RECEIVING YARDS in JAGUARS HISTORY

Rk.	Player (Years)	Yds
1.	Jimmy Smith (1995-2005)	12,287
2.	Keenan McCardell (1996-2001)	6,393
3.	Mercedes Lewis (2006-16)	4,168
4.	Maurice Jones-Drew (2006-13)	2,873
5.	Kyle Brady (1996-2006)	2,500

LUXURY MERCEDES

TE **Mercedes Lewis** has produced 28 career receiving TDs, the third-most in Jaguars history. Lewis has also tallied the third-most career receptions (346) in franchise history. Lewis notched his first touchdown of 2016 in Week 2 against the Chargers.

MOST RECEIVING TDs in JAGUARS HISTORY

Rk.	Player (Years)	TDs
1.	Jimmy Smith (1995-2005)	67
2.	Keenan McCardell (1996-2001) ..	30
3.	Mercedes Lewis (2006-16)	28

MOST RECEPTIONS in JAGUARS HISTORY

Rk.	Player (Years)	Rec.
1.	Jimmy Smith (1995-2005).....	862
2.	Keenan McCardell (1996-2001)..	499
3.	Mercedes Lewis (2006-16)	349
4.	Maurice Jones-Drew (2006-13)..	335

LEWIS PLAYS 150

In Week 7 against the Raiders, TE **Mercedes Lewis** played in his 150th career game as a Jaguar. Lewis (153) has appeared in the fourth-most games in Jaguars history, trailing **Brad Meester** (209), **Jimmy Smith** (171) and **Josh Scobee** (168).

GAMES PLAYED AS A JAGUAR

Rk.	Player (Years)	Games
1.	Brad Meester (2000-13)	209
2.	Jimmy Smith (1995-2005)	171
3.	Josh Scobee (2004-14)	168
4.	Mercedes Lewis (2006-15)	153*
5.	Fred Taylor (1998-2008).....	140

*Active player

BENN IS BACK

WR **Arrelious Benn** had a 51-yard game-winning TD reception in Week 6 against the Bears. This was Benn's first TD since Dec. 24, 2011 (1,819 days) when he was a member of the Tampa Bay Buccaneers. That is the longest span between TDs for a wide receiver since **Kassim Osgood**, Dec. 12, 2004 to Sept. 12, 2010 (2,100 days).

TOUCHDOWN THOMAS

Since returning from a thumb injury in Week 5 last season, TE **Julius Thomas** has produced nine receiving TDs, tied for the sixth-most by an NFL TE in that span.

MOST RECEIVING TOUCHDOWNS BY A TIGHT END, WEEK 5 2015 to PRESENT

Rk.	Player (Team)	TDs
1.	Jordan Reed (Was.)	13
2.	Tyler Eifert (Cin.)*.....	11
3.	Rob Gronkowski (N.E.)*.....	10
	Antonio Gates (S.D.).....	10
	Delanie Walker (TEN)	10
6.	Julius Thomas (Jax.)*	9
	Kyle Rudolph (Min.).....	9

TOP TIGHT ENDS

TE **Mercedes Lewis** has played in 152 career games as a Jaguar, the third-longest tenure among active tight ends who have played their entire career with the team that drafted them.

MOST GAMES PLAYED BY A TIGHT END FOR ONE TEAM, NFL, ACTIVE PLAYERS

Rk.	Player (Team)	Games
1.	Jason Witten (Dal.).....	216
2.	Antonio Gates (S.D.)	198
3.	Mercedes Lewis (Jax.).....	153
4.	Brent Celek (Phi.)	149
5.	Brandon Pettigrew (Det.)	93

LARGEST FOURTH QUARTER COMEBACKS

The Jaguars overcame a 13-point fourth quarter deficit to defeat the Bears, which is tied for the sixth-largest comeback in franchise history and second-largest fourth quarter comeback.

FOURTH QUARTER COMEBACKS of 10-PLUS POINT DEFICIT

Date	Opponent	Deficit	Result	Points
Nov. 24, 1996	at Baltimore	10-25	W, 28-25 (OT)	15
Oct. 16, 2016	at Chicago	0-13	W, 17-16	13
Nov. 10, 1996	Baltimore	16-27	W, 30-27	11

ONE AND DONE

In Week 6 against Chicago, the Jaguars scored a TD with 2:49 left in the fourth quarter to win, 17-16. That marked the ninth time the Jaguars have had a one-point victory.

JAGUARS ALL-TIME ONE-POINT VICTORIES

Date	Opponent	Result
Oct. 16, 2016	Chicago	17-16
Nov. 30, 2014	New York Giants	25-24
Oct. 28, 2007	Tampa Bay	24-23
Dec. 18, 2005	San Francisco	15-14
Sept. 19, 2004	Denver	7-6
Dec. 21, 2003	New Orleans	20-19
Sept. 9, 1998	Chicago	24-23
Aug. 31, 1997	Baltimore	28-27
Oct. 1, 1995	Houston	17-16

DEFENSIVE NOTES

INSIDE LEVERAGE

LB **Paul Posluszny** (133-3) was one of only two NFL LBs with 125-plus tackles and three-plus INTs in 2015, joining T.B.'s **Lavonte David** (147-3). Below is a list of NFL LBs that have registered at least 125 tackles and three INTs in a single season since 2013:

125+ TACKLES & 3+ INTS IN A SINGLE SEASON BY A LINEBACKER, 2013-2015

Year	Player (Team)	Tackles	INTs
2015	Lavonte David (T.B.)	147	3
	Paul Posluszny (Jax.)	133	3
2013	Kiko Alonso (Buf.)	159	4
	Luke Kuechly (Car.)	156	4
	Lavonte David (T.B.)	144	5
	Chad Greenway (Min.)	134	3
	Danny Trevathan (Den.)	125	3

IT'S TACKLE TIME

Dating back to his rookie campaign in 2007, LB **Paul Posluszny** has produced 97 games with seven-or-more tackles, the most such games in the NFL over that span.

MOST GAMES WITH SEVEN-PLUS TACKLES, NFL, 2007-PRESENT

Rk.	Player	Games
1.	Paul Posluszny	97
2.	D'Qwell Jackson	96
3.	Karlos Dansby	88
4.	Chad Greenway	85
5.	Patrick Willis	78

ALL THE WAY UP

According to Sport Radar 360, LB **Paul Posluszny** has made 1,098 tackles since 2007, the most tackles in the NFL over that span.

MOST TACKLES, NFL, 2007-PRESENT

Rk.	Player	Tackles
1.	Paul Posluszny	1,098
2.	D'Qwell Jackson	1,077
3.	Chad Greenway	1,074
4.	Karlos Dansby.....	1,035
	David Harris	1,035

POZ GOES FOR MORE

Tenth-year LB **Paul Posluszny** registered 1.5 sacks when he tackled Colts QB **Andrew Luck** in the first quarter of Jacksonville's Week 4 victory, along with **Josh Johnson**, and again in the third quarter.

This marks the second time in his career Posluszny has recorded more than one sack in a game, the last time registering 2.0 sacks on Dec. 30, 2012 against Tennessee.

BALANCED PLAY POZ

LB **Paul Posluszny** (14.5-15) is one of only three active NFL players to record 12-plus sacks and 12-plus INTs since the start of 2007, joining CLE's **Karlos Dansby** (24.0-15) and K.C.'s **Derrick Johnson** (21.0-13).

12+ SACKS & 12+ INTs, NFL, 2007-PRESENT

Player	Sacks	INTs
Paul Posluszny	14.5	15
Karlos Dansby	24.0	15
Derrick Johnson	21.0	14

ON THE RISE

LB **Paul Posluszny** ranks second on the Jaguars all-time tackles list. With 10 tackles against Kansas City in Week 9, Posluszny surpassed **Donovin Darius** (858).

JAGUARS ALL-TIME TACKLES

Player	Tackles
Daryl Smith (2004-12)	1,089
Paul Posluszny (2011-16)	865
Donovin Darius (1998-2006)	858
Mike Peterson (2003-08)	837
Kevin Hardy (1996-2001)	789
John Henderson (2002-09)	563
Rashean Mathis (2003-12)	554
Akin Ayodele (2002-05)	489

SMITH STANDS OUT

Since becoming a full-time starter in Week 12 of the 2014 season, LB **Telvin Smith** ranks second in the NFL with 262 tackles, trailing only IND's **D'Qwell Jackson** (265).

MOST TACKLES, NFL, WEEK 12, 2014 - PRESENT

Rk.	Player (Team)	Total	Solo	Asst.
1.	D'Qwell Jackson (Ind.)	265	162	103
2.	Telvin Smith (Jax.)	262	200	62
3.	Luke Kuechly (Car.)	243	167	76
4.	Reshad Jones (Mia.)	228	172	56
	Jerrell Freeman (Chi.)	228	151	77

TOP OF HIS CLASS

Among NFL players age 25-or-younger in 2015, LB **Telvin Smith** ranked first with 128 tackles (99 solo).

MOST TACKLES BY PLAYER AGE 25-OR-YOUNGER, NFL, 2015

Rk.	Player (Team)	Age	Total	Solo	Asst.
1.	Telvin Smith (Jax.)	24	128	99	29
2.	Luke Kuechly (Car.)	24	118	76	42
3.	Preston Brown (Buf.)	23	117	63	54

Through seven games of his third NFL season, LB **Telvin Smith** has produced 220 career tackles so far according to Pro Football Reference, tying for the second-most ever by a Jaguars player in his first three seasons. *Smith has seven games left to play in third season.

MOST TACKLES IN FIRST THREE NFL SEASONS in JAGUARS HISTORY

Rk.	Player (Years)	Total	Solo	Asst.
1.	Jonathan Cyprien (2013-15)	243	163	80
2.	Telvin Smith (2014-16)*	229	155	74
	Akin Ayodele (2002-04)	220	167	53

FIVES ON FIVES

LB **Telvin Smith** has registered five-plus tackles in 29 consecutive games (dating back to Week 12 in 2014), the NFL's second-longest active streak, during which he has totaled 264 tackles (9.1 tackles per game). Fellow Jaguars LB **Paul Posluszny** also ranks third on the list with 24 consecutive games with five-plus tackles.

MOST CONSECUTIVE GAMES WITH 5+ TACKLES, NFL

Rk.	Player (Team)	Games (Tackles)
1.	Luke Kuechly (Car.).....	48 (466)
2.	Telvin Smith (Jax.)	29 (264)
3.	Paul Posluszny (Jax.)	24 (224)
	Landon Collins (NYG)	24 (182)

DEFENSIVE NOTES

ALL OR NOTHING

LB **Telvin Smith** joins T.B.'s **Lavonte David**, CAR's **Luke Kuechly**, BAL's **C.J. Mosley**, CAR's **Thomas Davis**, CLE's **Jamie Collins**, T.B.'s **Daryl Smith** and BUF's **Preston Brown** as the only NFL players with 250-plus tackles and multiple FFs, FRs and INTs since the start of 2014.

250+ TACKLES WITH MULTIPLE FORCED FUMBLES, FUMBLE RECOVERIES & INTERCEPTIONS, 2014-PRESENT

Name (Team)	Tackles	Solo	Asst.	FFs	FRs	INTs
Luke Kuechly (Car.)	359	238	121	4	2	6
Lavonte David (T.B.)	339	222	117	8	3	3
Telvin Smith (Jax.)	298	225	73	3	2	2
Preston Brown (Buf.)	295	169	126	2	4	3
C.J. Mosley (Bal.)	285	192	93	2	3	5
Daryl Smith (T.B.)	271	158	113	2	2	3
Jamie Collins (N.E.)	264	168	96	10	3	5
Thomas Davis (Car.)	261	181	80	7	3	6

TELVIN'S TACKLES

LB **Telvin Smith** registered 15 tackles (10 solo) against Tennessee in Week 8. Smith's 15 tackles are most tackles in a game by a Jaguars player this season and tied for the eighth-most tackles in a single game in the NFL this year. Below is a breakdown of Smith's best game performances since entering the league in 2014.

MOST TACKLES IN A SINGLE GAME

Game	Tackles
Dec. 28, 2014 at HOU	16 (11 solo)
Oct. 27, 2016 at TEN	15 (10 solo)
Dec. 18, 2014 vs. TEN	15 (10 solo)
Oct. 11, 2015 at T.B.	14 (13 solo)

SACK GAME STRONG

The Jacksonville Jaguars defense registered 6.0 sacks against Indianapolis, marking the first time since Week 11 of the 2010 season (vs. Cleveland) that Jacksonville's defense had 6.0-plus sacks in a game. This marks the ninth time the Jaguars defense registered 6.0 sacks or more in a game. The 6.0 sacks were the fourth-most in Jaguars history. Below is a breakdown of the most sacks in a single game in Jaguars history.

MOST SACKS IN A SINGLE GAME IN JAGUARS HISTORY

DATE	Opponent	Sacks
11/7/99	at Atlanta	9.0
11/15/08	at New York Jets	7.0
9/16/07	vs. Atlanta	7.0
10/2/16	vs. Indianapolis	6.0
11/21/10	vs. Cleveland	6.0
10/8/06	vs. New York Jets	6.0
11/6/05	vs. Houston	6.0
10/17/04	vs. Kansas City	6.0
12/3/00	vs. Cleveland	6.0
12/19/99	at Cleveland	6.0
12/21/97	at Oakland	6.0
11/9/97	at Kansas City	6.0

KEEP IT ON THE DL

Since Week 1 of the 2013 season, **Malik Jackson** ranks seventh in the NFL among defensive linemen with 17 passes defended.

PASSES DEFENSED BY A DEFENSIVE LINEMAN, NFL, 2013-PRESENT

Rk.	Player	PDs
1.	J.J. Watt	25
2.	Jason Pierre-Paul	21
3.	Muhammad Wilkerson	18
	Carlos Dunlap	18
5.	Malik Jackson	17
	Cameron Jordan	17
	Cameron Heyward	17
8.	Cliff Avril	16

NO FLY ZONE

Since 2013, FS **Tashaun Gipson** ranks third in the NFL among safeties with 14 interceptions. Gipson recorded his first interception as a Jaguar in Week 3 against the Ravens. Gipson also has two interceptions for a touchdown over the past four seasons.

MOST INTERCEPTIONS BY A SAFETY, NFL, 2013-PRESENT

Rk.	Player	Games	INT	TD
1.	Reggie Nelson	56	16	1
2.	Glover Quin	57	15	1
3.	Tashaun Gipson	49	14	2
4.	Earl Thomas	57	13	0
5.	Rashad Johnson	51	12	2

NOW WATCH ME CYP'

SS **Johnathan Cyprien** ranks second among NFL safeties in tackles since the start of 2014 (287) and led the team with the most tackles. In Week 10, Cyprien had four tackles (three solo) against the Texans.

MOST TACKLES BY A SAFETY, NFL, 2014-PRESENT

Rk.	Player (Team)	Total	Solo	Asst.
1.	Johnathan Cyprien (Jax.)	287	207	80
2.	Reshad Jones (Mia.)	265	206	58
3.	Barry Church (Dal.)	251	182	69

SEA-NOTE CYP

SS **Johnathan Cyprien** recorded 12 tackles (four solo) vs. the Titans in Week 8, his 11th career game with at least 10 tackles.

CYPRIEN'S 10-PLUS TACKLE GAMES

Date	Opponent	Total	Solo	Asst.
10/27/16	at Tennessee	12	4	8
9/25/16	vs. Baltimore	10	9	1
1/3/16	at Houston	14	6	8
12/6/15	at Tennessee	11	7	4
11/8/15	at New York Jets	13	7	6
10/4/15	at Indianapolis	14	11	3
12/28/14	at Houston	11	7	4
10/12/14	at Tennessee	14	11	3
10/5/14	vs. Pittsburgh	10	8	2
12/5/13	vs. Houston	10	7	3
10/6/13	at St. Louis	12	12	0

DEFENSIVE NOTES



JAX SACK ATTACK

In Week 4, Jacksonville recorded 6.0 sacks against the Colts, the 12th time in team history to register 6.0-plus sacks in a game. The last time the Jaguars accomplished 6.0 sacks in a game was Nov. 21, 2010 vs. Cleveland. Third-round rookie DE **Yannick Ngakoue** leads the Jaguars with 4.0 sacks through eight games this season.

MOST SACKS, JAGUARS, 2016

Rk.	Player	Sacks
1.	Yannick Ngakoue	4.0
2.	Dante Fowler Jr.	2.5
3.	Paul Posluszny.....	1.5
	Malik Jackson.....	1.5
5.	Sen'Derrick Marks.....	1.0
	Jared Odrick.....	1.0
	Chris Smith.....	1.0
	Aaron Colvin	1.0
7.	Josh Johnson.....	0.5



THE ROOKIE RISES

DE **Yannick Ngakoue** recorded a sack in four consecutive games this season, tying for the second-most consecutive games with a sack in Jaguars history. Ngakoue is the only rookie to register a sack in four consecutive games.

CONSECUTIVE GAMES WITH A SACK IN JAGUARS HISTORY

Rk.	Player	Date	Games
1.	Tony Brackens	Nov. 11-Dec. 30, 2011	8
2.	Yannick Ngakoue	Sept. 18-Oct. 16, 2016	4
	Gary Walker	Oct. 18-Nov. 11, 2001	4
	Tony Brakens	Nov. 28-Dec. 19, 1999	4
	Kevin Hardy	Oct. 11-Nov. 7, 1999	4
	Tony Brackens	Sept. 22-Oct. 12, 1997	4



LAST MINUTE TAKEAWAYS

Since 2013, the Jaguars have had five games in which the defense has recorded at least two INTs in the fourth quarter. They are tied for the most in the NFL with three other teams: New York Giants, New York Jets and Miami Dolphins. The last time this occurred was Week 3 vs. Baltimore, when S **Tashaun Gipson** and LB **Paul Posluszny** each intercepted QB **Joe Flacco** in the fourth quarter.

MULTIPLE INTs IN FOURTH QUARTER BY A TEAM, NFL, 2013-PRESENT

Rk.	Team	Gms	Last Time
1.	Jacksonville	5	2016, W3
	New York Jets	5	2016, W3
	New York Giants	5	2016, W3
	Miami	5	2015, W4
5.	Atlanta	4	2015, W11
	Los Angeles	4	2015, W5



UNDRAFTED ROOKIES

Since the Jaguars' inaugural season in 1995, there have been 41 undrafted rookies to make the club's opening day roster.

Year	Player
2016	S Jarrod Wilson
2015	LB Thurston Armbrister, RB Corey Grant, CB Nick Marshall
2014	WR Allen Hurns, G Tyler Shatley, OT Josh Wells
2013	DT Abry Jones, LB LaRoy Reynolds, LS Carson Tinker
2012	DB Antwon Blake, WR Kevin Elliott, LB Julian Stanford, C Mike Brewster
2011	OT Cameron Bradfield, WR Jamar Newsome, CB Kevin Rutland
2010	LB Jacob Cutrera, OT Kevin Haslam, DE Aaron Morgan
2009	LB Russell Allen, DE Julius Williams
2008	CB Brian Witherspoon, CB Isaiah Gardner
2007	---
2006	OT Richard Collier, DE Tony McDaniel, RB Montell Owens
2005	G Dan Connolly, RB/KR Derrick Wimbush
2004	TE Brian Jones, CB David Richards
2003	PK Seth Marler, WR Cortez Hankton, DT Matt Leonard
2002	---
2001	RB Elvis Joseph, WR Randal Williams, FB Patick Washington
2000	---
1999	FB Stacey Mack
1998	---
1997	CB Kevin Devine, DE Jabbar Threats
1996	CB Rashid Gayle
1995	TE Gordon Laro



ALUALU HITS 100 MILESTONE

DE **Tyson Alualu** played in his 100th career game as a Jaguar in Week 7 against the Raiders. Alualu is the fifth defensive lineman in team history with 100-plus games played.

MOST GAMES PLAYED BY A DEFENSIVE LINEMAN IN JAGUARS HISTORY

Rk.	Player (Years)	Total
1.	Rob Meier (2000-08)	129
2.	John Henderson (2002-09)	124
3.	Paul Spicer (2000-08)	115
4.	Tyson Alualu (2010-16)*	102
5.	Marcus Stroud (2001-07)	100

SPECIAL TEAMS NOTES



TOP PERCENT

Second-year K **Jason Myers** has made 39-of-46 (84.8 pct.) career FGs, including 16-of-22 (72.7 pct.) from 40-plus yards. Myers' 84.8 career FG pct. is the highest in Jaguars history among kickers with at least 25 FG attempts. Myers also ranks first in team history with his 72.7 FG pct. on kicks from 40-plus yards (min. five FG attempts from 40-plus yards). Myers has converted 5-of-9 FGs from 50-plus yards, including made kicks from 54 (11/13/16 vs. HOU), 50 (09/11/16 vs. G.B.), 51 (11/29/15 vs. S.D.), 53 (11/15/15 at BAL), and 58 yards (09/20/15 vs. MIA).

JAGUARS ALL-TIME KICKERS

Name (Years)	Games	XPM/XPA	XP%	FGM/FGA	FG%
Jason Myers (2015-16)	25	50/57	87.8	39/46	84.8
Josh Scobee (2004-14)	168	317/322	98.4	235/291	80.8
John Carney (2007)	8	20/21	95.2	9/11	81.8
Seth Marler (2003)	16	30/30	100.0	20/33	60.6
Danny Boyd (2002)	4	7/7	100.0	5/5	100.0
Richie Cunningham (2002)	1	2/2	100.0	1/1	100.0
Hayden Epstein (2002)	6	13/13	100.0	5/9	55.6
Tim Seder (2002)	5	11/11	100.0	8/12	66.7
Steve Lindsey (1999-2000)	26	5/5	100.0	5/7	71.4
Mike Hollis (1995-2001)	108	239/242	98.8	175/217	80.6



MYERS FOR MAYOR

In Week 2 of the 2015 season, K **Jason Myers** connected on a career-long 58-yard FG, the second-longest FG in franchise history. Myers' 58-yarder tied with **Kyle Brindza** for the third-longest distance made by an NFL kicker in 2015 (STL's **Greg Zuerlein**, 61 yards; DET's **Matt Prater**, 59 yards).

In Week 10 against Houston, Myers connected a 54-yard FG, tying for the fourth longest FG in franchise history (**Josh Scobee**, 10/24/11 vs. Bal).

LONGEST FIELD GOAL MADE, JAGUARS HISTORY

Rk.	Name	Date/Opponent	Yds
1.	Josh Scobee	Oct. 3, 2010 vs. IND	59
2.	Jason Myers	Sept. 20, 2015 vs. MIA	58
3.	Josh Scobee	Dec. 15, 2013 vs. BUF	55
4.	Jason Myers	Nov. 13, 2016 vs. HOU	54
	Josh Scobee	Oct. 24, 2011 vs. BAL	54

LONGEST FIELD GOAL MADE, NFL, 2015

Rk.	Name (Team)	Date/Opponent	Yds
1.	Greg Zuerlein (STL)	Nov. 8, 2015 at CIN	61
2.	Matt Prater (Det.)	Jan. 3, 2016 at CHI	59
3.	Jason Myers (Jax.)	*Sept. 20, 2015 vs. MIA	58
	Kyle Brindza (TB)	Sept. 27, 2015 at HOU	58



BIG FOOT

From 11/15/15 to 9/11/16, K **Jason Myers** made 16 consecutive FGs, tied for the third-most consecutive made FGs in Jaguars history. Myers converted three FGs against the Colts.

CONSECUTIVE FGs MADE IN JAGUARS HISTORY

Rank	Name	Dates	FGs
1.	Josh Scobee	Nov. 27, 2011-Nov. 4, 2012	20
1.	Mike Hollis	Nov. 1, 2998-Sept. 19, 1999	20
3.	Mike Hollis	Oct. 12-Nov. 30, 1997	16
	Jason Myers	Nov. 15, 2015-Sept. 11, 2016	16
5.	Josh Scobee	Sept. 11-Nov. 15, 2011	15
	Josh Scobee	Oct. 1-Nov. 26, 2006	15



BRAD GOES BOOM

In Week 6 against Chicago, fifth-year P **Brad Nortman** punted five times for 275 yards (55.0 gross avg./52.2 net avg.), including two punts inside the 20. Nortman's 55.0-yard gross punting avg. and his 52.2-yard net punting avg. were both the highest in the NFL in Week 6. Nortman registered punts of 60 yards, 45 yards, 58 yards, 53 yards and 59 yards, with zero punts going for touchbacks.



BEND IT LIKE NORTMAN

In Week 6, fifth-year P **Brad Nortman's** five punts for 275 yards (55.0 gross avg./52.2 net avg.) ranks third in gross punting average and first in net punting average in Jaguars single-game history.

GROSS PUNTING AVERAGE IN A SINGLE GAME, JAGUARS HISTORY (minimum of four punts)

PLAYER (DATE)	GROSS AVG.
Bryan Anger (Dec. 23, 2012 vs. N.E.)	56.3
Bryan Anger (Oct. 11, 2015 at T.B.)	55.3
BRAD NORTMAN (Oct. 16, 2016 at Chi.)	55.0
Bryan Barker (Oct. 19, 1997 at Dal.)	53.8
Brad Nortman (Oct. 2, 2016 vs. Ind.)	53.6
Bryan Anger (Sept. 9, 2012 at Min.)	53.5
Bryan Anger (Sept. 23, 2012 at Ind.)	53.5

NET PUNTING AVERAGE IN A SINGLE GAME, JAGUARS HISTORY (minimum of four punts)

PLAYER (DATE)	NET AVG.
BRAD NORTMAN (Oct. 16, 2016 at Chi.)	52.2
Bryan Anger (Nov. 4, 2012 vs. Det.)	50.5
Adam Podlesh (Dec. 23, 2007 vs. Oak.)	49.8
Chris Hanson (Nov. 10, 2002 vs. Was.)	48.2
Bryan Anger (Dec. 26, 2012 at Mia.)	47.4



GOING LONG

P **Brad Nortman** made a crucial 78-yard punt with 2:31 left in the fourth quarter against the Colts in Week 4, which placed the Colts at their own 25-yard line. Nortman's 78-yard punt is the longest in the NFL so far this season and the second-longest in Jaguars history behind **Bryan Barker's** 83-yard punt against the New York Jets on Oct. 11, 1999.



GREENE MEANS GO

WR **Rashad Greene Sr.** returned a punt 73 yards for a touchdown in Week 14 of the 2015 season, becoming the fourth player in Jaguars history to do so.

PUNT RETURN TOUCHDOWNS in JAGUAR HISTORY

Player	Year	Yds returned for TD
Rashad Greene	2015	73
Mike Thomas	2010	78
Bobby Shaw	2002	69
Reggie Barlow	1998,99	85,74

LAST TIME IT HAPPENED



TEAM

OVERTIME GAME WON

By Jaguars — Jaguars 23, St. Louis 20, 10/18/09
By Opponents — at Indianapolis 16, Jaguars 13, 10/4/15

SHUTOUT

By Jaguars — Jaguars 41, New York Jets 0, 10/8/06
By Opponents — at Seattle 41, Jaguars 0, 10/11/09

SCORELESS FIRST HALF

By Jaguars — Jaguars 0, Tennessee 27, 10/27/16
(Final: Tennessee 36, Jacksonville 22)
By Opponents — Philadelphia 0, Jacksonville 17, 9/7/14
(Final: Philadelphia 34, Jacksonville 17)

SCORELESS SECOND HALF/OT

By Jaguars — Jaguars 0, Indianapolis 6, 10/4/15
(Final: Indianapolis 16, Jaguars 13)
By Opponents — Cleveland 0, Jaguars 17, 10/19/14
(Final: Jaguars 24, Cleveland 6)

400 TOTAL YARDS

By Jaguars — Jaguars at Kansas City, 449 total yards, 11/6/16
By Opponents — Tennessee vs. Jaguars, 494 total yards, 10/27/16

500 TOTAL YARDS

By Jaguars — Jaguars vs. Baltimore, 519 total yards, 9/20/98
By Opponents — New Orleans vs. Jaguars, 537 total yards, 12/27/15

50 POINTS SCORED

By Jaguars — Jaguars vs. Indianapolis, 51 points (51-16), 12/13/15
By Opponents — New England vs. Jaguars, 51 points (51-17), 9/27/15



OFFENSE

100 YARDS RUSHING

By Jaguars — Chris Ivory at Kansas City (107 yards), 11/6/16
By Opponents — DeMarco Murray of Tennessee (123 yards), 10/27/16

200 YARDS RUSHING

By Jaguars — Fred Taylor at Pittsburgh (234 yards), 11/19/00
By Opponents — Chris Johnson of Tennessee (228 yards), 11/1/09

300 YARDS PASSING

By Jaguars — Blake Bortles at Tennessee (337 yards), 10/27/16
By Opponents — Drew Brees of New Orleans (412 yards), 12/27/15

400 YARDS PASSING

By Jaguars — Mark Brunell vs. St. Louis (421 yards), 9/10/00
By Opponents — Drew Brees of New Orleans (412 yards), 12/27/15

100 YARDS RECEIVING

By Jaguars — Allen Robinson vs. Houston (107 yards), 11/13/16
By Opponents — Cameron Meredith of Chicago (113 yards), 10/16/16

200 YARDS RECEIVING

By Jaguars — Justin Blackmon at Houston (236 yards), 11/18/12
By Opponents — Josh Gordon of Cleveland (261 yards), 12/01/13

100 YARDS RUSHING IN A HALF

By Jaguars — Maurice Jones-Drew at Tennessee (107 in 2nd half), 12/5/10
By Opponents — Rashard Mendenhall of Pittsburgh (113 in 1st half), 10/16/11

TWO 100-YARD RUSHERS IN SAME GAME

By Jaguars — R. Jennings (109 yards) & M. Jones-Drew (101 yards) vs. Oakland, 12/12/10
By Opponents — None



OFFENSE

100 YARDS RECEIVING IN A HALF

By Jaguars — Allen Robinson at New Orleans (149 in 2nd half), 12/27/15
By Opponents — Brandin Cooks of New Orleans (107 in 1st half), 12/27/15

TWO 100-YARD RECEIVERS IN SAME GAME

By Jaguars — A. Robinson (151 yards, TD) & A. Hurns (106 yards, 2 TDs) at New Orleans, 12/27/15
By Opponents — R. Matthews (115 yards) & J. Landry (110 yards) of Miami, 9/20/15

30 COMPLETIONS IN A GAME

By Jaguars — Blake Bortles vs. Houston (32-of-49 passes), 11/13/16
By Opponents — Brian Hoyer of Chicago (30-of-49 passes), 10/16/16

THREE TOUCHDOWN PASSES

By Jaguars — Blake Bortles at Tennessee, 10/27/16
By Opponents — Philip Rivers of San Diego, 9/18/16

FOUR TOUCHDOWN PASSES

By Jaguars — Blake Bortles at New Orleans, 12/27/15
By Opponents — Philip Rivers of San Diego, 9/18/16

FIVE TOUCHDOWN PASSES

By Jaguars — Blake Bortles at Tennessee, 12/6/15
By Opponents — Drew Brees of New Orleans, 12/27/15

TWO TOUCHDOWN RECEPTIONS

By Jaguars — Allen Robinson vs. Baltimore, 9/25/16
By Opponents — Travis Benjamin of San Diego, 9/18/16

THREE TOUCHDOWN RECEPTIONS

By Jaguars — Allen Robinson at Tennessee, 12/6/15
By Opponents — Randy Moss of New England, 12/27/09

TWO TOUCHDOWNS RUSHING

By Jaguars — Denard Robinson vs. Jacksonville, 11/9/14
By Opponents — Tim Hightower of New Orleans, 12/27/15

THREE TOUCHDOWNS RUSHING

By Jaguars — Maurice Jones-Drew vs. St. Louis, 10/18/09
By Opponents — LeGarrette Blount of New England, 9/27/15

LAST TIME IT HAPPENED



DEFENSE

INTERCEPTED PASS RETURNED FOR A TOUCHDOWN

By Jaguars — Telvin Smith (26 yards) vs. Buffalo, 10/25/15
By Opponents — Kareem Jackson of Houston (42 yards), 11/13/16

FUMBLE RETURNED FOR A TOUCHDOWN

By Jaguars — Andre Branch vs. Indianapolis (49 yards), 12/13/15
By Opponents — Wesley Woodyard of Tennessee (3 yards), 12/6/15

TWO FORCED FUMBLES

By Jaguars — Andre Branch at Philadelphia, 9/7/14
By Opponents — John Abraham of Atlanta, 12/15/11

TWO SACKS

By Jaguars — Dante Fowler Jr. at San Diego (2.0), 9/18/16
By Opponents — Dee Ford of Kansas City (2.0), 11/6/16

THREE SACKS

By Jaguars — Chris Clemons at Indianapolis (3.0), 11/23/14
By Opponents — W. Mercilus (3.5) & J. Watt of Houston (3.0), 1/3/16

TWO INTERCEPTIONS

By Jaguars — Davon House at Baltimore, 11/15/15
By Opponents — Casey Hayward of San Diego, 9/18/16

SAFETY

By Jaguars — Holding penalty on Dallas' K. Wilber enforced in the end zone, 11/9/14
By Opponents — J.J. Watt of Houston (Sacked QB B. Bortles in the end zone), 12/29/14



SPECIAL TEAMS

FIVE FIELD GOALS

By Jaguars — Josh Scobee at Buffalo, 10/10/10
By Opponents — Jeff Reed of Pittsburgh, 12/1/02 (six field goals)

55-YARD FIELD GOAL

By Jaguars — Jason Myers vs. Miami (58 yards), 9/20/15
By Opponents — Blair Walsh of Minnesota (55 yards), 9/9/12

50-YARD FIELD GOAL

By Jaguars — Jason Myers vs. Houston (54 yards), 11/13/16
By Opponents — Cairo Santos of Kansas City (51 yards), 11/6/16

KICKOFF RETURN FOR A TOUCHDOWN

By Jaguars — Maurice Jones-Drew (100 yards) at New Orleans, 11/4/07
By Opponents — Tyjaun Hagler of Indianapolis (41 yards), 12/19/10

PUNT RETURN FOR A TOUCHDOWN

By Jaguars — Rashad Greene (73 yards) vs. Indianapolis, 12/13/15
By Opponents — Darius Reynaud of Tennessee (81 yards), 12/30/12

BLOCKED FIELD GOAL ATTEMPT

By Jaguars — Tyson Alualu at New Orleans (Kai Forbath), 9/27/15
By Opponents — Brent Urban of Baltimore (Jason Myers), 9/25/16

BLOCKED FIELD GOAL RETURNED FOR A TOUCHDOWN

By Jaguars — Chris Hudson (58 yards) vs. Pittsburgh, 9/22/97
By Opponents — Antrel Rolle of Arizona (83 yards), 9/20/09

BLOCKED PUNT RETURNED FOR A TOUCHDOWN

By Jaguars — Mike Harris (19 yards) at Tennessee, 12/30/12
By Opponents — Kamar Aiken of Baltimore (11 yards), 12/14/14

BLOCKED PUNT

By Jaguars — Hayes Pullard III vs. San Diego, 11/29/15
By Opponents — Darian Stewart of Baltimore (Bryan Anger), 12/14/14

BLOCKED EXTRA POINT

By Jaguars — Tony Brackens vs. Cincinnati (Doug Pelfrey), 10/5/97
By Opponents — Bernard Pollard of Tennessee (Josh Scobee), 12/22/13

TWO-POINT CONVERSION MADE

By Jaguars — B. Bortles pass to A. Robinson vs. Houston, 11/13/16
By Opponents — J. Winston pass to V. Jackson of Tampa Bay, 10/11/15

TWO-POINT CONVERSION FAILED

By Jaguars — Blake Bortles at New Orleans (pass failed), 12/27/15
By Opponents — Joe Flacco of Baltimore (pass failed), 11/15/15

RECOVERED OWN ONSIDE KICK

By Jaguars — at Baltimore (J. Cyprien), 12/14/14
By Opponents — vs. Houston (Q. Demps), 12/27/11

JAGUARS 2016 REPORT

JACKSONVILLE JAGUARS / WEEK 10 / THROUGH MONDAY, NOVEMBER 14, 2016

WON 2, LOST 7				* RUSHING		No.	Yds	Avg	Long	TD		
09/11	L 23-27	Green Bay	63,179	Yeldon	79	285	3.6	16	1			
09/18	L 14-38	at San Diego	52,165	Ivory	67	267	4.0	42	1			
09/25	L 17-19	Baltimore	60,127	Bortles	36	210	5.8	26	1			
10/02	W 30-27	Indianapolis	83,764	Lee	2	17	8.5	11	0			
10/16	W 17-16	at Chicago	61,054	D. Robinson	4	14	3.5	7	0			
10/23	L 16-33	Oakland	62,614	TEAM	188	793	4.2	42	3			
10/27	L 22-36	at Tennessee	61,619	OPPONENTS	266	1116	4.2	45	9			
11/06	L 14-19	at Kansas City	73,294	* RECEIVING	No.	Yds	Avg	Long	TD			
11/13	L 21-24	Houston	62,091	A. Robinson	48	549	11.4	35	5			
11/20		at Detroit		Lee	38	492	12.9	51	0			
11/27		at Buffalo		Hurns	33	456	13.8	42t	2			
12/04		Denver		Yeldon	32	201	6.3	17	1			
12/11		Minnesota		Thomas	27	269	10.0	24	4			
12/18		at Houston		Lewis	18	153	8.5	37	1			
12/24		Tennessee		Ivory	9	31	3.4	9	0			
01/01		at Indianapolis		Koyack	8	76	9.5	15	0			
		Jax	Opp.	Benn	5	116	23.2	51t	1			
TOTAL FIRST DOWNS		191	178	Greene	5	32	6.4	9	0			
	Rushing	37	63	Walters	2	14	7.0	7t	1			
	Passing	130	92	C. Grant	1	15	15.0	15t	1			
	Penalty	24	23	Sterling	1	10	10.0	10	0			
	3rd Down: Made/Att	42/119	58/136	D. Robinson	1	7	7.0	7	0			
	3rd Down Pct.	35.3	42.6	TEAM	228	2421	10.6	51t	16			
	4th Down: Made/Att	5/11	4/8	OPPONENTS	199	1935	9.7	64t	14			
	4th Down Pct.	45.5	50.0	* INTERCEPTIONS	No.	Yds	Avg	Long	TD			
POSSESSION AVG.		27:53	32:07	Gipson	1	30	30.0	30	0			
TOTAL NET YARDS		3090	2949	Ngakoue	1	9	9.0	9	0			
	Avg. Per Game	343.3	327.7	Posluszny	1	0	0.0	0	0			
	Total Plays	589	592	TEAM	3	39	13.0	30	0			
	Avg. Per Play	5.2	5.0	OPPONENTS	11	165	15.0	42t	1			
NET YARDS RUSHING		793	1116	* PUNTING	No.	Yds	Avg	Net	TB	In	Lg	B
	Avg. Per Game	88.1	124.0	Nortman	40	1893	47.3	39.7	5	11	78	0
	Total Rushes	188	266	TEAM	40	1893	47.3	39.7	5	11	78	0
NET YARDS PASSING		2297	1833	OPPONENTS	41	1929	47.0	42.8	1	18	60	0
	Avg. Per Game	255.2	203.7	* PUNT RETURNS	Ret	FC	Yds	Avg	Long	TD		
	Sacked/Yards Lost	21/124	16/102	Greene	17	2	117	6.9	42	0		
	Gross Yards	2421	1935	Walters	5	5	34	6.8	12	0		
	Att./Completions	380/228	310/199	Lee	2	3	3	1.5	3	0		
	Completion Pct.	60.0	64.2	TEAM	24	10	154	6.4	42	0		
	Had Intercepted	11	3	OPPONENTS	17	6	206	12.1	57	0		
PUNTS/AVERAGE		40/47.3	41/47.0	* KICKOFF RETURNS	No.	Yds	Avg	Long	TD			
NET PUNTING AVG.		40/39.7	41/42.8	C. Grant	12	256	21.3	32	0			
PENALTIES/YARDS		75/723	63/605	Lee	11	268	24.4	45	0			
FUMBLES/BALL LOST		13/8	8/2	Benn	2	16	8.0	16	0			
TOUCHDOWNS		19	24	TEAM	25	540	21.6	45	0			
	Rushing	3	9	OPPONENTS	8	141	17.6	39	0			
	Passing	16	14	* FIELD GOALS	1-19	20-29	30-39	40-49	50+			
	Returns	0	1	Myers	0/0	3/3	3/3	5/5	2/5			
* SCORE BY PERIODS	Q1	Q2	Q3	Q4	OT	PTS	TEAM	0/0	3/3	3/3	5/5	2/5
TEAM	21	43	27	83	0	174	OPPONENTS	0/0	8/8	7/7	4/5	5/6
OPPONENTS	51	91	45	52	0	239	Myers: (26G, 39G, 50G) (54N) (49G, 52B) (22G, 46G, 49G)					
* SCORING	TD-Ru	Pa	Rt	K-PAT	FG	S	PTS	(30G) (23G, 37G, 44G) () (54N) (54G, 44G)				
Myers	0	0	0	0	17/17	13/16	0	56	OPP: (25G, 20G) (25G) (43G, 42G, 37G, 53G) (53G, 49G)			
A. Robinson	5	0	5	0			0	32	(36G, 24G, 32G) (26G, 32G, 44G, 52G) (32G, 22G, 33G) (26G,			
Thomas	4	0	4	0			0	24	51G, 24G, 36G) (49N, 50N, 51G)			
Hurns	2	0	2	0			0	12				
Yeldon	2	1	1	0			0	12				
Bortles	1	1	0	0			0	8				
Benn	1	0	1	0			0	6				
C. Grant	1	0	1	0			0	6				
Ivory	1	1	0	0			0	6				
Lewis	1	0	1	0			0	6				
Walters	1	0	1	0			0	6				
TEAM	19	3	16	0	17/17	13/16	0	174				
OPPONENTS	24	9	14	1	23/24	24/26	0	239				
2-Pt Conv: Bortles, A. Robinson, TM 2-2, OPP 0-0												
SACKS: Ngakoue 4, Fowler 2.5, Marks 2, Jackson 1.5, Posluszny 1.5, Alualu 1, Colvin 1, Odrick 1, C. Smith 1, Johnson 0.5, TM 16, OPP 21												
FUM/LOST: Bortles 4/3, Ivory 3/1, Yeldon 2/1, Greene 1/1, Lee 1/1, A. Robinson 1/0, Walters 1/1												
* PASSING	Att	Cmp	Yds	Cmp%	Yds/Att	TD	TD%	Int	Int%	Long	Sack/Lost	Rating
Bortles	380	228	2421	60.0	6.37	16	4.2	11	2.9	51t	21/124	80.6
TEAM	380	228	2421	60.0	6.37	16	4.2	11	2.9	51t	21/124	80.6
OPPONENTS	310	199	1935	64.2	6.24	14	4.5	3	1.0	64t	16/102	92.6

JAGUARS 2016 DEFENSE REPORT

Player	Tkl	Ast	Comb	Sack	Sk Yds	TFL	QH	Int	PD	FF	FR
Paul Posluszny	58	21	79	1.5	17	3	3	1	1	0	0
Telvin Smith	58	13	71	0	0	10	0	0	4	0	0
Johnathan Cyprien	53	16	69	0	0	0	0	0	1	0	1
Jalen Ramsey	31	7	38	0	0	1	1	0	1	0	0
Prince Amukamara	25	0	25	0	0	1	0	0	3	0	0
Dante Fowler	15	7	22	2.5	15.5	3	5	0	2	0	0
Tashaun Gipson	19	1	20	0	0	0	0	1	1	0	0
Aaron Colvin	15	3	18	1	7	2	1	0	0	0	0
Malik Jackson	15	2	17	1.5	11.5	4	7	0	2	0	0
Tyson Alualu	12	4	16	1	8	3	2	0	0	0	0
Yannick Ngakoue	13	2	15	4	20	2	9	1	2	3	0
Abry Jones	12	3	15	0	0	2	0	0	0	0	0
Davon House	12	2	14	0	0	0	0	0	0	0	0
Myles Jack	10	1	11	0	0	0	1	0	1	0	0
Dan Skuta	10	1	11	0	0	1	0	0	1	0	0
Roy Miller	10	0	10	0	0	1	1	0	0	0	0
Sen'Derrick Marks	8	2	10	2	14	4	6	0	0	0	0
Jared Odrick	6	3	9	1	0	0	1	0	0	0	0
Dwayne Gratz	5	0	5	0	0	0	0	0	0	0	0
Josh Johnson	3	2	5	0.5	5	0	1	0	1	0	0
Chris Smith	4	0	4	1	4	1	1	0	0	0	0
Sheldon Day	4	0	4	0	0	3	0	0	0	0	0
Richard Ash	1	3	4	0	0	0	0	0	0	0	0
Hayes Pullard	1	1	2	0	0	0	0	0	0	0	0
Team Totals	401	94	495	16	102	41	39	3	20	3	1

LIONS 2016 REPORT

DETROIT LIONS / WEEK 10 / THROUGH MONDAY, NOVEMBER 14, 2016

Game	Score	Opp.	Player	Team	No.	Yds	Avg	Long	TD
WON 5,	LOST 4			* RUSHING					
09/11 W	39-35	at Indianapolis	65,566	Riddick	75	297	4.0	42	1
09/18 L	15-16	Tennessee	58,466	Forsett LG	44	136	3.1	11	0
09/25 L	27-34	at Green Bay	78,411	Forsett TM	13	38	2.9	9	0
10/02 L	14-17	at Chicago	60,841	Stafford	21	126	6.0	24	0
10/09 W	24-23	Philadelphia	58,047	Zenner	36	110	3.1	19	1
10/16 W	31-28	Los Angeles	56,018	D. Washington	28	102	3.6	28	1
10/23 W	20-17	Washington	60,461	Abdullah	18	101	5.6	24	0
10/30 L	13-20	at Houston	71,882	Tate	7	4	0.6	11	0
11/06 W	22-16 OT	at Minnesota	66,807	M. Jones	1	3	3.0	3	0
11/20	Jacksonville			TEAM	199	781	3.9	42	3
11/24	Minnesota			OPPONENTS	224	963	4.3	67	4
12/04	at New Orleans			* RECEIVING					
12/11	Chicago			Tate	49	513	10.5	61	2
12/18	at New York Giants			M. Jones	37	661	17.9	73t	4
12/26	at Dallas			Boldin	35	286	8.2	24t	5
01/01	Green Bay			Riddick	35	273	7.8	23	4
	Det.	Opp.		Ebron	32	381	11.9	34	1

Category	Det.	Opp.	Player	Team	No.	Yds	Avg	Long	TD
TOTAL FIRST DOWNS	185	196	Forsett LG		13	51	3.9	10	0
Rushing	44	63	Forsett TM		2	15	7.5	8	0
Passing	117	116	Roberts		6	76	12.7	27	1
Penalty	24	17	Zenner		6	69	11.5	22	0
3rd Down: Made/Att	46/105	56/115	Abdullah		5	57	11.4	18	1
3rd Down Pct.	43.8	48.7	Harbor LG		3	19	6.3	9	0
4th Down: Made/Att	5/6	3/6	Harbor TM		3	19	6.3	9	0
4th Down Pct.	83.3	50.0	Wick		2	18	9.0	13	0
POSSESSION AVG.	29:30	30:30	D. Washington		2	5	2.5	8	0

Category	Det.	Opp.	Player	Team	No.	Yds	Avg	Long	TD
TOTAL NET YARDS	3040	3297	TEAM		214	2373	11.1	73t	18
Avg. Per Game	337.8	366.3	OPPONENTS		232	2449	10.6	64	20
Total Plays	537	557	* INTERCEPTIONS						
Avg. Per Play	5.7	5.9	Slay		1	11	11.0	11	0
NET YARDS RUSHING	781	963	Bademosi		1	3	3.0	3	0
Avg. Per Game	86.8	107.0	Bush		1	0	0.0	0	0
Total Rushes	199	224	Quin		1	0	0.0	0	0

Category	Det.	Opp.	Player	Team	No.	Yds	Avg	Net	TB	In	Lg	B
NET YARDS PASSING	2259	2334	TEAM		4	14	3.5	11	0			
Avg. Per Game	251.0	259.3	OPPONENTS		5	85	17.0	44	0			
Sacked/Yards Lost	20/114	20/115	* PUNTING									
Gross Yards	2373	2449	Martin		34	1693	49.8	45.4	1	11	63	0
Att./Completions	318/214	313/232	TEAM		34	1693	49.8	45.4	1	11	63	0
Completion Pct.	67.3	74.1	OPPONENTS		27	1221	45.2	36.8	4	10	59	0
Had Intercepted	5	4	* PUNT RETURNS									
RETURNS			Ret	FC	Yds	Avg	Long	TD				
PUNTS/AVERAGE	34/49.8	27/45.2	Roberts		11	8	147	13.4	85t	1		
NET PUNTING AVG.	34/45.4	27/36.8	TEAM		11	8	147	13.4	85t	1		

Category	Det.	Opp.	Player	Team	No.	Yds	Avg	Long	TD		
PENALTIES/YARDS	66/612	69/524	OPPONENTS		20	8	130	6.5	19	0	
FUMBLES/BALL LOST	2/1	9/3	* KICKOFF RETURNS								
TOUCHDOWNS	22	24	Roberts		20	432	21.6	42	0		
Rushing	3	4	D. Washington		2	46	23.0	25	0		
Passing	18	20	TEAM		22	478	21.7	42	0		
Returns	1	0	OPPONENTS		13	265	20.4	32	0		

* SCORE BY PERIODS	Q1	Q2	Q3	Q4	OT	PTS	* FIELD GOALS	1-19	20-29	30-39	40-49	50+
TEAM	43	54	34	68	6	205	Prater	0/0	4/4	2/2	6/9	4/4
OPPONENTS	28	67	44	67	0	206	TEAM	0/0	4/4	2/2	6/9	4/4

* SCORING	TD	Ru	Pa	Rt	K	PAT	FG	S	PTS	OPPONENTS	TD	Yds	Avg	Long	TD	
Prater	0	0	0	0	19	/20	16	/19	0	67	Prater:	(43G)	(42G,27G)	(42G,43N,50G)	(50G,21G)	
Boldin	5	0	5	0			0	30	(29G)	(34G)	(49N,43G,27G)	(49N,47G,34G)	(47G,53G,			
Riddick	5	1	4	0			0	30	58G)		OPP:	(50G,40G)	(51N,46G)	(36G,46G)	(50N,25G)	(50G,
M. Jones	4	0	4	0			0	24	33G,49G)	(45N,38G)	(33G,36G)	(33G,46B)				
Tate	2	0	2	0			0	14								
Roberts	2	0	1	1			0	12								
Abdullah	1	0	1	0			0	6								
Ebron	1	0	1	0			0	6								
D. Washington	1	1	0	0			0	6								
Zenner	1	1	0	0			0	6								
Taylor	0	0	0	0			1	2								

2-Pt Conv: Tate, TM 1-1, OPP 1-2
 SACKS: Hyder 7, Taylor 3.5, Bryant LG 3,
 Bryant TM 3, A. Robinson 2, Ngata 1.5,
 Bush 1, Slay 1, Thornton 1, TM 20, OPP 20
 FUM/LOST: Stafford 2/1

* PASSING	Att	Cmp	Yds	Cmp%	Yds/Att	TD	TD%	Int	Int%	Long	Sack/Lost	Rating
Stafford	318	214	2373	67.3	7.46	18	5.7	5	1.6	73t	20/114	101.6
TEAM	318	214	2373	67.3	7.46	18	5.7	5	1.6	73t	20/114	101.6
OPPONENTS	313	232	2449	74.1	7.82	20	6.4	4	1.3	64	20/115	112.4



ROSTER INFORMATION
REGULAR SEASON WEEK 11 AT DETROIT

JAGUARS 2016 ALPHABETICAL ROSTER

NO	NAME	POS	HT	WT	DOB	AGE	EXP	COLLEGE	HOMETOWN	HOW ACQ
10	Allen, Brandon	QB	6-2	219	9/5/92	24	R	Arkansas	Fayetteville, Ark.	D6b-'16
93	Alualu, Tyson	DE	6-3	304	5/12/87	29	7	California	Honolulu, Hawaii	D1-'10
21	Amukamara, Prince	CB	6-0	202	6/6/89	27	6	Nebraska	Leominster, Mass.	UFA (NYG)-'16
94	Ash, Richard	DT	6-3	325	8/4/92	24	1	Western Michigan	Pahokee, Fla.	FA-'16
68	Beachum, Kelvin	OT	6-3	316	6/8/89	27	5	Southern Methodist	Mexia, Texas	UFA (Pit.)-'16
17	Benn, Arrelious	WR	6-2	222	9/8/88	28	6	Illinois	Washington, D.C.	FA-'16
5	Bortles, Blake	QB	6-5	239	4/28/92	24	3	Central Florida	Oviedo, Fla.	D1-'14
59	Brown, Arthur	LB	6-0	240	6/17/90	26	4	Kansas State	Wichita, Kan.	W (Bal.)-'16
60	Cann, A.J.	G	6-3	317	10/23/91	25	2	South Carolina	Bamberg, S.C.	D3-'15
22	Colvin, Aaron	CB	6-0	193	10/2/91	25	3	Oklahoma	Tulsa, Okla.	D4-'14
37	Cyprien, Johnathan	S	6-0	217	7/29/90	26	4	Florida International	North Miami Beach, Fla.	D2-'13
92	Day, Sheldon	DT	6-1	285	7/1/94	22	R	Notre Dame	Indianapolis, Ind.	D4-'16
56	Fowler Jr., Dante	DE	6-3	250	8/3/94	22	2	Florida	St. Petersburg, Fla.	D1-'15
39	Gipson, Tashaun	FS	5-11	210	8/7/90	26	5	Wyoming	Dallas, Texas	UFA (Cle.)-'16
30	Grant, Corey	RB	5-11	204	12/19/91	24	2	Auburn	Opelika, Ala.	FA-'15
13	Greene Sr., Rashad	WR	5-11	190	9/23/92	24	2	Florida State	Albany, Ga.	D5-'15
79	Harris, Bryce	OL	6-6	300	1/16/89	27	4	Fresno State	Bakersfield, Calif.	FA-'16
7	Henne, Chad	QB	6-3	219	7/2/85	31	9	Michigan	Wyomissing, Pa.	UFA (Mia.)-'12
31	House, Davon	CB	6-0	200	7/10/89	27	6	New Mexico State	Palmdale, Calif.	UFA (G.B.)-'15
88	Hurns, Allen	WR	6-3	201	11/12/91	25	3	Miami (Fla.)	Miami, Fla.	FA-'14
33	Ivory, Chris	RB	6-0	224	3/22/88	28	7	Tiffin	Longview, Texas	UFA (NYJ)-'16
44	Jack, Myles	LB	6-1	247	9/3/95	21	R	UCLA	Scottsdale, Ariz.	D2-'16
90	Jackson, Malik	DL	6-5	300	1/11/90	26	5	Tennessee	Van Nuys, Calif.	UFA (Den.)-'16
29	Johnson, Josh	CB	5-10	195	9/10/90	26	1	Purdue	Dade City, Fla	FA-'16
95	Jones, Abry	DT	6-4	318	9/8/91	25	4	Georgia	Warner Robins, Ga.	FA-'13
83	Koyack, Ben	TE	6-5	269	4/9/93	23	1	Notre Dame	Oil City, Pa.	D7-'15
11	Lee, Marqise	WR	6-0	200	11/25/91	24	3	Southern California	Inglewood, Calif.	D2-'14
89	Lewis, Mercedes	TE	6-6	280	5/19/84	32	11	UCLA	Long Beach, Calif.	D1-'06
65	Linder, Brandon	C	6-6	309	1/25/92	24	3	Miami (Fla.)	Southwest Ranches, Fla.	D3-'14
99	Marks, Sen'Derrick	DT	6-2	309	2/23/87	29	8	Auburn	Mobile, Ala.	UFA (Ten.)-'13
2	Myers, Jason	K	5-10	195	5/12/91	25	2	Marist	Chula Vista, Calif.	FA-'15
91	Ngakoué, Yannick	DE	6-2	246	3/31/95	21	R	Maryland	Bowie, Md.	D3-'16
3	Nortman, Brad	P	6-2	218	9/12/89	27	5	Wisconsin	Brookfield, Wis.	UFA (Car.)-'16
75	Odrick, Jared	DL	6-5	298	12/31/87	28	7	Penn State	Lebanon County, Pa.	UFA (Mia.)-'15
77	Omameh, Patrick	OL	6-4	316	12/29/89	26	4	Michigan	Columbus, Ohio	FA-'16
78	Parnell, Jermeý	OT	6-6	323	7/20/86	30	6	Mississippi	Blytheville, Ark.	UFA (Dal.)-'15
51	Posluszny, Paul	LB	6-2	232	10/10/84	32	10	Penn State	Aliquippa, Pa.	UFA (Buf.)-'11
52	Pullard III, Hayes	LB	6-0	233	4/18/92	24	2	Southern California	Los Angeles, Calif.	PS (Cle.)-'15
20	Ramsey, Jalen	CB	6-2	211	10/24/94	22	R	Florida State	Smyrna, Tenn.	D1-'16
64	Reed, Chris	G	6-5	310	7/22/92	24	1	Minnesota State	Omaha, Neb.	FA-'15
15	Robinson, Allen	WR	6-3	218	8/24/93	23	3	Penn State	Southfield, Mich.	D2a-'14
16	Robinson, Denard	RB	6-0	213	9/22/90	26	4	Michigan	Deerfield Beach, Fla.	D5-'13
69	Shatley, Tyler	G	6-3	306	5/5/91	25	2	Clemson	Icard, N.C.	FA-'14
55	Skuta, Dan	LB	6-2	252	4/21/86	30	8	Grand Valley State	Flint, Mich.	UFA (S.F.)-'15
98	Smith, Chris	DE	6-1	262	2/11/92	24	3	Arkansas	Mount Ulla, N.C.	D5b-'14
50	Smith, Telvin	LB	6-3	218	4/11/91	25	3	Florida State	Valdosta, Ga.	D5a-'14
87	Sterling, Neal	TE	6-4	254	1/14/92	24	2	Monmouth	Belmar, N.J.	D7a-'15
80	Thomas, Julius	TE	6-5	256	6/27/88	28	6	Portland State	Stockton, Calif.	UFA (Den.)-'15
25	Thompson, Peyton	FS	5-10	189	9/26/90	26	2	San Jose State	Sacramento, Calif.	FA-'14
46	Tinker, Carson	LS	6-0	239	11/15/89	27	4	Alabama	Murfreesboro, Tenn.	FA-'13
81	Walters, Bryan	WR	6-0	195	11/4/87	29	5	Cornell	Bothell, Wash.	FA-'16
47	Wilson, Jarrod	S	6-2	209	2/9/94	22	R	Michigan	Arkon, Ohio	FA-'16
24	Yeldon, T.J.	RB	6-1	223	10/2/93	23	2	Alabama	Daphne, Ala.	D2-'15

Head Coach: Gus Bradley

Assistants: John Benton (assistant offensive line), Daniel Bullocks (assistant defensive backs), John Donovan (offensive quality control) Nathaniel Hackett (offensive coordinator), Alex Hampton (strength associate), Scottie Hazelton (assistant linebackers), Monte Kiffin (defensive assistant), Jess Langvardt (strength associate), Mike Mallory (special teams coordinator), Doug Marrone (assistant head coach-offense/offensive line), Ron Middleton (tight ends/assistant special teams), Tom Myslinski (strength and conditioning coordinator), Chris O'Hara (offensive coaches associate), Mike Rutenberg (defensive assistant), Robert Saleh (linebackers), Cedric Scott (assistant strength coach), Dan Shamash (defensive quality control), Kelly Skipper (running backs), Matt Smiley (assistant special teams coach), Tony Sorrentino (assistant wide receivers coach), Jerry Sullivan (wide receivers), DeWayne Walker (defensive backs), Todd Wash (defensive coordinator), Aaron Whitecotton (assistant defensive line), Tyler Wolf (assistant to head coach).

JAGUARS 2016 NUMERICAL ROSTER

11/15/2016

NO	NAME	POS	HT	WT	DOB	AGE	EXP	COLLEGE	HOMETOWN	HOW ACQ
2	Jason Myers	K	5-10	195	5/12/91	25	2	Marist	Chula Vista, Calif.	FA-'15
3	Brad Nortman	P	6-2	218	9/12/89	27	5	Wisconsin	Brookfield, Wis.	UFA (Car.)-'16
5	Blake Bortles	QB	6-5	239	4/28/92	24	3	Central Florida	Oviedo, Fla.	D1-'14
7	Chad Henne	QB	6-3	219	7/2/85	31	9	Michigan	Wyomissing, Pa.	UFA (Mia.)-'12
10	Brandon Allen	QB	6-1	219	9/5/92	24	R	Arkansas	Fayetteville, Ark.	D6b-'16
11	Marqise Lee	WR	6-0	200	11/25/91	24	3	Southern California	Inglewood, Calif.	D2-'14
13	Rashad Greene Sr.	WR	5-11	190	9/23/92	24	2	Florida State	Albany, Ga.	D5-'15
15	Allen Robinson	WR	6-3	218	8/24/93	23	3	Penn State	Southfield, Mich.	D2a-'14
16	Denard Robinson	RB	6-0	213	9/22/90	26	4	Michigan	Deerfield Beach, Fla.	D5-'13
17	Arrelious Benn	WR	6-2	222	9/8/88	28	6	Illinois	Washington, D.C.	FA-'16
20	Jalen Ramsey	CB	6-1	211	10/24/94	22	R	Florida State	Smyrna, Tenn.	D1-'16
21	Prince Amukamara	CB	6-0	202	6/6/89	27	6	Nebraska	Leominster, Mass.	UFA (NYG.)-'16
22	Aaron Colvin	CB	6-0	193	10/2/91	25	3	Oklahoma	Tulsa, Okla.	D3-'14
24	T.J. Yeldon	RB	6-1	223	10/2/93	23	2	Alabama	Daphne, Ala.	D2-'15
25	Peyton Thompson	FS	5-10	189	9/26/90	26	2	San Jose State	Sacramento, Calif.	FA-'14
29	Josh Johnson	DB	5-10	195	9/10/90	26	1	Purdue	Dade City, Fla.	FA-'16
30	Corey Grant	RB	5-11	204	12/19/91	24	2	Auburn	Opelika, Ala.	FA-'15
31	Davon House	CB	6-0	200	7/10/89	27	6	New Mexico State	Palmdale, Calif.	UFA (G.B.)-'15
33	Chris Ivory	RB	6-0	224	3/22/88	28	7	Tiffin	Longview, Texas	UFA (NYJ.)-'16
37	Johnathan Cyprien	S	6-0	217	7/29/90	26	4	Florida International	North Miami Beach, Fla.	D2-'13
39	Tashuan Gipson	FS	5-11	210	8/7/90	26	5	Wyoming	Dallas, Texas	UFA (Cle.)-'16
44	Myles Jack	LB	6-1	247	9/3/95	21	R	UCLA	Scottsdale, Ariz.	D2-'16
46	Carson Tinker	LS	6-0	239	11/15/89	27	4	Alabama	Murfreesboro, Tenn.	FA-'13
47	Jarrold Wilson	S	6-2	209	1/23/94	22	R	Michigan	Arkon, Ohio	FA-'16
50	Telvin Smith	LB	6-3	218	4/11/91	25	3	Florida State	Valdosta, Ga.	D5a-'14
51	Paul Posluszny	LB	6-2	232	10/10/84	32	10	Penn State	Aliquippa, Pa.	UFA (Buf.)-'11
52	Hayes Pullard III	LB	6-0	233	4/18/92	24	2	Southern California	Los Angeles, Calif.	PS (Cle.)-'15
55	Dan Skuta	LB	6-2	252	4/21/86	30	8	Grand Valley State	Flint, Mich.	UFA (S.F.)-'15
56	Dante Fowler Jr.	DE	6-3	250	8/3/94	22	2	Florida	St. Petersburg, Fla.	D1-'15
59	Arthur Brown	LB	6-0	240	6/17/90	26	4	Kansas State	Wichita, Kan.	W (Bal.)-'16
60	A.J. Cann	G	6-3	317	10/23/91	25	2	South Carolina	Bamberg, S.C.	D3-'15
64	Chris Reed	G	6-5	310	7/22/92	24	1	Minnesota State	Omaha, Neb.	FA-'15
65	Brandon Linder	C	6-6	309	1/25/92	24	3	Miami (Fla.)	Southwest Ranches, Fla.	D3-'14
68	Kelvin Beachum	OT	6-3	316	6/8/89	27	5	Southern Methodist	Mexia, Texas	UFA (Pit.)-'16
69	Tyler Shatley	G	6-3	306	5/5/91	25	2	Clemson	Icard, N.C.	FA-'14
75	Jared Odrick	DL	6-5	298	12/31/87	28	7	Penn State	Lebanon County, Pa.	UFA (Mia.)-'15
77	Patrick Omoreh	OL	6-4	316	12/29/89	26	4	Michigan	Columbus, Ohio	FA-'16
78	Jermey Parnell	OT	6-6	323	7/20/86	30	7	Mississippi	Blytheville, Ark.	UFA (Dal.)-'15
79	Bryce Harris	OL	6-6	300	1/16/89	27	4	Fresno State	Bakersfield, Calif.	FA-'16
80	Julius Thomas	TE	6-5	256	6/27/88	28	6	Portland State	Stockton, Calif.	UFA (Den.)-'15
81	Bryan Walters	WR	6-0	195	11/4/87	29	5	Cornell	Bothell, Wash.	UFA (Sea.)-'15
83	Ben Koyack	TE	6-5	269	4/9/93	23	1	Notre Dame	Oil City, Pa.	D7-'15
87	Neal Sterling	TE	6-4	254	1/14/92	24	2	Monmouth	Belmar, N.J.	D7a-'15
88	Allen Hurns	WR	6-3	201	11/12/91	25	3	Miami (Fla.)	Miami, Fla.	FA-'14
89	Mercedes Lewis	TE	6-6	280	5/19/84	32	11	UCLA	Long Beach, Calif.	D1-'06
90	Malik Jackson	DL	6-5	300	1/11/90	26	5	Tennessee	Van Nuys, Calif.	UFA (Den.)-'16
91	Yannick Ngakoue	DE	6-2	246	3/31/95	21	R	Maryland	Bowie, Md.	D3-'16
92	Sheldon Day	DT	6-1	285	7/1/94	22	R	Notre Dame	Indianapolis, Ind.	D4-'16
93	Tyson Alualu	DE	6-3	304	5/12/87	29	7	California	Honolulu, Hawaii	D1-'10
94	Richard Ash	DT	6-3	325	8/4/92	24	1	Western Michigan	Pahokee, Fla.	FA-'16
95	Abry Jones	DT	6-4	318	9/8/91	25	4	Georgia	Warner Robins, Ga.	FA-'13
98	Chris Smith	DE	6-1	262	2/11/92	24	3	Arkansas	Mount Ulla, N.C.	D5b-'14
99	Sen'Derrick Marks	DT	6-2	309	2/23/87	29	8	Auburn	Mobile, Ala.	UFA (Ten.)-'13

Practice Squad

12	Tony Washington	WR	5-11	197	10/18/90	26	2	Appalachian State	High Point, N.C.	PS-'16
14	Shane Wynn	WR	5-6	166	11/15/92	24	1	Indiana	Cleveland, Ohio	PS-'16
26	Doran Grant	CB	5-10	200	11/30/92	23	2	Ohio State	Akron, Ohio	PS-'16
34	Bronson Hill	RB	5-10	215	1/2/93	23	1	Eastern Michigan	Grand Rapids, Mich.	PS-'16
35	Akeem Davis	DB	6-1	200	12/25/89	26	3	Memphis	Laurel, Miss.	PS-'16
48	Alex Ellis	TE	6-4	253	2/10/93	23	R	Tennessee	Salisbury, Md.	PS-'16
53	Sean Porter	LB	6-1	231	1/12/91	25	3	Texas A&M	Schertz, Texas	PS-'16
67	Rashod Hill	OT	6-6	303	1/25/94	22	R	Southern Mississippi	Jacksonville, Fla.	PS-'16
73	Jermiah Poutasi	OL	6-5	335	8/7/94	22	2	Utah	Las Vegas, Nev.	PS-'16
74	Louis Nix	DT	6-2	331	7/31/91	25	3	Notre Dame	Jacksonville, Fla.	PS-'16

JAGUARS BY EXPERIENCE

NO	NAME	POS	HT	WT	DOB	AGE	EXP	COLLEGE	HOMETOWN
11th Year (1)									
89	Lewis, Mercedes	TE	6-6	280	5/19/84	32	11	UCLA	Long Beach, Calif.
10th Year (1)									
51	Posluszny, Paul	LB	6-2	232	10/10/84	32	10	Penn State	Aliquippa, Pa.
9th Year (1)									
7	Henne, Chad	QB	6-3	219	7/2/85	31	9	Michigan	Wyomissing, Pa.
8th Year (2)									
99	Marks, Sen'Derrick	DT	6-2	309	2/23/87	29	8	Auburn	Mobile, Ala.
55	Skuta, Dan	LB	6-2	252	4/21/86	30	8	Grand Valley State	Burton, Mich.
7th Year (2)									
93	Alualu, Tyson	DE	6-3	304	5/12/87	29	7	California	Honolulu, Hawaii
33	Ivory, Chris	RB	6-0	224	3/22/88	28	7	Tiffin	Longview, Texas
6th Year (6)									
21	Amukamara, Prince	CB	6-0	202	6/6/89	27	6	Nebraska	Leominster, Mass.
17	Benn, Arrelious	WR	6-2	222	9/8/88	28	6	Illinois	Washington, D.C.
31	House, Davon	CB	6-0	200	7/10/89	27	6	New Mexico State	Palmdale, Calif.
75	Odrick, Jared	DL	6-5	298	12/31/87	28	6	Penn State	Lebanon County, Pa.
78	Parnell, Jermey	OT	6-6	323	7/20/86	30	6	Mississippi	Blytheville, Ark.
80	Thomas, Julius	TE	6-5	256	6/27/88	28	6	Portland State	Stockton, Calif.
5th Year (5)									
68	Beachum, Kelvin	OT	6-3	316	6/8/89	27	5	Southern Methodist	Mexia, Texas
39	Gipson, Tashaun	FS	5-11	210	8/7/90	26	5	Wyoming	Dallas, Texas
90	Jackson, Malik	DL	6-5	300	1/11/90	26	5	Tennessee	Van Nuys, Calif.
3	Nortman, Brad	P	6-2	218	9/12/89	27	5	Wisconsin	Brookfield, Wis.
81	Walters, Bryan	WR	6-0	195	11/4/87	29	5	Cornell	Bothell, Wash.
4th Year (7)									
59	Brown, Arthur	LB	6-0	240	6/17/90	26	4	Kansas State	Wichita, Kan.
37	Cyprien, Johnathan	S	6-0	217	7/29/90	26	4	Florida International	N. Miami Beach, Fla.
79	Harris, Bryce	OL	6-6	300	1/16/89	27	4	Fresno State	Bakersfield, Calif.
95	Jones, Abry	DT	6-4	318	9/8/91	25	4	Georgia	Warner Robins, Ga.
77	Omameh, Patrick	OL	6-4	316	12/29/89	26	4	Michigan	Columbus, Ohio
16	Robinson, Denard	RB	6-0	213	9/22/90	26	4	Michigan	Deerfield Beach, Fla.
46	Tinker, Carson	LS	6-0	239	11/15/89	27	4	Alabama	Murfreesboro, Tenn.
3rd Year (8)									
5	Bortles, Blake	QB	6-5	239	4/28/92	24	3	Central Florida	Oviedo, Fla.
22	Colvin, Aaron	CB	6-0	193	10/2/91	25	3	Oklahoma	Tulsa, Okla.
88	Hurns, Allen	WR	6-3	201	11/12/91	25	3	Miami (Fla.)	Miami, Fla.
11	Lee, Marqise	WR	6-0	200	11/25/91	24	3	Southern California	Inglewood, Calif.
65	Linder, Brandon	G	6-6	309	1/25/92	24	3	Miami (Fla.)	Southwest Ranches, Fla.
15	Robinson, Allen	WR	6-3	218	8/24/93	28	3	Penn State	Southfield, Mich.
98	Smith, Chris	DE	6-1	262	2/11/92	24	3	Arkansas	Mount Ulla, N.C.
50	Smith, Telvin	LB	6-3	218	4/11/91	25	3	Florida State	Valdosta, Ga.
2nd Year (10)									
60	Cann, A.J.	G	6-2	317	10/23/91	25	2	South Carolina	Bamberg, S.C.
56	Fowler Jr., Dante	DE	6-3	250	8/3/94	22	2	Florida	St. Petersburg, Fla.
30	Grant, Corey	RB	5-11	204	12/19/91	24	2	Auburn	Opelika, Ala.
13	Greene Sr., Rashad	WR	5-11	190	9/23/92	24	2	Florida State	Albany, Ga.
2	Myers, Jason	K	5-10	195	5/12/91	25	2	Marist	Chula Vista, Calif.
52	Pullard III, Hayes	LB	6-0	233	4/18/92	24	2	Southern California	Los Angeles, Calif.
69	Shatley, Tyler	G	6-3	306	5/5/91	25	2	Clemson	Icard, N.C.
87	Sterling, Neal	TE	6-4	254	1/14/92	24	2	Monmouth	Belmar, N.J.
25	Thompson, Peyton	FS	6-0	189	9/26/90	26	2	San Jose State	Sacramento, Calif.
24	Yeldon, T.J.	RB	6-1	223	10/2/93	23	2	Alabama	Daphne, Ala.
1st Year (4)									
94	Ash, Richard	DT	6-3	325	8/4/92	24	1	Western Michigan	Pahokee, Fla.
29	Johnson, Josh	DB	5-10	195	9/10/90	26	1	Purdue	Dade City, Fla.
83	Koyack, Ben	TE	6-5	269	4/9/93	23	1	Notre Dame	Oil City, Pa.
64	Reed, Chris	G	6-5	310	7/22/92	24	1	Minnesota State	Omaha, Neb.
Rookies (6)									
10	Allen, Brandon	QB	6-1	219	9/5/92	24	R	Arkansas	Fayetteville, Ark.
92	Day, Sheldon	DT	6-1	285	7/1/94	22	R	Notre Dame	Indianapolis, Ind.
44	Jack, Myles	LB	6-1	247	9/3/95	21	R	UCLA	Scottsdale, Ariz.
91	Ngakoue, Yannick	DE	6-2	246	3/31/95	21	R	Maryland	Bowie, Md.
20	Ramsey, Jalen	CB	6-1	211	10/24/94	22	R	Florida State	Smyrna, Tenn.
47	Wilson, Jarrod	S	6-2	209	2/9/94	22	R	Michigan	Arkon, Ohio

JAGUARS BY POSITION

53

OFFENSE 25

	NO	NAME	POS	HT	WT	EXP	COLLEGE
3 QUARTERBACKS							
	5	Bortles, Blake	QB	6-5	246	3	Central Florida
	7	Henne, Chad	QB	6-3	220	9	Michigan
	10	Allen, Brandon	QB	6-1	217	R	Arkansas
4 RUNNING BACKS							
	16	Robinson, Denard	RB	6-0	215	4	Michigan
	24	Yeldon, T.J.	RB	6-1	227	2	Alabama
	30	Grant, Corey	RB	5-11	208	2	Auburn
	33	Ivory, Chris	RB	6-0	228	7	Tiffin
6 WIDE RECEIVERS							
	11	Lee, Marqise	WR	6-0	196	3	Southern California
	13	Greene Sr., Rashad	WR	5-11	190	2	Florida State
	15	Robinson, Allen	WR	6-3	217	3	Penn State
	17	Benn, Arrelious	WR	6-2	222	6	Illinois
	81	Walters, Bryan	WR	6-0	195	5	Cornell
	88	Hurns, Allen	WR	6-3	202	3	Miami (Fla.)
4 TIGHT ENDS							
	80	Thomas, Julius	TE	6-5	253	6	Portland State
	83	Koyack, Ben	TE	6-5	267	1	Notre Dame
	87	Sterling, Neal	TE	6-4	252	2	Monmouth
	89	Lewis, Mercedes	TE	6-6	275	11	UCLA
8 OFFENSIVE LINEMEN							
	60	Cann, A.J.	G	6-3	326	2	South Carolina
	64	Reed, Chris	G	6-5	308	1	Minnesota State
	65	Linder, Brandon	G	6-6	316	3	Miami (Fla.)
	68	Beachum, Kelvin	OT	6-3	303	5	Southern Methodist
	69	Shatley, Tyler	G	6-3	336	3	Clemson
	77	Omameh, Patrick	OL	6-4	311	4	Michigan
	78	Parnell, Jermey	OT	6-6	311	7	Mississippi
	79	Harris, Bryce	OL	6-6	300	4	Fresno State

SPECIAL TEAMS 3

3 KICKERS/SPECIALISTS							
	2	Myers, Jason	K	5-10	193	2	Marist
	3	Nortman, Brad	P	6-2	216	5	Wisconsin
	46	Tinker, Carson	LS	6-0	240	4	Alabama

DEFENSE 25

10 DEFENSIVE LINEMEN							
	56	Fowler, Jr., Dante	DE	6-3	250	2	Florida
	75	Odrick, Jared	DE	6-5	298	7	Penn State
	90	Jackson, Malik	DL	6-5	300	5	Tennessee
	91	Ngakoue, Yannick	DE	6-2	246	R	Maryland
	92	Day, Sheldon	DT	6-1	285	R	Notre Dame
	93	Alualu, Tyson	DE	6-3	304	7	California
	94	Ash, Richard	DT	6-3	325	1	Western Michigan
	95	Jones, Abry	DT	6-4	318	4	Georgia
	98	Smith, Chris	DE	6-1	262	3	Arkansas
	99	Marks, Sen'Derrick	DT	6-2	309	8	Auburn
6 LINEBACKERS							
	44	Jack, Myles	LB	6-1	247	R	UCLA
	50	Smith, Telvin	LB	6-3	218	3	Florida State
	51	Posluszny, Paul	LB	6-2	232	10	Penn State
	52	Pullard III, Hayes	LB	6-0	233	2	Southern California
	55	Skuta, Dan	LB	6-2	252	8	Grand Valley State
	59	Brown, Arthur	LB	6-0	240	4	Kansas State
9 DEFENSIVE BACKS							
	20	Ramsey, Jalen	CB	6-1	211	R	Florida State
	21	Amukamara, Prince	CB	6-0	202	6	Nebraska
	22	Colvin, Aaron	CB	6-0	193	3	Oklahoma
	25	Thompson, Peyton	FS	6-0	189	2	San Jose State
	29	Johnson, Josh	CB	5-10	195	2	Purdue
	31	House, Davon	CB	6-0	200	6	New Mexico State
	37	Cyprien, Johnathan	S	6-0	217	4	Florida International
	39	Gipson, Tashaun	FS	5-11	210	5	Wyoming
	47	Wilson, Jarrod	S	6-2	209	R	Michigan

JAGUARS HOW BUILT

	ROOKIE, VETERAN AND FIRST-YEAR FREE AGENTS (15)	UNRESTRICTED FREE AGENTS (14)	OTHER TEAM'S PRACTICE SQUAD (1)	WAIVERS (1)	COLLEGE DRAFT (22)
2006					TE Mercedes Lewis
2010					DE Tyson Alualu
2011		LB Paul Posluszny			
2012		QB Chad Henne			
2013	DT Abry Jones LS Carson Tinker	DT Sen'Derrick Marks			S Johnathan Cyprien RB Denard Robinson
2014	WR Allen Hurns G Tyler Shatley FS Peyton Thompson				QB Blake Bortles WR Allen Robinson WR Marqise Lee CB Aaron Colvin G Brandon Linder LB Chris Smith LB Telvin Smith
2015	K Jason Myers RB Corey Grant OL Chris Reed	CB Davon House DL Jared Odrick OT Jermey Parnell LB Dan Skuta TE Julius Thomas	LB Hayes Pullard III		DE Dante Fowler Jr. RB T.J. Yeldon WR Rashad Greene Sr. G A.J. Cann TE Neal Sterling TE Ben Koyack
2016	CB Josh Johnson S Jarrod Wilson OL Patrick Omahneh WR Arrelious Benn WR Bryan Walters OL Bryce Harris DT Richard Ash	CB Prince Amukamara RB Chris Ivory DL Malik Jackson P Brad Nortman FS Tashaun Gipson OT Kelvin Beachum		LB Arthur Brown	CB Jalen Ramsey LB Myles Jack DE Yannick Ngakoue DT Sheldon Day QB Brandon Allen

JAGUARS 2016 ROSTER MOVES (PAGE 1)

DATE	PLAYER	TRANSACTION
January 4	BAILEY, Rasheed, WR	Signed reserve/future contract
January 4	EDWARDS, Kadeem, OL	Signed reserve/future contract
January 4	EVANS, Shaq, WR	Signed reserve/future contract
January 4	KOYACK, Ben, TE	Signed reserve/future contract
January 4	LAWRENCE, Rashad, WR	Signed reserve/future contract
January 4	PORTER, Sean, LB	Signed reserve/future contract
January 4	REED, Chris, OL	Signed reserve/future contract
January 4	REYNOLDS, Rashaad, CB	Signed reserve/future contract
January 4	WOLFF, Earl, S	Signed reserve/future contract
January 6	MILLER, Patrick, OT	Signed reserve/future contract
February 12	JOHNSON, Josh, DB	Signed
February 16	CASEY, Chance, DB	Signed
March 3	BEADLES, Zane, OL	Released
March 3	CLEMONS, Chris, DE	Released
March 9	BRANCH, Andre, DL	Contract expired
March 9	ANGER, Bryan, P	Contract expired
March 9	WISNIEWSKI, Stefan, C	Contract expired
March 9	HARBOR, Clay, TE	Contract expired
March 9	YOUNG, Sam, OL	Contract expired
March 9	PIERCE, Bernard, RB	Contract expired
March 10	GERHART, Toby, RB	Released
March 10	IVORY, Chris, RB	Signed contract (UFA - NYJ)
March 10	JACKSON, Malik, DL	Signed contract (UFA - Den.)
March 10	NORTMAN, Brad, P	Signed contract (UFA - Car.)
March 10	GIPSON, Tashaun, S	Signed contract (UFA - Cle.)
March 11	BERNADEAU, Mackenzy, OL	Signed contract (UFA - Dal.)
March 11	AMUKAMARA, Prince, CB	Signed contract (UFA - NYG)
March 16	BEACHUM, Kelvin, OT	Signed contract (UFA - Pit.)
March 31	COPELAND, Damian, WR	Released
April 4	HAWKINSON, Tanner, OL	Claimed off waivers
April 15	HAWKINSON, Tanner, OL	Placed on Reserve/Retired list
April 18	BROWN, Sergio, S	Released
April 28	RAMSEY, Jalen, CB	Drafted (1)
April 29	JACK, Myles, LB	Drafted (2)
April 29	NGAKOUE, Yannick, DE	Drafted (3)
April 30	DAY, Sheldon, DT	Drafted (4)
April 30	HOLMES, Tyrone, DE	Drafted (6a)
April 30	ALLEN, Brandon, QB	Drafted (6b)
April 30	WOODARD, Jonathan, DE	Drafted (7)
May 1	BODDY-CALHOUN, Brieann, CB	Agreed to terms
May 1	BOWMAN, Braedon, TE	Agreed to terms
May 1	HILL, Rashod, OT	Agreed to terms
May 1	HILTON, Mike, CB	Agreed to terms
May 1	OBBERKROM, Jaden, K	Agreed to terms
May 1	ROBINSON, Jamal, WR	Agreed to terms
May 1	SLATER, Pearce, OT	Agreed to terms
May 1	WILSON, Jarrod, S	Agreed to terms
May 1	WITTEK, Max, QB	Agreed to terms
May 5	ALLEN, Brandon, QB	Signed contract
May 5	HOLMES, Tyrone, DE	Signed contract
May 7	WOODARD, Jonathan, DE	Signed contract
May 11	CASEY, Chance, DB	Waived
May 11	WERNER, Bjoern, DE	Signed
May 13	JACK, Myles, LB	Signed contract
May 16	DAY, Sheldon, DT	Signed contract
May 17	OBBERKROM, Jaden, K	Waived
June 2	MILLER, Patrick, OT	Waived
June 2	OMAMEH, Patrick, OL	Signed contract
June 16	LOSTON, Craig, S	Waived
June 16	REYNOLDS, Rashaad, CB	Waived
June 16	SMITH, Quanterus, DE	Waived
June 16	QUIGLEY, Ryan, P	Signed contract
June 16	WYNN, Shane, WR	Signed contract
July 25	FICKEN, Sam, K	Signed contract
July 26	BOWANKO, Luke, OL	Placed on Active/PUP list
July 26	WOODARD, Jonathan, DE	Placed on Active/PUP list
July 26	HILTON, Mike, CB	Placed on Active/Non-Football Injury list
August 17	BAILEY, Rasheed, WR	Waived
August 17	McCLENDON, Jacques, OL	Signed contract
August 17	GRAY, Jonas, RB	Waived/injured
August 17	BARNES, T.J., DT	Signed contract
August 23	WITTEK, Max, QB	Waived
August 23	MARSHALL, Cameron, RB	Signed contract
August 24	GRAY, Jonas, RB	Release via injury settlement
August 29	BARTU, Joplo, LB	Waived
August 29	EVANS, Shaq, WR	Waived
August 29	FICKEN, Sam, K	Waived
August 29	HILTON, Mike, CB	Waived
August 29	MARSHALL, Cameron, RB	Waived
August 29	McCRAY, Demetrius, CB	Waived
August 29	QUIGLEY, Ryan, P	Waived
August 29	ROBINSON, Jamal, WR	Waived
August 29	LINKENBACH, Jeff, OL	Placed on injured reserve
August 29	BOWANKO, Luke, OL	Placed on Reserve/PUP list
August 29	WOODARD, Jonathan, DE	Placed on Reserve/PUP list
August 29	WOLFF, Earl, S	Waived/injured
August 30	WERNER, Bjoern, DE	Waived
August 30	JACOBS, Nic, TE	Waived
August 30	SAMPLE, James, S	Placed on injured reserve
August 31	WASHINGTON, Tony, WR	Waived/injured
September 1	EVANS, Shaq, WR	Signed contract
September 2	BERNADEAU, Mackenzy, OL	Released
September 2	EVANS, Shaq, WR	Waived
September 2	LAWRENCE, Rashad, WR	Waived
September 2	BOWMAN, Braedon, TE	Waived
September 2	EDWARDS, Kadeem, OL	Waived
September 2	McCLENDON, Jacques, OL	Released
September 2	SLATER, Pearce, OT	Waived
September 2	HILL, Rashod, OT	Waived
September 2	WYNN, Shane, WR	Waived
September 2	BENN, Arrelious, WR	Released
September 2	DAVIS, Ryan, LB	Released
September 2	EVANS, Josh, S	Waived
September 2	HOLMES, Tyrone, DE	Waived
September 2	BENNETT, Michael, DT	Placed on injured reserve
September 2	ASH, Richard, DT	Waived
September 2	BARNES, T.J., DT	Waived

DATE	PLAYER	TRANSACTION
September 2	PORTER, Sean, LB	Waived
September 2	BODDY-CALHOUN, Brieann, CB	Waived
September 2	ARMBRISTER, Thurston, LB	Waived
September 2	MARSHALL, Nick, CB	Waived
September 2	TRIPP, Jordan, LB	Waived
September 2	COLVIN, Aaron, CB	Placed on reserve/suspended by commissioner list
September 4	BANYARD, Joe, RB	Released
September 4	BROWN, Arthur, LB	Claimed off waivers from Baltimore
September 4	WELLS, Josh, OT	Placed on injured reserve
September 4	BENN, Arrelious, WR	Signed contract
September 4	PORTER, Sean, LB	Signed to practice squad
September 4	ASH, Richard, DT	Signed to practice squad
September 4	EVANS, Shaq, WR	Signed to practice squad
September 4	HILL, Rashod, OL	Signed to practice squad
September 4	LAWRENCE, Rashad, WR	Signed to practice squad
September 4	MARSHALL, Nick, CB	Signed to practice squad
September 4	WYNN, Shane, WR	Signed to practice squad
September 4	Huff, Marqueston, S	Claimed off waivers from Tennessee
September 5	ELLIS, Alex, TE	Signed to practice squad
September 5	HILL, Bronson, RB	Signed to practice squad
September 5	POUTASI, Jeremiah, OL	Signed to practice squad
September 6	EVANS, Shaq, WR	Placed on practice squad injured list
September 6	ROBINSON, Jamal, WR	Signed to practice squad
September 7	WOLFF, Earl, S	Waived via injury settlement
September 13	HUFF, Marqueston, S	Waived
September 13	EVANS, Shaq, WR	Released
September 15	ROBINSON, Jamal, WR	Released from the practice squad
September 15	HUFF, Marqueston, S	Signed to practice squad
September 24	WALTERS, Bryan, WR	Released
September 24	HILL, Rashod, OL	Signed to active roster
September 26	HILL, Rashod, OL	Waived
September 26	WALTERS, Bryan, WR	Signed
September 27	HILL, Rashod, OL	Signed to practice squad
October 4	JOECKEL, Luke, OL	Placed on reserve/injured list
October 5	HARRIS, Bryce, OL	Signed contract
October 10	DAVIS, Akeem, DB	Signed to practice squad
October 10	GRATZ, Dwayne, DB	Released
October 10	HUFF, Marqueston, S	Signed to Baltimore's 53-man roster
October 10	COLVIN, Aaron, CB	Activated to the 53-man roster
October 12	MARSHALL, Nick, CB	Signed to N.Y. Jets' 53-man roster
October 12	BALL, Marcus, DB	Signed to practice squad
October 17	LINKENBACH, Jeff, OL	Released from Reserve/Injured list
October 25	MILLER, Roy, DT	Placed on injured reserve
October 25	ASH, Richard, DT	Signed to active roster
November 1	WELLS, Josh, OT	IR/Designated to Return

JAGUARS UNOFFICIAL DEPTH CHART

OFFENSE

WR:	15 Allen Robinson	13 Rashad Greene Sr.	17 Arrelious Benn
TE:	80 Julius Thomas	83 Ben Koyack	
LT:	68 Kelvin Beachum	79 Bryce Harris	
LG:	77 Patrick Omameh	64 Chris Reed	
C:	65 Brandon Linder	69 Tyler Shatley	
RG:	60 A.J. Cann	64 Chris Reed	
RT:	78 Jermei Parnell	77 Patrick Omameh	
TE:	89 Mercedes Lewis	87 Neal Sterling	
WR:	88 Allen Hurns	11 Marqise Lee	81 Bryan Walters
QB:	5 Blake Bortles	7 Chad Henne	<u>10 Brandon Allen</u>
RB:	24 T.J. Yeldon	33 Chris Ivory	16 Denard Robinson 30 Corey Grant

DEFENSE

LEO:	<u>91 Yannick Ngakoue</u>	56 Dante Fowler Jr.	98 Chris Smith
DT:	90 Malik Jackson	99 Sen'Derrick Marks	<u>92 Sheldon Day</u>
DT:	95 Abry Jones	94 Richard Ash	
DE:	75 Jared Odrick	93 Tyson Alualu	99 Sen'Derrick Marks
WLB:	50 Telvin Smith	<u>44 Myles Jack</u>	
MLB:	51 Paul Posluszny	52 Hayes Pullard III	
OTTO:	<u>44 Myles Jack</u>	55 Dan Skuta	59 Arthur Brown
LCB:	21 Prince Amukamara	31 Davon House	
FS:	39 Tashaun Gipson	25 Peyton Thompson	
SS:	37 Johnathan Cyprien	<u>47 Jarrod Wilson</u>	
RCB:	<u>20 Jalen Ramsey</u>	22 Aaron Colvin	29 Josh Johnson

SPECIAL TEAMS

K:	2 Jason Myers		
P:	3 Brad Nortman		
LS:	46 Carson Tinker		
PH:	3 Brad Nortman		
KR:	11 Marqise Lee	30 Corey Grant	16 Denard Robinson
PR:	13 Rashad Greene Sr.	11 Marqise Lee	81 Bryan Walters

_____ = ROOKIE



2016 STATISTICS
REGULAR SEASON WEEK 11 AT DETROIT

STARTERS

OFFENSIVE STARTERS

	WR	TE	LT	LG	C	RG	RT	TE	WR	QB	RB
9/11 vs. G.B.	A. Robinson	Thomas	Beachum	Joeckel	Linder	Cann	Parnell	Lewis	Hurns	Bortles	Yeldon
9/18 at S.D	A. Robinson	Thomas	Beachum	Joeckel	Linder	Cann	Parnell	Lewis	Hurns	Bortles	Yeldon
9/25 vs. BAL	A. Robinson	Thomas	Joeckel	Reed	Shatley	Cann	Parnell	Lewis	Hurns	Bortles	Yeldon
10/2 vs. IND	A. Robinson	Omameh (OL)	Beachum	Joeckel	Linder	Cann	Parnell	Lewis	Hurns	Bortles	Yeldon
10/16 at CHIA	A. Robinson	Thomas	Beachum	Omameh	Linder	Cann	Parnell	Lewis	Hurns	Bortles	Yeldon
10/23 vs. OAKA	A. Robinson	Thomas	Beachum	Omameh	Linder	Cann	Parnell	Lewis	Hurns	Bortles	Yeldon
10/27 at TENA	A. Robinson	Thomas	Beachum	Omameh	Linder	Cann	Parnell	Lewis	Hurns	Bortles	Yeldon
11/6 at K.C.	A. Robinson	Lee (WR)	Beachum	Omameh	Linder	Cann	Parnell	Lewis	Hurns	Bortles	Yeldon
11/13 vs. HOUA	A. Robinson	Koyack	Beachum	Omameh	Linder	Cann	Parnell	Lewis	Hurns	Bortles	Yeldon
11/20 at DET											
11/27 at BUF											
12/4 vs. DEN											
12/11 vs. MIN											
12/18 at HOU											
12/24 vs. TEN											
1/1 at IND											
TOTALS:	A. Robinson - 9	Thomas - 6	Beachum - 8	Joeckel - 3	Linder - 8	Cann - 9	Parnell - 9	Lewis - 9	Hurns - 9	Bortles - 9	Yeldon - 9
		Omameh (OL) - 1	Joeckel - 1	Reed - 1	Shatley - 1						
		Lee - 1		Omameh - 5							
		Koyack - 1									

DEFENSIVE STARTERS

	LDE	DT	DT	LEO	OLB	MLB	OLB	LCB	RCB	SS	FS
9/11 vs. G.B.	Odrick	Jackson	Miller	Fowler	T. Smith	Posluszny	Ramsey (CB)	House	Amukamara	Cyprien	Gipson
9/18 at S.D	Odrick	Jackson	Miller	Ngakoue	T. Smith	Posluszny	Skuta	House	Ramsey	Cyprien	Gipson
9/25 vs. BAL	Alualu	Jackson	Miller	Ngakoue	T. Smith	Posluszny	Skuta	House	Ramsey	Cyprien	Gipson
10/2 vs. IND	Alualu	Jackson	Miller	Ngakoue	T. Smith	Posluszny	Jack	House	Ramsey	Cyprien	Gipson
10/16 at CHI	Odrick	Jackson	Miller	Ngakoue	T. Smith	Posluszny	Jack	Amukamara	Ramsey	Cyprien	Gipson
10/23 vs. OAK	Odrick	Jackson	Miller	Ngakoue	T. Smith	Posluszny	Jack	Amukamara	Ramsey	Cyprien	Gipson
10/27 at TEN	Alualu	Jackson	Jones	Ngakoue	T. Smith	Posluszny	Jack	Colvin	Ramsey	Cyprien	Gipson
11/6 at K.C.	Alualu	Jackson	Jones	Ngakoue	T. Smith	Posluszny	Jack	Amukamara	Ramsey	Cyprien	Gipson
11/13 vs. HOU	Odrick	Jackson	Jones	Ngakoue	T. Smith	Posluszny	Jack	Amukamara	Ramsey	Cyprien	Gipson
11/20 at DET											
11/27 at BUF											
12/4 vs. DEN											
12/11 vs. MIN											
12/18 at HOU											
12/24 vs. TEN											
1/1 at IND											
TOTALS:	Odrick - 5	Jackson - 9	Miller - 6	Fowler - 1	T. Smith - 9	Posluszny - 9	Ramsey (CB) - 1	House - 4	Amukamara - 1	Cyprien - 9	Gipson - 9
	Alualu - 4		Jones - 3	Ngakoue - 8			Skuta - 2	Amukamara - 4	Ramsey - 8		
							Jack - 6	Colvin - 1			

GAME-BY-GAME PARTICIPATION

	vs. G.B	at S.D.	vs. BAL	vs. IND	at CHI	vs. OAK	at TEN	at K.C.	vs. HOU	at DET	at BUF	vs. DEN	vs. MIN	at HOU	vs. TEN	at IND	GAMES/ STARTS
SKUTA	P	OTTO	OTTO	ina	P	P	P	P	P								8/2
C. SMITH	ina	ina	ina	P	ina	ina	P	P	ina								3/0
T. SMITH	WLB	WLB	WLB	WLB	WLB	WLB	WLB	WLB	WLB								9/9
STERLING	P	P	P	P	ina	ina	ina	ina	P								5/0
THOMAS	TE	TE	TE	ina	TE	TE	TE	P	P								8/6
THOMPSON	P	P	P	P	P	P	P	P	P								9/0
WALTERS	ina	ina	---	P	P	ina	P	P	ina								4/0
WILSON	P	P	P	P	P	P	P	P	P								9/0
YELDON	RB	RB	RB	RB	RB	RB	RB	RB	RB								9/9

POS=Started; P=Played; DNP=Did not play; ina= Inactive; ps=Practice squad; ---=Not on roster;

NFI= Reserve/non-football injury; PUP=Reserve/physically unable to perform; IR=Injured reserve; Sus=Suspended

2016 JACKSONVILLE JAGUARS

REGULAR SEASON GAME-BY-GAME STATISTICS

Passing													
Date	Opponent	B.Bortles											
		Att	Cmp	Yds	Cmp%	Yds/Att	TD	TD%	INT	INT%	LG	Sack/Lost	Rating
9/11	Green Bay	39	24	320	61.5	8.21	1	2.6	1	2.6	38	3/20	85.4
9/18	@ San Diego	50	31	329	62.0	6.58	2	4.0	2	4.0	35	2/10	77.8
9/25	Baltimore	38	24	194	63.2	5.11	2	5.3	3	7.9	20	4/26	60.6
10/2	Indianapolis	33	19	207	57.6	6.27	2	6.1	0	0.0	42t	3/12	96.4
10/16	@ Chicago	33	20	271	60.6	8.21	1	3.0	1	3.0	51t	2/8	84.3
10/23	Oakland	43	23	246	53.5	5.72	1	2.3	2	4.7	39	1/7	58.9
10/27	@ Tennessee	54	33	337	61.1	6.24	3	5.6	0	0.0	31	2/15	97.5
11/6	@ Kansas City	41	22	252	53.7	6.15	2	4.9	1	2.4	51	2/8	78.5
11/13	Houston	49	32	265	65.3	5.41	2	4.1	1	2.0	19	2/18	84.1
TOTALS		380	228	2421	60.0	6.37	16	4.2	11	2.9	51t	21/124	80.6

Rushing																		
Date	Opponent	T.Yeldon																
		No	Yds	Avg	LG	TD	C.Ivory			B.Bortles								
		No	Yds	Avg	LG	TD	No	Yds	Avg	LG	TD	No	Yds	Avg	LG	TD		
9/11	Green Bay	21	39	1.9	7	1	Inactive			2			2	1.0	3	0		
9/18	@ San Diego	7	28	4.0	15	0	Inactive			3			34	11.3	24	0		
9/25	Baltimore	6	17	2.8	9	0	12	14	1.2	4	0	3			17	5.7	9	0
10/2	Indianapolis	14	71	5.1	15	0	8	29	3.6	13	0	7			36	5.1	9	1
10/16	@ Chicago	6	21	3.5	13	0	11	32	2.9	9	1	3			1	0.3	3	0
10/23	Oakland	6	24	4.0	15	0	5	48	9.6	42	0	5			33	6.6	17	0
10/27	@ Tennessee	3	20	6.7	12	0	4	6	1.5	4	0	4			22	5.5	12	0
11/6	@ Kansas City	7	33	4.7	16	0	18	107	5.9	42	0	6			54	9.0	26	0
11/13	Houston	9	32	3.6	7	0	9	31	3.4	13	0	3			11	3.7	11	0
TOTALS		79	285	3.6	16	1	67	267	4.0	42	1	36	210	5.8	26	1		

2016 JACKSONVILLE JAGUARS

REGULAR SEASON GAME-BY-GAME STATISTICS

Rushing		M.Lee				D.Robinson					
Date	Opponent	No	Yds	Avg	LG	TD	No	Yds	Avg	LG	TD
9/11	Green Bay	0	0	0	--	0	3	7	2.3	3	0
9/18	@ San Diego	0	0	0	--	0	1	7	7.0	7	0
9/25	Baltimore	0	0	0	--	0	0	0	0	--	0
10/2	Indianapolis	0	0	0	--	0	0	0	0	--	0
10/16	@ Chicago	0	0	0	--	0	0	0	0	--	0
10/23	Oakland	0	0	0	--	0	0	0	0	--	0
10/27	@ Tennessee	0	0	0	--	0	0	0	0	--	0
11/6	@ Kansas City	1	11	11.0	11	0	0	0	0	--	0
11/13	Houston	1	6	6.0	6	0	0	0	0	--	0
TOTALS		2	17	8.5	11	0	4	14	3.5	7	0

Receiving		A.Robinson				M.Lee				A.Hurns									
Date	Opponent	Tar	Rec	Yds.	Avg.	LG	TD	Tar	Rec	Yds.	Avg.	LG	TD	Tar	Rec	Yds.	Avg.	LG	TD
9/11	Green Bay	15	6	72	12.0	22	0	4	2	22	11.0	12	0	5	4	75	18.8	38	0
9/18	@ San Diego	5	3	54	18.0	35	0	7	5	75	15.0	22	0	10	5	64	12.8	24	0
9/25	Baltimore	11	7	57	8.1	14	2	7	5	44	8.8	20	0	8	4	40	10.0	17	0
10/2	Indianapolis	10	5	55	11.0	17	1	6	4	28	7.0	13	0	4	2	47	23.5	42t	1
10/16	@ Chicago	6	3	49	16.3	18	0	6	6	61	10.2	14	0	11	5	74	14.8	29	0
10/23	Oakland	8	2	9	4.5	5	0	8	7	107	15.3	38	0	7	4	45	11.3	22	0
10/27	@ Tennessee	15	6	70	11.7	21	0	3	1	21	21.0	21	0	11	7	98	14.0	31	1
11/6	@ Kansas City	12	7	76	10.9	20	1	8	4	84	21.0	51	0	4	0	0	0.0	0	0
11/13	Houston	13	9	107	11.9	19	1	6	4	50	12.5	18	0	7	2	13	6.5	11	0
TOTALS		95	48	549	11.4	35	5	55	38	492	12.9	51	0	67	33	456	13.8	42t	2

2016 JACKSONVILLE JAGUARS

REGULAR SEASON GAME-BY-GAME STATISTICS

Receiving		T.Yeldon				J.Thomas				M.Lewis									
Date	Opponent	Tar	Rec	Yds.	Avg.	LG	TD	Tar	Rec	Yds.	Avg.	LG	TD	Tar	Rec	Yds.	Avg.	LG	TD
9/11	Green Bay	6	4	30	7.5	11	0	5	5	64	12.8	22t	1	2	2	48	24.0	37	0
9/18	@ San Diego	9	8	10	1.3	8	0	7	4	71	17.8	24	0	3	2	17	8.5	13	1
9/25	Baltimore	3	2	11	5.5	6	0	5	2	13	6.5	8	0	3	3	20	6.7	7	0
10/2	Indianapolis	5	4	46	11.5	16	0	Inactive				2	1	12	12.0	12	0	0	0
10/16	@ Chicago	2	1	5	5.0	5	0	4	2	28	14.0	15	0	1	0	0	0.0	0	0
10/23	Oakland	2	1	4	4.0	4	0	7	3	20	6.7	9t	1	3	1	11	11.0	11	0
10/27	@ Tennessee	4	4	36	9.0	12	0	6	3	28	9.3	10t	1	6	4	23	5.8	9	0
11/6	@ Kansas City	6	5	32	6.4	13t	1	2	2	21	10.5	12	0	4	2	23	11.5	17	0
11/13	Houston	3	3	27	9.0	17	0	10	6	24	4.0	12	1	4	3	-1	-0.3	3	0
TOTALS		40	32	201	6.3	17	1	46	27	269	10.0	24	4	28	18	153	8.5	37	1

Receiving		C.Ivory				B.Koyack				A.Benn										
Date	Opponent	Tar	Rec	Yds.	Avg.	LG	TD	Tar	Rec	Yds.	Avg.	LG	TD	Tar	Rec	Yds.	Avg.	LG	TD	
9/11	Green Bay	Inactive				0	0	0	0	0	0	0	0	0	0	0	0	0	0	0
9/18	@ San Diego	Inactive				0	0	0	0	0	0	0	0	0	2	1	9	9.0	9	0
9/25	Baltimore	1	1	9	9.0	9	0	Inactive				2	1	1	1.0	1	0	0	0	0
10/2	Indianapolis	1	0	0	0.0	0	0	Inactive				2	1	1	1.0	1	0	0	0	0
10/16	@ Chicago	2	2	3	1.5	2	0	0	0	0	0	0	0	1	1	51	51.0	51t	1	
10/23	Oakland	4	2	3	1.5	3	0	0	0	0	0	0	0	2	1	39	39.0	39	0	
10/27	@ Tennessee	1	1	6	6.0	6	0	5	5	41	8.2	14	0	1	0	0	0.0	0	0	
11/6	@ Kansas City	2	1	0	0.0	0	0	0	0	0	0	0	0	1	1	16	16.0	16	0	
11/13	Houston	3	2	10	5.0	8	0	3	3	35	11.7	15	0	0	0	0	0	0	0	
TOTALS		14	9	31	3.4	9	0	8	8	76	9.5	15	0	9	5	116	23.2	51t	1	

2016 JACKSONVILLE JAGUARS

REGULAR SEASON GAME-BY-GAME STATISTICS

Receiving		R.Greene				B.Walters				C.Grant				
Date	Opponent	Tar	Rec	Yds.	Avg.	LG	TD	Tar	Rec	Yds.	Avg.	LG	TD	
9/11	Green Bay	2	1	9	9.0	9	0	Inactive				0	0	0
9/18	@ San Diego	3	1	7	7.0	7	0	Inactive				1	1	15
9/25	Baltimore	0	0	0	0	0	0	Not on Team				0	0	0
10/2	Indianapolis	1	1	8	8.0	8	0	1	0	0	0.0	0	0	0
10/16	@ Chicago	2	2	8	4.0	5	0	0	0	0	0	0	0	0
10/23	Oakland							Inactive						
10/27	@ Tennessee							2	2	14	7.0	7	1	
11/6	@ Kansas City							1	0	0	0.0	0	0	
11/13	Houston	0	0	0	0	0	0	Inactive						
TOTALS		8	5	32	6.4	9	0	4	2	14	7.0	7	1	1

Receiving		D.Robinson				N.Sterling							
Date	Opponent	Tar	Rec	Yds.	Avg.	LG	TD	Tar	Rec	Yds.	Avg.	LG	TD
9/11	Green Bay	0	0	0	0	0	0	0	0	0	0	0	0
9/18	@ San Diego	2	1	7	7.0	7	0	0	0	0	0	0	0
9/25	Baltimore	0	0	0	0	0	0	0	0	0	0	0	0
10/2	Indianapolis	0	0	0	0	0	0	1	1	10	10.0	10	0
10/16	@ Chicago	0	0	0	0	0	0	Inactive					
10/23	Oakland	0	0	0	0	0	0	Inactive					
10/27	@ Tennessee	0	0	0	0	0	0	Inactive					
11/6	@ Kansas City	0	0	0	0	0	0	Inactive					
11/13	Houston	0	0	0	0	0	0	0	0	0	0	0	0
TOTALS		2	1	7	7.0	7	0	1	1	10	10.0	10	0

2016 JACKSONVILLE JAGUARS

REGULAR SEASON GAME-BY-GAME STATISTICS

Punt Returns		R.Greene					B.Walters						
Date	Opponent	No.	Yds.	Avg.	LG	FC	TD	No.	Yds.	Avg.	LG	FC	TD
9/11	Green Bay	1	14	14.0	14	1	0			Inactive			
9/18	@ San Diego	2	9	4.5	8	1	0			Inactive			
9/25	Baltimore	5	51	10.2	42	0	0			Not on Team			
10/2	Indianapolis	2	12	6.0	12	0	0	0	0	0	0	0	0
10/16	@ Chicago							0	0	0.0	0	1	0
10/23	Oakland	5	20	4.0	8	0	0			Inactive			
10/27	@ Tennessee							1	0	0.0	0	1	0
11/6	@ Kansas City							4	34	8.5	12	3	0
11/13	Houston	2	11	5.5	12	0	0			Inactive			
TOTALS		17	117	6.9	42	2	0	5	34	6.8	12	5	0

Punt Returns		M.Lee					
Date	Opponent	No.	Yds.	Avg.	LG	FC	TD
9/11	Green Bay	0	0	0	0	0	0
9/18	@ San Diego	0	0	0	0	0	0
9/25	Baltimore	0	0	0	0	0	0
10/2	Indianapolis	0	0	0	0	0	0
10/16	@ Chicago	1	3	3.0	3	3	0
10/23	Oakland	0	0	0	0	0	0
10/27	@ Tennessee	1	0	0.0	0	0	0
11/6	@ Kansas City	0	0	0	0	0	0
11/13	Houston	0	0	0	0	0	0
TOTALS		2	3	1.5	3	3	0

2016 JACKSONVILLE JAGUARS

REGULAR SEASON GAME-BY-GAME STATISTICS

KO Returns		C. Grant					M. Lee						
Date	Opponent	No.	Yds.	Avg.	LG	FC	TD	No.	Yds.	Avg.	LG	FC	TD
9/11	Green Bay	2	51	25.5	32	0	0	0	0	0	0	0	0
9/18	@ San Diego	3	67	22.3	24	0	0	0	0	0	0	0	0
9/25	Baltimore	3	58	19.3	25	0	0	0	0	0	0	0	0
10/2	Indianapolis	4	80	20.0	28	0	0	0	0	0	0	0	0
10/16	@ Chicago	Inactive											
10/23	Oakland	Inactive											
10/27	@ Tennessee	Inactive											
11/6	@ Kansas City	Inactive											
11/13	Houston	Inactive											
TOTALS		12	256	21.3	32	0	0	11	268	24.4	45	0	0

KO Returns		A. Benn					
Date	Opponent	No.	Yds.	Avg.	LG	FC	TD
9/11	Green Bay	0	0	0	0	0	0
9/18	@ San Diego	0	0	0	0	0	0
9/25	Baltimore	1	0	0.0	0	0	0
10/2	Indianapolis	0	0	0	0	0	0
10/16	@ Chicago	0	0	0	0	0	0
10/23	Oakland	0	0	0	0	0	0
10/27	@ Tennessee	0	0	0	0	0	0
11/6	@ Kansas City	0	0	0	0	0	0
11/13	Houston	1	16	16.0	16	0	0
TOTALS		2	16	8.0	16	0	0

2016 JACKSONVILLE JAGUARS

REGULAR SEASON GAME-BY-GAME STATISTICS

Punting		B.Nortman						
Date	Opponent	No.	Yds.	Avg.	TB	In20	LG	Net
9/11	Green Bay	2	125	62.5	0	2	67	62.5
9/18	@ San Diego	4	179	44.8	0	2	56	39.5
9/25	Baltimore	6	249	41.5	1	2	49	38.2
10/2	Indianapolis	5	269	53.8	1	1	78	46.2
10/16	@ Chicago	5	275	55.0	0	2	60	52.2
10/23	Oakland	5	239	47.8	0	0	56	39.6
10/27	@ Tennessee	6	275	45.8	1	1	60	41.0
11/6	@ Kansas City	4	167	41.8	1	1	47	25.3
11/13	Houston	3	115	38.3	1	0	48	12.7
TOTALS		40	1893	47.3	5	11	78	39.7

Placekicking		J.Myers								
Date	Opponent	KO	KO Yds	TB	XP Att	XP	FG Att	FG	Long	Points
9/11	Green Bay	6	386	5	2	2	3	3	50	11
9/18	@ San Diego	3	86	1	2	2	1	0	0	2
9/25	Baltimore	4	260	4	2	2	2	1	49	5
10/2	Indianapolis	6	392	4	3	3	3	3	49	12
10/16	@ Chicago	4	260	4	2	2	1	1	30	5
10/23	Oakland	5	273	4	1	1	3	3	44	10
10/27	@ Tennessee	4	196	2	2	2	0	0	0	2
11/6	@ Kansas City	3	170	1	2	2	1	0	0	2
11/13	Houston	5	318	3	1	1	2	2	54	7
TOTALS		40	2341	28	17	17	16	13	54	56

2016 DRIVE CHART

Week 6 – Oct. 16 at Chicago Bears

JAX Start	Plys	Yds	End	Deep	Result	CHI Start	Plys	Yds	End	Deep	Result
1. J10	12	84	C 6	C 1*#	Interception	1. C25	6	33	J42	J42	Punt
2. J25	3	6	J31	J31	Punt	2. <u>C24</u>	11	58	J18	J18*	Field goal
3. J25	6	8	J33	J41	Punt	3. <u>C14</u>	16	86	EZ	J 1*#	Touchdown
4. <u>J 9</u>	1	-1	J 9	J 9	End of half	4. <u>C22</u>	8	32	J46	J46	Punt
5. J22	3	1	J23	J23	Punt	5. C 9	4	23	C32	C32	Punt
6. J21	3	7	J28	J28	Punt	6. C28	3	8	C36	C36	Punt
7. J15	3	6	J21	J21	Punt	7. <u>C20</u>	11	74	J 6	J 5*#	Field goal
8. <u>J25</u>	5	75	EZ	C 1*#	Touchdown	8. C25	4	16	C41	C41	Punt
9. J16	2	5	J21	J21	Fumble	9. <u>J28</u>	6	14	J14	J 9*	Field goal
10. <u>J25</u>	11	63	C12	C12*	Field goal	10. C25	3	3	C28	C33	Punt
11. <u>J22</u>	4	78	EZ	J49	Touchdown	11. C25	8	27	J48	J44	Failed 4 th down
12. J48	3	2	C49	C49	End of game						

Week 7 – Oct. 23 vs. Oakland Raiders

JAX Start	Plys	Yds	End	Deep	Result	OAK Start	Plys	Yds	End	Deep	Result
1. J22	3	2	J24	J24	Punt	1. O25	3	4	O29	O31	Punt
2. J33	9	49	O18	O18*	Interception	2. <u>O30</u>	9	63	J 7	J 7*	Field goal
3. <u>J25</u>	5	70	O 5	O 5*#	Field goal	3. O20	7	27	O47	O47	Punt
4. <u>J25</u>	9	56	O19	O 9*	Field goal	4. <u>J17</u>	4	3	J14	J14*	Field goal
5. <u>J27</u>	1	-1	J27	J27	End of half	5. <u>O25</u>	11	75	EZ	J 2*#	Touchdown
6. <u>J35</u>	7	39	O26	O26	Field goal	6. <u>O25</u>	8	75	EZ	J 2*#	Touchdown
7. J 7	3	2	J 9	J 9	Punt	7. O25	5	14	O39	O41	Punt
8. J 6	3	-1	J 5	J12	Punt	8. O41	3	-14	O27	O42	Punt
9. J25	3	-5	J20	J28	Punt	9. <u>J37</u>	5	12	J25	J25	Field goal
10. J13	5	27	J40	J40	Punt	10. <u>O28</u>	7	38	J34	J34	Field goal
11. <u>J17</u>	11	83	EZ	O 9*#	Touchdown	11. O32	3	1	O33	O39	Punt
12. J25	4	25	50	50	Interception	12. <u>J48</u>	8	48	EZ	J 9*#	Touchdown
						13. J27	2	-2	J28	J27	End of game

Week 8 – Oct. 27 at Tennessee Titans

JAX Start	Plys	Yds	End	Deep	Result	TEN Start	Plys	Yds	End	Deep	Result
1. J14	5	7	J21	J26	Punt	1. T25	5	17	T42	T48	Punt
2. J24	3	7	J31	J33	Punt	2. <u>T32</u>	10	54	J14	J14*	Field goal
3. J25	3	4	J29	J29	Punt	3. <u>T34</u>	4	66	EZ	J36	Touchdown
4. J25	3	6	J31	J31	Punt	4. <u>T31</u>	8	69	EZ	J 6*	Touchdown
5. <u>J25</u>	8	31	T44	T35	Punt	5. <u>T38</u>	4	62	EZ	J14*	Touchdown
6. <u>J25</u>	11	75	EZ	T10*#	Touchdown	6. <u>T 6</u>	12	90	J 4	J 4*#	Field goal
7. J25	4	15	J40	T44	Punt	7. <u>T25</u>	7	75	EZ	J 4*#	Touchdown
8. J28	11	56	T16	T16	Failed 4 th down	8. T20	4	2	T22	T25	Punt
9. <u>J42</u>	7	58	EZ	T 5*#	Touchdown	9. <u>J35</u>	9	20	J15	J 6*#	Field goal
10. <u>J 9</u>	12	91	EZ	T 7*#	Touchdown	10. T16	3	8	T24	T24	Punt
						11. J47	3	5	J42	J42	Punt

Week 9 – Nov. 6 at Kansas City Chiefs

JAX Start	Plys	Yds	End	Deep	Result	KC Start	Plys	Yds	End	Deep	Result
1. J25	6	27	KC48	KC48	Punt	1. KC13	8	33	KC46	KC47	Punt
2. J18	6	39	KC43	KC43	Punt	2. KC10	5	22	KC32	KC32	Punt
3. J 8	7	62	KC30	KC30	Failed 4 th down	3. <u>J23</u>	2	23	EZ	J23	Touchdown
4. J19	2	0	J19	J19	Interception	4. KC31	3	2	KC33	KC33	Punt
5. J23	6	20	J43	J43	Punt	5. <u>J13</u>	4	5	J 8	J 8*	Field goal
6. <u>J12</u>	11	88	EZ	KC 1*#	Touchdown	6. <u>KC20</u>	6	26	KC46	KC46	Punt
7. J14	5	21	J19	J19	Fumble	7. KC24	3	7	KC31	KC31	Punt
8. J25	6	9	J34	J37	Punt	8. <u>J38</u>	4	5	J33	J33	Field goal
9. J44	7	20	KC36	KC34	Missed field goal	9. <u>J30</u>	6	25	J 5	J 5*	Field goal
10. J25	5	74	KC 1	KC 1*#	Fumble	10. <u>KC44</u>	9	38	J18	J12*	Field goal
11. <u>J39</u>	9	61	EZ	KC13*	Touchdown	11. KC20	3	-5	KC15	KC22	Punt
12. J35	6	33	KC32	KC30	Failed 4 th down	12. KC25	3	-7	KC18	KC29	Punt
						13. KC32	5	12	KC45	KC47	End of game

Underlined = last drive of first half; * = Inside the 20; # = Goal-to-go; @ = Overtime possession

2016 DRIVE CHART

Week 10 – Nov. 13 vs. Houston Texans

JAX Start	Plys	Yds	End	Deep	Result	HOU Start	Plys	Yds	End	Deep	Result
1. <u>J25</u>	6	15	J40	J40	Interception (ret.-TD)	1. <u>H25</u>	10	75	EZ	J 1*#	Touchdown
2. J25	13	75	EZ	H 5*	Touchdown	2. J49	6	18	J31	J31	Missed field goal
3. J20	7	31	H44	H44	Fumble	3. H22	11	46	J32	J32	Missed field goal
4. J39	8	25	H36	H32	Field goal	4. <u>H40</u>	6	23	J37	J37	Failed 4 th down
5. <u>J40</u>	7	20	H40	H40	Failed 4 th down	5. H25	3	1	H26	H26	Punt
6. J13	9	47	H40	H40	Punt	6. H20	6	13	H33	H30	Punt
7. J28	3	-12	J16	J28	Punt	7. J 7	1	7	EZ	J 7*#	Touchdown
8. J21	8	53	H26	H26	Field goal	8. H25	11	42	J33	J30	Field goal
9. J25	6	21	J46	H44	Punt	9. H27	4	25	J48	J48	Punt
10. J 8	8	92	EZ	H14*	Touchdown	10. H 8	6	18	H24	H24	End of game

Underlined = last drive of first half; *=Inside the 20; #=Goal-to-go; @=Overtime possession

2016 MISCELLANEOUS STATISTICS

REGULAR SEASON HIGHS & LOWS

	JAGUARS		OPPONENTS	
	HIGH	LOW	HIGH	LOW
Points	30 vs. IND	14 at SD	38 by SD	16 by CHI
First Downs	25 at KC	14 vs. BAL	25 by SD	10 by KC
Total Offense	449 at KC	216 vs. BAL	494 by TEN	231 by KC
Net Yards Rushing	205 at at KC	48 vs. GB, vs. BAL	214 by TEN	62 by KC
Net Yards Passing	322 at TEN	168 vs. BAL	297 by CHI	92 by HOU
Offensive Plays	75 at KC	55 at CHI	77 by CHI	57 by KC
Rushing Attempts	32 at KC	11 at SD	43 by TEN	22 by BAL (at JAX), KC
Pass Attempts	54 at TEN	33 vs. IND, at CHI	49 by CHI	25 by SD
Pass Completions	33 at TEN	19 vs. IND	30 by CHI	14 by HOU
Passes Had Intercepted	3 vs. BAL	0 vs. IND, at TEN	2 by BAL (at JAX)	0, seven times (last by HOU)
Sacks Allowed	4 vs. BAL	1 vs. OAK	3 by SD	0 by OAK (at JAX), by TEN
Fumbles	3 at KC	0 vs. BAL	1, six times (last by TEN)	-
Fumbles Lost	3 at KC	0 vs. GB, vs. BAL	1 by SD, BAL	0, five times (last at KC)
Total Turnovers	4 at KC	1 vs. GB, at TEN	3 by BAL (at JAX)	0, seven times (last by HOU)
Penalties	14 at SD	5 at CHI	11 by OAK (at JAX)	3 by SD
Yards Penalized	145 vs. IND	50 at CHI	117 by OAK (at JAX)	23 by SD
Time of Possession	32:10 vs. HOU	24:13 at CHI	35:47 by CHI	28:37 by GB (at JAX)
Defensive Interceptions	2 vs. BAL	0, seven times (last vs. HOU)	3 by BAL	0 by IND (at JAX), by TEN
Total Takeaways	3 vs. BAL	0, five times (last vs. HOU)	4 by KC	1 by GB (at JAX)
Longest Drive (plays)	14 vs. GB, vs. IND	1 vs. GB, at CHI	16 by GB, by CHI	1 by GB, BAL
Longest Drive (yards)	92 vs. HOU	-12 vs. HOU	90 by TEN	-14, by OAK (at JAX)
Third Down Conversions	10 vs. HOU	2 at SD, at CHI	9 by IND (at JAX), by TEN	1 by KC

REGULAR SEASON INDIVIDUAL HIGHS

	JAGUARS	OPPONENTS
Yards Rushing	107 (Ivory at KC)	123 (Murray, TEN)
Rushing Attempts	21 (Yeldon vs. GB)	24 (Gordon, SD)
Rushing TDs	1 by three players (last: Ivory at CHI)	2 (Murray, OAK)
Receptions	9 (A. Robinson vs. HOU)	11 (Meredith, CHI)
Yards Receiving	107 (Lee vs. OAK & A. Robinson vs. HOU)	115 (Benjamin, SD)
Receiving TDs	2 (A. Robinson vs. BAL)	2 (Benjamin, SD)
Combined Yards (rush/rec)	117 (by Yeldon vs. IND)	128 (Murray, TEN)
All-Purpose Yards	117 (by Yeldon vs. IND)	128 (Murray, TEN)
Yards Passing	337 (Bortles at TEN)	302 (Hoyer, CHI)
Pass Attempts	54 (Bortles at TEN)	50 (Hoyer, CHI)
Pass Completions	33 (Bortles at TEN)	30 (Hoyer, CHI)
TD Passes	2, four times (last: Bortles vs. HOU)	4 (Rivers, SD)
Interceptions Thrown	3 (Bortles vs. BAL)	2 (Flacco, BAL)
Longest Run	42 (Ivory vs. OAK, at KC)	45 (L. Miller, HOU)
Longest Pass Completion	51 (Bortles to Benn at CHI & Bortles to Lee at KC)	64 (TD) (Luck to Dorsett, IND)
Longest Kickoff Return	45 (Lee vs. KC)	39 (Bray, IND)
Longest Punt Return	42 (Greene Sr vs. BAL)	57 (Ervin, HOU)
Longest INT Return	30 (Gipson vs. BAL)	40 (Nelson, OAK)
Longest Punt	78 (Nortman vs. IND)	60 (King, OAK)
Longest Field Goal	54 (Myers vs. HOU)	54 (Tucker, BAL)
Touchdowns Scored	2 (A. Robinson vs. BAL)	2 (Benjamin, SD, Murray, OAK)
Points Scored	12 (A. Robinson vs. BAL, Myers vs. IND)	15 (Janikowski, OAK)

SCORING BY QUARTERS

	JAGUARS					OPPONENTS						
	1	2	3	4	OT	Total	1	2	3	4	OT	Total
9/11 vs. G.B	7=	10#	3	3	0	23	7=	14##	3	3	0	27
9/18 at S.D	0	0	0	14##	0	14	7=	14##	14##	3	0	38
9/25 vs. BAL	0	7#	7#	3	0	17	7=	6	3	3	0	19
10/2 vs. IND	7#	10=	6	7#	0	30	3	3	0	21=##	0	27
10/16 at CHI	0	0	0	17=#	0	17	0	10=	3	3	0	16
10/23 vs. OAK	0	6	3	7#	0	16	3	17*#	3	10*	0	33
10/27 at TEN	0	0	8#	14##	0	22	3	24**	6#	3	0	36
11/6 at K.C.	0	7#	0	7#	0	14	7#	3	6	3	0	19
11/13 vs. HOU	7#	3	0	11#	0	21	14@#	0	7#	3	0	24
11/20 at DET												
11/27 at BUF												
12/4 vs. DEN												
12/11 vs. MIN												
12/18 at HOU												
12/24 vs. TEN												
1/1 at IND												

*=TD rushing // #=TD Passing // @=TD on INT return // %=TD on punt return // ^=TD on fumble return // &=TD on blocked FG // !=TD on kickoff return // ~=TD on blocked punt return



PLAYER BIOS

REGULAR SEASON WEEK 11 AT DETROIT

PLAYER BIOS

10

BRANDON ALLEN

QUARTERBACK

6-2 217 LBS.


ARKANSAS

BORN SEPTEMBER 5, 1992

FAYETTEVILLE, ARKANSAS

ACQ: 6TH ROUND OF 2016 DRAFT (201ST)

EXP: ROOKIE



TRANSACTIONS

- Originally drafted by Jacksonville in the sixth round (201st overall) of the 2016 NFL Draft on choice obtained from Pittsburgh for PK Josh Scobee

PRO (Games played/started - 0/0)

- Inactive for the team's first nine regular season games in 2016

2016 (w/ JAX - 0/0)

- 9/11 vs. G.B.: Inactive
- 9/18 at S.D.: Inactive
- 9/25 vs. BAL: Inactive
- 10/2 vs. IND: Inactive
- 10/16 at CHI: Inactive
- 10/23 vs. OAK: Inactive
- 10/27 at TEN: Inactive
- 11/6 at K.C.: Inactive
- 10/13 vs. HOU: Inactive

COLLEGE (at Arkansas, 2013-15)

- Totaled 7,463 passing yards, which ranks third in program history
- Made 38 career starts at QB, including his final 34 games - the longest streak for an Arkansas QB since joining the SEC in 1992
- Finished second in program history in pass completions (583), second in attempts (1,016) and third in completion percentage (57.4)
- His 64 career passing TDs is a school record
- Graduated in 2014 with a degree in recreation and sport management
- Named to the Razorback Honor Roll for the fall of 2011 and 2012 and the SEC Fall Academic Honor Roll in 2012, 2013 and 2014

PERSONAL

- Attended Fayetteville (Ark.) High School
- Joined the Razorbacks football program rated as the fifth-best pro-style quarterback in the nation, according to Rivals.com and the No. 3 prospect in the state by HawgSports.com
- Honored with the Landers Award, given annually to the top prep football player in the state of Arkansas
- Led Fayetteville High School to the Arkansas Class 7A state title game in 2010, finishing the season with a 10-4 record
- Threw for 3,408 yards and 38 TDs as a senior, going the entire regular season without throwing an INT
- Son of Bobby, the Razorbacks' director of high school and NFL relations, and Marcela Allen
- Younger brother, Austin, is a junior quarterback at Arkansas
- Twitter handle is @BrandonAllen_10

REGULAR SEASON CAREER STATISTICS

PASSING

YEAR	TEAM	P/S	COMP	ATT	PCT	YDS	AVG	TD	INT	SK	RTG
2016	JAX	0/0	0	0	0.00	0	0.0	0	0	0	0
NFL totals: 1 yr.		0/0	0	0	0.0	0	0.0	0	0	0	0

RUSHING

YEAR	TEAM	W-L	ATT	YDS	AVG	TD
2016	JAX	0-0	0	0	0.0	0
NFL totals: 1 yr.		0-0	0	0	0.0	0

2016 GAME-BY-GAME STATISTICS

PASSING

DATE	OPP	P/S	COMP	ATT	PCT	YDS	AVG	TD	INT	SK	RTG
09/11	vs. G.B.					ina					
09/18	at S.D.					ina					
09/25	vs. BAL					ina					
10/02	vs. IND					ina					
		BYE WEEK									
10/16	at CHI					ina					
10/23	vs. OAK					ina					
10/27	at TEN					ina					
11/06	at K.C.					ina					
11/13	vs. HOU					ina					
11/20	at DET										
11/27	at BUF										
12/04	vs. DEN										
12/11	vs. MIN										
12/18	at HOU										
12/24	vs. TEN										
01/01	at IND										
2016 totals:											


RUSHING

DATE	OPP	W/L	ATT	YDS	AVG	TD
09/11	vs. G.B.			ina		
09/18	at S.D.			ina		
09/25	vs. BAL			ina		
10/02	vs. IND			ina		
		BYE WEEK				
10/16	at CHI			ina		
10/23	vs. OAK			ina		
10/27	at TEN			ina		
11/06	at K.C.			ina		
11/13	vs. HOU			ina		
11/20	at DET					
11/27	at BUF					
12/04	vs. DEN					
12/11	vs. MIN					
12/18	at HOU					
12/24	vs. TEN					
01/01	at IND					
2016 totals:						

PLAYER BIOS

93

TYSON ALUALU



DEFENSIVE END

6-3 310 LBS.

CALIFORNIA

BORN MAY 12, 1987

HONOLULU, HAWAII

ACQ: 1ST ROUND OF 2010 DRAFT (10TH)

EXP: 7TH YEAR

TRANSACTIONS

- Originally drafted by Jacksonville in the first round (10th overall) of the 2010 draft

PRO (Games played/started - 103/81)

- Played in 96 consecutive games to start career, tied for the third-longest streak for consecutive games played in franchise history
- Former first-round pick started 64 consecutive games (48 at DT, 16 at DE) to begin his career, tied for the sixth-longest streak for consecutive starts in franchise history
- Was the only defensive player to start all 16 games for the Jaguars from 2010-13
- Became first player drafted by the Jaguars from the University of California and was highest drafted player in school history since **Andre Carter** (seventh overall pick by San Francisco in 2001)

2016 (w/ JAX - 7/4)

- 9/11 vs. G.B.:** Inactive
- 9/18 at S.D.:** Inactive
- 9/25 vs. BAL:** Started at DE and made two tackles (one solo)
- 10/2 vs. IND:** Started at DE and made two tackles (one solo), including his first sack since 12/6/15 at TEN
- 10/16 at CHI:** Made two solo tackles at DE ... Saw action at FB on RB **Chris Ivory's** fourth-quarter rushing TD
- 10/23 vs. OAK:** Played in his 100th game, making two solo tackles
- 10/27 at TEN:** Started at DE and made three tackles (two solo), including one tackle for loss
- 11/6 at K.C.:** Started at DE and made one tackle for loss
- 11/13 vs. HOU:** Saw time at DE and made four solo tackles

2015 (w/ JAX - 16/13)

- Played in all 16 games (13 starts) for the sixth consecutive season, totaling 26 tackles (18 solo), six tackles for loss, two sacks and two passes defended
- 9/20 vs. MIA:** Made one tackle (one solo) and recorded one QB hurry ... Also made his first career reception for three yards to pick up a first down
 - 10/11 at T.B.:** Started at DT in his 85th consecutive game played ... Recorded four tackles (four solo), including his 20th career tackle for loss
 - 11/15 at BAL:** Recorded two tackles (one solo), including his second career fumble recovery
 - 12/6 at TEN:** Posted two tackles (two solo), two tackles for loss and 1.0 sack ... Added one reception for 16 yards
 - 12/27 at N.O.:** Started at DT, playing in his 95th consecutive game, and made two tackles (two solo), including one tackle for loss ... Blocked a fourth-quarter field goal attempt by K **Kai Forbath**

2014 (w/ JAX - 16/0)

- Played all 16 games as part of DL rotation and totaled 30 tackles (13 solo), two sacks, two tackles for loss and five QB hits
- 9/14 at WAS:** Tied for second on the team with a season-high seven tackles (three solo)
 - 10/26 vs. MIA:** Had three tackles (two solo) and one QB hit
 - 11/2 at CIN:** Totaled four assisted tackles
 - 11/30 vs. NYG:** Registered first sack of the season, taking down QB **Eli Manning** for a one-yard loss in the fourth quarter ... Finished with two QB pressures
 - 12/14 at BAL:** Had four tackles in reserve role
 - 12/28 at HOU:** Registered a sack of QB **Case Keenum** in the second quarter, his second of the season

2013 (w/ JAX - 16/16)

- Started all 16 games for the fourth consecutive season ... One of only three defensive players (DE **Jason Babin**, DT **Sen'Derrick Marks**) and five players overall to start all 16 games ... Made transition from DT to DE in offseason ... Finished with 44 tackles (34 solo), 1.5 sacks, eight QB pressures, three tackles for loss and one pass defended
- 9/8 vs. KC:** Made first career start at DE
 - 9/15 at OAK:** Produced four tackles (two solo) and split a sack with DE **Brandon Deaderick**
 - 9/29 vs. IND:** Sacked QB **Andrew Luck** for a 10-yard loss in the second quarter ... Added two QB hits
 - 10/20 vs. SD:** Had a season-high six solo tackles on
 - 12/5 vs. HOU:** Tallied three solo tackles and tied for the team-lead with two QB hits
 - 12/15 vs. BUF:** Matched his season-high with six tackles (four solo), one tackle for loss and one QB hit

2012 (w/ JAX - 16/16)

- Started all 16 games for the third consecutive season ... Produced a career-high 82 tackles (36 solo) and led team with 3.5 sacks ... Added three tackles for loss and 13 QB pressures
- 9/9 at MIN:** Recorded five tackles in the season-opener and logged his seventh career sack in the third quarter on QB **Christian Ponder**
 - 10/21 at OAK:** Had four tackles (two solo) with one QB pressure and one fumble recovery
 - 11/8 vs. IND:** Tallied seven tackles (four solo) with two QB pressures. Sacked QB **Andrew Luck** in the first quarter, his eighth career sack and second of the season
 - 12/2 at BUF:** Made 10 tackles (three solo)
 - 12/16 at MIA:** Split a sack with DE **Jason Babin** of QB **Ryan Tannehill**
 - 12/23 vs. NE:** Started at DT and made four tackles (two solo) with one sack and one QB pressure ... Sacked QB **Tom Brady** in the fourth quarter

2011 (w/ JAX - 16/16)

- Started all 16 games at DT for the second consecutive season ... Compiled 81 tackles (43 solo) along with 2.5 sacks, four tackles for loss, one fumble recovery and two passes defended ... Ranked second on the club with 22 QB pressures ... One of eight players to start all 16 games (one of only five defensive players)
- 9/25 at CAR:** Established a career-high 11 tackles along, with two tackles for loss and one pass defended
 - 10/6 at PIT:** Sacked QB **Ben Roethlisberger** for a three-yard loss in the fourth quarter and totaled six tackles
 - 10/30 at HOU:** Tied his career-high with 11 tackles and added two QB pressures
 - 11/13 at IND:** Recovered a fumble by QB **Dan Orlovsky** in the fourth quarter which led to a Jaguars TD which sealed the victory
 - 11/20 at CLE:** Split a sack with LB **Russell Allen** on QB **Colt McCoy** in the fourth quarter
 - 12/11 vs. TB:** Produced three solo tackles, one sack and one QB pressure

2010 (w/ JAX - 16/16)

- Started all 16 games as a rookie at DT, joining 2009 third-round pick **Terrence Knighton** as the only two DL in franchise history to accomplish the feat ... Ranked tied for second on team with 3.5 sacks and third with seven tackles for loss ... Totaled 77 tackles (50 solo), three passes defended and 20 QB pressures
- 9/12 vs. DEN:** Only rookie to start on opening day for the Jaguars and finished with seven tackles, one QB hit and first career sack ... Sacked QB **Kyle Orton** for a six-yard loss in the second quarter
 - 9/26 vs. PHI:** Recorded eight tackles and split a sack with Knighton in the third quarter
 - 10/31 at DAL:** Compiled six tackles, one sack, one tackle for loss and two QB hits
 - 11/21 vs. CLE:** Registered a sack for the second time in three games

COLLEGE (at California, 2006-09)

- Four-year letterman, playing in 52 games with 40 starts
- Never missed a game and started 39 consecutive games to complete his career
- Career totals include 195 tackles, 26 tackles for loss, 16 sacks, seven passes defended, four forced fumbles and four fumble recoveries
- Three-time winner of the Brick Muller Award as team's most valuable DL

PERSONAL

- Married (Desire) with sons, Tyree, Tydes and Tyten; and daughter, Dereon
- Attended St. Louis High School in Honolulu; School also produced current NFL players C **Dominic Raiola** (Detroit) and former NFL players FB **Chris Fuamatu-Ma'afala** and C **Olin Kreutz** among others
- Ranked as No. 2 player in state in 2005 by Rivals.com
- Parents are Ta'avao and Levaa'i Alualu
- Has seven sisters: Taimane-Ruta, Tanya, Tasia, Tatiana, Timena, Trinity and Trust, and one brother, Tupu
- Fourth member of his family to play college football; His uncle, Tupu Alualu played at Hawaii, cousin Ben Alualu played at Arizona and cousin, Tyrone lualu, played at Laney College
- Lives by the motto "God first, and everything else will fall into place"
- Full name: Tyson Asi Alualu.
- Last name pronounced AH-lu AH-lu



REGULAR SEASON CAREER STATISTICS

YEAR	TEAM	GP/GS	TKL	SOLO	ASST	ST	SACKS	FF	FR	PD	TFL
2010	JAX	16/16	77	50	27	0	3.5	0	0	3	7
2011	JAX	16/16	81	43	38	0	2.5	0	1	2	4
2012	JAX	16/16	82	36	46	0	3.5	0	0	0	3
2013	JAX	16/16	44	34	10	0	1.5	0	0	1	3
2014	JAX	16/0	30	13	17	0	2.0	0	0	0	2
2015	JAX	16/13	26	18	8	0	2.0	0	1	2	6
2016	JAX	7/4	16	13	3	0	1.0	0	0	0	3
NFL totals:		7 yrs.103/81	357	207	150	0	16.0	0	2	8	28

PLAYER BIOS

21 PRINCE AMUKAMARA



CORNERBACK
6-0 207 LBS.
NEBRASKA
BORN JUNE 6, 1989
LEOMINSTER, MASSACHUSETTS
ACQ: UFA (N.Y. GIANTS) 2016
EXP: 6TH YEAR

TRANSACTIONS

• Originally drafted by the N.Y. Giants in the first round (19th overall) of the 2011 NFL Draft ... Signed as an unrestricted free agent by Jacksonville on 3/11/15

PRO (Games played/started - 62/50, 4/0)

• Sixth-year CB has played in 62 regular season games with 50 starts, including four postseason contests

2016 (w/ JAX - 7/5)

- **9/11 vs. G.B.:** Started at RCB in the team's season opener and tallied two solo tackles and one pass defended
- **9/18 at S.D.:** Inactive (hamstring)
- **9/25 vs. BAL:** Inactive (hamstring)
- **10/2 vs. IND:** Saw 53 snaps at CB and made three solo tackles, including one tackle for loss
- **10/16 at CHI:** Started at LCB and made four solo tackles, and one pass defended
- **10/23 vs. OAK:** Started at LCB and made a season-high seven solo tackles
- **10/27 at TEN:** Saw action at CB and made four solo tackles
- **11/6 at K.C.:** Started at LCB and made three solo tackles, and one pass defended
- **11/13 vs. HOU:** Made his 50th career start at LCB and made two solo tackles

2015 (w/ NYG - 11/10)

Played in 11 games with 10 starts and totaled 63 tackles (55 solo), nine passes defended, one interception, one forced fumble and one fumble recovery ... Missed five games due to a pectoral injury

- **9/13 at DAL:** Started at RCB and recorded eight tackles
- **9/24 vs. WAS:** Started at RCB and recorded eight tackles, three passes defended and snagged an interception
- **10/4 at BUF:** Started at RCB and registered six tackles (five solo), one pass defended, one forced fumble and one fumble recovery

2014 (w/ NYG - 8/8)

Started each of the season's first eight games at RCB ... Suffered a torn right bicep on 11/3 vs. Indianapolis and was put on injured reserve after successful surgery ... Finished the season with 46 tackles (37 solo), a career-high three interceptions and 11 passes defended

- **9/8 at DET:** Had eight tackles (four solo) and two passes defended
- **9/14 vs. ARI:** Had a season-high nine tackles (eight solo) and a pass defended
- **9/21 vs. HOU:** Contributed five tackles (four solo) and an interception
- **9/25 at WAS:** Had three solo tackles and in interception return for 11 yards
- **10/19 at DAL:** Recorded seven tackles and an interception

2013 (w/ NYG - 16/16)

Started every game at RCB for the first time in his career ... Finished fourth on the team with 83 tackles (72 solo) and was second with 14 passes defended ... Also had an interception and two forced fumbles

- **9/15 vs. DEN:** Credited with a season-high eight solo tackles
- **12/29 vs. WAS:** Contributed five tackles (four solo) and two passes defended

2012 (w/ NYG - 13/11)

Played in 13 games with 11 starts at RCB ... Finished the season with 59 tackles (44 solo), an interception and six passes defended

- **9/30 at CAR:** Made his first career start and had a tackle and pass defended
- **10/14 at S.F.:** Led team with six tackles and three passes defended and tallied an interception off of QB Alex Smith on the first play of the second quarter
- **11/11 at CIN:** Posted a team- and career-high 10 tackles (seven solo)

2011 (w/ NYG - 7/0, 4/0)

Played in the final seven regular season games and all four postseason contests ... His season was cut in half because of a fractured foot suffered in first training camp practice on 8/6 ... Was inactive for the season's first nine games ... Finished with 14 tackles (12 solo), one interception, three passes defended and a fumble recovery ... In the postseason, had three tackles (two solo)

- **11/20 vs. PHI:** Made NFL debut ... On his second play, intercepted QB Vince Young and finished with five solo tackles
- **2/5 vs. N.E.:** Credited with one solo tackle in Super Bowl XLVI

COLLEGE (at Nebraska, 2007-10)

• Played in 49 games with 31 starts, starting 16 games at RCB and 15 at LCB
• Career totals include 161 tackles (100 solo), five interceptions, 26 passes defended, four sacks, six tackles for loss, three forced fumbles and one fumble recovery

- As a senior, was a unanimous All-America selection and All-Big 12 Conference first-team choice
- Named Big 12 Defensive Player of the Year, joining Ndamukong Suh and Grant Wistrom as the only Cornhuskers to win the award
- The defensive captain started all 14 games at LCB and ranked sixth on the team with 59 tackles (36 solo), including one sack

PERSONAL

- Starred at Apollo High School (Glendale, Ariz.) and named the state's player of the year by the Arizona Republic and All-Arizona Informant Offensive Player of the Year as a senior
- Two-way starter at running back, rushing for nearly 50 touchdowns and 3,389 yards over his final two seasons, adding 664 receiving yards and 125 tackles
- Helped the Apollo basketball team win three straight Class 4A state titles
- A member of the track and field squad, where he won the Class 4A state titles in both the 100-meter and 200-meter dashes as a senior
- Married (Pilar) with a daughter Princess Paisley and a son, Princeton
- Family comes from royal bloodlines in Nigeria, as his great grandfather was the king of the Awo-Omamma in Iwo State of Nigeria, while Romanus Amukamara was chief
- Has five sisters whose names are Princess, Precious, Promise, Peace and Passionate
- Twitter handle is @PrinceAmukamara

REGULAR SEASON CAREER STATISTICS

YEAR	TEAM	GP/GS	TKL	SOLO	ASST	SACKS	FF	FR	PD	INT
2011	NYG	7/0	14	12	2	0.0	0	1	3	1
2012	NYG	13/11	59	45	14	0.0	0	0	6	1
2013	NYG	16/16	83	72	11	0.0	2	0	14	1
2014	NYG	8/8	46	37	9	0.0	0	0	11	3
2015	NYG	11/10	63	55	8	0.0	1	1	9	1
2016	JAX	7/5	25	25	0	0.0	0	1	3	0
NFL totals: 6 yrs. 62/50			286	250	36	0.0	3	2	46	7

POSTSEASON CAREER STATISTICS

YEAR	TEAM	GP/GS	TKL	SOLO	ASST	SACKS	FF	FR	PD	INT
2011	NYG	4/0	3	2	1	0.0	0	0	0	0
NFL totals: 5 yrs. 4/0			3	2	1	0.0	0	0	0	0

CAREER HIGHS

	GAME	SEASON
Tackles:	10 (11/11/12 at CIN)	83 (2013)
Interceptions:	1 (seven times, last: 9/25/15 at WAS)	3 (2014)
Forced fumbles:	1 (three times, last: 10/4/15 at BUF)	2 (2013)
Fumble recoveries:	1 (two times, last: 10/4/15 at BUF)	1 (2011 & 2015)
Passes defended:	3 (two times, last: 9/24/15 vs. WAS)	14 (2013)

2016 GAME-BY-GAME STATISTICS

DATE	OPP	TKL	SOLO	ASST	ST	SACKS	FF	FR	PD	INT
09/11	vs. Green Bay	2	2	0	0	0.0	0	0	1	0
09/18	at San Diego				ina					
09/25	vs. Baltimore				ina					
10/02	vs. Indianapolis	3	3	0	0	0.0	0	0	0	0
BYE WEEK										
10/16	at Chicago	4	4	0	0	0.0	0	0	1	0
10/23	vs. Oakland	7	7	0	0	0.0	0	0	0	0
10/27	at Tennessee	4	4	0	0	0.0	0	0	0	0
11/06	at Kansas City	3	3	0	0	0.0	0	0	1	0
11/13	vs. Houston	2	2	0	0	0.0	0	0	0	0
11/20	at Detroit									
11/27	at Buffalo									
12/04	vs. Denver									
12/11	vs. Minnesota									
12/18	at Houston									
12/24	vs. Tennessee									
01/01	at Indianapolis									
2016 totals:		25	25	0	0	0.0	0	0	3	0

PLAYER BIOS



2015 GAME-BY-GAME STATISTICS

DATE	OPP	TKL	SOLO	ASST	SACKS	FF	FR	PD	INT
09/13	at Dallas	8	6	2	0.0	0	0	0	0
09/20	vs. Atlanta	4	4	0	0.0	0	0	1	0
09/24	vs. Washington	8	6	2	0.0	0	0	3	1
10/04	at Buffalo	6	5	1	0.0	1	1	2	0
10/11	vs. San Francisco	6	5	1	0.0	0	0	1	0
10/29	at Philadelphia				ina				
10/25	vs. Dallas				ina				
11/01	at New Orleans				ina				
11/08	at Tampa Bay				ina				
11/15	vs. New England				ina				
BYE WEEK									
11/29	at Washington	4	3	1	0.0	0	0	0	0
12/06	vs. N.Y. Jets	5	4	1	0.0	0	0	0	0
12/14	at Miami	5	5	0	0.0	0	0	0	0
12/20	vs. Carolina	7	7	0	0.0	0	0	2	0
12/27	at Minnesota	6	6	0	0.0	0	0	1	0
01/03	vs. Philadelphia	4	4	0	0.0	0	0	0	0
2015 totals:		63	55	8	0.0	1	1	10	1



2014 GAME-BY-GAME STATISTICS

DATE	OPP	TKL	SOLO	ASST	SACKS	FF	FR	PD	INT
09/08	at Detroit	8	4	4	0.0	0	0	2	0
09/14	vs. Arizona	9	8	1	0.0	0	0	1	0
09/21	vs. Houston	5	4	1	0.0	0	0	2	1
09/25	at Washington	3	3	0	0.0	0	0	2	1
10/05	vs. Atlanta	4	3	1	0.0	0	0	2	0
10/12	at Philadelphia	6	5	1	0.0	0	0	0	0
10/19	at Dallas	7	7	0	0.0	0	0	2	1
BYE WEEK									
11/03	vs. Indianapolis	3	3	0	0.0	0	0	0	0
11/09	at Seattle				IR				
11/16	vs. San Francisco				IR				
11/23	vs. Dallas				IR				
11/30	at Jacksonville				IR				
12/07	at Tennessee				IR				
12/14	vs. Washington				IR				
12/21	at St. Louis				IR				
12/28	vs. Philadelphia				IR				
2014 totals:		45	37	8	0.0	0	0	11	3



2013 GAME-BY-GAME STATISTICS

DATE	OPP	TKL	SOLO	ASST	SACKS	FF	FR	PD	INT
09/08	at Dallas	5	3	2	0.0	0	0	1	0
09/15	vs. Denver	8	8	0	0.0	1	0	1	0
09/22	at Carolina	6	5	1	0.0	0	0	1	0
09/29	at Kansas City	3	2	1	0.0	0	0	2	1
10/06	vs. Philadelphia	2	2	0	0.0	0	0	0	0
10/10	at Chicago	7	6	1	0.0	0	0	0	0
10/21	vs. Minnesota	6	5	1	0.0	0	0	0	0
10/27	at Philadelphia	7	5	2	0.0	1	0	0	0
BYE WEEK									
11/10	vs. Oakland	3	3	0	0.0	0	0	0	0
11/17	vs. Green Bay	7	6	1	0.0	0	0	0	0
11/24	vs. Dallas	5	5	0	0.0	0	0	1	0
12/01	at Washington	5	5	0	0.0	0	0	2	0
12/08	at San Diego	7	5	2	0.0	0	0	0	0
12/15	vs. Seattle	3	3	0	0.0	0	0	2	0
12/22	at Detroit	4	4	0	0.0	0	0	1	0
12/29	vs. Washington	5	4	1	0.0	0	0	2	0
2013 totals:		83	70	13	0.0	2	0	13	1



2012 GAME-BY-GAME STATISTICS

DATE	OPP	TKL	SOLO	ASST	SACKS	FF	FR	PD	INT
09/05	vs. Dallas				ina				
09/16	vs. Tampa Bay				ina				
09/20	at Carolina	1	1	0	0.0	0	0	1	0
09/30	at Philadelphia	5	3	2	0.0	0	0	1	0
10/07	vs. Cleveland	2	1	1	0.0	0	0	0	0
10/14	at San Francisco	6	5	1	0.0	0	0	3	1
10/21	vs. Washington	6	5	1	0.0	0	0	1	0
10/28	at Dallas	8	6	2	0.0	0	0	0	0
11/04	vs. Pittsburgh	3	2	1	0.0	0	0	0	0
11/11	at Cincinnati	10	7	3	0.0	0	0	0	0
BYE WEEK									
11/25	vs. Green Bay	3	3	0	0.0	0	0	0	0
12/03	at Washington	7	5	2	0.0	0	0	0	0
12/09	vs. New Orleans	2	2	0	0.0	0	0	0	0
12/16	at Atlanta				ina				
12/23	at Baltimore	0	0	0	0.0	0	0	0	0
12/30	vs. Philadelphia	4	4	0	0.0	0	0	0	0
2012 totals:		57	44	13	0.0	0	0	6	1



2011 GAME-BY-GAME STATISTICS

DATE	OPP	TKL	SOLO	ASST	SACKS	FF	FR	PD	INT
09/11	at Washington				ina				
09/19	vs. St. Louis				ina				
09/25	at Philadelphia				ina				
10/02	at Arizona				ina				
10/09	vs. Seattle				ina				
10/16	vs. Buffalo				ina				
BYE WEEK									
10/30	vs. Miami				ina				
11/06	at New England				ina				
11/13	at San Francisco				ina				
11/20	vs. Philadelphia	5	5	0	0.0	0	0	1	1
11/28	at New Orleans	1	1	0	0.0	0	1	0	0
12/04	vs. Green Bay	2	0	2	0.0	0	0	0	0
12/11	at Dallas	4	4	0	0.0	0	0	0	0
12/18	vs. Washington	2	2	0	0.0	0	0	1	0
12/24	at N.Y. Jets	0	0	0	0.0	0	0	0	0
01/01	vs. Dallas	0	0	0	0.0	0	0	0	0
2011 totals:		14	12	2	0.0	0	1	2	1
01/08	vs. Atlanta	2	1	1	0.0	0	0	0	0
01/15	at Green Bay	0	0	0	0.0	0	0	0	0
01/22	at San Francisco	0	0	0	0.0	0	0	0	0
02/05	at New England	1	1	0	0.0	0	0	0	0
Postseason totals:		3	2	1	0.0	0	0	0	0

PLAYER BIOS

94

RICHARD ASH



DEFENSIVE TACKLE

6-3 314 LBS.

WESTERN MICHIGAN

BORN AUGUST 4, 1992

PAHOKEE, FLORIDA

ACQ: FREE AGENT 2015

EXP: 1ST YEAR

TRANSACTIONS

Signed by Jacksonville as an undrafted free agent on 5/11/15 ... Waived on 9/5/15 ... Signed by Jacksonville to the practice squad on 9/6/15 ... Promoted to the active roster on 1/1/16 ... Waived on 9/2/16 ... Signed to practice squad on 9/4/16 ... Signed to active roster on 10/25/16

PRO (Games played/started - 2/0)

- Signed to active roster after spending the first seven weeks of the season on the team's practice squad in 2016
- As a rookie, spent 15 weeks on the practice squad and played in the team's regular season finale after signing as an undrafted free agent

2016 (w/ JAX - 1/0)

Spent the first seven weeks of the season on the practice squad

- **10/27 at TEN:** Made his season debut at DT and had four tackles (one solo)
- **11/6 at K.C.:** Inactive
- **11/13 vs. HOU:** Inactive

2015 (w/ JAX - 1/0)

Spent his rookie season on Jacksonville's practice squad before promotion to the active roster prior to the team's regular season finale at Houston

- **1/3 at HOU:** Saw action at DT, playing 17 snaps

COLLEGE (at Michigan, 2011-13; at Western Michigan, 2014)

- Fifth-year senior appeared in all 13 games with 12 starts in 2014
- Registered 42 total tackles and finished third on the team in tackles for loss with 7.5
- Transferred from Michigan following the 2013 season
- At Michigan, career totals include three tackles (one solo)
- Graduated from Michigan in 2014
 - **10/1/11 vs. Minnesota:** Made his collegiate debut at NT and appeared in three games during Michigan's Sugar Bowl championship season
 - **11/30/11 vs. Ohio State:** Made his first career tackle

PERSONAL

- Three-year varsity letterman at Pahokee (Fla.) High School and registered 45 tackles, 13 tackles for loss, 4.0 sacks and recovered two fumbles as a senior
- Recorded 84 tackles, seven TFLs, 5.0 sacks, one INT, five forced fumbles and two fumble recoveries during his junior year

REGULAR SEASON CAREER STATISTICS

YEAR	TEAM	GP/GS	TKL	SOLO	ASST	ST	SACKS	FF	FR	PD	TFL
2015	JAX	1/0	0	0	0	0	0.0	0	0	0	0
2016	JAX	1/0	4	1	3	0	0.0	0	0	0	0
NFL totals:		2 yrs.	2/0	4	1	3	0.0	0	0	0	0

2016 GAME-BY-GAME STATISTICS

DATE	OPP	TKL	SOLO	ASST	ST	SACKS	FF	FR	PD	TFL	
09/11	vs. Green Bay					ps					
09/18	at San Diego					ps					
09/25	vs. Baltimore					ps					
10/02	vs. Indianapolis					ps					
BYE WEEK											
10/16	at Chicago					ps					
10/23	vs. Oakland					ps					
10/27	at Tennessee	4	1	3	0	0.0	0	0	0	0	
11/06	at Kansas City					ina					
11/13	vs. Houston					ina					
11/20	at Detroit										
11/27	at Buffalo										
12/04	vs. Denver										
12/11	vs. Minnesota										
12/18	at Houston										
12/24	vs. Tennessee										
01/01	at Indianapolis										
2016 totals:		4	1	3	0	0.0	0	0	0	0	

2015 GAME-BY-GAME STATISTICS


DATE	OPP	TKL	SOLO	ASST	ST	SACKS	FF	FR	PD	TFL	
09/13	vs. Carolina					ps					
09/20	vs. Miami					ps					
09/27	at New England					ps					
10/04	at Indianapolis					ps					
10/11	at Tampa Bay					ps					
10/18	vs. Houston					ps					
10/25	vs. Buffalo					ps					
BYE WEEK											
11/08	at N.Y. Jets					ps					
11/15	at Baltimore					ps					
11/19	vs. Tennessee					ps					
11/29	vs. San Diego					ps					
12/06	at Tennessee					ps					
12/13	vs. Indianapolis					ps					
12/20	vs. Atlanta					ps					
12/27	at New Orleans					ps					
01/03	at Houston	0	0	0	0	0.0	0	0	0	0	
2015 totals:		0	0	0	0	0.0	0	0	0	0	

PLAYER BIOS

68

KELVIN BEACHUM

OFFENSIVE LINEMAN
6-3 303 LBS.
SOUTHERN METHODIST
BORN JUNE 8, 1989
MEXIA, TEXAS
ACQ: UFA (PITTSBURGH) 2016
EXP: FIFTH YEAR



COLLEGE (at Southern Methodist, 2007-11)

- Started all 52 games in four seasons
- As a senior, was named to Conference USA All-Academic team and selected to the Lombardi Award and Outland Award watch lists
- Named first-team Conference USA after his junior season
- Redshirted his first season in 2007

PERSONAL

- Attended Mexia (Texas) High School where he was named first-team All-District 19-3A as a senior and second-team All-District as a junior
- Allowed only one sack in 2006
- Averaged a double-double in basketball
- Son of Kelvin, Sr. and Culetta Beachum
- Full name: Kelvin Lee Beachum Jr.
- Twitter handle is @KelvinBeachumJr

TRANSACTIONS

Originally drafted by Pittsburgh in the seventh round (248th overall) of the 2012 NFL Draft ... Signed by Jacksonville as an unrestricted free agent on 3/16/16

PRO (Games played/started - 53/48, 1/1)

- In four NFL seasons, has appeared in 53 games with 48 starts at LT, RT and TE

2016 (w/ JAX - 8/8)

- **9/11 vs. G.B.:** Made his Jaguars debut, starting at LT
- **9/18 at S.D.:** Started at LT before exiting the game in the third quarter with a concussion
- **9/25 vs. BAL:** Inactive (concussion)
- **10/2 vs. IND:** Returned from injury to start at LT, helping the team rush 136 yards
- **10/16 at CHI:** Started at LT
- **10/23 vs. OAK:** Started at LT in his 50th career game played
- **10/27 at TEN:** Started at LT
- **11/6 at K.C.:** Started at LT, helping the Jaguars rush for a season-high 205 yards
- **11/13 vs. HOU:** Started at LT

2015 (w/ PIT - 6/6)

Placed on the team's injured reserve due to a left knee injury on Oct. 19

- **9/10 at N.E.:** Started third straight season-opening game on the offensive line ... Was part of an offensive line that helped the Steelers have a 300-yard passer, 100-yard rusher and 100-yard receiver
- **9/20 vs. S.F.:** Was part of an offensive line that did not allow a sack and blocked for an offense that gained 453 net yards

2014 (w/ PIT - 16/16, 1/1)

Started at LT in all 16 games during the regular season ... Started at LT in postseason debut vs. Baltimore in the AFC Wild Card Game

- **9/7 vs. CLE:** Started on the offensive line that helped pave the way for RB **Le'Veon Bell** to eclipse the 100-yard rushing mark
- **9/21 at CAR:** Was part of an offensive line that allowed only one sack ... Helped block for 264 rushing yards, including two 100-yard performances from Bell and LB **LaGarrette Blount**
- **10/26 vs. IND:** Was part of an offensive line that allowed zero sacks in 49 pass attempts and allowed QB **Ben Roethlisberger** to throw for team records in completions (40), passing yards (522) and passing touchdowns (6)
- **11/02 vs. BAL:** Was part of an offensive line that helped block for Roethlisberger to throw six touchdowns and to total an NFL record 12 touchdown passes in back-to-back games
- **11/17 at TEN:** Was part of an offensive line that helped pave the way for Bell to record the fourth-highest single-game rushing total in team history (204 yards)
- **12/07 at CIN:** Was part of an offensive line that allowed zero sacks in 39 pass attempts
- **12/28 vs. CIN:** Was part of offensive line that allowed zero sacks in 38 pass attempts

2013 (w/ PIT - 15/12)

Played in 15 games, making 12 starts (11 at LT and one at TE)

- **9/8 vs. TEN:** Saw action at C in placed of injured C **Maurkice Pouncey**
- **10/13 at NYJ:** Made his first career start at LT and was part of an offensive line that helped control the football for 35:49
- **11/03 at N.E.:** Was part of an offensive line that helped the Steelers amass a season-high 479 net yards
- **11/17 vs. DET:** Was part of an offensive line that helped produce four scoring drives of 60+ yards
- **11/24 at CLE:** Member of an offensive line that did not allow a sack
- **11/28 at BAL:** Was part of an offensive line that produced touchdown drives on three of the final four possessions
- **12/22 at G.B.:** Was part of an offensive line that helped block for a Steelers' rushing attack to a gain a season-high 151 yards
- **12/28 vs. CLE:** Was part of an offensive line that allowed one sack or less for the third straight game

2012 (w/ PIT - 7/5)

Appeared in seven games, and started the final five contests at RT as a rookie

- **9/23 at OAK:** Saw action on special teams and on the offensive line for the first time in his career, filling in at RT for injured RT **Marcus Gilbert** and **Mike Adams**
- **12/2 at BAL:** Made his first career start at RT for the injured Adams

PLAYER BIOS

12 ARRELIOUS BENN



WIDE RECEIVER

6-2 220 LBS.

ILLINOIS

BORN SEPTEMBER 8, 1988

WASHINGTON, D.C.

ACQ: FREE AGENT 2015

EXP: 6TH YEAR

TRANSACTIONS

Originally drafted by Tampa Bay in the second round (39th overall) of the 2010 draft ... Traded to Philadelphia on 3/15/13 ... Waived on 5/16/14 ... Signed by Philadelphia as a free agent on 5/19/14 ... Waived on 9/6/14 ... Signed by Jacksonville as a free agent on 1/5/15 ... Placed on injured reserve on 8/24/15 ... Released on 9/3/16 ... Signed on 9/4/16.

PRO (Games played/started - 46/24)

- Fifth-year WR has played in 46 games with 24 starts in Tampa Bay and Jacksonville
- Also spent time with Philadelphia from 2013-14
- Added 13 kickoff returns for 23.5 avg. and 15 rushes for 44 yards
- Has 14 career receptions of 25-plus yards and four of 50-plus yards

2016 (w/ JAX - 9/0)

- **9/11 vs. G.B.:** Made his Jaguars debut and made one special teams tackle
- **9/18 at S.D.:** Had one reception for nine yards and played on special teams
- **9/25 vs. BAL:** Played 21 snaps on special teams
- **10/2 vs. IND:** Posted one reception for one yard ... Played 20 snaps on special teams and made one special teams tackle
- **10/16 at CHI:** Posted the game-winning 51-yard touchdown reception with 2:58 remaining in the fourth quarter
- **10/23 vs. OAK:** Had one reception for for 39 yards, his second consecutive game with a reception of 25+ yards
- **10/27 at TEN:** Saw action at WR and on special teams
- **11/6 at K.C.:** Had one reception for 16 yards
- **11/13 vs. HOU:** Saw action at WR and on special teams

2015 (w/ JAX - IR)

Spent training camp and preseason with Jacksonville and was placed on injured reserve on Sept. 6

2014 (w/ PHI - IR)

Spent preseason with Philadelphia and was placed on injured reserve on Aug. 29 and received an injury settlement on Sept. 6

2013 (w/ PHI - IR)

Missed the entire season with an ACL injury suffered in training camp

2012 (w/ T.B. - 8/1)

Played in eight games with one start in his final season with Tampa Bay ... Totaled four receptions for 26 yards, three rushes for 16 yards and 13 kickoff returns for 23.5-yard average ... Missed the final half of the season after being placed on injured reserve with shoulder and knee injuries

2011 (w/ T.B. - 14/14)

Started all 14 games played and produced a career-high 30 receptions for 441 yards and three TDs

- **10/16 vs. N.O.:** Registered a season-high 83 yards on three receptions including a 65-yard TD catch
- **11/20 at G.B.:** Recorded a season-high two catches of 25-plus yards and finished with 75 yards on five receptions

2010 (w/ T.B. - 15/9)

• Played in 15 games with nine starts as a rookie

• Registered 25 receptions for 395 yards and two TDs along with 35 yards on six carries

- **9/12 vs. CLE:** Made NFL debut
- **11/7 vs. ATL:** Scored his first career TD (13 yards)
- **12/12 at WAS:** Had a career-high 122 yards on four receptions and his only career 100-yard receiving game including a career-long 64-yard catch

COLLEGE (at Illinois, 2007-09)

- Three-year letterman at Illinois
- Declared for the draft following his junior season
- Ranked fourth in school history with 3,613 all-purpose yards
- Finished his career with 159 receptions for 2,221 yards and seven TDs
- Saw action as a true freshman and earned Big Ten Freshman of the Year honors

PERSONAL

- Attended Dunbar High School in Washington, D.C.
- Named USA Today first-team All-American and was also a Parade All-American

Five-star player by Rivals.com and ranked as the No. 2 WR in the country by Rivals.com

- Son of Denise Benn

REGULAR SEASON CAREER STATISTICS

YEAR	TEAM	GP/GS	RECs	YDS	AVG.	LG	TD
2010	T.B.	15/9	25	395	15.8	64	2
2011	T.B.	14/14	30	441	14.7	65t	3
2012	T.B.	8/1	4	26	6.5	9	0
2016	JAX	9/0	5	116	23.2	51t	1
NFL totals: 6 yrs.		46/24	64	978	15.3	65t	6

Additional statistics: 15 rushes for 44 yards (2.9 avg.)

CAREER HIGHS

	GAME	SEASON
Receptions:	5 (11/20/11 at G.B.)	30 (2011)
Receiving yards:	122 (12/12/10 at WAS)	441 (2011)
Receiving touchdowns:	1 (six times, last: 10/16/16 at CHI)	3 (2011)

2016 GAME-BY-GAME STATISTICS

DATE	OPP	RECs	YDS	AVG.	LG	TD
09/11	vs. Green Bay	0	0	0.0	0	0
09/18	at San Diego	1	9	9.0	9	0
09/25	vs. Baltimore	0	0	0.0	0	0
10/02	vs. Indianapolis	1	1	1.0	1	0
	BYE WEEK					
10/16	at Chicago	1	51	51.0	51t	1
10/23	vs. Oakland	1	39	39.0	39	0
10/27	at Tennessee	0	0	0.0	0	0
11/06	at Kansas City	1	16	16.0	16	0
11/13	vs. Houston	0	0	0.0	0	0
11/20	at Detroit					
11/27	at Buffalo					
12/04	vs. Denver					
12/11	vs. Minnesota					
12/18	at Houston					
12/24	vs. Tennessee					
01/01	at Indianapolis					
2016 totals:		5	116	23.2	51t	1

Additional statistics: Two special teams tackles; 16-yard kickoff return on 11/13 vs. HOU

2012 GAME-BY-GAME STATISTICS

DATE	GAME	RECs	YDS	AVG.	LG	TD
09/09	vs. Carolina			ina		
09/16	at N.Y. Giants	0	0	0.0	0	0
09/23	at Dallas	1	8	8.0	8	0
09/30	vs. Washington	3	18	6.0	9	0
	BYE WEEK					
10/14	vs. Kansas City	0	0	0.0	0	0
10/21	vs. New Orleans	0	0	0.0	0	0
10/25	at Minnesota	0	0	0.0	0	0
11/04	at Oakland	0	0	0.0	0	0
11/11	vs. San Diego			ina		
11/18	at Carolina	0	0	0.0	0	0
11/25	vs. Atlanta			IR		
12/02	at Denver			IR		
12/09	vs. Philadelphia			IR		
12/16	at New Orleans			IR		
12/23	vs. St. Louis			IR		
12/30	at Atlanta			IR		
2012 totals:		4	26	6.5	9	0

Additional statistics: three rushes for 16 yards (5.3 avg.); three kick returns for 16 yards (5.3 avg.)

PLAYER BIOS



2011 GAME-BY-GAME STATISTICS

DATE	GAME	RECS	YDS	AVG.	LG	TD
09/11	vs. Detroit	4	27	6.8	10	0
09/18	at Minnesota	1	25	25.0	25T	1
09/25	vs. Atlanta	3	19	6.3	13	0
10/03	vs. Indianapolis	1	43	43.0	43	0
10/09	at San Francisco	3	46	15.3	33	0
10/16	vs. New Orleans	3	83	27.7	65T	1
10/23	vs. Chicago	0	0	0.0	0	0
	BYE WEEK					
11/06	at New Orleans	2	22	11.0	16	0
11/13	vs. Houston	2	47	23.5	33	0
11/20	at Green Bay	5	75	15.0	37	0
11/27	at Tennessee	1	-3	-3.0	-3	0
12/04	vs. Carolina	3	46	15.3	38	0
12/11	at Jacksonville	1	7	7.0	7	0
12/17	vs. Dallas			ina		
12/24	at Carolina	1	4	4.0	4T	1
12/30	at Atlanta			IR		
2011 totals:		30	441	14.7	65	3

Additional statistics: six rushes for -7 yards (-1.2 avg.)



2010 GAME-BY-GAME STATISTICS

DATE	GAME	RECS	YDS	AVG.	LG	TD
09/12	vs. Cleveland	0	0	0.0	0	0
09/19	at Carolina	0	0	0.0	0	0
09/26	vs. Pittsburgh	3	33	11.0	13	0
	BYE WEEK					
10/10	at Cincinnati	2	25	12.5	18	0
10/17	vs. New Orleans	1	9	9.0	9	0
10/24	vs. St. Louis	1	9	9.0	9	0
10/31	at Arizona	1	53	53.0	53	0
11/07	at Atlanta	1	14	14.0	14T	1
11/14	vs. Carolina	2	29	14.5	21	1
11/21	at San Francisco	2	14	7.0	7	0
11/28	at Baltimore	3	9	3.0	9	0
12/05	vs. Atlanta	1	28	28.0	28	0
12/12	at Washington	4	122	30.5	64	0
12/19	vs. Detroit	3	34	11.3	13	0
12/26	vs. Seattle	1	16	16.0	16	0
2010 totals:		25	395	15.8	64	2

Additional statistics: six rushes for 25 yards (5.8 avg.)

PLAYER BIOS

5 BLAKE BORTLES

QUARTERBACK

6-5 245 LBS.


CENTRAL FLORIDA

BORN APRIL 28, 1992

OVIEDO, FLORIDA

ACQ: 1ST ROUND OF 2014 DRAFT (3RD)

EXP: 3RD YEAR



TRANSACTIONS

Originally drafted by Jacksonville in the first round (3rd overall) of the 2014 draft

PRO (Games played/started - 39/38)

• Third-year QB started the final 13 games as a rookie and every game of the 2015 season after being selected with the third overall pick in 2014

• Ranks third in career passing yards (9,757), pass attempts (1,461), pass completions (863), passing touchdowns (62) and third in completion percentage (59.1) in franchise history

• The first player in franchise history to have multiple games with four-plus passing TDs (three games)

2016 (w/ JAX - 9/9)

- **9/11 vs. G.B.:** Completed 24-of-39 passes (61.5 comp. pct.) for 320 yards, one TD and one INT for an 85.4 passer rating ... His 187 first-half passing yards were most for his career ... His 320 yards are the most by a Jaguars QB on kickoff weekend in franchise history
- **9/18 at S.D.:** Completed 31-of-50 passes (62.0 comp. pct.) for 329 yards, two TDs and two INTs for a 77.8 passer rating
- **9/25 vs. BAL:** Completed 24-of-38 passes (63.2 comp. pct.) for 194 yards, two TDs and three INTs for a 60.6 passer rating ... Eclipsed 50 career passing TDs in his 33rd career game, becoming the fastest Jaguars QB to 50 career passing TDs, surpassing the previous mark set by **Mark Brunell** (41 games)
- **10/2 vs. IND:** Completed 19-of-33 passes (57.6 comp. pct.) for 207 yards and two TDs ... Posted a season-best 96.4 passer rating ... Rushed seven times for 36 yards and his third career rushing TD
- **10/16 at CHI:** Completed 20 of 33 passes (60.6 comp. pct.) for 271 yards, one TD and one INT for an 84.3 passer rating ... Trailing 16-10 with 3:18 remaining in the fourth quarter, Bortles engineered a four-play, 78-yard drive that culminated in a 51-yard TD pass to WR **Arrelious Benn** with 2:58 remaining ... The victory marked Bortles' fifth come-from-behind fourth-quarter victory
- **10/23 vs. OAK:** Accounted for 279 yards of offense, completing 23 of 42 passes (53.5 comp. pct.) for 246 yards, one TD and two INTs for a 58.9 passer rating, as well as rushing for 33 yards on five carries
- **10/27 at TEN:** Completed 33-for-54 passes (61.1 comp. pct.) for 337 yards and three TDs for a 97.5 passer rating
- **11/6 at K.C.:** Completed 22-for-41 passes (53.7 comp. pct.) for 252 yards, two TDs and one INT
- **11/13 vs. HOU:** Completed 32-of-49 passes (65.3 comp. pct.) for 265 yards, two TDs and one INT for an 84.1 passer rating

2015 (w/ JAX - 16/16)

Completed 355 of 606 passes (58.6 comp. pct.) for 4,428, 35 TDs and 18 INTs for an 88.2 passer rating ... Set single-season franchise records for yards, completions, attempts and touchdowns ... Threw a TD in 15 straight games from 9/13/15 to 12/27/15, the longest streak in franchise history ... Threw for the NFL's second-most passing TDs (35) in 2015, behind only New England's **Tom Brady** ... Joins **Dan Marino** (1984) as the only first- or second-year QBs in NFL history to throw for 4,400-plus yards and 35-plus TDs in a single season ... Became the youngest QB in NFL history to throw for 4,000-plus yards and 35-plus TDs and rush for 300-plus yards in a season. ... The only other players in NFL history to achieve the feat are **Daunte Culpepper** (2004) and **Steve Young** (1998) ... Finished the season with 72 completions of 20-plus yards, the most in the NFL and the most in a season in Jaguars history (the previous record for completions of 20-plus yards by a Jaguars QB was 44, set by **Mark Brunell** in 1997 and 2001 and **David Garrard** in 2004) ... Threw for 300-plus yards on six occasions in 2015, tied for the most 300-yard passing games by a Jaguars QB in a single season ... Youngest QB in NFL history to throw for at least 25 TDs and rush for at least one TD in a single season

- **9/13 vs. CAR:** Became the second QB in franchise history to start on opening day before turning 24 years old ... Completed 22-of-40 for 183 yards and 1 TD, while also rushing four times for 26 yards (6.5 rush avg.) ... Surpassed 3,000 career passing yards on a 6-yard TD completion to **Rashad Greene** in the second quarter ... His 22 completions are tied for the seventh-most in a season opener in franchise history
- **9/20 vs. MIA:** Completed 18-of-33 for 273 yards and two TDs ... Captained his second career fourth-quarter game-winning drive, marching the Jaguars 66 yards on nine plays to set up K **Jason Myers'** game-winning 28-yard FG with :40 left
- **10/4 at IND:** Completed 28-of-50 passes (56.0 comp. pct.) for 298 yards and one TD for an 80.2 passer rating ... The 50 pass attempts by Bortles were the most of his career and the fifth-most in franchise history ... Joins **Byron Leftwich**

(54), **Mark Brunell** (52, 50) and **Chad Henne** (51, 51) as the only players in Jaguars history to register 50-plus pass attempts in a single game

• **10/11 at T.B.:** Completed 23-of-33 passes (69.7 comp. pct.) for 303 yards, four TDs and one INT ... First time in Bortles' 19-game career that he threw three or more touchdowns ... Bortles joins **Mark Brunell** (11/29/98), **David Garrard** (10/31/10), **Quinn Gray** (12/30/07) and **Chad Henne** (11/18/12) as the only Jaguars quarterbacks to throw for four touchdowns in a single game

• **10/18 vs. HOU:** Completed 30-of-53 passes for 331 yards, three TDs and three INTs ... His 53 pass attempts were the second-most in franchise history and most since **Byron Leftwich** recorded 54 on 10/10/04 at San Diego ... Has thrown for 300+ yards in back-to-back games for the first time in his career

• **10/25 vs. BUF:** Completed 13-of-29 passes for 182 yards, 2 TDs and one INT ... Threw a 31-yard game-winning touchdown pass to WR **Allen Hurns** with 2:25 remaining in the fourth quarter

• **11/8 at NYJ:** Completed 24 of 40 passes for a career-high 381 yards, two TDs and two INTs ... 381 passing yards were fourth-most in franchise history ... Joins **Mark Brunell** as the only QBs in franchise history to throw for 375-plus yards in a single game ... Has thrown for two-plus touchdowns in four consecutive games, tying the franchise record for most consecutive games with two-plus passing TDs (**Chad Henne** in 2013 and **David Garrard** in 2007)

• **11/19 vs. TEN:** Completed 21 of 30 passes for 242 yards, one TD and one INT for a 91.2 passer rating ... His fourth-quarter TD pass to **Julius Thomas** was his 20th of the season, placing him with **David Garrard** (23 in 2010) and **Mark Brunell** (20 in 1998 and 2000) as the only QBs in Jaguars history to throw for 20-plus TD passes in a season

• **11/29 vs. S.D.:** Completed 30-of-49 passes for 329 yards, two TDs and one INT ... The fourth game with at least 300 passing yards and two passing TDs in 2015, the most such games ever in Jaguars single-season history

• **12/6 at TEN:** Completed 24-of-36 passes for 322 yards and a career-high five TDs ... Became the youngest player in NFL history to throw for 320-plus yards, five-plus TDs and zero INTs in a single game ... His five TDs is the most by a Jaguars QB in a single game ... Joins **Dan Marino** (22, 1984) and **Matthew Stafford** (23, 2011) as the only QBs age 23-or-younger in NFL history to throw for 27 or more TDs through the first 12 games of the season ... Tallied a career-high 134.5 passer rating

• **12/13 vs. IND:** Completed 16 of 30 passes (58.3 completion pct.) for 250 yards and three TDs for a 114.6 passer rating ... Joins **Dan Marino** (36, 1984) and **Kurt Warner** (34, 1999) as the only first- or second-year QBs to throw for 30-plus passing TDs through 13 games in a season ... Bortles (23) and **Marino** (22) are the only players age 23-or-younger to throw for 30-plus TDs through 13 games in a season ... Bortles' fourth career game with a passer rating of 100-plus and his fourth career game with three-plus passing TDs ... Has become the first player in Jaguars history to throw for three-plus TDs and zero INTs in back-to-back games

• **12/27 at N.O.:** Completed 27-of-35 passes (77.1 comp. percentage) for 368 yards, four TDs and two INTs for a passer rating of 124.5, his third highest of the season ... Bortles' 77.1 comp. percentage was the second-highest in his NFL career ... In the second half, completed 18-of-21 passes (85.7 comp. percentage) for 288 yards, three TDs and zero INTs for a perfect 158.3 passer rating

2014 (w/ JAX - 14/13)

Set franchise single-season records for a rookie with 2,908 passing yards and 280 completions while throwing for 11 TDs ... Led all NFL QBs with a 7.48 average per rush, rushing 56 times for 419 yards ... Marked the highest single-season rushing average by a QB in team history and his 419 rushing yards were second-most in team history (480, **Mark Brunell**, 1995) ... Finished with 37 completions of 20-plus yards ... Became 16th QB in Jaguars history to start a game and was one of seven rookie QBs to make their NFL debut in 2014 ... Took over as the team's starting QB in Week 4 and started the final 13 games ... Was 280 of 475 passing for 2,908 yards with 11 TDs/17 INTs and 69.5 rating ... Had 21 completions of 25-plus yards ... Rushed for 419 yards on 56 carries (7.48 avg.), the highest average by a NFL QB and second-most rushing yards by a Jaguars QB in a season

- **9/7 at PHI:** Dressed but did not play in season-opener
- **9/14 at WAS:** Dressed but did not play
- **9/21 vs. IND:** Made his NFL debut after he was inserted into the lineup to start the second half and finished 14 of 24 passing for 223 yards with two TDs/two INTs for an 82.5 passer rating ... Had four completions of 20-plus yards including a 63-yard TD pass to **Allen Hurns** ... Also had 30 rushing yards including 20-yard rush ... Engineered the offense to 289 yards in the second half after the club managed only 55 yards in the first half
- **9/28 at SD:** Made first career start and totaled 29 of 37 passing for 254 yards with one TD and two INTs for an 81.7 passer rating ... Completed 78.4 percent of his passes, the highest in NFL history for a rookie quarterback in his first career start with a minimum 30 attempts ... Hooked up with TE **Nic Jacobs** for a two-yard score in the second quarter ... Had five carries for 24 yards ... His 29 completions set single-game franchise record by a rookie and his completions, attempts and yards were most by a Jaguars rookie QB in first career start
- **10/5 vs. PIT:** Started at QB for first time at home and was 22 of 36 passing for 191 yards with two INTs for a 52.0 rating
- **10/12 at TEN:** Threw for 336 yards and one TD on 32 of 46 passing (69.6 pct.), tying **Byron Leftwich** (10/5/03 vs. San Diego) for most passing yards by a rookie in team history ... His 46 attempts and 32 completions were the most in franchise history by a rookie ... Had a 59-yard completion to TE **Clay Harbor** and hooked up with Harbor for a 20-yard TD pass in the fourth quarter ... Marked first AFC South start ... Led team in rushing with five carries for 38 yards
- **10/19 vs. CLE:** Was 17 of 31 passing for 159 yards with one TD and 3 INTs

PLAYER BIOS

... Had 31-yard TD pass to WR **Allen Robinson** in the second quarter ... Added five carries for 37 yards with a long of 18 yards. Had four completions of 20-plus yards

- **10/26 vs. MIA:** Threw for 221 yards and one TD on 18 of 34 passing ... Had two INTs, both returned for scores ... Hooked up with **Allen Robinson** for a 48-yard TD in the fourth quarter
- **11/2 at CIN:** Posted a career-best 96.4 rating on 22 of 33 passing (66.7 pct.) with two TDs and one INT ... Had TD passes to **Allen Hurns** of 40 and 18 yards
- **11/9 vs. DAL:** Completed 22 of 37 passes for 290 yards with one INT for a 73.0 rating ... Had four completions of 20-plus yards including a 53-yard pass to WR **Cecil Shorts**
- **11/23 at IND:** Threw for 146 yards on 15 of 27 passing
- **11/30 vs. NYG:** Completed 21 of 35 passes for 194 yards with one TD for an 84.7 rating ... Had first career fourth-quarter comeback win, leading team on a 11-play, 70-yard drive that culminated with a **Josh Scobee** FG ... Had a 30-yard TD pass to **Marqise Lee** in the third quarter and finished with four completions of 20-plus yards ... Added a career-high 68 rushing yards on five carries including a 29-yard rush ... Became only the third starting rookie quarterback to lead his team to a comeback win of 21 or more points since at least 1970
- **12/7 vs. HOU:** Was 20 of 39 passing for 205 yards with one TD for a 64.6 rating ... Had a four-yard TD pass to **Allen Hurns** in the first quarter, his first career TD pass in the first quarter ... Had three completions of 20-plus yards
- **12/14 at BAL:** Had three completions of 20-plus yards and finished 21 of 37 passing for 210 yards with one INT for a 61.8 rating
- **12/18 vs. TEN:** Earned first career division win, throwing for 115 yards and one TD ... Had a 34-yard completion to **Marqise Lee** in the third quarter ... Had five carries for 50 yards with runs of 19, 15 and 13 yards
- **12/28 at HOU:** Threw for 117 yards in season-finale on 14 of 33 passing and led team with 61 yards on three carries (20.3 avg.) ... Had a 34-yard rush in the fourth quarter, his longest rush of his career ... Set single-season franchise-record for passing yards by a rookie with 2,908

COLLEGE (at Central Florida, 2011-13)

- Played in 37 games with 30 starts
- Declared for the NFL Draft following his junior season
- Compiled a 22-5 record as a starter
- Career totals included 585 of 891 passing for 7,598 yards with 56 TDs/19 INT
- Ranked fourth in school history for passing yards and TDs
- As a junior, finished 259 of 382 passing (67.8 pct.) for 3,581 yards with 25 TDs/9 INTs and led team to a 12-1 mark and a Fiesta Bowl win
- Named MVP of the Fiesta Bowl with a win over Baylor, throwing for 301 yards and three TDs
- Majored in Interpersonal/Organizational Communication and minored in Sports and Fitness

PERSONAL

- Attended Oviedo High School where he finished his career by setting Seminole County records with 5,576 yards and 53 TDs
- Captured MVP award at the Central Florida All-Star game following senior year
- Also lettered in baseball
- His brother, Colby, plays baseball at Mississippi
- Son of Suzy and Rob Bortles
- Twitter handle is @BBortles5

REGULAR SEASON CAREER STATISTICS

PASSING

YEAR	TEAM	P/S	COMP	ATT	PCT	YDS	AVG	TD	INT	SK	RTG
2014	JAX	14/13	280	475	58.9	2,908	6.1	11	17	55	69.5
2015	JAX	16/16	355#	606#	58.6	4,428#	7.3	35#	18	51	88.2
2016	JAX	9/9	228	380	60.0	2,421	6.4	16	11	21	80.6
NFL totals: 3 yrs.		39/38	863	1,461	59.1	9,757	6.7	62	46	127	80.2

single-season franchise record

RUSHING

YEAR	TEAM	W-L*	ATT	YDS	AVG	TD
2014	JAX	3-10	56	419	7.5	0
2015	JAX	5-11	52	310	6.0	2
2016	JAX	2-7	36	210	5.8	1
NFL totals: 3 yrs.		10-28	144	939	6.5	3

* games started

CAREER HIGHS

	GAME	SEASON
Passing completions:	33 (10/27/16 at TEN)	355 (2015)
Passing attempts:	54 (10/27/16 at TEN)	606 (2015)
Passing percentage:	78.4 (9/28/14 at S.D.)	58.9 (2015)
Passing yards:	381 (11/8/15 at NYJ)	4,428 (2015)
Passing touchdowns:	5 (12/6/15 at TEN)	35 (2015)
Passer rating:	134.5 (12/6/15 at TEN)	88.2 (2015)
Rushing attempts:	6 (three times, last: 12/20/15 vs. ATL)	56 (2014)
Rushing yards:	44 (12/20/15 vs. ATL)	419 (2014)
Rushing touchdowns:	1 (three times, last: 10/2/16 vs. IND)	2 (2015)

2016 GAME-BY-GAME STATISTICS

PASSING

DATE	OPP	P/S	COMP	ATT	PCT	YDS	AVG	TD	INT	SK	RTG
09/11	vs. G.B.	1/1	24	39	61.5	320	8.2	1	1	3	85.4
09/18	at S.D.	1/1	31	50	62.0	329	6.6	2	2	2	77.8
09/25	vs. BAL	1/1	24	38	63.2	194	5.1	2	3	4	60.6
10/02	vs. IND	1/1	19	33	57.6	207	6.3	2	0	3	96.4
BYE WEEK											
10/16	at CHI	1/1	20	33	60.6	271	8.2	1	1	2	84.3
10/23	vs. OAK	1/1	23	43	53.5	246	5.7	1	2	1	58.9
10/27	at TEN	1/1	33	54	61.1	337	6.2	3	0	2	97.5
11/06	at K.C.	1/1	22	41	53.7	252	6.1	2	1	2	78.5
11/13	vs. HOU	1/1	32	49	65.3	265	5.4	2	1	2	84.1
11/20	at DET										
11/27	at BUF										
12/04	vs. DEN										
12/11	vs. MIN										
12/18	at HOU										
12/24	vs. TEN										
01/01	at IND										
2016 totals:		9/9	228	380	60.0	2,421	6.4	16	11	21	80.6

RUSHING

DATE	OPP	W/L	ATT	YDS	AVG	TD
09/11	vs. G.B.	0-1	2	2	1.0	0
09/18	at S.D.	0-1	3	34	11.3	0
09/25	vs. BAL	0-1	3	17	5.7	0
10/02	vs. IND	1-0	7	36	5.1	1
BYE WEEK						
10/16	at CHI	1-0	3	1	0.3	0
10/23	vs. OAK	0-1	5	33	6.6	0
10/27	at TEN	0-1	4	22	5.5	0
11/06	at K.C.	0-1	6	54	9.0	0
11/13	vs. HOU	0-1	3	11	3.7	0
11/20	at DET					
11/27	at BUF					
12/04	vs. DEN					
12/11	vs. MIN					
12/18	at HOU					
12/24	vs. TEN					
01/01	at IND					
2016 totals:		2-7	36	210	5.8	0

PLAYER BIOS



2015 GAME-BY-GAME STATISTICS

PASSING											
DATE	OPP	P/S	COMP	ATT	PCT	YDS	AVG	TD	INT	SK	RTG
09/13	vs. CAR	1/1	22	40	55.0	183	4.6	1	2	5	54.5
09/20	vs. MIA	1/1	18	33	54.5	273	8.3	2	0	0	102.2
09/27	at N.E.	1/1	17	33	51.5	242	7.3	2	1	2	83.1
10/04	at IND	1/1	28	50	56.0	298	6.0	1	0	1	80.2
10/11	at T.B.	1/1	23	33	69.7	303	9.2	4	1	6	125.4
10/18	vs. HOU	1/1	30	53	56.6	331	6.2	3	3	3	70.6
10/25	vs. BUF	1/1	13	29	44.8	182	6.3	2	1	2	74.2
BYE WEEK											
11/08	at NYJ	1/1	24	40	60.0	381	9.5	2	2	6	87.6
11/15	at BAL	1/1	22	45	48.9	188	4.2	2	1	3	65.8
11/19	vs. TEN	1/1	21	30	70.0	242	8.1	1	1	4	91.2
11/29	vs. S.D.	1/1	30	49	61.2	329	6.7	2	1	2	86.2
12/06	at TEN	1/1	24	36	66.7	322	8.9	5*	0	2	134.5
12/13	vs. IND	1/1	16	30	53.3	250	8.3	3	0	3	114.6
12/20	vs. ATL	1/1	23	38	60.5	297	7.8	1	1	2	82.9
12/27	at N.O.	1/1	27	35	77.1	368	10.5	4	2	2	124.5
01/03	at HOU	1/1	17	32	53.1	239	7.5	0	2	8	51.4
2015 totals:	16/16	355#	606#	58.6	4,428#	7.3	35#	18	51	88.2	

* single-game franchise record
single-season franchise record

RUSHING						
DATE	OPP	W/L	ATT	YDS	AVG	TD
09/13	vs. CAR	L	4	26	6.5	0
09/20	vs. MIA	W	2	27	13.5	0
09/27	at N.E.	L	3	7	2.3	0
10/04	at IND	L	4	31	7.8	0
10/11	at T.B.	L	1	21	21.0	0
10/18	vs. HOU	L	4	37	9.3	0
10/25	vs. BUF	W	5	-3	-0.6	0
BYE WEEK						
11/08	at NYJ	L	4	32	8.0	0
11/15	at BAL	W	2	25	12.5	0
11/19	vs. TEN	W	2	9	4.5	0
11/29	vs. S.D.	L	6	33	5.5	0
12/06	at TEN	L	2	-1	-0.5	0
12/13	vs. IND	W	4	17	4.3	1
12/20	vs. ATL	L	6	44	7.3	1
12/27	at N.O.	L	3	5	1.7	0
01/03	at HOU	L	0	0	0.0	0
2015 totals:	5-11	52	310	6.0	2	



2014 GAME-BY-GAME STATISTICS

PASSING											
DATE	OPP	P/S	COMP	ATT	PCT	YDS	AVG	TD	INT	SK	RTG
09/07	at PHI	0/0									DNP
09/14	at WAS	0/0									DNP
09/21	vs. IND	1/0	14	24	58.3	223	9.3	2	2	1	82.5
09/28	at S.D.	1/1	29	37	78.4	254	6.9	1	2	3	81.8
10/05	vs. PIT	1/1	22	36	61.1	191	5.3	0	2	1	52.0
10/12	at TEN	1/1	32	46	69.6	336	7.3	1	1	6	88.6
10/19	vs. CLE	1/1	17	31	54.8	159	5.1	1	3	2	40.3
10/26	vs. MIA	1/1	18	34	52.9	221	6.5	1	2	4	58.6
11/02	at CIN	1/1	22	33	66.8	247	7.5	2	1	1	96.4
11/09	vs. DAL	1/1	22	37	59.5	290	7.8	0	1	4	73.0
BYE WEEK											
11/23	at IND	1/1	15	27	55.6	146	5.4	0	1	4	55.5
11/30	vs. NYG	1/1	21	35	60.0	194	5.5	1	0	7	84.7
12/07	vs. HOU	1/1	20	39	51.3	205	5.3	1	1	4	64.6
12/14	at BAL	1/1	21	37	56.8	210	5.7	0	1	8	61.8
12/18	vs. TEN	1/1	13	26	50.0	115	4.4	1	0	4	75.0
12/28	at HOU	1/1	14	33	42.4	117	3.5	0	0	5	52.2
2015 totals:	14/13	280	475	58.9	2,908	6.1	11	17	55	69.5	


RUSHING						
DATE	OPP	W/L*	ATT	YDS	AVG	TD
09/07	at PHI					DNP
09/14	at WAS					DNP
09/21	vs. IND		2	30	15.0	0
09/28	at S.D.	L	5	24	4.8	0
10/05	vs. PIT	L	4	14	3.5	0
10/12	at TEN	L	5	38	7.6	0
10/19	vs. CLE	W	5	37	7.4	0
10/26	vs. MIA	L	6	48	8.0	0
11/02	at CIN	L	4	10	2.5	0
11/09	vs. DAL	L	3	3	1.0	0
BYE WEEK						
11/23	at IND	L	5	24	4.8	0
11/30	vs. NYG	W	5	68	13.6	0
12/07	vs. HOU	L	3	10	3.3	0
12/14	at BAL	L	1	2	2.0	0
12/18	vs. TEN	W	5	50	10.0	0
12/28	at HOU	L	3	61	20.3	0
2015 totals:	3-10*	56	419	7.5	2	

* games started

PLAYER BIOS

59

ARTHUR BROWN



LINEBACKER

6-4 240 LBS.

KANSAS STATE

BORN JUNE 17, 1990

WICHITA, KANSAS

ACQ: WAIVERS (BALTIMORE) 2016

EXP: 4TH YEAR

TRANSACTIONS

Originally selected by Baltimore in the second round (56th overall) of the 2013 NFL Draft ... Waived on 9/3/16 ... Claimed off waivers by Jacksonville on 9/4/16

PRO (Games played/started - 43/0)

- Fourth-year LB has played in 43 games in Baltimore and Jacksonville

2016 (w/ JAX - 9/0)

- **9/11 vs. G.B.:** Saw action on special teams
- **9/18 at S.D.:** Saw action on special teams and one snap at LB
- **9/25 vs. BAL:** Saw action on special teams and played five snaps at LB
- **10/2 vs. IND:** Saw action on special teams
- **10/16 at CHI:** Saw action on special teams
- **10/23 vs. OAK:** Posted one special teams tackle
- **10/27 at TEN:** Saw action on special teams
- **11/6 at K.C.:** Saw action on special teams
- **11/13 vs. HOU:** Saw action on special teams

2015 (w/ BAL - 16/0)

Saw action in all 16 games, tallying two special teams tackles

2014 (w/ BAL - 4/0)

Played in four games, competing on special teams in each contest before being placed on injured reserve on 1/2/15

2013 (w/ BAL 14/0)

Finished with 12 tackles (eight solo), a half-sack and one forced fumble

- **12/8 vs. MIN:** Recorded two tackles and his first career forced fumble
- **11/10 vs. CIN:** Produced a career-high four tackles

COLLEGE (at Kansas State, 2010-12; at Miami Fla., 2008-09)

- Led team with 100 tackles (65 solo), adding four passes defended, two interceptions and one fumble recovery to earn all Big 12 and multiple first-team All-American accolades as a senior in 2012
- Selected as the conference's defensive player of the year by league coaches en route to an 11-2 overall record and Big 12 Championship title in 2012
- Recorded a team-leading 101 tackles, two sacks, one interception and two passes defended en route to earning first-team All-Big 12 honors and conference defensive newcomer of the year
- Transferred to Kansas State after two seasons at Miami (Fla.)

PERSONAL

- Brother, Bryce, who was a running back at Kansas State, played for Seattle in 2015 after being selected by Philadelphia in the seventh round of the 2012 NFL Draft
- Attended Wichita State (Kan.) High School, where he posted 151 tackles and 10 sacks as a senior

REGULAR SEASON CAREER STATISTICS

YEAR	TEAM	GP/GS	TKL	SOLO	ASST	ST	SACKS	FF	FR	PD	TFL
2013	BAL	14/0	12	8	4	3	0.5	1	0	0	0
2014	BAL	4/0	0	0	0	0	0.0	0	0	0	0
2015	BAL	16/0	0	0	0	2	0.0	0	0	0	0
2016	JAX	9/0	0	0	0	2	0.0	0	0	0	0
NFL totals: 4 yrs.		43/0	12	8	4	7	0.5	1	0	0	0

2016 GAME-BY-GAME STATISTICS

DATE	OPP	TKL	SOLO	ASST	ST	SACKS	FF	FR	PD	TFL
09/11	vs. Green Bay	0	0	0	0	0.0	0	0	0	0
09/18	at San Diego	0	0	0	0	0.0	0	0	0	0
09/25	vs. Baltimore	0	0	0	0	0.0	0	0	0	0
10/02	vs. Indianapolis	0	0	0	0	0.0	0	0	0	0
BYE WEEK										
10/16	at Chicago	0	0	0	0	0.0	0	0	0	0
10/23	vs. Oakland	0	0	0	1	0.0	0	0	0	0
10/27	at Tennessee	0	0	0	0	0.0	0	0	0	0
11/06	at Kansas City	0	0	0	1	0.0	0	0	0	0
11/13	vs. Houston	0	0	0	0	0.0	0	0	0	0
11/20	at Detroit									
11/27	at Buffalo									
12/04	vs. Denver									
12/11	vs. Minnesota									
12/18	at Houston									
12/24	vs. Tennessee									
01/01	at Indianapolis									
2016 totals:		0	0	0	2	0.0	0	0	0	0

PLAYER BIOS

60

A.J. CANN

GUARD

6-3 315 LBS.

SOUTH CAROLINA

BORN OCTOBER 3, 1991

BAMBERG, SOUTH CAROLINA

ACQ: 3RD ROUND OF 2015 DRAFT (67TH)

EXP: 2ND YEAR



TRANSACTIONS

Originally drafted by Jacksonville in third round (67th overall) in 2015 draft

PRO (Games played/started - 24/22)

- Second-year G has started 22 of 24 games played, emerging as a starter in Week 4 of the 2015 season
- Highest drafted player by the Jaguars from the University of South Carolina

2016 (w/ JAX - 9/9)

- **9/11 at G.B.:** Started the team's season opener at RG
- **9/18 at S.D.:** Started at RG
- **9/25 vs. BAL:** Started at RG
- **10/2 vs. IND:** Started at RG and helped the team rush for 136 yards
- **10/16 at CHI:** Started at RG
- **10/23 vs. OAK:** Started at RG
- **10/27 at TEN:** Started at RG
- **11/6 at K.C.:** Started at RG, helping the team rush for a season-high 205 yards
- **11/13 vs. HOU:** Started at RG

2015 (w/ JAX - 15/13)

Rookie offensive lineman started 13 games at RG

- **10/4 at IND:** Made his first career start at RG, helping fellow rookie RB T.J. Yeldon rush for 100+ yards
- **10/25 vs. BUF:** Started at RG, helping RB T.J. Yeldon rush for a season-high 115 yards
- **12/13 vs. IND:** Started at RG, helping the Jaguars rush for a season-high 154 yards

COLLEGE (at South Carolina, 2010-15)

- Four-year starter, starting in 51 games, the second-most in school history (T.J. Johnson, 53)
- Three-time member of the SEC Fall Academic Honor Roll
- In 2014, named first-team All-America by Sporting News, ESPN.com and CBSsportsline.com, was a second-team All-American by Walter Camp, Associated Press and Sports Illustrated, and a third-team selection by College Sports Madness
- Earned first team All-SEC honors by the coaches and ESPN.com and was a second-team pick by the AP
- In 2013, voted a permanent team captain as a junior
- Majored in African American studies

PERSONAL

- Played on both sides of the ball for Head Coach Kevin Crosby at Bamberg-Ehrhardt (S.C.) High School
- Graded out at 96 percent with 60 knockdown blocks as an offensive tackle
- Did not give up a sack
- A.J. Cann's given name is Aaron
- Twitter handle is @AJCann50

PLAYER BIOS

37 JOHNATHAN CYPRIEN

SAFETY

6-0 223 LBS.

FLORIDA INTERNATIONAL

BORN JULY 29, 1990

NORTH MIAMI BEACH, FLORIDA

ACQ: 2ND ROUND OF 2013 DRAFT (33RD)

EXP: 4TH YEAR



TRANSACTIONS

Originally drafted by Jacksonville in the second round (33rd overall) of the 2013 draft.

PRO (Games played/started - 53/53)

• 2013 second-round pick has started 53 games in his first four seasons
• Third-highest drafted safety in team history behind **Reggie Nelson** (1st round, 21st overall, 2007) and **Donovin Darius** (1st round, 25th overall, 1998)

2016 (w/ JAX - 9/9)

- **9/11 vs. G.B.:** Started the team's season opener at SS and led the team with nine solo tackles
- **9/18 at S.D.:** Started at SS and made seven tackles (five solo) ... Recovered a fumble caused by rookie DE **Yannick Ngakoue's** strip-sack in the second quarter
- **9/25 vs. BAL:** Started at SS and made 10 tackles (nine solo), his 10th double-digit tackle game of his career
- **10/2 vs. IND:** Started at SS and made five tackles (four solo)
- **10/16 at CHI:** Started at SS and made six tackles (four solo) and one pass defended
- **10/23 vs. OAK:** Started at SS and made a season-high 11 solo tackles
- **10/27 at TEN:** Started at SS and tallied 12 tackles (four solo)
- **11/6 at K.C.:** Started at SS and made five tackles (four solo)
- **11/13 vs. HOU:** Started at SS and registered four tackles (three solo)

2015 (w/ JAX - 14/14)

Started 14 games at SS and finished with 107 tackles (77 solo), two passes defended, one interception, one tackle for loss, one forced fumble and one fumble recovery

- **9/13 vs. CAR:** Made four stops (three solo) in season debut
- **10/4 at IND:** Returned from injury and made his second start of the season, tallying a team-high 14 tackles (11 solo) and his first career fumble recovery
- **10/25 vs. BUF:** Made seven tackles (seven solo) and recorded a forced fumble that was recovered by S Josh Evans at the Jacksonville 4-yard line
- **11/8 at NYJ:** Made 13 tackles (seven solo), including two tackles for loss and one pass defended
- **12/6 at TEN:** Started at SS and made 11 tackles (seven solo)
- **12/13 vs. IND:** Started at SS and made six tackles (two solo) ... Added one pass defended and one INT, which he returned 48 yards to the Indianapolis 1-yard line
- **12/27 at N.O.:** Tied for the team lead with nine tackles (seven solo) in his 43rd start at SS
- **1/3 at HOU:** Started at SS and finished with a team-high 14 tackles (six solo)

2014 (w/ JAX - 15/15)

Led team in 2014 with a career-high 111 tackles, the third-most among NFL DBs ... Started 15 games at SS and registered a team-high 111 tackles (77 solo) along with four passes defended, five tackles for loss and three special teams tackles ... His 111 tackles ranked as third-most among NFL defensive backs

- **9/21 vs. IND:** Returned to action and tallied seven tackles (three solo)
- **10/5 vs. PIT:** Tallied 10 tackles (eight solo) and added one special teams tackle
- **10/12 at TEN:** Registered a career-high 14 tackles (11 solo) along with one tackle for loss and one pass defended. Added one special teams tackle
- **10/26 vs. MIA:** Led team with nine solo tackle
- **11/9 vs. DAL:** Tied for team-lead with five tackles
- **11/23 at IND:** Made eight tackles (four solo) with one for a loss
- **12/14 at BAL:** Had a team-high nine tackles (four solo) and added one pass defended
- **12/28 at HOU:** Produced 11 tackles (seven solo) and two tackles for loss

2013 (w/ JAX - 15/15)

Started 15 games at SS as a rookie ... Ranked second on the team with 98 tackles (82 solo) along with two forced fumbles, one INT, one sack, six passes defended, three QB hits and one tackle for loss

- **9/8 vs. KC:** Made NFL debut with start at SS and produced three solo tackles and one QB hit
- **9/15 at OAK:** Led secondary with a career-high eight tackles and forced a fumble of RB **Darren McFadden** in the fourth quarter that was recovered by S **Dwight Lowery**
- **9/22 at SEA:** Stripped QB **Russell Wilson** in the second quarter, forcing a fumble that was recovered by DT **Brandon Deaderick** ... Marked first career sack and second consecutive game with a forced fumble
- **10/6 at STL:** Led team with a career-high 12 tackles, all solo
- **11/17 vs. ARI:** Posted a team-high eight tackles (all solo)
- **11/24 at HOU:** Finished with six tackles (four solo) and a season-high two

passes defended

- **12/1 at CLE:** Made first career INT, picking off **Brandon Weeden** in the second quarter ... Added nine tackles, one pass defended and one special teams tackle
- **12/5 vs. HOU:** Posted his second double-digit tackle game of the season, finishing with 10 tackles (seven solo) ... Added one special teams tackle
- **12/29 at IND:** Led team with three passes defended and added six solo tackles

COLLEGE (at Florida International, 2009-12)

- Four-year letterman
- Appeared in 50 career games, starting the final 45
- Career totals include a school-record 365 tackles, 22 passes defended, 13.5 tackles for a loss, seven INTs (one returned for a TD), a school-record six forced fumbles, two fumble recoveries and one sack
- His 213 solo tackles ranked fifth overall (second among DBs) among active NCAA FBS players
- First-team All-Sun Belt Conference selection
- Majored in physical therapy

PERSONAL

- Attended North Miami Beach (Fla.) High School
- Team captain as a senior
- Played both SS and WR
- Honor Roll student
- Son of Roselaure and Kennel Cyprien
- One of five children



REGULAR SEASON CAREER STATISTICS

YEAR	TEAM	GP/GS	TKL	SOLO	ASST	SACKS	FF	FR	PD	INT
2013	JAX	15/15	98	82	16	1.0	2	0	6	1
2014	JAX	15/15	111*	77	34	0.0	0	0	3	0
2015	JAX	14/14	107	77	30	0.0	1	1	2	1
2016	JAX	9/9	69	53	16	0.0	0	1	1	0
NFL totals: 4 yrs.		53/53	385	289	96	1.0	3	2	12	2

* led team



CAREER HIGHS

	GAME	SEASON
Tackles:	14 (two times, last: 10/4/15)	111 (2014)
Sacks:	1.0 (9/22/13 at SEA)	1.0 (2013)
Interceptions:	1 (two times, last: 12/13/15 vs. IND)	1 (2013 & 2015)
Passes defended:	3 (12/29/13 at IND)	6 (2013)
Forced fumbles:	1 (three times, last: 10/25/15 vs. BUF)	2 (2013)
Fumble recoveries:	1 (two times, last: 9/18/16 at S.D.)	1 (2015 & 2016)



2016 GAME-BY-GAME STATISTICS

DATE	OPP	TKL	SOLO	ASST	ST	SACKS	FF	FR	PD	TFL
09/11	vs. Green Bay	9	9	0	0	0.0	0	0	0	0
09/18	at San Diego	7	5	2	0	0.0	0	1	0	0
09/25	vs. Baltimore	10	9	1	0	0.0	0	0	0	0
10/02	vs. Indianapolis	5	4	1	0	0.0	0	0	0	0
BYE WEEK										
10/16	at Chicago	6	4	2	0	0.0	0	0	1	0
10/23	vs. Oakland	11	11	0	0	0.0	0	0	0	0
10/27	at Tennessee	12	4	8	0	0.0	0	0	0	0
11/06	at Kansas City	5	4	1	0	0.0	0	0	0	0
11/13	vs. Houston	4	3	1	0	0.0	0	0	0	0
11/20	at Detroit									
11/27	at Buffalo									
12/04	vs. Denver									
12/11	vs. Minnesota									
12/18	at Houston									
12/24	vs. Tennessee									
01/01	at Indianapolis									
2016 totals:		69	53	16	0	0.0	0	1	1	0

PLAYER BIOS



2015 GAME-BY-GAME STATISTICS

DATE	OPP	TKL	SOLO	ASST	SACKS	FF	FR	PD	INT
09/13	vs. Carolina	4	3	1	0.0	0	0	0	0
09/20	vs. Miami				ina				
09/27	at New England				ina				
10/04	at Indianapolis	14	11	3	0.0	0	1	0	0
10/11	at Tampa Bay	5	4	1	0.0	0	0	0	0
10/18	vs. Houston	4	4	0	0.0	0	0	0	0
10/25	vs. Buffalo	7	7	0	0.0	1	0	0	0
	BYE WEEK								
11/08	at N.Y. Jets	13	7	6	0.0	0	0	1	0
11/15	at Baltimore	7	5	2	0.0	0	0	0	0
11/19	vs. Tennessee	7	7	0	0.0	0	0	0	0
11/29	vs. San Diego	3	3	0	0.0	0	0	0	0
12/06	at Tennessee	11	7	4	0.0	0	0	0	0
12/13	vs. Indianapolis	6	2	4	0.0	0	0	1	1
12/20	vs. Atlanta	5	5	0	0.0	0	0	0	0
12/27	at New Orleans	9	7	2	0.0	0	0	0	0
01/03	at Houston	14	6	8	0.0	0	0	0	0
2015 totals:		107	77	30	0.0	1	1	2	1



2014 GAME-BY-GAME STATISTICS

DATE	OPP	TKL	SOLO	ASST	SACKS	FF	FR	PD	INT
09/07	at Philadelphia	0	0	0	0.0	0	0	0	0
09/14	at Washington				ina				
09/21	vs. Indianapolis	7	3	4	0.0	0	0	0	0
09/28	at San Diego	6	4	2	0.0	0	0	0	0
10/05	vs. Pittsburgh	10	8	2	0.0	0	0	0	0
10/12	at Tennessee	14	11	3	0.0	0	0	1	0
10/19	vs. Cleveland	4	4	0	0.0	0	0	0	0
10/26	vs. Miami	9	9	0	0.0	0	0	0	0
11/02	at Cincinnati	9	4	5	0.0	0	0	0	0
11/09	vs. Dallas	5	5	0	0.0	0	0	0	0
	BYE WEEK								
11/23	at Indianapolis	8	4	4	0.0	0	0	0	0
11/30	vs. N.Y. Giants	7	6	1	0.0	0	0	0	0
12/07	vs. Houston	8	5	3	0.0	0	0	0	0
12/14	at Baltimore	9	4	5	0.0	0	0	0	0
12/18	vs. Tennessee	4	3	1	0.0	0	0	0	0
12/28	at Houston	11	7	4	0.0	0	0	0	0
2014 totals:		111	77	34	0.0	0	0	3	0



2013 GAME-BY-GAME STATISTICS

DATE	OPP	TKL	SOLO	ASST	SACKS	FF	FR	PD	INT
09/08	vs. Kansas City	3	3	0	0.0	0	0	0	0
09/15	at Oakland	8	7	1	0.0	1	0	0	0
09/22	at Seattle	7	3	4	1.0	1	0	0	0
09/29	vs. Indianapolis	5	4	1	0.0	0	0	0	0
10/06	at St. Louis	12	12	0	0.0	0	0	0	0
10/13	at Denver	5	5	0	0.0	0	0	0	0
10/20	vs. San Diego	5	4	1	0.0	0	0	0	0
10/27	vs. San Francisco	2	2	0	0.0	0	0	0	0
	BYE WEEK								
11/10	at Tennessee	3	2	1	0.0	0	0	0	0
11/17	vs. Arizona	8	8	0	0.0	0	0	0	0
11/24	at Houston	6	4	2	0.0	0	0	2	0
12/01	at Cleveland	9	8	1	0.0	0	0	1	1
12/05	vs. Houston	10	7	3	0.0	0	0	0	0
12/15	vs. Buffalo				ina				
12/22	vs. Tennessee	9	7	2	0.0	0	0	0	0
12/29	at Indianapolis	6	6	0	0.0	0	0	3	0
2013 totals:		98	82	16	1.0	2	0	6	1

PLAYER BIOS

61

SHELDON DAY



DEFENSIVE TACKLE

6-1 293 LBS.

NOTRE DAME

BORN JULY 1, 1994

INDIANAPOLIS, INDIANA

ACQ: 4TH ROUND OF 2016 DRAFT (103RD)

EXP: ROOKIE

TRANSACTIONS

- Originally drafted by Jacksonville in the fourth round (103rd overall) of the 2016 NFL Draft

PRO (Games played/started - 9/0)

Rookie DT who made his rookie debut in the team's season opener

2016 (w/ JAX - 9/0)

- 9/11 vs. G.B.:** Made his Jaguars debut and played seven snaps at DT and one on special teams
- 9/18 at S.D.:** Saw action at DT and on special teams
- 9/25 vs. BAL:** Saw action at DT, making his first career tackle, and on special teams
- 10/2 vs. IND:** Played 17 snaps at DT and had one tackle for loss
- 10/16 at CHI:** Saw action at DT and on special teams
- 10/23 vs. OAK:** Saw action at DT and on special teams
- 10/27 at TEN:** Saw action at DT and recorded one tackle for loss
- 11/6 at K.C.:** Saw action at DT
- 11/13 vs. HOU:** Saw action at DT and on special teams

COLLEGE (at Notre Dame, 2012-15)

As a senior, named season-long captain at the end of camp ... Registered 45 tackles (33 solo), 15.5 tackles for loss, 4.0 sacks, four passes defensed and two forced fumbles ... His 15.5 tackles for loss were the most by a Notre Dame player since **Derek Landri** in 2006 ... Recorded at least one tackle for loss in 11 of the team's 13 games ... As a junior, registered 40 tackles (24 solo), 7.5 tackles for loss, one sack, nine quarterback hurries, two passes defensed and two fumble recoveries ... Played in all 13 games as a true freshman

PERSONAL

- Son of David Day and Carol Boyd
- Attended Warren Central (Indianapolis) High School
- Second-team selection on SI.com High School All-America team
- Ranked the sixth-best defensive tackle in the country and the 50th-best player in his class by Scout.com
- Runner-up for 2011 Indiana Mr. Football award as chosen by the Indiana Football Coaches Association
- Made 55 tackles, 12 for loss, nine sacks, 12 quarterback pressures and two fumble recoveries as a senior

REGULAR SEASON CAREER STATISTICS

YEAR	TEAM	GP/GS	TKL	SOLO	ASST	ST	SACKS	FF	FR	PD	TFL
2016	JAX	9/0	3	3	0	0	0	0	0	0	2
NFL totals: 1 yr.		9/0	3	3	0	0	0	0	0	0	2

2016 GAME-BY-GAME STATISTICS

DATE	OPP	TKL	SOLO	ASST	ST	SACKS	FF	FR	PD	TFL
09/11	vs. Green Bay	0	0	0	0	0.0	0	0	0	0
09/18	at San Diego	0	0	0	0	0.0	0	0	0	0
09/25	vs. Baltimore	1	1	0	0	0.0	0	0	0	0
10/02	vs. Indianapolis	1	1	0	0	0.0	0	0	0	1
BYE WEEK										
10/16	at Chicago	0	0	0	0	0.0	0	0	0	0
10/23	vs. Oakland	0	0	0	0	0.0	0	0	0	0
10/27	at Tennessee	1	1	0	0	0.0	0	0	0	1
11/06	at Kansas City	0	0	0	0	0.0	0	0	0	0
11/13	vs. Houston	0	0	0	0	0.0	0	0	0	0
11/20	at Detroit									
11/27	at Buffalo									
12/04	vs. Denver									
12/11	vs. Minnesota									
12/18	at Houston									
12/24	vs. Tennessee									
01/01	at Indianapolis									
2016 totals:		3	3	0	0	0.0	0	0	0	2

PLAYER BIOS

56 DANTE FOWLER JR.

DEFENSIVE END
6-3 266 LBS.
FLORIDA
BORN AUGUST 3, 1994
ST. PETERSBURG, FLORIDA
ACQ: 1ST ROUND OF 2015 DRAFT (3RD)
EXP: 2ND YEAR



TRANSACTIONS

Originally drafted by Jacksonville in the first round (third overall) of the 2015 draft ...
Placed on injured reserve on 8/29/15

PRO (Games played/started - 9/1)

- First defensive player selected in the 2015 NFL Draft
- Second-highest defensive player drafted in Jaguars history (LB **Kevin Hardy** was selected 2nd overall in 1996)
- Joined RB **Fred Taylor** (9th, 1998), S **Reggie Nelson** (21st, 2007) and DE **Derrick Harvey** (8th, 2008) as the only players in franchise history to be drafted out of the University of Florida in the first round
- Joins Harvey as the only DEs selected in the first round in franchise history
- Ninth player selected by the Jaguars from the University of Florida, the most of any college/university in franchise history
- Became third Florida DE in last three years to be drafted in first round

2016 (w/ JAX - 9/1)

Made his NFL debut in the team's season opener

- **9/11 vs. G.B.:** Started at LEO and made three tackles (two solo) and one tackle for loss
- **9/18 at S.D.:** Recorded a career-high six tackles (five solo), including 2.0 sacks
- **9/25 vs. BAL:** Saw action at LEO and made one solo tackle and recorded his first career pass defended
- **10/2 vs. IND:** Saw action at LEO and made two solo tackles ... Posted two QB hurries, one of which resulted in **Yannick Ngakoue's** first-quarter INT after he tipped QB **Andrew Luck's** attempt
- **10/16 at CHI:** Saw action at LEO and made one solo tackle
- **10/23 vs. OAK:** Tallied two solo tackles at LEO
- **10/27 at TEN:** Saw action at LEO and totaled two tackles
- **11/6 at K.C.:** Saw action at LEO, making four tackles (one solo) and was credited with 0.5 sack
- **11/13 vs. HOU:** Saw action at LEO and made one solo tackle

2015 (w/ JAX - IR)

• Suffered a torn ACL on May 18, 2015 in Jaguars rookie mini-camp and was placed on IR on August 29, 2015

COLLEGE (at Florida, 2012-14)

- Declared for the NFL Draft following his junior season
- Played in 37 games with 25 starts
- Career totals included 140 tackles (73 solo), 34 tackles for loss, 14.5 sacks, five forced fumbles, two fumble recoveries and two passes defended
- Started the final 24 games of his career
- Served as a team captain his junior season and two games as a sophomore

PERSONAL

- Attended Lakewood Senior (St. Petersburg, Fla.) High School, where he played for Head Coach Cory Moore
- A five-star prospect ranked as the No. 3 weakside defensive side and No. 28 recruit overall by Rivals.com
- Ranked in the Rivals100 national list (No. 28), as well as the ESPN 150 national list (No. 71)
- Named an Honorable Mention All-American by Sports Illustrated
- Also competed as a shot putter, recording a top-throw of 14.32 meters
- Son of Lanora and Dante Fowler Sr.
- Has one son, Dante Fowler III, who is three years old
- Has two younger brothers, Donterio and Cam'Ron
- Twitter handle is @DanteFowler

REGULAR SEASON CAREER STATISTICS

YEAR	TEAM	GP/GS	TKL	SOLO	ASST	ST	SACKS	FF	FR	PD	TFL
2015	JAX					IR					
2016	JAX	9/1	22	15	7	0	2.0	0	0	2	3
NFL totals: 2 yrs.		9/1	22	15	7	0	2.0	0	0	2	3

2016 GAME-BY-GAME STATISTICS

DATE	OPP	TKL	SOLO	ASST	ST	SACKS	FF	FR	PD	TFL	
09/11	vs. Green Bay	3	2	1	0	0.0	0	0	0	1	
09/18	at San Diego	6	5	1	0	2.0	0	0	0	2	
09/25	vs. Baltimore	1	1	0	0	0.0	0	0	1	0	
10/02	vs. Indianapolis	2	2	0	0	0.0	0	0	1	0	
BYE WEEK											
10/16	at Chicago	1	1	0	0	0.0	0	0	0	0	
10/23	vs. Oakland	2	2	0	0	0.0	0	0	0	0	
10/27	at Tennessee	2	0	2	0	0.0	0	0	0	0	
11/06	at Kansas City	4	1	3	0	0.5	0	0	0	0	
11/13	vs. Houston	1	1	0	0	0.0	0	0	0	0	
11/20	at Detroit										
11/27	at Buffalo										
12/04	vs. Denver										
12/11	vs. Minnesota										
12/18	at Houston										
12/24	vs. Tennessee										
01/01	at Indianapolis										
2016 totals:		22	15	7	0	2.0	0	0	1	3	

PLAYER BIOS

39

TASHAUN GIPSON



DEFENSIVE BACK

5-11 205 LBS.

WYOMING

BORN AUGUST 7, 1990

DALLAS, TEXAS

ACQ: UFA (CLEVELAND) 2016

EXP: 5TH YEAR

TRANSACTIONS

Originally signed by Cleveland as an undrafted free agent on 5/9/12 ... Signed by Jacksonville as an unrestricted free agent on 3/10/16

PRO (Games played/started - 59/51)

• Earned first career Pro Bowl selection in 2014 after finishing second in NFL with six interceptions
• One of nine players to register 15 or more INTs since 2012, joining CB **Richard Sherman**, DB **Glover Quin**, CB **Patrick Peterson**, S **Reggie Nelson**, CB **Aqib Talib**, CB **Brent Grimes**, CB **Earl Thomas** and CB **Trumaine Johnson**

2016 (w/ JAX - 9/9)

Made his Jaguars debut during the team's season opener

- **9/11 vs. G.B.:** Started at FS and made three solo tackles
- **9/18 at S.D.:** Started at FS and made three solo tackles
- **9/25 vs. BAL:** Registered his first INT with the Jaguars during the fourth quarter ... Also recorded three solo tackles
- **10/2 vs. IND:** Started at FS and made one solo tackle
- **10/16 at CHI:** Started at FS and made three solo tackles
- **10/23 vs. OAK:** Started at FS and made two solo tackles
- **10/27 at TEN:** Started at FS and made three tackles (two solo)
- **11/6 at K.C.:** Started at FS
- **11/13 vs. HOU:** Started at FS and tallied two solo tackles

2015 (w/ CLE - 13/13, 0/0)

Started 13 games, marking the third consecutive season in which he made 10-plus starts for the Browns ... Finished with 60 tackles (42 solo), two interceptions and two passes defended ... Tackle total was his highest since registering 105 stops in 2013 ... Has recorded an interception in all four NFL seasons, including two-plus interceptions in three straight years

- **9/13 at NYJ:** Totaled five tackles (three solo) and his first interception of the season, which came against Jets QB **Ryan Fitzpatrick** in the second quarter
- **9/20 vs. TEN:** Had eight tackles (five solo), his second-highest total in 2015
- **11/1 vs. ARI:** Produced one solo (tackle) and intercepted Cardinals QB **Carson Palmer** in the third quarter
- **12/20 at SEA:** Tallied a season-high nine tackles (five solo)

2014 (w/ CLE - 11/11, 0/0)

Selected to first Pro Bowl ... Started all 11 games at free safety and added 52 tackles, eight passes defended, six interceptions, one forced fumble and one interception-return TD ... Finished second in the NFL with career-high six interceptions, despite missing final five games ... Interception total led the team and were the most by a Browns player since 2010 ... Became the first player to lead the Browns in interceptions in consecutive years since **Earl Little** from 2002-03 ... Helped Cleveland finish first in the NFL in opponent passer rating (74.1) and passes defended (99)

- **9/14 vs. N.O.:** During 26-24 victory, registered eight tackles and one interception, returning it for a career-long 62-yard TD
- **10/19 at JAX:** Earned second career multiple-interception game, picking off Jaguars QB **Blake Bortles** twice
- **10/26 vs. OAK:** After Raiders shifted out of initial FG formation picked off Raiders QB **Matt Schaub** and returned it 35 yards
- **11/2 vs. T.B.:** Picked off Buccaneers QB **Mike Glennon** in end zone to thwart Tampa Bay scoring threat
- **11/6 at CIN:** In 24-3 primetime win, recorded three tackles, one pass defended and one forced fumble ... Member of Browns defense that limited Bengals to 79 net passing yards, second fewest by an NFL team in 2014
- **11/23 at ATL:** Sustained knee injury in fourth quarter and was placed on injured reserve on 12/20

2013 (w/ CLE - 16/15, 0/0)

Started 15 of 16 games at free safety ... Totaled 105 tackles, five interceptions, his first career interception-return TD and 14 passes defended

- **9/8 vs. MIA:** Intercepted Dolphins QB **Ryan Tannehill** and returned it 29 yards
- **10/13 vs. DET:** Intercepted Lions QB **Matthew Stafford** in end zone, returning it 35 yards ... Added eight tackles
- **10/20 at G.B.:** Amassed a career-high 11 tackles and added one pass defended
- **12/15 vs. CHI:** Registered first multiple-interception game (two) and first interception-return TD ... In second quarter, grabbed his second interception of the game, returning it 44 yards

2012 (w/ CLE - 10/3, 0/0)

Appeared in 10 contests, with three starts ... Registered 29 tackles, one interception and one pass defended ... Also accounted for four stops on special teams

- **12/9 vs. K.C.:** Recorded his first career interception

COLLEGE (at Wyoming, 2008-11)

- Four-year starter at the University of Wyoming and started all 50 career games
- Notched nine career interceptions, which ranked tied for fourth in school history
- As a senior, recorded 95 tackles and three interceptions
- Played 38 games at Wyoming in the same defensive backfield as his brother, Marcell, one of the primary reasons he chose to attend the school
- Graduated with a degree in communications after finishing his course work during the offseason in 2015


PERSONAL

- First name is pronounced tuh-SHAWN
- Has a son, Tashaun Jr., and daughter, Nala
- His father and all three brothers played Division I football, including his brother, Marcell, who was originally signed by the Minnesota Vikings as an undrafted free agent in 2011 ... His father played football at Arizona State
- One of six children
- Attended Kimball High School in Dallas, Texas
- Received all-state honorable mention laurels ... Named the 4A District 14 Dallas City League MVP and earned first-team all-district honors both as a cornerback and as a returner during his senior season
- Also lettered in basketball and track
- Aspires to start an Alzheimer's awareness charity, as the disease has affected his family .. Works to help youth and provide them gifts during the holiday season
- Twitter handle is @Gipson_duos24



REGULAR SEASON CAREER STATISTICS

YEAR	TEAM	GP/GS	TKL	SOLO	ASST	INT	SACKS	FF	FR	PD	
2012	CLE	10/3	29	23	6	1	0.0	0	0	1	
2013	CLE	16/15	105	82	23	5	0.0	0	0	14	
2014	CLE	11/11	52	28	24	6	0.0	1	0	8	
2015	CLE	13/13	60	42	18	2	0.0	0	0	2	
2016	JAX	9/9	20	19	1	1	0.0	0	0	1	
NFL totals:		4 yrs.	59/51	266	194	72	15	0.0	1	0	26



CAREER HIGHS

	GAME	SEASON
Tackles:	11 (10/20/13 at G.B.)	95 (2013)
Interceptions:	2 (twice, last: 10/19/14 at JAX)	6 (2014)
Forced fumbles:	1 (11/6/14 at CIN)	1 (2014)
Passes defended:	4 (9/29/13 vs. CIN)	11 (2013)



2016 GAME-BY-GAME STATISTICS

DATE	OPP.	TKL	SOLO	ASST	INT	SACKS	FF	FR	PD	
09/11	vs. Green Bay	3	3	0	0	0.0	0	0	0	
09/18	at San Diego	3	3	0	0	0.0	0	0	0	
09/25	vs. Baltimore	3	3	0	1	0.0	0	0	1	
10/02	vs. Indianapolis	1	1	0	0	0.0	0	0	0	
BYE WEEK										
10/16	at Chicago	3	3	0	0	0.0	0	0	0	
10/23	vs. Oakland	2	2	0	0	0.0	0	0	0	
10/27	at Tennessee	3	2	1	0	0.0	0	0	0	
11/06	at Kansas City	0	0	0	0	0.0	0	0	0	
11/13	vs. Houston	2	2	0	0	0.0	0	0	0	
11/20	at Detroit									
11/27	at Buffalo									
12/04	vs. Denver									
12/11	vs. Minnesota									
12/18	at Houston									
12/24	vs. Tennessee									
01/01	at Indianapolis									
2016 totals:		20	19	1	1	0.0	0	0	1	

PLAYER BIOS

2015 GAME-BY-GAME STATISTICS

DATE	OPP.	TKL	SOLO	ASST	INT	SACKS	FF	FR	PD
09/13	at N.Y. Jets	5	2	3	1	0.0	0	0	1
09/20	vs. Tennessee	8	5	3	0	0.0	0	0	0
09/27	vs. Oakland	6	3	3	0	0.0	0	0	0
10/04	at San Diego	4	3	1	0	0.0	0	0	0
10/11	at Baltimore				ina				
10/18	vs. Denver				ina				
10/25	at St. Louis				ina				
11/01	vs. Arizona	1	1	0	1	0.0	0	0	1
11/05	at Cincinnati	4	3	1	0	0.0	0	0	0
11/15	at Pittsburgh	4	3	1	0	0.0	0	0	0
	BYE WEEK								
11/30	vs. Baltimore	6	6	0	0	0.0	0	0	0
12/06	vs. Cincinnati	6	4	2	0	0.0	0	0	0
12/13	vs. San Francisco	1	1	0	0	0.0	0	0	0
12/20	at Seattle	9	5	4	0	0.0	0	0	0
12/27	at Kansas City	3	3	0	0	0.0	0	0	0
01/03	vs. Pittsburgh	3	3	0	0	0.0	0	0	0
2015 totals:		60	42	18	2	0.0	0	2	2

2012 GAME-BY-GAME STATISTICS

DATE	OPP.	TKL	SOLO	ASST	INT	SACKS	FF	FR	PD
09/09	vs. Philadelphia	0	0	0	0	0.0	0	0	0
09/16	at Cincinnati	0	0	0	0	0.0	0	0	0
09/23	vs. Buffalo	4	3	1	0	0.0	0	0	0
09/27	at Baltimore	2	1	1	0	0.0	0	0	0
10/07	at N.Y. Giants				ina				
10/14	vs. Cincinnati				ina				
10/21	at Indianapolis				ina				
10/28	vs. San Diego				ina				
11/04	vs. Baltimore				ina				
	BYE WEEK								
11/18	at Dallas	2	1	1	0	0.0	0	0	0
11/25	vs. Pittsburgh	2	2	0	0	0.0	0	0	0
12/02	at Oakland	8	7	1	0	0.0	0	0	0
12/09	vs. Kansas City	2	1	1	1	0.0	0	0	1
12/16	vs. Washington	3	3	0	0	0.0	0	0	0
12/23	at Denver				ina				
12/30	at Pittsburgh	6	5	1	0	0.0	0	0	0
2012 totals:		29	23	6	1	0.0	0	0	1

2014 GAME-BY-GAME STATISTICS

DATE	OPP.	TKL	SOLO	ASST	INT	SACKS	FF	FR	PD
09/07	at Pittsburgh	2	2	0	0	0.0	0	0	0
09/14	vs. New Orleans	8	3	5	1	0.0	0	0	1
09/21	vs. Baltimore	5	3	2	1	0.0	0	0	1
	BYE WEEK								
10/05	at Tennessee	4	3	1	0	0.0	0	0	1
10/12	vs. Pittsburgh	9	4	5	0	0.0	0	0	0
10/19	at Jacksonville	4	3	1	2	0.0	0	0	2
10/26	vs. Oakland	2	2	0	1	0.0	0	0	1
11/02	vs. Tampa Bay	5	3	2	1	0.0	0	0	1
11/06	at Cincinnati	3	1	2	0	0.0	0	0	1
11/16	vs. Houston	7	2	5	0	0.0	0	0	0
11/23	at Atlanta	3	2	1	0	0.0	0	0	0
11/30	at Buffalo				ina				
12/07	vs. Indianapolis				ina				
12/14	vs. Cincinnati				ina				
12/21	at Carolina				IR				
12/28	at Baltimore				IR				
2014 totals:		52	28	25	6	0.0	1	0	8

2013 GAME-BY-GAME STATISTICS

DATE	OPP.	TKL	SOLO	ASST	INT	SACKS	FF	FR	PD
09/08	vs. Miami	5	3	2	1	0.0	0	0	1
09/15	at Baltimore	8	6	2	0	0.0	0	0	0
09/22	at Minnesota	6	4	2	0	0.0	0	0	2
09/29	vs. Cincinnati	7	5	2	0	0.0	0	0	4
10/03	vs. Buffalo	6	6	0	0	0.0	0	0	1
10/13	vs. Detroit	8	7	1	1	0.0	0	0	1
10/20	at Green Bay	11	8	3	0	0.0	0	0	1
10/27	at Kansas City	10	9	1	0	0.0	0	0	0
11/03	vs. Baltimore	1	1	0	0	0.0	0	0	1
11/17	at Cincinnati	5	5	0	0	0.0	0	0	0
11/24	vs. Pittsburgh	4	3	1	0	0.0	0	0	0
12/01	vs. Jacksonville	6	4	2	0	0.0	0	0	0
12/08	at New England	7	4	3	0	0.0	0	0	0
12/15	vs. Chicago	8	8	0	2	0.0	0	0	2
12/22	at N.Y. Jets	7	6	1	0	0.0	0	0	0
12/29	at Pittsburgh	6	3	3	1	0.0	0	0	1
2013 totals:		105	82	23	5	0.0	0	0	14

PLAYER BIOS

30

COREY GRANT



RUNNING BACK

5-11 205 LBS.

AUBURN

BORN DECEMBER 19, 1991

OPELIKA, ALABAMA

ACQ: FREE AGENT 2015

EXP: 2ND YEAR

TRANSACTIONS

Originally signed by Jacksonville as an undrafted rookie free agent on 5/8/15 ... Placed on injured reserve on 10/20/15

PRO (Games played/started - 10/0)

• Second-year RB and kick returner has played in ten games

2016 (w/ JAX - 4/0)

- **9/11 vs. G.B.:** Posted two kick returns for 51 yards (25.5 avg.), including a long of 32
- **9/18 at S.D.:** Posted his first career touchdown, a 15-yard reception in the fourth quarter ... Returned three kicks for 67 yards (22.3 avg.)
- **9/25 vs. BAL:** Returned three kicks for 58 yards (19.3 avg.)
- **10/2 vs. IND:** Posted four kick returns for 80 yards (20.0 avg.), including a long of 28
- **10/16 at CHI:** Inactive (toe)
- **10/23 vs. OAK:** Inactive (toe)
- **10/27 at TEN:** Inactive (toe)
- **11/6 at K.C.:** Inactive
- **11/13 vs. HOU:** Inactive

2015 (w/ JAX - 6/0)

Undrafted RB who had six carries for two yards and two receptions for 13 yards during his rookie campaign ... Returned eight kicks for 220 yards (27.5 avg.) ... Season cut short due to a hip injury that placed him on IR

- **9/13 vs. CAR:** Recorded one kickoff return for 40 yards in NFL debut ... Also had one reception for five yards
- **9/20 vs. MIA:** Had two kickoff returns for 46 yards (23.0 avg.)
- **9/27 at N.E.:** Rushed twice for six yards (3.0 avg.) and returned two kicks for 41 yards (20.5 avg.), with a long of 24
- **10/11 at T.B.:** Returned three kicks for 93 yards (31.0 avg.), and long of 42

COLLEGE (at Alabama, 2010; at Auburn, 2011-14)

- Finished his career with 1,040 rushing yards, becoming the 41st 1,000-yard career rusher in school history
- Scored 11 career TDs
- Ranks seventh in school history with a 24.48-yard kick return avg.
- After transferring to Auburn, sat out the 2011 season to satisfy NCAA rules
- Redshirted as a freshman at Alabama before deciding to transfer to Auburn
- Majored in physical activity and health education with a minor in sports coaching

PERSONAL

- Attended Opelika High School in Opelika, Ala. where he played for Head Coach Brian Blackmon
- Rated a four-star prospect by Rivals.com and Scout.com
- Also starred on the school's track team and was a two-time Alabama 6A State 100-meter champion and winner of the 2009 200-meter championship
- Son of Deborah and Ike Grant
- Twitter handle is @CoreyGranttt

REGULAR SEASON CAREER STATISTICS

YEAR	TEAM	GP/GS	RUSHING					RECEIVING				
			NO	YDS	AVG	LG	TD	NO	YDS	AVG	LG	TD
2015	JAX	6/0	6	2	0.3	11	0	2	13	6.5	8	0
2016	JAX	4/0	0	0	0.0	0	0	1	15	15.0	15t	1
Career totals: 2 yrs.		10/0	6	2	0.3	11	0	3	28	9.3	15t	1

YEAR	TEAM	NO.	YDS	AVG.	LG	TD
2015	JAX	8	220	27.5	42	0
2016	JAX	12	256	21.3	32	0
Career totals: 2 yrs.		20	476	23.8	42	0

CAREER HIGHS

	GAME	SEASON
Rushes:	2 (two times, last: 10/11/15 at T.B.)	6 (2015)
Rushing yards:	6 (9/27/15 at N.E.)	2 (2015)
Longest rush:	11 (10/11/15 at T.B.)	11 (2015)
Receptions:	1 (three times, last: 9/18/16 at S.D.)	2 (2015)
Receiving yards:	15 (9/18/16 at S.D.)	15 (2016)
Receiving TDs:	1 (9/18/16 at S.D.)	1 (2016)
Longest reception:	15 (9/18/16 at S.D.)	15 (2016)
Kickoff returns:	3 (10/11/15 at T.B.)	8 (2015)
Kickoff return yds.:	93 (10/11/15 at T.B.)	220 (2015)
Longest kick return:	42 (10/11/15 at T.B.)	42 (2015)

2016 GAME-BY-GAME STATISTICS

DATE	GAME	RUSHING					RECEIVING				
		NO	YDS	AVG	LG	TD	NO	YDS	AVG	LG	TD
09/11	vs. Green Bay	0	0	0.0	0	0	0	0	0.0	0	0
09/18	at San Diego	0	0	0.0	0	0	1	15	15.0	15t	1
09/25	vs. Baltimore	0	0	0.0	0	0	0	0	0.0	0	0
10/02	vs. Indianapolis	0	0	0.0	0	0	0	0	0.0	0	0
BYE WEEK											
10/16	at Chicago						ina				
10/23	vs. Oakland						ina				
10/27	at Tennessee						ina				
11/06	at Kansas City						ina				
11/13	vs. Houston						ina				
11/20	at Detroit										
11/27	at Buffalo										
12/04	vs. Denver										
12/11	vs. Minnesota										
12/18	at Houston										
12/24	vs. Tennessee										
01/01	at Indianapolis										
2016 totals:		0	0	0.0	0	0	1	15	15.0	15t	1

DATE	GAME	NO.	YDS	AVG.	LG	TD	
							KICK RETURNS
09/11	vs. Green Bay	2	51	25.5	32	0	
09/18	at San Diego	3	67	22.3	24	0	
09/25	vs. Baltimore	3	58	19.3	25	0	
10/02	vs. Indianapolis	4	80	20.0	28	0	
BYE WEEK							
10/16	at Chicago	ina					
10/23	vs. Oakland	ina					
10/27	at Tennessee	ina					
11/06	at Kansas City	ina					
11/13	vs. Houston	ina					
11/20	at Detroit						
11/27	at Buffalo						
12/04	vs. Denver						
12/11	vs. Minnesota						
12/18	at Houston						
12/24	vs. Tennessee						
01/01	at Indianapolis						
2016 totals:		12	256	21.3	32	0	

PLAYER BIOS



2015 GAME-BY-GAME STATISTICS

DATE	GAME	RUSHING					RECEIVING				
		NO	YDS	AVG	LG	TD	NO	YDS	AVG	LG	TD
09/13	vs. Carolina	0	0	0.0	0	0	1	5	5.0	5	0
09/20	vs. Miami	1	1	1.0	1	0	0	0	0.0	0	0
09/27	at New England	2	6	3.0	4	0	1	8	8.0	8	0
10/04	at Indianapolis	0	0	0.0	0	0	0	0	0.0	0	0
10/11	at Tampa Bay	2	-6	-3.0	11	0	0	0	0.0	0	0
10/18	vs. Houston	1	1	1.0	1	0	0	0	0.0	0	0
10/25	vs. Buffalo					IR					
	BYE WEEK										
11/08	at N.Y. Jets					IR					
11/15	at Baltimore					IR					
11/19	vs. Tennessee					IR					
11/29	vs. San Diego					IR					
12/06	at Tennessee					IR					
12/13	vs. Indianapolis					IR					
12/20	vs. Atlanta					IR					
12/27	at New Orleans					IR					
01/03	at Houston					IR					
2015 totals:		6	2	0.3	11	0	2	13	6.5	8	0

DATE	GAME	NO.	KICK RETURNS			
			YDS	AVG.	LG	TD
09/13	vs. Carolina	1	40	40.0	40	0
09/20	vs. Miami	2	46	23.0	24	0
09/27	at New England	2	41	20.5	24	0
10/04	at Indianapolis	0	0	0.0	0	0
10/11	at Tampa Bay	3	93	31.0	42	0
10/18	vs. Houston	0	0	0.0	0	0
10/25	vs. Buffalo					IR
	BYE WEEK					
11/08	at N.Y. Jets					IR
11/15	at Baltimore					IR
11/19	vs. Tennessee					IR
11/29	vs. San Diego					IR
12/06	at Tennessee					IR
12/13	vs. Indianapolis					IR
12/20	vs. Atlanta					IR
12/27	at New Orleans					IR
01/03	at Houston					IR
2015 totals:		8	220	27.5	42	0

PLAYER BIOS

13 RASHAD GREENE SR.

WIDE RECEIVER
 5-11 185 LBS.
 FLORIDA STATE
 BORN SEPTEMBER 23, 1992
 ALBANY, GEORGIA
 ACQ: 5TH ROUND OF 2015 DRAFT (139TH)
 EXP: 2ND YEAR



TRANSACTIONS

Originally drafted by Jacksonville in the fifth round (139th overall) of the 2015 draft ... Placed on reserve/injured-designated to return ... Activated to 53-man roster on 11/18/15

PRO (Games played/started - 15/0)

• Second-year WR has also seen action as the team's punt returner

2016 (w/ JAX - 6/0)

- **9/11 vs. G.B.:** Had one catch for nine yards and one punt return for 14 yards
- **9/18 at S.D.:** Recorded one reception for seven yards and two punt returns for nine yards
- **9/25 vs. BAL:** Returned five punts for 51 yards (10.2 avg.), with a season-long 42-yard return
- **10/2 vs. IND:** Had one reception for eight yards and two punt returns for 12 yards
- **10/16 at CHI:** Inactive (achilles)
- **10/23 vs. OAK:** Had two receptions for eight yards and five punt returns for 20 yards
- **10/27 at TEN:** Inactive
- **11/6 at K.C.:** Inactive
- **11/13 vs. HOU:** Returned two punts for 11 yards

2015 (w/ JAX - 9/0)

Appeared in nine games during rookie season and recorded 19 receptions for 93 yards (4.9 avg.) and two TDs ... Registered 18 punt returns for 301 yards (16.7 avg.) and one TD ... His 16.7 average set a single season punt return average record (min. 15 attempts)

- **9/13 vs. CAR:** Made his NFL debut and had a team-high seven receptions for 28 yards (4.0 avg.) and recorded first NFL TD on a six-yard reception in the second quarter
- **11/19 vs. TEN:** Returned from IR-designated return list and had one reception for two yards (2.0 rec. avg.) ... Returned two punts for 76 yards (38.0 avg.), including a 63-yard return (sixth-longest in franchise history) in the fourth quarter to set up the team's game-winning touchdown
- **12/6 at TEN:** Had two receptions for 15 yards (7.5 rec. avg.) and his second career TD ... Posted one punt return for 14 yards
- **12/13 vs. IND:** Recorded one reception for 18 yards ... Returned two punts, including a 73-yard runback for a touchdown in the third quarter, the fourth-longest punt return in franchise history and the first punt returned for a TD since 2010 (**Mike Thomas**, 12/18/10 at Indianapolis)

COLLEGE (at Florida State, 2011-14)

- Four-year letterman who made 43 career starts
- Two-time first-team All-ACC Selection as a junior and senior
- Holds school record for career receptions (270), career receiving yards (3,830) and consecutive games with a reception (43)
- His 3,830 career receiving yards are the most in ACC history
- Recorded 29 career receiving TDs

PERSONAL

- Attended national powerhouse St. Thomas Aquinas (Fort Lauderdale, Fla.) High School where he played for head coach George Smith
- Ranked as a four-star WR and the No. 10 WR by Scout.com, No. 20 by 247Sports and No. 29 by Rivals.com
- Totaled 43 receptions for 943 yards (21.9 yards per catch) with 13 TDs as a senior
- Caught six passes for 148 yards and two TDs in the 2010 Class 5A State title game -- including a title-clinching 74-yard pass in the fourth quarter as St. Thomas Aquinas defeated Tampa Plant 29-7 and finished with a No. 3 national ranking
- Also starred as a standout on the team's track & field team
- Twitter handle is @RG80_

REGULAR SEASON CAREER STATISTICS

RECEIVING							
YEAR	TEAM	GP/GS	RECS	YDS	AVG.	LG	TD
2015	JAX	9/0	19	93	4.9	18	2
2016	JAX	6/0	5	32	6.4	9	0
NFL totals: 2 yrs.		15/0	24	125	5.2	18	2

PUNT RETURNS								
YEAR	TEAM	GP/GS	NO	FC	YDS	AVG.	LG	TD
2015	JAX	9/0	18	8	301	16.7	73t	1
2016	JAX	6/0	16	2	117	6.9	42	0
NFL totals: 2 yrs.		15/0	35	10	418	11.9	73t	1

CAREER HIGHS

	GAME	SEASON
Receptions:	7 (9/13/15 vs. CAR)	19 (2015)
Receiving yards:	28 (9/13/15 vs. CAR)	93 (2015)
Receiving touchdowns:	1 (two times, last: 12/6/15 at TEN)	2 (2015)
Longest reception:	18 (12/13/15 vs. IND)	18 (2015)
Punt returns:	5 (9/25/16 vs. BAL)	18 (2015)
Punt return yards:	76 (11/19/15 vs. TEN)	301 (2015)
Punt return touchdowns:	1 (12/13/15 vs. IND)	1 (2015)
Longest punt return:	73t (12/13/15 vs. IND)	73t (2015)

2016 GAME-BY-GAME STATISTICS

RECEIVING						
DATE	OPP	RECS	YDS	AVG.	LG	TD
09/11	vs. Green Bay	1	9	9.0	9	0
09/18	at San Diego	1	7	7.0	7	0
09/25	vs. Baltimore	0	0	0.0	0	0
10/02	vs. Indianapolis	1	8	8.0	8	0
	BYE WEEK					
10/16	at Chicago			ina		
10/23	vs. Oakland	2	8	4.0	5	0
10/27	at Tennessee			ina		
11/06	at Kansas City			ina		
11/13	vs. Houston	0	0	0.0	0	0
11/20	at Detroit					
11/27	at Buffalo					
12/04	vs. Denver					
12/11	vs. Minnesota					
12/18	at Houston					
12/24	vs. Tennessee					
01/01	at Indianapolis					
2016 totals:		5	32	6.4	9	0

PUNT RETURN						
DATE	OPP	NO.	YDS	AVG.	LG	TD
09/11	vs. Green Bay	1	14	14.0	14	0
09/18	at San Diego	2	9	4.5	8	0
09/25	vs. Baltimore	5	51	10.2	42	0
10/02	vs. Indianapolis	2	12	6.0	12	0
	BYE WEEK					
10/16	at Chicago			ina		
10/23	vs. Oakland	5	20	4.0	8	0
10/27	at Tennessee			ina		
11/06	at Kansas City			ina		
11/13	vs. Houston	2	11	5.5	12	0
11/20	at Detroit					
11/27	at Buffalo					
12/04	vs. Denver					
12/11	vs. Minnesota					
12/18	at Houston					
12/24	vs. Tennessee					
01/01	at Indianapolis					
2016 totals:		17	117	6.9	42	0

PLAYER BIOS



2015 GAME-BY-GAME STATISTICS

RECEIVING

DATE	OPP	RECs	YDS	AVG.	LG	TD
09/13	vs. Carolina	7	28	4.0	6	1
09/20	vs. Miami	2	7	3.5	7	0
09/27	at New England			--		
10/04	at Indianapolis			--		
10/11	at Tampa Bay			--		
10/18	vs. Houston			--		
10/25	vs. Buffalo			--		
	BYE WEEK					
11/08	at N.Y. Jets			--		
11/15	at Baltimore			--		
11/19	vs. Tennessee	1	2	2.0	2	0
11/29	vs. San Diego	3	17	5.7	8	0
12/06	at Tennessee	2	15	7.5	13	1
12/13	vs. Indianapolis	1	18	18.0	18	0
12/20	vs. Atlanta	1	-1	-1.0	-1	0
12/27	at New Orleans	1	2	2.0	2	0
01/03	at Houston	1	5	5.0	5	0
2015 totals:		19	93	4.9	18	2

PUNT RETURN

DATE	OPP	NO.	YDS	AVG.	LG	TD
09/13	vs. Carolina	1	9	9.0	9	0
09/20	vs. Miami	2	30	15.0	24	0
09/27	at New England			--		
10/04	at Indianapolis			--		
10/11	at Tampa Bay			--		
10/18	vs. Houston			--		
10/25	vs. Buffalo			--		
	BYE WEEK					
11/08	at N.Y. Jets			--		
11/15	at Baltimore			--		
11/19	vs. Tennessee	2	76	38.0	63	0
11/29	vs. San Diego	3	28	9.3	15	0
12/06	at Tennessee	1	14	14.0	14	0
12/13	vs. Indianapolis	2	73	36.5	73t	1
12/20	vs. Atlanta	2	17	8.5	17	0
12/27	at New Orleans	1	4	4.0	4	0
01/03	at Houston	4	50	12.5	20	0
2015 totals:		18	301	16.7	73t	1

PLAYER BIOS

79

BRYCE HARRIS

OFFENSIVE LINEMAN

6-6 300 LBS.

FRESNO STATE

BORN JANUARY 16, 1989

BAKERSFIELD, CALIF.

ACQ: FREE AGENT 2016

EXP: 4TH YEAR



TRANSACTIONS

Originally signed with Atlanta as an undrafted rookie on 4/30/12 ... Waived by Atlanta on 8/31/12 ... Signed to the practice squad by Atlanta on 9/2/12 ... Released from practice squad on 9/10/12 ... Signed as a free agent by New Orleans on 9/10/12 ... Waived by New Orleans on 9/5/15 ... Claimed off waivers by Atlanta on 9/6/15 ... Released by Atlanta on 9/2/16 ... Signed as a free agent by Jacksonville on 10/5/16

PRO (Games played/started - 35/4)

- Fourth-year OL spent time with Atlanta and New Orleans before signing with Jacksonville
- Has appeared in 35 career games with four starts

2016 (w/ JAX - 0/0)

- 10/16 at CHI: Inactive
- 10/23 vs. OAK: Inactive
- 10/27 at TEN: Inactive
- 11/6 at K.C.: Inactive
- 11/13 vs. HOU: Inactive

2015 (w/ ATL - 1/0)

Appeared in one game

2014 (w/ NO - 16/2)

Appeared in all 16 games (2 starts)

- Contributed to an offense that ranked first in the NFL in net yards per game, first downs and third down efficiency

2013 (w/ NO - 16/1)

Appeared in all 16 games, starting one at RT while also serving as an extra blocker in multiple tight end packages.

2013 (w/ NO - 2/1)

Appeared in two games with New Orleans after being signed from Atlanta's practice squad

COLLEGE (at Fresno State, 2007-11)

- Started in 39 consecutive games at Fresno State after converting to offensive line man from defensive tackle during his redshirt freshman campaign
- Selected to the All-Western Athletic Conference first-team by conference coaches as a senior and was named to the second team as a junior
- Opened holes for RB Ryan Mathews as redshirt sophomore as Fresno ranked in the top 20 nationally in total offense and scoring

PERSONAL

- Attended Tulare Union (Tulare, Calif.) High School, where he was a team captain and a member of the East Yosemite League champions
- Twitter handle is @Bryce_harris79

PLAYER BIOS

7

CHAD HENNE

QUARTERBACK

6-3 220 LBS.


MICHIGAN

BORN JULY 2, 1985

WYOMISSING, PENNSYLVANIA

ACQ: UNRESTRICTED FREE AGENT (MIAMI) 2012

EXP: 9TH YEAR



TRANSACTIONS

Originally drafted by Miami in the second round (57th overall) of the 2008 draft ... Signed by Jacksonville as an unrestricted free agent on 3/15/12

PRO (Games played/started - 64/53)

- Ninth-year QB has played in 64 games with 53 starts
- Career totals include 1,159 of 1,954 passing for 12,931 yards with 58 TDs/63 INTs and a 75.5 rating
- Joined the Jaguars in 2012 as an unrestricted free agent and has played in 28 games with 22 starts
- Spent first four seasons in Miami after being selected in the second round of 2008 draft

2016 (w/ JAX - 0/0)

- **9/11 vs. G.B.:** Dressed but did not play
- **9/18 at S.D.:** Dressed but did not play
- **9/25 vs. BAL:** Dressed but did not play
- **10/2 vs. IND:** Dressed but did not play
- **10/16 at CHI:** Dressed but did not play
- **10/23 vs. OAK:** Dressed but did not play
- **10/27 at TEN:** Dressed but did not play
- **11/6 at K.C.:** Dressed but did not play
- **11/13 vs. HOU:** Dressed but did not play

2015 (w/ JAX - 0/0)

Dressed in all 16 games but did not play

2014 (w/ JAX - 3/3)

Started the first three games and was 42 of 78 passing for 492 yards with three TDs and one INT for an 80.7 rating ... Added four rushes for 25 yards ... Dressed but did not play in final 13 games

- **9/7 at PHI:** Opened the season as starting QB and completed 24 of 43 passes for 266 yards with two TDs for an 89.9 passer rating ... Hooked up rookie WR **Allen Hurns** for TDs of 34 and 21 yards in the first quarter
- **9/14 at WAS:** Started at QB and was 14 of 28 passing for 193 yards with one TD and one INT for a 69.5 rating ... Had two completions of 50-plus yards, a 63-yard TD pass to TE **Marcedes Lewis** and a 54-yard completion to WR **Allen Robinson**
- **9/21 vs. IND:** Started at QB and was 4 of 7 passing for 33 yards before he was replaced in the second half by QB **Blake Bortles**

2013 (w/ JAX - 15/15)

Started 13 of 15 games played, tied for the second-most starts of his career ... Was 305 of 503 passing for 3,241 yards with 13 TDs and 14 INTs for a 76.5 passer rating ... Established career-highs for attempts and completions and had second-most yards ... Started the last 11 games

- **9/8 vs. KC:** Inserted into the game during middle of club's final drive as QB **Blaine Gabbert** suffered a hand injury. Completed 3 of 6 passes for 36 yards with a 24-yard completion to WR **Cecil Shorts III**
- **9/15 at OAK:** Started at QB for injured QB **Blaine Gabbert** and threw for 241 yards on 25 of 38 passing with one TD for a 92.1 passer rating
- **9/22 at SEA:** Started at QB and completed 18 of 38 passes for 235 yards with two TDs for a 45.4 rating
- **10/6 at STL:** Entered the game with 5:14 remaining in the third quarter after QB **Blaine Gabbert** suffered a hamstring injury ... Finished 7 of 13 passing for 89 yards with one TD for a 101.1 passer rating
- **10/13 at DEN:** Started at QB and was 27 of 42 passing for 303 yards with two INTs for a 65.9 rating
- **10/20 vs. SD:** Registered his second straight 300-yard passing game, completing 23 of 36 passes for 318 yards with one INT for an 80.6 rating
- **10/27 vs. SF:** Started at QB and threw for 228 yards and one TD for an 84.3 passer rating
- **11/10 at TEN:** Started at QB and was 14 of 23 passing for 180 yards with two INTs for a 49.2 rating ... Won second start as a Jaguar
- **11/17 vs. ARI:** Led club to TDs on back-to-back drives to open the game ... Hooked up with TE **Danny Noble** for a 62-yard TD on the opening drive. Finished 27 of 42 passing for 255 yards with one TD/two INTs and a 69.0 rating
- **11/24 at HOU:** Was 23 of 32 passing for 239 yards with a season-high 93.1 rating
- **12/1 at CLE:** Completed 22 of 40 passes for 195 yards with 2 TDs/1 INT for a 74.5 rating ... Directed his fourth career game-winning drive, hooking up with WR **Cecil Shorts III** for a 20-yard TD with 40 seconds remaining in the game
- **12/5 vs. HOU:** Threw for 117 yards and two TDs, his 11th career multi-TD game

- **12/15 vs. BUF:** Threw for 237 yards and two TDs on 21 of 36 passing
- **12/22 vs. TEN:** Registered his fourth straight game with two TD passes, hooking up with TE **Marcedes Lewis** and WR **Mike Brown** for scores
- **12/29 at IND:** Started in season-finale and registered a season-high 331 yards on 30 of 51 passing with one TD and one INT

2012 (w/ JAX - 10/6)

Appeared in 10 games with six starts ... Completed 166 of 308 passes for 2,084 yards with 11 TDs and 11 INTs for a 72.2 rating ... Became 15th different starting QB in franchise history

- **9/16 vs. HOU:** Made Jaguars debut in fourth quarter when QB **Blaine Gabbert** departed with an injury and went 2-for-2 passing with 23 yards
- **10/21 at OAK:** Entered game in second quarter when QB **Blaine Gabbert** suffered a left shoulder injury and completed nine of 20 passes for 71 yards
- **11/8 vs. IND:** Was inserted into the game in the fourth quarter and completed 10 of 16 passes for 121 yards with a TD and INT
- **11/18 at HOU:** Entered game in first quarter on club's second offensive possession after QB **Blaine Gabbert** left with a right forearm/elbow injury ... Completed 16 of 33 passes for 354 yards and a career-best four TDs ... Became first QB since Hall of Famer **Steve Young** in 1987 to come off bench and throw for four TDs and no INTs
- **11/25 vs. TEN:** Made first start of the season and threw for 261 yards on 17 of 26 passing with two TDs and one INT
- **12/23 vs. NE:** Threw for 348 yards on 29 of 51 passing with one TD and three INT.
- **12/30 at TEN:** Made sixth consecutive start and completed 25 of 41 passes for 298 yards with two TD and three INT

2011 (w/ MIA - 4/4)

Started the first four games before suffering a season-ending left shoulder injury ... Was placed on injured reserve on Oct. 6 ... Completed 64 of 112 passes (57.1 pct.) for 868 yards with four TDs and four INTs for a 79.0 rating ... Added 15 rushes for 112 yards and one TD

- **9/12 vs. NE:** Opened the season as starter and was 30 of 49 for a career-high 416 yards with two TDs and one INT for a 93.6 rating ... Marked highest single-game passing yardage total by any Dolphin QB other than **Dan Marino**
- **9/25 at CLE:** Was 19 of 29 passing for 255 yards with one TD and one INT
- **10/2 at SD:** Left the game with a left shoulder injury in the first quarter

2010 (w/ MIA - 15/14)

Started 14 of 15 games and was 6-8 as starter... Was 301 of 490 passing (61.4 pct.) for 3,301 yards with 15 TDs and 19 INTs for a 75.4 rating

- **9/26 vs. NYJ:** Threw for two TDs and one INT on 26 of 44 passing for a then career-high 363 yards
- **10/4 vs. NE:** Was 28 of 38 passing for 305 yards with two TDs and three INTs.
- **10/17 at GB:** Threw for two TDs including a 22-yard pass to TE **Anthony Fasano** that broke a 13-13 tie to give the Dolphins a lead in the fourth quarter leading to overtime win
- **11/14 vs. TEN:** Saw action in relief of **Chad Pennington** in the first quarter ... Suffered an injury to his right knee in the third quarter and did not return
- **11/28 at OAK:** Returned to lineup and threw for 307 yards on 17 of 30 passing with two TDs and one INT. Connected with **Marlon Moore** on a 57-yard TD pass
- **12/19 vs. BUF:** Completed 73.3 percent of passes (33 of 45) for 276 yards with one TD and one INT
- **12/26 vs. DET:** Passed **David Woodley** to move into fourth place among the Dolphins career passing yardage leaders ... Completed 29 of 44 passes for 278 yards with one TD and two INTs

2009 (w/ MIA - 14/13)

Played in 14 games with 13 starts and posted 7-6 record as starter... Completed 274 of 451 passes (60.7 pct.) for 2,878 yards with 12 TDs and 14 INTs for a passer rating of 75.2

- **9/27 at SD:** Saw first action of season in relief of QB **Chad Pennington** and totaled 10 of 19 passing for 92 yards with one INT
- **10/14 vs. BUF:** Made first career start and completed 14 of 22 passes for 115 yards and one TD for a 92.0 rating, hooking up with WR **Brian Hartline** in third quarter for first career TD pass
- **10/12 vs. NYJ:** Led Dolphins to a 31-27 comeback win on Monday Night Football with first career fourth-quarter comeback ... Connected on 20 of 26 passes for 241 yards and two TDs for a career-high 130.4 passer rating ... Led club to 21 points in fourth quarter and finished the quarter 9 of 12 passing for 121 yards with two TDs
- **11/15 vs. TB:** Posted second fourth quarter comeback win as he was 17 of 31 for 175 yards with one TD, leading team to a game-winning FG
- **11/19 vs. NE:** Finished 29 of 52 passing for 335 yards with two TDs and one INT in a comeback win
- **12/13 at JAX:** Completed 21 of 29 passes for 220 yards with one INT and scored first career rushing TD ... Set franchise record for consecutive completions in a single game with 17 straight
- **12/27 vs. HOU:** Set season and career marks with 35 completions and 55 attempts for 322 yards with one TD for second consecutive 300-yard passing game
- **1/3 vs. PIT:** Closed out season with 140 yards on 16 of 20 passing for a career-best 80.0 completion percentage with one TD and one INT

2008 (w/ MIA - 3/0)

Appeared in three games as a rookie

- **9/14 at ARI:** Made NFL debut in the fourth quarter and was 7 of 12 passing for

PLAYER BIOS



2012 GAME-BY-GAME STATISTICS

DATE	OPP	P/S	COMP	ATT	PCT	YDS	AVG	TD	INT	SK	RTG
09/09	at MIN					ina					
09/16	vs. HOU	1/0	2	2	100.0	23	11.5	0	0	0	114.6
09/23	at IND					ina					
09/30	vs. CIN					ina					
10/07	vs. CHI					ina					
BYE WEEK											
10/21	at OAK	1/0	9	20	45.0	71	3.6	0	0	3	54.4
10/28	at G.B.					ina					
11/04	vs. DET					ina					
11/08	vs. IND	1/0	10	16	62.5	121	7.6	1	1	1	80.5
11/18	at HOU	1/0	16	33	48.5	354	10.7	4	0	1	126.8
11/25	vs. TEN	1/1	17	26	65.4	261	10.0	2	1	7	108.0
12/02	at BUF	1/1	19	42	45.2	202	4.8	1	1	3	41.3
12/09	vs. NYJ	1/1	21	43	48.8	185	4.3	0	2	3	41.3
12/16	at MIA	1/1	18	34	52.9	221	6.5	0	0	2	73.3
12/23	vs. N.E.	1/1	29	51	56.9	348	6.8	1	3	1	59.9
12/30	at TEN	1/1	25	41	61.0	298	7.3	2	3	7	69.0
2012 totals:		10/6	166	308	53.9	2,084	6.8	11	11	28	72.2



2011 GAME-BY-GAME STATISTICS

DATE	OPP	P/S	COMP	ATT	PCT	YDS	AVG	TD	INT	SK	RTG
09/12	vs. N.E.	1/1	30	49	61.2	416	8.5	2	1	4	93.6
09/18	vs. HOU	1/1	12	30	40.0	170	5.7	1	1	2	56.2
09/25	at CLE	1/1	19	29	65.5	255	8.8	1	1	5	90.4
10/02	at S.D.	1/1	3	4	75.0	27	6.8	0	1	0	53.1
BYE WEEK											
10/17	at NYJ					IR					
10/23	vs. DEN					IR					
10/30	at NYG					IR					
11/06	at K.C.					IR					
11/13	vs. WAS					IR					
11/20	vs. BUF					IR					
11/24	at DAL					IR					
12/04	vs. OAK					IR					
12/11	vs. PHI					IR					
12/18	at BUF					IR					
12/24	at N.E.					IR					
01/01	vs. NYJ					IR					
2011 totals:		4/4	64	112	57.1	868	7.8	4	4	11	79.0



2010 GAME-BY-GAME STATISTICS

DATE	OPP	P/S	COMP	ATT	PCT	YDS	AVG	TD	INT	SK	RTG
09/12	at BUF	1/1	21	34	61.8	182	5.4	0	0	3	75.9
09/19	at MIN	1/1	9	15	60.0	114	7.6	1	0	2	106.0
09/26	vs. NYJ	1/1	26	44	59.1	363	8.3	2	1	2	91.4
10/04	vs. N.E.	1/1	28	38	73.7	305	8.0	2	3	2	81.6
BYE WEEK											
10/17	at G.B.	1/1	23	39	59.0	231	5.9	2	1	0	82.3
10/24	vs. PIT	1/1	23	36	63.9	257	7.1	1	1	1	82.8
10/31	at CIN	1/1	24	37	64.9	217	5.9	0	1	0	69.3
11/07	at BAL	1/1	22	34	64.7	231	6.8	0	3	2	47.5
11/14	vs. TEN	1/0	19	28	67.9	240	8.6	1	1	1	91.4
11/18	vs. CHI	0/0				ina					
11/28	at OAK	1/1	17	30	56.7	307	10.2	2	1	3	100.3
12/05	vs. CLE	1/1	16	32	50.0	174	5.4	1	3	1	37.8
12/12	at NYJ	1/1	5	18	27.8	55	3.1	1	0	5	58.3
12/19	vs. BUF	1/1	33	45	73.3	276	6.1	1	1	3	86.9
12/26	vs. DET	1/1	29	44	65.9	278	6.3	1	2	2	72.0
01/02	at N.E.	1/1	6	16	37.5	71	4.4	0	1	3	25.6
2010 totals:		15/14	64	112	57.1	868	7.8	4	4	11	79.0



2009 GAME-BY-GAME STATISTICS

DATE	OPP	P/S	COMP	ATT	PCT	YDS	AVG	TD	INT	SK	RTG
09/13	at ATL					ina					
09/21	vs. IND					ina					
09/27	at S.D.	1/0	10	19	52.6	92	4.8	0	1	1	44.2
10/04	vs. BUF	1/1	14	22	63.6	115	5.2	1	0	6	92.0
10/12	vs. NYJ	1/1	12	21	57.1	241	9.3	2	0	0	130.4
BYE WEEK											
10/25	vs. N.O.	1/1	18	36	50.0	211	5.9	0	2	2	45.0
11/01	at NYJ	1/1	12	21	57.1	112	5.3	1	0	5	87.8
11/08	at N.E.	1/1	19	34	55.9	219	6.4	0	0	2	75.5
11/15	vs. T.B.	1/1	17	31	54.8	175	5.6	1	1	0	68.6
11/19	at CAR	1/1	17	29	58.6	172	5.9	1	0	0	87.1
11/29	at BUF	1/1	17	31	54.8	175	5.6	1	3	1	42.5
12/06	vs. N.E.	1/1	29	52	55.8	335	6.4	2	1	1	80.2
12/13	at JAX	1/1	21	29	72.4	220	7.6	0	1	2	79.7
12/20	at TEN	1/1	29	46	63.0	349	7.6	1	3	1	66.3
12/27	vs. HOU	1/1	35	55	63.6	322	5.9	1	1	3	78.0
01/03	vs. PIT	1/1	16	20	80.0	140	7.0	1	1	2	91.7
2009 totals:		14/13	274	451	60.8	2,878	6.4	12	14	26	75.2

PLAYER BIOS

31

DAVON HOUSE

CORNERBACK
6-0 196 LBS.
NEW MEXICO STATE
BORN JULY 10, 1989
PALMDALE, CALIFORNIA
ACQ: UNRESTRICTED FREE AGENT (GREEN BAY) 2015
EXP: 6TH YEAR



TRANSACTIONS

Originally drafted by Green Bay in the fourth round (131st overall) of the 2011 draft ... Signed by Jacksonville as an unrestricted free agent on 3/11/15

PRO (Games played/started - 66/33, 3/0)

- Sixth-year CB has played in 66 career games with 33 starts
- Spent first four NFL seasons with Green Bay after being selected in the fourth round of the 2011 draft
- Has played in three postseason games

2016 (w/ JAX - 9/4)

- **9/11 vs. G.B.:** Started at LCB in the team's season opener and recorded two solo tackles
- **9/18 at S.D.:** Started at LCB and made five tackles (three solo)
- **9/25 vs. BAL:** Started at LCB and made five solo tackles
- **10/2 vs. IND:** Started at LCB and played 30 snaps at the position
- **10/16 at CHI:** Saw three snaps at CB and contributed on special teams
- **10/23 vs. OAK:** Saw snaps at CB and on special teams, making two solo tackles
- **10/27 at TEN:** Played three snaps at CB and saw action on special teams
- **11/6 at K.C.:** Saw action on special teams
- **11/13 vs. HOU:** Saw action on special teams

2015 (w/ JAX - 16/15)

Played in all 16 games with 15 starts ... Set the Jaguars single-season record with 23 passes defended, which were third-most in the NFL

- **9/27 at N.E.:** Started at LCB, making four solo tackles and one pass defended
- **10/4 at IND:** Made three tackles (three solo) and recorded two passes defended
- **10/11 at T.B.:** Made three tackles and recorded three passes defended
- **10/18 vs. HOU:** Started at LCB, making five tackles (five solo) and three passes defended ... Fourth NFL player in the last 15 seasons and first Jaguars player to register three or more passes defended in back-to-back games
- **11/15 at BAL:** Started at CB, making eight tackles (three solo), recording two INTs and four passes defended, all career highs... He became first Jaguars player since Dareh Cox (10/31/10) to regular INTs in a single game
- **11/19 vs. TEN:** Registered three tackles (three solo), one pass defended, and a forced fumble and recovery in the fourth quarter
- **12/6 at TEN:** Started at LCB and made five tackles (four solo) ... Recorded his third interception of the season, becoming the first Jaguars player with three-plus INTs in a single-season since **Derek Cox** (four) and **Paul Posluszny** (three) in 2014
- **1/3 at HOU:** Started at LCB and made seven tackles (six solo) ... Added two passes defended and one INT

2014 (w/ G.B. - 13/4, 2/0)

Played in 13 games with four starts ... Missed the final three games with a shoulder injury ... Recorded 24 tackles (17 solo), one INT, one forced fumble and 11 passes defended ... Added four special teams tackles ... Part of secondary that helped Green Bay rank seventh in NFL in opponent passer rating (82.0) ... Played in both postseason games and totaled three special teams tackles

- **9/14 vs. NYJ:** Played 30 snaps on defense and registered three tackles (two solo) and two passes defended
- **9/21 at DET:** Intercepted QB **Matthew Stafford** in the second quarter
- **9/28 at CHI:** Had three solo tackles and a season-high two special teams tackles... Started at nickel CB and posted first career forced fumble when he punched the ball loose from WR **Alshon Jeffery** on an end-around in the third quarter
- **10/26 at N.O.:** Started at RCB for the second week and totaled five tackles and a team-high two passes defended

2013 (w/ G.B. - 16/5, 1/0)

Played in 16 games for the first time in his career, making five starts ... Totaled 32 tackles (26 solo), one sack, one INT and 13 passes defended ... Led team with 12 special teams tackles

- **9/15 vs. WAS:** Earned a special teams game ball, totaling two tackles ... Also saw action for 26 plays on defense and took down QB **Robert Griffin III** for a six-yard loss, his second career sack
- **10/20 vs. CLE:** Saw action for 56 plays and finished with four tackles (three solo), three passes defended and his first career INT ... Picked off QB **Brandon Weeden** on a fourth-down play in the first quarter
- **1/5 vs. S.F.:** Saw action for 61 plays in NFC Wild Card game and tallied four solo tackles and three passes defended

2012 (w/ G.B. - 9/5)

Saw action in nine games with five starts ... Injured his shoulder in the first preseason game and missed the first six weeks of the regular season ... Season totals include 18 tackles (17 solo), 13 passes defended and one sack

- **10/21 at STL:** Made season debut and served as the team's dime CB and led club with three passes defended
- **10/28 vs. JAX:** Started first career game and finished with two solo tackles and two passes defended ... Blocked a second quarter P **Bryan Anger** punt that was recovered by the Packers in the end zone for a TD ... Marked first Packers' first blocked punt since Sept. 29, 2003
- **11/18 at DET:** Did not miss a snap (72 plays)and totaled two tackles, his first career sack and two passes defended ... Dropped QB **Matthew Stafford** for a three-yard loss in the fourth quarter

2011 (w/ G.B. - 2/0)

Played in two games as a rookie, mainly on special teams where he had one tackle ... Was listed as gameday inactive 12 times, and dressed but did not play for two others

- **10/23 at MIN:** Made NFL debut

COLLEGE (at New Mexico State, 2007-10)

• Four-year starter who played under Jaguars Defensive Backs Coach **DeWayne Walker** from 2009-10

- Played in 50 games with 43 starts and earned first-team All-Western Athletic Conference honors in each of his final two seasons
- Finished career ranked first in school history with 319 INT return yards and tied for sixth with 11 INTs
- Returned three INTs for TDs during his career, highlighted by a 100-yard return for a score vs. Idaho as a true freshman in 2007
- Earned a degree in family consumer science

PERSONAL

- Attended Palmdale (Calif.) High School and earned All-Golden League honors and All-CIF recognition as a senior
- Participated in the Next Level All-Star Game and was named the game's Most Valuable Player
- Didn't play football until his junior season of high school
- Also was an All-Golden League selection in baseball and track and field
- Older brother, Tyreace, was a sixth-round draft choice of the Oakland Athletics in 2008
- Sister, Vanessa, played softball at San Jose State
- Married (Leatrice)
- Full name is Davon Thomas House
- Twitter handle is @DavonHouse



REGULAR SEASON CAREER STATISTICS

YEAR	TEAM	GP/GS	TKL	SOLO	ASST	SACKS	FF	FR	PD	INT
2011	G.B.	2/0	0	0	0	0.0	0	0	0	0
2012	G.B.	9/5	18	17	1	1.0	0	0	13	0
2013	G.B.	16/5	32	26	6	1.0	0	0	13	1
2014	G.B.	13/4	24	17	7	0.0	1	0	11	1
2015	JAX	16/15	60	49	11	0.0	1	1	23	4
2016	JAX	9/4	14	12	2	0.0	0	0	0	0
NFL totals:	6 yrs.	66/33	148	121	27	2.0	2	1	60	6



POSTSEASON CAREER STATISTICS

YEAR	TEAM	GP/GS	TKL	SOLO	ASST	SACKS	FF	FR	PD	INT
2013	G.B.	1/0	4	4	0	0.0	0	0	2	0
2014	G.B.	2/0	0	0	0	0.0	0	0	0	0
NFL totals:	5 yrs.	3/0	4	4	0	0.0	0	0	2	0



CAREER HIGHS

	GAME	SEASON
Tackles:	8 (11/15/15 at BAL)	60 (2015)
Sacks:	1.0 (two times, last: 9/15/13 vs. WAS)	1.0 (2012 & 2013)
Forced fumbles:	1 (two times, last: 11/29/15 vs. S.D.)	1 (2014 & 2015)
Fumble recoveries:	1 (11/29/15 vs. S.D.)	1 (2015)
Passes defended:	4 (11/19/15 vs. TEN)	23 (2015)
Interceptions:	2 (11/19/15 vs. TEN)	4 (2015)

PLAYER BIOS

[88]

ALLEN HURNS



WIDE RECEIVER

6-3 205 LBS.

MIAMI (FLA.)

BORN NOVEMBER 12, 1991

MIAMI, FLORIDA

ACQ: ROOKIE FREE AGENT 2014

EXP: 3RD YEAR

TRANSACTIONS

Originally signed with Jacksonville as an undrafted rookie on 5/12/14

PRO (Games played/started - 40/32)

- Has a franchise-best 14.6 yards per reception avg.
- Caught a pass in 38 consecutive games from 9/7/14 - 10/27/16, the longest streak by a Jaguars player since TE **Mercedes Lewis** (32 games) from 9/12/10 - 9/9/12 and the longest streak for a Jaguars WR since WR **Jimmy Smith** (76 games) from 9/9/01 - 1/1/06
- Holds the Jaguars record of seven consecutive games with a receiving touchdown (9/27/15-11/15/15)

2016 (w/ JAX - 9/9)

- **9/11 vs. G.B.:** Had four receptions for a team-leading 75 yards (18.8 rec. avg.), including a game-long 38-yard catch in the third quarter
- **9/18 at S.D.:** Posted five receptions for 64 yards (12.8 rec. avg.)
- **9/25 vs. BAL:** Recorded four receptions for 40 yards
- **10/2 vs. IND:** Posted two receptions for 47 yards, including a 42-yard TD in the fourth quarter
- **10/16 at CHI:** Caught five passes for 74 yards (14.8 rec. avg.)
- **10/23 vs. OAK:** Caught four passes for 45 yards (11.3 avg.)
- **10/27 at TEN:** Led the team with seven receptions for 98 yards (14.0 rec. avg.) and one TD
- **11/6 at K.C.:** Started at WR before exiting the game with a concussion
- **11/13 vs. HOU:** Started at WR and had two receptions for 13 yards

2015 (w/ JAX - 15/15)

Finished his second NFL season setting career highs in receptions (64), receiving yards (1,030) and receiving TDs (10) ... Youngest undrafted player since the 1970 NFL merger to record 1,000-plus receiving yards and 10-plus receiving TDs in a single season ... Since 2005, one of only five undrafted NFL players to have recorded 1,000-plus receiving yards and 10-plus receiving TDs in a single season ... Became the fourth Jaguars player to post 1,000 receiving yards in a single season (**Jimmy Smith**, nine times; **Kennan McCardell**, four times; **Allen Robinson**, one time) ... Joins WR **Allen Robinson** (1,400) as the first Jaguars duo to each record 1,000-plus receiving yards in the same season since WR **Keenan McCardell** (1,110) and WR **Jimmy Smith** (1,373) in 2001 ... The first undrafted player age 24 or younger to post 1,000 receiving yards in a single season since DEN's **Steve Watson** (1,244) in 1981

- **9/27 at N.E.:** Had two receptions for 70 yards (35.0 avg.), including a 59-yard TD
- **10/4 at IND:** Recorded a career-high 11 receptions for his third career 100-yard game (116 yds.) and one TD
- **10/11 at T.B.:** Caught five passes for 116 yards (23.2 avg.) and one TD ... Became the third player in franchise history to register back-to-back games with at least 100 receiving yards and a TD ... Joins **Jimmy Smith** as the only players in franchise history to register back-to-back games with at least 100 receiving yards and a TD in two consecutive road games
- **10/25 vs. BUF:** Had two catches for 53 yards (26.5 rec. avg.), including the game-winning 31-yard TD reception with 2:16 remaining
- **11/8 at NYJ:** Had five receptions for 122 yards (24.4 rec. avg.) and one TD ... Along with teammate **Allen Robinson** (121 yards), marked the first time in Jaguars history that two players posted 120-plus receiving yards in a single game
- **11/15 at BAL:** Had five receptions for a team-high 62 yards (12.4 rec. avg.) and one TD
- **12/13 vs. IND:** Had three receptions for a team-high 105 yards and a career-long 80-yard TD reception in the third quarter, the third-longest reception in franchise history
- **12/27 at N.O.:** Surpassed 1,000 yards for the first time in his NFL career after registering eight receptions for 107 yards and a career-high-tying two TDs

2014 (w/ JAX - 16/8)

Started eight of 16 games as a rookie and produced a team-high six TDs, the most in franchise history by a rookie ... Registered 51 receptions for 677 yards, the second-most catches and yards by a Jaguars rookie ... Ranked fourth in NFL history among undrafted rookies in receptions, fifth in receiving yards and fourth in receiving TDs ... Ranked second on the club with 51 catches for 677 yards and a team-high six TDs which set a Jaguars rookie record ... Joined **Allen Robinson** (48-548) to become the first rookie duo in NFL history to register 48 or more receptions in a season

- **9/7 at PHI:** Started at WR in NFL debut and registered four catches for 110 yards and two TDs ... Became first player in NFL history to record two receiving TDs in the first quarter in his NFL debut, hooking up with **Chad Henne** from 34 and 21 yards ... Joined former Detroit WR **Charles Rogers** (Sept. 17, 2003 vs.

Arizona) as only players in NFL history to score a TD on each of their first two receptions ... His 110 receiving yards were the most in franchise history by a WR in his first NFL game and fourth-most by a rookie in a game ... His 27.5-yard average per catch ranks fifth-highest in team history ... Finished the first quarter with three catches for 101 yards ... First undrafted rookie in team history to start in season-opener

- **9/28 at SD:** Finished with five catches for 68 yards (13.6 avg.), including a 44-yard reception in the second quarter that set up a Jaguars TD ... Marked his fourth reception of 30-plus yards
- **11/2 at CIN:** Recorded a career-high seven catches for 112 yards and matched his career-high with two TDs ... Had TD receptions of 40 and 18 yards ... Tied for the most receiving TDs by a Jaguars rookie with five through nine games
- **12/7 vs. HOU:** Totaled 36 yards on five receptions including a four-yard TD pass from QB **Blake Bortles** in the first quarter ... Has the most touchdown receptions in team history by a rookie wide receiver

COLLEGE (at Miami, 2010-13)

- Concluded career ranked seventh in school history with 121 receptions and 1,891 yards
- Played in all 13 games as a senior, making 11 starts
- Named the 2013 Jack Harding Team Most Valuable Player, given annually to the school's top performer
- Set single-season school record for receiving yards (1,162), breaking mark previously held by WR **Leonard Hankerson**
- Set career-high in receptions (nine) and yards (173) in a 41-31 victory at Pittsburgh
- Became fourth Hurricane with 1,000-yard receiving season, joining **Eddie Brown** (1984), **Andre Johnson** (2002) and **Leonard Hankerson** (2010)

PERSONAL

- Attended Carol City (Miami, Fla.) High School where was ranked as a three-star recruit by Rivals.com
- As a senior, caught six passes for 110 yards before getting injured for the year
- Full name is Allen Bernard Hurns
- Twitter handle is @A1Hurns

REGULAR SEASON CAREER STATISTICS							
YEAR	TEAM	GP/GS	RECS	YDS	AVG.	LG	TD
2014	JAX	16/8	51	677	13.3	63t	6
2015	JAX	15/15	64	1,031	16.1	80t	10
2016	JAX	9/9	33	456	13.8	42t	2
NFL totals: 2 yrs.		40/32	148	2,164	14.6	80t	18

CAREER HIGHS		
	GAME	SEASON
Receptions:	11 (10/4/15 at IND)	64 (2015)
Receiving yards:	122 (11/8/15 at NYJ)	1,031 (2015)
Longest reception:	80t (12/13/15 vs. IND)	80t (2015)
Receiving touchdowns:	2 (three times, last: 12/27/15 at N.O.)	10 (2015)

2016 GAME-BY-GAME STATISTICS							
DATE	OPP	RECS	YDS	AVG.	LG	TD	
09/11	vs. Green Bay	4	75	18.8	38	0	
09/18	at San Diego	5	64	12.8	24	0	
09/25	vs. Baltimore	4	40	10.0	17	0	
10/02	vs. Indianapolis	2	47	23.5	42t	1	
BYE WEEK							
10/16	at Chicago	5	74	14.8	29	0	
10/23	vs. Oakland	4	45	11.3	22	0	
10/27	at Tennessee	7	98	14.0	31	1	
11/06	at Kansas City	0	0	0.0	0	0	
11/13	vs. Houston	2	13	6.5	11	0	
11/20	at Detroit						
11/27	at Buffalo						
12/04	vs. Denver						
12/11	vs. Minnesota						
12/18	at Houston						
12/24	vs. Tennessee						
01/01	at Indianapolis						
2016 totals:		33	456	13.8	42t	2	

PLAYER BIOS



2015 GAME-BY-GAME STATISTICS

DATE	GAME	RECs	YDS	AVG.	LG	TD
09/13	vs. Carolina	5	60	12.0	24	0
09/20	vs. Miami	4	68	17.0	24	0
09/27	at New England	2	70	35.0	59t	1
10/04	at Indianapolis	11	116	10.5	26	1
10/11	at Tampa Bay	5	116	23.2	59	1
10/18	vs. Houston	2	30	15.0	19	1
10/25	vs. Buffalo	2	53	26.5	31t	1
	BYE WEEK					
11/08	at N.Y. Jets	5	122	24.4	30t	1
11/15	at Baltimore	5	62	12.4	21	1
11/19	vs. Tennessee	3	19	6.3	7	0
11/29	vs. San Diego	4	42	10.5	29	0
12/06	at Tennessee			ina		
12/13	vs. Indianapolis	3	105	35.0	80t	1
12/20	vs. Atlanta	2	44	22.0	22	0
12/27	at New Orleans	8	107	13.4	24	2
01/03	at Houston	3	17	5.7	6	0
2015 totals:		64	1,031	16.1	80t	10



2014 GAME-BY-GAME STATISTICS

DATE	GAME	RECs	YDS	AVG.	LG	TD
09/07	at Philadelphia	4	110	27.5	46	2
09/14	at Washington	2	13	6.5	10	0
09/21	vs. Indianapolis	1	63	63.0	63t	1
09/28	at San Diego	5	68	13.6	44	0
10/05	vs. Pittsburgh	4	26	6.5	9	0
10/12	at Tennessee	2	18	9.0	10	0
10/19	vs. Cleveland	1	7	7.0	7	0
10/26	vs. Miami	3	49	16.3	20	0
11/02	at Cincinnati	7	112	16.0	40t	2
11/09	vs. Dallas	1	9	9.0	9	0
	BYE WEEK					
11/23	at Indianapolis	1	13	13.0	13	0
11/30	vs. N.Y. Giants	4	42	10.5	14	0
12/07	vs. Houston	5	36	7.2	16	1
12/14	at Baltimore	6	70	11.7	27	0
12/18	vs. Tennessee	3	26	8.7	15	0
12/28	at Houston	2	15	7.5	10	0
2014 totals:		51	677	13.3	63t	6

PLAYER BIOS

44

MYLES JACK

LINEBACKER

6-1 245 LBS.

UCLA

BORN SEPTEMBER 3, 1995

SCOTTSDALE, ARIZONA

ACQ: 2ND ROUND OF 2016 DRAFT (36TH)

EXP: ROOKIE



TRANSACTIONS

• Originally drafted by Jacksonville in the second round (36th overall) of the 2016 draft on choice obtained from Baltimore for Jaguars' second (38th overall)- and fifth (146th overall)-round choices

PRO (Games played/started - 9/6)

Made his NFL and Jaguars debut in the team's season opener in 2016

2016 (w/ JAX - 9/6)

- **9/11 vs. G.B.:** Played in 12 snaps on special teams in NFL and team debut
- **9/18 at S.D.:** Saw action at LB, making two solo tackles, and on special teams
- **9/25 vs. BAL:** Saw action on special teams
- **10/2 vs. IND:** Earned his first career start at OTTO and made four tackles (three solo) and one pass defended
- **10/16 at CHI:** Started at OTTO and made one solo tackle
- **10/23 vs. OAK:** Started at OTTO and recorded one solo tackle and saw time on special teams
- **10/27 at TEN:** Started at OTTO and saw action on special teams
- **11/6 at K.C.:** Started at OTTO and made one solo tackle
- **11/13 vs. HOU:** Started at OTTO and made two solo tackles, including one special teams tackle

COLLEGE (at UCLA, 2013-15)

As a junior, started in all three games he played before injuring his knee in practice ... Registered 15 tackles ... Starter in all 13 games at LB and named second-team all-conference ... Finished second on the team with 88 tackles, 8.0 for loss, and seven passes defended ... As a freshman, saw action in all 13 games with 12 starts, 11 at LB and one at RB ... Finalist for the Paul Hornung Award as the nation's most versatile player ... Named first-team All-America by Athlon Sports as an all-purpose player and honorable mention All-America by SI.com ... First-team Freshman All-America selection by Sporting News ... Named both offensive and defensive freshman of the year in the Pac-12 by coaches ... Earned second-team All-Pac-12 honors ... His 75 tackles ranked fifth on the team and as the second-most ever by a true freshman ... Led team with 11 passes defended ... Scored seven rushing touchdowns on the season (second on the school's freshman list behind DeShaun Foster in 1998) ... Earned a spot on the Athletic Director's Academic Honor Roll in 2013 Fall and 2014 Winter quarters

PERSONAL

- A four-star recruit from Bellevue (Wash.) High School, according to both scout.com and rivals.com
- Ranked as the nation's No. 4 OLB and No. 1 in the west
- Also played running back in high school for an offense that averaged more than 46 points per game his senior season
- Selected to play in the U.S. Army All-American game, where he posted five tackles
- Earned letters in track (three) and basketball (one)
- Son of H. David Jack and La Sonjia (Fisher) Jack
- Has one brother, Jahlen
- Twitter handle is @MylesJack

REGULAR SEASON CAREER STATISTICS

YEAR	TEAM	GP/GS	TKL	SOLO	ASST	SACKS	FF	FR	PD	TFL
2016	JAX	9/6	11	10	1	0.0	0	0	1	0
NFL totals: 1 yr.		9/6	11	10	1	0.0	0	0	1	0

2016 GAME-BY-GAME STATISTICS

DATE	OPP	TKL	SOLO	ASST	ST	SACKS	FF	FR	PD	TFL
09/11	vs. Green Bay	0	0	0	0	0.0	0	0	0	0
09/18	at San Diego	2	2	0	0	0.0	0	0	0	0
09/25	vs. Baltimore	0	0	0	0	0.0	0	0	0	0
10/02	vs. Indianapolis	4	3	1	0	0.0	0	0	1	0
BYE WEEK										
10/16	at Chicago	1	1	0	0	0.0	0	0	0	0
10/23	vs. Oakland	1	1	0	0	0.0	0	0	0	0
10/27	at Tennessee	0	0	0	0	0.0	0	0	0	0
11/06	at Kansas City	1	1	0	0	0.0	0	0	0	0
11/13	vs. Houston	2	2	0	0	0.0	0	0	0	0
11/20	at Detroit									
11/27	at Buffalo									
12/04	vs. Denver									
12/11	vs. Minnesota									
12/18	at Houston									
12/24	vs. Tennessee									
01/01	at Indianapolis									
2016 totals:		11	10	1	0	0.0	0	0	1	0

PLAYER BIOS

90

MALIK JACKSON

DEFENSIVE LINEMAN

6-5 293 LBS.


TENNESSEE

BORN JANUARY 11, 1990

VAN NUYS, CALIFORNIA

ACQ: UFA (DENVER) 2016

EXP: 5TH YEAR



TRANSACTIONS

Originally selected by Denver in the fifth round (137th overall) of the 2012 NFL Draft ... Signed by Jacksonville as an unrestricted free agent on 3/10/16

PRO (Games played/started - 71/33, 8/7)

- Fifth-year defensive lineman joined the Jaguars after spending four years in Denver
- Has played in 71 regular season games (33 starts) and eight playoff contests (seven starts) during his first four years with the Broncos
- Has recorded 21 tackles (16 solo), two passes defended, two forced fumbles, one sack and one fumble recovery in eight playoff games

2016 (w/ JAX - 9/9)

- **9/11 vs. G.B.:** Started at DT in his Jaguars debut
- **9/18 at S.D.:** Started at DT and made two tackles (one solo)
- **9/25 vs. BAL.:** Registered his first sack of the season and first sack as a Jaguar
- **10/2 vs. IND:** Posted a season-high five solo tackles, including one tackle for loss, and one pass defended
- **10/16 at CHI:** Started at DT and made three tackles, including one tackle for loss
- **10/23 vs. OAK:** Started at DT and recorded one quarterback hit
- **10/27 at TEN:** Started at DT
- **11/6 at K.C.:** Started at DT, making one tackle and was credited with 0.5 sack
- **11/13 vs. HOU:** Started at DT and made four solo tackles

2015 (w/ DEN - 16/16, 3/3)

Started all 16 games for the first time in his career, finishing with a career-high 45 tackles (34 solo), 5.0 sacks and a career-best seven passes defended ... Started all three of Denver's postseason contests and tallied nine tackles (eight solo) and a fumble recovery for a TD in Super Bowl 50

- **9/17 vs. K.C.:** Finished with three tackles, one sack and one pass defended that led to CB Chris Harris Jr.'s interception at the Broncos' 10-yard line
- **9/27 at DET:** Posted three tackles, one fumble recovery and 0.5 sacks
- **10/11 at OAK:** Registered six tackles (five solo) and one sack
- **10/18 at CLE:** Posted four tackles (three solo), two tackles for loss and one sack
- **12/20 at PIT:** Tallied five tackles (four solo) and 1.5 sacks
- **2/7 vs. CAR (Super Bowl 50):** Recorded five tackles (five solo) and recovered a fumble in the end zone, marking the seventh fumble recovery for a touchdown in Super Bowl history

2014 (w/ DEN - 16/3, 1/1)

Played all 16 games for the second consecutive season and totaled 42 tackles (33 solo), four passes defended, three sacks and one forced fumble ... Was part of a rushing defense that allowed just 79.8 rushing yards per game, the lowest single-season figure in team history and the NFL's second-best mark in 2014

- **9/7 vs. IND:** Posted two tackles (one solo) and 0.5 sacks in season opener
- **10/5 vs. ARI:** Had two tackles (one solo) and 0.5 sacks
- **12/7 vs. BUF:** Tallied a season-high six tackles (six solo) and one sack
- **1/11 vs. IND:** Posted four tackles (one solo) in AFC Divisional Playoff Game

2013 (w/ DEN - 16/5, 3/3)

Played all 16 regular season games (five starts) and led Denver's defensive line with 42 tackles ... Ranked second on the team with six sacks and led the team with 11 tackles for loss ... Added four passes defended and one forced fumble ... Started in all three postseason games for the Broncos and made eight tackles (seven solo), one sack and two passes defended

- **9/23 vs. OAK:** Recorded his first career sack, splitting it with LB Wesley Woodyard
- **10/13 vs. JAX:** Posted a season-high seven tackles (five solo), two sacks and one pass defended
- **12/1 at K.C.:** Made his first NFL start ... Forced his first career fumble while adding two solo tackles
- **1/12 vs. S.D.:** Made his first postseason start and registered three tackles and one sack in team's AFC Divisional Playoff Game

2012 (w/ DEN - 14/0, 1/0)

Played 14 games as a rookie and totaled five tackles (three solo)

COLLEGE (at Southern California, 2008-09; at Tennessee, 2010-11)

- Played 46 games (24 starts) at Southern California and Tennessee and made 136 tackles (67 solo), 13 sacks, four forced fumbles and one fumble recovery
- Earned first-team All-SEC as a senior and second-team all-conference as a junior
- As a senior, led the Volunteers in tackles for loss (11) and sacks (2.5)

- Saw action in 21 games as a reserve defensive lineman at USC and recorded 22 tackles (15 solo), 5.5 sacks and two forced fumbles

PERSONAL

- Made 103 tackles and 14.5 sacks at Birmingham High School in Van Nuys, Calif.
- Helped lead Birmingham to the 2006 Los Angeles City title with 10.5 sacks as a junior
- Twin brother, Marquis, was all-conference DE for Texas Southern University from 2010-11
- Twitter handle is @TheMalikJackson



REGULAR SEASON CAREER STATISTICS

YEAR	TEAM	GP/GS	TKL	SOLO	ASST	SACKS	FF	FR	PD
2012	DEN	14/0	5	3	2	0.0	0	0	0
2013	DEN	16/5	42	30	12	6.0	1	0	4
2014	DEN	16/3	42	33	9	3.0	1	0	4
2015	DEN	16/16	45	34	11	5.0	0	2	7
2016	JAX	9/9	15	13	2	1.5	0	0	1
NFL totals:	5 yrs.	71/33	149	113	36	15.5	2	2	16



POSTSEASON CAREER STATISTICS

YEAR	TEAM	GP/GS	TKL	SOLO	ASST	SACKS	FF	FR	PD
2012	DEN	1/0	0	0	0	0.0	0	0	0
2013	DEN	3/3	8	7	1	1.0	0	0	2
2014	DEN	1/1	4	1	3	0.0	0	0	0
2015	DEN	3/3	9	8	1	0.0	0	1	0
NFL totals:	4 yrs.	8/7	21	16	5	1.0	0	1	2



CAREER HIGHS

	GAME	SEASON
Tackles:	7 (10/13/13 vs. Jacksonville)	45 (2015)
Sacks:	2.0 (10/13/13 vs. Jacksonville)	6.0 (2013)
Forced fumbles:	1 (twice, last: 11/9/14 at Oakland)	1 (2013 & 2014)
Fumble recoveries:	1 (twice, last: 11/22/15 at Chicago)	2 (2015)
Passes defended:	2 (six times, last: 12/13/15 vs. Oakland)	7 (2015)



2016 GAME-BY-GAME STATISTICS

DATE	OPP	TKL	SOLO	ASST	SACKS	FF	FR	PD	TFL
09/11	vs. Green Bay	0	0	0	0.0	0	0	0	0
09/18	at San Diego	2	1	1	0.0	0	0	0	0
09/25	vs. Baltimore	2	2	0	1.0	0	0	0	1
10/02	vs. Indianapolis	5	5	0	0.0	0	0	1	1
	BYE WEEK								
10/16	at Chicago	3	3	0	0.0	0	0	0	1
10/23	vs. Oakland	0	0	0	0.0	0	0	0	0
10/27	at Tennessee	0	0	0	0.0	0	0	0	0
11/06	at Kansas City	1	0	1	0.5	0	0	0	0
11/13	vs. Houston	2	2	0	0.0	0	0	0	0
11/20	at Detroit								
11/27	at Buffalo								
12/04	vs. Denver								
12/11	vs. Minnesota								
12/18	at Houston								
12/24	vs. Tennessee								
01/01	at Indianapolis								
2016 totals:		15	13	2	1.5	0	0	1	3

PLAYER BIOS



2015 GAME-BY-GAME STATISTICS

DATE	OPP.	TKL	SOLO	ASST	SACKS	FF	FR	PD
09/13	vs. Baltimore	3	0	3	0.0	0	0	0
09/17	at Kansas City	3	0	3	1.0	0	0	0
09/27	at Detroit	2	1	1	0.5	0	1	0
10/04	vs. Minnesota	2	1	1	0.0	0	0	0
10/11	at Oakland	6	5	1	1.0	0	0	0
10/18	at Cleveland	4	3	1	1.0	0	0	0
11/01	vs. Green Bay	2	1	1	0.0	0	0	1
11/08	at Indianapolis	5	3	2	0.0	0	0	2
11/15	vs. Kansas City	3	3	0	0.0	0	0	0
11/22	at Chicago	0	0	0	0.0	0	1	0
11/29	vs. New England	1	0	1	0.0	0	0	0
12/06	at San Diego	2	2	0	0.0	0	0	2
12/13	vs. Oakland	2	2	0	0.0	0	0	2
12/20	at Pittsburgh	5	3	2	1.5	0	0	0
12/28	vs. Cincinnati	3	2	1	0.0	0	0	0
01/03	vs. San Diego	2	2	0	0.0	0	0	0
2015 totals:		45	34	11	5.0	0	2	7
01/17	vs. Pittsburgh	2	1	1	0.0	0	0	0
01/24	vs. New England	2	2	0	0.0	0	0	0
02/07	vs. Carolina	5	5	0	0.0	0	1	0
Postseason totals:		9	8	1	0.0	0	1	0



2014 GAME-BY-GAME STATISTICS

DATE	OPP.	TKL	SOLO	ASST	SACKS	FF	FR	PD
09/07	vs. Indianapolis	2	1	1	0.5	0	0	0
09/14	vs. Kansas City	1	1	0	0.0	0	0	0
09/21	at Seattle	5	0	5	0.0	0	0	0
BYE WEEK								
10/05	vs. Arizona	2	1	1	0.5	0	0	0
10/12	at N.Y. Jets	4	3	1	0.0	0	0	0
10/19	vs. San Francisco	1	1	0	1.0	0	0	0
10/23	vs. San Diego	1	1	0	1.0	0	0	0
11/02	at New England	2	1	1	0.0	0	0	0
11/09	at Oakland	1	1	0	0.0	1	0	0
11/16	at St. Louis	5	5	0	0.0	0	0	0
11/23	vs. Miami	3	3	0	0.0	0	0	0
11/30	at Kansas City	0	0	0	0.0	0	0	0
12/07	vs. Buffalo	6	6	0	1.0	0	0	0
12/14	at San Diego	2	2	0	0.0	0	0	2
12/22	at Cincinnati	5	5	0	0.0	0	0	0
12/28	vs. Oakland	2	2	0	0.0	0	0	2
2014 Totals:		42	33	9	3.0	1	0	4
01/11	vs. Indianapolis	4	1	3	0.0	0	0	0
Postseason totals:		4	1	3	0.0	0	0	0



2013 GAME-BY-GAME STATISTICS

DATE	OPP.	TKL	SOLO	ASST	SACKS	FF	FR	PD
09/05	vs. Baltimore	1	0	1	0.0	0	0	0
09/15	at N.Y. Giants	2	2	0	0.0	0	0	0
09/23	vs. Oakland	1	0	1	0.5	0	0	0
09/29	vs. Philadelphia	0	0	0	0.0	0	0	0
10/06	at Dallas	2	1	1	1.0	0	0	0
10/13	vs. Jacksonville	7	5	2	2.0	0	0	1
10/20	at Indianapolis	3	1	2	0.0	0	0	1
10/27	vs. Washington	1	1	0	0.0	0	0	0
11/10	at San Diego	3	1	2	0.5	0	0	2
11/17	vs. Kansas City	3	1	2	0.0	0	0	2
11/24	at New England	1	1	0	0.0	0	0	0
12/01	at Kansas City	2	2	0	0.0	1	0	0
12/08	vs. Tennessee	4	4	0	1.0	0	0	0
12/12	vs. San Diego	3	3	0	0.0	0	0	0
12/22	at Houston	5	4	1	0.0	0	0	0
12/29	at Oakland	4	4	0	1.0	0	0	0
2013 Totals:		42	30	12	6.0	1	0	4
01/12	vs. San Diego	3	3	0	1.0	0	0	0
01/19	vs. New England	0	0	0	0.0	0	0	1
02/02	vs. Seattle	5	4	1	0.0	0	0	1
Postseason totals:		8	7	1	1.0	0	0	2



2012 GAME-BY-GAME STATISTICS

DATE	OPP.	TKL	SOLO	ASST	SACKS	FF	FR	PD
09/09	vs. Pittsburgh				ina			
09/17	at Atlanta	0	0	0	0.0	0	0	0
09/23	vs. Houston	1	1	0	0.0	0	0	0
09/30	vs. Oakland	0	0	0	0.0	0	0	0
10/07	at New England	1	1	0	0.0	0	0	0
10/15	at San Diego				DNP			
BYE WEEK								
10/28	vs. San Diego	0	0	0	0.0	0	0	0
11/04	at Cincinnati	0	0	0	0.0	0	0	0
11/11	at Carolina	1	1	0	0.0	0	0	0
11/18	vs. San Diego	0	0	0	0.0	0	0	0
11/25	at Kansas City	0	0	0	0.0	0	0	0
12/02	vs. Tampa Bay	0	0	0	0.0	0	0	0
12/06	at Oakland	0	0	0	0.0	0	0	0
12/16	at Baltimore	0	0	0	0.0	0	0	0
12/23	vs. Cleveland	1	0	1	0.0	0	0	0
12/30	vs. Kansas City	1	1	0	0.0	0	0	0
2012 Totals:		42	30	12	6.0	1	0	4
01/12	vs. Baltimore	1	0	1	0.0	0	0	0
Postseason totals:		1	0	1	0.0	0	0	0

PLAYER BIOS

29

JOSH JOHNSON



CORNERBACK
5-10 200 LBS.

PURDUE
BORN SEPTEMBER 10, 1990
DADE CITY, FLORIDA
ACQ: FREE AGENT 2016
EXP: 1ST YEAR

TRANSACTIONS

Originally signed with San Diego as an undrafted free agent on 4/27/13 ... Waived on 8/31/13 ... Signed by Jacksonville on 2/12/16

PRO (Games Played/Started - 4/0)

- Spent training camp with the San Diego Chargers in 2013 after being signed as an undrafted free agent
- Played for the CFL's BC Lions from 2014-15, playing in 24 games and recording 100 tackles, 5.0 sacks, three INTs, three passes defended and two fumble recoveries

2016 (w/ JAX - 4/0)

- 9/11 vs. G.B.:** Inactive
- 9/18 at S.D.:** Made his Jaguars debut and saw action on special teams
- 9/25 vs. BAL:** Saw action on special teams and two snaps at CB
- 10/2 vs. IND:** Played a season-high 48 snaps at CB and tallied five tackles (three solo), including his first career 0.5 sack ... With 1:42 remaining in the fourth quarter, broke up QB **Andrew Luck's** attempt to TE **Dwayne Allen** on fourth-and-one to force a turnover on downs
- 10/16 at CHI:** Inactive
- 10/23 vs. OAK:** Inactive
- 10/27 at TEN:** Inactive
- 11/6 at K.C.:** Saw action on special teams
- 11/13 vs. HOU:** Inactive

COLLEGE (at Purdue, 2009-12)

- Played in 49 games over his four-year career, totaling 182 tackles and six interceptions
- Recorded 31 passes defended, including a team-high 16 during his senior season.

PERSONAL

- Given name is Joshua Lutrail Johnson
- Organizational leadership and supervision major
- Nickname is "Jay Jay"
- Twitter handle is @jjohnson28FLA

REGULAR SEASON CAREER STATISTICS

YEAR	TEAM	GP/GS	TKL	SOLO	ASST	SACKS	FF	FR	PD	INT
2016	JAX	4/0	5	3	2	0.5	0	0	1	0
NFL totals: 1 yr.		4/0	5	3	2	0.5	0	0	1	0

2016 GAME-BY-GAME STATISTICS

DATE	OPP	TKL	SOLO	ASST	SACKS	FF	FR	PD	INT
09/11	vs. Green Bay				ina				
09/18	at San Diego	0	0	0	0.0	0	0	0	0
09/25	vs. Baltimore	0	0	0	0.0	0	0	0	0
10/02	vs. Indianapolis	5	3	2	0.5	0	0	1	0
	BYE WEEK								
10/16	at Chicago				ina				
10/23	vs. Oakland				ina				
10/27	at Tennessee				ina				
11/06	at Kansas City	0	0	0	0.0	0	0	0	0
11/13	vs. Houston				ina				
11/20	at Detroit								
11/27	at Buffalo								
12/04	vs. Denver								
12/11	vs. Minnesota								
12/18	at Houston								
12/24	vs. Tennessee								
01/01	at Indianapolis								
2016 totals:		5	3	2	0.5	0	0	1	0

PLAYER BIOS



2013 GAME-BY-GAME STATISTICS

DATE	GAME	TKL	SOLO	ASST	ST	SACKS	FF	FR	PD	TFL
09/08	vs. Kansas City					ina				
09/15	at Oakland					ina				
09/22	at Seattle					ina				
09/29	vs. Indianapolis					ina				
10/06	at St. Louis	0	0	0	0	0.0	0	0	0	0
10/13	at Denver	0	0	0	0	0.0	0	0	0	0
10/20	vs. San Diego	1	1	0	0	0.0	0	0	0	0
10/27	vs. San Francisco					ina				
	BYE WEEK									
11/10	at Tennessee					ina				
11/17	vs. Arizona					ina				
11/24	at Houston					ina				
12/01	at Cleveland	0	0	0	0	0.0	0	0	0	0
12/05	vs. Houston	1	1	0	0	0.0	0	0	0	0
12/15	vs. Buffalo	1	1	0	0	0.0	0	0	0	0
12/22	vs. Tennessee	4	3	1	0	0.5	0	0	0	0
12/29	at Indianapolis	2	2	0	0	0.0	0	0	0	0
2013 totals:		9	8	1	0	0.5	0	0	0	0

PLAYER BIOS

83

BEN KOYACK



TIGHT END

6-5 255 LBS.

NOTRE DAME

BORN APRIL 9, 1993

OIL CITY, PENNSYLVANIA

ACQ: 7TH ROUND OF 2015 DRAFT (229TH)

EXP: 1ST YEAR

TRANSACTIONS

Originally drafted by Jacksonville in the seventh round (229th overall) of the 2015 draft ... Signed by Jacksonville to the practices squad on 9/6/15

PRO (Games played/started - 7/1)

• Spent his rookie season in 2015 on the practice squad before starting the 2016 season on the active roster

2016 (w/ JAX - 7/1)

- **9/11 vs. G.B.:** Played eight snaps on special teams and lined up at TE six times
- **9/18 at S.D.:** Saw action at TE and on special teams, and made one special teams tackle
- **9/25 vs. BAL:** Inactive (knee)
- **10/2 vs. IND:** Inactive (knee)
- **10/16 at CHI:** Saw action on special teams and one snap at TE
- **10/23 vs. OAK:** Saw action at TE and special teams ... Provided key block to spring Chris Ivory's 42-yard run
- **10/27 at TEN:** Posted his first career receptions (five) for 41 yards (8.2 rec. avg.)
- **11/6 at K.C.:** Saw action at TE and on special teams
- **11/13 vs. HOU:** Earned his first career start at TE and caught three passes for 35 yards (11.7 rec. avg.)

COLLEGE (at Notre Dame, 2011-14)

- Participated in the 2015 Senior Bowl
- Named to the Mackey Award Watch List, given annually to the most outstanding Tight End in FBS college football
- As a senior, started at tight end in all 13 games and totaled 30 receptions for 317 yards and two TDs

PERSONAL

- Played for coach Matt LaVerde at Oil City (Pa.) High School
- Received first-team Pennsylvania all-state honors from Pennsylvania Sportswriters and Associated Press in 2010
- Rated best tight end in country and 25th-best prospect overall by Scout.com
- Recorded 62 receptions for 1,031 yards and 11 TDs as a senior ... Averaged 16.6 yards per catch
- Besides tight end, played quarterback, wide receiver, defensive end and linebacker
- Hails from family of musicians and is proficient playing trombone, piano and euphonium
- Son of David and Karen
- Twitter handle is @koymonster

REGULAR SEASON CAREER STATISTICS

YEAR	TEAM	GP/GS	NO	YDS	AVG	LG	TD
2015	JAX				ps		
2016	JAX	7/1	8	76	9.5	15	0
NFL totals: 1 yr.		7/1	8	76	9.5	15	0

2016 GAME-BY-GAME STATISTICS


DATE	OPP	RECS	YDS	AVG.	LG	TD
09/11	vs. Green Bay	0	0	0.0	0	0
09/18	at San Diego	0	0	0.0	0	0
09/25	vs. Baltimore			ina		
10/02	vs. Indianapolis			ina		
BYE WEEK						
10/16	at Chicago	0	0	0.0	0	0
10/23	vs. Oakland	0	0	0.0	0	0
10/27	at Tennessee	5	41	8.2	14	0
11/06	at Kansas City	0	0	0.0	0	0
11/13	vs. Houston	3	35	11.7	15	0
11/20	at Detroit					
11/27	at Buffalo					
12/04	vs. Denver					
12/11	vs. Minnesota					
12/18	at Houston					
12/24	vs. Tennessee					
01/01	at Indianapolis					
2016 totals:		8	76	9.5	15	0

Additional statistics: one special teams tackle

PLAYER BIOS

11

MARQUISE LEE



WIDE RECEIVER

6-0 200 LBS.

SOUTHERN CALIFORNIA

BORN NOVEMBER 25, 1991

INGLEWOOD, CALIFORNIA

ACQ: 2ND ROUND OF 2014 DRAFT (39TH)

EXP: 3RD YEAR

TRANSACTIONS

Originally drafted by Jacksonville in the second round (39th overall) of the 2014 draft

PRO (Games played/started - 32/10)

- Was first of two receivers selected by the Jaguars in the second round of 2014 draft
- Became 24th WR selected by the Jaguars in franchise history, the fifth-highest in team history
- Marked the seventh USC player drafted by the Jaguars in team history, the second-most among any colleges (Florida, 9)

2016 (w/ JAX - 9/1)

- 9/11 vs. G.B.:** Made two catches for 22 yards
- 9/18 at S.D.:** Had five receptions for a career-high-tying 75 yards (15.0 rec. avg.)
- 9/25 vs. BAL:** Recorded five receptions for 44 yards (8.8 rec. avg.)
- 10/2 vs. IND:** Had four catches for 28 yards (7.0 rec. avg.)
- 10/16 at CHI:** Posted a team-high six receptions for 61 yards (10.2 rec. avg.) ... Returned one kickoff for 26 yards
- 10/23 vs. OAK:** Posted a team-high seven receptions for 107 yards with a long reception of 38 yards, all of which were career highs and the first game with 100+ yards ... Returned 4 kickoffs for 93 yards with a long return of 34 yards
- 10/27 at TEN:** Had one reception for 21 yards ... Returned two kickoffs for 45 yards
- 11/6 at K.C.:** Posted four receptions for a team-high 84 yards (21.0 rec. avg.) ... Returned three kickoffs for 87 yards (29.0 avg.), including a long of 45
- 11/13 vs. HOU:** Posted four receptions for 50 yards (12.5 rec. avg.)

2015 (w/ JAX - 10/1)

- Played in 10 games during his second season with one start, totaling 15 receptions for 191 yards (12.7 rec. avg.) for one TD ... Added five rushes for 38 yards (7.6 rush avg.)
- 9/20 vs. MIA:** Had two receptions for 27 yards (13.5 avg.) in season debut ... Also rushed once for 12 yards
 - 12/6 at TEN:** Had one reception for 17 yards in his first start of the season at WR ... Also recorded one rush for four yards
 - 12/20 vs. ATL:** Had two receptions for 46 yards (23.0 avg.), including a season-long 30-yard reception in the fourth quarter
 - 12/27 at N.O.:** Recorded three receptions for 26 yards (8.7 rec. avg.) and one TD ... Rushed once for nine yards (9.0 rush avg.)

2014 (w/ JAX - 13/8)

- Appeared in 13 games as a rookie with eight starts and registered 37 receptions for 422 yards and one TD ... Missed three consecutive games with a hamstring injury
- 9/7 at PHI:** Started at WR in NFL debut and tied for the team lead with six catches for 62 yards with a long of 18 ... Joined WR **Allen Hurns** as first two rookie WRs to start in season-opener in franchise history
 - 9/14 at WAS:** Started at WR and had two receptions for 11 yards ... Missed next three games with a hamstring injury
 - 10/12 at TEN:** Returned to action after missing three games and finished with two receptions for 26 yards with a long of 16 yards
 - 11/23 at IND:** Led the team with 52 yards on three receptions (17.3 avg.) with a career-long 37-yard catch in the fourth quarter
 - 11/30 vs. NYG:** Started at WR and led team with six catches for 75 yards ... Scored on a 30-yard TD pass from QB **Blake Bortles** in the third quarter, his first career score
 - 12/7 vs. HOU:** Started at WR and posted five receptions for 67 yards with a long of 31 yards, his third straight game with a 30-plus yard reception
 - 12/18 vs. TEN:** Started at WR and led team with four catches for 65 yards including a 34-yard grab in the third quarter ... Marked fourth straight game with four or more receptions

COLLEGE (at Southern California, 2011-13)

- Three-year starter who declared for the NFL Draft following his junior season
- Career totals included 248 receptions for 3,655 yards (14.7 avg.) with 29 TDs
- Owns 24 school records and set five Pac-12 Conference marks
- Won the Biletnikoff Award as a sophomore as the nation's top receiver
- Ranked first in school history in receiving yards, second in receptions and fourth in receiving TDs
- Was a long jumper and sprinter on USC's track team
- Became the school's first Biletnikoff Award winner as a sophomore as well as unanimous All-American and All-Pac 12 Conference first-team choice
- Majored in sociology

PERSONAL

- Attended Serra High School in Gardena, Calif.
- Lettered in football, basketball and track
- Earned Parade All-American as a senior as well as Super Prep All-American, Under Armour All-American, ESPN 150, Rivals 100 and Prep Star Dream Team
- Finished with 57 receptions for 1,409 yards (24.7 avg.) with 24 TDs in final season along with 45 tackles and three INTs
- Was a sprinter and jumper on the track team, boasting a national prep No. 3 best 24-8 long jump, plus career bests of 44-7 in the triple jump, 6-4 in the high jump, 10.74 in the 100 meters and 22.11 in the 200 meters
- Named the 2010-11 Cal-Hi Sports Boys State Athlete of the Year and Cal-Hi Sports Boys Division IV Athlete of the Year
- Twitter handle is @TeamLee1

REGULAR SEASON CAREER STATISTICS

YEAR	TEAM	GP/GS	NO	YDS	AVG	LG	TD
2014	JAX	13/8	37	422	11.4	37	1
2015	JAX	10/1	15	191	12.7	30	0
2016	JAX	9/1	38	492	12.9	51	0
NFL totals: 3 yrs.		32/10	90	1,105	12.3	51	1

CAREER HIGHS

	GAME	SEASON
Receptions:	7 (10/23/16 vs. OAK)	37 (2014)
Receiving yards:	107 (10/23/16 vs. OAK)	422 (2014)
Longest reception:	51 (11/6/16 at K.C.)	51 (2016)
Receiving touchdowns:	1 (two times, last: 12/27/15 at N.O.)	1 (2014 & 2015)

2016 GAME-BY-GAME STATISTICS

DATE	OPP	RECS	RECEIVING			TD
			YDS	AVG.	LG	
09/11	vs. Green Bay	2	22	11.0	12	0
09/18	at San Diego	5	75	15.0	22	0
09/25	vs. Baltimore	5	44	8.8	20	0
10/02	vs. Indianapolis	4	28	7.0	13	0
BYE WEEK						
10/16	at Chicago	6	61	10.2	14	0
10/23	vs. Oakland	7	107	15.3	38	0
10/27	at Tennessee	1	21	21.0	21	0
11/06	at Kansas City	4	84	21.0	51	0
11/13	vs. Houston	4	50	12.5	18	0
11/20	at Detroit					
11/27	at Buffalo					
12/04	vs. Denver					
12/11	vs. Minnesota					
12/18	at Houston					
12/24	vs. Tennessee					
01/01	at Indianapolis					
2016 totals:		38	492	12.9	51	0

DATE	GAME	NO.	YDS	KICK RETURNS		
				AVG.	LG	TD
09/11	vs. Green Bay	0	0	0.0	0	0
09/18	at San Diego	0	0	0.0	0	0
09/25	vs. Baltimore	0	0	0.0	0	0
10/02	vs. Indianapolis	0	0	0.0	0	0
BYE WEEK						
10/16	at Chicago	1	26	26.0	26	0
10/23	vs. Oakland	4	93	23.3	34	0
10/27	at Tennessee	2	45	22.5	25	0
11/06	at Kansas City	3	87	29.0	45	0
11/13	vs. Houston	1	17	17.0	17	0
11/20	at Detroit					
11/27	at Buffalo					
12/04	vs. Denver					
12/11	vs. Minnesota					
12/18	at Houston					
12/24	vs. Tennessee					
01/01	at Indianapolis					
2016 totals:		11	268	24.4	45	0

PLAYER BIOS



2015 GAME-BY-GAME STATISTICS

DATE	GAME	RECS	YDS	AVG.	LG	TD
09/13	vs. Carolina			ina		
09/20	vs. Miami	2	27	13.5	18	0
09/27	at New England	1	13	13.0	13	0
10/04	at Indianapolis			ina		
10/11	at Tampa Bay			ina		
10/18	vs. Houston			ina		
10/25	vs. Buffalo			ina		
11/01	BYE WEEK					
11/08	at N.Y. Jets			ina		
11/15	at Baltimore	1	8	8.0	8	0
11/19	vs. Tennessee	0	0	0.0	0	0
11/29	vs. San Diego	1	3	3.0	3	0
12/06	at Tennessee	1	17	17.0	17	0
12/13	vs. Indianapolis	1	21	21.0	21	0
12/20	vs. Atlanta	2	46	23.0	30	0
12/27	at New Orleans	3	26	8.7	18	1
01/03	at Houston	3	30	10.0	14	0
2015 totals:		15	191	12.7	30	1

Additional statistics: Five rushes for 38 yards (7.6 avg.)




2014 GAME-BY-GAME STATISTICS

DATE	GAME	RECS	YDS	AVG.	LG	TD
09/07	at Philadelphia	6	62	10.3	18	0
09/14	at Washington	2	11	5.5	8	0
09/21	vs. Indianapolis			ina		
09/28	at San Diego			ina		
10/05	vs. Pittsburgh			ina		
10/12	at Tennessee	2	26	13.0	16	0
10/19	vs. Cleveland	1	20	20.0	20	0
10/26	vs. Miami	1	9	9.0	9	0
11/02	at Cincinnati	0	0	0.0	0	0
11/09	vs. Dallas	1	13	13.0	13	0
	BYE WEEK					
11/23	at Indianapolis	3	52	17.3	37	0
11/30	vs. N.Y. Giants	6	75	12.5	30	1
12/07	vs. Houston	5	67	13.4	31	0
12/14	at Baltimore	4	14	3.5	13	0
12/18	vs. Tennessee	4	65	16.3	34	0
12/28	at Houston	2	8	4.0	4	0
2014 totals:		37	422	11.4	37	1

Additional statistics: Three rushes for nine yards (3.0 avg.)

PLAYER BIOS

89 MARCEDES LEWIS



TIGHT END

6-6 275 LBS.

UCLA

BORN MAY 19, 1984

LONG BEACH, CALIFORNIA

ACQ: 1ST ROUND OF 2006 DRAFT (28TH)

EXP: 11TH YEAR



TRANSACTIONS

Originally drafted by Jacksonville in the first round (28th overall) of the 2006 draft

PRO (Games played/started - 153/139)

- Eleventh-year pro has started 139 of 153 games
- Became Jaguars first Pro Bowl tight end after he earned honors in 2010
- One of three Jaguars to record 4,000+ career receiving yards, joining **Jimmy Smith** (12,287) and **Kenann McCardell** (6,393)
- Former 2006 first-round pick ranks third in Jaguars history in career receiving yards and receiving TDs and fourth in receptions
- Owns team record for receptions, career TDs, receiving yards and receptions of 25-plus yards by a TE

2016 (w/ JAX - 9/9)

Began his 11th season with the Jaguars, the second-longest career with the team in franchise history

- **9/11 vs. G.B.:** Made two catches for 48 yards, including a 37-yard screen pass
- **9/18 at S.D.:** Posted two receptions for 17 yards, including a 4-yard TD reception
- **9/25 vs. BAL:** Had three receptions for 20 yards (6.7 rec. avg.)
- **10/2 vs. IND:** Exited the game with a hip injury after a 12-yard reception in the second quarter
- **10/16 at CHI:** Started at TE
- **10/23 vs. OAK:** Played in 150th career game, starting at TE, and recorded one reception for 11 yards
- **10/27 at TEN:** Had four receptions for 23 yards (5.8 rec. avg.)
- **11/6 at K.C.:** Had two catches for 23 yards (11.5 rec. avg.)
- **11/13 vs. HOU:** Posted three catches for -1 yards

2015 (w/ JAX - 16/16)

Started and played in all 16 games in his 10th season and totaled 16 receptions for 226 yards (14.1 rec. avg.)

- **10/4 at IND:** Had five receptions for 40 yards (8.0 rec. avg.)
- **11/29 vs. S.D.:** Made one reception for 24 yards (24.0 rec. avg.)
- **12/6 at TEN:** Started at TE, playing in his 140th career game and tallied one reception for seven yards (7.0 rec. avg.)
- **1/3 at HOU:** Had one reception for a season-long 45 yards

2014 (w/ JAX - 8/8)

Played and started in eight games ... Suffered a high ankle sprain in Week 2 and was placed on injured reserve/designated to return on Sept. 16 ... Finished with 18 catches for 206 yards and two TDs

- **9/7 at PHI:** Started at TE in season-opener and tied for the team-lead with six receptions for 35 yards
- **9/14 at WAS:** Registered a career-long 63-yard TD reception from QB **Chad Henne** in the second quarter ... Finished with two catches for 71 yards ... Left the game in the third quarter with a high ankle sprain ... Was placed on injured reserve/designated to return on Sept. 16
- **12/7 vs. HOU:** Hauled in a 35-yard reception in the fourth quarter and led team with 69 yards on three receptions
- **12/14 at BAL:** Had 22 yards on two receptions with a long of 17 yards
- **12/18 vs. TEN:** Made a four-yard TD reception in the second quarter

2013 (w/ JAX - 11/11)

Played in 11 games with 11 starts and produced 25 catches for 359 yards and four TDs ... Missed five of the first six games with a calf injury suffered in the preseason ... Had a TD reception in four straight games which tied a franchise record ... Was inactive for first three games and made season debut on **9/29 vs. IND** but strained his calf on the third play from scrimmage and did not return

- **11/17 vs. ARI:** Started his 100th career game at TE and totaled 23 yards on three catches
- **12/1 at CLE:** Finished with three catches for 26 yards including an 8-yard TD reception from RB **Maurice Jones-Drew** in the second quarter
- **12/5 vs. HOU:** Scored on a one-yard pass from QB **Chad Henne** on the opening drive of the game ... Added a season-long 41-yard reception in the first quarter
- **12/15 vs. BUF:** Led team with 54 yards on four catches with one TD ... Hooked up with Henne for a 13-yard TD in the fourth quarter, his third straight game with a TD reception
- **12/22 vs. TEN:** Tied a franchise-record with a receiving TD in four straight games, hooking up with Henne for a four-yard score in the first quarter ... Finished with four catches for 50 yards with a long of 30 yards
- **12/29 at IND:** Finished season with 70 yards on three catches including a 36-yard

reception in the fourth quarter

2012 (w/ JAX - 16/15)

Played in all 16 games for the fourth time in his career ... Ranked third on the club with 52 receptions for 540 yards and four TDs, the second-highest receiving totals of his career

- **9/9 at MIN:** Opened season with five receptions for 52 yards and a TD ... Scored on a one-yard pass from QB **Blaine Gabbert** in the second quarter
- **9/30 vs. CIN:** Had three catches for 32 yards and scored on a two-yard pass from Gabbert in the second quarter
- **10/28 at GB:** Played in his 100th career game and recorded two receptions for 21 yards
- **11/18 at HOU:** Had a 13-yard TD pass from QB **Chad Henne** in the first quarter and a one-yard TD grab in the third quarter ... Finished with 40 yards on three receptions ... Marked his third career game with multiple TD receptions
- **12/2 at BUF:** Had a season-high 68 yards on four receptions
- **12/30 at TEN:** Concluded season with a career-high 103 yards on seven receptions ... Joined **Kyle Brady** and **Pete Mitchell** as only TEs in franchise history to eclipse 100 receiving yards and it marked the fourth time overall

2011 (w/ JAX - 15/15)

Started 15 games at TE ... Team captain ... Led team with 460 receiving yards on 39 receptions (11.8 avg.) ... One of five tight ends (**Jason Witten**, Dallas; **Owen Daniels**, Houston; **Jimmy Graham**, New Orleans; **Dustin Keller**, New York Jets) to lead team in receiving yards

- **9/11 vs. TEN:** Had two receptions for 28 yards in season-opener and left game early with a calf injury
- **11/20 at CLE:** Established career-high with seven receptions for 64 yards ... Became sixth player in team history with 200 career receptions and only second TE to accomplish the feat (**Kyle Brady**, 241)
- **12/11 vs. TB:** Registered a career-high 77 receiving yards on two receptions ... Had a then-career-long 62-yard reception in the second quarter from QB **Blaine Gabbert**

2010 (w/ JAX - 16/16)

Earned first Pro Bowl honors after career-best 58 receptions for 700 yards and 10 TDs ... The 10 TDs tied a single-season franchise record ... Was voted backup for Pro Bowl but became starter after **Antonio Gates** withdrew ... Receptions and yards were second-best ever by a Jaguars TE ... Finished second on team and ninth among NFL TEs in receptions, and his 12.1-yard average and 10 TDs were tops among TEs ... Started all 16 games for second time in career and was only Jaguar to make multiple receptions in every game ... Ranked second on club with 88 passes thrown his way and 37 receptions resulting in first downs ... Named to Peter King's CNN/ESPN NFL All-Pro Team ... Blocked for a rushing attack that ranked third in the NFL (149.7)

- **9/12 vs. DEN:** Scored on both catches, from 21 and 10 yards to lead win
- **9/19 at SD:** Had season-high 70 receiving yards
- **10/3 vs. IND:** Caught 15-yard TD pass on
- **10/10 at BUF:** Followed with 2 TDs on, breaking team single-season record for TEs with fifth TD
- **10/31 at DAL:** Turned in third multiple-TD game of season including season-long 42-yarder ... Nine-yard TD catch was 14th of career, breaking team TE record held by **Kyle Brady** (13)
- **11/21 vs. CLE:** Made five receptions for 66 yards and eighth TD of season
- **1/2 at HOU:** Scored 10th TD in finale to tie team single season record for TD receptions held by Reggie Williams

2009 (w/ JAX - 15/15)

Started 15 games at TE and produced then career-high 518 yards on 32 receptions for two touchdowns ... Led team with 16.2 average per reception, the highest average per reception among NFL tight ends ... Sustained a head injury in week 16 and was inactive for the season-finale

- **9/20 vs. ARI:** Posted three receptions for 62 yards with a 25-yard TD reception
- **10/4 vs. TEN:** Had four receptions for then career-high 76 yards and became only third TE (**Pete Mitchell**, **Kyle Brady**) to surpass 100 career receptions ... Recorded a 33-yard TD pass from QB **David Garrard**
- **11/15 at NYJ:** Registered 58 yards on two receptions including a 33-yard reception on the game-winning drive in the fourth quarter
- **12/6 vs. HOU:** Hooked up with Garrard for a career-long 47-yard reception in the first quarter

2008 (w/ JAX - 16/15)

Played in all 16 games for the second consecutive season and made 15 starts ... Finished with 41 receptions for 489 yards and two TDs ... Became first Jaguars TE since **Kyle Brady** (43, 2002) to have 40-plus receptions in a season and had the most receiving yards by a tight end since 2000 (**Brady**, 729) ... Had four-plus receptions in five games and finished with a reception of 19-plus yards in eight of the last 12 games ... Selected to USA Today All-Joe Team, which goes to players and coaches who have overachieved and are often overlooked

- **10/5 vs. PIT:** Scored first TD of the season on a 24-yard pass from David Garrard
- **10/12 at DEN:** Registered second straight game with a TD with 30-yard reception for the game-winning score

2007 (w/ JAX - 16/16, 2/2)

Started a career-high 16 games and both playoff games ... Finished with 37 receptions for 391 yards and two TDs ... Only player to start all 16 games ... Helped pave the way for the Jaguars to rank second in the NFL with 2,391 rushing yards (149.4

PLAYER BIOS



2011 GAME-BY-GAME STATISTICS

DATE	GAME	RECs	YDS	AVG.	LG	TD
09/11	vs. Tennessee	2	28	14.0	20	0
09/18	at N.Y. Jets			ina		
09/25	at Carolina	2	15	7.5	9	0
10/02	vs. New Orleans	3	35	12.7	18	0
10/09	vs. Cincinnati	1	6	6.0	6	0
10/16	at Pittsburgh	2	29	14.5	21	0
10/24	vs. Baltimore	1	13	13.0	13	0
10/30	at Houston	4	45	11.3	21	0
	BYE WEEK					
11/13	at Indianapolis	1	-4	-4.0	-4	0
11/20	at Cleveland	7	64	9.1	18	0
11/27	vs. Houston	4	47	11.8	25	0
12/05	vs. San Diego	3	27	9.0	12	0
12/11	vs. Tampa Bay	2	77	38.5	62	0
12/15	at Atlanta	3	30	10.0	22	0
12/24	at Tennessee	1	12	12.0	12	0
01/01	vs. Indianapolis	3	33	11.0	16	0
2011 totals:		39	460	11.8	62	0



2008 GAME-BY-GAME STATISTICS

DATE	GAME	RECs	YDS	AVG.	LG	TD
09/07	at Tennessee	3	29	9.7	15	0
09/14	vs. Buffalo	1	13	13.0	13	0
09/21	at Indianapolis	2	21	10.5	12	0
09/28	vs. Houston	0	0	0.0	0	0
10/05	vs. Pittsburgh	1	24	24.0	24t	1
10/12	at Denver	3	64	21.3	30t	1
	BYE WEEK					
10/26	vs. Cleveland	3	34	11.3	14	0
11/02	at Cincinnati	4	38	9.5	21	0
11/09	at Detroit	4	64	16.0	29	0
11/16	vs. Tennessee	1	19	19.0	19	0
11/23	vs. Minnesota	4	41	10.3	21	0
12/01	at Houston	2	37	18.5	20	0
12/07	at Chicago	4	43	10.8	27	0
12/14	vs. Green Bay	2	7	3.5	5	0
12/28	vs. Indianapolis	6	55	9.2	14	0
12/28	at Baltimore	1	0	0.0	0	0
2008 totals:		41	489	11.9	30	2



2010 GAME-BY-GAME STATISTICS

DATE	GAME	RECs	YDS	AVG.	LG	TD
09/12	vs. Denver	2	31	15.5	21t	2
09/19	at San Diego	5	70	14.0	26	0
09/26	vs. Philadelphia	3	15	5.0	7	0
10/03	vs. Indianapolis	2	22	11.0	15t	1
10/10	at Buffalo	4	54	13.5	27t	2
10/18	vs. Tennessee	4	39	9.8	15	0
10/24	at Kansas City	3	44	14.7	26	0
10/31	at Dallas	2	51	25.5	42t	2
	BYE WEEK					
11/14	vs. Houston	5	53	10.6	18	0
11/21	vs. Cleveland	5	66	13.2	17	1
11/28	at N.Y. Giants	3	36	12.0	16	0
12/05	at Tennessee	3	36	12.0	20	0
12/12	vs. Oakland	4	57	14.3	20	1
12/19	at Indianapolis	6	63	10.5	25	0
12/26	vs. Washington	3	37	12.3	26	0
01/02	at Houston	4	26	6.5	11	1
2010 totals:		58	700	12.1	42	10



2007 GAME-BY-GAME STATISTICS

DATE	GAME	RECs	YDS	AVG.	LG	TD
09/09	vs. Tennessee	4	35	8.8	15	0
09/16	vs. Atlanta	2	39	19.5	25	0
09/23	at Denver	3	44	14.7	18	0
	BYE WEEK					
10/07	at Kansas City	3	13	4.3	6	0
10/14	vs. Houston	2	30	15.0	16	0
10/22	vs. Indianapolis	2	13	6.5	8	0
10/28	at Tampa Bay	0	0	0.0	0	0
11/04	at New Orleans	4	46	11.5	21	0
11/11	at Tennessee	1	8	8.0	8	0
11/18	vs. San Diego	1	1	1.0	1t	1
11/25	vs. Buffalo	5	57	11.4	24	0
12/02	at Indianapolis	5	42	8.4	13	1
12/09	vs. Carolina	3	25	8.3	13	0
12/16	at Pittsburgh	2	38	19.0	20	0
12/23	vs. Oakland	0	0	0.0	0	0
12/30	at Houston	0	0	0.0	0	0
2007 totals:		37	391	10.6	25	2



2009 GAME-BY-GAME STATISTICS

DATE	GAME	RECs	YDS	AVG.	LG	TD
09/13	at Indianapolis	3	23	7.7	19	0
09/20	vs. Arizona	3	62	20.7	25t	1
09/27	at Houston	1	18	18.0	18	0
10/04	vs. Tennessee	4	76	19.0	33t	1
10/11	at Seattle	3	13	4.3	7	0
10/18	vs. St. Louis	1	5	5.0	5	0
	BYE WEEK					
11/01	at Tennessee	1	20	20.0	20	0
11/08	vs. Kansas City	1	3	3.0	3	0
11/15	at N.Y. Jets	2	58	29.0	33	0
11/22	vs. Buffalo	3	70	23.3	35	0
11/29	at San Francisco	3	40	13.3	22	0
12/06	vs. Houston	1	47	47.0	47	0
12/13	vs. Miami	2	30	15.0	16	0
12/17	vs. Indianapolis	4	53	13.3	25	0
12/27	at New England	0	0	0.0	0	0
01/03	at Cleveland			ina		
2009 totals:		32	518	16.2	47	2



2006 GAME-BY-GAME STATISTICS

DATE	GAME	RECs	YDS	AVG.	LG	TD
09/10	vs. Dallas			ina		
09/18	vs. Pittsburgh	0	0	0.0	0	0
09/24	at Indianapolis	0	0	0.0	0	0
10/01	at Washington	2	40	20.0	31	0
10/08	vs. N.Y. Jets	0	0	0.0	0	0
	BYE WEEK					
10/22	at Houston	0	0	0.0	0	0
10/29	at Philadelphia	0	0	0.0	0	0
11/05	vs. Tennessee	2	11	5.5	6	0
11/12	vs. Houston	1	6	6.0	6	0
11/20	vs. N.Y. Giants	1	9	9.0	9	0
11/26	at Buffalo	1	1	1.0	1t	1
12/03	at Miami	0	0	0.0	0	0
12/10	vs. Indianapolis	1	19	19.0	19	0
12/17	at Tennessee	3	27	9.0	14	0
12/24	vs. New England	0	0	0.0	0	0
12/31	at Kansas City	2	13	9.7	31	1
2006 totals:		13	126	9.7	31	1

PLAYER BIOS

65 BRANDON LINDER

CENTER/GUARD

6-6 320 LBS.

MIAMI (FLA.)

BORN JANUARY 25, 1992

SOUTHWEST RANCHES, FLORIDA

ACQ: 3RD ROUND OF 2014 DRAFT (93RD)

EXP: 3RD YEAR



TRANSACTIONS

Originally drafted in the third round (93rd overall) of the 2014 draft ... Placed on injured reserve on 10/5/15

PRO (Games played/started - 26/26)

- Third-year pro has started in all 26 games he has played
- Switched from RG to C prior to the 2016 season
- Was a third-round pick of the Jaguars in 2014
- First player from the University of Miami ever drafted by the Jaguars
- Became 24th offensive lineman drafted by the Jaguars in franchise history

2016 (w/ JAX - 8/8)

- **9/11 vs. G.B.:** Made his first career start at C in team's season opener
- **9/18 at S.D.:** Started at C
- **9/25 vs. BAL:** Inactive (knee)
- **10/2 vs. IND:** Started at C, helping the team rush for 136 yards
- **10/16 at CHI:** Started at C
- **10/23 vs. OAK:** Started at C
- **10/27 at TEN:** Started at C
- **11/6 at K.C.:** Started at C, helping the team rush for a season-high 205 yards
- **11/13 vs. HOU:** Started at C

2015 (w/ JAX - 3/3)

Placed on season-ending IR because of surgery to repair a labral tear in his left shoulder after injury suffered in Week 3

- **9/13 vs. CAR:** Started at RG to kick off his second season with the Jaguars
- **9/20 vs. MIA:** Helped the Jaguars rush for 123 yards and did not allow a sack

2014 (w/ JAX - 15/15)

Started 15 games at RG as a rookie ...Part of OL that helped club finish sixth in the NFL in average per rush (4.5)

- **9/7 at PHI:** Started at RG in his NFL debut, one of three Jaguars rookies to start on opening day (WR **Marqise Lee**, WR **Allen Hurns**)
- **10/19 vs. CLE:** Helped pave the way for an offense that rushed for a season-high 185 yards on 35 carries and 176 yards on **10/26 vs. MIA**, the first time since 2010 the club eclipsed 150-plus rushing yards in back-to-back games
- **12/28 at HOU:** Started at RG and was part of OL that helped team produce 121 yards on 14 carries (8.6 avg.)

COLLEGE (at Miami (Fla.), 2010-13)

- Four-year starter and started 42 games (37 at RG, 2 at LT, 3 at C)
- Finished career with 35 TD-resulting blocks and 275 key blocks/knockdowns
- As a senior, named team's Most Valuable Player after leading team with 90 percent grade for blocking consistency, 11 TD-resulting blocks and 84 knockdowns
- Majored in health education

PERSONAL

- Attended St. Thomas Aquinas High School in Ft. Lauderdale, Fla.
- Named U.S. Army All-American and was rated the third-best center in the country by Rivals.com
- Helped team compile a 28-1 record during his final two seasons and captured the Class 5A state title as a junior
- Twitter handle is @BrandonLinder65

PLAYER BIOS

99 SEN'DERRICK MARKS

DEFENSIVE TACKLE

6-2 316 LBS.

AUBURN

BORN FEBRUARY 23, 1987

MOBILE, ALABAMA

ACQ: UNRESTRICTED FREE AGENT (TENNESSEE) 2013

EXP: 8TH YEAR



TRANSACTIONS

Originally drafted by Tennessee in the second round (62nd overall) of the 2009 draft ... Signed by Jacksonville as an unrestricted free agent on 4/2/13 ... Placed on injured reserve on 11/18/15

PRO (Games played/started - 96/60)

- Eighth-year DT has played in 96 games with 60 starts
- Joined Jaguars in 2013 as an unrestricted free agent and produced career-best totals in back-to-back seasons including a team-high 8.5 sacks in 2014
- Has 14.5 sacks, 31 QB hits, 26 tackles for loss, two forced fumbles, four fumble recoveries and 14 passes defended in four seasons with the Jaguars
- His 14.5 sacks with Jaguars are fifth-most in franchise history by a DT

2016 (w/ JAX - 9/0)

- **9/11 vs. G.B.:** Recorded one solo tackle in team's season opener
- **9/18 at S.D.:** Saw action at DT
- **9/25 vs. BAL:** Saw action at DT and made one solo tackle, including one TFL
- **10/2 vs. IND:** Made two solo tackles, including 1.0 sack and three QB hits
- **10/16 at CHI:** Saw action at DT and made two solo tackles
- **10/23 vs. OAK:** Saw action at DT
- **10/27 at TEN:** Saw action at DT and tallied three tackles (one solo)
- **11/6 at K.C.:** Recorded 1.0 sack and two QB hits
- **11/13 vs. HOU:** Saw action at DT

2015 (w/ JAX - 4/2)

Played in four games with two starts after being inactive for the first five games while recovering from ACL surgery ... Suffered elbow injury in Week 10 at Baltimore and was placed on season-ending injured reserve

- **10/18 vs. HOU:** Made his 2015 debut, making one tackle
- **10/25 vs. BUF:** Made one tackle (one solo), including one tackle for loss and two passes defended
- **11/8 at NYJ:** Made his first start of 2015, making one tackle and recording one pass defended
- **11/15 at BAL:** Started at DT and made two tackles

2014 (w/ JAX - 16/16)

Started all 16 games at DT and produced career-best numbers with 8.5 sacks, 16 QB hits, 15 tackles for loss and three passes defended ... Finished with 44 tackles (34 solo) and one fumble recovery ... Suffered a torn ACL in the season finale ... His 8.5 sacks were the second-most in franchise history by a DT and were the third-most among NFL DTs in 2014

- **9/7 at PHI:** Tallied five tackles (four solo) in the season-opener along with two tackles for loss, one sack and one QB hit ... Sacked QB **Nick Foles** for a six-yard loss in the second quarter
- **9/14 at WAS:** Totaled six tackles (four solo) including two for loss
- **9/21 at IND:** Split a sack and had two QB pressures, his second sack in the first three games
- **10/12 at TEN:** Had four solo tackles, one tackle for loss and one pass defended
- **10/26 vs. MIA:** Registered 10th career sack, taking down QB **Ryan Tannehill** for a seven-yard loss in the first quarter ... Added one tackle for loss and one QB hit
- **11/2 at CIN:** Recorded a sack in back-to-back games for the first time in his career, taking down QB **Andy Dalton** for a one-yard loss in the second quarter ... Added three tackles, one tackle for loss and one QB hit
- **11/9 vs. DAL:** Tallied a sack for the third consecutive game while adding two tackles, one tackle for loss and one QB hit ... Took down QB **Tony Romo** for a six-yard loss in the fourth quarter
- **11/23 at IND:** Recovered an Andrew Luck fumble in the first quarter
- **11/30 vs. NYG:** Produced a career-high two sacks along with two tackles for loss and one forced fumble ... Sealed the win with a sack of QB **Eli Manning** late in the fourth quarter and the ball was recovered by DE **Chris Clemons**
- **12/7 vs. HOU:** Was involved on a half-sack of QB **Ryan Fitzpatrick** on the Texans' first offensive possession .
- **12/18 vs. TEN:** Sealed the victory with a sack of QB **Charlie Whitehurst** on fourth down with no time remaining ... Added three solo tackles
- **12/28 at HOU:** Started at DT and made two solo tackles ... Suffered a torn ACL in the second quarter and did not return

2013 (w/ JAX - 16/16)

Started all 16 games for the first time in his career and registered then career-highs in sacks (4.0), forced fumbles (2), fumble recoveries (3), passes defended (8) and tackles for loss (6) ... Led all DL with 931 snaps played ... One of only three defensive players

(**Jason Babin**, **Tyson Alualu**) and five players overall to start all 16 games

- **9/8 vs. KC:** Made Jaguars debut with start at DT, finishing with three solo tackles and one QB hit
- **9/22 at SEA:** Finished with two tackles and tied for team-lead with two QB hits
- **10/6 at STL:** Registered first sack of the season as he sacked and forced a fumble of QB **Sam Bradford** ... Added one tackle for loss and two passes defended
- **10/13 at DEN:** Registered first career fumble recovery in the second quarter and added one tackle for loss
- **10/20 vs. S.D.:** Recorded second sack of the season, taking down QB **Philip Rivers** for a nine-yard loss in the first quarter ... Finished with three solo tackles, one tackle for loss, one QB hit and one pass defended
- **11/10 at TEN:** Faced his former team for the first time and had one solo tackle and one pass defended ... Forced a safety on OL **Chance Warmack** for holding in the end zone
- **12/1 at CLE:** Totaled three solo tackles, one sack, one forced fumble, one fumble recovery and one pass defended ... Sacked QB **Brandon Weeden** in the second quarter and forced a fumble that was recovered by the Browns ... Late in the first half, he recovered a fumble forced by DL **Jason Babin** and returned it 15 yards ... Set single-season career-high with three sacks and two forced fumbles
- **12/15 vs. BUF:** Tallied one sack, one tackle for loss, one fumble recovery and one QB hit ... Sacked QB **E.J. Manuel** in the second quarter and recovered a Manuel fumble forced by S **Winston Guy** in the third quarter

2012 (w/ TEN - 14/14)

Started 14 games at DT ... Totaled 63 tackles (31 solo), 1.5 sacks, three tackles for loss, five QB pressures and one forced fumble ... Was inactive the first two games with an injury

- **11/11 at MIA:** Notched first sack of the season against QB **Ryan Tannehill** for an eight-yard loss and added three QB pressure
- **12/30 vs. JAX:** Had a season-high seven tackles and split a sack with DL **Kamerion Wimbley** of QB **Chad Henne** in season-finale

2011 (w/ TEN - 16/9)

Appeared in a career-high 16 games and made nine starts at DT ... Registered 44 tackles (18 solo), 0.5 sacks, three tackles for loss, one forced fumble, seven QB pressures and one pass defended

- **9/11 at JAX:** Opened season with two tackles including one for loss
- **11/13 at CAR:** Combined with DL **William Hayes** to drop QB **Cam Newton** for a seven-yard sack in the fourth quarter
- **12/4 at BUF:** Tallied three tackles, a forced fumble, a pass defended and a QB pressure ... Forced a TE **Scott Chandler** fumble that was recovered by the Titans early in the third quarter
- **12/24 vs. JAX:** Matched his season-high with five tackles along with a tackle for loss
- **1/1 at HOU:** Finished season with four tackles and tied for team-lead with three QB pressures

2010 (w/ TEN - 12/3)

Played in 12 games with three starts ... Collected 50 tackles (27 solo), six QB pressures, five tackles for loss, one INT and one forced fumble

- **9/19 vs. PIT:** Posted a then career-high seven tackles
- **9/26 at NYG:** Intercepted a pass deflected by CB **Cortland Finnegan** in the first quarter
- **10/24 vs. PHI:** Made first career start at DT and had a pass defended
- **1/2 at IND:** Started at DT in season-finale and totaled six tackles, a forced fumble and one QB pressure

2009 (w/ TEN - 9/0)

Appeared in nine games as a rookie and finished with 23 tackles, 1.0 sack, five QB pressures, one tackle for loss and one pass defended ... Led or tied for the team lead in QB pressures in two games

- **10/4 at JAX:** Made NFL debut
- **11/15 vs. BUF:** Finished with season-high six tackles
- **12/13 vs. STL:** Collected four tackles including one for loss
- **1/3 at SEA:** Registered first career sack on against QB **Matt Hasselbeck**

COLLEGE (at Auburn, 2005-08)

Started 37 of 40 games and declared for NFL draft following his junior season

- Finished career with 114 tackles, 7.5 sacks, 30 tackles for loss and 10 QB pressures
- Saw action in three games as a true freshman before he was redshirted
- Majored in rehabilitation services.

PERSONAL

- Attended Vigor High School in Prichard, Ala. and totaled 81 tackles and 17.0 sacks as a senior
- Also lettered three times in basketball, averaging 15 points a game and 21 rebounds
- Oldest of eight children ... His siblings' names are Antranetta, Shamira, Ciera, DeAndre, Alexia, Kenneth Davis Jr. and Lakendra Davis
- Married (Rayan)
- Full name: Sen'Derrick Dewayne Marks
- Twitter handle is @senmarks

PLAYER BIOS



2010 GAME-BY-GAME STATISTICS

DATE	GAME	TKL	SOLO	ASST	ST	SACKS	FF	FR	PD	TFL
09/12	vs. Oakland	5	2	3	0	0.0	0	0	0	0
09/19	vs. Pittsburgh	7	4	3	0	0.0	0	0	0	0
09/26	at N.Y. Giants	4	3	1	0	0.0	0	0	1	0
10/03	vs. Denver	3	2	1	0	0.0	0	0	0	1
10/10	at Dallas					ina				
10/18	at Jacksonville	3	1	2	0	0.0	0	0	0	0
10/24	vs. Philadelphia	0	0	0	0	0.0	0	0	1	0
10/31	at San Diego	6	1	5	0	0.0	0	0	0	0
	BYE WEEK									
11/14	at Miami	1	1	0	0	0.0	0	0	0	0
11/21	vs. Washington	4	3	1	0	0.0	0	0	0	1
11/28	at Houston	4	3	1	0	0.0	0	0	0	1
12/05	vs. Jacksonville					ina				
12/09	vs. Indianapolis					ina				
12/19	vs. Houston					ina				
12/26	at Kansas City	7	4	3	0	0.0	0	0	1	2
01/02	at Indianapolis	4	1	3	0	0.0	1	0	0	0
2010 totals:		50	27	23	0	0.0	1	0	3	5

Additional statistics: one interception on 9/26 at N.Y. Giants



2009 GAME-BY-GAME STATISTICS

DATE	GAME	TKL	SOLO	ASST	ST	SACKS	FF	FR	PD	TFL
09/10	at Pittsburgh					ina				
09/20	vs. Houston					ina				
09/27	at N.Y. Jets					ina				
10/04	at Jacksonville	1	0	1	0	0.0	0	0	0	0
10/11	vs. Indianapolis	0	0	0	0	0.0	0	0	0	0
10/18	at New England					ina				
	BYE WEEK									
11/01	vs. Jacksonville	0	0	0	0	0.0	0	0	0	0
11/08	at San Francisco					ina				
11/15	vs. Buffalo	6	3	3	0	0.0	0	0	1	0
11/23	at Houston	4	2	2	0	0.0	0	0	0	0
11/29	vs. Arizona					ina				
12/06	at Indianapolis					ina				
12/13	vs. St. Louis	4	1	3	0	0.0	0	0	0	1
12/20	vs. Miami	1	0	1	0	0.0	0	0	0	0
12/25	vs. San Diego	4	2	2	0	0.0	0	0	0	0
01/03	at Seattle	3	1	2	0	1.0	0	0	0	0
2009 totals:		23	9	14	0	1.0	0	0	1	1

PLAYER BIOS

2

JASON MYERS

KICKER

5-10 195 LBS.


MARIST

BORN MAY 12, 1991

CHULA VISTA, CALIFORNIA

ACQ: FREE AGENT 2015

EXP: 2ND YEAR



TRANSACTIONS

Originally signed by Jacksonville as a free agent on 3/3/15

PRO (Games played/started - 25/0)

- Spent time with Arizona and San Jose of the Arena Football League in 2014
- Assumed the team's kicking duties prior to the 2015 season
- Has made 31 of his last 34 FGs (91.2 percent) dating back to 10/11/15 at T.B.

2016 (w/ JAX - 9/0)

- 9/11 vs. G.B.:** Converted on FGs of 26, 39 and 50 yards and made both PATs for 11 total points
- 9/18 at S.D.:** Went 2-for-2 on PATs and missed a 54-yard FG attempt
- 9/25 vs. BAL:** Converted on a 49-yard FG and made two PATs
- 10/2 vs. IND:** Made FGs from 22, 46 and 49 yards and went 3-for-3 on PATs
- 10/16 at CHI:** Converted a 30-yard FG in the fourth quarter and went 2-for-2 on PATs
- 10/23 vs. OAK:** Converted on FGs of 23, 37, and 44 yards and made one his lone PAT for a total of 10 points
- 10/27 at TEN:** Converted two PAT attempts
- 11/6 at K.C.:** Converted two PAT attempts and missed a 54-yard FG attempt
- 11/13 vs. HOU:** Converted FGs of 54 and 44 yards, and made his lone PAT attempt

2015 (w/ JAX - 16/0)

His 26 made FGs are the fourth-most in a season in franchise history and his 110 points scored (26 FGs, 32 PATs) are the fifth-most in a season in club history ... His 86.7 FG percentage is the highest career FG percentage in Jaguars history (min. 30 attempts) and the highest by a Jaguars first-year player

- 9/13 vs. CAR:** Converted his first NFL kick from 22 yards
- 9/20 vs. MIA:** Went three-for-three on field goal attempts, including a season-long 58-yarder as time expired in the first half and a 28-yard game-winner with 40 seconds remaining in the fourth quarter ... His 58-yard FG was also second-longest in franchise history
- 9/27 at N.E.:** Made a 40-yard FG and went 2-for-2 on PATs
- 10/4 at IND:** Went 2-for-4 on FGs and 1-for-1 on PATs
- 10/11 at T.B.:** Connected on a 31-yard attempt and went 4-for-4 on PATs
- 10/18 vs. HOU:** Went 2-for-3 on PAT attempts
- 10/25 vs. BUF:** Went 4-for-5 on PAT attempts
- 11/8 at NYJ:** Converted on field goal attempts from 45, 39 and 35 yards, and went 2-for-2 on PATs
- 11/15 at BAL:** Converted on 3-of-4 FGs, including the game-winning 53-yarder with no time left on the clock
- 11/19 vs. TEN:** Went 4-for-4 on FGs, converting on attempts from 20, 31, 32 and 36 yards
- 11/29 vs. S.D.:** Went 4-for-4 on FGs, converting on attempts from 22, 27, 28 and 55 yards
- 12/6 at TEN:** Went 3-for-5 on extra point attempts
- 12/13 vs. IND:** Converted on his only FG attempt from 46 yards and went 6-for-7 on extra points
- 12/20 vs. ATL:** Converted on two extra points and a 42-yard field goal
- 12/27 at N.O.:** Converted his only extra point attempt
- 1/3 at HOU:** Converted on field goal attempts from 43 and 34 yards

COLLEGE (at Marist, 2009-12)

- Four-year letterman who also served as team's punter as a senior
- As a senior, made 5 of 10 FGs in final season with a long of 40 yards and averaged 39.0 yards on 56 punts with 16 downed inside the 20

PERSONAL

- Attended Mater Dei Catholic (Calif.) High School
- Four-year letterman in football and soccer and also played baseball
- Named Mesa Kicker of the Year as a senior
- Named South Bay Kicker of the Year as a junior
- Played on the state championship soccer team as a senior and was named San Diego Division IV CIF Player of the Year
- Son of Donny and Mary Myers
- Fiancee: Katie Glomb
- Twitter handle is @JayMy_31

REGULAR SEASON CAREER STATISTICS

YEAR	TEAM	GP	PAT	ATT	FG	FGA	PCT	LG	PTS
2015	JAX	16	32	39	26	30	86.7	58	110
2016	JAX	9	17	17	13	16	81.3	54	56
NFL totals: 2 yrs.		25	49	56	39	46	84.8	58	166

CAREER HIGHS

	GAME	SEASON
PATs made:	6 (12/13/15 vs. IND)	32 (2015)
PAT attempts:	7 (12/13/15 vs. IND)	39 (2015)
Field goals made:	4 (two times, last: 11/29/15 vs. S.D.)	26 (2015)
Field goal attempts:	4 (four times, last: 11/29/15 vs. S.D.)	30 (2015)
Longest field goal:	58 (9/20/15 vs. MIA)	58 (2015)
Points:	13 (two times, last: 11/29/15)	110 (2015)

2016 GAME-BY-GAME STATISTICS

DATE	OPP	GP	PAT	ATT	FG	FGA	PCT	LG	PTS
09/11	vs. Green Bay	1	2	2	3	3	100.0	50	11
09/18	at San Diego	1	2	2	0	1	0.0	-	2
09/25	vs. Baltimore	1	2	2	1	2	50.0	49	5
10/02	vs. Indianapolis	1	3	3	3	3	100.0	49	12
BYE WEEK									
10/16	at Chicago	1	2	2	1	1	100.0	30	5
10/23	vs. Oakland	1	1	1	3	3	100.0	44	10
10/27	at Tennessee	1	2	2	0	0	0.0	-	2
11/06	at Kansas City	1	2	2	0	1	0.0	-	2
11/13	vs. Houston	1	1	1	2	2	100.0	54	7
11/20	at Detroit								
11/27	at Buffalo								
12/04	vs. Denver								
12/11	vs. Minnesota								
12/18	at Houston								
12/24	vs. Tennessee								
01/01	at Indianapolis								
2016 totals:		9	17	17	13	16	81.3	54	56

2015 GAME-BY-GAME STATISTICS

DATE	OPP	GP	PAT	ATT	FG	FGA	PCT	LG	PTS
09/13	vs. Carolina	1	0	1	1	2	50.0	22	3
09/20	vs. Miami	1	2	2	3	3	100.0	58	11
09/27	at New England	1	2	2	1	1	100.0	40	5
10/04	at Indianapolis	1	1	1	2	4	50.0	32	7
10/11	at Tampa Bay	1	4	4	1	1	100.0	31	7
10/18	vs. Houston	1	2	3	0	0	0.0	0	2
10/25	vs. Buffalo	1	4	5	0	0	0.0	0	4
BYE WEEK									
11/08	at N.Y. Jets	1	2	2	3	3	100.0	45	11
11/15	at Baltimore	1	1	1	3	4	75.0	53	10
11/19	vs. Tennessee	1	1	1	4	4	100.0	36	13
11/29	vs. San Diego	1	1	2	4	4	100.0	51	13
12/06	at Tennessee	1	3	5	0	0	0.0	0	3
12/13	vs. Indianapolis	1	6	7	1	1	100.0	46	9
12/20	vs. Atlanta	1	2	2	1	1	100.0	42	5
12/27	at New Orleans	1	1	1	0	0	0.0	0	1
01/03	at Houston	1	0	0	2	2	100.0	43	6
2015 totals:		16	32	39	26	30	86.7	58	110

PLAYER BIOS

91 YANNICK NGAKOUE

DEFENSIVE END

6-2 252 LBS.

MARYLAND

BORN MARCH 31, 1995

BOWIE, MARYLAND

ACQ: 3RD ROUND OF 2016 DRAFT (69TH)

EXP: ROOKIE



TRANSACTIONS

Originally drafted by Jacksonville in the third round (69th overall) of the 2016 NFL Draft

PRO (Games played/started - 9/8)

Made his NFL debut in team's season opener in 2016

2016 (w/ JAX - 9/8)

Tied-second for most forced fumbles (three) among all NFL players ... Tied-second for most sacks among NFL rookies

- **9/11 vs. G.B.:** Made two tackles (one solo) in NFL and Jaguars debut
- **9/18 at S.D.:** Made his first career start at LEO and made three tackles (two solo), including his first career sack-fumble in the second quarter
- **9/25 vs. BAL:** Registered his second consecutive game with a sack-fumble ... One of three players to register a sack and a forced fumble in consecutive games this season, joining BUF's **Lorenzo Alexander** and WAS' **Trent Murphy**
- **10/2 vs. IND:** Registered four tackles, including 1.0 sack, as well as his first career interception and third career forced fumble ... Only NFL player this season to register a sack, forced fumble and an interception in the same game
- **10/16 at CHI:** Started at LEO and made 1.0 sack, becoming the first rookie in team history to register a sack in four consecutive games ... Fourth player in Jaguars history to register a sack in four consecutive games (**Tony Brackens**, **Rob Meier** and **Gary Walker**)
- **10/23 vs. OAK:** Started at LEO and totaled two solo tackles
- **10/27 at TEN:** Started at LEO and recorded a QB hit
- **11/6 at K.C.:** Started at LEO and made one solo tackle and three QB hits
- **11/13 vs. HOU:** Started at LEO, making one solo tackle and one pass defended

COLLEGE (at Maryland, 2013-15)

- As a senior, selected First Team All-Big Ten by coaches and media
- Set Maryland's single-season sack record (13.5), breaking a record set by Mark Duda (1982) and Bruce Palmer (1978)
- Ranked second nationally in sacks per game
- Appeared in all 13 games as a true freshman

PERSONAL

- Son of Marlene Chantelly
- Honor roll student
- Worked as a volunteer with the homeless and helped mentor children
- Majored in African American studies
- Attended Friendship Collegiate Academy (Washington, D.C.)
- Named a first team Parade All-America and the 2012 D.C. Gatorade Player of the Year
- Rated a four-star recruit by Rivals, No. 11 OLB
- Helped lead the school to the DCSAA title as a senior

REGULAR SEASON CAREER STATISTICS

YEAR	TEAM	GP/GS	TKL	SOLO	ASST	SACKS	FF	FR	PD	TFL
2016	JAX	9/8	15	13	2	4.0	3	0	1	0
NFL totals: 1 yr.		9/8	15	13	2	4.0	3	0	1	0

2016 GAME-BY-GAME STATISTICS

DATE	OPP	TKL	SOLO	ASST	ST	SACKS	FF	FR	PD	TFL
09/11	vs. Green Bay	2	1	1	0	0.0	0	0	0	0
09/18	at San Diego	3	2	1	0	1.0	1	0	0	0
09/25	vs. Baltimore	1	1	0	0	1.0	1	0	0	0
10/02	vs. Indianapolis	4	4	0	0	1.0	1	0	0	0
BYE WEEK										
10/16	at Chicago	1	1	0	0	1.0	0	0	0	0
10/23	vs. Oakland	2	2	0	0	0.0	0	0	0	0
10/27	at Tennessee	0	0	0	0	0.0	0	0	0	0
11/06	at Kansas City	1	1	0	0	0.0	0	0	0	0
11/13	vs. Houston	1	1	0	0	0.0	0	0	1	0
11/20	at Detroit									
11/27	at Buffalo									
12/04	vs. Denver									
12/11	vs. Minnesota									
12/18	at Houston									
12/24	vs. Tennessee									
01/01	at Indianapolis									
2016 totals:		15	13	2	0	4.0	3	0	1	0

Additional statistics: One interception on 10/2 vs. IND, seven-yard return

PLAYER BIOS

3

BRAD NORTMAN

PUNTER

6-2 215 LBS.

WISCONSIN

BORN SEPTEMBER 12, 1989

BROOKFIELD, WISCONSIN

ACQ: UFA (CAROLINA) 2016

EXP: FIFTH YEAR



- **10/7 vs. SEA:** Booted a career-long 63-yard punt
- **11/4 at WAS:** Landed a season-high three punts inside the 20
- **11/11 vs. DEN:** Produced a season-high 50.1-yard gross average on a career-high nine punts
- **12/23 vs. OAK:** Generated a season-high 48.3-yard net average

COLLEGE (at Wisconsin, 2008-11)

- Played in 52 games, taking over the Badgers' punting duties as a freshman
- Generated gross average of 42.1 yards and net average of 36.7 yards with 69 punts inside the 20, 19 touchbacks, four blocks and long of 76 yards on 199 punts, the fourth most in school history
- Gross average ranks as the third highest in UW history
- Thirty five punts traveled more than 50 yards and 53 resulted in fair catches
- Majored in accounting

TRANSACTIONS

Originally selected by Carolina in the sixth round (207th overall) of the 2012 NFL Draft ... Signed as an unrestricted free agent by Jacksonville on 3/10/15

PRO (Games played/started - 73/0, 6/0)

- Fifth-year punter has played in Carolina and Jacksonville
- Has landed 102 punts inside the 20 and owns a 38.9 career net average
- Played in six postseason games, including Super Bowl 50

2016 (w/ JAX - 9/0)

- **9/11 vs. G.B.:** Made Jaguars debut and punted twice for 125 yards (62.5 net avg.) and downed both inside the 5-yard line ... His 67-yard punt is the seventh-longest in franchise history
- **9/18 at S.D.:** Punted four times for 179 yards (44.8 avg.), including downing two punts inside the 20
- **9/25 vs. BAL:** Punted six times for 249 yards (41.5 avg.), including two punts downed inside the 20
- **10/2 vs. IND:** Punted five times for 269 yards (53.8 avg.), including a career-long 78-yard punt in the fourth quarter, the second-longest punt in Jaguars franchise history (Bryan Barker, 83) and longest in the NFL this season ... Had one punt downed inside the 20
- **10/16 at CHI:** Punted five times for 275 yards (55.0 avg.), including a 52.2 net avg. ... Downed two punts inside the 20, including his 100th career punt inside the 20
- **10/23 vs. OAK:** Punted five times for 239 yards (47.8 avg.) including a long punt of 56 yards
- **10/27 at TEN:** Punted six times for 275 yards (45.8 avg.) and downed one punt inside the 20
- **11/6 at K.C.:** Punted four times for 167 yards (41.8 avg.) and downed one punt inside the 20 ... Tallied one special teams tackle
- **11/13 vs. HOU:** Punted three times for 115 yards

2015 (w/ CAR - 16/0, 3/0)

Played in all 16 games, including three playoff contests ... Season totals include 70 punts for 3,175 yards (45.4 avg.), including a 39.8 net average ... Downed 20 punts inside the 20

- **9/20 vs. HOU:** Punted five times for 377 yards for a season-best 53.9 average
- **11/15 at TEN:** Punted four times for a season-high 47.3 net average
- **02/07 vs. DEN:** Punted seven times for 315 yards (45.0 avg.) in Super Bowl 50

2014 (w/ CAR - 16/0, 2/0)

Played in all 16 games, including two postseason games ... Generated a gross average of 44.9 yards and net average of 36.5 yards with a career-high 26 punts inside the 20, five touchbacks, two blocks and a long of 72 yards on 72 punts ... Served as holder on extra points and field goals

- **10/19 at G.B.:** Compiled a season-high 53.9-yard gross average, the second highest of his career, on a season-high seven punts
- **11/16 vs. ATL:** Equaled second-longest punt in team history and matched career long with a 72-yard boot ... Produced a season-high 48.3-yard net average
- **1/3 vs. ARI:** Tied team record for the most punts inside the 20 in a postseason game with three

2013 (w/ CAR - 16/0, 1/0)

Played in all 16 games, including one playoff contest ... Set Carolina records with a gross average of 47.8 yards, which ranked second in the NFC and fourth in the NFL, and net average of 41.6 yards, which ranked fourth in the NFC and fifth in the NFL ... Punted 70 times with a career-high 25 inside the 20, five touchbacks and a career long of 72 yards

- **11/24 at MIA:** Established a Carolina single-game record with a 56.7-yard gross average on seven punts ... Uncorked a career-long 72-yard punt, matching the second-longest punt in team history
- **12/22 vs. N.O.:** Generated a season-high net average of 47.0 yards on a season-high eight punts with two inside the 20 ... Pinned the Saints at their 2-yard line and 3-yard line
- Named NFC Special Teams Player of the Month for December, compiling a 48.1 gross average and 44.0-yard net average with eight inside the 20 and had at least one punt longer than 50 yards in all five games

2012 (w/ CAR - 16/0)

Recorded a gross average of 43.0 yards and net average of 36.5 yards with 20 punts inside the 20, seven touchbacks, one block of 63 yards on 76 punts

PERSONAL

- Attended Central High School in Brookfield, Wis.
- Ranked as the No. 4 punter in the nation by Rivals.com and No. 8 by Scout.com
- Parents are William and Jane Nortman
- Married to wife, Lexi
- Twitter handle is @BradNortmanisms



REGULAR SEASON CAREER STATISTICS

YEAR	TEAM	GP	PUNTS	YARDS	GROSS AVG.	FC	NET AVG.	IN 20	LG	BLK
2012	CAR	16	76	3,267	43.0	20	36.5	20	63	1
2013	CAR	16	70	3,344	47.8	13	41.6	25	72	0
2014	CAR	16	72	3,236	44.9	20	36.5	26	72	2
2015	CAR	16	70	3,175	45.4	19	39.8	20	65	0
2016	JAX	9	40	1,893	48.1	6	39.7	11	78	0
NFL totals: 5 yrs. 73		328	14,915	45.5	78	38.6	102	78	3	



CAREER HIGHS

	GAME	SEASON
Punts:	9 (11/11/12 vs. DEN)	76 (2012)
Yards:	451 (11/11/12 vs. DEN)	3,344 (2013)
Gross average:	62.5 (9/11/16 vs. G.B.)	47.8 (2013)
Net average:	62.5 (9/11/16 vs. G.B.)	41.5 (2013)
Inside the 20:	3 (nine times, last: 10/25/15 vs. PHI)	26 (2014)
Long:	78 (10/2/16 vs. IND)	72 (2013 & 2014)



2016 GAME-BY-GAME STATISTICS

DATE	OPP	PUNTS	YARDS	GROSS AVG.	FC	NET AVG.	IN 20	LG	BLK	
09/11	vs. Green Bay	2	125	62.5	0	62.5	2	67	0	
09/18	at San Diego	4	179	44.8	0	39.5	2	56	0	
09/25	vs. Baltimore	6	249	41.5	2	38.2	2	49	0	
10/02	vs. Indianapolis	5	269	53.8	1	46.2	1	78	0	
BYE WEEK										
10/16	at Chicago	5	275	55.0	1	52.2	2	60	0	
10/23	vs. Oakland	5	239	47.8	0	39.6	0	56	0	
10/27	at Tennessee	6	275	45.8	1	41.0	1	60	0	
11/06	at Kansas City	4	167	41.8	1	25.3	1	47	0	
11/13	vs. Houston	3	115	38.3	0	12.7	0	48	0	
11/20	at Detroit									
11/27	at Buffalo									
12/04	vs. Denver									
12/11	vs. Minnesota									
12/18	at Houston									
12/24	vs. Tennessee									
01/01	at Indianapolis									
2016 totals:		37	1,778	48.1	6	38.9	11	78	0	

Additional statistics: one special teams tackle on 11/6 at K.C.

PLAYER BIOS

2015 GAME-BY-GAME STATISTICS

DATE	OPP	PUNTS	YARDS	GROSS		NET		IN 20	LG	BLK
				AVG.	FC	AVG.	FC			
09/13	at Jacksonville	4	179	44.8	2	37.5	2	56	0	
09/20	vs. Houston	7	377	29.9	0	42.7	0	65	0	
09/27	vs. New Orleans	4	173	43.3	1	22.8	1	55	0	
10/04	at Tampa Bay	4	154	38.5	1	29.8	2	56	0	
	BYE WEEK									
10/18	at Seattle	5	243	48.6	1	43.0	1	59	0	
10/25	vs. Philadelphia	4	157	39.3	2	38.8	3	45	0	
11/02	vs. Indianapolis	7	293	41.9	2	39.6	1	61	0	
11/08	vs. Green Bay	6	289	48.2	1	45.2	0	60	0	
11/15	at Tennessee	4	189	47.3	2	47.3	2	63	0	
11/22	vs. Washington	4	207	51.8	1	46.0	1	56	0	
11/26	at Dallas	2	80	40.0	1	36.0	1	58	0	
12/06	at New Orleans	3	114	38.0	1	35.7	1	45	0	
12/13	vs. Atlanta	4	196	49.0	0	46.5	0	65	0	
12/20	at N.Y. Giants	7	318	45.4	3	40.9	1	59	0	
12/27	at Atlanta	3	130	43.3	1	36.7	2	63	0	
01/03	vs. Tampa Bay	2	76	38.0	1	38.0	2	51	0	
2015 totals:		70	3,175	45.4	19	39.8	20	65	0	
01/17	vs. Seattle	5	188	37.6	3	36.0	2	46	0	
01/24	vs. Arizona	3	119	39.7	1	39.0	0	44	0	
02/07	at Denver	7	315	45.0	4	33.4	1	61	0	
Postseason totals:		15	622	41.5	8	35.4	3	61	0	

2014 GAME-BY-GAME STATISTICS

DATE	OPP	PUNTS	YARDS	GROSS		NET		IN 20	LG	BLK
				AVG.	FC	AVG.	FC			
09/07	at Tampa Bay	6	282	47.0	1	37.7	2	54	0	
09/14	vs. Detroit	6	269	44.8	2	36.2	1	57	0	
09/21	vs. Pittsburgh	4	210	52.5	0	43.3	2	65	0	
09/28	at Baltimore	4	194	48.5	2	39.0	0	58	0	
10/05	vs. Chicago	5	241	48.2	1	38.2	2	62	0	
10/12	at Cincinnati	1	38	38.0	0	38.0	0	38	0	
10/29	at Green Bay	7	377	42.7	0	42.7	2	67	0	
10/26	vs. Seattle	2	78	39.0	1	39.0	1	47	0	
10/30	vs. New Orleans	6	253	41.8	4	41.8	3	58	0	
11/10	at Philadelphia	7	333	35.4	2	35.4	1	59	0	
11/16	vs. Atlanta	6	214	35.7	2	35.7	3	42	0	
	BYE WEEK									
11/30	at Minnesota	4	146	16.8	0	16.8	1	43	2	
12/07	at New Orleans	4	158	22.5	0	22.5	2	49	0	
12/14	vs. Tampa Bay	3	99	33.0	3	33.0	3	37	0	
12/21	vs. Cleveland	4	199	43.8	2	43.8	1	60	0	
12/28	at Atlanta	3	145	48.3	0	48.8	2	72	0	
2014 totals:		72	3,236	44.9	20	37.5	26	72	2	
01/03	vs. Arizona	4	149	37.3	2	32.3	3	49	0	
01/10	at Seattle	4	157	39.3	3	37.0	1	48	0	
Postseason totals:		8	306	38.2	5	34.6	4	49	0	

2013 GAME-BY-GAME STATISTICS

DATE	OPP	PUNTS	YARDS	GROSS		NET		IN 20	LG	BLK
				AVG.	FC	AVG.	FC			
09/08	vs. Seattle	5	239	47.8	0	38.2	2	57	0	
09/15	at Buffalo	5	257	51.4	2	43.6	3	62	0	
09/22	vs. N.Y. Giants	2	97	48.5	0	38.5	0	49	0	
	BYE WEEK									
10/06	at Arizona	4	195	48.8	0	38.8	1	63	0	
10/13	at Minnesota	3	99	33.0	2	33.0	3	34	0	
10/20	vs. St. Louis	3	154	51.3	0	42.7	1	56	0	
10/24	at Tampa Bay	4	216	43.2	1	42.0	3	59	0	
11/03	vs. Atlanta	3	128	42.7	1	37.3	2	57	0	
11/10	at San Francisco	7	320	45.7	0	37.9	2	65	0	
11/18	vs. New England	2	87	43.5	1	37.0	0	50	0	
11/24	at Miami	7	397	56.7	0	46.6	0	72	0	
12/01	vs. Tampa Bay	3	138	46.0	2	46.0	1	55	0	
12/08	at New Orleans	5	227	45.4	1	42.0	1	57	0	
12/15	vs. N.Y. Jets	2	92	46.0	0	46.0	1	52	0	
12/22	vs. New Orleans	8	406	50.8	1	47.0	2	60	0	
12/29	at Atlanta	6	292	48.7	2	39.7	3	64	0	
2013 totals:		70	3,344	47.8	13	41.6	25	72	0	
01/12	vs. San Francisco	2	84	42.0	2	42.0	1	51	0	
Postseason totals:		2	84	42.0	2	42.0	1	51	0	

2012 GAME-BY-GAME STATISTICS

DATE	OPP	PUNTS	YARDS	GROSS		NET		IN 20	LG	BLK
				AVG.	FC	AVG.	FC			
09/09	at Tampa Bay	5	199	39.8	3	33.2	2	47	1	
09/16	vs. New Orleans	5	229	45.8	1	35.8	2	58	0	
09/20	vs. N.Y. Giants	3	125	41.7	1	33.0	1	44	0	
09/30	at Atlanta	6	271	45.2	3	42.3	2	49	0	
10/07	vs. Seattle	7	318	45.4	0	39.9	2	63	0	
	BYE WEEK									
10/21	vs. Dallas	6	248	41.3	2	38.5	2	55	0	
10/28	at Chicago	3	77	25.7	0	22.0	0	36	0	
11/04	at Washington	5	161	32.2	0	33.0	3	49	0	
11/11	vs. Denver	9	451	50.1	1	36.2	1	59	0	
11/18	vs. Tampa Bay	6	274	45.7	1	39.8	1	55	0	
11/26	at Philadelphia	5	188	37.6	3	31.2	0	44	0	
12/02	at Kansas City	4	184	46.0	2	39.5	1	51	0	
12/09	vs. Atlanta	2	88	44.0	1	34.0	1	58	0	
12/16	at San Diego	4	158	39.5	2	28.8	1	44	0	
12/23	vs. Oakland	4	195	48.8	0	48.3	1	55	0	
12/30	at New Orleans	2	101	50.5	0	41.0	0	54	0	
2012 totals:		76	3,267	43.0	7	37.0	20	63	1	

PLAYER BIOS

75 JARED ODRICK

DEFENSIVE LINEMAN

6-5 305 LBS.

PENN STATE

BORN DECEMBER 31, 1987

LEBANON COUNTY, PENNSYLVANIA

ACQ: UNRESTRICTED FREE AGENT (MIAMI) 2015

EXP: 7TH YEAR



- Posted 1.0 sack in three consecutive games on **11/6 at K.C.**, on **11/13 vs. WAS** and on **11/20 vs. BUF**
- **1/1/12 vs. NYJ**: Finished the season with two solo tackles, including 1.0 sack on in the season finale

2010 (w/ MIA - 1/1)

- **9/12 at BUF**: Made his NFL debut in the season-opener on and started at RDE ... Finished with one solo tackle before suffering a leg injury ... Placed on injured reserve on Oct. 22

COLLEGE (at Penn State, 2006-09)

- Four-year letterman (2006-2009) and three-year starter at Penn State
- Career totals included 104 tackles (47 solo), 14.5 sacks and 25.5 tackles for loss
- As a senior in 2009, started all 13 games and was named a first-team All-America selection, first-team All-Big Ten selection and the coaches' Big Ten Defensive Player of the Year, becoming the first defensive lineman to win the honor since 1993
- Fourth player in school history to win Big Ten Defensive Player of the Year
- Majored in sociology

TRANSACTIONS

Originally drafted by Miami in the first round (28th overall) of the 2010 draft ... Signed by Jacksonville as an unrestricted free agent on 3/11/15

PRO (Games played/started - 86/62)

- Seventh-year DL has appeared in 86 games with 62 starts
- Spent first five seasons (2010-14) with Miami

2016 (w/ JAX - 5/5)

- **9/11 vs. G.B.:** Made five tackles (three solo) and one sack in team's season opener
- **9/18 at S.D.:** Started at DE
- **9/25 vs. BAL:** Inactive (elbow)
- **10/2 vs. IND:** Inactive (elbow)
- **10/16 at CHI:** Returned to the starting lineup at DE and made three tackles (two solo)
- **10/23 vs. OAK:** Started at DE
- **10/27 at TEN:** Inactive (quad)
- **11/6 at K.C.:** Inactive (ankle)
- **11/13 vs. HOU:** Started at DE and made one solo tackle

2015 (w/ JAX - 16/16)

Started and played in all 16 games and led the team with 5.5 sacks ... Totaled 29 tackles (23 solo), including 10 tackles for loss, three passes defended and one forced fumble

- **9/13 vs. CAR:** Made three tackles (three solo) in Jaguars debut
- **9/20 vs. MIA:** Made two solo tackles, one sack, one pass defended and one forced fumble
- **9/27 at N.E.:** Made two solo tackles, including a tackle for loss
- **10/11 at T.B.:** Recorded three tackles (one solo) and two QB hurries .
- **11/8 at NYJ:** Made two tackles (one solo), including one sack
- **11/19 vs. TEN:** Made a season-high four solo tackles, including two tackles for loss and one sack
- **11/29 vs. S.D.:** Had one solo tackle, including a tackle for loss and sack in his 75th consecutive game played
- **12/13 vs. IND:** Started at DE and made two tackles (two solo), including one tackle for loss
- **12/20 vs. ATL:** Recorded three solo tackles, including two tackles for loss, one sack, and one pass defended that resulted in a LB **Paul Posluszny** interception in the third quarter
- **1/3 at HOU:** Played in his 80th consecutive game and totaled four tackles (two solo) ... Credited with 0.5 sacks

2014 (w/ MIA - 16/16)

Started all 16 games for the first time in his career ... Played in all 16 games for the fourth consecutive season ... Totaled 29 tackles (23 solo), one sack, three tackles for loss, one forced fumble and one fumble recovery ... Part of Miami defense that ranked 12th in the NFL

- **9/21 vs. K.C.** Registered his only sack of the season and forced one fumble

2013 (w/ MIA - 16/5)

Played in all 16 games (five starts) ... Posted a career-high 42 tackles (33 solo), 4.5 sacks, nine tackles for loss and two passes defended

- **10/6 vs. BAL:** Posted a season-high six tackles (five solo)
- **10/27 at N.E.:** Registered a career-high 2.0 sacks, the only multi-sack game of his career
- **11/24 vs. CAR:** Started at RDE and made two solo tackles

2012 (w/ MIA - 16/12)

Appeared in all 16 games (12 starts) for the second consecutive season ... Season totals include 35 tackles (26 solo), 5.0 sacks, a career-high 12 tackles for loss and two passes defended ... Started the first nine games of the season at LDE

- Registered at least a half-sack in three consecutive games on **9/23 vs. NYJ** (0.5), **9/30 at ARI** (1.0) and **10/7 at CIN** (0.5)
- Posted a sack in back-to-back games on **12/9 at S.F.** and on **12/16 vs. JAX**

2011 (w/ MIA - 16/7)

Appeared in all 16 games (seven starts) for the first time in his career ... Posted a career-high 6.0 sacks ... Season totals include 22 tackles (20 solo), five tackles for loss, two passes defended and one forced fumble

- **9/12 vs. N.E.:** Intercepted the only pass of his career in the season-opener
- **10/2 at S.D.:** Posted 1.0 sack

PERSONAL

- Attended Lebanon (Pa.) High School where he was a Parade and U.S. Army All-America selection as a senior
- First-team All-State and Big 33 selection
- Totaled 70 tackles, 5.0 sacks and 10 tackles for loss as a senior in 2005
- Registered 80 tackles, 8.0 sacks and 18 tackles for loss as a junior in 2004, in addition to playing on the offensive line
- Also lettered in basketball and track and field
- Full name is Jared Taylor Odrick
- Twitter handle is @JaredOdrick

REGULAR SEASON CAREER STATISTICS

YEAR	TEAM	GP/GS	TKL	SOLO	ASST	SACKS	FF	FR	PD	TFL	INT
2010	MIA	1/1	1	1	0	0.0	0	0	0	1	0
2011	MIA	16/7	22	20	2	6.0	1	0	2	5	1
2012	MIA	16/12	35	26	9	5.0	0	0	2	12	0
2013	MIA	16/5	42	33	9	4.5	1	0	2	9	0
2014	MIA	16/16	29	23	6	1.0	1	1	5	3	0
2015	JAX	16/16	29	23	6	5.5	1	0	3	10	0
2016	JAX	5/5	9	6	3	1.0	0	0	0	0	0
NFL totals: 7 yrs.		86/62	167	132	35	23.0	4	1	14	40	1

CAREER HIGHS

	GAME	SEASON
Tackles:	6 (10/6/13 vs. BAL)	42 (2013)
Sacks:	2.0 (10/27/13 at N.E.)	6.0 (2011)
Forced fumbles:	1 (four times; last: 9/20/15 vs. MIA)	1 (2011, 2013-15)
Fumble recoveries:	1 (11/2/14 vs. S.D.)	1 (2014)
Passes defended:	2 (10/12/14 vs. G.B.)	5 (2014)
Tackles for loss:	4 (9/30/13 at N.O.)	12 (2012)
Interceptions:	1 (9/12/11 vs. N.E.)	1 (2011)

2016 GAME-BY-GAME STATISTICS

DATE	OPP	TKL	SOLO	ASST	ST	SACKS	FF	FR	PD	TFL
09/11	vs. Green Bay	5	3	2	0	1.0	0	0	0	0
09/18	at San Diego	0	0	0	0	0.0	0	0	0	0
09/25	vs. Baltimore					ina				
10/02	vs. Indianapolis					ina				
BYE WEEK										
10/16	at Chicago	3	2	1	0	0.0	0	0	0	0
10/23	vs. Oakland	0	0	0	0	0.0	0	0	0	0
10/27	at Tennessee					ina				
11/06	at Kansas City					ina				
11/13	vs. Houston	1	1	0	0	0.0	0	0	0	0
11/20	at Detroit									
11/27	at Buffalo									
12/04	vs. Denver									
12/11	vs. Minnesota									
12/18	at Houston									
12/24	vs. Tennessee									
01/01	at Indianapolis									
2016 totals:		9	6	3	0	1.0	0	0	0	0

PLAYER BIOS

77 PATRICK OMAMEH

OFFENSIVE LINEMAN
6-4 305 LBS.
MICHIGAN
BORN DECEMBER 29, 1989
COLUMBUS, OHIO
ACQ: FREE AGENT 2016
EXP: 4TH YEAR



TRANSACTIONS

Originally signed with San Francisco as an undrafted rookie on 5/7/13 ... Signed by Tampa Bay from San Francisco's practice squad on 10/11/13 ... Waived by Tampa Bay on 9/4/15 ... Claimed off waivers by Chicago on 9/6/15 ... Signed with Jacksonville as a free agent on 6/2/16

PRO (Games played/started - 40/32)

- 4th-year OG has spent time with Tampa Bay, Chicago and Jacksonville
- Began career as an undrafted free agent with San Francisco in 2013

2016 (w/ JAX - 9/6)

- **9/11 vs. G.B.:** Played five snaps on special teams in Jaguars debut
- **9/18 at S.D.:** Saw action at LT after **Kelvin Beachum** exited the game in the third quarter
- **9/25 vs. BAL:** Saw action on special teams
- **10/2 vs. IND:** Started as an extra offensive lineman and then played 58 snaps at LG after **Luke Joeckel's** knee injury
- **10/16 at CHI:** Started at LG
- **10/23 vs. OAK:** Started at LG
- **10/27 at TEN:** Started at LG
- **11/6 at K.C.:** Started at LG, helping the team rush for a season-high 205 yards
- **11/13 vs. HOU:** Started at LG

2015 (w/ CHI - 14/9)

Appeared in 14 games (9 starts) at RG

2014 (w/ T.B. - 16/16)

Started all 16 games at RG

- **9/7 vs. WAS:** Made NFL debut and his first career start
- **9/14 vs. STL:** Started at right guard helping pave the way for Bobby Rainey's 144-yard rushing day
- **12/28 vs. NO:** Helped pave the way for 183 rushing yards by the Buccaneers, the most the team had recorded since 2013 (11/17/13 vs. Atlanta)

2013 (w/ T.B. - 0/0)

Inactive all 16 games

COLLEGE (at Michigan 2008-12)

- Started 41-of-45 games at Michigan (2008-12), including every game his final three seasons
- Earned first-team All-Big Ten honors as a senior
- Named to the 2012 Allstate AFCA Good Works Team

PERSONAL

- Attended St. Francis De Sales High School (Columbus, Ohio)
- Earned first-team all-state honors as a senior
- Born Patrick Omameh on December 29, 1989 in Columbus, Ohio

PLAYER BIOS

78 JERMEY PARNELL

OFFENSIVE TACKLE

6-6 315 LBS.

MISSISSIPPI

BORN JULY 20, 1986

BLYTHEVILLE, ARKANSAS

ACQ: UNRESTRICTED FREE AGENT (DALLAS) 2015

EXP: 6TH YEAR



TRANSACTIONS

Originally signed by New Orleans as an undrafted rookie on 5/4/09 ... Waived on 9/4/09 ... Signed by New Orleans to the practice squad on 9/6/09 ... Waived on 9/4/10 ... Claimed off waivers by Miami on 9/5/10 ... Waived on 9/25/10 ... Signed by New Orleans to the practice squad on 9/28/10 ... Signed by Dallas to the 53-man roster on 10/24/10 ... Signed by Jacksonville as an unrestricted free agent on 3/11/15

PRO (Games played/started - 78/31)

- Sixth-year OT spent time with New Orleans, Miami and Dallas before signing with Jacksonville on 3/11/15
- Blocked for NFL's leading rusher RB **DeMarco Murray** in 2014 and did not allow a sack at RT
- Began career as an undrafted free agent with New Orleans in 2009

2016 (w/ JAX - 9/9)

- **9/11 vs. G.B.:** Started at RT in his 70th career game
- **9/18 at S.D.:** Started at RT
- **9/25 vs. BAL:** Started at RT
- **10/2 vs. IND:** Started at RT and played in all 72 offensive snaps, helping the team rush for 136 yards
- **10/16 at CHI:** Started at RT
- **10/23 vs. OAK:** Started at RT
- **10/27 at TEN:** Started at RT
- **11/6 at K.C.:** Started at RT, helping the team rush for a season-high 205 yards
- **11/13 vs. HOU:** Started at RT

2015 (w/ JAX - 15/15)

Played in 15 games with a career-high 15 starts at RT

- **9/13 vs. CAR:** Made his Jaguars debut at RT in team's season opener
- **9/20 vs. MIA:** Started at RT, helped the Jaguars rush for 123 yards and did not allow a sack
- **10/4 at IND:** Started at RT, helping RB **T.J. Yeldon** rush for 100+ yards
- **10/25 vs. BUF:** Started at RT, helping RB T.J. Yeldon rush for a season-high 115 yards
- **12/13 vs. IND:** Started at RT, helping the Jaguars rush for a season-high 154 yards

2014 (w/ DAL - 16/5)

Appeared in all 16 games with a career-high five starts at RT ... Also saw time on special teams and as extra OL in jumbo packages ... Had only one penalty for five yards ... Did not allow a sack ... Part of OL that ranked ninth in the NFL with 30 sacks allowed ... Blocked for Pro Bowl QB **Tony Romo** who led NFL in passer rating (113.2), completion percentage (69.9) and yards-per-attempt (8.52) ... Part of OL that blocked for NFL rushing leader RB **DeMarco Murray** who set franchise record with 1,845 rushing yards and NFL-high 2,261 yard from scrimmage ... Cowboys finished season ranked second in rushing yards per game (147.1)

- **10/19 vs. NYG:** Made first start of the season in place of OL **Doug Free** and blocked for DeMarco Murray's seventh consecutive 100-yard game, the first player in NFL history with seven straight 100-yard games to open a season
- **1/4 vs. DET:** Made postseason debut with a start at RT

2013 (w/ DAL - 16/1)

Played in all 16 games for the second consecutive season and made one start ... Saw most of his action in jumbo packages and on special teams

2012 (w/ DAL - 16/1)

Saw action in all 16 games for the first time in his career ... Rotated series at RT with Doug Free for the last two months of the season

- **11/22 vs. WAS:** Made first career start

2011 (w/ DAL - 6/0)

Saw action in six games, mainly on special teams

2010 (w/ MIA - 0/0; w/ DAL - 0/0)

Spent the preseason with New Orleans before he was waived on final cuts ... Was claimed off waivers by Miami on Sept. 5 and waived on Sept. 25 ... Signed by New Orleans to practice squad on Sept. 28 before he was signed to Dallas' 53-man roster on Oct. 14 ... Was inactive for all 12 games with the Cowboys

2009 (w/ NO - ps)

Spent the entire regular season on New Orleans' practice squad after signing as a rookie free agent

COLLEGE (at Mississippi, 2006-09)

- Played only one season of collegiate football
- Saw action as a senior for the first time since eighth grade and played in five games as a defensive lineman
- Was a four-year letterman for the Rebels basketball team
- Played in 30 games with seven starts as a senior, averaging 3.7 points and 3.3 rebounds while ranking second on the team with 22 blocked shots
- Majored in art

PERSONAL

- Attended Gosnell High School in Arkansas
- Two-time first-team all-state selection in basketball
- Averaged 21 points, 13 rebounds, five assists and four blocks a game as a senior
- Played summer basketball in China in 2005 and 2006, and also played AAU for the Arkansas Wings

PLAYER BIOS

51 PAUL POSLUSZNY



LINEBACKER

6-2 240 LBS.


PENN STATE

BORN OCTOBER 10, 1984

ALTIQUIPPA, PENNSYLVANIA

ACQ: UNRESTRICTED FREE AGENT (BUFFALO) 2011

EXP: 10TH YEAR



TRANSACTIONS

Originally drafted by Buffalo in the second round (34th overall) of the 2007 draft ... Signed by Jacksonville as an unrestricted free agent on 7/29/11

PRO (Games played/started - 122/122)

- Tenth-year LB has started 122 career games and is in his sixth season with the Jaguars
- Has registered 865 tackles as a Jaguar, the second-most in franchise history
- Voted to Pro Bowl in 2013
- Owns two of the four highest tackle totals in Jaguars history as he compiled 192 tackles in 2011, the fourth-most for a season

2016 (w/ JAX - 9/9)

- **9/11 vs. G.B.:** Made five tackles (four solo) at MLB in the team's season opener
- **9/18 at S.D.:** Started at MLB and tallied a team-high 11 tackles (six solo)
- **9/25 vs. BAL:** Posted a team-high 12 tackles (10 solo) and his 15th career INT
- **10/2 vs. IND:** Started at MLB and recorded seven tackles (five solo) and a tackle for a loss ... Posted his second career multi-sack game (1.5 sacks)
- **10/16 at CHI:** Led the team with 11 tackles (10 solo), including one tackle for loss
- **10/23 vs. OAK:** Finished second on the team with eight tackles (seven solo), including one tackle for loss
- **10/27 at TEN:** Finished third on the team with 10 tackles (six solo)
- **11/6 at K.C.:** Led the team with 10 tackles (six solo) and registered one QB hit
- **11/13 vs. HOU:** Started at MLB and tallied five tackles (four solo)

2015 (w/ JAX - 14/14)

Started and played in 14 games, missing two games because of ankle and hand injuries ... Led the team with 133 tackles (103 solo), the seventh time in the last eight seasons that he's tallied 100+ tackles ... Tied for the team lead (LB **Telvin Smith**) with 13 tackles for loss, the most by a Jaguars LB since LB **Kevin Hardy's** 13 tackles for loss in 1999 ... Tied a career-high with three INTs

- **9/13 vs. CAR:** In his 100th game and start, made nine tackles (eight solo) and recorded a 19-yard interception return in the second quarter
- **9/20 vs. MIA:** Made seven solo tackles and registered one QB hurry
- **9/27 at N.E.:** Made a game-high 18 tackles (14 solo)
- **10/18 vs. HOU:** Made 10 tackles (nine solo), including two tackles for loss
- **10/25 vs. BUF:** Made seven tackles (six solo), including one tackle for loss ... Added his 13th career interception
- **11/8 at NYJ:** Made seven tackles (three solo), including one tackle for loss
- **11/15 at BAL:** Was second on the team with 10 tackles (six solo) and recorded one pass defended
- **11/29 vs. S.D.:** Led the team with 11 tackles (11 solo), including a season-high three tackles for loss
- **12/6 at TEN:** Led the team with 13 tackles (10 solo), including two tackles for loss ... Exited the game in the fourth quarter with a hand injury
- **12/20 vs. ATL:** Tallied a team-high 10 tackles (nine solo), including two tackles for loss, one interception and one pass defended
- **12/27 at N.O.:** Posted nine tackles (seven solo), and 1.0 sack and one pass defended
- **1/3 at HOU:** Started at MLB and made 10 tackles (four solo)

2014 (w/ JAX - 7/7)

Started the first seven games at MLB before suffering a season-ending torn pectoral muscle on Oct. 19 vs. Cleveland ... Ranked fifth on the club with 69 tackles (47 solo), two sacks, one pass defended, two tackles for loss, three QB hits and one fumble recovery

- **9/7 at PHI:** Started at MLB in season-opener and paced team with 12 tackles (11 solo) ... Left the game in the third quarter with a knee injury but returned to the game
- **9/14 at WAS:** Ranked second on the team with seven tackles (four solo)
- **9/21 at IND:** Led team with 11 tackles (seven solo)
- **9/28 at S.D.:** Registered a game-high 11 tackles (9 solo)
- **10/5 vs. PIT:** Totaled a team-high 12 tackles (nine solo) along with one sack, one tackle for loss, one QB hit and a pass defended
- **10/19 vs. CLE:** Registered a game-high 12 tackles (five solo) along with one sack, one tackle for loss, one QB hit and one fumble recovery ... Suffered a torn pectoral muscle in the second half
- **10/21:** Placed on injured reserve

2013 (w/ JAX - 15/15)

Replaced injured LB **NaVarro Bowman** on the Pro Bowl roster ... Started 15 games at LB and led the Jaguars for the third consecutive season with 161 tackles (121 solo) and tied for team lead with two INTs ... The 161 tackles ranked second in the NFL ... Added a career-high 3.0 sacks and 10 passes defended along with six tackles for loss, two forced fumbles, one fumble recovery and seven QB pressures ... Played 1,038 snaps, the second-most on the team

- **9/15 at OAK:** Posted nine tackles, one sack, one QB hit and one pass defended ... Sacked QB **Terrelle Pryor** in the fourth quarter
- **9/22 at SEA:** Registered a game-high 12 tackles (five solo) along with an INT, one tackle for loss and one pass defended ... Intercepted QB **Russell Wilson** in the third quarter to set up a Jaguars TD
- **10/13 at DEN:** Intercepted QB **Peyton Manning** with 36 seconds remaining in the first half and returned it 59 yards for his first career TD ... Marked the fourth-longest return in team history and longest by a LB
- **10/20 vs. S.D.:** Totaled a season-high 14 tackles (13 solo)
- **10/27 vs. S.F.:** Made a team-high 12 tackles (10 solo)
- **11/10 at TEN:** Forced a fumble of RB **Chris Johnson** on the first play from scrimmage and recovered it to set up a Jaguars TD
- **11/17 vs. ARI:** Inactive (concussion), marking first missed game as a Jaguar
- **11/24 at HOU:** Returned to the lineup and posted a game-high 14 tackles (11 solo) along with two tackles for loss, one QB hit and one pass defended
- **12/1 at CLE:** Paced team with 11 tackles (seven solo), two tackles for loss, a half sack, one QB hit and one pass defended. Split a sack with DE **Jason Babin** in the third quarter
- **12/5 vs. HOU:** Posted double-digit tackles for the third straight game, finishing with a team-high 13 stops (10 solo) along with one tackle for loss and one QB hit
- **12/15 vs. BUF:** Led team with 13 tackles (nine solo) including a sack of QB **E.J. Manuel** in the first quarter ... Set single-season career-high for sacks (2.5)
- **12/22 vs. TEN:** Tallied a game-high 13 tackles (10 solo), his fifth straight game with double-digit tackles ... Split a sack of QB **Ryan Fitzpatrick** with DT **Abry Jones** in the first quarter

2012 (w/ JAX - 16/16)

Started all 16 games for the second consecutive season and third time overall ... Led team with a single-season franchise record 231 tackles, surpassing the previous mark of 230 set by LB **Hardy Nickerson** in 2001 ... Matched his career-high two sacks and three INTs ... Added two forced fumbles and four passes defended ... Had double-digit tackles in 15 of 16 games

- **9/9 at MIN:** Registered 16 tackles (10 solo) with one tackle for loss
- **9/16 vs. HOU:** Logged 17 tackles (10 solo) with one tackle for loss
- **9/23 at IND:** Intercepted a QB **Andrew Luck** pass in the third quarter and returned it 13 yards before a lateral to S **Dawan Landry** added nine yards
- **11/4 vs. DET:** Led team with 17 tackles (12 solo)
- **11/18 at HOU:** Forced an RB **Arian Foster** fumble in the third quarter, intercepted QB **Matt Schaub** in the fourth quarter and finished with a team-high 18 tackles
- **11/25 vs. TEN:** Caused a RB **Chris Johnson** fumble in the fourth quarter
- **12/2 at BUF:** Intercepted QB **Ryan Fitzpatrick** in the second quarter and made a team-high 13 tackles (five solo) with two QB pressures
- **12/9 vs. NYJ:** Totaled a team-high 17 tackles (10 solo)
- **12/16 at MIA:** Registered a career-high 21 tackles (15 solo), tied for the fifth-most in franchise history
- **12/23 vs. N.E.:** Had 11 tackles (eight solo) with two QB pressures
- **12/30 at TEN:** Totaled 13 tackles (nine solo) with a career-high two sacks, two tackles for loss and one pass defended

2011 (w/ JAX - 16/16)

Started all 16 games at MLB in his first season with the Jaguars ... Led club with 192 tackles (132 solo) and ranked second with nine tackles for loss ... The 192 tackles ranked as second-most in franchise history and marked his fourth straight season with 100-plus tackles ... Tied for the team-lead with two INTs ... Added seven QB pressures, one forced fumble, two passes defended and two sacks ... Played major role on defense that ranked sixth in the NFL (313.0-yard average), the highest ranking for the club since 2006 (2nd) ... Recorded double-digit tackles in 11 of 16 games

- **9/11 vs. TEN:** Did not miss a snap and had four tackles and one pass defended in his Jaguars debut
- **9/18 at NYJ:** Led team with 14 tackles
- **10/2 vs. N.O.:** Posted a team-high 16 tackles (13 solo) along with one sack, one tackle for loss and one pass defended
- **10/9 vs. CIN:** Tallied a team-high 15 tackles while not missing a snap
- **10/16 at PIT:** Returned to home state and registered a career-high 19 tackles and one tackle for loss
- **10/30 at HOU:** Paced team with 15 tackles (eight solo), one tackle for loss and one QB pressure
- **11/13 at IND:** Intercepted QB **Curtis Painter** in the fourth quarter and split a sack with DL **John Chick** of Painter in the second quarter ... Totaled 11 tackles (eight solo) and one tackle for loss
- **11/20 at CLE:** Split a sack with DL **Matt Roth** in the third quarter and led team with 13 tackles (six solo)
- **11/27 vs. HOU:** Forced a fumble by RB **Arian Foster** in the first quarter that was scooped up by CB **Ashton Youboty** and returned 38 yards for a TD
- **12/11 vs. T.B.:** Intercepted QB **Josh Freeman** in the third quarter and paced team with 12 tackles
- **1/1 vs. IND:** Compiled six tackles before leaving game with a shoulder injury

PLAYER BIOS

2010 (w/ BUF - 14/14)

Started 13 games at MLB ... Led team with career-high 140 tackles (95 solo) along with a career-high two sacks, five QB pressures and three passes defended ... Had eight double-digit tackle games

- **9/12 vs. MIA:** Opened season with eight tackles, one tackle for loss and second career sack
- **10/10 vs. JAX:** Led team with 13 tackles
- **10/31 at K.C.:** Registered a career-high 18 tackles along with one QB hit and one pass defended
- **12/5 at MIN:** Paced team with 15 tackles including two tackles for loss and a sack

2009 (w/ BUF - 12/12)

Started 12 games at MLB ... Voted team captain ... Totaled 115 tackles (92 solo), one sack, three INTs, four passes defended and three forced fumbles ... Tied for second among NFL LBs with three INTs and was first Bills LB with three INTs in a season since 2006

- **10/18 at NYJ:** Returned from injury and recorded nine tackles, one tackle for loss, one QB hit and an INT ... Intercepted QB **Mark Sanchez** in overtime which led to the game-winning FG
- **11/1 vs. HOU:** Forced a fumble and accumulated nine tackles
- **12/3 vs. NYJ:** Recorded first career sack which included a forced fumble
- **12/20 vs. N.E.:** Tied for a team-high with nine tackles on and had an INT in the first quarter ... Became first Bills LB to post INTs in consecutive games since LB **Bryce Paup** in 1995

2008 (w/ BUF - 16/16)

Started all 16 games ... Led team with 129 tackles (90 solo) ... Added four QB pressures, one INT, seven passes defended, one forced fumble and one fumble recovery

- **9/7 vs. SEA:** Opened season with seven tackles
- **9/14 vs. OAK:** Recovered first career fumble
- **9/28 at STL:** Led the team in tackles with 12
- **10/26 at MIA:** Recorded first career forced fumble
- **12/14 at NYJ:** Registered first career INT

2007 (w/ BUF - 3/3)

Started three games as a rookie before suffering a season-ending forearm injury in week three ... Became first Bills rookie MLB to start the season-opener since Shane Conlan in 1987

- **9/9 vs. DEN:** Started first career game and tied for team lead with 11 tackles
- **9/16 at PIT:** Led team in tackles with 12
- **9/23 at N.E.:** Totaled three tackles before leaving game with an arm injury

COLLEGE (at Penn State, 2003-06)

- Finished career with a school-record 372 tackles
- Started 37 of 44 games
- First player ever to record 100-plus tackles three times in a college career
- Two-time winner of the Bednarik Award for best defensive player in the nation, joining Pat Fitzgerald of Northwestern as the only players to win the award twice
- Won Dick Butkus Award for nation's top LB as a junior
- Selected as first-team All-America by the Associated Press, Walter Camp, and the NFL Draft Report
- Graduated in three and a half years with a degree in finance

PERSONAL

- Married (Elizabeth Johnson) with one daughter, London Noelle
- Attended Hopewell High (Pa.) where he lettered in football, basketball and baseball
- Led team to WPIAL and Pennsylvania Class AAA championships as a senior
- Served as team captain
- Totaled 88 tackles and six sacks at LB and set school records with 1,575 rushing yards and 15 TDs as RB
- Named Pittsburgh Post-Gazette, Pittsburgh Tribune-Review and Pittsburgh Athletic Association Player of the Year as senior
- Graduated 17th in his class of 220 with a 3.8 GPA
- Went on a 10-day trip to Iraq to visit military troops in January 2008
- Brother, Stan, played baseball at West Virginia
- Younger brother, David, played football at Notre Dame
- Interned at UBS Financial Services in Pittsburgh during 2010 offseason
- Full name: Paul Michael Posluszny, pronounced puz-LUZ-nee.



REGULAR SEASON CAREER STATISTICS

YEAR	TEAM	GP/GS	TKL	SOLO	ASST	ST	SACKS	FF	FR	PD
2007	BUF	3/3	26	20	6	1	0.0	0	0	0
2008	BUF	16/16	129	90	39	0	0.0	1	1	7
2009	BUF	12/12	110	87	23	0	1.0	3	0	4
2010	BUF	14/14	151	103	48	0	2.0	0	0	3
2011	JAX	16/16	192*	132*	*60	0	2.0	1	0	2
2012	JAX	16/16	231*	152*	79	0	2.0	2	0	4
2013	JAX	15/15	161*	121*	40	0	3.0	1	1	9
2014	JAX	7/7	69	47	22	0	2.0	0	1	1
2015	JAX	14/14	133*	103*	30	0	1.0	0	0	6
2016	JAX	9/9	79	58	21	0	1.5	0	0	1
NFL totals: 10 yrs.		122/122	1,281	913	368	1	14.5	8	3	37

* team leader

INTERCEPTIONS

YEAR	TEAM	NO	YDS	AVG	LG	TD
2007	BUF	0	0	0.0	0	0
2008	BUF	1	9	9.0	9	0
2009	BUF	3	20	6.7	17	0
2010	BUF	0	0	0.0	0	0
2011	JAX	2	2	1.0	2	0
2012	JAX	3	20	6.7	13	0
2013	JAX	2	69	34.5	59t	1
2014	JAX	0	0	0.0	0	0
2015	JAX	3	25	8.3	19	0
2016	JAX	1	0	0.0	0	0
NFL totals: 10 yrs		15	145	11.6	59t	1



CAREER HIGHS

	GAME	SEASON
Tackles:	21 (12/16/12 vs. MIA)	231 (2012)
Sacks:	2.0 (12/30/12 at TEN)	3.0 (2013)
Forced fumbles:	1 (eight times, last: 11/10/13 at TEN)	3 (2009)
Fumble recoveries:	1 (three times, last: 10/19/14 vs. CLE)	1 (2008, 2013-14)
Passes defended:	3 (10/6/13 at STL)	9 (2013)
Interceptions:	1 (15 times, last: 9/25/16 vs. BAL)	3 (2009, 12, 15)



2016 GAME-BY-GAME STATISTICS

DATE	OPP	TKL	SOLO	ASST	TFL	SACKS	ST	FF	FR	INT	PD
09/11	vs. Green Bay	5	4	1	0	0.0	0	0	0	0	0
09/18	at San Diego	11	6	5	0	0.0	0	0	0	0	0
09/25	vs. Baltimore	12	10	2	0	0.0	0	0	0	1	1
10/02	vs. Indianapolis	7	5	2	1	1.5	0	0	0	0	0
BYE WEEK											
10/16	at Chicago	11	10	1	1	0.0	0	0	0	0	0
10/23	vs. Oakland	8	7	1	1	0.0	0	0	0	0	0
10/27	at Tennessee	10	6	4	0	0.0	0	0	0	0	0
11/06	at Kansas City	10	6	4	0	0.0	0	0	0	0	0
11/13	vs. Houston	5	4	1	0	0.0	0	0	0	0	0
11/20	at Detroit										
11/27	at Buffalo										
12/04	vs. Denver										
12/11	vs. Minnesota										
12/18	at Houston										
12/24	vs. Tennessee										
01/01	at Indianapolis										
2016 totals:		79	58	21	3	1.5	0	0	0	1	1



2015 GAME-BY-GAME STATISTICS

DATE	OPP	TKL	SOLO	ASST	TFL	SACKS	ST	FF	FR	INT	PD
09/13	vs. Carolina	9	8	1	0	0.0	0	0	0	1	2
09/20	vs. Miami	7	7	0	0	0.0	0	0	0	0	0
09/27	at New England	18	14	4	0	0.0	0	0	0	0	0
10/04	at Indianapolis	5	4	1	1	0.0	0	0	0	0	0
10/11	at Tampa Bay					ina					
10/18	vs. Houston	10	9	1	2	0.0	0	0	0	0	0
10/25	vs. Buffalo	7	6	1	1	0.0	0	0	0	1	1
BYE WEEK											
11/08	at N.Y. Jets	7	3	4	1	0.0	0	0	0	0	0
11/15	at Baltimore	10	6	4	0	0.0	0	0	0	0	1
11/19	vs. Tennessee	7	7	0	0	0.0	0	0	0	0	0
11/29	vs. San Diego	11	11	0	3	0.0	0	0	0	0	0
12/06	at Tennessee	13	10	3	2	0.0	0	0	0	0	0
12/13	vs. Indianapolis					ina					
12/20	vs. Atlanta	10	9	1	2	0.0	0	0	0	1	1
12/27	at New Orleans	9	5	4	1	1.0	0	0	0	0	1
01/03	at Houston	10	4	6	0	0.0	0	0	0	0	0
2015 totals:		133	103	30	13	1.0	0	0	0	3	6

PLAYER BIOS



2007 GAME-BY-GAME STATISTICS

DATE	OPP	TKL	SOLO	ASST	TFL	SACKS	ST	FF	FR	INT	PD
09/09	vs. Denver	11	9	2	0	0.0	0	0	0	0	0
09/16	at Pittsburgh	12	8	4	0	0.0	0	0	0	0	0
09/23	at New England	3	3	0	0	0.0	0	0	0	0	0
09/30	vs. N.Y. Jets					IR					
10/08	vs. Dallas					IR					
	BYE WEEK										
10/21	vs. Baltimore					IR					
10/28	at N.Y. Jets					IR					
11/04	vs. Cincinnati					IR					
11/11	at Miami					IR					
11/18	vs. New England					IR					
11/25	at Jacksonville					IR					
12/02	at Washington					IR					
12/09	vs. Miami					IR					
12/16	at Cleveland					IR					
12/23	vs. N.Y. Giants					IR					
12/30	at Philadelphia					IR					
2007 totals:		26	20	6	0	0.0	0	0	0	0	0

PLAYER BIOS

52 HAYES PULLARD III

LINEBACKER

6-0 236 LBS.

SOUTHERN CALIFORNIA

BORN APRIL 18, 1992

LOS ANGELES, CALIFORNIA

ACQ: PRACTICE SQUAD (CLEVELAND) 2015

EXP: 2ND YEAR



TRANSACTIONS

Originally drafted by Cleveland in the seventh round (219th overall) of the 2015 Draft ... Waived on 9/5/15 ... Signed by Cleveland to the practice squad on 9/6/15 ... Signed from practice squad to Jacksonville's active roster on 10/28/15

PRO (Games played/started - 17/2)

• Second-year LB spent the first part of his rookie season on Cleveland's practiced squad before signing with Jacksonville and playing in eight games with two starts

2016 (w/ JAX - 9/0)

- **9/11 vs. G.B.:** Saw action on special teams in team's season opener
- **9/18 at S.D.:** Saw action at LB, making two stops (one solo), and on special teams
- **9/25 vs. BAL:** Saw action on special teams
- **10/2 vs. IND:** Saw action on special teams
- **10/16 at CHI:** Saw action on special teams and posted one special teams tackle
- **10/23 vs. OAK:** Saw action on special teams and on defense
- **10/27 at TEN:** Played three snaps at LB and assisted on one special teams tackle
- **11/6 at K.C.:** Saw action on special teams
- **11/13 vs. HOU:** Saw two snaps at LB and action on special teams

2015 (w/ CLE - ps: w/ JAX - 8/2)

Spent the first seven weeks of the 2015 season on Cleveland's practice squad ... Played eight games with two starts at WLB and totaled 19 tackles (13 solo), including one tackle for loss ... Added five special teams tackles

- **11/15 at BAL:** Made his Jaguars debut on special teams
- **11/29 vs. S.D.:** Saw action on special teams, recording the Jaguars' first blocked punt since 9/8/13 and a special teams tackle
- **12/20 vs. ATL:** Saw action at LB, making two tackles (two solo), and made one special teams tackle
- **12/27 at N.O.:** Recorded his first career start in place of injured LB Telvin Smith ... Tied for the team lead with nine tackles (seven solo), including one tackle for loss
- **1/3 at HOU:** Started at WLB and made eight tackles (four solo)

COLLEGE (at Southern California, 2010-14)

- Started all but one of his 52 career games played at USC
- Totaled 377 career tackles, 17 passes defended, six sacks, three forced fumbles and three interceptions
- Earned All-Pac-12 honors all four years
- Team captain as a junior
- Led the team in total tackles for three seasons, becoming the first player to do so since 1979
- As a senior in 2014, was a semifinalist for the Butkus Award, given to the top linebacker in the nation
- Recipient of USC's Trojan Commitment Award
- Graduated from USC with a degree in policy, planning and development

PERSONAL

- Attended Crenshaw High School in Los Angeles
- Totaled 66 tackles, two sacks, one interception, one pass defended, one forced fumble and one fumble recovery
- Carried 63 times for 507 yards and nine TDs at running back
- Also played basketball and ran track
- Given name is Hayes Joseph Pullard III
- Native of Los Angeles
- Father, Hayes Jr., played for the Los Angeles Lakers
- Uncle, Robert, competed as a pole vaulter in the 1976 Olympics

REGULAR SEASON CAREER STATISTICS

YEAR	TEAM	GP/PS	TKL	SOLO	ASST	TFL	SACKS	ST	FF	FR	INT	PD
2015	JAX	8/2	19	13	6	1	0.0	5	0	0	0	0
2016	JAX	9/0	2	1	2	0	0.0	3	0	0	0	0
Career totals:		17/2	21	14	8	1	0.0	8	0	0	0	0

Additional statistics: One blocked punt (11/29/15 vs. S.D.)

2016 GAME-BY-GAME STATISTICS

DATE	OPP	TKL	SOLO	ASST	TFL	SACKS	ST	FF	FR	INT	PD
09/11	vs. Green Bay	0	0	0	0	0.0	0	0	0	0	0
09/18	at San Diego	2	1	1	0	0.0	0	0	0	0	0
09/25	vs. Baltimore	0	0	0	0	0.0	0	0	0	0	0
10/02	vs. Indianapolis	0	0	0	0	0.0	1	0	0	0	0
BYE WEEK											
10/16	at Chicago	0	0	0	0	0.0	1	0	0	0	0
10/23	vs. Oakland	0	0	0	0	0.0	0	0	0	0	0
10/27	at Tennessee	0	0	0	0	0.0	1	0	0	0	0
11/06	at Kansas City	0	0	0	0	0.0	0	0	0	0	0
11/13	vs. Houston	0	0	0	0	0.0	0	0	0	0	0
11/20	at Detroit										
11/27	at Buffalo										
12/04	vs. Denver										
12/11	vs. Minnesota										
12/18	at Houston										
12/24	vs. Tennessee										
01/01	at Indianapolis										
2016 totals:		2	1	1	0	0.0	3	0	0	0	0

Additional statistics: Three special teams tackles in 2016

2015 GAME-BY-GAME STATISTICS

DATE	OPP	TKL	SOLO	ASST	TFL	SACKS	ST	FF	FR	INT	PD
BYE WEEK											
11/08	at N.Y. Jets					ina					
11/15	at Baltimore	0	0	0	0	0.0	0	0	0	0	0
11/19	vs. Tennessee	0	0	0	0	0.0	2	0	0	0	0
11/29	vs. San Diego	0	0	0	0	0.0	1	0	0	0	0
12/06	at Tennessee	0	0	0	0	0.0	0	0	0	0	0
12/13	vs. Indianapolis	0	0	0	0	0.0	1	0	0	0	0
12/20	vs. Atlanta	2	2	0	0	0.0	1	0	0	0	0
12/27	at New Orleans	9	7	2	1	0.0	0	0	0	0	0
01/03	at Houston	8	4	4	0	0.0	0	0	0	0	0
2015 totals:		19	13	6	1	0.0	5	0	0	0	0

Additional statistics: One blocked punt (11/29/15 vs. S.D.)

PLAYER BIOS

20

JALEN RAMSEY



CORNERBACK

6-2 209 LBS.

FLORIDA STATE

BORN OCTOBER 24, 1994

SMYRNA, TENNESSEE

ACQ: 1ST ROUND OF 2016 DRAFT (5TH)

EXP: ROOKIE

TRANSACTIONS

- Originally drafted by Jacksonville in the first round (fifth overall) of the 2016 draft

PRO (Games played/started - 9/9)

Made NFL and Jaguars debut in Week 1 of the 2016 season

2016 (w/ JAX - 9/9)

- 9/11 vs. G.B.:** Started at CB and made three tackles (two solo) in NFL debut
- 9/18 at S.D.:** Started at CB and made six solo tackles and one tackle for loss
- 9/25 vs. BAL:** Started at RCB and made five tackles (four solo)
- 10/2 vs. IND:** Started at RCB and registered four solo tackles
- 10/16 at CHI:** Started at RCB and posted two solo tackles and the game-clinching pass defended on fourth down with 1:03 remaining in the fourth quarter ... Limited Bears WR **Alshon Jeffrey** to one catch for three yards on six targets in the second half
- 10/23 vs. OAK:** Started at RCB and registered two solo tackles
- 10/27 at TEN:** Started at RCB and recorded eight tackles (four solo)
- 11/6 at K.C.:** Started at RCB and recorded two tackles (one solo)
- 11/13 vs. HOU:** Started at RCB and led the team with six solo tackles

COLLEGE (at Florida State, 2013-15)

- Started all 41 games in three years at Florida State
- Finished career with 180 tackles (119 solo), 15.5 tackles for loss, 5.0 sacks, three forced fumbles, two fumble recoveries, 23 passes defended and three INTs
- Decided to forgo his final year of eligibility in 2016 and declare for the NFL Draft
- Became Florida State's 36th consensus All-American
- All-ACC First Team, AFCA First Team All-America, Walter Camp First Team All-America, ESPN.com First Team All-America as a senior
- Started all 14 games for the Seminoles' third-ranked defense (281.4) and the nation's top pass defense (156.6) as a CB and FS in 2013

PERSONAL

- Attended Brentwood Academy (Tenn.), where he was rated a five-star prospect by both Rivals.com and Scout.com and a four-star according to ESPN and 247Sports
- U.S. Army All-America selection
- Twitter handle is @jalenramsey

REGULAR SEASON CAREER STATISTICS

YEAR	TEAM	GP/PS	TKL	SOLO	ASST	TFL	SACKS	ST	FF	FR	INT	PD
2016	JAX	9/9	38	31	7	1	0.0	0	0	0	0	1
Career totals:		9/9	38	31	7	1	0.0	0	0	0	0	1

2016 GAME-BY-GAME STATISTICS

DATE	OPP	TKL	SOLO	ASST	TFL	SACKS	ST	FF	FR	INT	PD
09/11	vs. Green Bay	3	2	1	0	0.0	0	0	0	0	0
09/18	at San Diego	6	6	0	1	0.0	0	0	0	0	0
09/25	vs. Baltimore	5	4	1	0	0.0	0	0	0	0	0
10/02	vs. Indianapolis	4	4	0	0	0.0	0	0	0	0	0
BYE WEEK											
10/16	at Chicago	2	2	0	0	0.0	0	0	0	0	1
10/23	vs. Oakland	2	2	0	0	0.0	0	0	0	0	0
10/27	at Tennessee	8	4	4	0	0.0	0	0	0	0	0
11/06	at Kansas City	2	1	1	0	0.0	0	0	0	0	0
11/13	vs. Houston	6	6	0	0	0.0	0	0	0	0	0
11/20	at Detroit										
11/27	at Buffalo										
12/04	vs. Denver										
12/11	vs. Minnesota										
12/18	at Houston										
12/24	vs. Tennessee										
01/01	at Indianapolis										
2016 totals:		38	31	7	1	0.0	0	0	0	0	1

PLAYER BIOS

64

CHRIS REED

OFFENSIVE LINEMAN
6-5 300 LBS.
MINNESOTA STATE-MANKATO
BORN JULY 22, 1992
OMAHA, NEBRASKA
ACQ: FREE AGENT 2015
EXP: 1ST YEAR



TRANSACTIONS

Originally signed by Jacksonville as a rookie free agent on 5/8/15 ... Signed to practice squad on 9/6/15

PRO (Games played/started - 6/1)

Spent his rookie season on the practice squad

2016 (w/ JAX - 6/1)

- **9/11 vs. G.B.:** Inactive for the team's season opener
- **9/18 at S.D.:** Inactive
- **9/25 vs. BAL:** Earned his first career start at LG
- **10/2 vs. IND:** Inactive
- **10/16 at CHI:** Played two snaps at G and saw action on special teams
- **10/23 vs. OAK:** Made his second consecutive appearance
- **10/27 at TEN:** Saw action on special teams
- **11/6 at K.C.:** Saw action on special teams
- **11/13 vs. HOU:** Saw action on special teams

2015 (w/ JAX - ps)

Spent season on the team's practice squad

COLLEGE (at Minnesota State, 2010-14)

- Four-year letterman appeared in 48 games in his career
- Started in all 15 games as a senior in 2014
- Helped school rush for 3,625 yards and pass for 3,079 yards, compiling 82 total TDs
- Selected as D2Football.com first-team All-America, first-team NSIC South Division All-Conference and second-team Don Hansen All-Super Region Three
- Also participated on the school's indoor and outdoor track teams and qualified for the 2011 NCAA Division II National Championships in shot put
- Eleven-time NCAA Division II Track & Field All-American
- Two-time NCAA Division II champion in outdoor shot put (2013 and 2014)
- Holds Minnesota State record in indoor shot put (65'010.5") & outdoor shot put (65'-7")
- Holds Minnesota State record in indoor weight throw (67'-7.5") and outdoor hammer throw (215'-11")

PERSONAL

- Three-year starter at Omaha Central (Neb.) High School
- Also attended Spirit Lake (Iowa) High School for one year
- Honorable mention All-State selection
- Stand-out athlete in track and field and won the State Title twice for Nebraska
- Named the state's Field Athlete of the Year in 2009
- Son of Chuck Reed and Anne McCormick
- Majored in psychology with a minor in coaching

PLAYER BIOS

15 ALLEN ROBINSON

WIDE RECEIVER

6-3 215 LBS.

PENN STATE

BORN AUGUST 24, 1993

SOUTHFIELD, MICHIGAN

ACQ: 2ND ROUND OF 2014 DRAFT (61ST)

EXP: 3RD YEAR



- **1/3 at HOU:** Caught five receptions for 108 yards

2014 (w/ JAX - 10/8)

- Played in 10 games with eight starts, missing the final six games with a foot injury
- Finished with 48 receptions for 548 yards and two TDs, tied for the fourth-most receptions by a Jaguars rookie
- Was ranked tied for first among rookies in receptions at time of his injury and fourth in receiving yards

- **9/7 at PHI:** Made NFL debut and had one reception
- **9/14 at WAS:** Led the team with 75 yards on four receptions including a 54-yard grab in the fourth quarter
- **9/21 at IND:** Made first career start and led the team with seven receptions for 79 yards (11.3 avg.) including a 21-yard reception
- **10/5 vs. PIT:** Started at WR and produced a team-high five catches for 51 yards (10.2 avg.) with a long of 17
- **10/12 at TEN:** Had 68 yards on eight receptions, his fourth straight game with at least five catches
- **10/19 vs. CLE:** Started at WR and led the team with 60 yards on four receptions including a 31-yard touchdown catch in the second quarter for his first career score ... Snapped a streak of four straight games with five or more receptions
- **10/26 vs. MIA:** Started at WR and scored a touchdown in his second consecutive game, hooking up with QB **Blake Bortles** for a 48-yard score in the fourth quarter ... Led team with five catches for career-high 82 yards
- **11/9 vs. DAL:** Started at WR and was targeted a team-high 10 times, finishing with five catches for 60 yards (12.0 avg.) with a long of 31 yards
- **11/17:** Was placed on injured reserve with a foot injury ... Had surgery on Nov. 22

TRANSACTIONS

Originally drafted by Jacksonville in the second round (61st overall) of the 2014 draft

PRO (Games played/started - 35/33)

- Third-year WR has played in 35 games with 33 starts
- His 14.3 career yards per reception avg. ranks second in franchise history
- Since Week 1 of the 2015 season, Robinson's 19 receiving TDs are the most in the NFL
- Has caught 14 TDs since 2015, tied for the most in the NFL during that span (SEA's **Doug Baldwin** and NYJ's **Brandon Marshall**)
- Has registered multiple TD receptions in four games, tied for the second-most in franchise history (**Jimmy Smith**, seven)

2016 (w/ JAX - 9/9)

- **9/11 vs. G.B.:** Made six catches for 72 yards in team's season opener
- **9/18 at S.D.:** Had three catches for 54 yards (18.0 avg.)
- **9/25 vs. BAL:** Posted seven receptions for 57 yards (8.1 rec. avg.) and two TDs
- **10/2 vs. IND:** Recorded five receptions for 55 yards (11.0 rec. avg.) and one TD
- **10/16 at CHI:** Had three catches for 49 yards (16.3) avg.
- **10/23 vs. OAK:** Caught two passes for nine yards
- **10/27 at TEN:** Finished second on the team with six receptions for 70 yards
- **11/6 at K.C.:** Had a team-high seven receptions for 76 yards and one TD
- **11/13 vs. HOU:** Registered nine receptions for 107 yards (11.9 rec. avg.) and one TD for his first 100-yard game of the season

2015 (w/ JAX - 16/16)

- Participated in 2016 Pro Bowl on January 31, 2016
- Named Jaguars 2015 Ed Block Courage Award winner, voted on by teammates for serving as role model of inspiration, sportsmanship and courage, after rebounding from season-ending injury in 2014
- Led the team with 80 receptions, 1,400 receiving yards and 14 receiving TDs
- Set the Jaguars' single season receiving TD record (14) and became their first 1,000-yard receiver since 2005 (WR **Jimmy Smith**)
- Joined TE **Mercedes Lewis** (10 in 2010) and WR **Reggie Williams** (10 in 2007) as the only players in franchise history to produce 10-plus receiving TDs in a single season
- Became the third Jaguars player to post 1,000 receiving yards in a single season (**Jimmy Smith**, nine times; **Kennan Cardell**, four times)
- Joins N.E.'s **Rob Gronkowski** (1,327-17) in 2011 and MIN's **Randy Moss** (1,313-17) in 1998 as the only three players age 22 or younger to have registered at least 1,200 receiving yards and 14 TDs in a single season
- Led the league with 31 receptions of 20-plus yards
- Joins teammate **Allen Hurns** as the first Jaguars duo to each record 1,000-plus receiving yards in the same season since **Keenan Cardell** (1,110) and **Jimmy Smith** (1,373) in 2011
- Joins **Demaryius Thomas** (2013), **Calvin Johnson** (2007), **Randy Moss** (2000, 2003, 2007), **Muhsin Muhammad** (2004), **Marvin Harrison** (2000-01), **Terrell Owens** (2001), **Antonio Freeman** (1998), **Herman Moore** (1995) and **Jerry Rice** (1986, 1989, 1993, 1995) as the only players in NFL history to have posted at least 80 receptions, 1,400 receiving yards and 14 receiving TDs in a single season
- **9/20 vs. MIA:** Had a team-high six receptions for a career-high 155 yards (25.7 avg.) and two TDs, the most receiving yards by a Jaguars player since WR **Justin Blackmon** had 190 yards on 10/13/13 at Denver ... Became the Jaguars' third player to ever total 150-plus receiving yards and multiple receiving TDs in a single game, joining **Jimmy Smith** (9/10/00) and **Keenan Cardell** (12/7/97)
- **10/11 at T.B.:** Caught seven passes for 72 yards (10.3 rec. avg.) and two TDs
- **10/18 vs. HOU:** Had six receptions for 86 yards (14.3 rec. avg.) and one TD
- **10/25 vs. BUF:** Had six receptions for 98 yards (16.3 rec. avg.) and one TD
- **11/8 at NYJ:** Had six receptions for 121 yards (20.2 rec. avg.)
- **11/15 at BAL:** Had five receptions for 51 yards (10.2 rec. avg.) and one TD
- **11/19 vs. TEN:** Had five receptions for 113 yards (22.6 rec. avg.)
- **11/29 vs. S.D.:** Had five receptions for 56 yards (11.2 rec. avg.) and one TD
- **12/6 at TEN:** Registered single-game career highs in receptions (10) and receiving TDs (three) and totaling the second-most single-game receiving yards (153) of his NFL career ... Became the second player in franchise history to record three receiving TDs in a single game (also **Jimmy Smith** on 10/10/00 at Baltimore)
- **12/13 vs. IND:** Had one reception, a four-yard TD in the third quarter
- **12/20 vs. ATL:** Recorded three receptions for 57 yards (19.0 rec. avg.) for one TD
- **12/27 at N.O.:** Caught six passes for 151 yards (25.1 rec. avg.) and one TD, a 90-yard score from QB **Blake Bortles** ... The 90-yard reception was the longest play from scrimmage in Jaguars history and the longest pass play in the NFL this season

COLLEGE (at Penn State, 2011-13)

- Played in 35 games with 24 starts at Penn State
- Finished career with 177 receptions for 2,474 yards (14.0 avg.) with 17 TDs
- Ranked second in school history for career receptions, topped by only Deon Butler (179, 2005-08), third in receiving yards and fourth in TDs
- Two-time Big Ten Conference Receiver of the Year and earned first-team All-Big Ten honors in back-to-back seasons
- Was just the third WR in school history to earn first-team All-American honors
- Led Big Ten in receptions and receiving yards in each of his last two seasons

PERSONAL

- Attended Orchard Lake St. Mary's Preparatory School (Mich.)
- Led team to Michigan Division III state championship game as a senior
- Had 44 receptions for 720 yards and 10 TDs as a senior
- Returned two punts for TDs and intercepted two passes
- Captain of the basketball team
- Son of Tracie and Allen Robinson
- Full name: Allen Bernard Robinson II
- Twitter handle: @Thee_AR15

REGULAR SEASON CAREER STATISTICS							
YEAR	TEAM	GP/GS	RECs	YDS	AVG.	LG	TD
2014	JAX	10/8	48	548	11.4	54	2
2015	JAX	16/16	80	1,400	17.5	90t	14*
2016	JAX	9/9	48	549	11.4	35	5
NFL totals: 3 yrs.		35/33	176	2,497	14.2	90t	21

* single-season franchise record and tied for NFL lead

CAREER HIGHS		
	GAME	SEASON
Receptions:	10 (12/6/15 at TEN)	80 (2015)
Receiving yards:	155 (9/20/15 vs. MIA)	1,400 (2015)
Long:	90t (12/27/15 at N.O.)	90t (2015)
Receiving touchdowns:	3 (12/6/15 at TEN)	14 (2015)

2016 GAME-BY-GAME STATISTICS							
DATE	OPP	RECs	YDS	AVG.	LG	TD	
09/11	vs. Green Bay	6	72	12.0	22	0	
09/18	at San Diego	3	54	18.0	35	0	
09/25	vs. Baltimore	7	57	8.1	14	2	
10/02	vs. Indianapolis	5	55	11.0	17	1	
BYE WEEK							
10/16	at Chicago	3	49	16.3	18	0	
10/23	vs. Oakland	2	9	4.5	5	0	
10/27	at Tennessee	6	70	11.7	21	0	
11/06	at Kansas City	7	76	10.8	29	1	
11/13	vs. Houston	9	107	11.9	19	1	
11/20	at Detroit						
11/27	at Buffalo						
12/04	vs. Denver						
12/11	vs. Minnesota						
12/18	at Houston						
12/24	vs. Tennessee						
01/01	at Indianapolis						
2016 totals:		48	549	11.4	35	5	

PLAYER BIOS



2015 GAME-BY-GAME STATISTICS

DATE	OPP	RECs	YDS	AVG.	LG	TD
09/13	vs. Carolina	1	27	27.0	27	0
09/20	vs. Miami	6	155	25.8	52	2
09/27	at New England	4	68	17.0	37	0
10/04	at Indianapolis	4	80	20.0	48	0
10/11	at Tampa Bay	7	72	10.3	21	2
10/18	vs. Houston	6	86	14.3	25	1
10/25	vs. Buffalo	6	98	16.3	23	1
	BYE WEEK					
11/08	at N.Y. Jets	6	121	20.2	44	0
11/15	at Baltimore	5	51	10.2	16	1
11/19	vs. Tennessee	5	113	22.6	38	0
11/29	vs. San Diego	5	56	11.2	25	1
12/06	at Tennessee	10	153	15.3	44	3
12/13	vs. Indianapolis	1	4	4.0	4t	1
12/20	vs. Atlanta	3	57	19.0	25	1
12/27	at New Orleans	6	151	25.2	90t	1
01/03	at Houston	5	108	21.6	36	0
2015 totals:		80	1,400	17.5	90t	14*

* single-season franchise record and tied for NFL lead



2014 GAME-BY-GAME STATISTICS

DATE	OPP	RECs	YDS	AVG.	LG	TD
09/07	at Philadelphia	1	0	0.0	0	0
09/14	at Washington	4	75	18.8	54	0
09/21	vs. Indianapolis	7	79	11.3	21	0
09/28	at San Diego	5	38	7.6	14	0
10/05	vs. Pittsburgh	5	51	10.2	17	0
10/12	at Tennessee	8	68	8.5	15	0
10/19	vs. Cleveland	4	60	15.0	31t	1
10/26	vs. Miami	5	82	16.4	48t	1
11/02	at Cincinnati	4	35	8.8	13	0
11/09	vs. Dallas	5	60	12.0	31	0
	BYE WEEK					
11/23	at Indianapolis			IR		
11/30	vs. N.Y. Giants			IR		
12/07	vs. Houston			IR		
12/14	at Baltimore			IR		
12/18	vs. Tennessee			IR		
12/28	at Houston			IR		
2014 totals:		48	548	11.4	54	2

PLAYER BIOS

16 DENARD ROBINSON

RUNNING BACK
6-0 215 LBS.
MICHIGAN
BORN SEPTEMBER 22, 1990
DEERFIELD BEACH, FLORIDA
ACQ: 5TH ROUND OF 2013 DRAFT (135TH)
EXP: 4TH YEAR



TRANSACTIONS

Originally drafted by Jacksonville in the fifth round (135th overall) of the 2013 draft

PRO (Games played/started - 51/12)

- Fourth-year RB has played 51 games to begin his career with 12 starts, seeing action at QB, WR, RB and on special teams
- Added five special teams tackles
- Has two 100-yard rushing games in his 43-game pro career
- Made transition from collegiate quarterback to WR/RB/QB in the NFL

2016 (w/ JAX - 9/0)

- **9/11 vs. G.B.:** Rushed three times for seven yards in team's season opener
- **9/18 at S.D.:** Recorded one rush for seven yards and one reception for seven yards
- **9/25 vs. BAL:** Recovered the **Devin Hester** muffed punt with 9:01 left in the 4th quarter, which set up **K Jason Myers'** 49-yard field goal four plays later
- **10/2 vs. IND:** Saw action on special teams
- **10/16 at CHI:** Saw action on special teams
- **10/23 vs. OAK:** Saw action on special teams
- **10/27 at TEN:** Saw action on special teams
- **11/6 at K.C.:** Saw action on special teams and made two special teams tackles
- **11/13 vs. HOU:** Saw action on special teams

2015 (w/ JAX - 13/3)

- Played 13 games with three starts at RB and totaled 67 rushes for 266 yards (4.0 rush avg.) and 21 receptions for 164 yards (7.8 rec. avg.)
- **9/13 vs. CAR:** Rushed five times for 19 yards (3.8 avg.) and recorded two receptions for 26 yards (13.0 avg.)
 - **10/18 vs. HOU:** Rushed seven times for 19 yards (2.7 rush avg.) and had three receptions for 19 yards (6.3 rec. avg.)
 - **11/29 vs. S.D.:** Had three rushes for 23 yards (7.7 rush avg.) and one reception for nine yards (9.0 avg.)
 - **12/6 at TEN:** Rushed three times for 21 yards (7.0 rush avg.), had one reception for two yards (2.0 rec. avg.) and two kickoff returns for 54 yards (27.0 avg.)
 - **12/13 vs. IND:** Recorded a season-high 14 carries for 75 yards (5.4 rush avg.) and one TD ... Added one reception for 12 yards
 - **12/20 vs. ATL:** Earned his first start of the season, rushing 14 times for 28 yards (2.0 rush avg.) and hauled in eight receptions for 46 yards (5.8 rec. avg.)
 - **12/27 at N.O.:** Had six rushes for 20 yards (3.3 rush avg.) and five receptions for 51 yards (10.2 rec. avg.)

2014 (w/ JAX - 13/9)

- Played in 13 games with nine starts ... Missed the final three games with a foot injury ... Posted team-high 582 yards and four TDs on 135 carries and added 23 receptions for 124 yards ... Added one special teams tackle ... Had first two career 100-yard rushing games
- **9/7 at PHI:** Saw action at RB in season-opener and on special teams, finishing with eight yards on three rushes and a three-yard reception
 - **9/28 at S.D.:** Totaled nine rushes for 25 yards and added three receptions for seven yards
 - **10/12 at TEN:** Made first career start at RB and had five rushes for 22 yards (4.4 avg.) and three receptions for 14 yards (4.7 avg.) including a career-long 12 yard catch
 - **10/19 vs. CLE:** Started at RB and produced career-best totals with 22 rushes for 127 yards (5.8 avg.) and one TD ... Scored his first career TD on an eight-yard run in the fourth quarter
 - **10/26 vs. MIA:** Recorded second consecutive 100-yard rushing game, rushing for 108 yards on 18 carries (6.0 avg.) including a career-long 41-yard run in the first quarter ... Had a 10-yard reception and one special teams tackle ... Became first Jaguars player since RB **Maurice Jones-Drew** in 2011 to record back-to-back 100-yard rushing games
 - **11/2 at CIN:** Had third straight game with 90-plus rushing yards, finishing with 94 yards on 17 carries with a TD and added two receptions or 10 yards
 - **11/9 vs. DAL:** Scored a career-high two rushing TDs and finished with 60 yards on 15 carries ... Added two receptions for 10 yards ... Scored the club's first TD on a 32-yard run in the first quarter
 - **12/16:** Was placed on injured reserve

2013 (w/ JAX - 16/0)

One of only two rookies (Demetrius McCray) to play in all 16 games ... Had 20 rushes for 66 yards with a long of 24 yards ... Added four kickoff returns for 88 yards (22.0 avg.) and one special teams tackle

- **9/8 vs. K.C.:** Made NFL debut, seeing action at RB and QB. Had two carries for one yard
- **9/22 at SEA:** Saw action on offense and special teams ... Fumbled on exchange with WR **Ace Sanders** in Wildcat formation in the third quarter and it was recovered by Seattle ... Saw action as kick returner and returned two kicks for 54 yards with a long of 27
- **12/15 vs. BUF:** Produced a season-high 28 yards on two carries ... Had a 24-yard run in the third quarter but fumbled at the one-yard line and the play resulted in a touchback

COLLEGE (at Michigan, 2009-12)

- Four-year letterman and appeared in 49 games, making 37 starts – 35 at QB and two at RB
- Holds the NCAA record for career rushing yards by a QB (4,495)
- Became the first player in NCAA history to pass for 2,500 yards and rush for 1,500 yards in a single season
- Set the NCAA-record for single-season rushing yards by a QB (1,702)
- Fourth player in NCAA history to gain 2,000 yards passing and 1,000 yards rushing in a season twice in his career (2010, 2011) – Brad Smith (Missouri), Joe Webb (UAB) and Colin Kaepernick (Nevada)
- Eighth player in NCAA history to rush for 40 TDs and pass for 40 TDs
- Named All-Big Ten honorable mention as a senior, completing 89 of 166 passes for 1,319 yards, nine TDs and eight INTs
- Named U-M's Bo Schembechler Team MVP as a junior
- Majored in general studies.

PERSONAL

- Attended Deerfield Beach (Fla.) High School
- Completed 262 of 576 attempts for 4,784 yards and 44 TDs as a three-year starting QB and rushed 217 times for 1,132 yards and 13 TDs
- As a senior, completed 100 of 231 passes for 1,872 yards and 18 TDs and rushed 93 times for 538 yards and eight TDs
- Contributed 19 total TDs during his junior season
- Named Prep Star All-America and named to the publication's Top 250
- Member of the 2008 FHSAA track state champion on the 4x100-meter relay team
- Nicknamed "Shoelace"
- Twitter handle is @DenardX

REGULAR SEASON CAREER STATISTICS

RUSHING

YEAR	TEAM	GP/GS	NO	YDS	AVG	LG	TD
2013	JAX	16/0	20	66	3.3	24	0
2014	JAX	13/9	135	582	4.3	41	4
2015	JAX	13/3	67	266	4.0	31	1
2016	JAX	9/0	4	14	3.5	7	0
NFL totals: 4 yrs.		51/12	226	928	4.1	41	0

RECEIVING

YEAR	TEAM	GP/GS	RECS	YDS	AVG	LG	TD
2013	JAX	16/0	0	0	0	0	0
2014	JAX	13/9	23	124	5.4	19	0
2015	JAX	13/3	21	165	7.8	16	0
2016	JAX	9/0	1	7	7.0	7	0
NFL totals: 4 yrs.		51/12	45	295	6.6	19	0

Additional statistics: Kickoff returns: 2-54, LG 31 in 2015; 4-88, LG 27 in 2013

Passing: 0 for 1 in 2013, 0 for 1 in 2014

Special teams tackles: 1 in 2013; 4 in 2015, 3 in 2016

CAREER HIGHS

	GAME	SEASON
Rushes:	22 (10/19/14 vs. CLE)	135 (2014)
Rushing yards:	127 (10/19/14 vs. CLE)	582 (2014)
Longest rush:	41 (10/26/14 vs. MIA)	41 (2014)
Rushing touchdowns:	2 (11/9/14 vs. DAL)	4 (2014)
Receptions:	8 (12/20/15 vs. ATL)	23 (2014)
Receiving yards:	51 (12/27/15 at N.O.)	165 (2015)
Longest reception:	19 (11/23/14 at IND)	19 (2014)

PLAYER BIOS

2016 GAME-BY-GAME STATISTICS

DATE	OPP	RUSHING					RECEIVING				
		NO	YDS	AVG	LG	TD	NO	YDS	AVG	LG	TD
09/11	vs. Green Bay	3	7	2.3	3	0	0	0	0.0	0	0
09/18	at San Diego	1	7	7.0	7	0	1	7	7.0	7	0
09/25	vs. Baltimore	0	0	0.0	0	0	0	0	0.0	0	0
10/02	vs. Indianapolis	0	0	0.0	0	0	0	0	0.0	0	0
BYE WEEK											
10/16	at Chicago	0	0	0.0	0	0	0	0	0.0	0	0
10/23	vs. Oakland	0	0	0.0	0	0	0	0	0.0	0	0
10/27	at Tennessee	0	0	0.0	0	0	0	0	0.0	0	0
11/06	at Kansas City	0	0	0.0	0	0	0	0	0.0	0	0
11/13	vs. Houston	0	0	0.0	0	0	0	0	0.0	0	0
11/20	at Detroit										
11/27	at Buffalo										
12/04	vs. Denver										
12/11	vs. Minnesota										
12/18	at Houston										
12/24	vs. Tennessee										
01/01	at Indianapolis										
2016 totals:		4	14	3.5	7	0	1	7	7.0	7	0

2015 GAME-BY-GAME STATISTICS

DATE	OPP	RUSHING					RECEIVING				
		NO	YDS	AVG	LG	TD	NO	YDS	AVG	LG	TD
09/13	vs. Carolina	5	19	3.8	6	0	2	26	13.0	15	0
09/20	vs. Miami	1	9	9.0	9	0	0	0	0.0	0	0
09/27	at New England										
10/04	at Indianapolis										
10/11	at Tampa Bay										
10/18	vs. Houston	7	19	2.7	4	0	3	19	6.3	9	0
10/25	vs. Buffalo	0	0	0.0	0	0	0	0	0.0	0	0
BYE WEEK											
11/08	at N.Y. Jets	1	2	2.0	2	0	0	0	0.0	0	0
11/15	at Baltimore	1	1	1.0	1	0	0	0	0.0	0	0
11/19	vs. Tennessee	7	27	3.9	10	0	0	0	0.0	0	0
11/29	vs. San Diego	3	23	7.7	19	0	1	9	9.0	9	0
12/06	at Tennessee	3	21	7.0	13	0	1	2	2.0	2	0
12/13	vs. Indianapolis	14	75	5.4	31	1	1	12	12.0	12	0
12/20	vs. Atlanta	14	28	2.0	9	0	8	46	5.8	13	0
12/27	at New Orleans	6	20	3.3	7	0	5	51	10.2	16	0
01/03	at Houston	5	9	1.8	9	0	0	0	0.0	0	0
2015 totals:		67	266	4.0	31	1	21	164	7.8	16	0

2014 GAME-BY-GAME STATISTICS

DATE	OPP	RUSHING					RECEIVING				
		NO	YDS	AVG	LG	TD	NO	YDS	AVG	LG	TD
09/07	at Philadelphia	3	8	2.7	6	0	1	3	3.0	3	0
09/14	at Washington	0	0	0.0	0	0	2	14	7.0	8	0
09/21	vs. Indianapolis	8	33	4.1	10	0	0	0	0.0	0	0
09/28	at San Diego	9	25	2.8	10	0	3	7	2.3	0	0
10/05	vs. Pittsburgh	3	6	2.0	6	0	2	-1	-0.5	1	0
10/12	at Tennessee	5	22	4.4	6	0	3	14	4.7	12	0
10/19	vs. Cleveland	22	127	5.8	20	1	0	0	0.0	0	0
10/26	vs. Miami	18	108	6.0	41	0	1	10	10.0	10	0
11/02	at Cincinnati	17	94	5.5	39	1	2	10	5.0	12	0
11/09	vs. Dallas	15	60	4.0	32	2	2	10	5.0	9	0
BYE WEEK											
11/23	at Indianapolis	14	25	1.8	9	0	4	47	11.8	19	0
11/30	vs. N.Y. Giants	11	44	4.0	17	0	3	10	3.3	7	0
12/07	vs. Houston	10	30	3.0	16	0	0	0	0.0	0	0
12/14	at Baltimore										
12/18	vs. Tennessee										
12/28	at Houston										
2014 totals:		135	582	4.3	41	4	23	124	5.4	19	0

2013 GAME-BY-GAME STATISTICS

DATE	OPP	RUSHING					RECEIVING				
		NO	YDS	AVG	LG	TD	NO	YDS	AVG	LG	TD
09/08	vs. Kansas City	2	1	0.5	1	0	0	0	0.0	0	0
09/15	at Oakland	1	0	0.0	0	0	0	0	0.0	0	0
09/22	at Seattle	2	-2	-2.0	-2	0	0	0	0.0	0	0
09/29	vs. Indianapolis	0	0	0.0	0	0	0	0	0.0	0	0
10/06	at St. Louis	0	0	0.0	0	0	0	0	0.0	0	0
10/13	at Denver	1	2	2.0	2	0	0	0	0.0	0	0
10/20	vs. San Diego	1	9	9.0	9	0	0	0	0.0	0	0
10/27	vs. San Francisco	4	15	3.8	7	0	0	0	0.0	0	0
BYE WEEK											
11/10	at Tennessee	4	3	0.8	2	0	0	0	0.0	0	0
11/17	vs. Arizona	0	0	0.0	0	0	0	0	0.0	0	0
11/24	at Houston	0	0	0.0	0	0	0	0	0.0	0	0
12/01	at Cleveland	0	0	0.0	0	0	0	0	0.0	0	0
12/05	vs. Houston	2	-1	-0.5	2	0	0	0	0.0	0	0
12/15	vs. Buffalo	2	28	14.0	24	0	0	0	0.0	0	0
12/22	vs. Tennessee	1	11	11.0	11	0	0	0	0.0	0	0
12/29	at Indianapolis	0	0	0.0	0	0	0	0	0.0	0	0
2013 totals:		20	66	3.3	24	0	0	0	0.0	0	0

PLAYER BIOS

69

TYLER SHATLEY

GUARD

6-3 305 LBS.

CLEMSON

BORN MAY 5, 1991

ICARD, NORTH CAROLINA

ACQ: ROOKIE FREE AGENT 2014

EXP: 3RD YEAR



TRANSACTIONS:

Originally signed by Jacksonville as an undrafted rookie on 5/12/14

PRO (Games played/started - 23/1)

- Has played in 23 games in three seasons with the team, primarily on special teams
- Was one of three undrafted rookies to make opening day roster in 2014

2016 (w/ JAX - 9/1)

- **9/11 vs. G.B.:** Played 11 snaps on special teams in team's season opener
- **9/18 at S.D.:** Saw action on special teams
- **9/25 vs. BAL:** Started at center and played in all 66 offensive snaps
- **10/2 vs. IND:** Played three snaps at guard and saw time on special teams
- **10/16 at CHI:** Saw action on special teams
- **10/23 vs. OAK:** Saw action on special team
- **10/27 at TEN:** Saw action on special teams
- **11/6 at K.C.:** Saw action on special teams
- **11/13 vs. HOU:** Saw action on special teams

2015 (w/ JAX - 13/0)

- Saw action in 13 games, primarily on special teams

2014 (w/ JAX - 1/0)

- Earned spot on opening day roster after joining club as a rookie free agent
- Was inactive for 15 games
 - **11/9 vs. DAL:** Made NFL debut and played RG for the entire second half

COLLEGE (at Clemson, 2009-13)

- Began his career as a fullback, before moving to the defensive line in 2010 and the offensive line in the spring of 2012
- Played in 51 games with 27 starts
- Started 25 games on offense over his final two seasons and registered 60 knock-downs on 1,776 snaps
- As a senior in 2013, was a team captain and earned third-team All-ACC honors
- As a junior in 2013, named a Strength & Conditioning All-American by the NSCA
- Graduated with a degree in civil engineering

PERSONAL

- Attended East Burke (Icard, N.C.) High School where he was the No. 3 rated FB in the nation by Tom Lemming
- Did not play on the offensive line in HS
- As a FB, had 2,000 rushing yards and 31 TDs in his junior and senior seasons
- Also served as the team's punter and averaged 40.7 yards per punt
- Full name is Christian Tyler Shatley
- Twitter handle is @tyler_shatley

PLAYER BIOS

55

DAN SKUTA

LINEBACKER

6-2 265 LBS.

GRAND VALLEY STATE

BORN APRIL 21, 1986

FLINT, MICHIGAN

ACQ: UNRESTRICTED FREE AGENT (SAN FRANCISCO) 2015

EXP: 8TH YEAR



TRANSACTIONS

Originally signed by Cincinnati as an undrafted rookie on 4/30/09 ... Waived on 9/5/09 ... Signed by Cincinnati to the practice squad on 9/6/09 ... Promoted to Cincinnati's 53-man roster on 10/8/09 ... Signed by San Francisco as an unrestricted free agent on 3/14/13 ... Signed by Jacksonville as an unrestricted free agent on 3/11/15

PRO (Games played/started - 107/33)

- Eighth-year OLB has spent time with Cincinnati and San Francisco before signing as an unrestricted free agent with Jacksonville on March 11, 2015
- Versatile athlete has appeared in games at OLB, MLB, DE and FB
- Has seen action in six postseason games, totaling four tackles, including 2.0 sacks

2016 (w/ JAX - 8/2)

- **9/11 vs. G.B.:** Recorded one solo tackle at LB and played on special teams
- **9/18 at S.D.:** Started at OTTO and saw action at special teams
- **9/25 vs. BAL:** Started at OTTO and recorded one solo tackle while also seeing action on special teams
- **10/2 vs. IND:** Inactive (hip)
- **10/16 at CHI:** Saw action at OTTO and on special teams
- **10/23 vs. OAK:** Saw action at OTTO and on special teams
- **10/27 at TEN:** Saw action at OTTO and registered three tackles (two solo)
- **11/6 at K.C.:** Saw action at OTTO and made one solo tackle
- **11/13 vs. HOU:** Saw action at OTTO, posting a season-high four solo tackles and one pass defensed

2015 (w/ JAX - 13/8)

- Played in 13 games with eight starts at OTTO in his first season with the Jaguars
- Made 37 tackles (31 solo), including three tackles for loss, 1.5 sacks, one pass defensed and one forced fumble
- **9/13 vs. CAR:** Made six solo tackles, including 1.0 sack in Jaguars debut
- **10/4 at IND:** Made four tackles (three solo) and one forced fumble
- **10/18 vs. HOU:** Made two tackles (one solo), including a half-sack ... Added two special teams tackles
- **10/25 vs. BUF:** Made six solo tackles
- **12/27 at N.O.:** Started at OTTO and made four tackles (three solo)

2014 (w/ S.F. - 14/11)

- Started a career-high 11 of 14 games and had the best statistical season of his career
- Posted career-highs in tackles (27), sacks (5.0), QB hits (five), tackles for loss (five) and forced fumbles (three)
- **9/7 at DAL:** Started the season opener and totaled two tackles and one forced fumble
- **10/13 at STL:** Registered a career-high 2.0 sacks and forced one fumble
- **12/7 at OAK:** Started at LB and made a season-high five tackles (four solo), including 1.0 sack
- **12/14 at SEA:** Registered two tackles, including a sack in a second straight game
- **12/20 vs. S.D.:** Started at LB and posted a sack in a third straight game
- **12/28 vs. ARI:** Registered three tackles (one solo) in the season finale

2013 (w/ S.F. - 16/8)

- Played in all 16 games for the fourth consecutive season and made eight starts in his first season with San Francisco after signing as an unrestricted free agent
- Season totals included 22 tackles (15 solo), two passes defensed, three QB hits, three tackles for loss and one fumble recovery
- **10/6 vs. HOU:** Posted three solo tackles, including one tackle for loss
- **10/27 at JAX:** Registered a career-high six solo tackles, including one tackle for loss and recovered a fumble and returned it 47 yards for a TD
- **11/10 vs. CAR:** Started at LB and made four tackles (two solo) and two passes defensed
- **1/12 at CAR:** Posted his first career postseason sack in the Divisional Playoff Round
- **1/19 at SEA:** Registered a sack in his second straight postseason game in the NFC Championship game

2012 (w/ CIN - 16/0)

- Saw action in all 16 games for the third consecutive season
- Season totals included 10 tackles (five solo), one pass defensed and 11 special teams tackles
- **12/30 vs. BAL:** Posted a season-high four tackles (one solo) in the season finale

2011 (w/ CIN - 16/3)

- Played in all 16 games for the second straight season and made three starts at MLB
- Season totals included 20 tackles (nine solo), 0.5 sacks, one forced fumble and 11 special teams tackles
- **9/25 vs. S.F.:** Posted four tackles (one solo) and made a half-sack, the first of his career
- **10/16 vs. IND:** Made his first start of the season at MLB and posted a season-high five tackles (two solo)

2010 (w/ CIN - 16/1)

- Saw action in all 16 games for the first time in his career and added one start
- Posted a career-high 15 special teams tackles
- **12/5 vs. N.O.:** Started the first game of his career at FB and matched his season-high of three special teams tackles

2009 (w/ CIN - 8/0)

- Played in eight games as a rookie after originally signing as an undrafted free agent
- **10/11 at BAL:** Made his NFL debut on after being promoted to the active roster from the team's practice squad on Oct. 8
- **1/9 vs. NYJ:** Made his postseason debut in the Wild Card Playoff Round and posted one special teams tackle

COLLEGE (at Grand Valley State, 2005-08)

- First-team All-America honors in NCAA Division II as a senior at Grand Valley State (Allendale, Mich.), and helped lead his teams to four-year record of 51-2, with two national titles
- Played DL and LB during his four seasons (2005-08)
- Posted 33.5 career sacks, the third-most in NCAA Division II history
- Team won by 24 or more points in 25 of his 53 career games
- Started his college career 40-0, going 13-0, 15-0 and 12-0 before losing in the 2007 NCAA Division II playoffs.

PERSONAL

- Attended Carman-Ainsworth (Mich.) High School where he was a two-way senior and tallied 116 tackles and rushed for 1,092 yards and 20 TDs
- Also lettered in baseball
- Twitter handle is @DSkuta51



REGULAR SEASON CAREER STATISTICS

YEAR	TEAM	GP/GS	TKL	SOLO	ASST	TFL	SACKS	FF	FR	INT	PD
2009	CIN	8/0	0	0	0	0	0.0	0	0	0	0
2010	CIN	16/1	2	0	2	0	0.0	0	0	0	0
2011	CIN	16/3	34	21	13	0	0.5	1	0	0	0
2012	CIN	16/0	12	6	6	0	0.0	0	0	0	1
2013	S.F.	16/8	22	15	7	3	0.0	0	1	0	2
2014	S.F.	14/11	27	21	6	5	5.0	3	0	0	1
2015	JAX	13/8	37	31	6	3	1.5	1	0	0	1
2016	JAX	8/2	11	10	1	0	0.0	0	0	0	1
NFL totals: 8 yrs.		107/33	145	104	41	11	7.0	5	1	0	6

Additional statistics: Special teams tackles: 73 over career; three in 2015, seven in 2014, seven in 2013, 17 in 2012, 13 in 2011, 16 in 2010 and 10 in 2009.



POSTSEASON CAREER STATISTICS

YEAR	TEAM	GP/GS	TKL	SOLO	ASST	SACKS	FF	FR	INT	PD
2009	CIN	1/0	0	0	0	0.0	0	0	0	0
2011	CIN	1/0	1	1	0	0.0	0	0	0	0
2012	CIN	1/0	1	1	0	0.0	0	0	0	0
2013	S.F.	3/0	2	2	0	2.0	0	0	0	0
NFL totals: 7 yrs.		6/0	4	4	0	2.0	0	0	0	0

Additional statistics: Special teams tackles: 3 over career; two in 2013, one in 2009.



CAREER HIGHS

	GAME	SEASON
Tackles:	9 (11/6/11 at TEN)	37 (2015)
Sacks:	2.0 (10/13/14 at STL)	5.0 (2014)
Forced fumbles:	1 (three times; last: 12/20/14 vs. S.D.)	3 (2014)
Fumble recoveries:	1 (10/27/13 at JAX)	1 (2013)
Passes defensed:	2 (11/10/13 vs. CAR)	2 (2013)

PLAYER BIOS



2010 GAME-BY-GAME STATISTICS

DATE	OPP	TKL	SOLO	ASST	TFL	SACKS	FF	FR	INT	PD
09/12	at New England	0	0	0	0	0.0	0	0	0	0
09/19	vs. Baltimore	0	0	0	0	0.0	0	0	0	0
09/26	at Carolina	0	0	0	0	0.0	0	0	0	0
10/03	at Cleveland	0	0	0	0	0.0	0	0	0	0
10/10	vs. Tampa Bay	0	0	0	0	0.0	0	0	0	0
BYE WEEK										
10/24	at Atlanta	0	0	0	0	0.0	0	0	0	0
10/31	vs. Miami	0	0	0	0	0.0	0	0	0	0
11/08	vs. Pittsburgh	0	0	0	0	0.0	0	0	0	0
11/14	at Indianapolis	0	0	0	0	0.0	0	0	0	0
11/21	vs. Buffalo	0	0	0	0	0.0	0	0	0	0
11/25	at N.Y. Jets	0	0	0	0	0.0	0	0	0	0
12/05	vs. New Orleans	0	0	0	0	0.0	0	0	0	0
12/12	at Pittsburgh	0	0	0	0	0.0	0	0	0	0
12/19	vs. Cleveland	0	0	0	0	0.0	0	0	0	0
12/26	vs. San Diego	2	0	2	0	0.0	0	0	0	0
01/02	at Baltimore	0	0	0	0	0.0	0	0	0	0
2010 totals:		2	0	2	0	0.0	0	0	0	0



2009 GAME-BY-GAME STATISTICS


DATE	OPP	TKL	SOLO	ASST	TFL	SACKS	FF	FR	INT	PD
09/13	vs. Denver					ps				
09/20	at Green Bay					ps				
09/27	vs. Pittsburgh					ps				
10/04	at Cleveland					ps				
10/11	at Baltimore	0	0	0	0	0.0	0	0	0	0
10/18	vs. Houston	0	0	0	0	0.0	0	0	0	0
10/25	vs. Chicago	0	0	0	0	0.0	0	0	0	0
BYE WEEK										
11/08	vs. Baltimore	0	0	0	0	0.0	0	0	0	0
11/15	at Pittsburgh	0	0	0	0	0.0	0	0	0	0
11/22	at Oakland	0	0	0	0	0.0	0	0	0	0
11/29	vs. Cleveland	0	0	0	0	0.0	0	0	0	0
12/06	vs. Detroit	0	0	0	0	0.0	0	0	0	0
12/13	at Minnesota	0	0	0	0	0.0	0	0	0	0
12/20	at San Diego	0	0	0	0	0.0	0	0	0	0
12/27	vs. Kansas City	0	0	0	0	0.0	0	0	0	0
01/03	at N.Y. Jets	0	0	0	0	0.0	0	0	0	0
2009 totals:		0	0	0	0	0.0	0	0	0	0

PLAYER BIOS

98

CHRIS SMITH

DEFENSIVE END
6-1 270 LBS.
ARKANSAS
BORN FEBRUARY 11, 1992
MOUNT ULLA, NORTH CAROLINA
ACQ: 5TH ROUND OF 2014 DRAFT (159TH)
EXP: 3RD YEAR



TRANSACTIONS

Originally drafted by Jacksonville in the fifth round (159th overall) of the 2014 draft

PRO (Games played/started - 16/0)

- Second-year DE was a fifth-round draft pick in 2014

2016 (w/ JAX - 3/0)

- **9/11 vs. G.B.:** Inactive
- **9/18 at S.D.:** Inactive
- **9/25 vs. BAL:** Inactive
- **10/2 vs. IND:** Recorded two solo tackles, 1.0 sack and a tackle for a loss in 14 defensive snaps played
- **10/16 at CHI:** Inactive
- **10/23 vs. OAK:** Inactive
- **10/27 at TEN:** Recorded two solo tackles
- **11/6 at K.C.:** Saw action at DE and on special teams
- **11/13 at HOU:** Inactive (eye)

2015 (w/ JAX - 6/0)

Saw action in six games at DT and totaled 10 tackles (eight solo), including one tackle for loss, one pass defended and 0.5 sack

- **9/13 vs. CAR:** Made a career-high four solo tackles, including one tackle for loss and one pass defended
- **9/20 vs. MIA:** Made two tackles (one solo)
- **9/27 at N.E.:** Recorded 0.5 sacks on Patriots QB Tom Brady

2014 (w/ JAX - 7/0)

Appeared in seven games as a rookie ... Finished with three sacks along with five tackles ... Made opening day roster but was waived on Sept. 13 and signed to practice squad on Sept. 15 ... Promoted to 53-man roster on Oct. 20

- **10/26 vs. MIA:** Made NFL debut and saw action on special teams
- **11/2 at CIN:** Split a sack with DE Ryan Davis on the Bengals first possession, the first sack of his career
- **11/23 at IND:** Sacked QB Andrew Luck in the first quarter and forced a fumble that was recovered by DT Sen'Derrick Marks
- **12/7 vs. HOU:** Split a sack with Marks on the Texans' first possession and had two QB hits
- **12/18 vs. TEN:** Totaled two solo tackles and one sack of QB Charlie Whitehurst

COLLEGE (at Arkansas, 2010-13)

- Four-year letterman
- Appeared in 43 games with 27 starts, 15 at strong-side DE and 12 on the weak-side
- Started final 24 games of his career
- Career totals include 122 tackles (64 solo), 21.5 sacks, 30.5 tackles for loss and 20 QB pressures
- One of five players in school history with 20-plus sacks
- Was enrolled in Fulbright College of Arts and Sciences

PERSONAL

- Son of Sherry and William Smith
- Attended West Rowan (Mount Ulla, N.C.) High School, where he played for head coach Scott Young
- Led team to back-to-back state championships including 30 straight victories
- Over his junior and senior season, compiled more than 200 tackles and 48 sacks
- Twitter handle is @98ChrisSmith

REGULAR SEASON CAREER STATISTICS

YEAR	TEAM	GP/GS	TKL	SOLO	ASST	TFL	SACKS	ST	FF	FR	INT	PD
2014	JAX	7/0	5	3	2	1	3.0	0	1	0	0	0
2015	JAX	6/0	10	8	2	1	0.5	0	0	0	0	1
2016	JAX	3/0	4	4	0	1	1.0	0	0	0	0	0
NFL totals: 3 yrs.		16/0	19	15	4	3	4.5	0	1	0	0	1

CAREER HIGHS

	GAME	SEASON
Tackles:	4 (9/13/15 vs. CAR)	10 (2015)
Sacks:	1.0 (three; last: 10/2/16 vs. IND)	3.0 (2014)
Forced fumbles:	1 (11/23/14 vs. IND)	1 (2014)
Passes defended:	1 (9/13/15 vs. CAR)	1 (2015)

2016 GAME-BY-GAME STATISTICS

DATE	OPP	TKL	SOLO	ASST	TFL	SACKS	ST	FF	FR	INT	PD
09/11	vs. Green Bay					ina					
09/18	at San Diego					ina					
09/25	vs. Baltimore					ina					
10/02	vs. Indianapolis	2	2	0	1	1.0	0	0	0	0	0
	BYE WEEK										
10/16	at Chicago					ina					
10/23	vs. Oakland					ina					
10/27	at Tennessee	2	2	0	0	0.0	0	0	0	0	0
11/06	at Kansas City	0	0	0	0	0.0	0	0	0	0	0
11/13	vs. Houston					ina					
11/20	at Detroit										
11/27	at Buffalo										
12/04	vs. Denver										
12/11	vs. Minnesota										
12/18	at Houston										
12/24	vs. Tennessee										
01/01	at Indianapolis										
2016 totals:		4	4	0	1	1.0	0	0	0	0	0

2015 GAME-BY-GAME STATISTICS

DATE	OPP	TKL	SOLO	ASST	TFL	SACKS	ST	FF	FR	INT	PD
09/13	vs. Carolina	4	4	0	1	0.0	0	0	0	0	1
09/20	vs. Miami	2	1	1	0	0.0	0	0	0	0	0
09/27	at New England	1	0	1	0	0.5	0	0	0	0	0
10/04	at Indianapolis					ina					
10/11	at Tampa Bay					ina					
10/18	vs. Houston					ina					
10/25	vs. Buffalo					ina					
	BYE WEEK										
11/08	at N.Y. Jets					ina					
11/15	at Baltimore					ina					
11/19	vs. Tennessee					ina					
11/29	vs. San Diego	1	1	0	0	0.0	0	0	0	0	0
12/06	at Tennessee					ina					
12/13	vs. Indianapolis	2	2	0	0	0.0	0	0	0	0	0
12/20	vs. Atlanta	0	0	0	0	0.0	0	0	0	0	0
12/27	at New Orleans					ina					
01/03	at Houston					ina					
2015 totals:		10	8	2	1	0.5	0	0	0	0	1

2014 GAME-BY-GAME STATISTICS

DATE	OPP	TKL	SOLO	ASST	TFL	SACKS	ST	FF	FR	INT	PD
09/07	at Philadelphia					ina					
09/14	at Washington					--					
09/21	vs. Indianapolis					ps					
09/28	at San Diego					ps					
10/05	vs. Pittsburgh					ps					
10/12	at Tennessee					ps					
10/19	vs. Cleveland					ps					
10/26	vs. Miami	0	0	0	0	0.0	0	0	0	0	0
11/02	at Cincinnati	1	0	1	0	0.5	0	0	0	0	0
11/09	vs. Dallas	0	0	0	0	0.0	0	0	0	0	0
	BYE WEEK										
11/23	at Indianapolis	1	1	0	0	1.0	0	1	0	0	0
11/30	vs. N.Y. Giants					ina					
12/07	vs. Houston	1	0	1	0	0.5	0	0	0	0	0
12/14	at Baltimore	0	0	0	0	0.0	0	0	0	0	0
12/18	vs. Tennessee	2	2	0	1	1.0	0	0	0	0	0
01/03	at Houston					ina					
2014 totals:		5	3	2	1	3.0	0	1	0	0	0

PLAYER BIOS

50

TELVIN SMITH



LINEBACKER

6-3 223 LBS.

FLORIDA STATE

BORN APRIL 11, 1991

VALDOSTA, GEORGIA

ACQ: 5TH ROUND OF 2014 DRAFT (144TH)

EXP: 3RD YEAR

TRANSACTIONS

Originally drafted by Jacksonville in the fifth round (144th overall) of the 2014 draft

PRO (Games played/started - 39/33)

- Third-year LB who has played in 39 games with 33 starts
- His streak of 29 straight games with five-plus tackles is the second-longest active streak in the NFL

2016 (w/ JAX - 9/9)

- **9/11 vs. G.B.:** Made his 25th career start at WLB and tallied eight tackles (six solo), including two tackles for loss
- **9/18 at S.D.:** Started at WLB and made nine tackles (seven solo), including two tackles for loss
- **9/25 vs. BAL:** Started at WLB and had seven tackles (six solo), including one tackle for a loss and two passes defended
- **10/2 vs. IND:** Recorded a team-high eight solo tackles and also had a tackle for a loss
- **10/16 at CHI:** Posted eight solo tackles, including one tackle for loss
- **10/23 vs. OAK:** Registered five tackles (four solo), including a season-high three tackles for loss
- **10/27 at TEN:** Recorded a team-high 15 tackles (10 solo) starting at WLB
- **11/6 at K.C.:** Had five solo tackles and one pass defended
- **11/13 vs. HOU:** Tied for the team-lead with six tackles (four solo)

2015 (w/ JAX - 14/14)

Played and started in 14 games at WLB in his second season with the Jaguars ... Finished second on the team with 128 tackles, the most in the NFL by a player in his first or second season ... Added seven passes defended, the second-most on the team

- **9/13 vs. CAR:** Recorded nine tackles (seven solo) and three tackles for loss
- **9/20 vs. MIA:** Led the team with nine tackles (six solo) and recorded one pass defended
- **9/27 at N.E.:** Recorded 11 tackles (seven solo) in team's road opener
- **10/4 at IND:** Made eight tackles (six solo) and 0.5 sacks
- **10/11 at T.B.:** Recorded 14 tackles (13 solo) and one tackle for loss
- **10/25 vs. BUF:** Made a team-high nine tackles (eight solo), including two tackles for loss and three passes defended ... Recorded his first career TD, intercepting QB **E.J. Manuel** and returning it 26 yards for the second-quarter score
- **11/8 at NYJ:** Made seven tackles (five solo), including two passes defended, one forced fumble and a tackle for loss
- **11/15 at BAL:** Led the team with 12 tackles (five solo)
- **12/6 at TEN:** Registered nine tackles (seven solo), two sacks, including one sack-fumble ... First Jaguars LB with multiple sacks in a single game since **Paul Posluszny** registered 2.0 sacks in Week 17 of the 2012 season and is just the sixth linebacker in franchise history to accomplish the feat, joining Posluszny, **Mike Peterson**, **Akin Ayodele**, **Kevin Hardy** (two games with multiple sacks) and **Brant Boyer** (two games with multiple sacks)
- **12/13 vs. IND:** Started at WLB and made nine tackles (eight solo), including one tackle for loss ... Added one pass defended

2014 (w/ JAX - 16/10)

Appeared in all 16 games and made 10 starts at LB ... Ranked second on team with 99 tackles (68 solo) and nine tackles for loss ... Had a team-high two fumble recoveries along with four passes defended, one QB hit and one forced fumble ... Ranked third among all NFL rookies in tackles

- **9/7 at PHI:** Made NFL debut and posted three solo tackles with one stop for loss
- **9/14 at WAS:** Produced four tackles (two solo) including his first career sack: QB **Kirk Cousins** for an 11-yard loss in the fourth quarter
- **10/19 vs. CLE:** Named AFC Defensive Player of the Week after producing a sack/forced fumble, interception and two passes defended ... Registered a sack/forced fumble of QB **Brian Hoyer** in the third quarter and the ball was recovered by **Paul Posluszny** ... With 5:21 remaining in the game, Smith picked off Hoyer and returned it 15 yards to set up a Jaguars TD
- **11/23 at IND:** Started at LB and paced the team with 12 tackles (nine solo) along with two fumble recoveries and two tackles for loss ... Recovered an **Andrew Luck** fumble in the first quarter and a **Dan Herron** fumble in the second quarter
- **11/30 vs. NYG:** Started at LB and had double-digit tackles for the second straight game, finishing with 10 stops (eight solo)
- **12/18 vs. TEN:** Compiled a then career-high 15 tackles (10 solo) including one for loss
- **12/28 at HOU:** Registered a career-high 16 tackles (11 solo) in the season-finale

COLLEGE (at Florida State, 2010-13)

- Appeared in 54 games with 15 starts
- Totaled 214 tackles (139 solo) with seven sacks, 29 tackles for loss and six QB pressures
- Added four fumble recoveries and two forced fumbles
- Had 10 passes defended and four INTs, three returned for TDs
- Started all 14 games as a senior and tallied a team-high 90 tackles (61 solo), three INTs, 9.5 tackles for loss, two sacks, two fumble recoveries and four passes defended
- Recorded three INTs and tied the school single-season record with three returned for TDs
- First-team All-ACC selection by the league's coaches, ESPN.com and The Sporting News
- Majored in sports administration

PERSONAL

- Attended Lowndes High School in Georgia
- Received four-star ranking from Rivals.com and a three-star rating from Scout.com
- Super Prep All-State selection
- Registered 109 tackles (84 solo) as a senior with a pair of INTs
- Recorded 97 tackles, 16 tackles for loss and two INTs as a junior, leading team to Class 5A championship
- Played in the Georgia Athletic Coaches Association North/South All-Star Classic
- Twitter handle is @TelvinSmith_22

REGULAR SEASON CAREER STATISTICS

YEAR	TEAM	GP/GS	TKL	SOLO	ASST	TFL	SACKS	ST	FF	FR	PD	INT
2014	JAX	16/10	99	68	31	9	2.0	4	1	2	4	1
2015	JAX	14/14	128	99	29	13	2.5	0	2	0	7	1
2016	JAX	9/9	71	58	13	10	0.0	0	0	0	4	0
NFL totals: 3 yrs.		39/33	298	225	73	32	4.5	4	3	2	15	2

CAREER HIGHS

	GAME	SEASON
Tackles:	16 (12/28/14 at HOU)	128 (2015)
Tackles for loss:	3 (9/13/15 vs. CAR)	13 (2015)
Sacks:	2.0 (12/6/15 at TEN)	2.5 (2015)
Forced fumbles:	1 (three times; last: 12/6/15 at TEN)	2 (2015)
Fumble recoveries:	2 (11/23/14 at IND)	2 (2014)
Passes defended:	3 (10/25/15 vs. BUF)	7 (2015)
Interceptions:	1 (two times; last: 10/25/15 vs. BUF)	1 (2014 & 2015)

2016 GAME-BY-GAME STATISTICS

DATE	GAME	TKL	SOLO	ASST	TFL	SACKS	ST	FF	FR	PD	INT
09/11	vs. Green Bay	8	6	2	2	0.0	0	0	0	0	0
09/18	at San Diego	9	7	2	2	0.0	0	0	0	0	0
09/25	vs. Baltimore	7	6	1	1	0.0	0	0	0	2	0
10/02	vs. Indianapolis	8	8	0	1	0.0	0	0	0	0	0
	BYE WEEK										
10/16	at Chicago	8	8	0	1	0.0	0	0	0	0	0
10/23	vs. Oakland	5	4	1	3	0.0	0	0	0	1	0
10/27	at Tennessee	15	10	5	0	0.0	0	0	0	0	0
11/06	at Kansas City	5	5	0	0	0.0	0	0	0	1	0
11/13	vs. Houston	6	4	2	0	0.0	0	0	0	0	0
11/20	at Detroit										
11/27	at Buffalo										
12/04	vs. Denver										
12/11	vs. Minnesota										
12/18	at Houston										
12/24	vs. Tennessee										
01/01	at Indianapolis										
2016 totals:		71	58	13	10	0.0	0	0	0	4	0

PLAYER BIOS



2015 GAME-BY-GAME STATISTICS

DATE	GAME	TKL	SOLO	ASST	TFL	SACKS	ST	FF	FR	PD	INT
09/13	vs. Carolina	9	7	2	3	0.0	0	0	0	0	0
09/20	vs. Miami	9	6	3	0	0.0	0	0	0	1	1
09/27	at New England	11	7	4	0	0.0	0	0	0	0	0
10/04	at Indianapolis	9	5	4	1	0.5	0	0	0	0	0
10/11	at Tampa Bay	14	13	1	1	0.0	0	0	0	0	0
10/18	vs. Houston	7	7	0	1	0.0	0	0	0	0	0
10/25	vs. Buffalo	9	8	1	2	0.0	0	0	0	3	1
	BYE WEEK										
11/08	at N.Y. Jets	8	6	2	1	0.0	0	1	0	2	0
11/15	at Baltimore	12	5	7	0	0.0	0	0	0	0	0
11/19	vs. Tennessee	9	8	1	1	0.0	0	0	0	0	0
11/29	vs. San Diego	7	6	1	0	0.0	0	0	0	0	0
12/06	at Tennessee	9	7	2	1	2.0	0	1	0	0	0
12/13	vs. Indianapolis	9	8	1	1	0.0	0	0	0	1	0
12/20	vs. Atlanta	6	6	0	1	0.0	0	0	0	0	0
12/27	at New Orleans					ina					
01/03	at Houston					ina					
2015 totals:		128	99	29	13	2.5	0	2	0	7	1




2014 GAME-BY-GAME STATISTICS

DATE	GAME	TKL	SOLO	ASST	TFL	SACKS	ST	FF	FR	PD	INT
09/07	at Philadelphia	3	3	0	1	0.0	0	0	0	0	0
09/14	at Washington	4	2	2	1	1.0	0	0	0	0	0
09/21	vs. Indianapolis	3	2	1	0	0.0	0	0	0	0	0
09/28	at San Diego	1	1	0	0	0.0	0	0	0	0	0
10/05	vs. Pittsburgh	4	2	2	0	0.0	0	0	0	0	0
10/12	at Tennessee	2	2	0	0	0.0	0	0	0	0	0
10/19	vs. Cleveland	4	3	1	1	1.0	0	1	0	2	1
10/26	vs. Miami	5	2	3	0	0.0	0	0	0	1	0
11/02	at Cincinnati	7	5	2	0	0.0	0	0	0	0	0
11/09	vs. Dallas	3	3	0	1	0.0	0	0	0	0	0
	BYE WEEK										
11/23	at Indianapolis	12	9	3	2	0.0	0	0	2	0	0
11/30	vs. N.Y. Giants	10	9	2	0	0.0	0	0	0	0	0
12/07	vs. Houston	5	4	1	2	0.0	0	0	0	1	0
12/14	at Baltimore	5	1	4	0	0.0	0	0	0	0	0
12/18	vs. Tennessee	15	10	5	1	0.0	0	0	0	0	0
12/28	at Houston	16	11	5	0	0.0	0	0	0	0	0
2014 totals:		99	68	31	9	2.0	0	1	2	4	1

PLAYER BIOS

87

NEAL STERLING



TIGHT END

6-4 235 LBS.

MONMOUTH

BORN JANUARY 14, 1992

BELMAR, NEW JERSEY

ACQ: 7TH ROUND OF 2015 DRAFT (220TH)

EXP: 2ND YEAR

TRANSACTIONS

Originally drafted by Jacksonville in the fifth round (144th overall) of the 2014 draft ... Waived on 9/5/15 ... Signed to the practice squad on 9/6/15 ... Promoted to the active roster on 10/20/15

PRO (Games played/started - 14/0)

- First player selected from Monmouth in Jaguars draft history
- Second player from Monmouth selected in the NFL Draft
- Switched from WR to TE prior to the 2016 season

2016 (w/ JAX - 5/0)

- **9/11 vs. G.B.:** Played 18 snaps on special teams
- **9/18 at S.D.:** Lined up at WR and saw action on special teams
- **9/25 vs. BAL.:** Contributed on special teams and lined up at WR
- **10/2 vs. IND:** Recorded his first career reception, a 10-yard pass from QB **Blake Bortles**
- **10/16 at CHI:** Inactive (foot)
- **10/23 vs. OAK:** Inactive for the second straight week
- **10/27 at TEN:** Inactive
- **11/6 at K.C.:** Inactive
- **11/13 vs. HOU:** Saw action on special teams

2015 (w/ JAX - 9/0)

- Spent the first six weeks of his rookie season on the practice squad before promotion to the active roster
- Played in nine games on special teams

COLLEGE (at Monmouth, 2010-14)

- Career totals include 212 receptions, 2,615 yards and 22 touchdowns in 43 career games
- Finished his career as the most decorated Monmouth wide receiver since Miles Austin, finishing in the top three in every Monmouth receiving record
- Became the school's all-time leader in receptions in Monmouth's second-to-last game of his senior season against top-ranked Coastal Carolina
- Majored in health studies and physical education

PERSONAL

- Played wide receiver and safety under coach Pete Cahill at Manasquan (N.J.) High School
- Helped lead the Warriors to a 9-3 record and a National-Division Championship
- Earned First Team All-Shore Conference, All-Monmouth County and All-Division honors at WR in 2009
- Member of National Honor Society
- Son of Michael and Tina Sterling

REGULAR SEASON CAREER STATISTICS

YEAR	TEAM	GP/GS	RECs	YDS	AVG.	LG	TD
2015	JAX	9/0	0	0	0.0	0	0
2016	JAX	5/0	0	0	0.0	0	0
2016 totals: 2 yrs.		14/0	0	0	0.0	0	0

2016 GAME-BY-GAME STATISTICS

DATE	OPP	RECs	YDS	AVG.	LG	TD
09/11	vs. Green Bay	0	0	0.0	0	0
09/18	at San Diego	0	0	0.0	0	0
09/25	vs. Baltimore	0	0	0.0	0	0
10/02	vs. Indianapolis	1	10	10.0	10	0
BYE WEEK						
10/16	at Chicago		ina			
10/23	vs. Oakland		ina			
10/27	at Tennessee		ina			
11/06	at Kansas City		ina			
11/13	vs. Houston	0	0	0.0	0	0
11/20	at Detroit					
11/27	at Buffalo					
12/04	vs. Denver					
12/11	vs. Minnesota					
12/18	at Houston					
12/24	vs. Tennessee					
01/01	at Indianapolis					
2016 totals:		1	10	10.0	10	0

PLAYER BIOS

80 JULIUS THOMAS



TIGHT END

6-5 260 LBS.


PORTLAND STATE

BORN JUNE 27, 1988

STOCKTON, CALIFORNIA

ACQ: UNRESTRICTED FREE AGENT (DENVER) 2015

EXP: 6TH YEAR



TRANSACTIONS

Originally drafted by Denver in the fourth round (129th overall) of the 2011 draft ... Signed by Jacksonville as an unrestricted free agent on 3/11/15

PRO (Games played/started - 56/41, 4/3)

- Sixth-year TE has appeared in 56 career games with 41 starts
- Spent first four seasons with Denver after being selected in the fourth round of 2011 draft
- Two-time Pro Bowl selection (2013, 2014)
- Has 33 receiving TDs since the 2013 season, the most by an NFL TE during that span
- Became the first TE in NFL history to register 12-plus TDs in consecutive seasons (2013-14)
- Has posted 100+ receiving yards in four games, multiple TDs in six games and five-plus catches in 14 games

2016 (w/ JAX - 8/6)

- **9/11 vs. G.B.:** Made five catches for 64 yards, including a 22-yard TD
- **9/18 at S.D.:** Had four catches for 71 yards (17.8 rec. avg.)
- **9/25 vs. BAL:** Started at TE and recorded two receptions for 13 yards
- **10/2 vs. IND:** Inactive (elbow)
- **10/16 at CHI:** Posted two receptions for 28 yards
- **10/23 vs. OAK:** Caught three passes for 20 yards (6.7 rec. avg.), including a nine-yard TD pass, his second TD of the season
- **10/27 at TEN:** Started at TE and recorded three receptions for 28 yards including a 10-yard TD pass from QB **Blake Bortles**
- **11/6 at K.C.:** Posted two receptions for 21 yards
- **11/13 vs. HOU:** Had six receptions for 24 yards and one TD

2015 (w/ JAX - 12/10)

Missed the first four games of the season due to a thumb injury ... Played in 12 games with 10 starts and caught 46 passes for 455 yards (9.9 rec. avg.) and five TDs ... Caught a TD in four consecutive games between 11/19 and 12/13, the longest streak by a Jaguars TE since **Mercedes Lewis** from 12/1/13 - 12/22/13

- **10/11 at T.B.:** Made his Jaguars debut, recording two catches for 20 yards (10.0 avg.)
- **10/18 vs. HOU:** Made his first start as a Jaguar, making seven receptions for 78 yards (11.1 rec. avg.) and his first TD as a Jaguar
- **11/19 vs. TEN:** Had five receptions for 28 yards (5.6 rec. avg.) and a game-winning 5-yard TD reception in the fourth quarter
- **11/29 vs. S.D.:** Had a career-high-tying nine receptions for a season-high 116 yards (12.9 rec. avg.) and one TD
- **12/6 at TEN:** Posted two receptions for 15 yards (7.5 rec. avg.) and one TD

2014 (w/ DEN - 13/10, 1/0)

Missed three games with an ankle injury ... Season totals included 43 receptions for 489 yards (11.4 rec. avg.) and team-high 12 TDs ... Earned his second consecutive Pro Bowl selection

- **10/5 vs. ARI:** Caught Denver QB Peyton Manning's historic 500th TD pass in the first quarter
- **10/12 at NYJ:** Caught two TDs, increasing his season total to nine receiving TDs through five games, tied for the most in NFL history (most-ever by an NFL TE)
- **11/9 at OAK:** Made his 100th career reception and caught his final two TDs
- **1/11/15 vs. IND:** Registered six receptions for 53 yards (8.8 rec. avg.) in the Broncos' 24-13 loss on in the AFC Divisional Playoff round

2013 (w/ DEN - 14/14, 3/3)

Started 14 games and finished with 65 catches for 788 yards (12.1 rec. avg.) and a career-high 12 TDs ... Earned his first Pro Bowl selection ... Had at least one TD in 10 of 16 games

- **9/5 vs. BAL:** Opened the season with five receptions for 110 yards and two TDs, posting his first career 100-yard receiving game
- **10/6 at DAL:** Set career highs in receptions (nine) and receiving yards (122) and added two receiving TDs
- **11/10 at S.D.:** Caught a 74-yard TD pass
- **12/22 at HOU:** Caught Peyton Manning's record-breaking 51st TD pass on a 25-yard completion, finishing with six receptions for 78 yards (13.0 rec. avg.)
- **1/12/14 vs. S.D.:** Led the team with 76 receiving yards on six receptions (12.7 rec. avg.) in his postseason debut in the AFC Divisional Playoff game
- **1/19 vs. N.E.:** Led team with eight receptions for 85 yards (10.6 rec. avg.) in the AFC Championship game

2012 (w/ DEN - 4/0)

Appeared in the first four games of the season before being declared a game day inactive for the remainder of the season with an ankle injury

2011 (w/ DEN - 5/1)

Saw action in five games with one start as a rookie

- **9/18 vs. CIN:** Made first career reception for five yards

COLLEGE (at Portland State, 2007-10)

- Played one season of collegiate football during his senior season
- Named first-team All-Big Sky Conference after starting 10 of 11 games and posting 29 receptions for 453 yards (15.6 rec. avg.) and two TDs as a senior
- Participated in the East-West Shrine Game following his senior season and caught a five-yard TD and two-point conversion for the West team
- Four-year letterman for Portland State's basketball team
- Led basketball team to its first two appearances in the NCAA tournament (2008, 2009) in school history
- Finished as the program's all-time leader in games played (121), career wins (78) and field goal pct. (.663)
- Graduated with a degree in business administration

PERSONAL

- Attended Tokay (Lodi, Calif.) High School
- Was a standout power forward and center on the school's basketball team
- Led team to a 25-9 overall record and a San Joaquin Section title during his senior year when he was named co-player of the Year by The Record (San Joaquin)
- Twitter handle is @Julius_Thomas

REGULAR SEASON CAREER STATISTICS							
YEAR	TEAM	GP/GS	NO	YDS	AVG	LG	TD
2011	DEN	5/1	1	5	5.0	5	0
2012	DEN	4/0	0	0	0.0	0	0
2013	DEN	14/14	65	788	12.1	74t	12
2014	DEN	13/10	43	489	11.4	35t	12
2015	JAX	12/10	46	455	9.9	34	5
2016	JAX	8/6	27	269	10.0	24	4
NFL totals: 6 yrs.		56/41	182	2,006	11.0	74t	33

POSTSEASON CAREER STATISTICS							
YEAR	TEAM	GP/GS	NO	YDS	AVG	LG	TD
2013	DEN	3/3	18	188	10.4	37	0
2014	DEN	1/0	6	53	8.8	32	0
NFL totals: 6 yrs.		4/3	24	241	10.0	37	0

CAREER HIGHS		
	GAME	SEASON
Receptions:	9 (twice, last: 11/29/15 vs. S.D.)	65 (2013)
Receiving yards:	122 (10/6/13 at DAL)	788 (2013)
Longest reception:	74 (11/10/13 at S.D.)	74 (2013)
Touchdowns:	3 (9/7/14 vs. IND)	12 (2013 & 2014)

2016 GAME-BY-GAME STATISTICS							
DATE	OPP	RECS	YDS	AVG.	LG	TD	
09/11	vs. Green Bay	5	64	12.8	22t	1	
09/18	at San Diego	4	71	17.8	24	0	
09/25	vs. Baltimore	2	13	6.5	8	0	
10/02	vs. Indianapolis			ina			
	BYE WEEK						
10/16	at Chicago	2	28	14.0	15	0	
10/23	vs. Oakland	3	20	6.7	9t	1	
10/27	at Tennessee	3	28	9.3	10t	1	
11/06	at Kansas City	2	21	10.5	12	0	
11/13	vs. Houston	6	24	4.0	12	1	
11/20	at Detroit						
11/27	at Buffalo						
12/04	vs. Denver						
12/11	vs. Minnesota						
12/18	at Houston						
12/24	vs. Tennessee						
01/01	at Indianapolis						
2016 totals:		27	269	10.0	24	4	

PLAYER BIOS

2015 GAME-BY-GAME STATISTICS

DATE	GAME	RECS	YDS	AVG.	LG	TD
09/13	vs. Carolina			ina		
09/20	vs. Miami			ina		
09/27	at New England			ina		
10/04	at Indianapolis			ina		
10/11	at Tampa Bay	2	20	10.0	15	0
10/18	vs. Houston	7	78	11.1	29t	1
10/25	vs. Buffalo	1	4	4.0	4	0
	BYE WEEK					
11/08	at N.Y. Jets	3	14	4.7	7	0
11/15	at Baltimore	2	23	11.5	12	0
11/19	vs. Tennessee	5	28	5.6	12	1
11/29	vs. San Diego	9	116	12.9	34	1
12/06	at Tennessee	2	15	7.5	9t	1
12/13	vs. Indianapolis	5	54	10.8	30	1
12/20	vs. Atlanta	6	79	13.2	22	0
12/27	at New Orleans	2	12	6.0	8	0
01/03	at Houston	2	12	6.0	6	0
2015 totals:		46	455	9.9	34	5

2014 GAME-BY-GAME STATISTICS

DATE	GAME	RECS	YDS	AVG.	LG	TD
09/07	vs. Indianapolis	7	104	14.9	35t	3
09/14	vs. Kansas City	4	39	9.8	16	1
09/21	at Seattle	3	17	5.7	9	1
	BYE WEEK					
10/05	vs. Arizona	6	66	11.0	25	2
10/12	at N.Y. Jets	4	51	12.8	22t	2
10/19	vs. San Francisco	4	27	6.8	10	0
10/23	vs. San Diego	2	23	11.5	17	0
11/02	at New England	2	33	16.5	18t	1
11/09	at Oakland	6	63	10.5	32t	2
11/16	at St. Louis	2	3	1.5	2	0
11/23	vs. Miami			ina		
11/30	at Kansas City			ina		
12/07	vs. Buffalo			DNP		
12/14	at San Diego	1	30	30.0	30	0
12/22	at Cincinnati	2	33	16.5	26	0
12/28	vs. Oakland	0	0	0.0	0	0
2014 totals:		43	489	11.4	35t	12
01/11	vs. Indianapolis	6	53	8.8	32	0
Postseason totals:		6	52	8.8	32	0

2013 GAME-BY-GAME STATISTICS

DATE	GAME	RECS	YDS	AVG.	LG	TD
09/05	vs. Baltimore	5	110	22.0	44	2
09/15	at N.Y. Giants	6	47	7.8	19	1
09/23	vs. Oakland	3	37	12.3	14	1
09/29	vs. Philadelphia	4	43	10.8	13	0
10/06	at Dallas	9	122	13.6	29	2
10/13	vs. Jacksonville	4	22	5.5	11	1
10/20	at Indianapolis	5	41	8.2	13	1
10/27	vs. Washington	3	29	9.7	19	0
	BYE WEEK					
11/10	at San Diego	3	96	32.0	74t	1
11/17	vs. Kansas City	3	43	14.3	20	1
11/24	at New England			ina		
12/01	at Kansas City			ina		
12/08	vs. Tennessee	5	35	7.0	12	1
12/12	vs. San Diego	4	49	12.3	22	0
12/22	at Houston	6	78	13.0	25t	1
12/29	at Oakland	5	36	7.2	10	0
2013 totals:		65	788	12.1	74t	12
01/12	vs. San Diego	6	76	12.7	12	0
01/19	vs. New England	8	85	10.6	37	0
02/02	vs. Seattle	4	27	6.8	11	0
Postseason totals:		18	188	10.4	37	0

2012 GAME-BY-GAME STATISTICS

DATE	GAME	RECS	YDS	AVG.	LG	TD
09/09	vs. Pittsburgh	0	0	0.0	0	0
09/17	at Atlanta	0	0	0.0	0	0
09/23	vs. Houston	0	0	0.0	0	0
09/30	vs. Oakland	0	0	0.0	0	0
10/07	at New England			ina		
10/15	at San Diego			ina		
	BYE WEEK					
10/28	vs. New Orleans			ina		
11/04	at Cincinnati			ina		
11/11	at Carolina			ina		
11/18	vs. San Diego			ina		
11/25	at Kansas City			ina		
12/02	vs. Tampa Bay			ina		
12/06	at Oakland			ina		
12/16	at Baltimore			ina		
12/23	vs. Cleveland			ina		
12/30	vs. Kansas City			ina		
2012 totals:		0	0	0.0	0	0
01/12	vs. Baltimore			ina		
Postseason totals:		0	0	0.0	0	0

2011 GAME-BY-GAME STATISTICS

DATE	GAME	RECS	YDS	AVG.	LG	TD
09/12	vs. Oakland	0	0	0.0	0	0
09/18	vs. Cincinnati	1	5	5.0	5	0
09/25	at Tennessee			ina		
10/02	at Green Bay			ina		
10/09	vs. San Diego			ina		
	BYE WEEK					
10/23	at Miami			ina		
10/30	vs. Detroit	0	0	0.0	0	0
11/06	at Oakland	0	0	0.0	0	0
11/13	at Kansas City	0	0	0.0	0	0
11/17	vs. N.Y. Jets			ina		
11/27	at San Diego			ina		
12/04	at Minnesota			ina		
12/11	vs. Chicago			ina		
12/18	vs. New England			ina		
12/24	at Buffalo			ina		
01/01	vs. Kansas City			ina		
2011 totals:		1	5	5.0	5	0

PLAYER BIOS

25 PEYTON THOMPSON

FREE SAFETY

5-10 185 LBS.


SAN JOSE STATE

BORN SEPTEMBER 26, 1990

ABILENE, TEXAS

ACQ: FREE AGENT 2014

EXP: 2ND YEAR



TRANSACTIONS

Originally signed by Atlanta as an undrafted rookie on 4/30/12 ... Waived on 8/31/12 ... Signed by Atlanta to the practice squad on 9/1/12 ... Signed by Atlanta to the 90-man roster on 1/21/13 ... Waived on 8/30/13 ... Signed by Washington to the practice squad on 11/26/13 ... Signed by Washington to the 90-man roster on 13/31/13 ... Waived on 8/9/14 ... Signed by Chicago on 8/18/14 ... Waived on 8/24/14 ... Signed by Jacksonville to the practice squad on 9/1/14 ... Signed to Jacksonville's active roster on 10/25/14 ... Waived on 11/11/14 ... Signed by Jacksonville to the practice squad on 11/12/14 ... Waived on 9/5/15 ... Signed by Jacksonville to the practice squad on 9/6/15 ... Signed to Jacksonville's active roster on 9/19/15

PRO (Games played/started - 26/0)

- Second-year CB has spent time with Atlanta, Washington, Chicago and Jacksonville
- Entered NFL as an undrafted rookie with the Falcons in 2012

2016 (w/ JAX - 9/0)

- **9/11 vs. G.B.:** Played 18 snaps on special teams in the team's season opener
- **9/18 at S.D.:** Saw action on special teams
- **9/25 vs. BAL:** Saw action on special teams
- **10/2 vs. IND:** Made one stop on special teams
- **10/16 at CHI:** Saw action on special teams
- **10/23 vs. OAK:** Saw action on special teams and assisted on one ST tackle
- **10/27 at TEN:** Saw action on special teams
- **11/6 at K.C.:** Saw action on special teams
- **11/13 vs. HOU:** Saw action on special teams

2015 (w/ JAX - 15/0)

Played in 15 games after promotion from the practice squad after Week 1 ... Totaled eight tackles (six solo), one pass defended and 0.5 sacks

- **9/20 vs. MIA:** Made two solo tackles and recorded one pass defended in season debut
- **9/27 at N.E.:** Made two solo tackles at CB and FS and saw action on special teams
- **1/3 at HOU:** Saw action at CB and on special teams ... Tallied one tackle and 0.5 sacks

2014 (w/ JAX - 2/0)

Saw action in two games

- **11/2 at CIN:** Made his NFL debut

2013 (w/ WAS - ps)

Spent the offseason with the Atlanta Falcons before being released on Aug. 30 ... Signed to the Redskins' practice squad in Week 13

2012 (w/ ATL - ps)

Spent the season on the Atlanta's practice squad

COLLEGE (at San Jose State, 2008-11)

- Credited with 186 tackles (125 solo), 10.5 tackles for loss, seven interceptions, one sack, two forced fumbles, two fumble recoveries and 22 passes defended in his four seasons at San Jose State
- As a senior in 2011, played in all 13 games with 11 starts
- Shared the team lead with 10 pass break-ups and finished second on the team with two interceptions that year
- Also added 82 total tackles, which ranked third for the Spartans
- Graduated with a degree in sociology
- Twitter handle is @tattedNspatted

PERSONAL

- Attended Granite Bay (Calif.) High School, where he was a two-time Sacramento Bee honorable mention All-Metro
- Lettered in football and track
- Averaged 6.4 yards per carry, caught 21 passes for 292 yards and averaged 25.7 yards per kickoff return in 2007
- Set a school record in the 400-yard dash (48.2 seconds)
- Native of Abilene, Texas

REGULAR SEASON CAREER STATISTICS

YEAR	TEAM	GP/GS	TKL	SOLO	ASST	SACKS	FF	FR	PD	INT
2014	JAX	2/0	0	0	0	0.0	0	0	0	0
2015	JAX	15/0	8	6	2	0.5	0	0	1	0
2016	JAX	9/0	0	0	0	0.0	0	0	0	0
Career totals: 3 yrs.		26/0	8	6	2	0.5	0	0	1	0

Additional statistics: five special teams tackles in 2015; two in 2016

CAREER HIGHS

	GAME	SEASON
Tackles:	2 (two times, last: 9/27/15 at N.E.)	8 (2015)
Sacks:	0.5 (1/3/15 at HOU)	0.5 (2015)
Passes defended:	1 (9/20/15 vs. MIA)	1 (2015)

2016 GAME-BY-GAME STATISTICS

DATE	GAME	TKL	SOLO	ASST	SACKS	FF	FR	PD	INT	
09/11	vs. Green Bay	0	0	0	0.0	0	0	0	0	
09/18	at San Diego	0	0	0	0.0	0	0	0	0	
09/25	vs. Baltimore	0	0	0	0.0	0	0	0	0	
10/02	vs. Indianapolis	0	0	0	0.0	0	0	0	0	
BYE WEEK										
10/16	at Chicago	0	0	0	0.0	0	0	0	0	
10/23	vs. Oakland	0	0	0	0.0	0	0	0	0	
10/27	at Tennessee	0	0	0	0.0	0	0	0	0	
11/06	at Kansas City	0	0	0	0.0	0	0	0	0	
11/13	vs. Houston	0	0	0	0.0	0	0	0	0	
11/20	at Detroit									
11/27	at Buffalo									
12/04	vs. Denver									
12/11	vs. Minnesota									
12/18	at Houston									
12/24	vs. Tennessee									
01/01	at Indianapolis									
2016 totals:		0	0	0	0.0	0	0	0	0	

Additional statistics: two special teams tackles in 2016

2015 GAME-BY-GAME STATISTICS

DATE	GAME	TKL	SOLO	ASST	SACKS	FF	FR	PD	INT
09/13	vs. Carolina				ps				
09/20	vs. Miami	2	2	0	0.0	0	0	1	0
09/27	at New England	2	2	0	0.0	0	0	0	0
10/04	at Indianapolis	1	0	1	0.0	0	0	0	0
10/11	at Tampa Bay	0	0	0	0.0	0	0	0	0
10/18	vs. Houston	0	0	0	0.0	0	0	0	0
10/25	vs. Buffalo	0	0	0	0.0	0	0	0	0
11/01	BYE WEEK								
11/08	at N.Y. Jets	1	1	0	0.0	0	0	0	0
11/15	at Baltimore	0	0	0	0.0	0	0	0	0
11/19	vs. Tennessee	0	0	0	0.0	0	0	0	0
11/29	vs. San Diego	0	0	0	0.0	0	0	0	0
12/06	at Tennessee	0	0	0	0.0	0	0	0	0
12/13	vs. Indianapolis	0	0	0	0.0	0	0	0	0
12/20	vs. Atlanta	1	1	0	0.0	0	0	0	0
12/27	at New Orleans	0	0	0	0.0	0	0	0	0
01/03	at Houston	1	0	1	0.5	0	0	0	0
2015 totals:		8	6	2	0.5	0	0	1	0

Additional statistics: five special teams tackles in 2015

PLAYER BIOS

46 CARSON TINKER

LONG SNAPPER

6-0 250 LBS.

ALABAMA

BORN NOVEMBER 15, 1989

MURFREESBORO, TENNESSEE

ACQ: ROOKIE FREE AGENT 2013

EXP: 4TH YEAR



TRANSACTIONS

Originally signed by Jacksonville as an undrafted rookie on 4/27/13

PRO (Games played/started - 57/0)

- Fourth-year LS has played in all 57 games to begin his career
- Was originally signed as an undrafted rookie in 2013 and earned the job in the preseason
- Has 13 career special teams tackles

2016 (w/ JAX - 9/0)

Voted special teams captain by teammates

- **9/11 vs. G.B.:** Served as the long snapper in the team's season opener
- **9/18 at S.D.:** Served as the team's long snapper
- **9/25 vs. BAL:** Served as the team's long snapper
- **10/2 vs. IND:** Served as the team's long snapper
- **10/16 at CHI:** Served as the team's long snapper
- **10/23 vs. OAK:** Served as the team's long snapper
- **10/27 at TEN:** Served as the team's long snapper
- **11/6 at K.C.:** Served as the team's long snapper
- **11/13 vs. HOU:** Served as the team's long snapper

2015 (w/ JAX - 16/0)

Served as the team's long snapper in all 16 games and finished second on the team with six special teams tackles

- **9/20 vs. MIA:** Served as the long snapper for P **Bryan Anger's** seven punts and K **Jason Myers'** three made field goals, including a 28-yard game-winner with 40 seconds remaining in the fourth quarter
- **11/8 at NYJ:** Served as the team's long snapper on two PATs, three FGs and five punts, and made one special teams tackle
- **11/15 at BAL:** Served as the team's long snapper on three made field goals from Myers, including the 53-yard game-winner with no time left on the clock
- **12/13 vs. TEN:** Served as the team's long snapper on seven extra points, five punts and one field goal ... Added a special teams tackle

2014 (w/ JAX - 16/0)

Played in all 16 games for the second consecutive season ... Totaled five special teams tackles

- **9/7 at PHI:** Led team with two special teams tackles in the season-opener
- **11/2 at CIN:** Had one special teams tackle
- **11/30 vs. NYG:** Totaled one special teams tackle
- **12/28 at HOU:** Had one special teams tackle

2013 (w/ JAX - 16/0)

Played in all 16 games as a rookie ... Won the LS job in the preseason ... Had two special teams tackles

- **9/8 vs. KC:** Made NFL debut and served as long snapper on franchise-record 11 punts
- **9/29 vs. IND:** Saw action as long snapper on special teams and made first career tackle
- **11/17 vs. ARI:** Had one special teams tackle
- **12/1 at CLE:** Had one special teams tackle on punt return in the first quarter

COLLEGE (at Alabama, 2008-12)

- Two-year letterman
- Appeared in 38 games at LS
- Started all 13 games as a senior and successfully completed 133 of 135 snapping attempts
- As a junior, handled both field goal/extra point duties and punt duties and successfully completed all 130 snapping opportunities (91 FG/PAT and 39 punts)
- As a sophomore, started all 13 games and was 121 of 123 on snapping opportunities (58 PAT, 40 punts and 24 FG)
- As a freshman, saw action in a 45-0 win over Chattanooga on homecoming
- Redshirted in 2008
- Majored in pre-business

PERSONAL

- Attended Riverdale (Tenn.) High School
- Led team to an 11-1 record as a senior
- Went 11-2 as a junior
- Twitter handle is @carsontink

PLAYER BIOS

81

BRYAN WALTERS

WIDE RECEIVER

6-0 195 LBS.

CORNELL

BORN NOVEMBER 4, 1987

BOTHELL, WASHINGTON

ACQ: FREE AGENT 2015

EXP: 5TH YEAR



TRANSACTIONS

Originally signed by San Diego as an undrafted rookie on 4/26/10 ... Waived on 8/5/10 ... Signed by San Diego to the practice squad on 12/1/10 ... Signed by San Diego to the 90-man roster on 1/12/11 ... Waived on 10/31/11 ... Signed by San Diego to the practice squad on 11/2/11 ... Promoted to the active roster on 11/5/11 ... Waived on 11/19/11 ... Signed by San Diego to the practice squad on 11/22/11 ... Promoted to the active roster on 11/26/11 ... Waived on 3/13/12 ... Signed by Minnesota on 4/2/12 ... Waived on 8/25/12 ... Signed by Seattle to the practice squad on 12/20/12 ... Signed by Seattle to the 90-man roster on 1/15/13 ... Waived on 8/31/13 ... Signed by Seattle to the practice squad on 9/2/13 ... Released from the practice squad on 9/21/13 ... Signed by Seattle to the practice squad on 9/23/13 ... Promoted to the active roster on 10/12/13 ... Waived on 11/9/13 ... Signed by Seattle to the practice squad on 11/12/13 ... Promoted to the active roster on 12/19/13 ... Waived on 8/30/14 ... Signed by Seattle to the active roster on 9/1/14 ... Waived on 11/1/14 ... Signed by Seattle to the active roster on 11/4/14 ... Signed by Jacksonville on 3/13/15 ... Waived on 9/19/15 ... Signed by Jacksonville on 9/22/15 ... Released on 9/24/16 ... Signed by Jacksonville on 9/26/16

PRO (Games played/started - 36/1, 4/0)

- WR and return specialist has spent time with San Diego, Minnesota and Seattle before signing with the Jaguars on March 13, 2015
- Has appeared in four postseason games, including Super Bowl XLIV, where he returned two punts for six yards

2016 (w/ JAX - 4/0)

- 9/11 vs. G.B.: Inactive
- 9/18 at S.D.: Inactive
- 9/25 vs. BAL: Not on roster
- 10/2 vs. IND: Saw three snaps at WR and contributed on special teams
- 10/16 at CHI: Saw two snaps at WR and saw action on special teams
- 10/23 vs. OAK: Inactive
- 10/27 at TEN: Recorded two receptions for 14 yards and one touchdown
- 11/6 at K.C.: Posted four punt returns for 34 yards (8.5 avg.)
- 11/13 vs. HOU: Inactive (concussion)

2015 (w/ JAX - 11/0)

Played in 11 games and set career highs with 32 receptions for 368 yards and one TD ... Caught 32 of 42 targets to lead the team in receptions per target (76.2 percent), which ranks fourth among NFL WRs

- 10/4 at IND: Made two catches for 27 yards (13.5 rec. avg.) and returned three punts for 17 yards (5.7 avg.)
- 10/18 vs. HOU: Recorded a career-high eight receptions for a career-best 87 yards (10.9 rec. avg.)
- 11/8 at NYJ: Had five catches for 54 yards (10.8 avg.) and his first career TD
- 11/15 at BAL: Had three receptions for 430 yards (11.3 rec. avg.) and had two punt returns for two yards (1.0 avg.)
- 11/19 vs. TEN: Had two receptions for 35 yards (17.5 rec. avg.) with a career-long 31-yard reception

2014 (w/ SEA - 13/0)

Saw action in a career-high 13 games ... Season totals include six receptions for 57 yards (9.5 rec. avg.) and one rush for -2 yards ... Appeared in all three postseason games

2013 (w/ SEA - 4/1)

Saw action in four games and made one start

- 12/29 vs. STL: Made his first career start

2012 (w/ SEA - ps)

Spent the final two weeks of the 2012 season on Seattle's practice squad

2011 (w/ S.D. - 4/0)

Appeared in four games

- 9/11 vs. MIA: Made his NFL debut and caught two passes for 21 yards and returned six punts for 38 yards (7.6 PR avg.)

2010 (w/ S.D. - ps)

Spent the final five weeks of the 2010 season on San Diego's practice squad

COLLEGE (at Cornell, 2007-10)

- Became the first player in school history to sign an NFL contract since Kevin Boothe

(2006)

- Finished second in the Ivy League with 76.4 receiving yards per game and fifth in the conference with 5.0 receptions per game
- Caught six receiving TDs as a senior
- Second-team All-Ivy selection as a WR and return specialist
- Led the conference and finished fifth in the NCAA with 171.6 all-purpose yards per game, the second-highest in school history

PERSONAL

- Attended Juanita (Wash.) High School where he was a three-time all-league selection at WR and DB
- Team captain as a senior
- Set the school record for all-purpose yards, total offense in a season and completions and INTs in a game
- Named the team's Offensive MVP as a junior and the school's Most Valuable Player as a senior
- National Football Foundation Scholar-Athlete
- As a senior, completed 74 of 153 passes for 1,190 yards and 12 TDs, rushed for 596 yards and eight TDs
- Three-time all-league selection in baseball and two-year captain and all-league selection in basketball
- Son of Rob and Carol Walters
- Twitter handle is @BWalt19

REGULAR SEASON CAREER STATISTICS

YEAR	TEAM	GP/GS	RECEIVING				
			RECS	YDS	AVG.	LG	TD
2011	S.D.	4/0	3	27	9.0	13	0
2013	SEA	4/1	0	0	0.0	0	0
2014	SEA	13/0	6	57	9.5	17	0
2015	JAX	11/0	32	368	11.5	31	1
2016	JAX	4/0	2	14	7.0	7t	1
NFL totals: 5 yrs.		36/1	43	466	10.8	31	2

YEAR	TEAM	GP/GS	PUNT RETURNS					
			NO	FC	YDS	AVG.	LG	TD
2011	S.D.	4/0	8	3	45	5.6	13	0
2013	SEA	4/1	0	0	0	0.0	0	0
2014	SEA	13/0	27	23	207	7.7	21	0
2015	JAX	11/0	8	7	30	3.8	14	0
2016	JAX	4/0	5	5	34	6.8	12	0
NFL totals: 5 yrs.		36/1	48	38	316	6.6	21	0

Additional statistics:

Rushing: one attempt for -2 yards in 2014

Passing: 0-for-1 in 2015

Kick return: four returns for 80 yards (20.0 avg.) in 2015; two returns for 43 yards (21.5 avg.) in 2014

POSTSEASON CAREER STATISTICS

YEAR	TEAM	GP/GS	RECEIVING				
			RECS	YDS	AVG.	LG	TD
2013	SEA	1/0	0	0	0.0	0	0
2014	SEA	3/0	0	0	0.0	0	0
NFL totals: 4 yrs.		4/0	0	0	0.0	0	0

YEAR	TEAM	GP/GS	PUNT RETURNS					
			NO	FC	YDS	AVG.	LG	TD
2013	SEA	1/0	0	0	0	0.0	0	0
2014	SEA	3/0	6	4	36	6.0	14	0
NFL totals: 4 yrs.		4/0	6	4	36	6.6	21	0

CAREER HIGHS

	GAME	SEASON
Receptions:	8 (10/18/15 vs. HOU)	32 (2015)
Receiving yards:	87 (10/18/15 vs. HOU)	368 (2015)
Longest reception:	31 (11/19/15 vs. TEN)	31 (2015)
Receiving touchdowns:	1 (twice; last: 10/27/16 at TEN)	1 (2015)
Punt returns:	5 (two times, last: 10/6/14 at WAS)	27 (2014)
Punt return yards:	54 (10/6/14 at WAS)	207 (2014)
Longest punt return:	21 (two times, last: 11/23/14 vs. ARI)	21 (2014)

PLAYER BIOS

2016 GAME-BY-GAME STATISTICS

DATE	GAME	RECEIVING		AVG.	LG	TD
		RECs	YDS			
09/11	vs. Green Bay		ina			
09/18	at San Diego		ina			
09/25	vs. Baltimore		--			
10/02	vs. Indianapolis	0	0	0.0	0	0
	BYE WEEK					
10/16	at Chicago	0	0	0.0	0	0
10/23	vs. Oakland		ina			
10/27	at Tennessee	2	14	7.0	7t	1
11/06	at Kansas City	0	0	0.0	0	0
11/13	vs. Houston		ina			
11/20	at Detroit					
11/27	at Buffalo					
12/04	vs. Denver					
12/11	vs. Minnesota					
12/18	at Houston					
12/24	vs. Tennessee					
01/01	at Indianapolis					
2016 totals:		2	14	7.0	7t	1

DATE	GAME	PUNT RETURNS		AVG.	LG	TD
		NO.	YDS			
09/11	vs. Green Bay		ina			
09/18	at San Diego		ina			
09/25	vs. Baltimore		--			
10/02	vs. Indianapolis	0	0	0.0	0	0
	BYE WEEK					
10/16	at Chicago	1	0	0.0	0	0
10/23	vs. Oakland		ina			
10/27	at Tennessee	0	0	0.0	0	0
11/06	at Kansas City	4	34	8.5	12	0
11/13	vs. Houston					
11/20	at Detroit					
11/27	at Buffalo					
12/04	vs. Denver					
12/11	vs. Minnesota					
12/18	at Houston					
12/24	vs. Tennessee					
01/01	at Indianapolis					
2016 totals:		5	34	6.8	12	0

2015 GAME-BY-GAME STATISTICS

DATE	GAME	RECEIVING		AVG.	LG	TD
		RECs	YDS			
09/13	vs. Carolina	2	17	8.5	13	0
09/20	vs. Miami		--			
09/27	at New England	2	28	14.0	23	0
10/04	at Indianapolis	2	27	13.5	14	0
10/11	at Tampa Bay	4	64	16.0	24	0
10/18	vs. Houston	8	87	11.8	29	0
10/25	vs. Buffalo	1	5	5.0	5	0
	BYE WEEK					
11/08	at N.Y. Jets	5	54	10.8	20t	1
11/15	at Baltimore	3	29	9.7	17	0
11/19	vs. Tennessee	2	35	17.5	31	0
11/29	vs. San Diego	1	4	4.0	4	0
12/06	at Tennessee	2	18	9.0	12	0
12/13	vs. Indianapolis		ina			
12/20	vs. Atlanta		ina			
12/27	at New Orleans		ina			
01/03	at Houston		ina			
2015 totals:		32	368	11.5	31	1

DATE	GAME	PUNT RETURNS		AVG.	LG	TD
		NO.	YDS			
09/13	vs. Carolina	0	0	0.0	0	0
09/20	vs. Miami		--			
09/27	at New England	0	0	0.0	0	0
10/04	at Indianapolis	3	17	5.7	14	0
10/11	at Tampa Bay	1	0	0.0	0	0
10/18	vs. Houston	1	7	7.0	7	0
10/25	vs. Buffalo	0	0	0.0	0	0
	BYE WEEK					
11/08	at N.Y. Jets	0	0	0.0	0	0
11/15	at Baltimore	2	2	1.0	2	0
11/19	vs. Tennessee	0	0	0.0	0	0
11/29	vs. San Diego	0	0	0.0	0	0
12/06	at Tennessee	1	4	4.0	4	0
12/13	vs. Indianapolis		ina			
12/20	vs. Atlanta		ina			
12/27	at New Orleans		ina			
01/03	at Houston		ina			
2015 totals:		8	30	3.8	14	0

PLAYER BIOS



2014 GAME-BY-GAME STATISTICS

DATE	GAME	RECEIVING				
		RECS	YDS	AVG.	LG	TD
09/04	vs. Green Bay	0	0	0.0	0	0
09/14	at San Diego	2	17	8.5	17	0
09/21	vs. Denver	2	22	11.0	11	0
	BYE WEEK					
10/06	at Washington	0	0	0.0	0	0
10/12	vs. Dallas	1	5	5.0	5	0
10/19	at St. Louis	0	0	0.0	0	0
10/26	at Carolina			ina		
11/02	vs. Oakland			--		
11/09	vs. N.Y. Giants	0	0	0.0	0	0
11/16	at Kansas City	0	0	0.0	0	0
11/23	vs. Arizona	0	0	0.0	0	0
11/27	at San Francisco	0	0	0.0	0	0
12/07	at Philadelphia			ina		
12/14	vs. San Francisco	0	0	0.0	0	0
12/21	at Arizona	1	13	13.0	13	0
12/28	vs. St. Louis	0	0	0.0	0	0
2014 totals:		32	368	11.5	31	1
01/10	vs. Carolina	0	0	0.0	0	0
01/18	vs. Green Bay	0	0	0.0	0	0
02/01	vs. New England	0	0	0.0	0	0
Postseason totals:		0	0	0.0	0	0

DATE	GAME	PUNT RETURNS				
		NO.	YDS	AVG.	LG	TD
09/04	vs. Green Bay	0	0	0.0	0	0
09/14	at San Diego	0	0	0.0	0	0
09/21	vs. Denver	5	36	7.2	11	0
	BYE WEEK					
10/06	at Washington	5	54	10.8	21	0
10/12	vs. Dallas	0	0	0.0	0	0
10/19	at St. Louis	2	19	9.5	10	0
10/26	at Carolina			ina		
11/02	vs. Oakland			--		
11/09	vs. N.Y. Giants	2	1	0.5	2	0
11/16	at Kansas City	1	10	10.0	10	0
11/23	vs. Arizona	2	32	16.0	21	0
11/27	at San Francisco	4	29	7.3	13	0
12/07	at Philadelphia			ina		
12/14	vs. San Francisco	3	19	6.3	19	0
12/21	at Arizona	1	0	0.0	0	0
12/28	vs. St. Louis	2	7	3.5	4	0
2014 totals:		27	207	7.7	21	0
01/10	vs. Carolina	1	9	9.0	9	0
01/18	vs. Green Bay	3	21	7.0	14	0
02/01	vs. New England	2	6	3.0	6	0
Postseason totals:		6	36	6.0	14	0

PLAYER BIOS

[47]

JARROD WILSON



SAFETY

6-2 210 LBS.

MICHIGAN

BORN FEBRUARY 9, 1994

AKRON, OHIO

ACQ: FREE AGENT 2016

EXP: ROOKIE

TRANSACTIONS

Originally signed by Jacksonville as a rookie free agent on May 1, 2016

PRO (Games played/started - 9/0)

Made his NFL debut in Week 1 of the 2016 season

2016 (w/ JAX - 9/0)

- **9/11 vs. G.B.:** Made his NFL and Jaguars debut and played 12 snaps on special teams
- **9/18 at S.D.:** Played four snaps at SS and four snaps on special teams
- **9/25 vs. BAL:** Saw action on special teams
- **10/2 vs. IND:** Played one snap at safety and contributed on special teams
- **10/16 at CHI:** Saw one snap at SS and contributed on special teams
- **10/23 vs. OAK:** Saw action on special teams and on defense and led the team with four ST tackles (three solo)
- **10/27 at TEN:** Saw action on special teams and assisted on one special teams tackle
- **11/6 at K.C.:** Saw action on special teams
- **11/13 vs. HOU:** Saw three snaps at SS and registered one solo tackle ... Also saw action on special teams

COLLEGE (at Michigan, 2012-15)

- Four-year letterman
- Appeared in 48 games with 31 starts
- Career totals include 169 tackles, 4 tackles for loss, one forced fumble, one fumble recovery, four INTs and seven passes defensed
- Named a 2015 All-Big Ten honorable mention
- As a senior in 2015, started all 13 games at safety
- As a junior in 2014, started 10 games at safety and totaled 50 tackles and one forced fumble
- Majored in general studies in the College of Literature, Science and the Arts

PERSONAL

- Attended Akron (Ohio) Buchtel High School where he played for former Michigan RB Ricky Powers
- Registered 71 tackles and three INTs, including one pick-six, as a senior in 2011 en route to first-team All-State honors
- Also lettered in basketball
- His uncle, Dave Young, played at Purdue and for the Baltimore Colts

REGULAR SEASON CAREER STATISTICS

YEAR	TEAM	GP/GS	TKL	SOLO	ASST	SACKS	FF	FR	PD	INT
2016	JAX	9/0	1	1	0	0.0	0	0	0	0
Career totals: 1 yr.		9/0	1	1	0	0.0	0	0	0	0

2016 GAME-BY-GAME STATISTICS

DATE	GAME	TKL	SOLO	ASST	SACKS	FF	FR	PD	INT	
09/11	vs. Green Bay	0	0	0	0.0	0	0	0	0	
09/18	at San Diego	0	0	0	0.0	0	0	0	0	
09/25	vs. Baltimore	0	0	0	0.0	0	0	0	0	
10/02	vs. Indianapolis	0	0	0	0.0	0	0	0	0	
BYE WEEK										
10/16	at Chicago	0	0	0	0.0	0	0	0	0	
10/23	vs. Oakland	0	0	0	0.0	0	0	0	0	
10/27	at Tennessee	0	0	0	0.0	0	0	0	0	
11/06	at Kansas City	0	0	0	0.0	0	0	0	0	
11/13	vs. Houston	1	1	0	0.0	0	0	0	0	
11/20	at Detroit									
11/27	at Buffalo									
12/04	vs. Denver									
12/11	vs. Minnesota									
12/18	at Houston									
12/24	vs. Tennessee									
01/01	at Indianapolis									
2016 totals:		1	1	0	0.0	0	0	0	0	0

Additional statistics: five special teams tackles in 2016

PLAYER BIOS

24

T.J. YELDON



RUNNING BACK

6-1 225 LBS.

ALABAMA

BORN OCTOBER 2, 1993

DAPHNE, ALABAMA

ACQ: 2ND ROUND OF 2015 DRAFT (36TH)

EXP: 2ND YEAR

TRANSACTIONS

Originally drafted by Jacksonville in the second round (36th overall) of the 2015 Draft

PRO (Games played/started - 21/21)

- Second-year RB has started in 21 games

2016 (w/ JAX - 9/9)

- **9/11 vs. G.B.:** Started at RB and rushed 21 times for 39 yards and one TD
- **9/18 at S.D.:** Rushed seven times for 28 yards (4.0 avg.)
- **9/25 vs. BAL:** Rushed six times for 17 yards and also had 2 receptions for 11 yards
- **10/2 vs. IND:** Rushed 14 times for 71 yards (5.1 avg.) and recorded four receptions for 46 yards
- **10/16 at CHI:** Rushed six times for 21 yards and posted one reception for five yards
- **10/23 vs. OAK:** Rushed six times for 24 yards and caught one pass for four yards ... Matched his longest rush of the season with a 15-yard run
- **10/27 at TEN:** Rushed for 20 yards on three carries and also had four receptions for 36 yards
- **11/6 at K.C.:** Rushed seven times for 33 yards (4.7 rush avg.) and had five receptions for 32 yards and one TD
- **11/13 vs. HOU:** Rushed nine times for 31 yards (3.4 rush avg.) and had three receptions for 27 yards (9.0 rec. avg.)

2015 (w/ JAX - 12/12)

Played and started in 12 games during his rookie season ... Totaled 182 rushes for 740 yards (4.1 rush avg.) and two TDs and 36 receptions for 279 yards (7.8 rec. avg.) and one TD ... His 740 rushing yards are the most by a Jaguars rookie in a single season since **Maurice Jones-Drew** (941 yards) in 2006 ... Ranked fourth among NFL rookies with 1,019 scrimmage yards (740 rushing, 279 receiving)

- **9/13 vs. CAR:** Rushed 12 times for 51 yards (4.3 avg.) and had three receptions for 16 yards (5.3 avg.) in NFL debut
- **9/20 vs. MIA:** Rushed 25 times for 70 yards (2.8 avg.) and had three receptions for 13 yards (4.3 avg.)
- **10/4 at IND:** Recorded his first 100-yard rushing game of his career, tallying 22 rushes for 105 yards (4.8 avg.), including a career-long 36-yard scamper in OT ... Also had two catches for four yards (2.0 rec. avg.) ... Became first Jaguars rookie RB to rush for 100 yards since Jones-Drew recorded 131 yards on 12/24/06 versus New England
- **10/11 at T.B.:** Rushed 11 times for 32 yards (2.9 rush avg.) and had five receptions for 31 yards (6.2 rec. avg.), including his first career NFL touchdown
- **10/25 vs. BUF:** Rushed 20 times for a season- and career-high 115 yards and his first career TD
- **11/8 at NYJ:** Rushed 14 times for 64 yards (4.6 rush avg.), including a career-long 45-yard carry in the fourth quarter
- **12/6 at TEN:** Rushed 15 times for 57 yards (3.8 rush avg.) and one TD, and had four receptions for a career-high 79 receiving yards, including a career-long reception of 67 yards

COLLEGE (at Alabama, 2012-14)

- Appeared in 39 games with 21 starts and finished fourth in school history with 3,322 career rushing yards and third with 37 career rushing TDs
- Only player in school history to rush for 1,000-plus yards in his first two seasons
- Fifth player in program history to rush for 1,000-plus yards in multiple seasons, joining **Johnny Musso** (1970-71), **Bobby Humphrey** (1986-87), **Shaun Alexander** (1998-99) and **Kenneth Darby** (2004-05)
- Finished 243 yards behind Alexander's school record of 3,565 yards (1996-99)
- Only player in school history to be named the Dixie Howell Memorial Most Valuable Player of the A-Day Game three times

PERSONAL

- Attended Daphne (Ala.) High School where he played for coach Glenn Vickery
- Named Mr. Football for the state of Alabama by the Alabama Sports Writers Association
- First-team All-State selection by the ASWA
- Second-team USA Today High School All-America selection
- Five-star recruit according to Rivals.com and 247sports.com
- Totaled 6,155 scrimmage yards in four years with 73 TDs
- Won the 2010 Alabama 6A State Championship
- Twitter handle is @T_Yeldon

REGULAR SEASON CAREER STATISTICS

YEAR	TEAM	GP/GS	RUSHING					RECEIVING				
			NO	YDS	AVG	LG	TD	NO	YDS	AVG	LG	TD
2015	JAX	12/12	182	740	4.1	45	2	36	279	7.8	67	1
2016	JAX	9/9	79	285	3.6	16	1	32	201	6.3	16	1
NFL totals: 2 yrs. 21/21			261	1,025	3.9	45	3	68	480	7.1	67	2

CAREER HIGHS

	GAME	SEASON
Rushing attempts:	25 (9/20/15 vs. MIA)	182 (2015)
Rushing yards:	115 (10/25/15 vs. BUF)	740 (2015)
Longest rush:	45 (11/8/15 at NYJ)	45 (2015)
Rushing touchdowns:	1 (three times, last: 9/11/16 vs. G.B.)	2 (2014)
Receptions:	8 (9/18/16 at S.D.)	36 (2015)
Receiving yards:	79 (12/6/15 at TEN)	279 (2015)
Longest reception:	67 (12/6/15 at TEN)	67 (2015)
Receiving touchdowns:	1 (10/11/15 at T.B.)	1 (2015)

2016 GAME-BY-GAME STATISTICS

DATE	GAME	RUSHING					RECEIVING				
		NO	YDS	AVG	LG	TD	NO	YDS	AVG	LG	TD
09/11	vs. Green Bay	21	39	1.9	7	1	4	30	7.5	11	0
09/18	at San Diego	7	28	4.0	15	0	8	10	1.3	8	0
09/25	vs. Baltimore	6	17	2.8	9	0	2	11	5.5	6	0
10/02	vs. Indianapolis	14	71	5.1	15	0	4	46	11.5	16	0
BYE WEEK											
10/16	at Chicago	6	21	3.5	13	0	1	5	5.0	5	0
10/23	vs. Oakland	6	24	4.0	15	0	1	4	4.0	4	0
10/27	at Tennessee	3	20	6.7	12	0	4	36	9.0	12	0
11/06	at Kansas City	7	33	4.7	16	0	5	32	6.4	13t	1
11/13	vs. Houston	9	32	3.6	7	0	3	27	9.0	17	0
11/20	at Detroit										
11/27	at Buffalo										
12/04	vs. Denver										
12/11	vs. Minnesota										
12/18	at Houston										
12/24	vs. Tennessee										
01/01	at Indianapolis										
2016 totals:		79	285	3.6	16	1	32	201	6.3	16	1

2015 GAME-BY-GAME STATISTICS

DATE	GAME	RUSHING					RECEIVING				
		NO	YDS	AVG	LG	TD	NO	YDS	AVG	LG	TD
09/13	vs. Carolina	12	51	4.3	14	0	3	16	5.3	7	0
09/20	vs. Miami	25	70	2.8	12	0	3	13	4.3	11	0
09/27	at New England	11	33	3.0	8	0	2	9	4.5	9	0
10/04	at Indianapolis	22	105	4.8	36	0	2	4	2.0	5	0
10/11	at Tampa Bay	11	32	2.9	10	0	5	31	6.2	13	1
10/18	vs. Houston						ina				
10/25	vs. Buffalo	20	115	5.8	28t	1	1	9	9.0	9	0
BYE WEEK											
11/08	at N.Y. Jets	14	64	4.6	45	0	3	37	12.3	21	0
11/15	at Baltimore	18	61	3.4	16	0	5	6	1.2	7	0
11/19	vs. Tennessee	14	54	3.9	15	0	3	28	9.3	13	0
11/29	vs. San Diego	9	36	4.0	21	0	4	46	11.5	20	0
12/06	at Tennessee	15	57	3.8	9	1	4	79	19.8	67	0
12/13	vs. Indianapolis	11	62	5.6	14	0	1	1	1.0	1	0
12/20	vs. Atlanta						ina				
12/27	at New Orleans						ina				
01/03	at Houston						ina				
2015 totals:		182	740	4.1	45	2	36	279	7.8	67	1



GAME SUMMARIES
REGULAR SEASON WEEK 11 AT DETROIT

GAME SUMMARIES

WEEK 1 vs. GREEN BAY

Sept. 11, 2016 at EverBank Field

	<u>1</u>	<u>2</u>	<u>3</u>	<u>4</u>	<u>OT</u>	<u>Final</u>
GREEN BAY PACKERS (1-0)	7	14	3	3	-	27
JACKSONVILLE JAGUARS (0-1)	7	10	3	3	-	23

The Jaguars were stopped on 4th-and-1 at the Green Bay 14 with 14 seconds remaining to cap a 27-23 opening day loss in a close game that saw four lead changes. Following a stirring pregame commemoration of 9/11, the Jaguars had the first possession, but Green Bay scored first when the Packers' **Joe Thomas** intercepted **Blake Bortles** on the fifth play to set up the Green Bay offense at the Jacksonville 29-yard line. After a 4th down conversion at the 20, **Aaron Rodgers** scored the first touchdown on a six-yard run. The Jaguars got their first touchdown on their second drive with a five-yard **T.J. Yeldon** scoring run which was set up by a 37-yard **Mercedes Lewis** reception. The Jaguars claimed their first lead after the Packers' third straight 3-and-out, marching 45 yards in 12 plays to set up **Jason Myers**' 26-yard field goal in a second quarter that saw both teams combine for 24 points. Green Bay answered with a Rodgers-to-**Jordy Nelson** scoring pass to reclaim the lead at 14-10 before the Jaguars answered with a 75-yard drive resulting in a 22-yard Bortles-to-**Julius Thomas** touchdown pass for a 17-14 lead. Green Bay's second consecutive 75-yard touchdown drive made it 21-17 Packers with 13 second left in the first half when Rodgers, despite a heavy rush, threw 29 yards to **Davante Adams** at the goal line. Both teams managed only two field goals in the second half, including a 50-yarder by Myers. The Jaguars began their final drive at their own 37 with 3:17 remaining and no times out left before a fourth-down swing pass from Bortles to **Allen Hurns** came up short at the Green Bay 14. Bortles threw for 320 yards while Rodgers was held to 199, but the Jacksonville offense averaged just 1.8 yards on 26 runs. Hurns had receptions of 30 and 38 yards on two Jacksonville scoring drives, while **Allen Robinson** led the team with six receptions for 72 yards.

Team	Q	Time	Scoring Play	Drive
G.B.	1	A. Rodgers	6 yd run (M. Crosby kick)	6-29 (5:47)
Jax.	1	T. Yeldon	5 yd. run (J. Myers kick)	3-48 (1:24)
Jax.	2	J. Myers	26 yd. Field Goal	12-45(5:52)
G.B.	2	J. Nelson	6 yd. pass from A. Rodgers (M. Crosby kick)	9-75 (4:43)
Jax.	2	J. Thomas	22 yd. pass from B. Bortles (J. Myers kick)	7-75 (1:56)
G.B.	2	D. Adams	29 yd. pass from A. Rodgers (M. Crosby kick)	5-75 (0:56)
G.B.	3	M. Crosby	Field Goal	13-68 (4:48)
Jax.	3	J. Myers	39 yd. Field Goal	10-54 (3:57)
G.B.	4	M. Crosby	20 yd. Field Goal	16-73 (9:14)
Jax.	4	J. Myers	50 yd. Field Goal	14-37 (6:49)

Team Statistics

	Packers	Jaguars
First Downs (Run-Pass-Pen)	18 (6-10-2)	20 (4-14-2)
Total Yards-Plays-Avg.	294-60-4.9	348-68-5.1
Rushing Yards-Attempts-Avg.	95-25-3.8	48-26-1.8
Net Yards Passing (Sacked-Yds)	199 (1-0)	300 (3-20)
Att-Comp-Int	34-20-0	39-24-1
Third Down Conversions (%)	7-14 (50%)	4-15 (27%)
Fourth Down Conversions (%)	1-1 (100%)	3-4 (75%)
Punts-Avg.	4-46.0	2-62.5
Fumbles-Lost	1-0	1-0
Penalties-Yards	5-24	9-79
Time of Possession	28:37	31:23

Individual Statistics

Packers Rushing: E. Lacy 14-61, A. Rodgers 4-16, R. Cobb 3-11, J. Starks 4-7
Jaguars Rushing: T. Yeldon 21-39, D. Robinson 3-7, B. Bortles 2-2

Packers Passing: A. Rodgers 20-34-199 (2 TDs)
Jaguars Passing: B. Bortles 24-39-320 (TD, INT)

Packers Receiving: R. Cobb 6-57, J. Nelson 6-32, D. Adams 3-50, R. Rodgers 1-22, E. Lacy 1-17, J. Abbrederis 1-8, J. Cook 1-7, J. Starks 1-6
Jaguars Receiving: A. Robinson 6-72, J. Thomas 5-64, A. Hurns 4-75, T. Yeldon 4-30, M. Lewis 2-48, M. Lee 2-22, R. Greene 1-9

Sacks: Packers 3.0 (M. Burnnett 1.0, N. Perry 1.0, C. Matthews 1.0)
Sacks: Jaguars 1.0 (J. Odrick 1.0)

Interceptions: Packers 1 (J. Thomas)
Interceptions: Jaguars None

Paid Attendance: 63,179 **Time:** 3:10 **Temperature:** 90 degrees

WEEK 2 AT SAN DIEGO

Sept. 18, 2016 at Qualcomm Stadium

	<u>1</u>	<u>2</u>	<u>3</u>	<u>4</u>	<u>OT</u>	<u>Final</u>
JACKSONVILLE JAGUARS (0-2)	0	0	0	14	-	14
SAN DIEGO CHARGERS (1-1)	7	14	14	3	-	38

The Chargers bolted to an early and commanding lead and never looked back in posting a lopsided 38-14 win in their home opener. Scoring touchdowns on three of their first four possessions, the Chargers led 21-0 midway through the second quarter on a **Melvin Gordon** 3-yard run and Philip Rivers touchdown passes of six and two yards to **Travis Benjamin** and **Antonio Gates**. **Tyrell Williams'** 44-yard touchdown catch-and run and a Benjamin 45-yard catch made it 35-0 at the end of the third quarter, by which time the Jaguars had four punts, three turnovers and a missed 54-yard field goal try. In the fourth quarter the Jaguars put together two scoring drives, marching 75 yards in 12 plays with **Mercedes Lewis** catching a four-yard touchdown pass from **Blake Bortles**, and Bortles throwing 15 yards to Corey Grant on the team's final possession. On the day San Diego had five red zone and goal-to-go situations and came away with three touchdowns, a field goal and a lost fumble. Bortles tied his career high with 50 pass attempts, completing 31 for 329 yards with two touchdowns and two interceptions, and was the Jaguars' leading rusher with 34 yards on the ground, while Rivers threw for four touchdowns. **Dante Fowler Jr.** turned in the first two sacks of his career while rookie **Yannick Ngakoue** also got his first, but the Jaguars could not overcome 13 penalties and three turnovers.

Team	Q	Time	Scoring Play	Drive
S.D.	1	M. Gordon	3 yd. run (J. Lambo kick)	8-75 (4:46)
S.D.	2	T. Benjamin	6 yd. pass from P. Rivers (J. Lambo kick)	7-34 (3:34)
S.D.	2	A. Gates	2 yd. pass from P. Rivers (J. Lambo kick)	5-56 (2:11)
S.D.	3	Ty. Williams	44 yd. pass from P. Rivers (J. Lambo kick)	7-93 (4:18)
S.D.	3	T. Benjamin	45 yd. pass from P. Rivers (J. Lambo kick)	7-93 (4:18)
JAX	4	M. Lewis	4 yd. pass from B. Bortles (J. Myers kick)	12-75 (4:54)
S.D.	4	J. Lambo	25 yd. field goal	11-36 (5:54)
JAX	4	C. Grant	15 yd. pass from B. Bortles (J. Myers kick)	9-60 (2:30)

Team Statistics

	Jaguars	Chargers
First Downs (Run-Pass-Pen)	20 (6-13-1)	25 (10-10-5)
Total Yards-Plays-Avg.	388-63-6.2	357-63-5.7
Rushing Yards-Attempts-Avg.	69-11-6.3	150-35-4.3
Net Yards Passing (Sacked-Yds)	329 (2-10)	220 (3-13)
Att-Comp-Int	50-31-2	25-17-0
Third Down Conversions (%)	2-11 (18%)	7-13 (54%)
Fourth Down Conversions (%)	1-2 (50%)	0-0 (0%)
Punts-Avg.	4-44.8	4-43.3
Fumbles-Lost	1-1	1-1
Penalties-Yards	14-93	3-23
Time of Possession	25:08	34:52

Individual Statistics

Chargers Rushing: M. Gordon 24-102, D. Woodhead 3-27, K. Farrow 4-13, P. Rivers 1-10, K. Clemens 2--1, T. Benjamin 1--1
Jaguars Rushing: B. Bortles 3-34, T. Yeldon 7-28

Chargers Passing: P. Rivers 17-24-220 (4 TDs), K. Clemens 0-1-0
Jaguars Passing: B. Bortles 31-50-329 (2 TDs, 2 INTs)

Chargers Receiving: T. Benjamin 6-115, Ty. Williams 3-61, M. Gordon 3-18, A. Gates 3-15, D. Inman 1-7, D. Woodhead 1-4
Jaguars Receiving: T. Yeldon 8-10, M. Lee 5-75, A. Hurns 5-64, J. Thomas 4-71, A. Robinson 3-54, M. Lewis 2-17, C. Grant 1-15, A. Benn 1-9, R. Greene 1-7, D. Robinson 1-7

Sacks: Chargers 2.0 (M. Ingram 2.0)
Sacks: Jaguars 3.0 (D. Fowler 2.0), (Ngakoue 1.0)

Interceptions: Chargers 2 (C. Hayward 2)
Interceptions: Jaguars None

Paid Attendance: 52,165 **Time:** 3:14 **Temperature:** 82 degrees

GAME SUMMARIES

WEEK 3 vs. BALTIMORE

Sept. 25, 2016 at EverBank Field

	1	2	3	4	OT	Final
BALTIMORE RAVENS (3-0)	7	6	3	3	-	19
JACKSONVILLE JAGUARS (0-3)	0	7	7	3	-	17

The Jaguars took a 17-16 lead, their first of the day, with 7:27 left in the fourth quarter but a game-winning 53-yard field goal by **Justin Tucker** with 1:02 remaining gave Baltimore a 19-17 victory. Tucker converted all four of his field goal tries—from 43, 42, 37 and 53 yards—and **Joe Flacco** scored the Ravens' only touchdown on a 7-yard run to open the scoring. **Blake Bortles** threw two touchdown passes to **Allen Robinson**, the first a three-yarder with 1:55 left in the second quarter to narrow the Baltimore lead to 10-7. The Ravens closed out the first half with Tucker's 42-yard field goal on an untimed down after his miss from 57 yards was nullified by a 15-yard defensive penalty, an ironic twist from the bizarre ending of the teams' meeting the previous year. The third quarter began with Tucker's 37-yarder to make it 16-7 but the Jaguars battled back, marching 78 yards in 11 plays to set up the second Bortles-to-Robinson touchdown, an 11-yard pass that was initially ruled incomplete before being reversed by instant replay. In the final quarter the Jaguars had three takeaways but were 0-for-6 on third down and gave up four sacks. The game twisted and turned, beginning with a **Devon Hester** muffed punt return which was recovered by **Denard Robinson** to set up **Jason Myers**' 49-yard field goal, giving the Jaguars a 17-16 lead with 7:27 left. On the next series Flacco was intercepted by **Tashaun Gipson**, then three plays later Bortles was picked off by **Tavon Young**, followed two plays later by another Flacco interception by **Paul Posluszny**. After blocking Myers' 52-yard field goal attempt with 2:59 remaining, the Ravens converted a 4th-and-2 to set up Tucker's game-winner. The Jaguars' final possession ended with Bortles' third interception of the day.

Team	Q	Scoring Play	Drive / Time
BAL	1	J. Flacco 7 yd. run (J. Tucker kick)	8-75, 4:03
BAL	2	J. Tucker 43 yd. Field Goal	10-46, 5:47
JAX	2	A. Robinson 3 yd. pass from B. Bortles (J. Myers kick)	8-37, 3:50
BAL	2	J. Tucker 37 yd. Field Goal	9-56, 4:39
JAX	3	A. Robinson 11 yd. pass from B. Bortles (J. Myers kick)	11-78, 5:22
JAX	4	J. Myers 49 yd. Field Goal	4-8, 1:34
BAL	4	J. Tucker 53 yd. Field Goal	8-22, 1:57

Team Statistics

	Ravens	Jaguars
First Downs (Run-Pass-Pen).....	18 (3-11-4).....	14 (1-12-1)
Total Yards-Plays-Avg.	283-64-4.4	216-63-3.4
Rushing Yards-Attempts-Avg.....	84-22-3.8	48-21-2.3
Net Yards Passing (Sacked-Yds)	199 (2-15).....	168 (4-26)
Att-Comp-Int	40-29-2.....	38-24-3
Third Down Conversions (%).....	3-13 (23%).....	6-16 (38%)
Fourth Down Conversions (%).....	1-1 (100%).....	0-0 (0%)
Punts-Avg.	5-48.6.....	6-41.5
Fumbles-Lost	2-1.....	0-0
Penalties-Yards.....	8-58.....	7-75
Time of Possession	31:06.....	28:54

Individual Statistics

Ravens Rushing: T. West 10-45, J. Forsett 7-20, J. Flacco 3-12
Jaguars Rushing: T. Yeldon 6-17, B. Bortles 3-17, C. Ivory 12-14

Ravens Passing: J. Flacco 29-40-214 (2 INTs)
Jaguars Passing: B. Bortles 24-38-194 (2 TDs, 3 INTs)

Ravens Receiving: S. Smith 8-87, D. Pitta 6-42, J. Forsett 6-12, M. Wallace 3-34, B. Periman 2-22
Jaguars Receiving: A. Robinson 7-57, M. Lee 5-44, A. Hurns 4-40, M. Lewis 3-20, J. Thomas 2-123, T. Yeldon 2-11

Sacks: Ravens 4.0 (T. Suggs 2.0, L. Guy 1.0, T. Jernigan 1.0)
Sacks: Jaguars 2.0 (M. Jackson 1.0, Y. Ngakoue 1.0)

Interceptions: Ravens 3 (Z. Orr, T. Young, C. Mosley)
Interceptions: Jaguars 2 (T. Gipson, P. Posluszny)

Paid Attendance: 60,127 **Time:** 3:07 **Temperature:** 88 degrees

WEEK 4 vs. INDIANAPOLIS

Oct. 2, 2016 at Wembley Stadium

	1	2	3	4	OT	Final
INDIANAPOLIS COLTS (1-3)	3	3	0	21	-	27
JACKSONVILLE JAGUARS (1-3)	7	10	6	7	-	30

Playing in London's Wembley Stadium for the fourth time, the Jaguars built an early lead which they extended to 17 points before holding off a late Colts rally to win, 30-27. Both teams opened with a three-and-out before rookie **Yannick Ngakoue** intercepted an **Andrew Luck** pass at the Colts 33. The Jaguars capitalized on the game's only turnover, marching 24 yards in five plays to a three-yard touchdown pass from **Blake Bortles** to **Allen Robinson**. Indianapolis responded with field goals on its next two drives with **Adam Vinatieri** good from 53 and 49 yards to make it 7-6 early in the second quarter. The Jaguars' ensuing possession covered 75 yards in 10 plays with Bortles running in from one yard out to extend the lead to 14-6, and on their next series **Jason Myers** kicked a 22-yard field goal on the final play of the quarter for a 17-6 halftime lead. The second half was a continuation of the first as Jacksonville scored on its next two possessions as well, with Myers' 46 and 49-yarders giving the Jaguars a 17-point lead at 23-6 at the end of the third quarter. Indianapolis would not go away, however, scoring touchdowns on three consecutive fourth-quarter possessions. **Frank Gore** scored on a 1-yard run and Luck threw a two-yard touchdown pass to **T.Y. Hilton** to make it a three-point game at 23-20 with 7:06 remaining. Bortles then hit **Allen Hurns** with a short pass that Hurns turned into a 42-yard touchdown to make it 30-20, but the Colts responded with their own long touchdown as Luck hit **Phillip Dorsett** in stride on a 64-yard bomb to close within three at 30-27 with 3:03 left. After the Colts forced a punt the Jaguars defense stood up and stopped Indianapolis on 4th-and-1 at the 49-yard line. The Jaguars had to punt one more time, giving the ball back to the Colts at their own 18-yard line with 26 seconds remaining in the game. On 4th-and-11 Luck completed a short pass and the Colts desperately tried to advance the ball with laterals before being forced backwards to end the game. The Jaguars defense pressured Luck throughout, finishing with six sacks including 1.5 by **Paul Posluszny** and one each by Ngakoue, **Tyson Alualu**, **Sen'Derrick Marks** and **Chris Smith**.

Team	Q	Scoring Play	Drive / Time
JAX	1	A. Robinson 3 yd. pass from B. Bortles (J. Myers kick)	5-24, 2:10
IND	1	A. Vinatieri 53 yd. Field Goal	12-29, 6:33
IND	2	A. Vinatieri 49 yd. Field Goal	11-44, 6:10
JAX	2	B. Bortles 1 yd. run (J. Myers kick)	10-75, 4:44
JAX	2	J. Myers 22 yd. Field Goal	8-75, 1:06
JAX	3	J. Myers 46 yd. Field Goal	9-43, 3:10
JAX	3	J. Myers 49 yd. Field Goal	14-58, 6:48
IND	4	F. Gore 1 yd. run (A. Vinatieri kick)	9-75, 3:03
IND	4	T. Hilton 2 yd. pass from A. Luck (A. Vinatieri kick)	12-78, 5:31
JAX	4	A. Hurns 42 yd. pass from B. Bortles (J. Myers kick)	4-75, 2:03
IND	4	P. Dorsett 64 yd. pass from A. Luck (A. Vinatieri kick)	6-75, 2:00

Team Statistics

	Colts	Jaguars
First Downs (Run-Pass-Pen).....	23 (7-11-5).....	23 (7-11-5)
Total Yards-Plays-Avg.	284-73-3.9	331-65-5.1
Rushing Yards-Attempts-Avg.....	94-25-3.8	136-29-4.7
Net Yards Passing (Sacked-Yds)	190 (6-44)	195 (3-12)
Att-Comp-Int	42-27-1.....	33-19-0
Third Down Conversions (%).....	9-17 (53%).....	3-11 (27%)
Fourth Down Conversions (%).....	0-2 (0%).....	1-1 (100%)
Punts-Avg.	3-49.7	5-53.8
Fumbles-Lost	1-0.....	1-0
Penalties-Yards.....	7-78.....	11-145
Time of Possession	32:39.....	27:21

Individual Statistics

Colts Rushing: F. Gore 16-68, A. Luck 4-23, P. Dorsett 1-3, R. Turbin 1-2
Jaguars Rushing: T. Yeldon 14-71, B. Bortles 7-36, C. Ivory 8-29

Colts Passing: A. Luck 27-42-234 (2 TDs, 1 INTs)
Jaguars Passing: B. Bortles 19-33-207 (2 TDs)

Colts Receiving: T. Hilton 7-42, J. Ferguson 7-33, F. Gore 5-27, C. Rogers 2-39, D. Allen 2-20, R. Turbin 2-3, P. Dorsett 1-64, J. Doyle 1-6
Jaguars Receiving: A. Robinson 5-55, T. Yeldon 4-46, M. Lee 4-28, A. Hurns 2-47, M. Lewis 1-21, N. Sterling 1-10, R. Greene 1-8, A. Been 1-1

Sacks: Chargers 3.0 (E. Walden 1.0, A. Ayers 1.0, H. Ridgeway 0.5, Z. Kerr 0.5)
Sacks: Jaguars 6.0 (Posluszny 1.5, Ngakoue 1.0, Marks 1.0, C. Smith 1.0, Alualu 1.0, Johnson 0.5)

Interceptions: Chargers None
Interceptions: Jaguars 1 (Y. Ngakoue)

Paid Attendance: 83,764 **Time:** 3:15 **Temperature:** 59 degrees

GAME SUMMARIES



WEEK 6 AT CHICAGO

Oct. 16, 2016 at Soldier Field

	1	2	3	4	OT	Final
JACKSONVILLE JAGUARS (2-3)	0	0	0	17	-	17
CHICAGO BEARS (1-5)	0	10	3	3	-	16

Trailing 13-0 after three quarters, the Jaguars scored 17 fourth-quarter points to post the team's largest come-from-behind win in two years, tying its sixth-best comeback in history, with a 17-16 victory in Chicago. Jacksonville appeared ready to strike first on its initial possession, marching 89 yards in 11 plays to the Chicago one-yard line before **Blake Bortles'** third-down pass to **Allen Robinson** was intercepted in the end zone by **Tracy Porter** and returned to the 24. As it turned out, **Connor Barth's** 36- and 24-yard field goals and a 16-yard touchdown pass from **Brian Hoyer** to **Cameron Meredith** were the only points scored, all by Chicago, in the first three quarters. After being forced to punt five times, Jacksonville began its comeback on the second play of the fourth quarter with a **Chris Ivory** 1-yard plunge. The next possession ended after two plays when **Blake Bortles** fumbled, setting up the Bears at the Jacksonville 28-yard line. The defense held Chicago to a 32-yard field goal and the Jaguars offense responded on its ensuing possession with a **Jason Myers** 30-yard field goal capping an 11-play, 63-yard drive to cut the Chicago lead to 16-10 with 4:59 remaining. After forcing another Bears punt, the Jaguars got their game-winning drive. On the first two plays Bortles completed passes of 13 yards to **Julius Thomas** and 14 yards to **Marqise Lee** to get to the 49-yard line. Following an incompletion, Bortles then hit **Arrelious Benn** with a short pass, and Benn's sliding catch-and-run covered the final 51 yards. Myers' PAT gave the Jaguars their first lead of the day, 17-16, with 2:49 left in the game. On its final possession, Chicago was stopped on downs at midfield before the Jaguars ran out the final 57 seconds to seal their second consecutive win. The Jaguars had the game's only two turnovers, but in each case the defense limited Chicago to a field goal. Chicago also had four red zone possessions but managed to score just one touchdown and three field goals.

Team	Q	Scoring Play	Drive / Time
CHI	2	C. Barth 36 yd. Field Goal	11-58, 5:30
CHI	2	J. Howard 1 yd. run (C. Barth kick)	16-86, 7:31
CHI	3	C. Barth 23 yd. Field Goal	11-74, 5:43
JAX	4	C. Ivory 1 yd. run (J. Myers kick)	5-75, 2:03
CHI	4	C. Barth 32 yd. Field Goal	6-14, 3:06
JAX	4	J. Myers 30 yd. Field Goal	11-63, 3:29
JAX	4	A. Benn 51 yd. pass from B. Bortles (J. Myers kick)	4-78, 0:29

Team Statistics

	Jaguars	Bears
First Downs (Run-Pass-Pen)	30 (3-12-5)	22 (5-16-1)
Total Yards-Plays-Avg.	317-55-5.4	389-77-5.1
Rushing Yards-Attempts-Avg.	54-20-2.7	92-27-3.4
Net Yards Passing (Sacked-Yds)	263 (2-8)	297 (1-5)
Att-Comp-Int	40-29-2	38-24-3
Third Down Conversions (%)	2-10 (20%)	7-17 (41%)
Fourth Down Conversions (%)	0-0 (0%)	0-1 (0%)
Punts-Avg.	5-55.0	6-43.5
Fumbles-Lost	2-1	1-0
Penalties-Yards	5-50	10-87
Time of Possession	24:13	35:47

Individual Statistics

Bears Rushing: K. Carey 9-50, J. Howard 15-34, J. Bellamy 1-7, P. Lasike 1-1
Jaguars Rushing: C. Ivory 11-32, T. Yeldon 6-21, B. Bortles 3-1

Bears Passing: B. Hoyer 30-49-302
Jaguars Passing: B. Bortles 20-33-271 (1 TD, 1 INT)

Bears Receiving: C. Meredith 11-113, A. Jeffrey 7-93, Z. Miller 6-36, E. Royal 4-54, J. Howard 2-6
Jaguars Receiving: M. Lee 6-61, A. Hurns 5-74, A. Robinson 3-49, J. Thomas 2-28, C. Ivory 2-3, A. Benn 1-51, T. Yeldon 1-5

Sacks: Bears 2.0 (W. Young 2.0)
Sacks: Jaguars 1.0 (Y. Ngakoue 1.0)

Interceptions: Bears 1 (T. Porter)
Interceptions: Jaguars None

Paid Attendance: 61,054 **Time:** 3:02 **Temperature:** 69 degrees



WEEK 7 vs. OAKLAND

Oct. 23, 2016 at EverBank Field

	1	2	3	4	OT	Final
OAKLAND RAIDERS (5-2)	3	17	3	10	-	33
JACKSONVILLE JAGUARS (2-4)	0	6	3	7	-	16

In a game that saw seven field goals and four touchdowns, the Jaguars struggled in red zone opportunities while the Raiders took advantage of three turnovers and 13 penalties, resulting in a 33-16 Raiders win in Jacksonville. After both teams went three-and-out to start the game, Oakland scored first on a 26-yard **Sebastian Janikowski** field goal. The Jaguars then marched to the Oakland 18 but **Blake Bortles'** pass to **Marqise Lee** was intercepted in the endzone by **David Amerson**. The Raiders were forced to punt, but Greene muffed the punt and Oakland recovered at the Jacksonville 17. The defense did its job, limiting Oakland to a 32-yard field goal for a 6-0 lead at the beginning of the second quarter, at which point the Jaguars had two possessions and two turnovers. The next four possessions of the game resulted in scores, with the Jaguars getting 23- and 37-yard field goals while Oakland added two touchdowns to build their lead to 20-6 as the first half ended. **Jason Myers** kicked a 44-yard field goal to open the second half and get the Jaguars within 11 points at 20-9, but Jacksonville punted on its next four drives, including three straight three-and-outs. Back-to-back field goals by Janikowski from 44 and 52 yards extended the Oakland lead to 26-9 early in the fourth quarter. The Jaguars' best drive of the day began with 7:15 left, when they marched 83 yards in 11 plays with Bortles hitting **Julius Thomas** with a nine-yard touchdown pass, making it a 10-point game at 26-16 with 4:12 left. After a failed inside kick by the Jaguars, Oakland drove 48 yards in eight plays with **Latavius Murray** scoring on a nine-yard run with 2:35 remaining. Oakland's **Reggie Nelson** then intercepted Bortles on the final Jaguars possession to seal the win. In the fourth quarter three players were ejected for unsportsmanlike conduct. The Jaguars dropped to 2-4 on the season a week after winning back-to-back games.

Team	Q	Scoring Play	Drive / Time
OAK	1	S. Janikowski 26 yd. Field Goal	9-63, 3:15
OAK	2	S. Janikowski 32 yd. Field Goal	4-3, 0:15
JAX	2	J. Myers 23 yd. Field Goal	5-70, 2:14
OAK	2	L. Murray 2 yd. run (S. Janikowski kick)	11-75, 7:06
JAX	2	J. Myers 37 yd. Field Goal	9-56, 3:43
OAK	2	M. Crabtree 2 yd. pass from D. Carr (S. Janikowski kick)	8-75, 1:38
JAX	3	J. Myers 44 yd. Field Goal	7-39, 2:49
OAK	3	S. Janikowski 44 yd. Field Goal	5-12, 2:17
OAK	4	S. Janikowski 52 yd. Field Goal	7-38, 3:44
JAX	4	J. Thomas 9 yd. pass from B. Bortles (J. Myers kick)	11-83, 3:03
OAK	4	L. Murray 9 yd. run (S. Janikowski kick)	8-48, 1:37

Team Statistics

	Raiders	Jaguars
First Downs (Run-Pass-Pen)	21 (8-10-3)	19 (4-11-4)
Total Yards-Plays-Avg.	344-71-4.8	344-60-5.7
Rushing Yards-Attempts-Avg.	144-34-4.2	105-16-6.6
Net Yards Passing (Sacked-Yds)	200 (0-0)	239 (1-7)
Att-Comp-Int	37-23-0	43-23-2
Third Down Conversions (%)	8-18 (44%)	4-13 (31%)
Fourth Down Conversions (%)	1-1 (100%)	0-0 (0%)
Punts-Avg.	5-54.6	5-47.8
Fumbles-Lost	1-0	2-1
Penalties-Yards	11-117	13-112
Time of Possession	33:27	26:33

Individual Statistics

Jaguars Rushing: C. Ivory 5-48, B. Bortles 5-33, T. Yeldon 6-24

Raiders Rushing: L. Murray 18-59, M. King 1-27, J. Holton 2-25, D. Washington 5-16, J. Olawale 3-12, D. Carr 4-4, J. Richard 1-1

Jaguars Passing: B. Bortles 23-43-246 (1 TD, 2 INTs)
Raiders Passing: D. Carr 23-37-200 (1 TD)

Jaguars Receiving: M. Lee 7-107, A. Hurns 4-45, J. Thomas 3-20, A. Robinson 2-9, R. Greene 2-8, C. Ivory 2-3, A. Benn 1-39, M. Lewis 1-11, T. Yeldon 1-4
Raiders Receiving: M. Crabtree 8-96, S. Roberts 4-42, A. Cooper 4-29, L. Murray 2-4, M. Rivera 1-13, D. Washington 1-6, C. Walford 1-5, A. Holmes 1-5, J. Richard 1-0

Sacks: Jaguars 0
Sacks: Raiders 1.0 (K. Mack 1.0)

Interceptions: Jaguars 0
Interceptions: Raiders 2 (D. Amerson 1, R. Nelson 1)

Paid Attendance: 62,614 **Time:** 1:02 **Temperature:** 70 degrees

GAME SUMMARIES

WEEK 8 AT TENNESSEE

Oct. 27, 2016 at Nissan Stadium

	1	2	3	4	OT	Final
JACKSONVILLE JAGUARS (2-5)	0	0	8	14	-	22
TENNESSEE TITANS (4-4)	3	24	6	3	-	36

Making their lone national appearance on a Thursday night, the Jaguars struggled from the start with all five first-half possessions ending in punts while the Titans scored on five consecutive drives to build a commanding 27-0 halftime lead on the way to a 36-22 win in Nashville. The statistical disparity at halftime was shocking, with Tennessee holding large advantages in first downs (20 to 3), total yards (354 to 60), offensive plays (41 to 22), third down conversions (6/8 to 1/6), rushing yards (135 to 5) net passing yards (219 to 55), and time of possession (19:33 to 10:27). Including their first possession of the second half, Tennessee put together six consecutive scoring drives of 54, 66, 69, 62, 90 and 75 yards resulting in four touchdowns and two field goals. The Jaguars scored three second-half touchdowns, with **Julius Thomas**, **Allen Hurns** and **Bryan Walters** catching **Blake Bortles** scoring passes. Bortles completed 33 of a team record-tying 54 pass attempts for 337 yards and three TDs, mostly in the second half, and he was also the Jaguars' leading rusher with 22 yards. **Marcus Mariota** completed 81.8 percent of his 22 passes with scoring throws to **Kendall Wright** and **Rishard Matthews**. **DeMarco Murray** rushed for 123 yards and a touchdown and **Derrick Henry** added 60 yards and a score as Tennessee turned in 214 rushing yards on 43 rushing attempts with 494 yards in total offense. The Jaguars fell to 2-5 for the second year in a row, with a 1-1 record in division games.

Team	Q	Scoring Play	Drive / Time
TEN	1	R. Succop 32 yd. Field Goal	10-54, 5:34
TEN	2	K. Wright 36 yd. pass from M. Mariota (R. Succop kick)	4-66, 1:59
TEN	2	D. Henry 6 yd. run (R. Succop kick)	8-69, 3:25
TEN	2	D. Murray 14 yd. run (R. Succop kick)	4-62, 1:43
TEN	2	R. Succop 22 yd. Field Goal	12-90, 3:13
JAX	3	J. Thomas 10 yd. pass from B. Bortles (Bortles run)	11-75, 3:55
TEN	3	R. Matthews 4 yd. pass from M. Mariota (Kick failed, wl)	7-75, 4:12
TEN	4	R. Succop 33 yd. Field Goal	9-20, 5:10
JAX	4	A. Hurns 5 yd. pass from B. Bortles (J. Myers kick)	7-58, 2:08
JAX	4	B. Walters 7 yd. pass from B. Bortles (J. Myers kick)	12-91, 2:32

Team Statistics

	Jaguars	Titans
First Downs (Run-Pass-Pen)	27 (3-22-2)	25 (11-12-2)
Total Yards-Plays-Avg.	370-67-5.5	494-66-7.5
Rushing Yards-Attempts-Avg.	48-11-4.4	214-43-5.0
Net Yards Passing (Sacked-Yds)	322 (2-15)	280 (0-0)
Att-Comp-Int	54-33-0	23-19-0
Third Down Conversions (%)	6-13 (46%)	9-15 (60%)
Fourth Down Conversions (%)	0-1 (0%)	0-0 (0%)
Punts-Avg.	6-45.8	4-38.8
Fumbles-Lost	2-1	1-0
Penalties-Yards	7-75	7-54
Time of Possession	25:35	34:25

Individual Statistics

Titans Rushing: D. Murray 21-123, D. Henry 16-60, M. Mariota 3-11, K. Wright 1-15, D. Walker 1-3, M. Cassel 1-2
Jaguars Rushing: B. Bortles 4-22, T. Yeldon 3-20, C. Ivory 4-6

Titans Passing: M. Mariota 18-22-270 (2 TDs)
Jaguars Passing: B. Bortles 33-54-337 (3 TDs)

Titans Receiving: K. Wright 4-84, D. Walker 4-75, R. Matthews 4-38, D. Henry 4-37, P. Supernaw 1-30, T. Sharpe 1-11, D. Murray 1-5
Jaguars Receiving: A. Hurns 7-98, A. Robinson 6-70, B. Koyack 5-41, T. Yeldon 4-36, M. Lewis 4-23, J. Thomas 3-28, B. Walters 2-14, M. Lee 1-21, C. Ivory 1-6

Sacks: Titans 2.0 (A. Williamson 1.0, D. Morgan 1.0)
Sacks: Jaguars None

Interceptions: Titans None
Interceptions: Jaguars None

Paid Attendance: 61,619 **Time:** 3:08 **Temperature:** 71 degrees

WEEK 9 AT KANSAS CITY

Nov. 6, 2016 at Arrowhead Stadium

	1	2	3	4	OT	Final
JACKSONVILLE JAGUARS (2-6)	0	7	0	7	-	14
KANSAS CITY CHIEFS (6-2)	7	3	6	3	-	19

The Jaguars' 449 yards of total offense and 205 rushing yards—both season-highs—were not enough to overcome four costly turnovers that set up 13 points as the Jaguars lost, 19-14 in Kansas City. The Jacksonville defense did its part, limiting the Chiefs to 231 total yards and 62 rushing yards, both the lowest of the season by an opponent. The first sign of trouble came after both teams punted twice, when **Bryan Walters** fumbled a punt return at the Jacksonville 23. **Nick Foles**, replacing the injured **Alex Smith**, threw a 23-yard touchdown pass to **Albert Wilson** for the game's first score. **Chris Ivory**, who finished with 107 rushing yards, sparked the Jacksonville offense on the next play with a 42-yard run to midfield, but the Jaguars bogged down at the Chiefs' 30 on a failed fourth-and-one. The Jaguars' next possession ended after two plays when **Blake Bortles**' pass was intercepted by **Ramik Wilson** at the Jacksonville 32. The Chiefs capitalized again, with a 26-yard **Cairo Santos** field goal for a 10-0 lead. The Jaguars' best drive of the day came late in the first half when they marched from their own 12 to the Kansas City 1 with a combination of Bortles runs and passes, and Bortles capped the drive with a one-yard pass to **Allen Robinson** in the back of the end zone to make it 10-7 at the half. In the third period the Jaguars' first possession ended in yet another turnover when **T.J. Yeldon**, on third-and-17, ran 16 yards but fumbled at the end of the run to give Kansas City possession at the Jacksonville 38. Santos then kicked a 51-yard field goal, followed on the next Chiefs possession by a 24-yarder to give the Chiefs a 16-7 lead. **Jason Myers** missed a 54-yard try at the end of the third quarter, and the Chiefs took advantage with Santos hitting his fourth field goal of the day, this time from 36 yards for a 19-7 advantage. The Jaguars then used a 51-yard **Marqise Lee** reception to get to the Kansas City 3, but on 2nd-and-goal Ivory fumbled going into the end zone and the Chiefs recovered for a touchback. After the defense forced a three-and-out, the Jaguars drove again, going 61 yards in nine plays with Yeldon scoring on a 13-yard Bortles pass to close within five at 19-14 with 4:10 remaining. After another Chiefs 3-and-out the Jaguars got the ball at their own 35 with 3:01 left. A 26-yard Bortles run helped them get to the Kansas City 32, but an incomplete pass on fourth-and-3 ended the Jacksonville comeback bid to drop them to 2-6 at the season's halfway point.

Team	Q	Scoring Play	Drive / Time
K.C.	1	A. Wilson 23 yd. pass from N. Foles (C. Santos kick)	2-23, 0:14
K.C.	2	C. Santos 26 yd. Field Goal	4-5, 2:06
JZX	2	A. Robinson 1 yd. pass from B. Bortles (J. Myers kick)	11-88, 3:19
K.C.	3	C. Santos 51 yd. Field Goal	4-5, 1:32
K.C.	3	C. Santos 24 yd. Field Goal	6-25, 2:29
K.C.	4	C. Santos 36 yd. Field Goal	9-38, 5:09
JAX	4	T. Yeldon 13 yd. pass from B. Bortles (J. MYERS kick)	9-61, 2:24

Team Statistics

	Jaguars	Chiefs
First Downs (Run-Pass-Pen)	25 (6-17-2)	10 (4-6-0)
Total Yards-Plays-Avg.	449-75-6.0	231-57-4.1
Rushing Yards-Attempts-Avg.	205-32-6.4	62-22-2.8
Net Yards Passing (Sacked-Yds)	244 (2-8)	169 (2-18)
Att-Comp-Int	41-22-1	33-20-0
Third Down Conversions (%)	5-13 (38%)	1-14 (7%)
Fourth Down Conversions (%)	0-2 (0%)	1-1 (100%)
Punts-Avg.	4-41.8	7.50.4
Fumbles-Lost	3-3	0-0
Penalties-Yards	5-46	8-75
Time of Possession	29:39	30:21

Individual Statistics

Chiefs Rushing: C. West 13-39, T. Hill 2-21, K. Davis 3-10
Jaguars Rushing: C. Ivory 18-107, B. Bortles 6-54, T. Yeldon 7-33, M. Lee 1-11

Chiefs Passing: N. Foles 20-33-187 (TD)
Jaguars Passing: B. Bortles 22-41-252 (2 TDs, INT)

Chiefs Receiving: T. Kelce 5-58, A. Wilson 3-42, C. West 3-35, C. Conley 3-28, T. Hill 3-11, K. Davis 1-7, A. Sherman 1-6, J. O'Shaughnessy 1-0
Jaguars Receiving: A. Robinson 7-76, T. Yeldon 5-32, M. Lee 4-84, M. Lewis 2-23, J. Thomas 2-21, A. Benn 1-16, C. Ivory 1-0

Sacks: Chiefs 2.0 (D. Ford 2.0)
Sacks: Jaguars 2.0 (S. Marks 1.0, M. Jackson 0.5, D. Fowler)

Interceptions: Chiefs 1, Ramik Wilson
Interceptions: Jaguars None

Paid Attendance: 73,294 **Time:** 3:20 **Temperature:** 62 degrees

GAME SUMMARIES



WEEK 10 vs. HOUSTON

Nov. 13, 2016 at EverBank Field

	<u>1</u>	<u>2</u>	<u>3</u>	<u>4</u>	<u>OT</u>	<u>Final</u>
HOUSTON TEXANS (6-3)	14	0	7	3	-	24
JACKSONVILLE JAGUARS (2-6)	7	3	0	11	-	21

A 42-yard interception-return touchdown on the game's sixth play and a 57-yard punt return to the Jaguars' seven-yard line in the third quarter were the decisive plays in Houston's 24-21 win at EverBank Field. The Jaguars battled back from a 21-10 deficit by scoring 11 points in the fourth quarter to make it a three-point game, but Houston converted a third-and-5 at its own 13-yard line with two minutes left to close out the win. Looking like it would be a high-scoring game with three first-quarter touchdowns, Houston scored first when **Kareem Jackson** picked off **Blake Bortles'** fourth pass of the game and returned it 42 yards for a quick 7-0 lead. The Jaguars bounced right back, however, as Bortles directed a 13-play, 75-yard drive ending with his five-yard touchdown pass to **Julius Thomas**. Houston responded with its own 10-play, 75-yard drive with **Brock Osweiler** throwing a 1-yard touchdown pass to **Ryan Griffin**, making it 14-7 in the first quarter. The Jaguars made their second turnover on the ensuing possession when Bortles' backward screen pass bounced off **T.J. Yeldon's** foot and into the arms of **Whitney Mercilus**. Houston missed a field goal on the ensuing series before **Jason Myers** made a 54-yard field goal, and the 14-10 score stood at halftime. With 4:29 left in the third quarter, **Tyler Ervin** turned in a 57-yard punt return to the Jacksonville seven, and on the next play Osweiler made it 21-10 on his pass to **Stephen Anderson**. A 44-yard field goal by Myers on the first play of the fourth quarter made it 21-13, but Houston answered with an 11-play drive including converting a 3rd-and-16, and **Nick Novak's** 51-yard field goal made it an 11-point game once again at 24-13 with 8:32 remaining. With 3:42 left the Jaguars began a drive at their own eight-yard line, and Bortles passed on all eight plays including his 14-yarder to **Allen Robinson** in the end zone. His 2-point conversion pass to Robinson got the Jaguars within three points at 24-21 with 2:17 remaining. The Texans never gave the ball back, converting a third-and-5 and forcing the Jaguars to spend their timeouts. The Texans finished with 181 rushing yards, while holding the Jaguars to 80. Robinson led all receivers with nine catches for 107 yards and a TD.

Team	Q	Scoring Play	Drive / Time
HOU	1	K. Jackson 42 yd. interception return (N. Novak kick)	
JAX	1	J. Thomas 5 yd. pass from B. Bortles (J. Myers kick)	13-75, 6:43
HOU	1	R. Griffin 1 yd. pass from B. Osweiler (N. Novak kick)	10-75, 4:55
JAX	2	J. Myers 54 yd. Field Goal	8-25, 3:43
HOU	3	S. Anderson 7 yd. pass from B. Osweiler (N. Novak kick)	1-7, 0:05
JAX	4	J. Myers 44 yd. Field Goal	8-53, 4:11
HOU	4	N. Novak 51 yd. Field Goal	11-42, 6:24
JAX	4	A. Robinson 14 yd. pass from B. Bortles (Bortles-Robinson pass)	8-92, 1:25

Team Statistics

	Texans	Jaguars
First Downs (Run-Pass-Pen).....	16 (9-6-1)	23 (3-18-2)
Total Yards-Plays-Avg.	273-61-4.5	327-73-4.5
Rushing Yards-Attempts-Avg.....	181-33-5.5	80-22-3.6
Net Yards Passing (Sacked-Yds)	92 (1-7)	247 (2-18)
Att-Comp-Int	27-14-0	49-32-1
Third Down Conversions (%).....	7-15 (47%)	10-17 (59%)
Fourth Down Conversions (%).....	0-1 (0%)	0-1 (0%)
Punts-Avg.	3-46.0	3-38.3
Fumbles-Lost	0-0	2-1
Penalties-Yards.....	4-89	4-48
Time of Possession	27:50	32:10

Individual Statistics

Texans Rushing: L. Miller 15-83, A. Hunt 8-52, A. Blue 7-23, B. Osweiler 3-23
Jaguars Rushing: T. Yeldon 9-32, C. Ivory 9-31, B. Bortles 3-11, M. Lee 1-6

Texans Passing: B. Osweiler 14-27-99 (2 TDs)
Jaguars Passing: B. Bortles 32-49-265 (2 TDs, 1 INT)

Texans Receiving: D. Hopkins 5-48, C. Fiedorowicz 3-26, R. Griffin 3-7, B. Miller 1-10, S. Anderson 1-7, A. Hunt 1-1
Jaguars Receiving: A. Robinson 9-107, J. Thomas 6-24, M. Lee 4-50, B. Koyack 3-35, T. Yeldon 3-27, A. Hurns 2-13, C. Ivory 2-10

Sacks: Texans 2.0 (J. Simon 1.0, D. Reader 1.0)
Sacks: Jaguars 1.0 (Aaron Colvin)

Interceptions: Texans 1 (K Jackson)
Interceptions: Jaguars None

Paid Attendance: 62,091 **Time:** 3:00 **Temperature:** 69 degrees

National Football League Game Summary

NFL Copyright © 2016 by The National Football League. All rights reserved. This summary and play-by-play is for the express purpose of assisting media in their coverage of the game; any other use of this material is prohibited without the written permission of the National Football League. Updated: 11/14/2016

Date: Sunday, 11/13/2016

Houston Texans at Jacksonville Jaguars

Start Time: 1:05 PM EST

at EverBank Field, Jacksonville, FL

Game Day Weather

Played Open on Turf: Grass

Temp: 69° F (20.6° C) Wind: N 10 mph
Outdoor Weather: 0% Chance of Rain,

Officials

Referee: Torbert, Ronald (62) Umpire: King, Paul (121) Head Linesman: Howey, Jim (37)
Line Judge: Steinkerchner, Mark (84) Side Judge: Gautreaux, Greg (80) Field Judge: Santi, Aaron (50)
Back Judge: Yette, Greg (38) Replay Official: Spyskma, Bill ()

Lineups

Houston Texans			Jacksonville Jaguars				
Offense		Defense	Offense		Defense		
WR 10	D.Hopkins	LDE 93	J.Heath	WR 15	A.Robinson	LEO 91	Y.Ngakoue
TE 84	R.Griffin	NT 98	D.Reader	TE 83	B.Koyack	DT 90	M.Jackson
LT 76	D.Brown	RDE 90	J.Clowney	LT 68	K.Beachum	DT 95	A.Jones
LG 71	X.Su'a-Filo	SAM 59	W.Mercilus	LG 77	P.Omahameh	DE 75	J.Odrick
C 65	G.Mancz	MIKE 56	B.Cushing	C 65	B.Linder	WLB 50	T.Smith
RG 79	J.Allen	WILL 55	B.McKinney	RG 60	A.Cann	MLB 51	P.Posluszny
RT 74	C.Clark	JACK 51	J.Simon	RT 78	J.Parnell	OTTO 44	M.Jack
TE 87	C.Fiedorowicz	RCB 25	K.Jackson	TE 89	M.Lewis	LCB 21	P.Amukamara
WR 13	B.Miller	LCB 24	J.Joseph	WR 88	A.Hurns	FS 39	T.Gipson
QB 17	B.Osweiler	FS 29	A.Hal	QB 5	B.Bortles	SS 37	J.Cyprien
RB 26	L.Miller	SS 27	Q.Demps	RB 24	T.Yeldon	RCB 20	J.Ramsey

Substitutions

K 8 N.Novak, P 9 S.Lechler, WR 12 K.Mumphery, DB 20 D.Jones, RB 28 A.Blue, DB 31 C.James, DB 32 R.Nelson, RB 33 A.Hunt, RB 34 T.Ervin, DB 35 E.Pleasant, S 43 C.Moore, FB 45 J.Prosch, LS 46 J.Weeks, ILB 50 A.Dent, ILB 53 M.Bullough, T 63 K.Lamm, C 68 T.Bergstrom, TE 89 S.Anderson, DE 92 B.Dunn, DE 94 A.Smith, DE 95 C.Covington

Did Not Play

QB 3 T.Savage, G 73 J.Walker, G 78 O.Aboushi

Not Active

QB 5 B.Weeden, WR 11 J.Strong, WR 15 W.Fuller, CB 21 A.Bouye, RB 41 J.Grimes, ILB 52 B.Peters, NT 75 V.Wilfork

Substitutions

K 2 J.Myers, P 3 B.Nortman, WR 11 M.Lee, WR 13 R.Greene, RB 16 D.Robinson, WR 17 A.Benn, CB 22 A.Colvin, FS 25 P.Thompson, CB 31 D.House, RB 33 C.Ivory, LS 46 C.Tinker, S 47 J.Wilson, LB 52 H.Pullard, LB 55 D.Skuta, DE 56 D.Fowler, LB 59 A.Brown, G 64 C.Reed, G 69 T.Shatley, TE 80 J.Thomas, TE 87 N.Sterling, DT 92 S.Day, DE 93 T.Alualu, DT 99 S.Marks

Did Not Play

QB 7 C.Henne

Not Active

QB 10 B.Allen, CB 29 J.Johnson, RB 30 C.Grant, OL 79 B.Harris, WR 81 B.Walters, DT 94 R.Ash, DE 98 C.Smith

Field Goals (made () & missed)

Player	Attempts	Made	Missed	OT	Total		
N.Novak	49	WL 50	WR (51)				
J.Myers	(54)	(44)					
VISITOR:	Houston Texans	14	0	7	3	0	24
HOME:	Jacksonville Jaguars	7	3	0	11	0	21

Scoring Plays

Team	Qtr	Time	Play Description (Extra Point) (Drive Info)	Visitor	Home
Texans	1	11:57	K.Jackson 42 yd. interception return (N.Novak kick)	7	0
Jaguars	1	5:14	J.Thomas 5 yd. pass from B.Bortles (J.Myers kick) (13-75, 6:43)	7	7
Texans	1	0:19	R.Griffin 1 yd. pass from B.Osweiler (N.Novak kick) (10-75, 4:55)	14	7
Jaguars	2	5:17	J.Myers 54 yd. Field Goal (8-25, 3:43)	14	10
Texans	3	4:07	S.Anderson 7 yd. pass from B.Osweiler (N.Novak kick) (1-7, 0:05)	21	10
Jaguars	4	14:56	J.Myers 44 yd. Field Goal (8-53, 4:11)	21	13
Texans	4	8:32	N.Novak 51 yd. Field Goal (11-42, 6:24)	24	13
Jaguars	4	2:17	A.Robinson 14 yd. pass from B.Bortles (B.Bortles-A.Robinson pass) (8-92, 1:25)	24	21

Paid Attendance: 62,091

Time: 3:00

Houston Texans vs Jacksonville Jaguars
11/13/2016 at EverBank Field

Final Individual Statistics

Houston Texans

RUSHING	ATT	YDS	AVG	LG	TD
L.Miller	15	83	5.5	45	0
A.Hunt	8	52	6.5	17	0
A.Blue	7	23	3.3	12	0
B.Osweiler	3	23	7.7	11	0
Total	33	181	5.5	45	0

PASSING	ATT	CMP	YDS	SK/YD	TD	LG	IN	RT
B.Osweiler	27	14	99	1/7	2	16	0	85.3
Total	27	14	99	1/7	2	16	0	85.3

PASS RECEIVING	TAR	REC	YDS	AVG	LG	TD
D.Hopkins	13	5	48	9.6	16	0
C.Fiedorowicz	5	3	26	8.7	13	0
R.Griffin	4	3	7	2.3	5	1
B.Miller	2	1	10	10.0	10	0
S.Anderson	1	1	7	7.0	7	1
A.Hunt	2	1	1	1.0	1	0
Total	27	14	99	7.1	16	2

INTERCEPTIONS	NO	YDS	AVG	LG	TD
K.Jackson	1	42	42.0	42	1
Total	1	42	42.0	42	1

PUNTING	NO	YDS	AVG	NET	TB	IN20	LG
S.Lechler	3	138	46.0	42.3	0	1	51
Total	3	138	46.0	42.3	0	1	51

PUNT RETURNS	NO	YDS	AVG	FC	LG	TD
T.Ervin	1	57	57.0	0	57	0
[OUT OF BOUNDS]	1	0	0.0	0	0	0
[TOUCHBACK]	1	0	0.0	0	0	0
Total	1	57	57.0	0	57	0

KICKOFF RETURNS	NO	YDS	AVG	FC	LG	TD
T.Ervin	2	23	11.5	0	17	0
[TOUCHBACK]	3	0	0.0	0	0	0
Total	2	23	11.5	0	17	0

Jacksonville Jaguars

RUSHING	ATT	YDS	AVG	LG	TD
T.Yeldon	9	32	3.6	7	0
C.Ivory	9	31	3.4	13	0
B.Bortles	3	11	3.7	11	0
M.Lee	1	6	6.0	6	0
Total	22	80	3.6	13	0

PASSING	ATT	CMP	YDS	SK/YD	TD	LG	IN	RT
B.Bortles	49	32	265	2/18	2	19	1	84.1
Total	49	32	265	2/18	2	19	1	84.1

PASS RECEIVING	TAR	REC	YDS	AVG	LG	TD
A.Robinson	13	9	107	11.9	19	1
J.Thomas	10	6	24	4.0	12	1
M.Lee	6	4	50	12.5	18	0
B.Koyack	3	3	35	11.7	15	0
T.Yeldon	3	3	27	9.0	17	0
M.Lewis	4	3	-1	-0.3	3	0
A.Hurns	7	2	13	6.5	11	0
C.Ivory	3	2	10	5.0	8	0
Total	49	32	265	8.3	19	2

INTERCEPTIONS	NO	YDS	AVG	LG	TD
Total	0	0	0	0	0

PUNTING	NO	YDS	AVG	NET	TB	IN20	LG
B.Nortman	3	115	38.3	12.7	1	0	48
Total	3	115	38.3	12.7	1	0	48

PUNT RETURNS	NO	YDS	AVG	FC	LG	TD
R.Greene	2	11	5.5	0	12	0
[OUT OF BOUNDS]	1	0	0.0	0	0	0
Total	2	11	5.5	0	12	0

KICKOFF RETURNS	NO	YDS	AVG	FC	LG	TD
M.Lee	1	17	17.0	0	17	0
A.Benn	1	16	16.0	0	16	0
[TOUCHBACK]	3	0	0.0	0	0	0
Total	2	33	16.5	0	17	0

Houston Texans

FUMBLES	FUM	LOST	OWN-REC	YDS	TD	FORCED	OPP-REC	YDS	TD	OUT-BDS
W.Mercilus	0	0	0	0	0	0	1	2	0	0
Total	0	0	0	0	0	0	1	2	0	0

Jacksonville Jaguars

FUMBLES	FUM	LOST	OWN-REC	YDS	TD	FORCED	OPP-REC	YDS	TD	OUT-BDS
B.Bortles	2	1	0	-9	0	0	0	0	0	0
C.Ivory	0	0	1	0	0	0	0	0	0	0
Total	2	1	1	-9	0	0	0	0	0	0

Houston Texans vs Jacksonville Jaguars
11/13/2016 at EverBank Field

Final Team Statistics

	Visitor Texans	Home Jaguars
TOTAL FIRST DOWNS	16	23
By Rushing	9	3
By Passing	6	18
By Penalty	1	2
THIRD DOWN EFFICIENCY	7-15-47%	10-17-59%
FOURTH DOWN EFFICIENCY	0-1-0%	0-1-0%
TOTAL NET YARDS	273	327
Total Offensive Plays (inc. times thrown passing)	61	73
Average gain per offensive play	4.5	4.5
NET YARDS RUSHING	181	80
Total Rushing Plays	33	22
Average gain per rushing play	5.5	3.6
Tackles for a loss-number and yards	2-4	2-2
NET YARDS PASSING	92	247
Times thrown - yards lost attempting to pass	1-7	2-18
Gross yards passing	99	265
PASS ATTEMPTS-COMPLETIONS-HAD INTERCEPTED	27-14-0	49-32-1
Avg gain per pass play (inc.# thrown passing)	3.3	4.8
KICKOFFS Number-In End Zone-Touchbacks	5-3-3	5-3-3
PUNTS Number and Average	3-46.0	3-38.3
Had Blocked	0	0
FGs - PATs Had Blocked	0-0	0-0
Net Punting Average	42.3	12.7
TOTAL RETURN YARDAGE (Not Including Kickoffs)	99	11
No. and Yards Punt Returns	1-57	2-11
No. and Yards Kickoff Returns	2-23	2-33
No. and Yards Interception Returns	1-42	0-0
PENALTIES Number and Yards	4-89	4-48
FUMBLES Number and Lost	0-0	2-1
TOUCHDOWNS	3	2
Rushing	0	0
Passing	2	2
Interceptions	1	0
EXTRA POINTS Made-Attempts	3-3	2-2
Kicking Made-Attempts	3-3	1-1
Passing Made-Attempts	0-0	1-1
FIELD GOALS Made-Attempts	1-3	2-2
RED ZONE EFFICIENCY	2-2-100%	2-2-100%
GOAL TO GO EFFICIENCY	2-2-100%	0-0-0%
SAFETIES	0	0
FINAL SCORE	24	21
TIME OF POSSESSION	27:50	32:10

Ball Possession And Drive Chart

Houston Texans

#	Time Recd	Time Lost	Time Poss	How Ball Obtained	Drive Began	# Play	Yds Gain	Yds Pen	Net Yds	1st Down	Last Scrm	How Given Up
1	5:14	0:19	4:55	Kickoff	HST 25	10	75	0	75	4	* JAX 1	Touchdown
2	11:48	9:00	2:48	Fumble	JAX 49	6	18	0	18	1	JAX 31	Missed FG
3	5:17	1:06	4:11	Kickoff	HST 22	11	46	0	46	3	JAX 32	Missed FG
4	0:28	0:00	0:28	Downs	HST 40	6	8	15	23	1	JAX 37	Downs
5	15:00	13:53	1:07	Kickoff	HST 25	3	1	0	1	0	HST 26	Punt
6	9:13	6:01	3:12	Punt	HST 20	6	23	-10	13	1	HST 33	Punt
7	4:12	4:07	0:05	Punt	JAX 7	1	7	0	7	1	* JAX 7	Touchdown
8	14:56	8:32	6:24	Kickoff	HST 25	11	52	-10	42	3	JAX 33	Field Goal
9	6:05	3:42	2:23	Punt	HST 27	4	25	0	25	1	JAX 48	Punt
10	2:17	0:00	2:17	Kickoff	HST 8	6	18	0	18	1	HST 24	End of Game

(336) Average HST 34

Jacksonville Jaguars

#	Time Recd	Time Lost	Time Poss	How Ball Obtained	Drive Began	# Play	Yds Gain	Yds Pen	Net Yds	1st Down	Last Scrm	How Given Up
1	15:00	11:57	3:03	Kickoff	JAX 25	6	15	0	15	1	JAX 40	Interception
2	11:57	5:14	6:43	Kickoff	JAX 25	13	75	0	75	6	* HST 5	Touchdown
3	0:19	11:48	3:31	Kickoff	JAX 20	7	41	-10	31	2	HST 44	Fumble
4	9:00	5:17	3:43	Missed FG	JAX 39	8	25	0	25	2	HST 36	Field Goal
5	1:06	0:28	0:38	Missed FG	JAX 40	7	20	0	20	1	HST 40	Downs
6	13:53	9:13	4:40	Punt	JAX 13	9	47	0	47	2	HST 40	Punt
7	6:01	4:12	1:49	Punt	JAX 28	3	-12	0	-12	0	JAX 16	Punt
8	4:07	14:56	4:11	Kickoff	JAX 21	8	35	18	53	2	HST 26	Field Goal
9	8:32	6:05	2:27	Kickoff	JAX 25	6	21	0	21	2	JAX 46	Punt
10	3:42	2:17	1:25	Punt	JAX 8	8	51	41	92	5	* HST 14	Touchdown

(244) Average JAX 24

* inside opponent's 20

Time of Possession by Quarter		1st	2nd	3rd	4th	OT	Total
Visitor	Houston Texans	4:55	7:27	4:24	11:04		27:50
Home	Jacksonville Jaguars	10:05	7:33	10:36	3:56		32:10
Kickoff Drive No.-Start Average		Texans: 5 - HST 21			Jaguars: 5 - JAX 23		

Houston Texans vs Jacksonville Jaguars
11/13/2016 at EverBank Field

Final Defensive Statistics

Houston Texans	Regular Defensive Plays											Special Teams					Misc			
	TKL	AST	COMB	SK	/ YDS	TFL	Q	IN	PD	FF	FR	TKL	AST	FF	FR	BL	TKL	AST	FF	FR
J.Joseph	7	0	7	0	0	0	0	0	1	0	0	0	0	0	0	0	0	0	0	0
B.McKinney	6	1	7	0	0	2	0	0	0	0	0	0	0	0	0	0	0	0	0	0
J.Simon	6	0	6	1	10	2	1	0	1	0	0	0	0	0	0	0	0	0	0	0
K.Jackson	6	0	6	0	0	0	0	1	1	0	0	0	0	0	0	0	0	0	0	0
Q.Demps	4	0	4	0	0	0	0	0	0	0	0	0	0	0	0	0	0	0	0	0
J.Clowney	4	0	4	0	0	1	0	0	0	0	0	0	0	0	0	0	0	0	0	0
B.Cushing	3	0	3	0	0	0	1	0	0	0	0	0	0	0	0	0	0	0	0	0
A.Hal	3	0	3	0	0	0	0	0	1	0	0	0	0	0	0	0	0	0	0	0
C.Covington	3	0	3	0	0	0	0	0	0	0	0	0	0	0	0	0	0	0	0	0
D.Reader	2	0	2	1	8	1	1	0	0	0	0	0	0	0	0	0	0	0	0	0
C.James	2	0	2	0	0	0	0	0	1	0	0	0	0	0	0	0	0	0	0	0
E.Pleasant	2	0	2	0	0	1	0	0	0	0	0	0	0	0	0	0	0	0	0	0
W.Mercilus	1	1	2	0	0	0	0	0	0	0	1	0	0	0	0	0	0	0	0	0
D.Jones	0	0	0	0	0	0	0	0	0	0	0	1	0	0	0	0	0	0	0	0
T.Ervin	0	0	0	0	0	0	0	0	0	0	0	1	0	0	0	0	0	0	0	0
S.Anderson	0	0	0	0	0	0	0	0	0	0	0	1	0	0	0	0	0	0	0	0
R.Nelson	0	0	0	0	0	0	0	0	0	0	0	1	0	0	0	0	0	0	0	0
Total	49	2	51	2	18	7	3	1	5	0	1	4	0	0	0	0	0	0	0	0

TKL = Tackle AST = Assist COMB = Combined QH=QB Hit IN = Interception PD = Pass Defense FF = Forced Fumble FR = Fumble Recovery

Jacksonville Jaguars	Regular Defensive Plays											Special Teams					Misc			
	TKL	AST	COMB	SK	/ YDS	TFL	QH	IN	PD	FF	FR	TKL	AST	FF	FR	BL	TKL	AST	FF	FR
J.Ramsey	6	0	6	0	0	0	0	0	0	0	0	0	0	0	0	0	0	0	0	0
T.Smith	4	2	6	0	0	0	0	0	0	0	0	0	0	0	0	0	0	0	0	0
P.Posluszny	4	1	5	0	0	0	0	0	0	0	0	0	0	0	0	0	0	0	0	0
M.Jackson	4	0	4	0	0	1	0	0	1	0	0	0	0	0	0	0	0	0	0	0
D.Skuta	4	0	4	0	0	0	0	0	1	0	0	0	0	0	0	0	0	0	0	0
T.Alualu	4	0	4	0	0	0	0	0	0	0	0	0	0	0	0	0	0	0	0	0
J.Cyprien	3	1	4	0	0	0	0	0	0	0	0	0	0	0	0	0	0	0	0	0
M.Jack	2	0	2	0	0	0	1	0	0	0	0	1	0	0	0	0	0	0	0	0
A.Jones	2	0	2	0	0	0	0	0	0	0	0	0	0	0	0	0	0	0	0	0
P.Amukamara	2	0	2	0	0	0	0	0	0	0	0	0	0	0	0	0	0	0	0	0
T.Gipson	2	0	2	0	0	0	0	0	0	0	0	0	0	0	0	0	0	0	0	0
A.Colvin	1	0	1	1	7	1	1	0	0	0	0	0	0	0	0	0	0	0	0	0
Y.Ngakoue	1	0	1	0	0	0	0	0	1	0	0	0	0	0	0	0	0	0	0	0
J.Wilson	1	0	1	0	0	0	0	0	0	0	0	0	0	0	0	0	0	0	0	0
D.Fowler	1	0	1	0	0	0	0	0	0	0	0	0	0	0	0	0	0	0	0	0
J.Odrick	1	0	1	0	0	0	0	0	0	0	0	0	0	0	0	0	0	0	0	0
P.Thompson	0	0	0	0	0	0	0	0	0	0	0	2	0	0	0	0	0	0	0	0
B.Bortles	0	0	0	0	0	0	0	0	0	0	0	0	0	0	0	0	1	0	0	0
C.Ivory	0	0	0	0	0	0	0	0	0	0	0	0	0	0	0	0	0	0	0	1
Total	42	4	46	1	7	2	2	0	3	0	0	3	0	0	0	0	1	0	0	1

First Quarter

11/13/2016

Play By Play

HST wins the coin toss and elects to defer. JAX elects to Receive, and HST elects to defend the south goal.

N.Novak kicks 65 yards from HST 35 to end zone, Touchback.

Jacksonville Jaguars at 15:00

1-10-JAX 25 (15:00) T.Yeldon left end to JAX 24 for -1 yards (B.McKinney).

2-11-JAX 24 (14:29) B.Bortles pass short left to B.Koyack to JAX 30 for 6 yards (K.Jackson).

3-5-JAX 30 (13:49) (Shotgun) B.Bortles pass short right to A.Robinson pushed ob at JAX 36 for 6 yards (J.Joseph). P1

1-10-JAX 36 (13:19) B.Bortles pass short right to M.Lewis to JAX 36 for no gain (Q.Demps).

2-10-JAX 36 (12:46) (Shotgun) T.Yeldon up the middle to JAX 40 for 4 yards (B.Cushing).

3-6-JAX 40 **(12:07) (Shotgun) B.Bortles pass short left intended for A.Hurns INTERCEPTED by K.Jackson at JAX 42. K.Jackson for 42 yards, TOUCHDOWN.**

Houston Texans at 11:57

N.Novak extra point is GOOD, Center-J.Weeks, Holder-S.Lechler.

HST 7 JAX 0, 0 plays, 42 yards, 0:00 drive , 3:03 elapsed

N.Novak kicks 65 yards from HST 35 to end zone, Touchback.

Jacksonville Jaguars at 11:57, (1st play from scrimmage 11:56)

1-10-JAX 25 (11:56) (Shotgun) C.Ivory up the middle to JAX 26 for 1 yard (D.Reader).

2-9-JAX 26 (11:26) B.Bortles pass short middle to C.Ivory to JAX 34 for 8 yards (B.McKinney; W.Mercilus).

3-1-JAX 34 (10:48) B.Bortles pass short right to C.Ivory to JAX 36 for 2 yards (J.Joseph). P2

1-10-JAX 36 (10:15) M.Lee right end ran ob at JAX 42 for 6 yards (K.Jackson).

2-4-JAX 42 (9:45) B.Bortles pass short middle to A.Robinson to JAX 47 for 5 yards (Q.Demps) [B.Cushing]. P3

1-10-JAX 47 (9:11) B.Bortles pass incomplete deep right to A.Hurns (J.Joseph).

2-10-JAX 47 (9:03) (Shotgun) C.Ivory right guard to HST 49 for 4 yards (B.Cushing).

3-6-HST 49 (8:27) (Shotgun) B.Bortles pass short right to M.Lee to HST 39 for 10 yards (J.Joseph). P4

1-10-HST 39 (7:51) (Shotgun) C.Ivory right end pushed ob at HST 26 for 13 yards (Q.Demps). R5

Timeout #1 by HST at 07:21.

1-10-HST 26 (7:21) B.Bortles pass short left to B.Koyack to HST 11 for 15 yards (Q.Demps). P6

1-10-HST 11 (6:43) (Shotgun) B.Bortles pass short right to T.Yeldon to HST 8 for 3 yards (B.McKinney).

2-7-HST 8 (6:06) B.Bortles pass short right to M.Lewis pushed ob at HST 5 for 3 yards (J.Simon).

3-4-HST 5 **(5:20) (Shotgun) B.Bortles pass short middle to J.Thomas for 5 yards, TOUCHDOWN.** P7

J.Myers extra point is GOOD, Center-C.Tinker, Holder-B.Nortman.

HST 7 JAX 7, 13 plays, 75 yards, 6:43 drive, 9:46 elapsed

J.Myers kicks 65 yards from JAX 35 to end zone, Touchback.

Houston Texans at 5:14

1-10-HST 25 (5:14) (Shotgun) L.Miller up the middle to HST 28 for 3 yards (T.Smith).

2-7-HST 28 (4:39) (Shotgun) B.Osweiler pass short right to R.Griffin to HST 33 for 5 yards (J.Cyprien) [M.Jack].

3-2-HST 33 (4:13) (Shotgun) L.Miller up the middle to HST 36 for 3 yards (J.Wilson). R1

1-10-HST 36 (3:44) B.Osweiler pass incomplete short right to C.Fiedorowicz.

2-10-HST 36 (3:40) (Shotgun) L.Miller up the middle to HST 37 for 1 yard (M.Jackson).

3-9-HST 37 (2:59) (Shotgun) B.Osweiler pass short left to C.Fiedorowicz to 50 for 13 yards (P.Posluszny). P2

1-10-50 (2:21) L.Miller up the middle to JAX 46 for 4 yards (M.Jack).

2-6-JAX 46 (1:49) L.Miller right guard to JAX 1 for 45 yards (M.Jack). R3

1-1-JAX 1 (:57) A.Blue up the middle to JAX 1 for no gain (A.Jones).

2-1-JAX 1 **(:24) B.Osweiler pass short right to R.Griffin for 1 yard, TOUCHDOWN.** P4

N.Novak extra point is GOOD, Center-J.Weeks, Holder-S.Lechler.

HST 14 JAX 7, 10 plays, 75 yards, 4:55 drive, 14:41 elapsed

N.Novak kicks 62 yards from HST 35 to JAX 3. M.Lee to JAX 20 for 17 yards (D.Jones). JAX-M.Lee was injured during the play. His return is Questionable.

Jacksonville Jaguars at 0:19, (1st play from scrimmage 0:16)

1-10-JAX 20 (:16) (Shotgun) T.Yeldon up the middle to JAX 27 for 7 yards (J.Clowney).

END OF QUARTER

	Score	Time Poss	First Downs				Efficiencies	
			R	P	X	T	3 Down	4 Down
Houston Texans	14	4:55	2	2	0	4	2/2	0/0
Jacksonville Jaguars	7	10:05	1	6	0	7	4/5	0/0

Second Quarter

11/13/2016

Play By Play

Jacksonville Jaguars continued.

2-3-JAX 27	(15:00) (Shotgun) T.Yeldon up the middle to JAX 32 for 5 yards (C.Covington).	R8
<u>1-10-JAX 32</u>	(14:28) (Shotgun) T.Yeldon right end to JAX 38 for 6 yards (B.McKinney).	
2-4-JAX 38	(13:52) (Shotgun) B.Bortles pass short right to J.Thomas to JAX 37 for -1 yards (B.McKinney).	
3-5-JAX 37	(13:12) (Shotgun) B.Bortles pass deep middle to M.Lee to HST 45 for 18 yards (A.Hal).	P9
<u>1-10-HST 45</u>	(12:39) (Shotgun) C.Ivory right end to HST 44 for 1 yard (R.Nelson).	
	<i>PENALTY on JAX-J.Parnell, Offensive Holding, 10 yards, enforced at HST 45 - No Play.</i>	
1-20-JAX 45	(12:14) (Shotgun) B.Bortles pass short left to A.Robinson to HST 44 for 11 yards (K.Jackson).	
2-9-HST 44	(11:55) (Shotgun) B.Bortles FUMBLES (Aborted) at JAX 48, RECOVERED by HST-W.Mercilus at HST 49. W.Mercilus to JAX 49 for 2 yards (B.Bortles).	

Houston Texans at 11:48

1-10-JAX 49	(11:48) B.Osweiler pass short right to D.Hopkins to JAX 41 for 8 yards (J.Ramsey).	
2-2-JAX 41	(11:17) A.Blue up the middle to JAX 36 for 5 yards (D.Skuta).	R5
<u>1-10-JAX 36</u>	(10:41) B.Osweiler pass incomplete short left to B.Miller.	
2-10-JAX 36	(10:36) A.Blue left end to JAX 39 for -3 yards (M.Jackson).	
	Timeout #2 by HST at 09:53.	
3-13-JAX 39	(9:53) (Shotgun) B.Osweiler pass incomplete deep left to D.Hopkins.	
	<i>Penalty on HST-C.Clark, Illegal Use of Hands, offsetting, enforced at JAX 39 - No Play.</i>	
	<i>Penalty on JAX-J.Ramsey, Defensive Pass Interference, offsetting.</i>	
3-13-JAX 39	(9:48) (Shotgun) B.Osweiler pass short middle to C.Fiedorowicz to JAX 31 for 8 yards (P.Posluszny).	
4-5-JAX 31	(9:05) N.Novak 49 yard field goal is No Good, Wide Left, Center-J.Weeks, Holder-S.Lechler.	

Jacksonville Jaguars at 9:00

1-10-JAX 39	(9:00) (Shotgun) C.Ivory up the middle to JAX 41 for 2 yards (B.McKinney).	
2-8-JAX 41	(8:29) (Shotgun) B.Bortles pass short left to M.Lee to JAX 48 for 7 yards (K.Jackson).	
3-1-JAX 48	(7:57) (Shotgun) B.Bortles pass short right to A.Hurns to 50 for 2 yards (A.Hal).	P10
<u>1-10-50</u>	(7:22) (Shotgun) B.Bortles pass short right to A.Robinson ran ob at HST 34 for 16 yards.	P11
<u>1-10-HST 34</u>	(6:56) (No Huddle, Shotgun) C.Ivory up the middle to HST 32 for 2 yards (J.Simon).	
2-8-HST 32	(6:16) (Shotgun) B.Bortles FUMBLES (Aborted) at HST 36, recovered by JAX-C.Ivory at HST 36. C.Ivory to HST 36 for no gain (J.Simon).	
3-12-HST 36	(5:25) (Shotgun) B.Bortles pass incomplete deep middle to A.Robinson.	
4-12-HST 36	(5:21) J.Myers 54 yard field goal is GOOD, Center-C.Tinker, Holder-B.Nortman.	

HST 14 JAX 10, 8 plays, 25 yards, 3:43 drive, 9:43 elapsed

J.Myers kicks 60 yards from JAX 35 to HST 5. T.Ervin to HST 22 for 17 yards (P.Thompson).

Houston Texans at 5:17, (1st play from scrimmage 5:12)

1-10-HST 22	(5:12) L.Miller up the middle to HST 24 for 2 yards (A.Jones).	
2-8-HST 24	(4:34) (Shotgun) B.Osweiler pass short right to R.Griffin to HST 25 for 1 yard (P.Amukamara).	
3-7-HST 25	(3:47) (Shotgun) B.Osweiler scrambles up the middle to HST 36 for 11 yards.	R6
<u>1-10-HST 36</u>	(3:05) B.Osweiler pass incomplete short left to A.Hunt (M.Jackson).	
2-10-HST 36	(3:00) L.Miller up the middle to HST 35 for -1 yards (P.Posluszny; T.Smith).	
3-11-HST 35	(2:22) (Shotgun) B.Osweiler pass short middle to D.Hopkins to JAX 49 for 16 yards (J.Ramsey).	P7
	<i>Penalty on JAX-J.Ramsey, Defensive Holding, declined.</i>	
<u>1-10-JAX 49</u>	(2:08) (No Huddle, Shotgun) B.Osweiler pass short left to B.Miller to JAX 39 for 10 yards (P.Amukamara).	P8

Two-Minute Warning

<u>1-10-JAX 39</u>	(2:00) (Shotgun) B.Osweiler pass short left to D.Hopkins pushed ob at JAX 32 for 7 yards (J.Ramsey).	
2-3-JAX 32	(1:56) (No Huddle, Shotgun) A.Blue up the middle to JAX 32 for no gain (Y.Ngakoue).	
3-3-JAX 32	(1:15) (Shotgun) B.Osweiler pass incomplete short right to D.Hopkins.	
4-3-JAX 32	(1:11) N.Novak 50 yard field goal is No Good, Wide Right, Center-J.Weeks, Holder-S.Lechler.	

Jacksonville Jaguars at 1:06

1-10-JAX 40	(1:06) (Shotgun) B.Bortles pass incomplete short right to J.Thomas.	
2-10-JAX 40	(1:02) (Shotgun) B.Bortles pass short left to J.Thomas pushed ob at JAX 42 for 2 yards (C.James).	
3-8-JAX 42	(:57) (Shotgun) B.Bortles scrambles up the middle ran ob at HST 47 for 11 yards.	R12
<u>1-10-HST 47</u>	(:48) (Shotgun) B.Bortles pass short left to T.Yeldon pushed ob at HST 40 for 7 yards (J.Clowney).	
2-3-HST 40	(:41) (Shotgun) B.Bortles pass incomplete deep left to M.Lee.	

Houston Texans vs Jacksonville Jaguars at EverBank Field

3-3-HST 40 (:36) (Shotgun) B.Bortles pass incomplete short middle to J.Thomas.

4-3-HST 40 (:34) (Shotgun) B.Bortles pass incomplete short left to J.Thomas.

Houston Texans at 0:28

1-10-HST 40 (:28) (Shotgun) B.Osweiler pass incomplete short right to D.Hopkins (Y.Ngakoue).

2-10-HST 40 (:23) (Shotgun) B.Osweiler scrambles right end pushed ob at HST 48 for 8 yards (D.Fowler).

PENALTY on JAX-D.Fowler, Unnecessary Roughness, 15 yards, enforced at HST 48.

X9

1-10-JAX 37 (:17) (No Huddle, Shotgun) B.Osweiler pass incomplete short right to R.Griffin.

2-10-JAX 37 (:12) (Shotgun) B.Osweiler pass incomplete deep left to D.Hopkins.

3-10-JAX 37 (:07) (Shotgun) B.Osweiler pass incomplete short left to D.Hopkins (D.Skuta).

4-10-JAX 37 (:04) (Shotgun) B.Osweiler pass incomplete deep left to D.Hopkins.

END OF QUARTER

	Score	Time Poss	First Downs				Efficiencies	
			R	P	X	T	3 Down	4 Down
Houston Texans	14	7:27	2	2	1	5	2/5	0/1
Jacksonville Jaguars	10	7:33	2	3	0	5	3/5	0/1

Third Quarter

11/13/2016

Play By Play

HST elects to Receive, and JAX elects to defend the North goal.

J.Myers kicks 65 yards from JAX 35 to end zone, Touchback.

Houston Texans at 15:00

1-10-HST 25 (15:00) B.Osweiler pass incomplete deep right to D.Hopkins.

2-10-HST 25 (14:55) L.Miller up the middle to HST 26 for 1 yard (M.Jackson).

3-9-HST 26 (14:10) (Shotgun) B.Osweiler pass incomplete short right to D.Hopkins.

Penalty on HST-C.Clark, Offensive Holding, declined.

Penalty on HST-J.Allen, Offensive Holding, declined.

4-9-HST 26 (14:03) S.Lechler punts 47 yards to JAX 27, Center-J.Weeks. R.Greene to JAX 26 for -1 yards (T.Ervin).

PENALTY on JAX, Unnecessary Roughness, 13 yards, enforced at JAX 26.

Jacksonville Jaguars at 13:53

1-10-JAX 13 (13:53) (Shotgun) B.Bortles pass incomplete short right to M.Lewis.

2-10-JAX 13 (13:49) (Shotgun) T.Yeldon left end to JAX 20 for 7 yards (C.Covington).

3-3-JAX 20 (13:17) (Shotgun) B.Bortles pass short left to A.Robinson pushed ob at JAX 34 for 14 yards (J.Simon). P13

1-10-JAX 34 (12:48) (Shotgun) T.Yeldon up the middle to JAX 33 for -1 yards (J.Clowney).

2-11-JAX 33 (12:13) (Shotgun) B.Bortles pass short left to A.Robinson to JAX 39 for 6 yards (K.Jackson).

3-5-JAX 39 (11:30) (Shotgun) B.Bortles pass short left to T.Yeldon to HST 44 for 17 yards (C.James). P14

1-10-HST 44 (10:47) (Shotgun) B.Bortles pass incomplete deep middle to A.Hurns.

2-10-HST 44 (10:41) (Shotgun) C.Ivory up the middle to HST 42 for 2 yards (B.McKinney).

3-8-HST 42 (10:05) (Shotgun) B.Bortles pass short right to J.Thomas to HST 40 for 2 yards (J.Joseph).

4-6-HST 40 (9:20) B.Nortman punts 40 yards to end zone, Center-C.Tinker, Touchback.

Houston Texans at 9:13

1-10-HST 20 (9:13) A.Hunt left end to HST 29 for 9 yards (T.Alualu).

2-1-HST 29 (8:38) B.Osweiler scrambles right end ran ob at HST 33 for 4 yards. R10

1-10-HST 33 (8:10) B.Osweiler pass incomplete deep right to D.Hopkins.

2-10-HST 33 (8:02) (Shotgun) A.Hunt right end to JAX 34 for 33 yards (T.Gipson).

PENALTY on HST-C.Clark, Offensive Holding, 10 yards, enforced at HST 35.

2-18-HST 25 (7:31) (Shotgun) B.Osweiler pass short left to C.Fiedorowicz to HST 30 for 5 yards (T.Smith; J.Cyprien).

3-13-HST 30 (6:50) (Shotgun) A.Hunt up the middle to HST 33 for 3 yards (T.Smith).

4-10-HST 33 (6:14) S.Lechler punts 51 yards to JAX 16, Center-J.Weeks. R.Greene to JAX 28 for 12 yards (S.Anderson).

Jacksonville Jaguars at 6:01

1-10-JAX 28 (6:01) B.Bortles sacked at JAX 20 for -8 yards (D.Reader).

2-18-JAX 20 (5:14) (Shotgun) B.Bortles pass incomplete short middle to C.Ivory.

3-18-JAX 20 (5:10) (Shotgun) B.Bortles pass short left to M.Lewis to JAX 16 for -4 yards (E.Pleasant).

4-22-JAX 16 (4:29) B.Nortman punts 48 yards to HST 36, Center-C.Tinker. T.Ervin to JAX 7 for 57 yards (P.Thompson).

Houston Texans at 4:12

1-7-JAX 7 (4:12) (Shotgun) B.Osweiler pass short right to S.Anderson for 7 yards, TOUCHDOWN. P11

N.Novak extra point is GOOD, Center-J.Weeks, Holder-S.Lechler.

HST 21 JAX 10, 1 plays, 7 yards, 0:05 drive, 10:53 elapsed

N.Novak kicks 60 yards from HST 35 to JAX 5. A.Benn to JAX 21 for 16 yards (R.Nelson).

Jacksonville Jaguars at 4:07, (1st play from scrimmage 4:02)

1-10-JAX 21 (4:02) C.Ivory up the middle to JAX 25 for 4 yards (B.Cushing).

2-6-JAX 25 (3:34) (Shotgun) C.Ivory up the middle to JAX 27 for 2 yards (J.Simon).

PENALTY on JAX-P.Omameh, Offensive Holding, 10 yards, enforced at JAX 25 - No Play.

2-16-JAX 15 (3:13) (Shotgun) B.Bortles pass incomplete deep left to M.Lee.

PENALTY on HST-K.Jackson, Defensive Pass Interference, 28 yards, enforced at JAX 15 - No Play.

1-10-JAX 43 (3:07) C.Ivory right end pushed ob at JAX 46 for 3 yards (A.Hal). X15

2-7-JAX 46 (2:39) C.Ivory right end to JAX 46 for no gain (C.Covington).

3-7-JAX 46 (1:58) (Shotgun) B.Bortles pass deep middle to A.Robinson to HST 35 for 19 yards (J.Joseph). P16

Timeout #1 by JAX at 01:21.

1-10-HST 35 (1:21) (Shotgun) B.Bortles pass incomplete short left to A.Robinson.

Houston Texans vs Jacksonville Jaguars at EverBank Field

2-10-HST 35 (1:15) (Shotgun) T.Yeldon up the middle to HST 30 for 5 yards (W.Mercilus).

3-5-HST 30 (:43) (Shotgun) B.Bortles pass short right to J.Thomas to HST 26 for 4 yards (E.Pleasant).

END OF QUARTER

	Score	Time Poss	First Downs				Efficiencies	
			R	P	X	T	3 Down	4 Down
Houston Texans	21	4:24	1	1	0	2	0/2	0/0
Jacksonville Jaguars	10	10:36	0	3	1	4	3/6	0/0

Fourth Quarter

11/13/2016

Play By Play

Jacksonville Jaguars continued.

4-1-HST 26 (15:00) J.Myers 44 yard field goal is GOOD, Center-C.Tinker, Holder-B.Nortman.

HST 21 JAX 13, 8 plays, 53 yards, 1 penalty, 4:11 drive, 0:04 elapsed

J.Myers kicks 65 yards from JAX 35 to end zone, Touchback.

Houston Texans at 14:56

1-10-HST 25 (14:56) (Shotgun) A.Hunt up the middle to HST 29 for 4 yards (T.Alualu).

2-6-HST 29 (14:21) (Shotgun) B.Osweiler pass incomplete short left to D.Hopkins.

PENALTY on HST-D.Hopkins, Offensive Pass Interference, 10 yards, enforced at HST 29 - No Play.

2-16-HST 19 (14:16) (Shotgun) B.Osweiler pass incomplete short middle to C.Fiedorowicz.

3-16-HST 19 (14:11) (Shotgun) A.Hunt left end to HST 36 for 17 yards (J.Cyprien). R12

1-10-HST 36 (13:28) A.Blue left guard to HST 40 for 4 yards (P.Posluszny).

2-6-HST 40 (12:46) A.Blue right end to HST 45 for 5 yards (D.Skuta).

3-1-HST 45 (12:16) A.Hunt left end to JAX 44 for 11 yards (T.Smith). R13

1-10-JAX 44 (11:34) A.Blue left guard to JAX 32 for 12 yards (J.Odrick). R141-10-JAX 32 (10:50) A.Hunt right end to JAX 30 for 2 yards (P.Posluszny).

2-8-JAX 30 (10:08) (Shotgun) B.Osweiler sacked at JAX 37 for -7 yards (A.Colvin).

3-15-JAX 37 (9:22) (Shotgun) A.Hunt up the middle to JAX 33 for 4 yards (T.Gipson).

4-11-JAX 33 (8:38) N.Novak 51 yard field goal is GOOD, Center-J.Weeks, Holder-S.Lechler.

HST 24 JAX 13, 11 plays, 42 yards, 6:24 drive, 6:28 elapsed

N.Novak kicks 65 yards from HST 35 to end zone, Touchback.

Jacksonville Jaguars at 8:32

1-10-JAX 25 (8:32) (Shotgun) B.Bortles pass short right to M.Lee to JAX 40 for 15 yards (J.Joseph). P17

1-10-JAX 40 (8:04) (Shotgun) B.Bortles pass incomplete deep right to M.Lee (A.Hal).

2-10-JAX 40 (7:57) B.Bortles pass deep left to A.Robinson to HST 44 for 16 yards (K.Jackson). P18

1-10-HST 44 (7:32) (No Huddle, Shotgun) T.Yeldon up the middle to HST 44 for no gain (J.Clowney).

2-10-HST 44 (7:00) (No Huddle, Shotgun) B.Bortles pass incomplete deep left to A.Robinson.

3-10-HST 44 (6:53) (Shotgun) B.Bortles sacked at JAX 46 for -10 yards (J.Simon).

4-20-JAX 46 (6:12) B.Nortman punts 27 yards to HST 27, Center-C.Tinker, out of bounds.

Houston Texans at 6:05

1-10-HST 27 (6:05) L.Miller left end to HST 43 for 16 yards (J.Ramsey). R15

1-10-HST 43 (5:21) L.Miller up the middle to HST 44 for 1 yard (T.Smith).

2-9-HST 44 (4:40) B.Osweiler pass short right to D.Hopkins to JAX 49 for 7 yards (J.Ramsey).

3-2-JAX 49 (4:36) (Shotgun) B.Osweiler pass short left to A.Hunt to JAX 48 for 1 yard (J.Cyprien).

4-1-JAX 48 (3:50) (Punt formation) S.Lechler punts 40 yards to JAX 8, Center-J.Weeks, out of bounds.

Jacksonville Jaguars at 3:42

1-10-JAX 8 (3:42) (Shotgun) B.Bortles pass incomplete short right to A.Robinson.

2-10-JAX 8 (3:39) (Shotgun) B.Bortles pass short right to J.Thomas to JAX 20 for 12 yards (J.Simon). P19

1-10-JAX 20 (3:16) (No Huddle, Shotgun) B.Bortles pass incomplete short right to A.Hurns (J.Simon).

2-10-JAX 20 (3:12) (Shotgun) B.Bortles pass short right to A.Hurns to JAX 31 for 11 yards (J.Joseph). P20

1-10-JAX 31 (2:46) (No Huddle, Shotgun) B.Bortles pass incomplete short middle to A.Hurns (C.James).

2-10-JAX 31 (2:42) (Shotgun) B.Bortles pass incomplete deep left to M.Lee.

*Penalty on HST-W.Mercilus, Defensive Offside, declined.**PENALTY on HST-A.Blue, Defensive Pass Interference, 41 yards, enforced at JAX 31 - No Play.*1-10-HST 28 (2:32) (Shotgun) B.Bortles pass short left to B.Koyack ran ob at HST 14 for 14 yards. P221-10-HST 14 (2:29) (No Huddle, Shotgun) B.Bortles pass incomplete short right to J.Thomas.

2-10-HST 14 (2:25) (Shotgun) B.Bortles pass short left to A.Robinson for 14 yards, TOUCHDOWN. P23

(Pass formation) TWO-POINT CONVERSION ATTEMPT. B.Bortles pass to A.Robinson is complete. ATTEMPT SUCCEEDS.

HST 24 JAX 21, 8 plays, 92 yards, 1 penalty, 1:25 drive, 12:43 elapsed

J.Myers kicks 60 yards from JAX 35 to HST 5. T.Ervin MUFFS catch, and recovers at HST 2. T.Ervin to HST 8 for 6 yards (M.Jack).

Houston Texans at 2:17, (1st play from scrimmage 2:12)

1-10-HST 8 (2:12) L.Miller up the middle to HST 11 for 3 yards (T.Alualu).

Houston Texans vs Jacksonville Jaguars at EverBank Field

Timeout #2 by JAX at 02:08.

2-7-HST 11 (2:08) L.Miller up the middle to HST 13 for 2 yards (D.Skuta).

Two-Minute Warning

3-5-HST 13 (2:00) (Shotgun) B.Osweiler pass short left to D.Hopkins to HST 23 for 10 yards (J.Ramsey).

1-10-HST 23 (1:17) L.Miller right end to HST 23 for no gain (M.Jackson).

Timeout #3 by JAX at 01:10.

2-10-HST 23 (1:10) L.Miller up the middle to HST 24 for 1 yard (D.Skuta).

3-9-HST 24 (:27) L.Miller right end to HST 26 for 2 yards (T.Alualu).

END OF QUARTER

	Score	Time Poss	First Downs				Efficiencies	
			R	P	X	T	3 Down	4 Down
Houston Texans	24	11:04	4	1	0	5	3/6	0/0
Jacksonville Jaguars	21	3:56	0	6	1	7	0/1	0/0

Miscellaneous Statistics Report

Houston Texans vs Jacksonville Jaguars
11/13/2016 at EverBank Field

Ten Longest Plays for Houston Texans

Yards	Qtr	Play Start	Play Description
45	1	2-6-JAX 46	(1:49) L.Miller right guard to JAX 1 for 45 yards (M.Jack).
23	2	2-10-HST 40	(:23) (Shotgun) B.Osweiler scrambles right end pushed ob at HST 48 for 8 yards (D.Fowler). PENALTY on JAX-D.Fowler, Unnecessary Roughness, 15 yards, enforced at HST 48.
17	4	3-16-HST 19	(14:11) (Shotgun) A.Hunt left end to HST 36 for 17 yards (J.Cyprien).
16	2	3-11-HST 35	(2:22) (Shotgun) B.Osweiler pass short middle to D.Hopkins to JAX 49 for 16 yards (J.Ramsey). Penalty on JAX-J.Ramsey, Defensive Holding, declined.
16	4	1-10-HST 27	(6:05) L.Miller left end to HST 43 for 16 yards (J.Ramsey).
13	1	3-9-HST 37	(2:59) (Shotgun) B.Osweiler pass short left to C.Fiedorowicz to 50 for 13 yards (P.Posluszny).
12	4	1-10-JAX 44	(11:34) A.Blue left guard to JAX 32 for 12 yards (J.Odrick).
11	2	3-7-HST 25	(3:47) (Shotgun) B.Osweiler scrambles up the middle to HST 36 for 11 yards.
11	4	3-1-HST 45	(12:16) A.Hunt left end to JAX 44 for 11 yards (T.Smith).
10	2	1-10-JAX 49	(2:08) (No Huddle, Shotgun) B.Osweiler pass short left to B.Miller to JAX 39 for 10 yards (P.Amukamara).

Ten Longest Plays for Jacksonville Jaguars

Yards	Qtr	Play Start	Play Description
19	3	3-7-JAX 46	(1:58) (Shotgun) B.Bortles pass deep middle to A.Robinson to HST 35 for 19 yards (J.Joseph).
18	2	3-5-JAX 37	(13:12) (Shotgun) B.Bortles pass deep middle to M.Lee to HST 45 for 18 yards (A.Hal).
17	3	3-5-JAX 39	(11:30) (Shotgun) B.Bortles pass short left to T.Yeldon to HST 44 for 17 yards (C.James).
16	2	1-10-50	(7:22) (Shotgun) B.Bortles pass short right to A.Robinson ran ob at HST 34 for 16 yards.
16	4	2-10-JAX 40	(7:57) B.Bortles pass deep left to A.Robinson to HST 44 for 16 yards (K.Jackson).
15	1	1-10-HST 26	(7:21) B.Bortles pass short left to B.Koyack to HST 11 for 15 yards (Q.Demps).
15	4	1-10-JAX 25	(8:32) (Shotgun) B.Bortles pass short right to M.Lee to JAX 40 for 15 yards (J.Joseph).
14	3	3-3-JAX 20	(13:17) (Shotgun) B.Bortles pass short left to A.Robinson pushed ob at JAX 34 for 14 yards (J.Simon).
14	4	1-10-HST 28	(2:32) (Shotgun) B.Bortles pass short left to B.Koyack ran ob at HST 14 for 14 yards.
14	4	2-10-HST 14	(2:25) (Shotgun) B.Bortles pass short left to A.Robinson for 14 yards, TOUCHDOWN.

Touchdown Scoring Information

		Offense	Defense	Special Teams
VISITOR	Houston Texans	2	1	0
HOME	Jacksonville Jaguars	2	0	0

Player Scoring Information

Club	Player	TD	Rush TD	Rec TD	KO TD	Punt TD	Int TD	Fum TD	Misc TD	FG	XP	2Pt Rush	2Pt Rec	Sfty	Points
HST	R.Griffin	0	0	1	0	0	0	0	0	0	0	0	0	0	6
HST	S.Anderson	0	0	1	0	0	0	0	0	0	0	0	0	0	6
HST	K.Jackson	0	0	0	0	0	1	0	0	0	0	0	0	0	6
HST	N.Novak	0	0	0	0	0	0	0	0	1	3	0	0	0	6
JAX	A.Robinson	0	0	1	0	0	0	0	0	0	0	0	1	0	8
JAX	J.Myers	0	0	0	0	0	0	0	0	2	1	0	0	0	7
JAX	J.Thomas	0	0	1	0	0	0	0	0	0	0	0	0	0	6

Possession Detail

	First Half		Second Half		Game	
	Visitor	Home	Visitor	Home	Visitor	Home
Largest Lead	7	0	11	0	11	0
Drives Leading	3	0	6	0	9	0
Time of Possession Leading	7:27	0:00	15:28	0:00	22:55	0:00
Largest Deficit	0	-7	0	-11	0	-11
Drives Trailing	0	4	0	5	0	9
Time of Possession Trailing	0:00	14:35	0:00	14:32	0:00	29:07
Times Score Tied Up		1		0		1
Lead Changes		2		0		2

Playtime Percentage

Percent of playtime per player on offense, defense and special teams

Houston Texans					Jacksonville Jaguars								
		Offense	Defense	Special Teams			Offense	Defense	Special Teams				
J Allen	G	63	100%	6	24%	J Parnell	T	78	100%	3	12%		
D Brown	T	63	100%	6	24%	K Beachum	T	78	100%	3	12%		
C Clark	T	63	100%	6	24%	P Oameh	G	78	100%	3	12%		
B Osweiler	QB	63	100%			A Cann	G	78	100%	3	12%		
X Su'a-Filo	G	63	100%			B Bortles	QB	78	100%				
G Mancz	C	63	100%			B Linder	G	78	100%				
D Hopkins	WR	61	97%			A Hurns	WR	72	92%				
C Fiedorowicz	TE	55	87%			A Robinson	WR	70	90%				
B Miller	WR	47	75%	2	8%	M Lee	WR	54	69%	5	20%		
R Griffin	TE	34	54%	6	24%	T Yeldon	RB	41	53%				
L Miller	RB	24	38%			J Thomas	TE	41	53%				
J Prosch	FB	23	37%	21	84%	C Ivory	RB	37	47%				
K Mumphery	WR	20	32%	7	28%	M Lewis	TE	34	44%	3	12%		
A Blue	RB	20	32%	6	24%	B Koyack	TE	24	31%	13	52%		
A Hunt	RB	19	30%	7	28%	A Benn	WR	11	14%	15	60%		
S Anderson	TE	6	10%	10	40%	R Greene	WR	6	8%	3	12%		
T Ervin	RB	4	6%	15	60%	J Ramsey	CB		63	100%	9	36%	
K Lamm	T	2	3%	6	24%	P Posluszny	LB		63	100%	6	24%	
A Hal	FS		78	100%	8	32%	J Cyprien	SS		62	98%	11	44%
B McKinney	LB		78	100%	6	24%	T Smith	LB		61	97%	6	24%
W Mercilus	LB		78	100%	5	20%	P Amukamara	CB		61	97%	2	8%
Q Demps	SS		78	100%			T Gipson	FS		61	97%		
J Joseph	CB		74	95%			J Odrick	DE		48	76%	6	24%
K Jackson	CB		67	86%			M Jackson	DT		46	73%	4	16%
C James	CB		66	85%	10	40%	A Jones	DT		41	65%	9	36%
J Clowney	LB		61	78%	4	16%	Y Ngakoué	DE		39	62%		
J Simon	LB		55	71%	5	20%	T Alualu	DE		28	44%	1	4%
B Cushing	LB		49	63%			D Skuta	LB		26	41%	16	64%
C Covington	DE		36	46%	7	28%	A Colvin	CB		26	41%	6	24%
D Reader	NT		30	38%	9	36%	D Fowler	DE		24	38%		
E Pleasant	SS		28	36%	7	28%	S Marks	DT		23	37%	6	24%
J Heath	DE		26	33%			M Jack	LB		14	22%	6	24%
A Smith	DE		25	32%			J Wilson	SS		3	5%	16	64%
B Dunn	DE		20	26%			H Pullard	LB		2	3%	15	60%
R Nelson	CB		8	10%	17	68%	S Day	DT		2	3%	8	32%
M Bullough	LB		1	1%	14	56%	A Brown	LB				22	88%
C Moore	FS			19	76%		P Thompson	FS				16	64%
A Dent	LB			16	64%		D Robinson	RB				11	44%
D Jones	FS			15	60%		N Sterling	WR				9	36%
N Novak	K			11	44%		T Shatley	G				8	32%
S Lechler	P			9	36%		J Myers	K				8	32%
J Weeks	LS			9	36%		D House	CB				8	32%
T Bergstrom	C			6	24%		B Nortman	P				6	24%
							C Tinker	LS				6	24%



TRANSCRIPTS

REGULAR SEASON WEEK 11 AT DETROIT



JAGUARS HEAD COACH GUS BRADLEY

Monday, November 14, 2016

(Opening statement) "Some of the things that I mentioned last night popped up. I think it didn't change, that part of it, as far as all three units can take a responsibility for it. We didn't play as well in all three, whether it was our punt team or with coverage or our offense or our defense. We just didn't play as well as we needed to. Now, we have Detroit. They had a bye week too, coming off of that. We have to get ready to go and move on to them."

(On Sen'Derrick Marks' frustration) "I think he had 23, okay, I think he had 25 creatable plays. It's probably a little bit light compared where we have had him at. We always said if he's between 30 and 35. I don't know why we say 30, 35, but that's where it seemed like where we had him when he's been at his best because he's fresh. I don't know. Players can get frustrated. They want to be out there and make a difference. I'm sure we'll talk to him about it."

(On getting Dante Fowler Jr. and Yannick Ngakoue more pressure on the QB) "We did some different things. We got some hits on him. We had two sacks, I think, was it two? One sack. Sometimes you look at hits and pressure. I didn't think that at the edge, we got as much pressure as we needed to in the game. I know you can look at 92 yards passing, they had some short passes. If there were, throwing some shots down the sideline and he got rid of it pretty quick. Even on third downs, I felt like we could have gotten more pressure. We'll always ask for more there."

(On the young pass rushers improving) "I think they're both a little bit different. Dante's challenge is his footwork and you'll see it in practice. He'll go do individual drill work and he's trying to get better at it. He'll come into practice and it's a team rep and you might see him do it two out of three times. In the game, he reverts back to one out of three times, where in the past, you didn't see it transfer over to the game. I think we're trying to break that habit to where he gets more pressure, more up-field to where it opens up more of his game. I think with Yannick, it's just having a variety of games that he can use. Different as far as what we're asking each of them to do, but it's a challenge. They're learning not only the tackles, but the speed of the game. The difference moves and when to use the different moves."

(Do you regret using the pass more than the rush?) "It came up at the end, I think it was like seven minutes, where I told Nate (Hackett) to go two-minute, more two-minute mode. Then we had one run in that situation. I know that part kicked in. We'd like to have anywhere between 25 and 30 passes a game. If we're in that range, 25, like I said before, we're 19 for 25 for 240 yards, I'm happy. The number that we threw it yesterday, that's not ideal if you want to win a lot of games. Not for us, anyway."

(On the Texans' final third-down conversation, why did you have an extra lineman as opposed to a DB?) "In case they run. I think if it's not going to be run, it's going to be quick game. I think we looked at quick game, it's going to be hard to get to him. The higher percentage that it could be a run. They had that,

the jet sweep play, where they ran the ball and had some success off of that. We anticipated a run style like that. Give them credit, they threw the ball. It was quick game. If it wasn't going to be run, it was probably going to be quick game. That's what they did."

(On using Julius Thomas on short routes) "I think on third down, it depends. At times, those are when he's the second or third read. You like to have all those situations on third down where they're at least past the sticks to catch it. There are times when a guy runs a shallow cross and catches it and turns and runs. We'd like to have him catch to where we can get up field. We knew that could happen because we were chipping him. He had to chip and then get release and with that, maybe if his route was supposed to be at seven, it was going to be at five. Then we said if we are going to throw it to you, the last two are on you. There were some situations where it got to him below the sticks and then it's on the receiver. They did a nice job of covering it though."

(What is Julius Thomas bringing to the offense?) "We feel Ben Koyack is doing a pretty good job. I think the ability to keep us with more options, the style of runs that we're trying to run when Ben is in there. I think everything is available to us that's in our run game. I think that Julius has gotten better with the run game. He still has the most reps out of any of the tight ends. I think we're trying to utilize him in certain situations."

(On Dante Fowler's penalties and maturity) "I thought he was making good strides. I told you the last couple of weeks, you could see a conscious in him as far as hitting the quarterback late or targeting. I thought he made great strides with that. It was a foolish penalty yesterday. It's like two steps forward, one step back. He knows, we had the discussion at halftime too. He has to grow up in that area."

(Was yesterday's penalty worse than the others?) "Clearly out of bounds. I think that's what was frustrating in that situation."

(On the team's effort) "I think our effort is good. I'll tell you what we're challenging our team with: I think the effort is there, I'd like to see even more energy, great energy. I think there's a difference. Sometimes when you're 6-2, it's great to have great energy, right? When we're battling through this right now, you appreciate that we have really good effort. We're always going to strive for that. I think energy, it feeds off of one another. I just want to make sure it's there, especially when it's needed."

(What do you see from Blake Bortles that makes you hopeful?) "Like third down, some of those passes to JT (Julius Thomas) were short, below the sticks. I think there were 15 attempts, he was 12 out of 15. Nine, we converted. Some of them were not enough for the yardage. I think his accuracy in some of those areas – sometimes, I watch it and I see great throws. The one to Marqise over the middle, the one to Ben Koyack on the seven cut. Sometimes, it jumps out in front of you, it's unbelievable play, unbelievable decision making. At other times, it's like, oh, we missed opportunities. We went back, Dave (Caldwell) and I were just watching in his office on some throws that were made around the league. Let's just look at the misses and see what's taking place and you see it. A lot of quarterbacks are doing it across the league. I think it's to try to create a picture to see where we're at with him. I think he is. I think he's doing some really good things. I think when you see it in practice, just like with Dante, we're seeing some of the things we wanted corrected in practice and you're seeing it carry into practice and then also in the games. Okay, keep going, we're trying to speed it up where we see it more consistently. You go back, and it's a head scratcher, because you do see some great throws and some great decision-making. Other ones, just got away from him."

(On Blake Bortles connecting on the deep ball) "I think with Marqise, it's getting a feel for him, his style of how he runs deep balls. There was one to (Allen) Hurns, you saw it where we had an opportunity for a big play. Normally, we throw it right down the hash. Hurns kind of overcompensated it, moved outside the hash and faded back inside the hash. When you watch the ball, it starts outside and fades back inside. You're trying to get a feel for what happened. Did you not track it, did you not trust the ball was coming down the hash? Those are the discussions we're having in the meeting room. I was just talking to Hurns out there: how did you see it? Did you track it? Did the ball fade? You're right, you're analyzing everything in great detail when those situations happen."

(On Bortles' confidence after four losses in a row) "I think he's [saying] 'what do I need to do, is there something I'm missing, I know I'm missing plays obviously that but what else, can I work harder, I believe I'm working hard, is there another step, can I work even harder in some areas?' So those kinds of questions he's asking. Football is extremely important to him. Extremely important. I don't know if he's got a lot of other things other than football right now and he seems to think about it a lot. Driven in how can he improve and what can he do to help this team. It's just keep working. You've made some strides, you did some things the past couple weeks to help yourself, [so] just keep doing that and don't get caught up in everything else. It just adds more to your plate."

(On how he puts defensive players in position to make plays on the ball) "We've had a couple opportunities. Yesterday there was a tip, we had a tipped ball that came right in front of [Tashaun] Gipson. But that's another thing that we're scratching our head on. We had one last week with Prince [Amukamara], he dropped it. We had two this week that we thought were opportunities, the tip came over Gipson and then there was another one. Telvin [Smith] two weeks ago had it in his hands on a quick game. So I think when you see situations like that, that don't come across very often, you got to take advantage of them."

(Is there a chance that Blake Bortles will sit out?) "Well, I have great confidence in him. I think when I speak for everybody, we all have great confidence with him. I think when you say if you're not seeing the consistency in Blake, we're in third down, better decision making in there. We saw his ability to make some tough throws, we saw that seven cut where he had struggled in practice and he made a couple of those throws. The deep balls are the ones that stand out because if he makes those throws it's a different game and those are difference-makers. So those plays really stand out, so I think we just need to keep working on that and gaining confidence in it, but I don't see anything in the future that shows Blake Bortles is not our guy."

(On the challenge Dante Fowler Jr. and Yannick Ngakoue will face in offseason to try and improve some stuff they're struggling with) "Like specifically?"

(On if Ngakoue doesn't have an array of moves) "I mean that's practice, you keep doing that now. In the offseason that's hard. He's in practice more now. Just like what we're doing with Dante Fowler and transfer it over. Everybody has those little individual battles they're working on. You still find guys that improve greatly during the season, but everybody has those specific things that they're really targeting to try and improve on."

(On if we can still see a big leap for Ngakoue) "Oh yeah, yeah, yeah. In games it's unbelievable the strides guys can make."

(On Aaron Colvin's assessment since returning after Week 5) "Doing really good. Had a sack yesterday. Again, you can feel that we're trying to get him more involved in some pressure. I think he's a man that does a good job as far as open-field tackling. He did some things that went unnoticed, he was covering rusher, they ran away with him because of tight-coverage. He's playing very well for us."

(On is Allen Robinson is making a stride since a month ago) "Yeah. Sometimes guys, it's such a long season that they sometimes in some games you can have glitches that show up and you just got to fight through that. I thought he's done a great job with that. That was never a lack of confidence on his part or us in him. I mean he's a fierce competitor, it was never a concern. Guys have some of those situations that pop up. Doesn't surprise me that he's fought through it and had a good game."

(On what's causing the special teams breakdowns like the three fumbles) "Well, it was better yesterday than the punt returns. That part was good. The kickoff returns I think is going good for us. We are doing a good job with that, Marqise has added to that. But the punt coverage. I don't think we've punted—Brad Nortman has done a great job all year for us, I don't think it was one of his better days yesterday as far as direction. And if you are going to punt it more down the middle without direction you got to add hang time and we didn't have great hang time on that. So in that spacing and that coverage we got out of whack a little bit because of the direction, but it's a play we also missed two tackles."

(Why split time between Chris Ivory and T.J. Yeldon after Ivory's success last week?) "I think we always go into it thinking that both those guys I think to keep them strong throughout the game. But I think that each had nine carries this game, something like that. They both do very good things, but if someone gets on a roll then we'll move more towards him. I think the ability to keep them both fresh gives us different styles of running."

(Will Dan Skuta come in if Fowler and Ngakoue struggle to apply pressure?) "Well, I think you've just got to look at the style of rushes that they're having. Now as far as is it struggling on drop-back pass, is it a max-protection, is it quick gain, is it a boot leg? A specific area that you're looking at because if it's quick gain how much are you expecting for them to get out of quick gain? If guys are seeing tight coverage and they're feeling some pressure, I mean they had 92 yards passing and you're saying we've got to get more sacks. Well I agree, we always want more sacks and tipped balls or things like that, but if they're feeling it then they're changing the style of throws that they're giving to more quick gain. Then they get rid of the ball and that's put more challenging times on our secondary, and they're standing up pretty good. If you were to tell me that [DeAndre] Hopkins would've had five catches for 48 yards and they had 92 yards passing, I'd say done. We're good. But not mean we're satisfied, we're always looking for ways to get pressure on the quarterback because when you do that you get some turnovers and you can stop drives. I think for me, what was disappointing is I think for the defense, you're always striving for more and I think that they should at, what was it? St. Louis won 9-7. So I think that's got to be the defensive mentality. If we score seven points, that's enough, that's all we need, let's go out there and win. You're looking for more of that dominating when you've got rush and coverage, you get sacks and turnovers. That part I need and I think we can ask for more from our rush, but I don't think these two guys on the perimeter it's been, 'oh man, they are struggling.' I don't see it like that."

(On the special teams breakdowns) "Well, returning it was a big concern. We have three fumbles by three different guys; that's concerning. And I think, like I said, I think it's specific like yesterday with the punt team. I mean in a game like this, that's critical and when you face really good teams across the league, you've got to—the things that are under your control, you can't make mistakes. Then when you have opportunities to make plays, you've got to make plays. I think both those things happen to us and

we looked good at times in each of those areas. A penalty when you hit a quarterback out of bounds, we had a penalty on a punt return out of bounds. Those type foolish penalties that you have can cost you games when you're playing two really well-coached teams, and so we've got to eliminate that part of our game. Also, when you have a chance to make big plays you've got to make big plays. So both those are areas where we need to look at as a team and clean up."

(On how hard is it to focus on the next game versus look back at the last nine and asking why 2-7) "You try not to look back too much. I think you do self-scout-wise and see but not to go into that realm. I think that could be dangerous and a waste of time. I think you need every minute of every day to prepare for the next opponent. So whatever you can do, if you can keep your mind there and guiding towards that direction, that gives you the best opportunity. Everything else is just really a waste of time."



**TEAM GAME-BY-GAME
STATISTICS**

REGULAR SEASON WEEK 11 AT DETROIT

JACKSONVILLE JAGUARS 2016 OFFENSE GAME-BY-GAME

Wk.	Date	Opp	FIRST DOWNS				3 RD			TOT. OFFENSE		RUSHING			PASSING			PUNTS		PEN.		FUM.		Tot. Tot.		T.O.P.													
			Tot	Run	Pass	Pen	DOWN	Yards	Plays	Avg.	Yards	Att.	Avg.	Net	Sacks	Gross	Att./	Cmp./	Int.	Avg.	Yards	Lost	TD	Rn	Ps		Rt	Sfty	PAT	2PT	FGs								
1	9/11	vs. G.B.	[L]	20	4	14	2	4/15	348	68	5.1	48	26	1.8	300	3-24	320	39	24	1	62.5	9-79	1-0	23	2	1	1	0	0	2/2	0/0	3/3	31:23						
2	9/18	at S.D.	[L]	20	6	13	1	2/11	388	63	6.2	69	11	6.3	319	2-10	329	50	31	2	44.8	14-93	1-1	14	2	0	2	0	0	2/2	0/0	0/1	25:08						
3	9/25	vs. BAL	[L]	14	1	12	1	6/16	216	63	3.4	48	21	2.3	168	4-26	194	38	24	3	41.5	7-75	0-0	17	2	0	2	0	0	2/2	0/0	1/2	28:54						
4	19/2	vs. IND	[W]	23	7	11	5	3/11	331	65	5.1	136	29	4.7	195	3-12	207	33	19	0	53.8	11-145	1-0	30	3	1	2	0	0	3/3	0/0	3/3	27:21						
5	10/16	at CHI	[W]	20	3	12	5	2/10	317	55	5.8	54	20	2.7	263	2-8	271	33	20	1	55	5-50	2-1	17	2	1	1	0	0	2/2	0/0	1/1	24:13						
6	10/23	vs. OAK	[L]	19	4	11	4	4/13	344	60	5.7	105	16	6.6	239	1-7	246	43	23	2	47.8	13-122	2-1	16	1	0	1	0	0	1/1	0/0	3/3	26:33						
7	10/27	at TEN	[L]	27	3	22	2	6/13	370	67	5.5	48	11	4.4	322	2-15	337	54	33	0	45.8	7-75	2-1	22	3	0	3	0	0	3/3	1/1	0/0	25:35						
9	11/6	at K.C.	[L]	25	6	17	2	5/13	449	75	6	205	32	6.4	244	2-8	252	44	22	1	41.8	5-46	3-3	14	2	0	2	0	0	2/2	0/0	0/1	29:39						
10	11/13	vs. HOU	[L]	23	3	18	2	10/17	327	73	4.5	80	22	3.6	247	2-8	265	49	32	1	38.3	4-48	2-1	21	2	0	2	0	0	2/2	1/1	2/2	32:10						
11	11/20	at DET																																					
12	11/27	at BUF																																					
13	12/4	vs. DEN																																					
14	12/11	vs. MIN																																					
15	12/18	at HOU																																					
16	12/24	vs. TEN																																					
17	1/1	at IND																																					
TOTALS:			191	37	130	24	42/119	3090	589	5.2	793	188	4.2	2297	19-106	2421	383	228	11	47.3	75-723	13-8	174	19	3	16	0	0	19/19	2/2	13/16	27:53							

JACKSONVILLE JAGUARS 2016 DEFENSE GAME-BY-GAME

Wk.	Date	Opp	FIRST DOWNS				3 RD			TOT. OFFENSE		RUSHING			PASSING			PUNTS		PEN.		FUM.		Tot. Tot.		T.O.P.													
			Tot	Run	Pass	Pen	DOWN	Yards	Plays	Avg.	Yards	Att.	Avg.	Net	Sacks	Gross	Att./	Cmp./	Int.	Avg.	Yards	Lost	TD	Rn	Ps		Rt	Sfty	PAT	2PT	FGs								
1	9/11	vs. G.B.	[L]	18	6	10	2	7/14	294	60	4.9	95	25	3.8	199	1-0	199	34	20	0	46	5-24	1-0	27	3	1	2	0	0	3/3	0/0	2/2	28:37						
2	9/18	at S.D.	[L]	25	10	10	5	7/13	357	63	5.7	150	35	4.3	207	3-13	220	25	17	0	43.3	3-23	1-1	38	5	1	4	0	0	5/5	0/0	1/1	34:52						
3	9/25	vs. BAL	[L]	18	3	11	4	5/13	283	64	4.4	84	22	3.8	199	2-15	214	40	29	2	48.6	8-58	2-1	19	1	1	0	0	1/1	0/0	4/4	31:06							
4	19/2	vs. IND	[W]	23	7	11	5	9/17	284	73	3.9	94	25	3.8	190	6-44	234	42	27	1	49.7	7-78	1-0	27	3	1	2	0	0	3/3	0/0	2/2	32:39						
5	10/16	at CHI	[W]	22	5	16	1	7/17	389	77	5.1	92	27	3.4	297	1-5	302	49	30	0	43.5	10-87	1-0	16	1	1	0	0	1/1	0/0	3/3	35:47							
6	10/23	vs. OAK	[L]	21	8	10	3	8/18	344	71	4.8	144	34	4.2	200	0-0	200	37	23	0	54.6	11-117	1-0	33	3	2	1	0	0	3/3	0/0	4/4	33:27						
7	10/27	at TEN	[L]	25	11	12	2	9/15	494	66	7.5	214	43	5	280	0-0	280	23	19	0	38.8	7-54	1-0	36	4	2	2	0	0	3/4	0/0	3/3	34:25						
9	11/6	at K.C.	[L]	10	4	6	0	1/14	231	57	4.1	62	22	2.8	169	2-18	187	33	20	0	50.4	8-75	0-0	19	1	0	1	0	0	1/1	0/0	4/4	30:21						
10	11/13	vs. HOU	[L]	16	9	6	1	7/15	273	61	4.5	181	33	5.5	92	1-7	99	27	14	0	46	4-89	0-0	24	3	0	2	1	0	3/3	0/0	1/3	27:50						
11	11/20	at DET																																					
12	11/27	at BUF																																					
13	12/4	vs. DEN																																					
14	12/11	vs. MIN																																					
15	12/18	at HOU																																					
16	12/24	vs. TEN																																					
17	1/1	at IND																																					
TOTALS:			178	63	92	23	58/136	2949	592	5	1116	266	4.2	1833	16-102	1935	310	199	3	47.1	63-605	7-2	239	24	9	14	1	0	20/21	0/0	24/26	32:07							

JACKSONVILLE JAGUARS 1998 OFFENSE GAME-BY-GAME

Table with columns: Wk. Date Opp, FIRST DOWNS, 3RD, TOT. OFFENSE, RUSHING, PASSING, PUNTS, PEN., FUM., Tot., FUM. Lost, Pts., TD, Rn, Ps, Rt, Sfty, PAT, 2PT, Fgs, T.O.P. Rows include game data from 9/6 to 12/28, a Totals row, and game-specific data for WC 1/3 vs NE and DIV 1/10 at NYJ.

JACKSONVILLE JAGUARS 1998 DEFENSE GAME-BY-GAME

Table with columns: Wk. Date Opp, FIRST DOWNS, 3RD, TOT. OFFENSE, RUSHING, PASSING, PUNTS, PEN., FUM., Tot., FUM. Lost, Pts., TD, Rn, Ps, Rt, Sfty, PAT, 2PT, Fgs, T.O.P. Rows include game data from 9/6 to 12/28, a Totals row, and game-specific data for WC 1/3 vs NE and DIV 1/10 at NYJ.



JAGUARS RECORD BOOK

REGULAR SEASON WEEK 11 AT DETROIT

TEAM RECORDS

ALL-TIME TEAM SPLITS

ALL-TIME RECORDS

All-Time Record (Regular Season & Playoffs)	159-197 (.447)
Regular Season Record	153-191 (.444)
at Home	93-80 (.538)
on Road	61-111 (.355)
Postseason Record	5-6 (.455)
at Home	2-1 (.667)
on Road	3-5 (.375)

vs. AFC/NFC OPPONENTS

Record vs. AFC Opponents	117-143 (.450)
at Home	68-63 (.519)
on Road	49-80 (.380)
vs. AFC East	15-25 (.375)
at Home	8-12 (.400)
on Road	7-13 (.350)
vs. AFC North	12-18 (.400)
at Home	6-9 (.400)
on Road	6-9 (.400)
vs. AFC South	33-54 (.379)
at Home	20-24 (.455)
on Road	13-30 (.302)
vs. AFC West	18-23 (.440)
at Home	12-9 (.571)
on Road	6-14 (.300)
Record vs. NFC Opponents	37-48 (.435)
at Home	25-17 (.595)
on Road	12-31 (.279)
vs. NFC East	11-13 (.458)
at Home	8-4 (.667)
on Road	3-9 (.250)
vs. NFC North	6-8 (.429)
at Home	3-4 (.429)
on Road	3-4 (.429)
vs. NFC South	6-10 (.375)
at Home	5-3 (.625)
on Road	1-7 (.125)
vs. NFC West	10-10 (.500)
at Home	7-3 (.700)
on Road	3-7 (.300)

vs. AFC CENTRAL/AFC SOUTH

Record vs. Own Division	72-76 (.486)
vs. AFC Central (1995-2001)	39-23 (.629)
at Home	22-9 (.710)
on Road	17-14 (.548)
vs. AFC South (2002-present)	33-54 (.379)
at Home	20-24 (.455)
on Road	13-30 (.302)

RECORDS BY MONTH

Record in August	1-0 (1.000)
at Home	0-0 (.000)
on Road	1-0 (1.000)
Record in September	33-44 (.429)
at Home	19-19 (.500)
on Road	14-25 (.359)
Record in October	33-53 (.384)
at Home	18-23 (.439)
on Road	15-30 (.333)
Record in November	44-39 (.530)
at Home	27-15 (.643)
on Road	17-24 (.415)
Record in December	39-51 (.433)
at Home	24-23 (.511)
on Road	15-28 (.349)
Record in January	4-4 (.500)
at Home	3-0 (1.000)
on Road	1-4 (.200)

RECORDS BY GAME DAY

Record on Monday	8-7 (.533)
at Home	7-4 (.636)
on Road	1-3 (.250)
Record on Thursday	4-6 (.400)
at Home	4-4 (.500)
on Road	0-2 (.000)
Record on Saturday	1-2 (.333)
at Home	0-0 (.000)
on Road	1-2 (.333)
Record on Sunday	141-176 (.445)
at Home	82-72 (.532)
on Road	59-104 (.362)

DAY & NIGHT SPLITS

Day Games	137-172 (.443)
at Home	78-68 (.534)
on Road	59-104 (.362)
Night Games	17-19 (.472)

at Home	15-12 (.556)
on Road	2-7 (.222)
on Monday	8-7 (.533)
at Home	7-4 (.636)
on Road	1-3 (.250)
on Thursday	4-6 (.400)
at Home	4-4 (.500)
on Road	0-2 (.000)
on Saturday	5-6 (.455)
at Home	4-4 (.500)
on Road	1-2 (.333)

RECORDS BY TIME ZONE

Eastern Time Zone	124-135 (.479)
Central Time Zone	23-40 (.365)
Mountain Time Zone	3-3 (.500)
Pacific Time Zone	2-11 (.154)

VENUE SPLITS

Grass Surface	132-141 (.484)
Artificial Turf Surface	22-50 (.306)
Dome	6-18 (.250)

SCORING SPLITS

Scoring First	104-49 (.680)
at Home	63-22 (.741)
on Road	41-27 (.603)
Opponent Scores First	50-142 (.260)
at Home	30-58 (.341)
on Road	20-84 (.192)
Scoring 20-Plus Points	124-55 (.693)
at Home	77-22 (.778)
on Road	47-33 (.586)
Scoring Less Than 20 Points	38-146 (.207)
at Home	21-63 (.250)
on Road	17-83 (.170)
Allowing 20-Plus Points	50-158 (.240)
at Home	27-67 (.287)
on Road	23-91 (.202)
Allowing Less Than 20 Points	113-45 (.715)
at Home	71-20 (.780)
on Road	42-25 (.627)
Games Decided by < 7 Points	88-188 (.319)
at Home	49-79 (.383)
on Road	38-109 (.259)
Games Decided by < 3 Points	39-185 (.174)
at Home	22-77 (.222)
on Road	17-108 (.136)
Led after 1st Quarter	89-36 (.712)
Trailed after 1st Quarter	41-119 (.256)
Led at Halftime	105-28 (.789)
Trailed at Halftime	34-143 (.192)
Tied at Halftime	16-20 (.444)
Led after 3rd Quarter	118-28 (.808)
Trailed after 3rd Quarter	26-150 (.148)
Overtime Games	7-8 (.467)
at Home	3-1 (.750)
on Road	4-7 (.364)

SPLIT-SEASON RECORDS

Record on Kickoff Weekend	11-11 (.500)
at Home	7-6 (.538)
on Road	4-5 (.444)
Day Games	11-11 (.500)
Night Games	0-0 (.000)
Record During Season's First Half (Games 1-8)	72-103 (.411)
at Home	43-43 (.500)
on Road	29-60 (.326)
Record During Season's Second Half (Games 9-16)	82-87 (.485)
at Home	50-37 (.575)
on Road	32-50 (.390)

COIN-TOSS RESULTS

Won Coin Toss (since 1999)	54-81 (.400)
at Home	30-38 (.441)
on Road	24-43 (.358)
Lost Coin Toss (since 1999)	64-81 (.441)
at Home	39-33 (.542)
on Road	25-48 (.342)

MISCELLANEOUS

Positive Turnover Ratio	105-40 (.724)
Negative Turnover Ratio	17-114 (.130)
Turnover Ratio is Even	32-37 (.464)
Time of Possession > 30:00	106-70 (.602)
Time of Possession < 30:00	48-121 (.284)
Have 300 Net Passing Yards	16-20 (.444)
Have 100-Yard Rusher	59-29 (.670)
Have 100-Yard Receiver	41-56 (.423)
Have Two 100-Yard Receivers	6-7 (.462)

CAREER RECORDS

SERVICE

SEASONS	
Brad Meester (2000-13)	14
MARCEDES LEWIS (2006-16)	11
Josh Scobee (2004-14)	11
Fred Taylor (1998-2008)	11
Jimmy Smith (1995-2005)	11
Rashean Mathis (2003-12)	10
Rob Meier (2000-08)	10
Greg Jones (2004-12)	9
Daryl Smith (2004-12)	9
David Garrard (2002-10)	9
Maurice Williams (2001-09)	9
Paul Spicer (2000-08)	9
Donovin Darius (1998-2006)	9
Mark Brunell (1995-2003)	9
Maurice Jones-Drew (2006-13)	8
Vince Manuwai (2003-10)	8
John Henderson (2002-09)	8
Joe Zelenka (2001-08)	8
Kyle Brady (1999-2006)	8
Tony Brackens (1996-2003)	8
Tony Boselli (1995-2001)	8
Mike Hollis (1995-2001)	8

GAMES PLAYED	
Brad Meester (2000-13)	209
Jimmy Smith (1995-2005)	171
Josh Scobee (2004-14)	168
MARCEDES LEWIS (2006-16)	153
Fred Taylor (1998-2008)	140
Rob Meier (2000-08)	138
Rashean Mathis (2003-12)	137
Joe Zelenka (2001-08)	128
Daryl Smith (2004-12)	126
John Henderson (2002-09)	124

CONSECUTIVE GAMES PLAYED	
Joe Zelenka (2001-08)	128
Josh Scobee (2007-14)	119
Tyson Alualu (2010-15)	96
Bryan Barker (1995-2000)	96
Brad Meester (2000-05)	92
Brad Meester (2008-13)	89
Jimmy Smith (1995-2000)	88
Marcus Stroud (2001-06)	86
John Henderson (2002-06)	82
Mike Hollis (1995-2000)	82

GAMES STARTED	
Brad Meester (2000-13)	209
Jimmy Smith (1995-2005)	150
Fred Taylor (1998-2008)	136
MARCEDES LEWIS (2006-16)	138
Rashean Mathis (2003-12)	129
Daryl Smith (2004-12)	124
John Henderson (2002-09)	120
Mark Brunell (1995-2003)	117
Donovin Darius (1998-2006)	115
Kyle Brady (1999-2006)	110

CONSECUTIVE GAMES STARTED	
Brad Meester (Sept. 3, 2000-Dec. 4, 2005)	92
Brad Meester (Oct. 26, 2008-Dec. 22, 2013)	89
Rashean Mathis (Sept. 7, 2003-Nov. 25, 2007)	74
Vince Manuwai (Nov. 30, 2003-Dec. 23, 2007)	68
Marcus Stroud (Sept. 8, 2002-Oct. 1, 2006)	68
Tyson Alualu (Sept. 12, 2011-Dec. 29, 2013)	64
Maurice Williams (Sept. 7, 2003-Dec. 31, 2006)	64
Chris Naeole (Sept. 8, 2002-Dec. 24, 2005)	63
Uche Nwaneri (Oct. 4, 2009-Dec. 23, 2012)	60
Kevin Hardy (Dec. 21, 1997-Nov. 18, 2001)	58

SCORING

POINTS	
Josh Scobee (2004-14)	1,022
Mike Hollis (1995-2001)	764
Maurice Jones-Drew (2006-13)	486
Fred Taylor (1998-2008)	424
Jimmy Smith (1995-2005)	418
James Stewart (1995-99)	228
Keenan McCardell (1996-2001)	190
MARCEDES LEWIS (2006-16)	168
JASON MYERS (2015-16)	166
Stacey Mack (1999-2002)	120

CONSECUTIVE GAMES SCORING	
Mike Hollis (Dec. 24, 1995-Sept. 10, 2000)	67
Josh Scobee (Jan. 2, 2005-Oct. 4, 2009)	61
Josh Scobee (Oct. 18, 2009-Oct. 28, 2012)	50
Josh Scobee (Sept. 15, 2013-Dec. 28, 2014)	31
Mike Hollis (Oct. 16, 2000-Dec. 30, 2001)	25
JASON MYERS (Sept. 13, 2015-Nov. 13, 2016)	25
Seth Marler (Sept. 7, 2003-Dec. 28, 2003)	16
Josh Scobee (Sept. 12-Dec. 19, 2004)	14
Mike Hollis (Sept. 3-Dec. 10, 1995)	14
<i>Several players tied</i>	8

TOUCHDOWNS	
Maurice Jones-Drew (2006-13)	81
Fred Taylor (1998-2008)	70
Jimmy Smith (1995-2005)	69
James Stewart (1995-99)	38
Keenan McCardell (1996-2001)	30
MARCEDES LEWIS (2006-16)	28
ALLEN ROBINSON (2014-16)	21
Stacey Mack (1999-2002)	20
ALLEN HURNS (2014-16)	18
Reggie Williams (2004-08)	18
David Garrard (2002-10)	17

CONSECUTIVE GAMES SCORING TD	
Fred Taylor (Sept. 20-Nov. 22, 1998)	8
Maurice Jones-Drew (Nov. 12-Dec. 31, 2006)	8
Allen Hurns (Sept. 27-Nov. 15, 2015)	7
Fred Taylor (Nov. 12-Dec. 23, 2000)	7
Allen Robinson (Nov. 29-Dec. 27, 2015)	5
Maurice Jones-Drew (Oct. 18-Nov. 22, 2009)	5
Maurice Jones-Drew (Nov. 4-Dec. 2, 2007)	5
Julius Thomas (Nov. 19-Dec. 13, 2015)	4
Mercedes Lewis (Dec. 1-22, 2013)	4
<i>Several players tied</i>	4

FIELD GOALS MADE	
Josh Scobee (2004-14)	235
Mike Hollis (1995-2001)	175
JASON MYERS (2015-16)	39
Seth Marler (2003)	20
John Carney (2007)	9
Tim Seder (2002)	8
Danny Boyd (2002)	5
Hayden Epstein (2002)	5
Steve Lindsey (1999-2000)	5
Richie Cunningham (2002)	1

CONSECUTIVE FIELD GOALS MADE	
Josh Scobee (Nov. 27, 2011-Nov. 4, 2012)	20
Mike Hollis (Nov. 1, 1998-Sept. 19, 1999)	20
Jason Myers (Nov. 15, 2015-Sept. 11, 2016)	16
Mike Hollis (Oct. 12-Nov. 30, 1997)	16
Josh Scobee (Sept. 11-Nov. 13, 2011)	15
Josh Scobee (Oct. 1-Nov. 26, 2006)	15
Josh Scobee (Dec. 23, 2012-Nov. 10, 2013)	14
Josh Scobee (Sept. 12-Nov. 14, 2010)	14
Mike Hollis (Sept. 3-Oct. 29, 2000)	13

CONSECUTIVE GAMES SCORING FG	
Josh Scobee (Nov. 14, 2010-Oct. 24, 2011)	15
Josh Scobee (Oct. 29, 2006-Dec. 16, 2007)	13
Mike Hollis (Sept. 12-Nov. 21, 1999)	10
Josh Scobee (Nov. 24, 2013-Sept. 21, 2014)	9
Josh Scobee (Sept. 15-Nov. 10, 2013)	8
Josh Scobee (Jan. 3-Oct. 24, 2010)	8
Josh Scobee (Nov. 13, 2005-Jan. 1, 2006)	8
Seth Marler (Sept. 7-Nov. 2, 2003)	8
Mike Hollis (Dec. 24, 1995-Oct. 13, 1996)	8

FIELD GOAL PERCENTAGE (MIN. 25 FGA)	
JASON MYERS (2015-16)	84.8
Josh Scobee (2004-14)	80.8
Mike Hollis (1995-2001)	80.6
Seth Marler (2003)	60.6

LONGEST FIELD GOALS	
Josh Scobee (Oct. 3, 2010 vs. Ind.)	59
JASON MYERS (Sept. 20, 2015 vs. Mia.)	58
Josh Scobee (Dec. 15, 2013 vs. Buf.)	55
Josh Scobee (Sept. 18, 2011 at NYJ)	55
JASON MYERS (Nov. 13, 2016 vs. Hou.)	54
Josh Scobee (Oct. 24, 2011 vs. Bal.)	54

EXTRA-POINT PERCENTAGE (MIN. 25 XPA)	
Seth Marler (2003)	100.0
Mike Hollis (1995-2001)	98.8
Josh Scobee (2004-14)	98.4
JASON MYERS (2015-16)	87.3

EXTRA POINTS MADE	
Josh Scobee (2004-14)	317
Mike Hollis (1995-2001)	239
JASON MYERS (2015-16)	48
Seth Marler (2003)	30
John Carney (2007)	20
Hayden Epstein (2002)	13
Tim Seder (2002)	11
Danny Boyd (2002)	7
Steve Lindsey (1999-2000)	5
Richie Cunningham (2002)	2

CONSECUTIVE EXTRA POINTS MADE	
Mike Hollis (Oct. 22, 1995-Dec. 9, 2001)	220
Josh Scobee (Nov. 8, 2009-Jan. 1, 2012)	82
Josh Scobee (Sept. 12, 2004-Jan. 1, 2006)	59
Josh Scobee (Dec. 16, 2007-Nov. 1, 2009)	58
Josh Scobee (Sept. 10, 2006-Dec. 16, 2007)	55
Josh Scobee (Sept. 16, 2012-Dec. 22, 2013)	39
Seth Marler (Sept. 7-Dec. 28, 2003)	30

CAREER RECORDS


PASSING

PASSING YARDS

Mark Brunell (1995-2003)	25,698
David Garrard (2002-10).....	16,003
BLAKE BORTLES (2014-16).....	9,757
Byron Leftwich (2003-06)	9,042
CHAD HENNE (2012-16).....	5,817
Blaine Gabbert (2011-13).....	4,357
Quinn Gray (2005-07).....	1,252
Steve Beuerlein (1995).....	952
Jonathan Quinn (1998-2001).....	748
Jamie Martin (1998-2000).....	662

CONSECUTIVE PASS COMPLETIONS

David Garrard (Nov. 14-21, 2010)	17
Byron Leftwich (Oct. 17-24, 2004)	15
Mark Brunell (Sept. 7, 2003 at Car.).....	13
Mark Brunell (Oct. 6, 1996 at N.O.).....	13



LONGEST PASS COMPLETIONS

BLAKE BORTLES (Dec. 27, 2015 at N.O.)	90t
Byron Leftwich (Sept. 28, 2003 at Hou.)	84t
CHAD HENNE (Nov. 18, 2012 at Hou.)	81t
BLAKE BORTLES (Dec. 13, 2015 vs. Ind.)	80t
Blaine Gabbert (Sept. 23, 2012 at Ind.)	80t
Quinn Gray (Nov. 4, 2007 at N.O.)	80t
Mark Brunell (Sept. 15, 2002 at K.C.).....	79t
Mark Brunell (Nov. 1, 1998 at Bal.).....	78t
David Garrard (Nov. 21, 2010 vs. Cle.).....	75
Mark Brunell (Nov. 9, 1997 vs. K.C.).....	75

AVG. GAIN PER ATTEMPT (MIN. 200 ATTEMPTS)

Mark Brunell (1995-2003)	7.11
David Garrard (2002-10).....	7.02
Quinn Gray (2005-07).....	6.96
Byron Leftwich (2003-06)	6.73
Steve Beuerlein (1995).....	6.70
BLAKE BORTLES (2014-16).....	6.68
CHAD HENNE (2012-15).....	6.54
Jonathan Quinn (1998-2001).....	5.98
Blaine Gabbert (2011-13).....	5.61

PASS ATTEMPTS

Mark Brunell (1995-2003)	3,616
David Garrard (2002-10).....	2,281
BLAKE BORTLES (2014-16).....	1,461
Byron Leftwich (2003-06)	1,344
CHAD HENNE (2012-16).....	889
Blaine Gabbert (2011-13).....	777
Quinn Gray (2005-07).....	180
Steve Beuerlein (1995).....	142
Jonathan Quinn (1998-2001).....	125
Jay Fiedler (1999).....	94

TOUCHDOWN PASSES

Mark Brunell (1995-2003)	144
David Garrard (2002-10).....	89
BLAKE BORTLES (2014-16).....	62
Byron Leftwich (2003-06)	51
CHAD HENNE (2012-16).....	27
Blaine Gabbert (2011-13).....	22
Quinn Gray (2005-07).....	12
Jamie Martin (1998-2000).....	4
Steve Beuerlein (1995).....	4
Jonathan Quinn (1998-2001).....	3

INTERCEPTIONS THROWN

Mark Brunell (1995-2003)	86
David Garrard (2002-10).....	54
BLAKE BORTLES (2014-16).....	46
Byron Leftwich (2003-06)	36
CHAD HENNE (2012-16).....	26
Blaine Gabbert (2011-13).....	24
Steve Beuerlein (1995).....	7
Quinn Gray (2005-07).....	5
Luke McCown (2009-11).....	4
Jonathan Quinn (1998-2001).....	4

INTERCEPTION % (MIN. 125 ATTEMPTS)

David Garrard (2002-10).....	2.37
Mark Brunell (1995-2003)	2.38
Byron Leftwich (2003-06)	2.68
Quinn Gray (2005-07).....	2.78
CHAD HENNE (2012-16).....	2.92
Blaine Gabbert (2011-13).....	3.09
Jonathan Quinn (1998-2001).....	3.20

LONGEST PASSING TOUCHDOWNS

BLAKE BORTLES (Dec. 27, 2015 at N.O.)	90
Byron Leftwich (Sept. 28, 2003 at Hou.)	84
CHAD HENNE (Nov. 18, 2012 at Hou.)	81
BLAKE BORTLES (Dec. 13, 2015 vs. Ind.)	80
Blaine Gabbert (Sept. 23, 2012 at Ind.)	80
Quinn Gray (Nov. 4, 2007 at N.O.)	80
Mark Brunell (Sept. 15, 2002 at K.C.).....	79
Mark Brunell (Nov. 1, 1998 at Bal.).....	78
Blaine Gabbert (Oct. 9, 2011 vs. Cin.).....	74

300-YARD PASSING GAMES

Mark Brunell (1995-2003)	22
BLAKE BORTLES (2014-16).....	10
David Garrard (2002-10).....	6
CHAD HENNE (2012-16).....	6
Byron Leftwich (2003-06)	5
Quinn Gray (2003-07).....	2

400-YARD PASSING GAMES

Mark Brunell (1995-2003)	2
--------------------------------	---

PASS COMPLETIONS

Mark Brunell (1995-2003)	2,184
David Garrard (2002-10).....	1,406
BLAKE BORTLES (2014-16).....	863
Byron Leftwich (2003-06)	789
CHAD HENNE (2012-16).....	513
Blaine Gabbert (2011-13).....	414
Quinn Gray (2005-07).....	101
Steve Beuerlein (1995).....	71
Jonathan Quinn (1998-2001).....	66
Jay Fiedler (1999).....	61

CONSECUTIVE GAMES WITH TD PASS

Blake Bortles (Sept. 13-Dec. 27, 2015).....	15
Mark Brunell (Oct. 7, 2001-Sept. 15, 2002).....	14
Byron Leftwich (Nov. 30, 2003-Oct. 24, 2004).....	12
Mark Brunell (Oct. 22-Dec. 23, 2000).....	9
Blake Bortles (Sept. 11-Nov. 13, 2016).....	9
David Garrard (Dec. 17, 2006-Oct. 14, 2007).....	8
Byron Leftwich (Sept. 25-Nov. 20, 2005)	8
Mark Brunell (Oct. 19-Dec. 7, 1997).....	8
Mark Brunell (Sept. 17-Nov. 12, 1995).....	8
<i>Two players tied</i>	7

CONSECUTIVE GAMES WITH NO INTs

David Garrard (Sept. 9-Nov. 25, 2007).....	8
David Garrard (Dec. 11, 2005-Nov. 5, 2006)	6
Mark Brunell (Oct. 11-Nov. 14, 1999)	5
Mark Brunell (Dec. 1, 1996-Sept. 22, 1997)	5
<i>Several players tied</i>	4

CONSECUTIVE PASSES WITH NO INTs

David Garrard (Sept. 9-Nov. 25, 2007).....	209
David Garrard (Dec. 4, 2005-Nov. 12, 2006)	175
Mark Brunell (Nov. 24, 1996-Sept. 28, 1997).....	172
David Garrard (Nov. 22-Dec. 17, 2009)	155
Mark Brunell (Oct. 3-Nov. 21, 1999).....	148

PASSER RATING (MIN. 200 ATTEMPTS)

David Garrard (2002-10).....	85.8
Mark Brunell (1995-2003)	85.4
Byron Leftwich (2003-06)	80.5
BLAKE BORTLES (2014-16).....	80.2
CHAD HENNE (2012-16).....	75.4
Blaine Gabbert (2011-13).....	66.4

COMPLETION % (MIN. 125 ATTEMPTS)

David Garrard (2002-10).....	61.64
Mark Brunell (1995-2003)	60.40
BLAKE BORTLES (2014-16).....	59.07
Byron Leftwich (2003-06)	58.71
CHAD HENNE (2012-16).....	57.71
Quinn Gray (2005-07).....	56.11
Blaine Gabbert (2011-13).....	53.28
Jonathan Quinn (1998-2001).....	52.80
Steve Beuerlein (1995).....	50.00



CAREER RECORDS

RUSHING

RUSHING YARDS

Fred Taylor (1998-2008).....	11,271
Maurice Jones-Drew (2006-13).....	8,071
James Stewart (1995-99).....	2,951
Mark Brunell (1995-2003).....	2,219
David Garrard (2002-10).....	1,746
Stacey Mack (1999-2002).....	1,498
Natrone Means (1996-97).....	1,330
T.J. YELDON (2015-16).....	1,025
Rashad Jennings (2009-12).....	944
DENARD ROBINSON (2013-16).....	928

RUSHING ATTEMPTS

Fred Taylor (1998-2008).....	2,428
Maurice Jones-Drew (2006-13).....	1,804
James Stewart (1995-99).....	765
Mark Brunell (1995-2003).....	429
Natrone Means (1996-97).....	396
David Garrard (2002-10).....	380
Stacey Mack (1999-2002).....	372
Greg Jones (2004-12).....	270
T.J. YELDON (2015-16).....	252
DENARD ROBINSON (2013-16).....	226

RUSHING TOUCHDOWNS

Maurice Jones-Drew (2006-13).....	68
Fred Taylor (1998-2008).....	62
James Stewart (1995-99).....	33
Stacey Mack (1999-2002).....	19
David Garrard (2002-10).....	17
Mark Brunell (1995-2003).....	14
Natrone Means (1996-97).....	11
Greg Jones (2004-12).....	10
Byron Leftwich (2003-06).....	8
<i>Several players tied.....</i>	<i>7</i>

CONSECUTIVE GAMES WITH RUSHING TD

Maurice Jones-Drew (Nov. 12-Dec. 31, 2006).....	8
Maurice Jones-Drew (Oct. 18-Nov. 22, 2009).....	5
Maurice Jones-Drew (Nov. 11-Dec. 2, 2007).....	4
Fred Taylor (Dec. 3-23, 2000).....	4
Fred Taylor (Dec. 13, 1999-Jan. 2, 2000).....	4
James Stewart (Nov. 21-Dec. 13, 1999).....	4
Fred Taylor (Nov. 1-22, 1998).....	4
Natrone Means (Nov. 9-30, 1997).....	4

RUSHING AVERAGE (MIN. 100 ATTEMPTS)

BLAKE BORTLES (2014-16).....	6.52
Mark Brunell (1995-2003).....	5.17
Fred Taylor (1998-2008).....	4.64
David Garrard (2002-10).....	4.59
Maurice Jones-Drew (2006-13).....	4.47
Rashad Jennings (2009-12).....	4.21
DENARD ROBINSON (2013-16).....	4.11
Jordan Todman (2012-14).....	4.05
Stacey Mack (1999-2002).....	4.03
T.J. YELDON (2015-16).....	3.94

200-YARD RUSHING GAMES

Fred Taylor (1998-2008).....	1
------------------------------	---

100-YARD RUSHING GAMES

Fred Taylor (1998-2008).....	47
Maurice Jones-Drew (2006-13).....	27
James Stewart (1995-99).....	6
Stacey Mack (1999-2002).....	3
T.J. YELDON (2015-16).....	2
DENARD ROBINSON (2013-16).....	2
Rashad Jennings (2009-12).....	2
Greg Jones (2004-12).....	2

LONGEST RUNS FROM SCRIMMAGE

Maurice Jones-Drew (Nov. 1, 2009 at Ten.).....	80t
Fred Taylor (Dec. 9, 2007 vs. Car.).....	80t
Maurice Jones-Drew (Nov. 1, 2009 at Ten.).....	79t
Fred Taylor (Oct. 12, 1998 vs. Mia.).....	77t
Fred Taylor (Oct. 14, 2007 vs. Hou.).....	76
Fred Taylor (Dec. 10, 2006 vs. Ind.).....	76
Rashad Jennings (Dec. 12, 2010 vs. Oak.).....	74t
Maurice Jones-Drew (Dec. 24, 2006 vs. N.E.).....	74t

CONSECUTIVE 100-YARD GAMES

Fred Taylor (Oct. 16-Dec. 17, 2000).....	9
Maurice Jones-Drew (Oct. 31-Dec. 12, 2010).....	6
Fred Taylor (Nov. 25-Dec. 23, 2007).....	5
Maurice Jones-Drew (Dec. 15, 2011-Jan. 1, 2012).....	3
Fred Taylor (Nov. 14-28, 2004).....	3
Fred Taylor (Nov. 23-Dec. 7, 2003).....	3
Stacey Mack (Dec. 16-30, 2001).....	3

LONGEST RUSHING TDs

Maurice Jones-Drew (Nov. 1, 2009 at Ten.).....	80
Fred Taylor (Dec. 9, 2007 vs. Car.).....	80
Maurice Jones-Drew (Nov. 1, 2009 at Ten.).....	79
Fred Taylor (Oct. 12, 1998 vs. Mia.).....	77
Rashad Jennings (Dec. 12, 2010 vs. Oak.).....	74
Maurice Jones-Drew (Dec. 24, 2006 vs. N.E.).....	74
Fred Taylor (Oct. 30, 2005 at STL).....	71



RECEIVING

RECEPTIONS

Jimmy Smith (1995-2005).....	862
Keenan McCardell (1996-2001).....	499
MARCEDES LEWIS (2006-16).....	449
Maurice Jones-Drew (2006-13).....	335
Fred Taylor (1998-2008).....	286
Kyle Brady (1999-2006).....	241
Pete Mitchell (1995-2002).....	191
Reggie Williams (2004-08).....	189
Cecil Shorts III (2011-14).....	176
Mike Thomas (2009-12).....	171

RECEIVING YARDS

Jimmy Smith (1995-2005).....	12,287
Keenan McCardell (1996-2001).....	6,393
MARCEDES LEWIS (2006-16).....	4,168
Maurice Jones-Drew (2006-13).....	2,873
Kyle Brady (1999-2006).....	2,500
ALLEN ROBINSON (2014-16).....	2,497
Fred Taylor (1998-2008).....	2,361
Cecil Shorts III (2011-14).....	2,343
Reggie Williams (2004-08).....	2,322
Matt Jones (2005-08).....	2,153

RECEIVING TOUCHDOWNS

Jimmy Smith (1995-2005).....	67
Keenan McCardell (1996-2001).....	30
MARCEDES LEWIS (2006-16).....	28
ALLEN ROBINSON (2014-16).....	21
ALLEN HURNS (2014-16).....	18
Reggie Williams (2004-08).....	18
Ernest Wilford (2004-10).....	15
Matt Jones (2005-08).....	15
Mike Sims-Walker (2008-11).....	14
Kyle Brady (1999-2006).....	13

CONSECUTIVE GAMES WITH RECEPTION

Jimmy Smith (Oct. 29, 1995-Dec. 17, 2000).....	86
Jimmy Smith (Sept. 9, 2001-Jan. 1, 2006).....	76
Maurice Jones-Drew (Dec. 10, 2006-Dec. 19, 2010).....	65
Keenan McCardell (Dec. 28, 1998-Jan. 6, 2002).....	49
Keenan McCardell (Sept. 1, 1996-Dec. 13, 1998).....	45
ALLEN HURNS (Sept. 7, 2014-Oct. 27, 2016).....	38
Marcedes Lewis (Sept. 12, 2010-Sept. 9, 2012).....	32
Ernest Wilford (Dec. 26, 2004-Dec. 3, 2006).....	30
Kyle Brady (Sept. 12, 1999-Sept. 9, 2001).....	30

CONSECUTIVE GAMES WITH REC. TD

Allen Hurns (Sept. 27-Nov. 15, 2015).....	7
Allen Robinson (Nov. 29-Dec. 27, 2015).....	5
Julius Thomas (Nov. 19-Dec. 13, 2015).....	4
Marcedes Lewis (Dec. 1-22, 2013).....	4
Cecil Shorts III (Nov. 8-Dec. 2, 2012).....	4
Reggie Williams (Dec. 9-30, 2007).....	4
<i>Several players tied.....</i>	<i>3</i>

YARDS PER RECEPTION (MIN. 100 RECEPTIONS)

ALLEN HURNS (2014-16).....	14.62
Jimmy Smith (1995-2005).....	14.25
ALLEN ROBINSON (2014-16).....	14.19
Ernest Wilford (2004-10).....	13.86
Mike Sims-Walker (2008-11).....	13.49
Cecil Shorts III (2011-14).....	13.31
Matt Jones (2005-08).....	12.97
Keenan McCardell (1996-2001).....	12.81
Willie Jackson (1995-97).....	12.44

*An active streak

CAREER RECORDS

RECEIVING



200-YARD RECEIVING GAMES

Jimmy Smith (1995-2005).....2

100-YARD RECEIVING GAMES

Jimmy Smith (1995-2005).....46
 Keenan McCardell (1996-2001).....19
ALLEN HURNS (2014-16).....7
 Cecil Shorts III (2011-14).....7
ALLEN ROBINSON (2014-16).....7
 Matt Jones (2005-08).....6
 Mike Sims-Walker (2008-10).....6
 Justin Blackmon (2012-13).....3
Several players tied.....2

LONGEST RECEPTIONS

Allen Robinson (Dec. 27, 2015 at N.O.).....90t
 Troy Edwards (Sept. 28, 2003 at Hou.).....84t
 Justin Blackmon (Nov. 18, 2012 at Hou.).....81t
 Allen Hurns (Dec. 13, 2015 vs. Ind.).....80t
 Cecil Shorts III (Sept. 23, 2012 at Ind.).....80t
 Reggie Williams (Nov. 4, 2007 at N.O.).....80t
 Patrick Johnson (Sept. 15, 2002 at K.C.).....79t

CONSECUTIVE 100-YARD GAMES

Jimmy Smith (Oct. 24-Nov. 14, 2004).....3
 Jimmy Smith (Dec. 19, 1999-Jan. 2, 2000).....3
 Jimmy Smith (Nov. 21-Dec. 2, 1999).....3
 Jimmy Smith (Sept. 12-26, 1999).....3
 Jimmy Smith (Nov. 29-Dec. 13, 1998).....3
 Jimmy Smith (Nov. 9-23, 1997).....3
 Jimmy Smith (Aug. 31-Sept. 22, 1997).....3
Several players tied.....2

LONGEST RECEIVING TDs

Allen Robinson (Dec. 27, 2015 at N.O.).....90
 Troy Edwards (Sept. 28, 2003 at Hou.).....84
 Justin Blackmon (Nov. 18, 2012 at Hou.).....81
 Allen Hurns (Dec. 13, 2015 vs. Ind.).....80
 Cecil Shorts III (Sept. 23, 2012 at Ind.).....80
 Reggie Williams (Nov. 4, 2007 at N.O.).....80
 Patrick Johnson (Sept. 15, 2002 at K.C.).....79
 Fred Taylor (Nov. 1, 1998 at Bal.).....78
 Jason Hill (Oct. 9, 2011 vs. Cin.).....74

YARDAGE

SCRIMMAGE YARDS

Fred Taylor (1998-2008).....13,632
 Jimmy Smith (1995-2005).....12,286
 Maurice Jones-Drew (2006-13).....10,944
 Keenan McCardell (1996-2001).....6,393
MARCEDES LEWIS (2006-16).....4,168
 James Stewart (1995-99).....3,804
 Kyle Brady (1999-2006).....2,500
ALLEN ROBINSON (2014-16).....2,497
 Reggie Williams (2004-08).....2,366
 Cecil Shorts III (2011-14).....2,339

ALL-PURPOSE YARDS

Fred Taylor (1998-2008).....13,640
 Maurice Jones-Drew (2006-13).....13,110
 Jimmy Smith (1995-2005).....12,875
 Keenan McCardell (1996-2001).....6,499
MARCEDES LEWIS (2006-16).....4,168
 James Stewart (1995-99).....3,793
 Reggie Barlow (1996-2000).....3,687
 Mike Thomas (2009-12).....3,276
 Kyle Brady (1999-2006).....2,567
 Jordan Todman (2012-14).....2,526

PUNTING

PUNTS

Bryan Barker (1995-2000).....456
 Chris Hanson (2001-06).....424
 Bryan Anger (2012-15).....360
 Adam Podlesh (2007-10).....229
 Nick Harris (2011).....72
 Mark Royals (2003).....45
BRAD NORTMAN (2016).....40
 Matt Turk (2011).....27
 Steve Weatherford (2008).....21

PUNT YARDS

Bryan Barker (1995-2000).....19,849
 Chris Hanson (2001-06).....18,190
 Bryan Anger (2012-15).....16,855
 Adam Podlesh (2007-10).....9,751
 Nick Harris (2011).....3,075
 Mark Royals (2003).....1,852
BRAD NORTMAN (2016).....1,893
 Matt Turk (2011).....1,072
 Steve Weatherford (2008).....915

GROSS AVERAGE (MIN. 100 PUNTS)

Bryan Anger (2012-15).....46.8
 Bryan Barker (1995-2000).....43.5
 Chris Hanson (2001-06).....42.9
 Adam Podlesh (2007-10).....42.5

NET AVERAGE (MIN. 100 PUNTS)

Bryan Anger (2012-15).....40.5
 Adam Podlesh (2007-10).....37.8
 Bryan Barker (1995-2000).....37.2
 Chris Hanson (2001-06).....35.9

LONGEST PUNTS

Bryan Barker (Oct. 11, 1999 at N.Y. Jets).....83
BRAD NORTMAN (OCT. 2, 2016 VS. IND.).....78
 Adam Podlesh (Oct. 28, 2007 at T.B.).....76
 Chris Hanson (Nov. 20, 2005 at Ten.).....74
 Bryan Anger (Oct. 4, 2012 vs. Det.).....73
 Bryan Anger (Dec. 14, 2014 at Bal.).....69
 Chris Hanson (Sept. 12, 2004 at Buf.).....69
BRAD NORTMAN (SEPT. 11, 2016 VS. G.B.).....67
 Bryan Anger (Nov. 30, 2014 vs. N.Y. Giants).....66
 Bryan Anger (Sept. 23, 2012 at Ind.).....66
 Bryan Anger (Dec. 23, 2012 vs. N.E.).....65
 Bryan Anger (Nov. 25, 2012 vs. Ten.).....65
 Bryan Anger (Oct. 7, 2012 vs. Chi.).....65
 Matt Turk (Sept. 11, 2011 vs. Ten.).....65
 Bryan Barker (Oct. 1, 2000 vs. Pit.).....65

INSIDE THE 20 (MIN. 100 PUNTS)

Bryan Barker (1995-2000).....151
 Chris Hanson (2001-06).....136
 Bryan Anger (2011-15).....113
 Adam Podlesh (2007-10).....75



CONSECUTIVE PUNTS WITHOUT BLOCK

Bryan Barker (1995-2000).....456
 Adam Podlesh (2007-10).....229
 Chris Hanson (2001-03).....168

TOUCHBACKS (MIN. 100 PUNTS)

Adam Podlesh (2007-10).....19
 Bryan Anger (2012-15).....27
 Bryan Barker (1995-2000).....43
 Chris Hanson (2001-06).....50

CAREER RECORDS

RETURNS

KICKOFF RETURNS

Maurice Jones-Drew (2006-13).....	79
Deji Karim (2010-11).....	77
Brian Witherspoon (2008-09).....	76
Reggie Barlow (1996-2000).....	70
Jordan Todman (2012-14).....	68
Willie Jackson (1995-97).....	58
David Allen (2003-04).....	52
Derrick Wimbush (2005-06).....	47
Elvis Joseph (2001-02).....	44
Shyrone Stith (2000).....	33

LONGEST KICKOFF RETURNS

Maurice Jones-Drew (Nov. 4, 2007 at N.O.).....	100t
Alvis Whitted (Dec. 26, 1999 at Ten.).....	98t
Elvis Joseph (Nov. 18, 2001 at Pit.).....	85t
Maurice Jones-Drew (Dec. 10, 2006 vs. Ind.).....	93t
Reggie Barlow (Dec. 7, 1997 vs. N.E.).....	92t

PUNT RETURN YARDS

Reggie Barlow (1996-2000).....	1,581
Alvin Pearman (2005-08).....	693
Mike Thomas (2009-12).....	620
David Allen (2003-04).....	468
RASHAD GREENE (2015-16).....	407
Ace Sanders (2013-14).....	367
Chris Hudson (1995-98).....	348
Damon Gibson (2001-02).....	333
Bobby Shaw (2002).....	310
Jermaine Lewis (2003-04).....	272



KICKOFF RETURN YARDS

Maurice Jones-Drew (2006-12).....	2,054
Deji Karim (2010-11).....	1,900
Brian Witherspoon (2008-09).....	1,818
Jordan Todman (2012-14).....	1,762
Reggie Barlow (1996-2000).....	1,634
Willie Jackson (1995-97).....	1,206
Derrick Wimbush (2005-06).....	1,136
David Allen (2003-04).....	1,041
Elvis Joseph (2001-02).....	990
Shyrone Stith (2000).....	785

KICK RETURN AVERAGE (MIN. 50 RETURNS)

Maurice Jones-Drew (2006-13).....	26.00
Jordan Todman (2012-14).....	25.91
Deji Karim (2010-11).....	24.68
Brian Witherspoon (2008-09).....	23.92
Reggie Barlow (1996-2000).....	23.34
Willie Jackson (1995-97).....	20.79
David Allen (2003-04).....	20.02

PUNT RETURN AVERAGE (MIN. 25 RETURNS)

Bobby Shaw (2002).....	12.40
RASHAD GREENE (2015-16).....	12.33
David Allen (2003-04).....	11.14
Chris Hudson (1995-98).....	10.88
Reggie Barlow (1996-2000).....	10.83
Jermaine Lewis (2003-04).....	9.71
Alvin Pearman (2005-08).....	8.56
Damon Gibson (2001-02).....	8.54
Mike Thomas (2009-12).....	8.27
Dennis Northcutt (2007-08).....	8.19

PUNT RETURN TOUCHDOWNS

Reggie Barlow (1996-2000).....	2
RASHAD GREENE (2015-16).....	1
Mike Thomas (2009-12).....	1
Bobby Shaw (2002).....	1

KICKOFF RETURN TOUCHDOWNS

Maurice Jones-Drew (2006-11).....	2
Derrick Wimbush (2005-06).....	1
Jimmy Smith (1995-2005).....	1
Elvis Joseph (2001-02).....	1
Alvis Whitted (1998-2001).....	1
Reggie Barlow (1996-2000).....	1



PUNT RETURNS

Reggie Barlow (1996-2000).....	146
Alvin Pearman (2005-08).....	81
Mike Thomas (2009-12).....	75
Ace Sanders (2013-14).....	57
David Allen (2003-04).....	42
Damon Gibson (2001-02).....	39
RASHAD GREENE (2015-16).....	33
Chris Hudson (1995-98).....	32
Dennis Northcutt (2007-08).....	31
Jermaine Lewis (2003-04).....	28
Bobby Shaw (2002).....	25

LONGEST PUNT RETURNS

Reggie Barlow (Sept. 13, 1998 vs. K.C.).....	85t
Mike Thomas (Dec. 18, 2010 at Ind.).....	78t
Reggie Barlow (Nov. 21, 1999 vs. N.O.).....	74t
RASHAD GREENE (Dec. 13, 2015 vs. Ind.).....	73t
Bobby Shaw (Oct. 6, 2002 vs. Phi.).....	69t
Rashad Greene (Nov. 19, 2015 vs. Ten.).....	63
Chris Hudson (Oct. 6, 1996 at N.O.).....	60

DEFENSE

INTERCEPTIONS

Rashean Mathis (2003-12).....	30
Aaron Beasley (1996-2001).....	15
Donovin Darius (1998-2006).....	14
Derek Cox (2009-12).....	12
PAUL POSLUSZNY (2011-16).....	11
Mike Peterson (2003-08).....	8
Chris Hudson (1995-98).....	8
Reggie Nelson (2007-09).....	7
Deon Grant (2004-06).....	7
Marlon McCree (2001-03).....	7
Jason Craft (1999-2003).....	7

LONGEST INTERCEPTION RETURNS

Aaron Beasley (Sept. 12, 1999 vs. S.F.).....	93t
Rashean Mathis (Oct. 5, 2008 vs. Pit.).....	72t
Rashean Mathis (Sept. 21, 2008 at Ind.).....	61t
Paul Posluszny (Oct. 13, 2013 at Den.).....	59t
Dwayne Gratz (Dec. 28, 2014 at Hou.).....	55t
Rashean Mathis (Nov. 5, 2006 vs. Ten.).....	55
Scott Starks (Nov. 5, 2006 vs. Ten.).....	55t

CONSECUTIVE GAMES WITH INT

Brian Williams (Oct. 14-Nov. 11, 2007).....	3
Geno Hayes (Dec. 5-15, 2013).....	2
Derek Cox (Oct. 7-21, 2012).....	2
Morgan Trent (Dec. 24, 2011-Jan. 1, 2012).....	2
Rashean Mathis (Dec. 31, 2006-Sept. 9, 2007).....	2
Gerald Sensabaugh (Dec. 3-10, 2006).....	2
Rashean Mathis (Sept. 10-18, 2006).....	2
Rashean Mathis (Oct. 16-30, 2005).....	2
Donovin Darius (Nov. 21-28, 2004).....	2
Mike Peterson (Nov. 23-30, 2003).....	2
Marlon McCree (Dec. 1-8, 2002).....	2
Marlon McCree (Nov. 10-17, 2002).....	2
Donovin Darius (Oct. 31-Nov. 7, 1999).....	2
Chris Hudson (Sept. 20-27, 1998).....	2
Chris Hudson (Nov. 2-9, 1997).....	2
James Williams (Nov. 26-Dec. 3, 1995).....	2

INTs RETURNED FOR TOUCHDOWN

Rashean Mathis (2003-12).....	3
Aaron Beasley (1996-2001).....	2
Several players tied.....	1



CAREER RECORDS

DEFENSE

SACKS

Tony Brackens (1996-2003)	55.0
Joel Smeenge (1995-2000).....	34.0
John Henderson (2002-09).....	29.0
Paul Spicer (2001-08).....	28.5
Kevin Hardy (1996-2001)	28.5
Gary Walker (1999-2001).....	22.5
Marcus Stroud (2001-07).....	22.0

CONSECUTIVE GAMES WITH SACK

Tony Brackens (Nov. 11-Dec. 30, 2001).....	8
YANNICK NGAKOUÉ (SEPT. 18-OCT. 16, 2016).....	4
Gary Walker (Oct. 18-Nov. 11, 2001)	4
Tony Brackens (Nov. 28-Dec. 19, 1999).....	4
Kevin Hardy (Oct. 11-Nov. 7, 1999).....	4
Tony Brackens (Sept. 22-Oct. 12, 1997).....	4

TACKLES

Daryl Smith (2004-12).....	1,089
PAUL POSLUSZNY (2011-16)	865
Donovin Darius (1998-2006).....	858
Mike Peterson (2003-08).....	837
Kevin Hardy (1996-2001)	789
John Henderson (2002-09).....	563
Rashean Mathis (2003-12).....	554
Akin Ayodele (2002-05).....	489

TAKEAWAYS

Rashean Mathis (2003-12).....	35
Donovin Darius (1998-2006).....	20
Tony Brackens (1996-2003).....	18
Aaron Beasley (1996-2001)	18



FUMBLES

FUMBLES

Mark Brunell (1995-2003)	51
David Garrard (2002-10).....	44
Fred Taylor (1998-2008).....	25
Byron Leftwich (2003-06)	25
BLAKE BORTLES (2014-16).....	25
Maurice Jones-Drew (2006-13).....	22
Blaine Gabbert (2011-13).....	21

FUMBLES LOST

David Garrard (2002-10).....	21
Mark Brunell (1995-2003)	18
Fred Taylor (1998-2008).....	12
Maurice Jones-Drew (2006-13).....	10
Byron Leftwich (2003-06)	10

LONGEST FUMBLE RECOVERY RETURNS

Aaron Beasley (Nov. 8, 1998 vs. Cin.).....	90t
Donovin Darius (Nov. 1, 1998 at Bal.)	83t
Daryl Smith (Oct. 14, 2007 vs. Hou.)	77t
Ainsley Battles (Dec. 3, 2001 vs. G.B.).....	60t
Andre Branch (Dec. 14, 2015 vs. Ind.).....	49t

FORCED FUMBLES

Tony Brackens (1996-2003)	28
Daryl Smith (2004-12)	9
Joel Smeenge (1995-2000)	9
Aaron Beasley (1996-2001)	8
Kevin Hardy (1996-2001)	8
Marcus Stroud (2001-07).....	7
Donovin Darius (1998-2006).....	7
Akin Ayodele (2002-05)	7

OPPONENT FUMBLE RECOVERIES

Tony Brackens (1996-2003)	13
Donovin Darius (1998-2006).....	6
Fernando Bryant (1999-2003)	6
Kevin Hardy (1996-2001)	6
Bryan Schwartz (1995-99).....	6
Travis Davis (1995-98).....	6



BLOCKS

BLOCKED FIELD GOALS

Marcus Stroud (2001-07).....	2
Clyde Simmons (1996-97).....	2
TYSON ALUALU (2010-16)	1
Chris Clemons (2014-15)	1
Rashean Mathis (2003-10).....	1
John Henderson (2002-09).....	1

BLOCKED PUNTS

Donovin Darius (1998-2006).....	2
Dave Thomas (1995-99)	2

BLOCKED FIELD GOAL RETURNS

Chris Hudson (Sept. 22, 1997 vs. Pit.).....	1
Mickey Washington (Dec. 1, 1996 vs. Cin.).....	1

BLOCKED EXTRA POINTS

Tony Brackens (Oct. 5, 1997 vs. Cin.).....	1
Clyde Simmons (Sept. 22, 1996 at N.E.)	1

BLOCKED PUNT RETURNS

Mike Harris (Dec. 30, 2012 at Ten.).....	1
Zach Potter (Dec. 15, 2011 at Atl.)	1
Alvis Whitted (Nov. 1, 1998 at Bal.)	1
Jimmy Smith (Dec. 3, 1995 at Den.)	1

SINGLE-SEASON RECORDS

SCORING

POINTS

Mike Hollis (1997)	134
Mike Hollis (1999)	130
Josh Scobee (2006)	119
Mike Hollis (1996)	117
Jason Myers (2015)	110
Mike Hollis (1998)	108
Josh Scobee (2010)	107
Josh Scobee (2005)	107
Mike Hollis (2000)	105
Fred Taylor (1998)	102

TOUCHDOWNS


Fred Taylor (1998)	17
Maurice Jones-Drew (2009)	16
Maurice Jones-Drew (2006)	16
Allen Robinson (2015)	14
Maurice Jones-Drew (2008)	14
Fred Taylor (2000)	14
James Stewart (1999)	13
Maurice Jones-Drew (2011)	11
Several players tied	10

FIELD GOALS

Mike Hollis (1999)	31
Mike Hollis (1997)	31
Mike Hollis (1996)	30
Jason Myers (2015)	26
Josh Scobee (2006)	26
Josh Scobee (2012)	25
Josh Scobee (2000)	24
Mike Hollis (2000)	24
Several players tied	23

FIELD GOAL % (MIN. 25 ATTEMPTS)

Mike Hollis (2000)	92.3
Josh Scobee (2013)	92.0
Josh Scobee (2011)	92.0
Josh Scobee (2012)	89.3
Jason Myers (2015)	86.7
Mike Hollis (1997)	86.1
Mike Hollis (1996)	83.3
Mike Hollis (1999)	81.6
Josh Scobee (2006)	81.3
Mike Hollis (1998)	80.8



EXTRA POINTS

Mike Hollis (1998)	45
Josh Scobee (2010)	41
Josh Scobee (2006)	41
Mike Hollis (1997)	41
Josh Scobee (2005)	38
Mike Hollis (1999)	37
Josh Scobee (2008)	33
Mike Hollis (2000)	33
Jason Myers (2015)	32
Several players tied	30

PASSING

PASSING YARDS

Blake Bortles (2015)	4,428
Mark Brunell (1996) *Led NFL*	4,367
Mark Brunell (2000)	3,640
David Garrard (2008)	3,620
David Garrard (2009)	3,597
Mark Brunell (2001)	3,309
Mark Brunell (1997)	3,281
Chad Henne (2013)	3,241
Mark Brunell (1999)	3,060
Byron Leftwich (2004)	2,941

PASS ATTEMPTS

Blake Bortles (2015)	606
Mark Brunell (1996)	557
David Garrard (2008)	535
David Garrard (2009)	516
Mark Brunell (2000)	512
Chad Henne (2013)	503
Blake Bortles (2014)	475
Mark Brunell (2001)	473
Mark Brunell (1999)	441
Byron Leftwich (2004)	441

PASS COMPLETIONS

Blake Bortles (2015)	355
Mark Brunell (1996)	353
David Garrard (2008)	335
David Garrard (2009)	314
Mark Brunell (2000)	311
Chad Henne (2013)	305
Mark Brunell (2001)	289
Blake Bortles (2014)	280
Byron Leftwich (2004)	267
Mark Brunell (1997)	264

TOUCHDOWN PASSES

Blake Bortles (2015)	35
David Garrard (2010)	23
Mark Brunell (2000)	20
Mark Brunell (1998)	20
Mark Brunell (2001)	19
Mark Brunell (1996)	19
David Garrard (2007)	18
Mark Brunell (1997)	18
Mark Brunell (2002)	17
Several players tied	15

INTERCEPTIONS

Mark Brunell (1996)	20
Blake Bortles (2015)	18
Blake Bortles (2014)	17
Byron Leftwich (2003)	16
David Garrard (2010)	15
Chad Henne (2013)	14
Mark Brunell (2000)	14
David Garrard (2008)	13
Mark Brunell (2001)	13
Several players tied	11

INTERCEPTION % (MIN. 300 ATTEMPTS)

David Garrard (2007)	0.92
Mark Brunell (1997)	1.61
Byron Leftwich (2005)	1.66
Mark Brunell (2002)	1.68
David Garrard (2009)	1.94
Mark Brunell (1995)	2.02
Mark Brunell (1999)	2.04
Byron Leftwich (2004)	2.27
David Garrard (2008)	2.43
Mark Brunell (1998)	2.54

COMPLETION % (MIN. 300 ATTEMPTS)

David Garrard (2010)	64.48
David Garrard (2007)	64.00
Mark Brunell (1996)	63.38
David Garrard (2008)	62.62
Mark Brunell (2001)	61.10
David Garrard (2009)	60.85
Mark Brunell (2000)	60.74
Mark Brunell (1997)	60.69
Chad Henne (2013)	60.64
Byron Leftwich (2004)	60.54

PASSER RATING (MIN. 300 ATTEMPTS)

David Garrard (2007)	102.2
Mark Brunell (1997)	91.2
David Garrard (2010)	90.8
Mark Brunell (1998)	89.9
Byron Leftwich (2005)	89.3
Blake Bortles (2015)	88.2
Mark Brunell (2002)	85.7
Mark Brunell (2001)	84.1
Mark Brunell (2000)	84.0
Mark Brunell (1996)	84.0

AVG. GAIN PER ATTEMPT (MIN. 300 ATTEMPTS)

Mark Brunell (1996) *Led NFL*	7.84
David Garrard (2007)	7.72
Mark Brunell (1997)	7.54
David Garrard (2010)	7.47
Mark Brunell (1998)	7.35
Blake Bortles (2015)	7.31
Mark Brunell (2000)	7.11
Byron Leftwich (2005)	7.03
Mark Brunell (2001)	7.00
David Garrard (2009)	6.97

400-YARD PASSING GAMES

Mark Brunell (1996)	2
---------------------------	---

300-YARD PASSING GAMES

Blake Bortles (2015)	6
Mark Brunell (1996)	6
Several players tied	3

SINGLE-SEASON RECORDS

RUSHING

RUSHING YARDS

Maurice Jones-Drew (2011) *Led NFL*	1,606
Fred Taylor (2003)	1,572
Fred Taylor (2000)	1,399
Maurice Jones-Drew (2009)	1,391
Maurice Jones-Drew (2010)	1,324
Fred Taylor (2002)	1,314
Fred Taylor (2004)	1,224
Fred Taylor (1998)	1,223
Fred Taylor (2007)	1,202
Fred Taylor (2006)	1,146

RUSHING ATTEMPTS

Fred Taylor (2003)	345
Maurice Jones-Drew (2011)	343
Maurice Jones-Drew (2009)	312
Maurice Jones-Drew (2010)	299
Fred Taylor (2000)	292
Fred Taylor (2002)	287
Fred Taylor (1998)	264
Fred Taylor (2004)	260
James Stewart (1999)	249
Natrone Means (1997)	244

RUSHING TOUCHDOWNS

Maurice Jones-Drew (2009)	15
Fred Taylor (1998)	14
Maurice Jones-Drew (2006)	13
James Stewart (1999)	13
Maurice Jones-Drew (2008)	12
Fred Taylor (2000)	12
Maurice Jones-Drew (2007)	9
Stacey Mack (2002)	9
Stacey Mack (2001)	9
Natrone Means (1997)	9

RUSHING AVERAGE (MIN. 150 ATTEMPTS)

Maurice Jones-Drew (2006)	5.67
Fred Taylor (2007)	5.39
Fred Taylor (2006)	4.96
Fred Taylor (2000)	4.79
Fred Taylor (2004)	4.71
Maurice Jones-Drew (2011)	4.68
Fred Taylor (1998)	4.63
Maurice Jones-Drew (2007)	4.60
Fred Taylor (1999)	4.60
Fred Taylor (2002)	4.58

200-YARD RUSHING GAMES

Fred Taylor (2000)	1
--------------------	---



100-YARD RUSHING GAMES

Fred Taylor (2000)	9
Maurice Jones-Drew (2010)	7
Fred Taylor (2003)	7
Maurice Jones-Drew (2011)	6
Fred Taylor (1998)	6
Maurice Jones-Drew (2009)	5
Fred Taylor (2007)	5
Fred Taylor (2004)	5
Fred Taylor (2002)	5
Fred Taylor (2006)	4

RECEIVING

RECEPTIONS

Jimmy Smith (1999) *Led NFL*	116
Jimmy Smith (2001)	112
Keenan McCardell (2000)	94
Keenan McCardell (2001)	93
Jimmy Smith (2000)	91
Keenan McCardell (1997)	85
Keenan McCardell (1996)	85
Jimmy Smith (1996)	83
Jimmy Smith (1997)	82
Several players tied	80

RECEIVING YARDS

Jimmy Smith (1999)	1,636
Allen Robinson (2015)	1,400
Jimmy Smith (2001)	1,373
Jimmy Smith (1997)	1,324
Jimmy Smith (1996)	1,244
Jimmy Smith (2000)	1,213
Keenan McCardell (2000)	1,207
Jimmy Smith (1998)	1,182
Jimmy Smith (2004)	1,172
Keenan McCardell (1997)	1,164
Keenan McCardell (1996)	1,129
Keenan McCardell (2001)	1,110
Allen Hurns (2015)	1,031
Jimmy Smith (2002)	1,027
Jimmy Smith (2005)	1,023

YARDS PER RECEPTION (MIN. 50 RECEPTIONS)

Cecil Shorts III (2012)	17.80
Allen Robinson (2015)	17.50
Jimmy Smith (1997)	16.15
Allen Hurns (2015)	16.11
Jimmy Smith (2004)	15.84
Jimmy Smith (1998)	15.15
Jimmy Smith (1996)	14.99

RECEIVING TOUCHDOWNS

Allen Robinson (2015) *Led NFL*	14
Allen Hurns (2015)	10
Mercedes Lewis (2010)	10
Reggie Williams (2007)	10
Jimmy Smith (2001)	8
Jimmy Smith (2000)	8
Jimmy Smith (1998)	8

100-YARD RECEIVING GAMES

Jimmy Smith (1999)	9
Allen Robinson (2015)	6
Jimmy Smith (2001)	6
Jimmy Smith (1997)	6
Keenan McCardell (2000)	5
Jimmy Smith (2000)	5
Jimmy Smith (1998)	5

200-YARD RECEIVING GAMES

Justin Blackmon (2012)	1
Jimmy Smith (2000)	1
Jimmy Smith (1999)	1
Keenan McCardell (1996)	1




YARDAGE

SCRIMMAGE YARDS

Maurice Jones-Drew (2011)	1,980
Fred Taylor (2003)	1,942
Maurice Jones-Drew (2009)	1,765
Fred Taylor (2002)	1,722
Fred Taylor (1998)	1,644
Maurice Jones-Drew (2010)	1,641
Fred Taylor (2000)	1,639
Jimmy Smith (1999)	1,636
Fred Taylor (2004)	1,569
Allen Robinson (2015)	1,400

ALL-PURPOSE YARDS

Maurice Jones-Drew (2006)	2,250
Maurice Jones-Drew (2007)	2,014
Maurice Jones-Drew (2011)	1,964
Fred Taylor (2003)	1,942
Maurice Jones-Drew (2009)	1,881
Maurice Jones-Drew (2008)	1,739
Fred Taylor (2002)	1,722
Fred Taylor (1998)	1,653
Maurice Jones-Drew (2010)	1,641
Fred Taylor (2000)	1,638



SINGLE-SEASON RECORDS

PUNTING

PUNTS

Bryan Anger (2013).....	95
Bryan Anger (2014).....	94
Bryan Anger (2012).....	91
Bryan Barker (1998).....	85
Chris Hanson (2004).....	84
Chris Hanson (2005).....	82
Chris Hanson (2001).....	82
Bryan Barker (1995).....	82
Chris Hanson (2002).....	81
Bryan Anger (2015).....	80

GROSS AVERAGE (MIN. 50 PUNTS)

Bryan Anger (2012) *NFL rookie record*	47.8
Bryan Anger (2014).....	47.5
Bryan Anger (2015).....	46.3
Bryan Anger (2013).....	45.7
Bryan Barker (1998).....	45.0
Bryan Barker (1997).....	44.9
Chris Hanson (2002).....	44.2

NET AVERAGE (MIN. 50 PUNTS)

Bryan Anger (2012) *NFL rookie record*	40.8
Bryan Anger (2013).....	40.5
Bryan Anger (2014).....	39.6
Bryan Anger (2015).....	39.5
Adam Podlesh (2010).....	39.2
Bryan Barker (1997).....	38.8
Bryan Barker (1995) *Led NFL*	38.6

INSIDE THE 20 (MIN. 50 PUNTS)

Chris Hanson (2005).....	33
Bryan Barker (1999).....	32
Bryan Anger (2013).....	31
Bryan Anger (2012).....	31
Bryan Barker (2000).....	29
Chris Hanson (2004).....	28
Bryan Barker (1998).....	28

TOUCHBACKS (MIN. 50 PUNTS)

Adam Podlesh (2007)	2
Bryan Anger (2012).....	5
Several players tied.....	5



KICKOFF RETURNS

Brian Witherspoon (2008)	52
Deji Karim (2010).....	50
David Allen (2003).....	41
Derrick Wimbush (2005).....	39
Jordan Todman (2014).....	38
Shyrone Stith (2000).....	33
Willie Jackson (1997).....	32
Maurice Jones-Drew (2007)	31
Maurice Jones-Drew (2006)	31
Reggie Barlow (1998).....	30

KICKOFF RETURN TOUCHDOWNS

Maurice Jones-Drew (2007)	1
Maurice Jones-Drew (2006)	1
Several players tied.....	1

PUNT RETURNS

Alvin Pearman (2005).....	49
Reggie Barlow (1998).....	43
Damon Gibson (2001).....	38
Reggie Barlow (1999).....	38
Reggie Barlow (1997).....	36
Mike Thomas (2010).....	34
Ace Sanders (2014).....	32
Chris Hudson (2006).....	32
Chris Hudson (1996).....	32
Reggie Barlow (2000).....	29

PUNT RETURN AVERAGE (MIN. 15 RETURNS)

Rashad Greene (2015)	16.72
Reggie Barlow (1998).....	12.91
Bobby Shaw (2002).....	12.40
David Allen (2003).....	12.00
Reggie Barlow (1997).....	11.44
Brian Witherspoon (2008).....	11.29
Reggie Barlow (1999).....	10.89
Chris Hudson (1996).....	10.88
Mike Thomas (2010).....	10.53
Desmond Howard (1995).....	10.25

KICKOFF RETURN YARDS

Brian Witherspoon (2008)	1,250
Deji Karim (2010).....	1,248
Jordan Todman (2014).....	972
Derrick Wimbush (2005).....	955
Maurice Jones-Drew (2006)	860
David Allen (2003).....	831
Maurice Jones-Drew (2007)	811
Shyrone Stith (2000).....	785
Reggie Barlow (1998).....	747
Jordan Todman (2013).....	712

KICKOFF RETURN AVERAGE (MIN. 25 RETURNS)

Maurice Jones-Drew (2006)	27.74
Jordan Todman (2013).....	27.38
Maurice Jones-Drew (2007)	26.16
Jordan Todman (2014).....	25.58
Deji Karim (2010).....	24.96
Reggie Barlow (1998).....	24.90
Mike Thomas (2009).....	24.77
Derrick Wimbush (2005).....	24.49

PUNT RETURN YARDS

Reggie Barlow (1998).....	555
Reggie Barlow (1999).....	414
Reggie Barlow (1997).....	412
Alvin Pearman (2005).....	410
Mike Thomas (2010).....	358
Chris Hudson (1996).....	348
Damon Gibson (2001).....	333
David Allen (2003).....	324
Bobby Shaw (2002).....	310
Rashad Greene (2015).....	301

PUNT RETURN TOUCHDOWNS

Rashad Greene (2015)	1
Mike Thomas (2010).....	1
Bobby Shaw (2002).....	1
Reggie Barlow (1999).....	1
Reggie Barlow (1998).....	1

DEFENSE

INTERCEPTIONS

Rashean Mathis (2006).....	8
Marlon McCree (2002).....	6
Aaron Beasley (1999).....	6
Reggie Nelson (2007).....	5
Rashean Mathis (2005).....	5
Donovin Darius (2004).....	5
Rashean Mathis (2004).....	5
Deon Figures (1997).....	5
Several players tied.....	4

INTs RETURNED FOR TOUCHDOWN

Rashean Mathis (2008)	2
Aaron Beasley (1999).....	2
Several players tied.....	1

SACKS

Tony Brackens (1999)	12.0
Tony Brackens (2001).....	11.0
Kevin Hardy (1999).....	10.5
Bobby McCray (2006).....	10.0
Gary Walker (1999).....	10.0

TACKLES

Paul Posluszny (2012).....	231
Hardy Nickerson (2001).....	230
Russell Allen (2012).....	201
Paul Posluszny (2011).....	192
Mike Peterson (2005)	190
Wali Rainer (2002).....	188
Kevin Hardy (1998).....	186
Mike Peterson (2004).....	178

SINGLE-SEASON RECORDS

DEFENSE & FUMBLES

TAKEAWAYS

Donovin Darius (2004).....	9
Rashean Mathis (2006).....	8
Marlon McCree (2002).....	6
Aaron Beasley (1999).....	6

FORCED FUMBLES

Tony Brackens (1999).....	8
Tony Brackens (1997).....	6
Tony Brackens (2001).....	5
Tony Brackens (1996).....	5

FUMBLES

BLAKE BORTLES (2015)	14
Blaine Gabbert (2011).....	14
David Garrard (2009).....	14
Mark Brunell (1996).....	13
David Garrard (2010).....	11
Byron Leftwich (2003).....	11

OPPONENT FUMBLE RECOVERIES

Donovin Darius (2004).....	4
Bryan Schwartz (1998).....	4

FUMBLES LOST

David Garrard (2009).....	8
Byron Leftwich (2003).....	6
Blake Bortles (2015).....	5
Blaine Gabbert (2011).....	5
David Garrard (2010).....	4
<i>Several players tied</i>	3

SINGLE-GAME RECORDS

SCORING

POINTS

James Stewart (Oct. 12, 1997 vs. Phi.).....	30
Maurice Jones-Drew (Dec. 11, 2011 vs. T.B.).....	24
Fred Taylor (Nov. 19, 2000 at Pit.).....	24
<i>Several players tied</i>	18

FIELD GOALS

Josh Scobee (Oct. 10, 2010 at Buf.).....	5
Josh Scobee (Nov. 25, 2007 vs. Buf.).....	5
Mike Hollis (Sept. 10, 2000 at Bal.).....	5
Mike Hollis (Nov. 30, 1997 vs. Bal.).....	5
Mike Hollis (Dec. 1, 1996 vs. Cin.).....	5
<i>Several players tied</i>	4

TOUCHDOWNS

James Stewart (Oct. 12, 1997 vs. Phi.).....	5
Maurice Jones-Drew (Dec. 11, 2011 vs. T.B.).....	4
Fred Taylor (Nov. 19, 2000 at Pit.).....	4
<i>Several players tied</i>	3

EXTRA POINTS

Josh Scobee (Dec. 23, 2007 vs. Oak.).....	7
Mike Hollis (Dec. 3, 2000 vs. Cle.).....	6
Mike Hollis (Nov. 1, 1998 at Bal.).....	6
<i>Several players tied</i>	5



PASSING

PASSING YARDS

Mark Brunell (Sept. 22, 1996 at N.E.).....	432
Mark Brunell (Oct. 20, 1996 at STL).....	421
Mark Brunell (Sept. 10, 2000 at Bal.).....	386
Blake Bortles (Nov. 8, 2015 at NYJ).....	381
Mark Brunell (Sept. 20, 1998 vs. Bal.).....	376
Blake Bortles (Dec. 27, 2015 at N.O.).....	368
Byron Leftwich (Oct. 10, 2004 at S.D.).....	357
Mark Brunell (Dec. 1, 1996 vs. Cin.).....	356
Chad Henne (Nov. 18, 2012 at Hou.).....	354
Quinn Gray (Nov. 4, 2007 at N.O.).....	354
Mark Brunell (Nov. 10, 1996 vs. Bal.).....	354

PASSING TDs

Blake Bortles (Dec. 6, 2015 at Ten.).....	5
Blake Bortles (Oct. 11, 2015 at T.B.).....	4
Chad Henne (Nov. 18, 2012 at Hou.).....	4
David Garrard (Oct. 31, 2010 at Dal.).....	4
Quinn Gray (Dec. 30, 2007 at Hou.).....	4
Mark Brunell (Nov. 29, 1998 at Cin.).....	4
<i>Several players tied</i>	3

PASS ATTEMPTS

Byron Leftwich (Oct. 10, 2004 at S.D.).....	54
Blake Bortles (Oct. 27, 2016 at Ten.).....	54
Blake Bortles (Oct. 18, 2015 vs. Hou.).....	53
Mark Brunell (Oct. 20, 1996 at STL).....	52
Chad Henne (Dec. 29, 2013 at Ind.).....	51
Chad Henne (Dec. 23, 2012 vs. N.E.).....	51
Blake Bortles (Oct. 4, 2015 at Ind.).....	50
Mark Brunell (Sept. 10, 2000 at Bal.).....	50
Blake Bortles (Nov. 29, 2015 vs. S.D.).....	49
Blaine Gabbert (Oct. 28, 2012 at G.B.).....	49

INTERCEPTIONS

Mark Brunell (Oct. 20, 1996 at STL).....	5
Luke McCown (Sept. 18, 2011 at NYJ).....	4
David Garrard (Sept. 19, 2010 at S.D.).....	4
David Garrard (Nov. 12, 2006 vs. Hou.).....	4
<i>Several players tied</i>	3

AVG. GAIN PER ATTEMPT (MIN. 20 ATTEMPTS)

David Garrard (Oct. 21, 2010 at Dal.).....	12.38
Rob Johnson (Aug. 31, 1997 at Bal.).....	12.25
Byron Leftwich (Oct. 5, 2003 vs. S.D.).....	12.00
Mark Brunell (Nov. 1, 1998 at Bal.).....	11.85
Mark Brunell (Nov. 21, 1999 vs. N.O.).....	11.70
Mark Brunell (Sept. 22, 1996 at N.E.).....	11.08

PASS COMPLETIONS

Mark Brunell (Oct. 20, 1996 at STL).....	37
Byron Leftwich (Oct. 10, 2004 at S.D.).....	36
Blake Bortles (Oct. 27, 2016 at Ten.).....	33
Blake Bortles (Oct. 12, 2014 at Ten.).....	32
Blake Bortles (Nov. 13, 2016 vs. Hou.).....	32
Blake Bortles (Nov. 29, 2015 vs. S.D.).....	30
Blake Bortles (Oct. 18 vs. Hou.).....	30
Chad Henne (Dec. 29, 2013 at Ind.).....	30
David Garrard (Oct. 10, 2010 at Buf.).....	30
Mark Brunell (Oct. 15, 1995 vs. Chi.).....	30

COMPLETION % (MIN. 20 ATTEMPTS)

Mark Brunell (Sept. 7, 2003 at Car.).....	85.2
Mark Brunell (Oct. 29, 2000 at Dal.).....	83.3
Rob Johnson (Aug. 31, 1997 at Bal.).....	83.3
David Garrard (Dec. 2, 2007 at Ind.).....	82.8
David Garrard (Oct. 31, 2010 at Dal.).....	81.0
David Garrard (Oct. 10, 2010 at Buf.).....	80.0
Mark Brunell (Oct. 6, 1996 at N.O.).....	80.0

SINGLE-GAME RECORDS

RUSHING

RUSHING YARDS

Fred Taylor (Nov. 19, 2000 at Pit.)	234
Fred Taylor (Dec. 21, 2003 vs. N.O.)	194
Maurice Jones-Drew (Dec. 5, 2010 at Ten.)	186
Fred Taylor (Dec. 6, 1998 vs. Det.)	183
Fred Taylor (Dec. 3, 2000 vs. Cle.)	181
Maurice Jones-Drew (Sept. 23, 2012 at Ind.)	177
Maurice Jones-Drew (Nov. 1, 2009 at Ten.)	177
Maurice Jones-Drew (Jan. 1, 2012 vs. Ind.)	169
Maurice Jones-Drew (Dec. 10, 2006 vs. Ind.)	166
Fred Taylor (Oct. 30, 2005 at STL)	165

RUSHING TOUCHDOWNS

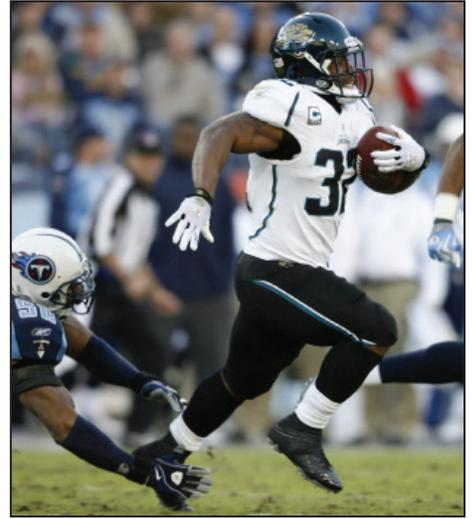
James Stewart (Oct. 12, 1997 vs. Phi.)	5
Maurice Jones-Drew (Oct. 18, 2009 vs. STL)	3
Maurice Jones-Drew (Sept. 27, 2009 at Hou.)	3
Fred Taylor (Dec. 3, 2000 vs. Cle.)	3
Fred Taylor (Nov. 19, 2000 at Pit.)	3
Fred Taylor (Nov. 15, 1998 vs. T.B.)	3
Several players tied	2

RUSHING ATTEMPTS

Fred Taylor (Dec. 21, 2003 vs. N.O.)	34
Maurice Jones-Drew (Oct. 18, 2009 vs. STL)	33
Fred Taylor (Nov. 23, 2003 at NYJ)	32
Fred Taylor (Dec. 17, 2000 at Cin.)	32
Fred Taylor (Dec. 6, 1998 vs. Det.)	32
Maurice Jones-Drew (Dec. 5, 2010 at Ten.)	31
Fred Taylor (Oct. 29, 2000 at Dal.)	31
Several players tied	30

RUSHING AVERAGE (MIN. 10 ATTEMPTS)

Maurice Jones-Drew (Dec. 10, 2006 vs. Ind.)	11.07
Maurice Jones-Drew (Oct. 14, 2007 vs. Hou.)	10.42
Fred Taylor (Oct. 31, 1999 at Cin.)	8.53
Maurice Jones-Drew (Sept. 24, 2006 at Ind.)	7.92
Stacey Mack (Dec. 30, 2001 vs. K.C.)	7.81
Fred Taylor (Nov. 19, 2000 at Pit.)	7.80
Fred Taylor (Oct. 30, 2005 at STL)	7.50
Fred Taylor (Dec. 19, 2004 at G.B.)	7.50



RECEIVING & YARDAGE

RECEPTIONS

Keenan McCardell (Oct. 20, 1996 at STL)	16
Jimmy Smith (Sept. 10, 2000 at Bal.)	15
Justin Blackmon (Oct. 13, 2013 at Den.)	14
Jimmy Smith (Jan. 2, 2000 vs. Cin.)	14
Allen Hurns (Oct. 4, 2015 at Ind.)	11
Keenan McCardell (Dec. 23, 2000 at NYG)	11
Keenan McCardell (Oct. 1, 2000 vs. Pit.)	11
Keenan McCardell (Dec. 7, 1997 vs. N.E.)	11
Several players tied	10

RECEIVING TDs

Allen Robinson (Dec. 6, 2015 at Ten.)	3
Jimmy Smith (Sept. 10, 2000 at Bal.)	3
Several players tied	2

YARDS PER RECEPTION (MIN. 4 RECEPTIONS)

Justin Blackmon (Nov. 18, 2012 at Hou.)	33.7
Ernest Wilford (Dec. 24, 2005 at Hou.)	29.5
Andre Rison (Sept. 22, 1996 at N.E.)	28.8
Jimmy Smith (Nov. 9, 1997 vs. K.C.)	28.0

RECEIVING YARDS

Jimmy Smith (Sept. 10, 2000 at Bal.)	291
Justin Blackmon (Nov. 18, 2012 at Hou.)	236
Keenan McCardell (Oct. 20, 1996 at STL)	232
Jimmy Smith (Nov. 21, 1999 vs. N.O.)	220
Justin Blackmon (Oct. 13, 2013 at Den.)	190
Jimmy Smith (Jan. 2, 2000 vs. Cin.)	165
Jimmy Smith (Sept. 22, 1997 vs. Pit.)	164
Jimmy Smith (Dec. 1, 1996 vs. Cin.)	162
Pete Mitchell (Nov. 19, 1995 at T.B.)	161
Jimmy Smith (Nov. 16, 1997 vs. Ten.)	158

SCRIMMAGE YARDS

Jimmy Smith (Sept. 10, 2000 at Bal.)	291
Fred Taylor (Nov. 19, 2000 at Pit.)	248
Fred Taylor (Sept. 29, 2002 vs. NYJ)	237
Justin Blackmon (Nov. 18, 2012 at Hou.)	236
Keenan McCardell (Oct. 20, 1996 at STL)	232
Fred Taylor (Dec. 21, 2003 at N.O.)	225
Maurice Jones-Drew (Nov. 21, 2010 vs. Cle.)	220
Jimmy Smith (Nov. 21, 1999 vs. N.O.)	220
Fred Taylor (Sept. 20, 1998 vs. Bal.)	213
Fred Taylor (Dec. 6, 1998 vs. Det.)	206



ALL-PURPOSE YARDS

Maurice Jones-Drew (Dec. 10, 2006 vs. Ind.)	303
Jimmy Smith (Sept. 10, 2000 at Bal.)	291
Maurice Jones-Drew (Oct. 14, 2007 vs. Hou.)	260
Fred Taylor (Nov. 19, 2000 at Pit.)	248
Maurice Jones-Drew (Sept. 24, 2006 at Ind.)	244
Fred Taylor (Sept. 29, 2002 vs. NYJ)	237
Justin Blackmon (Nov. 18, 2012 at Hou.)	236
Keenan McCardell (Oct. 20, 1996 at STL)	232
Fred Taylor (Dec. 21, 2003 vs. N.O.)	225
Several players tied	220

PUNTING

PUNTS

Bryan Anger (Sept. 8, 2013 vs. K.C.)	11
Adam Podlesh (Nov. 16, 2008 vs. Ten.)	10
Bryan Anger (Oct. 21, 2012 at Oak.)	9
Bryan Anger (Sept. 16, 2012 vs. Hou.)	9
Nick Harris (Dec. 24, 2011 at Ten.)	9
Nick Harris (Nov. 27, 2011 vs. Hou.)	9
Chris Hanson (Oct. 16, 2005 at Pit.)	9
Chris Hanson (Sept. 19, 2004 vs. Den.)	9
Bryan Barker (Sept. 25, 2000 at Ind.)	9
Bryan Barker (Nov. 14, 1999 vs. Bal.)	9
Bryan Barker (Oct. 29, 1995 at Pit.)	9

PUNTS INSIDE 20

Bryan Barker (Nov. 14, 1999 vs. Bal.)	8
Bryan Anger (Nov. 17, 2013 vs. Ari.)	6
Bryan Barker (Oct. 3, 1999 vs. Pit.)	6

GROSS AVERAGE (MIN. 4 PUNTS)

Bryan Anger (Dec. 23, 2012 vs. N.E.)	56.3
Bryan Anger (Oct. 11, 2015 at T.B.)	55.3
BRAD NORTMAN (Oct. 16, 2016 at CHI.)	55.0
Bryan Barker (Oct. 19, 1997 at Dal.)	53.8
BRAD NORTMAN (Oct. 2, 2016 vs. Ind.)	53.6
Bryan Anger (Sept. 9, 2012 at Min.)	53.5
Bryan Anger (Sept. 23, 2012 at Ind.)	53.5

NET AVERAGE (MIN. 4 PUNTS)

BRAD NORTMAN (Oct. 16, 2016 at CHI.)	52.2
Bryan Anger (Nov. 4, 2012 vs. Det.)	50.5
Adam Podlesh (Dec. 23, 2007 vs. Oak.)	49.8
Chris Hanson (Nov. 10, 2002 vs. Was.)	48.2
Bryan Anger (Dec. 26, 2012 at Mia.)	47.4



SINGLE-GAME RECORDS

RETURNS

KICKOFF RETURNS

Deji Karim (Oct. 18, 2010 vs. Ten.)	7
Jermaine Lewis (Oct. 10, 2004 at S.D.)	7
Curtis Marsh (Nov. 12, 1995 vs. Sea.)	7
<i>Several players tied</i>	6

KICKOFF RETURN AVERAGE (MIN. 3 RETURNS)

Maurice Jones-Drew (Nov. 4, 2007 at N.O.)	47.33
Derrick Wimbush (Nov. 27, 2005 at Ari.)	46.00
Brian Witherspoon (Sept. 7, 2008 at Ten.)	41.33
Randy Jordan (Oct. 13, 1996 vs. NYJ)	39.67
Tiquan Underwood (Sept. 12, 2010 vs. Den.)	38.33



KICKOFF RETURN YARDS

Reggie Barlow (Oct. 25, 1998 at Den.)	206
Jordan Todman (Sept. 28, 2014 at S.D.)	174
Jordan Todman (Nov. 2, 2014 at Cin.)	173
Curtis Marsh (Nov. 12, 1995 vs. Sea.)	169
Deji Karim (Oct. 18, 2010 vs. Ten.)	168
Reggie Barlow (Dec. 7, 1997 vs. N.E.)	157
Rashad Jennings (Nov. 18, 2012 at Hou.)	149
David Allen (Dec. 14, 2003 at N.E.)	147
Alvis Whitted (Dec. 26, 1999 at Ten.)	147
Mike Thomas (Nov. 1, 2009 at Ten.)	146

PUNT RETURNS

Alvin Pearman (Dec. 18, 2005 vs. S.F.)	7
Alvin Pearman (Nov. 13, 2005 vs. Bal.)	7
Ace Sanders (Nov. 17, 2013 vs. Ari.)	6
Mike Thomas (Oct. 24, 2011 vs. Bal.)	6
David Allen (Dec. 7, 2003 vs. Hou.)	6
Reggie Barlow (Dec. 3, 2000 vs. Cle.)	6
R. Jay Soward (Oct. 8, 2000 vs. Bal.)	6
Reggie Barlow (Nov. 14, 1999 vs. Bal.)	6
Reggie Barlow (Sept. 20, 1998 vs. Bal.)	6
<i>Several players tied</i>	5

PUNT RETURN TDs

Rashad Greene (Dec. 13, 2015 vs. Ind.)	1
Mike Thomas (Dec. 19, 2010 at Ind.)	1
Bobby Shaw (Oct. 6, 2002 vs. Phi.)	1
Reggie Barlow (Nov. 21, 1999 vs. N.O.)	1
Reggie Barlow (Sept. 13, 1998 vs. K.C.)	1

KICKOFF RETURN TDs

Maurice Jones-Drew (Nov. 4, 2007 at N.O.)	1
Maurice Jones-Drew (Dec. 10, 2006 vs. Ind.)	1
Derrick Wimbush (Nov. 27, 2005 at Ari.)	1
Elvis Joseph (Nov. 18, 2001 at Pit.)	1
Alvis Whitted (Dec. 26, 1999 at Ten.)	1
Reggie Barlow (Dec. 7, 1997 vs. N.E.)	1
Jimmy Smith (Dec. 3, 1995 at Den.)	1

PUNT RETURN YARDS

Reggie Barlow (Sept. 13, 1998 vs. K.C.)	134
Mike Thomas (Dec. 19, 2010 at Ind.)	99
Desmond Howard (Sept. 24, 1995 vs. G.B.)	82
Reggie Barlow (Sept. 20, 1998 vs. Bal.)	81
Reggie Barlow (Nov. 21, 1999 vs. N.O.)	80
Reggie Barlow (Nov. 23, 1997 at Cin.)	79
Jermaine Lewis (Sept. 19, 2004 vs. Den.)	78
Rashad Greene (Nov. 19, 2015 vs. Ten.)	76
Reggie Barlow (Nov. 2, 1997 at Ten.)	76
<i>Several players tied</i>	73

PUNT RETURN YARD AVG.

Reggie Barlow (Sept. 13, 1998 vs. K.C.)	44.67
Reggie Barlow (Nov. 23, 1997 at Cin.)	26.33
Reggie Barlow (Nov. 2, 1997 at Ten.)	25.33
Mike Thomas (Dec. 19, 2010 at Ind.)	24.75
Reggie Barlow (Nov. 29, 1998 at Cin.)	23.00
Brian Witherspoon (Nov. 29, 2009 at S.F.)	21.00
Desmond Howard (Sept. 24, 1995 vs. G.B.)	20.50
Dennis Northcutt (Dec. 9, 2007 vs. Car.)	20.00

DEFENSE, FUMBLES & BLOCKS

INTERCEPTIONS

Davon House (Nov. 15, 2015 at Bal.)	2
Derek Cox (Oct. 31, 2010 at Dal.)	2
Rashean Mathis (Nov. 5, 2006 vs. Ten.)	2
Rashean Mathis (Sept. 18, 2006 vs. Pit.)	2
Terry Cousin (Nov. 13, 2005 vs. Bal.)	2
Rashean Mathis (Oct. 30, 2005 at STL)	2
Donovin Darius (Jan. 2, 2005 at Oak.)	2
Rashean Mathis (Dec. 19, 2004 at G.B.)	2
Marlon McCree (Sept. 15, 2002 at K.C.)	2
Rayna Stewart (Sept. 10, 2000 at Bal.)	2
Aaron Beasley (Sept. 12, 1999 vs. S.F.)	2
Deon Figures (Aug. 31, 1997 at Bal.)	2
<i>Several players tied</i>	1

TAKEAWAYS

Darren Carrington (Oct. 1, 1995 at Hou.)	3
--	---

FORCED FUMBLES

Tony Brackens (Oct. 3, 1999 vs. Pit.)	3
<i>Several players tied</i>	2

OPPONENT FUMBLE RECOVERIES

Telvin Smith (Nov. 23, 2014 at Ind.)	2
Tony Brackens (Sept. 29, 1996 vs. Car.)	2
Darren Carrington (Oct. 1, 1995 at Hou.)	2

INTs RETURNED FOR TOUCHDOWN

Telvin Smith (Oct. 25, 2015 vs. Buf.)	1
Dwayne Gratz (Dec. 28, 2014 at Hou.)	1
Paul Posluszny (Oct. 13, 2013 at Den.)	1
Rashean Mathis (Sept. 21, 2008 at Ind.)	1
Rashean Mathis (Oct. 5, 2008 vs. Pit.)	1
Clint Ingram (Dec. 9, 2007 vs. Car.)	1
Aaron Glenn (Oct. 28, 2007 at T.B.)	1
Scott Starks (Nov. 5, 2006 vs. Ten.)	1
Mike Peterson (Nov. 13, 2005 vs. Bal.)	1
Rashean Mathis (Oct. 16, 2005 at Pit.)	1
Tony Brackens (Nov. 28, 1999 at Bal.)	1
Aaron Beasley (Sept. 26, 1999 vs. Ten.)	1
Aaron Beasley (Sept. 12, 1999 vs. S.F.)	1
Mickey Washington (Oct. 22, 1995 at Cle.)	1

BLOCKED PUNTS

Hayes Pullard III (Nov. 29, 2015 vs. S.D.)	1
J.T. Thomas (Sept. 8, 2013 vs. K.C.)	1
Mike Harris (Dec. 30, 2012 at Ten.)	1
Kassim Osgood (Dec. 15, 2011 at Atl.)	1
Rashad Jennings (Sept. 19, 2010 at S.D.)	1
Jorge Cordova (Dec. 10, 2006 vs. Ind.)	1
Gerald Sensabaugh (Oct. 8, 2006 vs. NYJ)	1
Derrick Wimbush (Oct. 9, 2005 vs. Cin.)	1
Eric Westmoreland (Oct. 27, 2002 vs. Hou.)	1
Donovin Darius (Sept. 10, 2001 vs. Pit.)	1
Donovin Darius (Oct. 1, 2000 vs. Pit.)	1
Dave Thomas (Nov. 14, 1999 vs. Bal.)	1
Alvis Whitted (Nov. 1, 1998 at Bal.)	1
Dave Thomas (Oct. 12, 1997 vs. Phi.)	1
Mike Dumas (Dec. 3, 1995 at Den.)	1

SACKS

Chris Clemons (Nov. 23, 2014 at Ind.)	3.0
Paul Spicer (Sept. 25, 2005 at NYJ)	3.0
John Henderson (Oct. 6, 2002 vs. Phi.)	3.0
Kelvin Prichett (Oct. 5, 1997 vs. Cin.)	3.0

TACKLES

Hardy Nickerson (Nov. 25, 2001 vs. Bal.)	23
Russell Allen (Sept. 16, 2012 vs. Hou.)	22
Wali Rainer (Oct. 13, 2002 at Ten.)	22
T.J. Slaughter (Nov. 25, 2001 vs. Bal.)	22
Paul Posluszny (Dec. 19, 2012 at Mia.)	21
Bryan Schwartz (Dec. 17, 1995 at Det.)	21
Russell Allen (Nov. 18, 2012 at Hou.)	20
Daryl Smith (Dec. 18, 2010 at Ind.)	20
Kevin Hardy (Nov. 1, 1998 at Bal.)	20

BLOCKED FIELD GOALS

Tyson Alualu (Dec. 27, 2015 at N.O.)	1
Chris Clemons (Sept. 13, 2015 vs. Car.)	1
Rashean Mathis (Oct. 2, 2005 vs. Den.)	1
John Henderson (Dec. 8, 2002 vs. Cle.)	1
Marcus Stroud (Sept. 8, 2002 vs. Ind.)	1
Marcus Stroud (Dec. 3, 2001 vs. G.B.)	1
Clyde Simmons (Sept. 22, 1997 vs. Pit.)	1
Clyde Simmons (Dec. 1, 1996 vs. Cin.)	1

ROOKIE RECORDS

SCORING & PASSING

POINTS (SEASON)

Fred Taylor (1998).....	102
Maurice Jones-Drew (2006)	96
Josh Scobee (2004).....	93
Seth Marler (2003).....	90
Allen Hurns (2014).....	36
Justin Blackmon (2012).....	32
Willie Jackson (1995)	32
Matt Jones (2005).....	30
Hayden Epstein (2002)	28
Several players tied.....	18

TOUCHDOWNS (SEASON)

Fred Taylor (1998).....	17
Maurice Jones-Drew (2006)	16
Allen Hurns (2014).....	6
Matt Jones (2005).....	5
Justin Blackmon (2012).....	5
Greg Jones (2004).....	3
LaBrandon Toefield (2003).....	3
Elvis Joseph (2001).....	3
James Stewart (1995).....	3
Several players tied.....	2

PASSING YARDS (SEASON)

Blake Bortles (2014)	2,908
Byron Leftwich (2003)	2,819
Blaine Gabbert (2011)	2,214
Jonathan Quinn (1998).....	387
David Garrard (2002).....	231
LaBrandon Toefield (2003).....	32
Rob Johnson (1995).....	24
Ace Sanders (2013)	21
Matt Jones (2005)	12

PASSING YARDS (GAME)

Blake Bortles (Oct. 12, 2014 at Ten.)	336
Byron Leftwich (Oct. 5, 2003 vs. S.D.).....	336
Blake Bortles (Nov. 9, 2014 vs. Dal.).....	290
Byron Leftwich (Dec. 14, 2003).....	288
Byron Leftwich (Oct. 12, 2003).....	256
Blake Bortles (Sept. 28, 2014 at S.D.).....	254
Blake Bortles (Nov. 2, 2014 at Cin.).....	247
Byron Leftwich (Sept. 28, 2003 at Hou.)	231
Byron Leftwich (Nov. 30, 2003 vs. T.B.).....	224
Blake Bortles (Sept. 21, 2014 vs. Ind.).....	223

PASS ATTEMPTS (SEASON)

Blake Bortles (2014)	475
Byron Leftwich (2003).....	418
Blaine Gabbert (2011)	413
Jonathan Quinn (1998).....	64
David Garrard (2002).....	46
Rob Johnson (1995).....	7
Matt Jones (2005).....	3
LaBrandon Toefield (2003).....	2
Ace Sanders (2013)	1

PASS ATTEMPTS (GAME)

Blake Bortles (Oct. 12, 2014 at Ten.)	46
Byron Leftwich (Oct. 12, 2003 vs. Mia.).....	42
Blaine Gabbert (Dec. 24, 2011 at Ten.).....	42
Blaine Gabbert (Oct. 2, 2011 vs. N.O.).....	42
Blaine Gabbert (Nov. 20, 2011 at Cle.)	41
Byron Leftwich (Dec. 14, 2003 at N.E.)	40
Blake Bortles (Dec. 14, 2014 at Bal.)	37
Blake Bortles (Dec. 7, 2014 vs. Hou.).....	39
Blake Bortles (Nov. 9, 2014 vs. Dal.).....	37
Blake Bortles (Sept. 28, 2014 at S.D.).....	37

PASS COMPLETIONS (SEASON)

Blake Bortles (2014)	280
Byron Leftwich (2003)	239
Blaine Gabbert (2011)	210
Jonathan Quinn (1998).....	34
David Garrard (2002).....	23
Rob Johnson (1995).....	3
Matt Jones (2005).....	2
LaBrandon Toefield (2003).....	1
Ace Sanders (2013)	1

PASS COMPLETIONS (GAME)

Blake Bortles (Oct. 12, 2014 at Ten.)	32
Blake Bortles (Sept. 28, 2014 at S.D.).....	29
Byron Leftwich (Oct. 12, 2003 vs. Mia.).....	24
Blake Bortles (Nov. 9, 2014 vs. Dal.).....	22
Blake Bortles (Nov. 2, 2014 at Cin.)	22
Blake Bortles (Oct. 5, 2014 vs. Pit.).....	22
Blaine Gabbert (Nov. 20, 2011 at Cle.)	22
Byron Leftwich (Nov. 2, 2003 at Bal.)	22
Several players tied.....	21

PASSING TDs (SEASON)

Byron Leftwich (2003)	14
Blaine Gabbert (2011)	12
Blake Bortles (2014)	11
Jonathan Quinn (1998).....	2
David Garrard (2002).....	1
Ace Sanders (2013)	1

PASSING TDs (GAME)

Blake Bortles (Nov. 2, 2014 at Cin.).....	2
Blake Bortles (Sept. 21, 2014 vs. Ind.).....	2
Blaine Gabbert (Dec. 11, 2011 vs. T.B.)	2
Blaine Gabbert (Dec. 5, 2011 vs. S.D.)	2
Byron Leftwich (Oct. 5, 2003 vs. S.D.).....	2
Byron Leftwich (Nov. 30, 2003 vs. T.B.).....	2
Several players tied.....	1

INTERCEPTIONS (SEASON)

Blake Bortles (2014)	17
Byron Leftwich (2003)	16
Blaine Gabbert (2011).....	11
Jonathan Quinn (1998).....	3
David Garrard (2002).....	2
Rob Johnson (1995).....	1

INTERCEPTIONS (GAME)

Blake Bortles (Oct. 19, 2014 vs. Cle.).....	3
Byron Leftwich (Oct. 12, 2003 vs. Mia.).....	3
Byron Leftwich (Sept. 28, 2003 at Hou.)	3
Several players tied.....	2



RUSHING

RUSHING YARDS (SEASON)

Fred Taylor (1998).....	1,223
Maurice Jones-Drew (2006)	941
T.J. Yeldon (2015).....	740
James Stewart (1995).....	525
Blake Bortles (2014)	419
Elvis Joseph (2001).....	294
LaBrandon Toefield (2003).....	212
Rashad Jennings (2009).....	202
Greg Jones (2004).....	162
Deji Karim (2010)	160

RUSHING YARDS (GAME)

Fred Taylor (Dec. 6, 1998 vs. Det.).....	183
Maurice Jones-Drew (Dec. 10, 2006 vs. Ind.)	166
Maurice Jones-Drew (Dec. 24, 2006 vs. N.E.)	131
Fred Taylor (Nov. 15, 1998 vs. T.B.).....	128
Fred Taylor (Sept. 20, 1998 vs. Bal.)	128
Fred Taylor (Nov. 8, 1998 vs. Cin.)	118
Fred Taylor (Sept. 27, 1998 at Ten.).....	116
T.J. Yeldon (Oct. 25, 2015 vs. Buf.)	115
T.J. Yeldon (Oct. 4, 2015 at Ind.).....	105
Fred Taylor (Dec. 20, 1998 at Min.).....	105

RUSHING ATTEMPTS (SEASON)

Fred Taylor (2003).....	264
T.J. Yeldon (2015).....	182
Maurice Jones-Drew (2006)	166
James Stewart (1995).....	137
Elvis Joseph (2001).....	68
Greg Jones (2004).....	62
Blake Bortles (2014)	419
LaBrandon Toefield (2003).....	53
Blaine Gabbert (2011)	48
Rashad Jennings (2009).....	39
Alvin Pearman (2005).....	39

ROOKIE RECORDS

RUSHING

RUSHING ATTEMPTS (GAME)

Fred Taylor (Dec. 6, 1998 vs. Det.).....	32
Fred Taylor (Nov. 8, 1998 vs. Cin.).....	27
Maurice Jones-Drew (Dec. 17, 2006 at Ten.).....	25
Fred Taylor (Sept. 27, 1998 at Ten.).....	25
T.J. Yeldon (Sept. 20, 2015 vs. Mia.).....	25
Fred Taylor (Dec. 20, 1998 at Min.).....	23
Fred Taylor (Sept. 20, 1998 vs. Bal.).....	23
T.J. Yeldon (Oct. 4, 2015 at Ind.).....	22
Fred Taylor (Nov. 1, 1998 at Bal.).....	22
Maurice Jones-Drew (Oct. 29, 2006 at Phi.).....	21
Fred Taylor (Dec. 28, 1998 vs. Pit.).....	21

RUSHING TDs (SEASON)

Fred Taylor (1998).....	14
Maurice Jones-Drew (2006).....	13
Greg Jones (2004).....	3
T.J. Yeldon (2015).....	2
Storm Johnson (2014).....	2
Byron Leftwich (2003).....	2
LaBrandon Toefield (2003).....	2
David Garrard (2002).....	2
James Stewart (1995).....	2
Several players tied.....	1

RUSHING TDs (GAME)

Fred Taylor (Nov. 15, 1998 vs. T.B.).....	3
Maurice Jones-Drew (Dec. 24, 2006 vs. N.E.).....	2
Maurice Jones-Drew (Dec. 10, 2006 vs. Ind.).....	2
Maurice Jones-Drew (Oct. 8, 2006 vs. NYJ).....	2
David Garrard (Oct. 13, 2002 at Ten.).....	2
Fred Taylor (Oct. 12, 1998 vs. Mia.).....	2
Fred Taylor (Dec. 6, 1998 vs. Det.).....	2
Several players tied.....	1

RECEIVING & YARDAGE

RECEPTIONS (SEASON)

Justin Blackmon (2012).....	64
Willie Jackson (1995).....	53
Allen Hurns (2014).....	51
Ace Sanders (2013).....	51
Allen Robinson (2014).....	48
Mike Thomas (2009).....	48
Maurice Jones-Drew (2006).....	46
Fred Taylor (1998).....	44
Pete Mitchell (1995).....	41
Marqise Lee (2014).....	37

RECEIVING TDs (SEASON)

Allen Hurns (2014).....	6
Justin Blackmon (2012).....	5
Matt Jones (2005).....	5
Willie Jackson (1995).....	5
Fred Taylor (1998).....	3
Several players tied.....	2

SCRIMMAGE YARDS (SEASON)

Fred Taylor (1998).....	1,644
Maurice Jones-Drew (2006).....	1,377
T.J. Yeldon (2015).....	1,019
Justin Blackmon (2012).....	888
James Stewart (1995).....	715
Allen Hurns (2014).....	677
Willie Jackson (1995).....	589
Allen Robinson (2014).....	548

RECEPTIONS (GAME)

Pete Mitchell (Nov. 19, 1995 at T.B.).....	10
Fred Taylor (Sept. 20, 1998 vs. Bal.).....	9
Allen Robinson (Oct. 12, 2014 at Ten.).....	8
Ace Sanders (Dec. 1, 2013 at Cle.).....	8
Ace Sanders (Nov. 17, 2013 vs. Ari.).....	8
Zach Miller (Jan. 3, 2010 at Cle.).....	8
Several players tied.....	7

YARDS/REC. (SEASON) (MIN. 25 RECEPTIONS)

Justin Blackmon (2012).....	13.52
Allen Hurns (2014).....	13.27
Pete Mitchell (1995).....	12.85
Matt Jones (2005).....	12.00
Allen Robinson (2014).....	11.42
Marqise Lee (2014).....	11.41
Willie Jackson (1995).....	11.11
Reggie Williams (2004).....	9.93
Fred Taylor (1998).....	9.57
Ace Sanders (2013).....	9.49

ALL-PURPOSE YARDS (SEASON)

Maurice Jones-Drew (2006).....	2,250
Fred Taylor (1998).....	1,653
Brian Witherspoon (2008).....	1,442
Deji Karim (2010).....	1,418
Mike Thomas (2009).....	1,301
David Allen (2003).....	1,223
T.J. Yeldon (2015).....	1,019

RECEIVING YARDS (SEASON)

Justin Blackmon (2012).....	865
Allen Hurns (2014).....	677
Willie Jackson (1995).....	589
Allen Robinson (2014).....	548
Pete Mitchell (1995).....	527
Ace Sanders (2013).....	484
Mike Thomas (2009).....	453
Maurice Jones-Drew (2006).....	436
Matt Jones (2005).....	432
Marqise Lee (2014).....	422

YARDS/REC. (GAME) (MIN. 4 RECEPTIONS)

Justin Blackmon (Nov. 18, 2012 at Hou.).....	33.71
Allen Hurns (Sept. 7, 2014 at Phi.).....	27.50
Matt Jones (Nov. 13, 2005 vs. Bal.).....	23.40
Willie Jackson (Dec. 24, 1995 vs. Cle.).....	20.25
T.J. Yeldon (Dec. 6, 2015 at Ten.).....	19.75
Willie Jackson (Dec. 10, 1995 vs. Ind.).....	18.83
Allen Robinson (Sept. 14, 2014 at Was.).....	18.75
Mike Sims-Walker (Oct. 5, 2008 vs. Pit.).....	17.83

100-YARD RECEIVING GAMES (SEASON)

Allen Hurns (2014).....	2
Justin Blackmon (2012).....	1
Matt Jones (2005).....	1
Pete Mitchell (1995).....	1

DEFENSE

SACKS (SEASON)

Tony Brackens (1996).....	7.0
John Henderson (2002).....	6.5
Kevin Hardy (1996).....	5.5
YANNICK NGAKOUE (2016).....	4.0
Tyson Alualu (2010).....	3.5
Derrick Harvey (2008).....	3.5
Bobby McCray (2004).....	3.5
Chris Smith (2014).....	3.0
Akin Ayodele (2002).....	3.0
Larry Smith (1999).....	3.0

INTERCEPTIONS (SEASON)

Reggie Nelson (2007).....	5
Derek Cox (2009).....	4
Dwayne Gratz (2013).....	2
Rashean Mathis (2003).....	2
Fernando Bryant (1999).....	2
Kevin Hardy (1996).....	2

TACKLES (SEASON)

Bryan Schwartz (1995).....	161
Kevin Hardy (1996).....	130
Clint Ingram (2006).....	117
Akin Ayodele (2002).....	108
T.J. Slaughter (2000).....	108

TACKLES (GAME)

Bryan Schwartz (Dec. 17, 1995 at Det.).....	21
Bryan Schwartz (Dec. 24, 1995 vs. Cle.).....	19
Bryan Schwartz (Dec. 10, 1995 vs. Ind.).....	17

TAKEAWAYS (SEASON)

Derek Cox (2009).....	5
Reggie Nelson (2007).....	5
Fernando Bryant (1999).....	5



OPPONENT RECORDS

SCORING

POINTS

Jeff Reed, Pittsburgh (12/1/02).....19
Several players tied (K. Moreno, Den., 2013)18

TOUCHDOWNS

Several players tied (D. Martin, T.B., 2013) 3

PASSING

PASSING YARDS

Matt Schaub, Hou. (11/18/12).....527
 Drew Brees, N.O. (11/4/07).....445
 Peyton Manning, Ind. (9/25/00).....440
 Carson Palmer, Ari. (11/17/13).....419
 Drew Brees, N.O. (12/27/15).....412

PASS ATTEMPTS

Matt Schaub, Hou. (11/16/12).....55
 Vinny Testaverde, Bal. (11/24/96).....50
 Rich Gannon, K.C. (11/9/97).....50
 Shane Matthews, Was. (11/10/02).....50
 Peyton Manning, Ind. (12/10/06).....50

INTERCEPTIONS THROWN

Jon Kitna, Dal. (10/31/10)..... 4
Several players tied (J. Russell, Oak. 2007) 3

TOUCHDOWN PASSES

Steve McNair, Ten. (12/26/99)..... 5
 Tony Banks, Bal. (9/10/00)..... 5
 Matt Schaub, Hou. (11/18/12)..... 5
Several players tied (P. Rivers, S.D., 2015) 4

PASS COMPLETIONS

Matt Schaub, Hou. (11/18/12).....43
 Drew Brees, N.O. (11/4/07).....35
 Jon Kitna, Dal. (10/31/10).....34
 Joe Flacco, Bal. (11/15/15).....34
Two players tied33

RUSHING

RUSHING YARDS

Chris Johnson, Ten. (11/1/09).....228
 Arian Foster, Hou. (1/2/10).....180
 Steven Jackson, Stl. (10/30/05).....179
 Shawn Alexander, Sea. (10/7/01).....176
 Chris Brown, Ten. (9/9/07).....175

RUSHING ATTEMPTS

Terry Allen, Was. (9/28/97).....36
Several players tied (A. Foster, Hou., 2011)33

LONGEST RUSHING TDs

Chris Johnson, Ten. (11/1/09).....89
 Marcus Mariota, Ten. (12/6/15).....87
 Joey Galloway, Sea. (11/12/95).....86
 Chris Johnson, Ten. (11/1/09).....52

RUSHING TOUCHDOWNS

Several players tied (K. Moreno, Den., 2013)..... 3

YARDAGE

SCRIMMAGE YARDS

Andre Johnson, Hou. (11/18/12).....273
 Josh Gordon, Cle. (12/1/13).....261
 Chris Johnson, Ten. (11/1/09).....239
 Terrell Davis, Den. (10/25/98).....212
 Albert Connell, Was. (10/22/00).....211

ALL-PURPOSE YARDS

Andre Johnson, Hou. (11/18/12).....273
 Ridel Anthony, T.B. (11/15/98).....269
 Josh Gordon, Cle. (12/1/13).....261
 Eddy Drummond, Det. (11/14/04).....257
 Andre Davis, Hou. (12/30/07).....254

RECEIVING

RECEPTIONS

Reggie Wayne, Ind. (10/3/10).....15
 Tim Brown, Oak. (12/21/97).....14
 David Boston, S.D. (10/5/03).....14
 Andre Johnson, Hou. (11/18/12).....14
Several players tied (A. Johnson, Hou. 2013)13

RECEIVING YARDS

Andre Johnson, Hou. (11/18/12).....273
 Josh Gordon, Cle. (12/1/13).....261
 Albert Connell, Was. (10/22/00).....211
 Terrell Owens, Buf. (11/22/09).....197
Several players tied (R. Wayne, Ind., 2010).....196

LONGEST RECEPTIONS

Terrell Owens, Buf. (11/22/09).....98
 Josh Gordon, Cle. (12/1/13).....95
 Michael Floyd, Ari. (11/17/13).....91
 Kevin Curtis, Stl. (10/30/05).....83
 Kenny Britt, Ten. (9/11/11).....80

RECEIVING TOUCHDOWNS

Several players tied (R. Moss, N.E., 2009)..... 3

KICKING

FIELD GOALS

Jeff Reed, Pit. (12/1/02)..... 6
 Adam Vinatieri, N.E. (9/22/96)..... 5
 Matt Stover, Bal. (10/8/00)..... 5

LONGEST FIELD GOALS

Jason Elam, Den. (10/25/98).....63
 Blair Walsh, Min. (9/9/12).....55
 Ryan Longwell, Min. (11/23/08).....54
Several players tied (N. Rackers, Hou., 2011)53

PUNTING

PUNTS

Chris Gardocki, Cle. (12/3/00).....12
Several players tied (B. Hartmann, Hou., 2011)10

LONGEST PUNTS

Brian Moorman, Buf. (9/12/04).....80
 Josh Miller, Pit. (12/2/99).....75
 Kyle Larson, Cin. (10/9/05).....75
 Craig Hentrich, Ten. (11/5/06).....73

INSIDE THE 20 (MIN. 5 PUNTS)

Several players tied (D. Colquitt, K.C., 2013)..... 5

GROSS AVERAGE (MIN. 4 PUNTS)

Craig Hentrich, Ten. (11/4/01).....57.5
 Mat McBriar, Dal. (9/10/06).....53.2
 Josh Miller, Pit. (12/2/99).....52.7

EXTRA POINTS

Several players tied (P. Dawson, S.F., 2013) 6

MOST BLOCKED KICKS (FGs, PATs)

Several players tied (Z. Smith, Bal., 2015)..... 1

OPPONENT RECORDS

DEFENSE

SACKS

Ryan Kerrigan, Was. (9/14/14).....	4.0
Connor Barwin, Hou. (11/27/11).....	4.0
John Abraham, Atl. (12/15/11)	3.5
Whitney Mercilus, Hou. (1/3/16).....	3.5

TACKLES

Steven Tulloch, Ten. (12/5/10)	17
Keith Brooking, Atl. (12/28/03).....	15
Jonathan Joseph, Cin. (11/2/08)	15
Jerod Mayo, N.E. (12/27/09)	15

INTERCEPTIONS

Samari Rolle, Ten. (12/26/99).....	3
Several players tied (M.Williams, NYJ, 2015)	2

LONGEST INTERCEPTION RETURN TDs

Anthony Henry, Cle. (12/16/01)	97t
Anthony Parker, Stl. (10/20/96).....	92t
Adam Jones, Ten. (12/17/06)	83t
Matt Giordano, Stl. (10/6/12)	82t

RETURNS

PUNT RETURNS

Jacoby Jones, Hou. (11/27/11).....	7
Dexter McCluster, K.C. (9/8/13).....	7
Several players tied (T. Holliday, Hou., 2012)	6

PUNT RETURN YARDS

Eddie Drummond, Det. (11/14/04)	199
Darius Reynaud, Ten. (12/30/12)	160
Jacoby Jones, Hou. (11/27/11).....	116
Roscoe Parrish, Buf. (11/26/06).....	104

LONGEST PUNT RETURNS

Eddie Drummond, Det. (11/14/04)	83t
Peter Warrick, Cin. (12/17/00).....	82t
Terrence Wilkins, Ind. (9/24/06)	82t
Roscoe Parrish, Buf. (11/26/06).....	82t

KICKOFF RETURNS

MarTey Jenkins, Ari. (12/10/00).....	8
Nate Jacquet, Min. (12/23/01)	8
Justin Miller, NYJ (10/8/06).....	8

KICKOFF RETURN YARDS

Andre Davis, Hou. (12/30/07).....	234
Glyn Milburn, Chi. (9/6/98).....	197
Adam Jones, Ten. (11/20/05)	196

LONGEST KICKOFF RETURNS

Andre Davis, Hou. (12/30/07).....	104t
Andre Davis, Hou. (12/30/07).....	97t
Aaron Bailey, Ind. (12/10/95)	95t
Chad Simpson, Ind. (12/17/09)	93t
Glyn Milburn, Chi. (9/6/98).....	88t



LEAGUE STATISTICS

REGULAR SEASON WEEK 11 AT DETROIT

WEEK 10 / THROUGH MONDAY, NOVEMBER 14, 2016

OFFENSE	N.O.	Car.	Buff.	Cin.	Pitt.	Clev.	Balt.	Dal.
GAMES (Won-Lost)	4-5	3-6	4-5	3-5-1	4-5	0-10	5-4	8-1
FIRST DOWNS	222	194	182	195	182	179	176	219
Rushing	57	58	76	56	40	45	38	91
Passing	152	121	86	117	127	119	113	112
Penalty	13	15	20	22	15	15	25	16
YDS GAINED (tot)	3849	3300	3093	3427	3331	3213	2997	3714
Avg per Game	427.7	366.7	343.7	380.8	370.1	321.3	333.0	412.7
RUSHING (net)	945	1025	1395	1040	816	990	773	1449
Avg per Game	105.0	113.9	155.0	115.6	90.7	99.0	85.9	161.0
Rushes	233	254	264	243	201	211	221	303
Yards per Rush	4.1	4.0	5.3	4.3	4.1	4.7	3.5	4.8
PASSING (net)	2904	2275	1698	2387	2515	2223	2224	2265
Avg per Game	322.7	252.8	188.7	265.2	279.4	222.3	247.1	251.7
Passes Att.	376	329	274	317	365	358	381	282
Completed	263	197	164	209	234	215	238	188
Pct Completed	69.9	59.9	59.9	65.9	64.1	60.1	62.5	66.7
Yards Gained	2992	2447	1814	2553	2638	2418	2383	2347
Sacked	13	23	24	28	14	30	20	13
Yards Lost	88	172	116	166	123	195	159	82
Had intercepted	7	11	3	4	8	11	9	2
Yards Opp Ret	198	75	31	20	52	55	124	0
Opp TDs on Int	2	2	0	0	0	0	0	0
PUNTS	34	40	41	44	44	51	50	27
Avg Yards	49.6	48.7	42.6	45.7	45.0	45.4	46.9	46.7
PUNT RETURNS	13	17	15	21	13	16	19	15
Avg Return	9.8	6.1	9.7	6.0	10.0	5.9	6.3	9.5
Returned for TD	0	0	0	0	0	0	0	0
KICKOFF RETURNS	20	20	20	18	14	17	13	10
Avg Return	17.0	21.1	20.5	26.1	22.1	17.2	27.3	23.5
Returned for TD	0	0	0	0	0	0	0	0
PENALTIES	54	60	72	57	60	63	72	61
Yards Penalized	514	509	658	454	579	483	593	504
FUMBLES BY	9	8	10	9	12	16	12	12
Fumbles Lost	6	8	2	5	2	4	5	5
Opp Fumbles	13	9	16	8	13	7	13	15
Opp Fum Lost	9	3	6	3	6	2	6	7
POSS. TIME (avg)	30:53	31:49	29:14	30:08	29:33	26:44	32:09	33:13
TOUCHDOWNS	32	25	29	20	27	20	16	30
Rushing	8	10	16	10	6	8	5	16
Passing	24	12	10	10	21	11	9	14
Returns	0	3	3	0	0	1	2	0
EXTRA-PT KICKS	29/30	20/22	24/26	19/20	21/21	15/16	12/12	27/27
2-PT CONVERSIONS	1/2	3/3	3/3	0/0	2/6	2/4	3/4	0/2
FIELD GOALS/FGA	14/19	15/19	11/15	16/21	9/13	12/17	22/22	17/19
POINTS SCORED	265	221	237	187	214	175	182	258
DEFENSE	N.O.	Car.	Buff.	Cin.	Pitt.	Clev.	Balt.	Dal.
POINTS ALLOWED	263	226	203	210	206	301	160	170
OPP FIRST DOWNS	204	176	191	191	180	237	134	192
Rushing	56	45	57	50	53	77	24	44
Passing	134	125	111	120	108	144	97	131
Penalty	14	6	23	21	19	16	13	17
OPP YARDS GAINED	3605	3164	3160	3379	3427	4191	2534	3111
Avg per Game	400.6	351.6	351.1	375.4	380.8	419.1	281.6	345.7
OPP RUSHING (net)	971	711	980	1051	924	1437	642	743
Avg per Game	107.9	79.0	108.9	116.8	102.7	143.7	71.3	82.6
Rushes	236	209	241	238	214	318	194	183
Yards per Rush	4.1	3.4	4.1	4.4	4.3	4.5	3.3	4.1
OPP PASSING (net)	2634	2453	2180	2328	2503	2754	1892	2368
Avg per Game	292.7	272.6	242.2	258.7	278.1	275.4	210.2	263.1
Passes Att.	338	336	288	326	337	344	313	346
Completed	220	220	180	210	223	225	198	241
Pct Completed	65.1	65.5	62.5	64.4	66.2	65.4	63.3	69.7
Sacked	17	27	30	17	13	16	22	19
Yards Lost	102	163	203	104	78	105	164	92
INTERCEPTED BY	6	9	6	9	4	8	11	4
Yards Returned	74	78	92	53	29	62	68	41
Returned for TD	0	1	1	0	0	1	0	0
OPP PUNT RETURNS	18	19	19	23	18	24	25	12
Avg return	7.8	13.5	5.2	8.9	10.3	8.3	11.8	12.3
OPP KICKOFF RET	19	14	29	22	11	13	13	19
Avg return	24.2	17.6	20.6	22.6	22.4	23.1	19.8	23.3
OPP TOUCHDOWNS	29	25	21	26	22	37	21	19
Rushing	12	5	11	7	10	12	4	4
Passing	13	17	10	19	11	25	16	15
Returns	4	3	0	0	1	0	1	0

WEEK 10 / THROUGH MONDAY, NOVEMBER 14, 2016

OFFENSE	Jax	Det.	Tenn.	Ind.	T.B.	K.C.	Ariz.	Minn.
GAMES (Won-Lost)	2-7	5-4	5-5	4-5	4-5	7-2	4-4-1	5-4
FIRST DOWNS	191	185	212	196	196	170	208	164
Rushing	37	44	73	57	43	48	53	38
Passing	130	117	116	117	127	113	133	114
Penalty	24	24	23	22	26	9	22	12
YDS GAINED (tot)	3090	3040	3861	3239	3218	2995	3438	2721
Avg per Game	343.3	337.8	386.1	359.9	357.6	332.8	382.0	302.3
RUSHING (net)	793	781	1460	882	944	897	982	628
Avg per Game	88.1	86.8	146.0	98.0	104.9	99.7	109.1	69.8
Rushes	188	199	299	217	253	220	238	235
Yards per Rush	4.2	3.9	4.9	4.1	3.7	4.1	4.1	2.7
PASSING (net)	2297	2259	2401	2357	2274	2098	2456	2093
Avg per Game	255.2	251.0	240.1	261.9	252.7	233.1	272.9	232.6
Passes Att.	380	318	319	347	350	327	375	316
Completed	228	214	205	221	214	215	224	215
Pct Completed	60.0	67.3	64.3	63.7	61.1	65.7	59.7	68.0
Yards Gained	2421	2373	2502	2565	2424	2226	2628	2258
Sacked	21	20	14	33	22	22	27	24
Yards Lost	124	114	101	208	150	128	172	165
Had intercepted	11	5	8	7	10	3	10	2
Yards Opp Ret	165	85	153	96	185	42	75	22
Opp TDs on Int	1	0	2	1	1	0	0	0
PUNTS	40	34	45	37	46	45	52	48
Avg Yards	47.3	49.8	45.2	50.8	46.3	45.9	40.1	43.2
PUNT RETURNS	24	11	21	14	15	22	24	21
Avg Return	6.4	13.4	7.1	6.4	9.2	14.9	5.5	11.9
Returned for TD	0	1	0	0	0	0	0	2
KICKOFF RETURNS	25	22	18	20	11	19	15	18
Avg Return	21.6	21.7	21.7	27.3	14.7	21.5	20.1	23.7
Returned for TD	0	0	0	1	0	0	0	0
PENALTIES	75	66	73	67	67	56	57	57
Yards Penalized	723	612	606	604	588	422	440	507
FUMBLES BY	13	2	11	10	12	9	16	10
Fumbles Lost	8	1	5	3	5	5	6	4
Opp Fumbles	8	9	3	11	14	16	15	13
Opp Fum Lost	2	3	2	5	9	9	7	8
POSS. TIME (avg)	27:53	29:30	30:40	30:40	30:32	30:01	32:05	30:48
TOUCHDOWNS	19	22	33	26	27	20	24	20
Rushing	3	3	11	7	5	5	10	5
Passing	16	18	22	17	20	11	13	11
Returns	0	1	0	2	2	4	1	4
EXTRA-PT KICKS	17/17	19/20	27/29	24/24	19/21	17/18	21/22	15/19
2-PT CONVERSIONS	2/2	1/1	0/4	1/2	3/6	1/1	0/2	1/1
FIELD GOALS/FGA	13/16	16/19	13/15	19/19	9/14	22/25	11/14	12/16
POINTS SCORED	174	205	264	239	216	205	202	175

DEFENSE	Jax	Det.	Tenn.	Ind.	T.B.	K.C.	Ariz.	Minn.
POINTS ALLOWED	239	206	251	256	242	168	160	152
OPP FIRST DOWNS	178	196	204	214	192	183	149	166
Rushing	63	63	47	56	55	50	53	44
Passing	92	116	138	136	122	121	88	103
Penalty	23	17	19	22	15	12	8	19
OPP YARDS GAINED	2949	3297	3614	3625	3474	3295	2657	2779
Avg per Game	327.7	366.3	361.4	402.8	386.0	366.1	295.2	308.8
OPP RUSHING (net)	1116	963	937	1034	1065	1095	900	873
Avg per Game	124.0	107.0	93.7	114.9	118.3	121.7	100.0	97.0
Rushes	266	224	219	222	248	235	240	213
Yards per Rush	4.2	4.3	4.3	4.7	4.3	4.7	3.8	4.1
OPP PASSING (net)	1833	2334	2677	2591	2409	2200	1757	1906
Avg per Game	203.7	259.3	267.7	287.9	267.7	244.4	195.2	211.8
Passes Att.	310	313	386	347	315	336	302	328
Completed	199	232	241	229	193	209	176	192
Pct Completed	64.2	74.1	62.4	66.0	61.3	62.2	58.3	58.5
Sacked	16	20	28	17	21	18	24	22
Yards Lost	102	115	194	93	128	114	149	159
INTERCEPTED BY	3	4	8	3	6	13	9	10
Yards Returned	39	14	47	19	54	198	137	149
Returned for TD	0	0	0	0	2	3	1	1
OPP PUNT RETURNS	17	20	24	13	18	19	17	13
Avg return	12.1	6.5	12.1	10.2	5.0	5.6	10.3	7.3
OPP KICKOFF RET	8	13	13	17	13	18	13	21
Avg return	17.6	20.4	25.6	20.9	23.5	26.7	19.0	26.1
OPP TOUCHDOWNS	24	24	28	27	29	20	17	15
Rushing	9	4	5	7	8	4	9	4
Passing	14	20	16	17	19	16	6	10
Returns	1	0	7	3	2	0	2	1

WEEK 10 / THROUGH MONDAY, NOVEMBER 14, 2016

OFFENSE	Chi.	NY-G	Miami	L.A.	N.E.	S.F.	Phil.	Sea.
GAMES (Won-Lost)	2-7	6-3	5-4	4-5	7-2	1-8	5-4	6-2-1
FIRST DOWNS	168	171	160	157	194	165	181	167
Rushing	46	39	56	43	62	63	64	40
Passing	115	113	90	101	109	90	101	114
Penalty	7	19	14	13	23	12	16	13
YDS GAINED (tot)	3126	3070	3058	2772	3427	2797	3096	3077
Avg per Game	347.3	341.1	339.8	308.0	380.8	310.8	344.0	341.9
RUSHING (net)	895	668	1083	743	1012	1076	1070	699
Avg per Game	99.4	74.2	120.3	82.6	112.4	119.6	118.9	77.7
Rushes	194	198	225	226	268	265	251	214
Yards per Rush	4.6	3.4	4.8	3.3	3.8	4.1	4.3	3.3
PASSING (net)	2231	2402	1975	2029	2415	1721	2026	2378
Avg per Game	247.9	266.9	219.4	225.4	268.3	191.2	225.1	264.2
Passes Att.	322	350	266	313	281	282	312	315
Completed	204	225	173	191	197	157	202	211
Pct Completed	63.4	64.3	65.0	61.0	70.1	55.7	64.7	67.0
Yards Gained	2333	2481	2117	2169	2531	1828	2121	2550
Sacked	18	13	20	23	19	21	19	19
Yards Lost	102	79	142	140	116	107	95	172
Had intercepted	6	10	7	11	1	8	5	3
Yards Opp Ret	65	71	53	149	2	95	53	13
Opp TDs on Int	1	0	1	3	0	0	0	0
PUNTS	42	47	45	50	37	52	38	43
Avg Yards	43.3	47.5	46.5	46.6	44.1	45.3	45.2	44.3
PUNT RETURNS	18	17	22	24	24	14	14	18
Avg Return	9.8	7.1	9.7	9.3	8.5	8.6	14.1	9.8
Returned for TD	1	0	1	0	0	0	0	0
KICKOFF RETURNS	21	16	18	16	16	18	18	20
Avg Return	19.3	23.8	27.4	22.7	20.6	20.5	33.7	22.0
Returned for TD	0	0	1	0	0	0	2	0
PENALTIES	66	49	72	75	59	49	75	73
Yards Penalized	559	510	684	642	556	422	617	635
FUMBLES BY	15	13	13	11	18	16	16	12
Fumbles Lost	7	8	5	3	7	10	6	3
Opp Fumbles	9	9	13	12	12	13	15	10
Opp Fum Lost	3	1	3	6	4	8	7	3
POSS. TIME (avg)	27:29	26:43	27:53	30:05	30:18	25:46	32:38	28:33
TOUCHDOWNS	15	21	24	14	29	21	22	20
Rushing	4	4	11	4	13	11	10	8
Passing	9	15	10	9	16	10	9	11
Returns	2	2	3	1	0	0	3	1
EXTRA-PT KICKS	15/15	20/21	22/22	13/13	27/29	20/20	19/20	16/19
2-PT CONVERSIONS	0/0	0/0	1/1	0/1	0/0	1/1	2/2	0/1
FIELD GOALS/FGA	12/15	12/13	12/15	14/16	12/15	13/14	23/27	19/21
POINTS SCORED	141	182	204	139	241	187	226	193
DEFENSE	Chi.	NY-G	Miami	L.A.	N.E.	S.F.	Phil.	Sea.
POINTS ALLOWED	215	184	206	173	163	283	160	158
OPP FIRST DOWNS	188	180	191	182	189	208	163	188
Rushing	47	52	53	54	49	83	53	52
Passing	120	114	111	104	122	106	89	113
Penalty	21	14	27	24	18	19	21	23
OPP YARDS GAINED	3071	3234	3279	2943	3253	3867	2907	3046
Avg per Game	341.2	359.3	364.3	327.0	361.4	429.7	323.0	338.4
OPP RUSHING (net)	886	829	1159	928	909	1624	905	871
Avg per Game	98.4	92.1	128.8	103.1	101.0	180.4	100.6	96.8
Rushes	239	232	263	236	222	317	207	252
Yards per Rush	3.7	3.6	4.4	3.9	4.1	5.1	4.4	3.5
OPP PASSING (net)	2185	2405	2120	2015	2344	2243	2002	2175
Avg per Game	242.8	267.2	235.6	223.9	260.4	249.2	222.4	241.7
Passes Att.	327	383	312	330	352	312	308	322
Completed	218	226	191	205	222	192	177	204
Pct Completed	66.7	59.0	61.2	62.1	63.1	61.5	57.5	63.4
Sacked	24	14	22	16	16	16	25	29
Yards Lost	156	99	149	117	106	64	158	177
INTERCEPTED BY	5	9	9	5	5	7	9	7
Yards Returned	49	114	137	15	35	49	100	53
Returned for TD	0	1	1	0	0	0	1	0
OPP PUNT RETURNS	13	19	20	18	12	23	11	19
Avg return	13.9	13.6	10.1	4.7	5.8	10.0	11.6	6.9
OPP KICKOFF RET	19	18	15	13	22	23	19	12
Avg return	22.5	23.6	19.2	19.9	19.5	18.8	18.4	22.3
OPP TOUCHDOWNS	22	16	22	22	18	33	18	16
Rushing	7	8	7	6	6	13	4	9
Passing	13	8	14	13	12	19	13	6
Returns	2	0	1	3	0	1	1	1

WEEK 10 / THROUGH MONDAY, NOVEMBER 14, 2016

OFFENSE	G.B.	Wash.	Hou.	Oak.	Denv.	NY-J	S.D.	Atl.
GAMES (Won-Lost)	4-5	5-3-1	6-3	7-2	7-3	3-7	4-6	6-4
FIRST DOWNS	204	209	164	198	193	186	228	226
Rushing	51	56	58	55	54	55	58	66
Passing	129	133	94	121	118	108	143	148
Penalty	24	20	12	22	21	23	27	12
YDS GAINED (tot)	3203	3670	2779	3610	3247	3353	3781	4166
Avg per Game	355.9	407.8	308.8	401.1	324.7	335.3	378.1	416.6
RUSHING (net)	922	1020	1093	1150	974	1160	1030	1076
Avg per Game	102.4	113.3	121.4	127.8	97.4	116.0	103.0	107.6
Rushes	202	226	251	238	264	259	268	249
Yards per Rush	4.6	4.5	4.4	4.8	3.7	4.5	3.8	4.3
PASSING (net)	2281	2650	1686	2460	2273	2193	2751	3090
Avg per Game	253.4	294.4	187.3	273.3	227.3	219.3	275.1	309.0
Passes Att.	373	355	324	354	350	346	371	346
Completed	234	238	190	234	212	197	229	236
Pct Completed	62.7	67.0	58.6	66.1	60.6	56.9	61.7	68.2
Yards Gained	2418	2747	1818	2505	2421	2291	2886	3247
Sacked	22	12	17	11	26	21	25	24
Yards Lost	137	97	132	45	148	98	135	157
Had intercepted	7	7	9	3	8	15	11	5
Yards Opp Ret	77	105	79	5	93	101	283	14
Opp TDs on Int	0	1	0	0	1	1	2	1
PUNTS	28	25	41	44	48	48	36	28
Avg Yards	44.9	44.4	48.2	48.4	46.0	42.9	44.9	46.0
PUNT RETURNS	11	16	23	26	19	14	22	15
Avg Return	10.8	15.8	13.0	10.1	9.8	5.4	7.5	11.7
Returned for TD	0	1	1	0	0	0	0	0
KICKOFF RETURNS	14	15	19	17	13	22	18	18
Avg Return	22.5	22.5	18.5	20.6	22.5	24.2	17.9	22.7
Returned for TD	0	0	0	0	0	0	0	0
PENALTIES	57	70	46	94	72	61	59	71
Yards Penalized	477	533	442	800	607	491	439	619
FUMBLES BY	15	12	10	7	13	15	17	5
Fumbles Lost	7	5	4	3	7	5	11	3
Opp Fumbles	7	14	10	17	13	15	13	14
Opp Fum Lost	3	6	4	7	10	3	8	5
POSS. TIME (avg)	31:15	31:00	30:04	32:07	29:04	30:53	31:18	29:07
TOUCHDOWNS	25	21	15	28	25	19	33	36
Rushing	3	6	2	11	8	8	9	9
Passing	22	14	11	17	14	10	20	24
Returns	0	1	2	0	3	1	4	3
EXTRA-PT KICKS	20/22	20/21	14/15	23/23	22/23	17/19	29/32	31/32
2-PT CONVERSIONS	1/3	0/0	0/0	3/4	1/2	0/0	0/1	2/4
FIELD GOALS/FGA	17/19	22/26	19/24	16/22	21/24	16/18	21/23	23/25
POINTS SCORED	223	212	161	245	239	179	292	320
DEFENSE	G.B.	Wash.	Hou.	Oak.	Denv.	NY-J	S.D.	Atl.
POINTS ALLOWED	234	209	188	223	189	244	278	283
OPP FIRST DOWNS	174	207	161	187	194	200	204	239
Rushing	38	62	55	54	60	49	60	62
Passing	120	122	92	111	112	133	131	155
Penalty	16	23	14	22	22	18	13	22
OPP YARDS GAINED	3052	3289	2857	3582	3180	3459	3619	3859
Avg per Game	339.1	365.4	317.4	398.0	318.0	345.9	361.9	385.9
OPP RUSHING (net)	768	1037	1086	1033	1237	854	874	1029
Avg per Game	85.3	115.2	120.7	114.8	123.7	85.4	87.4	102.9
Rushes	214	225	250	220	284	245	226	245
Yards per Rush	3.6	4.6	4.3	4.7	4.4	3.5	3.9	4.2
OPP PASSING (net)	2284	2252	1771	2549	1943	2605	2745	2830
Avg per Game	253.8	250.2	196.8	283.2	194.3	260.5	274.5	283.0
Passes Att.	297	325	291	326	344	362	400	418
Completed	191	219	176	200	193	234	253	285
Pct Completed	64.3	67.4	60.5	61.3	56.1	64.6	63.3	68.2
Sacked	23	25	19	13	29	19	19	22
Yards Lost	157	159	121	74	163	126	134	140
INTERCEPTED BY	7	6	4	8	10	6	11	6
Yards Returned	77	56	60	107	197	90	168	175
Returned for TD	0	0	1	0	2	0	2	2
OPP PUNT RETURNS	10	12	28	18	24	23	19	10
Avg return	9.0	7.2	11.6	12.9	6.2	9.0	4.8	11.4
OPP KICKOFF RET	19	11	34	25	19	19	14	21
Avg return	31.6	31.0	21.9	21.3	16.9	24.3	22.5	22.0
OPP TOUCHDOWNS	26	25	19	25	19	27	33	33
Rushing	5	13	10	8	9	6	14	9
Passing	19	10	8	17	9	16	16	23
Returns	2	2	1	0	1	5	3	1

WEEK 10 / THROUGH MONDAY, NOVEMBER 14, 2016

OFFENSE	NFL/Avg
GAMES (Won-Lost)	---
FIRST DOWNS	188.8
Rushing	53.8
Passing	116.9
Penalty	18.2
YDS GAINED (tot)	3273.7
Avg per Game	356.3
RUSHING (net)	983.5
Avg per Game	107.0
Rushes	236.8
Yards per Rush	4.2
PASSING (net)	2290.2
Avg per Game	249.3
Passes Att.	333.6
Completed	211.7
Pct Completed	63.5
Yards Gained	2420.4
Sacked	20.6
Yards Lost	130.2
Had intercepted	7.1
Yards Opp Ret	82.4
Opp TDs on Int	0.6
PUNTS	41.6
Avg Yards	45.8
PUNT RETURNS	18.1
Avg Return	9.2
Returned for TD	0.2
KICKOFF RETURNS	17.5
Avg Return	22.1
Returned for TD	0.1
PENALTIES	64.5
Yards Penalized	557.2
FUMBLES BY	11.8
Fumbles Lost	5.3
Opp Fumbles	11.8
Opp Fum Lost	5.3
POSS. TIME (avg)	30:00
TOUCHDOWNS	23.7
Rushing	7.8
Passing	14.4
Returns	1.5
EXTRA POINTS (tot)	95%
Kicks Made/2Pt	54%
FIELD GOALS/FGA	16/19
POINTS SCORED	212.6

DEFENSE	NFL/Avg
POINTS ALLOWED	212.6
OPP FIRST DOWNS	188.8
Rushing	53.8
Passing	116.9
Penalty	18.2
OPP YARDS GAINED	3273.7
Avg per Game	356.3
OPP RUSHING (net)	983.5
Avg per Game	107.0
Rushes	236.8
Yards per Rush	4.2
OPP PASSING (net)	2290.2
Avg per Game	249.3
Passes Att.	333.6
Completed	211.7
Pct Completed	63.5
Sacked	20.6
Yards Lost	130.2
INTERCEPTED BY	7.1
Yards Returned	82.4
Returned for TD	0.6
OPP PUNT RETURNS	18.1
Avg return	9.2
OPP KICKOFF RET	17.5
Avg return	22.1
OPP TOUCHDOWNS	23.7
Rushing	7.8
Passing	14.4
Returns	1.5

WEEK 10 / THROUGH MONDAY, NOVEMBER 14, 2016

TEAM RANKINGS

American Football Conference**Offense****Defense**

	Total	Rush	Pass	Total	Rush	Pass
Balt.	12	16	8	*1	*1	4
Buff.	8	1	15	6	7	6
Cin.	3T	7	5	12	10	8
Cleve.	15	11	12	16	16	13
Denver	14	13	11	3	13	*1
Hou.	16	4	16	2	11	2
Ind.	7	12	6	15	9	16
Jax	9	15	7	4	14	3
K.C.	13	10	10	11	12	7
Miami	10	5	13	10	15	5
N.E.	3T	8	4	8	5	9
Jets	11	6	14	5	2	10
Oak.	1	3	3	14	8	15
Pitt.	6	14	1	13	6	14
S.D.	5	9	2	9	3	12
Tenn.	2	2	9	7	4	11

National Football Conference**Offense****Defense**

	Total	Rush	Pass	Total	Rush	Pass
Ariz.	5	6	4	1	8	1
Atl.	2	7	2	13	10	15
Car.	6	4	8	9	1	14
Chi.	9	11	12	7	7	6
Dallas	3	*1	10	8	2	11
Det.	13	12	11	12	12	10
G.B.	8	10	7	6	3	9
L.A.	15	13	14	4	11	4
Minn.	16	16	13	2	6	2
N.O.	*1	8	*1	15	13	16
Giants	12	15	5	10	4	12
Phil.	10	3	15	3	9	3
S.F.	14	2	16	16	16	7
Sea.	11	14	6	5	5	5
T.B.	7	9	9	14	15	13
Wash.	4	5	3	11	14	8

National Football League**Offense****Defense**

	Total	Rush	Pass	Total	Rush	Pass
Ariz.	7	14	7	2	12	2
Atl.	2	15	2	26	16	29
Balt.	25	28	20	*1	*1	5
Buff.	18	2	31	14	20	11
Car.	12	11	15	15	2	25
Chi.	16	21	19	11	11	12
Cin.	8T	10	10	24	24	17
Cleve.	28	22	27	31	31	27
Dallas	3	*1	17	12	3	21
Denver	27	24	24	5	28	*1
Det.	23	27	18	23	18	18
G.B.	15	19	14	10	4	16
Hou.	30	5	32	4	26	3
Ind.	13	23	12	30	22	31
Jax	19	26	13	8	29	4
K.C.	26	20	22	22	27	13
L.A.	31	29	25	7	17	8
Miami	22	6	28	20	30	9
Minn.	32	32	23	3	10	6
N.E.	8T	13	8	18	14	19
N.O.	*1	16	*1	29	19	32
Giants	21	31	9	16	7	22
Jets	24	9	29	13	5	20
Oak.	5	4	6	28	21	30
Phil.	17	8	26	6	13	7
Pitt.	11	25	4	25	15	28
S.D.	10	18	5	19	6	26
S.F.	29	7	30	32	32	14
Sea.	20	30	11	9	9	10
T.B.	14	17	16	27	25	23
Tenn.	6	3	21	17	8	24
Wash.	4	12	3	21	23	15

T = Tied for position*** = League Leader**

WEEK 10 / THROUGH MONDAY, NOVEMBER 14, 2016

AFC / TEAM/OFFENSE RANK

Tm	(A)	(B)	(C)	(D)	(E)	(F)	(G)	(H)	(I)	(J)	(K)	(L)	(M)	(N)	(O)	(P)	(Q)
BAL	12	15	16	16	8	15	9	5	10	16	11t	13	2	5	11	12	1t
BUF	8	8	1	1	15	14	4	14	8t	6	5	7	13	16	14	6	13
CIN	3t	5	7	8	5	4	5	15	4	14	2	14	4	9	13	11	12
CLE	15	10	11	5	12	12	15	13	15	11	6t	15	16	10	7	16	15
DEN	14	14	13	15	11	9	8	11	11	8	3	5	6	7	3	7	6
HOU	16	16	4	7	16	16	12	4	14	7	15	2	14	3	10	15	11
IND	7	9	12	11	6	8	6	16	3	4	6t	11	3	1	1	4	1t
JAC	9	13	15	9	7	13	13	6	6	13	10	12	9	4	12	13	8
KC	13	12	10	10	10	10	3	8	12	15	1	1	10	8	4	9	5
MIA	10	4	5	4	13	5	11	12	16	12	16	6	1	6	8	10	9t
NE	3t	2	8	14	4	1	1	10	5	1	6t	8	12	14	5	3	9t
NYJ	11	11	6	6	14	11	16	7	13	9	6t	16	5	15	16	14	4
OAK	1	3	3	3	3	6	2	1	2	10	4	3	11	2	2	2	14
PIT	6	6	14	12	1	7	7	2	8t	5	11t	4	7	12	9	8	16
SD	5	7	9	13	2	3	14	9	1	3	13t	9	15	13	6	1	3
TEN	2	1	2	2	9	2	10	3	7	2	13t	10	8	11	15	5	7

AFC / OPPONENT/DEFENSE RANK

Tm	(A)	(B)	(C)	(D)	(E)	(F)	(G)	(H)	(I)	(J)	(K)	(L)	(M)	(N)	(O)	(P)	(Q)	(R)	(S)
BAL	1	1	1	1	4	3	2	5	1	1	16	13	5	4	9	1	1	5t	1
BUF	6	10	7	4	6	12	9	1	12t	8	3	2	6	2	3	6	14t	4	9
CIN	12	12	10	12	8	10	5	9	12t	11	4	7	12	9t	11	9	5	12	7
CLE	16	14	16	13	13	16	8	13	15	16	15	6	13	9t	10	16	3	16	16
DEN	3	2	13	10	1	1	3	2	3	5	7	5	1	16	15	4	11t	2	6
HOU	2	4	11	9	2	4	13	6	2	4	1	12	9	8	5	5	14t	13	10
IND	15	15	9	14	16	13	16	11	16	13	10t	10	7	15	16	15	9	11	15
JAC	4	3	14	6	3	2	15	10	4	14	10t	14	2	13	13	13	13	15	5
KC	11	8	12	15	7	5	1	7	7	15	8	3	16	7	1	3	2	3	14
MIA	10	5	15	11	5	6	4	4	12t	2t	10t	9	3	1	2	7t	7	10	13
NE	8	6	5	5	9	7	12	14	11	12	5	4	4	5	7	2	4	1	3
NYJ	5	7	2	2	10	11	11	8	5t	9	2	8	14	6	14	10	14t	14	11
OAK	14	16	8	16	15	15	7	15	10	2t	6	16	8	12	6	11	8	5t	8
PIT	13	13	6	8	14	14	14	16	5t	7	9	11	10	3	4	7t	10	9	12
SD	9	9	3	3	12	9	6	12	8t	10	14	1	11	11	12	14	6	7	4
TEN	7	11	4	7	11	8	10	3	8t	6	10t	15	15	14	8	12	11t	8	2

- (A) Total Yards per Game
- (B) Yards per Play
- (C) Rushing Yards per Game
- (D) Rushing Yards per Attempt
- (E) Passing Net Yards per Game
- (F) Passing Net Yards per Play
- (G) Passing, Percent Had Intercepted
- (H) Sacks per Pass Play
- (I) First Downs per Game
- (J) Third Down Efficiency
- (K) Fourth Down Efficiency
- (L) Punt Return Average
- (M) Kickoff Return Average
- (N) Gross Punting Average
- (O) Net Punting Average
- (P) Points per Game
- (Q) Field Goal Percentage
- (R) Points per Game Differential
- (S) Net Yards per Game Differential

WEEK 10 / THROUGH MONDAY, NOVEMBER 14, 2016

NFC / TEAM/OFFENSE RANK

Tm	(A)	(B)	(C)	(D)	(E)	(F)	(G)	(H)	(I)	(J)	(K)	(L)	(M)	(N)	(O)	(P)	(Q)
ARI	5	10	6	7	4	13	11	13	4	6	14	16	13	16	16	10	13
ATL	2	1	7	5	2	1	4	11	6	10	6	5	6	8	5	1	3
CAR	6	9	4	10	8	9	15	12	8	8	4	15	11	3	12	6	12
CHI	9	5	11	2	12	8	8	5	12	15	16	8	14	14	14	15	11
DAL	3	2	1	1	10	2	2	4	2	2	1	10	4	5	13	3	5t
DET	13	6	12	11	11	6	5	10	9	5	2	3	10	1	1	9	10
GB	8	11	10	3	7	15	9	6	5	3	12t	6	8	11	6	5	5t
LA	15	14	13	14	14	14	16	14	16	12	12t	11	5	6	2	16	7
MIN	16	16	16	16	13	10	1	16	15	9	7t	4	3	15	8	14	14
NO	1	4	8	9	1	3	7	2	1	1	3	9	15	2	3	2	15
NYG	12	8	15	13	5	7	13t	3	11	14	9	14	2	4	9	13	2
PHI	10	12	3	6	15	11	6	8	10	16	5	2	1	10	11	4	8
SF	14	15	2	8	16	16	12	15	14	13	11	13	12	9	7	12	1
SEA	11	7	14	15	6	5	3	7	13	11	7t	7	9	13	10	11	4
TB	7	13	9	12	9	12	13t	9	7	7	10	12	16	7	4	7	16
WAS	4	3	5	4	3	4	10	1	3	4	15	1	7	12	15	8	9

NFC / OPPONENT/DEFENSE RANK

Tm	(A)	(B)	(C)	(D)	(E)	(F)	(G)	(H)	(I)	(J)	(K)	(L)	(M)	(N)	(O)	(P)	(Q)	(R)	(S)
ARI	1	1	8	6	1	1	2	4	1	3	6t	10	4	5	12	3t	11	3	1
ATL	13	9	10	11	15	8	14	12	16	13	11	11	7	16	13	14	4t	5	4
CAR	9	8	1	1	14	11	4	3	5	4	13	14	1	13	16	11	2	11	8
CHI	7	6	7	5	6	7	12	7	8t	6	16	16	9	15	15	10	15	15	9
DAL	8	10	2	8	11	10	16	11	10t	9	6t	13	10	2t	3	5	7t	1	2
DET	12	13	12	13	10	13	15	10	12	16	6t	3	6	6	2	8	3	9	15
GB	6	11	3	4	9	14	5	5	4	5	12	8	16	4	10	12	16	12	7
LA	4	4	11	7	4	3	13	15	7	10	15	1	5	8	7	6	4t	14	13
MIN	2	2	6	9	2	2	1	8	3	8	1	6	14	11	5	1	12t	6	11
NO	15	16	13	10	16	16	11	14	13	11	4t	7	13	12	6	15	14	8	5
NYG	10	5	4	3	12	5	6	16	6	7	6t	15	12	10	14	7	12t	10	12
PHI	3	7	9	14	3	4	3	2	2	2	3	12	2	9	8	3t	4t	2	6
SF	16	15	16	16	7	12	7	13	15	15	2	9	3	7	11	16	9	16	16
SEA	5	3	5	2	5	6	8	1	8t	12	4t	4	8	1	1	2	1	4	10
TB	14	14	15	12	13	15	9	9	10t	1	14	2	11	2t	9	13	7t	13	14
WAS	11	12	14	15	8	9	10	6	14	14	6t	5	15	14	4	9	10	7	3

- (A) Total Yards per Game
- (B) Yards per Play
- (C) Rushing Yards per Game
- (D) Rushing Yards per Attempt
- (E) Passing Net Yards per Game
- (F) Passing Net Yards per Play
- (G) Passing, Percent Had Intercepted
- (H) Sacks per Pass Play
- (I) First Downs per Game
- (J) Third Down Efficiency
- (K) Fourth Down Efficiency
- (L) Punt Return Average
- (M) Kickoff Return Average
- (N) Gross Punting Average
- (O) Net Punting Average
- (P) Points per Game
- (Q) Field Goal Percentage
- (R) Points per Game Differential
- (S) Net Yards per Game Differential

WEEK 10 / THROUGH MONDAY, NOVEMBER 14, 2016**NFL / TEAM/OFFENSE RANK**

Tm	(A)	(B)	(C)	(D)	(E)	(F)	(G)	(H)	(I)	(J)	(K)	(L)	(M)	(N)	(O)	(P)	(Q)
BAL	25	30	28	28	20	31	19	9	20	30	24t	27	3	9	21	24t	1t
BUF	18	15	2	1	31	29	7	30	17t	14	11	16	24t	31	26	9	28
CIN	8t	10	10	13	10	9	8	31	11	28	5	29	5	17	25	22t	25
CLE	28	21	22	6	27	27	29	29	30	23	12t	30	30	18	12	30	30
DEN	27	27	24	27	24	22	18	25	21	18	6t	12	14	14	7	14	12t
HOU	30	32	5	11	32	32	23	8	28t	15	30	5	28	6	19	29	22
IND	13	18	23	18	12	17	16	32	9t	11	12t	25	4	1	5	7	1t
JAC	19	25	26	15	13	28	27	10	14	27	18	26	19	8	23	27	18
KC	26	24	20	17	22	24	5	18	23	29	4	2	20	16	8	17t	11
MIA	22	8	6	4	28	10	21	27	31	25	32	15	2	12	13	19	19t
NE	8t	6	13	25	8	2	1	20	12t	2	12t	21	23	27	10	6	19t
NYJ	24	22	9	10	29	25	32	14	25	19	12t	32	6	30	30	28	10
OAK	5	7	4	3	6	11	4	1	8	21	10	9	22	5	6	5	29
PIT	11	11	25	20	4	13	17	5	17t	13	24t	10	15	22	14	15	31
SD	10	12	18	24	5	8	28	19	5	8	26t	22	29	24	11	3	6
TEN	6	5	3	2	21	6	20	6	15	3	26t	23	18	21	29	8	14
ARI	7	19	14	16	7	21	22	23	4	9	26t	31	26	32	32	20	24
ATL	2	1	15	12	2	1	9	21	7	17	9	7	11	15	9	1	5
CAR	12	17	11	22	15	16	30	22	12t	12	6t	28	21	4	24	12	23
CHI	16	9	21	7	19	15	13	11	24	31	31	13	27	28	28	31	19t
DAL	3	2	1	5	17	3	3	7	2	4	1	17	9	10	27	4	8t
DET	23	13	27	23	18	12	10	17	16	7	2	4	17	2	1	17t	17
GB	15	20	19	8	14	26	14	12	6	5	22t	8	13	23	15	11	8t
LA	31	28	29	30	25	23	31	24	32	22	22t	18	10	11	2	32	12t
MIN	32	31	32	32	23	18	2	28	28t	16	12t	6	8	29	17	26	26
NO	1	4	16	21	1	4	12	3	1	1	3	14	31	3	3	2	27
NYG	21	16	31	29	9	14	25t	4	22	26	19	24	7	7	18	24t	4
PHI	17	23	8	14	26	19	11	15	19	32	8	3	1	20	22	10	15
SF	29	29	7	19	30	30	24	26	27	24	21	20	24t	19	16	22t	3
SEA	20	14	30	31	11	7	6	13	26	20	12t	11	16	26	20	21	7
TB	14	26	17	26	16	20	25t	16	9t	10	20	19	32	13	4	13	32
WAS	4	3	12	9	3	5	15	2	3	6	29	1	12	25	31	16	16

- (A) Total Yards per Game
- (B) Yards per Play
- (C) Rushing Yards per Game
- (D) Rushing Yards per Attempt
- (E) Passing Net Yards per Game
- (F) Passing Net Yards per Play
- (G) Passing, Percent Had Intercepted
- (H) Sacks per Pass Play
- (I) First Downs per Game
- (J) Third Down Efficiency
- (K) Fourth Down Efficiency
- (L) Punt Return Average
- (M) Kickoff Return Average
- (N) Gross Punting Average
- (O) Net Punting Average
- (P) Points per Game
- (Q) Field Goal Percentage

WEEK 10 / THROUGH MONDAY, NOVEMBER 14, 2016

NFL / OPPONENT/DEFENSE RANK

Tm	(A)	(B)	(C)	(D)	(E)	(F)	(G)	(H)	(I)	(J)	(K)	(L)	(M)	(N)	(O)	(P)	(Q)	(R)	(S)
BAL	1	2	1	1	5	5	2	12	1	1	28	25	9	7	19	3t	1	11t	3
BUF	14	19	20	12	11	24	17	1	21t	12t	4	4	12	3	4	13	29t	8	20
CIN	24	24	24	26	17	21	8	21	21t	19	5	14	21	17t	22	18	8	24	16
CLE	31	30	31	27	27	32	14	28	30	32	26	13	22	17t	21	31	3	32	31
DEN	5	3	28	23	1	1	6	3	7	9	10	7	1	32	30	9	21t	4	14
HOU	4	8	26	22	3	6	27	15	3	8	1	23	15	14	8	12	29t	26	21
IND	30	31	22	29	31	26	32	25	31	23	15t	19	13	30	32	29	18	23	30
JAC	8	5	29	16	4	4	31	22	9	25	15t	26	2	24	28	25	28	29	12
KC	22	16	27	30	13	11	1	18	14	26	13	5	30	13	1	7	2	6	29
MIA	20	12	30	25	9	13	7	11	21t	2t	15t	18	7	2	3	14t	13	19t	26
NE	18	13	14	13	19	14	26	29	20	22	6	6	8	8	10	6	4	2	9
NYJ	13	14	5	4	20	22	22	20	10t	16	3	16	27	9	29	20	29t	28	22
OAK	28	32	21	31	30	31	11	30	17	2t	7t	29	14	20	9	21	16	11t	18
PIT	25	28	15	21	28	28	29	31	10t	11	14	20	18	4	6	14t	19t	15	23
SD	19	17	6	9	26	19	9	27	15t	18	24	2	20	19	23	27	9t	13	11
TEN	17	21	8	18	24	17	18	10	15t	10	15t	27	28	27	18	22	21t	14	7
ARI	2	1	12	8	2	2	4	6	2	6	15t	21	6	11	24	3t	23	5	1
ATL	26	18	16	17	29	15	25	19	32	28	25	22	16	31	25	28	9t	9	5
CAR	15	15	2	2	25	20	10	5	8	7	29	30	3	26	31	23	6	21	13
CHI	11	10	11	7	12	12	23	9	18t	14	32	32	19	29	27	19	27	30	15
DAL	12	20	3	11	21	18	30	17	24t	20	15t	28	23	5t	7	8	14t	1	2
DET	23	25	18	20	18	25	28	16	26	31	15t	8	11	12	5	14t	7	18	28
GB	10	22	4	6	16	27	12	7	6	12t	27	15	32	10	17	24	29t	22	10
LA	7	7	17	10	8	7	24	26	13	21	31	1	10	16	14	10	9t	27	25
MIN	3	4	10	14	6	3	3	13	5	17	2	11	29	23	12	1	24t	10	19
NO	29	29	19	15	32	30	21	24	27	24	11t	12	26	25	13	30	26	17	6
NYG	16	9	7	5	22	9	13	32	10t	15	15t	31	25	22	26	11	24t	19t	24
PHI	6	11	13	24	7	8	5	4	4	5	9	24	4	21	15	3t	9t	3	8
SF	32	27	32	32	14	23	15	23	29	30	7t	17	5	15	20	32	17	31	32
SEA	9	6	9	3	10	10	16	2	18t	27	11t	9	17	1	2	2	5	7	17
TB	27	26	25	19	23	29	19	14	24t	4	30	3	24	5t	16	26	14t	25	27
WAS	21	23	23	28	15	16	20	8	28	29	15t	10	31	28	11	17	19t	16	4

- (A) Total Yards per Game
- (B) Yards per Play
- (C) Rushing Yards per Game
- (D) Rushing Yards per Attempt
- (E) Passing Net Yards per Game
- (F) Passing Net Yards per Play
- (G) Passing, Percent Had Intercepted
- (H) Sacks per Pass Play
- (I) First Downs per Game
- (J) Third Down Efficiency
- (K) Fourth Down Efficiency
- (L) Punt Return Average
- (M) Kickoff Return Average
- (N) Gross Punting Average
- (O) Net Punting Average
- (P) Points per Game
- (Q) Field Goal Percentage
- (R) Points per Game Differential
- (S) Net Yards per Game Differential

WEEK 10 / THROUGH MONDAY, NOVEMBER 14, 2016**AFC / TOTAL OFFENSE**

Rank	Team	Total	Rushing	Passing	Total	Rushing	Passing
1)	Oakland	3610	1150	2460	401.1	127.8	273.3
2)	Tennessee	3861	1460	2401	386.1	146.0	240.1
3t)	Cincinnati	3427	1040	2387	380.8	115.6	265.2
3t)	New England	3427	1012	2415	380.8	112.4	268.3
5)	San Diego	3781	1030	2751	378.1	103.0	275.1
6)	Pittsburgh	3331	816	2515	370.1	90.7	279.4
7)	Indianapolis	3239	882	2357	359.9	98.0	261.9
8)	Buffalo	3093	1395	1698	343.7	155.0	188.7
9)	Jacksonville	3090	793	2297	343.3	88.1	255.2
10)	Miami	3058	1083	1975	339.8	120.3	219.4
11)	New York Jets	3353	1160	2193	335.3	116.0	219.3
12)	Baltimore	2997	773	2224	333.0	85.9	247.1
13)	Kansas City	2995	897	2098	332.8	99.7	233.1
14)	Denver	3247	974	2273	324.7	97.4	227.3
15)	Cleveland	3213	990	2223	321.3	99.0	222.3
16)	Houston	2779	1093	1686	308.8	121.4	187.3

AFC / TOTAL DEFENSE

Rank	Team	Total	Rushing	Passing	Total	Rushing	Passing
1)	Baltimore	2534	642	1892	281.6	71.3	210.2
2)	Houston	2857	1086	1771	317.4	120.7	196.8
3)	Denver	3180	1237	1943	318.0	123.7	194.3
4)	Jacksonville	2949	1116	1833	327.7	124.0	203.7
5)	New York Jets	3459	854	2605	345.9	85.4	260.5
6)	Buffalo	3160	980	2180	351.1	108.9	242.2
7)	Tennessee	3614	937	2677	361.4	93.7	267.7
8)	New England	3253	909	2344	361.4	101.0	260.4
9)	San Diego	3619	874	2745	361.9	87.4	274.5
10)	Miami	3279	1159	2120	364.3	128.8	235.6
11)	Kansas City	3295	1095	2200	366.1	121.7	244.4
12)	Cincinnati	3379	1051	2328	375.4	116.8	258.7
13)	Pittsburgh	3427	924	2503	380.8	102.7	278.1
14)	Oakland	3582	1033	2549	398.0	114.8	283.2
15)	Indianapolis	3625	1034	2591	402.8	114.9	287.9
16)	Cleveland	4191	1437	2754	419.1	143.7	275.4

WEEK 10 / THROUGH MONDAY, NOVEMBER 14, 2016**NFC / TOTAL OFFENSE**

Rank	Team	Total	Rushing	Passing	Total	Rushing	Passing
1)	New Orleans	3849	945	2904	427.7	105.0	322.7
2)	Atlanta	4166	1076	3090	416.6	107.6	309.0
3)	Dallas	3714	1449	2265	412.7	161.0	251.7
4)	Washington	3670	1020	2650	407.8	113.3	294.4
5)	Arizona	3438	982	2456	382.0	109.1	272.9
6)	Carolina	3300	1025	2275	366.7	113.9	252.8
7)	Tampa Bay	3218	944	2274	357.6	104.9	252.7
8)	Green Bay	3203	922	2281	355.9	102.4	253.4
9)	Chicago	3126	895	2231	347.3	99.4	247.9
10)	Philadelphia	3096	1070	2026	344.0	118.9	225.1
11)	Seattle	3077	699	2378	341.9	77.7	264.2
12)	New York Giants	3070	668	2402	341.1	74.2	266.9
13)	Detroit	3040	781	2259	337.8	86.8	251.0
14)	San Francisco	2797	1076	1721	310.8	119.6	191.2
15)	Los Angeles	2772	743	2029	308.0	82.6	225.4
16)	Minnesota	2721	628	2093	302.3	69.8	232.6

NFC / TOTAL DEFENSE

Rank	Team	Total	Rushing	Passing	Total	Rushing	Passing
1)	Arizona	2657	900	1757	295.2	100.0	195.2
2)	Minnesota	2779	873	1906	308.8	97.0	211.8
3)	Philadelphia	2907	905	2002	323.0	100.6	222.4
4)	Los Angeles	2943	928	2015	327.0	103.1	223.9
5)	Seattle	3046	871	2175	338.4	96.8	241.7
6)	Green Bay	3052	768	2284	339.1	85.3	253.8
7)	Chicago	3071	886	2185	341.2	98.4	242.8
8)	Dallas	3111	743	2368	345.7	82.6	263.1
9)	Carolina	3164	711	2453	351.6	79.0	272.6
10)	New York Giants	3234	829	2405	359.3	92.1	267.2
11)	Washington	3289	1037	2252	365.4	115.2	250.2
12)	Detroit	3297	963	2334	366.3	107.0	259.3
13)	Atlanta	3859	1029	2830	385.9	102.9	283.0
14)	Tampa Bay	3474	1065	2409	386.0	118.3	267.7
15)	New Orleans	3605	971	2634	400.6	107.9	292.7
16)	San Francisco	3867	1624	2243	429.7	180.4	249.2

WEEK 10 / THROUGH MONDAY, NOVEMBER 14, 2016**NFL / TOTAL OFFENSE**

Rank	Team	Total	Rushing	Passing	Total	Rushing	Passing
1)	New Orleans	3849	945	2904	427.7	105.0	322.7
2)	Atlanta	4166	1076	3090	416.6	107.6	309.0
3)	Dallas	3714	1449	2265	412.7	161.0	251.7
4)	Washington	3670	1020	2650	407.8	113.3	294.4
5)	Oakland	3610	1150	2460	401.1	127.8	273.3
6)	Tennessee	3861	1460	2401	386.1	146.0	240.1
7)	Arizona	3438	982	2456	382.0	109.1	272.9
8t)	Cincinnati	3427	1040	2387	380.8	115.6	265.2
8t)	New England	3427	1012	2415	380.8	112.4	268.3
10)	San Diego	3781	1030	2751	378.1	103.0	275.1
11)	Pittsburgh	3331	816	2515	370.1	90.7	279.4
12)	Carolina	3300	1025	2275	366.7	113.9	252.8
13)	Indianapolis	3239	882	2357	359.9	98.0	261.9
14)	Tampa Bay	3218	944	2274	357.6	104.9	252.7
15)	Green Bay	3203	922	2281	355.9	102.4	253.4
16)	Chicago	3126	895	2231	347.3	99.4	247.9
17)	Philadelphia	3096	1070	2026	344.0	118.9	225.1
18)	Buffalo	3093	1395	1698	343.7	155.0	188.7
19)	Jacksonville	3090	793	2297	343.3	88.1	255.2
20)	Seattle	3077	699	2378	341.9	77.7	264.2
21)	New York Giants	3070	668	2402	341.1	74.2	266.9
22)	Miami	3058	1083	1975	339.8	120.3	219.4
23)	Detroit	3040	781	2259	337.8	86.8	251.0
24)	New York Jets	3353	1160	2193	335.3	116.0	219.3
25)	Baltimore	2997	773	2224	333.0	85.9	247.1
26)	Kansas City	2995	897	2098	332.8	99.7	233.1
27)	Denver	3247	974	2273	324.7	97.4	227.3
28)	Cleveland	3213	990	2223	321.3	99.0	222.3
29)	San Francisco	2797	1076	1721	310.8	119.6	191.2
30)	Houston	2779	1093	1686	308.8	121.4	187.3
31)	Los Angeles	2772	743	2029	308.0	82.6	225.4
32)	Minnesota	2721	628	2093	302.3	69.8	232.6

NFL / TOTAL DEFENSE

Rank	Team	Total	Rushing	Passing	Total	Rushing	Passing
1)	Baltimore	2534	642	1892	281.6	71.3	210.2
2)	Arizona	2657	900	1757	295.2	100.0	195.2
3)	Minnesota	2779	873	1906	308.8	97.0	211.8
4)	Houston	2857	1086	1771	317.4	120.7	196.8
5)	Denver	3180	1237	1943	318.0	123.7	194.3
6)	Philadelphia	2907	905	2002	323.0	100.6	222.4
7)	Los Angeles	2943	928	2015	327.0	103.1	223.9
8)	Jacksonville	2949	1116	1833	327.7	124.0	203.7
9)	Seattle	3046	871	2175	338.4	96.8	241.7
10)	Green Bay	3052	768	2284	339.1	85.3	253.8
11)	Chicago	3071	886	2185	341.2	98.4	242.8
12)	Dallas	3111	743	2368	345.7	82.6	263.1
13)	New York Jets	3459	854	2605	345.9	85.4	260.5
14)	Buffalo	3160	980	2180	351.1	108.9	242.2
15)	Carolina	3164	711	2453	351.6	79.0	272.6
16)	New York Giants	3234	829	2405	359.3	92.1	267.2
17)	Tennessee	3614	937	2677	361.4	93.7	267.7
18)	New England	3253	909	2344	361.4	101.0	260.4
19)	San Diego	3619	874	2745	361.9	87.4	274.5
20)	Miami	3279	1159	2120	364.3	128.8	235.6
21)	Washington	3289	1037	2252	365.4	115.2	250.2
22)	Kansas City	3295	1095	2200	366.1	121.7	244.4
23)	Detroit	3297	963	2334	366.3	107.0	259.3
24)	Cincinnati	3379	1051	2328	375.4	116.8	258.7
25)	Pittsburgh	3427	924	2503	380.8	102.7	278.1
26)	Atlanta	3859	1029	2830	385.9	102.9	283.0
27)	Tampa Bay	3474	1065	2409	386.0	118.3	267.7
28)	Oakland	3582	1033	2549	398.0	114.8	283.2
29)	New Orleans	3605	971	2634	400.6	107.9	292.7
30)	Indianapolis	3625	1034	2591	402.8	114.9	287.9
31)	Cleveland	4191	1437	2754	419.1	143.7	275.4
32)	San Francisco	3867	1624	2243	429.7	180.4	249.2

WEEK 10 / THROUGH MONDAY, NOVEMBER 14, 2016

AFC / TAKE-AWAYS, GIVE-AWAYS

Rank	Team	TAKE-AWAYS			GIVE-AWAYS			Net Diff
		Int	Fum	Total	Int	Fum	Total	
1)	Kansas City	13	9	22	3	5	8	= +14
2)	Oakland	8	7	15	3	3	6	= +9
3)	Buffalo	6	6	12	3	2	5	= +7
4)	Denver	10	10	20	8	7	15	= +5
5t)	Baltimore	11	6	17	9	5	14	= +3
5t)	Cincinnati	9	3	12	4	5	9	= +3
7)	New England	5	4	9	1	7	8	= +1
8t)	Miami	9	3	12	7	5	12	= 0
8t)	Pittsburgh	4	6	10	8	2	10	= 0
10)	Indianapolis	3	5	8	7	3	10	= -2
11t)	San Diego	11	8	19	11	11	22	= -3
11t)	Tennessee	8	2	10	8	5	13	= -3
13t)	Cleveland	8	2	10	11	4	15	= -5
13t)	Houston	4	4	8	9	4	13	= -5
15)	New York Jets	6	3	9	15	5	20	= -11
16)	Jacksonville	3	2	5	11	8	19	= -14
Totals		118	80	198	118	81	199	= -1

NFC / TAKE-AWAYS, GIVE-AWAYS

Rank	Team	TAKE-AWAYS			GIVE-AWAYS			Net Diff
		Int	Fum	Total	Int	Fum	Total	
1)	Minnesota	10	8	18	2	4	6	= +12
2)	Philadelphia	9	7	16	5	6	11	= +5
3t)	Dallas	4	7	11	2	5	7	= +4
3t)	Seattle	7	3	10	3	3	6	= +4
5)	Atlanta	6	5	11	5	3	8	= +3
6)	New Orleans	6	9	15	7	6	13	= +2
7)	Detroit	4	3	7	5	1	6	= +1
8t)	Arizona	9	7	16	10	6	16	= 0
8t)	Tampa Bay	6	9	15	10	5	15	= 0
8t)	Washington	6	6	12	7	5	12	= 0
11t)	Los Angeles	5	6	11	11	3	14	= -3
11t)	San Francisco	7	8	15	8	10	18	= -3
13)	Green Bay	7	3	10	7	7	14	= -4
14)	Chicago	5	3	8	6	7	13	= -5
15)	Carolina	9	3	12	11	8	19	= -7
16)	New York Giants	9	1	10	10	8	18	= -8
Totals		109	88	197	109	87	196	= +1

NFL / TAKE-AWAYS, GIVE-AWAYS

Rank	Team	TAKE-AWAYS			GIVE-AWAYS			Net Diff
		Int	Fum	Total	Int	Fum	Total	
1)	Kansas City	13	9	22	3	5	8	= +14
2)	Minnesota	10	8	18	2	4	6	= +12
3)	Oakland	8	7	15	3	3	6	= +9
4)	Buffalo	6	6	12	3	2	5	= +7
5t)	Denver	10	10	20	8	7	15	= +5
5t)	Philadelphia	9	7	16	5	6	11	= +5
7t)	Dallas	4	7	11	2	5	7	= +4
7t)	Seattle	7	3	10	3	3	6	= +4
9t)	Baltimore	11	6	17	9	5	14	= +3
9t)	Cincinnati	9	3	12	4	5	9	= +3
9t)	Atlanta	6	5	11	5	3	8	= +3
12)	New Orleans	6	9	15	7	6	13	= +2
13t)	New England	5	4	9	1	7	8	= +1
13t)	Detroit	4	3	7	5	1	6	= +1
15t)	Miami	9	3	12	7	5	12	= 0
15t)	Pittsburgh	4	6	10	8	2	10	= 0
15t)	Arizona	9	7	16	10	6	16	= 0
15t)	Tampa Bay	6	9	15	10	5	15	= 0
15t)	Washington	6	6	12	7	5	12	= 0
20)	Indianapolis	3	5	8	7	3	10	= -2
21t)	San Diego	11	8	19	11	11	22	= -3
21t)	Tennessee	8	2	10	8	5	13	= -3
21t)	Los Angeles	5	6	11	11	3	14	= -3
21t)	San Francisco	7	8	15	8	10	18	= -3
25)	Green Bay	7	3	10	7	7	14	= -4
26t)	Cleveland	8	2	10	11	4	15	= -5
26t)	Houston	4	4	8	9	4	13	= -5
26t)	Chicago	5	3	8	6	7	13	= -5
29)	Carolina	9	3	12	11	8	19	= -7
30)	New York Giants	9	1	10	10	8	18	= -8
31)	New York Jets	6	3	9	15	5	20	= -11
32)	Jacksonville	3	2	5	11	8	19	= -14
Totals		227	168	395	227	168	395	= 0

WEEK 10 / THROUGH MONDAY, NOVEMBER 14, 2016**AFC / TEAM/OFFENSE INSIDE THE 20**

Rank	Team	Poss	Pts	TD	TD%	FG	Score	Score%
1)	Tennessee	34	198	26	76.5	7	33	97.1
2t)	Indianapolis	29	165	20	69.0	8	28	96.6
2t)	Oakland	29	167	20	69.0	9	29	100.0
4)	Pittsburgh	25	124	17	68.0	3	20	80.0
5)	Buffalo	27	146	18	66.7	6	24	88.9
6)	New England	32	170	21	65.6	8	29	90.6
7)	Cleveland	24	119	15	62.5	5	20	83.3
8)	Jacksonville	27	129	16	59.3	5	21	77.8
9)	Cincinnati	28	137	15	53.6	11	26	92.9
10)	San Diego	46	209	23	50.0	17	40	87.0
11)	Denver	33	149	16	48.5	13	29	87.9
12)	Baltimore	21	92	10	47.6	7	17	81.0
13)	Miami	28	124	13	46.4	11	24	85.7
14)	Houston	23	102	10	43.5	11	21	91.3
15t)	Kansas City	30	121	12	40.0	13	25	83.3
15t)	New York Jets	35	138	14	40.0	14	28	80.0

AFC / OPPONENTS/DEFENSE INSIDE THE 20

Rank	Team	Poss	Pts	TD	TD%	FG	Score	Score%
1)	Pittsburgh	30	129	13	43.3	13	26	86.7
2)	Buffalo	30	139	15	50.0	11	26	86.7
3)	Jacksonville	33	163	17	51.5	15	32	97.0
4)	Denver	31	150	16	51.6	13	29	93.5
5)	Oakland	36	166	19	52.8	11	30	83.3
6t)	Indianapolis	34	163	18	52.9	14	32	94.1
6t)	Tennessee	34	163	18	52.9	13	31	91.2
8t)	Houston	28	142	15	53.6	12	27	96.4
8t)	New York Jets	28	136	15	53.6	10	25	89.3
10)	Miami	26	122	14	53.8	8	22	84.6
11)	New England	29	137	16	55.2	9	25	86.2
12)	Kansas City	27	123	15	55.6	6	21	77.8
13)	Baltimore	17	81	10	58.8	4	14	82.4
14)	Cincinnati	28	140	18	64.3	6	24	85.7
15)	San Diego	38	204	25	65.8	10	35	92.1
16)	Cleveland	36	199	25	69.4	8	33	91.7

WEEK 10 / THROUGH MONDAY, NOVEMBER 14, 2016**NFC / TEAM/OFFENSE INSIDE THE 20**

Rank	Team	Poss	Pts	TD	TD%	FG	Score	Score%
1)	New Orleans	37	206	26	70.3	8	34	91.9
2)	Carolina	29	159	20	69.0	6	26	89.7
3)	Detroit	25	138	16	64.0	9	25	100.0
4)	San Francisco	24	124	15	62.5	6	21	87.5
5)	Tampa Bay	31	158	19	61.3	9	28	90.3
6)	Dallas	36	185	22	61.1	11	33	91.7
7)	Arizona	30	146	18	60.0	7	25	83.3
8t)	Atlanta	38	191	21	55.3	15	36	94.7
8t)	Green Bay	38	184	21	55.3	13	34	89.5
10)	Seattle	32	151	17	53.1	12	29	90.6
11)	New York Giants	23	110	12	52.2	9	21	91.3
12)	Minnesota	25	104	12	48.0	7	19	76.0
13)	Philadelphia	36	167	17	47.2	16	33	91.7
14)	Chicago	24	104	11	45.8	9	20	83.3
15)	Los Angeles	21	93	9	42.9	10	19	90.5
16)	Washington	36	143	14	38.9	15	29	80.6

NFC / OPPONENTS/DEFENSE INSIDE THE 20

Rank	Team	Poss	Pts	TD	TD%	FG	Score	Score%
1)	New York Giants	31	130	13	41.9	13	26	83.9
2t)	Carolina	27	123	12	44.4	13	25	92.6
2t)	Philadelphia	27	104	12	44.4	7	19	70.4
4)	Seattle	28	119	13	46.4	9	22	78.6
5)	Chicago	30	136	15	50.0	11	26	86.7
6)	Minnesota	23	113	12	52.2	10	22	95.7
7)	New Orleans	34	153	18	52.9	9	27	79.4
8)	Arizona	20	95	11	55.0	6	17	85.0
9)	Dallas	32	154	18	56.3	11	29	90.6
10)	Green Bay	25	131	15	60.0	9	24	96.0
11)	San Francisco	36	189	22	61.1	12	34	94.4
12)	Los Angeles	29	146	18	62.1	8	26	89.7
13)	Tampa Bay	30	159	19	63.3	9	28	93.3
14)	Washington	29	152	19	65.5	7	26	89.7
15)	Detroit	33	171	22	66.7	6	28	84.8
16)	Atlanta	37	221	28	75.7	7	35	94.6

WEEK 10 / THROUGH MONDAY, NOVEMBER 14, 2016**NFL / TEAM/OFFENSE INSIDE THE 20**

Rank	Team	Poss	Pts	TD	TD%	FG	Score	Score%
1)	Tennessee	34	198	26	76.5	7	33	97.1
2)	New Orleans	37	206	26	70.3	8	34	91.9
3t)	Carolina	29	159	20	69.0	6	26	89.7
3t)	Indianapolis	29	165	20	69.0	8	28	96.6
3t)	Oakland	29	167	20	69.0	9	29	100.0
6)	Pittsburgh	25	124	17	68.0	3	20	80.0
7)	Buffalo	27	146	18	66.7	6	24	88.9
8)	New England	32	170	21	65.6	8	29	90.6
9)	Detroit	25	138	16	64.0	9	25	100.0
10t)	Cleveland	24	119	15	62.5	5	20	83.3
10t)	San Francisco	24	124	15	62.5	6	21	87.5
12)	Tampa Bay	31	158	19	61.3	9	28	90.3
13)	Dallas	36	185	22	61.1	11	33	91.7
14)	Arizona	30	146	18	60.0	7	25	83.3
15)	Jacksonville	27	129	16	59.3	5	21	77.8
16t)	Atlanta	38	191	21	55.3	15	36	94.7
16t)	Green Bay	38	184	21	55.3	13	34	89.5
18)	Cincinnati	28	137	15	53.6	11	26	92.9
19)	Seattle	32	151	17	53.1	12	29	90.6
20)	New York Giants	23	110	12	52.2	9	21	91.3
21)	San Diego	46	209	23	50.0	17	40	87.0
22)	Denver	33	149	16	48.5	13	29	87.9
23)	Minnesota	25	104	12	48.0	7	19	76.0
24)	Baltimore	21	92	10	47.6	7	17	81.0
25)	Philadelphia	36	167	17	47.2	16	33	91.7
26)	Miami	28	124	13	46.4	11	24	85.7
27)	Chicago	24	104	11	45.8	9	20	83.3
28)	Houston	23	102	10	43.5	11	21	91.3
29)	Los Angeles	21	93	9	42.9	10	19	90.5
30t)	Kansas City	30	121	12	40.0	13	25	83.3
30t)	New York Jets	35	138	14	40.0	14	28	80.0
32)	Washington	36	143	14	38.9	15	29	80.6

NFL / OPPONENTS/DEFENSE INSIDE THE 20

Rank	Team	Poss	Pts	TD	TD%	FG	Score	Score%
1)	New York Giants	31	130	13	41.9	13	26	83.9
2)	Pittsburgh	30	129	13	43.3	13	26	86.7
3t)	Carolina	27	123	12	44.4	13	25	92.6
3t)	Philadelphia	27	104	12	44.4	7	19	70.4
5)	Seattle	28	119	13	46.4	9	22	78.6
6t)	Buffalo	30	139	15	50.0	11	26	86.7
6t)	Chicago	30	136	15	50.0	11	26	86.7
8)	Jacksonville	33	163	17	51.5	15	32	97.0
9)	Denver	31	150	16	51.6	13	29	93.5
10)	Minnesota	23	113	12	52.2	10	22	95.7
11)	Oakland	36	166	19	52.8	11	30	83.3
12t)	Indianapolis	34	163	18	52.9	14	32	94.1
12t)	New Orleans	34	153	18	52.9	9	27	79.4
12t)	Tennessee	34	163	18	52.9	13	31	91.2
15t)	Houston	28	142	15	53.6	12	27	96.4
15t)	New York Jets	28	136	15	53.6	10	25	89.3
17)	Miami	26	122	14	53.8	8	22	84.6
18)	Arizona	20	95	11	55.0	6	17	85.0
19)	New England	29	137	16	55.2	9	25	86.2
20)	Kansas City	27	123	15	55.6	6	21	77.8
21)	Dallas	32	154	18	56.3	11	29	90.6
22)	Baltimore	17	81	10	58.8	4	14	82.4
23)	Green Bay	25	131	15	60.0	9	24	96.0
24)	San Francisco	36	189	22	61.1	12	34	94.4
25)	Los Angeles	29	146	18	62.1	8	26	89.7
26)	Tampa Bay	30	159	19	63.3	9	28	93.3
27)	Cincinnati	28	140	18	64.3	6	24	85.7
28)	Washington	29	152	19	65.5	7	26	89.7
29)	San Diego	38	204	25	65.8	10	35	92.1
30)	Detroit	33	171	22	66.7	6	28	84.8
31)	Cleveland	36	199	25	69.4	8	33	91.7
32)	Atlanta	37	221	28	75.7	7	35	94.6

WEEK 10 / THROUGH MONDAY, NOVEMBER 14, 2016**AFC / OFFENSE/TEAMS: FIRST DOWNS, THIRD DOWNS, FOURTH DOWNS**

Rank	Team	FIRST DOWNS				THIRD DOWNS			FOURTH DOWNS		
		Total	Rush	Pass	Pen	Made	Att	Pct	Made	Att	Pct
1)	San Diego	228	58	143	27	56	128	43.8	2	6	33.3
2)	Oakland	198	55	121	22	46	122	37.7	4	7	57.1
3)	Indianapolis	196	57	117	22	49	119	41.2	4	8	50.0
4)	Cincinnati	195	56	117	22	40	114	35.1	4	6	66.7
5)	New England	194	62	109	23	57	118	48.3	3	6	50.0
6)	Jacksonville	191	37	130	24	42	119	35.3	5	11	45.5
7)	Tennessee	212	73	116	23	64	133	48.1	2	6	33.3
8t)	Buffalo	182	76	86	20	48	119	40.3	5	9	55.6
8t)	Pittsburgh	182	40	127	15	47	116	40.5	4	11	36.4
10)	Baltimore	176	38	113	25	46	137	33.6	4	11	36.4
11)	Denver	193	54	118	21	51	133	38.3	5	8	62.5
12)	Kansas City	170	48	113	9	43	124	34.7	6	8	75.0
13)	New York Jets	186	55	108	23	50	131	38.2	4	8	50.0
14)	Houston	164	58	94	12	53	134	39.6	2	10	20.0
15)	Cleveland	179	45	119	15	47	128	36.7	4	8	50.0
16)	Miami	160	56	90	14	37	103	35.9	0	4	0.0
	Totals	3006	868	1821	317	776	1978	39.2	58	127	45.7

AFC / DEFENSE/OPPONENTS: FIRST DOWNS, THIRD DOWNS, FOURTH DOWNS

Rank	Team	FIRST DOWNS				THIRD DOWNS			FOURTH DOWNS		
		Total	Rush	Pass	Pen	Made	Att	Pct	Made	Att	Pct
1)	Baltimore	134	24	97	13	39	124	31.5	8	11	72.7
2)	Houston	161	55	92	14	46	123	37.4	0	6	0.0
3)	Denver	194	60	112	22	53	140	37.9	4	11	36.4
4)	Jacksonville	178	63	92	23	58	136	42.6	4	8	50.0
5t)	New York Jets	200	49	133	18	49	125	39.2	1	6	16.7
5t)	Pittsburgh	180	53	108	19	46	120	38.3	3	7	42.9
7)	Kansas City	183	50	121	12	52	119	43.7	4	10	40.0
8t)	San Diego	204	60	131	13	51	129	39.5	7	11	63.6
8t)	Tennessee	204	47	138	19	49	129	38.0	4	8	50.0
10)	Oakland	187	54	111	22	36	108	33.3	2	6	33.3
11)	New England	189	49	122	18	49	118	41.5	4	13	30.8
12t)	Buffalo	191	57	111	23	43	112	38.4	2	9	22.2
12t)	Cincinnati	191	50	120	21	47	115	40.9	2	7	28.6
12t)	Miami	191	53	111	27	39	117	33.3	3	6	50.0
15)	Cleveland	237	77	144	16	64	128	50.0	4	6	66.7
16)	Indianapolis	214	56	136	22	44	105	41.9	1	2	50.0
	Totals	3038	857	1879	302	765	1948	39.3	53	127	41.7

WEEK 10 / THROUGH MONDAY, NOVEMBER 14, 2016**NFC / OFFENSE/TEAMS: FIRST DOWNS, THIRD DOWNS, FOURTH DOWNS**

Rank	Team	FIRST DOWNS				THIRD DOWNS			FOURTH DOWNS		
		Total	Rush	Pass	Pen	Made	Att	Pct	Made	Att	Pct
1)	New Orleans	222	57	152	13	66	126	52.4	4	5	80.0
2)	Dallas	219	91	112	16	53	112	47.3	7	7	100.0
3)	Washington	209	56	133	20	52	115	45.2	2	8	25.0
4)	Arizona	208	53	133	22	55	128	43.0	1	3	33.3
5)	Green Bay	204	51	129	24	57	122	46.7	4	10	40.0
6)	Atlanta	226	66	148	12	44	112	39.3	7	12	58.3
7)	Tampa Bay	196	43	127	26	53	125	42.4	3	7	42.9
8)	Carolina	194	58	121	15	51	124	41.1	5	8	62.5
9)	Detroit	185	44	117	24	46	105	43.8	5	6	83.3
10)	Philadelphia	181	64	101	16	39	118	33.1	6	10	60.0
11)	New York Giants	171	39	113	19	40	113	35.4	4	9	44.4
12)	Chicago	168	46	115	7	35	105	33.3	1	7	14.3
13)	Seattle	167	40	114	13	42	111	37.8	2	4	50.0
14)	San Francisco	165	63	90	12	46	128	35.9	5	12	41.7
15)	Minnesota	164	38	114	12	50	127	39.4	5	10	50.0
16)	Los Angeles	157	43	101	13	47	125	37.6	4	10	40.0
	Totals	3036	852	1920	264	776	1896	40.9	65	128	50.8

NFC / DEFENSE/OPPONENTS: FIRST DOWNS, THIRD DOWNS, FOURTH DOWNS

Rank	Team	FIRST DOWNS				THIRD DOWNS			FOURTH DOWNS		
		Total	Rush	Pass	Pen	Made	Att	Pct	Made	Att	Pct
1)	Arizona	149	53	88	8	47	128	36.7	4	8	50.0
2)	Philadelphia	163	53	89	21	39	110	35.5	5	14	35.7
3)	Minnesota	166	44	103	19	47	119	39.5	1	7	14.3
4)	Green Bay	174	38	120	16	43	112	38.4	7	10	70.0
5)	Carolina	176	45	125	6	44	118	37.3	6	8	75.0
6)	New York Giants	180	52	114	14	56	144	38.9	4	8	50.0
7)	Los Angeles	182	54	104	24	50	122	41.0	5	6	83.3
8t)	Chicago	188	47	120	21	48	124	38.7	8	9	88.9
8t)	Seattle	188	52	113	23	57	130	43.8	3	8	37.5
10t)	Dallas	192	44	131	17	43	105	41.0	3	6	50.0
10t)	Tampa Bay	192	55	122	15	40	115	34.8	4	5	80.0
12)	Detroit	196	63	116	17	56	115	48.7	3	6	50.0
13)	New Orleans	204	56	134	14	46	109	42.2	3	8	37.5
14)	Washington	207	62	122	23	50	109	45.9	4	8	50.0
15)	San Francisco	208	83	106	19	62	132	47.0	1	3	33.3
16)	Atlanta	239	62	155	22	59	134	44.0	9	14	64.3
	Totals	3004	863	1862	279	787	1926	40.9	70	128	54.7

WEEK 10 / THROUGH MONDAY, NOVEMBER 14, 2016

NFL / OFFENSE/TEAMS: FIRST DOWNS, THIRD DOWNS, FOURTH DOWNS

Rank	Team	FIRST DOWNS				THIRD DOWNS			FOURTH DOWNS		
		Total	Rush	Pass	Pen	Made	Att	Pct	Made	Att	Pct
1)	New Orleans	222	57	152	13	66	126	52.4	4	5	80.0
2)	Dallas	219	91	112	16	53	112	47.3	7	7	100.0
3)	Washington	209	56	133	20	52	115	45.2	2	8	25.0
4)	Arizona	208	53	133	22	55	128	43.0	1	3	33.3
5)	San Diego	228	58	143	27	56	128	43.8	2	6	33.3
6)	Green Bay	204	51	129	24	57	122	46.7	4	10	40.0
7)	Atlanta	226	66	148	12	44	112	39.3	7	12	58.3
8)	Oakland	198	55	121	22	46	122	37.7	4	7	57.1
9t)	Indianapolis	196	57	117	22	49	119	41.2	4	8	50.0
9t)	Tampa Bay	196	43	127	26	53	125	42.4	3	7	42.9
11)	Cincinnati	195	56	117	22	40	114	35.1	4	6	66.7
12t)	New England	194	62	109	23	57	118	48.3	3	6	50.0
12t)	Carolina	194	58	121	15	51	124	41.1	5	8	62.5
14)	Jacksonville	191	37	130	24	42	119	35.3	5	11	45.5
15)	Tennessee	212	73	116	23	64	133	48.1	2	6	33.3
16)	Detroit	185	44	117	24	46	105	43.8	5	6	83.3
17t)	Buffalo	182	76	86	20	48	119	40.3	5	9	55.6
17t)	Pittsburgh	182	40	127	15	47	116	40.5	4	11	36.4
19)	Philadelphia	181	64	101	16	39	118	33.1	6	10	60.0
20)	Baltimore	176	38	113	25	46	137	33.6	4	11	36.4
21)	Denver	193	54	118	21	51	133	38.3	5	8	62.5
22)	New York Giants	171	39	113	19	40	113	35.4	4	9	44.4
23)	Kansas City	170	48	113	9	43	124	34.7	6	8	75.0
24)	Chicago	168	46	115	7	35	105	33.3	1	7	14.3
25)	New York Jets	186	55	108	23	50	131	38.2	4	8	50.0
26)	Seattle	167	40	114	13	42	111	37.8	2	4	50.0
27)	San Francisco	165	63	90	12	46	128	35.9	5	12	41.7
28t)	Houston	164	58	94	12	53	134	39.6	2	10	20.0
28t)	Minnesota	164	38	114	12	50	127	39.4	5	10	50.0
30)	Cleveland	179	45	119	15	47	128	36.7	4	8	50.0
31)	Miami	160	56	90	14	37	103	35.9	0	4	0.0
32)	Los Angeles	157	43	101	13	47	125	37.6	4	10	40.0
	Totals	6042	1720	3741	581	1552	3874	40.1	123	255	48.2

NFL / DEFENSE/OPPONENTS: FIRST DOWNS, THIRD DOWNS, FOURTH DOWNS

Rank	Team	FIRST DOWNS				THIRD DOWNS			FOURTH DOWNS		
		Total	Rush	Pass	Pen	Made	Att	Pct	Made	Att	Pct
1)	Baltimore	134	24	97	13	39	124	31.5	8	11	72.7
2)	Arizona	149	53	88	8	47	128	36.7	4	8	50.0
3)	Houston	161	55	92	14	46	123	37.4	0	6	0.0
4)	Philadelphia	163	53	89	21	39	110	35.5	5	14	35.7
5)	Minnesota	166	44	103	19	47	119	39.5	1	7	14.3
6)	Green Bay	174	38	120	16	43	112	38.4	7	10	70.0
7)	Denver	194	60	112	22	53	140	37.9	4	11	36.4
8)	Carolina	176	45	125	6	44	118	37.3	6	8	75.0
9)	Jacksonville	178	63	92	23	58	136	42.6	4	8	50.0
10t)	New York Jets	200	49	133	18	49	125	39.2	1	6	16.7
10t)	Pittsburgh	180	53	108	19	46	120	38.3	3	7	42.9
10t)	New York Giants	180	52	114	14	56	144	38.9	4	8	50.0
13)	Los Angeles	182	54	104	24	50	122	41.0	5	6	83.3
14)	Kansas City	183	50	121	12	52	119	43.7	4	10	40.0
15t)	San Diego	204	60	131	13	51	129	39.5	7	11	63.6
15t)	Tennessee	204	47	138	19	49	129	38.0	4	8	50.0
17)	Oakland	187	54	111	22	36	108	33.3	2	6	33.3
18t)	Chicago	188	47	120	21	48	124	38.7	8	9	88.9
18t)	Seattle	188	52	113	23	57	130	43.8	3	8	37.5
20)	New England	189	49	122	18	49	118	41.5	4	13	30.8
21t)	Buffalo	191	57	111	23	43	112	38.4	2	9	22.2
21t)	Cincinnati	191	50	120	21	47	115	40.9	2	7	28.6
21t)	Miami	191	53	111	27	39	117	33.3	3	6	50.0
24t)	Dallas	192	44	131	17	43	105	41.0	3	6	50.0
24t)	Tampa Bay	192	55	122	15	40	115	34.8	4	5	80.0
26)	Detroit	196	63	116	17	56	115	48.7	3	6	50.0
27)	New Orleans	204	56	134	14	46	109	42.2	3	8	37.5
28)	Washington	207	62	122	23	50	109	45.9	4	8	50.0
29)	San Francisco	208	83	106	19	62	132	47.0	1	3	33.3
30)	Cleveland	237	77	144	16	64	128	50.0	4	6	66.7
31)	Indianapolis	214	56	136	22	44	105	41.9	1	2	50.0
32)	Atlanta	239	62	155	22	59	134	44.0	9	14	64.3
	Totals	6042	1720	3741	581	1552	3874	40.1	123	255	48.2

WEEK 10 / THROUGH MONDAY, NOVEMBER 14, 2016**AFC / FIRST-DOWN PLAYS BY TEAMS**

Rank	Team	Yds/Play	Plays	Yards
1)	Miami	6.10	235	1434
2)	Tennessee	5.81	285	1655
3)	New England	5.60	258	1446
4)	Jacksonville	5.52	266	1468
5)	Cleveland	5.44	269	1463
6)	Cincinnati	5.42	266	1443
7)	San Diego	5.40	308	1662
8)	Buffalo	5.39	246	1325
9)	Kansas City	5.36	251	1346
10)	Indianapolis	5.35	269	1440
11)	Oakland	5.31	270	1433
12)	Denver	5.15	283	1457
13)	Pittsburgh	5.06	259	1311
14)	Baltimore	4.97	265	1316
15)	Houston	4.73	254	1201
16)	New York Jets	4.67	270	1261
	TOTAL	5.33	4254	22661

AFC / FIRST-DOWN PLAYS BY OPPONENTS

Rank	Team	Yds/Play	Plays	Yards
1)	Baltimore	4.49	223	1001
2)	Jacksonville	4.55	248	1129
3)	New England	5.07	259	1312
4)	New York Jets	5.20	284	1476
5)	Denver	5.22	286	1493
6)	Houston	5.32	244	1298
7)	Miami	5.41	271	1465
8)	San Diego	5.43	289	1570
9)	Kansas City	5.48	263	1441
10)	Cincinnati	5.52	263	1453
11)	Cleveland	5.55	307	1703
12)	Tennessee	5.65	286	1616
13)	Buffalo	5.76	259	1492
14)	Pittsburgh	5.78	254	1467
15)	Indianapolis	5.97	284	1695
16)	Oakland	6.77	261	1768
	TOTAL	5.46	4281	23379

WEEK 10 / THROUGH MONDAY, NOVEMBER 14, 2016**NFC / FIRST-DOWN PLAYS BY TEAMS**

Rank	Team	Yds/Play	Plays	Yards
1)	Atlanta	7.80	300	2340
2)	Chicago	6.82	248	1692
3)	Washington	6.52	277	1807
4)	New Orleans	6.27	283	1773
5)	Carolina	6.03	277	1670
6)	Dallas	5.82	276	1605
7)	San Francisco	5.69	248	1411
8)	Philadelphia	5.67	263	1492
9)	Seattle	5.58	248	1384
10)	Arizona	5.35	289	1547
11)	Los Angeles	5.30	242	1282
12)	Detroit	5.10	241	1229
13)	Green Bay	5.07	268	1359
14)	New York Giants	5.02	251	1259
15)	Tampa Bay	4.77	275	1311
16)	Minnesota	4.55	241	1096
	TOTAL	5.74	4227	24257

NFC / FIRST-DOWN PLAYS BY OPPONENTS

Rank	Team	Yds/Play	Plays	Yards
1)	Los Angeles	4.49	256	1150
2)	Minnesota	4.75	251	1193
3)	Arizona	5.09	241	1227
4)	Seattle	5.12	267	1367
5)	Chicago	5.16	258	1332
6)	Atlanta	5.34	309	1649
7)	Philadelphia	5.47	243	1329
8)	Carolina	5.68	261	1482
9)	Washington	5.72	269	1538
10)	New York Giants	6.07	267	1622
11)	Dallas	6.08	255	1550
12)	Green Bay	6.08	238	1447
13)	San Francisco	6.08	287	1745
14)	New Orleans	6.10	275	1678
15)	Detroit	6.11	253	1547
16)	Tampa Bay	6.23	270	1683
	TOTAL	5.60	4200	23539

WEEK 10 / THROUGH MONDAY, NOVEMBER 14, 2016**NFL / FIRST-DOWN PLAYS BY TEAMS**

Rank	Team	Yds/Play	Plays	Yards
1)	Atlanta	7.80	300	2340
2)	Chicago	6.82	248	1692
3)	Washington	6.52	277	1807
4)	New Orleans	6.27	283	1773
5)	Miami	6.10	235	1434
6)	Carolina	6.03	277	1670
7)	Dallas	5.82	276	1605
8)	Tennessee	5.81	285	1655
9)	San Francisco	5.69	248	1411
10)	Philadelphia	5.67	263	1492
11)	New England	5.60	258	1446
12)	Seattle	5.58	248	1384
13)	Jacksonville	5.52	266	1468
14)	Cleveland	5.44	269	1463
15)	Cincinnati	5.42	266	1443
16)	San Diego	5.40	308	1662
17)	Buffalo	5.39	246	1325
18)	Kansas City	5.36	251	1346
19)	Indianapolis	5.35	269	1440
20)	Arizona	5.35	289	1547
21)	Oakland	5.31	270	1433
22)	Los Angeles	5.30	242	1282
23)	Denver	5.15	283	1457
24)	Detroit	5.10	241	1229
25)	Green Bay	5.07	268	1359
26)	Pittsburgh	5.06	259	1311
27)	New York Giants	5.02	251	1259
28)	Baltimore	4.97	265	1316
29)	Tampa Bay	4.77	275	1311
30)	Houston	4.73	254	1201
31)	New York Jets	4.67	270	1261
32)	Minnesota	4.55	241	1096
	TOTAL	5.53	8481	46918

NFL / FIRST-DOWN PLAYS BY OPPONENTS

Rank	Team	Yds/Play	Plays	Yards
1)	Baltimore	4.49	223	1001
2)	Los Angeles	4.49	256	1150
3)	Jacksonville	4.55	248	1129
4)	Minnesota	4.75	251	1193
5)	New England	5.07	259	1312
6)	Arizona	5.09	241	1227
7)	Seattle	5.12	267	1367
8)	Chicago	5.16	258	1332
9)	New York Jets	5.20	284	1476
10)	Denver	5.22	286	1493
11)	Houston	5.32	244	1298
12)	Atlanta	5.34	309	1649
13)	Miami	5.41	271	1465
14)	San Diego	5.43	289	1570
15)	Philadelphia	5.47	243	1329
16)	Kansas City	5.48	263	1441
17)	Cincinnati	5.52	263	1453
18)	Cleveland	5.55	307	1703
19)	Tennessee	5.65	286	1616
20)	Carolina	5.68	261	1482
21)	Washington	5.72	269	1538
22)	Buffalo	5.76	259	1492
23)	Pittsburgh	5.78	254	1467
24)	Indianapolis	5.97	284	1695
25)	New York Giants	6.07	267	1622
26)	Dallas	6.08	255	1550
27)	Green Bay	6.08	238	1447
28)	San Francisco	6.08	287	1745
29)	New Orleans	6.10	275	1678
30)	Detroit	6.11	253	1547
31)	Tampa Bay	6.23	270	1683
32)	Oakland	6.77	261	1768
	TOTAL	5.53	8481	46918

WEEK 10 / THROUGH MONDAY, NOVEMBER 14, 2016**AFC / KICKOFFS (Receiving Team)**

Rank	Team	TotKO	AdjKO	TB	TB%	EZ	EZ%	OB	I20	Avg.Start
1)	Indianapolis	58	55	36	65.5	45	77.6	1	2	27.3
2)	New England	41	39	25	64.1	31	75.6	0	5	26.1
3)	Baltimore	35	34	21	61.8	30	85.7	0	4	25.8
4)	Cincinnati	45	45	27	60.0	37	82.2	0	6	25.6
5)	Miami	48	46	28	60.9	40	83.3	0	7	25.5
6)	New York Jets	52	49	28	57.1	39	75.0	0	6	25.2
7)	Tennessee	57	51	33	64.7	37	64.9	3	3	25.1
8)	Pittsburgh	48	48	34	70.8	41	85.4	0	4	24.5
9)	Oakland	50	49	31	63.3	37	74.0	2	7	24.5
10)	Buffalo	47	47	27	57.4	36	76.6	0	6	24.3
11)	Jacksonville	55	55	30	54.5	40	72.7	0	7	24.3
12)	Denver	47	46	33	71.7	44	93.6	0	7	23.8
13)	Houston	46	41	24	58.5	31	67.4	1	7	23.5
14)	San Diego	58	54	37	68.5	46	79.3	1	8	23.4
15)	Kansas City	38	36	18	50.0	30	78.9	1	8	23.3
16)	Cleveland	55	55	38	69.1	41	74.5	0	10	23.0
	Totals	780	750	470	62.7	605	80.7	9	97	24.7

AFC / KICKOFFS (Kicking Team)

Rank	Team	TotKO	AdjKO	TB	TB%	EZ	EZ%	OB	I20	Avg.Start
1)	New England	49	47	26	55.3	33	67.3	1	9	23.8
2)	Denver	56	52	34	65.4	37	66.1	0	9	23.8
3)	Oakland	50	50	25	50.0	34	68.0	0	9	23.9
4)	Miami	43	43	28	65.1	33	76.7	0	5	24.0
5)	Houston	43	42	7	16.7	19	44.2	1	7	24.0
6)	Cincinnati	44	43	21	48.8	32	72.7	0	10	24.0
7)	Indianapolis	54	53	36	67.9	43	79.6	0	7	24.1
8)	San Diego	65	65	51	78.5	59	90.8	0	5	24.4
9)	Jacksonville	40	34	28	82.4	30	75.0	2	2	24.6
10)	Pittsburgh	45	42	31	73.8	38	84.4	1	2	24.9
11)	Baltimore	43	43	30	69.8	33	76.7	0	3	25.0
12)	Cleveland	43	40	27	67.5	34	79.1	1	3	25.2
13)	Buffalo	49	46	18	39.1	30	61.2	0	12	25.2
14)	New York Jets	45	44	25	56.8	36	80.0	0	8	25.5
15)	Tennessee	56	53	39	73.6	46	82.1	2	2	25.8
16)	Kansas City	49	46	28	60.9	39	79.6	1	5	26.2
	Totals	774	743	454	61.1	576	77.5	9	98	24.6

Note: Average team drive start DOES NOT include onside kicks or kickoffs at the end of a half unless either kickoff is returned for a touchdown. All other kickoffs (returned kickoffs, fair catches, touchback and kickoffs out of bounds) are included. Kickoffs resulting in the kicking team retaining possession are not included.

ADJ KO: Adjusted kickoffs are used to compute the Avg. Team Drive Start.

I20: The number of drives that start inside (not including) the 20 yd line.

WEEK 10 / THROUGH MONDAY, NOVEMBER 14, 2016**NFC / KICKOFFS (Receiving Team)**

Rank	Team	TotKO	AdjKO	TB	TB%	EZ	EZ%	OB	I20	Avg.Start
1)	Philadelphia	39	37	19	51.4	27	69.2	1	4	30.2
2)	Seattle	40	39	18	46.2	26	65.0	1	4	26.4
3)	Minnesota	39	35	19	54.3	29	74.4	0	3	25.6
4)	Washington	45	44	28	63.6	33	73.3	1	4	25.4
5)	Dallas	42	39	29	74.4	32	76.2	1	1	25.4
6)	Green Bay	53	52	37	71.2	41	77.4	1	4	25.3
7)	San Francisco	56	53	38	71.7	48	85.7	0	6	24.8
8)	New York Giants	48	48	32	66.7	42	87.5	0	5	24.7
9)	Carolina	48	46	27	58.7	35	72.9	0	7	24.5
10)	Atlanta	57	53	35	66.0	44	77.2	0	6	24.5
11)	Arizona	43	42	26	61.9	31	72.1	0	10	24.3
12)	Tampa Bay	51	51	40	78.4	44	86.3	0	6	23.9
13)	Chicago	51	49	29	59.2	36	70.6	0	9	23.5
14)	Detroit	46	46	24	52.2	36	78.3	0	10	23.3
15)	New Orleans	56	56	36	64.3	44	78.6	0	10	23.3
16)	Los Angeles	38	38	22	57.9	32	84.2	0	7	23.1
	Totals	752	728	459	63.0	580	79.7	5	96	24.8

NFC / KICKOFFS (Kicking Team)

Rank	Team	TotKO	AdjKO	TB	TB%	EZ	EZ%	OB	I20	Avg.Start
1)	Philadelphia	53	52	34	65.4	44	83.0	0	11	22.4
2)	Los Angeles	37	36	23	63.9	30	81.1	0	6	23.3
3)	Carolina	50	49	36	73.5	42	84.0	0	7	23.6
4)	Tampa Bay	45	43	30	69.8	41	91.1	0	7	23.8
5)	Atlanta	69	69	48	69.6	58	84.1	0	12	24.1
6)	Dallas	55	54	35	64.8	46	83.6	0	6	24.2
7)	Chicago	36	35	16	45.7	30	83.3	0	7	24.2
8)	San Francisco	44	42	19	45.2	25	56.8	0	8	24.2
9)	Detroit	45	40	29	72.5	36	80.0	1	5	24.5
10)	Arizona	42	41	29	70.7	37	88.1	0	4	24.7
11)	Seattle	48	47	36	76.6	43	89.6	0	3	25.3
12)	New Orleans	52	50	31	62.0	40	76.9	1	5	25.4
13)	Minnesota	41	40	19	47.5	27	65.9	1	4	26.4
14)	Washington	51	51	40	78.4	46	90.2	0	3	26.5
15)	New York Giants	41	39	22	56.4	26	63.4	1	3	26.9
16)	Green Bay	49	47	28	59.6	38	77.6	1	4	28.1
	Totals	758	735	475	64.6	609	82.9	5	95	24.8

Note: Average team drive start DOES NOT include onside kicks or kickoffs at the end of a half unless either kickoff is returned for a touchdown. All other kickoffs (returned kickoffs, fair catches, touchback and kickoffs out of bounds) are included. Kickoffs resulting in the kicking team retaining possession are not included.

ADJ KO: Adjusted kickoffs are used to compute the Avg. Team Drive Start.

I20: The number of drives that start inside (not including) the 20 yd line.

WEEK 10 / THROUGH MONDAY, NOVEMBER 14, 2016**NFL / KICKOFFS (Receiving Team)**

Rank	Team	TotKO	AdjKO	TB	TB%	EZ	EZ%	OB	I20	Avg.Start
1)	Philadelphia	39	37	19	51.4	27	69.2	1	4	30.2
2)	Indianapolis	58	55	36	65.5	45	77.6	1	2	27.3
3)	Seattle	40	39	18	46.2	26	65.0	1	4	26.4
4)	New England	41	39	25	64.1	31	75.6	0	5	26.1
5)	Baltimore	35	34	21	61.8	30	85.7	0	4	25.8
6)	Minnesota	39	35	19	54.3	29	74.4	0	3	25.6
7)	Cincinnati	45	45	27	60.0	37	82.2	0	6	25.6
8)	Miami	48	46	28	60.9	40	83.3	0	7	25.5
9)	Washington	45	44	28	63.6	33	73.3	1	4	25.4
10)	Dallas	42	39	29	74.4	32	76.2	1	1	25.4
11)	Green Bay	53	52	37	71.2	41	77.4	1	4	25.3
12)	New York Jets	52	49	28	57.1	39	75.0	0	6	25.2
13)	Tennessee	57	51	33	64.7	37	64.9	3	3	25.1
14)	San Francisco	56	53	38	71.7	48	85.7	0	6	24.8
15)	New York Giants	48	48	32	66.7	42	87.5	0	5	24.7
16)	Carolina	48	46	27	58.7	35	72.9	0	7	24.5
17)	Pittsburgh	48	48	34	70.8	41	85.4	0	4	24.5
18)	Oakland	50	49	31	63.3	37	74.0	2	7	24.5
19)	Atlanta	57	53	35	66.0	44	77.2	0	6	24.5
20)	Arizona	43	42	26	61.9	31	72.1	0	10	24.3
21)	Buffalo	47	47	27	57.4	36	76.6	0	6	24.3
22)	Jacksonville	55	55	30	54.5	40	72.7	0	7	24.3
23)	Tampa Bay	51	51	40	78.4	44	86.3	0	6	23.9
24)	Denver	47	46	33	71.7	44	93.6	0	7	23.8
25)	Houston	46	41	24	58.5	31	67.4	1	7	23.5
26)	Chicago	51	49	29	59.2	36	70.6	0	9	23.5
27)	San Diego	58	54	37	68.5	46	79.3	1	8	23.4
28)	Detroit	46	46	24	52.2	36	78.3	0	10	23.3
29)	Kansas City	38	36	18	50.0	30	78.9	1	8	23.3
30)	New Orleans	56	56	36	64.3	44	78.6	0	10	23.3
31)	Los Angeles	38	38	22	57.9	32	84.2	0	7	23.1
32)	Cleveland	55	55	38	69.1	41	74.5	0	10	23.0
	Totals	1532	1478	929	62.9	1185	80.2	14	193	24.7

Note: Average opponent drive start DOES NOT include inside kicks or kickoffs at the end of a half unless either kickoff is returned for a touchdown. All other kickoffs (returned kickoffs, fair catches, touchback and kickoffs out of bounds) are included. Kickoffs resulting in the kicking team retaining possession are not included.

ADJ KO: Adjusted kickoffs are used to compute the Avg. Team Drive Start.

I20: The number of drives that start inside (not including) the 20 yd line.

WEEK 10 / THROUGH MONDAY, NOVEMBER 14, 2016**NFL / KICKOFFS (Kicking Team)**

Rank	Team	TotKO	AdjKO	TB	TB%	EZ	EZ%	OB	I20	Avg.Start
1)	Philadelphia	53	52	34	65.4	44	83.0	0	11	22.4
2)	Los Angeles	37	36	23	63.9	30	81.1	0	6	23.3
3)	Carolina	50	49	36	73.5	42	84.0	0	7	23.6
4)	New England	49	47	26	55.3	33	67.3	1	9	23.8
5)	Denver	56	52	34	65.4	37	66.1	0	9	23.8
6)	Tampa Bay	45	43	30	69.8	41	91.1	0	7	23.8
7)	Oakland	50	50	25	50.0	34	68.0	0	9	23.9
8)	Miami	43	43	28	65.1	33	76.7	0	5	24.0
9)	Houston	43	42	7	16.7	19	44.2	1	7	24.0
10)	Cincinnati	44	43	21	48.8	32	72.7	0	10	24.0
11)	Atlanta	69	69	48	69.6	58	84.1	0	12	24.1
12)	Indianapolis	54	53	36	67.9	43	79.6	0	7	24.1
13)	Dallas	55	54	35	64.8	46	83.6	0	6	24.2
14)	Chicago	36	35	16	45.7	30	83.3	0	7	24.2
15)	San Francisco	44	42	19	45.2	25	56.8	0	8	24.2
16)	San Diego	65	65	51	78.5	59	90.8	0	5	24.4
17)	Detroit	45	40	29	72.5	36	80.0	1	5	24.5
18)	Jacksonville	40	34	28	82.4	30	75.0	2	2	24.6
19)	Arizona	42	41	29	70.7	37	88.1	0	4	24.7
20)	Pittsburgh	45	42	31	73.8	38	84.4	1	2	24.9
21)	Baltimore	43	43	30	69.8	33	76.7	0	3	25.0
22)	Cleveland	43	40	27	67.5	34	79.1	1	3	25.2
23)	Buffalo	49	46	18	39.1	30	61.2	0	12	25.2
24)	Seattle	48	47	36	76.6	43	89.6	0	3	25.3
25)	New Orleans	52	50	31	62.0	40	76.9	1	5	25.4
26)	New York Jets	45	44	25	56.8	36	80.0	0	8	25.5
27)	Tennessee	56	53	39	73.6	46	82.1	2	2	25.8
28)	Kansas City	49	46	28	60.9	39	79.6	1	5	26.2
29)	Minnesota	41	40	19	47.5	27	65.9	1	4	26.4
30)	Washington	51	51	40	78.4	46	90.2	0	3	26.5
31)	New York Giants	41	39	22	56.4	26	63.4	1	3	26.9
32)	Green Bay	49	47	28	59.6	38	77.6	1	4	28.1
	Totals	1532	1478	929	62.9	1185	80.2	14	193	24.7

Note: Average team drive start DOES NOT include inside kicks or kickoffs at the end of a half unless either kickoff is returned for a touchdown. All other kickoffs (returned kickoffs, fair catches, touchback and kickoffs out of bounds) are included. Kickoffs resulting in the kicking team retaining possession are not included.

ADJ KO: Adjusted kickoffs are used to compute the Avg. Team Drive Start.

I20: The number of drives that start inside (not including) the 20 yd line.

WEEK 10 / THROUGH MONDAY, NOVEMBER 14, 2016

AFC / SINGLE-GAME HIGHS / PLAYERS

Most Points-- 18, Gordon, S.D. at Atl., 10/23 (OT), (3 td, 0 fg, 0 xp, 0 2pt)
Most Points-- 18, (6 times in Non-Overtime Games)
Passing Yards-- 513, Carr, Oak. at T.B., 10/30 (OT), (40-59, 513, 4 td, 0 int)
Passing Yards-- 408, Roethlisberger, Pitt. vs. Dal., 11/13, (37-46, 408, 3 td, 0 int)
Longest Pass-- 95, Flacco, Balt. vs. Pitt., 11/6, (to Wallace, Mike, td)
Passing Touchdowns-- 5, Roethlisberger, Pitt. vs. K.C., 10/2, (22-27, 300, 5 td, 0 int)
Rushing Yards-- 214, Ajayi, Miami vs. Buff., 10/23, (28-214, 1 td)
Rushing Attempts-- 32, D. Williams, Pitt. vs. Cin., 9/18, (32-94, 0 td)
Rushing Attempts-- 32, Gordon, S.D. vs. Tenn., 11/6, (32-196, 1 td)
Longest Rush-- 85, Crowell, Clev. vs. Balt., 9/18, td
Receptions-- 14, Brown, Pitt. vs. Dal., 11/13, (14-154, 1 td)
Receiving Yards-- 180, Green, Cin. at NY-J, 9/11, (12-180, 1 td)
Kickoff Return Yards-- 160, Todman, Ind. at G.B., 11/6, (2-160, 1 td)
Kickoff Returns-- 5, Mariani, Tenn. vs. Minn., 9/11, (5-118, 0 td)
Kickoff Returns-- 5, Tate, Buff. vs. NY-J, 9/15, (5-125, 0 td)
Longest Kickoff Return-- 99, Todman, Ind. at G.B., 11/6, td
Punt Return Yards-- 74, Grant, Miami vs. Tenn., 10/9, (1-74, 0 fc, 1 td)
Punt Returns-- 5, (4 times in Non-Overtime Games)
Longest Punt Return-- 74, Grant, Miami vs. Tenn., 10/9, td
Interceptions-- 2, (9 times in Non-Overtime Games)
Longest Interception Return-- 60, Alonso, Miami at S.D., 11/13, td
Sacks-- 3.5, Ford, K.C. at Ind., 10/30
Scrimmage Yards-- 261, Gordon, S.D. vs. Tenn., 11/6, (Rush 32-196, Rec 4-65)
Longest Punt-- 78, Nortman, Jax vs. Ind., 10/2
Punts-- 9, (3 times in Non-Overtime Games)
Field Goals Made-- 5, Nugent, Cin. vs. Miami, 9/29, (5-5, 47 lg)
Field Goals Made-- 5, Vinatieri, Ind. vs. Chi., 10/9, (5-5, 54 lg)
Longest Field Goal-- 56, Janikowski, Oak. vs. S.D., 10/9

NFC / SINGLE-GAME HIGHS / PLAYERS

Most Points-- 18, (5 times in Non-Overtime Games)
Passing Yards-- 503, Ryan, Atl. vs. Car., 10/2, (28-37, 503, 4 td, 1 int)
Longest Pass-- 98, Brees, N.O. vs. Oak., 9/11, (to Cooks, Brandin, td)
Passing Touchdowns-- 4, (10 times in Non-Overtime Games)
Rushing Yards-- 158, Ingram, N.O. at S.F., 11/6, (15-158, 1 td)
Rushing Attempts-- 33, D. Johnson, Ariz. vs. Sea., 10/23 (OT), (33-113, 0 td)
Rushing Attempts-- 30, Elliott, Dal. vs. Chi., 9/25, (30-140, 0 td)
Rushing Attempts-- 30, Rodgers, T.B. at Car., 10/10, (30-101, 0 td)
Longest Rush-- 75, Ingram, N.O. at S.F., 11/6, td
Receptions-- 13, Diggs, Minn. vs. Det., 11/6 (OT), (13-80, 0 td)
Receptions-- 13, Adams, G.B. vs. Chi., 10/20, (13-132, 2 td)
Receptions-- 13, Diggs, Minn. at Wash., 11/13, (13-164, 0 td)
Receiving Yards-- 300, J. Jones, Atl. vs. Car., 10/2, (12-300, 1 td)
Kickoff Return Yards-- 134, Roberts, Det. at Hou., 10/30, (5-134, 0 td)
Kickoff Returns-- 6, Ginn, Car. vs. S.F., 9/18, (6-130, 0 td)
Longest Kickoff Return-- 98, Huff, Phil. vs. Minn., 10/23, td
Punt Return Yards-- 100, Roberts, Det. at Chi., 10/2, (2-100, 0 fc, 1 td)
Punt Return Yards-- 100, Sherels, Minn. vs. Hou., 10/9, (4-100, 1 fc, 1 td)
Punt Returns-- 5, B. Golden, Ariz. vs. Sea., 10/23 (OT), (5-20, 0 fc, 0 td)
Punt Returns-- 5, Humphries, T.B. at Ariz., 9/18, (5-43, 1 fc, 0 td)
Longest Punt Return-- 85, Roberts, Det. at Chi., 10/2, td
Longest Punt Return-- 85, Crowder, Wash. at Balt., 10/9, td
Interceptions-- 2, (7 times in Non-Overtime Games)
Longest Interception Return-- 90, D. Jones, Atl. at N.O., 9/26, td
Sacks-- 3.5, Beasley, Atl. at Denv., 10/9
Scrimmage Yards-- 300, J. Jones, Atl. vs. Car., 10/2, (Rush 0-0, Rec 12-300)
Longest Punt-- 78, Hekker, L.A. at NY-J, 11/13
Punts-- 10, Hekker, L.A. at S.F., 9/12, (10-431, 43.1)
Field Goals Made-- 5, Hopkins, Wash. at NY-G, 9/25, (5-5, 49 lg)
Longest Field Goal-- 60, Catanzaro, Ariz. at Buff., 9/25

WEEK 10 / THROUGH MONDAY, NOVEMBER 14, 2016

NFL / SINGLE-GAME HIGHS / PLAYERS

Most Points-- 18, Gordon, S.D. at Atl., 10/23 (OT), (3 td, 0 fg, 0 xp, 0 2pt)
Most Points-- 18, (11 times in Non-Overtime Games)
Passing Yards-- 513, Carr, Oak. at T.B., 10/30 (OT), (40-59, 513, 4 td, 0 int)
Passing Yards-- 503, Ryan, Atl. vs. Car., 10/2, (28-37, 503, 4 td, 1 int)
Longest Pass-- 98, Brees, N.O. vs. Oak., 9/11, (to Cooks, Brandin, td)
Passing Touchdowns-- 5, Roethlisberger, Pitt. vs. K.C., 10/2, (22-27, 300, 5 td, 0 int)
Rushing Yards-- 214, Ajayi, Miami vs. Buff., 10/23, (28-214, 1 td)
Rushing Attempts-- 33, D. Johnson, Ariz. vs. Sea., 10/23 (OT), (33-113, 0 td)
Rushing Attempts-- 32, D. Williams, Pitt. vs. Cin., 9/18, (32-94, 0 td)
Rushing Attempts-- 32, Gordon, S.D. vs. Tenn., 11/6, (32-196, 1 td)
Longest Rush-- 85, Crowell, Clev. vs. Balt., 9/18, td
Receptions-- 14, Brown, Pitt. vs. Dal., 11/13, (14-154, 1 td)
Receiving Yards-- 300, J. Jones, Atl. vs. Car., 10/2, (12-300, 1 td)
Kickoff Return Yards-- 160, Todman, Ind. at G.B., 11/6, (2-160, 1 td)
Kickoff Returns-- 6, Ginn, Car. vs. S.F., 9/18, (6-130, 0 td)
Longest Kickoff Return-- 99, Todman, Ind. at G.B., 11/6, td
Punt Return Yards-- 100, Roberts, Det. at Chi., 10/2, (2-100, 0 fc, 1 td)
Punt Return Yards-- 100, Sherels, Minn. vs. Hou., 10/9, (4-100, 1 fc, 1 td)
Punt Returns-- 5, B. Golden, Ariz. vs. Sea., 10/23 (OT), (5-20, 0 fc, 0 td)
Punt Returns-- 5, (5 times in Non-Overtime Games)
Longest Punt Return-- 85, Roberts, Det. at Chi., 10/2, td
Longest Punt Return-- 85, Crowder, Wash. at Balt., 10/9, td
Interceptions-- 2, (16 times in Non-Overtime Games)
Longest Interception Return-- 90, D. Jones, Atl. at N.O., 9/26, td
Sacks-- 3.5, Beasley, Atl. at Denv., 10/9
Sacks-- 3.5, Ford, K.C. at Ind., 10/30
Scrimmage Yards-- 300, J. Jones, Atl. vs. Car., 10/2, (Rush 0-0, Rec 12-300)
Longest Punt-- 78, Nortman, Jax vs. Ind., 10/2
Longest Punt-- 78, Hekker, L.A. at NY-J, 11/13
Punts-- 10, Hekker, L.A. at S.F., 9/12, (10-431, 43.1)
Field Goals Made-- 5, (3 times in Non-Overtime Games)
Longest Field Goal-- 60, Catanzaro, Ariz. at Buff., 9/25

WEEK 10 / THROUGH MONDAY, NOVEMBER 14, 2016

300-Yard Passing Games

513, Carr, OAK at TB 10/30 (ot) (40-59, 4 TD)
503, Ryan, ATL vs. CAR 10/02 (28-37, 4 TD)
465, Brees, NO vs. CAR 10/16 (34-49, 4 TD)
458, Cousins, WAS at CIN 10/30 (ot) (38-56, 2 TD)
423, Brees, NO vs. OAK 09/11 (28-42, 4 TD)
408, Roethlisberger, PIT vs. DAL 11/13 (37-46, 3 TD)
406, Brady, NE at CLE 10/09 (28-40, 3 TD)
405, Winston, TB vs. LA 09/25 (36-58, 3 TD)
403, Manning, NYG vs. BAL 10/16 (32-46, 3 TD)
398, Kaepernick, SF vs. NO 11/06 (24-39, 2 TD)
397, Hoyer, CHI at IND 10/09 (33-43, 2 TD)
396, Ryan, ATL at OAK 09/18 (26-34, 3 TD)
387, Tannehill, MIA at NE 09/18 (32-45, 2 TD)
385, Luck, IND vs. DET 09/11 (31-47, 4 TD)
385, Stafford, DET at GB 09/25 (28-41, 3 TD)
380, Roethlisberger, PIT vs. NYJ 10/09 (34-47, 4 TD)
376, Brady, NE vs. CIN 10/16 (29-35, 3 TD)
376, Brees, NO vs. ATL 09/26 (36-54, 3 TD)
376, Palmer, ARI vs. SF 11/13 (30-49, 1 TD)
374, Fitzpatrick, NYJ at BUF 09/15 (24-34, 1 TD)
371, A. Rodgers, GB at TEN 11/13 (31-51, 2 TD)
371, Rivers, SD at ATL 10/23 (ot) (27-44, 1 TD)
368, Manning, NYG vs. NO 09/18 (32-41, 0 TD)
367, Brees, NO at KC 10/23 (37-48, 3 TD)
366, Dalton, CIN at PIT 09/18 (31-54, 1 TD)
366, Dalton, CIN at NYJ 09/11 (23-30, 1 TD)
364, Wentz, PHI at NYG 11/06 (27-47, 0 TD)
364, Cousins, WAS vs. DAL 09/18 (28-46, 1 TD)
363, A. Smith, KC vs. SD 09/11 (ot) (34-48, 2 TD)
363, Palmer, ARI at CAR 10/30 (35-46, 3 TD)
359, Rivers, SD at OAK 10/09 (21-30, 4 TD)
353, Newton, CAR vs. SF 09/18 (24-40, 4 TD)
353, Luck, IND at TEN 10/23 (27-39, 3 TD)
350, Manning, NYG vs. WAS 09/25 (25-38, 1 TD)
348, Wilson, SEA at NE 11/13 (25-37, 3 TD)
344, Ryan, ATL at TB 11/03 (25-34, 4 TD)
342, Palmer, ARI vs. SEA 10/23 (ot) (29-49, 0 TD)
341, McCown, CLE vs. NYJ 10/30 (25-49, 2 TD)
340, Stafford, DET at IND 09/11 (31-39, 3 TD)
337, Bortles, JAX at TEN 10/27 (33-54, 3 TD)
336, Kessler, CLE at TEN 10/16 (26-41, 2 TD)
335, Ryan, ATL at SEA 10/16 (27-42, 3 TD)
334, Ryan, ATL vs. TB 09/11 (27-39, 2 TD)
331, Luck, IND vs. SD 09/25 (24-37, 1 TD)
329, Cousins, WAS vs. PIT 09/12 (30-43, 0 TD)
329, Bortles, JAX at SD 09/18 (31-50, 2 TD)
326, A. Rodgers, GB vs. CHI 10/20 (39-56, 3 TD)
326, Rivers, SD vs. MIA 11/13 (23-44, 3 TD)
326, Rivers, SD at IND 09/25 (26-39, 0 TD)
323, Brees, NO at SF 11/06 (28-39, 3 TD)
322, Luck, IND vs. CHI 10/09 (28-39, 2 TD)
322, Newton, CAR at NO 10/16 (27-47, 2 TD)
321, Rivers, SD vs. NO 10/02 (28-43, 2 TD)
321, Keenum, LA at DET 10/16 (27-32, 3 TD)
320, Bortles, JAX vs. GB 09/11 (24-39, 1 TD)
319, Prescott, DAL at PIT 11/13 (22-32, 2 TD)
319, Tannehill, MIA vs. CLE 09/25 (ot) (25-39, 3 TD)
319, Carr, OAK at NO 09/11 (24-38, 1 TD)
317, Hoyer, CHI at DAL 09/25 (30-49, 2 TD)
317, Carr, OAK vs. SD 10/09 (25-40, 2 TD)
316, Brady, NE vs. SEA 11/13 (23-32, 0 TD)
315, Brady, NE at BUF 10/30 (22-33, 4 TD)
313, Mariota, TEN at SD 11/06 (27-43, 3 TD)
312, Winston, TB vs. CHI 11/13 (23-33, 2 TD)
312, Siemian, DEN at CIN 09/25 (23-35, 4 TD)
309, Wilson, SEA at NYJ 10/02 (23-32, 3 TD)
308, Dalton, CIN vs. CLE 10/23 (19-28, 2 TD)
307, Bradford, MIN at WAS 11/13 (31-40, 2 TD)
307, Flacco, BAL at NYG 10/16 (26-48, 0 TD)
304, Palmer, ARI vs. TB 09/18 (17-30, 3 TD)
303, Brees, NO vs. DEN 11/13 (21-29, 3 TD)
302, Hoyer, CHI vs. JAX 10/16 (30-49, 0 TD)
302, Hoyer, CHI vs. DET 10/02 (28-36, 2 TD)
302, Flacco, BAL at CLE 09/18 (25-45, 2 TD)
301, Cousins, WAS at DET 10/23 (30-39, 1 TD)
301, Wentz, PHI vs. PIT 09/25 (23-31, 2 TD)
300, Roethlisberger, PIT at WAS 09/12 (27-37, 3 TD)
300, Roethlisberger, PIT vs. KC 10/02 (22-27, 5 TD)

WEEK 10 / THROUGH MONDAY, NOVEMBER 14, 2016

100-Yard Receiving Games

300, J. Jones, ATL vs. CAR 10/02 (12 rec., 1 TD)
222, Beckham, NYG vs. BAL 10/16 (8 rec., 2 TD)
205, M. Jones, DET at GB 09/25 (6 rec., 2 TD)
182, Diggs, MIN vs. GB 09/18 (9 rec., 1 TD)
181, Olsen, CAR vs. TB 10/10 (9 rec., 0 TD)
180, Green, CIN at NYJ 09/11 (12 rec., 1 TD)
174, J. Jones, ATL vs. SD 10/23 (ot) (9 rec., 0 TD)
174, Hilton, IND vs. SD 09/25 (8 rec., 1 TD)
173, Cooks, NO vs. CAR 10/16 (7 rec., 1 TD)
173, Green, CIN vs. MIA 09/29 (10 rec., 1 TD)
173, Cooper, OAK at TB 10/30 (ot) (12 rec., 1 TD)
172, Snead, NO vs. OAK 09/11 (9 rec., 1 TD)
171, Hilton, IND vs. CHI 10/09 (10 rec., 1 TD)
169, Green, CIN vs. CLE 10/23 (8 rec., 1 TD)
165, Tate, DET vs. LA 10/16 (8 rec., 1 TD)
164, Baldwin, SEA vs. SF 09/25 (8 rec., 1 TD)
164, Diggs, MIN at WAS 11/13 (13 rec., 0 TD)
162, Woods, BUF at SEA 11/07 (10 rec., 0 TD)
162, R. Gronkowski, NE vs. CIN 10/16 (7 rec., 1 TD)
156, Adams, GB at TEN 11/13 (6 rec., 0 TD)
154, Brown, PIT vs. DAL 11/13 (14 rec., 1 TD)
150, Evans, TB vs. ATL 11/03 (11 rec., 2 TD)
144, Pryor, CLE at MIA 09/25 (ot) (8 rec., 0 TD)
144, Jo. Brown, ARI vs. LA 10/02 (10 rec., 0 TD)
143, Cooks, NO vs. OAK 09/11 (6 rec., 2 TD)
140, Ty. Williams, SD at ATL 10/23 (ot) (7 rec., 0 TD)
140, Brown, PIT at PHI 09/25 (12 rec., 0 TD)
139, Coates, PIT vs. NYJ 10/09 (6 rec., 2 TD)
139, J. Jones, ATL at SEA 10/16 (7 rec., 1 TD)
138, Cooper, OAK vs. SD 10/09 (6 rec., 1 TD)
137, Cooper, OAK at NO 09/11 (6 rec., 0 TD)
136, Britt, LA at DET 10/16 (7 rec., 2 TD)
135, Landry, MIA at NE 09/18 (10 rec., 0 TD)
135, J. Jones, ATL at PHI 11/13 (10 rec., 0 TD)
134, Witten, DAL at CLE 11/06 (8 rec., 1 TD)
133, Hilton, IND at TEN 10/23 (7 rec., 1 TD)
133, Fitzgerald, ARI vs. SF 11/13 (12 rec., 0 TD)
133, Wright, TEN vs. CLE 10/16 (8 rec., 1 TD)
132, Evans, TB vs. LA 09/25 (10 rec., 1 TD)
132, Coleman, ATL at DEN 10/09 (4 rec., 1 TD)
132, Adams, GB vs. CHI 10/20 (13 rec., 2 TD)
130, Thomas, NO at KC 10/23 (10 rec., 0 TD)
130, Meredith, CHI at IND 10/09 (9 rec., 1 TD)
129, Cooper, OAK vs. KC 10/16 (10 rec., 0 TD)
129, Ware, KC vs. SD 09/11 (ot) (7 rec., 0 TD)
128, Sproles, PHI vs. PIT 09/25 (6 rec., 1 TD)
127, Thielen, MIN vs. HOU 10/09 (7 rec., 1 TD)
126, Brown, PIT at WAS 09/12 (8 rec., 2 TD)
126, Decker, NYJ at BUF 09/15 (6 rec., 1 TD)
126, Nelson, GB at TEN 11/13 (12 rec., 1 TD)
125, Ty. Williams, SD vs. MIA 11/13 (5 rec., 1 TD)
124, Walker, TEN vs. GB 11/13 (9 rec., 1 TD)
124, Wallace, BAL vs. PIT 11/06 (4 rec., 1 TD)
122, Olsen, CAR vs. SF 09/18 (5 rec., 1 TD)
121, Beckham, NYG vs. WAS 09/25 (7 rec., 0 TD)
121, Green, CIN vs. WAS 10/30 (ot) (9 rec., 0 TD)
120, Inman, SD vs. NO 10/02 (7 rec., 1 TD)
120, Wallace, BAL at NYJ 10/23 (10 rec., 0 TD)
120, Landry, MIA vs. CLE 09/25 (ot) (7 rec., 1 TD)
118, M. Jones, DET vs. TEN 09/18 (8 rec., 0 TD)
117, Sanders, DEN at CIN 09/25 (9 rec., 2 TD)
117, Ty. Williams, SD at OAK 10/09 (5 rec., 1 TD)
117, Benjamin, SD at OAK 10/09 (7 rec., 0 TD)
117, Shepard, NYG vs. NO 09/18 (8 rec., 0 TD)
116, Bryant, DAL at PIT 11/13 (6 rec., 1 TD)
115, Benjamin, SD vs. JAX 09/18 (6 rec., 2 TD)
114, B. Marshall, NYJ at PIT 10/09 (8 rec., 1 TD)
114, Matthews, PHI vs. CLE 09/11 (7 rec., 1 TD)
114, Bennett, NE vs. MIA 09/18 (5 rec., 1 TD)
114, Hogan, NE at CLE 10/09 (4 rec., 0 TD)
113, Graham, SEA at NYJ 10/02 (6 rec., 0 TD)
113, Hopkins, HOU vs. KC 09/18 (7 rec., 1 TD)
113, Meredith, CHI vs. JAX 10/16 (11 rec., 0 TD)
113, Bryant, DAL vs. PHI 10/30 (ot) (4 rec., 1 TD)
112, Goodwin, BUF vs. NYJ 09/15 (2 rec., 1 TD)
111, J. Jones, ATL at TB 11/03 (8 rec., 1 TD)
111, S. Smith, BAL vs. OAK 10/02 (8 rec., 1 TD)
111, Royal, CHI vs. DET 10/02 (7 rec., 1 TD)
109, Bennett, NE vs. BUF 10/02 (5 rec., 0 TD)

109, R. Gronkowski, NE at CLE 10/09 (5 rec., 0 TD)
109, R. Gronkowski, NE at BUF 10/30 (5 rec., 1 TD)
109, Britt, LA at NYJ 11/13 (7 rec., 0 TD)
109, Fleener, NO vs. ATL 09/26 (7 rec., 1 TD)
108, Crowder, WAS at DET 10/23 (7 rec., 0 TD)
108, Cobb, GB vs. NYG 10/09 (9 rec., 0 TD)
108, Crabtree, OAK at TB 10/30 (ot) (8 rec., 0 TD)
108, Benjamin, CAR vs. SF 09/18 (7 rec., 2 TD)
107, Crowder, WAS at CIN 10/30 (ot) (9 rec., 1 TD)
107, Fuller, HOU vs. CHI 09/11 (5 rec., 1 TD)
107, Lee, JAX vs. OAK 10/23 (7 rec., 0 TD)
107, A. Robinson, JAX vs. HOU 11/13 (9 rec., 1 TD)
106, Brown, PIT vs. NE 10/23 (7 rec., 0 TD)
106, Parker, MIA at NE 09/18 (8 rec., 0 TD)
106, Patton, SF vs. NO 11/06 (6 rec., 0 TD)
106, J. Jones, ATL at OAK 09/18 (5 rec., 1 TD)
105, Jeffery, CHI at HOU 09/11 (4 rec., 0 TD)
104, C. Coleman, CLE vs. BAL 09/18 (5 rec., 2 TD)
104, Fuller, HOU vs. KC 09/18 (4 rec., 0 TD)
103, Diggs, MIN at TEN 09/11 (7 rec., 0 TD)
103, Rogers, PIT at BAL 11/06 (6 rec., 0 TD)
103, Parker, MIA at SD 11/13 (5 rec., 0 TD)
103, Graham, SEA vs. BUF 11/07 (8 rec., 2 TD)
102, Eifert, CIN vs. WAS 10/30 (ot) (9 rec., 1 TD)
102, Bryant, DAL at WAS 09/18 (7 rec., 0 TD)
102, Kerley, SF vs. ARI 10/06 (8 rec., 1 TD)
102, Crabtree, OAK at TEN 09/25 (8 rec., 0 TD)
102, Pitta, BAL at CLE 09/18 (9 rec., 0 TD)
102, Bennett, NE vs. SEA 11/13 (7 rec., 0 TD)
102, D. Jackson, WAS vs. PIT 09/12 (6 rec., 0 TD)
101, Nelson, GB vs. DET 09/25 (6 rec., 2 TD)
101, B. Marshall, NYJ at BUF 09/15 (6 rec., 0 TD)
101, Floyd, ARI vs. SF 11/13 (5 rec., 0 TD)
101, Kelce, KC at IND 10/30 (7 rec., 1 TD)
101, Pryor, CLE vs. NYJ 10/30 (6 rec., 0 TD)
100, Bernard, CIN at PIT 09/18 (9 rec., 1 TD)
100, Humphries, TB vs. LA 09/25 (9 rec., 0 TD)
100, Thomas, DEN at CIN 09/25 (6 rec., 1 TD)
100, Graham, SEA vs. SF 09/25 (6 rec., 1 TD)
100, Stills, MIA vs. BUF 10/23 (5 rec., 1 TD)

WEEK 10 / THROUGH MONDAY, NOVEMBER 14, 2016

100-Yard Rushing Games

214, Ajayi, MIA vs. BUF 10/23 (28 att., 1 TD)
204, Ajayi, MIA vs. PIT 10/16 (25 att., 2 TD)
196, Gordon, SD vs. TEN 11/06 (32 att., 1 TD)
168, Hill, CIN vs. CLE 10/23 (9 att., 1 TD)
158, Ingram, NO at SF 11/06 (15 att., 1 TD)
157, Elliott, DAL at GB 10/16 (28 att., 0 TD)
157, D. Johnson, ARI at SF 10/06 (27 att., 2 TD)
154, Rodgers, TB at SF 10/23 (26 att., 0 TD)
153, Howard, CHI vs. MIN 10/31 (26 att., 1 TD)
152, Freeman, ATL at NO 09/26 (14 att., 0 TD)
150, McCoy, BUF at LA 10/09 (18 att., 0 TD)
149, L. Miller, HOU vs. IND 10/16 (ot) (24 att., 1 TD)
144, Bell, PIT vs. KC 10/02 (18 att., 0 TD)
143, D. Williams, PIT at WAS 09/12 (26 att., 2 TD)
140, Elliott, DAL vs. CHI 09/25 (30 att., 0 TD)
140, McCoy, BUF vs. SF 10/16 (19 att., 3 TD)
138, Elliott, DAL at SF 10/02 (23 att., 1 TD)
135, Jones, WAS vs. PHI 10/16 (16 att., 1 TD)
134, Elliott, DAL vs. CIN 10/09 (15 att., 2 TD)
133, Crowell, CLE vs. BAL 09/18 (18 att., 1 TD)
131, Ware, KC at OAK 10/16 (24 att., 1 TD)
127, Blount, NE at PIT 10/23 (24 att., 2 TD)
123, Blount, NE vs. MIA 09/18 (29 att., 1 TD)
123, Murray, TEN vs. GB 11/13 (17 att., 1 TD)
123, Murray, TEN vs. JAX 10/27 (21 att., 1 TD)
121, Murray, TEN at MIA 10/09 (27 att., 0 TD)
120, Crowell, CLE at WAS 10/02 (16 att., 1 TD)
118, Howard, CHI at IND 10/09 (16 att., 0 TD)
117, Jones, WAS vs. CLE 10/02 (22 att., 1 TD)
114, Murray, OAK vs. DEN 11/06 (20 att., 3 TD)
114, Murray, TEN vs. OAK 09/25 (16 att., 1 TD)
114, Elliott, DAL at PIT 11/13 (21 att., 2 TD)
113, West, BAL vs. OAK 10/02 (21 att., 1 TD)
113, D. Johnson, ARI vs. SEA 10/23 (ot) (33 att., 0 TD)
111, Ajayi, MIA vs. NYJ 11/06 (24 att., 1 TD)
111, D. Johnson, ARI vs. NYJ 10/17 (22 att., 3 TD)
111, Howard, CHI vs. DET 10/02 (23 att., 0 TD)
111, Gordon, SD at DEN 10/30 (23 att., 0 TD)
110, McCoy, BUF vs. ARI 09/25 (17 att., 2 TD)
109, Mathews, PHI vs. ATL 11/13 (19 att., 2 TD)
107, C. Anderson, DEN vs. HOU 10/24 (16 att., 1 TD)
107, Ivory, JAX at KC 11/06 (18 att., 0 TD)
107, Murray, TEN vs. IND 10/23 (25 att., 1 TD)
106, Michael, SEA vs. SF 09/25 (20 att., 2 TD)
106, L. Miller, HOU vs. CHI 09/11 (28 att., 0 TD)
106, Gore, IND at HOU 10/16 (ot) (22 att., 0 TD)
105, Blount, NE vs. HOU 09/22 (24 att., 2 TD)
104, Hogan, CLE at CIN 10/23 (7 att., 1 TD)
103, Lacy, GB vs. DET 09/25 (17 att., 0 TD)
103, Hyde, SF at SEA 09/25 (21 att., 2 TD)
102, Gordon, SD vs. JAX 09/18 (24 att., 1 TD)
102, Hightower, NO vs. SEA 10/30 (26 att., 0 TD)
101, Rodgers, TB at CAR 10/10 (30 att., 0 TD)
100, Forte, NYJ at BUF 09/15 (30 att., 3 TD)
100, Whittaker, CAR vs. SF 09/18 (16 att., 0 TD)
100, Howard, CHI at TB 11/13 (15 att., 0 TD)
100, Forte, NYJ vs. BAL 10/23 (30 att., 1 TD)

WEEK 10 / THROUGH MONDAY, NOVEMBER 14, 2016**AFC / LEADING PASSERS**

Player, Team	Att	Comp	Pct		Avg		Pct			Pct Rating	
			Comp	Yds	Gain	TD	TD	Long	Int	Int	Points
Brady, N.E.	166	121	72.9	1635	9.85	12	7.2	63	1	0.6	125.5
Mariota, Ten.	317	203	64.0	2482	7.83	21	6.6	60	8	2.5	99.6
Carr, Oak.	354	234	66.1	2505	7.08	17	4.8	68	3	0.8	99.1
Roethlisberger, Pit.	317	205	64.7	2357	7.44	20	6.3	72t	7	2.2	98.8
Dalton, Cin.	317	209	65.9	2553	8.05	10	3.2	71	4	1.3	95.8
*Kessler, Cle.	178	119	66.9	1241	6.97	6	3.4	44	1	0.6	95.7
Luck, Ind.	347	221	63.7	2565	7.39	17	4.9	64t	7	2.0	93.9
Rivers, S.D.	369	229	62.1	2886	7.82	20	5.4	59	11	3.0	92.0
Tannehill, Mia.	265	173	65.3	2117	7.99	10	3.8	74t	7	2.6	91.3
A. Smith, K.C.	271	179	66.1	1816	6.70	8	3.0	46t	3	1.1	90.3
Taylor, Buf.	268	162	60.4	1769	6.60	10	3.7	84t	3	1.1	87.7
Siemian, Den.	291	175	60.1	2028	6.97	12	4.1	69t	7	2.4	85.0
Bortles, Jac.	380	228	60.0	2421	6.37	16	4.2	51t	11	2.9	80.6
Flacco, Bal.	379	237	62.5	2374	6.26	9	2.4	95t	9	2.4	78.3
Osweiler, Hou.	324	190	58.6	1818	5.61	11	3.4	53	9	2.8	74.1
Fitzpatrick, NY-J	298	168	56.4	1983	6.65	8	2.7	57	13	4.4	67.6

AFC / LEADING PASSERS, RANKS

Player, Team	Att	Comp	Pct		Avg		Pct			Pct Rating	
			Comp	Yds	Gain	TD	TD	Long	Int	Int	Points
Brady, N.E.	16	15	1	15	1	7t	1		1t	2	1
Mariota, Ten.	7t	8	8	5	4	1	2		11	11	2
Carr, Oak.	4	2	3	4	8	4t	6		3t	3	3
Roethlisberger, Pit.	7t	7	7	8	6	2t	3		7t	8	4
Dalton, Cin.	7t	6	5	3	2	10t	13		6	6	5
*Kessler, Cle.	15	16	2	16	9	16	12		1t	1	6
Luck, Ind.	5	5	9	2	7	4t	5		7t	7	7
Rivers, S.D.	3	3	11	1	5	2t	4		14t	15	8
Tannehill, Mia.	14	12	6	9	3	10t	9		7t	12	9
A. Smith, K.C.	12	10	4	13	11	14t	14		3t	4	10
Taylor, Buf.	13	14	12	14	13	10t	10		3t	5	11
Siemian, Den.	11	11	13	10	10	7t	8		7t	10	12
Bortles, Jac.	1	4	14	6	14	6	7		14t	14	13
Flacco, Bal.	2	1	10	7	15	13	16		12t	9	14
Osweiler, Hou.	6	9	15	12	16	9	11		12t	13	15
Fitzpatrick, NY-J	10	13	16	11	12	14t	15		16	16	16

WEEK 10 / THROUGH MONDAY, NOVEMBER 14, 2016**AFC / FOURTH-QUARTER PASSING LEADERS**

Rank	Player, Team	Att	Comp	Comp%	Yards	YPA	TD	TD%	Int	Int%	Rating
1)	*Lynch, Den.	25	19	76.0	188	7.52	2	8.0	0	0.0	123.4
2)	Brady, N.E.	32	25	78.1	352	11.00	0	0.0	0	0.0	112.5
3)	Roethlisberger, Pit.	99	69	69.7	805	8.13	6	6.1	1	1.0	110.0
4)	Luck, Ind.	114	73	64.0	871	7.64	8	7.0	1	0.9	107.0
5)	Carr, Oak.	86	56	65.1	644	7.49	6	7.0	1	1.2	106.0
6)	Siemian, Den.	77	46	59.7	632	8.21	6	7.8	2	2.6	101.2
7)	Mariota, Ten.	92	60	65.2	661	7.18	7	7.6	3	3.3	98.1
8)	Bortles, Jac.	140	87	62.1	1017	7.26	9	6.4	3	2.1	96.6
9)	Oswailer, Hou.	85	53	62.4	480	5.65	4	4.7	0	0.0	93.3
10)	A. Smith, K.C.	69	46	66.7	448	6.49	3	4.3	1	1.4	93.1
11)	Taylor, Buf.	53	30	56.6	341	6.43	3	5.7	1	1.9	87.1
12)	Dalton, Cin.	81	54	66.7	596	7.36	3	3.7	3	3.7	85.2
13)	Tannehill, Mia.	69	40	58.0	533	7.72	3	4.3	3	4.3	79.0
14)	*Kessler, Cle.	49	28	57.1	320	6.53	1	2.0	1	2.0	75.2
15)	Rivers, S.D.	100	60	60.0	729	7.29	3	3.0	5	5.0	71.6
16)	Flacco, Bal.	96	52	54.2	462	4.81	2	2.1	2	2.1	65.5
17)	McCown, Cle.	34	18	52.9	174	5.12	1	2.9	4	11.8	37.7
18)	Fitzpatrick, NY-J	76	38	50.0	476	6.26	1	1.3	9	11.8	34.6

AFC / THIRD-DOWN PASSING LEADERS

Rank	Player, Team	Att	Comp	Comp%	Yards	YPA	TD	TD%	Int	Int%	Rating
1)	Roethlisberger, Pit.	75	44	58.7	637	8.49	8	10.7	1	1.3	116.4
2)	Mariota, Ten.	96	60	62.5	870	9.06	6	6.3	3	3.1	99.7
3)	Carr, Oak.	98	60	61.2	693	7.07	4	4.1	0	0.0	96.2
4)	Taylor, Buf.	73	43	58.9	554	7.59	5	6.8	2	2.7	94.2
5)	Siemian, Den.	76	45	59.2	531	6.99	6	7.9	3	3.9	90.4
6)	Tannehill, Mia.	82	46	56.1	574	7.00	4	4.9	1	1.2	89.2
7)	Rivers, S.D.	96	59	61.5	662	6.90	4	4.2	2	2.1	87.2
8)	Dalton, Cin.	86	53	61.6	631	7.34	2	2.3	1	1.2	86.9
9)	*Kessler, Cle.	50	32	64.0	275	5.50	1	2.0	0	0.0	85.0
10)	Flacco, Bal.	108	62	57.4	686	6.35	3	2.8	2	1.9	77.9
11)	Luck, Ind.	78	43	55.1	539	6.91	4	5.1	3	3.8	77.9
12)	Oswailer, Hou.	91	50	54.9	522	5.74	3	3.3	3	3.3	69.0
13)	A. Smith, K.C.	65	35	53.8	331	5.09	0	0.0	1	1.5	61.8
14)	Bortles, Jac.	95	52	54.7	514	5.41	4	4.2	7	7.4	53.6
15)	Fitzpatrick, NY-J	81	43	53.1	495	6.11	0	0.0	4	4.9	51.2

WEEK 10 / THROUGH MONDAY, NOVEMBER 14, 2016**AFC / LEADING RUSHERS**

Rank	Player, Team	Att	Yards	Avg	Long	TD
1)	Murray, Ten.	191	930	4.9	75t	8
2)	Gordon, S.D.	217	838	3.9	48	9
3)	Forte, NY-J	189	732	3.9	32	7
4)	Ajayi, Mia.	127	725	5.7	62t	6
5)	L. Miller, Hou.	168	720	4.3	45	2
6)	McCoy, Buf.	133	683	5.1	53	6
7)	Blount, N.E.	182	678	3.7	41t	12
8)	Gore, Ind.	145	592	4.1	22	4
9)	Ware, K.C.	115	572	5.0	46	2
10)	Hill, Cin.	119	561	4.7	74t	6
11)	Crowell, Cle.	121	551	4.6	85t	5
12)	West, Bal.	132	510	3.9	35	3
13)	C. Anderson, Den.	110	437	4.0	28	4
14)	Bell, Pit.	100	433	4.3	44	1
15)	*Booker, Den.	104	396	3.8	18	2
16)	Murray, Oak.	89	393	4.4	42	8
17)	Taylor, Buf. (QB)	54	362	6.7	49	4
18)	Bernard, Cin.	84	316	3.8	17	2
19)	*Washington, Oak.	62	302	4.9	30	0
20)	Yeldon, Jac.	79	285	3.6	16	1
21)	*Richard, Oak.	43	279	6.5	75t	1
22)	D. Williams, Pit.	75	276	3.7	17	3
23)	Powell, NY-J	40	272	6.8	35t	1
24)	Ivory, Jac.	67	267	4.0	42	1
25)	Gillislee, Buf.	42	254	6.0	44t	4
26)	*Henry, Ten.	62	252	4.1	22	1
27)	D. Johnson, Cle.	49	247	5.0	17	1
28)	Mariota, Ten. (QB)	39	243	6.2	41	2
29)	Blue, Hou.	46	225	4.9	19	0
30)	Luck, Ind. (QB)	43	224	5.2	24	1
31)	Bortles, Jac. (QB)	36	210	5.8	26	1
32)	West, K.C.	48	183	3.8	28	0
33)	Dalton, Cin. (QB)	30	129	4.3	15	2
34)	Woodhead, S.D.	19	116	6.1	23	0
35t)	Fitzpatrick, NY-J (QB)	24	112	4.7	14	0
35t)	J. White, N.E.	28	112	4.0	16	0
37)	*Hogan, Cle. (QB)	8	105	13.1	28t	1
38)	D. Williams, Mia.	23	95	4.1	23	3
39)	Tannehill, Mia. (QB)	25	91	3.6	18	1
40)	*Brissett, N.E. (QB)	16	83	5.2	27t	1
41)	*Drake, Mia.	16	77	4.8	12	1
42)	Osweiler, Hou. (QB)	19	70	3.7	15	0
43)	Carr, Oak. (QB)	22	64	2.9	13	0
44)	*Dixon, Bal.	21	61	2.9	11	0
45)	Heyward-Bey, Pit. (WR)	1	60	60.0	60t	1
46t)	Bibbs, Den.	15	58	3.9	10	0
46t)	*Farrow, S.D.	15	58	3.9	9	0
48)	*Hill, K.C. (WR)	9	57	6.3	18	0
49)	Foster, Mia.	22	55	2.5	9	0
50)	Hunt, Hou.	8	52	6.5	17	0

WEEK 10 / THROUGH MONDAY, NOVEMBER 14, 2016

AFC / THIRD-AND-ONE RUSHING LEADERS

Rank	Player, Team	Att	FD	Pct
1t)	Forte, NY-J	5	5	100.0
1t)	Gillislee, Buf.	4	4	100.0
1t)	Murray, Oak.	4	4	100.0
1t)	Ajayi, Mia.	3	3	100.0
1t)	Siemian, Den.	3	3	100.0
6)	Luck, Ind.	6	5	83.3
7)	Bell, Pit.	5	4	80.0
8)	Ware, K.C.	9	7	77.8
9t)	Murray, Ten.	8	6	75.0
9t)	Felton, Buf.	4	3	75.0
9t)	L. Miller, Hou.	4	3	75.0
12)	Gordon, S.D.	8	5	62.5
13t)	*Henry, Ten.	5	3	60.0
13t)	West, Bal.	5	3	60.0
15)	C. Anderson, Den.	8	3	37.5

WEEK 10 / THROUGH MONDAY, NOVEMBER 14, 2016**AFC / LEADERS IN RECEPTIONS**

Rank	Player, Team	Rec	Yards	Avg	Long	TD
1)	Brown, Pit.	69	831	12.0	51	7
2)	Green, Cin.	66	964	14.6	54t	4
3)	Cooper, Oak.	58	843	14.5	64t	2
4t)	Thomas, Den.	55	678	12.3	55t	5
4t)	Landry, Mia.	55	658	12.0	42t	1
6)	Sanders, Den.	54	668	12.4	41t	3
7)	Hilton, Ind.	52	791	15.2	63t	4
8)	Pryor, Cle.	51	627	12.3	44	4
9)	Crabtree, Oak.	49	596	12.2	56	6
10t)	A. Robinson, Jac.	48	549	11.4	35	5
10t)	Edelman, N.E.	48	457	9.5	33	1
12)	Pitta, Bal. (TE)	46	375	8.2	30	0
13t)	Hopkins, Hou.	45	482	10.7	35	3
13t)	Bell, Pit. (RB)	45	360	8.0	23	1
15t)	Ty. Williams, S.D.	43	720	16.7	51t	4
15t)	Wallace, Bal.	43	673	15.7	95t	4
15t)	B. Marshall, NY-J	43	601	14.0	41	2
18t)	Walker, Ten. (TE)	42	571	13.6	47	5
18t)	Kelce, K.C. (TE)	42	466	11.1	42	3
20t)	Benjamin, S.D.	39	514	13.2	54	3
20t)	Woods, Buf.	39	452	11.6	29	1
20t)	D. Johnson, Cle. (RB)	39	338	8.7	32	0
23t)	Enunwa, NY-J	38	534	14.1	69t	3
23t)	Bennett, N.E. (TE)	38	504	13.3	58	4
23t)	Lee, Jac.	38	492	12.9	51	0
26t)	Barnidge, Cle. (TE)	37	434	11.7	43	0
26t)	Murray, Ten. (RB)	37	259	7.0	35	2
28t)	Matthews, Ten.	36	483	13.4	60	6
28t)	S. Smith, Bal.	36	417	11.6	52t	2
28t)	Doyle, Ind. (TE)	36	379	10.5	24	4
28t)	Powell, NY-J (RB)	36	240	6.7	18	1
32)	Bernard, Cin. (RB)	34	296	8.7	32	1
33t)	Hurns, Jac.	33	456	13.8	42t	2
33t)	Gordon, S.D. (RB)	33	346	10.5	35	2
33t)	J. White, N.E. (RB)	33	290	8.8	36	3
36t)	Inman, S.D.	32	408	12.8	57t	1
36t)	*Hill, K.C.	32	323	10.1	49	4
36t)	Yeldon, Jac. (RB)	32	201	6.3	17	1
39t)	Parker, Mia.	30	406	13.5	56	1
39t)	*Sharpe, Ten.	30	385	12.8	33t	1
39t)	Maclin, K.C.	30	376	12.5	38	2
39t)	Gates, S.D. (TE)	30	290	9.7	19	5
43t)	LaFell, Cin.	29	387	13.3	49	4
43t)	Fiedorowicz, Hou. (TE)	29	305	10.5	26t	3
43t)	Clay, Buf. (TE)	29	283	9.8	33	0
46)	James, Pit. (TE)	28	231	8.3	24	3
47t)	Conley, K.C.	27	326	12.1	33	0
47t)	*Boyd, Cin.	27	295	10.9	30	0
47t)	Thomas, Jac. (TE)	27	269	10.0	24	4
47t)	Griffin, Hou. (TE)	27	221	8.2	45	1

WEEK 10 / THROUGH MONDAY, NOVEMBER 14, 2016**AFC / RECEIVING YARDAGE LEADERS**

Rank	Player, Team	Yards	Rec	Avg	Long	TD
1)	Green, Cin.	964	66	14.6	54t	4
2)	Cooper, Oak.	843	58	14.5	64t	2
3)	Brown, Pit.	831	69	12.0	51	7
4)	Hilton, Ind.	791	52	15.2	63t	4
5)	Ty. Williams, S.D.	720	43	16.7	51t	4
6)	Thomas, Den.	678	55	12.3	55t	5
7)	Wallace, Bal.	673	43	15.7	95t	4
8)	Sanders, Den.	668	54	12.4	41t	3
9)	Landry, Mia.	658	55	12.0	42t	1
10)	Pryor, Cle.	627	51	12.3	44	4
11)	B. Marshall, NY-J	601	43	14.0	41	2
12)	Crabtree, Oak.	596	49	12.2	56	6
13)	Walker, Ten. (TE)	571	42	13.6	47	5
14)	A. Robinson, Jac.	549	48	11.4	35	5
15)	R. Gronkowski, N.E. (TE)	540	25	21.6	53t	3
16)	Enunwa, NY-J	534	38	14.1	69t	3
17)	Benjamin, S.D.	514	39	13.2	54	3
18)	Bennett, N.E. (TE)	504	38	13.3	58	4
19)	Lee, Jac.	492	38	12.9	51	0
20)	Matthews, Ten.	483	36	13.4	60	6
21)	Hopkins, Hou.	482	45	10.7	35	3
22)	Kelce, K.C. (TE)	466	42	11.1	42	3
23)	Edelman, N.E.	457	48	9.5	33	1
24)	Hurns, Jac.	456	33	13.8	42t	2
25)	Woods, Buf.	452	39	11.6	29	1
26)	Barnidge, Cle. (TE)	434	37	11.7	43	0
27)	Coates, Pit.	425	20	21.3	72t	2
28)	S. Smith, Bal.	417	36	11.6	52t	2
29)	Inman, S.D.	408	32	12.8	57t	1
30)	Parker, Mia.	406	30	13.5	56	1
31)	Hogan, N.E.	391	19	20.6	63	2
32)	LaFell, Cin.	387	29	13.3	49	4
33)	*Sharpe, Ten.	385	30	12.8	33t	1
34)	Doyle, Ind. (TE)	379	36	10.5	24	4
35)	Maclin, K.C.	376	30	12.5	38	2
36t)	Pitta, Bal. (TE)	375	46	8.2	30	0
36t)	Stills, Mia.	375	19	19.7	74t	4
38)	*Fuller, Hou.	372	25	14.9	53	2
39)	Bell, Pit. (RB)	360	45	8.0	23	1
40)	*Henry, S.D. (TE)	351	24	14.6	59	4
41)	Gordon, S.D. (RB)	346	33	10.5	35	2
42)	D. Johnson, Cle. (RB)	338	39	8.7	32	0
43)	Conley, K.C.	326	27	12.1	33	0
44t)	Ware, K.C. (RB)	324	20	16.2	46t	1
44t)	Wright, Ten.	324	21	15.4	48t	3
46)	*Hill, K.C.	323	32	10.1	49	4
47)	Dorsett, Ind.	314	20	15.7	64t	1
48)	Fiedorowicz, Hou. (TE)	305	29	10.5	26t	3
49)	Goodwin, Buf.	301	16	18.8	84t	3
50)	Bernard, Cin. (RB)	296	34	8.7	32	1

WEEK 10 / THROUGH MONDAY, NOVEMBER 14, 2016**AFC / THIRD-DOWN RECEIVING LEADERS**

Rank	Player, Team	Rec	Yards	Avg	Long	TD
1)	Cooper, Oak.	18	303	16.8	34t	1
2)	Landry, Mia.	17	195	11.5	39	0
3t)	A. Robinson, Jac.	16	165	10.3	19	1
3t)	Hopkins, Hou.	16	157	9.8	16	0
3t)	D. Johnson, Cle. (RB)	16	126	7.9	28	0
6t)	Ty. Williams, S.D.	15	233	15.5	44t	1
6t)	Crabtree, Oak.	15	219	14.6	56	2
6t)	Pitta, Bal. (TE)	15	144	9.6	30	0
6t)	Powell, NY-J (RB)	15	92	6.1	11	1
10t)	Thomas, Den.	13	194	14.9	55t	4
10t)	Green, Cin.	13	189	14.5	48t	1
10t)	Sanders, Den.	13	177	13.6	41t	1
10t)	Pryor, Cle.	13	165	12.7	24	1
14t)	Brown, Pit.	12	167	13.9	26t	1
14t)	Hilton, Ind.	12	157	13.1	27	1
14t)	B. Marshall, NY-J	12	141	11.8	41	0
14t)	Murray, Ten. (RB)	12	133	11.1	35	0
14t)	Gates, S.D. (TE)	12	122	10.2	17	1
14t)	Barnidge, Cle. (TE)	12	118	9.8	17	0
20t)	Edelman, N.E.	11	166	15.1	33	0
20t)	Amendola, N.E.	11	151	13.7	32	2
20t)	Woods, Buf.	11	112	10.2	22	0
23t)	Coates, Pit.	10	230	23.0	72t	2
23t)	Walker, Ten. (TE)	10	181	18.1	47	1
23t)	Wright, Ten.	10	153	15.3	48	1
23t)	Wallace, Bal.	10	150	15.0	66t	1
23t)	Lee, Jac.	10	138	13.8	38	0
23t)	Kelce, K.C. (TE)	10	125	12.5	21	0
23t)	Benjamin, S.D.	10	103	10.3	21	1
23t)	Bernard, Cin. (RB)	10	81	8.1	32	0
31t)	R. Gronkowski, N.E. (TE)	9	231	25.7	38	1
31t)	S. Smith, Bal.	9	94	10.4	19	1
31t)	*Boyd, Cin.	9	81	9.0	16	0
31t)	J. White, N.E. (RB)	9	69	7.7	19t	1
31t)	Juszczuk, Bal. (RB)	9	63	7.0	18	0
36t)	*Fuller, Hou.	8	154	19.3	35	1
36t)	Matthews, Ten.	8	115	14.4	22	2
36t)	Rogers, Pit.	8	115	14.4	32	1
36t)	Inman, S.D.	8	89	11.1	22	0
36t)	Doyle, Ind. (TE)	8	64	8.0	20	2
41t)	*Sharpe, Ten.	7	117	16.7	33t	1
41t)	Fiedorowicz, Hou. (TE)	7	58	8.3	13	1
41t)	Hawkins, Cle.	7	57	8.1	17	1
41t)	Roberts, Oak.	7	53	7.6	19	0
41t)	Yeldon, Jac. (RB)	7	53	7.6	17	0
46t)	Perriman, Bal.	6	116	19.3	41	0
46t)	LaFell, Cin.	6	106	17.7	49	1
46t)	Aiken, Bal.	6	85	14.2	29	0
46t)	Clay, Buf. (TE)	6	77	12.8	33	0
46t)	Hurns, Jac.	6	77	12.8	38	1
46t)	Enunwa, NY-J	6	74	12.3	34	0
46t)	Conley, K.C.	6	72	12.0	18	0
46t)	*Anderson, NY-J	6	70	11.7	28	0
46t)	Griffin, Hou. (TE)	6	61	10.2	23	0
46t)	Green, Den. (TE)	6	60	10.0	16	0
46t)	Turbin, Ind. (RB)	6	57	9.5	19	0
46t)	Bennett, N.E. (TE)	6	52	8.7	20t	2
46t)	Ware, K.C. (RB)	6	46	7.7	14	0

WEEK 10 / THROUGH MONDAY, NOVEMBER 14, 2016**AFC / LEADING SCORERS, NONKICKERS**

Rank	Player, Team	TD	Rush	Rec	Ret	X2	Pts
1)	Blount, N.E. (RB)	12	12	0	0	0	72
2)	Gordon, S.D. (RB)	11	9	2	0	0	66
3)	Murray, Ten. (RB)	10	8	2	0	0	60
4t)	Forte, NY-J (RB)	8	7	1	0	0	48
4t)	Murray, Oak. (RB)	8	8	0	0	0	48
6t)	Brown, Pit. (WR)	7	0	7	0	0	42
6t)	Gore, Ind. (RB)	7	4	3	0	0	42
6t)	McCoy, Buf. (RB)	7	6	1	0	0	42
9)	Crabtree, Oak. (WR)	6	0	6	0	1	38
10t)	Ajayi, Mia. (RB)	6	6	0	0	0	36
10t)	Hill, Cin. (RB)	6	6	0	0	0	36
10t)	Matthews, Ten. (WR)	6	0	6	0	0	36
13t)	Pryor, Cle. (WR)	5	1	4	0	1	32
13t)	A. Robinson, Jac. (WR)	5	0	5	0	1	32
13t)	Thomas, Den. (WR)	5	0	5	0	1	32
16t)	C. Anderson, Den. (RB)	5	4	1	0	0	30
16t)	Crowell, Cle. (RB)	5	5	0	0	0	30
16t)	Gates, S.D. (TE)	5	0	5	0	0	30
16t)	Gillislee, Buf. (RB)	5	4	1	0	0	30
16t)	Walker, Ten. (TE)	5	0	5	0	0	30
16t)	D. Williams, Mia. (RB)	5	3	2	0	0	30
22t)	Taylor, Buf. (QB)	4	4	0	0	1	26
22t)	Wallace, Bal. (WR)	4	0	4	0	1	26
24t)	Bennett, N.E. (TE)	4	0	4	0	0	24
24t)	Doyle, Ind. (TE)	4	0	4	0	0	24
24t)	Green, Cin. (WR)	4	0	4	0	0	24
24t)	*Henry, S.D. (TE)	4	0	4	0	0	24
24t)	*Hill, K.C. (WR)	4	0	4	0	0	24
24t)	Hilton, Ind. (WR)	4	0	4	0	0	24
24t)	LaFell, Cin. (WR)	4	0	4	0	0	24
24t)	Roberts, Oak. (WR)	4	0	4	0	0	24
24t)	Stills, Mia. (WR)	4	0	4	0	0	24
24t)	Thomas, Jac. (TE)	4	0	4	0	0	24
24t)	D. Williams, Pit. (RB)	4	3	1	0	0	24
24t)	Ty. Williams, S.D. (WR)	4	0	4	0	0	24
36)	Kelce, K.C. (TE)	3	0	3	0	1	20
37t)	Amendola, N.E. (WR)	3	0	3	0	0	18
37t)	Benjamin, S.D. (WR)	3	0	3	0	0	18
37t)	Bernard, Cin. (RB)	3	2	1	0	0	18
37t)	Enunwa, NY-J (WR)	3	0	3	0	0	18
37t)	Fiedorowicz, Hou. (TE)	3	0	3	0	0	18
37t)	*Fuller, Hou. (WR)	3	0	2	1	0	18
37t)	Goodwin, Buf. (WR)	3	0	3	0	0	18
37t)	R. Gronkowski, N.E. (TE)	3	0	3	0	0	18
37t)	Hawkins, Cle. (WR)	3	0	3	0	0	18
37t)	Heyward-Bey, Pit. (WR)	3	1	2	0	0	18
37t)	Hopkins, Hou. (WR)	3	0	3	0	0	18
37t)	Hunter, Mia.-Buf. (WR)	3	0	3	0	0	18
37t)	James, Pit. (TE)	3	0	3	0	0	18
37t)	L. Miller, Hou. (RB)	3	2	1	0	0	18
37t)	Moncrief, Ind. (WR)	3	0	3	0	0	18
37t)	Sanders, Den. (WR)	3	0	3	0	0	18
37t)	Ware, K.C. (RB)	3	2	1	0	0	18
37t)	West, Bal. (RB)	3	3	0	0	0	18
37t)	J. White, N.E. (RB)	3	0	3	0	0	18
37t)	Wright, Ten. (WR)	3	0	3	0	0	18

WEEK 10 / THROUGH MONDAY, NOVEMBER 14, 2016**AFC / LEADING SCORERS, KICKERS**

Rank	Player, Team	PAT	FG	Pct	Long	Pts
1)	Lambo, S.D.	29/32	21/23	.913	47	92
2)	McManus, Den.	22/23	21/24	.875	55	85
3)	Santos, K.C.	17/18	22/25	.880	54	83
4)	Vinatieri, Ind.	24/24	19/19	1.000	54	81
5)	Tucker, Bal.	12/12	22/22	1.000	53	78
6t)	Janikowski, Oak.	23/23	16/22	.727	56	71
6t)	Novak, Hou.	14/15	19/24	.792	53	71
8)	Nugent, Cin.	19/20	16/21	.762	47	67
9)	Succop, Ten.	27/29	13/15	.867	51	66
10)	Folk, NY-J	17/19	16/18	.889	48	65
11)	Gostkowski, N.E.	27/29	12/15	.800	53	63
12)	Franks, Mia.	22/22	12/15	.800	41	58
13)	Carpenter, Buf.	24/26	11/15	.733	45	57
14)	Myers, Jac.	17/17	13/16	.813	54	56
15)	Boswell, Pit.	21/21	9/13	.692	49	48
16)	Parkey, Cle.	12/12	11/15	.733	51	45
17)	Murray, Cle.	3/ 4	1/ 2	.500	35	6

AFC / TOUCHBACKS ON KICKOFFS

Rank	Player, Team	TB
1)	Lambo, S.D.	51
2)	Succop, Ten.	39
3)	McAfee, Ind.	36
4)	McManus, Den.	34
5)	Boswell, Pit.	31
6)	Tucker, Bal.	30
7t)	Franks, Mia.	28
7t)	Myers, Jac.	28
7t)	Santos, K.C.	28
10)	Gostkowski, N.E.	26
11t)	Folk, NY-J	25
11t)	Janikowski, Oak.	25
13)	Parkey, Cle.	23
14)	Nugent, Cin.	21
15)	Carpenter, Buf.	13
16)	Novak, Hou.	7
17)	Gay, Buf.	5
18)	Murray, Cle.	4

WEEK 10 / THROUGH MONDAY, NOVEMBER 14, 2016

AFC / MOST YARDS FROM SCRIMMAGE

Rank	Player, Team	Total			Rushing			Receiving		
		Yards	Att+Rec	Avg	Yards	Att	Avg	Yards	Rec	Avg
1)	Murray, Ten. (RB)	1189	228	5.2	930	191	4.9	259	37	7.0
2)	Gordon, S.D. (RB)	1184	250	4.7	838	217	3.9	346	33	10.5
3)	Green, Cin. (WR)	964	66	14.6	0	0	---	964	66	14.6
4)	Forte, NY-J (RB)	911	212	4.3	732	189	3.9	179	23	7.8
5)	Ware, K.C. (RB)	896	135	6.6	572	115	5.0	324	20	16.2
6)	L. Miller, Hou. (RB)	844	190	4.4	720	168	4.3	124	22	5.6
7)	Cooper, Oak. (WR)	843	58	14.5	0	0	---	843	58	14.5
8)	Brown, Pit. (WR)	840	72	11.7	9	3	3.0	831	69	12.0
9)	McCoy, Buf. (RB)	815	157	5.2	683	133	5.1	132	24	5.5
10)	Ajayi, Mia. (RB)	794	139	5.7	725	127	5.7	69	12	5.8
11)	Bell, Pit. (RB)	793	145	5.5	433	100	4.3	360	45	8.0
12)	Hilton, Ind. (WR)	791	52	15.2	0	0	---	791	52	15.2
13)	Crowell, Cle. (RB)	785	142	5.5	551	121	4.6	234	21	11.1
14)	Gore, Ind. (RB)	722	169	4.3	592	145	4.1	130	24	5.4
15)	Ty. Williams, S.D. (WR)	720	43	16.7	0	0	---	720	43	16.7
16)	Blount, N.E. (RB)	709	188	3.8	678	182	3.7	31	6	5.2
17)	Wallace, Bal. (WR)	692	46	15.0	19	3	6.3	673	43	15.7
18)	Thomas, Den. (WR)	678	55	12.3	0	0	---	678	55	12.3
19)	Landry, Mia. (WR)	676	58	11.7	18	3	6.0	658	55	12.0
20)	Sanders, Den. (WR)	668	54	12.4	0	0	---	668	54	12.4
21)	Pryor, Cle. (WR)	648	59	11.0	21	8	2.6	627	51	12.3
22)	Hill, Cin. (RB)	622	126	4.9	561	119	4.7	61	7	8.7
23)	Bernard, Cin. (RB)	612	118	5.2	316	84	3.8	296	34	8.7
24)	B. Marshall, NY-J (WR)	601	43	14.0	0	0	---	601	43	14.0
25)	Crabtree, Oak. (WR)	596	49	12.2	0	0	---	596	49	12.2
26)	West, Bal. (RB)	587	144	4.1	510	132	3.9	77	12	6.4
27)	D. Johnson, Cle. (RB)	585	88	6.6	247	49	5.0	338	39	8.7
28)	Walker, Ten. (TE)	574	43	13.3	3	1	3.0	571	42	13.6
29)	C. Anderson, Den. (RB)	565	126	4.5	437	110	4.0	128	16	8.0
30)	A. Robinson, Jac. (WR)	549	48	11.4	0	0	---	549	48	11.4
31)	R. Gronkowski, N.E. (TE)	540	25	21.6	0	0	---	540	25	21.6
32)	Enunwa, NY-J (WR)	534	38	14.1	0	0	---	534	38	14.1
33)	*Booker, Den. (RB)	515	121	4.3	396	104	3.8	119	17	7.0
34)	Benjamin, S.D. (WR)	513	40	12.8	-1	1	-1.0	514	39	13.2
35)	Powell, NY-J (RB)	512	76	6.7	272	40	6.8	240	36	6.7
36)	Bennett, N.E. (TE)	510	39	13.1	6	1	6.0	504	38	13.3
37)	Lee, Jac. (WR)	509	40	12.7	17	2	8.5	492	38	12.9
38t)	Edelman, N.E. (WR)	496	57	8.7	39	9	4.3	457	48	9.5
38t)	Murray, Oak. (RB)	496	107	4.6	393	89	4.4	103	18	5.7
40)	Yeldon, Jac. (RB)	486	111	4.4	285	79	3.6	201	32	6.3
41)	Matthews, Ten. (WR)	483	36	13.4	0	0	---	483	36	13.4
42)	Hopkins, Hou. (WR)	482	45	10.7	0	0	---	482	45	10.7
43)	Kelce, K.C. (TE)	466	42	11.1	0	0	---	466	42	11.1
44)	Woods, Buf. (WR)	458	40	11.5	6	1	6.0	452	39	11.6
45)	Hurns, Jac. (WR)	456	33	13.8	0	0	---	456	33	13.8
46)	Barnidge, Cle. (TE)	434	37	11.7	0	0	---	434	37	11.7
47)	Coates, Pit. (WR)	430	22	19.5	5	2	2.5	425	20	21.3
48)	S. Smith, Bal. (WR)	417	36	11.6	0	0	---	417	36	11.6
49)	Inman, S.D. (WR)	408	32	12.8	0	0	---	408	32	12.8
50)	Parker, Mia. (WR)	406	30	13.5	0	0	---	406	30	13.5

WEEK 10 / THROUGH MONDAY, NOVEMBER 14, 2016**AFC / LEADERS IN FIRST DOWNS**

Rank	Player, Team	Rush	Rec	Tot
1)	Gordon, S.D. (RB)	48	18	66
2)	Murray, Ten. (RB)	45	14	59
3t)	Brown, Pit. (WR)	1	42	43
3t)	Ware, K.C. (RB)	32	11	43
5)	Gore, Ind. (RB)	35	7	42
6)	Green, Cin. (WR)	0	41	41
7t)	Ajayi, Mia. (RB)	36	4	40
7t)	Blount, N.E. (RB)	39	1	40
9)	L. Miller, Hou. (RB)	34	5	39
10t)	Bell, Pit. (RB)	19	19	38
10t)	Crowell, Cle. (RB)	27	11	38
10t)	Forte, NY-J (RB)	31	7	38
13)	McCoy, Buf. (RB)	29	8	37
14t)	Pryor, Cle. (WR)	2	34	36
14t)	A. Robinson, Jac. (WR)	0	36	36
16t)	Cooper, Oak. (WR)	0	35	35
16t)	Crabtree, Oak. (WR)	0	35	35
16t)	Sanders, Den. (WR)	0	35	35
19)	Hilton, Ind. (WR)	0	34	34
20t)	Landry, Mia. (WR)	1	31	32
20t)	Murray, Oak. (RB)	26	6	32
20t)	Thomas, Den. (WR)	0	32	32
23t)	Hopkins, Hou. (WR)	0	31	31
23t)	B. Marshall, NY-J (WR)	0	31	31
23t)	Wallace, Bal. (WR)	1	30	31
23t)	Ty. Williams, S.D. (WR)	0	31	31
27)	Powell, NY-J (RB)	15	15	30
28)	Hill, Cin. (RB)	26	3	29
29t)	C. Anderson, Den. (RB)	22	6	28
29t)	Bernard, Cin. (RB)	14	14	28
31t)	Kelce, K.C. (TE)	0	27	27
31t)	West, Bal. (RB)	24	3	27
33t)	Edelman, N.E. (WR)	2	24	26
33t)	Enunwa, NY-J (WR)	0	26	26
33t)	Lee, Jac. (WR)	1	25	26
33t)	Woods, Buf. (WR)	1	25	26
37)	D. Johnson, Cle. (RB)	9	16	25
38)	Yeldon, Jac. (RB)	13	11	24
39t)	Matthews, Ten. (WR)	0	23	23
39t)	J. White, N.E. (RB)	7	16	23
41t)	Barnidge, Cle. (TE)	0	22	22
41t)	*Booker, Den. (RB)	19	3	22
41t)	Hurns, Jac. (WR)	0	22	22
44t)	Benjamin, S.D. (WR)	0	21	21
44t)	Gates, S.D. (TE)	0	21	21
44t)	*Sharpe, Ten. (WR)	0	21	21
44t)	S. Smith, Bal. (WR)	0	21	21
44t)	Walker, Ten. (TE)	0	21	21
49t)	Bennett, N.E. (TE)	0	20	20
49t)	Doyle, Ind. (TE)	0	20	20
49t)	*Henry, S.D. (TE)	0	20	20
49t)	Maclin, K.C. (WR)	0	20	20

WEEK 10 / THROUGH MONDAY, NOVEMBER 14, 2016**AFC / LEADING PUNTERS**

Rank	Player, Team	No	Yards	Lg	Avg	TB	Blk	Dwn	OB	Opp Ret	In Yds	Net 20	Avg
1)	McAfee, Ind.	37	1881	74	50.8	8	0	3	6	13	132	11	42.9
2)	King, Oak.	44	2130	72	48.4	3	0	9	7	18	233	21	41.8
3)	Lechler, Hou.	41	1978	62	48.2	1	0	1	5	28	325	16	39.8
4)	Nortman, Jac.	40	1893	78	47.3	5	0	10	2	17	206	11	39.7
5)	Koch, Bal.	50	2343	68	46.9	3	0	5	10	25	296	20	39.7
6)	Darr, Mia.	45	2091	66	46.5	3	0	5	3	20	201	16	40.7
7)	Berry, Pit.	43	1979	63	46.0	1	1	7	7	18	185	17	40.3
8)	*Dixon, Den.	48	2209	68	46.0	3	0	6	2	24	149	14	41.7
9)	Colquitt, K.C.	45	2067	64	45.9	5	0	4	3	19	107	21	41.3
10)	Huber, Cin.	44	2012	61	45.7	4	0	5	3	23	205	13	39.3
11)	Colquitt, Cle.	51	2314	65	45.4	2	0	5	3	24	199	13	40.7
12)	Kern, Ten.	45	2032	71	45.2	2	0	5	1	24	291	18	37.8
13)	*Kaser, S.D.	36	1616	62	44.9	3	0	4	3	19	91	13	40.7
14)	Allen, N.E.	37	1632	57	44.1	2	0	7	3	12	69	13	41.2
15)	*Edwards, NY-J	48	2061	59	42.9	2	0	7	5	23	208	15	37.8
16)	Schmidt, Buf.	41	1745	58	42.6	2	0	4	12	19	98	14	39.2

AFC / LEADING PUNTERS, NET AVERAGE

Rank	Player, Team	No	Yards	Lg	Avg	TB	Blk	Dwn	OB	Opp Ret	In Yds	Net 20	Avg
1)	McAfee, Ind.	37	1881	74	50.8	8	0	3	6	13	132	11	42.9
2)	King, Oak.	44	2130	72	48.4	3	0	9	7	18	233	21	41.8
3)	*Dixon, Den.	48	2209	68	46.0	3	0	6	2	24	149	14	41.7
4)	Colquitt, K.C.	45	2067	64	45.9	5	0	4	3	19	107	21	41.3
5)	Allen, N.E.	37	1632	57	44.1	2	0	7	3	12	69	13	41.2
6)	*Kaser, S.D.	36	1616	62	44.9	3	0	4	3	19	91	13	40.7
7)	Colquitt, Cle.	51	2314	65	45.4	2	0	5	3	24	199	13	40.7
8)	Darr, Mia.	45	2091	66	46.5	3	0	5	3	20	201	16	40.7
9)	Berry, Pit.	43	1979	63	46.0	1	1	7	7	18	185	17	40.3
10)	Lechler, Hou.	41	1978	62	48.2	1	0	1	5	28	325	16	39.8
11)	Koch, Bal.	50	2343	68	46.9	3	0	5	10	25	296	20	39.7
12)	Nortman, Jac.	40	1893	78	47.3	5	0	10	2	17	206	11	39.7
13)	Huber, Cin.	44	2012	61	45.7	4	0	5	3	23	205	13	39.3
14)	Schmidt, Buf.	41	1745	58	42.6	2	0	4	12	19	98	14	39.2
15)	Kern, Ten.	45	2032	71	45.2	2	0	5	1	24	291	18	37.8
16)	*Edwards, NY-J	48	2061	59	42.9	2	0	7	5	23	208	15	37.8

WEEK 10 / THROUGH MONDAY, NOVEMBER 14, 2016**AFC / PUNT RETURN LEADERS**

Rank	Player, Team	Ret	FC	Yards	Avg	Long	TD
1)	*Hill, K.C.	21	5	327	15.6	50	0
2)	*Ervin, Hou.	20	17	214	10.7	57	0
3)	*Richard, Oak.	21	2	216	10.3	47	0
4)	Norwood, Den.	18	11	185	10.3	17	0
5)	Tate, Buf.	13	7	132	10.2	31	0
6)	*Grant, Mia.	15	1	135	9.0	74t	1
7)	Mariani, Ten.	21	10	149	7.1	17	0
8)	*Erickson, Cin.	14	13	99	7.1	18	0
9)	Greene, Jac.	17	2	117	6.9	42	0
10)	Hester, Bal.	17	11	116	6.8	20	0
11)	*J. Marshall, NY-J	13	12	76	5.8	16	0

AFC / KICKOFF RETURN LEADERS

Rank	Player, Team	Ret	Yards	Avg	Long	TD
1)	Hester, Bal.	12	329	27.4	60	0
2)	*Grant, Mia.	12	306	25.5	45	0
3)	Mariani, Ten.	15	355	23.7	37	0
4)	Tate, Buf.	12	276	23.0	45	0
5)	C. Grant, Jac.	12	256	21.3	32	0
6)	*Ervin, Hou.	13	263	20.2	33	0

WEEK 10 / THROUGH MONDAY, NOVEMBER 14, 2016**AFC / LEADERS IN INTERCEPTIONS**

Rank	Player, Team	Int	Yards	Avg	Long	TD
1t)	Hayward, S.D.	5	99	19.8	31	1
1t)	Peters, K.C.	5	47	9.4	28	0
3t)	Talib, Den.	3	86	28.7	46t	1
3t)	Nelson, Oak.	3	59	19.7	40	0
3t)	Stewart, Den.	3	36	12.0	25	0
3t)	Mosley, Bal.	3	12	4.0	12	0
3t)	Haden, Cle.	3	9	3.0	9	0
3t)	Cox, Ten.	3	3	1.0	3	0
9t)	Gilmore, Buf.	2	48	24.0	34	0
9t)	Sorensen, K.C.	2	48	24.0	48t	1
9t)	Robey-Coleman, Buf.	2	44	22.0	41t	1
9t)	Berry, K.C.	2	42	21.0	42t	1
9t)	Collins, N.E.-Cle.	2	31	15.5	18	0
9t)	*Boddy-Calhoun, Cle.	2	27	13.5	27t	1
9t)	S. Smith, Oak.	2	27	13.5	27	0
9t)	Taylor, Cle.	2	26	13.0	29	0
9t)	Gilchrist, NY-J	2	25	12.5	25	0
9t)	Weddle, Bal.	2	25	12.5	25	0
9t)	*Young, Bal.	2	22	11.0	16	0
9t)	Kirkpatrick, Cin.	2	21	10.5	21	0
9t)	Butler, Ind.	2	19	9.5	19	0
9t)	Abdul-Quddus, Mia.	2	16	8.0	9	0
9t)	M. Williams, NY-J	2	14	7.0	14	0
9t)	McCourty, Ten.	2	7	3.5	6	0
9t)	Amerson, Oak.	2	0	0.0	0	0
9t)	Iloka, Cin.	2	0	0.0	0	0
9t)	Lippett, Mia.	2	0	0.0	0	0

WEEK 10 / THROUGH MONDAY, NOVEMBER 14, 2016**AFC / LEADERS IN SACKS**

Rank	Player, Team	Sacks
1t)	Alexander, Buf. (LB)	10.0
1t)	Ford, K.C. (LB)	10.0
3)	Miller, Den. (LB)	9.5
4)	Orakpo, Ten. (LB)	9.0
5t)	Mack, Oak. (DE)	7.0
5t)	Wake, Mia. (DE)	7.0
5t)	Walden, Ind. (LB)	7.0
8)	Morgan, Ten. (LB)	6.5
9t)	Ingram, S.D. (LB)	6.0
9t)	Suggs, Bal. (LB)	6.0
9t)	L. Williams, NY-J (DT)	6.0
12t)	Dunlap, Cin. (DE)	5.0
12t)	Hughes, Buf. (LB)	5.0
12t)	Jernigan, Bal. (DE)	5.0
12t)	Suh, Mia. (DT)	5.0
16t)	Atkins, Cin. (DT)	4.5
16t)	Mercilus, Hou. (LB)	4.5
16t)	Wolfe, Den. (DE)	4.5
19t)	*Bosa, S.D. (DE)	4.0
19t)	Flowers, N.E. (DE)	4.0
19t)	*Ngakoue, Jac. (DE)	4.0
19t)	Ray, Den. (LB)	4.0
23t)	Branch, Mia. (DE)	3.5
23t)	McLendon, NY-J (DT)	3.5
23t)	Sheard, N.E. (DE)	3.5
23t)	Simon, Hou. (LB)	3.5
23t)	K. Williams, Buf. (DE)	3.5
28t)	*Brown, S.D. (LB)	3.0
28t)	Z. Brown, Buf. (LB)	3.0
28t)	Casey, Ten. (DE)	3.0
28t)	Clarke, Cin. (DE)	3.0
28t)	Clowney, Hou. (DE)	3.0
28t)	Heyward, Pit. (DE)	3.0
28t)	*Judon, Bal. (LB)	3.0
28t)	McKinney, Hou. (LB)	3.0
28t)	*Ogbah, Cle. (LB)	3.0
37t)	Chickillo, Pit. (LB)	2.5
37t)	Fowler, Jac. (DE)	2.5
37t)	J. Jones, Mia. (DE)	2.5
37t)	Mauldin, NY-J (LB)	2.5
37t)	McGee, Oak. (DT)	2.5
37t)	Wilkerson, NY-J (DE)	2.5
43t)	Attaochu, S.D. (LB)	2.0
43t)	Ayers, Ind. (LB)	2.0
43t)	M. Brown, N.E. (DT)	2.0
43t)	Collins, N.E.-Cle. (LB)	2.0
43t)	Crick, Den. (DE)	2.0
43t)	Edwards, Car.-Ind. (DE)	2.0
43t)	Harrison, Pit. (LB)	2.0
43t)	Irvin, Oak. (LB)	2.0
43t)	C. Johnson, Cle. (LB)	2.0
43t)	*C. Jones, K.C. (DE)	2.0
43t)	*Lawson, Buf. (DE)	2.0
43t)	Marks, Jac. (DT)	2.0
43t)	Mathis, Ind. (LB)	2.0
43t)	*Pierce, Bal. (DT)	2.0
43t)	Ware, Den. (LB)	2.0
43t)	*A. Washington, Buf. (DE)	2.0
43t)	V. Williams, Pit. (LB)	2.0
43t)	Williamson, Ten. (LB)	2.0
43t)	Woodyard, Ten. (LB)	2.0

WEEK 10 / THROUGH MONDAY, NOVEMBER 14, 2016**AFC / FUMBLE RECOVERIES**

Rank	Player, Team	TotRec	OffRec	DefRec
1t)	Fitzpatrick, NY-J	3	3	0
1t)	Ivory, Jac.	3	3	0
1t)	Luck, Ind.	3	3	0
1t)	Peters, K.C.	3	0	3
1t)	Roethlisberger, Pit.	3	3	0
1t)	Taylor, Buf.	3	3	0
7t)	Alonso, Mia.	2	0	2
7t)	Bell, Pit.	2	2	0
7t)	*Booker, Den.	2	2	0
7t)	P. Brown, Buf.	2	0	2
7t)	Dalton, Cin.	2	2	0
7t)	Hester, Bal.	2	2	0
7t)	D. Jackson, Ind.	2	0	2
7t)	*C. Jones, N.E.	2	2	0
7t)	*Kessler, Cle.	2	2	0
7t)	*Louis, Cle.	2	2	0
7t)	*J. Marshall, NY-J	2	2	0
7t)	McCown, Cle.	2	2	0
7t)	Mercilus, Hou.	2	0	2
7t)	L. Miller, Hou.	2	2	0
7t)	Nelson, Oak.	2	0	2
7t)	Orr, Bal.	2	0	2
7t)	Osweiler, Hou.	2	2	0
7t)	Rivers, S.D.	2	2	0
7t)	*Sims, Ten.	2	0	2
7t)	A. Smith, K.C.	2	2	0
7t)	Ward, Den.	2	0	2

AFC / OFFENSIVE FUMBLE RECOVERIES

Rank	Player, Team	Ret	Yards	Avg	Long	TD
1t)	Fitzpatrick, NY-J	3	0	0.0	0	0
1t)	Ivory, Jac.	3	0	0.0	0	0
1t)	Roethlisberger, Pit.	3	0	0.0	0	0
1t)	Luck, Ind.	3	-1	-0.3	0	0
1t)	Taylor, Buf.	3	-3	-1.0	0	0
6t)	Bell, Pit.	2	4	2.0	4	0
6t)	*Louis, Cle.	2	1	0.5	1	0
6t)	*Booker, Den.	2	0	0.0	0	0
6t)	Dalton, Cin.	2	0	0.0	0	0
6t)	Hester, Bal.	2	0	0.0	0	0
6t)	*C. Jones, N.E.	2	0	0.0	0	0
6t)	*Kessler, Cle.	2	0	0.0	0	0
6t)	*J. Marshall, NY-J	2	0	0.0	0	0
6t)	McCown, Cle.	2	0	0.0	0	0
6t)	L. Miller, Hou.	2	0	0.0	0	0
6t)	Osweiler, Hou.	2	0	0.0	0	0
6t)	Rivers, S.D.	2	0	0.0	0	0
6t)	A. Smith, K.C.	2	0	0.0	0	0

AFC / DEFENSIVE FUMBLE RECOVERIES

Rank	Player, Team	Ret	Yards	Avg	Long	TD
1)	Peters, K.C.	3	31	10.3	21	0
2t)	Mercilus, Hou.	2	7	3.5	5	0
2t)	Alonso, Mia.	2	2	1.0	2	0
2t)	P. Brown, Buf.	2	0	0.0	0	0
2t)	D. Jackson, Ind.	2	0	0.0	0	0
2t)	Nelson, Oak.	2	0	0.0	0	0
2t)	Orr, Bal.	2	0	0.0	0	0
2t)	*Sims, Ten.	2	0	0.0	0	0
2t)	Ward, Den.	2	0	0.0	0	0

WEEK 10 / THROUGH MONDAY, NOVEMBER 14, 2016**NFC / LEADING PASSERS**

Player, Team	Att	Comp	Pct		Avg		Pct			Pct Rating	
			Comp	Yds	Gain	TD	TD	Long	Int	Int	Points
Ryan, Atl.	346	236	68.2	3247	9.38	24	6.9	76t	5	1.4	115.1
Brees, N.O.	376	263	69.9	2992	7.96	24	6.4	98t	7	1.9	107.0
*Prescott, Dal.	280	187	66.8	2339	8.35	14	5.0	83t	2	0.7	106.2
Stafford, Det.	318	214	67.3	2373	7.46	18	5.7	73t	5	1.6	101.6
Bradford, Min.	283	197	69.6	2022	7.14	11	3.9	46	2	0.7	99.9
Wilson, Sea.	304	203	66.8	2442	8.03	10	3.3	59	2	0.7	99.4
Hoyer, Chi.	200	134	67.0	1445	7.22	6	3.0	64	0	0.0	98.0
Cousins, Was.	354	237	66.9	2716	7.67	14	4.0	57	7	2.0	94.8
A. Rodgers, G.B.	369	233	63.1	2410	6.53	22	6.0	58	7	1.9	93.9
*Wentz, Phi.	311	202	65.0	2121	6.82	9	2.9	73t	5	1.6	87.6
Manning, NY-G	350	225	64.3	2481	7.09	15	4.3	75t	10	2.9	87.6
Winston, T.B.	339	204	60.2	2349	6.93	19	5.6	45t	10	2.9	87.5
Palmer, Ariz	331	207	62.5	2444	7.38	11	3.3	58	8	2.4	86.0
Kaepernick, S.F.	132	70	53.0	938	7.11	5	3.8	65t	2	1.5	82.2
Newton, Car.	277	161	58.1	1994	7.20	10	3.6	78t	7	2.5	82.0
Keenum, L.A.	313	191	61.0	2169	6.93	9	2.9	65t	11	3.5	76.8
Gabbert, S.F.	150	87	58.0	890	5.93	5	3.3	75t	6	4.0	69.6

NFC / LEADING PASSERS, RANKS

Player, Team	Att	Comp	Pct		Avg		Pct			Pct Rating	
			Comp	Yds	Gain	TD	TD	Long	Int	Int	Points
Ryan, Atl.	5	3	3	1	1	1t	1		6t	5	1
Brees, N.O.	1	1	1	2	4	1t	2		10t	9	2
*Prescott, Dal.	13	13	7	10	2	7t	6		2t	4	3
Stafford, Det.	8	6	4	8	6	5	4		6t	7	4
Bradford, Min.	12	11	2	13	10	9t	9		2t	3	5
Wilson, Sea.	11	9	8	6	3	11t	14		2t	2	6
Hoyer, Chi.	15	15	5	15	8	15	15		1	1	7
Cousins, Was.	3	2	6	3	5	7t	8		10t	11	8
A. Rodgers, G.B.	2	4	11	7	16	3	3		10t	10	9
*Wentz, Phi.	10	10	9	12	15	13t	16		6t	8	10
Manning, NY-G	4	5	10	4	12	6	7		15t	14	11
Winston, T.B.	6	8	14	9	14	4	5		15t	15	12
Palmer, Ariz	7	7	12	5	7	9t	13		14	12	13
Kaepernick, S.F.	17	17	17	16	11	16t	10		2t	6	14
Newton, Car.	14	14	15	14	9	11t	11		10t	13	15
Keenum, L.A.	9	12	13	11	13	13t	17		17	16	16
Gabbert, S.F.	16	16	16	17	17	16t	12		9	17	17

WEEK 10 / THROUGH MONDAY, NOVEMBER 14, 2016**NFC / FOURTH-QUARTER PASSING LEADERS**

Rank	Player, Team	Att	Comp	Comp%	Yards	YPA	TD	TD%	Int	Int%	Rating
1)	Brees, N.O.	108	76	70.4	866	8.02	9	8.3	3	2.8	110.3
2)	Bradford, Min.	84	63	75.0	637	7.58	3	3.6	1	1.2	103.1
3)	Stafford, Det.	83	57	68.7	648	7.81	5	6.0	2	2.4	101.9
4)	*Prescott, Dal.	72	47	65.3	526	7.31	3	4.2	0	0.0	100.8
5)	Hoyer, Chi.	70	48	68.6	509	7.27	2	2.9	0	0.0	99.0
6)	Wilson, Sea.	90	58	64.4	677	7.52	3	3.3	0	0.0	98.2
7)	A. Rodgers, G.B.	84	52	61.9	547	6.51	6	7.1	2	2.4	94.7
8)	Cousins, Was.	84	53	63.1	677	8.06	3	3.6	2	2.4	90.2
9)	Ryan, Atl.	75	41	54.7	631	8.41	5	6.7	3	4.0	88.3
10)	Cutler, Chi.	23	15	65.2	147	6.39	0	0.0	0	0.0	83.1
11)	Winston, T.B.	100	56	56.0	588	5.88	4	4.0	1	1.0	82.4
12)	Anderson, Car.	27	20	74.1	216	8.00	2	7.4	3	11.1	82.3
13)	Manning, NY-G	98	62	63.3	757	7.72	4	4.1	5	5.1	79.3
14)	Newton, Car.	65	40	61.5	502	7.72	2	3.1	3	4.6	76.6
15)	Palmer, Ariz	83	55	66.3	630	7.59	3	3.6	6	7.2	70.9
16)	*Wentz, Phi.	74	43	58.1	404	5.46	0	0.0	1	1.4	67.6
17)	Keenum, L.A.	98	52	53.1	547	5.58	4	4.1	5	5.1	61.9
18)	Kaepernick, S.F.	43	19	44.2	172	4.00	0	0.0	0	0.0	55.6
19)	Gabbert, S.F.	47	26	55.3	316	6.72	2	4.3	4	8.5	54.9

NFC / THIRD-DOWN PASSING LEADERS

Rank	Player, Team	Att	Comp	Comp%	Yards	YPA	TD	TD%	Int	Int%	Rating
1)	Brees, N.O.	92	65	70.7	791	8.60	8	8.7	2	2.2	116.7
2)	Ryan, Atl.	80	54	67.5	594	7.43	4	5.0	0	0.0	105.9
3)	*Prescott, Dal.	78	53	67.9	644	8.26	3	3.8	1	1.3	100.6
4)	Bradford, Min.	79	54	68.4	540	6.84	4	5.1	1	1.3	99.1
5)	Stafford, Det.	81	53	65.4	666	8.22	3	3.7	2	2.5	92.9
6)	A. Rodgers, G.B.	92	55	59.8	672	7.30	9	9.8	5	5.4	92.3
7)	Keenum, L.A.	90	54	60.0	625	6.94	5	5.6	2	2.2	90.3
8)	Hoyer, Chi.	49	30	61.2	352	7.18	1	2.0	0	0.0	89.8
9)	Palmer, Ariz	83	54	65.1	624	7.52	3	3.6	2	2.4	89.6
10)	Winston, T.B.	92	56	60.9	696	7.57	4	4.3	3	3.3	85.2
11)	Cousins, Was.	91	58	63.7	602	6.62	4	4.4	3	3.3	83.7
12)	*Wentz, Phi.	80	46	57.5	543	6.79	3	3.8	2	2.5	80.4
13)	Wilson, Sea.	80	44	55.0	609	7.61	1	1.3	1	1.3	78.6
14)	Manning, NY-G	93	48	51.6	584	6.28	4	4.3	3	3.2	72.2
15)	Newton, Car.	81	42	51.9	538	6.64	2	2.5	3	3.7	65.8
16)	Gabbert, S.F.	47	25	53.2	168	3.57	3	6.4	2	4.3	64.8

WEEK 10 / THROUGH MONDAY, NOVEMBER 14, 2016**NFC / LEADING RUSHERS**

Rank	Player, Team	Att	Yards	Avg	Long	TD
1)	*Elliott, Dal.	198	1005	5.1	60t	9
2)	D. Johnson, Ariz	175	760	4.3	58t	9
3)	Freeman, Atl.	145	669	4.6	48	3
4)	*Howard, Chi.	114	605	5.3	69	2
5)	Ingram, N.O.	115	547	4.8	75t	2
6)	Gurley, L.A.	167	515	3.1	18	3
7)	Michael, Sea.	117	469	4.0	41t	6
8)	Jones, Was.	99	460	4.6	57	3
9)	Hyde, S.F.	122	443	3.6	34	6
10)	Mathews, Phi.	95	396	4.2	30	7
11)	Rodgers, T.B.	88	393	4.5	45	1
12)	Lacy, G.B.	71	360	5.1	31	0
13)	Stewart, Car.	92	334	3.6	26	4
14)	Sproles, Phi.	61	304	5.0	19	0
15t)	Hightower, N.O.	76	297	3.9	28	1
15t)	Riddick, Det.	75	297	4.0	42	1
17)	*Kelley, Was.	60	287	4.8	45	1
18)	Newton, Car. (QB)	57	261	4.6	28	4
19)	Jennings, NY-G	79	255	3.2	25	1
20)	McKinnon, Min.	81	241	3.0	25	1
21)	Asiata, Min.	80	240	3.0	29	3
22)	Coleman, Atl.	59	234	4.0	30t	5
23)	C. Thompson, Was.	49	232	4.7	20	1
24)	Kaepernick, S.F. (QB)	32	228	7.1	29	1
25)	A. Rodgers, G.B. (QB)	37	226	6.1	23	3
26t)	A. Morris, Dal.	57	205	3.6	17	2
26t)	*Smallwood, Phi.	44	205	4.7	19	1
28)	Whittaker, Car.	38	191	5.0	25	0
29)	Gabbert, S.F. (QB)	39	172	4.4	24	2
30)	*Barber, T.B.	39	160	4.1	44t	1
31)	Vereen, NY-G	31	147	4.7	25	1
32)	Artis-Payne, Car.	36	144	4.0	14	2
33)	Forsett, Bal.-Det.	44	136	3.1	11	0
34)	Langford, Chi.	33	132	4.0	23	2
35)	Montgomery, G.B. (WR)	24	128	5.3	30	0
36)	Stafford, Det. (QB)	21	126	6.0	24	0
37)	*Prescott, Dal. (QB)	31	125	4.0	17	4
38)	Martin, T.B.	41	118	2.9	17	1
39)	Sims, T.B.	41	116	2.8	23	1
40)	Harris, S.F.	26	112	4.3	19	0
41)	Darkwa, NY-G	30	111	3.7	17	2
42)	Zenner, Det.	36	110	3.1	19	1
43)	Carey, Chi.	27	109	4.0	24	0
44)	Barner, Phi.	20	104	5.2	19	2
45t)	*Perkins, NY-G	30	102	3.4	14	0
45t)	*D. Washington, Det.	28	102	3.6	28	1
47)	Abdullah, Det.	18	101	5.6	24	0
48)	*Prosise, Sea.	26	96	3.7	10	0
49t)	Cunningham, L.A.	18	95	5.3	24	0
49t)	C. Johnson, Ariz	25	95	3.8	18	1

WEEK 10 / THROUGH MONDAY, NOVEMBER 14, 2016

NFC / THIRD-AND-ONE RUSHING LEADERS

Rank	Player, Team	Att	FD	Pct
1t)	Jones, Was.	6	6	100.0
1t)	Hyde, S.F.	4	4	100.0
1t)	Jennings, NY-G	4	4	100.0
1t)	Kuhn, N.O.	4	4	100.0
1t)	Freeman, Atl.	3	3	100.0
1t)	Stewart, Car.	3	3	100.0
7)	Newton, Car.	6	5	83.3
8)	Gurley, L.A.	9	7	77.8
9)	D. Johnson, Ariz	8	6	75.0
10)	*Elliott, Dal.	11	8	72.7
11)	Coleman, Atl.	5	3	60.0
12)	Asiata, Min.	7	4	57.1

WEEK 10 / THROUGH MONDAY, NOVEMBER 14, 2016**NFC / LEADERS IN RECEPTIONS**

Rank	Player, Team	Rec	Yards	Avg	Long	TD
1)	Fitzgerald, Ariz	68	687	10.1	33	5
2t)	J. Jones, Atl.	61	1105	18.1	75t	5
2t)	Diggs, Min.	61	710	11.6	46	2
4)	Evans, T.B.	59	811	13.7	45t	8
5)	Beckham, NY-G	54	773	14.3	75t	6
6)	*Thomas, N.O.	51	613	12.0	32t	5
7t)	Olsen, Car. (TE)	50	712	14.2	78t	3
7t)	Nelson, G.B.	50	635	12.7	58	8
7t)	Baldwin, Sea.	50	629	12.6	59	5
7t)	Adams, G.B.	50	621	12.4	46	6
11)	Tate, Det.	49	513	10.5	61	2
12t)	Matthews, Phi.	48	580	12.1	54	3
12t)	Beasley, Dal.	48	532	11.1	47	4
14)	Cobb, G.B.	45	433	9.6	33	3
15t)	Cooks, N.O.	44	694	15.8	98t	6
15t)	Britt, L.A.	44	693	15.8	47	3
15t)	Crowder, Was.	44	535	12.2	55t	5
15t)	Witten, Dal. (TE)	44	483	11.0	35	2
15t)	Reed, Was. (TE)	44	456	10.4	26	3
15t)	Miller, Chi. (TE)	44	425	9.7	26	3
21)	Benjamin, Car.	43	627	14.6	50	4
22t)	Graham, Sea. (TE)	42	593	14.1	40	3
22t)	Snead, N.O.	42	522	12.4	49	4
22t)	Garcon, Was.	42	477	11.4	23	1
25t)	Jeffery, Chi.	40	630	15.8	54	1
25t)	D. Johnson, Ariz (RB)	40	453	11.3	58	1
25t)	Kerley, S.F.	40	424	10.6	33t	3
28t)	Sanu, Atl.	39	430	11.0	59	3
28t)	*Shepard, NY-G	39	426	10.9	32t	4
28t)	Austin, L.A.	39	335	8.6	43t	2
31t)	M. Jones, Det.	37	661	17.9	73t	4
31t)	Rudolph, Min. (TE)	37	392	10.6	22	5
33t)	Humphries, T.B.	35	383	10.9	42	1
33t)	Brate, T.B. (TE)	35	375	10.7	38	5
33t)	Boldin, Det.	35	286	8.2	24t	5
33t)	Riddick, Det. (RB)	35	273	7.8	23	4
37t)	Kendricks, L.A. (TE)	33	331	10.0	44	1
37t)	Sproles, Phi. (RB)	33	298	9.0	73t	1
39t)	Thielen, Min.	32	453	14.2	36t	2
39t)	Ebron, Det. (TE)	32	381	11.9	34	1
41)	Freeman, Atl. (RB)	31	252	8.1	27	2
42t)	D. Jackson, Was.	30	416	13.9	44t	1
42t)	Fleener, N.O. (TE)	30	385	12.8	50t	2
42t)	Jo. Brown, Ariz	30	380	12.7	29	1
42t)	Royal, Chi.	30	362	12.1	64	2
42t)	Patterson, Min.	30	256	8.5	21	2
42t)	C. Thompson, Was. (RB)	30	222	7.4	38	1
48t)	Meredith, Chi.	29	381	13.1	50t	2
48t)	Ginn, Car.	29	328	11.3	52	0
48t)	Ertz, Phi. (TE)	29	302	10.4	30	0

WEEK 10 / THROUGH MONDAY, NOVEMBER 14, 2016**NFC / RECEIVING YARDAGE LEADERS**

Rank	Player, Team	Yards	Rec	Avg	Long	TD
1)	J. Jones, Atl.	1105	61	18.1	75t	5
2)	Evans, T.B.	811	59	13.7	45t	8
3)	Beckham, NY-G	773	54	14.3	75t	6
4)	Olsen, Car. (TE)	712	50	14.2	78t	3
5)	Diggs, Min.	710	61	11.6	46	2
6)	Cooks, N.O.	694	44	15.8	98t	6
7)	Britt, L.A.	693	44	15.8	47	3
8)	Fitzgerald, Ariz	687	68	10.1	33	5
9)	M. Jones, Det.	661	37	17.9	73t	4
10)	Nelson, G.B.	635	50	12.7	58	8
11)	Jeffery, Chi.	630	40	15.8	54	1
12)	Baldwin, Sea.	629	50	12.6	59	5
13)	Benjamin, Car.	627	43	14.6	50	4
14)	Adams, G.B.	621	50	12.4	46	6
15)	*Thomas, N.O.	613	51	12.0	32t	5
16)	Graham, Sea. (TE)	593	42	14.1	40	3
17)	Matthews, Phi.	580	48	12.1	54	3
18)	Crowder, Was.	535	44	12.2	55t	5
19)	Beasley, Dal.	532	48	11.1	47	4
20)	Snead, N.O.	522	42	12.4	49	4
21)	Tate, Det.	513	49	10.5	61	2
22)	Witten, Dal. (TE)	483	44	11.0	35	2
23)	Garcon, Was.	477	42	11.4	23	1
24)	Reed, Was. (TE)	456	44	10.4	26	3
25t)	D. Johnson, Ariz (RB)	453	40	11.3	58	1
25t)	Thielen, Min.	453	32	14.2	36t	2
27)	Cobb, G.B.	433	45	9.6	33	3
28)	Sanu, Atl.	430	39	11.0	59	3
29)	*Shepard, NY-G	426	39	10.9	32t	4
30)	Miller, Chi. (TE)	425	44	9.7	26	3
31)	Kerley, S.F.	424	40	10.6	33t	3
32)	Quick, L.A.	421	26	16.2	65t	3
33)	D. Jackson, Was.	416	30	13.9	44t	1
34)	Bryant, Dal.	398	22	18.1	53	3
35)	Rudolph, Min. (TE)	392	37	10.6	22	5
36)	Fleener, N.O. (TE)	385	30	12.8	50t	2
37)	Humphries, T.B.	383	35	10.9	42	1
38)	Davis, Was. (TE)	382	26	14.7	44	2
39t)	Ebron, Det. (TE)	381	32	11.9	34	1
39t)	Meredith, Chi.	381	29	13.1	50t	2
41)	Jo. Brown, Ariz	380	30	12.7	29	1
42)	Cruz, NY-G	377	25	15.1	46	1
43)	Brate, T.B. (TE)	375	35	10.7	38	5
44)	Royal, Chi.	362	30	12.1	64	2
45)	Williams, Dal.	360	25	14.4	47	1
46)	Floyd, Ariz	358	24	14.9	39	3
47)	Patton, S.F.	345	28	12.3	45	0
48)	Austin, L.A.	335	39	8.6	43t	2
49)	Kendricks, L.A. (TE)	331	33	10.0	44	1
50)	Coleman, Atl. (RB)	330	19	17.4	49	1

WEEK 10 / THROUGH MONDAY, NOVEMBER 14, 2016**NFC / THIRD-DOWN RECEIVING LEADERS**

Rank	Player, Team	Rec	Yards	Avg	Long	TD
1)	Evans, T.B.	18	278	15.4	39	2
2t)	Cobb, G.B.	17	199	11.7	32	1
2t)	Britt, L.A.	17	189	11.1	34	1
2t)	Beasley, Dal.	17	181	10.6	29	1
2t)	Reed, Was. (TE)	17	180	10.6	26	1
6)	Rudolph, Min. (TE)	16	143	8.9	22	3
7t)	Crowder, Was.	15	203	13.5	55t	2
7t)	Snead, N.O.	15	158	10.5	23	0
7t)	Fitzgerald, Ariz	15	128	8.5	19	0
10t)	Baldwin, Sea.	14	221	15.8	59	2
10t)	Matthews, Phi.	14	200	14.3	54	1
10t)	Tate, Det.	14	198	14.1	61	1
10t)	Royal, Chi.	14	191	13.6	64	0
14t)	Thielen, Min.	13	210	16.2	29	1
14t)	Olsen, Car. (TE)	13	150	11.5	34	2
14t)	Diggs, Min.	13	141	10.8	33	0
14t)	D. Johnson, Ariz (RB)	13	117	9.0	24	1
14t)	Austin, L.A.	13	114	8.8	43t	2
19t)	Nelson, G.B.	12	183	15.3	39	3
19t)	*Shepard, NY-G	12	152	12.7	32	1
19t)	Sanu, Atl.	12	139	11.6	22	0
19t)	Brate, T.B. (TE)	12	137	11.4	20	1
19t)	Witten, Dal. (TE)	12	121	10.1	31	0
19t)	Boldin, Det.	12	107	8.9	20	1
25t)	*Thomas, N.O.	11	127	11.5	25	1
25t)	Kerley, S.F.	11	105	9.5	33t	2
27t)	Benjamin, Car.	10	171	17.1	25	0
27t)	Sproles, Phi. (RB)	10	111	11.1	73t	1
29t)	J. Jones, Atl.	9	156	17.3	53	0
29t)	Graham, Sea. (TE)	9	154	17.1	40	0
29t)	Cruz, NY-G	9	146	16.2	40	1
29t)	Adams, G.B.	9	132	14.7	38	3
29t)	Beckham, NY-G	9	125	13.9	26	0
29t)	Garcon, Was.	9	83	9.2	22	0
29t)	C. Thompson, Was. (RB)	9	67	7.4	38	0
36t)	Quick, L.A.	8	176	22.0	65t	2
36t)	Cooks, N.O.	8	165	20.6	87t	2
36t)	Ebron, Det. (TE)	8	123	15.4	29	1
36t)	Humphries, T.B.	8	105	13.1	29	0
36t)	Jo. Brown, Ariz	8	101	12.6	20	1
36t)	Riddick, Det. (RB)	8	67	8.4	12	0
36t)	Tamme, Atl. (TE)	8	58	7.3	17t	2
43t)	M. Jones, Det.	7	124	17.7	47	0
43t)	Jeffery, Chi.	7	121	17.3	34	0
43t)	*Prosise, Sea. (RB)	7	108	15.4	38	0
43t)	Williams, Dal.	7	83	11.9	17	0
43t)	Miller, Chi. (TE)	7	71	10.1	17	1
43t)	Asiata, Min. (RB)	7	70	10.0	23	0
43t)	Ertz, Phi. (TE)	7	59	8.4	21	0
50t)	Bryant, Dal.	6	130	21.7	50t	2
50t)	Nelson, Ariz	6	109	18.2	40	0
50t)	Funchess, Car.	6	76	12.7	28	1
50t)	Gurley, L.A. (RB)	6	75	12.5	33	0
50t)	Brown, Car.	6	72	12.0	27	0
50t)	Coleman, N.O.	6	71	11.8	19	1
50t)	Smith, S.F.	6	70	11.7	21	0
50t)	Freeman, Atl. (RB)	6	67	11.2	27	0
50t)	Cunningham, L.A. (RB)	6	40	6.7	10	0
50t)	Patterson, Min.	6	40	6.7	9	0

WEEK 10 / THROUGH MONDAY, NOVEMBER 14, 2016**NFC / LEADING SCORERS, NONKICKERS**

Rank	Player, Team	TD	Rush	Rec	Ret	X2	Pts
1t)	*Elliott, Dal. (RB)	10	9	1	0	0	60
1t)	D. Johnson, Ariz (RB)	10	9	1	0	0	60
3t)	Evans, T.B. (WR)	8	0	8	0	1	50
3t)	Mathews, Phi. (RB)	8	7	1	0	1	50
5)	Nelson, G.B. (WR)	8	0	8	0	0	48
6)	Michael, Sea. (RB)	7	6	1	0	0	42
7)	Hyde, S.F. (RB)	6	6	0	0	1	38
8t)	Adams, G.B. (WR)	6	0	6	0	0	36
8t)	Beckham, NY-G (WR)	6	0	6	0	0	36
8t)	Coleman, Atl. (RB)	6	5	1	0	0	36
8t)	Cooks, N.O. (WR)	6	0	6	0	0	36
8t)	Crowder, Was. (WR)	6	0	5	1	0	36
13)	Ingram, N.O. (RB)	5	2	3	0	1	32
14t)	Baldwin, Sea. (WR)	5	0	5	0	0	30
14t)	Boldin, Det. (WR)	5	0	5	0	0	30
14t)	Brate, T.B. (TE)	5	0	5	0	0	30
14t)	Fitzgerald, Ariz (WR)	5	0	5	0	0	30
14t)	Freeman, Atl. (RB)	5	3	2	0	0	30
14t)	J. Jones, Atl. (WR)	5	0	5	0	0	30
14t)	Riddick, Det. (RB)	5	1	4	0	0	30
14t)	Rudolph, Min. (TE)	5	0	5	0	0	30
14t)	*Thomas, N.O. (WR)	5	0	5	0	0	30
23)	Newton, Car. (QB)	4	4	0	0	1	26
24t)	Beasley, Dal. (WR)	4	0	4	0	0	24
24t)	Benjamin, Car. (WR)	4	0	4	0	0	24
24t)	M. Jones, Det. (WR)	4	0	4	0	0	24
24t)	Kuhn, N.O. (RB)	4	3	1	0	0	24
24t)	*Prescott, Dal. (QB)	4	4	0	0	0	24
24t)	*Shepard, NY-G (WR)	4	0	4	0	0	24
24t)	Snead, N.O. (WR)	4	0	4	0	0	24
24t)	Stewart, Car. (RB)	4	4	0	0	0	24
32t)	Funchess, Car. (WR)	3	0	3	0	1	20
32t)	Olsen, Car. (TE)	3	0	3	0	1	20
32t)	A. Rodgers, G.B. (QB)	3	3	0	0	1	20
32t)	Sanu, Atl. (WR)	3	0	3	0	1	20
36t)	Asiata, Min. (RB)	3	3	0	0	0	18
36t)	Britt, L.A. (WR)	3	0	3	0	0	18
36t)	Bryant, Dal. (WR)	3	0	3	0	0	18
36t)	Cobb, G.B. (WR)	3	0	3	0	0	18
36t)	Fleener, N.O. (TE)	3	1	2	0	0	18
36t)	Floyd, Ariz (WR)	3	0	3	0	0	18
36t)	Gabriel, Atl. (WR)	3	1	2	0	0	18
36t)	Graham, Sea. (TE)	3	0	3	0	0	18
36t)	Gurley, L.A. (RB)	3	3	0	0	0	18
36t)	*Howard, Chi. (RB)	3	2	1	0	0	18
36t)	Jones, Was. (RB)	3	3	0	0	0	18
36t)	Kerley, S.F. (WR)	3	0	3	0	0	18
36t)	Matthews, Phi. (WR)	3	0	3	0	0	18
36t)	McDonald, S.F. (TE)	3	0	3	0	0	18
36t)	Miller, Chi. (TE)	3	0	3	0	0	18
36t)	Quick, L.A. (WR)	3	0	3	0	0	18
36t)	Reed, Was. (TE)	3	0	3	0	0	18
36t)	Royal, Chi. (WR)	3	0	2	1	0	18
36t)	Tamme, Atl. (TE)	3	0	3	0	0	18

WEEK 10 / THROUGH MONDAY, NOVEMBER 14, 2016**NFC / LEADING SCORERS, KICKERS**

Rank	Player, Team	PAT	FG	Pct	Long	Pts
1)	Bryant, Atl.	31/32	23/25	.920	53	100
2)	Sturgis, Phi.	19/20	23/27	.852	55	88
3)	Hopkins, Was.	20/21	22/26	.846	50	86
4)	Bailey, Dal.	27/27	17/19	.895	56	78
5)	Hauschka, Sea.	16/19	19/21	.905	53	73
6t)	Crosby, G.B.	20/22	17/19	.895	46	71
6t)	*Lutz, N.O.	29/30	14/19	.737	57	71
8)	Prater, Det.	19/20	16/19	.842	58	67
9)	Gano, Car.	20/22	15/19	.789	54	65
10)	Dawson, S.F.	20/20	13/14	.929	53	59
11)	Zuerlein, L.A.	13/13	14/16	.875	54	55
12)	Catanzaro, Ariz	21/22	11/14	.786	60	54
13t)	Barth, Chi.	15/15	12/15	.800	54	51
13t)	Walsh, Min.	15/19	12/16	.750	50	51
15)	*Aguayo, T.B.	19/21	9/14	.643	43	46
16)	J. Brown, NY-G	9/ 9	11/12	.917	48	42
17)	Gould, NY-G	9/ 9	1/ 1	1.000	29	12
18)	Bullock, NY-G	2/ 3	0/ 0	---	--	2

NFC / TOUCHBACKS ON KICKOFFS

Rank	Player, Team	TB
1)	Bosher, Atl.	48
2)	Hopkins, Was.	40
3t)	Gano, Car.	36
3t)	Hauschka, Sea.	36
5)	Bailey, Dal.	35
6)	Sturgis, Phi.	34
7)	*Lutz, N.O.	31
8)	*Aguayo, T.B.	30
9t)	Catanzaro, Ariz	29
9t)	Martin, Det.	29
11)	Crosby, G.B.	28
12)	Zuerlein, L.A.	23
13)	Walsh, Min.	19
14t)	Barth, Chi.	16
14t)	Pinion, S.F.	16
16)	J. Brown, NY-G	15
17)	Gould, NY-G	4
18t)	Bullock, NY-G	3
18t)	Dawson, S.F.	3

WEEK 10 / THROUGH MONDAY, NOVEMBER 14, 2016

NFC / MOST YARDS FROM SCRIMMAGE

Rank	Player, Team	Total			Rushing			Receiving		
		Yards	Att+Rec	Avg	Yards	Att	Avg	Yards	Rec	Avg
1)	*Elliott, Dal. (RB)	1255	216	5.8	1005	198	5.1	250	18	13.9
2)	D. Johnson, Ariz (RB)	1213	215	5.6	760	175	4.3	453	40	11.3
3)	J. Jones, Atl. (WR)	1105	61	18.1	0	0	---	1105	61	18.1
4)	Freeman, Atl. (RB)	921	176	5.2	669	145	4.6	252	31	8.1
5)	Evans, T.B. (WR)	811	59	13.7	0	0	---	811	59	13.7
6)	*Howard, Chi. (RB)	782	132	5.9	605	114	5.3	177	18	9.8
7)	Beckham, NY-G (WR)	773	54	14.3	0	0	---	773	54	14.3
8)	Ingram, N.O. (RB)	727	141	5.2	547	115	4.8	180	26	6.9
9)	Diggs, Min. (WR)	720	64	11.3	10	3	3.3	710	61	11.6
10)	Gurley, L.A. (RB)	717	193	3.7	515	167	3.1	202	26	7.8
11)	Cooks, N.O. (WR)	713	47	15.2	19	3	6.3	694	44	15.8
12)	Olsen, Car. (TE)	712	50	14.2	0	0	---	712	50	14.2
13)	Britt, L.A. (WR)	693	44	15.8	0	0	---	693	44	15.8
14)	Fitzgerald, Ariz (WR)	692	70	9.9	5	2	2.5	687	68	10.1
15)	M. Jones, Det. (WR)	664	38	17.5	3	1	3.0	661	37	17.9
16)	Nelson, G.B. (WR)	635	50	12.7	0	0	---	635	50	12.7
17)	Jeffery, Chi. (WR)	630	40	15.8	0	0	---	630	40	15.8
18)	Benjamin, Car. (WR)	627	43	14.6	0	0	---	627	43	14.6
19)	Baldwin, Sea. (WR)	625	51	12.3	-4	1	-4.0	629	50	12.6
20)	Adams, G.B. (WR)	621	50	12.4	0	0	---	621	50	12.4
21)	*Thomas, N.O. (WR)	613	51	12.0	0	0	---	613	51	12.0
22)	Sproles, Phi. (RB)	602	94	6.4	304	61	5.0	298	33	9.0
23)	Graham, Sea. (TE)	593	42	14.1	0	0	---	593	42	14.1
24)	Matthews, Phi. (WR)	580	48	12.1	0	0	---	580	48	12.1
25)	Riddick, Det. (RB)	570	110	5.2	297	75	4.0	273	35	7.8
26)	Michael, Sea. (RB)	565	137	4.1	469	117	4.0	96	20	4.8
27)	Coleman, Atl. (RB)	564	78	7.2	234	59	4.0	330	19	17.4
28)	Beasley, Dal. (WR)	539	49	11.0	7	1	7.0	532	48	11.1
29t)	Crowder, Was. (WR)	533	46	11.6	-2	2	-1.0	535	44	12.2
29t)	Jones, Was. (RB)	533	107	5.0	460	99	4.6	73	8	9.1
31)	Snead, N.O. (WR)	522	42	12.4	0	0	---	522	42	12.4
32)	Tate, Det. (WR)	517	56	9.2	4	7	0.6	513	49	10.5
33)	Hyde, S.F. (RB)	509	135	3.8	443	122	3.6	66	13	5.1
34)	Mathews, Phi. (RB)	490	106	4.6	396	95	4.2	94	11	8.5
35)	Witten, Dal. (TE)	483	44	11.0	0	0	---	483	44	11.0
36)	Garcon, Was. (WR)	477	42	11.4	0	0	---	477	42	11.4
37)	Cobb, G.B. (WR)	466	55	8.5	33	10	3.3	433	45	9.6
38)	Thielen, Min. (WR)	464	33	14.1	11	1	11.0	453	32	14.2
39)	Reed, Was. (TE)	456	44	10.4	0	0	---	456	44	10.4
40)	C. Thompson, Was. (RB)	454	79	5.7	232	49	4.7	222	30	7.4
41)	Rodgers, T.B. (RB)	451	97	4.6	393	88	4.5	58	9	6.4
42)	Sanu, Atl. (WR)	430	39	11.0	0	0	---	430	39	11.0
43)	*Shepard, NY-G (WR)	426	39	10.9	0	0	---	426	39	10.9
44)	Miller, Chi. (TE)	425	44	9.7	0	0	---	425	44	9.7
45)	Kerley, S.F. (WR)	424	40	10.6	0	0	---	424	40	10.6
46)	Quick, L.A. (WR)	421	26	16.2	0	0	---	421	26	16.2
47)	D. Jackson, Was. (WR)	416	30	13.9	0	0	---	416	30	13.9
48)	Austin, L.A. (WR)	408	55	7.4	73	16	4.6	335	39	8.6
49t)	Bryant, Dal. (WR)	398	22	18.1	0	0	---	398	22	18.1
49t)	Humphries, T.B. (WR)	398	38	10.5	15	3	5.0	383	35	10.9

WEEK 10 / THROUGH MONDAY, NOVEMBER 14, 2016**NFC / LEADERS IN FIRST DOWNS**

Rank	Player, Team	Rush	Rec	Tot
1)	*Elliott, Dal. (RB)	58	7	65
2)	D. Johnson, Ariz (RB)	39	19	58
3)	Freeman, Atl. (RB)	38	12	50
4)	Evans, T.B. (WR)	0	49	49
5)	J. Jones, Atl. (WR)	0	47	47
6t)	Fitzgerald, Ariz (WR)	0	40	40
6t)	*Howard, Chi. (RB)	33	7	40
8)	Diggs, Min. (WR)	1	38	39
9)	Gurley, L.A. (RB)	28	10	38
10)	Ingram, N.O. (RB)	24	12	36
11t)	Beckham, NY-G (WR)	0	35	35
11t)	Olsen, Car. (TE)	0	35	35
13)	Nelson, G.B. (WR)	0	34	34
14t)	Benjamin, Car. (WR)	0	33	33
14t)	Britt, L.A. (WR)	0	33	33
16)	Jones, Was. (RB)	28	4	32
17t)	Cobb, G.B. (WR)	4	27	31
17t)	Jeffery, Chi. (WR)	0	31	31
17t)	Snead, N.O. (WR)	0	31	31
17t)	*Thomas, N.O. (WR)	0	31	31
21t)	Adams, G.B. (WR)	0	30	30
21t)	Baldwin, Sea. (WR)	0	30	30
21t)	Beasley, Dal. (WR)	0	30	30
21t)	Garcon, Was. (WR)	0	30	30
21t)	Graham, Sea. (TE)	0	30	30
21t)	Michael, Sea. (RB)	27	3	30
27t)	Cooks, N.O. (WR)	1	27	28
27t)	M. Jones, Det. (WR)	0	28	28
27t)	Mathews, Phi. (RB)	23	5	28
27t)	Riddick, Det. (RB)	15	13	28
27t)	Sproles, Phi. (RB)	16	12	28
32)	Matthews, Phi. (WR)	0	27	27
33t)	Crowder, Was. (WR)	1	25	26
33t)	Kerley, S.F. (WR)	0	26	26
33t)	Miller, Chi. (TE)	0	26	26
33t)	Reed, Was. (TE)	0	26	26
33t)	Rudolph, Min. (TE)	0	26	26
38)	Hyde, S.F. (RB)	22	3	25
39t)	Brate, T.B. (TE)	0	24	24
39t)	*Shepard, NY-G (WR)	0	24	24
41t)	Coleman, Atl. (RB)	13	10	23
41t)	Hightower, N.O. (RB)	19	4	23
41t)	Stewart, Car. (RB)	22	1	23
41t)	Tate, Det. (WR)	1	22	23
41t)	Thielen, Min. (WR)	1	22	23
41t)	Witten, Dal. (TE)	0	23	23
47t)	Boldin, Det. (WR)	0	22	22
47t)	Jo. Brown, Ariz (WR)	1	21	22
47t)	C. Thompson, Was. (RB)	11	11	22
50t)	Asiata, Min. (RB)	16	5	21
50t)	Floyd, Ariz (WR)	0	21	21
50t)	Rodgers, T.B. (RB)	20	1	21

WEEK 10 / THROUGH MONDAY, NOVEMBER 14, 2016**NFC / LEADING PUNTERS**

Rank	Player, Team	No	Yards	Lg	Avg	TB	Blk	Dwn	OB	Opp Ret	In Yds	Net 20	Avg
1)	Martin, Det.	34	1693	63	49.8	1	0	2	3	20	130	11	45.4
2)	Morstead, N.O.	34	1686	66	49.6	3	0	5	4	18	141	14	43.7
3)	Lee, Car.	36	1769	76	49.1	4	0	7	1	17	236	18	40.4
4)	Wing, NY-G	47	2231	63	47.5	5	0	8	7	19	259	12	39.8
5)	Bosher, Atl.	26	1220	68	46.9	1	0	4	0	10	114	14	41.8
6)	C. Jones, Dal.	27	1262	63	46.7	3	0	1	4	12	148	10	39.0
7)	Hekker, L.A.	50	2331	78	46.6	1	0	6	4	18	85	28	44.5
8)	Anger, T.B.	46	2129	59	46.3	3	0	3	3	18	90	21	43.0
9)	Ryan, Sea.	42	1904	62	45.3	3	1	5	2	19	132	16	39.8
10)	Pinion, S.F.	52	2354	65	45.3	2	0	7	1	23	230	16	40.1
11)	D. Jones, Phi.	38	1718	72	45.2	4	0	9	2	11	128	12	39.7
12)	Schum, G.B.	28	1257	65	44.9	2	0	2	6	10	90	6	40.3
13)	Way, Was.	25	1109	61	44.4	4	0	3	3	12	86	9	37.7
14)	O'Donnell, Chi.	42	1820	53	43.3	2	0	3	2	13	181	16	38.1
15)	Locke, Min.	48	2073	71	43.2	3	0	11	0	13	95	23	40.0
16)	Quigley, Ariz	34	1416	55	41.6	2	1	5	1	8	75	13	37.2

NFC / LEADING PUNTERS, NET AVERAGE

Rank	Player, Team	No	Yards	Lg	Avg	TB	Blk	Dwn	OB	Opp Ret	In Yds	Net 20	Avg
1)	Martin, Det.	34	1693	63	49.8	1	0	2	3	20	130	11	45.4
2)	Hekker, L.A.	50	2331	78	46.6	1	0	6	4	18	85	28	44.5
3)	Morstead, N.O.	34	1686	66	49.6	3	0	5	4	18	141	14	43.7
4)	Anger, T.B.	46	2129	59	46.3	3	0	3	3	18	90	21	43.0
5)	Bosher, Atl.	26	1220	68	46.9	1	0	4	0	10	114	14	41.8
6)	Lee, Car.	36	1769	76	49.1	4	0	7	1	17	236	18	40.4
7)	Schum, G.B.	28	1257	65	44.9	2	0	2	6	10	90	6	40.3
8)	Pinion, S.F.	52	2354	65	45.3	2	0	7	1	23	230	16	40.1
9)	Locke, Min.	48	2073	71	43.2	3	0	11	0	13	95	23	40.0
10)	Wing, NY-G	47	2231	63	47.5	5	0	8	7	19	259	12	39.8
11)	Ryan, Sea.	42	1904	62	45.3	3	1	5	2	19	132	16	39.8
12)	D. Jones, Phi.	38	1718	72	45.2	4	0	9	2	11	128	12	39.7
13)	C. Jones, Dal.	27	1262	63	46.7	3	0	1	4	12	148	10	39.0
14)	O'Donnell, Chi.	42	1820	53	43.3	2	0	3	2	13	181	16	38.1
15)	Way, Was.	25	1109	61	44.4	4	0	3	3	12	86	9	37.7
16)	Quigley, Ariz	34	1416	55	41.6	2	1	5	1	8	75	13	37.2

WEEK 10 / THROUGH MONDAY, NOVEMBER 14, 2016**NFC / PUNT RETURN LEADERS**

Rank	Player, Team	Ret	FC	Yards	Avg	Long	TD
1)	Crowder, Was.	14	9	236	16.9	85t	1
2)	Sproles, Phi.	14	10	197	14.1	66	0
3)	Sherels, Min.	14	8	192	13.7	79t	2
4)	Weems, Atl.	15	11	176	11.7	73	0
5)	Royal, Chi.	15	10	150	10.0	65t	1
6)	Lockett, Sea.	18	13	177	9.8	62	0
7)	Whitehead, Dal.	15	3	142	9.5	39	0
8)	Austin, L.A.	24	11	222	9.3	47	0
9)	Kerley, S.F.	13	19	120	9.2	26	0
10)	Humphries, T.B.	15	16	138	9.2	25	0
11)	Harris, NY-G	13	7	88	6.8	17	0
12)	Ginn, Car.	17	15	103	6.1	16	0
13)	Jo. Brown, Ariz	13	11	77	5.9	19	0

NFC / KICKOFF RETURN LEADERS

Rank	Player, Team	Ret	Yards	Avg	Long	TD
1)	Lockett, Sea.	12	326	27.2	43	0
2)	Patterson, Min.	14	376	26.9	61	0
3)	Harris, NY-G	13	325	25.0	44	0
4)	Weems, Atl.	15	351	23.4	42	0
5)	Roberts, Det.	20	432	21.6	42	0
6)	Ginn, Car.	16	335	20.9	59	0
7)	Thompson, Chi.	18	358	19.9	32	0

WEEK 10 / THROUGH MONDAY, NOVEMBER 14, 2016**NFC / LEADERS IN INTERCEPTIONS**

Rank	Player, Team	Int	Yards	Avg	Long	TD
1)	Collins, NY-G	4	69	17.3	44t	1
2t)	Cooper, Ariz	3	95	31.7	60t	1
2t)	Sherman, Sea.	3	37	12.3	31	0
2t)	McLeod, Phi.	3	5	1.7	5	0
5t)	*D. Jones, Atl.	2	132	66.0	90t	1
5t)	Alford, Atl.	2	34	17.0	30t	1
5t)	Rhodes, Min.	2	29	14.5	29	0
5t)	Porter, Chi.	2	28	14.0	25	0
5t)	Hodges, S.F.	2	27	13.5	21	0
5t)	Jenkins, NY-G	2	26	13.0	23	0
5t)	Peterson, Ariz	2	25	12.5	25	0
5t)	Clinton-Dix, G.B.	2	20	10.0	20	0
5t)	Sendejo, Min.	2	18	9.0	16	0
5t)	Church, Dal.	2	14	7.0	14	0
5t)	Swearinger, Ariz	2	12	6.0	12	0
5t)	Barron, L.A.	2	8	4.0	7	0
5t)	Moore, N.O.	2	8	4.0	8	0
5t)	Thomas, Sea.	2	5	2.5	5	0
5t)	Davis, Car.	2	4	2.0	4	0
5t)	Waynes, Min.	2	4	2.0	4	0
5t)	Hicks, Phi.	2	3	1.5	3	0
5t)	Grimes, T.B.	2	1	0.5	1	0
5t)	Rodgers-Cromarti, NY-G	2	0	0.0	0	0

WEEK 10 / THROUGH MONDAY, NOVEMBER 14, 2016**NFC / LEADERS IN SACKS**

Rank	Player, Team	Sacks
1)	Beasley, Atl. (LB)	9.5
2)	Avril, Sea. (DE)	9.0
3)	Clark, Sea. (DE)	7.5
4t)	Hyder, Det. (DE)	7.0
4t)	Jones, Ariz (LB)	7.0
4t)	Kerrigan, Was. (LB)	7.0
4t)	Murphy, Was. (DE)	7.0
8)	Young, Chi. (LB)	6.5
9t)	M. Golden, Ariz (LB)	6.0
9t)	Griffen, Min. (DE)	6.0
9t)	Perry, G.B. (LB)	6.0
12t)	Donald, L.A. (DT)	5.0
12t)	*Floyd, Chi. (LB)	5.0
12t)	Graham, Phi. (DE)	5.0
12t)	Hunter, Min. (DE)	5.0
16t)	Addison, Car. (DE)	4.5
16t)	Clayborn, Atl. (DE)	4.5
16t)	Fairley, N.O. (DT)	4.5
16t)	McCoy, T.B. (DT)	4.5
20t)	Barwin, Phi. (DE)	4.0
20t)	Cox, Phi. (DT)	4.0
20t)	Hicks, Chi. (DE)	4.0
20t)	Jordan, N.O. (DE)	4.0
20t)	Lotulelei, Car. (DT)	4.0
20t)	Robison, Min. (DE)	4.0
20t)	*N. Spence, T.B. (DE)	4.0
27t)	T. Crawford, Dal. (DE)	3.5
27t)	Peppers, G.B. (LB)	3.5
27t)	P. Smith, Was. (LB)	3.5
27t)	Taylor, Det. (DE)	3.5
31t)	Bennett, Sea. (DE)	3.0
31t)	Bryant, Cle.-Det. (LB)	3.0
31t)	*Buckner, S.F. (DE)	3.0
31t)	Burnett, G.B. (DB)	3.0
31t)	Campbell, Ariz (DE)	3.0
31t)	Collins, NY-G (DB)	3.0
31t)	Freeney, Atl. (DE)	3.0
31t)	Joseph, Min. (DT)	3.0
31t)	Matthews, G.B. (LB)	3.0
31t)	Short, Car. (DT)	3.0
31t)	Vernon, NY-G (DE)	3.0
31t)	Wright, Sea. (LB)	3.0
43t)	Armstead, S.F. (DE)	2.5
43t)	Ayers, T.B. (DE)	2.5
43t)	Brooks, S.F. (LB)	2.5
43t)	McDonald, T.B. (DT)	2.5
43t)	Minter, Ariz (LB)	2.5
48t)	Adjei-Barimah, T.B. (DB)	2.0
48t)	Alexander, T.B. (LB)	2.0
48t)	Baker, Was. (DE)	2.0
48t)	Boston, Car. (DB)	2.0
48t)	*M. Collins, Dal. (DT)	2.0
48t)	Daniels, G.B. (DE)	2.0
48t)	Davis, Car. (LB)	2.0
48t)	*Fackrell, G.B. (LB)	2.0
48t)	Gholston, T.B. (DE)	2.0
48t)	Hayes, L.A. (DE)	2.0
48t)	Hodges, S.F. (LB)	2.0
48t)	Jarrett, Atl. (DT)	2.0
48t)	C. Johnson, Car. (DE)	2.0
48t)	Tom Johnson, Min. (DT)	2.0
48t)	Kuechly, Car. (LB)	2.0
48t)	Logan, Phi. (DT)	2.0
48t)	Marsh, Sea. (LB)	2.0
48t)	Mayowa, Dal. (DE)	2.0
48t)	McPhee, Chi. (LB)	2.0
48t)	Quinn, L.A. (DE)	2.0
48t)	*A. Robinson, Det. (DT)	2.0
48t)	Scandrick, Dal. (DB)	2.0
48t)	Trufant, Atl. (DB)	2.0
48t)	*Vaeao, Phi. (DT)	2.0
48t)	Washington, Chi. (DE)	2.0

WEEK 10 / THROUGH MONDAY, NOVEMBER 14, 2016**NFC / FUMBLE RECOVERIES**

Rank	Player, Team	TotRec	OffRec	DefRec
1)	*Wentz, Phi.	5	5	0
2t)	Cousins, Was.	4	4	0
2t)	Palmer, Ariz	4	4	0
4t)	Keenum, L.A.	3	3	0
4t)	Sproles, Phi.	3	3	0
4t)	Watford, Ariz	3	3	0
4t)	Winston, T.B.	3	3	0
8t)	*Buckner, S.F.	2	0	2
8t)	T. Crawford, Dal.	2	0	2
8t)	Cunningham, L.A.	2	2	0
8t)	Cutler, Chi.	2	2	0
8t)	*Garnett, S.F.	2	2	0
8t)	Glowinski, Sea.	2	2	0
8t)	Thompson, Car.	2	0	2
8t)	Hoyer, Chi.	2	2	0
8t)	Humphries, T.B.	2	2	0
8t)	Jefferson, Ariz	2	0	2
8t)	Jones, Ariz	2	0	2
8t)	Jones, Was.	2	2	0
8t)	Keo, Den.-N.O.	2	0	2
8t)	*Poole, Atl.	2	0	2
8t)	*Prescott, Dal.	2	2	0
8t)	Ryan, Sea.	2	2	0
8t)	Ryan, Atl.	2	2	0
8t)	Sendejo, Min.	2	0	2
8t)	H. Smith, Min.	2	1	1
8t)	Stupar, N.O.	2	0	2
8t)	Thielen, Min.	2	2	0
8t)	*Thomas, N.O.	2	2	0
8t)	Whitehead, Dal.	2	2	0

NFC / OFFENSIVE FUMBLE RECOVERIES

Rank	Player, Team	Ret	Yards	Avg	Long	TD
1)	*Wentz, Phi.	5	0	0.0	0	0
2t)	Cousins, Was.	4	0	0.0	0	0
2t)	Palmer, Ariz	4	0	0.0	0	0
4t)	Keenum, L.A.	3	0	0.0	0	0
4t)	Sproles, Phi.	3	0	0.0	0	0
4t)	Watford, Ariz	3	0	0.0	0	0
4t)	Winston, T.B.	3	0	0.0	0	0
8t)	*Thomas, N.O.	2	10	5.0	10	0
8t)	Cunningham, L.A.	2	0	0.0	0	0
8t)	Cutler, Chi.	2	0	0.0	0	0
8t)	*Garnett, S.F.	2	0	0.0	0	0
8t)	Glowinski, Sea.	2	0	0.0	0	0
8t)	Hoyer, Chi.	2	0	0.0	0	0
8t)	Humphries, T.B.	2	0	0.0	0	0
8t)	Jones, Was.	2	0	0.0	0	0
8t)	*Prescott, Dal.	2	0	0.0	0	0
8t)	Ryan, Sea.	2	0	0.0	0	0
8t)	Ryan, Atl.	2	0	0.0	0	0
8t)	Thielen, Min.	2	0	0.0	0	0
8t)	Whitehead, Dal.	2	0	0.0	0	0

NFC / DEFENSIVE FUMBLE RECOVERIES

Rank	Player, Team	Ret	Yards	Avg	Long	TD
1t)	*Poole, Atl.	2	10	5.0	10	0
1t)	Thompson, Car.	2	9	4.5	9t	1
1t)	Sendejo, Min.	2	5	2.5	3	0
1t)	*Buckner, S.F.	2	0	0.0	0	0
1t)	T. Crawford, Dal.	2	0	0.0	0	0
1t)	Jefferson, Ariz	2	0	0.0	0	0
1t)	Jones, Ariz	2	0	0.0	0	0
1t)	Keo, Den.-N.O.	2	0	0.0	0	0
1t)	Stupar, N.O.	2	0	0.0	0	0

WEEK 10 / THROUGH MONDAY, NOVEMBER 14, 2016

NFL / LEADING PASSERS

Player, Team	Att	Comp	Pct		Avg		Pct			Pct	Rating
			Comp	Yds	Gain	TD	TD	Long	Int		
Brady, N.E.	166	121	72.9	1635	9.85	12	7.2	63	1	0.6	125.5
Ryan, Atl.	346	236	68.2	3247	9.38	24	6.9	76t	5	1.4	115.1
Brees, N.O.	376	263	69.9	2992	7.96	24	6.4	98t	7	1.9	107.0
*Prescott, Dal.	280	187	66.8	2339	8.35	14	5.0	83t	2	0.7	106.2
Stafford, Det.	318	214	67.3	2373	7.46	18	5.7	73t	5	1.6	101.6
Bradford, Min.	283	197	69.6	2022	7.14	11	3.9	46	2	0.7	99.9
Mariota, Ten.	317	203	64.0	2482	7.83	21	6.6	60	8	2.5	99.6
Wilson, Sea.	304	203	66.8	2442	8.03	10	3.3	59	2	0.7	99.4
Carr, Oak.	354	234	66.1	2505	7.08	17	4.8	68	3	0.8	99.1
Roethlisberger, Pit.	317	205	64.7	2357	7.44	20	6.3	72t	7	2.2	98.8
Hoyer, Chi.	200	134	67.0	1445	7.22	6	3.0	64	0	0.0	98.0
Dalton, Cin.	317	209	65.9	2553	8.05	10	3.2	71	4	1.3	95.8
*Kessler, Cle.	178	119	66.9	1241	6.97	6	3.4	44	1	0.6	95.7
Cousins, Was.	354	237	66.9	2716	7.67	14	4.0	57	7	2.0	94.8
A. Rodgers, G.B.	369	233	63.1	2410	6.53	22	6.0	58	7	1.9	93.9
Luck, Ind.	347	221	63.7	2565	7.39	17	4.9	64t	7	2.0	93.9
Rivers, S.D.	369	229	62.1	2886	7.82	20	5.4	59	11	3.0	92.0
Tannehill, Mia.	265	173	65.3	2117	7.99	10	3.8	74t	7	2.6	91.3
A. Smith, K.C.	271	179	66.1	1816	6.70	8	3.0	46t	3	1.1	90.3
Taylor, Buf.	268	162	60.4	1769	6.60	10	3.7	84t	3	1.1	87.7
*Wentz, Phi.	311	202	65.0	2121	6.82	9	2.9	73t	5	1.6	87.6
Manning, NY-G	350	225	64.3	2481	7.09	15	4.3	75t	10	2.9	87.6
Winston, T.B.	339	204	60.2	2349	6.93	19	5.6	45t	10	2.9	87.5
Palmer, Ariz	331	207	62.5	2444	7.38	11	3.3	58	8	2.4	86.0
Siemian, Den.	291	175	60.1	2028	6.97	12	4.1	69t	7	2.4	85.0
Kaepernick, S.F.	132	70	53.0	938	7.11	5	3.8	65t	2	1.5	82.2
Newton, Car.	277	161	58.1	1994	7.20	10	3.6	78t	7	2.5	82.0
Bortles, Jac.	380	228	60.0	2421	6.37	16	4.2	51t	11	2.9	80.6
Flacco, Bal.	379	237	62.5	2374	6.26	9	2.4	95t	9	2.4	78.3
Keenum, L.A.	313	191	61.0	2169	6.93	9	2.9	65t	11	3.5	76.8
Osweiler, Hou.	324	190	58.6	1818	5.61	11	3.4	53	9	2.8	74.1
Gabbert, S.F.	150	87	58.0	890	5.93	5	3.3	75t	6	4.0	69.6
Fitzpatrick, NY-J	298	168	56.4	1983	6.65	8	2.7	57	13	4.4	67.6

NFL / LEADING PASSERS, RANKS

Player, Team	Att	Comp	Pct		Avg		Pct			Pct	Rating
			Comp	Yds	Gain	TD	TD	Long	Int		
Brady, N.E.	31	30	1	29	1	15t	1		2t	3	1
Ryan, Atl.	10	4	4	1	2	1t	2		12t	11	2
Brees, N.O.	3	1	2	2	7	1t	4		16t	15	3
*Prescott, Dal.	24	22	9	18	3	13t	10		4t	6	4
Stafford, Det.	14	11	5	15	11	8	7		12t	13	5
Bradford, Min.	23	19	3	23	17	17t	17		4t	5	6
Mariota, Ten.	15t	16t	18	8	8	4	3		24t	23	7
Wilson, Sea.	20	16t	10	11	5	20t	26		4t	4	8
Carr, Oak.	6t	5	11	7	20	9t	12		8t	7	9
Roethlisberger, Pit.	15t	14	16	16	12	5t	5		16t	19	10
Hoyer, Chi.	29	29	6	30	15	30t	28		1	1	11
Dalton, Cin.	15t	12	13	6	4	20t	27		11	10	12
*Kessler, Cle.	30	31	8	31	21	30t	23		2t	2	13
Cousins, Was.	6t	2t	7	4	10	13t	16		16t	17	14
A. Rodgers, G.B.	4t	6	20	13	29	3	6		16t	16	15
Luck, Ind.	9	10	19	5	13	9t	11		16t	18	16
Rivers, S.D.	4t	7	23	3	9	5t	9		30t	30	17
Tannehill, Mia.	28	25	14	21	6	20t	19		16t	25	18
A. Smith, K.C.	26	23	12	27	26	28t	29		8t	8	19
Taylor, Buf.	27	27	25	28	28	20t	20		8t	9	20
*Wentz, Phi.	19	18	15	20	25	25t	30		12t	14	21
Manning, NY-G	8	9	17	9	19	12	13		28t	27	22
Winston, T.B.	11	15	26	17	24	7	8		28t	29	23
Palmer, Ariz	12	13	21	10	14	17t	25		24t	22	24
Siemian, Den.	22	24	27	22	22	15t	15		16t	21	25
Kaepernick, S.F.	33	33	33	32	18	32t	18		4t	12	26
Newton, Car.	25	28	30	24	16	20t	21		16t	24	27
Bortles, Jac.	1	8	28	12	30	11	14		30t	28	28
Flacco, Bal.	2	2t	22	14	31	25t	33		26t	20	29
Keenum, L.A.	18	20	24	19	23	25t	31		30t	31	30
Osweiler, Hou.	13	21	29	26	33	17t	22		26t	26	31
Gabbert, S.F.	32	32	31	33	32	32t	24		15	32	32
Fitzpatrick, NY-J	21	26	32	25	27	28t	32		33	33	33

WEEK 10 / THROUGH MONDAY, NOVEMBER 14, 2016

NFL / FOURTH-QUARTER PASSING LEADERS

Rank	Player, Team	Att	Comp	Comp%	Yards	YPA	TD	TD%	Int	Int%	Rating
1)	*Lynch, Den.	25	19	76.0	188	7.52	2	8.0	0	0.0	123.4
2)	Brady, N.E.	32	25	78.1	352	11.00	0	0.0	0	0.0	112.5
3)	Brees, N.O.	108	76	70.4	866	8.02	9	8.3	3	2.8	110.3
4)	Roethlisberger, Pit.	99	69	69.7	805	8.13	6	6.1	1	1.0	110.0
5)	Luck, Ind.	114	73	64.0	871	7.64	8	7.0	1	0.9	107.0
6)	Carr, Oak.	86	56	65.1	644	7.49	6	7.0	1	1.2	106.0
7)	Bradford, Min.	84	63	75.0	637	7.58	3	3.6	1	1.2	103.1
8)	Stafford, Det.	83	57	68.7	648	7.81	5	6.0	2	2.4	101.9
9)	Siemian, Den.	77	46	59.7	632	8.21	6	7.8	2	2.6	101.2
10)	*Prescott, Dal.	72	47	65.3	526	7.31	3	4.2	0	0.0	100.8
11)	Hoyer, Chi.	70	48	68.6	509	7.27	2	2.9	0	0.0	99.0
12)	Wilson, Sea.	90	58	64.4	677	7.52	3	3.3	0	0.0	98.2
13)	Mariota, Ten.	92	60	65.2	661	7.18	7	7.6	3	3.3	98.1
14)	Bortles, Jac.	140	87	62.1	1017	7.26	9	6.4	3	2.1	96.6
15)	A. Rodgers, G.B.	84	52	61.9	547	6.51	6	7.1	2	2.4	94.7
16)	Osweiler, Hou.	85	53	62.4	480	5.65	4	4.7	0	0.0	93.3
17)	A. Smith, K.C.	69	46	66.7	448	6.49	3	4.3	1	1.4	93.1
18)	Cousins, Was.	84	53	63.1	677	8.06	3	3.6	2	2.4	90.2
19)	Ryan, Atl.	75	41	54.7	631	8.41	5	6.7	3	4.0	88.3
20)	Taylor, Buf.	53	30	56.6	341	6.43	3	5.7	1	1.9	87.1
21)	Dalton, Cin.	81	54	66.7	596	7.36	3	3.7	3	3.7	85.2
22)	Cutler, Chi.	23	15	65.2	147	6.39	0	0.0	0	0.0	83.1
23)	Winston, T.B.	100	56	56.0	588	5.88	4	4.0	1	1.0	82.4
24)	Anderson, Car.	27	20	74.1	216	8.00	2	7.4	3	11.1	82.3
25)	Manning, NY-G	98	62	63.3	757	7.72	4	4.1	5	5.1	79.3
26)	Tannehill, Mia.	69	40	58.0	533	7.72	3	4.3	3	4.3	79.0
27)	Newton, Car.	65	40	61.5	502	7.72	2	3.1	3	4.6	76.6
28)	*Kessler, Cle.	49	28	57.1	320	6.53	1	2.0	1	2.0	75.2
29)	Rivers, S.D.	100	60	60.0	729	7.29	3	3.0	5	5.0	71.6
30)	Palmer, Ariz	83	55	66.3	630	7.59	3	3.6	6	7.2	70.9
31)	*Wentz, Phi.	74	43	58.1	404	5.46	0	0.0	1	1.4	67.6
32)	Flacco, Bal.	96	52	54.2	462	4.81	2	2.1	2	2.1	65.5
33)	Keenum, L.A.	98	52	53.1	547	5.58	4	4.1	5	5.1	61.9
34)	Kaepernick, S.F.	43	19	44.2	172	4.00	0	0.0	0	0.0	55.6
35)	Gabbert, S.F.	47	26	55.3	316	6.72	2	4.3	4	8.5	54.9
36)	McCown, Cle.	34	18	52.9	174	5.12	1	2.9	4	11.8	37.7
37)	Fitzpatrick, NY-J	76	38	50.0	476	6.26	1	1.3	9	11.8	34.6

NFL / THIRD-DOWN PASSING LEADERS

Rank	Player, Team	Att	Comp	Comp%	Yards	YPA	TD	TD%	Int	Int%	Rating
1)	Brees, N.O.	92	65	70.7	791	8.60	8	8.7	2	2.2	116.7
2)	Roethlisberger, Pit.	75	44	58.7	637	8.49	8	10.7	1	1.3	116.4
3)	Ryan, Atl.	80	54	67.5	594	7.43	4	5.0	0	0.0	105.9
4)	*Prescott, Dal.	78	53	67.9	644	8.26	3	3.8	1	1.3	100.6
5)	Mariota, Ten.	96	60	62.5	870	9.06	6	6.3	3	3.1	99.7
6)	Bradford, Min.	79	54	68.4	540	6.84	4	5.1	1	1.3	99.1
7)	Carr, Oak.	98	60	61.2	693	7.07	4	4.1	0	0.0	96.2
8)	Taylor, Buf.	73	43	58.9	554	7.59	5	6.8	2	2.7	94.2
9)	Stafford, Det.	81	53	65.4	666	8.22	3	3.7	2	2.5	92.9
10)	A. Rodgers, G.B.	92	55	59.8	672	7.30	9	9.8	5	5.4	92.3
11)	Siemian, Den.	76	45	59.2	531	6.99	6	7.9	3	3.9	90.4
12)	Keenum, L.A.	90	54	60.0	625	6.94	5	5.6	2	2.2	90.3
13)	Hoyer, Chi.	49	30	61.2	352	7.18	1	2.0	0	0.0	89.8
14)	Palmer, Ariz	83	54	65.1	624	7.52	3	3.6	2	2.4	89.6
15)	Tannehill, Mia.	82	46	56.1	574	7.00	4	4.9	1	1.2	89.2
16)	Rivers, S.D.	96	59	61.5	662	6.90	4	4.2	2	2.1	87.2
17)	Dalton, Cin.	86	53	61.6	631	7.34	2	2.3	1	1.2	86.9
18)	Winston, T.B.	92	56	60.9	696	7.57	4	4.3	3	3.3	85.2
19)	*Kessler, Cle.	50	32	64.0	275	5.50	1	2.0	0	0.0	85.0
20)	Cousins, Was.	91	58	63.7	602	6.62	4	4.4	3	3.3	83.7
21)	*Wentz, Phi.	80	46	57.5	543	6.79	3	3.8	2	2.5	80.4
22)	Wilson, Sea.	80	44	55.0	609	7.61	1	1.3	1	1.3	78.6
23)	Flacco, Bal.	108	62	57.4	686	6.35	3	2.8	2	1.9	77.9
24)	Luck, Ind.	78	43	55.1	539	6.91	4	5.1	3	3.8	77.9
25)	Manning, NY-G	93	48	51.6	584	6.28	4	4.3	3	3.2	72.2
26)	Osweiler, Hou.	91	50	54.9	522	5.74	3	3.3	3	3.3	69.0
27)	Newton, Car.	81	42	51.9	538	6.64	2	2.5	3	3.7	65.8
28)	Gabbert, S.F.	47	25	53.2	168	3.57	3	6.4	2	4.3	64.8
29)	A. Smith, K.C.	65	35	53.8	331	5.09	0	0.0	1	1.5	61.8
30)	Bortles, Jac.	95	52	54.7	514	5.41	4	4.2	7	7.4	53.6
31)	Fitzpatrick, NY-J	81	43	53.1	495	6.11	0	0.0	4	4.9	51.2

WEEK 10 / THROUGH MONDAY, NOVEMBER 14, 2016**NFL / LEADING RUSHERS**

Rank	Player, Team	Att	Yards	Avg	Long	TD
1)	*Elliott, Dal.	198	1005	5.1	60t	9
2)	Murray, Ten.	191	930	4.9	75t	8
3)	Gordon, S.D.	217	838	3.9	48	9
4)	D. Johnson, Ariz	175	760	4.3	58t	9
5)	Forte, NY-J	189	732	3.9	32	7
6)	Ajayi, Mia.	127	725	5.7	62t	6
7)	L. Miller, Hou.	168	720	4.3	45	2
8)	McCoy, Buf.	133	683	5.1	53	6
9)	Blount, N.E.	182	678	3.7	41t	12
10)	Freeman, Atl.	145	669	4.6	48	3
11)	*Howard, Chi.	114	605	5.3	69	2
12)	Gore, Ind.	145	592	4.1	22	4
13)	Ware, K.C.	115	572	5.0	46	2
14)	Hill, Cin.	119	561	4.7	74t	6
15)	Crowell, Cle.	121	551	4.6	85t	5
16)	Ingram, N.O.	115	547	4.8	75t	2
17)	Gurley, L.A.	167	515	3.1	18	3
18)	West, Bal.	132	510	3.9	35	3
19)	Michael, Sea.	117	469	4.0	41t	6
20)	Jones, Was.	99	460	4.6	57	3
21)	Hyde, S.F.	122	443	3.6	34	6
22)	C. Anderson, Den.	110	437	4.0	28	4
23)	Bell, Pit.	100	433	4.3	44	1
24t)	*Booker, Den.	104	396	3.8	18	2
24t)	Mathews, Phi.	95	396	4.2	30	7
26t)	Murray, Oak.	89	393	4.4	42	8
26t)	Rodgers, T.B.	88	393	4.5	45	1
28)	Taylor, Buf. (QB)	54	362	6.7	49	4
29)	Lacy, G.B.	71	360	5.1	31	0
30)	Stewart, Car.	92	334	3.6	26	4
31)	Bernard, Cin.	84	316	3.8	17	2
32)	Sproles, Phi.	61	304	5.0	19	0
33)	*Washington, Oak.	62	302	4.9	30	0
34t)	Hightower, N.O.	76	297	3.9	28	1
34t)	Riddick, Det.	75	297	4.0	42	1
36)	*Kelley, Was.	60	287	4.8	45	1
37)	Yeldon, Jac.	79	285	3.6	16	1
38)	*Richard, Oak.	43	279	6.5	75t	1
39)	D. Williams, Pit.	75	276	3.7	17	3
40)	Powell, NY-J	40	272	6.8	35t	1
41)	Ivory, Jac.	67	267	4.0	42	1
42)	Newton, Car. (QB)	57	261	4.6	28	4
43)	Jennings, NY-G	79	255	3.2	25	1
44)	Gillislee, Buf.	42	254	6.0	44t	4
45)	*Henry, Ten.	62	252	4.1	22	1
46)	D. Johnson, Cle.	49	247	5.0	17	1
47)	Mariota, Ten. (QB)	39	243	6.2	41	2
48)	McKinnon, Min.	81	241	3.0	25	1
49)	Asiata, Min.	80	240	3.0	29	3
50)	Coleman, Atl.	59	234	4.0	30t	5

WEEK 10 / THROUGH MONDAY, NOVEMBER 14, 2016**NFL / THIRD-AND-ONE RUSHING LEADERS**

Rank	Player, Team	Att	FD	Pct
1t)	Jones, Was.	6	6	100.0
1t)	Forte, NY-J	5	5	100.0
1t)	Gillislee, Buf.	4	4	100.0
1t)	Hyde, S.F.	4	4	100.0
1t)	Jennings, NY-G	4	4	100.0
1t)	Kuhn, N.O.	4	4	100.0
1t)	Murray, Oak.	4	4	100.0
1t)	Ajayi, Mia.	3	3	100.0
1t)	Freeman, Atl.	3	3	100.0
1t)	Siemian, Den.	3	3	100.0
1t)	Stewart, Car.	3	3	100.0
12t)	Luck, Ind.	6	5	83.3
12t)	Newton, Car.	6	5	83.3
14)	Bell, Pit.	5	4	80.0
15t)	Gurley, L.A.	9	7	77.8
15t)	Ware, K.C.	9	7	77.8
17t)	D. Johnson, Ariz	8	6	75.0
17t)	Murray, Ten.	8	6	75.0
17t)	Felton, Buf.	4	3	75.0
17t)	L. Miller, Hou.	4	3	75.0
21)	*Elliott, Dal.	11	8	72.7
22)	Gordon, S.D.	8	5	62.5
23t)	Coleman, Atl.	5	3	60.0
23t)	*Henry, Ten.	5	3	60.0
23t)	West, Bal.	5	3	60.0
26)	Asiata, Min.	7	4	57.1
27)	C. Anderson, Den.	8	3	37.5

WEEK 10 / THROUGH MONDAY, NOVEMBER 14, 2016**NFL / LEADERS IN RECEPTIONS**

Rank	Player, Team	Rec	Yards	Avg	Long	TD
1)	Brown, Pit.	69	831	12.0	51	7
2)	Fitzgerald, Ariz	68	687	10.1	33	5
3)	Green, Cin.	66	964	14.6	54t	4
4t)	J. Jones, Atl.	61	1105	18.1	75t	5
4t)	Diggs, Min.	61	710	11.6	46	2
6)	Evans, T.B.	59	811	13.7	45t	8
7)	Cooper, Oak.	58	843	14.5	64t	2
8t)	Thomas, Den.	55	678	12.3	55t	5
8t)	Landry, Mia.	55	658	12.0	42t	1
10t)	Beckham, NY-G	54	773	14.3	75t	6
10t)	Sanders, Den.	54	668	12.4	41t	3
12)	Hilton, Ind.	52	791	15.2	63t	4
13t)	Pryor, Cle.	51	627	12.3	44	4
13t)	*Thomas, N.O.	51	613	12.0	32t	5
15t)	Olsen, Car. (TE)	50	712	14.2	78t	3
15t)	Nelson, G.B.	50	635	12.7	58	8
15t)	Baldwin, Sea.	50	629	12.6	59	5
15t)	Adams, G.B.	50	621	12.4	46	6
19t)	Crabtree, Oak.	49	596	12.2	56	6
19t)	Tate, Det.	49	513	10.5	61	2
21t)	Matthews, Phi.	48	580	12.1	54	3
21t)	A. Robinson, Jac.	48	549	11.4	35	5
21t)	Beasley, Dal.	48	532	11.1	47	4
21t)	Edelman, N.E.	48	457	9.5	33	1
25)	Pitta, Bal. (TE)	46	375	8.2	30	0
26t)	Hopkins, Hou.	45	482	10.7	35	3
26t)	Cobb, G.B.	45	433	9.6	33	3
26t)	Bell, Pit. (RB)	45	360	8.0	23	1
29t)	Cooks, N.O.	44	694	15.8	98t	6
29t)	Britt, L.A.	44	693	15.8	47	3
29t)	Crowder, Was.	44	535	12.2	55t	5
29t)	Witten, Dal. (TE)	44	483	11.0	35	2
29t)	Reed, Was. (TE)	44	456	10.4	26	3
29t)	Miller, Chi. (TE)	44	425	9.7	26	3
35t)	Ty. Williams, S.D.	43	720	16.7	51t	4
35t)	Wallace, Bal.	43	673	15.7	95t	4
35t)	Benjamin, Car.	43	627	14.6	50	4
35t)	B. Marshall, NY-J	43	601	14.0	41	2
39t)	Graham, Sea. (TE)	42	593	14.1	40	3
39t)	Walker, Ten. (TE)	42	571	13.6	47	5
39t)	Snead, N.O.	42	522	12.4	49	4
39t)	Garcon, Was.	42	477	11.4	23	1
39t)	Kelce, K.C. (TE)	42	466	11.1	42	3
44t)	Jeffery, Chi.	40	630	15.8	54	1
44t)	D. Johnson, Ariz (RB)	40	453	11.3	58	1
44t)	Kerley, S.F.	40	424	10.6	33t	3
47t)	Benjamin, S.D.	39	514	13.2	54	3
47t)	Woods, Buf.	39	452	11.6	29	1
47t)	Sanu, Atl.	39	430	11.0	59	3
47t)	*Shepard, NY-G	39	426	10.9	32t	4
47t)	D. Johnson, Cle. (RB)	39	338	8.7	32	0
47t)	Austin, L.A.	39	335	8.6	43t	2

WEEK 10 / THROUGH MONDAY, NOVEMBER 14, 2016**NFL / RECEIVING YARDAGE LEADERS**

Rank	Player, Team	Yards	Rec	Avg	Long	TD
1)	J. Jones, Atl.	1105	61	18.1	75t	5
2)	Green, Cin.	964	66	14.6	54t	4
3)	Cooper, Oak.	843	58	14.5	64t	2
4)	Brown, Pit.	831	69	12.0	51	7
5)	Evans, T.B.	811	59	13.7	45t	8
6)	Hilton, Ind.	791	52	15.2	63t	4
7)	Beckham, NY-G	773	54	14.3	75t	6
8)	Ty. Williams, S.D.	720	43	16.7	51t	4
9)	Olsen, Car. (TE)	712	50	14.2	78t	3
10)	Diggs, Min.	710	61	11.6	46	2
11)	Cooks, N.O.	694	44	15.8	98t	6
12)	Britt, L.A.	693	44	15.8	47	3
13)	Fitzgerald, Ariz	687	68	10.1	33	5
14)	Thomas, Den.	678	55	12.3	55t	5
15)	Wallace, Bal.	673	43	15.7	95t	4
16)	Sanders, Den.	668	54	12.4	41t	3
17)	M. Jones, Det.	661	37	17.9	73t	4
18)	Landry, Mia.	658	55	12.0	42t	1
19)	Nelson, G.B.	635	50	12.7	58	8
20)	Jeffery, Chi.	630	40	15.8	54	1
21)	Baldwin, Sea.	629	50	12.6	59	5
22t)	Benjamin, Car.	627	43	14.6	50	4
22t)	Pryor, Cle.	627	51	12.3	44	4
24)	Adams, G.B.	621	50	12.4	46	6
25)	*Thomas, N.O.	613	51	12.0	32t	5
26)	B. Marshall, NY-J	601	43	14.0	41	2
27)	Crabtree, Oak.	596	49	12.2	56	6
28)	Graham, Sea. (TE)	593	42	14.1	40	3
29)	Matthews, Phi.	580	48	12.1	54	3
30)	Walker, Ten. (TE)	571	42	13.6	47	5
31)	A. Robinson, Jac.	549	48	11.4	35	5
32)	R. Gronkowski, N.E. (TE)	540	25	21.6	53t	3
33)	Crowder, Was.	535	44	12.2	55t	5
34)	Enunwa, NY-J	534	38	14.1	69t	3
35)	Beasley, Dal.	532	48	11.1	47	4
36)	Snead, N.O.	522	42	12.4	49	4
37)	Benjamin, S.D.	514	39	13.2	54	3
38)	Tate, Det.	513	49	10.5	61	2
39)	Bennett, N.E. (TE)	504	38	13.3	58	4
40)	Lee, Jac.	492	38	12.9	51	0
41t)	Matthews, Ten.	483	36	13.4	60	6
41t)	Witten, Dal. (TE)	483	44	11.0	35	2
43)	Hopkins, Hou.	482	45	10.7	35	3
44)	Garcon, Was.	477	42	11.4	23	1
45)	Kelce, K.C. (TE)	466	42	11.1	42	3
46)	Edelman, N.E.	457	48	9.5	33	1
47t)	Hurns, Jac.	456	33	13.8	42t	2
47t)	Reed, Was. (TE)	456	44	10.4	26	3
49t)	D. Johnson, Ariz (RB)	453	40	11.3	58	1
49t)	Thielen, Min.	453	32	14.2	36t	2

WEEK 10 / THROUGH MONDAY, NOVEMBER 14, 2016**NFL / THIRD-DOWN RECEIVING LEADERS**

Rank	Player, Team	Rec	Yards	Avg	Long	TD
1t)	Cooper, Oak.	18	303	16.8	34t	1
1t)	Evans, T.B.	18	278	15.4	39	2
3t)	Cobb, G.B.	17	199	11.7	32	1
3t)	Landry, Mia.	17	195	11.5	39	0
3t)	Britt, L.A.	17	189	11.1	34	1
3t)	Beasley, Dal.	17	181	10.6	29	1
3t)	Reed, Was. (TE)	17	180	10.6	26	1
8t)	A. Robinson, Jac.	16	165	10.3	19	1
8t)	Hopkins, Hou.	16	157	9.8	16	0
8t)	Rudolph, Min. (TE)	16	143	8.9	22	3
8t)	D. Johnson, Cle. (RB)	16	126	7.9	28	0
12t)	Ty. Williams, S.D.	15	233	15.5	44t	1
12t)	Crabtree, Oak.	15	219	14.6	56	2
12t)	Crowder, Was.	15	203	13.5	55t	2
12t)	Snead, N.O.	15	158	10.5	23	0
12t)	Pitta, Bal. (TE)	15	144	9.6	30	0
12t)	Fitzgerald, Ariz	15	128	8.5	19	0
12t)	Powell, NY-J (RB)	15	92	6.1	11	1
19t)	Baldwin, Sea.	14	221	15.8	59	2
19t)	Matthews, Phi.	14	200	14.3	54	1
19t)	Tate, Det.	14	198	14.1	61	1
19t)	Royal, Chi.	14	191	13.6	64	0
23t)	Thielen, Min.	13	210	16.2	29	1
23t)	Thomas, Den.	13	194	14.9	55t	4
23t)	Green, Cin.	13	189	14.5	48t	1
23t)	Sanders, Den.	13	177	13.6	41t	1
23t)	Pryor, Cle.	13	165	12.7	24	1
23t)	Olsen, Car. (TE)	13	150	11.5	34	2
23t)	Diggs, Min.	13	141	10.8	33	0
23t)	D. Johnson, Ariz (RB)	13	117	9.0	24	1
23t)	Austin, L.A.	13	114	8.8	43t	2
32t)	Nelson, G.B.	12	183	15.3	39	3
32t)	Brown, Pit.	12	167	13.9	26t	1
32t)	Hilton, Ind.	12	157	13.1	27	1
32t)	*Shepard, NY-G	12	152	12.7	32	1
32t)	B. Marshall, NY-J	12	141	11.8	41	0
32t)	Sanu, Atl.	12	139	11.6	22	0
32t)	Brate, T.B. (TE)	12	137	11.4	20	1
32t)	Murray, Ten. (RB)	12	133	11.1	35	0
32t)	Gates, S.D. (TE)	12	122	10.2	17	1
32t)	Witten, Dal. (TE)	12	121	10.1	31	0
32t)	Barnidge, Cle. (TE)	12	118	9.8	17	0
32t)	Boldin, Det.	12	107	8.9	20	1
44t)	Edelman, N.E.	11	166	15.1	33	0
44t)	Amendola, N.E.	11	151	13.7	32	2
44t)	*Thomas, N.O.	11	127	11.5	25	1
44t)	Woods, Buf.	11	112	10.2	22	0
44t)	Kerley, S.F.	11	105	9.5	33t	2
49t)	Coates, Pit.	10	230	23.0	72t	2
49t)	Walker, Ten. (TE)	10	181	18.1	47	1
49t)	Benjamin, Car.	10	171	17.1	25	0
49t)	Wright, Ten.	10	153	15.3	48	1
49t)	Wallace, Bal.	10	150	15.0	66t	1
49t)	Lee, Jac.	10	138	13.8	38	0
49t)	Kelce, K.C. (TE)	10	125	12.5	21	0
49t)	Sproles, Phi. (RB)	10	111	11.1	73t	1
49t)	Benjamin, S.D.	10	103	10.3	21	1
49t)	Bernard, Cin. (RB)	10	81	8.1	32	0

WEEK 10 / THROUGH MONDAY, NOVEMBER 14, 2016**NFL / LEADING SCORERS, NONKICKERS**

Rank	Player, Team	TD	Rush	Rec	Ret	X2	Pts
1)	Blount, N.E. (RB)	12	12	0	0	0	72
2)	Gordon, S.D. (RB)	11	9	2	0	0	66
3t)	*Elliott, Dal. (RB)	10	9	1	0	0	60
3t)	D. Johnson, Ariz (RB)	10	9	1	0	0	60
3t)	Murray, Ten. (RB)	10	8	2	0	0	60
6t)	Evans, T.B. (WR)	8	0	8	0	1	50
6t)	Mathews, Phi. (RB)	8	7	1	0	1	50
8t)	Forte, NY-J (RB)	8	7	1	0	0	48
8t)	Murray, Oak. (RB)	8	8	0	0	0	48
8t)	Nelson, G.B. (WR)	8	0	8	0	0	48
11t)	Brown, Pit. (WR)	7	0	7	0	0	42
11t)	Gore, Ind. (RB)	7	4	3	0	0	42
11t)	McCoy, Buf. (RB)	7	6	1	0	0	42
11t)	Michael, Sea. (RB)	7	6	1	0	0	42
15t)	Crabtree, Oak. (WR)	6	0	6	0	1	38
15t)	Hyde, S.F. (RB)	6	6	0	0	1	38
17t)	Adams, G.B. (WR)	6	0	6	0	0	36
17t)	Ajayi, Mia. (RB)	6	6	0	0	0	36
17t)	Beckham, NY-G (WR)	6	0	6	0	0	36
17t)	Coleman, Atl. (RB)	6	5	1	0	0	36
17t)	Cooks, N.O. (WR)	6	0	6	0	0	36
17t)	Crowder, Was. (WR)	6	0	5	1	0	36
17t)	Hill, Cin. (RB)	6	6	0	0	0	36
17t)	Matthews, Ten. (WR)	6	0	6	0	0	36
25t)	Ingram, N.O. (RB)	5	2	3	0	1	32
25t)	Pryor, Cle. (WR)	5	1	4	0	1	32
25t)	A. Robinson, Jac. (WR)	5	0	5	0	1	32
25t)	Thomas, Den. (WR)	5	0	5	0	1	32
29t)	C. Anderson, Den. (RB)	5	4	1	0	0	30
29t)	Baldwin, Sea. (WR)	5	0	5	0	0	30
29t)	Boldin, Det. (WR)	5	0	5	0	0	30
29t)	Brate, T.B. (TE)	5	0	5	0	0	30
29t)	Crowell, Cle. (RB)	5	5	0	0	0	30
29t)	Fitzgerald, Ariz (WR)	5	0	5	0	0	30
29t)	Freeman, Atl. (RB)	5	3	2	0	0	30
29t)	Gates, S.D. (TE)	5	0	5	0	0	30
29t)	Gillislee, Buf. (RB)	5	4	1	0	0	30
29t)	J. Jones, Atl. (WR)	5	0	5	0	0	30
29t)	Riddick, Det. (RB)	5	1	4	0	0	30
29t)	Rudolph, Min. (TE)	5	0	5	0	0	30
29t)	*Thomas, N.O. (WR)	5	0	5	0	0	30
29t)	Walker, Ten. (TE)	5	0	5	0	0	30
29t)	D. Williams, Mia. (RB)	5	3	2	0	0	30
44t)	Newton, Car. (QB)	4	4	0	0	1	26
44t)	Taylor, Buf. (QB)	4	4	0	0	1	26
44t)	Wallace, Bal. (WR)	4	0	4	0	1	26
47t)	Beasley, Dal. (WR)	4	0	4	0	0	24
47t)	Benjamin, Car. (WR)	4	0	4	0	0	24
47t)	Bennett, N.E. (TE)	4	0	4	0	0	24
47t)	Doyle, Ind. (TE)	4	0	4	0	0	24
47t)	Green, Cin. (WR)	4	0	4	0	0	24
47t)	*Henry, S.D. (TE)	4	0	4	0	0	24
47t)	*Hill, K.C. (WR)	4	0	4	0	0	24
47t)	Hilton, Ind. (WR)	4	0	4	0	0	24
47t)	M. Jones, Det. (WR)	4	0	4	0	0	24
47t)	Kuhn, N.O. (RB)	4	3	1	0	0	24
47t)	LaFell, Cin. (WR)	4	0	4	0	0	24
47t)	*Prescott, Dal. (QB)	4	4	0	0	0	24
47t)	Roberts, Oak. (WR)	4	0	4	0	0	24
47t)	*Shepard, NY-G (WR)	4	0	4	0	0	24
47t)	Snead, N.O. (WR)	4	0	4	0	0	24
47t)	Stewart, Car. (RB)	4	4	0	0	0	24
47t)	Stills, Mia. (WR)	4	0	4	0	0	24
47t)	Thomas, Jac. (TE)	4	0	4	0	0	24
47t)	D. Williams, Pit. (RB)	4	3	1	0	0	24
47t)	Ty. Williams, S.D. (WR)	4	0	4	0	0	24

WEEK 10 / THROUGH MONDAY, NOVEMBER 14, 2016**NFL / LEADING SCORERS, KICKERS**

Rank	Player, Team	PAT	FG	Pct	Long	Pts
1)	Bryant, Atl.	31/32	23/25	.920	53	100
2)	Lambo, S.D.	29/32	21/23	.913	47	92
3)	Sturgis, Phi.	19/20	23/27	.852	55	88
4)	Hopkins, Was.	20/21	22/26	.846	50	86
5)	McManus, Den.	22/23	21/24	.875	55	85
6)	Santos, K.C.	17/18	22/25	.880	54	83
7)	Vinatieri, Ind.	24/24	19/19	1.000	54	81
8t)	Bailey, Dal.	27/27	17/19	.895	56	78
8t)	Tucker, Bal.	12/12	22/22	1.000	53	78
10)	Hauschka, Sea.	16/19	19/21	.905	53	73
11t)	Crosby, G.B.	20/22	17/19	.895	46	71
11t)	Janikowski, Oak.	23/23	16/22	.727	56	71
11t)	*Lutz, N.O.	29/30	14/19	.737	57	71
11t)	Novak, Hou.	14/15	19/24	.792	53	71
15t)	Nugent, Cin.	19/20	16/21	.762	47	67
15t)	Prater, Det.	19/20	16/19	.842	58	67
17)	Succop, Ten.	27/29	13/15	.867	51	66
18t)	Folk, NY-J	17/19	16/18	.889	48	65
18t)	Gano, Car.	20/22	15/19	.789	54	65
20)	Gostkowski, N.E.	27/29	12/15	.800	53	63
21)	Dawson, S.F.	20/20	13/14	.929	53	59
22)	Franks, Mia.	22/22	12/15	.800	41	58
23)	Carpenter, Buf.	24/26	11/15	.733	45	57
24)	Myers, Jac.	17/17	13/16	.813	54	56
25)	Zuerlein, L.A.	13/13	14/16	.875	54	55
26)	Catanzaro, Ariz	21/22	11/14	.786	60	54
27t)	Barth, Chi.	15/15	12/15	.800	54	51
27t)	Walsh, Min.	15/19	12/16	.750	50	51
29)	Boswell, Pit.	21/21	9/13	.692	49	48
30)	*Aguayo, T.B.	19/21	9/14	.643	43	46
31)	Parkey, Cle.	12/12	11/15	.733	51	45
32)	J. Brown, NY-G	9/ 9	11/12	.917	48	42
33)	Gould, NY-G	9/ 9	1/ 1	1.000	29	12
34)	Murray, Cle.	3/ 4	1/ 2	.500	35	6
35)	Bullock, NY-G	2/ 3	0/ 0	---	--	2

NFL / TOUCHBACKS ON KICKOFFS

Rank	Player, Team	TB
1)	Lambo, S.D.	51
2)	Bosher, Atl.	48
3)	Hopkins, Was.	40
4)	Succop, Ten.	39
5t)	Gano, Car.	36
5t)	Hauschka, Sea.	36
5t)	McAfee, Ind.	36
8)	Bailey, Dal.	35
9t)	McManus, Den.	34
9t)	Sturgis, Phi.	34
11t)	Boswell, Pit.	31
11t)	*Lutz, N.O.	31
13t)	*Aguayo, T.B.	30
13t)	Tucker, Bal.	30
15t)	Catanzaro, Ariz	29
15t)	Martin, Det.	29
17t)	Crosby, G.B.	28
17t)	Franks, Mia.	28
17t)	Myers, Jac.	28
17t)	Santos, K.C.	28
21)	Gostkowski, N.E.	26
22t)	Folk, NY-J	25
22t)	Janikowski, Oak.	25
24t)	Parkey, Cle.	23
24t)	Zuerlein, L.A.	23
26)	Nugent, Cin.	21
27)	Walsh, Min.	19
28t)	Barth, Chi.	16
28t)	Pinion, S.F.	16
30)	J. Brown, NY-G	15
31)	Carpenter, Buf.	13
32)	Novak, Hou.	7
33)	Gay, Buf.	5
34t)	Gould, NY-G	4
34t)	Murray, Cle.	4
36t)	Bullock, NY-G	3
36t)	Dawson, S.F.	3

WEEK 10 / THROUGH MONDAY, NOVEMBER 14, 2016

NFL / MOST YARDS FROM SCRIMMAGE

Rank	Player, Team	Total			Rushing			Receiving		
		Yards	Att+Rec	Avg	Yards	Att	Avg	Yards	Rec	Avg
1)	*Elliott, Dal. (RB)	1255	216	5.8	1005	198	5.1	250	18	13.9
2)	D. Johnson, Ariz (RB)	1213	215	5.6	760	175	4.3	453	40	11.3
3)	Murray, Ten. (RB)	1189	228	5.2	930	191	4.9	259	37	7.0
4)	Gordon, S.D. (RB)	1184	250	4.7	838	217	3.9	346	33	10.5
5)	J. Jones, Atl. (WR)	1105	61	18.1	0	0	---	1105	61	18.1
6)	Green, Cin. (WR)	964	66	14.6	0	0	---	964	66	14.6
7)	Freeman, Atl. (RB)	921	176	5.2	669	145	4.6	252	31	8.1
8)	Forte, NY-J (RB)	911	212	4.3	732	189	3.9	179	23	7.8
9)	Ware, K.C. (RB)	896	135	6.6	572	115	5.0	324	20	16.2
10)	L. Miller, Hou. (RB)	844	190	4.4	720	168	4.3	124	22	5.6
11)	Cooper, Oak. (WR)	843	58	14.5	0	0	---	843	58	14.5
12)	Brown, Pit. (WR)	840	72	11.7	9	3	3.0	831	69	12.0
13)	McCoy, Buf. (RB)	815	157	5.2	683	133	5.1	132	24	5.5
14)	Evans, T.B. (WR)	811	59	13.7	0	0	---	811	59	13.7
15)	Ajayi, Mia. (RB)	794	139	5.7	725	127	5.7	69	12	5.8
16)	Bell, Pit. (RB)	793	145	5.5	433	100	4.3	360	45	8.0
17)	Hilton, Ind. (WR)	791	52	15.2	0	0	---	791	52	15.2
18)	Crowell, Cle. (RB)	785	142	5.5	551	121	4.6	234	21	11.1
19)	*Howard, Chi. (RB)	782	132	5.9	605	114	5.3	177	18	9.8
20)	Beckham, NY-G (WR)	773	54	14.3	0	0	---	773	54	14.3
21)	Ingram, N.O. (RB)	727	141	5.2	547	115	4.8	180	26	6.9
22)	Gore, Ind. (RB)	722	169	4.3	592	145	4.1	130	24	5.4
23t)	Diggs, Min. (WR)	720	64	11.3	10	3	3.3	710	61	11.6
23t)	Ty. Williams, S.D. (WR)	720	43	16.7	0	0	---	720	43	16.7
25)	Gurley, L.A. (RB)	717	193	3.7	515	167	3.1	202	26	7.8
26)	Cooks, N.O. (WR)	713	47	15.2	19	3	6.3	694	44	15.8
27)	Olsen, Car. (TE)	712	50	14.2	0	0	---	712	50	14.2
28)	Blount, N.E. (RB)	709	188	3.8	678	182	3.7	31	6	5.2
29)	Britt, L.A. (WR)	693	44	15.8	0	0	---	693	44	15.8
30t)	Fitzgerald, Ariz (WR)	692	70	9.9	5	2	2.5	687	68	10.1
30t)	Wallace, Bal. (WR)	692	46	15.0	19	3	6.3	673	43	15.7
32)	Thomas, Den. (WR)	678	55	12.3	0	0	---	678	55	12.3
33)	Landry, Mia. (WR)	676	58	11.7	18	3	6.0	658	55	12.0
34)	Sanders, Den. (WR)	668	54	12.4	0	0	---	668	54	12.4
35)	M. Jones, Det. (WR)	664	38	17.5	3	1	3.0	661	37	17.9
36)	Pryor, Cle. (WR)	648	59	11.0	21	8	2.6	627	51	12.3
37)	Nelson, G.B. (WR)	635	50	12.7	0	0	---	635	50	12.7
38)	Jeffery, Chi. (WR)	630	40	15.8	0	0	---	630	40	15.8
39)	Benjamin, Car. (WR)	627	43	14.6	0	0	---	627	43	14.6
40)	Baldwin, Sea. (WR)	625	51	12.3	-4	1	-4.0	629	50	12.6
41)	Hill, Cin. (RB)	622	126	4.9	561	119	4.7	61	7	8.7
42)	Adams, G.B. (WR)	621	50	12.4	0	0	---	621	50	12.4
43)	*Thomas, N.O. (WR)	613	51	12.0	0	0	---	613	51	12.0
44)	Bernard, Cin. (RB)	612	118	5.2	316	84	3.8	296	34	8.7
45)	Sproles, Phi. (RB)	602	94	6.4	304	61	5.0	298	33	9.0
46)	B. Marshall, NY-J (WR)	601	43	14.0	0	0	---	601	43	14.0
47)	Crabtree, Oak. (WR)	596	49	12.2	0	0	---	596	49	12.2
48)	Graham, Sea. (TE)	593	42	14.1	0	0	---	593	42	14.1
49)	West, Bal. (RB)	587	144	4.1	510	132	3.9	77	12	6.4
50)	D. Johnson, Cle. (RB)	585	88	6.6	247	49	5.0	338	39	8.7

WEEK 10 / THROUGH MONDAY, NOVEMBER 14, 2016**NFL / LEADERS IN FIRST DOWNS**

Rank	Player, Team	Rush	Rec	Tot
1)	Gordon, S.D. (RB)	48	18	66
2)	*Elliott, Dal. (RB)	58	7	65
3)	Murray, Ten. (RB)	45	14	59
4)	D. Johnson, Ariz (RB)	39	19	58
5)	Freeman, Atl. (RB)	38	12	50
6)	Evans, T.B. (WR)	0	49	49
7)	J. Jones, Atl. (WR)	0	47	47
8t)	Brown, Pit. (WR)	1	42	43
8t)	Ware, K.C. (RB)	32	11	43
10)	Gore, Ind. (RB)	35	7	42
11)	Green, Cin. (WR)	0	41	41
12t)	Ajayi, Mia. (RB)	36	4	40
12t)	Blount, N.E. (RB)	39	1	40
12t)	Fitzgerald, Ariz (WR)	0	40	40
12t)	*Howard, Chi. (RB)	33	7	40
16t)	Diggs, Min. (WR)	1	38	39
16t)	L. Miller, Hou. (RB)	34	5	39
18t)	Bell, Pit. (RB)	19	19	38
18t)	Crowell, Cle. (RB)	27	11	38
18t)	Forte, NY-J (RB)	31	7	38
18t)	Gurley, L.A. (RB)	28	10	38
22)	McCoy, Buf. (RB)	29	8	37
23t)	Ingram, N.O. (RB)	24	12	36
23t)	Pryor, Cle. (WR)	2	34	36
23t)	A. Robinson, Jac. (WR)	0	36	36
26t)	Beckham, NY-G (WR)	0	35	35
26t)	Cooper, Oak. (WR)	0	35	35
26t)	Crabtree, Oak. (WR)	0	35	35
26t)	Olsen, Car. (TE)	0	35	35
26t)	Sanders, Den. (WR)	0	35	35
31t)	Hilton, Ind. (WR)	0	34	34
31t)	Nelson, G.B. (WR)	0	34	34
33t)	Benjamin, Car. (WR)	0	33	33
33t)	Britt, L.A. (WR)	0	33	33
35t)	Jones, Was. (RB)	28	4	32
35t)	Landry, Mia. (WR)	1	31	32
35t)	Murray, Oak. (RB)	26	6	32
35t)	Thomas, Den. (WR)	0	32	32
39t)	Cobb, G.B. (WR)	4	27	31
39t)	Hopkins, Hou. (WR)	0	31	31
39t)	Jeffery, Chi. (WR)	0	31	31
39t)	B. Marshall, NY-J (WR)	0	31	31
39t)	Snead, N.O. (WR)	0	31	31
39t)	*Thomas, N.O. (WR)	0	31	31
39t)	Wallace, Bal. (WR)	1	30	31
39t)	Ty. Williams, S.D. (WR)	0	31	31
47t)	Adams, G.B. (WR)	0	30	30
47t)	Baldwin, Sea. (WR)	0	30	30
47t)	Beasley, Dal. (WR)	0	30	30
47t)	Garcon, Was. (WR)	0	30	30
47t)	Graham, Sea. (TE)	0	30	30
47t)	Michael, Sea. (RB)	27	3	30
47t)	Powell, NY-J (RB)	15	15	30

WEEK 10 / THROUGH MONDAY, NOVEMBER 14, 2016**NFL / LEADING PUNTERS**

Rank	Player, Team	No	Yards	Lg	Avg	TB	Blk	Dwn	OB	Opp Ret	In Yds	Net 20	Avg
1)	McAfee, Ind.	37	1881	74	50.8	8	0	3	6	13	132	11	42.9
2)	Martin, Det.	34	1693	63	49.8	1	0	2	3	20	130	11	45.4
3)	Morstead, N.O.	34	1686	66	49.6	3	0	5	4	18	141	14	43.7
4)	Lee, Car.	36	1769	76	49.1	4	0	7	1	17	236	18	40.4
5)	King, Oak.	44	2130	72	48.4	3	0	9	7	18	233	21	41.8
6)	Lechler, Hou.	41	1978	62	48.2	1	0	1	5	28	325	16	39.8
7)	Wing, NY-G	47	2231	63	47.5	5	0	8	7	19	259	12	39.8
8)	Nortman, Jac.	40	1893	78	47.3	5	0	10	2	17	206	11	39.7
9)	Bosher, Atl.	26	1220	68	46.9	1	0	4	0	10	114	14	41.8
10)	Koch, Bal.	50	2343	68	46.9	3	0	5	10	25	296	20	39.7
11)	C. Jones, Dal.	27	1262	63	46.7	3	0	1	4	12	148	10	39.0
12)	Hekker, L.A.	50	2331	78	46.6	1	0	6	4	18	85	28	44.5
13)	Darr, Mia.	45	2091	66	46.5	3	0	5	3	20	201	16	40.7
14)	Anger, T.B.	46	2129	59	46.3	3	0	3	3	18	90	21	43.0
15)	Berry, Pit.	43	1979	63	46.0	1	1	7	7	18	185	17	40.3
16)	*Dixon, Den.	48	2209	68	46.0	3	0	6	2	24	149	14	41.7
17)	Colquitt, K.C.	45	2067	64	45.9	5	0	4	3	19	107	21	41.3
18)	Huber, Cin.	44	2012	61	45.7	4	0	5	3	23	205	13	39.3
19)	Colquitt, Cle.	51	2314	65	45.4	2	0	5	3	24	199	13	40.7
20)	Ryan, Sea.	42	1904	62	45.3	3	1	5	2	19	132	16	39.8
21)	Pinion, S.F.	52	2354	65	45.3	2	0	7	1	23	230	16	40.1
22)	D. Jones, Phi.	38	1718	72	45.2	4	0	9	2	11	128	12	39.7
23)	Kern, Ten.	45	2032	71	45.2	2	0	5	1	24	291	18	37.8
24)	Schum, G.B.	28	1257	65	44.9	2	0	2	6	10	90	6	40.3
25)	*Kaser, S.D.	36	1616	62	44.9	3	0	4	3	19	91	13	40.7
26)	Way, Was.	25	1109	61	44.4	4	0	3	3	12	86	9	37.7
27)	Allen, N.E.	37	1632	57	44.1	2	0	7	3	12	69	13	41.2
28)	O'Donnell, Chi.	42	1820	53	43.3	2	0	3	2	13	181	16	38.1
29)	Locke, Min.	48	2073	71	43.2	3	0	11	0	13	95	23	40.0
30)	*Edwards, NY-J	48	2061	59	42.9	2	0	7	5	23	208	15	37.8
31)	Schmidt, Buf.	41	1745	58	42.6	2	0	4	12	19	98	14	39.2
32)	Quigley, Ariz	34	1416	55	41.6	2	1	5	1	8	75	13	37.2

NFL / LEADING PUNTERS, NET AVERAGE

Rank	Player, Team	No	Yards	Lg	Avg	TB	Blk	Dwn	OB	Opp Ret	In Yds	Net 20	Avg
1)	Martin, Det.	34	1693	63	49.8	1	0	2	3	20	130	11	45.4
2)	Hekker, L.A.	50	2331	78	46.6	1	0	6	4	18	85	28	44.5
3)	Morstead, N.O.	34	1686	66	49.6	3	0	5	4	18	141	14	43.7
4)	Anger, T.B.	46	2129	59	46.3	3	0	3	3	18	90	21	43.0
5)	McAfee, Ind.	37	1881	74	50.8	8	0	3	6	13	132	11	42.9
6)	Bosher, Atl.	26	1220	68	46.9	1	0	4	0	10	114	14	41.8
7)	King, Oak.	44	2130	72	48.4	3	0	9	7	18	233	21	41.8
8)	*Dixon, Den.	48	2209	68	46.0	3	0	6	2	24	149	14	41.7
9)	Colquitt, K.C.	45	2067	64	45.9	5	0	4	3	19	107	21	41.3
10)	Allen, N.E.	37	1632	57	44.1	2	0	7	3	12	69	13	41.2
11)	*Kaser, S.D.	36	1616	62	44.9	3	0	4	3	19	91	13	40.7
12)	Colquitt, Cle.	51	2314	65	45.4	2	0	5	3	24	199	13	40.7
13)	Darr, Mia.	45	2091	66	46.5	3	0	5	3	20	201	16	40.7
14)	Lee, Car.	36	1769	76	49.1	4	0	7	1	17	236	18	40.4
15)	Berry, Pit.	43	1979	63	46.0	1	1	7	7	18	185	17	40.3
16)	Schum, G.B.	28	1257	65	44.9	2	0	2	6	10	90	6	40.3
17)	Pinion, S.F.	52	2354	65	45.3	2	0	7	1	23	230	16	40.1
18)	Locke, Min.	48	2073	71	43.2	3	0	11	0	13	95	23	40.0
19)	Wing, NY-G	47	2231	63	47.5	5	0	8	7	19	259	12	39.8
20)	Lechler, Hou.	41	1978	62	48.2	1	0	1	5	28	325	16	39.8
21)	Ryan, Sea.	42	1904	62	45.3	3	1	5	2	19	132	16	39.8
22)	Koch, Bal.	50	2343	68	46.9	3	0	5	10	25	296	20	39.7
23)	D. Jones, Phi.	38	1718	72	45.2	4	0	9	2	11	128	12	39.7
24)	Nortman, Jac.	40	1893	78	47.3	5	0	10	2	17	206	11	39.7
25)	Huber, Cin.	44	2012	61	45.7	4	0	5	3	23	205	13	39.3
26)	Schmidt, Buf.	41	1745	58	42.6	2	0	4	12	19	98	14	39.2
27)	C. Jones, Dal.	27	1262	63	46.7	3	0	1	4	12	148	10	39.0
28)	O'Donnell, Chi.	42	1820	53	43.3	2	0	3	2	13	181	16	38.1
29)	Kern, Ten.	45	2032	71	45.2	2	0	5	1	24	291	18	37.8
30)	*Edwards, NY-J	48	2061	59	42.9	2	0	7	5	23	208	15	37.8
31)	Way, Was.	25	1109	61	44.4	4	0	3	3	12	86	9	37.7
32)	Quigley, Ariz	34	1416	55	41.6	2	1	5	1	8	75	13	37.2

WEEK 10 / THROUGH MONDAY, NOVEMBER 14, 2016**NFL / PUNT RETURN LEADERS**

Rank	Player, Team	Ret	FC	Yards	Avg	Long	TD
1)	Crowder, Was.	14	9	236	16.9	85t	1
2)	*Hill, K.C.	21	5	327	15.6	50	0
3)	Sproles, Phi.	14	10	197	14.1	66	0
4)	Sherels, Min.	14	8	192	13.7	79t	2
5)	Weems, Atl.	15	11	176	11.7	73	0
6)	*Ervin, Hou.	20	17	214	10.7	57	0
7)	*Richard, Oak.	21	2	216	10.3	47	0
8)	Norwood, Den.	18	11	185	10.3	17	0
9)	Tate, Buf.	13	7	132	10.2	31	0
10)	Royal, Chi.	15	10	150	10.0	65t	1
11)	Lockett, Sea.	18	13	177	9.8	62	0
12)	Whitehead, Dal.	15	3	142	9.5	39	0
13)	Austin, L.A.	24	11	222	9.3	47	0
14)	Kerley, S.F.	13	19	120	9.2	26	0
15)	Humphries, T.B.	15	16	138	9.2	25	0
16)	*Grant, Mia.	15	1	135	9.0	74t	1
17)	Mariani, Ten.	21	10	149	7.1	17	0
18)	*Erickson, Cin.	14	13	99	7.1	18	0
19)	Greene, Jac.	17	2	117	6.9	42	0
20)	Hester, Bal.	17	11	116	6.8	20	0
21)	Harris, NY-G	13	7	88	6.8	17	0
22)	Ginn, Car.	17	15	103	6.1	16	0
23)	Jo. Brown, Ariz	13	11	77	5.9	19	0
24)	*J. Marshall, NY-J	13	12	76	5.8	16	0

NFL / KICKOFF RETURN LEADERS

Rank	Player, Team	Ret	Yards	Avg	Long	TD
1)	Hester, Bal.	12	329	27.4	60	0
2)	Lockett, Sea.	12	326	27.2	43	0
3)	Patterson, Min.	14	376	26.9	61	0
4)	*Grant, Mia.	12	306	25.5	45	0
5)	Harris, NY-G	13	325	25.0	44	0
6)	Mariani, Ten.	15	355	23.7	37	0
7)	Weems, Atl.	15	351	23.4	42	0
8)	Tate, Buf.	12	276	23.0	45	0
9)	Roberts, Det.	20	432	21.6	42	0
10)	C. Grant, Jac.	12	256	21.3	32	0
11)	Ginn, Car.	16	335	20.9	59	0
12)	*Ervin, Hou.	13	263	20.2	33	0
13)	Thompson, Chi.	18	358	19.9	32	0

WEEK 10 / THROUGH MONDAY, NOVEMBER 14, 2016**NFL / LEADERS IN INTERCEPTIONS**

Rank	Player, Team	Int	Yards	Avg	Long	TD
1t)	Hayward, S.D.	5	99	19.8	31	1
1t)	Peters, K.C.	5	47	9.4	28	0
3)	Collins, NY-G	4	69	17.3	44t	1
4t)	Cooper, Ariz	3	95	31.7	60t	1
4t)	Talib, Den.	3	86	28.7	46t	1
4t)	Nelson, Oak.	3	59	19.7	40	0
4t)	Sherman, Sea.	3	37	12.3	31	0
4t)	Stewart, Den.	3	36	12.0	25	0
4t)	Mosley, Bal.	3	12	4.0	12	0
4t)	Haden, Cle.	3	9	3.0	9	0
4t)	McLeod, Phi.	3	5	1.7	5	0
4t)	Cox, Ten.	3	3	1.0	3	0
13t)	*D. Jones, Atl.	2	132	66.0	90t	1
13t)	Gilmore, Buf.	2	48	24.0	34	0
13t)	Sorensen, K.C.	2	48	24.0	48t	1
13t)	Robey-Coleman, Buf.	2	44	22.0	41t	1
13t)	Berry, K.C.	2	42	21.0	42t	1
13t)	Alford, Atl.	2	34	17.0	30t	1
13t)	Collins, N.E.-Cle.	2	31	15.5	18	0
13t)	Rhodes, Min.	2	29	14.5	29	0
13t)	Porter, Chi.	2	28	14.0	25	0
13t)	*Boddy-Calhoun, Cle.	2	27	13.5	27t	1
13t)	Hodges, S.F.	2	27	13.5	21	0
13t)	S. Smith, Oak.	2	27	13.5	27	0
13t)	Jenkins, NY-G	2	26	13.0	23	0
13t)	Taylor, Cle.	2	26	13.0	29	0
13t)	Gilchrist, NY-J	2	25	12.5	25	0
13t)	Peterson, Ariz	2	25	12.5	25	0
13t)	Weddle, Bal.	2	25	12.5	25	0
13t)	*Young, Bal.	2	22	11.0	16	0
13t)	Kirkpatrick, Cin.	2	21	10.5	21	0
13t)	Clinton-Dix, G.B.	2	20	10.0	20	0
13t)	Butler, Ind.	2	19	9.5	19	0
13t)	Sendejo, Min.	2	18	9.0	16	0
13t)	Abdul-Quddus, Mia.	2	16	8.0	9	0
13t)	Church, Dal.	2	14	7.0	14	0
13t)	M. Williams, NY-J	2	14	7.0	14	0
13t)	Swearinger, Ariz	2	12	6.0	12	0
13t)	Barron, L.A.	2	8	4.0	7	0
13t)	Moore, N.O.	2	8	4.0	8	0
13t)	McCourty, Ten.	2	7	3.5	6	0
13t)	Thomas, Sea.	2	5	2.5	5	0
13t)	Davis, Car.	2	4	2.0	4	0
13t)	Waynes, Min.	2	4	2.0	4	0
13t)	Hicks, Phi.	2	3	1.5	3	0
13t)	Grimes, T.B.	2	1	0.5	1	0
13t)	Amerson, Oak.	2	0	0.0	0	0
13t)	Iloka, Cin.	2	0	0.0	0	0
13t)	Lippett, Mia.	2	0	0.0	0	0
13t)	Rodgers-Cromarti, NY-G	2	0	0.0	0	0

WEEK 10 / THROUGH MONDAY, NOVEMBER 14, 2016**NFL / LEADERS IN SACKS**

Rank	Player, Team	Sacks
1t)	Alexander, Buf. (LB)	10.0
1t)	Ford, K.C. (LB)	10.0
3t)	Beasley, Atl. (LB)	9.5
3t)	Miller, Den. (LB)	9.5
5t)	Avril, Sea. (DE)	9.0
5t)	Orakpo, Ten. (LB)	9.0
7)	Clark, Sea. (DE)	7.5
8t)	Hyder, Det. (DE)	7.0
8t)	Jones, Ariz (LB)	7.0
8t)	Kerrigan, Was. (LB)	7.0
8t)	Mack, Oak. (DE)	7.0
8t)	Murphy, Was. (DE)	7.0
8t)	Wake, Mia. (DE)	7.0
8t)	Walden, Ind. (LB)	7.0
15t)	Morgan, Ten. (LB)	6.5
15t)	Young, Chi. (LB)	6.5
17t)	M. Golden, Ariz (LB)	6.0
17t)	Griffen, Min. (DE)	6.0
17t)	Ingram, S.D. (LB)	6.0
17t)	Perry, G.B. (LB)	6.0
17t)	Suggs, Bal. (LB)	6.0
17t)	L. Williams, NY-J (DT)	6.0
23t)	Donald, L.A. (DT)	5.0
23t)	Dunlap, Cin. (DE)	5.0
23t)	*Floyd, Chi. (LB)	5.0
23t)	Graham, Phi. (DE)	5.0
23t)	Hughes, Buf. (LB)	5.0
23t)	Hunter, Min. (DE)	5.0
23t)	Jernigan, Bal. (DE)	5.0
23t)	Suh, Mia. (DT)	5.0
31t)	Addison, Car. (DE)	4.5
31t)	Atkins, Cin. (DT)	4.5
31t)	Clayborn, Atl. (DE)	4.5
31t)	Fairley, N.O. (DT)	4.5
31t)	McCoy, T.B. (DT)	4.5
31t)	Mercilus, Hou. (LB)	4.5
31t)	Wolfe, Den. (DE)	4.5
38t)	Barwin, Phi. (DE)	4.0
38t)	*Bosa, S.D. (DE)	4.0
38t)	Cox, Phi. (DT)	4.0
38t)	Flowers, N.E. (DE)	4.0
38t)	Hicks, Chi. (DE)	4.0
38t)	Jordan, N.O. (DE)	4.0
38t)	Lotulelei, Car. (DT)	4.0
38t)	*Ngakoue, Jac. (DE)	4.0
38t)	Ray, Den. (LB)	4.0
38t)	Robison, Min. (DE)	4.0
38t)	*N. Spence, T.B. (DE)	4.0
49t)	Branch, Mia. (DE)	3.5
49t)	T. Crawford, Dal. (DE)	3.5
49t)	McLendon, NY-J (DT)	3.5
49t)	Peppers, G.B. (LB)	3.5
49t)	Sheard, N.E. (DE)	3.5
49t)	Simon, Hou. (LB)	3.5
49t)	P. Smith, Was. (LB)	3.5
49t)	Taylor, Det. (DE)	3.5
49t)	K. Williams, Buf. (DE)	3.5

WEEK 10 / THROUGH MONDAY, NOVEMBER 14, 2016**NFL / FUMBLE RECOVERIES**

Rank	Player, Team	TotRec	OffRec	DefRec
1)	*Wentz, Phi.	5	5	0
2t)	Cousins, Was.	4	4	0
2t)	Palmer, Ariz	4	4	0
4t)	Fitzpatrick, NY-J	3	3	0
4t)	Ivory, Jac.	3	3	0
4t)	Keenum, L.A.	3	3	0
4t)	Luck, Ind.	3	3	0
4t)	Peters, K.C.	3	0	3
4t)	Roethlisberger, Pit.	3	3	0
4t)	Sproles, Phi.	3	3	0
4t)	Taylor, Buf.	3	3	0
4t)	Watford, Ariz	3	3	0
4t)	Winston, T.B.	3	3	0
14t)	Alonso, Mia.	2	0	2
14t)	Bell, Pit.	2	2	0
14t)	*Booker, Den.	2	2	0
14t)	P. Brown, Buf.	2	0	2
14t)	*Buckner, S.F.	2	0	2
14t)	T. Crawford, Dal.	2	0	2
14t)	Cunningham, L.A.	2	2	0
14t)	Cutler, Chi.	2	2	0
14t)	Dalton, Cin.	2	2	0
14t)	*Garnett, S.F.	2	2	0
14t)	Glowinski, Sea.	2	2	0
14t)	Thompson, Car.	2	0	2
14t)	Hester, Bal.	2	2	0
14t)	Hoyer, Chi.	2	2	0
14t)	Humphries, T.B.	2	2	0
14t)	D. Jackson, Ind.	2	0	2
14t)	Jefferson, Ariz	2	0	2
14t)	Jones, Ariz	2	0	2
14t)	*C. Jones, N.E.	2	2	0
14t)	Jones, Was.	2	2	0
14t)	Keo, Den.-N.O.	2	0	2
14t)	*Kessler, Cle.	2	2	0
14t)	*Louis, Cle.	2	2	0
14t)	*J. Marshall, NY-J	2	2	0
14t)	McCown, Cle.	2	2	0
14t)	Mercilus, Hou.	2	0	2
14t)	L. Miller, Hou.	2	2	0
14t)	Nelson, Oak.	2	0	2
14t)	Orr, Bal.	2	0	2
14t)	Osweiler, Hou.	2	2	0
14t)	*Poole, Atl.	2	0	2
14t)	*Prescott, Dal.	2	2	0
14t)	Rivers, S.D.	2	2	0
14t)	Ryan, Sea.	2	2	0
14t)	Ryan, Atl.	2	2	0
14t)	Sendejo, Min.	2	0	2
14t)	*Sims, Ten.	2	0	2
14t)	A. Smith, K.C.	2	2	0
14t)	H. Smith, Min.	2	1	1
14t)	Stupar, N.O.	2	0	2
14t)	Thielen, Min.	2	2	0
14t)	*Thomas, N.O.	2	2	0
14t)	Ward, Den.	2	0	2
14t)	Whitehead, Dal.	2	2	0

WEEK 10 / THROUGH MONDAY, NOVEMBER 14, 2016**NFL / OFFENSIVE FUMBLE RECOVERIES**

Rank	Player, Team	Ret	Yards	Avg	Long	TD
1)	*Wentz, Phi.	5	0	0.0	0	0
2t)	Cousins, Was.	4	0	0.0	0	0
2t)	Palmer, Ariz	4	0	0.0	0	0
4t)	Fitzpatrick, NY-J	3	0	0.0	0	0
4t)	Ivory, Jac.	3	0	0.0	0	0
4t)	Keenum, L.A.	3	0	0.0	0	0
4t)	Roethlisberger, Pit.	3	0	0.0	0	0
4t)	Sproles, Phi.	3	0	0.0	0	0
4t)	Watford, Ariz	3	0	0.0	0	0
4t)	Winston, T.B.	3	0	0.0	0	0
4t)	Luck, Ind.	3	-1	-0.3	0	0
4t)	Taylor, Buf.	3	-3	-1.0	0	0
13t)	*Thomas, N.O.	2	10	5.0	10	0
13t)	Bell, Pit.	2	4	2.0	4	0
13t)	*Louis, Cle.	2	1	0.5	1	0
13t)	*Booker, Den.	2	0	0.0	0	0
13t)	Cunningham, L.A.	2	0	0.0	0	0
13t)	Cutler, Chi.	2	0	0.0	0	0
13t)	Dalton, Cin.	2	0	0.0	0	0
13t)	*Garnett, S.F.	2	0	0.0	0	0
13t)	Glowinski, Sea.	2	0	0.0	0	0
13t)	Hester, Bal.	2	0	0.0	0	0
13t)	Hoyer, Chi.	2	0	0.0	0	0
13t)	Humphries, T.B.	2	0	0.0	0	0
13t)	*C. Jones, N.E.	2	0	0.0	0	0
13t)	Jones, Was.	2	0	0.0	0	0
13t)	*Kessler, Cle.	2	0	0.0	0	0
13t)	*J. Marshall, NY-J	2	0	0.0	0	0
13t)	McCown, Cle.	2	0	0.0	0	0
13t)	L. Miller, Hou.	2	0	0.0	0	0
13t)	Osweiler, Hou.	2	0	0.0	0	0
13t)	*Prescott, Dal.	2	0	0.0	0	0
13t)	Rivers, S.D.	2	0	0.0	0	0
13t)	Ryan, Sea.	2	0	0.0	0	0
13t)	Ryan, Atl.	2	0	0.0	0	0
13t)	A. Smith, K.C.	2	0	0.0	0	0
13t)	Thielen, Min.	2	0	0.0	0	0
13t)	Whitehead, Dal.	2	0	0.0	0	0

NFL / DEFENSIVE FUMBLE RECOVERIES

Rank	Player, Team	Ret	Yards	Avg	Long	TD
1)	Peters, K.C.	3	31	10.3	21	0
2t)	*Poole, Atl.	2	10	5.0	10	0
2t)	Thompson, Car.	2	9	4.5	9t	1
2t)	Mercilus, Hou.	2	7	3.5	5	0
2t)	Sendejo, Min.	2	5	2.5	3	0
2t)	Alonso, Mia.	2	2	1.0	2	0
2t)	P. Brown, Buf.	2	0	0.0	0	0
2t)	*Buckner, S.F.	2	0	0.0	0	0
2t)	T. Crawford, Dal.	2	0	0.0	0	0
2t)	D. Jackson, Ind.	2	0	0.0	0	0
2t)	Jefferson, Ariz	2	0	0.0	0	0
2t)	Jones, Ariz	2	0	0.0	0	0
2t)	Keo, Den.-N.O.	2	0	0.0	0	0
2t)	Nelson, Oak.	2	0	0.0	0	0
2t)	Orr, Bal.	2	0	0.0	0	0
2t)	*Sims, Ten.	2	0	0.0	0	0
2t)	Stupar, N.O.	2	0	0.0	0	0
2t)	Ward, Den.	2	0	0.0	0	0

WEEK 10 / THROUGH MONDAY, NOVEMBER 14, 2016

Team/Offense Rank (Within League)

	BAL	BUF	CIN	CLE	DEN	HOU	IND	JAX	KC	MIA	NE	NYJ	OAK	PIT	SD	TEN	ARI	ATL	CAR	CHI	DAL	DET	GB	LA	MIN	NO	NYG	PHI	SF	SEA	TB	WAS	
	25	18	8t	28	27	30	13	19	26	22	8t	24	5	11	10	6	7	2	12	16	3	23	15	31	32	1	21	17	29	20	14	4	
	30	15	10	21	27	32	18	25	24	8	6	22	7	11	12	5	19	1	17	9	2	13	20	28	31	4	16	23	29	14	26	3	
	28	2	10	22	24	5	23	26	20	6	13	9	4	25	18	3	14	15	11	21	1	27	19	29	32	16	31	8	7	30	17	12	
	28	1	13	6	27	11	18	15	17	4	25	10	3	20	24	2	16	12	22	7	5	23	8	30	32	21	29	14	19	31	26	9	
	20	31	10	27	24	32	12	13	22	28	8	29	6	4	5	21	7	2	15	19	17	18	14	25	23	1	9	26	30	11	16	3	
	31	29	9	27	22	32	17	28	24	10	2	25	11	13	8	6	21	1	16	15	3	12	26	23	18	4	14	19	30	7	20	5	
	19	7	8	29	18	23	16	27	5	21	1	32	4	17	28	20	22	9	30	13	3	10	14	31	2	12	25t	11	24	6	25t	15	
	9	30	31	29	25	8	32	10	18	27	20	14	1	5	19	6	23	21	22	11	7	17	12	24	28	3	4	15	26	13	16	2	
	20	17t	11	30	21	28t	9t	14	23	31	12t	25	8	17t	5	15	22	21	22	11	7	16	6	32	28t	1	22	19	27	26	9t	3	
	30	14	28	23	18	15	11	27	29	25	2	19	21	13	8	3	4	7	12t	24	2	16	5	22	16	1	26	32	24	20	10	6	
	24t	11	5	12t	6t	30	12t	18	4	32	12t	12t	10	24t	26t	26t	9	6t	31	1	1	2	22t	22t	12t	3	19	8	21	12t	20	29	
	27	16	29	30	12	5	25	26	2	15	21	32	9	10	22	23	31	7	28	13	17	4	8	18	6	14	24	3	20	11	19	1	
	3	24t	5	30	14	28	4	19	20	2	23	6	22	15	29	18	26	11	21	27	9	17	13	10	8	31	7	1	24t	16	32	12	
	9	31	17	18	14	6	1	8	16	12	27	30	5	22	24	21	32	15	4	28	10	2	23	11	29	3	7	20	19	26	13	25	
	21	26	25	12	7	19	5	23	8	13	10	30	6	14	11	29	32	9	24	28	27	1	15	2	17	3	18	22	16	20	4	31	
	24t	9	22t	30	14	29	7	27	17t	19	6	28	5	15	3	8	20	1	12	31	4	17t	11	32	26	2	24t	10	22t	21	13	16	
	1t	28	25	30	12t	22	1t	18	11	19t	19t	10	29	31	6	14	24	5	23	19t	8t	17	8t	12t	26	27	4	15	3	7	32	16	

Opponent/Defense Rank (Within League)

	BAL	BUF	CIN	CLE	DEN	HOU	IND	JAX	KC	MIA	NE	NYJ	OAK	PIT	SD	TEN	ARI	ATL	CAR	CHI	DAL	DET	GB	LA	MIN	NO	NYG	PHI	SF	SEA	TB	WAS	
	1	14	24	31	5	4	30	8	22	20	18	13	28	25	19	17	2	26	15	11	12	23	10	7	3	29	16	6	32	9	27	21	
	2	19	24	30	3	8	31	5	16	12	13	14	32	28	17	21	1	18	15	10	20	25	22	7	4	29	9	11	27	6	26	23	
	1	20	24	31	28	26	22	29	27	30	14	5	21	15	6	8	12	16	2	11	3	18	4	17	10	19	7	13	32	9	25	23	
	1	12	26	27	23	22	29	16	30	25	13	4	31	21	9	18	8	17	2	7	11	20	6	10	14	15	5	24	32	3	19	28	
	5	11	17	27	1	3	31	4	13	9	19	20	30	28	26	24	2	29	25	12	21	18	16	8	6	32	22	7	14	10	23	15	
	5	24	21	32	1	6	26	4	11	13	14	22	31	28	19	17	2	15	20	12	18	25	27	7	3	30	9	8	23	10	29	16	
	2	17	8	14	6	27	32	31	1	7	26	22	11	29	9	18	4	25	10	23	30	28	12	24	3	21	13	5	15	16	19	20	
	12	1	21	28	3	15	25	22	18	11	29	20	30	31	27	10	6	19	5	9	17	16	7	26	13	24	32	4	23	2	14	8	
	1	21t	21t	30	7	3	31	9	14	21t	20	10t	17	10t	15t	15t	2	32	8	18t	24t	26	6	13	5	27	10t	4	29	18t	24t	28	
	1	12t	19	32	9	8	23	25	26	2t	22	16	2t	11	18	10	6	28	7	14	20	31	12t	21	17	24	15	5	30	27	4	29	
	28	4	5	26	10	1	15t	15t	13	15t	6	3	7t	14	24	15t	15t	25	29	32	15t	15t	27	31	2	11t	15t	9	7t	11t	30	15t	
	25	4	14	13	7	23	19	26	5	18	6	16	29	20	2	27	21	22	30	32	28	8	15	1	11	12	31	24	17	9	3	10	
	9	12	21	22	1	15	13	2	30	7	8	27	14	18	20	28	6	16	3	19	23	11	32	10	29	26	25	4	5	17	24	31	
	7	3	17t	17t	32	14	30	24	13	2	8	9	20	4	19	27	11	31	26	29	5t	12	10	16	23	25	22	21	15	1	5t	28	
	19	4	22	21	30	8	32	28	1	3	10	29	9	6	23	18	24	25	31	27	7	5	17	14	12	13	26	15	20	2	16	11	
	3t	13	18	31	9	12	29	25	7	14t	6	20	21	14t	27	22	3t	28	23	19	8	14t	24	10	1	30	11	3t	32	2	26	17	
	1	29t	8	3	21t	29t	18	28	2	13	4	29t	16	19t	9t	21t	23	9t	6	27	14t	7	29t	9t	24t	26	24t	9t	17	5	14t	19t	