





REGULAR SEASON WEEK EIGHT MINNESOTA VIKINGS AT CHICAGO BEARS SOLDIER FIELD • 10/31/16





# INEWS RELEASE

## **U.S. BANK STADIUM** INÁUGURAL SEASON

9520 VIKING DRIVE, EDEN PRAIRIE, MN 55344 • VIKINGS.COM

## **WEEK 8 - MINNESOTA VIKINGS AT CHICAGO BEARS**

MONDAY, OCTOBER 31, 2016 - SOLDIER FIELD - 7:30 P.M. CT - ESPN

## **2016 VIKINGS SCHEDULE** PRESEASON (4-0)

<u>Date</u>	Opponent	Time (CT)	TV/Result
8/12 (Fri.)	at Cincinnati	6:30 p.m.	W, 17-16
8/18 (Thurs.)	at Seattle	9:00 p.m.	W, 18-11
8/28 (Sun.)	SAN DIEGO	Noon	W, 23-10
9/1 (Thurs.)	LOS ANGELES	7:00 p.m.	W, 27-25

#### **REGULAR SEASON (5-1)**

Wk) Date	Opponent	Time (CT)	TV/Result
1) 9/11 (Sun)	at Tennessee	Noon	W, 25-16
2) 9/18 (Sun)	GREEN BAY	7:30 p.m.	W, 17-14
3) 9/25 (Sun)	at Carolina	Noon	W, 22-10
4) 10/3 (Mon)	NEW YORK GIANTS	7:30 p.m.	W, 24-10
5) 10/9 (Sun)	HOUSTON	Noon	W, 31-13
6) 10/16 (Sun)	BYE WEEK		

6) 10/16 (Sull)	DIEWEEN		
7) 10/23 (Sun)	at Philadelphia	Noon	L, 10-21
8) 10/31 (Mon)	at Chicago	7:30 p.m.	ESPN
9) 11/6 (Sun)	DETROIT	Noon*	FOX
10) 11/13 (Sun)	at Washington	Noon*	FOX
11) 11/20 (Sun)	ARIZONA	Noon*	FOX
12) 11/24 (Thurs)	at Detroit	11:30 a.m.	CBS
13) 12/1 (Thurs)	DALLAS	7:25 p.m.	NBC/NFLN
14) 12/11 (Sun)	at Jacksonville	Noon*	FOX
15) 12/18 (Sun)	INDIANAPOLIS	Noon*	CBS
16) 12/24 (Sat)	at Green Bay	Noon*	FOX
17) 1/1/17 (Sun) *Subject to flex sch All preseason and r KFAN/KTLK (FM 100	eduling egular season games wi	Noon* Il be radio bro	FOX adcast on
IN ANY IN LIN (FINI 100	1.5// (MINI 1 1 3U)		

#### **WEEKLY MEDIA SCHEDULE**

**Tuesday, October 25** 

11:10 a.m. – Open locker room

Wednesday, October 26

No Access - Player's Day Off

Thursday, October 27

11:00 a.m. - Zimmer/Bradford Press Conferences & Open Locker Room

1:00 p.m. – Practice (Filming available at beginning)

Friday, October 28

11:00 a.m. - Coordinators Press Conferences & Open Locker Room

1:00 p.m. – Practice (Filming available at beginning)

Saturday, October 29

11:00 a.m. – Practice (Filming available at beginning)

12:30 p.m. – Zimmer Press Conference & Open Locker Room

Sunday, October 30

No Media Access

Monday, October 31

7:30 p.m. CT – Minnesota Vikings at Chicago Bears on ESPN \*Practice open to media at the beginning Reminder - No tweeting or live streaming from practice field during open

portion of practice

## STAT OF THE WEEK

Minnesota's opponents have totaled a 30.1 passer rating on 3rd down in 2016, the lowest in the NFL by 31.7 rating points. The Vikings have held opponents to 29-of-61 (47.5%), 329 yards, 1 TD and 6 INTs on 3rd downs.

Team	Opp. passer rating-3rd down
1) Minnesota	30.1
2) Oakland	61.8
3) Broncos	67.0

## **GAME SUMMARY**



The Minnesota Vikings (5-1) travel for the 2nd straight week to play the Chicago Bears (1-6) in Week 8. Minnesota is searching for their 2nd win on Monday Night Football this season, which would be the 1st time since 1999 winning multiple games on MNF. The Vikings lost in Week 7 at Philadelphia, 21-10, their 1st regular season loss since Dec. 10, 2015 at Arizona. Minnesota is powered by the NFL's tied for

1st-ranked defense in points allowed, giving up 14.0 points per game, and an offensive unit that hadn't committed a turnover until last week, helping the team lead the NFL with a +11 turnover margin.

The Vikings defense, which ranks 1st in the NFL allowing 279.5 yards per game, has 16 takeaways (9 INTs, 7 FRs), the most in the NFL. The Vikings defense has held opponents to a leaguelow 63.7 passer rating. Minnesota is the only team in the NFL to have 4 players with 3+ sacks - DE Everson Griffen (4.0), DE Danielle Hunter (4.0), DE Brian Robison (4.0) and DT Linval Joseph (3.0). Minnesota is also 1 of 4 teams (ARI, NYG, OAK) to have 3 players with multiple INTs - CB Xavier Rhodes, S Andrew Sendejo and CB Trae Waynes have all set a new a career high with 2 INTs in 2016.

Vikings QB Sam Bradford, who has started 5 games (4-1) since being acquired via trade from Philadelphia on Sept. 3, is 8th in the NFL with a 100.3 passer rating. Bradford has thrown 7 TDs and 1 INTs on 112-of-166 passing (67.5 %, 8th in NFL). WR **Cordarrelle Patterson** has caught 11 passes for 106 yards and 2 TDs the last 2 games, marking the 1st time since Dec. 15, 2013 he has caught TD passes in consecutive games.

## **BROADCAST COVERAGE**

#### NATIONAL TELEVISION: ESPN

Play-by-Play: Sean McDonough Analyst: Jon Gruden Sideline: Lisa Salters

#### **NATIONAL RADIO: WESTWOOD ONE SPORTS**

Play-by-Play: Kevin Harlan Analyst: Kurt Warner Sideline Reporter: Hub Arkush

## LOCAL RADIO: KFAN-FM 100.3/KTLK-AM 1130

Play-by-Play: Paul Allen Analyst: Pete Bercich Sideline Reporter: Greg Coleman and Ben Leber Pre-Game Show: Mike Mussman – 5:30 p.m. CT

KFAN and KTLK serve as the flagship stations for the 72-station, 5-state Vikings Radio Network.







## NORSEMAN NOTABLES

- The Vikings defense has allowed 84 points through the 1st 6 games, the lowest mark for the franchise since allowing 84 points through 6 games in 1988.
- CB Xavier Rhodes has a career-high 2 INTs this season and is 1 of 2 players (Yannick Ngakoue, JAX) to have an INT, FF and TFL in the same game in 2016 after totaling 4 tackles, 1 TFL, 1 FF, 1 INT and 2 passes defensed at Philadelphia (10/23).
- CB Marcus Sherels leads the NFL with 2 PR TDs in 2016 and is 3rd with a 14.6 PR avg. Sherels is the only Viking in team history to return 2 punts for a TD in a single season.
- As a unit, the Vikings defensive linemen have combined for 17.0 sacks (T1st in NFL), 5 FFs (T2nd in NFL), 17 TFLs (T3rd in NFL), 1 INT (T1st in NFL) and 1 safety (T2nd in NFL).
- On passing attempts over 20 yards, the Vikings defense has held opponents to 5-of-22 passing, 0 TDs and recorded 4 INTs for an NFL-low passer rating of 14.6.
- After totaling 26 catches for 291 yards and 3 TDs through 6 games, TE Kyle Rudolph moved into 2nd for receptions in team history by a TE with 208. Rudolph, who caught his 25th career TD in Week 4, is just 3 TDs shy of matching Steve Jordan's Vikings team record for
- WR Adam Thielen recorded his 1st career 100-yard receiving game vs. Houston (10/9), posting career highs in catches (7) and yards (127) while hauling in his 3rd career TD.
- The Vikings have allowed only 18 completions for 3rd down conversions (18/61, 29.5%) in 2016, the lowest in the NFL.
- The Vikings defense has held opponents to 3.9 yards per play on 1st downs in 2016, the lowest in the NFL
- With 4 total takeaways (2 INTs, 2 FRs) S Andrew Sendejo is tied for 2nd most among all players in the NFL. Sendejo's 2 INTs is also tied for 2nd among all S this season.
- DE Danielle Hunter, who was 2nd in the NFL among all rookies with 6.0 sacks last season, has 4.0 sacks through the first 6 games. Hunter, who turned 21 last October 29, is still the 2nd-youngest player on the Vikings roster (Laquon Treadwell).

## **HEAD COACH MIKE ZIMMER**

## **MIKE ZIMMER**



NFL Head Coach: 3rd year Overall NFL Experience: 23rd Year Coaching Experience: 38th Year Overall NFL Record: 23-16 (.589) Regular Season: 23-15 (.605) Postseason: 0-1 (.000) Record with MIN: 23-16 (.589)

Despite being dealt significant injury blows early in the 2016 season, Mike Zimmer is in his 3rd season as Vikings Head Coach in 2016 with a team gaining confidence and a roster full of young talent hungry to build on the foundation that begun in 2014. The team moves into

state-of-the-art U.S. Bank Stadium poised for sustained  $\bar{\text{success}}$ .

Zimmer was hired as the 9th head coach in Vikings history on Jan. 15, 2014. A veteran defensive coordinator, Zimmer enters his 23rd season on an NFL sideline in 2016.

In his 2nd season leading the Vikings in 2015, Zimmer piloted the club to an NFC North title and a Wild Card Playoff berth. The team played clean, smart football down the stretch and won 3 in a row to end the regular season, capturing the division crown at Green Bay and taking the title from the 4-time defending NFC North champs. The Vikings 11-5 mark tied for the 2nd-best record since 2000, gave the Vikings their 1st North crown since 2009, and the club gained valuable playoff experience. Minnesota was the least-penalized team in the NFL with 88 and lowest penalized offense in the NFL, with only 30 on the season.

The 2015 Vikings earned their success with a strong running game and stingy defense. Adrian Peterson led the NFL in rushing for the 3rd time in his career en route to 1st-Team All-Pro and Pro Bowl honors. Teddy Bridgewater continued to grow in his role as a playmaker and engineering the offense, improving throughout his 2nd pro season. The defense improved to #13 in total defense, jumping from the #25 rush defense to #17. The Vikings defense ranked 5th in the NFL by allowing only 18.9 points per game. It marked the 4th time in the past 5 seasons a Zimmer defense ranked in the top 5 in NFL points allowed.

The Vikings rookies made strong contributions for the 2nd straight season. The club was led in tackles by rookie LB Eric Kendricks and in receiving by WR Stefon Diggs. Rookie DE Danielle Hunter ranked 2nd on the team in sacks, and the team tied a franchise record by having 6 rookies start in a game, at Arizona.

The 2014 Vikings turned to Bridgewater to start 12 games of his rookie season, and he responded with a 6-6 record, going 3-2 in his final 5 starts, and set virtually every frachise record for a rookie QB. Defensively, the 2014 Vikings improved from #31 in total defense to #14 in the NFL with a new lineup. The Vikings #7 ranking in the NFL in passing defense was the highest finish since the 1993 season when the club was #6. The Vikings had a 113-point improvement in offensive points allowed from 2013 to 2014, the biggest improvement in the NFL in that span.

In his NFL tenure, Zimmer has been a part of 12 playoff teams and teams that have won 8 Division titles. He coached the Cowboys DBs when Dallas won Super Bowl XXX over Pittsburgh after the 1995 season. From 2009-13, Zimmer's Bengals defenses ranked in the NFL's top 10 in total defense 4 times, climbing to #3 in 2013. From 2011-13, the Bengals ranked #2 in the NFL with 139 sacks (46.3 per season) and allowed 18.8 points per game, ranking #4 in the NFL in points allowed. The 2013 Bengals posted 20 INTs, the 5th-best mark in the NFL.

Zimmer's arrival in Cincinnati for the 2008 season signaled a franchise turnaround on

the defensive side of the ball. The Bengals notched top-10 defensive rankings in 2009, '11, '12 and '13 after only cracking the NFL's top 10 once in 18 seasons prior to Zimmer joining the team. During his tenure, Zimmer coached Geno Atkins as he became one of the top DTs in the NFL, earning consensus All-Pro honors in 2012 and Pro Bowl berths in 2011 and 2012. In 2013, LB Vontaze Burfict continued his rise from an undrafted rookie free agent in 2012 to a Pro Bowler in 2013. Atkins became the 1st Bengals defensive lineman since Tim Krumrie in 1988 to earn a Pro Bowl trip, and Burfict was the 1st Bengals LB to be honored since Jim LeClair in 1976. Over the 2012 and 2013 seasons, the Bengals had 4 different players earn AFC Defensive Player of the Week honors - Michael Johnson, Carlos Dunlap, Atkins and Burfict.

Zimmer led top-10 defenses for Dallas in both a 4-3 and 3-4 scheme. The 2003 Cowboys defense ranked #1 in the NFL with only 253.3 yards per game allowed. During Zimmer's tenure in Dallas as DBs coach (1994-99) and defensive coordinator (2000-06) the team ranked in the top 5 of NFL scoring defense a total of 6 times. The 1995 Cowboys hoisted the Lombardi Trophy in Super Bowl XXX with a win over Pittsburgh, and one of Zimmer's pupils, CB Larry Brown, won the Super Bowl MVP award with a pair of INTs in the game. Brown is 1 of only 3 DBs to earn Super Bowl MVP honors in the history of the game.

Before moving to the NFL ranks, Zimmer spent 15 seasons coaching at the collegiate level. He spent his final 5 seasons in the college ranks as defensive coordinator at Washington State from 1989-93. Zimmer was at Weber State from 1981-88, serving as defensive coordinator from '83-88. He entered the profession at Missouri as an assistant from 1979-80.

Zimmer played QB and later LB at Illinois State, earning a degree in physical education. He has 3 children - son, Adam, and daughters, Corri and Marki. Adam is coaching the Vikings LBs after having spent time with Kansas City, New Orleans and Cincinnati as an assistant LBs and DBs coach. The father and son have each both earned Super Bowl titles with Adam's coming after the 2009 season when the Saints won Super Bowl XLIV over Indianapolis. Coaching is a family tradition with the Zimmers as Mike's father, Bill, earned Illinois Hall of Fame honors as a prep football and wrestling coach. Zimmer played football, baseball and wrestled at Lockport Township High School in suburban Chicago. Both Bill and Mike Zimmer have been inducted into the Lockport Hall of Fame, and Bill is also in the Bradley University (Peoria, IL) and Illinois High School Halls of Fame.

Vikki Zimmer, Mike's wife of 27 years, passed away in Cincinnati on Oct. 8, 2009. The Pro Football Writers of America recognized Zimmer overcoming the tragedy and the Bengals #4 ranked defense playing a key role in winning the AFC North title by voting him the winner of the Halas Award for the season, an annual award presented to the individual in the NFL that overcame the most adversity to succeed.

#### Zimmer's Background **Player** 1974-76. ... Illinois State (QB/LB) Coach 1979 Missouri (Assistant Coach) 1981-82 Weber State (Assistant Coach 1983-88 Weber State (Defensive Coordinator) 1989-93 Washington State (Defensive Coordinator) 1994-1999..... . Dallas Cowboys (Assistant Coach) Dallas Cowboys (Defensive Coordinator) 2000-06.. . Atlanta Falcons (Defensive Coordinator) 2007 Cincinnati Bengals (Defensive Coordinator) 2008-13... 2014-... .. Minnesota Vikings (Head Coach)

## ZIMMER'S COACHING BACKGROUND

Team						
1981	Year	Team	Position	W-L-T	Result	NFL Ranking Yds/Off Pts allowed
1981   Weber State	1979	Missouri	Assistant Coach	7-5	Hall of Fame Bowl (W)	
1981	1980	Missouri	Assistant Coach	8-4	Liberty Bowl (L)	
1982	1981	Weber State	Assistant Coach	7-4	, , , , ,	
1983	1982	Weber State	Assistant Coach	4-7		
1985	1983	Weber State	Def. Coordinator	6-5		
1985	1984	Weber State	Def. Coordinator	5-6		
1985	1985	Weber State	Def. Coordinator	6-5		
1988         Weber State         Def. Coordinator         6-5           1980         Washington State         Def. Coordinator         3-8           1990         Washington State         Def. Coordinator         4-7           1991         Washington State         Def. Coordinator         9-3         Copper Bowl           1993         Washington State         Def. Coordinator         5-6         State Champs, NFC Championship Game         9-8           1994         Dallas         DBs         12-4         NFC East Champs, NFC Championship Game         9-8           1995         Dallas         DBs         12-4         NFC East Champs, Super Bowl XXX Champions         9-8           1996         Dallas         DBs         10-6         NFC East Champs, Divisional         9-8           1997         Dallas         DBs         6-10         9-6         NFC East Champs, Wild Card         9-9           1998         Dallas         DBs         10-6         NFC East Champs, Wild Card         9-9           2001         Dallas         DBs         8-8         Wild Card         9-9           2001         Dallas         Def. Coordinator         5-11         9-7         9-7           2002         Dallas         <	1986	Weber State	Dei. Coordinator	2-0		
1988         Weber State         Def. Coordinator         5-6           1989         Washington State         Def. Coordinator         3-8           1990         Washington State         Def. Coordinator         4-7           1991         Washington State         Def. Coordinator         9-3           1993         Washington State         Def. Coordinator         5-6           1994         Dallas         DBs         12-4         NFC East Champs, NFC Championship Game           1995         Dallas         DBs         12-4         NFC East Champs, Super Bowl XXX Champions           1996         Dallas         DBs         10-6         NFC East Champs, Super Bowl XXX Champions           1997         Dallas         DBs         10-6         NFC East Champs, Divisional           1998         Dallas         DBs         6-10           1999         Dallas         DBs         10-6         NFC East Champs, Wild Card           1999         Dallas         DBs         10-6         NFC East Champs, Wild Card           2001         Dallas         DBs         8-8         Wild Card           2001         Dallas         Def. Coordinator         5-11         19/21           2002         Dallas	1987	Weber State	Def. Coordinator	10-3	FCS Playoffs – 2nd Round	
1994	1988	Weber State	Def. Coordinator	5-6	······································	
1994	1989	Washington State	Def. Coordinator	6-5		
1994	1990	Washington State	Def. Coordinator	3-8		
1994	1991	Washington State	Def. Coordinator	4-7		
1994	1992	Washington State	Def. Coordinator	9-3	Copper Bowl	
1998	1993	Washington State	Def. Coordinator	5-6		
1998	1994	Dallas	DBs	12-4	NFC East Champs, NFC Championship Game	
1998	1995	Dallas	DBs	12-4	NFC East Champs, Super Bowl XXX Champions	
1998	1996	Dallas	DBs	10-6	NFC East Champs, Divisional	
1998	1997	Dallas	DBs	6-10		
1999	1998	Dallas	DBs	10-6	NFC East Champs, Wild Card	
2001.         Dallas         Def. Coordinator         5-11         4/19           2002.         Dallas         Def. Coordinator         10-6         NFC East Champs, Wild Card         1/4           2003.         Dallas         Def. Coordinator         6-10         16/27           2005.         Dallas         Def. Coordinator         9-7         10/11           2006.         Dallas         Def. Coordinator         9-7         Wild Card         13/21t           2007.         Atlanta         Def. Coordinator         4-12         29/25t           2008.         Cincinnati         Def. Coordinator         4-11-1         29/25t           2009.         Cincinnati         Def. Coordinator         4-10-1         12/1           2010.         Cincinnati         Def. Coordinator         4-12-1         15/19           2011.         Cincinnati         Def. Coordinator         4-12-1         15/19           2012.         Cincinnati         Def. Coordinator         4-12-1         15/19           2012.         Cincinnati         Def. Coordinator         9-7         Wild Card         7/9           2012.         Cincinnati         Def. Coordinator         10-6         Wild Card         6/6	1999	Dallas	DBs	8-8	Wild Card	
2002.         Dallas         Def. Coordinator         5-11         18/12           2003.         Dallas         Def. Coordinator         10-6         NFC East Champs, Wild Card         1/4           2004.         Dallas         Def. Coordinator         6-10         16/27           2005.         Dallas         Def. Coordinator         9-7         10/11           2006.         Dallas         Def. Coordinator         9-7         Wild Card         13/21t           2007.         Atlanta         Def. Coordinator         4-12         29/25t           2008.         Cincinnati         Def. Coordinator         4-11-1         12/1           2009.         Cincinnati         Def. Coordinator         4-11-1         12/1           2010.         Cincinnati         Def. Coordinator         4-12         15/19           2011.         Cincinnati         Def. Coordinator         4-12         15/19           2012.         Cincinnati         Def. Coordinator         9-7         Wild Card         7/9           2012.         Cincinnati         Def. Coordinator         10-6         Wild Card         6/6           2013.         Cincinnati         Def. Coordinator         11-5         AFC North Champs, Wild Card <td>2000</td> <td>Dallas</td> <td>Def. Coordinator</td> <td>5-11</td> <td></td> <td>19/21</td>	2000	Dallas	Def. Coordinator	5-11		19/21
2002.         Dallas         Def. Coordinator         5-11         18/12           2003.         Dallas         Def. Coordinator         10-6         NFC East Champs, Wild Card         1/4           2004.         Dallas         Def. Coordinator         6-10         16/27           2005.         Dallas         Def. Coordinator         9-7         10/11           2006.         Dallas         Def. Coordinator         9-7         Wild Card         13/21t           2007.         Atlanta         Def. Coordinator         4-12         29/25t           2008.         Cincinnati         Def. Coordinator         4-11-1         12/1           2009.         Cincinnati         Def. Coordinator         4-11-1         12/1           2010.         Cincinnati         Def. Coordinator         4-12         15/19           2011.         Cincinnati         Def. Coordinator         4-12         15/19           2012.         Cincinnati         Def. Coordinator         9-7         Wild Card         7/9           2012.         Cincinnati         Def. Coordinator         10-6         Wild Card         6/6           2013.         Cincinnati         Def. Coordinator         11-5         AFC North Champs, Wild Card <td>2001</td> <td>Dallas</td> <td>Def. Coordinator</td> <td>5-11</td> <td></td> <td>4/19</td>	2001	Dallas	Def. Coordinator	5-11		4/19
Def. Coordinator   9-7   10/21	2002	Dallas	Def. Coordinator	5-11		18/12
Def. Coordinator   9-7   10/21	2003	Dallas	Def. Coordinator	10-6	NFC East Champs, Wild Card	1/4
2006.         Dallas         Def. Coordinator         9-7.         Wild Card         13/21t           2007.         Atlanta.         Def. Coordinator         4-12         29/25t           2008.         Cincinnati         Def. Coordinator         4-11-1         12/1           2009.         Cincinnati         Def. Coordinator         10-6.         AFC North Champs, Wild Card         4/8t           2010.         Cincinnati         Def. Coordinator         4-12         15/19           2011.         Cincinnati         Def. Coordinator         9-7.         Wild Card         7/9           2012.         Cincinnati         Def. Coordinator         10-6.         Wild Card         6/6           2013.         Cincinnati         Def. Coordinator         11-5.         AFC North Champs, Wild Card         3/4           2014.         Minnesota.         Head Coach         7-9.         14/13           2015.         Minnesota.         Head Coach         11-5.         NFC North Champs, Wild Card         13/9	2004	Dalias	Der. Coordinator	0-10		10/2/
2006.         Dallas         Def. Coordinator         9-7.         Wild Card         13/21t           2007.         Atlanta.         Def. Coordinator         4-12         29/25t           2008.         Cincinnati         Def. Coordinator         4-11-1         12/1           2009.         Cincinnati         Def. Coordinator         10-6.         AFC North Champs, Wild Card         4/8t           2010.         Cincinnati         Def. Coordinator         4-12         15/19           2011.         Cincinnati         Def. Coordinator         9-7.         Wild Card         7/9           2012.         Cincinnati         Def. Coordinator         10-6.         Wild Card         6/6           2013.         Cincinnati         Def. Coordinator         11-5.         AFC North Champs, Wild Card         3/4           2014.         Minnesota.         Head Coach         7-9.         14/13           2015.         Minnesota.         Head Coach         11-5.         NFC North Champs, Wild Card         13/9	2005	Dallas	Def. Coordinator	9-7		10/11
2008.         Cincinnati.         Def. Coordinator.         4-11-1         12/1           2009.         Cincinnati.         Def Coordinator.         10-6         AFC North Champs, Wild Card.         4/8t           2010.         Cincinnati.         Def. Coordinator.         4-12         15/19           2011.         Cincinnati.         Def. Coordinator.         9-7         Wild Card.         7/9           2012.         Cincinnati.         Def. Coordinator.         10-6         Wild Card.         6/6           2013.         Cincinnati.         Def. Coordinator.         11-5         AFC North Champs, Wild Card.         3/4           2014.         Minnesota.         Head Coach.         7-9         14/13           2015.         Minnesota.         Head Coach.         11-5         NFC North Champs, Wild Card.         13/9	2006	Dallas	Def. Coordinator	9-7	Wild Card	13/21t
2011	2007	Atlanta	Def. Coordinator	4-12		29/25t
2011	2008	Cincinnati	Def. Coordinator	4-11-1		12/1
2011	2009	Cincinnati	Def. Coordinator	10-6	AFC North Champs, Wild Card	4/8t
2011	2010	Cincinnati	Def. Coordinator	4-12		15/19
2012	2011	Cincinnati	Def. Coordinator	9-7	Wild Card	7/9
2014MinnesotaHead Coach	2012	Cincinnati	Def. Coordinator	10-6	Wild Card	6/6
2014MinnesotaHead Coach	2013	Cincinnati	Def. Coordinator	11-5	AFC North Champs, Wild Card	3/4
2015MinnesotaHead Coach	2014	Minnesota	Head Coach	7-9		14 /13
2016MinnesotaHead Coach5-1	2015	Minnesota	Head Coach	11-5	NFC North Champs, Wild Card	13/9
	2016	Minnesota	Head Coach	5-1		1/1

## FROM HEAD COACH MIKE ZIMMER



#### MONDAY, OCTOBER 24, 2016 Vikings Head Coach Mike Zimmer

Well after watching the tape, I don't feel a whole lot differently than I did yesterday, but I can clarify a couple things. Part of it was some of the things that we did do that were so uncharacteristic in this ball game. Things that we've worked on for three years since I've been here. Trying to be a smart football team. We jump offsides inside the five-yard line. We get the ball first-and-goal on the two. We get first-and-goal on the eight. We have first-and-10 on the 17 and I think we came away with three points and an interception. We don't go out of bounds twice with two different people in two-minute drill. Let's see what else was there. There were so many of these things that were so uncharacteristic of our football team that was really disappointing to me. But the thing that I admire about the good teams is whether they win by 50 or they get beat by 50, they move on and they get ready to go. We'll work hard on correcting mistakes. We'll work hard on getting people in the right place and doing the right things. Try to do a better job as coaches as well.

#### Q: What happened on the kick return touchdown?

A: Well, one guy was getting double-teamed and he didn't fight back into the double team, he took the easy way. Then one of the guys that was going to the ball got tripped and fell down. Then we had a poor effort on the other side. I'll address those issues as well.

#### Q: Did any of the guys that you mixed in for Andrew Sendejo and Jayron Kearse factor into that?

A: No, not really.

#### Q: What can you do to help out the offensive line?

A: Yeah, we need to. We need to. We didn't do a good enough job in that way.

#### Q: Is it about the scheme or guys needing to play better?

A: Yes, we need to do a better job.

#### Q: Do you wish you had given more tight end help?

A: I wish we would have done some things differently, yes.

#### Q: Is it difficult to continue having a tough mentality after a performance like that?

A: I'm not worried about this team's mentality. We had a pretty tough loss at San Francisco last year and we fought back. I'm anxious to see the determination that this team has going forward. You never know, every team is different. I think I have a pretty good feeling on these players, typically, and with this football team.

#### Q: Can you do anything else personnel-wise with the offensive line?

A: Yeah, there's a lot of things we can do. But we go back, there's some other things that happened in the pass protection, too. One back got run over by the safety, he got beat. Another back missed two pick-ups in the ball game. We didn't get the protection turned the right way a couple times. There was a lot of different things that happened throughout the course of the game. Those are the things that as much as I'm upset about the performance, I'm upset about as well. The things that we didn't do right. I pride myself in knowing protections so I've got a pretty good idea on protections and how to help things. So we're going to see what we can do.

#### Q: But can you make any personnel moves to help the situation?

A: Yeah, I understand exactly what you meant. I understand. We're going to look at all options and go from there.

#### Q: How much of the pressure do you just chalk up to being beat by a superior matchup?

A: Some. We got beat. Guys got beat one on one several times, I guess, both sides. T.J. [Clemmings] actually played better on the left than he did on the right. Jeremiah [Sirles] got beat a few times by 55 [Brandon Graham] and 51 [Steven Means]. [Jake] Long got beat when he was on the left, twice I believe. Inside, we kind of protected pretty good for the most part. [Alex] Boone got beat one time, I think, because he tried to jump a guy. That was the other thing. We got a 15-yard penalty from saying something to the referee. Those are all dumb things. We did several dumb things in this football game that we characteristically [don't do]. We kind of pride ourselves on being a smart football team, and we did not do a lot of smart things in this game. So, that's why I was as upset as I was.

#### Q: What do you attribute those things to? Is there anything you have been able to figure out?

A: Some of it is guys pressing. I talked to Adam [Thielen] there on the sideline, and he said, 'I'm trying to score a touchdown.' Well, the guy has got you around both arms and both legs, and you're two inches from out of bounds. He said, 'I've got it coach. It was dumb.' So, this team typically knows when they make mistakes and they've been told things to do. I don't know.

#### Q: Is one of the options maybe to have more blockers on the field offensively?

A: That's a possibility.

## Q: It seemed like Sam Bradford had been pretty good in the face of pressure before. Is there more he could have done or that you'd like to see going forward from him to cut down the pressure?

A: Well, yeah. It's a whole bunch of things offensively that we didn't do good. Everybody's saying how I said it was the offensive line. I said the offense in general was not very good. Some of it was getting the protection turned the right way. Some of it was getting beat one on one. Sometimes it was not getting the ball out. It looked like he made a bad throw on the over route to [Stefon] Diggs. Well, Diggs was 10 yards short on the route. So, that's what I'm saying. It was a combination of things offensively that irritated me more so than just one particular thing or just the offensive line. We have to get better in every area offensively.

#### Q: Not just with this game, but with all of his work so far this year with Sam Bradford, is he a little slow to start with is accuracy?

A: I don't know. I'm not too Pro Football Focus-y in that way. I just see what he does and check the game out. I don't know.

#### Q: Was there a tackle combination that's any better than any of the others you were rotating in there?

A: Not particularly.

## FROM HEAD COACH MIKE ZIMMER



#### Q: How do you think Jake Long overall?

A: I thought he was rusty, but I knew he'd be rusty going into the ball game. He has been in pads one time in a year. So, part of it was to get him some plays in there, because he had one day of pads this week, and we knew he'd be a little bit rusty. So, it's just the way it goes.

#### Q: Do you still hope to work him in though?

A: Yeah, we'll see. We're trying to figure out everything right now. This is a gut-check day.

#### Q: What gives you the confidence that you can fix it?

A: Well the confidence I don't know, but I do have faith in this football team. Obviously, faith is belief without proof. So, right now I don't any proof, so I have to have faith that we'll get it done and I think we will. But, until we prove it, it's just throwing stuff against the wall.

#### Q: What's the update on Andrew Sendejo?

A: He's day-to-day. So, we should be alright.

#### Q: What were your impressions of Jayron Kearse after watching the film?

A: He was average.

#### Q: What about the run blocking?

A: That was better for the most part. We got on guys pretty good. There were a couple of things like the point of attack, but for the most part we got on guys pretty good.

#### Q: What happened in the short yardage situations?

A: Well the first one, the third-and-two inches, I was trying to get a measurement and I think that kind of messed them up. We got knocked back a little bit toward the outside of it and they kind of caved us down. That basically happened on the second one too. It wasn't all the offensive line. We jumped off sides on first-and-goal on the two. Those were all dumb plays. That's what I'm saying about uncharacteristic things we did in this ball game.

#### Q: Did Jerick McKinnon look okay after coming back in game?

A: Yeah.

#### Q: How did you guys think you did defensively overall?

A: We did some good things. We turned the ball over four times. You should have an opportunity to win, but they weren't allowing us to hit the quarterback very much. So, we played a little bit more coverage in the ball game. I thought we did a good job for the most part there. Obviously, jumping off sides inside the five-yard line wasn't good. Not good enough.

#### Q: Are you going to approach the week differently following the loss?

A: We're going to change some things up this week, yes. They don't know it yet, so we'll just let them figure it out.

## VIKINGS-BEARS GAME INFORMATION



## **JOHN FOX**



NFL Head Coach: 15th Year Overall NFL Experience: 28th Year Coaching Experience: 38th Year Overall NFL Record: 134-112 (.544) Regular Season: 126-105 (.545) Postseason: 8-7 (.533)

Record with CHI: 7-16 (.304) Record vs. MIN: 3-4 (.428) College: San Diego State '78

John Fox was named the 15th head coach in Chicago Bears history on January 16, 2015. Before joining the Bears, John Fox was a head coach with the Denver Broncos (2011-14) and Carolina Panthers (2002-2010). He has compiled a 126-105 (.545) regular season record, six division titles, six double-digit win seasons and seven playoff appearances.

In the postseason, Fox has amassed an 8-7 (.533) record as a head coach with three conference championship game appearances leading to two trips to the Super Bowl (XXXVIII with Carolina in 2003 and XLVIII with Denver in 2013). Prior to coaching the Panthers, Fox was the defensive coordinator for the N.Y. Giants (1997-2001).

In 2000, Fox helped the Giants reach Super Bowl XXXV, including posting the first shutout in a conference title game since 1986. Before joining the Giants, he was a Rams' consultant (1996), defensive coordinator for the Raiders (1994- 95), defensive backs coach for the Chargers (1992-93) and Steelers (1989-1991), and secondary coach for the USFL's L.A. Express (1985). Fox also coached collegiately at San Diego St. (1978), U.S. International (1979) Boise St. (1980), Long Beach St. (1981), Utah (1982), Kansas (1983), Iowa St. (1984), and Pittsburgh (1986-88).

## FOX'S COACHING/PLAYING BACKGROUND

## VIKINGS-BEARS CONNECTIONS

#### **VIKINGS-BEARS CONNECTIONS**

- Vikings GM Rick Spielman served as the Bears Director of Pro Personnel from 1997-99. Vikings Assistant General Manager George Paton also served on the Bears staff alongside Spielman.
- Vikings Head Athletic Trainer **Eric Sugarman** interned with the Bears athletic training staff from 1993-95 and served as the Bears Assistant Athletic Trainer from 1997-99. Vikings Assistant Athletic Trainer **Rob Roche** was a training camp intern for the Bears from 1998-99.
- Vikings College Scout/Regional Pat Roberts interned with the Bears in 1998 and from 1999-2003, he was the Bears Northeast Area Scout before moving to the Southeast Area in 2004.
- Vikings CB Captain Munnerlyn was drafted by the Panthers while Bears HC John Fox was in the same role in Carolina.
- Bears Offensive Coordinator **Dowell Loggains** and QBs Coach **Dave Ragone** coached on the same staff as Vikings DBs Coach **Jerry Gray** and Assistant DBs Coach **Jonathan Gannon** with the Tennessee Titans.
- Vikings LBs Coach **Adam Zimmer** and Bears WRs Coach **Curtis John-son** served on the same staff with the New Orleans Saints from 2006-09.

#### **LOCAL CONNECTIONS**

- Vikings Head Coach Mike Zimmer was born in Peoria, Illinois and attended Lockport Township High School in suburban Chicago. Zimmer played QB and later LB at Illinois State (74-77).
- Bears ST coordinator Jeff Rodgers and DL Coach Jay Rodgers were both born in St. Paul, Minnesota while their father, Randy, worked at Inver Hills Community College in Inver Grove Heights, MN.
- Vikings ST Coordinator Mike Priefer coached special teams at Northern Illinois (2000-01).
- Vikings Assistant Athletic Trainer Rob Roche earned his degree at University of Illinois.
- Vikings Ring of Honor member and College Scout/Regional Scott Studwell played LB for University of Illinois.

#### **COLLEGE CONNECTIONS**

- Bears LB Christian Jones and DT Eddie Goldman were teammates with Vikings CB Xavier Rhodes at Florida State.
- Bears LB **Lamin Barrow** played at LSU with Vikings DE **Danielle Hunter**.
- Bears RB Jeremy Langford played with Vikings CB Trae Waynes at Michigan State from 2012-14.
- Vikings LB Audie Cole and Bears LB Willie Young and C Ted Larsen played together at North Carolina State from 2008-09.
- Vikings G Alex Boone played at Ohio State with Bears OL Mike Adams in 2008.



Bears LB Christian Jones and Vikings CB Xavier Rhodes combine to make a tackle while teammates at Florida State in 2011.

## **VIKINGS-BEARS GAME INFORMATION**



## **VIKINGS TOP PERFORMERS VS. BEARS**

Stefon Diggs	2 games, 9 receptions, 150 receiving yards, 3 TDs
Brian Robison	18 games, 22 total tackles, 5.5 sacks, 3 forced fumbles, 61-yard fumble return TD
(yle Rudolph	7 games, 17 receptions, 175 yards, 2 TDs
Harrison Smith	6 games, 34 total tackles, 3 interceptions, 108 interception return yards, 1 TD
Blair Walsh	

## **VIKINGS BIG DAYS VS. BEARS**

- DE Brian Robison recovered a fumble and returned it 61 yards for a TD on 9/15/13. The play was Robison's first career TD and his longest fumble recovery return. Robison has sacked 3 different Bears QBs in his 5.5 sacks against Chicago - Jay Cutler, Josh McCown and Kyle Orton.
- S Harrison Smith scored his 2nd NFLTD as he intercepted and returned a Jay Cutler pass 56 yards (12/9/12). Smith has intercepted Jay Cutler every season except 2015 since entering the NFL in 2012 totaling 3 career INTs off Cutler.
- RB Jerick McKinnon scored his 1st career TD in the Vikings last contest vs. Chicago (12/20/15) on a 17-yard pass. McKinnon finished the game with 4 receptions for a career-high 76 receiving yards.
- K Blair Walsh has connected on 2 game-winning FGs vs. the Bears a 34-yarder to give the Vikings a 23-20 win in OT vs. Chicago (12/1/13) and a 40-yarder as time expired to win at Chicago (11/1/15), 23-20, for the 1st time since 2007.
- DE Danielle Hunter had 1.5 sacks vs. Chicago (12/20/15), his only game with more than 1 sack in his short career. Hunter has 2.5 sacks in 2 career games against the Bears.
- CB Marcus Sherels returned a punt 65 yards for a TD at Chicago (11/1/15) last season. The PR TD was Sherels' 3rd career and has since added 2 more giving him a team record 5 career PR TDs.
- WR Stefon Diggs had 6 receptions for 95 yards, including a game-tying 40-yard TD catch with 2 minutes remaining at Chicago (11/1/15). Diggs recorded his 1st and only career game with multiple TDs vs. Chicago (12/20/15) in their last matchup.
- WR **Adam Thielen** scored his 1st career offensive TD on a 44-yard catch vs. Chicago (12/28/15) and finished with 3 receptions for 68 yards.
- KR Cordarrelle Patterson returned the opening kick of the Week 2 matchup of the 2013 season 105 yards for a TD. Patterson also scored his 1st NFL rushing TD against Chicago, a 33-yard run (12/1/13).

## **VIKINGS-BEARS SERIES NOTES**

- The Vikings and Bears have played 110 times with Minnesota holding a 57-51-2 series record.
- The last time the Vikings and Bears met on Monday Night Football the game was moved to TCF Bank Stadium after the Metrodome roof collapsed. The Bears defeated the Vikings, 14-40, in what was Brett Favre's last game played in his NFL career on Dec. 20, 2010.
- The Vikings and Bears have played 5 overtime games in series history, with Minnesota holding a 4-1 advantage in those games.

## A WIN WOULD

- Be the 1st back-to-back road victories for the Vikings over the Bears since 1999-2000.
- Give the Vikings their 2nd NFC North victory in 2016 and Zimmer's 7th career victory within the division.

## **VIKINGS-BEARS SERIES BY THE NUMBERS**

Record vs. Bears	Vikings 57-51-2
Last regular season game	Vikings 38, Bears 17 (2015)
Vikings largest winning margin	31; Vikings 31, Bears 0 (1969)
Bears largest winning margin	31, Twice; (1984 & 1989)
Current series streak	Vikings 3
Vikings longest win streak	8, (1972-76)
Bears longest win streak	6, Twice; (1983-86) (2009-2012)
Most Points, Vikings	48, (1998)
Most Points, Bears	52, (1961)
Most Points, both teams	89; Bears 48, Vikings 41(2008)
Fewest Points, Vikings	
Fewest Points, Bears	
Fewest Points, both teams	13: Bears 13, Vikings 0 (1962)

#### VIKINGS-BEARS SERIES

VIKINGS VS. BEARS ALL-TIME Won 57, Lost 51, Tie 2; Home 35-21, Away 22-30-2

VIKINGS VS. BEARS SINCE 1980				
Vear	Site	Result		
1980	Chicago Minnesota	Minnesota 34-14		
1 700	Minnesota	Minnesota 13-7		
1981	Minnesota	Minnesota 24-21		
	Chicago			
1982	Minnesota	Minnesota 35-7		
1983	Minnesota	Minnesota 23-14		
1004	Viinnesota	Chicago 19-13		
1904	ChicagoMinnesota	Chicago 10-7		
1985	Minnesota	( hicago 33-24		
	ChicagoChicago			
1986	Chicago			
1007	Minnesota	Minnesota 23-7		
1987	ChicagoMinnesota	Chicago 2/-/		
1988	Chicago	Minnesota 31-7		
	Minnesota	Minnesota 28-27		
1989	Minnesota	Chicago 38-7		
	Minnesota	Minnesota 27-16		
1990	ChicagoMinnesota	Chicago 19-16		
1001	Minnesota	Minnesota 41-13		
1991	Chicago	Chicago 10-6		
1002	Minnesota	Minnesota 21-20		
1 7 7 2	Chicago	Minnesota 38-10		
1993	ChicagoMinnesota	Minnesota 10-7		
	Chicago ChicagoMinnesotaMi	Minnesota 19-12		
1994	Chicago	Minnesota 42-14		
	Minnesota Mir	nnesota 33-27(OT)		
1005	*Minnesota	Chicago 35-18		
1995	Cnicago	Chicago 31-14		
1006	*MinnesotaMii *Minnesota Chicago Minnesota Minnesota	Minnesota 20-14		
1 7 70	Criicago Minnesota	Chicago 15-13		
1997	Chicago	Minnesota 27-24		
	Chicago Minnesota Chicago	Minnesota 29-22		
1998	Chicago	Minnesota 31-28		
1000	Minnesota	Minnesota 48-22		
1999	MinnesotaMinnesotaMinnesotaMinnesotaMir	CHICAGO 24-22		
2000	Minnesota	Minnesota 30-27		
	Minnesota Chicago	Minnesota 28-16		
2001	Chicago	Chicago 17-10		
2002	Minnesota @Chicago			
2002	Minnesota	Minnocota 25 7		
2003	Minnesota	Minnesota 24-13		
2003	Chicago	Chicago 13-10		
2004	Chicago Minnesota	Minnesota 27-23		
	Chicago	Chicago 24-14		
2005	Chicago Chicago Minnesota	Chicago 28-3		
2006	Minnesota	Winnesota 34-10		
2006	VIIIIIIesota	Chicago 19-16		
2007	Minnesota Chicago Chicago	Minnesota 34-31		
	Minnesota Chicago Minnesota	Minnesota 20-13		
2008	Chicago	Chicago 48-41		
2000	Minnesota	Minnesota 34-14		
2009	MinnesotaChicagoC	Wiinnesota 36-10		
2010	ChicagoChicago	Chicago 27-13		
2010	#Minnesota	Chicago 40-14		
2011	#Minnesota Chicago	Chicago 39-10		
	Minnesota	Chicago 17-13		
2012	Chicago Minnesota	Chicago 28-10		
2013	Chicago	Chicago 21-14		
۵۷۱ <i>ک</i>	MinnesotaN	linnesota 23-20 (OT)		
2014	Chicago	Chicago 21-13		
	#Minnesota	Minnesota 13-9		
2015	Chicago	Minnesota 23-20		
	#Minnesota	Minnesota 38-17		
*NFC Wild Card	Game II -Momorial Stadium			

@ in Champaign, IL-Memorial Stadium # in TCF Bank Stadium- U of M

## **VIKINGS-BEARS GAME INFORMATION**



## **2016 INDIVIDUAL LEADERS**

2016 Minnesota Vikings					
Qualifying Players Only/2016 Regular Season NFL Rankings					
Category	Player	Total	NFC Rank	NFL Rank	
Scoring	Walsh	41	12t	29t	
Passing Yds.	Bradford	1,214	15	28	
Passing TDs	Bradford	7	11t	22t	
Passer Rating	Bradford	100.3	5	8	
Completion Pct.	Bradford	67.5	5	8	
Rushing Att.	McKinnon	68	12	27	
Rushing Yds.	McKinnon	217	14	33	
Rushing TDs	Asiata	2	9t	21t	
Receptions	Diggs	27	29t	52t	
Receiving Yds.	Diggs	390	16t	31t	
Receiving TDs	Rudolph				
Interceptions	Rhodes/Sendejo/				
Tackles*	Kendricks				
<b>Forced Fumbles</b>	Robison	2	4t	7t	
Fumble Rec.	Sendejo	2	1t	1t	
Sacks	Griffen/Hunter/Ro				
FGs Made	Walsh	10	10t	19t	
	Walsh				
Net Punting Avg					
Punt Ret Ava	Sherels				

Patterson.....1 ...

\*League Stats #Rookie

KO Ret. Avg.

2016 Chicago Bears					
Category	Player	Total	NFC Rank	NFL Rank	
Scoring	Barth	39	16	34	
Passing Yds.	Hoyer	1,445	12	24	
Passing TDs	Hoyer				
Passer Rating	Hoyer	98.0	6	11	
Completion Pct.	Hoyer	67.0	6	9	
Rushing Att.	Howard#	73	9	23	
Rushing Yds.	Howard#	352	9	22	
Rushing TDs	Langford				
Receptions	Miller	33	10t	24t	
Receiving Yds.	Jeffery	520	7	13	
Receiving TDs	Miller	3	10t	17	
Interceptions	Porter	2	3t	7t	
Tackles*	Freeman	65	3	5	
Forced Fumbles	6 tied	1	14t	28t	
Opp. FR	Hicks/Amos/Floyd	1	5t	10t	
Sacks	Young				
FGs Made	Barth	9	11t	21t	
FG Pct.	Barth	75.0	12t	24t	
Net Punting Avg	•O'Donnell	36.8	15	30	
Punt Ret. Avg.	Royal	11.8	5	7	
KO Ret. Avg.	Thompson	21.2	7	17	

\*League Stats #Rookie

## **2016 NFL WEEK 8 SCHEDULE**

THURSDAY, OCTOBER 27 Jacksonville at Tennessee	7:25p
SUNDAY, OCTOBER 30	
Washington at Cincinnati (London)	8:30a
Green Bay at Atlanta	Noon
New England at Buffalo	Noon
New York Jets at Cleveland	Noon
Detroit at Houston	Noon
Kansas City at Indianapolis	Noon
Seattle at New Orleans	Noon
Oakland at Tampa Bay	Noon
San Diego at Denver	3:05p
Arizona at Carolina	
Philadelphia at Dallas*	7:30p
MONDAY, OCTOBER 31	

Byes: Baltimore, Los Angeles, Miami, NY Giants, Pittsburgh, San Francisco

Minnesota at Chicago.......7:30p

\*All times central

## **2016 STATISTICAL SNAPSHOT**

2016 NFL rankings in parenthesis	
Vikings	<u>Bears</u>
5-1 <b>Record</b>	1-6
129Total Points Scored	111
21.5 (18)Points Per Game	15.8 (32)
105First Downs	134
299.2 (31) <b>Total Offense Per Game</b>	348.6 (16t)
4.7 <b>Avg. Yards Per Play</b>	5.8
74.3 (31)Net Rushing Yards Per Game	, ,
224.8 (26)Net Passing Yards Per Game	
1/0Had Intercepted/Yards Returned	
5 <b>Total Giveaways</b>	
14/101Sacks Allowed/Yards Lost	
31:42Possession Average	
37/89 <b>Third Down Efficiency</b>	
2/5 Fourth Down Efficiency	
44/408Penalties/Yards	
84Opp. Total Points Scored	
14.0 (1t) Opp. Points Per Game	` '
106 <b>Opp. First Downs</b>	
279.5 (1) <b>Opp. Total Offense Per Game</b>	٠,,
4.4 Opp. Avg. Yards Per Play	
81.7 (3)Opp. Net Rushing Yards Per Game	٠,,
197.8 (4)Opp. Net Passing Yards Per Game	` '
37/284Opp. Penalties/Yards	
9/132Defensive Interceptions/Yards Returned	
16Total Takeaways	
19/145 Defensive Sacks/Yards	
+11Turnover Ratio	
32/40.6Punts/Net Punting Avg	32/36.8

## **2016 NFC NORTH STANDINGS**

Team	WLT Pct.	Home Away	Div.	Conf. PF	PA	Streak
Minnesota	5 1 0 .833	3-0 2-1	1-0	3-1 129	84	Lost 1
Green Bay	4 2 0 .667	3-1 1-1	2-1	3-2 140	123	Won 1
Detroit	4 3 0 .571	3-1 1-2	0-2	3-2 170	170	Won 3
Chicago	1 6 0 .143	1-2 0-4	1-1	1-3 111	169	Lost 3

## **VIKINGS VS. NFC NORTH**

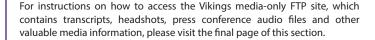
Team	<b>Total Games</b>	All-Time Series	Titles*
Green Bay Packers	112	51-59-2	7
Detroit Lions	109	70-36-2	0
Chicago Bears	109	56-51-2	2

<sup>\*</sup> Since 2002 division realignment

The following numbers are combined NFC Central and NFC North since 1961:

Playoff Appearances	Western Conf./Division Titles
28 Minnesota Vikings	19 Minnesota Vikings
27 Green Bay Packers	17 Green Bay Packers
15Chicago Bears	8 Chicago Bears
10Detroit Lions	3 Detroit Lions
6Tampa Bay Buccaneers	3Tampa Bay Buccaneers

## **VIKINGS MEDIA-ONLY FTP SITE**



## **VIKINGS ON MONDAY NIGHT FOOTBALL**



#### **MONDAY NIGHT RECORD**

Won 27, Lost 31

(HOME 16-9, AWAY 11-22)

(HOME 16-9, AWAY 11-22)						
DATE	W/L	MIN SCORE	OPPONENT OPI	P. SCORE		
10/26/70	W	13	L.A. Rams	3		
9/20/71	W	16	at Detroit	13		
10/25/71	W	10	Baltimore	3		
9/18/72	L	21	Washington	24		
10/23/72	L	10	at Chicago	13		
11/19/73	L	14	at Atlanta	20		
11/11/74	W	28	at St. Louis	24		
10/27/75	W	13	at Chicago	9		
10/4/76	W	17	Pittsburgh	6		
11/29/76	L	16	at San Francisco	20		
10/24/77	L	3	at L.A. Rams	35		
9/11/78	W	12	Denver (OT)	9		
9/25/78	W	24	at Chicago	20		
10/15/79	L	7	at N.Y. Jets	14		
9/14/81	L	10	Oakland	36		
11/2/81	L	17	at Denver	19		
11/23/81	L	30	at Atlanta	31		
1/3/83	W	31	Dallas	27		
12/5/83	L	2	at Detroit	13		
10/26/87	W	34	Denver	27		
12/19/88	W	28	Chicago	27		
10/30/89	L	14	at N.Y. Giants	24		
12/25/89	W	29	Cincinnati	21		
10/15/90	L	24	at Philadelphia	32		
11/11/91	L	17	Chicago	34		
11/2/92	W	38	at Chicago	10		
10/25/93	W	19	at Chicago	12		
10/10/94	W	27	at N.Y. Giants	10		
12/26/94	W	21	San Francisco	14		
10/30/95	L	6	Chicago	14		
12/18/95	L	30	at San Francisco	37		
10/28/96	L	13	Chicago	15		
12/1/97	L	11	Green Bay	27		
10/5/98	W	37	at Green Bay	24		
11/8/99	W	27	Dallas	17		
12/6/99	L	27	Tampa Bay	24		
12/20/99	W	24	Green Bay	20		
10/9/00	W	30	Tampa Bay	23		
11/6/00	L	20	at Green Bay (OT)	26		
11/19/01	W	28	N.Y. Giants	16		
1/7/02	L	3	at Baltimore	19		
9/20/04	L	16	at Philadelphia	27		
11/8/04	L	28	at Indianapolis	31		

11/21/05	W	20	at Green Bay	17	
9/11/06	W	16	at Washington	13	
10/30/06	L	7	New England	31	
12/17/07	W	20	Chicago	13	
9/8/08	L	19	at Green Bay	24	
10/6/08	W	30	at New Orleans	27	
10/5/09	W	30	Green Bay	23	
12/28/09	L	30	at Chicago (OT)	36	
10/11/10	L	20	at N.Y. Jets	29	
12/13/10	L	3	N.Y. Giants*	21	
12/20/10	L	14	Chicago#	40	
11/14/11	L	7	at Green Bay	45	
10/21/13	L	7	at New York Giants	23	
9/14/15	L	3	at San Francisco	20	
10/3/16	W	24	vs. New York Giants	10	
*Game played at Ford Field in Detroit (originally scheduled for					

\*Game played at Ford Field in Detroit (originally scheduled for 12/12/10, moved due to weather-related Metrodome collapse) #Game played at TCF Bank Stadium, U of M



Vikings CB Xavier Rhodes snagged his 3rd career INT vs. the Giants on MNF earlier this season. Rhodes helped limit Odell Beckham, Jr. to 3 catches for a career-low 23 receiving yards in the Week 4 contest.

#### **VIKINGS MONDAY NIGHT BESTS**

			ΓTI		

31.....at Was, 9/11/06 29.....vs. Dal., 1/3/83 27.....vs. Pit., 10/4/76

#### **RUSHING YARDS**

148 ...... Chuck Foreman .....vs. Pit., 10/4/76 122 ...... Robert Smith .....at G.B., 11/6/00 122 ...... Mewelde Moore .....at G.B., 11/21/05

#### **RUSHING TDs**

3 D.J. Dozi	er10/26/87
2 Chuck Fo	oremanvs. Pit., 10/4/76
2 Adrian Po	etersonat Chi., 12/28/09
2 Adrian Po	etersonvs. Chi., 12/17/07

#### **LONG RUNS**

#### **PASSING ATTEMPTS**

53 Josh Freeman	at NYG, 10/21/13
48 Tommy Kramer	at NYJ, 10/15/79
47Tommy Kramer	at Atl., 11/23/81
47 Daunté Culpeppe	erat Phi., 9/20/04

PASSING COMPLETIONS
37....... Daunte Culpepper.....at Phi., 9/20/04 28..... Tommy Kramer ...... at NYJ, 10/15/79

#### **PASSING YARDS**

442 ....... Randall Cunningham... at G.B., 10/5/98 343 ...... Daunte Culpepper......at Phi., 9/20/04 330 ...... Tommy Kramer......at Atl., 11/23/81

#### **PASSING TDs**

12..... Cris Carter...... at S.F., 12/18/95 11......lake Reed.......vs. Chi., 10/28/96 10......Randy Moss.....vs. NYG, 11/19/01 10......Cris Carter.....vs. NYG, 11/19/01

## **RECEIVING YARDS**

190 ...... Randy Moss.......at G.B., 10/5/98 171 ...... Randy Moss......vs. NYG, 11/19/01 153 ...... Jake Reed......vs. Chi., 10/28/96

#### **RECEIVING TDs**

3.....vs. NYG, 11/19/01

#### **LONGEST FGs**

53...... Ryan Longwell .....at N.O., 10/6/08 52.....at Chi., 10/27/75

## LONG KICKOFF RETURNS

99t....... Eddie Payton ................................... vs. Oak., 9/14/81 71....... Qadry Ismail......................... at S.F., 12/18/95 69...... Cordarrelle Patterson.. at NYG, 10/21/13

#### LONG PUNT RETURNS

91t.....at Ind., 11/8/04 86t.....at NYG, 10/21/13 71t......Mewelde Moore.....vs. N.E., 10/30/06

4.5.....vs. G.B., 10/5/09 4.0.....vs. Cin., 12/25/89

#### INTERCEPTIONS

2.......Robert Griffith......at G.B., 10/5/98 2......Jack Del Rio......at Chi., 11/2/92 2.....Nate Allen.....vs. Pit., 10/4/76 2.....Ed Sharockman...vs. Bal., 10/25/71

## LONG INTERCEPTION RETURNS

94t ..... Walker Lee Ashley... vs. Chi., 12/19/88 84t ..... Jack Del Rio .....at Chi., 11/2/92

16.......Antoine Winfield......at Ind., 11/8/04 15......Jack Del Rio......at NYG, 10/10/94 15......Erin Henderson.....at NYG, 10/21/13

## 2016 VIKINGS COACHING STAFF





\*NORV TURNER
Offensive Coordinator

Norv Turner enters his 32nd season of NFL coaching in 2016 and his 3rd as Offensive Coordinator of the Vikings. A veteran head coach and coordinator, Turner has 15 seasons as a head coach under his belt, and as offensive coordinator for Dallas, he helped the Cowboys win Super Bowl XXVII (vs. Buffalo, 1992) and XXVIII (vs. Buffalo, 1993).

The 2015 Vikings continued to grow offensively with 2nd-year QB Teddy Bridgewater leading the way and benefited from the return of All-Pro RB Adrian Peterson. Peterson led the NFL with 1,485 yards and 11 TDs on the ground en route to AP 1st Team All-Pro honors and his 7th career Pro Bowl berth. The Vikings rode the NFL's #4-ranked rushing attack to an 11-5 mark, the NFC North title for the 1st time since 2009 and a home Wild Card playoff berth. The Vikings also featured the least-penalized offensive unit in the NFL and had the 4th-fewest turnovers in the league. The offense overcame injuries to starters at C and RT during the preseason and fielded a shuffled O-line that started all 16 games and the playoff game as a unit - the only group in the NFL to do so. Along with Bridgewater's accuracy, the offense found a playmaker in All-Rookie WR Stefon Diggs, who became the 1st Vikings rookie to lead the team in catches in club history.

In his 1st season with the Vikings, Turner's offense hit its stride during the second half of the season after a myriad of circumstances led to early struggles. Turner led Bridgewater to the best season for a rookie QB in team history. Bridgewater was thrust into the starting lineup after starting QB Matt Cassel suffered a season-ending foot injury in the 3rd game of the season. Bridgewater set virtually every franchise rookie passing record and had the 3rd-best completion percentage (64.6%) and the 7th-highest passer rating (85.2) in a season in NFL history by a rookie.

Before joining the Vikings, Turner most recently served as offensive coordinator in Cleveland for the 2013 season and had 8 total seasons as a coordinator with other teams: Dallas (1991-93), San Diego (2001), Miami (2002-03), San Francisco (2006) and Cleveland (2013). His 3 stints as a head coach came with Washington (1994-2000), Oakland (2004-05) and San Diego (2007-12). Turner has amassed a 114-122-1 record in the regular season as a head coach and has a 4-4 postseason mark, earning playoff berths in 4 seasons as head coach. During his head coaching career, Turner has won 4 division titles, adding 3 more division crowns and 7 more playoff seasons as an assistant.

Since 2007, Turner's teams have ranked in the NFL's top 5 in offensive points 3 times, and the 2010 Chargers notched the #1 offense in the league with a 395.6 yards-per-game output. Turner's system has produced the NFL's leading rusher on 5 different occasions: Emmitt Smith (1991-93), Ricky Williams (2002) and LaDainian Tomlinson (2007). With Cleveland in 2013, Browns WR Josh Gordon led the NFL with 1,646 yards and 9 TDs on 87 catches in only 14 games, doubling his yardage output from the season before. Gordon joined Michael Irvin as WRs under Turner who led the NFL in receiving. Since 1991, when Turner joined Dallas as offensive coordinator, he has had backs rush for 1,000+ yards 15 times and boasted a 1,000-yard receiver 15 times.

Turner was raised in the Bay Area suburb of Martinez, CA and attended Alhambra High. As a standout QB and DB, Turner earned a scholarship to Oregon where he was a 3-year letterman for the Ducks (1972-74). Turner and wife, Nancy, have 3 children. The eldest, Scott, serves on the Vikings coaching staff working with the QBs after working as an assistant coach with Carolina (2011-12) and Cleveland (2013).



**GEORGE EDWARDS**Defensive Coordinator

The Vikings defense under George Edwards has made steady improvements in the past 2 seasons. His ability to get production out of young players and pair schemes to play to the strengths of his personnel has the Vikings poised for a top-10 defense.

Edwards' stint with the Vikings marks his 3rd as an NFL defensive coordinator: Washington (2003) and Buffalo (2010-2011). The

sive coordinator: Washington (2003) and Buffalo (2010-2011). Th 2016 season will be Edwards' 19th in the NFL and 27th as a coach, all spent on defense.

The 2015 Vikings won the NFC North and hosted a Wild Card Playoff game, highlighted by a stingy defense that jumped to #5 in the NFL in points allowed at 18.9, after ranking #11 in 2014. For the 1st time since the inaugural season in 1961, the team was led in tackles by a rookie when LB Eric Kendricks posted 105 stops. A fellow rookie, DE Danielle Hunter, ranked 2nd on the team with 6.0 sacks, the 2nd-highest total among 2015 NFL rookies and the most by a rookie defensive lineman. The Vikings defense was honored with 3 NFC Defensive Players of the Week - DT Linval Joseph vs. St. Louis, CB Terence Newman at Oakland and Everson Griffen at Green Bay. Kendricks and Hunter were each named to the PFWA All-Rookie Team.

Inheriting the defense that allowed the most points per game and 2nd-most yards per game in 2013, Edwards helped turn the Vikings defense around in 2014, his 1st season as defensive coordinator. With the help of rookie LB Anthony Barr, 1st-year starter Griffen and S Harrison Smith, the Vikings had the NFL's most-improved defense in 2014, allowing 7.1 fewer offensive points per game in 2014 than in 2013. With a revamped defense that included 8 new starters, Edwards helped numerous Vikings have breakout seasons. Griffen recorded a career-best 12.0 sacks and was named NFC Defensive Player of the Month in October after recording 6.0 sacks and a forced fumble in a 4-game span. Smith led the Vikings defense with 5 interceptions and was the only player in the NFL with 3+ interceptions and 3.0+ sacks. Edwards played an instrumental role in the development of Barr, a rookie 1st-round pick (#9 overall). Barr was named NFC Defensive Player of the Week in Week 8 after forcing and recovering a fumble in OT and returning it for a TD. Free agent pickup DT Tom Johnson notched a career-high 6.5 sacks as he found a home on the Vikings line after a journeyman career.

Edwards entered the NFL with the Dallas Cowboys and remained there from 1998-2001. Serving as the LBs coach, Edwards worked under Defensive Coordinator Mike Zimmer, who led the Cowboys' defensive attack. Under Edwards' guidance, Dexter Coakley, a 3rd-round draft choice in 1997, was selected to the Pro Bowl twice over the 4-year span (1999, 2001).

Before making the leap to the NFL ranks, Edwards held collegiate assistant posts at Florida (1991), Appalachian State (1992-95), Duke (1996) and Georgia (1997). A 4-year letterman at Duke University, Edwards was twice named the special teams captain and an honorable mention All-ACC selection at linebacker in 1989. A native of Siler City, N.C., Edwards and his wife, Jami, have a son, B.J.



MIKE PRIEFER
Special Teams Coordinator

Mike Priefer enters his 6th year with the Vikings as the special teams coordinator. The 15-year NFL coaching veteran has held the same title with the Denver Broncos and Kansas City Chiefs in years past.

Priefer's special teams units are known for creating big-play opportunities. Since entering the NFL, Priefer has seen his units account for 23 scores (11 KOR, 7 PR, 3 blocked punts, 1 botched fake FG and 1

safety). He has also seen his squads block 23 kicks (9 punts, 9 FGs and 5 PATs) since 2002. Since Priefer joined the Vikings in 2011, Minnesota is tied with the Eagles for the most special teams TDs with 11 (6 KOR, 3 PR and 2 blocked punts) over that 5-year span.

Priefer has helped David Tyree (ST), Chris Hanson (P), Blair Walsh (K) and Cordarrelle Patterson (RS) earn Pro Bowl nods. Both Walsh and Patterson were named 1st-team All Pro as rookies in 2012 and 2013, respectively. Priefer went to the playoffs with the Giants in 2005 (NFC East Champions), 2006 with Kansas City (Wild Card), 2012 with the Vikings (Wild Card) and 2015 (NFC North Champions). In 2012, Priefer was named Special Teams Coach of the Year as voted on by his NFL counterparts, and his units ranked #1 in the NFL by the acclaimed Dallas Morning News special teams rankings.

In 2015, the Vikings ST special teams units were again among the NFL's best. For the 2nd time in the last 3 years, the Vikings led the NFL in kick return average. Patterson led the way with a 31.8 kick return average and tied for the NFL lead with 2 KR TDs. Patterson was selected as an All-Pro by the PFWA. PR Marcus Sherels continued to be one of the most reliable and elusive return men in the league. Sherels took back his franchise-best 3rd PR for a TD at Chicago (11/1/15), earning NFC Special Teams Player of the Week honors for his performance against the Bears. Since 2013, Sherels leads the NFL in PR average with an 11.4 clip. The former Gopher has the most 50+ yard punt returns in team history with 5. P Jeff Locke continues to hold the career-best net punting average for Minnesota at 38.7. Locke stopped 23 punts inside the 20 in 2015. K Blair Walsh led the NFL with 34 FGs (2nd most in team history), including 2 game-winners: at Chicago (11/1/15) and vs. St. Louis (11/8/15). Walsh connected on 6 FGs of 50+ yards, 2nd-best in the NFL (Robbie Gould, 7). Since 2012, Walsh leads the NFL with 23 FGs of 50+ yards and has the 3rd-most FGs (121). Walsh earned NFC Special Teams Player of the Week Honors vs NYG (12/27/15) for his 5-FG performance.

In 2013, the Vikings showcased the #1 KR man in the NFL, Cordarrelle Patterson, and the #2 PR man in Marcus Sherels. Patterson was named 1st-Team All-Pro and selected to the Pro Bowl after his record-breaking season. Patterson was also named NFC Special Teams Player of the Month for September and NFC Special Teams Player of the Week for his performance vs. Green Bay (Week 8). The rookie broke the Vikings' single-season record with 1,393 KR yards on 43 returns (32.4 average) with 2 KR TDs, leading the NFL in all categories. The 32.4 KR average is 4th-highest in the NFL since the 1970 merger and highest since 1985. Not to be outdone, PR Marcus Sherels set the team record with a 15.2 PR average (2nd in the NFL).

The 2012 Vikings' special teams units reached new heights. Priefer's  $\overline{\text{KOR}}$  unit ranked 2nd in the NFL with a 24.6 average start following kickoffs. Rookie K Blair Walsh made NFL history going 10-10 on FGs of 50+ yards, earning Pro Bowl and 1st-Team All-Pro by the AP.

Prior to joining the Vikings in 2011, Priefer served as an NFL special teams coach for 9 seasons: Jacksonville (2002), New York Giants (2003-05), Kansas City (2006-08) and Denver (2009-10). From 1994-2001, Priefer coached special teams at the collegiate level, working for Navy (1994-96), Youngstown State (1997-98), VMI (1999) and Northern Illinois (2000-01).

Priefer owns a bachelor's degree from Navy and a master's degree from the University of Maryland. His father, Chuck, was a long-time coach who worked in the NFL (Detroit, Green Bay and San Diego) for 17 seasons and college ranks for 12 years. Priefer was born in Cleveland and moved frequently as a coach's son, graduating high school in Green Bay. He is married to Debbie, with whom he has 4 children: Samantha, Michael Jr., Wilson and Katie.

## **2016 ASSISTANT COACHES**



**RYAN FICKEN** Assistant Special Teams Coach

\*HANK FRALEY Assistant Offensive Line Coach

\*JONATHAN GANNON Assistant Defensive Backs Coach

**JERRY GRAY** Defensive Backs Coach

\*JEFF HOWARD Defensive Assistant

JEFF HURD Assistant Strength & Conditioning Coach

\*ANDREW JANOCKO Quality Control-Offense

**CHAZ MAHLE** Assistant Strength & Conditioning Coach

**ANDRE PATTERSON** Defensive Line Coach

\*DREW PETZING Assistant Wide Receivers Coach

\*ROBERT RODRIGUEZ Assistant Defensive Line Coach

**BRENT SALAZAR** Strength & Conditioning Coach

PAT SHURMUR Tight Ends Coach

**TONY SPARANAO** Offensive Line Coach

**KEVIN STEFANSKI** Running Backs Coach

**GEORGE STEWART** Wide Receivers Coach

**SCOTT TURNER** Ouarterbacks Coach

\*ADAM ZIMMER Linebackers Coach

\* Denotes in booth on game day

# **2016 SCHEDULE NOTES**



Date	Opponent	Series	Notes
9/11	at Tennessee W, 26-15	9-4-0 (2-3-0)	The Vikings captured their 1st victory of the season thanks to suffocating defense. LB Eric Kendricks scored on a 77-yard INT return and DE Danielle Hunter returned a fumble 24 yards for a TD, carrying the Vikings to a 25-16 win. QB Shaun Hill, who made his 1st start as a Viking, threw for 236 yards and helped lead an offense that did not turn the ball over once. Defensively, the Vikings created 3 turnovers and held the Titans to only 64 yards rushing in the Kickoff Weekend contest. WR Stefon Diggs recorded his 3rd career 100+ yard receiving effort with a 7-catch 103-yard peformance.
9/18	Green Bay W, 17-14	51-59-2 (27-28-0)	QB Sam Bradford led the Vikings to a 17-14 victory in his 1st game with Minnesota. Bradford threw for 286 yards, 2TDs and 0 INTs on 22-of-31 passing. WR Stefon Diggs had a career night hauling in 9 passes for 182 yards and 1TD. Diggs' 182 yards is the 8th most in Vikings history in a single game. The Vikings defense got to Aaron Rodgers for 5 sacks and forced 4 fumbles, recovering 2 of them. For the 1st time since 2009, the Vikings secured back-to-back wins over the Packers.
9/25	at Carolina W, 22-10	8-5-0 (2-2-0)	In the team's first trip to Carolina since Oct. 30, 2011, the Vikings brought home their 6th-straight regular season win with a 22-10 victory over the defending NFC Champions. The Vikings totaled 8 sacks, 1 shy of tying the team record, had 3 INTs and registered the 1st safety since 2011. DE Everson Griffen tied his career high with 3.0 sacks in the game. QB Sam Bradford and TE Kyle Rudolph connected for a TD for the 2nd consecutive game.
10/3	NY Giants W, 24-10	16-12-0 (8-5-0)	The Vikings extended their regular season win streak to 7 after defeating the New York Giants, 24-10, on Monday Night Football in Week 4. QB Sam Bradford threw for 262 yards, 1 TD, 0 INTs and compiled a passer rating of 101.9. TE Kyle Rudolph caught a TD for the 3rd consecutive game and CB Xavier Rhodes secured his 3rd career INT to help power the Vikings to a 4-0 record.
10/9	Houston W, 31-13	4-0-0 (2-0-0)	Vikings QB Sam Bradford threw for 271 yards on 22-of-30 passing against the NFL's top ranked passing defense en route to a 31-13 victory over the Houston Texans. The Vikings defense held the Texans to 214 total yards and didn't allow a TD until late in the game. WR Adam Thielen had a career game hauling in 7 passes for 127 yards (both career highs) and 1 TD.
10/23	at Philadelphia L, 10-21	13-13-0 (6-9-0)	The Philadelphia Eagles handed the Minnesota Vikings their 1st loss of the 2016 season. The Eagles forced the Vikings offensive to turn the ball over for the 1st time all season and returned a kick 98 yards for a TD to power Philadelphia to a 21-10 win. Vikings WR Cordarrelle Patterson caught a TD for the 2nd straight game and had 7 receptions for 67 yards. CB Xavier Rhodes and S Andrew Sendejo each snagged their 2nd INT of the season.
10/31	at Chicago	57-51-2 (22-30-2)	The Vikings look to post their 2nd-straight win at Soldier Field for the 1st time since the 1999-2000 seasons. Last season, the Vikings won in Chicago, 23-20, marking the 1st time since 2007 Minnesota won at Soldier Field. In the 2015 matchup at Chicago, RB Adrian Peterson rushed for 103 yards and K Blair Walsh kicked a 36-yard FG as time expired to earn the Vikings a 23-20 win, ending a 7-game skid at Solider Field. QB Teddy Bridgewater engineered two late scoring drives fueled by long completions to WRs Stefon Diggs and Charles Johnson to avoid OT and lift the Vikings to 5-2 on the season.
11/6	Detroit	71-36-2 (39-14-1)	Minnesota hosts Detroit for the 55th time in franchise history. The Vikings improved their home record against the Lions to 39-14-1 with a 26-16 win in Week 2 of the 2015 campaign. In RB Adrian Peterson's 1st game in Minnesota in 658 days, the Pro Bowler accounted for 192 total yards, including 134 yards rushing.
11/13	at Washington	12-12-0 (6-6-0)	The Vikings will travel to the Nation's Capital looking to capture the lead over the Washington Redskins in the series that stands at 12-12 overall and 6-6 both in Washington and Minnesota. The Vikings own a 2-game win streak over the Redskins, with both wins taking place in Minnesota. The Vikings fell to the Redskins 38-26 in Washington during the 2012 campaign. The game marks the 6th time in 7 seasons for Minnesota to square off against Washington.
11/20	Arizona	15-11-0 (9-4-0)	A season ago, Minnesota squared off against Arizona in a <i>Thursday Night Football</i> , a game that ended with a 23-20 Cardinals win, the Vikings final loss of the 2015 regular season. QB Teddy Bridgewater threw for a career-high 336 yards and posted a 108.0 passer rating, but the Vikings' rally fell short in the desert.
11/24	at Detroit	71-36-2 (32-22-1)	Coming off a season sweep of the Lions during the 2015 campaign, the Vikings look to improve on their 5-1 Thanksgiving record as they head to Detroit. In last season's Week 7 contest at Ford Field, Minnesota prevailed 28-19, as rookie WR Stefon Diggs burst onto the scene. The rookie pass catcher hauled in six catches for 108 yards and a highlight-reel diving TD grab. In his 1st three NFL games, Diggs recorded 19 catches for 324 yards and one TD.
12/1	Dallas	14-15-0 (7-9-0)	The Dallas Cowboys and Minnesota Vikings square off in the regular season for the first time since 2013, a 27-23 Cowboys win at AT&T Stadium. The Cowboys lead the series 15-14 and have won 7 of 9 games played in the Land of 10,000 Lakes. The last game in Minnesota between the two teams was a 24-21 Viking win on Oct. 17, 2010.
12/11	at Jacksonville	4-1-0 (1-0-0)	Minnesota returns to Jacksonville for only the 2nd time in franchise history, looking to remain perfect against the Jaguars in their stadium. In the last meeting between the two teams it took overtime to decide the outcome. The Vikings won the 2012 regular season opener 26-23 to start their 2012 playoff campaign against Minnesota native Gus Bradley, the Jaguars head coach.
12/18	Indianapolis	7-16-1 (7-5-1)	The Vikings look to snap a 4-game skid against the Indianapolis Colts dating back to Dec. 24, 2000, a 31-10 Colts win. In the most recent matchup, Minnesota fell to Indianapolis 23-20 in Indianapolis on Sept. 16, 2012. The Vikings hold a 7-5-1 record at home against the Colts despite an 0-11 record on the road.
12/24	at Green Bay	50-59-2 (24-31-2)	In the 2015 season finale at Lambeau Field, Minnesota won its 1st contest in Green Bay since 2009 in QB Brett Favre's return to Lambeau. The Vikings 20-13 victory a season ago earned Minnesota the NFC North crown breaking a 4-year run by Green Bay. The win also gave 2nd-year head coach Mike Zimmer his 1st playoff appearance as a head coach and was the 1st time since 2012 Minnesota earned a playoff berth.
1/1/17	Chicago	57-51-2 (35-21-0)	In the 1st of three wins to end the 2015 campaign and capture the NFC North the Vikings downed the Bears 38-17 in the 3rd meeting between the franchises at TCF Bank Stadium. In the win, 2nd-year QB Teddy Bridgewater accounted for 5 TDs (4 passing, 1 rushing) in his most productive day as a pro.

## **2016 TEAM NOTES**



## **2016 CAPTAINS**

The Minnesota Vikings named LB **Chad Greenway**, DE **Everson Griffen**, RB **Adrian Peterson**, DE **Brian Robison** and TE **Kyle Rudolph** the team captains for the entire 2016 season. In addition to the season captains another Viking will be selected to join on a game-by-game basis.

Weekly Game Captain
WR Adam Thielen
CB Marcus Sherels
LB Audie Cole
DE Justin Trattou
RB Matt Asiata
LB Emmanuel Lamur



## **2016 ATTENDANCE BY GAME**

Game	Attendance
at Tennessee (9/11)	63,816
vs. Green Bay (9/18)	66,813 (Vikings home game record)
at Carolina (9/17)	73,813
vs. New York Giants (10/3)	66,690
vs. Houston (10/9)	66,683
at Philadelphia (10/23)	69,596

# **2016 GJALLARHORN SOUNDERS**

Game	Sounder (Description)
vs. San Diego (8/28)	David Plummer (2016 Olympic medalist and former Gopher swimmer)
vs. Los Angeles (9/1)	. Dave Mansell (Mortenson Construction General Superintendant)
vs. Green Bay (9/18)	.Bud Grant (Former Vikings Head Coach and Pro Football HOF'er)
vs. New York Giants (10/3).	.Randy Moss (Former Vikings WR)
vs. Houston (10/9)	. Tommy Kramer (Former Vikings QB)



# **2016 NEW FACES**

FREE AGENTS/TRADES/	WAIVERS	(5)
Player	Pos.	School
Sam Bradford (T-Phi.)	QB	Oklahoma
		Ohio State
Ronnie Hillman (FA-Den.)	RB	San Diego State
Emmanual Lamur (FA-Cin.)	LB	Kansas State
Jake Long (FA-Atl.)	T	Michigan

DRAFTED ROOKIES BY ROUND (6)							
Player	Pos.	School					
		Mississippi					
2) Mackensie Alexander (#5	4)CB	Clemson					
4) Willie Beavers (#121)	G	Western Michigan					
5) Kentrell Brothers (#160)	LB	Missouri					
6) David Morgan (#188)	TE	Texas-San Antonio					
7) Jayron Kearse (#244)	S	Clemson					



## **2016 VIKINGS PRACTICE SQUAD**

The following 10 players make up the Vikings practice squad in 2016:

Player			
Moritz Böhringer	WR	N/A (Germany)	R
Kyle Carter	TE	Penn State	R
Isaac Fruechte	WR	Minnesota	1
C.J. Ham	RB	Augustana	R
Sean Hickey	T	Syracuse	1
Toby Johnson	DT	Georgia	1
Brian Leonhardt	TE	Bemidji State	3
		Illinois State	
Joel Stave	OB	Wisconsin	R
Stephen Weatherly	DE	Vanderbilt	R

## **VIKINGS TEAM NOTES**



## 2016 VIKINGS SEASON HONOR ROLL

#### **WR Stefon Diggs**

#### NFC Offensive Player of the Week - Week 2, 2016 - vs. GB (9/18)

- Set career highs in receptions (9) and receiving yards (182).
- Hauled in a 25-yard TD reception, his 1st TD of the 2016 season, in the 17-14 win over Green Bay in the inaugural game at U.S. Bank Stadium.



#### **DE Everson Griffen**

#### NFC Defensive Player of the Week - Week 3, 2016 - at CAR (9/25)

- Tied career high with 3.0 sacks on Cam Newton.
- Totaled 4 tackles and 3 TFLs, helping the Minnesota defense hold the league's No. 1 scoring offense to 10 points.



#### **LB Eric Kendricks**

#### NFC Defensive Player of the Week - Week 1, 2016 - at TEN (9/11)

- Returned his 1st career INT 77 yards for a his 1st career TD.
- Had 7 tackles, including 1 TFL, and added 1 PD in the road victory.



## **VIKINGS NFC PLAYERS OF THE WEEK**

Minnesota has 12 current players that have earned 22 NFC Player of the Week honors as members of the Vikings. Below is the list of honorees in the Mike Zimmer era.

Anthony Barr - Defensive Player of the Week at TB (10/26/14)

- Finished with 9 tackles, 1 sack, 3 QB hurries and 1 PD.
- Forced a fumble, recovered it and returned it 27 yards for the game-winning TD in OT.

Stefon Diggs - Offensive Player of the Week vs. GB (9/18/16)

- Set career highs in receptions (9) and receiving yards (182).
- Scored on a 25-yard reception, his 1st TD of the 2016 season and 5th of his career.

Everson Griffen - Defensive Player of the Week at CAR (9/25/16)

- Tied career high with 3.0 sacks on Cam Newton
- Totaled 4 tackles and 3 TFLs, helping the Minnesota defense hold the league's No. 1 scoring offense to 10 points.

Linval Joseph - Defensive Player of the Week vs. STL (11/8/15)

- Joseph was credited with 10 tackles (7 solo), 0.5 sacks, 3 TFLs and 2 pressures in the victory.
- The 10 combined tackles from Joseph was tied for the most by a DT in a game that season.

**Eric Kendricks -** Defensive Player of the Week at TEN (9/11/16)

- Returned his 1st career INT 77 yards for his 1st career TD.
- Had 7 tackles, including 1 TFL, and added 1 PD in the road victory.

Terence Newman - Defensive Player of the Week at OAK (11/15/15)

- Newman picked off 2 passes, the 6th time in his career that he recorded multiple INTs in a game.
- Had a career-high 5 passes defensed and 4 tackles in the road victory.

Marcus Sherels - Special Teams Player of the Week at CHI (11/1/15)

- Returned a punt 65 yards for a touchdown in the 1st quarter to give the Vikings a 7-3 lead against the Bears at Soldier Field.
- He also returned a punt 12 yards to kick-start the Vikings game-winning drive.
- Sherels averaged 25.7 yards on 3 returns and led the Vikings with 2 special teams tackles.

Adam Thielen - Special Teams Player of the Week vs. CAR (11/30/14)

- Blocked a punt in the first quarter of the contest and returned it 30 yards for a touchdown, the Vikings first blocked punt return touchdown since October 12, 1986 (Issiac Holt). Also added 2 special teams tackles.
- The 30-yard return on the blocked punt was the longest in franchise history until Everson Griffen returned a Jasper Brinkley blocked punt 43 yards in the second quarter of the game. The two blocked punt return touchdowns marked the 4th time since the 1970 merger and the 1st time since September 30, 1990 (Kansas City Chiefs) that the feat has occurred.

Blair Walsh - Special Teams Player of the Week vs. NYG (12/27/15)

- Was a perfect 5-for-5 on field goals of 32, 52, 22, 53 and 27 yards. He also made four of the five extra points from this year's new distance of 33 yards.
- Scored 19 points, the most in a game by an NFC player in 2015.

# **2016 ROSTER NOTES**



## **2016 SCHEDULE STRENGTH**

A look at the most difficult schedules in 2016 based on opponents' 2015 record.

Rank Team	. Combined W-LPct.
T-1. San Francisco 49ers	. 142-114555
T-1. Atlanta Falcons	. 142-114555
3. Los Angeles Rams	. 141-115551
4. New Orleans Saints	. 140-116547
T-5. Seattle Seahawks	. 139-117543
T-5. Tampa Bay Buccaneers	. 139-117543
T-7. Arizona Cardinals	. 136-120531
T-7. New York Jets	. 136-120531
9 .New England Patriots	. 134-122523
10. Buffalo Bills	. 133-123520
11. Miami Dolphins	. 132-124516
12. Carolina Panthers	. 131-125512
13. San Diego Chargers	. 130-126
14. Denver Broncos	. 129-127504
15. Oakland Raiders	. 128-128500
16. Kansas City Chiefs	. 127-129496
17. Washington Redskins	. 126-130492
18. Minnesota Vikings	. 125-131488
T-19. Houston Texans	. 124-132484
T-19. Baltimore Ravens	. 124-132484
21. Cleveland Browns	. 123-133480
22. Indianapolis Colts	
T-23. Pittsburgh Steelers	. 121-135473
T-23. Tennessee Titans	. 121-135473
T-23. Jacksonville Jaguars	. 121-135473
26. Philadelphia Eagles	. 120-136469
T-27. Cincinnati Bengals	. 119-137465
T-27. Detroit Lions	
T-27. Dallas Cowboys	
T-30. Chicago Bears	
T-30. New York Giants	
32. Green Bay Packers	. 117-139457

# **PRONUNCIATION GUIDE**

PLAYER	PRONUNCIATION
Matt Asiata	
Moritz Böhringer	MO-ritz BO-ringer
Joe Berger	
Audie Cole	
Stefon Diggs	Steff-ON
Brandon Fusco	
Taylor <b>Heinicke</b>	high-na-KEY
Danielle Hunter	
Linval Joseph	lin-VALL
Matt Kalil	kuh-LIL
Jayron Kearse	JAY-rahn
Zac <b>Kerin</b>	
Emmanuel Lamur	luh-MER
Cordarrelle Patterson	core-DARE-ul
Brian Robison	ROB-ah-sin
Andrew Sendejo	sin-DAY-ho
Joel Stave	
Shamar Stephen	STEF-an
Marcus Sherels	
Adam Thielen	THEE-lin

COACHES	PRONUNCIATION
Mike Priefer	PREE-fer
Andrew Janocko	juh-NO-coe

## **ROSTER NOTES**

Oldest Viking Player	Terence Newman	38, born 9/7/78
Youngest Viking Player	Laquon Treadwell	21, born 6/14/95
Most Seasons as a Viking	Chad Greenway	11
Most NFL Seasons	Shaun Hill	15
*College with the most Vikings	UCLA	4
*Conference with the most Vikings	s SEC	10 players on roste
<u>Largest Viking</u>	Linval Joseph	6-4, 329 lbs
Smallest Viking	Blair Walsh	5-10, 170 lbs
Former 1st-Round Draft Picks	15	Anthony Barr Sam Bradford Teddy Bridgewater Sharrif Floyd Chad Greenway Matt Kalil Jake Long Terence Newman Cordarrelle Patterson Adrian Peterson Xavier Rhodes Andre Smith Harrison Smith Laquon Treadwell Trae Waynes
Pro Bowlers	12	Anthony Barr Teddy Bridgewater Chad Greenway Everson Griffen Matt Kalil Jake Long Terence Newman Cordarrelle Patterson Adrian Peterson Kyle Rudolph Harrison Smith Blair Walsh
Coaches who played in the NFL	3	Hank Fraley Jerry Gray George Stewart

<sup>\*</sup>According to the 53-man roster

## **VIKINGS TEAM NOTES**



## **2016 BY THE NUMBERS**

#### 7

3rd down conversions by opponents against the Vikings defense since Week 4, the lowest in the NFL. The Vikings are holding opponents to 19.4% (7/36) 3rd-down conversion rate their last 3 games.

#### 11

Defensive starters returning for the Vikings for a unit that ranked 5th in points allowed in 2015.

#### 12

Career interceptions for S **Harrison Smith** since entering the League in 2012. Smith is 1 of 3 players (Luke Kuechly, CAR; Reshad Jones, MIA) in the NFL to have at least 12 INTs and 6.0 sacks since 2012.

#### 23

Receiving yards for Odell Beckham, Jr. against the Vikings defense in Week 4, the lowest total of his career.

#### 24

Career 50+ yard FGs for K **Blair Walsh**, marking a team record and the most in the NFL since he entered the League in 2012. Justin Tucker is 2nd with 22.

#### 47.6

Cam Newton's passer rating against the Vikings in Week 3. It is the 4th-lowest passer rating of Newton's career.

#### 63.7

Opponent's passer rating against the Vikings in 2016, the lowest mark in the NFL. The Vikings have held teams under a 65.0 rating in 4 of the 6 contests.

#### 70.7

Aaron Rodgers' passer rating against the Vikings in Week 2. It is the lowest passer rating of Rodgers career in his 17 games vs. the Vikings.

#### 63

Punt return yards allowed through the first 6 games by the Vikings punt unit, tied for 6th best in the NFL.

#### 324

WR **Adam Thielen's** receiving yards in 2016 through 6 games, already giving him a new career high. Thielen entered the season with 281 career receiving yards after his 1st 2 seasons.

#### 1,026

Career rushing yards for RB **Jerick McKinnon**. The 3rd year back surpassed 1,000 yards at Philadelphia (10/23).



## **2016 NFL STANDINGS**

20 10 N	Ц.	۲		חוי	IADI	NU					
					P	AFC Eas	st				
Team	w	L	т	Pct.	Home	Away	Div.	Conf.	PF	PA	Streak
New England				.857	3-1	3-0	1-1	5-1	176	107	Won 3
Buffalo		3		.571	2-1	2-2	1-2	1-3	187	131	Lost 1
Miami	3			.429	3-1	0-3	1-1	3-3	146	159	Won 2
NY Jets	2	Э	U	.286	1-2	1-3	1-0	2-3	119	180	Won 1
						FC Nor					
Team	W	L	T	Pct.	Home	Away	Div.	Conf.	PF	PA	Streak
Pittsburgh	4	3	0	.571	3-1	1-2	1-0	3-2	170	150	Lost 2
Baltimore	3	4	0	.429	1-2	2-2	1-0	3-2	133	139	Lost 4
Cincinnati	3	4	0	.429	2-1	1-3	1-1	3-3	140	162	Won 1
Cleveland	0	7	0	.000	0-2	0-5	0-2	0-5	130	207	Lost 7
					Α	FC Sou	ıth				
Team	w	L	т	Pct.		Away		Conf.	PF	PA	Streak
Houston		2		.667	4-0	0-2	2-0	3-1	108	127	Won 1
	3			.429	2-1	1-3	1-2	2-3	194	200	Won 1
Indianapolis											
Tennessee	3			.429	1-3	2-1	0-2	2-3	146	161	Lost 1
Jacksonville	2	4	0	.333	1-3	1-1	1-0	1-3	117	160	Lost 1
						FC 144-	-4				
T			_	D-4	_	FC We		C 6	DE	D4	C4
Team				Pct.		Away		Conf.		PA	Streak
Oakland				.714	1-2	4-0	1-1	4-1	185	179	Won 1
Denver		2		.667	2-1	2-1	0-1	2-1	140	108	Lost 2
Kansas City	4	2	0	.667	3-0	1-2	2-0	3-2	136	123	Won 1
San Diego	3	4	0	.429	2-1	1-3	1-2	2-3	206	185	Won 2
					<u>N</u>	NFC Eas	<u>st</u>				
Team	W	L	Т	Pct.	Home	Away	Div.	Conf.	PF	PA	Streak
Dallas	5	1	0	.833	2-1	3-0	1-1	4-1	159	107	Won 5
Philadelphia	4	2	0	.667	3-0	1-2	0-1	2-2	156	88	Won 1
Washington	4	3	0	.571	2-2	2-1	2-1	2-2	159	162	Lost 1
NY Giants	4	3	0	.571	2-1	2-2	1-1	3-3	133	141	Won 2
					N	FC Nor	<u>th</u>				
Team	W	L	Т	Pct.	Home	Away	Div.	Conf.	PF	PA	Streak
Minnesota	5	1	0	.833	3-0	2-1	1-0	3-1	129	84	Lost 1
Green Bay	4	2	0	.667	3-1	1-1	2-1	3-2	140	123	Won 1
Detroit	4	3	0	.571	3-1	1-2	0-2	3-2	170	170	Won 3
Chicago	1	6	0	.143	1-2	0-4	1-1	1-3	111	169	Lost 3
3											
					N	FC Sou	ıth_				
Team	w	L	т	Pct.	Home	Away	Div.	Conf.	PF	PA	Streak
Atlanta	4	3	0	.571	1-2	3-1	2-1	2-2	229	199	Lost 2
Tampa Bay	3	3	0	.500	0-2	3-1	2-0	3-2	128	159	Won 2
New Orleans					1-2	1-2	1-1	1-2	176	195	Lost 1
Carolina				.167	1-2	0-3	0-3	1-4	161	176	Lost 4
Caronna	'	ر	J	.10/	. 4	0 3	0 3	. ¬	101	170	2031 7
					N	IFC We	st				
Team	w	L	т	Pct.	_	Away		Conf.	PF	PA	Streak
Seattle	4			.750	3-0	1-1-1		2-1-1	111	84	Tied 1
Arizona		3		.500	2-2-1	1-1	1-1-1				Tied 1
Los Angeles				.429	1-2	2-2	2-1	3-3	120		Lost 3
San Francisco					1-3	0-3	1-2	1-5	144	219	Lost 6
Juli i idilicisco	- 1	J	J	. i -rJ	, ,	5 5	. 4		( -	217	20300

## **VIKINGS 2016 TEAM NOTES**



## FIRST ROUND FOCUS

The Vikings feature 15 players on the roster who entered the NFL as 1st-round draft choices, 11 of which were selected by the Vikings.

#### VIKINGS 1ST-ROUND TALENTS

PLAYER, TEAM	SEASON, SELECTION
Terence Newman, Dallas	2003, #5
Chad Greenway, Minnesota	2006, #17
Adrian Peterson, Minnesota	2007, #7
Jake Long, Miami	2008, #1
Andre Smith, Cincinnati	2009, #6
Sam Bradford, St. Louis	2010, #1
Matt Kalil, Minnesota	2012, #4
Harrison Smith, Minnesota	2012, #29
Sharrif Floyd, Minnesota	
Xavier Rhodes, Minnesota	2013, #25
Cordarrelle Patterson, Minnesota	2013, #29
Anthony Barr, Minnesota	2014, #9
Teddy Bridgewater, Minnesota	2014, #32
Trae Waynes, Minnesota	2015, #11
Laquon Treadwell, Minnesota	2016, #23

## **ALOHA VIKINGS**

The Vikings have 12 players who have earned a combined 23 Pro Bowl honors.

#### PRO BOWL BERTHS AMONG VIKINGS

PLAYER	SEASONS
Adrian Peterson, RB, 7	2007, '08, '09, '10, '12, '13, '15
Chad Greenway, LB, 2	2011, '12
Terence Newman, CB, 2 (Dallas)	2007, '08
Jake Long, T, 4 (Miami)	2008, '09, '10, '11
Matt Kalil, T, 1	2012
Kyle Rudolph, TE, 1	2012
Blair Walsh, K, 1	2012
Cordarrelle Patterson, KR, 1	2013
Everson Griffen, DE, 1	2015
Harrison Smith, S, 1	2015
Anthony Barr, LB, 1	2015
Teddy Bridgewater, QB, 1	2015

## HOUSEWARMING PARTY

The Vikings opened U.S. Bank Stadium in style with a nationally-televised NBC Sunday Night Football game vs. border rival Green Bay (9/18). The 17-14 win gave the Vikings a 3-0 mark when opening their home fields, at Met Stadium in 1961 (the opening game of the franchise), the Metrodome in 1982 and now U.S. Bank Stadium. Packers WR Jordy Nelson scored the 1st TD in the new stadium on a 1-yard pass from Aaron Rodgers at 5:04 in the 1st quarter. Vikings TE Kyle Rudolph scored the 1st Vikings TD in the venue at 10:14 of the 2nd quarter on an 8-yard scoring throw from Sam Bradford.

#### **VIKINGS OPENING GAMES AT THEIR STADIUMS**

GAME	SCORE
Met Stadium, 9/17/61 vs. Chicago (32,236)	W 37-13
HHH Metrodome, 9/12/82 vs. Tampa Bay (58,44)	W 17-10
U.S. Bank Stadium, 9/18/16 vs. Green Bay (68.813)	W 17-14

## SUPER MEN

The Vikings have 4 players and 4 coaches who have been in the Super Bowl, including Head Coach Mike Zimmer, who helped Dallas claim Super Bowl XXX.

#### VIKINGS WITH SUPER BOWL EXPERIENCE

PARTICIPANT, TEAM	SUPER BOWL
Mike Zimmer, Dallas	XXX vs. Pittsburgh
Norv Turner, Dallas	XXVII vs. Buffalo, XXVIII vs. Buffalo
Hank Fraley, Philadelphia (player)	XXXIX vs. New England
Adam Zimmer, New Orleans	XLIV vs. Indianapolis
Linval Joseph, NY Giants (player)	XLVI vs. New England
Justin Trattou, NY Giants (player)	XLVI vs. New England
Alex Boone, San Francisco (player)	XLVII vs. Baltimore
Ronnie Hillman, Denver (player)	50 vs. Carolina

## **TEAM RECORDS SINCE 1970 MERGER**

The Vikings **402** wins since the **1970** AFL-NFL merger rank 6th in the NFL over that span and trail only behind Dallas and San Francisco in the NFC. The Vikings have won 17 Division titles since the 1970 season, the 4th-most among NFL teams, and have made 26 playoff appearances, the 3rd-most in the NFL and 2nd in the NFC behind only Dallas.

#### Wins by NFL teams since the 1970 AFL-NFL merger

Team	Wins
1) Pittsburgh	437
2) Denver	422
3) Dallas	418
4) Miami	417
5) New England	405
6) Minnesota	402
7) San Francisco	401

#### Playoff berths by NFL teams since the 1970 AFL-NFL merger

Team	Playoffs
1) Pittsburgh	28
2) Dallas	27
3) Minnesota	26
4) San Francisco	24

## Division titles by NFL teams since the 1970 AFL-NFL merger Team Playoffs

24
21
19
18
17
17

## **HOME FIELD ADVANTAGE**

The Vikings began a 2-year stint at TCF Bank Stadium in 2014 hoping to continue the strong home record they have held throughout their history. The Vikings finished 11-6 (11-5 in 2014-15) in their 17 regular season games at TCF Bank Stadium. The Vikings have amassed the 3rd-most home wins by an NFL team since the 1970 AFL-NFL merger. The club moved from Metropolitan Stadium following the 1981 season, playing at Mall of America Field at HHH Metrodome starting in 1982. The Vikings played 260 regular season and playoff games indoors, notching a 168-92 record. In 2010 the team endured the loss of the final 2 home games of the season following the collapse of the Dome roof due to heavy snows and blizzard conditions. The Vikings played "host" to the NY Giants at Detroit's Ford Field and played the regular season home finale at TCF Bank Stadium on the University of Minnesota campus when Chicago visited for a Monday Night Football matchup on 12/20/10. Ironically, the game was 29 years to the day since the last outdoor Vikings game in Minnesota, the finale at Met Stadium on 12/20/81 against Kansas City.

#### Home records of NFL teams since the 1970 AFL-NFL merger

realli	VVIIIS
Pittsburgh	259-100-1
Denver	252-105-4
Minnesota	241-118-1
Miami	237-121-1
Dallas	233-126
New England	232-127
Green Bay	227-127-6
San Francisco	221-136-3

## Vikings best home records- regular season

Vikings best nome records-regular season		
Team	Record	
1989	8-0	
1998	8-0	9-1 w/playoffs
2009	8-0	9-0 w/playoffs
1969	7-0	9-0 w/playoffs
1970	7-0	
1973	7-0	9-0 w/playoffs
1975	7-0	

## **VIKINGS 2015 TEAM NOTES**



## **4 QUARTERS OR MORE**

The Vikings OT win vs. St. Louis in 2015 was the 2nd in TCF Bank Stadium and the current 4-game OT win streak is the longest in Vikings history. **The Vikings are 3-0 in OT games under Mike Zimmer.** 

Vikings Recent OT Games	
Game	Score
11/8/15 vs. St. Louis	21-18 W
12/7/14 vs. NY Jets	30-24 W
10/26/14 at Tampa Bay	19-13 W
12/1/13 vs. Chicago	23-20 W
11/24/13 at Green Bay	26-26 T
9/9/12 vs. Jacksonville	26-23 W

## SPECIAL DELIVERY

The Vikings have notched **6 KO Return TDs, 5 PR TDs and 2 TDs on blocked punt returns** during the 6 seasons (2011-16) Mike Priefer has led the Vikings special teams units. The Vikings return and coverage units rank among the NFL leaders in recent seasons. Marcus Sherels extended his own team record with his 5th career PR TD vs. Houston (10/9/16), double the number of the next 2 Vikings punt returners.

2011-16 NFL Special Teams TDs Team	Special Teams TDs
1t) Minnesota	13- (5 PR, 6 KR, 2 BPR)
1t) Philadelphia	13- (5 PR, 4 KR, 4 BPR)
3) Baltimore10- (4	PR, 4 KR, 1 BPR, 1 BFG)
2013-16 NFL Punt Return Average	
Team	PR Avg
1) Minnesota	11.9
2) Baltimore	11.2
2011-16 NFL Kickoff Return Average	
Team	KOR Avg.
Team 1) Baltimore	<b>KOR Avg.</b>
Team 1) Baltimore 2) Minnesota	KOR Avg26.6
Team 1) Baltimore	KOR Avg26.6
Team 1) Baltimore 2) Minnesota 3) Kansas City	<b>KOR Avg.</b>
Team 1) Baltimore	KOR Avg. 26.6 25.4 24.6
Team 1) Baltimore 2) Minnesota	KOR Avg. 26.6 25.4 24.6 24.6 KOR Returns/TDs
Team 1) Baltimore 2) Minnesota 3) Kansas City  2011-16 NFL Kickoff Return Touche Team 1) Minnesota	KOR Avg
Team 1) Baltimore 2) Minnesota	KOR Avg

## VIKINGS BLOCK PARTY

Longest Blocked FG Return- Vikings

Players, Game

The Vikings set a club record with 2 blocked punts for TDs vs. Carolina (11/30/14). Vikings WR **Adam Thielen** blocked the 1st punt of the day and returned it for the TD, becoming only the 4th Viking to do so in team history and the 1st since 1973. In the 2015 season opener at San Francisco (9/14), **Andrew Sendejo** blocked Phil Dawson's 1st FG attempt of the season and **Marcus Sherels** returned it 44 yards, the 2nd-longest in Vikings history.

Longest blocked Fd Return- Vikings	
Player, Game	Blocked FG Ret.
Antoine Winfield, at New Orleans, 10/6/08	59t
Marcus Sherels, at San Francisco, 9/14/15	
Marcus Silereis, at Sail Flaticisco, 9/14/15	
<b>Blocked Punts Returned for TDs in a Game-NF</b>	L (*- both in a half, both in 1st)
Game	TDs
NY Giants vs. Philadelphia, 10/24/43	2
Miami vs. Baltimore, 11/11/73	2
Detroit vs. Green Bay, 9/21/75	
Kansas City vs. Cleveland, 9/30/90	
Minnesota vs. Carolina, 11/30/14	
, , , , , , , , , , , , , , , , , , , ,	
<u>Longest Blocked Punt Return TDs - Vikings</u>	
Player, Game	TD
Everson Griffen, vs. Carolina, 11/30/14	43t
Adam Thielen, vs. Carolina, 11/30/14	30t
Nate Allen, vs. NY Giants, 10/17/76	28t
,	
Most Blocked Punts in a Game - Vikings	

## **SCORING SPREE**

**Cordarrelle Patterson** tied the 3rd-fastest score to open a game in Vikings history twice with 105 and 109-yard kickoff returns.

Fastest Scores in Vikings History	
Player, Game, Play	<b>Elapsed Time</b>
Gerald Hodges, vs. NY Jets (12/7/14), 27t INT Retur	n0:12
Percy Harvin, at Detroit (9/30/12), 105t KOR	0:12
Cordarrelle Patterson, vs. Green Bay (10/27/13), 10	9t KOR 0:13
Cordarrelle Patterson, at Chicgao (9/15/13), 105	5t KOR 0:13
Napolean Harris, at Jacksonville (11/23/08), 27t FR.	0:13
Travis Taylor, vs. New Orleans (9/25/05), 24t Pass	0:13

## THE REAL CORDARRELLE DEAL

Cordarrelle Patterson returned his 4th career KOR TD vs. Seattle (12/6/15), 1 shy of matching the team record and tied the team mark with 2 in a season.

Patterson led the NFI in KO return average at 2015 and in 2013.

Patterson led the NFL in KO return average at 2015	5 and in 2013.
2016 NFL Kickoff Return Leaders Player, Team Cordarrelle Patterson, Minnesota	Avg 29.9 (7/209)
2013-16 NFL Kickoff Return Touchdowns Player, Season Cordarrelle Patterson, Minnesota	TDs 4
Josh Huff  Longest Kickoff Returns- Vikings Player, Game Cordarrelle Patterson, vs. Green Bay, 10/27/13 Cordarrelle Patterson, at Chicago, 9/15/13 Percy Harvin, at Detroit, 9/30/12 Percy Harvin, at Atlanta, 11/27/11 Aundrae Allison, vs. Detroit, 12/2/07 Percy Harvin, at San Diego, 9/11/11 Cordarrelle Patterson, vs. Seattle, 12/6/15 Percy Harvin, vs. San Francisco, 9/27/09 Lance Rentzel, vs. Baltimore, 11/14/65 Eddie Payton, vs. Oakland, 9/14/81 Clinton Jones, vs. NY Giants, 11/5/67 Percy Harvin, vs. Dallas, 10/17/10 Cordarrelle Patterson, at Oakland, 11/15/15 Herschel Walker, vs. Philadelphia, 11/19/89	
Vikings Kickoff Return Average- Season Player, Season Cordarrelle Patterson, 2013 Cordarrelle Patterson, 2015 Aundrae Allison, 2007	Avg 32.4 yds 31.8 yds 28.7 yds
NFL Kickoff Return Average in a Season since 1970 Player, Team, Season Jim Duncan, Baltimore, 1970 Ron Brown, LA Rams, 1985 Cecil Turner, Chicago, 1970 Cordarrelle Patterson, Minnesota, 2013	Avg 35.4 32.8 32.7
Career KO Return TDs- Vikings Player Percy Harvin Cordarrelle Patterson	KORTDs 5
Single-Season KO Return TDs- Vikings Player Cordarrelle Patterson, 2015	
Player Cordarrelle Patterson Percy Harvin Single-Season 50+ Yard KO Returns- Vikings Player Cordarrelle Patterson, 2013	9
Cordarrelle Patterson, 2015	4
Player, Game Cordarrelle Patterson, Minn vs. GB (10/23/07) Antonio Cromartie, SD at Minn (11/4/07)109t misse Jacoby Jones, Balt vs. Dall (10/14/12) Randall Cobb, GB vs. NO (9/8/11)	109t KOR ed FG return 108t KOR 108t KOR 108t KOR ed FG return

Nathan Vasher, Chi vs. SF (11/13/05) ......108t missed FG return



## TRADE BRINGS BRADFORD ABOARD

Sam Bradford was acquired on September 3 in a trade with Philadelphia that sent the Vikings 1st-round pick in 2017 and a 4th-round pick in 2018 to the Eagles. The former #1 overall pick in 2010, Bradford joins the Vikings with some key friendships already in place. He was college teammates with Adrian Peterson, played with fellow QB Shaun Hill in St. Louis (2014) and was coached by Vikings TE coach Pat Shurmur in both St. Louis (2010) and Philadelphia (2015) when Shurmur was the offensive coordinator for both clubs. Bradford had a career-high 3,725 yards and career-best 65.0 completion % for the Eagles in 2015. In his 66 career starts, Bradford has had a 100-yard rusher in the backfield with him 10 times, he has notched a 6-3-1 record in those games. Bradford started his 1st game as a Viking in the home opener against Green Bay (9/18), opening U.S. Bank Stadium with a strong performance-throwing for 286 yards and 2 TDs in the win. Bradford won his 2nd start as a Viking at defending NFC champion Carolina (9/25), leading a 2nd-half surge that keyed a 22-10 Vikings win. Bradford did not thow an interception and was not sacked vs. NY Giants (10/3) as the club won its 1st game on Monday Night Football since 2009. Dating back to the 2015 finale, Bradford ranks 5th in the NFL in passer rating at 102.0.

#### 2016 NFL Passer Rating Leaders

#### Player

Tom Brady, New England	132.6
Matt Ryan, Atlanta	113.6
Matthew Stafford, Detroit	105.7
Drew Brees, New Orleans	104.4
Dak Prescott, Dallas	103.9
Philip Rivers, San Diego	102.4
Andy Dalton, Cincinnati	100.7
Sam Bradford, Minnesota	100.3

## 2016 NFL Passing Completion % Leaders (min. 75 attempts) Player

Tom Brady, New England	75.2
Dak Prescott, Dallas	68.7
Drew Brees, New Orleans	
Matthew Stafford, Detroit	68.0
Alex Smith, Kansas City	67.8
Matt Ryan, Atlanta	67.6
Sam Bradford, Minnesota	
Andy Dalton, Cincinnati	

## <u>2015-16 NFL Completion % - Since Week 17 2015 (1/3/16 - present)</u> Player (min 150 att)

Sam Bradford	69.6
Drew Brees	
Dak Prescott	68.7

#### <u>2015-16 NFL Passer Rating - Since Week 17 2015 (1/3/16 - present)</u> Player (min 150 att)

, (,	
Matt Ryan	112.2
Matthew Stafford	107.6
Drew Brees	104.5
Dak Prescott	103.9
Cam Pradford	102.0

## Bradford Career-High Passer Rating Games

#### Game

at Houston, 10/13/13	12/16, 117 yds, 3 TD, 0 INT, 134.6
vs. Houston, 10/9/16	.22/30, 271 yds, 2 TD, 0 INT, 123.1
at Washington, 10/4/15	15/28, 270 yds, 3 TD, 0 INT, 122.6
vs. Green Bav, 9/18/16	. 22/31, 286 vds, 2 TD, 0 INT, 121.2

## TAKING CARE OF THE BALL

The Vikings 5-1 start has been helped by a +11 turnover ratio and the Vikings offense only turning the ball over 4 times, the 5th coming on a defensive play.

## **NFL Turnover Ratio**

#### Team

Minnesota	+11 (16 takeaways, 5 turnovers)
Buffalo	+8 (12 takeaways, 4 turnovers)
Oakland	+8 (13 takeaways, 5 turnovers)

#### BRADFORD'S CAREER PASSING

#### **PASSING**

YearGP/GS	Att.	Comp.	Pct.	Yards \	Yds/Att	TD	INT	LG	Sk/Yds	Rating
2010 (St. L) 16/16	590	354	60.0	3,512	6.0	18	15	49	34/244	76.5
2011 (St. L) 10/10	357	191	53.5	2,164	6.1	6	6	68	36/248	70.5
2012 (St. L) 16/16	551	328	59.5	3,702	6.7	21	13	80t	35/233	82.6
2013 (St. L) 7/7	262	159	60.7	1,687	6.4	14	4	73	15/97	90.9
2014 (St. L)ir	njured	reserve								
2015 (Phil)14/14	532	346	65.0	3,725	7.0	19	14	78t	28/200	86.4
2016 (MIN) 5/5	166	112	67.5	1,214	7.3	7	1	46	14/101	100.3
Totals68/68	2,458	1,490	60.6	16,004	6.5	85	53	80t	162/1,123	82.3
Record as Starter (r 2013, 7/7 in 2015,	_		fs): 29-	38-1; 7-9	in 201	0, 1-9	in 20	11, 7-	-8-1 in 2012	2, 3-4 in

#### **BRADFORD'S TOUCHDOWNS**

	Pla
vs. Arizona, 9/12/10	
at Oakland, 9/19/10	7 pass to M. Clayton, 17 pass to M. Clayton, 17 pass to M. Clayton
	3 pass to D. Fei
vs. Seattle, 10/3/10	
	38 pass to D. Alexand
at Tampa Bay, 10/24/10	5 pass to D. Amendola, 2 pass to M. Hoonmanawan
vs. Carolina, 10/31/10	2 pass to D. Amendola, 23 pass to D. Fe
	5 pass to D. Amendo
at Denver, 11/28/10	36 pass to M. Hoonmanawanui, 2 pass to B. Bajema, 26 pass to Bajen
vs. New Orleans, 12/12/10	1 rd
s. San Francisco, 12/26/10	3 pass to L. Robinso
at NY Giants, 9/19/11	19 pass to D. Alexand
vs. Baltimore, 9/25/11	34 pass to B. Gibso
vs. Washington, 10/2/11	15 pass to S. Jackso
at Cleveland, 11/13/11	7 pass to B. Llo
vs. Seattle, 11/20/11	30 pass to B. Llo
vs. Arizona, 11/27/11	16 pass to B. Llo
at Detroit, 9/9/12	
vs. Washington, 9/16/12	
vs. Arizona, 10/4/12	
at Miami, 10/14/12	1 rı
vs. Green Bay, 10/21/12	3 pass to A. Pet
vs. New England, 10/28/12	50 pass to C. Give
at San Francisco, 11/11/12	
vs. NY Jets, 11/18/12	
at Arizona, 11/25/12	37 pass to L. Kendricks, 37 pass to C. Give
at Buffalo, 12/9/12	
vs. Minnesota, 12/16/12	4 pass to B. Quick, 6 pass to D. Amendola, 6 pass to L. Kendric
at Tampa Bay, 12/23/12	80 pass to L. Kendricks, 5 pass to A. Pet
	2 pass to A. Pet
vs. Arizona, 9/8/13	13 pass to J. Cook, 1 pass to J. Co
at Atlanta, 9/15/13	6 pass to T. Austin, 3 pass to A. Pettis, 10 pass to T. Austin
at Dallas, 9/22/13	4 pass to A. Pet
	6 pass to L. Kendric
	4 pass to Z. Sta
	5 pass to D. Murr
	62 pass to R. Cooper, 10 pass to B. Celek, 39 pass to M. Ausi
	41 pass to J. Huff, 13 pass to B. Cel
	41 pass to J. Matthe
	5 pass to Z. Ertz, 10 pass to J. Mathe
	4 pass to J. Mathews, 3 pass to J. Mathe
	8 pass to J. Matnews, 3 pass to J. Matnews, 2 pass to J. Matnews, 3 pass to J. Mat
	spinass to a linielen unass to ( Patters)

## **OFFENSE NOTES**



## **DIGG THIS**

Vikings rookie WR **Stefon Diggs** notched his 1st career 100-yard receiving game in his 1st career start and his 2nd career game played. Diggs' 129-yard outing vs. Kansas City (10/18/15) is the 5th-best among NFL rookies in 2015. **Diggs became the 1st Vikings rookie to lead the team in receptions (52) in the 55-season history of the Vikings franchise. Diggs notched his 4th career 100-yard game in the in the Vikings home opener vs. Green Bay (9/18). The Vikings are 4-0 when Diggs goes for 100 yards.** 

2016 NFL Receiving Yards in a Game	
Player, Game	Yards
Julio Jones, Atlanta vs. Carolina (10/2)	300
Odell Beckham Jr., NY Giants vs. Baltimore (10/16)	222
Marvin Jones, Detroit at Green Bay (9/25)	205
Stefon Diggs, Minnesota vs. Green Bay (9/18)	182
Greg Olsen, Carolina vs. Tampa Bay (10/10)	181

<u>Diggs' Career 100-Yard Games</u>	
Game	Rec/Yds/TD
vs. Kansas City, 10/18/15, W 16-10	7/129/0
at Detroit, 10/25/15, W 28-19	6/108/1
at Tennessee, 9/11/16, W 25-16	7/103/0
vs. Green Bay, 9/18/16, W 17-14	9/182/1
•	

Vikings 100-Yard Games in Opening 2 Seasons	
Player, Seasons	100+ Games
Randy Moss, 1998-99	11
John Gilliam, 1972-73	9
Cris Carter, 1990-91	6
Anthony Carter, 1985-86	
Stefon Diggs, 2015-16	4
Sammy White, 1976-77	4
Ahmad Rashad, 1976-77	4
Nate Burleson, 2003-04	4
Bernard Berrian, 2008-09	4
Percy Harvin, 2009-10	4

Vikings Receiving Yards in Opening 3 Games of a Season			
Player, Season	Yards		
Gene Washington, 1969	397		
Stefon Diggs, 2016	325		
Cris Carter, 1997			

Vikings With 100+ Receiving in Opening 2 Games of a Season		
Player, Season	Yards	
Gene Washington, 1969	152, 172	
Cris Carter, 1997	121, 107	
Stefon Diggs, 2016	103, 182	

Vikings Single-Game Receiving Yards	
Player, Game	Yards
Sammy White, vs. Detroit, 11/7/76	210
Randy Moss, at Chicago, 11/14/99	204
Paul Flatley, at San Francisco, 10/24/65	202
Sidney Rice, vs. Detroit, 11/15/09	201
Randy Moss, at Green Bay, 10/5/98	
Anthony Carter, vs. Detroit, 11/6/88	188
Antony Carter, at Dallas, 11/26/87	184
Stefon Diggs, vs. Green Bay, 9/18/16	182

Vikings Rookie Receptions in a Season	
Player, Season	Receptions
Randy Moss, 1998	69
Percy Harvin, 2009	
Stefon Diggs, 2015	52

## **HILL AT THE HELM**

**Shaun Hill** enters his 15th NFL season in 2016, joining Vikings CB Terence Newman as the most veteran players on the roster. Hill originally entered the NFL as a rookie free agent in 2002 with the Vikings, serving as a backup QB from 2002-05. Hill signed with San Francisco as a free agent where he spent 2006-09, getting his first experience working with offensive coordinator Norv Turner and getting his first career starts, opening 16 games over 3 seasons for the Niners and posting a 10-6 record. Hill went on to start a career-high 10 games for Detroit in 2010 and played for the Lions from 2010-13. He spent 2014 with St. Louis where he started 8 games before returning to Minnesota for the 2015 season. Hill won his 1st start as a Viking in the 2016 opener at Tennessee. Hill's smart play is one of the key reasons the Vikings joined only Oakland and Dallas in Week 1 as teams without a sack or turnover.

HILL'S CA	RFFR P	ASSING

n	۸	c	c	IN	,
М	н	S	Э.	IJΝ	١

YearGP/GS	Att.	Comp.	Pct.	Yards	Yds/Att	TD	INT	LG	Sk/Yds	Rating
2005 (Min) 1/0	0	0	0.0	0	0.0	0	0	0	0/0	0.0
2007 (SF) 3/2	79	54	68.4	501	6.3	5	1	26	6/31	101.1
2008 (SF) 9/8	288	181	62.8	2,046	7.1	13	8	48t	23/148	87.5
2009 (SF) 6/6	155	87	56.1	843	6.1	5	2	61	18/107	79.6
2010 (Det)11/10	416	257	61.8	2,686	6.5	16	12	75t	17/113	81.3
2011 (Det)2/0	3	2	66.7	33	11.0	0	0	28	0/0	103.5
2012 (Det) 1/0	13	10	76.9	172	13.2	2	0	46t	0/0	157.9
2013 (Det) 1/0	0	0	0.0	0	0.0	0	0	0	0/0	0.0
2014 (StL) 9/8	229	145	63.3	1,657	7.2	8	7	63t	18/116	83.9
2015 (Min)3/0	7	2	28.6	15	2.1	0	0	9	1/11	39.6
2016 (Min)1/1	33	18	54.5	236	7.1	0	0	33	0/0	77.3
Totals47/35	1,223	756	61.8	8,289	6.8	49	30	75t	83/526	85.0

Record as Starter (regular/playoffs): 17-18; 2-0 in 2007, 5-3 in 2008, 3-3 in 2009, 3-7 in 2010, 3-5 in 2014, 1-0 in 2016

#### RUSHING

YearAtt.	Yards	Avg.	LG	TD
2005 (Min)2	-2	-1.0	-1	0
2007 (SF) 12	14	1.2	12	1
2008 (SF) 24	115	4.8	24	2
2009 (SF)8	70	8.8	22	0
2010 (Det)22	123	5.6	40	0
2011 (Det)1	-1	-1.0	-1	0
2012 (Det)1	-1	-1.0	-1	0
2013 (Det)2	-2	-1.0	-1	0
2014 (St. L) 10	10	1.0	9	1
2015 (Min)4	-5	-1.3	-1	0
2016 (Min)2	8	4.0	9	0
Totals88	329	3.7	40	4

#### HILL'S TOUCHDOWNS

HILL'S TOUCHDOWNS	
GAME	PLAY
vs. Minnesota, 12/9/07	5 pass to A. Battle
vs. Tampa Bay, 12/23/07	21 pass to D. Jackson, 5 pass to V. Davis, 23 pass to Gore
	2 pass to J. Hill
at Arizona, 11/10/08	31 pass to J. Morgan, 18 pass to V. Davis
vs. St. Louis, 11/16/08	2 pass to V. Davis, 2 pass to B. Johnson, 1 run
at Dallas, 11/23/08	18 pass to I. Bruce, 9 pass to D. Foster
at Buffalo, 11/30/08	12 pass to I. Bruce
vs. New York Jets, 12/7/08	4 pass to F. Gore, 3 pass to B. Johnson
at St. Louis, 12/21/08	3 pass to I. Bruce, 48 pass to J. Morgan
vs. Washington, 12/28/08	2 run, 9 pass to J. Hill
at Arizona, 9/13/09	3 pass to F. Gore
at Minnesota, 9/27/09	5 pass to V. Davis, 20 pass to V. Davis
vs. St. Louis, 10/4/09	13 pass to V. Davis, 24 pass to J. Morgan
vs. Philadelphia, 9/19/10	75 pass to J. Best, 19 pass to C. Johnson
	5 pass to T. Scheffler
at Green Bay, 10/3/10	23 pass to C. Johnson, 21 pass to C. Johnson
vs. St. Louis, 10/10/101 pa	ss to C. Johnson, 3 pass to B. Pettigrew, 26 pass to N. Burleson
at New York Giants, 10/17/10	14 pass to N. Burleson
at Dallas, 11/21/10	9 pass to N. Burleson, 14 pass to C. Johnson
vs. New England, 11/25/10	
at Miami, 12/26/10	20 pass to B. Pettigrew, 53 pass to J. Best
	7 pass to N. Burleson
at Tennessee, 9/23/12	3 pass to C. Johnson, 46 pass to T. Young
vs. Denver, 11/16/14	
vs. Oakland, 11/30/14	35 pass to T. Mason, 4 pass to C. Harkey, 2 run
at Washington, 12/7/14	35 pass to J. Cook, 1 pass to J. Cook
vs. New York Giants, 12/21/14	23 pass to L. Kendricks, 47 pass to C. Givens
TOTAL	



## RUDOLPH THE RED ZONE REINDEER

Kyle Rudolph is averaging a TD every 8.3 catches for his career (208 rec/25 TDs). Rudolph became the 6th Vikings TE to break the 100-yard mark receiving in a game and his 106 yards vs. Green Bay rank 6th by a Vikings TE. The 2012 Pro Bowl MVP is set to break the Vikings career TD receptions by a TE mark of 28 by Steve Jordan. Rudolph scored the 1st Vikings TD in U.S. Bank Stadium during the home opener against Green Bay (9/18), catching an 8-yard TD pass from Sam Bradford.

bay (5/10), catching an o-yard 1D pass from	Saili Brauloru.
2016 NFL 3rd-Down Receiving Leaders	
Player	3rd-Down Rec.
Randall Cobb, Green Bay, WR	15
Jarvis Landry, Miami, WR	15
Kyle Rudolph, Minnesota, TE	14
Eddie Royal, Chicago, WR	14
Amari Cooper, Oakland, WR	14
2016 NFL Receptions for 1st Downs by TEs	
	Rec for 1st Down
Greg Olsen, Carolina, TE	28
Kyle Rudolph, Minnesota, TE	
Jimmy Graham, Seattle, TE	
•	
Vikings Career TD Receptions by TEs Player	TDs
Steve Jordan	
Kyle Rudolph	
•	
Vikings Single-Season TD Receptions by TE	<u>s</u>
Player	TDs
Visanthe Shiancoe, 2009	11
Kyle Rudolph, 2012	9
Viliana Cirala Carra Bandaina Vandala TF	_
Vikings Single-Game Receiving Yards by TE: Player, Game	<u>s</u> Yards
Steve Jordan, at Washington, 11/2/86	
Visanthe Shiancoe, vs. Atlanta, 12/21/08	
Gordon Smith, at San Francisco, 11/26/61	123
Joe Senser, vs. NY Jets, 12/26/82	115
Steve Jordan, vs. Green Bay, 9/28/86	
Kyle Rudolph, vs. Green Bay, 11/22/15	106
Vikings Career Receptions by TEs	
Player	Receptions
Steve Jordan	498
Kyle Rudolph	
Visanthe Shiancoe	208
Vikings Career Yards by TEs	
Player	Yards
Steve Jordan	

## **O-LINE OVERHAUL**

The Vikings offensive line went through an overhaul with only C Joe Berger returning to start at the same spot as they did during 2015. Brandon Fusco moved from LG to RG to make way for free agent pickup LG Alex Boone, T.J. Clemmings moved into LT following Matt Kalil's injury and Jeremiah Sirles took over at RT when Andre Smith went on IR. Veteran line coach Tony Sparano was hired to tutor the unit for 2016. During the bye week the club signed former 2008 #1 overall draft pick OT Jake Long. The Vikings have started 3 different o-line combos in the opening 6 games of the season.

#### 2016 Vikings Offensive Line Starters

LT T.J. Clemmings^	4th round, 2015, #110
LG Alex Boone	undrafted, 2009 (San Francisco)
C Joe Berger*	6th Round, 2005, #183 overall (Carolina)
RG Brandon Fusco^	6th Round, 2011, #172 overall
RT Jeremiah Sirles	undrafted, 2014 (San Diego)

## A SPECIAL KIND OF THIELEN

WR **Adam Thielen**, a native of Detroit Lakes, MN and product of Minnesota State University (formerly Mankato State), has been making the most of his opportunities since he was signed as a rookie free agent following the rookie tryout camp and eventually landed a spot on the 2013 Vikings practice squad where he stayed all season. He earned his 1st career start in 2014 at New Olreans and led the team in catches in 2014 at Green Bay. For his performance against Carolina in 2014, Thielen was recognized as the **NFC Special Teams Player of the Week**. In the 2014 finale vs. Chicago, Thielen notched his 1st career receiving TD on a 44-yard strike from Teddy Bridgewater.

## PATTERSON PILES UP YARDS

**Cordarrelle Patterson** had one of the best rookie seasons in Vikings history and started his 2014 campaign with a bang, rushing for 102 yards in the opener at St. Louis, setting a Vikings record for yards in a game and for longest rush by a WR with his 67-yard TD jaunt.

Rushing Yards In a Game by NFL WRs - Since 1970 Merg	er
Player, Game	Yards
Cordarrelle Patterson, Minnesota at St. Louis, 9/7/14	102
Brad Smith, NY Jets vs. Cincinnati, 1/3/10	92
Joey Galloway, Seattle vs. Jacksonville, 11/12/95	86
Longest Rushes by Vikings WRs	
Player, Game Yards	
Cordarrelle Patterson, at St. Louis, 9/7/1467t	

Cordarrelle Patterson, vs. Detroit, 12/29/13 50t	
Rushing Yards In a Game by Vikings WRs	
Player, Game	Yards
Cordarrelle Patterson, at St. Louis, 9/7/14	102
Percy Harvin, at Kansas City, 10/2/11	67

Adam Thielen, at Green Bay, 1/3/16......67

Rushing Yards In a Career by Vikings WRs		
Player	Yards	
Percy Harvin	683	
Cordarrelle Patterson		
Anthony Carter	290	

Bob Grim, at NY Giants, 10/31/71.....54

<sup>\*</sup>returns to same position as 2015; ^starter in 2015 at different position



## **REACHING 100**

**Adrian Peterson** holds the Vikings career record with **49 regular season** games (**50 with playoffs**) of 100+ yards rushing:

## Peterson's Regular Season 100-Yard Rushing Performances (Yds/Att/TD)

Peterson's Regular Season	
vs. Atlanta, 9/9/07	103/19/0
at Kansas City, 9/23/07	
vs. Green Bay, 9/30/07	112/12/0
at Chicago, 10/14/07	224/20/3
vs. San Diego, 11/4/07*	296/30/3
vs. Detroit, 12/2/07	
at Green Bay, 9/8/08	103/19/1
vs. Indianapolis, 9/14/08	160/29/0
vs. Detroit, 10/12/08	111/25/0
at Chicago, 10/19/08	
vs. Houston, 11/2/08	
vs. Green Bay, 11/9/08	192/30/1
vs. Chicago, 11/30/08	131/28/1
at Detroit, 12/7/08	105/22/0
at Arizona, 12/14/08	
vs. N.Y. Giants, 12/28/08	
at Cleveland, 9/13/09	180/25/3
vs. Baltimore, 10/18/09	
vs. Detroit, 11/15/09	133/18/2
at New Orleans, 1/24/10#	
vs. Miami, 9/19/10	
vs. Detroit, 9/26/10	160/23/2
at Green Bay, 10/24/10	131/28/1
vs. Buffalo, 12/5/10	107/16/3
at Philadelphia, 12/28/10	118/22/1
vs. Tampa Bay, 9/18/11	120/25/2
vs. Arizona, 10/9/11	122/29/3
vs. Green Bay, 10/23/11	175/24/1
at Detroit, 9/30/12	102/21/0
vs. Arizona, 10/21/12	153/23/1
vs. Tampa Bay, 10/25/12	123/15/1
at Seattle, 11/4/12	182/17/2
vs. Detroit, 11/11/12	171/27/1
at Chicago, 11/25/12	108/18/0
at Green Bay, 12/2/12	210/21/1
vs. Chicago, 12/9/12	154/31/2
at St. Louis, 12/16/12	212/24/1
vs. Green Bay, 12/30/12	199/34/1
at Chicago, 9/15/13	100/26/0
at Chicago, 9/15/13vs. Pittsburgh, 9/29/13^	140/23/2
at Dallas, 10/3/13	140/25/1
at Green Bay, 11/24/13	146/32/1
vs. Chicago, 12/1/13	211/35/0
vs. Detroit, 9/20/15	134/29/0
vs. San Diego, 9/27/15	126/20/2
at Chicago, 11/1/15	103/20/0
vs. St. Louis, 11/8/15	125/29/1
at Oakland, 11/15/15	
at Atlanta, 11/29/15	158/29/2
vs. NY Giants, 12/27/15	104/22/1
* NFL Record, # Playoffs, ^ In	ternational Series

## **SINGLE-GAME RUSHING HIGHS**

**Peterson** owns 10 of the top 11 Vikings single-game rushing totals.

#### 

## **PETERSON'S CAREER TDS**

	N
Game, Date * Playoffs at International Series Game at London Play	
vs. Atlanta, 9/9/07 60 pass from T. Jackson	n
at Kansas City, 9/23/0711 rui	n
at Chicago, 10/14/07 (3)67 run, 73 run, 35 rui	n
at Dallas, 10/21/0720 rui	n
vs. San Diego, 11/4/07 (3) 1 run, 64 run, 46 rui	n
vs. Detroit, 12/2/07 (2)16 run, 13 rui	
vs. Chicago, 12/17/07 (2)1 run, 8 rui	
at Green Bay, 9/8/08	
at Tennessee, 9/28/08 (2)	
at Chicago, 10/19/08 (2) 1 run, 54 rui	
vs. Houston, 11/2/08 1 rui	
vs. Green Bay, 11/9/0829 rui	
at Jacksonville, 11/23/08	
vs. Chicago, 11/30/08	
vs. N.Y. Giants, 12/30/0867 rui	
vs. Philadelphia, 1/4/09 * (2)	۱۱ ا
at Cleveland, 9/13/09 (3)1 run, 1 run, 1 run, 64 rui	
at Detroit, 9/20/0927 rui	
vs. Green Bay, 10/5/091 rui	
at St. Louis, 10/11/09 (2)5 run, 7 rui	
at Pittsburgh, 10/25/092 rui	
at Green Bay, 11/1/091 rui	
vs. Detroit, 11/15/09 (2)	
vs. Chicago, 11/29/095 rui	
vs. Cincinnati, 12/13/09 (2)1 run, 3 rui	
at Carolina, 12/20/094 rui	
at Chicago, 12/28/09 (2)1 run, 1 run	n
vs. N.Y. Giants, 1/3/10 1 rui	n
at New Orleans, 1/24/10 * (3)	n
vs. Miami, 9/19/10 1 rui	n
vs. Detroit, 9/26/10 (2) 6 run, 80 rui	
vs. Dallas, 10/17/10 1 rui	
at Green Bay, 10/24/10 1 rui	
at New England, 10/31/101 rui	
vs. Arizona, 11/7/10 (2)12 pass from Favre, 4 rui	
at Washington, 11/28/105 rui	
vs. Buffalo, 12/5/10 (3)2 run, 3 run, 43 rui	
at Philadelphia, 12/28/10	
vs. Tampa Bay, 9/18/11 (2)1 run, 9 rui	
vs. Detroit, 9/25/11	
vs. Arizona, 10/9/11 (3)	
at Chicago, 10/16/11	
vs. Green Bay, 10/23/111 rui	n
at Carolina, 10/30/11 (2) 19 pass from Ponder, 9 rui	
at Green Bay, 11/14/113 rui	
vs. Oakland, 11/20/1112 rui	n
at Washington, 12/24/11 1 rui	
vs. Jacksonville, 9/9/12 (2)3 run, 2 run	
vs. Arizona, 10/21/1213 rui	n
vs. Tampa Bay, 10/25/1264 rui	
at Seattle, 11/4/12 (2)1 run, 4 rui	
vs. Detroit, 11/11/1261 rui	n
at Green Bay, 12/2/1282 rui	n
vs. Chicago, 12/9/12 (2)1 run, 1 run	
at St. Louis, 12/16/1282 rui	n
vs. Green Bay, 12/30/12 (2)7 run, 2 pass from Ponde	er
at Detroit, 9/8/13 (3)78 run, 4 run, 4 pass from Ponde	r
vs. Cleveland, 9/22/132 rui	
vs. Pittsburgh, 9/29/13 (2) at 60 run, 7 rui	n
vs. Green Bay, 10/27/138 rui	
at Dallas, 11/3/1311 rui	
vs. Washington, 11/7/13 (2)	n
at Green Bay, 11/24/13	
vs. San Diego, 9/27/15 (2)	
at Denver, 10/4/1548 rui	
vs. St. Louis, 11/8/15	
at Oakland, 11/15/1580 rui	
vs. Green Bay, 11/22/156 rui	
at Atlanta, 11/29/15 1 run, 35 rui	
at Arizona, 12/10/15	
vs. NY Giants, 12/27/152 rui	
at Green Bay, 1/3/163 rui	
Totals 107 (102 regular season; 97 rushing, 5 receiving	J)



## RUSHING TO THE TOP

Since entering the league in 2007, Peterson has rushed for 11,725 yards and 97 TDs. Peterson is the 3rd-fastest in NFL history to break the 11,000yard mark.

NFL Rushing Yards - current play	<u>ers</u>			
Player	Rushing Y	'ards		
1) Frank Gore, SF/IND	12	2,535		
2) Adrian Peterson, MIN	11	,725		
NFL Rushing Touchdowns - curre	nt players			
Player	Touchdowns			
1) Adrian Peterson, MIN	97			
2) Frank Gore, SF/IND	72			
Career Rushing Leaders - Vikings	i			
Player	Att.	Yds.	Avg.	TD
1) Adrian Peterson, 2007-presen	t2,412 11	,725	4.9	97

Caroor	Pacantions	by Vikings RBs

Player	Rec.
1) Ted Brown	339
2) Chuck Foreman	336
3) Rickey Young	292
4) Bill Brown	284
5) Darrin Nelson	251
6) Adrian Peterson	240

2) Robert Smith, 1993-00.......1,411......6,818...

## GLASS HALF FULL

Peterson has rushed for 100 yards or more in a half 18 times in his career, 10 times in the 1st half, 8 in the 2nd half- most recently 110 yards in the 2nd half at Atlanta (11/29/15).

100 Yards Rushing In A Half - Vikings Player Games 1) Adrian Peterson, 2007-present 18 (10 in 1st) 2) Robert Smith, 1993-00
Vikings Rushing Yards in a Half Player Adrian Peterson vs. San Diego (11/4/07)
Adrian Peterson at Seattle (11/4/12)

Adrian Peterson at St. Louis (12/16/12) ......119 (1st half) Adrian Peterson at Chicago (10/14/07)...... 119 (2nd half) Adrian Peterson vs. Indianapolis (9/14/08) ....... 118 (1st half)

## ABOVE THE AVERAGE

Adrian Peterson has moved among the NFL's all-time greats in rushing average in his career.

NFL Single-Season Rushing Average Leaders - minimum 200 attempts			
Player	Avg.		
Jim Brown, 1963 (291 att / 1,863 yds)	6.4		
Jamaal Charles, 2010 (230 att / 1,467 yds)	6.4		
Barry Sanders, 1997 (334 att / 2,053 yds)	6.1		
Adrian Peterson, 2012 (348 att / 2,097 yds)	6.0		
O.J. Simpson, 1973 (332 att / 2,003 yds)	6.0		

## **RUSHING RACE**

Adrian Peterson led the NFL in rushing in 2015 with 1,485 yards. Peterson is the only Vikings RB to lead the NFL in rushing, achieving the feat 3 times in his career, also in 2008 (1,760 yards) and in 2012 (2,097 yards) when he was named NFL MVP.

Adrian Peterson in the N	
Season	Yards/Rank
2007	1,342/#2
2008	1,760/#1
2009	1,383/#5
2010	1,298/#6
2011	970/#18
2012	2,097/#1
2013	1,266/#5
2015	1,485/#1

## **200 HUNDY RUNNING**

Peterson broke the 200-yard plateau for the 6th time in his career at Oakland to tie an NFL record held by O.J. Simpson. Peterson broke the 10,000-yard barrier with a 200-yard rushing game (211 vs. Chicago on 12/1/13) and also broke the 11,000-yard plateau with a 200-yard effort at Oakland (11/15/15).

Career Games with 200+ Rushing Yards		
Player, Years	200+ Games	
1t) Adrian Peterson	6	
1t) O.J. Simpson	6	
3t) Tiki Barber	5	
3t) LaDainian Tomlinson		

NFL Career Rushing TDs	
Player	TDs
1) Emmitt Smith	164
2) LaDainian Tomlinson	145
3) Marcus Allen	123
4) Walter Payton	110
5) Jim Brown	
6) John Riggins	104
7t) Marshall Faulk	100
7t) Shaun Alexander	100
9) Barry Sanders	99
10) Adrian Peterson	97
11t) Franco Harris	
11t) Jerome Bettis	
,	

NFL Career TDs (*active)	
Player	TDs (Rush/Rec/Ret)
1) Jerry Rice	208 (10/197/1)
2) Emmitt Smith	
<ol><li>LaDainian Tomlinson</li></ol>	
4) Randy Moss	
5) Terrell Owens	156 (3/153/0)
6) Marcus Allen	145 (123/21/0)
7) Marshall Faulk	
8) Cris Carter	131 (0/130/1)
9) Marvin Harrison	128 (0/128/0
10) Jim Brown	126 (106/20/0)
11) Walter Payton	
12) John Riggins	
13) Lenny Moore	
14) Shaun Alexander	
15) Tony Gonzalez	
16) Barry Sanders	109 (99/10/0)
17) António Gates*	
18t) Tim Brown	
18t) Don Hutson	
20) Larry Fitzgerald*	
21) Adrian Peterson*	
22) Steve Largent	
23t) Franco Harris	
23t) Curtis Martin	
25) Eric Dickerson	
-,	



## ADRIAN PETERSON'S LONG RUNS

**Peterson** owns 4 of the 8 longest runs in Vikings history and is the only Viking with a pair of 80-yard runs in a single season.

NFL Career Runs of 70+ Yards	
Player	70+ Runs
1t) Adrian Peterson	8
1t) Fred Taylor	7
1t) Chris Johnson	7
1t) Rarry Sanders	7

it) baily saliders	/
Vikings Career 50+ Yar	d Plays
Player	50+ Plays
1) Adrian Peterson	27 (23 runs, 2 catches, 2 KOR)
2) Randy Moss	26 (25 catches, 1 PR)

2) Natituy 19103320 (23 Cate	nes, i riv
Longest Runs in Vikings History	
Player, Game	Run
1) Chester Taylor, at Seattle, 10/22/06	95t
2) Michael Bennett, at Tampa Bay, 11/3/02	85t
3) Chester Taylor, at San Francisco, 12/9/07	84t
4t) Adrian Peterson, at Green Bay, 12/2/12	82t
4t) Adrian Peterson, at St. Louis, 12/16/12	82t
6t) Adrian Peterson, at Oakland, 11/15/15	80t
6t) Adrian Peterson, vs. Detroit, 9/26/10	801
6t) Clinton Jones, vs. Chicago, 11/2/69	80t

The following is a look at **Peterson's** longest career runs:

The following is a look at <b>Feterson's</b> longest career runs.		
<u>Yards</u>	<u>Game</u>	W/L
1t) 82t	at St. Louis, 12/16/12	W
1t) 82t	at Green Bay, 12/2/12	L
3t) 80t	at Oakland, 11/15/15	W
3t) 80t	vs. Detroit, 9/26/10	W
5) 78t	at Detroit, 9/8/13	L
6) 75	at Detroit, 10/25/15	W
7) 74	at Seattle, 11/4/12	L
8) 73t	at Chicago, 10/14/07	W
9t) 67t	vs. N.Y. Giants, 12/28/08	W
9t) 67t	at Chicago, 10/14/07	W
11t) 64t	vs. Tampa Bay, 10/25/12	L
11t) 64t	vs. San Diego, 11/4/07	W
11t) 64t	at Cleveland, 9/13/09	W
*International	Series game in London	

## **CENTURY MARK**

Peterson holds the Vikings mark for career 100-yard rushing performances with 49 in 122 career games and has added 1 in playoff action. In 2012, Peterson had a streak of 8 consecutive 100-yard rushing games, a team record. Peterson led the NFL with 10 games over 100 yards during the 2012 season.

#### Single Season 100-Yard Rushing Games - Vikings 1t) Adrian Peterson, 2012 ......10 1t) Adrian Peterson, 2008 ......10 3) Robert Smith, 2000 ...... 8 4) Adrian Peterson, 2015......7 5t) Adrian Peterson, 2007 ......6

5t) Robert Smith, 1997...... 6

## TOPS IN TDS

Through 122 career games, Peterson has 97 rushing TDs, the most in team history. He has 102 total TDs, the 2nd-most in Vikings history.

Most Career Rushing TDs - Vikings	
Player	TDs
1) Adrian Peterson, 2007-present	97
2t) Chuck Foreman, 1973-79	52
2t) Bill Brown, 1962-74	52
Most Career Overall TDs - Vikings	
Player, Years	TDs
1) Cris Carter, 1990-01	110
2) Adrian Peterson, 2007-present	102

## **CLIMBING INTO IMMORTALITY**

Adrian Peterson has climbed amongst the all-time leaders in NFL career rushing rushing leaders. His 11,725 career yards is currently 16th in NFL history. Peterson is 2nd among active rushers behind Indianapolis' Frank Gore.

NFL Career Rushing Yards - * active
Player, Games Yards
1) Emmitt Smith, 22618,355
2) Walter Payton, 19016,726
3) Barry Sanders, 15315,269
4) Curtis Martin, 16814,101
5) LaDainian Tomlinson, 17013,684
6) Jerome Bettis, 19213,662
7) Eric Dickerson, 14613,259
8) Tony Dorsett, 17312,739
9) Frank Gore*, 17112,535
10) Jim Brown, 11812,312
11) Marshall Faulk, 17612,279
12) Edgerrin James, 14812,246
13) Marcus Allen, 22212,243
14) Franco Harris, 17312,120
15) Thurman Thomas, 18212,074
16) Adrian Peterson*, 12211,725
17) Fred Taylor, 15311,695
18) Steven Jackson, 16111,438
19) John Riggins, 17511,352
20) Corey Dillon, 15011,241
21) O.J. Simpson, 135

ORD BOOK RE-I
on 150+ Yd Games 7
25
ory 
tory Yards 2,105 2012 2,097 2,066 2,053 2,008 2,008 2,000 2,000
TDs - NFL Seasons w/ 10+ Rushing TD

Most Seasons with 10+ Rusning 1Ds - NFL		
Player	Seasons w/ 10+ Rushing TDs	
1) LaDainian Tomlinson, 2001-09	9	
2t) Adrian Peterson, 2007-13, '15		
2t) Emmitt Smith, 1990-92, '94-96	5, '98-998	

Single Season Rushing Leaders - Vik	<u>ings</u>
Player	Yards
1) Adrian Peterson, 2012	2,097
2) Adrian Peterson, 2008	1,760
3) Robert Smith, 2000	1,521
4) Adrian Peterson, 2015	1,485
5) Adrian Peterson, 2009	1,383
6) Adrian Peterson, 2007	1,341
7) Adrian Peterson, 2010	1,298

## **DEFENSE NOTES**



## TURNING OVER A NEWMAN LEAF \

Veteran DB **Terence Newman** is in his 15th NFL season in 2016 and celebrated his 38th birthday on September 4 heading into the regular season opener. Newman has the 2nd-most career INTs by an active NFL player. Newman's 195 games played ranks among the active leaders in the NFL.

Interception Leaders Among Active Pla Player, Team	ayers
Player, Team	INTs
Player, Team DeAngelo Hall, Washington	43
Terence Newman, Minnesota	

Antonio Gates.....195

Terence Newman, Minnesota41		
Career Games by Active NFL Position Players (excluding specialists)		
Player Tom Brady	Games	
Tom Brady	228	
Julius Peppers Drew Brees	224	
Drew Brees	223	
Jason Witten	214	
Steve Smith	210	
Dwight Freeney	201	
Terence Newman	196	

## MR. SMITH GOES TO THE ENDZONE\\

Vikings S Harrison Smith set the Vikings record with his 4th career INT return TD vs. NY Giants (12/27/15) on the night the club clinched a playoff spot. The INT marked the 2nd time during 2015 that Smith snared an INT off a Manning, having picked Peyton Manning at Denver (10/2/15). The INT marked Smith's 12th of his career.

Vikings Career INT-return TDs Player Harrison Smith	TDs/INTs
Darren Sharper	
Jimmy Hitchcock	
Dewayne Washington	3/10
Audray McMillian	3/19
Joey Browner	3/37
Bobby Bryant	3/51
Ed Sharockman	3/40
Rip Hawkins	3/12

Smith's INT-Return TDs
Game Play
vs. Arizona, 10/21/12 31 INT Return off John Skelton
vs. Chicago, 12/9/1256 INT Return off Jay Cutler
at St. Louis, 9/7/1481t INT Return off Austin Davis
vs. NY Giants, 12/27/1535 INT return off Eli Manning

Vikings Career Sacks by a DB	
Player, Seasons	Sacks
Joey Browner, 1983-91	
Robert Griffith, 1994-01	7.5
Karl Kassulke, 1963-72	
Harrison Smith, 2012-16	6.5
Antoine Winfield, 2004-12	6.5
Vikings Career INT Returns of 50+ Yards	

Vikings Career INT Returns of 5	0+ Yards
Player	50+ Returns
Harrison Smith, 2012-14	. 3 (56t, 81t, 52)
Charlie West 1968-73	3 (89 54 50)

## **B-ROB BRINGS IT**

Brian Robison is tied for the team lead with 4.0 sacks and has helped the Vikings defensive line lead all NFL D-line units with 17.0 sacks in 2016 and the Vikings join Denver as the only teams with 3 players who have notched 4.0 sacks or more. His 148 career games played ranks 5th by a Vikings DE, chasing Mark Mullaney's 151 for 4th place.

<b>Minnesota</b>	<b>Vikings</b>	Career	Sacks

Milliesota Vikiligs Career Sacks	
Team	Sacks
Carl Eller	130.0
Jim Marshall	127.0
John Randle	
Alan Page	108.5
Chris Doleman	96.5
Jared Allen	
Doug Martin	60.5
Kevin Williams	60.0
Henry Thomas	56.0
Keith Millard	53.0
Brian Robison	52.5

## SHUTTING IT DOWN

The Vikings under Mike Zimmer have put pressure on opposing QBs and rank among the NFL leaders over the 2014-16 seasons with **103 sacks. The Vikings tallied 8 sacks at Carolina (9/25) in a win over the defending NFC champs.** 

Sacks
114
105
103
Sacks
20
19
19
19
19
Off Pts Allowed
76 (12.6 pg)
81 (13.5 pg)

## **GRIFFEN GRINDING**

Vikings DE Everson Griffen set a new career-high in 2014 with 12.0 sacks, passing his 2012 season total of 8.0. Since the start of the 2014 season when Griffen took over as the starter at RDE for the Vikings he has 26.5 sacks. Griffen matched his career-high with 3.0 sacks at Carolina (10/3) in a win over the defending NFC champions and was named NFC Defensive Player of the Week for his effort. The honor was the 2nd time in his career Griffen has been recognized, the 1st coming in the 2015 regular season finale at Green Bay.

2014-16 NFL Sacks	
Player, Team	Sacks
J.J. Watt, Houston, DE	39.5
Von Miller, Denver, LB	
Justin Houston, Kansas City, LB	
Ryan Kerrigan, Washington, LB	29.0
Everson Griffen, Minnesota, DE	26.5
Carlos Dunlap, Cincinnati, DE	26.5
Griffen's Career-High Sack Games	
Game	Sacks
vs. Green Bay, 12/30/12	3.0
at Buffalo, 10/19/14	3.0
at Carolina, 9/25/16	3.0

## **PRESSURE LEADS TO PICKS**

The Vikings rank tied for 2nd in the NFL with 9 INTs and have 3 players with 2 INTs each, 1 off the pace of the lead in the NFC.

2016 NFL Interceptions	
Team	INTs
Kansas City	10
Minnesota	
Arizona	9
2016 NFL Interception Return Yards	
Team	INT Yards
Atlanta	175
Kansas City	150
Arizona	
Minnesota	132
2016 NFC Interception Leaders	
Player	INTs
Cooper, Arizona	3
McLeod, Philadelphia	3
Xavier Rhodes, Minnesota	2
Trae Wayne, Minnesota	2
Andrew Sendejo, Minnesota	2
several others tied with	



## DO NOT PASS, DO NOT GO

The Vikings are among the tops in the NFL in opponent completion % and lead the league in opponenent passer rating.

2016 NFL Opponent Passer Rating	
Team	Rating
Minnesota	63.7
Arizona	68.1
2016 NFL Opponent Completion %	
Team	%
Minnesota	55.7

## **MILLENIUM MAN**

Denver...

Vikings LB **Chad Greenway** joined elite company against Dallas in 2013 when he became only the 7th player in Vikings history to notch 1,000+ career tackles and only the 5th LB in club history to reach the mark. **Greenway is 4th in career tackles for the Vikings with 1,301 stops in 146 career games**.

. 56.1

Vikings Career Defensive Tackles (not inc	
Player, Games	Tackles
Scott Studwell, LB, 202	1,928
Matt Blair, LB, 160	1,404
Jeff Siemon, LB, 156	
Chad Greenway, LB, 145	
Alan Page, DT, 160	
Longest INT Returns in Vikings History	
Player, Game	Return
Reggie Rutland, vs. LA Rams, 12/15/91	97t
Walker Lee Ashley, vs. Chicago, 12/19/88	
Dwight Smith, at NY Giants, 11/25/07	93t
Darren Sharper, at NY Giants, 11/13/05	
Chad Greenway, vs. San Diego, 9/27/15	
Issiac Holt, vs. Detroit, 10/8/89	
Vikings Career Starts by Linebackers	
Player	Starts
Scott Studwell	
Roy Winston	
Jeff Siemon	1/10
Chad Greenway	

## INTERIOR DESIGN

Vikings DT **Tom Johnson** bounced from team to team and continent to continent before finding a home with the Vikings in 20114. **Johnson has 14.0** sacks since 2014 to rank among the tops of all NFL DTs.

2014-16 NFL Sacks by DTs	_
Player, Team	Sacks/Draft Position
Aaron Donald, Los Angeles.	23.0/1st round
Gerald McCoy, Tampa Bay	20.0/1st round
Ndamukong Suh, Detroit/W	liami 18.0/1st round
Flethcer Cox, Philadelphia	17.5/ 1st round
Geno Atkins, Cincinnati	16.5/4th round
Kawaan Short, Carolina	15.5/2nd round
Jurrell Casey, Tennessee	15.0/3rd round
Tom Johnson, Minnesota.	14.0/undrafted
Marcell Dareus, Buffalo	12.0/1st round

Matt Blair ...... 130

## **TAKE IT AWAY, SENDEJO**

Vikings S Andrew Sendejo is tied for 2nd in the NFL with 4 takeaways, snaring his 2nd INT of the season at Philadelphia (10/23). Sendejo, Xavier Rhodes and Trae Waynes are tied for the Vikings season-high with 2 INTs each and have helped the Vikings defense notch an NFL-best 16 takeaways and are tied for 2nd in the NFL with 9 INTs as a team.

2016 NFL Takeaways	
Player, Team	Takeaways (INT/FR)
Marcus Peters, Kansas City.	6 (5/1)
Andrew Sendejo, Minnes	ota 4 (2/2)
Reggie Nelson, Oakland	4 (2/2)

## **OPPORTUNISTIC DEFENSE**

The Vikings lead the NFL with 16 takeaways on the season and are tied for 2nd in the NFL with 9 INTs. The Vikings ended 2015 with 13 INTs.

2016 NFL Takeaways	
Team	Takeaways (INT/FR)
Minnesota	
Kansas City	14 (10/4)
Arizona	14 (9/5)
2016 NFL Passing TDs All Team Buffalo	Pass TDs Allowed
C441 -	
Seattle	4
Denver	4
	4 4
Denver	4 5

Vikings With FR TD and Safety in Same Season

## **HUNTER HUNTING QUARTERBACKS**

DE Danielle Hunter joined rare company in the win at Carolina (9/25). He is only the 2nd Vikings player to notch a safety and have a fumble recovery for a TD in the same season, joining Jared Allen in 2009.

Player, Season	Plays
Jared Allen, 2009 sack in EZ vs. Green Bay (10/5); 52t	FR at St. Louis (10/11)
Danielle Hunter, 2016 24t FR at Tennessee (9/11); sack i	n EZ at Carolina (9/25)
2016 Vikings Defensive Scores	
Player, Game	Play
Eric Kendricks, at Tennessee (9/11)	77t INT return
Danielle Hunter, at Tennessee (9/11)	24t FR

Danielle Hunter, at Carolina (9/25).....Safety (sack in EZ)

## **AYE, AYE CAPTAIN**

Vikings free agent CB **Captain Munnerlyn** was signed to give the Vikings some veteran experience in the defensive backfield and because of his nose for the ball. Munnerlyn's small stature doesn't diminish his ability to make big plays on the field. **He has returned 5 of his 11 career INTs for TDs.** 

Games/Starts

Captain Munnerlyn114/73	
Harrison Smith58/57	
NFL INT Return TDs from 2010-16	
Player	TDs
Aqib Talib	9
Captain Munnerlyn	5
Janoris Jenkins	
William Gay	5
Charles Tillman	

Malcolm Jenkins .....

Career Games Played/Started Among Vikings DBs

## **KENDRICKS COMES UP BIG**

The Vikings defense took charge in the season opener with a pair of TDs, a rare feat accomlished with an Eric Kendricks INT return TD and a Danielle Hunter FR TD. Kendricks became the 1st Vikings rookie to lead the team in tackles since the 1st season in franchise history in 1961 when LB Rip Hawkins led the club.

Vikings Scoring Defensive TDs on FR and INT Same Game	
Game	R/INT TDs
vs. Green Bay, 10/13/63 (L)Roy Winston (26t FR) & Ed Sharocki	man (47t INT)
vs. Detroit, 12/11/71 (W)Jim Lindsey (0t FR) & Roy Wins	ston (29t INT)
vs. Tampa Bay, 11/8/92 (W)Carlos Jenkins (25t FR) & Chris Dole	man (27t INT)
at Pittsburgh, 9/24/95 (W)Corey Fuller (12t FR) & Orlando Tho	mas (45t INT)
vs. Detroit, 10/8/06 (W)Ben Leber (0t FR) and EJ Hender	son (45t INT)
at Tennessee, 9/11/16 (W) Danielle Hunter (24t FR) & Eric Kend	
2016 NFL Longest Interception Returns	
Player, Game	Return
Deion Jones, LB, Atlanta	90t
Fuis Kanduiska I D. Minnagata	774

Eric Kendricks, LB, Minnesota......77t

## **SPECIAL TEAMS NOTES**



## THE BLAIR WALSH PROJECT

**Blair Walsh** notched his 5th career game-winning FG vs. St. Louis (11/8/15), his 2nd straight game with a game-winning kick and he set a team record with his 3rd game-winner in OT. **Walsh's 24 career makes from 50+ ranks him** Rob Bironas.

in a tie for 15th all time w	ith former viking	g Ryan Longw	ell and Ro
Walsh's Game-Winning F Player	Gs Kick	Time	Final
9/9/12 vs. Jacksonville	38 FG	11:06 OT	26-23
12/30/12 vs. Green Bay 12/1/13 vs. Chicago	29 FG	0:00	3/-34
11/1/15 at Chicago	36 FG	0:00	23-20
11/8/15 vs. St. Louis	40 FG	9:20 OT	21-18
Vikings Career Game-Wi Player	_	Game-Winn	ina FGs
Ryan Longwell Fred Cox			10
Fred CoxFuad Reveiz			9
Blair Walsh			5
Rick Danmeier			5
Vikings Game-Winning F Player Ryan Longwell, 2008	Gs in a Season	Game-Winn	ing EGs
Ryan Longwell, 2008		Gaine-willi	3
kvan Londweii, 2006			3
Pául Edinger, 2005 Benny Ricardo, 1983	•••••	•••••	3 3
Vikings Career Game-Wi Player	0	T Game-Winn	ing FGs
Blair Walsh Ryan Longwell	••••••		2
Fuad Reveiz			2
Benny Ricardo		•••••	2
2015 NFL FGs Made			
Player Blair Walsh Minnesota			FGs
Blair Walsh, Minnesota Stephen Gostowski, New I	England		33
Robbie Gould, Chicago			33
Justin Tucker, Baltimore	•••••	•••••	33
2012-16 NFL FGs Made			FGs
Player Justin Tucker, Baltimore			
Stephen Gostowski, New I	England		144/161
Adam Vinatieri, Indianapo Blair Walsh, Minnesota	lis		134/149
		••••••	131/133
2012-16 NFL FGs of 50+ Player	<u>Made</u>		50+ FGs
Blair Walsh		•••••	24/34
Justin Tucker Dan Bailey			22/34
Dail balley	•••••	•••••	21/2/
2015 NFL 50+ FGs Made			50+ FGs
Player Robbie Gould, Chicago			7
Blair Walsh, Minnesota			
Longest FGs in Vikings H	listorv		
Player, Game (* rookie) 1t) *Blair Walsh at Houst 1t) Paul Edinger vs. Green 3t) *Blair Walsh vs. Jacks 3t) *Blair Walsh at Seattl 3t) Blair Walsh at Buffalo			Distance
1t) *Blair Walsh at Houst	on, 12/23/12 Ray 10/23/05	•••••	<b>56</b>
3t) *Blair Walsh vs. Jacks	onville, 9/9/12	•••••	55
3t) *Blair Walsh at Seattl	e, 11/4/12	•••••	55
3t) Blair Walsh vs. Atlant	a, 9/28/14 . 10/19/14		55
24) D	, , ,	•••••	
3t) Ryan Longwell at Chica	ago, 10/14/07		55
	ago, 10/14/07	•••••	55
50+ FGs in a Career by Vi	i <u>kings</u>		55 50+ FGs
50+ FGs in a Career by Vi Player Blair Walsh, 2012-preser	igo, 10/14/07 ikings nt		50+ FGs
50+ FGs in a Career by Vi	igo, 10/14/07 ikings nt		50+ FGs
50+ FGs in a Career by Vi Player Blair Walsh, 2012-preser Ryan Longwell, 2006-11 FGs in a Season by Vikin	ago, 10/14/07 ikings ntas		50+ FGs 24
50+ FGs in a Career by Vi Player Blair Walsh, 2012-preser Ryan Longwell, 2006-11 FGs in a Season by Vikin Player, Season (* rookie *Blair Walsh. 2012	ikings itgs gs		50+ FGs 11 FGs
50+ FGs in a Career by Vi Player Blair Walsh, 2012-preser Ryan Longwell, 2006-11 FGs in a Season by Vikin Player, Season (* rookie *Blair Walsh, 2012 Gary Anderson 1998	gs.		50+ FGs 11 FGs 35
50+ FGs in a Career by Vi Player Blair Walsh, 2012-preser Ryan Longwell, 2006-11 FGs in a Season by Vikin- Player, Season (* rookie *Blair Walsh, 2012 Gary Anderson, 1998 Blair Walsh, 2015	gs )		50+ FGs 11 FGs 35
50+ FGs in a Career by Vi Player Blair Walsh, 2012-preser Ryan Longwell, 2006-11 FGs in a Season by Vikin Player, Season (* rookie *Blair Walsh, 2012 Gary Anderson, 1998 Blair Walsh, 2015 Fuad Reveiz, 1994	gs )		50+ FGs 11 FGs 35
50+ FGs in a Career by Vi Player Blair Walsh, 2012-preser Ryan Longwell, 2006-11 FGs in a Season by Vikin- Player, Season (* rookie *Blair Walsh, 2012 Gary Anderson, 1998 Blair Walsh, 2015 Fuad Reveiz, 1994 NFL 50+ FGs in a Game	gs )		50+ FGs 11 FGs 35 34
50+ FGs in a Career by Vi Player Blair Walsh, 2012-preser Ryan Longwell, 2006-11 FGs in a Season by Vikin- Player, Season (* rookie *Blair Walsh, 2012 Gary Anderson, 1998 Blair Walsh, 2015 Fuad Reveiz, 1994 NFL 50+ FGs in a Game Player	gs		55 FGs 35 34 FGS FGS FGS
50+ FGs in a Career by Vi Player Blair Walsh, 2012-preser Ryan Longwell, 2006-11 FGs in a Season by Vikin- Player, Season (* rookie *Blair Walsh, 2012 Gary Anderson, 1998 Blair Walsh, 2015 Fuad Reveiz, 1994 NFL 50+ FGs in a Game Player	gs		55 FGs 35 34 FGS FGS FGS
50+ FGs in a Career by Vi Player Blair Walsh, 2012-preser Ryan Longwell, 2006-11 FGs in a Season by Vikin- Player, Season (* rookie *Blair Walsh, 2012 Gary Anderson, 1998 Blair Walsh, 2015 Fuad Reveiz, 1994 NFL 50+ FGs in a Game Player	gs		55 FGs 35 34 FGS FGS FGS
50+ FGs in a Career by Vi Player Blair Walsh, 2012-preser Ryan Longwell, 2006-11 FGs in a Season by Vikin- Player, Season (* rookie *Blair Walsh, 2012 Gary Anderson, 1998 Blair Walsh, 2015 Fuad Reveiz, 1994 NFL 50+ FGs in a Game Player	gs		55 FGs 35 34 FGS FGS FGS
50+ FGs in a Career by Vi Player Blair Walsh, 2012-preser Ryan Longwell, 2006-11 FGs in a Season by Vikin- Player, Season (* rookie *Blair Walsh, 2012 Gary Anderson, 1998 Blair Walsh, 2015 Fuad Reveiz, 1994 NFL 50+ FGs in a Game Player	gs		55 FGs 35 34 FGS FGS FGS
50+ FGs in a Career by Vi Player Blair Walsh, 2012-preser Ryan Longwell, 2006-11 FGs in a Season by Vikin Player, Season (* rookie *Blair Walsh, 2012 Gary Anderson, 1998 Blair Walsh, 2015 Fuad Reveiz, 1994 NFL 50+ FGs in a Game Player *Blair Walsh, Minnesota Phil Dawson, Cleveland vs Josh Scobee, Jacksonville Sebastian Janikowski, Oak Connor Barth, Tampa Bay Kris Brown, Houston vs. M Neil Rackers, Arizona vs. S	at St. Louis (12/ . Baltimore (9/27 vs. Baltimore (10/ land vs. Houston vs. Miami (11/15, iami (10/7/07)eattle (10/24/04)	<b>16/12)3 (50</b> /12)3 (51 /24/11)3 (51 /10/9/11)3 (51 /10/9)3 (513 (523 (53	FGs34 35 34 34 34 34 34 34 34 34 34 34
50+ FGs in a Career by Vi Player Blair Walsh, 2012-preser Ryan Longwell, 2006-11 FGs in a Season by Vikin- Player, Season (* rookie *Blair Walsh, 2012 Gary Anderson, 1998 Blair Walsh, 2015 Fuad Reveiz, 1994 NFL 50+ FGs in a Game Player	at St. Louis (12/ . Baltimore (9/27 vs. Baltimore (10/ land vs. Houston vs. Miami (11/15, iami (10/7/07)eattle (10/24/04)	<b>16/12)3 (50</b> /12)3 (51 /24/11)3 (51 /10/9/11)3 (51 /10/9)3 (513 (523 (53	FGs34 35 34 34 34 34 34 34 34 34 34 34

## **LOCKED IN**

**Jeff Locke** is the highest-drafted punter in Vikings history and is enjoying the best start of his 4-year career in 2016.

Dest start of this 1 year career in 2010.	
Vikings Net Punting Average in a Season (*-rookie) Player, Season Bobby Walden, 1964*	<b>40.6</b> 39.9 38.9 38.8 38.7
Vikings Career Net Punting Average (minimum 100	punts)
Player Seasons	Net Ava
Jeff Locke, 2013-16	38.7
Bobby Walden, 1964-67	
bobby Warderr, 1904 of	
2016 NFL Punts Inside the 20	
Player	In 20
Johnny Hekker, Los Angeles	
Jeff Locke, Minnesota	15
Brett Kern, Tennessee	
Marquette King, Oakland	15
Vikings Punts Inside the 20 in a Game	
Player, Game	In 20
Jeff Locke, vs. Green Bay, 9/18/16	5
Chris Kluwe, vs. Atlanta, 9/9/07	
Mitch Berger, at Indianapolis, 12/24/00	5
Mitch Berger, at Chicago, 9/15/96	
Mike Saxon, vs. New Orleans, 11/6/94	
Fred Cox, vs. Los Angeles, 11/3/63	5

## **SHIFTY SHERELS**

Marcus Sherels holds the Vikings career record with 5 punt return TDs, notching his 5th vs. Houston (10/9/16). A rookie free agent with the Vikings, Sherels began his NFL career as the longest of long shots in 2010 and earned

Sherels began his NFL career as the longest of laplace in Vikings history as the club's best puni	long shots in 2010 and earned t returner of all time.
Vikings Career Punt Return TDs Player Marcus Sherels	2
2012-16 NFL PR TDs Player Marcus Sherels Darren Sproles	
2012-16 NFL PRs of 20+ Yards Player Dwayne Harris	17
Career Punt Returns of 50+ Yards in Vikings   Player   Marcus Sherels   David Palmer   David Palmer   David Palmer   Player   Pla	4
Single Season Punt Return Average in Viking Player, Season Marcus Sherels, 2013 Marcus Sherels, 2016 David Palmer, 1995	Avg. 15.2 (22/335) 14.6 (13/190)
Career Punt Return Average in Vikings Histo Player, Season Marcus Sherels Mewelde Moore	Avg. 10.5 (161/1,697)
Punt Return TDs in Vikings History Player, Game Marcus Sherels, vs. Houston (10/9/16)	

## U.S. BANK STADIUM SETS PUBLIC-PRIVATE BLUEPRINT



Following more than a dozen years of discussion at the State Capitol and four years of design and construction, the Vikings and the Minnesota Sports Facilities Authority officially opened U.S. Bank Stadium on July 22, 2016, marking the completion of the largest construction project in state history and the celebration of a true public-private partnership that has helped reshape the East Town neighborhood in Minneapolis.

In total, the design and construction of U.S. Bank Stadium involved more than 300 Minnesota businesses, with approximately 90% of the \$1.1 billion construction dollars, or more than \$700 million flowing back to Minnesotans. Approximately 8,000 construction workers spent nearly four million hours on the project, peaking at 1,500 workers on site daily. Even prior to opening the world's largest pivoting glass doors, more than \$1 billion in surrounding development has been generated, further creating and enhancing a vibrant and robust downtown.

In conjunction with the workforce and development impacts, U.S. Bank Stadium immediately began securing national and international events that will bring immeasurable exposure and significant return for Minnesota, including the 2016 International Champions Cup, the 2018 Super Bowl, and the 2019 NCAA Final Four.

From a design perspective, the innovative stadium boasts unique features to any venue in the country, including the largest transparent ETFE roof of a sports facility in the nation, as well as five of the world's largest glass doors, ranging from 75 to 95 feet high and each 55 feet wide. The ETFE roof, combined with nearly 200,000 square feet of glass, gives fans the best of both worlds: an outdoor feel with protection from the elements.

Despite its 1.75 million square foot imprint and 66,655 capacity, the stadium's interior offers an intimate feel, putting fans closer to the action with some of the closest seats and suites in the NFL. Seven levels, including two concourses with 360-degree circulation and views into the bowl, are connected with escalators, elevators, stairs and a continuous ramp. Two of the highest quality video boards in the NFL anchor the east and west end zones and are set low to the field, making it easy for all fans to shift their eyes from the action on the field to the content on the boards.

With each design element the Vikings philosophy was clear: ensure that every fan touchpoint is a memorable one. Local food and beverage favorites, robust technology to keep fans connected, and special projects like the Vikings Voyage, the Legacy Ship and an extensive art collection will all enhance the game experience and further unify the team and its fans.

#### Stadium Site:

- \* East Town Minneapolis, MN.
  - Accessible from I-35W and Hwy I-94.
- \* Light Rail Transit station steps from the west doors.
- 33-acres.
- \* Access points to city and stadium on all four sides.
- \* Three-acre plaza connecting to downtown Minneapolis.
- Two-block city park programmable for Vikings game day activities.
- \* Skyway connection to city's sophisticated skyway system.
- Reconfigured tailgating zone in Minneapolis.

#### Stadium Exterior:

- Bold, iconic design unique to Minnesota.
- Fixed roof with largest span of transparent ethylene tetraflouroethylene (ETFE) in country.
- Lightest and most efficient roof structure in nation.
- Five of the largest pivoting glass doors in the world that open to the fan plaza.
- \* Zinc metal panels, glass and glazed curtain wall.
- \* Nearly 200,000 square feet of glass and glazed curtain walls, as well as zinc metal panels, make up the façade.

#### Stadium Interior:

- \* 66,655 seats, expandable to 70,000 for Super Bowl LII.
- \* 131 suites and 9,300 club seats, including field-level suites.
- \* Closest seats and suites to the game action in any NFL
- stadium, just 41 and 25 feet from the sidelines, respectively.

  Seven levels connected by stairs, ramp, 33 escalators and 11 elevators.
- Two concourses with 360-degree circulation and six views into the bowl.
- Highest quality HD video boards located in east and west end zones, totaling 12,560 square feet.
  - 2,000 HD televisions located throughout the stadium.
- \* Large public gathering spaces inside and outside of stadium.
- \* Transparent, open structure connecting fans to outdoors in
- Concourses twice as wide as Metrodome/Mall of America Field,
   50 feet wide in some areas.
- More than twice as many restrooms.
- Enhanced concessions, including food from world-renowned chefs, including Minnesota resident Andrew Zimmern.
- \* Accessibility for people with disabilities.
- \* Ample space for pre-game events/activities.
- Interactive Vikings Voyage fan entertainment center and team store.

## U.S. BANK STADIUM FEATURES UNIQUE DESIGN

Evoking images of ice floes colliding on frozen lakes or the jagged geology that once defined nearby St. Anthony Falls, the authentic design of U.S. Bank Stadium responds to the climate rather than works against it. While the ability to shed snow was of the utmost importance, the stadium's sharp angles and expansive amounts of glass also continue the Minneapolis-St. Paul community's trend toward progressive and modern expression.

The architects behind the design are Dallas-based HKS, who also designed Lucas Oil Stadium, home of the Indianapolis Colts, and AT6T Stadium, home of the Dallas Cowboys. Together with the Vikings and the Minnesota Sports Facilities Authority, HKS focused on three critical points: showcasing local and team heritage through state-of-the-art technology and amenities, creating an outdoor experience with protection from the Minnesota elements, and providing fans with an intimate connection to the team.

Rather than pursue a retractable roof, the design team developed a solution that gives fans the best of both worlds with the only ETFE (ethylene-tetra-fluoro-ethylene) roof on a sports facility in the United States. Comprising more than 240,000 square feet, or 60% of the roof, the transparent ETFE is designed to let light in like glass but is lighter, more economical and self-cleaning.

Adding to the outdoor feel is the 200,000 square feet of glass throughout the building, including the stadium's entire west wall. Within the 27 stories of glass are five of the world's largest doors ranging from 75 to 95 feet high and each measuring 55 feet wide. With the ability to pivot open in less than 10 minutes, the doors contribute to the overall outdoor environment by creating natural air flow.



U.S. Bank Stadium also features a strong connection to downtown Minneapolis. The stadium is integrated into the city's complex skyway system, allowing fans to access the stadium's northwest corner via the enclosed, climate-controlled walkways from nearly any point in the downtown core. A light rail station directly outside the stadium's west side serves as the connecting point for the City's Green Line and Blue Line, and a 30-foot wide pedestrian walkway extends from the light rail platform over the tracks directly to Medtronic Plaza, allowing large groups of fans to move safely to the stadium. Those connections and the stadium's urban location were major factors in the state securing Super Bowl LII in 2018 and the 2019 NCAA Final Four even prior to the building's opening.

## MYSTIC LAKE'S CLUB PURPLE HIGHLIGHTS CLUB SEATING

The most unique and dynamic club at U.S. Bank Stadium, Mystic Lake's Club Purple offers not only some of the best seats in the house, but also serves as a fantasy football player's dream. Located in the northwest comer of the stadium, the club features an outdoor balcony on the exterior of the stadium that features firepits and showcases an incredible view of The Commons park and the downtown Minneapolis skyline. On the inside of the club, lounge couches, loge boxes and club seats allow fans to stay on top of the action. During breaks in the game action, fans sitting in Club Purple can receive updates on fantasy football stats and scores from around the NFL from hots located in the space. Club Purple includes all-inclusive food and beverage options from the club's open display kitchen where they can witness "celebrity chef"-style cooking. There are five other club areas throughout the stadium in addition to six different suite options for fans.

**Hyundai Club** - Boasting 2,800 seats, the Hyundai Club is situated between the 30-yard lines on the stadium's north side. Included in the Hyundai Club are the closest seats from the sidelines in the NFL, just 41 feet away from the game action. The club itself is located directly above the seating area. Aside from the close seats, the key feature of the Hyundai Club are the 25 high-definition televisions providing fans an unparalleled viewing experience.

**Delta Sky360 Club** - Located on the field level directly next to the Vikings locker room, fans sitting in the Delta Sky360 Club will have an up-close-and-personal experience with Vikings players before and after games as they will have exclusive access to the Vikings tun-nel. Located between the 20-yard lines on the stadium's south side, fans will watch the game in an energetic setting behind the Vikings bench, having access to a field-level patio.

**Medtronic Club** - Perched in the upper half of the lower concourse, the Medtronic Club offers fans incredible views of the fields as its located between the 30-yard lines. The Medtronic Club is the most exclusive of the six club areas at U.S. Bank Stadium with only 1,100 seats.

**Buffalo Wild Wings Club and FMP Club** - Located across from each other on the stadium's north and south sides, the Buffalo Wild Wings Club and FMP Club feature state of the art media that provide the image of fire and ice. The nearly 3,000 seats between the two club spaces provide fans with incredible views of the entire building.

**Suites** - The six suite areas that fans can choose from include Turf, Loft, Touchdown, Norseman, Valhalla and Norseman Lounge.



## U.S. BANK STADIUM AWARDED MAJOR EVENTS

Prior to opening its doors, U.S. Bank Stadium was awarded two of the largest sporting events held annually in the United States - Super Bowl LII on February 4, 2018 and the 2019 NCAA Men's Final Four.

After being selected as one of three finalists to host Super Bowl LII In February 2018, the Minnesota Super Bowl Bid Committee delivered a successful presentation to all 32 NFL owners during the NFL's Spring League Meetings in Atlanta and was awarded the game on May 20, 2014. Centered on the theme, "Built for the Bold," the presentation highlighted the new, iconic and bold stadium as a centerpiece and included the many bold moves Minnesotans have made in creating a destination that is ready to host the world's bigeest earne.

"We are thrilled to bring the Super Bowl back to Minnesota," said Richard Davis, chief executive officer of U.S. Bank and bid committee co-chair. "We succeeded in making the best case to the NFL owners by pointing out the many strengths our region offers – a tremendous entertainment and hospitality industry, 17 Fortune 500 companies, great airports and strong connectivity with both our light rail and skyway systems, and perhaps most important, a new, iconic stadium that will be among the best in the country."

"We appreciate the collaborative effort from Minnesota's business and community leadership in putting together this winning bid," said Vikings Owner/ President Mark Wilf. "It was evident to me and my brother Zygi that NFL owners were extremely impressed with everything Minnesota has to offer, and we have no doubt they will be even more excited with what the community will deliver in February 2018."

In addition to Super Bowl LII, the NCAA awarded the new stadium the 2019 Men's Final Four on November 14, 2015. This will mark the third time that the NCAA Final Four has taken place in the state of Minnesota with the Hubert H. Humphrey Metrodome hosting the event in 1992 and 2001. ESPN annouced the X Games will be held in the stadium in 2017 and 2018.



"Strong public-private collaboration, along with an outstanding stadium design,

has allowed Minnesota to already secure two of the world's largest sporting events, both of which will offer unique opportunities to showcase this region on a national and international stage," Wilf said.

The first sporting event at U.S. Bank Stadium, an international soccer match held on August 3, featured Italian power AC Milan against Premier League's Chelsea FC in the International Champions Cup.

#### VIKINGS EMPHASIZE STADIUM TECHNOLOGY

In order to ensure the best possible game day experience for every fan who walks through the doors of U.S. Bank Stadium, the Vikings placed an emphasis on building a wealth of technological innovations, including a mobile app that seamlessly integrates team and stadium content and makes the stadium technology easily accessible and user friendly.

"Technology was considered from the start to be a key part of the stadium design," said Vikings Vice President of Corporate and Technology Partnerships John Penhollow. "Our core premise was to make technology relevant and useful for our passionate fan base, as well as for our football and game day operations groups. We wanted to build a system that would be flexible enough to accommodate constantly changing technology for years to come."

The core of the unmatched technology begins with the local area network created and built by CenturyLink that connects the stadium's key infrastructure. The stadium also features a neutral host distributed antenna system built by Verizon, which allows all fans regardless of their carrier to have cellular access.

## New Vikings Mobile App Brings Stadium Technology Into The Palm of Your Hand

To help elevate the new technology at U.S. Bank Stadium, the Vikings looked to VenueNext to develop a new mobile app that brings the stadium technology directly into fans' hands.

Designed to take fans from their home to the stadium and back, the app gives fans the ability to find their seats, as well as restrooms and concessions through turn-by-turn navigation when connected to stadium Wi-Fi. Nearly 2,000 beacons installed throughout the stadium enhance the app's wayfinding features, while the digital ticketing feature allows easier access into the building as well as complete control of tickets from anywhere. In addition to in-game Vikings content, the app connects fans with the rest of the NFL for fantasy football tracking, real-time stats and scores from other games.

Making the app unique compared to other venues is the combination of team content and stadium utility features, eliminating the need to toggle between apps. In year one, the team is exploring express pick-up, as well as in-seat ordering, from the stadium app in select areas of the stadium with the eventual goal of expanding those services to all fans. In addition to cell service, fans can easily connect to the stadium's Wi-Fi system with 1,300 access points distributed throughout the stadium. Designed and installed by CenturyLink and AmpThink, the Wi-Fi system includes access points built into the handrails of the lower bowl seating sections to allow for enhanced connectivity for fans sitting close to the field.

Vikings fans stay connected to the action with content distributed to 2,000 high-definition televisions located throughout the stadium, including 16 video walls. With a full state-of-the-art 4k production room, U.S. Bank Stadium features 4k technology that brings sharp images to all video boards and televisions, making U.S. Bank Stadium the first NFL facility to implement a full 4k, IP-based video production system.

Two video boards located just above the main concourse anchor the east and west end zones and are purposely situated closer to the field than most stadiums to allow fans to see replays and ingame entertainment by simply shifting their eyes. Totaling more than 12,500 square feet combined, the new boards immediately stand out to fans. At 8,160 square feet, the west video board is the 10th largest in the NFL and 13 times larger than its predecessor at the Metrodome, while on the opposite end of the field, the east end zone board measures 50 feet high by 88 feet wide.

## LEGACY SHIP WELCOMES FANS TO U.S. BANK STÁDÍÚM

Even before fans step inside U.S. Bank Stadium, there will be no mistaking which NFL team plays in the building, thanks to a dramatic 160-foot long Legacy Ship that sits as a cornerstone of the three-acre Medtronic Plaza on the stadium's west side.

Inspired by legendary Viking longboats, the Legacy Ship is composed of contemporary metals, stone, concrete and wood and includes landscaping and theatrical lighting. The ship's figurehead is an abstract dragon that stands 43 feet above the ground.

The highlight feature of the Legacy Ship is a 2,000-square foot curved LED video board that serves as the ship's sail and the stadium's marquee. Measuring 40 feet tall by 50 feet wide, the mast's curved shape emulates a strong wind pushing the ship forward. The ship also includes seating and stainless steel railings, along with a timeline exhibit of historical Vikings moments. Eight shields featured on the hull and measuring five feet in diameter recognize U.S. Bank Stadium's Founding Partners.

Making the Legacy Ship even more unique is the incorporation of thousands of commemorative fan bricks that occupy approximately 3,500 square feet of the ship's deck. Established in 2014, the Legacy Brick program allowed Vikings fans a chance to etch their name in

history with a personalized paver, and helped fund the construction of the stadium plaza and features. The 14,400 fans who purchased one of three designs also received a replica brick and a map displaying the location of their paver on the plaza.

"The Legacy Bricks were a perfect opportunity to recognize the passionate fans who have supported this team for more than 50 years," said Vikings Owner/President Mark Wilf.

Complementing the Legacy Ship and further emphasizing the Vikings tradition on Medtronic Plaza is The Horn, an aesthetically striking sculpture consisting of two gold and purple flowing ribbons that intertwine to resemble the Gjallarhorn sounded prior to Vikings games. Paid for privately by Medtronic and located just 85 feet from the world's largest pivoting glass doors, the sculpture is more than 100 feet long, 25 feet high and 30 feet wide and weighs over 38 tons. The Horn is constructed of structural tube steel and plate steel framing, and painted metal panels; the inside surfaces of both ribbons are polished and seamless stainless steel mirrors. Embedded LED lighting will ensure the sculpture remains visible at night.



## LOCAL ARTWORK ON DISPLAY IN U.S. BANK STADIÚM

To honor and celebrate Minnesota's talented artists and craftsmen within U.S. Bank Stadium, the Vikings commissioned nearly 40 local artists to contribute to an extensive art collection throughout the building. Funded privately by the Vikings and the Wilf family, the collection includes 350 pieces of original work and 250 oversized photographs that reflect Vikings history and Minnesota culture.

"The team is always focused on ways to celebrate the community and our fans," said Vikings Owner/Chairman Zygi Wilf. 
"Soliciting and funding this collection of art from Minnesotans is another way to connect with the community in a very 
unique way that not only Vikings fans, but all stadium users, can enjoy. The partnership also continues the theme of utilizing 
Minnesotans throughout the design and construction of U.S. Bank Stadium."

Three prominent Vikings alumni – Matt Blair, Carl Eller and Jim Marshall – along with Hall of Fame Head Coach Bud Grant, contributed to the art collection.

Known as an avid photographer during and after his playing days, Blair's behind-the-scenes access and keen photographic eye led to his capturing a rare glimpse of Vikings history. His photos provide fans with a unique and poignant view into one man's



career and the team for which he played. Eller's ceramic bowl sculpture representing Minnesota lakes and molded to give the effect of water and motion, pay homage to the Land of 10,000 Lakes, while Marshall's recreation of the "Silver Eagle," which he consistently drew on his playing gear during his 17-year Vikings career, brings fans back to the time he dominated Vikings opponents.

Along with photographs and sculptures, two wall murals span the north and south concourses of U.S. Bank Stadium. Minnesota artist Greg Gossel's pop-inspired mural on the stadium's south side represents the rich and storied history of the Vikings franchise. Titled "The Vikings are Coming!" the piece measures 17 feet tall by 85 feet high and incorporates vintage ticket stubs, game programs and other team artifacts.

The selection process of U.S. Bank Stadium's art collection began in January 2015 when nearly 1,100 artists submitted their portfolios and previous works. California-based Sports & the Arts assisted in the curation and placement process.

## **U.S. BANK STADIUM BY THE NUMBERS**

stadium are based in Minnesota.

comparison, the Metrodome had zero escalators.

33

11

0.5.5	THE STABLES AND THE MODELS
1.75 million	Total square footage of the footprint of the building. U.S. Bank Stadium is twice the size of the Metrodome that once stood on the same spot.
5	World's largest pivoting doors on the stadium's west side, ranging in size from 95 to 75 feet high and 55 feet wide.
200,000	Square footage of glass that is used throughout the stadium, including the large glass wall on the stadium's west side that gives fans an excellent view of the downtown Minneapolis skyline.
240,000	Square footage of ETFE, the durable transparent material that makes up 60% of the stadium's roof.
66,655	Stadium's seating capacity for events and Vikings home games. The stadium will accomodate 70,000 people for larger events such as Super LII in 2018.
12,560	Combined square footage of east and west video boards. At 8,160 square feet, the west video board is 13 times larger than its predecessor.
2,000	High-definition televisions that will be spread throughout the stadium, ensuring viewing capabilities for fans at all times.
1,300	Wi-Fi access points scattered within the stadium. "Clam shell" access points will be located within the hand rails of stadium sections connecting all fans even in the seating bowl.
\$1.1 billion	Total cost of U.S. Bank Stadium. The Vikings contributed \$607 million including more than \$130 million in in additional funding from the original team/private \$477 million commitment. The State of Minnesota and City of Minneapolis combined to contibute \$498 million to the project.
41	Feet from the sidelines to the closest seats in the house, bringing fans closer to the action than any other NFL stadium.
30	Months of construction from start to finish. Ground was broken on the new building on December 3, 2013, and the keys to the building were delivered from Minnesota-based Mortenson Construction on June 17, 2016, six weeks ahead of schedule.
272	Feet to the tallest point of the building. Standing nearly 30 stories tall, U.S. Bank Stadium peaks at the stadium's west prow.
\$1 billion	Development in no less than 20 projects announced in the area surrounding U.S. Bank Stadium, generated since the stadium project was announced.
1,500	Workers on site at the peak of the construction process. Nearly 8,000 construction workers that contributed to the construction of U.S. Bank Stadium.
350	Pieces of commissioned artwork will be on display inside U.S. Bank Stadium, including two large murals on the north and south walls of the main concourse. In addition, 250 framed photographs will be hung throughout the new building.
40	Artists from the state of Minnesota were commisioned to be a part of the stadium's high-quality art collection. Included in the collection are three former players Matt Blair, Carl Eller and Jim Marshall and legendary head coach Bud Grant.
300	Minnesota-based companies were involved in the construction of U.S. Bank Stadium. Led by construction manager Mortenson Construction. More than 90% of the companies that had a hand in building the new stadium are based in Minnesota.



Escalators are located throughout the building, connecting fans to the seven levels of the stadium. In

Elevators will allow fans to seamlessly transition between the seven levels of U.S. Bank Stadium.

## EIGHT COMPANIES JOIN AS STADIUM FOUNDING PARTNERS

On June 15, 2015, U.S. Bank, the fifth-largest commercial bank in the United States, and the Vikings announced a 20-year partnership and introduced U.S. Bank Stadium. The announcement highlighted two prominent and storied Minnesota institutions coming together with a focus on strengthening the economic and social well-being of the state and the Minneapolis-St. Paul community.

Since the U.S. Bank Partnership, the Vikings have added the following eight Founding Partners that will help provide a superior experience for stadium users and align with the Vikings efforts to have a positive impact on the community and the state:

CenturyLink The Exclusive Communications Provider of the Vikings will provide an integrated IP network, which will enable

1,300 Wi-Fi access points and allow stadium-wide Internet access, as well as provide content distribution to

more than 2,000 high-definition televisions.

**Hy-Vee**The partnership includes prominent signage throughout the stadium as well as opportunities for branded

concessions and specialty food offerings.

Land O' Lakes The Vikings and Land O' Lakes will collaborate on community outreach and business entertainment opportunities. Land O' Lakes will feature prominent signage throughout U.S. Bank Stadium.

ics. Land O Lakes will reactive profilinent signage throughout o.s. bank stadium.

MillerCoors will continue to host pre-game festivities, building on the popular Party on the Plaza, outside U.S. Bank Stadium prior to Vikings home games. They will also showcase a variety of brands throughout U.S.

U.S. Bank Stadium prior to Vikings nome games. They will also snowcase a variety of brands throughout U.S. Bank Stadium.

. . . . .

Mystic Lake Mystic Lake's Club Purple is the most unique and dynamic of the stadium's club seating options. With both indoor and outdoor access, the club in the stadium's northwest corner also serves as the building's fantasy foot-

ball hub.

Pentair The Official Sustainable Water Partner of the Vikings. In an effort to minimize bottled water use at U.S. Bank Stadium, Pentair-filtered drinking water will be available at water-filling and drinking stations throughout the

stadium concourses, as well as in the suites and clubs. At the stadium, a combination of Pentair's proprietary advanced filtration technologies will further enhance the taste and quality of the incoming city water.

Polaris Polaris' extensive offering of powersports, motorcycles, utility and work vehicles will be featured in and around

U.S. Bank Stadium on Vikings game days.

Verizon Helping fans stay connected throughout the game, Verizon will feature branded charging stations throughout

U.S. Bank Stadium. The neutral host distributed antenna system in the stadium ensures all building

users have cell phone capabilities.



## VIKINGS EXTRA POINTS



## **VOICES OF THE VIKINGS**

Entering his 15th season in 2016 as the Vikings radio play-by-play voice is KFAN radio mid-day personality Paul Allen. Joining Allen as the color commentator is former Vikings LB and coach Pete Bercich.

Allen's run started as the Vikings Internet webcast play-by-play voice during the 2000 season and called one Vikings game during the 2001 season. He has become the "Voice of the Vikings."

Bercich returns for his 11th season with the broadcasts in 2016 and brings a decade of NFL experience from the field and sideline. A 7th-round draft pick by the Vikings in 1994, Bercich overcame the odds and played for the team from 1995-2000. A standout special teamer, Bercich parlayed his knowledge of the game into a coaching job with the team from 2002-05.

Joining Allen and Bercich from the sidelines will be former Vikings punter Greg Coleman. Coleman punted for the Vikings from 1978-87 and is the team's all-time leader in punts (721) and punting yards (29,391). He also ranks 2nd in punts inside the 20-yard line (154).

Entering his first season as part of the Vikings Radio Network broadcast, former Vikings LB Ben Leber will bring a new perspective to the team as he joins Coleman on the sidelines in 2016. Leber played for the Vikings from 2006-10 and has been a regular contributor to KFAN and VEN.

#### **MINNESOTA**

MINNESOIA					
Market	Station	Freq.	Thief River	KTRF-AM	1230
Twin Cities	KFAN-FM	100.3	Wadena	KKWS-FM	105.9
Twin Cities	KTLK-AM	1130	Waseca	KRUE-AM	1170
Aitkin	KKIN-FM	94.3	Willmar	KWLM-AM	1340
Albert Lea	KQPR-FM	96.1	Winona	KWNO-AM	1380
Alexandria	KIKV-FM	100.7	Worthington	KWOA-AM	730
Bemidji	KBUN-AM	1450			
Blue Earth	KBEW-FM	98.1	IOWA		
Brainerd	KBLB-FM	93.3	Des Moines	KXNO-AM	1460
Brainerd	KBLB-AM	1380	Sioux City	KMNS-AM	620
Crookston	KROX-AM	1260	Spencer	KICD-AM	1240
Dassel-Hutch	KARP-FM	106.9			
Detroit Lakes	KBOT-FM	104.1	NORTH DAKOTA	1	
Detroit Lakes	KDLM-AM	1340	Bismark	KFYR-AM	550
Duluth	KQDS-FM	92.1	Carrington	KDAK-AM	1600
Duluth	KQDS-AM	1490	Devils Lake	KDLR-AM	1240
Ely	WELY-AM	1450	Dickinson	KLTC-AM	1460
Eveleth	KRBT-AM	1340	Fargo	KRWK-FM	101.9
Fergus Falls	KBRF-AM	1250	Fargo	KVOX-AM	740
<b>Grand Rapids</b>	KMFY-FM	96.9	Grand Forks	KKXL-AM	1440
Glencoe	KGLB-AM	1310	Valley City	KOVC-AM	1490
Hibbing	WMNT-AM	650	Williston	KEYZ-AM	660
Int'l Falls	KSDM-FM	104.1			
Jackson	KRAQ-FM	105.7	SOUTH DAKOTA	1	
Marshall	KARL-FM	105.1	Aberdeen	KSDN-AM	930
Mankato	KYSM-AM	1230	Pierre/Mobridge	KMLO-FM	100.7
Mankato	KXLP-FM	94.1	Sisseton	KBWS-FM	102.9
Morris	KKOK-FM	95.7	Sioux Falls	KWSN-AM	1230
New Ulm	KNUJ-FM	107.3	Watertown	KPHR-FM	106.3
Pine City	WCMP-FM	100.9	Yankton	WNAX-AM	570
Rochester	KRCH-FM	101.7			
Rochester	KWEB-AM	1270	WISCONSIN		
Roseau	KKWQ-FM	92.5	Eau Claire	WMEQ-AM	880
Saint Cloud	WJON-AM	1240	Hayward	WHSM-FA	101.0
Saint Cloud	KXXS-AM	1390	LaCrosse	KQYB-FM	98.3
Spring Grove	KQYB-FM	98.3	Rice Lake	WKFX-FM	99.1



## **VEN KEEPS FANS IN THE GAME**

Vikings Entertainment Network (VEN) is the umbrella for all Vikings content and entertainment initiatives including Preseason TV, team TV shows, Vikings. com, in-stadium programming as well as the Minnesota Vikings Cheerleaders (MVC), Skol Line Drum Team, and Viktor the Viking.

In 2016, Vikings Preseason TV will again be simulcast with games airing LIVE locally on FOX 9 KMSP as well as on KFAN 100.3 FM and the Vikings Radio Network. The simulcast team of Paul Allen, Pete Bercich, Greg Coleman and Ben Leber will return.

Vikings GamePlan returns for a 10th season featuring the "Voice of the Vikings" Paul Allen, as well as head coach Mike Zimmer, a weekly player guest, game film review and expert analysis. Vikings GamePlan is produced by VEN and airs Saturdays on FOX 9 KMSP and Sundays on FOX Sports North.

Vikings: Beyond the Gridiron, the Emmy Award winning documentary-style show focuses on the rare inside access that only a team network can provide. Beyond the Gridiron is in its 5th season and is co-produced by VEN and Elite Edge Productions and airs Fridays on My 29 WFTC, and Sundays on FOX 9 KMSP and Fox Sports North.

Vikings Connected is a Vikings fan-centric show driven by digital content and is co-hosted by Erin Newburg and Chris Hawkey from the Vikings Radio Flagship KFAN. Fans can interact with the show throughout the season by using #VikingsConnected. Vikings Connected is produced by VEN and airs Saturday nights on My 29 WFTC and Sundays on Fox Sports North.

New this year is Vikings GameDay LIVE, the team's live one hour pregame TV show. Featuring in-depth analysis and commentary to get you ready for each week's game, Vikings GameDay LIVE will bring you live reports from the field each week, all leading up to gameday. Vikings GameDay LIVE is produced by VEN in conjunction with FOX 9 KMSP and airs Sunday mornings on FOX 9 KMSP.

Also new this season is Vikings Huddle, a show for our young Vikings fans. Each week will feature a chance for fans to get to know their favorite Vikings players in a fun, entertaining way both on and off the field. Plus we'll teach you how lessons learned on the football field can be used in everyday life. Vikings Huddle is produced by VEN and airs Saturday mornings on FOX 9.

Vikings.com provides the most team content, with daily in-season video features and team updates. Vikings.com is your source for everything purple. For comments or questions regarding Vikings Entertainment Network, please email entertainmentatvikings.nfl.net.



## **QUICK HITS**

Franchise Founded: January 28, 1960 First Head Coach: Norm Van Brocklin

First Regular Season Game: 9/17/61 - Vikings 37, Chicago Bears 13
First Playoff Game: 12/22/68 - Vikings 14, Baltimore Colts 24
First Super Bowl: Super Bowl IV (1/11/70) Vikings 7, Chiefs 23

Playoff Appearances/Games: 27/46

Super Bowl Appearances; 4 - Super Bowls IV, VIII, IX and XI All-Time Record (Reg. Season & Postseason): 473-408-10 All-Time NFC Record (Reg. Season & Postseason): 387-317-10 All-Time Home Record (Reg. Season & Postseason): 281-159-4 All-Time Away Record (Reg. Season & Postseason): 192-245-6

Home Stadiums:

Metropolitan Stadium (1961-1981) - 97-59-4 HHH Metrodome (1982-2013) - 168-92-0 TCF Bank Stadium (2014-2015) - 11-7-0 U.S. Bank Stadium (2016-present) - 3-0-0

**Stadium Info:** U.S. Bank Stadium

Capacity: 66,655 (expandable to 72,000)
Address: 900 S. 5th St., Minneapolis, MN 55415

Playing Surface: UBU Sports' Speed Series S5-M synthetic turf

Training Facilities: Winter Park

Address: 9520 Viking Drive, Eden Prairie, MN 55344
Ticket Office Address: 801 4th St. S., Minneapolis, MN 55415
Training Camp: Minnesota State University-Mankato
Address: 700 Ellis Avenue, Mankato, MN 56002

Owner/Chairman: Zygi Wilf Owner/President: Mark Wilf

## **VIKINGS EXTRA POINTS**



## **U.S. BANK STADIUM GAME DAY INFO**

Credential requests are honored for accredited media on specific assignments and must be made through the Vikings' PR department. Credentials will NOT be issued to writers or photographers working on a free-lance basis unless the request is made by a recognized publication or news entity. The Vikings PR staff will evaluate online entities, including blogs, and determine whether or not those entities will be issued credentials.

#### **2016 SEASON PRESS CREDENTIALS**

- All press credential requests for the full 2016 season must be submitted via email to Vikings Public Relations Manager Jon Ekstrom (ekstromjatvikings. nfl.net). Faxes will not be accepted.
- \* Requests are to be submitted on company letterhead by your editor or station manager and should include the name of the person(s) that will be using the credential(s) as well as the specific job function (photographer, reporter, etc.).
- Upon review of request, outlets will be notified of acceptance or denial, and credentials will be distributed prior to the first preseason game.

#### **2016 SINGLE-GAME PRESS CREDENTIALS**

- \* Media representatives who have not been issued season press credentials must request single-game credentials no later than Monday of the specific game week.
- Requests must be submitted via email to Jon Ekstrom (ekstromjatvikings. nfl.net). Faxes will not be accepted.
- \* Requests are to be submitted on company letterhead by your editor or station manager. They should include the name of the person(s) that will be using the credential(s) as well as the specific job function (photographer, reporter, etc.).

#### **2016 ROAD GAME PRESS CREDENTIALS**

- \* For road games, members of the media must request credentials no later than Thursday prior to the specific game week.
- Requests must be submitted via email to Bob Hagan (haganbatvikings.nfl. net).

#### PRESS WILL CALL/PRESS ENTRANCE

- \* The Sid Hartman Media Entrance at U.S. Bank Stadium is located on the southeast side of the stadium near the player parking lot and Pentair Gate.
- \* Working media must enter the stadium through the Sid Hartman Media Entrance, which has direct elevator access to the press box.

#### **SECURITY**

- Picture identification is required at the press will call, and all bags will be searched. Any bag without a security tag is subject to removal by Vikings security.
- \* A valid credential is required and should be displayed at all times while at U.S. Bank Stadium. This credential is not transferable between parties, even among members of the same media outlet. If the name on the credential does not match the name on the Vikings master list, the credential is subject to revocation by Vikings security.

## **VIKINGS YEAR-BY-YEAR**

<u>Year</u>	Preseason	Regular Season	<u>Playoffs</u>
1961	0-5-0	3-11-0	0-0
1962	2-3-0	2-11-1	0-0
1963	4-1-0	5-8-1	0-0
1964	5-0-0	8-5-1	0-0
1965	5-0-0	7-7-0	0-0
		4-9-1	
1967	2-3-0	3-8-3	0-0
		8-6-0	
		12-2-0	
		12-2-0	
		11-3-0	
		7-7-0	
		12-2-0	
		10-4-0	
		12-2-0	
		11-2-1	
		9-5-0	
		7-9-0	
		9-7-0	
		7-9-0	
		5-4-0	
		8-8-0	
		3-13-0	
		7-9-0	
		9-7-0	
		8-7-0	
		11-5-0	
		10-6-0	
1990	3-1-0	6-10-0	0-0
1991	2-2-0	8-8-0	0-0
1992	4-0-0	11-5-0	0-1
1993	4-1-0	9-7-0	0-1
1994	3-2-0	10-6-0	0-1
		8-8-0	
		9-7-0	
		9-7-0	
		15-1-0	
		10-6-0	
		5-11-0	
		6-10-0	
		9-7-0	
		9-7-0	
		6-10-0	
		8-8-0	
2007	= 0		
		12-4-0	
		6-10-0	
		3-13-0	
		10-6-0	
		5-10-1	
		7-9-0	
		11-5	
		5-1	
		454-380-10 (.543)	
		- (,	,

## **VIKINGS COACHES**

<u>Years</u>	Head Coach	Total Games	Regular Season (%)	Playoffs (%)	Overall (%)
1961-66	Norm Van Brocklin	84	29-51-4 (.369)	(000) 0-0-0	29-51-4 (.369)
1967-83, 1985	Bud Grant	281	158-96-5 (.618)	10-12-0 (.454)	168-108-5 (.607)
1984	Les Steckel	16	3-13-0 (.188)	(000) 0-0-0	3-13-0 (.188)
1986-91	Jerry Burns	101	52-43-0 (.547)	3-3-0 (.500)	55-46-0 (.544)
1992-2001	Dennis Green	171	97-62-0 (.610)	4-8-0 (.333)	101-70-0 (.591)
2002-05	Mike Tice	67	32-33-0 (.492)	1-1-0 (.500)	33-34-0 (.493)
2006-2010	Brad Childress	77	39-35-0 (.527)	1-2-0 (.333)	40-37-0 (.519)
2010-2013	Leslie Frazier	55	21-32-1 (.398)	0-1-0 (.000)	21-33-1 (.391)
2014-Present	Mike Zimmer	39	23-15-0 (.605)	0-1-0 (.000)	23-16-0 (.589)

## **VIKINGS 2016 MEDIA INFORMATION**



## **VIKINGS PUBLIC RELATIONS STAFF**



Bob Hagan Exec. Director of PR 612-327-7069 haganbatvikings.nfl.net



Tom West Asst. Director of PR 612-327-7075 westtatvikings.nfl.net



Jeff Anderson Exec. Director of Communications 612-247-4482 andersonjatvikings.nfl.net



Jon Ekstrom PR Manager 612-418-6265 ekstromjatvikings.nfl.net



Sam Newton PR Assistant 612-965-4712 newtonsatvikings.nfl.net



Lester Bagley
Exec.VP of Public Affairs &
Stadium Devlopment
612-237-7560
bagleylatvikings.nfl.net



Kelly Kleine College Scouting Assistant 612-619-4976 kleinekatvikings.nfl.net



Chase Russell PR Intern 612-718-4093 russellcatvikings.nfl.net



Walt Scher PR Intern 612-518-8963 scherwatvikings.nfl.net



Chuck Whitlock PR/Digital Media Intern 612-210-0074 whitlockcatvikings.nfl.net

## **WEEKLY MEDIA SCHEDULE**

The typical Vikings weekly media schedule during the season is below:

#### MONDAY

12:15 p.m. - Open Locker Room 2:00 p.m. - Zimmer Press Conference

#### **TUESDAY**

Players Day Off - No Media Access

#### **WEDNESDAY**

11:35 a.m. - Zimmer Available 11:05 - 11:50 a.m. - Open Locker Room 1:00 - Practice\*

#### **THURSDAY**

11:00 a.m. - Turner/Edwards/Priefer Available 11:05 a.m. - 11:50 p.m. - Open Locker Room/Peterson 1:00 - Practice\*

## FRIDAY

11:00 a.m. - Practice\*

12:30 p.m. - Coach Zimmer Press Conference 12:30 p.m. - 1:15 p.m. - Open Locker Room

#### SATURDAY

No Media Access

#### SUNDAY

Post-Game - Coach Zimmer Press Conference Post-Game - Open Locker Room

\* Practice is open to media through individual drills **Practice schedule subject to change** 

## **VIKINGS ON THE WEB**

The Minnesota Vikings official website, which can be viewed at <a href="http://www.vikings.com">http://www.vikings.com</a>, provides Vikings fans with everything they need to follow their favorite team. Vikings.com is one of the league's most trafficked sites and is the only place on the web that provides complete video and audio of all Vikings press conferences. Additionally, the website provides unique and exclusive written and video content that can only be found on Vikings.com.

Vikings media members can find stats, press releases, weekly game releases and updated rosters under the press tab.

## **COACH ZIMMER PRESS CONFERENCES**

Head Coach **Mike Zimmer** will be available in the fieldhouse or on the outdoor practice field on Mondays, Wednesdays and Fridays during the regular season.

## **COORDINATOR AVAILABILITY**



Offensive Coordinator **Norv Turner**, Defensive Coordinator **George Edwards** and Special Teams Coordinator **Mike Priefer** will be available every Thursday during the regular season. All other interview requests for coordinators should be directed to a member of the PR staff.

## **ASSISTANT COACH AVAILABILITY**



All position coach interviews must be scheduled through the PR department a day in advance. Position coaches are available for questions on specific players and the position group but coordinators will always serve as the primary spokesmen in their areas.

## **VIKINGS 2016 MEDIA INFORMATION**



#### **PRESS BOX**

- \* The press box is located above the Sid Hartman media entrance on the southeast side of the stadium. Media check-in and elevators are located directly inside the media entrance.
- \* Seating charts and booth locations are located in the press box along with wireless internet information.
- \* Pre-game meal and halftime snack will be available in the back of the press box.
- Vikings PR representatives will be located in seats 9-12 in row 2 of the main press box.
- \* The visiting team PR staff is located in seats 41-44 in row 2 of the main press box.
- Play-by-play account, statistics and quotes will be distributed in the press box during and after the game.
- \* For field/locker room access, take the elevators to -2 and follow the signage to your respective area.

#### STILL PHOTO/TV CAMERA/PRE-POST

- \* There are three photo workrooms located inside the stadium. The main photo workroom is located by the broadcast compound on level -2. All seats will be assigned in this area. The 2nd area is the postgame press conference room for the Vikings that is located on level -2. Tables will be placed along the wall to serve as work stations. All seats along the tables will be assigned. The 3rd, and largest, area is the broadcast dining room. We will have access to this space 2 hours prior to kickoff after the Network TV meal has been served. This room is located next to the main photo workroom. This room will be open seating and is best for media that have pre/post area and that are not taking still photographs during the game.
- \* All media members with a pre/post credential will be staged in either the Vikings press conference room of the broadcast dining room during the game. Media with a pre/post credential will not have access to the press box but will have access to both locker rooms and press conference rooms following the game.
- \* Prior to going on the field, photographers must sign a liability waiver upon entering the Sid Hartman media entrance. If you need to check out a photo vest or register your wireless frequency this must also be done at the media entrance prior to entering the field.
- \* Photographers, videographers and media members with a pre/post credential will have access to one meal on game day. Waters will be provided throughout the day in the photo workrooms.
- \* Wireless internet and the ability to watch the game on TV is available in all photo workrooms.

## POST GAME FIELD/LOCKER ROOM/PRESS CONFERENCE ACCESS

- \* Media members are allowed on the field to interview Vikings players coming off the field.
- Both home and visiting locker rooms will open approximately 10 minutes after the game.
- \* The Vikings press conference room is directly across from the locker room on level -2.
- \* Head Coach Mike Zimmer will address the media following every game. Quarterbacks and notable players will also address the media.
- \* Post-game transcripts will be available in the press box after the game.

## VIKINGS MEDIA-ONLY FTP SITE

The Minnesota Vikings media-only FTP site is designed to assist media members with their daily coverage needs. Along with access to audio files from press conferences, the site includes team logos, coach and player headshots, press releases, year-by-year media guides, among other media-related items. For more information on the FTP site, media members may contact Vikings Public Relations Assistant Sam Newton at 952-828-8382 or newtonsatvikings.nfl.net.

#### **VIKINGS MEDIA-ONLY FTP SITE INSTRUCTIONS**

#### FIREFOX/CHROME

- 1) Enter the URL ftp://vikings.flashspot.tv/
- 2) Enter the following username and password (case sensitive) when prompted:

Username: vPR-Read Password: M!nn3apolis-612

#### **INTERNET EXPLORER**

- 1) Enter the URL ftp://vikings.flashspot.tv/
- 2) Enter the following username and password (case sensitive) when prompted:

Username: vPR-Read Password: M!nn3apolis-612

# weekly books, schedule notes, draft guides and more) visit http://vikings.1stroundmediagroup.com/weeklybooks/

**ONLINE DIGITAL MEDIA GUIDE** 

For instant access to the Minnesota Vikings online content (media guides,

- 3) Page will refresh and appear like the example below. Click the 'Page' dropdown and select 'Open FTP Site in Windows Explorer.'
- A new pop up window will open. Enter the same username and password as above (may have to enter it twice).
- 5) FTP site will open via Windows Explorer and folders/files can be navigated/downloaded.



# U.S. BANK STADIUM INAUGURAL SEASON

# **VIKINGS VITALS**

- Offensive and Defensive Statistics
  - Rosters and Depth Chart
    - · Participation Chart
  - · How The Vikings Were Built
    - · Roster Moves
    - · Game-By-Game Statistics
      - The Last Time

## **VIKINGS 2016 REGULAR SEASON STATISTICS**



W, 25-16	at Tennessee	63,816
W, 17-14	vs Green Bay	66,813
W, 22-10	at Carolina	73,813
W, 24-10	vs NY Giants	66,690
W, 31-13	vs Houston	66,683
L, 10-21	at Philadelphia	69,596
	W, 17-14 W, 22-10 W, 24-10 W, 31-13	W, 17-14       vs Green Bay         W, 22-10       at Carolina         W, 24-10       vs NY Giants         W, 31-13       vs Houston

B.Walsh 0 0 0 0 11/13 10/13 0 K.Rudolph 3 0 3 0 0/0 0/0 0 M.Asiata 2 2 0 0 0/0 0/0 0	10/23 L, 10	21	at i	illiaacip	nna -	07,5.	0			
Total First Downs         105         106           Rushing         26         28           Passing         72         62           Penalty         7         16           3rd Down: Made/Att         37/89         27/79           3rd Down Pct.         41.6%         34.2%           4th Down: Made/Att         2/5         1/7           4th Down Pct.         40.0%         14.3%           Possession Avg.         31:42         28:19           Total Net Yards         1795         1677           Avg. Per Game         299.2         279.5           Total Plays         384         378           Avg. Per Game         299.2         279.5           Total Rushes         171         131           Net Yards Rushing         446         490           Avg. Per Game         74.3         81.7           Total Rushes         171         131           Net Yards Passing         1349         1187           Avg. Per Game         224.8         197.8           Sacked/Yards Lost         14/101         19/145           Gross Yards         1450         1332           Attempts/Completions         199/130		м	innesota	On	nonent					
Rushing 26 28 Passing 72 62 Penalty 7 16 3rd Down: Made/Att 37/89 27/79 3rd Down Pct. 41.6% 34.2% 4th Down: Made/Att 2/5 1/7 4th Down: Made/Att 2/5 1/7 4th Down Pct. 40.0% 14.3% Possession Avg. 31:42 28:19 Total Net Yards 1795 1677 Avg. Per Game 299.2 279.5 Total Plays 384 378 Avg. Per Play 4.7 4.4 Net Yards Rushing 446 490 Avg. Per Game 74.3 81.7 Total Rushes 171 131 Net Yards Passing 1349 1187 Avg. Per Game 224.8 197.8 Sacked/Yards Lost 14/101 19/145 Gross Yards 1450 1332 Attempts/Completions 199/130 228/127 Completion Pct. 65.3% 55.7% Had Intercepted 1 9 Punts/Average 32/43.8 29/46.6 Net Punting Avg. 40.6 37.7 Penalties/Yards 44/408 37/284 Fumbles/Ball Lost 8/4 12/7 Touchdowns 14 9 Rushing 3 3 3 Passing 7 5 Returns 4 1  Score By Periods Q1 Q2 Q3 Q4 OT Pts Viking 23 36 30 40 0 129 Opponents 20 27 7 30 0 84  Scoring TD Ru Pa Rt PAT FG 2Pt F Scoring TD Ru Pa Rt PAT FG 2Pt F Scoring TD Ru Pa Rt PAT FG 2Pt F Scoring TD Ru Pa Rt PAT FG 2Pt F Scoring TD Ru Pa Rt PAT FG 2Pt F Scoring TD Ru Pa Rt PAT FG 2Pt F Scoring TD Ru Pa Rt PAT FG 2Pt F Scoring TD Ru Pa Rt PAT FG 2Pt F Scoring TD Ru Pa Rt PAT FG 2Pt F Scoring TD Ru Pa Rt PAT FG 2Pt F Scoring TD Ru Pa Rt PAT FG 2Pt P Scoring TD Ru P Scoring TD Ru P Scori	Total First Downs			Op						
Passing 72 62 Penalty 7 16 3rd Down: Made/Att 3789 27/79 3rd Down Pct. 41.6% 34.2% 4th Down: Made/Att 2/5 1/7 4th Down: Made/Att 2/5 1/7 4th Down Pct. 40.0% 14.3% Possession Avg. 31:42 28:19 Total Net Yards 1795 1677 Avg. Per Game 299.2 279.5 Total Plays 384 378 Avg. Per Play 4.7 4.4 Net Yards Rushing 446 490 Avg. Per Game 74.3 81.7 Total Rushes 171 131 Net Yards Passing 1349 1187 Avg. Per Game 224.8 197.8 Sacked/Yards Lost 14/101 19/145 Gross Yards 1450 1332 Attempts/Completions 199/130 228/127 Completion Pct. 65.3% 55.7% Had Intercepted 1 9 Punts/Average 32/43.8 29/46.6 Net Punting Avg. 40.6 37.7 Penalties/Yards 44/408 37/284 Fumbles/Ball Lost 8/4 12/7 Touchdowns 14 9 Rushing 3 3 3 Passing 7 5 5 Returns 4 1  Score By Periods Q1 Q2 Q3 Q4 OT Pts Viking 23 36 30 40 0 129 Opponents 20 27 7 30 0 84  Scoring TD Ru Pa Rt PAT FG 2Pt F Simple S										
Penalty 7 16 3rd Down: Made/Att 37/89 27/79 3rd Down Pct. 41.6% 34.2% 4th Down Pct. 40.0% 14.3% Possession Avg. 31:42 28:19 Total Net Yards 1795 1677 Avg. Per Game 299.2 279.5 Total Plays 384 378 Avg. Per Play 4.7 4.4 Net Yards Rushing 446 490 Avg. Per Game 74.3 81.7 Total Rushes 171 131 Net Yards Passing 1349 1187 Avg. Per Game 224.8 197.8 Sacked/Yards Lost 14/101 19/145 Gross Yards 1450 1332 Attempts/Completions 199/130 228/127 Completion Pct. 65.3% 55.7% Had Intercepted 1 9 Punts/Average 32/43.8 29/46.6 Net Punting Avg. 40.6 37.7 Penalties/Yards 44/408 37/284 Fumbles/Ball Lost 8/4 12/7 Touchdowns 14 9 Rushing 3 37, Seture 14 1  Score By Periods Q1 Q2 Q3 Q4 OT Pts Viking 23 36 30 40 0 129 Opponents 20 27 7 30 0 84  Scoring TD Ru Pa Rt PAT FG 2Pt F B.Walsh 0 0 0 0 11/13 10/13 0 K.Rudolph 3 0 3 0 0 0/0 0/0 0 0 M.Asiata 2 2 0 0 0 0/0 0/0 0/0										
3rd Down: Made/Att     37/89     27/79       3rd Down Pct.     41.6%     34.2%       4th Down: Made/Att     2/5     1/7       4th Down: Made/Att     2/5     1/7       4th Down Pct.     40.0%     14.3%       Possession Avg.     31:42     28:19       Total Net Yards     1795     1677       Avg. Per Game     299.2     279.5       Total Plays     384     378       Avg. Per Game     74.3     81.7       Total Rushes     171     131       Net Yards Passing     1349     1187       Avg. Per Game     224.8     197.8       Sacked/Yards Lost     14/101     19/145       Gross Yards     1450     1332       Attempts/Completions     199/130     228/127       Completion Pct.     65.3%     55.7%       Had Intercepted     1     9       Punts/Average     32/43.8     29/46.6       Net Punting Avg.     40.6     37.7       Penalties/Yards     44/408     37/284       Fumbles/Ball Lost     8/4     12/7       Touchdowns     14     9       Returns     4     1       Score By Periods     Q1     Q2     Q3     Q4     OT     Pts <td></td> <td></td> <td></td> <td></td> <td></td> <td></td> <td></td> <td></td> <td></td>										
3rd Down Pct.     41.6%     34.2%       4th Down: Made/Att     2/5     1/7       4th Down: Made/Att     40.0%     14.3%       Possession Avg.     31:42     28:19       Total Net Yards     1795     1677       Avg. Per Game     299.2     279.5       Total Plays     384     378       Avg. Per Play     4.7     4.4       Net Yards Rushing     446     490       Avg. Per Game     74.3     81.7       Total Rushes     171     131       Net Yards Passing     1349     1187       Avg. Per Game     224.8     197.8       Sacked/Yards Lost     14/101     19/145       Gross Yards     1450     1332       Attempts/Completions     199/130     228/127       Completion Pct.     65.3%     55.7%       Had Intercepted     1     9       Punts/Average     32/43.8     29/46.6       Net Punting Avg.     40.6     37.7       Penalties/Yards     44/408     37/284       Fumbles/Ball Lost     8/4     12/7       Touchdowns     14     9       Rushing     3     3       Passing     7     5       Returns     4     1 <t< td=""><td></td><td></td><td></td><td></td><td></td><td></td><td></td><td></td><td></td></t<>										
### Auth Down: Made/Att										
### Auth Down Pct.   40.0%   14.3%   ### Possession Aug.   31:42   28:19   ### Total Net Yards   1795   1677   ### Aug. Per Game   299.2   279.5   ### Total Plays   384   378   ### Aug. Per Game   74.3   381.7   ### Total Rushes   171   131   ### Net Yards Passing   1349   1187   ### Aug. Per Game   224.8   197.8   ### Sacked/Yards Lost   14/101   19/145   ### Gross Yards   1450   1332   ### Attempts/Completions   199/130   228/127   ### Completion Pct.   65.3%   55.7%   ### Had Intercepted   1   9   ### Punts/Average   32/43.8   29/46.6   ### Net Punting Avg.   40.6   37.7   ### Penalties/Yards   44/408   37/284   ### Fumbles/Ball Lost   8/4   12/7   ### Touchdowns   14   9   ### Rushing   3   3   ### Passing   7   5   ### Returns   4   1    **Score By Periods   Q1   Q2   Q3   Q4   OT   Pts   **Viking   23   36   30   40   0   129   **Opponents   20   27   7   30   0   84    **Scoring   TD   Ru   Pa   Rt   PAT   FG   2Pt   F   ### B.Walsh   0   0   0   0   11/13   10/13   0   ### R.K.Rudolph   3   0   3   0   0/0   0/0   0   ### M.Asiata   2   2   0   0   0/0   0/0   0   **M.Asiata   2   2   0   0   0/0   0/0   0   **M.Asiata   2   2   0   0   0/0   0/0   0   **Total Net Yards   44.4   ### Aug. Per Game   45.1   ### Aug. Per Game   74.3   81.7   ### Aug. Per Game   131   #										
Possession Avg.   31:42   28:19   Total Net Yards   1795   1677   Avg. Per Game   299.2   279.5   Total Plays   384   378   Avg. Per Play   4.7   4.4   Avg. Per Game   74.3   81.7   Total Rushes   171   131   131   Net Yards Passing   1349   1187   Avg. Per Game   224.8   197.8   Sacked/Yards Lost   14/101   19/145   Gross Yards   1450   1332   Attempts/Completions   199/130   228/127   Completion Pct.   65.3%   55.7%   Had Intercepted   1   9   Punts/Average   32/43.8   29/46.6   Net Punting Avg.   40.6   37.7   Penalties/Yards   44/408   37/284   Fumbles/Ball Lost   8/4   12/7   Touchdowns   14   9   Rushing   3   3   3   Passing   7   5   5   Features   4   1   1   1   1   1   1   1   1   1										
Total Net Yards         1795         1677           Avg. Per Game         299.2         279.5           Total Plays         384         378           Avg. Per Play         4.7         4.4           Net Yards Rushing         446         490           Avg. Per Game         74.3         81.7           Total Rushes         171         131           Net Yards Passing         1349         1187           Avg. Per Game         224.8         197.8           Sacked/Yards Lost         14/101         19/145           Gross Yards         1450         1332           Attempts/Completions         199/130         228/127           Completion Pct.         65.3%         55.7%           Had Intercepted         1         9           Punts/Average         32/43.8         29/46.6           Net Punting Avg.         40.6         37.7           Penalties/Yards         44/408         37/284           Fumbles/Ball Lost         8/4         12/7           Touchdowns         14         9           Rushing         3         3           Passing         7         5           Returns         4         <										
Avg. Per Game       299.2       279.5         Total Plays       384       378         Avg. Per Play       4.7       4.4         Net Yards Rushing       446       490         Avg. Per Game       74.3       81.7         Total Rushes       171       131         Net Yards Passing       1349       1187         Avg. Per Game       224.8       197.8         Sacked/Yards Lost       14/101       19/145         Gross Yards       1450       1332         Attempts/Completions       199/130       228/127         Completion Pct.       65.3%       55.7%         Had Intercepted       1       9         Punts/Average       32/43.8       29/46.6         Net Punting Avg.       40.6       37.7         Penalties/Yards       44/408       37/284         Fumbles/Ball Lost       8/4       12/7         Touchdowns       14       9         Rushing       3       3         Passing       7       5         Returns       4       1         Score By Periods       Q1       Q2       Q3       Q4       OT       Pts         Viking										
Total Plays 384 378 Avg. Per Play 4.7 4.4 Net Yards Rushing 446 490 Avg. Per Game 74.3 81.7 Total Rushes 171 131 Net Yards Passing 1349 1187 Avg. Per Game 224.8 197.8 Sacked/Yards Lost 14/101 19/145 Gross Yards 1450 1332 Attempts/Completions 199/130 228/127 Completion Pct. 65.3% 55.7% Had Intercepted 1 9 Punts/Average 32/43.8 29/46.6 Net Punting Avg. 40.6 37.7 Penalties/Yards 44/408 37/284 Fumbles/Ball Lost 8/4 12/7 Touchdowns 14 9 Rushing 3 3 Passing 7 5 Returns 4 1  Score By Periods Q1 Q2 Q3 Q4 OT Pts Viking 23 36 30 40 0 129 Opponents 20 27 7 30 0 84  Scoring TD Ru Pa Rt PAT FG 2Pt F B.Walsh 0 0 0 0 11/13 10/13 0 K.Rudolph 3 0 3 0 0/0 0/0 0 M.Asiata 2 2 0 0 0 0/0 0/0 0										
Avg. Per Play       4.7       4.4         Net Yards Rushing       446       490         Avg. Per Game       74.3       81.7         Total Rushes       171       131         Net Yards Passing       1349       1187         Avg. Per Game       224.8       197.8         Sacked/Yards Lost       14/101       19/145         Gross Yards       1450       1332         Attempts/Completions       199/130       228/127         Completion Pct.       65.3%       55.7%         Had Intercepted       1       9         Punts/Average       32/43.8       29/46.6         Net Punting Avg.       40.6       37.7         Penalties/Yards       44/408       37/284         Fumbles/Ball Lost       8/4       12/7         Touchdowns       14       9         Rushing       3       3         Passing       7       5         Returns       4       1         Score By Periods       Q1       Q2       Q3       Q4       OT       Pts         Viking       23       36       30       40       0       129         Opponents       20										
Net Yards Rushing         446         490           Avg. Per Game         74.3         81.7           Total Rushes         171         131           Net Yards Passing         1349         1187           Avg. Per Game         224.8         197.8           Sacked/Yards Lost         14/101         19/145           Gross Yards         1450         1332           Attempts/Completions         199/130         228/127           Completion Pct.         65.3%         55.7%           Had Intercepted         1         9           Punts/Average         32/43.8         29/46.6           Net Punting Avg.         40.6         37.7           Penalties/Yards         44/408         37/284           Fumbles/Ball Lost         8/4         12/7           Touchdowns         14         9           Rushing         3         3           Passing         7         5           Returns         4         1           Viking         23         36         30         40         0         129           Opponents         20         27         7         30         0         84 <td colspa<="" td=""><td></td><td></td><td></td><td></td><td></td><td></td><td></td><td></td><td></td></td>	<td></td> <td></td> <td></td> <td></td> <td></td> <td></td> <td></td> <td></td> <td></td>									
Avg. Per Game 74.3 81.7 Total Rushes 171 131  Net Yards Passing 1349 1187 Avg. Per Game 224.8 197.8 Sacked/Yards Lost 14/101 19/145 Gross Yards 1450 1332 Attempts/Completions 199/130 228/127 Completion Pct. 65.3% 55.7% Had Intercepted 1 9 Punts/Average 32/43.8 29/46.6 Net Punting Avg. 40.6 37.7 Penalties/Yards 44/408 37/284 Fumbles/Ball Lost 8/4 12/7 Touchdowns 14 9 Rushing 3 3 3 Passing 7 5 Returns 4 1  Score By Periods Q1 Q2 Q3 Q4 OT Pts Viking 23 36 30 40 0 129 Opponents 20 27 7 30 0 84  Scoring TD Ru Pa Rt PAT FG 2Pt F B.Walsh 0 0 0 0 11/13 10/13 0 E K.Rudolph 3 0 3 0 0/0 0/0 0/0 0 M.Asiata 2 2 0 0 0 0/0 0/0 0/0 0										
Total Rushes 171 131  Net Yards Passing 1349 1187  Avg. Per Game 224.8 197.8  Sacked/Yards Lost 14/101 19/145  Gross Yards 1450 1332  Attempts/Completions 199/130 228/127  Completion Pct. 65.3% 55.7%  Had Intercepted 1 9  Punts/Average 32/43.8 29/46.6  Net Punting Avg. 40.6 37.7  Penalties/Yards 44/408 37/284  Fumbles/Ball Lost 8/4 12/7  Touchdowns 14 9  Rushing 3 3 3  Passing 7 5  Returns 4 1  Score By Periods Q1 Q2 Q3 Q4 OT Pts  Viking 23 36 30 40 0 129  Opponents 20 27 7 30 0 84  Scoring TD Ru Pa Rt PAT FG 2Pt F  B.Walsh 0 0 0 0 11/13 10/13 0 1  K.Rudolph 3 0 3 0 0/0 0/0 0 0  M.Asiata 2 2 0 0 0 0/0 0/0 0										
Net Yards Passing         1349         1187           Avg. Per Game         224.8         197.8           Sacked/Yards Lost         14/101         19/145           Gross Yards         1450         1332           Attempts/Completions         199/130         228/127           Completion Pct.         65.3%         55.7%           Had Intercepted         1         9           Punts/Average         32/43.8         29/46.6           Net Punting Avg.         40.6         37.7           Penalties/Yards         44/408         37/284           Fumbles/Ball Lost         8/4         12/7           Touchdowns         14         9           Rushing         3         3           Passing         7         5           Returns         4         1           Score By Periods         Q1         Q2         Q3         Q4         OT         Pts           Viking         23         36         30         40         0         129           Opponents         20         27         7         30         0         84           Scoring         TD         Ru         Pa         Rt </td <td></td> <td></td> <td></td> <td></td> <td></td> <td></td> <td></td> <td></td> <td></td>										
Avg. Per Game 224.8 197.8 Sacked/Yards Lost 14/101 19/145 Gross Yards 1450 1332 Attempts/Completions 199/130 228/127 Completion Pct. 65.3% 55.7% Had Intercepted 1 9 Punts/Average 32/43.8 29/46.6 Net Punting Avg. 40.6 37.7 Penalties/Yards 44/408 37/284 Fumbles/Ball Lost 8/4 12/7 Touchdowns 14 9 Rushing 3 3 3 Passing 7 5 Returns 4 1  Score By Periods Q1 Q2 Q3 Q4 OT Pts Viking 23 36 30 40 0 129 Opponents 20 27 7 30 0 84  Scoring TD Ru Pa Rt PAT FG 2Pt F B.Walsh 0 0 0 0 11/13 10/13 0 K.Rudolph 3 0 3 0 0/0 0/0 0/0 M.Asiata 2 2 0 0 0 0/0 0/0 0/0										
Sacked/Yards Lost         14/101         19/145           Gross Yards         1450         1332           Attempts/Completions         199/130         228/127           Completion Pct.         65.3%         55.7%           Had Intercepted         1         9           Punts/Average         32/43.8         29/46.6           Net Punting Avg.         40.6         37.7           Penalties/Yards         44/408         37/284           Fumbles/Ball Lost         8/4         12/7           Touchdowns         14         9           Rushing         3         3           Passing         7         5           Returns         4         1           Score By Periods         Q1         Q2         Q3         Q4         OT         Pts           Viking         23         36         30         40         0         129           Opponents         20         27         7         30         0         84           Scoring         TD         Ru         Pa         Rt         PAT         FG         2Pt         F           B.Walsh         0         0         0         11/13         <										
Gross Yards         1450         1332           Attempts/Completions         199/130         228/127           Completion Pct.         65.3%         55.7%           Had Intercepted         1         9           Punts/Average         32/43.8         29/46.6           Net Punting Avg.         40.6         37.7           Penalties/Yards         44/408         37/284           Fumbles/Ball Lost         8/4         12/7           Touchdowns         14         9           Rushing         3         3           Passing         7         5           Returns         4         1           Score By Periods         Q1         Q2         Q3         Q4         OT         Pts           Viking         23         36         30         40         0         129           Opponents         20         27         7         30         0         84           Scoring         TD         Ru         Pa         Rt         PAT         FG         2Pt         F           Skwlsh         0         0         0         11/13         10/13         0           KRudolph         3				1						
Attempts/Completions 199/130 228/127 Completion Pct. 65.3% 55.7% Had Intercepted 1 9 Punts/Average 32/43.8 29/46.6 Net Punting Avg. 40.6 37.7 Penalties/Yards 44/408 37/284 Fumbles/Ball Lost 8/4 12/7 Touchdowns 14 9 Rushing 3 3 3 Passing 7 5 Returns 4 1  Score By Periods Q1 Q2 Q3 Q4 OT Pts Viking 23 36 30 40 0 129 Opponents 20 27 7 30 0 84  Scoring TD Ru Pa Rt PAT FG 2Pt F B.Walsh 0 0 0 0 11/13 10/13 0 K.Rudolph 3 0 3 0 0/0 0/0 0 M.Asiata 2 2 0 0 0 0/0 0/0 0										
Completion Pct. 65.3% 55.7% Had Intercepted 1 9 Punts/Average 32/43.8 29/46.6 Net Punting Avg. 40.6 37.7 Penalties/Yards 44/408 37/284 Fumbles/Ball Lost 8/4 12/7 Touchdowns 14 9 Rushing 3 3 3 Passing 7 5 Returns 4 1  Score By Periods Q1 Q2 Q3 Q4 OT Pts Viking 23 36 30 40 0 129 Opponents 20 27 7 30 0 84  Scoring TD Ru Pa Rt PAT FG 2Pt F B.Walsh 0 0 0 0 11/13 10/13 0 K.Rudolph 3 0 3 0 0/0 0/0 0 M.Asiata 2 2 0 0 0 0/0 0/0 0		ns 1		22						
Had Intercepted										
Punts/Average         32/43.8         29/46.6           Net Punting Avg.         40.6         37.7           Penalties/Yards         44/408         37/284           Fumbles/Ball Lost         8/4         12/7           Touchdowns         14         9           Rushing         3         3           Passing         7         5           Returns         4         1           Score By Periods         Q1         Q2         Q3         Q4         OT         Pts           Viking         23         36         30         40         0         129           Opponents         20         27         7         30         0         84           Scoring         TD         Ru         Pa         Rt         PAT         FG         2Pt         F           B.Walsh         0         0         0         11/13         10/13         0         KRudolph         3         0         0/0         0/0         0         0           M.Asiata         2         2         0         0         0/0         0/0         0         0			1		9					
Net Punting Avg.		3	2/43.8	29	9/46.6					
Fumbles/Ball Lost         8/4         12/7           Touchdowns         14         9           Rushing         3         3           Passing         7         5           Returns         4         1           Score By Periods         Q1         Q2         Q3         Q4         OT         Pts           Viking         23         36         30         40         0         129           Opponents         20         27         7         30         0         84           Scoring         TD         Ru         Pa         Rt         PAT         FG         2Pt         F           B.Walsh         0         0         0         11/13         10/13         0         K           K.Rudolph         3         0         3         0         0/0         0/0         0           M.Asiata         2         2         0         0         0/0         0/0         0			40.6		37.7					
Touchdowns         14         9           Rushing         3         3           Passing         7         5           Returns         4         1             Score By Periods         Q1         Q2         Q3         Q4         OT         Pts           Viking         23         36         30         40         0         129           Opponents         20         27         7         30         0         84           Scoring         TD         Ru         Pa         Rt         PAT         FG         2Pt         F           B.Walsh         0         0         0         11/13         10/13         0         10/0         0/0         0/0         0/0         0           K.Rudolph         3         0         3         0         0/0         0/0         0		4	14/408	3	7/284					
Rushing 3 3 3 Passing 7 5 Returns 4 1  Score By Periods Q1 Q2 Q3 Q4 OT Pts Viking 23 36 30 40 0 129 Opponents 20 27 7 30 0 84  Scoring TD Ru Pa Rt PAT FG 2Pt F B.Walsh 0 0 0 0 11/13 10/13 0 K.Rudolph 3 0 3 0 0/0 0/0 0/0 M.Asiata 2 2 0 0 0 0/0 0/0 0	Fumbles/Ball Lost		8/4		12/7					
Passing Returns         7         5           Returns         4         1           Score By Periods         Q1         Q2         Q3         Q4         OT         Pts           Viking         23         36         30         40         0         129           Opponents         20         27         7         30         0         84           Scoring         TD         Ru         Pa         Rt         PAT         FG         2Pt         F           B.Walsh         0         0         0         11/13         10/13         0         KRudolph         3         0         0/0         0/0         0         0           M.Asiata         2         2         0         0         0/0         0/0         0         0         0         0	Touchdowns		14		9					
Returns         4         1           Score By Periods         Q1         Q2         Q3         Q4         OT         Pts           Viking         23         36         30         40         0         129           Opponents         20         27         7         30         0         84           Scoring         TD         Ru         Pa         Rt         PAT         FG         2Pt         P           B.Walsh         0         0         0         0         11/13         10/13         0           K.Rudolph         3         0         3         0         0/0         0/0         0           M.Asiata         2         2         0         0         0/0         0/0         0	Rushing		3		3					
Score By Periods         Q1         Q2         Q3         Q4         OT         Pts           Viking         23         36         30         40         0         129           Opponents         20         27         7         30         0         84           Scoring         TD         Ru         Pa         Rt         PAT         FG         2Pt         PR           B.Walsh         0         0         0         11/13         10/13         0         10/0         10/0         0           K.Rudolph         3         0         3         0         0/0         0/0         0         0           M.Asiata         2         2         0         0         0/0         0/0         0	Passing		7		5					
Viking         23         36         30         40         0         129           Opponents         20         27         7         30         0         84           Scoring         TD         Ru         Pa         Rt         PAT         FG         2Pt         F           B.Walsh         0         0         0         0         11/13         10/13         0           K.Rudolph         3         0         3         0         0/0         0/0         0           M.Asiata         2         2         0         0         0/0         0/0         0	Returns		4		1					
Viking         23         36         30         40         0         129           Opponents         20         27         7         30         0         84           Scoring         TD         Ru         Pa         Rt         PAT         FG         2Pt         F           B.Walsh         0         0         0         0         11/13         10/13         0           K.Rudolph         3         0         3         0         0/0         0/0         0           M.Asiata         2         2         0         0         0/0         0/0         0										
Viking         23         36         30         40         0         129           Opponents         20         27         7         30         0         84           Scoring         TD         Ru         Pa         Rt         PAT         FG         2Pt         F           B.Walsh         0         0         0         0         11/13         10/13         0           K.Rudolph         3         0         3         0         0/0         0/0         0           M.Asiata         2         2         0         0         0/0         0/0         0										
Opponents         20         27         7         30         0         84           Scoring         TD         Ru         Pa         Rt         PAT         FG         2Pt         F           B.Walsh         0         0         0         11/13         10/13         0           K.Rudolph         3         0         3         0         0/0         0/0         0           M.Asiata         2         2         0         0         0/0         0/0         0										
Scoring         TD         Ru         Pa         Rt         PAT         FG         2Pt         P           B.Walsh         0         0         0         11/13         10/13         0         K         N         N         0 <td< td=""><td></td><td></td><td></td><td></td><td></td><td></td><td></td><td></td><td></td></td<>										
B.Walsh 0 0 0 0 11/13 10/13 0 K.Rudolph 3 0 3 0 0/0 0/0 0 M.Asiata 2 2 0 0 0/0 0/0 0	Opponents	20	27	7	30	0	84			
B.Walsh 0 0 0 0 11/13 10/13 0 K.Rudolph 3 0 3 0 0/0 0/0 0 M.Asiata 2 2 0 0 0/0 0/0 0										
B.Walsh 0 0 0 0 11/13 10/13 0 K.Rudolph 3 0 3 0 0/0 0/0 0 M.Asiata 2 2 0 0 0/0 0/0 0	Scoring	TD	Ru	Pa	Rt	ΡΔΤ	FG	2Pt	Pts	
K.Rudolph 3 0 3 0 0/0 0/0 0 M.Asiata 2 2 0 0 0/0 0/0 0									41	
M.Asiata 2 2 0 0 0/0 0/0 0			-	-				-	18	
									12	
C.Patterson 2 0 2 0 0/0 0/0 0		2	0	2	0			0	12	
									12	
J.McKinnon 1 1 0 0 0/0 0/0 1		_	-	-	_			-	8	
D.Hunter 1 0 0 1 0/0 0/0 0									8	
S.Diggs 1 0 1 0 0/0 0/0 0									6	
E.Kendricks 1 0 0 1 0/0 0/0 0									6	
A.Thielen 1 0 1 0 0/0 0/0 0									6	
	A.Thielen		-		-		-, 0	-		
		14	3	7	4	11/13	10/13	1	129	
Opponents 9 3 5 1 /// //9 1	A.Thielen Vikings Opponents	14 9	3 3	7 5	4 1	11/13 7/7	10/13 7/9	1 1	129 84	

2-Pt. Conversions: Team 1/1, Opponents: 1/2

Sacks: Sacks: E.Griffen 4.0, D.Hunter 4.0, B.Robison 4.0, L.Joseph 3.0, T.Johnson 2.0, A.Barr

Vikings: 19.0, Opponents: 14.0

	RUSHING J.McKinnon M.Asiata A.Peterson C.Patterson Z.Line S.Hill S.Bradford S.Diggs R.Hillman Vikings Opponents	No. 68 48 31 4 5 2 10 2 1 171 131	Yds 217 158 50 15 8 8 -2 -2 -6 446 490	3.2 3.3 1.6 3.8 1.6 4.0 -0.2 -1.0 -6.0 2.6 3.7	25 29 9 8 2 9 5 -1 -6 29	TD 1 2 0 0 0 0 0 0 3 3			
	RECEIVING S.Diggs K.Rudolph A.Thielen C.Patterson M.Asiata J.McKinnon C.Johnson J.Wright R.Ellison A.Peterson M.Pruitt R.Hillman Vikings Opponents	No. 27 26 22 18 8 6 4 2 2 1 1 130 127	Yds 390 291 324 158 98 29 92 32 20 7 7 7 2 1450 1332	Avg 14.4 11.2 14.7 8.8 7.5 3.6 15.3 8.0 10.0 3.5 7.0 2.0 11.2	Long 46 22 36t 21 23 10 40 11 18 7 7 2 46 67	TD 1 3 1 2 0 0 0 0 0 7 5			
	INTERCEPTIONS X.Rhodes A.Sendejo T.Waynes E.Kendricks T.Johnson T.Newman Vikings Opponents	No. 2 2 2 2 1 1 1 9	Yds 29 18 4 77 4 0 132 0	Avg 14.5 9.0 2.0 77.0 4.0 0.0 14.7 0.0	Long 29 16 4 77t 4 0 77t 0	TD 0 0 0 1 0 0 1			
	PUNTING J.Locke Vikings Opponents	32	Yds 1401 <b>1401</b> <b>1352</b>	<b>Avg</b> 43.8 <b>43.8</b> <b>46.6</b>	Net 40.6 <b>40.6</b> <b>37.7</b>	<b>TB</b> 2 <b>2 3</b>	15 15 15 10	<b>Lg</b> 62 <b>62</b> <b>64</b>	<b>B</b> 0 <b>0</b>
	PUNT RETURNS M.Sherels C.Patterson Vikings Opponents		Ret 13 0 13 8	FC 8 0 8 13	Yds 190 9 199 63	Avg 14.6 0 15.3 7.9	79t 9 <b>79t</b> 18	TD 2 0 2 0	
	KICKOFF RETURI C.Patterson M.Sherels C.Johnson L.Treadwell Vikings Opponents	NS No. 7 2 1 1 1 11	Yds 209 35 16 0 260 443	Avg 29.9 17.5 16.0 0.0 23.6 29.5	Long 61 18 16 0 61 98t	TD 0 0 0 0 0	) ) )		
	FIELD GOALS B.Walsh Vikings Opponents	Pradford	1/1 1/1 0/0	1/1 1/1 2/2	3/4 <b>3/4</b> <b>3/3</b>	4/5 4/5 2/2	50+ 1/2 1/2 0/2		
ı	Fumbles Lost: S.	pradiord	z, A.seno	iejo i, ivi.š	mereis I	iotai: 4			

Opponent Fumble Recoveries: A.Sendejo 1, M.Snereis 1 10tal: 4
Opponent Fumble Recoveries: A.Sendejo 2, H.Smith 1, S.Stephen 1, A.Barr 1, D.Hunter 1, M.Sherels 1 Total: 7
Walsh: (37WL, 56WL, 50, 33, 45, 30) (46) (28, 31) (46WL, 44) (19) (48)
Opponent: (28) () (48, 54RU) (40) (51WR, 38, 30) (35, 21)

DACCINIC			V.I.	C 0/	37.1.7844	TD	TD0/	1	110/	1	e de	D - 12
PASSING	Att	Cmp	Yds	Cmp%	Yds/Att	TD	TD%	Int	Int%	Long	Sack	Rating
S.Bradford	166	112	1214	67.5%	7.3	7	4.2%	1	0.6%	46	14/101	100.3
S.Hill	33	18	236	54.5%	7.2	0	0.0%	0	0.0%	33	0/0	77.3
Vikings	199	130	1450	65.3%	7.3	7	3.5%	1	0.5%	46	14/101	96.5
Opponents	228	127	1332	55.7%	5.8	5	2.2%	9	3.9%	67	19/145	63.7

# **VIKINGS 2016 REGULAR SEASON STATISTICS**



	TKL	AST	СОМВ	TFL	SACK	QBH	FF	FR	INT	PD
Harrison Smith	32	19	51	2	1.0	1	0	2	0	2
Eric Kendricks	35	14	49	2	0.0	0	1	0	1	7
Linval Joseph	16	22	38	5	3.0	15	1	0	0	0
Andrew Sendejo	20	13	33	0	0.0	0	0	2	2	2
Anthony Barr	22	6	28	1	1.0	12	0	1	0	2
Captain Munnerlyn	19	9	28	2	0.0	0	0	0	0	2
Trae Waynes	22	3	25	1	0.0	0	0	0	2	6
Danielle Hunter	13	10	23	4	4.0	18	1	1	0	1
Terence Newman	16	4	20	0	0.0	0	0	0	1	5
Everson Griffen	11	7	18	5	4.0	32	1	0	0	0
Shamar Stephen	9	8	17	0	0.0	8	0	1	0	0
Brian Robison	9	4	13	7	4.0	13	2	0	0	1
Tom Johnson	9	4	13	4	2.0	33	0	0	1	1
Chad Greenway	8	4	12	1	0.0	0	0	0	0	0
Xavier Rhodes	8	0	8	1	0.0	0	1	0	2	6
Mackensie Alexander	1	1	2	0	0.0	0	0	0	0	1
Emmanuel Lamur	1	0	1	0	0.0	0	0	0	0	0
Marcus Sherels	0	0	0	0	0.0	0	0	0	0	1
Justin Trattou	0	0	0	0	0.0	11	0	0	0	0
TOTALS	252	133	385	35	19.0	133	7	7	9	37

#### SACKS

	SACKS
E. Griffen	4.0
D. Hunter	4.0
B. Robison	4.0
L. Joseph	3.0
T. Johnson	2.0
A. Barr	1.0
H. Smith	1.0
TOTALS	19.0

#### **TACKLES FOR LOSS**

	TFL
B. Robison	7
L. Joseph	5
E. Griffen	5
D. Hunter	4
T. Johnson	4
E. Kendricks	2
H. Smith	2
C. Munnerlyn	2
A. Barr	1
C. Greenway	1
X. Rhodes	1
T. Waynes	1
TOTALS	35

#### **QUARTERBACK HURRIES**

	QBH
T. Johnson	33
E. Griffen	32
D. Hunter	18
L. Joseph	15
B. Robison	13
A. Barr	12
S. Stephen	8
H. Smith	1
J. Trattou	1
TOTALS	133

#### **SPECIAL TEAMS**

	SOLO	AST	TOT	FF	FR	BL
E. Lamur	1	5	6	0	0	0
A. Harris	4	1	5	0	0	0
A. Cole	3	1	4	0	0	0
A. Sendejo	2	2	4	0	0	0
A. Thielen	3	0	3	0	0	0
M. Sherels	2	1	3	0	1	0
J. McKinnon	1	1	2	0	0	0
C. Patterson	2	0	2	0	0	0
J. Kearse	1	1	2	0	0	0
J. Trattou	1	1	2	0	0	0
Z. Line	1	0	1	0	0	0
J. McKinnon	1	0	1	0	0	0
T. Waynes	1	0	1	0	0	0
M. Alexander	0	1	1	0	0	0
D. Hunter	0	1	1	0	0	0
E. Robinson	0	1	1	0	0	0
TOTALS	22	16	38	0	1	0

#### **PASSES DEFENSED**

	PD
E. Kendricks	7
X. Rhodes	6
T. Waynes	6
T. Newman	5
A. Barr	2
C. Munnerlyn	2
H. Smith	2
A. Sendejo	2
B. Robison	1
M. Sherels	1
M. Alexander	1
D. Hunter	1
T. Johnson	1
TOTALS	37

#### INTERCEPTIONS

	INTS - YDS
X. Rhodes	2 - 29
A. Sendejo	2 - 18
T. Waynes	2 - 4
E. Kendricks	1 - 77
T. Johnson	1 - 4
T. Newman	1 - 0
TOTALS	9 - 132

## **VIKINGS 2016 ALPHABETICAL ROSTER**



#### **UPDATED: OCTOBER 24, 2016**

UPL	ATED: OCTOBER 24, 2016									
No.	Name	Pos	Ht		Age	Birthdate	Ехр	College	HS Hometown	Acquired
20	Alexander, Mackensie	CB	5-10	192	22	11/12/93	R	Clemson	Immokalee, FL	D2'16
44	Asiata, Matt	RB	6-0	219	29	7/24/87	5	Utah	Santa Ana, CA	FA '12
55	Barr, Anthony	LB	6-5	255	24	3/18/92	3	UCLA	San Pedro, CA	D1a'14
64	Beavers, Willie	G	6-5	322	23	10/2/93	R	Western Michigan	Southfield, MI	D4'16
61	Berger, Joe	C	6-5	305	34	5/25/82	12	Michigan Tech	Newaygo, MI	FA '11
76	Boone, Alex	G	6-8	310	29	5/4/87	7	Ohio State	Lakewood, OH	UFA '16
8	Bradford, Sam	QB	6-4	224	28	11/8/87	7	Oklahoma	Oklahoma City, OK	T (PHI) '16
40	Brothers, Kentrell	LB	6-1	242	23	2/8/93	R	Missouri	Edmond, OK	D5′16
68	Clemmings, T.J.	Т	6-5	309	24	11/18/91	2	Pittsburgh	Teaneck, N.J.	D4'15
57	Cole, Audie	LB	6-5	248	27	6/1/89	5	NC State	Monroe, MI	D7a '12
14	Diggs, Stefon	WR	6-0	191	22	11/29/93	2	Maryland	Gaithersburg, MD	D5b'15
62	Easton, Nick	C	6-3	303	24	6/16/92	2	Harvard	Lenoir, N.C.	T (SF) '15
85	Ellison, Rhett	TE	6-5	250	28	10/3/88	5	Southern California	Portola Valley, CA	D4b '12
73	Floyd, Sharrif	DT	6-3	311	25	5/28/91	4	Florida	Philadelphia, PA	D1a'13
63	Fusco, Brandon	G	6-4	306	28	7/26/88	6	Slippery Rock	Cranberry Township, PA	D6c'11
52	Greenway, Chad	LB	6-3	237	33	1/12/83	11	Iowa	Mt. Vernon, S.D.	D1 '06
97	Griffen, Everson	DE	6-3	273	28	12/22/87	7	Southern California	Avondale, AZ	D4'10
41	Harris, Anthony	S	6-1	192	25	10/9/91	2	Virginia	Chesterfield, VA	UDFA '15
13	Hill, Shaun	QB	6-3	230	36	1/9/80	15	Maryland	Parsons, KS	FA '15
33	Hillman, Ronnie	RB	5-9	195	25	9/14/91	5	San Diego State	La Harba, CA	FA '16
99	Hunter, Danielle	DE	6-5	252	21	10/29/94	2	LSU	Katy, TX	D3'15
12	Johnson, Charles	WR	6-2	217	27	2/27/89	4	Grand Valley State	Erlanger, KY	PS (CLE) '14
92	Johnson, Tom	DT	6-3	288	32	8/30/84	6	Southern Mississippi	Moss Point, MS	FA'14
98	Joseph, Linval	DT	6-4	329	28	10/10/88	7	East Carolina	Gainesville, FL	FA'14
27	Kearse, Jayron	S	6-4	215	22	2/11/94	R	Clemson	Ft. Myers, FL	D7b'16
54	Kendricks, Eric	LB	6-0	232	24	2/11/94	2	UCLA	Fresno, CA	D2'15
		G	6-5	305	25			Toledo	•	UDFA '14
67 50	Kerin, Zac		6-4		25 27	8/13/91	2 5		Lewis Center, OH	
59	Lamur, Emmanuel	LB		245		6/8/89		Kansas State	West Palm Beach, FL	UFA '16
48	Line, Zach	FB P	6-1	233	26	4/26/90	4	SMU	Oxford, MI	UDFA'13
18	Locke, Jeff	-	6-0	195	27	9/27/89	4	UCLA	Glendale, AZ	D5 '13
72	Long, Jake	T	6-7	312	31	5/9/85	9	Michigan	Lapeer, MI	FA '16
47	McDermott, Kevin	LS	6-5	240	26	1/12/90	4	UCLA	Nashville, TN	FA '15
21	McKinnon, Jerick	RB	5-9	205	24	5/3/92	3	Georgia Southern	Marietta, GA	D3b'14
89	Morgan, David	TE	6-4	265	23	5/19/93	R	Texas-San Antonio	Marble Falls, TX	D6b′16
24	Munnerlyn, Captain	CB	5-9	195	28	4/10/88	88	South Carolina	Mobile, AL	FA '14
23	Newman, Terence	CB		197	38	9/4/78	14	Kansas State	Salina, KS	FA '15
84	Patterson, Cordarrelle	WR	6-2		25	3/17/91	4	Tennessee	Rockhill, S.C.	D1c'13
83	Pruitt, MyCole	TE	6-2	258	24	3/24/92	2	Southern Illinois	St. Louis, MO	D5a '15
29	Rhodes, Xavier	CB	6-1	218	26	6/19/90	4	Florida State	Miami, FL	D1b'13
<u>51</u>	Robinson, Edmond	LB	6-3	245	24	2/23/92	2	Newberry	Wadmalaw Island, S.C.	D7b '15
96	Robison, Brian	DE	6-3	259	33	4/27/83	10	Texas	Splendora, TX	D4'07
82	Rudolph, Kyle	TE	6-6	265	26	11/9/89	6	Notre Dame	Cincinnati, OH	D2'11
34	Sendejo, Andrew	S	6-1	210	29	9/9/87	6	Rice	San Antonio, TX	FA '11
35	Sherels, Marcus	CB	5-10	175	29	9/30/87	6	Minnesota	Rochester, MN	UDFA'10
78	Sirles, Jeremiah	T	6-6	315	25	8/8/91	3	Nebraska	Lakewood, CO	T (SD) '15
22	Smith, Harrison	S	6-2	214	27	2/2/89	5	Notre Dame	Knoxville, TN	D1b'12
93	Stephen, Shamar	DT	6-5	310	25	2/25/91	3	Connecticut	Westbury, N.Y.	D7a '14
19	Thielen, Adam	WR	6-2	200	26	8/22/90	3	Minnesota State	Detroit Lakes, MN	UDFA'13
94	Trattou, Justin	DE	6-4	258	28	8/28/88	5	Florida	Ramsey, N.J.	FA'13
11	Treadwell, Laguon	WR	6-2	215	21	6/14/95	R	Mississippi	Crete, IL	D1 '16
3	Walsh, Blair	K		170	26	1/8/90	5	Georgia	Boca Raton, FL	D6'12
26	Waynes, Trae	СВ	6-0	190	24	7/25/92	2	Michigan State	Kenosha, WI	D1 '15
17	Wright, Jarius	WR		191	26	11/25/89	5	Arkansas	Warren, AR	D4a'12
17	vingili, Janus	4411	J-10	121	20	11/23/03	,	, tiraiisas	wanch, All	<i>D</i> +a 12

**ACTIVE ROSTER - 53** 

#### **2016 MINNESOTA VIKINGS COACHING STAFF**

Head Coach: Mike Zimmer

Coordinators: George Edwards (Defensive Coordinator), Mike Priefer (Special Teams Coordinator), Norv Turner (Offensive Coordinator). Assistants: Tony Sparano (Offensive Line), Ryan Ficken (Assistant Special Teams), Hank Fraley (Assistant Offensive Line), Jonathan Gannon (Assistant Defensive Backs), Jerry Gray (Defensive Backs), Jeff Howard (Defensive Assistant), Jeff Hurd (Assistant Strength & Conditioning Coach), Andrew Janocko (Quality Control - Offense), Chaz Mahle (Assistant Strength & Conditioning Coach), Brent Salazar (Strength & Conditioning Coach), Andre Patterson (Defensive Line), Drew Petzing (Assistant Wide Receivers), Robert Rodriguez (Assistant Defensive Line), Pat Shurmur (Tight Ends), George Stewart (Wide Receivers), Scott Turner (Quarterbacks), Kevin Stefanski (Running Backs), Adam Zimmer (Linebackers).

# **VIKINGS 2016 NUMERICAL ROSTER**

U	
	)

No.	ATED: OCTOBER 24, 201 Name	Pos	Ht	Wt	Age	Birthdate	Ехр	College	HS Hometown	Acquired
3	Blair Walsh	K	5-10	170	26	1/8/90	5	Georgia	Boca Raton, FL	D6'12
3	Sam Bradford	QB	6-4	224	28	11/8/87	7	Oklahoma	Oklahoma City, OK	T (PHI) '16
11	Laquon Treadwell	WR	6-2	215	21	6/14/95	R	Mississippi	Crete, IL	D1'16
12	Charles Johnson	WR	6-2	217	27	2/27/89	4	Grand Valley State	Erlanger, KY	PS (Cle.) '14
13	Shaun Hill	QB	6-3	230	36	1/9/80	15	Maryland	Parsons, KS	FA '15
14	Stefon Diggs	WR	6-0	191	22	11/29/93	2	Maryland	Gaithersburg, MD	D5b '15
17	Jarius Wright	WR	5-10	191	26	11/25/89	5	Arkansas	Warren, AR	D4a '12
18	Jeff Locke	P	6-0	195	27	9/27/89	4	UCLA	Glendale, AZ	D5 '13
19	Adam Thielen	WR	6-2	200	26	8/22/90	3	Minnesota State	Detroit Lakes, MN	UDFA '13
20	Mackensie Alexander	CB	5-10	192	22	11/12/93	R	Clemson	Immokalee, FL	D2'16
21	Jerick McKinnon	RB	5-9	205	24	5/3/92	3	Georgia Southern	Marietta, GA	D3b'14
22	Harrison Smith	S	6-2	214	27	2/2/89	5	Notre Dame	Knoxville, TN	D1b'12
23	Terence Newman	CB	5-10	197	38	9/4/78	14	Kansas State	Salina, KS	FA '15
24	Captain Munnerlyn	CB	5-9	195	28	4/10/88	8	South Carolina	Mobile, AL	FA '14
	Trae Waynes	CB	6-0	190	24	7/25/92	2	Michigan State	Kenosha, WI	D1 '15
27	Jayron Kearse	S	6-4	215	22	2/11/94	R	Clemson	Ft. Myers, FL	D7b '16
29	Xavier Rhodes	CB	6-1	218	26	6/19/90	4	Florida State	Miami, FL	D1b′13
33	Ronnie Hillman	RB	5-9	195	25	9/14/91	5	San Diego State	La Harba, CA	FA '16
34	Andrew Sendejo	S	6-1	210	29	9/9/87	6	Rice	San Antonio, TX	FA '11
35	Marcus Sherels	CB	5-10	175	29	9/30/87	6	Minnesota	Rochester, MN	UDFA'10
40	Kentrell Brothers	LB	6-1	242	23	2/8/93	R	Missouri	Edmond, OK	D5'16
41	Anthony Harris	S	6-1	192	25	10/9/91	2	Virginia	Chesterfield, VA	UDFA '15
44	Matt Asiata	RB	6-0	219	29	7/24/87	5	Utah	Santa Ana, CA	FA '12
47	Kevin McDermott	LS	6-5	240	26	1/12/90	4	UCLA	Nashville, TN	FA '15
48	Zach Line	FB	6-1	233	26	4/26/90	4	SMU	Oxford, MI	UDFA'13
51	Edmond Robinson	LB	6-3	245	24	2/23/92	2	Newberry	Wadmalaw Island, S.C.	D7b '15
52	Chad Greenway	LB	6-3	237	33	1/12/83	11	lowa	Mt. Vernon, S.D.	D1 '06
54	Eric Kendricks	LB	6-0	232	24	2/29/92	2	UCLA	Fresno, CA	D2'15
55	Anthony Barr	LB	6-5	255	24	3/18/92	3	UCLA	San Pedro, CA	D1a '14
55 57	Audie Cole	LB	6-5	248	27	6/1/89	5	NC State	Monroe, MI	D7a 14
	Emmanuel Lamur	LB	6-4	245	27	6/8/89	5	Kansas State	West Palm Beach, FL	UFA 12
59							12		•	
61	Joe Berger	C	6-5	305	34	5/25/82		Michigan Tech	Newaygo, MI	FA'11
62	Nick Easton	C	6-3	303	24	6/16/92	2	Harvard	Lenoir, N.C.	T (SF) '15
63	Brandon Fusco	G	6-4	306	28	7/26/88	6	Slippery Rock	Cranberry Township, PA	D6c'11
64	Willie Beavers	G	6-5	322	23	10/2/93	R	Western Michigan	Southfield, MI	D4'16
67	Zac Kerin	G	6-5	305	25	8/13/91	2	Toledo	Lewis Center, OH	UDFA 114
68	T.J. Clemmings	T	6-5	309	24	11/18/91	2	Pittsburgh	Teaneck, N.J.	D4'15
72	Jake Long	T	6-7	312	31	5/9/85	9	Michigan	Lapeer, MI	FA '16
73	Sharrif Floyd	DT	6-3	311	25	5/28/91	4	Florida	Philadelphia, PA	D1a'13
76	Alex Boone	G	6-8	310	29	5/4/87	7	Ohio State	Lakewood, OH	UFA '16
78	Jeremiah Sirles	T	6-6	315	25	8/8/91	3	Nebraska	Lakewood, CO	T (SD) '15
82	Kyle Rudolph	TE	6-6	265	26	11/9/89	6	Notre Dame	Cincinnati, OH	D2'11
83	MyCole Pruitt	TE	6-2	258	24	3/24/92	2	Southern Illinois	St. Louis, MO	D5a '15
84	Cordarrelle Patterson	WR	6-2	220	25	3/17/91	4	Tennessee	Rockhill, S.C.	D1c'13
85	Rhett Ellison	TE	6-5	250	28	10/3/88	5	Southern California	Portola Valley, CA	D4b '12
89	David Morgan	TE	6-4	265	23	5/19/93	R	Texas-San Antonio	Marble Falls, TX	D6b '16
92	Tom Johnson	DT	6-3	288	32	8/30/84	6	Southern Mississippi	Moss Point, MS	FA '14
93	Shamar Stephen	DT	6-5	310	25	2/25/91	3	Connecticut	Westbury, N.Y.	D7a'14
94	Justin Trattou	DE	6-4	258	28	8/28/88	5	Florida	Ramsey, N.J.	FA '13
96	Brian Robison	DE	6-3	259	33	4/27/83	10	Texas	Splendora, TX	D4'07
97	Everson Griffen	DE	6-3	273	28	12/22/87	7	Southern California	Avondale, AZ	D4'10
98	Linval Joseph	DT	6-4	329	28				*	
99	Danielle Hunter		0 -						Gainesville Fl	
22	Darnelle Hunter		6-5			10/10/88	7	East Carolina	Gainesville, FL	FA '14
		DE	6-5	252	21	10/10/88 10/29/94	2	LSU	Katy, TX	FA '14 D3 '15
		DE	6-5						Katy, TX	FA '14
DDAC	TICE SOLIAD	DE	6-5						Katy, TX	FA '14 D3 '15
	TICE SQUAD			252	21	10/29/94	2	LSU	Katy, TX ACT	FA'14 D3'15 IVE ROSTER - 53
No.	Name	Pos	Ht	252 Wt	21	10/29/94  Birthdate	2 <b>Exp</b>	LSU College	Katy, TX ACT	FA '14 D3 '15 IVE ROSTER - <b>53</b> Acquired
<b>No.</b> 2	Name Joel Stave	Pos QB	<b>Ht</b> 6-5	252 Wt 230	21 <b>Age</b> 24	10/29/94 <b>Birthdate</b> 5/16/92	2 <b>Exp</b> R	College Wisconsin	Katy, TX  ACT  HS Hometown  Greenfield, WI	FA '14 D3 '15 IVE ROSTER - 53 Acquired UDFA '16
<b>No.</b> 2 15	Name Joel Stave Isaac Fruechte	Pos QB WR	<b>Ht</b> 6-5 6-3	252 Wt 230 210	21 Age 24 25	10/29/94  Birthdate  5/16/92 3/7/91	2 <b>Exp</b> R 1	College Wisconsin Minnesota	Katy, TX  ACT  HS Hometown  Greenfield, WI Caledonia, MN	FA '14 D3 '15 IVE ROSTER - 53 Acquired UDFA '16 UDFA '15
<b>No.</b> 2 15 30	Name Joel Stave Isaac Fruechte C.J. Ham	Pos QB WR RB	Ht 6-5 6-3 5-11	252 Wt 230 210 235	21 Age 24 25 23	Birthdate 5/16/92 3/7/91 7/22/93	2 <b>Exp</b> R  1  R	College Wisconsin Minnesota Augustana	Katy, TX  ACT  HS Hometown  Greenfield, WI Caledonia, MN Duluth, MN	FA '14 D3 '15 IVE ROSTER - 53 Acquired UDFA '16 UDFA '15 UDFA '16
<b>No.</b> 2 15 30 36	Name Joel Stave Isaac Fruechte C.J. Ham Tre Roberson	Pos QB WR RB CB	Ht 6-5 6-3 5-11 6-0	252 Wt 230 210 235 200	21  Age 24 25 23 23	Birthdate 5/16/92 3/7/91 7/22/93 10/22/92	2 <b>Exp</b> R  1  R  R	College Wisconsin Minnesota Augustana Illnois State	Katy, TX  ACTI  HS Hometown  Greenfield, WI Caledonia, MN Duluth, MN Indianapolis, IN	FA '14 D3 '15 IVE ROSTER - 53 Acquired UDFA '16 UDFA '16 UDFA '16 UDFA '16
No. 2 15 30 36 60	Name Joel Stave Isaac Fruechte C.J. Ham Tre Roberson Sean Hickey	Pos QB WR RB CB T	Ht 6-5 6-3 5-11 6-0 6-5	252 Wt 230 210 235 200 305	21  Age 24 25 23 23 25	Birthdate 5/16/92 3/7/91 7/22/93 10/22/92 9/29/91	2 <b>Exp</b> R 1 R R R 1	College Wisconsin Minnesota Augustana Illnois State Syracuse	Katy, TX  ACTI  H5 Hometown  Greenfield, WI Caledonia, MN Duluth, MN Indianapolis, IN Murrysville, PA	FA '14 D3 '15 IVE ROSTER - 53 Acquired UDFA '16 UDFA '16 UDFA '16 UDFA '16
No. 2 15 30 36 60 81	Name Joel Stave Isaac Fruechte C.J. Ham Tre Roberson Sean Hickey Moritz Böhringer	Pos QB WR RB CB T WR	Ht 6-5 6-3 5-11 6-0 6-5 6-4	252 Wt 230 210 235 200 305 225	21  Age 24 25 23 23 25 23	Birthdate 5/16/92 3/7/91 7/22/93 10/22/92 9/29/91 10/16/93	2	College Wisconsin Minnesota Augustana Illnois State Syracuse N/A	Katy, TX  HS Hometown  Greenfield, WI Caledonia, MN Duluth, MN Indianapolis, IN Murrysville, PA Aalen, Germany	FA '14 D3 '15 IVE ROSTER - 53 Acquired UDFA '16 UDFA '16 UDFA '16 UDFA '16 FA '16
No. 2 15 30 36 60 81 86	Name Joel Stave Isaac Fruechte C.J. Ham Tre Roberson Sean Hickey Moritz Böhringer Kyle Carter	Pos QB WR RB CB T WR TE	Ht 6-5 6-3 5-11 6-0 6-5 6-4 6-3	252 Wt 230 210 235 200 305 225 245	21 Age 24 25 23 23 25 23 23 23 23	Birthdate 5/16/92 3/7/91 7/22/93 10/22/92 9/29/91 10/16/93 12/17/92	2 Exp R 1 R R 1 R	College Wisconsin Minnesota Augustana Illnois State Syracuse N/A Penn State	HS Hometown Greenfield, WI Caledonia, MN Duluth, MN Indianapolis, IN Murrysville, PA Aalen, Germany New Castle, DE	FA '14 D3 '15 IVE ROSTER - 53 Acquired UDFA '16 UDFA '16 UDFA '16 FA '16 D6a '16 UDFA '16
No. 2 15 30 36 60 81 86 87	Name Joel Stave Isaac Fruechte C.J. Ham Tre Roberson Sean Hickey Moritz Böhringer Kyle Carter Brian Leonhardt	Pos  QB  WR  RB  CB  T  WR  TE  TE	Ht 6-5 6-3 5-11 6-0 6-5 6-4 6-3 6-5	252 Wt 230 210 235 200 305 225 245 255	21  Age 24 25 23 23 25 23 25 23 26	Birthdate 5/16/92 3/7/91 7/22/93 10/22/92 9/29/91 10/16/93 12/17/92 4/2/90	2 Exp R 1 R R 1 R R 3	College Wisconsin Minnesota Augustana Illnois State Syracuse N/A Penn State Bemidji State	Katy, TX  ACTI  HS Hometown  Greenfield, WI Caledonia, MN Duluth, MN Indianapolis, IN Murrysville, PA Aalen, Germany New Castle, DE Spring Lake Park, MN	FA '14 D3'15 IVE ROSTER - 53 Acquired UDFA '16 UDFA '16 UDFA '16 FA '16 D6a '16 UDFA '16 FA '16
No. 2 15 30 36 60 81 86 87	Joel Stave Joel Stave Joel Stave Lasac Fruechte C.J. Ham Tre Roberson Sean Hickey Moritz Böhringer Kyle Carter Brian Leonhardt Toby Johnson	Pos  QB  WR  RB  CB  T  WR  TE  TE  DT	Ht 6-5 6-3 5-11 6-0 6-5 6-4 6-3 6-5 6-4	252 Wt 230 210 235 200 305 225 245 255 325	21  Age 24 25 23 23 25 23 26 25	Birthdate 5/16/92 3/7/91 7/22/93 10/22/92 9/29/91 10/16/93 12/17/92 4/2/90 9/1/91	Exp R 1 R 1 R 1 R 1 R 3	College Wisconsin Minnesota Augustana Illnois State Syracuse N/A Penn State Bemidji State Georgia	Katy, TX  HS Hometown  Greenfield, WI Caledonia, MN Duluth, MN Indianapolis, IN Murrysville, PA Aalen, Germany New Castle, DE Spring Lake Park, MN College Park, GA	FA '14 D3 '15 IVE ROSTER - 53 Acquired UDFA '16 UDFA '16 UDFA '16 FA '16 D6a '16 UDFA '16 FA '16 FA '16 FA '16
No. 2 15 30 36 60 81	Name Joel Stave Isaac Fruechte C.J. Ham Tre Roberson Sean Hickey Moritz Böhringer Kyle Carter Brian Leonhardt	Pos  QB  WR  RB  CB  T  WR  TE  TE	Ht 6-5 6-3 5-11 6-0 6-5 6-4 6-3 6-5	252 Wt 230 210 235 200 305 225 245 255	21  Age 24 25 23 23 25 23 25 23 26	Birthdate 5/16/92 3/7/91 7/22/93 10/22/92 9/29/91 10/16/93 12/17/92 4/2/90	2 Exp R 1 R R 1 R R 3	College Wisconsin Minnesota Augustana Illnois State Syracuse N/A Penn State Bemidji State	Katy, TX  ACTI  HS Hometown  Greenfield, WI Caledonia, MN Duluth, MN Indianapolis, IN Murrysville, PA Aalen, Germany New Castle, DE Spring Lake Park, MN	FA '14 D3 '15 IVE ROSTER - 53 Acquired UDFA '16 UDFA '16 UDFA '16 FA '16 D6a '16 UDFA '16 FA '16 FA '16 FA '16
No. 2 15 30 36 60 81 86 87 90	Joel Stave Isaac Fruechte C.J. Ham Tre Roberson Sean Hickey Moritz Böhringer Kyle Carter Brian Leonhardt Toby Johnson Stephen Weatherly	Pos  QB  WR  RB  CB  T  WR  TE  TE  DT  DE	Ht 6-5 6-3 5-11 6-0 6-5 6-4 6-3 6-5 6-4	252 Wt 230 210 235 200 305 225 245 255 325	21  Age 24 25 23 23 25 23 26 25	Birthdate 5/16/92 3/7/91 7/22/93 10/22/92 9/29/91 10/16/93 12/17/92 4/2/90 9/1/91	Exp R 1 R 1 R 1 R 1 R 3	College Wisconsin Minnesota Augustana Illnois State Syracuse N/A Penn State Bemidji State Georgia	Katy, TX  HS Hometown  Greenfield, WI Caledonia, MN Duluth, MN Indianapolis, IN Murrysville, PA Aalen, Germany New Castle, DE Spring Lake Park, MN College Park, GA	FA '14 D3 '15 IVE ROSTER - 53 Acquired UDFA '16 UDFA '16 UDFA '16 FA '16 D6a '16 UDFA '16 FA '16 FA '16 FA '16
No. 2 15 30 36 60 81 86 87 90 91	Name Joel Stave Isaac Fruechte C.J. Ham Tre Roberson Sean Hickey Moritz Böhringer Kyle Carter Brian Leonhardt Toby Johnson Stephen Weatherly  RVE/NON-FOOTBALL IN.	Pos  QB  WR  RB  CB  T  WR  TE  TE  DT  DE	Ht 6-5 6-3 5-11 6-0 6-5 6-4 6-3 6-5 6-4 6-5	252 Wt 230 210 235 200 305 225 245 255 325 265	21  Age 24 25 23 23 25 23 25 23 26 25 22	Birthdate 5/16/92 3/7/91 7/22/93 10/22/92 9/29/91 10/16/93 12/17/92 4/2/90 9/1/91 3/19/94	Exp R 1 R R 1 R R 3 1 R	College Wisconsin Minnesota Augustana Illnois State Syracuse N/A Penn State Bemidji State Georgia Vanderbilt	HS Hometown Greenfield, WI Caledonia, MN Duluth, MN Indianapolis, IN Murrysville, PA Aalen, Germany New Castle, DE Spring Lake Park, MN College Park, GA Snellville, GA	FA '14 D3' 15 IVE ROSTER - 53 Acquired UDFA '16 UDFA '16 UDFA '16 FA '16 D6a '16 UDFA '16 FA '16 FA '16 PS' 15 D7a '16
No. 2 15 30 36 60 81 86 87 90 91	Joel Stave Isaac Fruechte C.J. Ham Tre Roberson Sean Hickey Moritz Böhringer Kyle Carter Brian Leonhardt Toby Johnson Stephen Weatherly	Pos  QB  WR  RB  CB  T  WR  TE  TE  DT  DE	Ht 6-5 6-3 5-11 6-0 6-5 6-4 6-3 6-5 6-4	252 Wt 230 210 235 200 305 225 245 255 325	21  Age 24 25 23 23 25 23 26 25	Birthdate 5/16/92 3/7/91 7/22/93 10/22/92 9/29/91 10/16/93 12/17/92 4/2/90 9/1/91	Exp R 1 R 1 R 1 R 1 R 3	College Wisconsin Minnesota Augustana Illnois State Syracuse N/A Penn State Bemidji State Georgia	Katy, TX  HS Hometown  Greenfield, WI Caledonia, MN Duluth, MN Indianapolis, IN Murrysville, PA Aalen, Germany New Castle, DE Spring Lake Park, MN College Park, GA	FA '14 D3'15 IVE ROSTER - 53 Acquired UDFA '16 UDFA '16 UDFA '16 FA '16 D6a '16 UDFA '16 FA '16
No. 2 15 30 36 50 31 36 37 90 91	Name Joel Stave Isaac Fruechte C.J. Ham Tre Roberson Sean Hickey Moritz Böhringer Kyle Carter Brian Leonhardt Toby Johnson Stephen Weatherly  RVE/NON-FOOTBALL IN. Taylor Heinicke	Pos  QB  WR  RB  CB  T  WR  TE  DT  DE	Ht 6-5 6-3 5-11 6-0 6-5 6-4 6-3 6-5 6-4 6-5	252 Wt 230 210 235 200 305 225 245 255 325 265	21  Age 24 25 23 23 25 23 25 23 26 25 22	Birthdate 5/16/92 3/7/91 7/22/93 10/22/92 9/29/91 10/16/93 12/17/92 4/2/90 9/1/91 3/19/94	Exp R 1 R R 1 R R 3 1 R	College Wisconsin Minnesota Augustana Illnois State Syracuse N/A Penn State Bemidji State Georgia Vanderbilt	HS Hometown Greenfield, WI Caledonia, MN Duluth, MN Indianapolis, IN Murrysville, PA Aalen, Germany New Castle, DE Spring Lake Park, MN College Park, GA Snellville, GA	FA '14 D3' 15 IVE ROSTER - 53 Acquired UDFA '16 UDFA '16 UDFA '16 FA '16 D6a '16 UDFA '16 FA '16 FA '16 PS' 15 D7a '16
No. 2 15 30 36 60 31 36 37 90 91 RESE	Name Joel Stave Isaac Fruechte C.J. Ham Tre Roberson Sean Hickey Moritz Böhringer Kyle Carter Brian Leonhardt Toby Johnson Stephen Weatherly  RVE/NON-FOOTBALL IN.	Pos  QB  WR  RB  CB  T  WR  TE  DT  DE	Ht 6-5 6-3 5-11 6-0 6-5 6-4 6-3 6-5 6-4 6-5	252 Wt 230 210 235 200 305 225 245 255 325 265	21  Age 24 25 23 23 25 23 25 23 26 25 22	Birthdate 5/16/92 3/7/91 7/22/93 10/22/92 9/29/91 10/16/93 12/17/92 4/2/90 9/1/91 3/19/94	Exp R 1 R R 1 R R 3 1 R	College Wisconsin Minnesota Augustana Illnois State Syracuse N/A Penn State Bemidji State Georgia Vanderbilt	HS Hometown Greenfield, WI Caledonia, MN Duluth, MN Indianapolis, IN Murrysville, PA Aalen, Germany New Castle, DE Spring Lake Park, MN College Park, GA Snellville, GA	FA '14 D3' 15 IVE ROSTER - 53 Acquired UDFA '16 UDFA '16 UDFA '16 FA '16 D6a '16 UDFA '16 FA '16 FA '16 PS' 15 D7a '16
No. 2 115 330 336 660 881 886 887 990 991	Name Joel Stave Isaac Fruechte C.J. Ham Tre Roberson Sean Hickey Moritz Böhringer Kyle Carter Brian Leonhardt Toby Johnson Stephen Weatherly  RVE/NON-FOOTBALL IN. Taylor Heinicke	Pos QB WR RB CB T WR TE DT DE  JURY QB	Ht 6-5 6-3 5-11 6-0 6-5 6-4 6-3 6-5 6-4 6-5	252 Wt 230 210 235 200 305 225 245 255 325 265	Age 24 25 23 25 23 26 25 22 23 23	Birthdate 5/16/92 3/7/91 7/22/93 10/22/92 9/29/91 10/16/93 12/17/92 4/2/90 9/1/91 3/19/94	Exp R 1 R R 1 R R 3 1 R	College  Wisconsin Minnesota Augustana Illnois State Syracuse N/A Penn State Bemidji State Georgia Vanderbilt  Old Dominion	HS Hometown  Greenfield, WI Caledonia, MN Duluth, MN Indianapolis, IN Murrysville, PA Aalen, Germany New Castle, DE Spring Lake Park, MN College Park, GA Snellville, GA	FA '14 D3'15 IVE ROSTER - 53 Acquired UDFA '16 UDFA '16 UDFA '16 FA '16 D6a '16 UDFA '16 FA '16 FA '16 PS'15 D7a '16
No. 2 15 80 86 86 86 86 87 99 1 NJUI	Name Joel Stave Isaac Fruechte C.J. Ham Tre Roberson Sean Hickey Moritz Böhringer Kyle Carter Brian Leonhardt Toby Johnson Stephen Weatherly  RVE/NON-FOOTBALL IN. Taylor Heinicke  RVE/NON-FOOTBALL ILL Mike Harris	Pos QB WR RB CB T WR TE DT DE  JURY QB	Ht 6-5 6-3 5-11 6-0 6-5 6-4 6-3 6-5 6-4 6-5	252 Wt 230 210 235 200 305 225 245 255 325 265	Age 24 25 23 25 23 26 25 22 23 23	Birthdate 5/16/92 3/7/91 7/22/93 10/22/92 9/29/91 10/16/93 12/17/92 4/2/90 9/1/91 3/19/94	Exp R 1 R R 1 R R 3 1 R	College  Wisconsin Minnesota Augustana Illnois State Syracuse N/A Penn State Bemidji State Georgia Vanderbilt  Old Dominion	HS Hometown  Greenfield, WI Caledonia, MN Duluth, MN Indianapolis, IN Murrysville, PA Aalen, Germany New Castle, DE Spring Lake Park, MN College Park, GA Snellville, GA	FA '14 D3 '15 IVE ROSTER - 53 Acquired UDFA '16 UDFA '16 UDFA '16 FA '16 UDFA '16 UDFA '16 FA '16 UDFA '16 UDFA '16 VDFA '15 UDFA '15
No. 2 2 15 30 36 660 331 86 837 990 991 88 <b>RESE</b>	Name Joel Stave Isaac Fruechte C.J. Ham Tre Roberson Sean Hickey Moritz Böhringer Kyle Carter Brian Leonhardt Toby Johnson Stephen Weatherly  RVE/NON-FOOTBALL IN. Taylor Heinicke  RVE/NON-FOOTBALL ILL Mike Harris  RED RESERVE	Pos  QB  WR  RB  CB  T  WR  TE  DT  DE  JURY  QB  LNESS  G	6-5 6-3 5-11 6-0 6-5 6-4 6-3 6-5 6-4 6-5	252 Wt 230 210 235 200 305 225 245 265 210 338	21  Age 24 25 23 25 23 25 23 26 25 22 23 27	Birthdate 5/16/92 3/7/91 7/22/93 10/22/92 9/29/91 10/16/93 12/17/92 4/2/90 9/1/91 3/19/94 3/15/93 12/5/88	Exp  R 1 R 1 R 3 1 R	College Wisconsin Minnesota Augustana Illnois State Syracuse N/A Penn State Bemidji State Georgia Vanderbilt  Old Dominion  UCLA	HS Hometown  Greenfield, WI Caledonia, MN Duluth, MN Indianapolis, IN Murrysville, PA Aalen, Germany New Castle, DE Spring Lake Park, MN College Park, GA Snellville, GA  Suwanee, GA  Duarte, CA  Miami, FL	FA 14 D3 15 IVE ROSTER - 53 Acquired  UDFA 16 UDFA 16 UDFA 16 FA 1
No. 2 2 115 330 336 660 331 886 337 990 991 NJUH 55	Name Joel Stave Isaac Fruechte C.J. Ham Tre Roberson Sean Hickey Moritz Böhringer Kyle Carter Brian Leonhardt Toby Johnson Stephen Weatherly  RVE/NON-FOOTBALL IN. Taylor Heinicke  RVE/NON-FOOTBALL ILL Mike Harris  RED RESERVE Teddy Bridgewater Jabari Price	Pos  QB WR RB CB T WR TE TE DT DE  JURY QB  LNESS G	6-5 6-3 5-11 6-0 6-5 6-4 6-3 6-5 6-4 6-5 6-1	252 Wt 230 210 235 200 305 225 245 265 210 338	21  Age 24 25 23 25 23 26 25 22 23 27 23 24	Birthdate 5/16/92 3/7/91 7/22/93 10/22/92 9/29/91 10/16/93 12/17/92 4/2/90 9/1/91 3/19/94  3/15/93  12/5/88	2  Exp  R 1 R R 1 R R 1 R 2 5	College  Wisconsin Minnesota Augustana Illnois State Syracuse N/A Penn State Bemidji State Georgia Vanderbilt  Old Dominion  UCLA  Louisville North Carolina	HS Hometown  Greenfield, WI Caledonia, MN Duluth, MN Indianapolis, IN Murrysville, PA Aalen, Germany New Castle, DE Spring Lake Park, MN College Park, GA Snellville, GA  Suwanee, GA  Miami, FL Pompano Beach, FL	FA '14 D3 '15 IVE ROSTER - 53  Acquired UDFA '16 UDFA '16 UDFA '16 UDFA '16 FA '16 FA '16 FA '16 UDFA '16 VDFA '16 FA '16 VDFA '16
No. 2 15 80 86 86 80 81 83 87 90 91 NJUI 5 225	Name Joel Stave Isaac Fruechte C.J. Ham Tre Roberson Sean Hickey Moritz Böhringer Kyle Carter Brian Leonhardt Toby Johnson Stephen Weatherly  RVE/NON-FOOTBALL IN. Taylor Heinicke  RVE/NON-FOOTBALL ILL Mike Harris  RED RESERVE Teddy Bridgewater Jabari Price Adrian Peterson	Pos  QB WR RB CB T WR TE TE DT DE  JURY QB  LNESS G	6-5 6-3 5-11 6-0 6-5 6-4 6-3 6-5 6-4 6-5 6-1 6-5	252  Wt 230 210 235 200 305 225 245 255 265  210  338  215 200 220	21  Age 24 25 23 25 23 26 25 22 23 27 23 24 31	Birthdate 5/16/92 3/7/91 7/22/93 10/22/92 9/29/91 10/16/93 12/17/92 4/2/90 9/1/91 3/19/94  3/15/93  12/5/88  11/10/92 8/31/92 3/21/85	2  Exp  R 1 R R 1 R R 3 1 R S 3 1 R	College  Wisconsin Minnesota Augustana Illnois State Syracuse N/A Penn State Bemidji State Georgia Vanderbilt  Old Dominion  UCLA  Louisville North Carolina Oklahoma	HS Hometown  Greenfield, WI Caledonia, MN Duluth, MN Indianapolis, IN Murrysville, PA Aalen, Germany New Castle, DE Spring Lake Park, MN College Park, GA Snellville, GA  Duarte, CA  Miami, FL Pompano Beach, FL Palestine, TX	FA 14 D3 15 IVE ROSTER - 53  Acquired UDFA 16 UDFA 16 UDFA 16 UDFA 16 FA 16 UDFA 16 FA 16 UDFA 16 FA 16 PS 15 D7a 16  UDFA 15 UDFA 16 PS 15 D7a 16
No. 2 115 136 137 138 138 138 138 138 139 139 139 139 139 139 139 139 139 139	Name Joel Stave Isaac Fruechte C.J. Ham Tre Roberson Sean Hickey Moritz Böhringer Kyle Carter Brian Leonhardt Toby Johnson Stephen Weatherly  RVE/NON-FOOTBALL IN. Taylor Heinicke  RVE/NON-FOOTBALL ILL Mike Harris  RED RESERVE Teddy Bridgewater Jabari Price Adrian Peterson Antone Exum Jr.	Pos  QB WR RB CB T WR TE TE DT DE  JURY QB  LNESS G  QB CB RB S	6-5 6-3 5-11 6-0 6-5 6-4 6-3 6-5 6-4 6-5 6-1 6-5	252 230 210 235 200 305 225 245 255 265 210 338 215 220 220 220 219	21  Age 24 25 23 25 23 26 25 22 23 27 23 27	Birthdate 5/16/92 3/7/91 7/22/93 10/22/92 9/29/91 10/16/93 12/17/92 4/2/90 9/1/91 3/19/94  3/15/93  12/5/88  11/10/92 8/31/92 3/21/85 2/27/91	2  Exp  R 1 R 1 R 1 R 2 5	College  Wisconsin Minnesota Augustana Illnois State Syracuse N/A Penn State Bemidji State Georgia Vanderbilt  Old Dominion  UCLA  Louisville North Carolina Oklahoma Virginia Tech	Katy, TX  HS Hometown  Greenfield, WI Caledonia, MN Duluth, MN Indianapolis, IN Murrysville, PA Aalen, Germany New Castle, DE Spring Lake Park, MN College Park, GA Snellville, GA  Suwanee, GA  Duarte, CA  Miami, FL Pompano Beach, FL Palestine, TX Glen Allen, VA	FA 14 D3 15 IVE ROSTER - 53  Acquired UDFA 16 VO FA 16 VO
No. 2 15 80 86 86 86 87 90 91 87 88 88 88 88 88 88 88 88 88 88 88 88	Name Joel Stave Isaac Fruechte C.J. Ham Tre Roberson Sean Hickey Moritz Böhringer Kyle Carter Brian Leonhardt Toby Johnson Stephen Weatherly  RVE/NON-FOOTBALL IN. Taylor Heinicke RVE/NON-FOOTBALL ILL Mike Harris  RED RESERVE Teddy Bridgewater Jabari Price Adrian Peterson Antone Exum Jr. Andre Smith	Pos QB WR RB CB T WR TE DT DE  JURY QB LNESS G  QB CB RB S T	6-5 6-3 5-11 6-0 6-5 6-4 6-3 6-5 6-4 6-5 6-1 6-5 6-1 6-2 5-11 6-1 6-0 6-0 6-4	252  Wt 230 210 210 235 200 305 225 245 255 325 265  210  338  215 200 220 220 2219 325	21  Age 24 25 23 25 23 26 25 22 23 27 23 24 31 25 29	Birthdate 5/16/92 3/7/91 7/22/93 10/22/92 9/29/91 10/16/93 12/17/92 4/2/90 9/1/91 3/19/94  3/15/93  12/5/88  11/10/92 8/31/92 3/21/85 2/27/91 1/25/87	2  Exp  R 1 R 1 R R 3 1 R 2 5	College  Wisconsin Minnesota Augustana Illnois State Syracuse N/A Penn State Bemidji State Georgia Vanderbilt  Old Dominion  UCLA  Louisville North Carolina Oklahoma Virginia Tech Alabama	HS Hometown  Greenfield, WI Caledonia, MN Duluth, MN Indianapolis, IN Murrysville, PA Aalen, Germany New Castle, DE Spring Lake Park, MN College Park, GA Snellville, GA  Suwanee, GA  Duarte, CA  Miami, FL Pompano Beach, FL Palestine, TX Glen Allen, VA Birmingham, AL	FA 14 D3 15 IVE ROSTER - 53 Acquired UDFA 16 UDFA 16 UDFA 16 D6a 16 UDFA 16 FA 16 UDFA 16 FA 16
No. 2 115 330 336 660 881 886 887 990 991	Name Joel Stave Isaac Fruechte C.J. Ham Tre Roberson Sean Hickey Moritz Böhringer Kyle Carter Brian Leonhardt Toby Johnson Stephen Weatherly  RVE/NON-FOOTBALL IN. Taylor Heinicke  RVE/NON-FOOTBALL ILL Mike Harris  RED RESERVE Teddy Bridgewater Jabari Price Adrian Peterson Antone Exum Jr.	Pos  QB WR RB CB T WR TE TE DT DE  JURY QB  LNESS G  QB CB RB S	6-5 6-3 5-11 6-0 6-5 6-4 6-3 6-5 6-4 6-5 6-1 6-5	252 230 210 235 200 305 225 245 255 265 210 338 215 220 220 220 219	21  Age 24 25 23 25 23 26 25 22 23 27 23 27	Birthdate 5/16/92 3/7/91 7/22/93 10/22/92 9/29/91 10/16/93 12/17/92 4/2/90 9/1/91 3/19/94  3/15/93  12/5/88  11/10/92 8/31/92 3/21/85 2/27/91	2  Exp  R 1 R 1 R 1 R 2 5	College  Wisconsin Minnesota Augustana Illnois State Syracuse N/A Penn State Bemidji State Georgia Vanderbilt  Old Dominion  UCLA  Louisville North Carolina Oklahoma Virginia Tech	Katy, TX  HS Hometown  Greenfield, WI Caledonia, MN Duluth, MN Indianapolis, IN Murrysville, PA Aalen, Germany New Castle, DE Spring Lake Park, MN College Park, GA Snellville, GA  Suwanee, GA  Duarte, CA  Miami, FL Pompano Beach, FL Palestine, TX Glen Allen, VA	FA '14 D3'15 IVE ROSTER - 53 Acquired UDFA '16 UDFA '16 UDFA '16 FA '16 D6a '16 UDFA '16 FA '16 FA '16 PS'15 D7a '16

# **VIKINGS 2016 ROSTER-BY-POSITION**



UPDATED: OCTOBER 24, 2016 OFFENSE (25): Norv Turner

Quarterbacks (2): Scott Turner No. Name 8 Bradford, Sam	Pos OB	Ht 6-4	Wt 224	Age 28	Birthdate 11/8/87	Exp 7	College Oklahoma	Hometown Oklahoma City, OK	How Acq T (PHI) '16
13 Hill, Shaun	QB	6-3	230	36	1/9/80	15	Maryland	Parsons, KS	FA 15
Running Backs (4): Kevin Stefar No. Name 44 Asiata, Matt 33 Hillman, Ronnie 48 Line, Zach 21 McKinnon, Jerick	Pos RB RB RB FB RB	Ht 6-0 5-9 6-1 5-9	Wt 219 195 233 205	<b>Age</b> 29 25 26 24	<b>Birthdate</b> 7/24/87 9/14/91 4/26/90 5/3/92	<b>Exp</b> 5 5 4 3	<b>College</b> Utah San Diego State SMU Georgia Southern	Hometown Santa Ana, CA La Harba, CA Oxford, MI Marietta, GA	How Acq FA'12 FA'16 UDFA'13 D3b'14
Wide Receivers (6): George Ster No. Name 14 Diggs, Stefon 12 Johnson, Charles 84 Patterson, Cordarrelle 19 Thielen, Adam 11 Treadwell, Laquon 17 Wright, Jarius	Pos WR WR WR WR WR	6-0 6-2 6-2 6-2 6-2 5-10	Wt 191 217 220 200 215 0 191	<b>Age</b> 22 27 25 26 21 26	Birthdate 11/29/93 2/27/89 3/17/91 8/22/90 6/14/95 11/25/89	Exp 2 4 4 3 R 5	College Maryland Grand Valley State Tennessee Minnesota State Mississippi Arkansas	Hometown Gaithersburg, MD Erlanger, KY Rockhill, S.C. Detroit Lakes, MN Crete, IL Warren, AR	How Acq D5b'15 PS (CLE)'14 D1c'13 UDFA'13 D1'16 D4a'12
Tight Ends (4): Pat Shurmur/An No. Name 85 Ellison, Rhett 89 Morgan, David 83 Pruitt, MyCole 82 Rudolph, Kyle	Pos TE TE TE TE TE		Wt 250 265 258 265	Age 27 23 24 26	Birthdate 10/3/88 5/19/93 3/24/92 11/9/89	Exp 5 R 2 6	College Southern California Texas-San Antonio Southern Illinois Notre Dame	Hometown Portola Valley, CA Marble Falls, TX St. Louis, MO Cincinnati, OH	How Acq D4b '12 D6b '16 D5a '15 D2 '11
Offensive Line (9): Tony Sparan No. Name 64 Beavers, Willie 61 Berger, Joe 76 Boone, Alex 68 Clemmings, T.J. 62 Easton, Nick 63 Fusco, Brandon 67 Kerin, Zac 72 Long, Jake 78 Sirles, Jeremiah	o/Hanl Pos G C G T C G T T		Wt 322 305 310 309 303 306 305 312 315	Age 22 34 29 24 24 28 25 31 25	Birthdate 10/2/93 5/25/82 5/4/87 11/18/91 6/16/92 7/26/88 8/13/91 5/9/85 8/8/91	Exp R 12 7 2 2 6 2 9	College Western Michigan Michigan Tech Ohio State Pittsburgh Harvard Slippery Rock Toledo Michigan Nebraska	Hometown Southfield, MI Newaygo, MI Lakewood, OH Teaneck, N.J. Lenoir, N.C. Cranberry Township, PA Lewis Center, OH Lapeer, MI Lakewood, CO	How Acq D4'16 FA'11 UFA'16 D4'15 T (SF)'15 D6c'11 UDFA'14 FA'16 T (SD)'15
DEFENSE (25): George Edwards	i								
Defensive Line (8): Andre Patte No. Name 73 Floyd, Sharrif 97 Griffen, Everson 99 Hunter, Danielle 92 Johnson, Tom 98 Joseph, Linval 96 Robison, Brian 93 Stephen, Shamar 94 Trattou, Justin		6-3 6-3 6-5 6-3 6-4 6-3 6-5 6-4	Rodrigu Wt 311 273 252 288 329 259 310 258	Age 25 28 21 32 27 33 25 28	Birthdate 5/28/91 12/22/87 10/29/94 8/30/84 10/10/88 4/27/83 2/25/91 8/28/88	Exp 4 7 2 6 7 10 3 5	College Florida Southern California LSU Southern Mississippi East Carolina Texas Connecticut Florida	Hometown Philadelphia, PA Avondale, AZ Katy, TX Moss Point, MS Gainesville, FL Splendora, TX Westbury, N.Y. Ramsey, N.J.	How Acq D1a'13 D4'10 D3'15 FA'14 FA'14 D4'07 D7a'14 FA'13
Linebackers (7): Adam Zimmer No. Name 55 Barr, Anthony 40 Brothers, Kentrell 57 Cole, Audie 52 Greenway, Chad 54 Kendricks, Eric 59 Lamur, Emmanuel 51 Robinson, Edmond	Pos LB LB LB LB LB LB	6-5 6-1 6-5 6-3 6-0 6-4 6-3	245 245	Age 24 23 27 33 24 27 24	Birthdate 3/18/92 2/8/93 6/1/89 1/12/83 2/29/92 6/8/89 2/23/92	Exp 3 R 5 11 2 5	College UCLA Missouri NC State Iowa UCLA Kansas State Newberry	Hometown San Pedro, CA Edmond, OK Monroe, MI Mt. Vernon, S.D. Fresno, CA West Palm Beach, FL Wadmalaw Island, S.C.	How Acq D1a'14 D5'16 D7a'12 D1'06 D2'15 UFA'16 D7b'15
Defensive Backs (10): Jerry Gra No. Name 20 Alexander, Mackensie 41 Harris, Anthony 27 Kearse, Jayron 24 Munnerlyn, Captain 23 Newman, Terence 29 Rhodes, Xavier 34 Sendejo, Andrew 35 Sherels, Marcus 22 Smith, Harrison 26 Waynes, Trae	y/Jona Pos CB S CB	5-10 6-1 6-4 5-9 5-10 6-1 6-1 5-10	Wt 192 192 215 195 197 218	Age 22 24 22 28 38 26 28 28 27 24	Birthdate 11/12/93 10/9/91 2/11/94 4/10/88 9/4/78 6/19/90 9/9/87 9/30/87 2/2/89 7/25/92	Exp R 2 R 8 14 4 6 6 6 5 2	College Clemson Virginia Clemson South Carolina Kansas State Florida State Rice Minnesota Notre Dame Michigan State	Hometown Immokalee, FL Chesterfield, VA Ft. Myers, FL Mobile, AL Salina, KS Miami, FL San Antonio, TX Rochester, MN Knoxville, TN Kenosha, WI	How Acq D2'16 UDFA'15 D7b'16 FA'14 FA'15 D1b'13 FA'11 UDFA'10 D1b'12
SPECIAL TEAMS (3): Mike Priefe Specialists (3): Mike Priefer/Ryz No. Name 18 Locke, Jeff 47 McDermott, Kevin	n Fick	en Ht 6-0 6-5	<b>Wt</b> 195 240	<b>Age</b> 26 26	<b>Birthdate</b> 9/27/89 1/12/90	<b>Exp</b> 4 4	<b>College</b> UCLA UCLA	<b>Hometown</b> Glendale, AZ	How Acq D5'13

ACTIVE ROSTER - 53

## **VIKINGS 2016 ROSTER BY EXPERIENCE**



15th Year (1) Shaun Hill

**14th Year (1)** Terence Newman

**12th Year (1)** Joe Berger

11th Year (1) Chad Greenway

**10th Year (1)** Brian Robison

**9th Year (1)** Jake Long

8th Year (2) Captain Munnerlyn

7th Year (4) Alex Boone Sam Bradford Everson Griffen Linval Joseph

**6th Year (5)**Brandon Fusco
Tom Johnson
Kyle Rudolph
Andrew Sendejo
Marcus Sherels

5th Year (9)

Matt Asiata Audie Cole Rhett Ellison Emmanuel Lamur Harrison Smith Justin Trattou Blair Walsh Jarius Wright Ronnie Hillman


4th Year (7)
Sharrif Floyd
Charles Johnson
Zach Line
Jeff Locke
Kevin McDermott
Cordarrelle Patterson
Xavier Rhodes

**3rd Year (5)**Anthony Barr
Jerick McKinnon
Jeremiah Sirles
Shamar Stephen
Adam Thielen

2nd Year (10)

T.J. Clemmings Stefon Diggs Nick Easton Anthony Harris Danielle Hunter Eric Kendricks Zac Kerin MyCole Pruitt Edmond Robinson Trae Waynes

Rookies (6)
Mackensie Alexander
Kentrell Brothers
Jayron Kearse
David Morgan
Laquon Treadwell
Willie Beavers



## **VIKINGS 2016 UNOFFICIAL DEPTH CHART**



#### **OFFENSE**

WR:	12	Charles Johnson	11	Laquon Treadwell			
LT:	68	T.J. Clemmings	72	Jake Long			
LG:	76	Alex Boone	67	Zac Kerin			
C:	61	Joe Berger	62	Nick Easton			
RG	63	Brandon Fusco	<u>64</u>	Willie Beavers			
RT:	78	Jeremiah Sirles					
TE:	82	Kyle Rudolph	85	Rhett Ellison	83	MyCole Pruitt	89 David Morgan
WR:	14	Stefon Diggs	19	Adam Thielen	84	Cordarrelle Patterson	17 Jarius Wright
QB:	8	Sam Bradford	13	Shaun Hill			
FB:	48	Zach Line					
HB:	21	Jerick McKinnon	44	Matt Asiata	33	Ronnie Hillman	

#### **DEFENSE**

LE:	96	Brian Robison	99	Danielle Hunter	
DT:	93	Shamar Stephen	73	Sharrif Floyd	
NT:	98	Linval Joseph	92	Tom Johnson	
RE:	97	Everson Griffen	94	Justin Trattou	
WLB:	52	Chad Greenway	59	Emmanuel Lamur	
MLB:	54	Eric Kendricks	57	Audie Cole	40 Kentrell Brothers
SLB:	55	Anthony Barr	51	Edmond Robinson	
LCB:	23	Terence Newman	26	Trae Waynes	35 Marcus Sherels
RCB:	29	Xavier Rhodes	24	Captain Munnerlyn	20 Mackensie Alexander
SS:	34	Andrew Sendejo	<u>27</u>	Jayron Kearse	
FS:	22	Harrison Smith	41	Anthony Harris	

#### **SPECIALISTS**

P: 18 Jeff Locke
K: 3 Blair Walsh
LS: 47 Kevin McDermott
H: 18 Jeff Locke

**KR:** 84 Cordarrelle Patterson 35 Marcus Sherels **PR:** 35 Marcus Sherels 19 Adam Thielen

## **PRONUNCIATION GUIDE**

PLAYER	PRONUNCIATION
Matt Asiata	ah-SEE-ah-ta
Joe Berger	BUR-jur
Audie Cole	
Stefon Diggs	Steff-ON
Brandon Fusco	FUSS-co
Danielle Hunter	duh-KNEEL
Linval Joseph	lin-VALL
Jayron Kearse	JAY-rahn
Zac <b>Kerin</b>	
Emmanuel Lamur	luh-MER
Cordarrelle Patterson	
Brian <b>Robison</b>	
Andrew Sendejo	
Marcus Sherels	
Jeremiah Sirles	SURR-els
Shamar <b>Stephen</b>	
Adam Thielen	
Justin <b>Trattou</b>	trat-TOE

COACH	PRONUNCIATION
Andrew Janocko	Juh-NO-ko
Mike Priefer	PREE-fer

<sup>\*</sup> Underlined players denotes rookies

# **HOW THE 2016 VIKINGS WERE BUILT**

N	Y	\
		7
	<b>-y</b> ,	

YEAR		DRAFT		TRADES		FREE AGENCY/WAIVERS
2006	LB	Chad Greenway (1)				
2007	DE	Brian Robison (4)				
2010	DE	Everson Griffen (4)			CB	Marcus Sherels*
2011	TE	Kyle Rudolph (2)			RB	Matt Asiata*
	G	Brandon Fusco (6)			C	Joe Berger**
					S	Andrew Sendejo**
2012	S	Harrison Smith (1)				•
	WR	Jarius Wright (4)				
	TE	Rhett Ellison (4)				
	K	Blair Walsh (6)				
	LB	Audie Cole (7)				
2013	DT	Sharrif Floyd (1)			FB	Zach Line*
	CB	Xavier Rhodes (1)			DE	Justin Trattou**
	WR	Cordarrelle Patterson (1)			WR	Adam Thielen*
	Р	Jeff Locke (5)				
2014	LB	Anthony Barr (1)			DT	Tom Johnson**
	RB	Jerick McKinnon (3)			DT	Linval Joseph**
	DT	Shamar Stephen (7)			WR	Charles Johnson**
					G	Zac Kerin*
					CB	Captain Munnerlyn**
2015	CB	Trae Waynes (1)	C	Nick Easton	QB	Shaun Hill**
	LB	Eric Kendricks (2)	T	Jeremiah Sirles	CB	Terence Newman**
	DE	Danielle Hunter (3)			LS	Kevin McDermott**
	Т	T.J. Clemmings (4)			S	Anthony Harris*
	TE	MyCole Pruitt (5)				
	WR	Stefon Diggs (5)				
	LB	Edmond Robinson (7)				
2016	WR	Laquon Treadwell (1)	QB	Sam Bradford	G	Alex Boone**
	CB	Mackensie Alexander (2)			LB	Emmanuel Lamur**
	G	Willie Beavers (4)			R <u>B</u>	Ronnie Hillman**
	LB	Kentrell Brothers (5)			T	Jake Long**
	TE	David Morgan (6)				
	S	Jayron Kearse (7)				

<sup>\*</sup> Rookie free agent prior to joining Vikings \*\* NFL veteran or had been in other NFL camps prior to joining Vikings



# **VIKINGS 2016 ROSTER MOVES**



DATE	POS	PLAYER	TRANSACTION
October 18	CB	ROBERSON, Tre	Signed to Practice Squad
October 18	G	FACIANE, Isame	Released from Practice Squad
October 11	Ţ	LONG, Jake	Signed to Active Roster
October 11	T TE	SMITH, Andre	Placed on Injured Reserve
October 5 October 5	CB	LEONHARDT, Brian ROBERSON, Tre	Signed to Practice Squad Released from Practice Squad
September 27		BEAVERS, Willie	Signed to Active Roster
September 27		FRUECHTE, Isaac	Signed to Practice Squad
September 27		HICKEY, Sean	Signed to Practice Squad
September 27		WILSON, Julian	Released from Practice Squad
September 23		PETERSON, Adrian	Placed on Injured Reserve
September 21		HILLMAN, Ronnie	Signed
September 21 September 13		KALIL, Matt WILSON, Julian	Placed on Injured Reserve Signed to Practice Squad
September 13		ROBERSON, Tre	Signed to Practice Squad
September 13		GARY, Shamiel	Released from Practice Squad
September 13		BYKOWSKI, Carter	Released from Practice Squad
September 7	S	GRIFFIN, Michael	Released from Injured Reserve
September 6	T CB	BYKOWSKI, Carter	Signed to Practice Squad
September 6 September 5	S	ROBERSON, Tre GARY, Shamiel	Released from Practice Squad Signed to Practice Squad
September 4	Ğ	BEAVERS, Willie	Signed to Practice Squad
September 4	WR	BÖRINGER, Moritz	Signed to Practice Squad
September 4	TE	CARTER, Kyle	Signed to Practice Squad
September 4	G	FACIANE, Isame	Signed to Practice Squad
September 4	RB	HAM, CJ.	Signed to Practice Squad
September 4 September 4	DT CB	JOHNSON, Toby ROBERSON, Tre	Signed to Practice Squad Signed to Practice Squad
September 4	QB	STAVE, Joel	Signed to Practice Squad
September 4	DE	WEATHERLY, Stephen	Signed to Practice Squad
September 3	QB	BRADFORD, Sam	Acquired via trade with Philadelphia
September 3	G	BEAVERS, Willie	Waived
September 3	WR	BÖRINGER, Moritz	Waived
September 3	T TE	BYKOWSKI, Carter CARTER, Kyle	Wavied Wavied
September 3 September 3	DT	ELLIS, Kenrick	Released
September 3	Ğ.	FACIANE, Isame	Waived
September 3	WR	FRUECHTE, Isaac	Wavied
September 3	LB	GANUS, Jake	Wavied
September 3	S	GRIFFIN, Michael	Placed on Injured Reserve
September 3	RB DT	HAM, CJ.	Wavied Wavied
September 3 September 3	DE	JOHNSON, Toby MOORE, Zach	Wavied
September 3	DE	PERINE, Denzell	Wavied
September 3	RB	PRESSLEY, Jhurell	Wavied
September 3	CB	PRICE, Jabari	Placed on Injured Reserve
September 3	DT	RACITI, Travis	Wavied
September 3 September 3	FB CB	RENAUD, Blake ROBERSON, Tre	Wavied Wavied
September 3	QB	SORENSEN, Brad	Wavied Wavied
September 3	QB	STAVE, Joel	Wavied
September 3	LB	WATTS, Brandon	Wavied
September 3	DE	WEATHERLY, Stephen	Wavied
September 3	QB		red on Reserve/Non-Football Injury List
August 31	QB DT	BRIDGEWATER, Teddy	Placed on Injured Reserve Placed on Injured Reserve
August 31 August 31	S	CRICHTON, Scott EXUM JR., Antone	Placed on Injured Reserve
August 31	QB	SORENSEN, Brad	Signed
August 30	DE	COCKRAN, Theiren	Waived
August 30	DT	CRICHTON, Scott	Waived/Injured
August 30	CB	EXUM JR., Antone	Waived/Injured
August 30 August 30	G G	HARRIS, Mike Place HICKEY, Sean	ed on Reserve/Non-Football Illness List Waived
August 30	TE	LEONHARDT, Brian	Waived
August 30	DE	LOUIS, Claudell	Waived
August 30	WR	MICHEL, Marken	Waived
August 30	LB	PLUMMER, Terrance	Waived
August 30	G	SHEPHERD, Austin	Waived
August 30	WR	SINKFIELD, Terrell	Waived
August 30 August 30	QB WR	SORENSEN, Brad STOUDERMIRE, Troy	Waived Waived
August 30	C	SULLIVAN, John	Released
August 25	CB	WHITE, Melvin	Waived
August 23	TE	ELLISON, RhettElevate	d from Physically Unable to Perform List
August 20	QB	SORENSEN, Brad	Signed
August 20	RB pp	MONANGAI, Kevin	Waived Signed
August 4 August 1	rb Lb	MONANGAI, Kevin PLUMMER, Terrance	Signed Signed
July 31	CB	BAXTER, Keith	Waived
July 31	LB	WHITTINGHAM, Jason	Waived
July 31	DT	ELLIS, Kenrick	Placed on Active Roster
July 30	DT	LOUIS, Claudell	Signed
July 29 July 29	QB DT	HEINICKE, Taylor ELLIS, Kenrick Place	Placed on Non-Football Injury List ed on Physically Unable to Perform List
July 27	וט	LLLIS, INCIDION FIAU	ca off frysically offable to refloringst

DATE	POS	PLAYER	TRANSACTION
July 29	TE	ELLISON, Rhett	Placed on Physically Unable to Perform List
July 29	G	HARRIS, Mike	Placed on Non-Football Illness List
July 27	LB	WHITTINGHAM, Jason	Signed
July 27	Т	HICKEY, Sean	Signed
Julý 25	Т	LOADHOLT, Phil	Reserve/Retired
June 16	LB	LEWIS, Travis	Released
June 16	DT	GASTON, Bruce	Waived
May 31	DT	GASTON, Bruce	Signed
May 31	DT	DUBOSE, B.J.	Waived/Injured
May 23	DT	RACITI, Travis	Signed
May 23	RB	ROSS, Brandon	Wavied
May 12	WR	TREADWELL, Laquon	Signed
May 10	RB	HAM, C.J.	Signed
May 10	S	LOWDERMILK, John	Waived
May 9	CB	ROBERSON, Tre	Signed
May 9	WR	STOUDERMIRE, Troy	Signed
May 6	CB	BAXTER, Keith	Signed
May 6	QB	STAVE, Joel	Signed
May 6	RB	ROSS, Brandon	Signed
May 6	RB	PRESSLEY, Jhurell	Signed
May 6	DE	PERINE, Denzell	Signed
May 6	WR	MICHEL, Marken	Signed
May 6	LB	GANUS, Jake	Signed
May 6	DE	COCKRAN, Theiren	Signed
May 6	TE	CARTER, Kyle	Signed
May 6	DE	WEATHERLY, Stephen	Signed
May 6	TE	MORGAN, David	Signed
May 6	S	KEARSE, Jayron	Signed
May 6	LB	BROTHERS, Kentrell	Signed
May 6	G	BEAVERS, Willie	Signed
May 6	DB	ALEXANDER, Mackensie	Signed
May 2	WR	BOHRINGER, Moritz	Signed
April 18	FB	LINE, Zach	Re-signed
April 13	LB	PLUMMER, Terrance	Waived
April 13	LB	SINGLETON, Alex	Waived
April 11	LB	GREENWAY, Chad	Re-signed
March 21	TE	LEONHARDT, Brian	Signed
March 18	DE	TRATTOU, Justin	Re-signed
March 18	Т	SMITH, Andre	Signed
March 18	CB	NEWMAN, Terence	Re-signed
March 16	RB	ASIATA, Matt	Re-signed
March 15	TE	ELLISON, Rhett	Re-signed
March 15	CB	SHERELS, Marcus	Re-signed
March 14	S	GRIFFIN, Michael	Signed
March 10	LB	LEWIS, Travis	Signed
March 10	LB	LAMUR, Emmanuel	Signed
March 10	G	BOONE, Alex	Signed
March 9	OL	HARRIS, Mike	Re-signed
March 9	DT	ELLIS, Kenrick	Re-signed
March 8	OL	WENTWORTH, Austin	Waived
March 8	WR	WALLACE, Mike	Released
March 8	LB	COLE, Audie	Re-signed
March 7	S	SENDEJO, Andrew	Re-signed
March 7	WR	THIELEN, Adam	Re-signed
March 7	T	BYKOWSKI, Carter	Re-signed
January 23	WR	SINKFIELD, Terrell	Reserve/Future Free Agent Signing
January 15	CB	WHITE, Melvin	Reserve/Future Free Agent Signing
January 11	LB	SINGLETON, Alex	Reserve/Future Free Agent Signing
January 11	FB	RENAUD, Blake	Reserve/Future Free Agent Signing
January 11	LB	PLUMMER, Terrance	Reserve/Future Free Agent Signing
January 11	DB	LOWDERMILK, John	Reserve/Future Free Agent Signing
January 11	DT	JOHNSON, Toby	Reserve/Future Free Agent Signing
January 11	WR	FRUECHTE, Isaac	Reserve/Future Free Agent Signing
January 11	G	FACIANE, Isame	Reserve/Future Free Agent Signing

## **VIKINGS 2016 SEASON PARTICIPATION**

105 20							X 11 1															
Date	9/11	9/18	9/25	10/3	10/9	10/23	10/31	11/8	11/13	11/20	11/24	12/1	12/11	12/18	12/24	1/1		2016 8	Season		Ca	reer
Opponent	@ TEN	GB	@ CAR	NYG	HOU	@ PHI	@ CHI	DET	@ WAS	CAR	@ DET	DAL	@ JAX	IND	@ GB	CHI	GP	GS	DNP	IA	GP	GS
Alexander, Mackensie	P	P	P	Р	Р	P											6	0	-	-	6	0
Asiata, Matt	P	Р	S	Р	P	S											6	2		-	63	12
Barr, Anthony	S	S	S	S	S	S											6	6	-	-	31	31
Beavers, Willie	PS	PS	PS	- 1	DNP	- 1											0	0	1	2	0	0
Berger, Joe	S	S	S	S	S	S											6	6	-	-	120	59
Böhringer, Moritz	PS	PS	PS	PS	PS	PS											0	0	-	-	0	0
Boone, Alex	S	S	S	S	S	S											6	6	-	-	84	66
Bradford, Sam	DNP	S	S	S	S	S											5	5	1	-	68	68
Bridgewater, Teddy	IR	IR	IR	IR	IR	IR											0	0		-	28	27
Brothers, Kentrell	1	1	1	1	1	- 1											0	0	-	6	0	0
Bykowski, Carter	PS	N	N	N	N	N N							-				0	0		-	0	0
Carter, Kyle	PS	PS	PS	PS	PS	PS			-								0	0	-		0	0
				_	_								-									
Clemmings, T.J.	DNP	P	S	S	S	S											5	5	1	-	20	20
Cole, Audie	Р	Р	Р	Р	Р	Р											6	0	-	-	47	7
Crichton, Scott	IR	IR	IR	IR	IR	IR											0	0	-	-	21	0
Diggs, Stefon	S	S	S	S	I	S											5	5		1	17	13
DuBose, B.J.	IR	IR	IR	IR	IR	IR											0	0			0	0
Easton, Nick	- 1	-	- 1	- 1	Р	- 1											1	0	-	5	1	0
Ellison, Rhett	P	Р	S	S	- 1	P											5	2	-	1	62	36
Exum Jr., Antone	IR	IR	IR	IR	IR	IR											0	0		-	27	2
Faciane, Isame	PS	PS	PS	PS	PS	N											0	0		-	0	0
Floyd, Sharrif	P	- 1	- 1	1	1	1											1	0	-	5	43	23
Fruechte, Isaac	N N	N	N	PS	PS	PS											-	-	-	-	0	0
Fusco, Brandon	S	S	S	S	S	S	<del>                                     </del>		<del>                                     </del>								6	6			58	55
		_					<del>                                     </del>		<del>                                     </del>			<b>—</b>	<u> </u>							L.		
Gary, Shamiel	PS	N	N	N	N	N	<del>                                     </del>		<u> </u>								0	0	-	-	0	0
Greenway, Chad	S	P	P	P	S	S	<b> </b>		<u> </u>								6	3	-	-	145	137
Griffen, Everson	S	S	S	S	S	S	ļ		ļ								6	6	-	-	95	37
Ham, C.J.	PS	PS	PS	PS	PS	PS											0	0	-	-	0	0
Harris, Anthony	P	Р	Р	Р	Р	Р											6	0	-	-	9	2
Harris, Mike	NFI	NFI	NFI	NFI	NFI	NFI											0	0		-	47	32
Heinicke, Taylor	NFI	NFI	NFI	NFI	NFI	NFI											0	0		-	0	0
Hickey, Sean	N	N	N	PS	PS	PS											-	-	-	-	0	0
Hill, Shaun	S	DNP	DNP	DNP	DNP	DNP											1	1	5	-	47	35
Hillman, Ronnie	N	N	- 1	1	ı	Р											1	0		3	49	14
Hunter, Danielle	P	P	P	P	P	P			<b>-</b>								6	0	-	-	19	1
	S	S	P	P	P	P			<b>-</b>								6	2			28	12
Johnson, Charles	3	3	r	_ r	L F	Р	!						<u> </u>				0		-	Ŀ	20	12
Johnson, Toby	PS	PS	PS	PS	PS	PS											0	0			0	0
Johnson, Tom	Р	Р	Р	Р	Р	Р											6	0		-	77	9
Joseph, Linval	S	S	S	S	S	S											6	6		-	87	80
Kalil, Matt	S	S	IR	IR	IR	IR											2	2	-	-	65	65
Kearse, Jayron	P	Р	Р	Р	Р	Р											6	0	-	-	6	0
	S	S	S	S	S	S											6	6	-	-	19	16
Kendricks, Eric Kerin, Zac	DNP	DNP	DNP	P	P	P											3	0	3	i i	6	0
	P	P	P	P	P	P			-								6		-	-		
Lamur, Emmanuel			_	_														0	-		46	15
Leonhardt, Brian	N	N	N	N	PS	PS			-								0	0	-	-	16	3
Line, Zach	S	Р	Р	S	Р	Р											6	2		·	25	8
Locke, Jeff	P	Р	Р	Р	Р	P											6	0	-	٠	53	0
Long, Jake	N	N	N	N	N	P											1	0	-	-	101	96
McDermott, Kevin	Р	Р	P	P	P	P											6	0	-	-	44	0
McKinnon, Jerick	P	Р	Р	S	S	Р											6	2		-	32	8
Morgan, David	P	Р	Р	- 1	- 1	P											4	0		2	4	0
Munnerlyn, Captain	Р	S	S	S	Р	Р											6	3	-	-	114	74
Newman, Terence	S	S	S	S	S	S											6	6	-	-	195	193
Patterson, Cordarrelle	Р	Р	S	P	S	S											6	4	-	-	53	18
Peterson, Adrian	S	S	IR	IR	IR	IR	i		1								2	2	-	-	121	114
Price, Jabari	IR	IR	IR	IR	IR	IR	l										0	0	-		14	0
Pruitt, MyCole	1	1	1	P	P	- 1	1		<del>                                     </del>								2	0		4	17	3
Rhodes, Xavier	i	i	S	S	S	S	<del>                                     </del>		1								4	4	-	2	48	37
Rhodes, Xavier Roberson, Tre		_	_	_	_		<del>                                     </del>		<del>                                     </del>								_				_	
	N	PS	PS	PS	N	PS	<del>                                     </del>		l —								0	0	-	-	0	0
Robinson, Edmond	1	1	P	P	P	P	<b> </b>		<b> </b>				-				4	0	-	2	12	2
Robison, Brian	S	S	S	S	S	S	<b> </b>										6	6	-	-	147	91
Rudolph, Kyle	S	S	S	S	S	S	ļ		<b> </b>								6	6	-	-	69	61
Sendejo, Andrew	S	S	S	S	S	S			<u> </u>								6	6	-	-	68	31
Sherels, Marcus	Р	Р	Р	P	Р	Р											6	0	-	-	86	7
Sirles, Jeremiah	- 1	DNP	Р	Р	S	S			L								4	2	1	1	7	3
Smith, Andre	S	S	S	S	- 1	IR											4	4	-	1	87	78
Smith, Harrison	S	S	S	S	S	S											6	6	-	-	58	57
Stave, Joel	PS	PS	PS	PS	PS	PS											0	0	-	-	0	0
Stephen, Shamar	S	S	S	S	S	S	1										6	6	-	-	27	9
Thielen, Adam	P	S	P	P	S	S	<del>                                     </del>		<del>                                     </del>								6	3	÷	<u> </u>	37	7
	P	P	P	P	P	P	<del>                                     </del>		<del>                                     </del>								6	0	-	-		0
Trattou, Justin		_					<del>                                     </del>		<b> </b>								-		-	-	26	-
Treadwell, Laquon	DNP	P	1	P	P	-	<b> </b>		<u> </u>								3	0	1	2	3	0
Walsh, Blair	Р	Р	Р	Р	Р	Р	ļ										6	0	-	-	69	0
Waynes, Trae	S	S	Р	Р	P	Р			<u> </u>								6	2	-	-	20	3
Weatherly, Stephen	PS	PS	PS	PS	PS	PS											0	0	-	-	0	0
Wilson, Julian	N	PS	PS	N	N	N											0	0	-	-	0	0
Wright, Jarius	I	1	Р	1	S	- 1											2	1		4	56	15
			r r				1											· '		. "	30	10

P-played; S-started; DNP-did not play; IR-injured reserve; N-not with club; Finactive; NFI-non-football illness/injury; PS-practice squad; SUS-reserve/suspended; RE-roster exemption; PUP-A - active/physically unable to perform; PUP-R - reserve/physically unable to perform

# VIKINGS GAME-BY-GAME STATISTICS



1st Downs			Total 0	ffense					INTs By	y Minn.		Punts		Pı	ınt Re	turns			KO Ret	urns		Pen	Fum			Scor	ing	
T R Pa Pe	Yd Ru	At	Pa S	k/Yd	Α	C		N	Yd	Lg 1	TD	N/Avg.	N	Yd	FC	Lg	TD	N	Yd	Lg	TD	N/Yd	N/LT	R	P R	t F	PAT	FG S
at TN - 9/11 15 3 12 0	301 65	28	236	0/0	33	18	0	1	77	77	1	3/37.7	3	19	1	12	0	1	61	61	0	3/39	0/0	0	0	2	1/2	4/6 0
vs. GB - 9/18 15 2 11 2	284 30	22	254	4/32	31	22	0	1	4	4	0	7/38.7	0	0	3	0	0	2	62	31	0	13/137	2/1	0	2	0	1/1	1/1 0
at CAR - 9/25 13 2 11 0	211 58	24	153	2/18	28	18	0	3	4	4	0	7/48.4	2	58	1	54t	1	3	58	25	0	6/42	1/0	0	1	1	1/2	2/2 1
vs. NYG - 10/3 22 6 14 2	366 104	33	262	0/0	36	26	0	1	29	29	0	6/44.0	2	13	1	8	0	2	29	29	0	6/37	0/0	2	1	0	3/3	1/2 0
vs. HOU 10/9 22 8 13 1	351 96	37	255	2/16	30	22	0	1	2	2	0	5/46.2	4	100	1	79t	1	3	50	17	0	9/97	0/0	1	2	1	3/3	1/1 0
at PHI - 10/23 18 5 11 2	282 93	27	189	6/35	41	24	1	2	16	16	0	4/45.3	2	9	1	9	0	0	0	0	0	7/56	5/3	0	1	0	1/1	1/1 -
at CHI - 10/31		-			-	-	-	-	-	-	-	-	-	-		-		-	-		-	-	-	-	-	-	-	
vs. DET - 11/8		-			-	-	-	-	-	-	-	-	-	-	-	-		-	-	-	-	-	-	-	-	-	-	
at WAS - 11/13		-	-	-	-	-	-	-	-	-	-	-	-	-	-	-	-	-	-	-	-	-	-	-	-	-	-	
vs. CAR - 11/20		-			-	-	-	-	-	-	-	-	-	-	-	-		-	-	-	-	-	-	-	-	-	-	
at DET - 11/24		-	-	-	-	-	-	-	-	-	-	-	-	-	-	-	-	-	-	-	-	-	-	-	-	-	-	
vs. DAL - 12/1		-	-	-	-	-	-	-	-	-	-	-	-	-	-	-	-	-	-	-	-	-	-		-	-	-	
at JAX - 12/11		-	-	-	-	-	-	-	-	-		-	-	-	-	-	-	-	-	-	-	-	-	-	-	-	-	
vs. IND - 12/18		-	-		-	-	-	-	-	-	-	-	-	-	-	-	-	-	-	-	-	-	-	-	-	-	-	
vs. CB - 12/24		-	-		-	-	-	-	-	-	-	-	-	-	-	-	-	-	-	-	-	-	-	-	-	-	-	
at CHI - 1/1/17		-	-		-	-	-	-	-	-	-	-	-	-		-	-	-	-		-	-	-	-	-	-	-	
TOTALS 105 26 72 7 1	1795 446	171	1349	6/50	199	130	1	9	132	77	1	17/42.6	13	199	8	79t	2	11	260	61	0	22/218	3/1	3	7	4 1	1/13	10/13 1

THIRD DOWN EFFI	CIENCY: 37/89	), <b>41.6</b> %							
at TN - 9/11	6/14	42.9%	at PHI - 10/23	9/19	47.4%	at DET - 11/24	0	0	
vs. GB - 9/18	4/14	28.6%	at CHI - 10/31	0	0	vs. DAL - 12/1	0	0	
at CAR - 9/25	3/12	25.0%	vs. DET - 11/8	0	0	at JAX - 12/11	0	0	
vs. NYG - 10/3	8/16	50.0%	at WAS - 11/13	0	0	vs. IND - 12/18	0	0	
vs H0H 10/9	7/14	50.0%	vs CAR - 11/20	0	0	at GR - 12/24	0	0	

#### OPPONENTS

		1st D	owns					Total (	)ffense					INTs B	у Орр.		Punts		Pu	ınt Ret	turns			KO Ret	urns		Pen	Fum		!	Scoring	
	T	R	Pa	Pe	Yd	Ru	At	Pa :	Sk/Yd	Α	C		N	Yd	Lg	TD	N/Avg.	N	Yd	FC	Lg	TD	N	Yd	Lg	TD	N/Yd	N/LT	R	P Rt	PAT	FG S
at TN - 9/11	19	2	16	1	316	65	22	252	2/19	41	25	1	0	0	0	0	5/46.2	1	14	2	14	0	5	118	31	0	2/10	2/2	0	2 0	1/1	1/1 0
vs. GB - 9/18	20	5	10	5	263	83	23	180	5/33	36	20	1	0	0	0	0	5/38.6	1	2	5	2	0	1	21	21	0	6/72	4/2	1	1 0	2/2	0/0 0
at CAR - 9/25	18	6	10	2	306	105	28	201	8/64	36	22	3	0	0	0	0	4/47.3	2	0	1	1	0	2	44	26	0	10/65	0/0	1	0 0	1/1	1/2 0
vs. NYG - 10/3	18	6	9	3	339	78	18	261	0/0	45	25	1	0	0	0	0	6/46.7	1	0	3	0	0	3	94	44	0	8/69	1/1	1	0 0	1/1	1/1 0
vs. HOU 10/9	16	4	8	4	214	59	14	155	4/29	42	19	1	0	0	0	0	5/51.4	3	47	1	18	0	3	68	33	0	4/15	1/0	0	1 0	1/1	2/3 0
at PHI - 10/23	15	5	9	1	239	101	26	138	0/0	28	16	2	1	0	0	0	4/50.5	0	0	1	0	0	1	98	98t	1	7/53	4/2	0	1 1	2/2	2/2 0
at CHI - 10/31	-	-	-	-	-	-	-	-	-	-	-	-	-	-	-	-	-	-	-	-	-	-	-	-	-	-	-	-	-		-	
vs. DET - 11/8	-	-	-	-	-	-	-	-	-	-	-	-	-	-	-	-	-	-	-	-	-	-	-	-	-	-	-	-	-		-	
at WAS - 11/13	} -	-	-	-	-	-	-	-	-	-	-	-	-	-	-		-	-	-	-	-	-	-	-	-	-	-	-	-		-	
vs. CAR - 11/20	) -	-	-	-	-	-	-	-		-		-	-	-	-	-	-	-	-	-	-	-	-	-	-	-		-	-		-	
at DET - 11/24	-	-	-	-	-	-	-	-		-		-	-	-	-	-	-	-	-	-	-	-	-	-	-	-		-	-			
vs. DAL - 12/1	-	-	-	-	-	-	-	-		-		-	-	-	-	-	-	-	-	-	-	-	-	-	-	-		-	-		-	
at JAX - 12/11	-	-	-	-	-	-	-	-		-		-	-	-	-	-	-	-	-	-	-	-	-	-	-	-		-	-		-	
vs. IND - 12/18	} -	-	-	-	-	-	-	-		-		-	-	-	-	-	-	-	-	-	-	-	-	-	-	-		-	-		-	
vs. CB - 12/24	-	-	-	-	-	-	-	-		-		-	-	-	-	-	-	-	-	-	-	-	-	-	-	-		-	-		-	
at CHI - 1/1/17		-	-	-	-	-	-	-		-		-	-	-	-	-	-	-	-	-	-	-	-	-	-	-	-		-		-	
TOTALS	106	28	62	16	1677	491	131	1187	15/116	228	127	9	1	0	0	0	14/43.8	8	63	13	14	0	15	443	98t	1	18/147	6/4	3	5 1	7/7	7/9 0

#### THIRD DOWN EFFICIENCY: 27/79, 34.2%

at TN - 9/11	8/14	42.8%	at PHI - 10/23	4/11	36.3%	at DET - 11/24	0	0
vs. GB - 9/18	6/13	46.2%	at CHI - 10/31	0	0	vs. DAL - 12/1	0	0
at CAR - 9/25	6/16	37.5%	vs. DET - 11/8	0	0	at JAX - 12/11	0	0
vs. NYG - 10/3	2/12	16.7%	at WAS - 11/13	0	0	vs. IND - 12/18	0	0
vs. HOU 10/9	1/13	7.7%	vs. CAR - 11/20	0	0	at GB - 12/24	0	0
V3. 1100 10/7	1/13	1.170	V3. CAN " 11/20	U	U	at up = 12/24	U	

#### **SCORING SUMMARY**

				VIKINGS			
	1ST	2ND	3RD	4TH	OT	TOTAL	MINN. FG
AT TN - 9/11	0	0	12	13	-	25	37WL, 56WL, 50, 33, 45, 30
VS. GB - 9/18	3 0	10	7	0	-	17	46
AT CAR - 9/25	5 2	6	8	6	-	22	28,31
VS. NYG - 10/	/3 7	7	3	7	-	24	46WL, 44
VS. HOU 10/9	9 14	10	0	7	-	31	19
AT PHI - 10/2	23 0	3	0	7	-	10	48
AT CHI - 10/3	31 -	-	-	-	-	-	<u> </u>
VS. DET - 11/	/8 -	-	-	-	-	-	-
AT WAS - 11/	13 -	-	-	-	-	-	<u>-</u>
VS. CAR - 11/	/20 -	-	-	-	-	-	<u> </u>
AT DET - 11/2	24 -	-	-	-	-	-	-
VS. DAL - 12/	/1 -	-	-	-	-	-	-
AT JAX - 12/1	11 -	-	-	-	-	-	<u> </u>
VS. IND - 12/	18 -	-	-	-	-	-	-
AT. GB - 12/2	4 -	-	-	-	-	-	-
VS. CHI - 1/1	/17 -	-	-	-	-	-	
TOTALS	23	36	30	40	0	129	

			OPF	PONENTS			
	1ST	2ND	3RD	4TH	OT	TOTAL	OPP. FG
AT TN - 9/11	3	7	0	6	-	16	28
VS. GB - 9/18	7	0	0	7	-	14	
AT CAR - 9/25	10	0	0	0	-	10	48, 54RU
VS. NYG - 10/3	0	3	0	7	-	10	40
VS. HOU 10/9	0	6	0	7	-	13	51WR, 38, 30
AT PHI - 10/23	0	11	7	3	-	21	35, 21
AT CHI - 10/31	-	-	-	-	-	-	
VS. DET - 11/8	-	-	-	-	-	-	
AT WAS - 11/13	-	-	-	-	-	-	
VS. CAR - 11/20	) -	-	-	-	-	-	
AT DET - 11/24	-	-	-	-	-	-	
VS. DAL - 12/1	-	-	-	-	-	-	
AT JAX - 12/11	-	-	-	-	-	-	
VS. IND - 12/18	-	-	-	-	-	-	
AT. GB - 12/24	-	-	-	-	-	-	
VS. CHI - 1/1/17	7 -	-	-	-	-	-	
TOTALS	20	27	7	30	0	84	

vs. CHI - 1/1/17

vs. CHI - 1/1/17

# **GAME-BY-GAME RUSHING STATISTICS**



8.	SAM BR	ADFORD .	QВ			1	3 · SHAUI	N HILL · Ç	)В			14	· STEFON	I DIGGS · V	٧R		
OPPONENT	No	Yds	Avg	Lg	TD	OPPONENT	No	Yds	Avg	Lg	TD	OPPONENT	No	Yds	Avg	Lg	TD
at TN - 9/11	0	0	0.0	0	0	at TN - 9/11*	2	8	4.0	9	0	at TN - 9/11*	1	-1	-1.0	-1	0
vs. GB - 9/18*	1	-3	-3.0	-3	0	vs. GB - 9/18	-	DID NO	T PLAY			vs. GB - 9/18*	0	0	0.0	0	0
at CAR - 9/25*	2	-2	-1.0	-1	0	at CAR - 9/25		DID NO	T PLAY			at CAR - 9/25*	0	0	0.0	0	0
vs. NYG - 10/3*	4	6	1.5	5	0	vs. NYG - 10/3		DID NO	T PLAY			vs. NYG - 10/3*	1	-1	-1.0	-1	0
vs. HOU 10/9*	2	-2	-1.0	-1	0	vs. HOU 10/9		DID NO	T PLAY			vs. HOU 10/9		INAC	TIVE		
at PHI - 10/23*	1	-1	-1.0	-1	0	at PHI - 10/23		DID NO	T PLAY			at PHI - 10/23*	0	0	0.0	0	0
at CHI - 10/31		-	-	-	-	at CHI - 10/31		-	-	-	-	at CHI - 10/31		-	-	-	-
vs. DET - 11/8	-	-	-	-	-	vs. DET - 11/8	-	-	-	-	-	vs. DET - 11/8	-	-	-	-	-
at WAS - 11/13		-	-	-	-	at WAS - 11/13	-	-	-	-	-	at WAS - 11/13	-	-	-	-	-
vs. CAR - 11/20	-	-	-	-	-	vs. CAR - 11/20	-	-	-	-	-	vs. CAR - 11/20	-	-	-	-	-
at DET - 11/24		-	-	-	-	at DET - 11/24		-	-	-	-	at DET - 11/24	_	-	-	-	-
vs. DAL - 12/1	-	-	-	-	-	vs. DAL - 12/1		-	-	-	-	vs. DAL - 12/1	-	-	-	-	-
at JAX - 12/11	-	-	-	-	-	at JAX - 12/11		-	-	-	-	at JAX - 12/11		-	-		-
vs. IND - 12/18	-	-	-	-	-	vs. IND - 12/18		-	-	-	-	vs. IND - 12/18	-	-	-		-
at GB - 12/24		-	-	-		at GB - 12/24		-	-	-	-	at GB - 12/24		-	-	-	-
vs. CHI - 1/1/17	-	-	-	-		vs. CHI - 1/1/17	-	-	-	-	-	vs. CHI - 1/1/17	-		-	-	
2016 TOTALS	10	-2	-0.2	25	0	2016 TOTALS	2	8	4.0	9	0	2016 TOTALS	2	-2	-1.0	-1	0
CAREER	132	281	2.1	23	2	CAREER	87	329	3.8	40	4	CAREER	5	11	2.2	10	0
21.	IEDICK M	IcKINNON	I . DD			70.	ADRIAN F	ETEDON	. DD			22.	DONNIE	HILLMAN	. DD		
OPPONENT	No No	Yds	Avg	Lg	TD	OPPONENT	No	Yds	Avg	Lg	TD	OPPONENT	No	Yds	Avg	Lg	TD
at TN - 9/11	1	6	6.0	6	0	at TN - 9/11*	19	31	1.6	9	0	at TN - 9/11	140	NOT WIT	-	•	10
vs. GB - 9/18	2	2	1.0	2	0	vs. GB - 9/18*	12	19	1.6	5	0	vs. GB - 9/18		NOT WIT			
at CAR - 9/25	16	45	2.8	14	0	at CAR - 9/25		INJURED				at CAR - 9/25*		INAC			
vs. NYG - 10/3*	18	85	4.7	25	1	vs. NYG - 10/3		INJURED				vs. NYG - 10/3		INAC			
vs. HOU 10/9*	20	36	1.8	8	0	vs. HOU 10/9		INJURED				vs. HOU 10/9		INAC			
at PHI - 10/23	11	43	3.9	9	0	at PHI - 10/23		INJURED				at PHI - 10/23*	1	-6	-6.0	-6	0
at CHI - 10/31	-	-	-	-		at CHI - 10/31	-	-	-	-		at CHI - 10/31	-	-	-	-	
vs. DET - 11/8	-	-	-	-		vs. DET - 11/8	-	-	-	-	-	vs. DET - 11/8		-	-	-	_
at WAS - 11/13	-	-	-	-		at WAS - 11/13	-	-	-	-		at WAS - 11/13	-	-	-	-	
vs. CAR - 11/20		-	-	-		vs. CAR - 11/20		-	-	-		vs. CAR - 11/20		-	-	-	
at DET - 11/24	-	-	-	-	-	at DET - 11/24	-	-	-	-	-	at DET - 11/24	-	-	-	-	
vs. DAL - 12/1		-	-	-	-	vs. DAL - 12/1		-	-	-	-	vs. DAL - 12/1		-	-	-	-
at JAX - 12/11	-	-	-	-	-	at JAX - 12/11	-	-	-	-	-	at JAX - 12/11	-	-	-	-	-
vs. IND - 12/18	-	-	-	-	-	vs. IND - 12/18	-	-	-	-	-	vs. IND - 12/18	-	-	-	-	-
at GB - 12/24	-	-	-	-	-	at GB - 12/24	-	-	-	-	-	at GB - 12/24	-	-	-		-
vs. CHI - 1/1/17	-	-	-	-	-	vs. CHI - 1/1/17	-	-	-	-	-	vs. CHI - 1/1/17	-	-	-	-	-
2016 TOTALS	68	217	3.2	25	1	2016 TOTALS	31	50	1.6	9	0	2016 TOTALS	1	-6	-6.0	-6	0
CAREER	233	1026	4.4	68t	3	CAREER	2,412	11,725	4.9	82t	97	CAREER	455	1833	4.0	72t	12
		ASIATA ·					48 · ZACI							E PATTER:			
OPPONENT	No	Yds	Avg	Lg	TD	OPPONENT	No	Yds	Avg	Lg	TD	OPPONENT	No	Yds	-	Lg	TD
at TN - 9/11	4	13	3.3	6	0	at TN - 9/11	0	0	0.0	0	0	at TN - 9/11	1	8	8.0	8	0
vs. GB - 9/18	6	14	2.3	12	0	vs. GB - 9/18	0	0	0.0	0	0	vs. GB - 9/18	1	-2	-2.0	-2	0
at CAR - 9/25*	6	15	2.5	8	0	at CAR - 9/25	0	0	0.0	0	0	at CAR - 9/25*	0	0	0.0	0	0
vs. NYG - 10/3	6	6	1.0	4	1	vs. NYG - 10/3*	3	6	2.0	2	0	vs. NYG - 10/3	1	2	2.0	2	0
vs. HOU 10/9	14	55	3.9	8	1	vs. HOU 10/9		0	0.0	0	0	vs. HOU 10/9*	1	7	7.0	7	0
at PHI - 10/23*	12	55	4.6	29	0	at PHI - 10/23	2	2	1.0	2	0	at PHI - 10/23*	0	0	0.0	0	0
at CHI - 10/31		-	-	-		at CHI - 10/31		-	-	-		at CHI - 10/31		-	-	-	
vs. DET - 11/8	-	-	-	-		vs. DET - 11/8	-	-	-	-		vs. DET - 11/8	-	-	-	-	
at WAS - 11/13		-	-	-		at WAS - 11/13		-	-	-		at WAS - 11/13	-	-	-		
vs. CAR - 11/20	-	-	-	-		vs. CAR - 11/20	-	-	-	-		vs. CAR - 11/20	-	-	-	-	-
at DET - 11/24		-	-	-		at DET - 11/24		-	-	-		at DET - 11/24		-	-	-	
vs. DAL - 12/1	-	-	-	-		vs. DAL - 12/1	-	-	-	-		vs. DAL - 12/1	-	-	-		
at JAX - 12/11		-	-	-		at JAX - 12/11		-	-	-		at JAX - 12/11		-	-	-	
vs. IND - 12/18		-	-	-	<u> </u>	vs. IND - 12/18		-				vs. IND - 12/18	-	-			
at GB - 12/24		-		-	÷	at GB - 12/24		-	-	-		at GB - 12/24		-		-	
vs. CHI - 1/1/17	48	158	3.3	29		vs. CHI - 1/1/17	5	8	1.6	2		vs. CHI - 1/1/17	4	15	3.8	8	
2016 TOTALS					2	2016 TOTALS					0 2	2016 TOTALS					0
CAREER	288	1015	3.5	39	14	CAREER	11	18	1.6	5	4	CAREER	28	305	10.9	67t	4

## **GAME-BY-GAME PASSING STATISTICS**



8 · SAM BRADFORD · QB

Sack  4 2 0 2 6	Lost  32 18 0 16 35	Rating  121.2  93.0  101.9  123.1  71.6
2 0 2 6 - - - - - -	18 0 16 35 - - - - -	93.0 101.9 123.1 71.6 - - -
2 0 2 6 - - - - - -	18 0 16 35 - - - - -	93.0 101.9 123.1 71.6 - - -
0 2 6 - - - - - -	0 16 35 - - - - -	101.9 123.1 71.6 - - - -
2 6 - - - - - - -	16 35 - - - - - -	123.1 71.6 - - - -
6 - - - - - -	35 - - - - - -	71.6 - - - - -
- - - - - -	- - - -	- - - -
- - - - -	- - - -	- - -
- - - - -	- - -	
- - - -	-	-
- - -	-	-
- - -	-	
-		
-		-
		-
_	-	-
	-	-
-	-	-
14	101	100.3
162	1123	82.5
Sack	Lost	Rating
		Rating 77.3
		<u>-</u>
U	526	77.3 85.2
	162 Sack 0	Sack Lost 0 0

# **GAME-BY-GAME RECEIVING STATISTICS**



11 · L	.AQUON	TREAD	WELL · V	VR		12 · C	HARLES	5 JOHNS	ON: WR	ì		14	·STEFO	N DIGGS:	WR		
OPPONENT	No	Yds	Avg	Lg	TD	OPPONENT	No	Yds	Avg	Lg	TD	OPPONENT	No	Yds	Avg	Lg	TD
at TN - 9/11		DI	ID NOT PL	AY.		at TN - 9/11*	1	5	5.0	5	0	at TN - 9/11*	7	103	14.7	33	0
vs. GB - 9/18	0	0	0.0	0	0	vs. GB - 9/18*	2	15	7.5	10	0	vs. GB - 9/18*	9	182	20.2	46	1
at CAR - 9/25			INACTIVE	Ē		at CAR - 9/25	0	0	0.0	0	0	at CAR - 9/25*	4	40	10.0	16	0
vs. NYG - 10/3	0	0	0.0	0	0	vs. NYG - 10/3	2	70	35.0	40	0	vs. NYG - 10/3*	5	47	9.4	21	0
vs. HOU 10/9	0	0	0.0	0	0	vs. HOU 10/9	1	2	2.0	2	0	vs. HOU 10/9		IN	ACTIVE		
at PHI - 10/23	-		INACTIVE	Ē	<del></del>	at PHI - 10/23	0	0	0.0	0	0	at PHI - 10/23*	2	18	9.0	14	0
at CHI - 10/31	-	-	-	-		at CHI - 10/31	-	-	-	-	-	at CHI - 10/31	-	-	-	-	-
vs. DET - 11/8		-	-	-		vs. DET - 11/8		-	-	-		vs. DET - 11/8		-	-	-	-
at WAS - 11/13	-	-	-	-		at WAS - 11/13	-	-	-	-		at WAS - 11/13	-	-	-	-	
vs. CAR - 11/20		-	-	-		vs. CAR - 11/20		-	-	-		vs. CAR - 11/20		-	-	-	-
at DET - 11/24	-	-	-	-		at DET - 11/24	-	-	-	-		at DET - 11/24	-	-	-	-	
vs. DAL - 12/1						vs. DAL - 12/1			-	_		vs. DAL - 12/1					
at JAX - 12/11	_	_	-	_		at JAX - 12/11	_	_	_			at JAX - 12/11	_	_	_		
			-			•				_		•					
vs. IND - 12/18	_		_			vs. IND - 12/18	-	-	-	-		vs. IND - 12/18	_	_		_	-
at GB - 12/24		-	-			at GB - 12/24		-	-			at GB - 12/24		-	-		
vs. CHI - 1/1/17						vs. CHI - 1/1/17						vs. CHI - 1/1/17					
2016 TOTALS	0	0	0.0	0	0	2016 TOTALS	6	92	15.3	40	0	2016 TOTALS	27	390	14.4	46	1
CAREER	0	U	0.0	U	0	CAREER	46	694	15.1	56t	2	CAREER	79	1110	14.1	46	5
17	7 · JARIU:	s weig	HT · WR			19 -	ΔΠΔΜ.	THIELEN	ı . WR			21 •	IFRICK N	<b>AcKINNO</b>	N · RR		
OPPONENT	No	Yds	Avg	Lg	TD	OPPONENT	No	Yds	Avg	Lg	TD	OPPONENT	No	Yds	Avg	Lg	TD
at TN - 9/11			INACTIVE	-		at TN - 9/11	4	54	13.5	21	0	at TN - 9/11	1	3	3.0	3	0
vs. GB - 9/18	-		INACTIVE			vs. GB - 9/18*	4	41	10.3	15	0	vs. GB - 9/18	1	-1	-1.0	-1	0
at CAR - 9/25	0	0	0.0	0	0	at CAR - 9/25	3	29	9.7	19	0	at CAR - 9/25	1	2	2.0	2	0
vs. NYG - 10/3			INACTIVE				2	21	10.5	18	0		3	10	3.3	6	0
	4	32	8.0	- 11	0	vs. NYG - 10/3	7	127	18.1	36t	1	vs. NYG - 10/3*	1	10	10.0	10	0
vs. HOU 10/9*		32	INACTIVE			vs. HOU 10/9*		52	26.0	27	0	vs. HOU 10/9*	1	5	5.0	5	0
at PHI - 10/23			-	-		at PHI - 10/23*	-	-	-	-		at PHI - 10/23	-		5.0	-	
at CHI - 10/31			-			at CHI - 10/31						at CHI - 10/31					
vs. DET - 11/8						vs. DET - 11/8						vs. DET - 11/8					
at WAS - 11/13		-	-	-		at WAS - 11/13		-	-	-		at WAS - 11/13		-	-	-	-
vs. CAR - 11/20	-	-	-	-	-	vs. CAR - 11/20	-	-	-	-		vs. CAR - 11/20	-	-		-	
at DET - 11/24		-	-	-		at DET - 11/24		-	-	-		at DET - 11/24		-	-	-	-
vs. DAL - 12/1	-	-	-	-		vs. DAL - 12/1	-	-	-	-		vs. DAL - 12/1	-	-	-	-	-
at JAX - 12/11		-	-	-	-	at JAX - 12/11		-	-	-		at JAX - 12/11		-	-	-	-
vs. IND - 12/18	-	-	-	-	-	vs. IND - 12/18	-	-	-	-	-	vs. IND - 12/18	-	-	-	-	-
at GB - 12/24		-	-	-	-	at GB - 12/24		-	-	-		at GB - 12/24		-	-	-	-
vs. CHI - 1/1/17	-	-	-	-	-	vs. CHI - 1/1/17	-	-	-	-	-	vs. CHI - 1/1/17	-	-	-	-	-
2016 TOTALS	4	32	8.0	11	0	2016 TOTALS	22	324	14.7	36t	1	2016 TOTALS	8	29	3.6	10	0
CAREER	128	1,806	14.1	87t	7	CAREER	42	605	14.4	44t	2	CAREER	56	337	6.0	30	1
				_													
	· ADRIAI			_	TD			HILLM			TD			ASIATA		1	TD
OPPONENT	No	Yds	Avg	Lg	TD	OPPONENT	No	Yds	Avg	Lg	TD	OPPONENT	No	Yds	Avg	Lg	TD
at TN - 9/11*	0	0	0.0	0	0	at TN - 9/11			WITH TE			at TN - 9/11	0	0	0.0	0	0
vs. GB - 9/18*	2	7	3.5	7	0	vs. GB - 9/18			WITH TE			vs. GB - 9/18	1	11	11.0	11	0
at CAR - 9/25			IRED RES			at CAR - 9/25*			VACTIVE			at CAR - 9/25*	1	4	4.0	4	0
vs. NYG - 10/3			JRED RES			vs. NYG - 10/3			NACTIVE			vs. NYG - 10/3	2	12	6.0	7	0
vs. HOU 10/9			IRED RES			vs. HOU 10/9			NACTIVE			vs. HOU 10/9	3	46	15.3	23	0
at PHI - 10/23		INJU	IRED RES	ERVE		at PHI - 10/23	1	2	2.0	2	0	at PHI - 10/23*	6	25	4.2	7	0
at CHI - 10/31		-	-	-	-	at CHI - 10/31		-	-	-	-	at CHI - 10/31		-	-	-	-
vs. DET - 11/8	-	-	-	-	-	vs. DET - 11/8	-	-	-	-	-	vs. DET - 11/8	-	-	-	-	-
at WAS - 11/13	-	-	-	-	-	at WAS - 11/13	_	-	-	-	-	at WAS - 11/13	-	-	-	-	-
vs. CAR - 11/20	-	-	-	-	-	vs. CAR - 11/20	-		-		-	vs. CAR - 11/20	-	-		-	
at DET - 11/24	-	-	-	-	-	at DET - 11/24	-	-	-	-	-	at DET - 11/24	-	-	-	-	-
vs. DAL - 12/1	-	-	-	-	-	vs. DAL - 12/1	-	-	-	-	-	vs. DAL - 12/1	-	-	-	-	-
at JAX - 12/11	-	-	-	-	-	at JAX - 12/11	-	-	-	-	-	at JAX - 12/11	-	-	-	-	-
vs. IND - 12/18	-	-	-	-		vs. IND - 12/18	-	-	-	-	-	vs. IND - 12/18	-	-	-	-	-
at GB - 12/24	-	-	-	-	-	at GB - 12/24	-	-	-	-		at GB - 12/24	-	-	-	-	-
vs. CHI - 1/1/17		-	-	-		vs. CHI - 1/1/17		-	-	-		vs. CHI - 1/1/17		-	-	-	-
2016 TOTALS	2	7	3.5	7	0	2016 TOTALS	1	2	2.0	6	0	2016 TOTALS	13	98	7.5	23	0
CAREER	240	1,944	8.1	63	5	CAREER	69	435	6.3	29	1	CAREER	82	557	6.8	41	1
J/ 11 \L_L  \	0	1,544	0.1	50	9	O/ 11 \L_  \	00	100	5.0		'	O/ 11 \L_  \	52	001	0.0		

# **GAME-BY-GAME RECEIVING STATISTICS**

98

1021

10.4

79t

CAREER

U	
	3
<b>y</b> -	

																8	
	48 · Z	ACH LIN	E · FB			82	· KYLE I	RUDOLP	H · TE			83	· MyCOL	E PRUIT	T· TE		
OPPONENT	No	Yds	Avg	Lg	TD	OPPONENT	No	Yds	Avg	Lg	TD	OPPONENT	No	Yds	Avg	Lg	TD
at TN - 9/11*	0	0	0.0	0	0	at TN - 9/11*	4	65	16.3	21	0	at TN - 9/11		IN	IACTIVE		
vs. GB - 9/18	0	0	0.0	0	0	vs. GB - 9/18*	3	31	10.3	19	1	vs. GB - 9/18		IN	IACTIVE		
at CAR - 9/25	0	0	0.0	0	0	at CAR - 9/25*	7	70	10.0	18	1	at CAR - 9/25		IN	IACTIVE		
vs. NYG - 10/3*	0	0	0.0	0	0	vs. NYG - 10/3*	5	55	11.0	16	1	vs. NYG - 10/3	1	7	7.0	7	0
vs. HOU 10/9	0	0	0.0	0	0	vs. HOU 10/9*	2	15	7.5	14	0	vs. HOU 10/9	0	0	0.0	0	0
at PHI - 10/23	0	0	0.0	0	0	at PHI - 10/23*	5	55	11.0	22	0	at PHI - 10/23		IN	IACTIVE		
at CHI - 10/31	-	-	-	-	-	at CHI - 10/31	-	-	-	-	-	at CHI - 10/31	-	-	-	-	-
vs. DET - 11/8	-	-	-	-	-	vs. DET - 11/8	-	-	-	-	-	vs. DET - 11/8	-	-	-	-	-
at WAS - 11/13	-	-	-	-	-	at WAS - 11/13	-	-	-	-	-	at WAS - 11/13	-	-	-	-	-
vs. CAR - 11/20	-	-	-	-	-	vs. CAR - 11/20	-	-	-	-	-	vs. CAR - 11/20	-	-	-	-	-
at DET - 11/24	-	-	-	-	-	at DET - 11/24	-	-	-	-	-	at DET - 11/24	-	-	-	-	-
vs. DAL - 12/1	-	-	-	-	-	vs. DAL - 12/1	-	-	-	-	-	vs. DAL - 12/1	-	-	-	-	-
at JAX - 12/11	-	-	-	-	-	at JAX - 12/11	-	-	-	-	-	at JAX - 12/11	-	-	-	-	-
vs. IND - 12/18	-	-	-	-	-	vs. IND - 12/18	-	-	-	-	-	vs. IND - 12/18	-	-	-	-	-
at GB - 12/24		-	-	-	-	at GB - 12/24		-	-	-	-	at GB - 12/24		-	-	-	-
vs. CHI - 1/1/17	-	-	-	-	-	vs. CHI - 1/1/17	-	-	-	-	-	vs. CHI - 1/1/17	-	-	-	-	-
2016 TOTALS	0	0	0.0	0	0	2016 TOTALS	26	291	11.2	22	3	2016 TOTALS	1	7	7.0	7	0
CAREER	7	103	14.7	49	1	CAREER	208	2,072	10.0	47t	25	CAREER	11	96	8.7	13	0
04 66			TTERCO	N 14/D		0.5	DUETT						DAVID	MODEA			
	RDARRE No	Yds			TD		No	<b>FELLISO</b> Yds		١٨	TD		• DAVID No	Yds		١۵	TD
OPPONENT	1	1 us	Avg 6.0	Lg 6	0	OPPONENT	0	0	Avg 0.0	Lg 0	0	OPPONENT	0	1 us	Avg 0.0	Lg 0	0
at TN - 9/11	0	0	0.0	0		at TN - 9/11	0	0	0.0	0	0	at TN - 9/11	0	0	0.0	0	0
vs. GB - 9/18	1	8	8.0	8		vs. GB - 9/18	1	18	18.0	18	0	vs. GB - 9/18	0	0	0.0	0	0
at CAR - 9/25*	5	38	7.6	21		at CAR - 9/25*	1	2	2.0	2	0	at CAR - 9/25			IACTIVE		
vs. NYG - 10/3	4	39	9.8	15	1	vs. NYG - 10/3*	'		IACTIVE			vs. NYG - 10/3			IACTIVE		
vs. HOU 10/9* at PHI - 10/23*	7	67	9.6	15	<u>·</u>	vs. HOU 10/9 at PHI - 10/23		0	0.0	0	0	vs. HOU 10/9 at PHI - 10/23	0	0	0.0	0	0
at CHI - 10/23	-	-	-	-	<u>:</u> _	at CHI - 10/23	-	-	-	-		at CHI - 10/23	-	-	-		
vs. DET - 11/8	_	-	-	-	_	vs. DET - 11/8		-	-	-	_	vs. DET - 11/8		-	-	-	-
at WAS - 11/13	-	-	-	-	-	at WAS - 11/13	-	-	-	-	-	at WAS - 11/13	-	-	-	-	-
vs. CAR - 11/20		-	-	-	-	vs. CAR - 11/20	-	-	-	-	-	vs. CAR - 11/20	-	-	-	-	-
at DET - 11/24	-	-	-	-	-	at DET - 11/24	-	-	-	-	-	at DET - 11/24	-	-	-	-	-
vs. DAL - 12/1	-	-	-	-	-	vs. DAL - 12/1	-	-	-	-	-	vs. DAL - 12/1	-	-	-	-	-
at JAX - 12/11	-	-	-	-	-	at JAX - 12/11	-	-	-	-	-	at JAX - 12/11	-	-	-	-	-
vs. IND - 12/18	-	-	-	-	-	vs. IND - 12/18	-	-	-	-	-	vs. IND - 12/18	-	-	-	-	-
at GB - 12/24	-	-	-	-	-	at GB - 12/24	-	-	-	-	-	at GB - 12/24	-	-	-	-	-
vs. CHI - 1/1/17	-	-	-	-	-	vs. CHI - 1/1/17	-	-	-	-	-	vs. CHI - 1/1/17	-	-	-	-	-
2016 TOTALS	18	158	8.8	21	2	2016 TOTALS	2	20	10.0	18	0	2016 TOTALS	0	0	0.0	0	0



478

10.9

41

CAREER

CAREER

0.0

# **GAME-BY-GAME SPECIAL TEAMS STATISTICS**



		FTI	
 	•		 

	11 · LAQ	UON TRE	ADWELL .	WR			84	1 · CORDA	RRELLE P	ATTERSON	·WR		
OPPONENT	No	Yds	Avg	FC	Lg	TD	OPPONENT	No	Yds	Avg	FC	Lg	TD
at TN - 9/11	0	0	0.0	0	0	0	at TN - 9/11	1	61	61.0	0	61	0
vs. GB - 9/18	0	0	0.0	0	0	0	vs. GB - 9/18	2	62	31.0	0	37	0
at CAR - 9/25*	0	0	0.0	0	0	0	at CAR - 9/25*	2	40	20.0	0	25	0
vs. NYG - 10/3	1	0	0.0	0	0	0	vs. NYG - 10/3	1	29	29.0	0	29	0
vs. HOU 10/9	0	0	0.0	0	0	0	vs. HOU 10/9*	1	17	17.0	0	17	0
at PHI - 10/23	0	0	0.0	0	0	0	at PHI - 10/23*	0	0	0.0	0	0	0
at CHI - 10/31	-	-	-	-	-	-	at CHI - 10/31	-	-	-	-	-	-
vs. DET - 11/8	-	-	-	-	-	-	vs. DET - 11/8	-	-	-	-	-	-
at WAS - 11/13	-	-	-	-	-	-	at WAS - 11/13	-	-	-	-	-	-
vs. CAR - 11/20	-	-	-	-	-	-	vs. CAR - 11/20	-	-	-	-	-	-
at DET - 11/24	-	-	-	-	-	-	at DET - 11/24	-	-	-	-	-	-
vs. DAL - 12/1	-	-	-	-	-	-	vs. DAL - 12/1	-	-	-	-	-	-
at JAX - 12/11	-	-	-	-	-	-	at JAX - 12/11	-	-	-	-	-	-
vs. IND - 12/18	-	-	-	-	-	-	vs. IND - 12/18	-	-	-	-	-	-
at GB - 12/24	-	-	-	-	-	-	at GB - 12/24	-	-	-	-	-	-
vs. CHI - 1/1/17	-	-	-	-	-	-	vs. CHI - 1/1/17	-	-	-	-	-	-
2016 TOTALS	1	0	0.0	0	0	0	2016 TOTALS	7	209	29.9	0	61	0
CAREER	1	0	0.0	0	0	0	CAREER	116	3492	30.1	0	109t	4

:	35 · MA	RCUS SI	IERELS · (	В		
OPPONENT	No	Yds	Avg	FC	Lg	TD
at TN - 9/11	0	0	0.0	0	0	0
vs. GB - 9/18	0	0	0.0	0	0	0
at CAR - 9/25	1	18	18.0	0	18	0
vs. NYG - 10/3	0	0	0.0	0	0	0
vs. HOU 10/9	1	17	17.0	0	17	0
at PHI - 10/23	0	0	0.0	0	0	0
at CHI - 10/31	-	-	-	-	-	-
vs. DET - 11/8	-	-	-	-	-	-
at WAS - 11/13	-	-	-	-	-	-
vs. CAR - 11/20	-	-	-	-	-	-
at DET - 11/24	-	-	-	-	-	-
vs. DAL - 12/1	-	-	-	-	-	-
at JAX - 12/11	-	-	-	-	-	-
vs. IND - 12/18	-	-	-	-	-	-
vs. CB - 12/24	-	-	-	-	-	-
at CHI - 1/1/17	-	-	-	-	-	-
2016 TOTALS	2	35	17.5	0	18	0
0.10550	40			_	70	

#### 12 · CHARLES JOHNSON · WR

OPPONENT	No	Yds	Avg	FC	Lg	TD
at TN - 9/11	0	0	0.0	0	0	0
vs. GB - 9/18	0	0	0.0	0	0	0
at CAR - 9/25*	0	0	0.0	0	0	0
vs. NYG - 10/3	0	0	0.0	0	0	0
vs. HOU 10/9	1	16	16.0	0	16	0
at PHI - 10/23	0	0	0.0	0	0	0
at CHI - 10/31	-	-	-	-	-	-
vs. DET - 11/8	-	-	-	-	-	-
at WAS - 11/13	-	-	-	-	-	-
vs. CAR - 11/20	-	-	-	-	-	-
at DET - 11/24	-	-	-	-	-	-
vs. DAL - 12/1	-	-	-	-	-	-
at JAX - 12/11	-	-	-	-	-	-
vs. IND - 12/18	-	-	-	-	-	-
at GB - 12/24	-	-	-	-	-	-
vs. CHI - 1/1/17	-	-	-	-	-	-
2016 TOTALS	1	16	16.0	0	16	0
CAREER	1	16	16.0	0	16	0

#### **PUNT RETURNS**

#### 35 · MARCUS SHERELS · CB

OPPONENT	No	Yds	Avg	FC	Lg	TD
at TN - 9/11	3	10	3.3	1	12	0
vs. GB - 9/18	0	0	0.0	3	0	0
at CAR - 9/25	2	58	29.0	1	54t	1
vs. NYG - 10/3	2	13	6.5	1	8	0
vs. HOU 10/9	4	100	25.0	1	79t	1
at PHI - 10/23	2	9	4.5	1	9	0
at CHI - 10/31	-	-	-	-	-	-
vs. DET - 11/8	-	-	-	-	-	-
at WAS - 11/13	-	-	-	-	-	-
vs. CAR - 11/20	-	-	-	-	-	_
at DET - 11/24	-	-	-	-	-	
vs. DAL - 12/1	-	-	-	-	-	-
at JAX - 12/11	-	-	-	-	-	-
vs. IND - 12/18	-	-	-	-	-	
at GB - 12/24	-	-	-	-	-	
vs. CHI - 1/1/17	-	-	-	-	-	
2016 TOTALS	13	190	14.6	8	79t	2
CAREER	161	1,697	10.5	123	86t	5

## **GAME-BY-GAME SPECIAL TEAMS STATISTICS**



#### **PUNTS**

#### 18 · JEFF LOCKE · P

OPPONENT	No	Yds	Avg	Ret.	Ret. Yds.	Net Yds.	Net Avg.	TB	120	LG	BL
at TN - 9/11	3	113	37.7	1	14	99	33.0	0	1	51	0
vs. GB - 9/18	7	273	39.0	1	2	271	39.0	0	5	50	0
at CAR - 9/25	7	339	48.4	2	0	319	45.6	1	3	62	0
vs. NYG - 10/3	6	264	44.0	1	0	244	40.7	1	3	53	0
vs. HOU 10/9	5	231	46.2	3	47	184	36.8	0	1	55	0
at PHI - 10/23	4	181	46.2	0	0	181	45.3	0	2	50	0
at CHI - 10/31	_	-	-	-	-	-	-	-	-	-	-
vs. DET - 11/8	-	-	-	-	-	-	-	-	-	-	-
at WAS - 11/13		-	-	-	-	-	-	-	-	-	-
vs. CAR - 11/20	-	-	-	-	-	-	-	-	-	-	-
at DET - 11/24		-	-	-	-	-	-	-	-	-	-
vs. DAL - 12/1	-	-	-	-	-	-	-	-	-	-	-
at JAX - 12/11		-	-	-	-	-	-	-	-	-	-
vs. IND - 12/18	-	-	-	-	-	-	-	-	-	-	-
at GB - 12/24		-	-	-	-	-	-	-	-	-	-
vs. CHI - 1/1/17	-	-	-	-	-	-	-	-	-	-	-
2016 TOTALS	32	1,401	43.8	8	63	1,298	40.6	2	15	62	0
CAREER	248	10,781	43.5	111	788	9,693	39.1	16	82	65	1

#### KICKING

#### 3 · BLAIR WALSH · K

	1-	19	20	-29	30	-39	40	-49	50	)+	F	Gs	FG	PA	λTs
OPPONENT	M	Α	М	Α	M	Α	М	Α	М	Α	М	Α	Pct	M	Α
at TN - 9/11	0	0	0	0	2	3	1	1	1	2	4	6	66.7%	1	2
vs. GB - 9/18	0	0	0	0	0	0	1	1	0	0	1	1	100.0%	2	2
at CAR - 9/25	0	0	1	1	1	1	0	0	0	0	2	2	100.0%	0	1
vs. NYG - 10/3	0	0	0	0	0	0	1	2	0	0	1	2	50.0%	3	3
vs. HOU 10/9	1	1	0	0	0	0	0	0	0	0	1	1	100.0%	4	4
at PHI - 10/23	0	0	0	0	0	0	1	1	0	0	1	1	100.0%	1	1
at CHI - 10/31	_	-	-	-	-	-	-	-	-	-	-	-	-	-	
vs. DET - 11/8	-	-	-	-	-	-	-	-	-	-	-	-	-	-	-
at WAS - 11/13	_	-	-	-	-	-	-	-	-	-	-	-	-	-	
vs. CAR - 11/20	-	-	-	-	-	-	-	-	-	-	-	-	-	-	
at DET - 11/24	_	-	-	-	-	-	-	-	-	-	-	-	-	-	-
vs. DAL - 12/1	-	-	-	-	-	-	-	-	-	-	-	-	-	-	
at JAX - 12/11	_	-	-	-	-	-	-	-	-	-	-	-	-	-	
vs. IND - 12/18	-	-	-	-	-	-	-	-	-	-	-	-	-	-	-
at GB - 12/24	_	-	-	-	-	-	-	-	-	-	-	-	-	-	
vs. CHI - 1/1/17	-	-	_	-	-	-	-	-	-	-	_	-	_	-	-
2016 TOTALS	1	1	1	1	3	4	4	5	1	2	10	13	76.9%	11	13
CAREER	3	3	31	32	44	50	29	36	24	34	131	155	84.5%	152	159

# **GAME-BY-GAME DEFENSIVE STATISTICS**



	20	. маг	KENSIE	ΔΙΕΧΔΝ	NFD · CI	R					22 - 1	4ADDIS	ON SMIT	H - S					23	. TFD	ENCE N	IFWM/	N - C	R		
OPPONENT	U	A		TFL SI			FR IN	T PD	OPPONENT	U	Α.		TFL S		FF	FRII	NT PD	OPPONENT	U	A	T   TI				FR IN	T PD
at TN - 9/11	0	0	0 1	0 0.			0 0		at TN - 9/11*	6	3	9	1 0		0		0 1	at TN - 9/11*	6	1	7 (				0 0	
vs. GB - 9/18	0	0	0	0 0.			0 0		vs. GB - 9/18*	5	3	8	0 0		0		0 0	vs. GB - 9/18*	2	1	3 (				0 0	
at CAR - 9/25	0	1	1	0 0.	0 0	0	0 0	0	at CAR - 9/25*	6	0	6	1 1	0 1	0	1	0 0	at CAR - 9/25*	4	1	5 (	0.0	0	0	0 1	1
vs. NYG - 10/3	0	0	0	0 0.			0 0		vs. NYG - 10/3*	6	3	9	0 0		0		0 0	vs. NYG - 10/3*	3	1	4 (				0 0	
vs. HOU 10/9	_1_	0	1	0 0.			0 0		vs. HOU 10/9*	5	3	8	0 0		0		0 1	vs. HOU 10/9*	0	0	0 (				0 0	
at PHI - 10/23	0	0	0	0 0.			0 0		at PHI - 10/23*	4	7	11	0 0		0		0 0	at PHI - 10/23*	1	0	1 (				0 0	
at CHI - 10/31		-	-		-				at CHI - 10/31	_	-	-	-	-	-	-	<del></del>	at CHI - 10/31		-	-	-				-
vs. DET - 11/8 at WAS - 11/13									vs. DET - 11/8 at WAS - 11/13				-					vs. DET - 11/8 at WAS - 11/13		-						
vs. CAR - 11/20	_	-	_		_	-			vs. CAR - 11/20	_	-	_	-	_	-	-		vs. CAR - 11/20		-	_	_		-		-
at DET - 11/24	-	_	-		-	-			at DET - 11/24	-	-	-	-	_	-	-		at DET - 11/24	-	-			-	-		-
vs. DAL - 12/1		-	-		-	-			vs. DAL - 12/1	_	-	-	-	-	-	-		vs. DAL - 12/1		-			-	-		-
at JAX - 12/11	-	-	-		-	-		-	at JAX - 12/11	-	-	-	-	-	-	-		at JAX - 12/11	-	-		-	-	-		-
vs. IND - 12/18	-	-	-		-	-		-	vs. IND - 12/18	-	-	-		-	-	-		vs. IND - 12/18	-	-		-	-	-		-
at GB - 12/24		-	-		-	-		-	at GB - 12/24		-	-	-	-	-	-		at GB - 12/24		-		-	-	-		-
vs. CHI - 1/1/17			-		-	-			vs. CHI - 1/1/17	-	-	-		-	-	-		vs. CHI - 1/1/17	-	-		-	-	-		
2016 TOTALS	1	1	2	0 0.			0 0		2016 TOTALS	32	19	51	2 1		0		0 2	2016 TOTALS	16	4	20 (				0 1	
CAREER	1	1	2	0 0.	0 0	0	0   0	1	CAREER	299	154	453	13 6	5 15	4	4   1	2 29	CAREER	696	186	882 2	5 2.0	0	8	11   41	188
	24	1 · CΔΙ	TAIN M	INNERI	VN · CB						26 ·	TRAF V	VAYNES	· CB						7 · ΙΔ	YRON	KEARS	F · S			
OPPONENT	U	Α Α		TFL SI		FF I	FR IN	T PD	OPPONENT	U	A				LEE	FR	NT PD	OPPONENT	u.	Α Α	Т			4 FE	FR INT	T PD
at TN - 9/11	1	1	2	0 0.			0 0		at TN - 9/11*	11	1	12	1 0		0		0 2	at TN - 9/11	0	0	0 0				0 0	
vs. GB - 9/18*	2	3	5	1 0.			0 0		vs. GB - 9/18*	3	2	5	0 0		0		1 2	vs. GB - 9/18	0	0	0 (				0 0	
at CAR - 9/25*	3	3	6	0 0.			0 0		at CAR - 9/25	6	0	6	0 0		0		1 1	at CAR - 9/25	0	0	0 (				0 0	
vs. NYG - 10/3*	7	1	8	0 0.			0 0		vs. NYG - 10/3	0	0	0	0 0		0		0 1	vs. NYG - 10/3	0	0	0 (				0 0	
vs. HOU 10/9	5	1	6	1 0.			0 0		vs. HOU 10/9	0	0	0	0 0		0		0 0	vs. HOU 10/9	0	0	0 (				0 0	
at PHI - 10/23	1	0	1	0 0.	0 0	0	0 0	0	at PHI - 10/23	2	0	2	0 0	0 0	0	0	0 0	at PHI - 10/23	1	5	6 (	0.0	0	0	0 0	0
at CHI - 10/31		-	-		-	-		-	at CHI - 10/31		-	-	-	-	-	-		at CHI - 10/31		-		-	-	-		-
vs. DET - 11/8	-	-	-		-	-			vs. DET - 11/8	-	-	-	-	-	-	-		vs. DET - 11/8	-	-		-	-	-		-
at WAS - 11/13		-	-		-	-			at WAS - 11/13	_	-	-	-	-	-	-	<del></del>	at WAS - 11/13		-		-	-			-
vs. CAR - 11/20 at DET - 11/24									vs. CAR - 11/20 at DET - 11/24			-	-					vs. CAR - 11/20 at DET - 11/24		-	-					
vs. DAL - 12/1									vs. DAL - 12/1	_						_		vs. DAL - 12/1								
at JAX - 12/11	-	-	-		_	-			at JAX - 12/11	-	-	-	-		-	-		at JAX - 12/11	-	-				-		-
vs. IND - 12/18	-	-	-		-	-			vs. IND - 12/18	-	-	-	-	-	-	-		vs. IND - 12/18	-	-		-	-	-		-
at GB - 12/24	-	-	-		-	-		-	at GB - 12/24	-	-	-	-	-	-	-		at GB - 12/24	-	-		-	-	-		-
vs. CHI - 1/1/17	-	-	-		-	-		-	vs. CHI - 1/1/17	-	-	-	-	-		-		vs. CHI - 1/1/17	-	-			-	-		-
2016 TOTALS	19	9	28	2 0.			0 0		2016 TOTALS	22	3	25	1 0		0		2 6	2016 TOTALS	1	5	6 (				0 0	
CAREER	344	106	450	7 6.	5 6	5	6   11	1 54	CAREER	36	8	44	1 0	0 0	0	0	2 11	CAREER	1	5	6 (	0.0	0	0	0 0	0
		29 -	YΔVIFD I	HODES	· CB						34 - 4	NDDEV	V SENDE	ın · s					35	. ма	DCIIS S	HEDEI	S - CB	ı		
OPPONENT	U		XAVIER I			lee i	FR l IN	T PD	OPPONENT	U			V SENDE		l ee	FR	NT PD	OPPONENT			RCUS S				FR I INT	T PD
OPPONENT	U	<b>29</b> · 1		TFL SI	( QH	FF I	FR   IN	T PD	OPPONENT	U 3	Α	T	TFL S	K QH			NT PD	OPPONENT	U	Α	T   T	L Sk	( QH	H FF	FR INT	
at TN - 9/11	U				C QH	FF I	FR   IN	T PD	at TN - 9/11*	U 3 8				К QН 0 0	FF 0 0	1	NT PD 0 0 0 0	at TN - 9/11				EL SK 0.0	( QF ) 0	H FF 0	FR   INT 0 0 0	0
	U 0			TFL SI	C QH TIVE		FR   IN			3	A 2	T   5	TFL S	K QH 0 0	0	1	0 0		U 0	A 0	T   TI	L SK 0 0.0 0 0.0	QH 0 0	0 0	0 0	0
at TN - 9/11 vs. GB - 9/18		A	Т	TFL SI INAC INAC 0 0.0	C QH FIVE FIVE 0 0	0	0 0	1 1	at TN - 9/11* vs. GB - 9/18*	<u>3</u> 8	A 2 3	T 5 11	TFL S 0 0 0 0 0 0 0 0	K QH 0 0 0 0 0 0	0	1 0	0 0	at TN - 9/11 vs. GB - 9/18	0 0	A 0 0	T   TI	0.0 0.0 0.0 0.0 0.0 0.0	QH 0 0 0 0 0 0	0 0 0 0	0 0 0 0 0 0 0 0	0 0 1 0
at TN - 9/11 vs. GB - 9/18 at CAR - 9/25*	0	A 0	T   0	TFL SI INAC <sup>-</sup> INAC <sup>-</sup> 0 0.0 0 0.0	C QH FIVE FIVE 0 0 0 0	0 0 0	0 0 0 1 0 0	1 2	at TN - 9/11* vs. GB - 9/18* at CAR - 9/25* vs. NYG - 10/3* vs. HOU 10/9*	3 8 4 3 2	A 2 3	T 5 11 6	TFL S 0 0 0 0 0 0 0 0 0 0	K QH 0 0 0 0 0 0 0 0	0 0 0 0	1 0 0 0	0 0 0 0 0 0	at TN - 9/11 vs. GB - 9/18 at CAR - 9/25	0 0 0 0	A 0 0	T   TF   0 (0 (0 (0 (0 (0 (0 (0 (0 (0 (0 (0 (0 (	FL Sk 0 0.0 0 0.0 0 0.0 0 0.0 0 0.0	QH 0 0 0 0 0 0 0 0	0 0 0 0 0	0 0 0 0 0 0 0 0	0 0 1 0
at TN - 9/11 vs. GB - 9/18 at CAR - 9/25* vs. NVG - 10/3* vs. HOU 10/9* at PHI - 10/23*	0 2	0 0	T   0 2	TFL SI INAC INAC 0 0.0	C QH FIVE FIVE 0 0 0 0	0 0 0	0 0 0 1 0 0 0 1	2	at TN - 9/11* vs. GB - 9/18* at CAR - 9/25* vs. NYG - 10/3* vs. HOU 10/9* at PHI - 10/23*	3 8 4 3 2 0	A 2 3 2 1	T 5 11 6 4	TFL S 0 0 0 0 0 0 0 0 0 0 0 0	K QH 0 0 0 0 0 0 0 0	0 0 0	1 0 0 0	0 0 0 0 0 0 0 0 1 1 1 1	at TN - 9/11 vs. GB - 9/18 at CAR - 9/25 vs. NYG - 10/3 vs. HOU 10/9 at PHI - 10/23	0 0 0 0	A 0 0 0	T   TF   0 0 0 0 0 0 0 0 0 0 0 0 0 0 0 0 0 0	FL Sk 0 0.0 0 0.0 0 0.0 0 0.0 0 0.0 0 0.0	QH 0 0 0 0 0 0 0 0	0 0 0 0 0	0 0 0 0 0 0 0 0 0 0	0 0 1 0 0
at TN - 9/11 vs. GB - 9/18 at CAR - 9/25* vs. NYG - 10/3* vs. HOU 10/9* at PHI - 10/23* at CHI - 10/31	0 2 2	0 0 0	0 2 2	TFL SI INAC <sup>-</sup> INAC <sup>-</sup> 0 0.0 0 0.0 1 0.0	C QH FIVE FIVE 0 0 0 0	0 0 0 1	0 0 0 1 0 0 0 1	1 2	at TN - 9/11* vs. GB - 9/18* at CAR - 9/25* vs. NVG - 10/3* vs. HOU 10/9* at PHI - 10/23* at CHI - 10/31	3 8 4 3 2	A 2 3 2 1 4	T 5 11 6 4 6	TFL S 0 0 0 0 0 0 0 0 0 0 0 0	K QH 0 0 0 0 0 0 0 0 0 0 0 0	0 0 0 0 0	1 0 0 0	0 0 0 0 0 0 0 0 1 1 1 1	at TN - 9/11 vs. GB - 9/18 at CAR - 9/25 vs. NVG - 10/3 vs. HOU 10/9 at PHI - 10/23 at CHI - 10/31	0 0 0 0	A 0 0 0 0	T   TF   0 (0 (0 (0 (0 (0 (0 (0 (0 (0 (0 (0 (0 (	FL Sk 0 0.0 0 0.0 0 0.0 0 0.0 0 0.0	QH 0 0 0 0 0 0 0 0 0 0 0 0	0 0 0 0 0 0	0 0 0 0 0 0 0 0 0 0 0 0	0 0 1 0 0 0
at TN - 9/11 vs. GB - 9/18 at CAR - 9/25* vs. NVG - 10/3* vs. HOU 10/9* at PHI - 10/23* at CHI - 10/31 vs. DET - 11/8	0 2 2 4	0 0 0	0 2 2	TFL SI INAC <sup>-</sup> INAC <sup>-</sup> 0 0.0 0 0.1 1 0.1 	C QH FIVE FIVE 0 0 0 0	0 0 0 1	0 0 0 1 0 0 0 1 	1 2 1 2	at TN - 9/11* vs. GB - 9/18* at CAR - 9/25* vs. NVG - 10/3* vs. HOU 10/9* at PHI - 10/23* at CHI - 10/31 vs. DET - 11/8	3 8 4 3 2 0	A 2 3 2 1 4	T 5 11 6 4 6	TFL S 0 0 0 0 0 0 0 0 0 0 0 0 0 0 -	K QH 0 0 0 0 0 0 0 0 0 0 0 0	0 0 0 0 0	1 0 0 0	0 0 0 0 0 0 0 0 1 1 1 1 	at TN - 9/11 vs. GB - 9/18 at CAR - 9/25 vs. NYG - 10/3 vs. HOU 10/9 at PHI - 10/23 at CHI - 10/31 vs. DET - 11/8	U 0 0 0 0 0 0	A 0 0 0 0	T   TF   0 (0 (0 (0 (0 (0 (0 (0 (0 (0 (0 (0 (0 (	FL Sk 0 0.0 0 0.0 0 0.0 0 0.0 0 0.0 0 0.0	QH 0 0 0 0 0 0 0 0	0 0 0 0 0	0 0 0 0 0 0 0 0 0 0	0 0 1 0 0 0
at TN - 9/11 vs. GB - 9/18 at CAR - 9/25* vs. NVG - 10/3* vs. HOU 10/9* at CHI - 10/23* at CHI - 10/31 vs. DET - 11/8 at WAS - 11/13	0 2 2 4 -	0 0 0 0	0 2 2	TFL SI INAC <sup>-</sup> INAC <sup>-</sup> 0 0.0 0 0.1 1 0.0 	C QH FIVE FIVE 0 0 0 0 0 0 0 0 - -	0 0 0 1 -	0 0 0 1 0 0 0 1 	1 1 2 1 2	at TN - 9/11* vs. GB - 9/18* at CAR - 9/25* vs. NYG - 10/3* vs. HOU 10/9* at PHI - 10/23* at CHI - 10/31 vs. DET - 11/8 at WAS - 11/13	3 8 4 3 2 0 -	A 2 3 2 1 4 1	T   5   11   6   4   6   1	TFL S 0 0 0 0 0 0 0 0 0 0 0 0 0 0 0 0 0 0	K QH 0 0 0 0 0 0 0 0 0 0 0 0 0 0	0 0 0 0 0	1 0 0 0 0	0 0 0 0 0 0 0 0 1 1 1 1 1	at TN - 9/11 vs. GB - 9/18 at CAR - 9/25 vs. NVG - 10/3 vs. HOU 10/9 at CHI - 10/23 at CHI - 10/31 vs. DET - 11/8 at WAS - 11/13	U 0 0 0 0 0 0 0	A 0 0 0 0 0 0 0	T   TI 0 (0 0 (0 0 (0 0 (0 0 (0 	FL Sk 0 0.0 0 0 0 0.0 0 0 0 0.0 0 0 0 0.0 0 0 0 0.0 0 0 0 0.0 0 0 0 0.0 0 0 0.0 0 0 0.0 0 0 0.0 0 0 0 0.0 0 0 0.0 0 0 0 0.0	QH(QH) 0 0 0 0 0 0 0 0 0 0 0 0 0 0 0 0 0 0 0	H FF 0 0 0 0 0 0 -	0 0 0 0 0 0 0 0 0 0 0 0 	0 0 1 0 0 0 -
at TN - 9/11 vs. GB - 9/18 at CAR - 9/25* vs. NVG - 10/3* vs. HOU 10/9* at PHI - 10/23* at CHI - 10/31 vs. CAR - 11/13 vs. CAR - 11/20	0 2 2 4	0 0 0	0 2 2	TFL SI INAC <sup>-</sup> INAC <sup>-</sup> 0 0.0 0 0.1 1 0.1 	C QH FIVE FIVE 0 0 0 0 0 0 0 0 - -	0 0 0 1 -	0 0 0 1 0 0 0 1 	1 1 2 2 2	at TN - 9/11* vs. GB - 9/18* at CAR - 9/25* vs. NVC - 10/3* vs. HOU 10/9* at PHI - 10/23* at CHI - 10/31 vs. DET - 11/8 at WAS - 11/13 vs. CAR - 11/20	3 8 4 3 2 0 -	A 2 3 2 1 4	T 5 11 6 4 6	TFL S 0 0 0 0 0 0 0 0 0 0 0 0 0 0 -	K QH 0 0 0 0 0 0 0 0 0 0 0 0 0 0	0 0 0 0 0	1 0 0 0 0	0 0 0 0 0 0 0 0 1 1 1 1 	at TN - 9/11 vs. GB - 9/18 at CAR - 9/25 vs. NVG - 10/3 vs. HOU 10/9 at PHI - 10/31 vs. DET - 11/8 at WAS - 11/13 vs. CAR - 11/20	U 0 0 0 0 0 0	A 0 0 0 0	T   TF   0 (0 (0 (0 (0 (0 (0 (0 (0 (0 (0 (0 (0 (	FL Sk 0 0.0 0 0 0 0.0 0 0 0 0.0 0 0 0 0.0 0 0 0 0.0 0 0 0 0.0 0 0 0 0.0 0 0 0.0 0 0 0.0 0 0 0.0 0 0 0 0.0 0 0 0.0 0 0 0 0.0	QH 0 0 0 0 0 0 0 0 0 0 0 0	H FF 0 0 0 0 0 0 -	0 0 0 0 0 0 0 0 0 0 0 0	0 0 1 0 0 0 -
at TN - 9/11 vs. GB - 9/18 at CAR - 9/25* vs. NVG - 10/3* vs. HOU 10/9* at PHI - 10/23* at CHI - 10/31 vs. DET - 11/8 at WAS - 11/13 vs. CAR - 11/20 at DET - 11/24	0 2 2 4 -	0 0 0 0	0 2 2	TFL SI INAC <sup>-</sup> INAC <sup>-</sup> 0 0.0 0 0.1 1 0.0 	C QH FIVE FIVE 0 0 0 0 0 0 0 0 - -	0 0 0 1	0 0 0 1 0 0 0 1 	2 1 2 2	at TN - 9/11* vs. GB - 9/18* at CAR - 9/25* vs. NVG - 10/3* vs. HOU 10/9* at PHI - 10/23* at CHI - 10/31 vs. DET - 11/8 at WAS - 11/13 vs. CAR - 11/20 at DET - 11/24	3 8 4 3 2 0 -	A 2 3 2 1 4 1	T   5   11   6   4   6   1	TFL S 0 0 0 0 0 0 0 0 0 0 0 0 0 0 0 0 0 0	K QH 0 0 0 0 0 0 0 0 0 0 0 0 0 0 0 	0 0 0 0 0	1 1 0 0 0 0	0 0 0 0 0 0 0 0 1 1 1 1 1	at TN - 9/11 vs. GB - 9/18 at CAR - 9/25 vs. NYG - 10/3 vs. HOU 10/9 at PHI - 10/23 at CHI - 10/31 vs. DET - 11/8 at WAS - 11/13 vs. CAR - 11/20 at DET - 11/24	U 0 0 0 0 0 0 0	A 0 0 0 0 0 0 0	T   TI 0 (0 0 (0 0 (0 0 (0 0 (0 	FL Sk 0 0.0 0 0 0 0.0 0 0 0 0.0 0 0 0 0.0 0 0 0 0.0 0 0 0 0.0 0 0 0 0.0 0 0 0.0 0 0 0.0 0 0 0.0 0 0 0 0.0 0 0 0.0 0 0 0 0.0	QH(QH) 0 0 0 0 0 0 0 0 0 0 0 0 0 0 0 0 0 0 0	H FF 0 0 0 0 0 0 -	0 0 0 0 0 0 0 0 0 0 0 0 	0 0 1 0 0 0 -
at TN - 9/11 vs. GB - 9/18 at CAR - 9/25* vs. NVG - 10/3* vs. HOU 10/9* at PHI - 10/23* at CHI - 10/31 vs. DET - 11/8 at WAS - 11/13 vs. CAR - 11/20 at DET - 11/24 vs. DAL - 12/1	0 2 2 4 - -	0 0 0 0 - -	0 2 2	TFL SI INACT INACT 0 0.0.0 0.0.0 1 0.0.0	C QH FIVE FIVE 0 0 0 0 0 0 0 0 - -	0 0 0 1	0 0 0 1 0 0 0 1 	2 1 2 2	at TN - 9/11" vs. GB - 9/18" at CAR - 9/25" vs. NVC - 10/3" vs. HOU 10/9" at PHI - 10/23" vs. DET - 11/8 at WAS - 11/13 vs. CAR - 11/20 at DET - 11/24 vs. DAL - 12/1	3 8 4 3 2 0 -	A 2 3 2 1 4 1	T   5	TFL S 0 0 0 0 0 0 0 0 0 0 0 0 0 0 0 0 0 0	K QH 0 0 0 0 0 0 0 0 0 0 0 0 0 0 0 	0 0 0 0 0	1 1 0 0 0 0	0 0 0 0 0 0 0 0 1 1 1 1 1	at TN - 9/11 vs. GB - 9/18 at CAR - 9/25 vs. NVG - 10/3 vs. HOU 10/9 at PHI - 10/31 vs. DET - 11/8 at WAS - 11/13 vs. CAR - 11/20	U 0 0 0 0 0 0 	A 0 0 0 0 0 0 0	T   TF   0	FL Skr 0 0.0 0.0 0.0 0.0 0.0 0.0 0.0 0	( QH 0 0 0 0 0 0 0 0 0 0 0 0 0 -	H FF 0 0 0 0 0 0 -	0 0 0 0 0 0 0 0 0 0 0 0  	0 0 1 0 0 0 - -
at TN - 9/11 vs. GB - 9/18 at CAR - 9/25* vs. NVG - 10/3* vs. HOU 10/9* at PHI - 10/23* at CHI - 10/31 vs. DET - 11/8 at WAS - 11/13 vs. CAR - 11/20 at DET - 11/24	0 2 2 4 - -	0 0 0 0 - -	0 2 2	TFL SI INACT INACT 0 0.0.0 0.0.0 1 0.0.0	C QH FIVE FIVE 0 0 0 0 0 0 0 0 - -	0 0 0 1	0 0 0 1 0 0 0 1  	2 1 2 2	at TN - 9/11* vs. GB - 9/18* at CAR - 9/25* vs. NVG - 10/3* vs. HOU 10/9* at PHI - 10/23* at CHI - 10/31 vs. DET - 11/8 at WAS - 11/13 vs. CAR - 11/20 at DET - 11/24	3 8 4 3 2 0 	A 2 3 2 1 4 1	T   5	TFL S 0 0 0 0 0 0 0 0 0 0 0 0 0 0 0 0 0 0	K QH 0 0 0 0 0 0 0 0 0 0 0 0 	0 0 0 0 0	1 1 0 0 0 0 0	0 0 0 0 0 0 0 0 0 1 1 1 1 1 1	at TN - 9/11 vs. GB - 9/18 at CAR - 9/25 vs. NVG - 10/3 vs. HOU 10/9 at PHI - 10/23 at WAS - 11/18 at WAS - 11/18 vs. CAR - 11/20 at DET - 11/24 vs. DAL - 12/1	U 0 0 0 0 0 0 	A 0 0 0 0 0 0 0	T   TF   0	FL Sk# 0.00 0.00 0.00 0.00 0.00 0.00 0.00 0.	( QH 0 0 0 0 0 0 0 0 0 0 0 0 0 -	1 FF 0 0 0 0 0 0 0 0 	0 0 0 0 0 0 0 0 0 0 0 0 	0 0 1 0 0 0 0 - - -
at TN - 9/11 vs. CB - 9/18 at CAR - 9/25* vs. NVG - 10/3* vs. HOU 10/9* at PHI - 10/23* at CHI - 10/31 vs. DET - 11/8 at WAS - 11/13 vs. CAR - 11/20 at DET - 11/24 vs. DAL - 12/1 at JAX - 12/11 at JAX - 12/11 at GB - 12/24 at CB - 12/28	0 2 2 4 	0 0 0 0 - - - - - -	T   0 2 2 4	TFL SINAC" INAC" 0 0.0 0 0.0 0 1 0.0	C QH   FIVE   FI	0 0 0 1	0 0 0 1 0 0 0 1	2 1 2 2	at TN - 9/11* vs. GB - 9/18* at CAR - 9/25* vs. NVC - 10/3* vs. HOU 10/9* at PHI - 10/23* at CHI - 10/31 vs. DET - 11/8 at WAS - 11/13 vs. CAR - 11/20 at DET - 11/24 at JAX - 12/11 at JAX - 12/11 st. IND - 12/18 at GB - 12/24	3 8 4 3 2 0 	A 2 3 2 1 1 4 1	T   5   11   6   4   6   1	TFL S 0 0 0 0 0 0 0 0 0 0 0 0 0 0	K QH 0 0 0 0 0 0 0 0 0 0 0 0 0 0 	0 0 0 0 0 0 	1 1 0 0 0 0 0	0 0 0 0 0 0 0 0 1 1 1 1 	at TN - 9/11 vs. CB - 9/18 at CAR - 9/25 vs. NVC - 10/3 vs. H0U 10/9 at CHI - 10/23 at CHI - 10/23 at CHI - 10/23 vs. DET - 11/8 at WAS - 11/13 vs. CAR - 11/20 at DET - 11/24 vs. DAL - 12/1 at JAX - 12/1 vs. IND - 12/18 at GB - 12/24	U 0 0 0 0 0 0 	A 0 0 0 0 0 0 	T   TE   TE   O   O   O   O   O   O   O   O   O	FL Sk# 0.00 0.00 0.00 0.00 0.00 0.00 0.00 0.	C QH 0 0 0 0 0 0 0 0 0 0 0 0 0 -	1 FF 0 0 0 0 0 0 0 -  	0 0 0 0 0 0 0 0 0 0 0 0 	0 0 1 0 0 0 - - - - -
at TN - 9/11 vs. GB - 9/18 at CAR - 9/25* vs. NVG - 10/3* vs. HOU 10/9* at PHI - 10/23* at CHI - 10/31 vs. DET - 11/8 at WAS - 11/120 at DET - 11/24 vs. CAR - 11/20 at JAX - 12/11 vs. IND - 12/18 at GB - 12/24 vs. CHI - 11/177	0 2 2 4 	0 0 0 0 - - - - - -	T   0   2   2   4	TFL SINACT INACT 0 0.0.1	C QH FIVE D 0 0 D 0 0 D 0 0 	0 0 0 1	0 0 0 1 0 0 0 1	2 1 2 2	at TN - 9/11* vs. GB - 9/18* at CAR - 9/25* vs. NYG - 10/3* vs. HOU 10/9* at CHI - 10/31 vs. DET - 11/8 at WAS - 11/120 at DET - 11/20 cs. CAR - 11/20 at DET - 11/20 at DET - 11/24 vs. IND - 12/18 vs. IND - 12/18 vs. IND - 12/18 vs. CHI - 11/17/17	3 8 4 3 2 0 	A 2 3 2 1 4 4 1	T   5   11   6   4   6   1	TFL S 0 0 0 0 0 0 0 0 0 0 0 0 0 0 0 0 0 0	K QH 0 0 0 0 0 0 0 0 0 0 0 0 0 0 - - - - -	0 0 0 0 0 0	1 0 0 0 0 0	0 0 0 0 0 0 0 0 0 1 1 1 1 1 1 1 1 1 1 1	at TN - 9/TI vs. GB - 9/18 at CAR - 9/25 vs. NVG - 10/3 vs. H00 10/9 at CHI - 10/31 vs. DET - 11/8 at WAS - 11/13 vs. CAR - 11/20 at DET - 11/24 vs. DAL - 12/11 vs. IND - 12/18 vs. IND - 12/18 vs. IND - 12/14 vs. IND - 12/14 vs. CHI - 11/17/17	U 0 0 0 0 0 0 - - - - - - - - -	A 0 0 0 0 0 0 - - - - -	T   TF   0	FL Sk#	C QH 0 0 0 0 0 0 0 0 0 0 0 0 0 0 0 - - - -	1 FF 0 0 0 0 0 0 0	0 0 0 0 0 0 0 0 0 0 0 0      	0 0 1 0 0 0 - - - - - - -
at TN - 9/11 vs. GB - 9/18 at CAR - 9/25* vs. NVG - 10/3* vs. HOU 10/9* at CHI - 10/31 at CHI - 10/31 vs. DET - 11/8 at WAS - 11/13 vs. CAR - 11/20 at DET - 11/24 vs. DAL - 12/1 at JAX - 12/11 at JAX - 12/11 cs. IND - 12/18 at GB - 12/24 vs. CHI - 11/17 ZO16 TOTALS	0 2 2 4 	A 0 0 0 0 0 0 0	T   0   2   2   4   8	TFL SINACT INACT INACT O 0.0.0 0.0.0 0.0.0 0.0.0 0.0.0 0.0.0 0.0.0 0.0	C QH FIVE D 0 0 D 0 0 D 0 0 	0 0 0 1 1 1	0 0 0 0 1 0 0 1	1 1 2 2 2 2 2 2 2 2 2 2 2 2 2 2 2 2 2 2	at TN - 9/11* vs. Gb - 9/18* at CAR - 9/25* vs. NVC - 10/2* vs. NVC - 10/2* vs. HUU 10/9* at PHI - 10/23* at CHI - 10/31 vs. DET - 11/8 at WAS - 11/13 vs. CAR - 11/20 at DET - 11/24 vs. DAL - 12/1 at JAX - 12/11 at JAX - 12/11 at GB - 11/2/4 vs. IND - 12/18 at GB - 11/2/4 vs. CHI - 1/1/17 2016 TOTALLS	3 8 4 3 2 0 	A 2 3 2 1 4 1 13	T   5   11   6   4   6   1	TFL S 0 0 0 0 0 0 0 0 0 0 0 0 0 0 0 0 0 0	K QH 0 0 0 0 0 0 0 0 0 0 0 0 0 0 - - - - - 0 0 0	0 0 0 0 0 0 	1 1 0 0 0 0 0	0 0 0 0 0 0 0 0 0 0 1 1 1 1 1	at TN - 9/TI vs. CB - 9/18 at CAR - 9/25 vs. NVC - 10/3 vs. HOU 10/9 at PHI - 10/23 at CHI - 10/31 vs. DET - 11/8 vs. CAR - 11/20 vs. DAL - 12/1 at DAL - 12/1 at DAL - 12/1 at CB - 12/24 vs. IND - 12/18 at CB - 12/24 vs. CHI - 11/17	U 0 0 0 0 0 0 	A 0 0 0 0 0 0 - - - - - - 0	T   TI   O   O   O   O   O   O   O   O   O	FL Sk#	QHO (QQ) (QQ) (QQ) (QQ) (QQ) (QQ) (QQ) (QQ	FF	0 0 0 0 0 0 0 0 0 0 0 0                      	0 0 1 0 0 0 - - - - - - - - 1
at TN - 9/11 vs. GB - 9/18 at CAR - 9/25* vs. NVG - 10/3* vs. H0U 10/9* at CHI - 10/23* at CHI - 10/31 vs. DET - 11/8 at WAS - 11/120 at DET - 11/2 at DET -	0 2 2 4 	0 0 0 0 - - - - - -	T   0   2   2   4   8	TFL SINACT INACT 0 0.0.1	C QH FIVE D 0 0 D 0 0 D 0 0 	0 0 0 1 1 1	0 0 0 1 0 0 0 1	1 1 2 2 2 2 2 2 2 2 2 2 2 2 2 2 2 2 2 2	at TN - 9/11* vs. GB - 9/18* at CAR - 9/25* vs. NYG - 10/3* vs. HOU 10/9* at CHI - 10/31 vs. DET - 11/8 at WAS - 11/120 at DET - 11/20 cs. CAR - 11/20 at DET - 11/20 at DET - 11/24 vs. IND - 12/18 vs. IND - 12/18 vs. IND - 12/18 vs. CHI - 11/17/17	3 8 4 3 2 0 	A 2 3 2 1 4 1 13	T   5   11   6   4   6   1	TFL S 0 0 0 0 0 0 0 0 0 0 0 0 0 0 0 0 0 0	K QH 0 0 0 0 0 0 0 0 0 0 0 0 0 0 - - - - - 0 0 0	0 0 0 0 0 0	1 1 0 0 0 0 0	0 0 0 0 0 0 0 0 0 1 1 1 1 1 1 1 1 1 1 1	at TN - 9/TI vs. GB - 9/18 at CAR - 9/25 vs. NVG - 10/3 vs. H00 10/9 at CHI - 10/31 vs. DET - 11/8 at WAS - 11/13 vs. CAR - 11/20 at DET - 11/24 vs. DAL - 12/11 vs. IND - 12/18 vs. IND - 12/18 vs. IND - 12/14 vs. IND - 12/14 vs. CHI - 11/17/17	U 0 0 0 0 0 0 - - - - - - - - -	A 0 0 0 0 0 0 - - - - - - 0	T   TF   0	FL Sk#	QH: (C) QH: (C	FF	0 0 0 0 0 0 0 0 0 0 0 0      	0 0 1 0 0 0 - - - - - - - - 1
at TN - 9/11 vs. GB - 9/18 at CAR - 9/25* vs. NVG - 10/3* vs. HOU 10/9* at PHI - 10/23* at CHI - 10/31 vs. DET - 11/8 at WAS - 11/13 vs. CAR - 11/20 at DET - 11/24 vs. DAL - 12/1 at JAX - 12/11 vs. IND - 12/18 at GB - 12/24 vs. IND - 12/18 at GB - 12/24 vs. IND - 12/18	0 2 2 4 	0 0 0 0 - - - - - - - - - - - 0 0 -	T   0   2   2   4     8   190	TFL SI INACT	C QH FIVE FIVE 0 0 0 0 0 0 0 0 0 	0 0 0 1 1 1	0 0 0 0 1 0 0 1	1 1 2 2 2 2 2 2 2 2 2 2 2 2 2 2 2 2 2 2	at TN - 9/11* vs. Gb - 9/18* at CAR - 9/25* vs. NVC - 10/2* vs. NVC - 10/2* vs. HUU 10/9* at PHI - 10/23* at CHI - 10/31 vs. DET - 11/8 at WAS - 11/13 vs. CAR - 11/20 at DET - 11/24 vs. DAL - 12/1 at JAX - 12/11 at JAX - 12/11 at GB - 11/2/4 vs. IND - 12/18 at GB - 11/2/4 vs. CHI - 1/1/17 2016 TOTALLS	3 8 4 3 2 0 	A 2 3 2 1 1 4 1 13 99	T   5   111   6   4   6   1	TFL S 0 0 0 0 0 0 0 0 0 0 0 0	K QH 0 0 0 0 0 0 0 0 0 0 0 0 0 0 	0 0 0 0 0 0 	1 1 0 0 0 0 0	0 0 0 0 0 0 0 0 0 0 1 1 1 1 1	at TN - 9/TI vs. CB - 9/18 at CAR - 9/25 vs. NVC - 10/3 vs. HOU 10/9 at PHI - 10/23 at CHI - 10/31 vs. DET - 11/8 vs. CAR - 11/20 vs. DAL - 12/1 at DAL - 12/1 at DAL - 12/1 at CB - 12/24 vs. IND - 12/18 at CB - 12/24 vs. CHI - 11/17	U 0 0 0 0 0 0 	A 0 0 0 0 0 0 - - - - - - - - - - - - -	T   TF   0	FL Sk 0.00 0.00 0.00 0.00 0.00 0.00 0.00 0.0		FF	0 0 0 0 0 0 0 0 0 0 0 0                      	0 0 1 0 0 0 - - - - - - - - 1
at TN - 9/11 vs. GB - 9/18 at CAR - 9/25* vs. NVG - 10/3* vs. HOU 10/9* at PHI - 10/23* at CHI - 10/23* at CHI - 10/31 vs. DBT - 11/8 at WAS - 11/13 vs. CAR - 11/20 at DET - 11/24 vs. DAL - 12/1 at JAX - 12/11 at JAX - 12/11 at JAX - 12/11 20.18 TOTALS CAREER	0 2 2 4 	0 0 0 0 0 	T   0   2   2   4     8   190   ANTHON	TFL SINAC" INAC" INAC" 0 0,0 0 0,0 1 0,0	C QH FIVE FIVE 00 0 0 00 0 0 00 0 0 	0 0 0 1 1 1 1 3	0 0 0 0 0 0 1	2 1 1 2 2	at TN - 9/11* vs. Gb - 9/18* at CAR - 9/25* vs. NVC - 10/3* vs. HVU 10/9* at CHI - 10/31* vs. DET - 11/8 at WAS - 11/13 vs. CAR - 11/20 at DET - 11/24 vs. DAL - 12/1 at JAX - 12/1 at JAX - 12/1 at JAX - 12/1 vs. IND - 12/18 at GB - 12/24 vs. CHI - 11/17/ 2016 TOTALS CAREER	3 8 4 3 2 0 	A 2 3 2 1 4 4 1 13 99 <b>O · KEI</b>	T   5   11   6   4   6   1	TFL S 0 0 0 0 0 0 0 0 0 0 0 0	R QH 0 0 0 0 0 0 0 0 0 0 0 0 - - - - - 0 0 5 3	0 0 0 0 0 0 	1 1 0 0 0 0 	0 0 0 0 0 0 0 0 1 1 1 1 	at TN - 9/TI vs. CB - 9/18 at CAR - 9/25 vs. NVC - 10/3 vs. HOU 10/9 at CHI - 10/23 at CHI - 10/23 at CHI - 10/31 vs. DET - 11/8 at WAS - 11/13 vs. CAR - 11/20 vs. DAL - 12/1 at JAX - 12/11 vs. IND - 12/18 at CB - 12/24 vs. CAR - 11/20 care 12/24 vs. CAR - 11/20 care 12/24 vs. CAR - 11/27 care 12/24 vs. CAR - 12/12 care 12/24 vs. CAR - 12/12 care 12/24 vs. CAR - 12/12 CAREER	U 0 0 0 0 0 0 0 	A 0 0 0 0 0 0 0 0 14	T   TF   0	FL Sk 0.00 0.00 0.00 0.00 0.00 0.00 0.00 0.0		FF	0 0 0 0 0 0 0 0 0 0 0 0 	0 0 1 0 0 0 - - - - - - - - 1 20
at TN - 9/11 vs. GB - 9/18 at CAR - 9/25* vs. NVG - 10/3* vs. HOU 10/9* at PHI - 10/23* at CHI - 10/31 vs. DET - 11/8 at WAS - 11/13 vs. CAR - 11/20 at DET - 11/24 vs. DAL - 12/1 at JAX - 12/1 at JAX - 12/1 at JAX - 12/1 20.18 TO TALS CAREER  OPPONENT	0 2 2 4 	0 0 0 0 0 	T   0   2   2   4     8   190   ANTHON	TFL SINAC"  INAC"  INAC"  O 0,0  O 0,0  The control of the control	C QH FIVE	0 0 0 1 1 1 1 3	0 0 0 0 0 0 0 1	1 1 2 2 1 1 2 2 1 1 1 2 1 1 1 1 1 1 1 1	at TN - 9/11* vs. GB - 9/18* at CAR - 9/25* vs. NVC - 10/3* vs. HOU 10/9* at PHI - 10/23* at CHI - 10/31 vs. DET - 11/8 at WAS - 11/19 vs. CAR - 11/20 at DET - 11/24 at JAX - 12/11 at JAX - 12/11 at JAX - 12/14 vs. CHI - 11/2/24 vs. CHI - 11/1/27 2016 TOTALS CAREER  OPPONENT	3 8 4 3 2 0 	A 2 3 2 1 1 4 1 13 99	T   5   11   6   4   6   1	TFL S 0 0 0 0 0 0 0 0 0 0 0 0	R QH 0 0 0 0 0 0 0 0 0 0 0 0 - - - - - 0 0 5 3 ERS · LE	0 0 0 0 0 0 	1 1 0 0 0 0 	0 0 0 0 0 0 0 0 1 1 1 1 	at TN - 9/TI vs. CB - 9/18 at CAR - 9/25 vs. NVC - 10/3 vs. HUU 10/9 at PHI - 10/23 at CHI - 10/23 at CHI - 10/31 vs. DET - 11/8 at WA5 - 11/3 vs. CAR - 11/20 at WA5 - 11/24 vs. CAR - 11/24 vs. CAR - 12/24 vs. CHI - 12/17 2016 TOTALS CAREER	U 0 0 0 0 0 0 	A 0 0 0 0 0 0 0 0 14	T   TF   0	FL SK 0 0.0	QHO	FF	0 0 0 0 0 0 0 0 0 0 0 0                      	0 0 1 0 0 0 - - - - - - - - 1 20
at TN - 9/11 vs. GB - 9/18 at CAR - 9/25* vs. NVG - 10/3* vs. HOU 10/9* at PHI - 10/23* at CHI - 10/23* at CHI - 10/31 vs. DBT - 11/8 at WAS - 11/13 vs. CAR - 11/20 at DET - 11/24 vs. DAL - 12/1 at JAX - 12/11 at JAX - 12/11 at JAX - 12/11 20.18 TOTALS CAREER	0 2 4 	0 0 0 0 0 	T   0   2   2   4     8   190   ANTHON	TFL SINAC" INAC" INAC" 0 0,0 0 0,0 1 0,0	C QH FIVE FIVE 0	0 0 0 1 1 - - - - - - 1 3	0 0 0 0 0 0 1	2 1 2 2	at TN - 9/11* vs. Gb - 9/18* at CAR - 9/25* vs. NVC - 10/3* vs. HVU 10/9* at CHI - 10/31* vs. DET - 11/8 at WAS - 11/13 vs. CAR - 11/20 at DET - 11/24 vs. DAL - 12/1 at JAX - 12/1 at JAX - 12/1 at JAX - 12/1 vs. IND - 12/18 at GB - 12/24 vs. CHI - 11/17/ 2016 TOTALS CAREER	3 8 4 3 2 0 	A 2 3 2 1 4 4 1 13 99 <b>O · KEI</b>	T   5   11   6   4   6   1	TFL S 0 0 0 0 0 0 0 0 0 0 0 0	K QH 0 0 0 0 0 0 0 0 0 0 0 0 0 0 5 3  ERS · LE K QH TIVE	0 0 0 0 0 0 	1 1 0 0 0 0 	0 0 0 0 0 0 0 0 1 1 1 1 	at TN - 9/TI vs. CB - 9/18 at CAR - 9/25 vs. NVC - 10/3 vs. HOU 10/9 at CHI - 10/23 at CHI - 10/23 at CHI - 10/31 vs. DET - 11/8 at WAS - 11/13 vs. CAR - 11/20 vs. DAL - 12/1 at JAX - 12/11 vs. IND - 12/18 at CB - 12/24 vs. CAR - 11/20 care 12/24 vs. CAR - 11/20 care 12/24 vs. CAR - 11/27 care 12/24 vs. CAR - 12/12 care 12/24 vs. CAR - 12/12 care 12/24 vs. CAR - 12/12 CAREER	U 0 0 0 0 0 0 0 	A 0 0 0 0 0 0 0 0 14	T   TF   0	Sketch	QHO	FF	0 0 0 0 0 0 0 0 0 0 0 0 	0 0 1 0 0 0 - - - - - - - - 1 20
at TN - 9/11 vs. GB - 9/18 at CAR - 9/25* vs. NVG - 10/3* vs. H0U 10/9* at CHI - 10/23* at CHI - 10/23* at CHI - 10/31 vs. DET - 11/8 at WAS - 11/30 vs. DAL - 12/11 at JAX - 12/11 vs. IND - 12/18 t GB - 12/24 vs. CHI - 11/17 2016 TOTALS CAREER  OPPONENT at TN - 9/11	0 2 2 4 	0 0 0 0 	T   0   2   2   4     8   190   T   0   0	TFL SHINACT INACT ON O. 0. 0. 0. 0. 0. 0. 0. 0. 0. 0. 0. 0. 0.	C QH FIVE FIVE D 0 0 D 0 0 D 0 0 	0 0 0 1 	0 0 0 1 0 0 0 1 0 0 0 1 0 0 0 1 0 0 0 1 0 0 1 0 0 1 0 0 0 1 0 1 0	1 1 2 1 2 1 1 2 2 1 1 1 2 2 1 1 1 1 2 1	at TN - 9/11* vs. GB - 9/18* at CAR - 9/25* vs. NYG - 10/3* vs. HOU 10/9* at PHI - 10/23* at CHI - 10/31 vs. DET - 11/8 at WAS - 11/30 at WAS - 11/30 at CHI - 11/20 at DET - 11/20 at DET - 11/20 at DET - 11/20 at DET - 11/24 vs. DAL - 12/1 vs. IND - 12/18 at GB - 12/24 vs. TAR - 12/24 car CAREER  OPPONENT at TN - 9/11	3 8 4 3 2 0 	A 2 3 2 1 4 4 1 13 99 <b>O · KEI</b>	T   5   11   6   4   6   1	TFL S 0 0 0 0 0 0 0 0 0 0 0 0	K QHH	0 0 0 0 0 0 	1 1 0 0 0 0 	0 0 0 0 0 0 0 0 1 1 1 1 	at TN - 9/TI vs. GB - 9/18 at CAR - 9/25 vs. NVG - 10/3 vs. H0U10/9 at PHI - 10/23 at CHI - 10/31 vs. DET - 11/8 at WAS - 11/13 vs. CAR - 11/20 at DET - 11/24 vs. DAL - 12/11 vs. IND - 12/18 vs. CAR - 11/20 at DET - 11/24 vs. DAL - 12/17 vs. IND - 12/18 vs. CAR - 11/20 at DET - 11/24 vs. CAR - 11/27 at CB - 12/24 vs. CHI - 11/17 Z016 TOTALS CAREER	U 0 0 0 0 0 0 0 	A 0 0 0 0 0 0 0 0 14	T   TF   0	FIL SKM 0.0.0 0.0.0 0.0.0 0.0 0.0 0.0 0.0 0.0 0	QHO 0 0 0 0 0 0 0 0 0 0 0 0 0 0 0 0 0 0 0	0 0 0 0 0 0 0 0 0 0 0 0 0 0 0 0 0 0 0	0 0 0 0 0 0 0 0 0 0 0 0 	0 0 1 0 0 0 - - - - - - - 1 20
at TN - 9/11 vs. GB - 9/18 at CAR - 9/25* vs. NVG - 10/3* vs. HOU 10/9* at PHI - 10/23* at CHI - 10/31 vs. DET - 11/8 at WAS - 11/13 vs. CAR - 11/20 at DET - 11/24 vs. DAL - 12/1 at JAX - 12/11 by s. GB - 9/18	0 2 4 	0 0 0 0 0 	T   0   2   2   4     8   190   T   0   0   0	TFL SH INAC INAC INAC INAC INAC INAC INAC INAC	C QH IIVE IIVE 0 0 0 0 0 0 0 0 0 0 0 0 0 0 0 0  SSS C QH 0 0 0 0 0 0	0 0 0 1 	0 0 0 0 0 0 0 1 1 0 0 0 0 0 0 0 0 0 0 0	1 1 2 2 1 1 2 2 1 1 2 2 1 1 1 2 2 1	at TN - 9/11* vs. GB - 9/18* at CAR - 9/25* vs. NVC - 10/3* vs. HOU 10/9* vs. HOU 10/9* at CHI - 10/31 vs. DET - 11/8 at WAS - 11/13 vs. CAR - 11/20 at DET - 11/24 vs. DAL - 12/11 at JAX - 12/11 at JAX - 12/11 vs. IND - 12/18 at GB - 12/24 vs. CHI - 11/1/17 CAREER  OPPONENT at TN - 9/11 vs. GB - 9/18	3 8 4 3 2 0 	A 2 3 2 1 4 4 1 13 99 <b>O · KEI</b>	T   5   11   6   4   6   1	TFL S 0 0 0 0 0 0 0 0 0 0 0 0	QH   QH   QH   QH   QH   QH   QH   QH	0 0 0 0 0 0 	1 1 0 0 0 0 	0 0 0 0 0 0 0 0 1 1 1 1 	at TN - 9/TI vs. CB - 9/18 at CAR - 9/25 vs. NVC - 10/3 vs. HOU 10/9 at CHI - 10/23 vs. DET - 11/8 at WAS - 11/13 vs. CAR - 11/20 at DET - 11/24 vs. DAL - 12/1 at JAX - 12/11 vs. IND - 12/18 at CB - 12/24 vs. CHI - 17/17 CAREER  OPPONENT at TN - 9/11 vs. CB - 9/18	U 0 0 0 0 0 0 0 0 0 0 0 0 0 0 0 0 0 0 0	A 0 0 0 0 0 0 0 0 0 0 0 0 0 0 0 0 0 0 0	T   TI  TI  O ( 0 0 0 0 0 0 0 0 0 0 0 0 0 0 0 0 0 0	FL SKM  0.0.00  0.	QHO	0 0 0 0 0 0 0 0 0 0 0 0 0 0 0 0 0 0 0	0 0 0 0 0 0 0 0 0 0 0 0 0 0 0 0 0 0 0	0 0 1 0 0 0 0 - - - - - - 1 20 T PD
at TN - 9/11 vs. CB - 9/18 at CAR - 9/25* vs. NVG - 10/3* vs. HOU 10/9* at PHI - 10/23* at CHI - 10/31 vs. DET - 11/8 at WAS - 11/13 vs. CAR - 11/20 at DET - 11/24 vs. DAL - 12/11 at JAX - 12/11 at JAX - 12/11 vs. IND - 12/18 at CB - 12/24 vs. CHI - 1/1/17 2016 TOTALS CAREER  OPPONENT at TN - 9/11 at CAR - 9/25	0 2 2 4 	0 0 0 0 0 	T   0 2 2 4 4	TFL SI INACT	C QH   C   QH   QH	0 0 0 1 	0 0 0 0 0 0 1 1	1 1 2 1 2 1 2 1 2 1 2 1 2 1 2 1 2 1 2 1	at TN - 9/11* vs. GB - 9/18* at CAR - 9/25* vs. NVG - 10/3* vs. HOU 10/9* at PHI - 10/23* at CHI - 10/31 vs. DET - 11/8 at WAS - 11/30 vs. CAR - 11/20 at DET - 11/24 vs. CAR - 11/20 at DET - 11/24 vs. CAR - 12/1 at JAX - 12/1 vs. IND - 12/18 at GB - 12/24 vs. CHI - 11/1/17 2016 TOTALS CAREER  OPPONENT at TN - 9/11 vs. GB - 9/18 at CAR - 9/25	3 8 4 3 2 0 	A 2 3 2 1 4 4 1 13 99 <b>O · KEI</b>	T   5   11   6   4   6   1	TFL S 0 0 0 0 0 0 0 0 0 0 0 0 0 0 0 0 0 0	QH   QH   QH   QH   QH   QH   QH   QH	0 0 0 0 0 0 	1 1 0 0 0 0 	0 0 0 0 0 0 0 0 1 1 1 1 	at TN - 9/TI vs. CB - 9/18 at CAR - 9/25 vs. NVC - 10/3 vs. H0U 10/9 at CHI - 10/23 at WAS - 11/18 vs. CAR - 11/20 at DET - 11/24 vs. CAR - 11/20 at DET - 11/24 vs. CHI - 11/17 2016 TOTALS CAREER  OPPONENT at TM - 9/TI vs. GB - 9/18 at CAR - 9/25	U 0 0 0 0 0 0 0 0 0 0 0 0 0 0 0 0 0 0 0	A 0 0 0 0 0 0 0 14 A A 0 0 0 0 0 0	T   TII   TII   TI   TI   TI   TI   TI	FIL SKM		H   FF	0 0 0 0 0 0 0 0 0 0 0 0 0 0 0 0 0 0 0	0 0 0 1 0 0 0 
at TN - 9/11 vs. CB - 9/18 at CAR - 9/25* vs. NVG - 10/3* vs. HOU 10/9* at PHI - 10/23* at CHI - 10/31 vs. DET - 11/8 at WAS - 11/13 vs. CAR - 11/20 at DET - 11/24 vs. DAL - 12/11 at JAX - 12/11 vs. IND - 12/18 at CB - 12/24 vs. CHI - 11/17/ 2016 TOTALS CAREER  OPPONENT at TN - 9/11 at CAR - 9/25 vs. NVG - 10/3 vs. LOR - 9/18 at CAR - 9/25 vs. NVG - 10/3 vs. HOU 10/9 at PHI - 10/23	0 2 2 4 	A 0 0 0 0 0 0 0 0 0 0 0 0 0 0 0 0 0 0 0	T   0	TFL SIC   SI	C	0 0 0 1 	0 0 0 0 0 0 0 0 0 0 0 0 0 0 0 0 0 0 0	1 1 2 1 2 1 2 1 2 1 2 1 2 1 2 1 2 1 2 1	at TN - 9/11* vs. GB - 9/18* at CAR - 9/25* vs. NVG - 10/3* vs. HOU 10/9* at PHI - 10/23* at CHI - 10/31 vs. DET - 11/8 at WAS - 11/30 vs. CAR - 11/20 at DET - 11/24 vs. CHI - 11/1/17 2016 TOTALS CAREER  OPPONENT at TN - 9/11 vs. GB - 9/18 at CAR - 9/25 vs. NVC - 10/3 vs. HOU 10/3 vs. HOU 10/3	3 8 4 3 2 0 - - - - - - - - - - - - - - - - - -	A 2 3 3 2 1 1 4 1 1 1 3 99 9 0 • KEF A	T   5   11   6   4   6   6   1	TFL S 0 0 0 0 0 0 0 0 0 0 0 0 0 0 0 0 0 0	QH   QH   QH   QH   QH   QH   QH   QH	0 0 0 0 0 0 0 - - - - - - - - 1 1 1 1 1	1 1 0 0 0 0 0 0 2 3 FR III	0 0 0 0 0 0 0 0 0 0 0 1 1 1 1 1 1 1 1 1	at TN - 9/TI vs. CB - 9/18 at CAR - 9/25 vs. NVC - 10/3 vs. H0U 10/9 at CHI - 10/23 at WAS - 11/30 vs. DAL - 11/20 at DAL - 11/20 at DAL - 11/20 at DAL - 12/10 at CAR - 12/10 vs. CHI - 11/1/17 2016 TOTALS CAREER  OPPONENT at TN - 9/TI vs. CB - 9/18 at CAR - 9/25 vs. NVC - 10/3 vs. H0U 10/9 at PHI - 10/23	U 0 0 0 0 0 0 0 0 0 0 0 0 0 0 0 0 0 0 0	A 0 0 0 0 14 A A 0 0 0 0 0 0 0 0	T   TI   TI   O   (   O   O   O   O   O   O   O   O	FL Skith Ski	C QH  C TIVE  C QH  C QH	H   FF   O   O   O   O   O   O   O   O	0 0 0 0 0 0 0 0 0 0 0 0 0 0 0 0 0 0 0	0 0 0 1 0 0 0 
at TN - 9/11 vs. CB - 9/18 at CAR - 9/25* vs. NVG - 10/3* vs. HOU 10/9* at PHI - 10/23* at PHI - 10/23* at CHI - 10/31 vs. DET - 11/24 vs. DET - 11/24 vs. DAL - 12/1 at JAX - 12/11 vs. IND - 12/18 at CB - 12/24 vs. CHI - 11/17 2016 TOTALS CAREER  OPPONENT at TN - 9/11 vs. CB - 9/18 at CAR - 9/25 vs. NVG - 10/3 vs. HOU 10/9 at PHI - 10/23 at CHI - 10/31	0 2 2 4 	A 0 0 0 0 0 0 0 0 0 0 0 0 0 0 0 0 0 0 0	T   0 2 2 4 4	TFL SI NAC'  INAC'  0 0 0.0  0 10 0.0  1 0.0  1 0.0	C	0 0 0 1 1 - - - - - - 1 3 8 FF I 0 0 0	0 0 0 0 0 0 0 0 0 0 0 0 0 0 0 0 0 0 0	1 1 2 2 2 2 2 2 2 2 2 2 2 2 2 2 2 2 2 2	at TN - 9/11* vs. CB - 9/18* at CAR - 9/25* vs. NVC - 10/2* vs. NVC - 10/2* vs. HVU 10/9* at CHI - 10/31 at CHI - 10/31 vs. DET - 11/3 vs. CAR - 11/20 at DET - 11/24 vs. DAL - 12/1 at JAX - 12/11 at JAX - 12/11 cs. IND - 12/18 at CB - 12/24 vs. CHI - 11/3/17 2016   TOTALS CAREER  OPPONENT at TN - 9/11 vs. CB - 9/18 at CAR - 9/25 vs. NVC - 10/3 vs. HOU 10/9 at PHI - 10/23 at CHI - 10/13	3 8 4 3 2 0 	A 2 3 2 1 4 4 1 13 99 <b>O · KEI</b>	T   5   11   6   4   6   1	TFL S 0 0 0 0 0 0 0 0 0 0 0 0 0 0 0 0 0 0	QH   QH   QH   QH   QH   QH   QH   QH	0 0 0 0 0 0 	1 1 0 0 0 0 0 0 0 2 3 3 FR III	0 0 0 0 0 0 0 0 0 0 0 0 0 0 0 0 0 0 0	at TN - 9/TI vs. CB - 9/18 at CAR - 9/25 vs. NVC - 10/3 vs. HOU 10/9 at PHI - 10/23 at CHI - 10/31 vs. DET - 11/8 at WAS - 11/13 vs. CAR - 11/20 at DET - 11/24 vs. DAL - 12/1 at JAX - 12/11 vs. LAR - 11/20 vs. LAR - 11/20 condition of the condi	U 0 0 0 0 0 0 0 0 0 0 0 0 0 0 0 0 0 0 0	A 0 0 0 0 0 0 1 1 4 EDM A 0 0 0 0 0	T   TII   TII   TI   TI   TI   TI   TI	FL Skith Ski		H   FF   0   0   0   0   0   0   0   0	0 0 0 0 0 0 0 0 0 0 0 0 0 0 0 0 0 0 0	0 0 0 1 0 0 0 - - - - - 1 20 T PD
at TN - 9/11 vs. GB - 9/18 at CAR - 9/25* vs. NVG - 10/3* vs. HOU 10/9* at CHI - 10/31 vs. DET - 11/8 at WAS - 11/30 vs. CAR - 11/20 at WAS - 11/31 vs. CAR - 11/20 at WAS - 11/21 at JAX - 12/11 vs. DAL - 12/1 vs. CAR - 12/20 vs. CAR - 12/20 at CAREER  OPPONENT at TN - 9/11 vs. GB - 9/18 at CAR - 9/25 vs. NVG - 10/3 vs. HOU 10/9 at PHI - 10/23 at CHI - 10/31 vs. GB - 11/8	0 2 2 4 	0 0 0 0 0 	T   0 2 2 4 4	TFL SI NACC   NA	C QH   C   QH   QH	0 0 0 1 1 - - - - - - 1 3 3	0 0 0 0 0 0 0 0 0 0 0 0 0 0 0 0	1 1 2 2	at TN - 9/11* vs. GB - 9/18* at CAR - 9/25* vs. NVC - 10/3* vs. HOU 10/9* at PHI - 10/23* at CHI - 10/31 vs. DET - 11/8 at USE - 11/24 vs. CAR - 11/20 at USE - 11/24 vs. CHI - 12/11 at JAX - 12/11 vs. IND - 12/18 at GB - 12/24 vs. CHI - 11/17 CAREER  OPPONENT at TN - 9/11 at CAR - 9/25 vs. GB - 9/18 at CAR - 9/25 vs. HOU 10/9 at PHI - 10/23 vs. HOU 10/9 at CHI - 10/31 vs. CET - 11/8	3 8 4 3 2 0 	A 2 3 3 2 1 1 4 4 1	T   5   11   6   6   6   6   1	TFL S 0 0 0 0 0 0 0 0 0 0 0 0 0 0 0 0 0 0	QH   QH   QH   QH   QH   QH   QH   QH	0 0 0 0 0 0 0 - - - - - - - 0 1 0 0 0 1 0 0 1 0 1	1 1 1 0 0 0 0 0 0 0	0 0 0 0 0 0 0 0 0 0 0 0 0 0 0 0 0 0 0	at TN - 9/TI vs. CB - 9/18 at CAR - 9/25 vs. NVC - 10/3 vs. HOU 10/9 at CHI - 10/23 vs. DET - 11/8 at WAS - 11/13 vs. CAR - 11/20 vs. DAL - 12/1 at JAX - 12/1 vs. DAL - 12/1 at JAX - 12/1 vs. CAR - 11/26 at CB - 12/24 vs. CHI - 17/17 CAREER  OPPONENT at TN - 9/TI vs. CB - 9/18 at CAR - 9/25 vs. NVG - 10/3 vs. HOU 10/9 at CHI - 10/21 at CHI - 10/21 at CHI - 10/21	U 0 0 0 0 0 0 0 0 0 0 0 0 0 0 0 0 0 0 0	A 0 0 0 0 0 1 4 EDM A 0 0 0 0 0	T   TII   TI	FFL Skitch Skitc	C QHO O O O O O O O O O O O O O O O O O O	H	0 0 0 0 0 0 0 0 0 0 0 0 0 0 0 0 0 0 0	0 0 0 1 0 0 0 
at TN - 9/11 vs. CB - 9/18 at CAR - 9/25* vs. NVG - 10/3* vs. HOU 10/9* at PHI - 10/23* at CHI - 10/31 vs. DET - 11/8 at WAS - 11/13 vs. CAR - 11/20 at DET - 11/24 vs. DAL - 12/11 at JAX - 12/11 vs. IND - 12/18 at CB - 12/24 vs. CHI - 11/17/ 2016 TOTALS CAREER  OPPONENT at TN - 9/11 at CAR - 9/25 vs. NVG - 10/3 vs. DB - 9/18 at CAR - 9/25 vs. NVG - 10/3 vs. HOU 10/9 at PHI - 10/23 at CHI - 10/31 vs. DET - 11/8 at WAS - 11/18	0 2 2 4 	A 0 0 0 0 0 0 0 0 0 0 0 0 0 0 0 0 0 0 0	T   0	TFL SI NAC'  INAC'  0 0 0.0  0 10 0.0  1 0.0  1 0.0	C	0 0 0 1 1 - - - - - - 1 3 3	0 0 0 0 0 0 0 0 0 0 0 0 0 0 0 0 0 0 0	1 1 2 2	at TN - 9/11* vs. GB - 9/18* at CAR - 9/25* vs. NVG - 10/3* vs. HOU 10/9* at PHI - 10/23* at CHI - 10/31 vs. DET - 11/8 at WAS - 11/13 vs. CAR - 11/20 at DET - 11/24 vs. CAR - 11/20 at CB - 12/24 vs. CHI - 11/1/17 2016 TOTALS CAREER  OPPONENT at TN - 9/11 vs. GB - 9/18 at CAR - 9/25 vs. NVC - 10/3 vs. HOU 10/9 at PHI - 10/23 at CHI - 10/23 at CHI - 10/31 at CHI - 10/31 at CMS - 11/8	3 8 4 3 2 0 	A 2 3 3 2 1 1 4 1 1 1 3 99 9 0 • KEF A	T   5   11   6   4   6   6   1	TFL S 0 0 0 0 0 0 0 0 0 0 0 0 0 0 0 0 0 0	QH   QH   QH   QH   QH   QH   QH   QH	0 0 0 0 0 0 0 - - - - - - - - 1 1 1 1 1	1 1 1 0 0 0 0 0 0 0	0 0 0 0 0 0 0 0 0 0 0 0 0 0 0 0 0 0 0	at TN - 9/TI vs. CB - 9/18 at CAR - 9/25 vs. NVC - 10/3 vs. H0U 10/9 at CHI - 10/23 at CHI - 10/23 at CHI - 10/23 at CHI - 10/23 at CAR - 11/20 at WAS - 11/13 vs. CAR - 11/20 at DAT - 11/24 vs. CHI - 11/27 2016 TOTALS CAREER  OPPONENT at TN - 9/TI vs. CB - 19/25 vs. NVC - 10/3 vs. H0U 10/9 at CAR - 19/25 vs. NVC - 10/3 vs. H0U 10/9 at CHI - 10/23	U 0 0 0 0 0 0 0 0 0 0 0 0 0 0 0 0 0 0 0	A 0 0 0 0 0 0 1 1 4 EDM A 0 0 0 0 0	T   TI   TI   O   (   O   O   O   O   O   O   O   O	FFL Skitch Skitc		H	0 0 0 0 0 0 0 0 0 0 1 1 FR INT	0 0 0 1 0 0 0 
at TN - 9/11 vs. CB - 9/18 at CAR - 9/25* vs. NVG - 10/3* vs. HOU 10/9* at PHI - 10/23* at CHI - 10/31 vs. DET - 11/8 at WAS - 11/13 vs. CAR - 11/20 at DET - 11/24 vs. DAL - 12/1 at JAX - 12/11 at JAX - 12/11 vs. IND - 12/18 at GB - 12/24 vs. CHI - 11/17 2016 TOTALS CAREER  OPPONENT at TN - 9/11 vs. CB - 9/18 at CAR - 9/25 vs. NVG - 10/3 vs. HOU 10/9 at PHI - 10/31 vs. DET - 11/8 at CHI - 10/31 vs. DET - 11/8 at CHI - 10/31 vs. DET - 11/8 at CHI - 10/31 vs. DET - 11/8 at WAS - 11/13	0 2 2 4 4 	0 0 0 0 0 	T   0 2 2 4 4 8 190   0 0 0 0 0 0 0	TFL SI NAC'  INAC'  0 0 0.0  0 10 0.0  1 0.0  1 0.0	C	0 0 0 1 1 - - - - - - 1 3 8 FF I 0 0 0 0	0 0 0 0 0 0 0 0 0 0 0 0 0 0 0 0 0 0 0	1 1 2 2	at TN - 9/11* vs. GB - 9/18* at CAR - 9/25* vs. NVC - 10/3* vs. NVC - 10/3* vs. HVU 10/9* at CHI - 10/31 at CHI - 10/31 vs. DET - 11/8 at WAS - 11/13 vs. CAR - 11/20 at DET - 11/24 vs. DAL - 12/1 at JAX - 12/1 at JAX - 12/1 at JAX - 12/1 vs. IND - 12/18 at GB - 12/24 vs. CHI - 17/17 2016 TOTALLS CAREER  OPPONENT at TN - 9/11 vs. GB - 9/18 at CAR - 9/25 vs. NVC - 10/3 vs. HUU 10/9 at CHI - 10/31 vs. GB - 11/3 vs. CAR - 11/3 vs. CAR - 11/3	3 8 4 3 2 0 	A 2 3 3 2 1 1	T   5   111   6   6   6   1	TFL S 0 0 0 0 0 0 0 0 0 0 0 0 0 0 0 0 0 0	QH   QH   QH   QH   QH   QH   QH   QH	0 0 0 0 0 0 0 0 - - - - - - - - - - - -	1 1 1 0 0 0 0 0 0 0 0 0 0 0 0 0 0 0 0 0	0 0 0 0 0 0 0 0 0 0 0 0 0 0 0 0 0 0 0	at TN - 9/TI vs. CB - 9/18 at CAR - 9/25 vs. NVC - 10/3 vs. H0U 10/9 at PHI - 10/23 at CHI - 10/31 vs. DET - 11/8 at WAS - 11/3 vs. CAR - 11/20 at WAS - 11/24 vs. DAL - 12/1 at JAX - 12/11 vs. DAL - 12/1 at JAX - 12/11 vs. IND - 12/18 at CB - 12/24 vs. CHI - 11/17 ZO16 TOTALS CAREER  OPPONENT at TN - 9/TI vs. CB - 9/18 at CAR - 9/25 vs. NVC - 10/3 vs. H0U 10/9 at PHI - 10/23 vs. HOU 10/9 at CHI - 10/31 vs. CBT - 11/8 at WAS - 11/13 vs. CAR - 11/20	U 0 0 0 0 0 0 0 0 0 0 0 0 0 0 0 0 0 0 0	A 0 0 0 0 0 0 0 0 0 0	T   TII   TI	FL Skin Skin Skin Skin Skin Skin Skin Skin	QHO	H	0 0 0 0 0 0 0 0 0 0 0 0 0 0 0 0 0 0 0	0 0 0 1 0 0 0 - - - - - 1 20 T PD
at TN - 9/11 vs. G6 - 9/18 at CAR - 9/25* vs. NVG - 10/3* vs. HVU 10/9* at CHI - 10/31 vs. DET - 11/8 at WAS - 11/3 vs. CAR - 11/20 at WAS - 12/1 at WAS - 12/1 at WAS - 12/1 vs. DAL - 12/1 at WAS - 12/1 vs. DAL - 12/1 at WAS - 12/1 vs. CAR - 11/20 at Was - 12/1 at Was - 11/1	0 2 2 4 	0 0 0 0 0 	T   0 2 2 4 4	TFL SI NACC   NA	C	0 0 0 1 1 - - - - - - 1 3 8 FF I 0 0 0 0	0 0 0 0 0 0 0 0 0 0 0 0 0 0 0 0 0 0 0	1 1 2 2	at TN - 9/11* vs. GB - 9/18* at CAR - 9/25* vs. NVC - 10/3* vs. HOU 10/9* at PHI - 10/23* at CHI - 10/31 vs. DET - 11/8 at WAS - 11/12 dat DET - 11/24 vs. CHI - 11/21 at JAX - 12/11 vs. IAX - 12/11 at JAX - 12/11 vs. IAX - 12/12 at JAX - 12/12 at JAX - 12/13 at GB - 12/24 vs. CHI - 11/1/17 2016 TOTALS CAREER  OPPONENT at TN - 9/11 vs. GB - 9/18 at CAR - 9/25 vs. NVC - 10/3 at CHI - 10/31 vs. DET - 11/8 at WAS - 11/13 vs. CER - 11/93	3 8 4 3 2 0 	A 2 3 3 2 1 1 4 4 1	T   5   11   6   6   6   6   1	TFL S 0 0 0 0 0 0 0 0 0 0 0 0 0 0 0 0 0 0	QH   QH   QH   QH   QH   QH   QH   QH	0 0 0 0 0 0 0 - - - - - - - 0 1 0 0 0 1 0 0 1 0 1	1 1 1 0 0 0 0 0 0 0 0 0 0 0 0 0 0 0 0 0	0 0 0 0 0 0 0 0 0 0 0 0 0 0 0 0 0 0 0	at TN - 9/TI vs. CB - 9/18 at CAR - 9/25 vs. NVC - 10/3 vs. HUU 10/9 at PHI - 10/23 at CHI - 10/31 vs. DET - 11/8 at WAS - 11/3 vs. CAR - 11/20 at WAS - 11/24 vs. CAR - 11/20 at CBR - 12/24 vs. CHI - 12/17 at JAX - 12/11 vs. IND - 12/18 at CBR - 12/24 vs. CHI - 17/17 COREER  OPPONENT at TN - 9/TI vs. CBR - 9/25 vs. NVG - 10/3 vs. CBR - 9/25 vs. NVG - 10/3 at CHI - 10/21 at CHI - 10/21 vs. CBR - 11/24 vs. CHI - 10/21 vs. CBR - 11/24 vs. CHI - 10/21 at CHI - 10/21 vs. CBR - 11/24 at CBR - 11/24 at CBR - 11/24 at CBR - 11/24	U 0 0 0 0 0 0 0 0 0 0 0 0 0 0 0 0 0 0 0	A 0 0 0 0 0 1 4 EDM A 0 0 0 0 0	T   TII   TI	FL Skin Skin Skin Skin Skin Skin Skin Skin	C QHO O O O O O O O O O O O O O O O O O O	H	0 0 0 0 0 0 0 0 0 0 1 1 FR INT	0 0 0 1 0 0 0 - - - - - 1 20 T PD
at TN - 9/11 vs. GB - 9/18 at CAR - 9/25* vs. NVG - 10/3* vs. H0U 10/9* at CHI - 10/23* at CHI - 10/23* at CHI - 10/31 vs. DET - 11/8 at WAS - 11/13 vs. CAR - 11/20 at DET - 11/24 vs. CAR - 11/20 at DET - 11/24 vs. CHI - 11/1/7 2016 TOTALS CAREER  OPPONENT at TN - 9/11 vs. GB - 9/18 at CAR - 9/25 vs. NVG - 10/3 vs. H0U 10/9 at CHI - 10/31 vs. DET - 11/8 at WAS - 11/13 vs. CAR - 11/24	0 2 2 4 4 	0 0 0 0 0 	T   0 2 2 4 4 8 190   0 0 0 0 0 0 0	TFL SI NAC'  INAC'  0 0 0.0  0 10 0.0  1 0.0  1 0.0	C	0 0 0 1 1 - - - - - - - 1 3 8 FF 1 0 0 0 0 0 0 0 0 0 0 0 0 0 0 0 0 0 0 0	0 0 0 0 0 0 0 0 0 0 0 0 0 0 0 0 0 0 0	1 1 2 2	at TN - 9/11* vs. GB - 9/18* at CAR - 9/25* vs. NVG - 10/3* vs. HOU 10/9* at PHI - 10/23* at CHI - 10/31 vs. DET - 11/8 at WAS - 11/30 vs. CAR - 11/20 at DET - 11/24 vs. CAR - 11/20 at CAR - 9/18 at CAR - 9/18 at CAR - 9/25 vs. NVC - 10/3 at CHI - 10/31 at CHI - 10/31 at CHI - 10/31 vs. CAR - 11/20 at DET - 11/8 at WAS - 11/13 vs. CAR - 11/20 at DET - 11/24 vs. CAR - 11/20	3 8 4 3 2 0 	A 2 3 3 2 1 1	T   5   111   6   6   6   1	TFL S 0 0 0 0 0 0 0 0 0 0 0 0 0 0 0 0 0 0	QH   QH   QH   QH   QH   QH   QH   QH	0 0 0 0 0 0 0 0 - - - - - - - - - - - -	1 1 1 0 0 0 0 0 0 0 0 0 0 0 0 0 0 0 0 0	0 0 0 0 0 0 0 0 0 0 0 0 0 0 0 0 0 0 0	at TN - 9/TI vs. C6 - 9/18 at CAR - 9/25 vs. NVC - 10/3 vs. H0U 10/9 at CHI - 10/23 at WAS - 11/30 vs. CAR - 11/20 at DAT - 11/24 vs. CHI - 11/24 vs. CHI - 11/17 2016 TOTALS CAREER  OPPONENT at TN - 9/TI vs. CHI - 11/17 vs. CHI - 11/17 2016 TOTALS CAREER  OPPONENT at TN - 9/TI vs. CHI - 11/17 vs. CAR - 11/17	U 0 0 0 0 0 0 0 0 0 0 0 0 0 0 0 0 0 0 0	A 0 0 0 0 0 0 0 0 0 0	T   TII   TI	FL Skin Skin Skin Skin Skin Skin Skin Skin	QHO	H	0 0 0 0 0 0 0 0 0 0 0 0 0 0 0 0 0 0 0	0 0 0 1 0 0 0 - - - - - - - - - - - - -
at TN - 9/11 vs. CB - 9/18 at CAR - 9/25* vs. NVG - 10/3* vs. HOU 10/9* at PHI - 10/23* at CHI - 10/31 vs. DET - 11/8 at WAS - 11/13 vs. CAR - 11/20 at DET - 11/24 vs. DAL - 12/1 at JAX - 12/11 at JAX - 12/11 vs. IND - 12/18 at GB - 12/24 vs. CHI - 11/17/17 2016 TOTALS CAREER  OPPONENT at TN - 9/11 vs. CB - 9/18 at CAR - 9/25 vs. NVG - 10/3 vs. DET - 11/8 at CHI - 10/13 vs. DET - 11/8 at CHI - 10/13 vs. DET - 11/8 at WAS - 11/13 vs. CAR - 11/20 at DET - 11/24 vs. CAR - 11/20 at DET - 11/24 vs. CAR - 11/20	0 2 2 4 	A 0 0 0 0 0 0 0 0 0 0 0 0 0 0 0 0 0 0 0	T   0 2 2 4 4 8 190   0 0 0 0 0 0 0	TFL SI NAC'  INAC'  0 0 0.0  0 10 0.0  1 0.0  1 0.0	C	0 0 0 1 1 - - - - - - - - - 3 3 FF I 0 0 0 0	0 0 0 0 0 0 1 1 0 0 0 0 0 0 0 0 0 0 0 0	1 1 2 2	at TN - 9/11* vs. GB - 9/18* at CAR - 9/25* vs. NVC - 10/3* vs. NVC - 10/3* vs. HOU 10/9* at CHI - 10/31 at CHI - 10/31 vs. DET - 11/8 at WAS - 11/13 vs. CAR - 11/20 at DET - 11/24 vs. DAL - 12/1 at JAX - 12/11 vs. TAR - 12/10 at JAX - 12/11 vs. CAR - 11/20 OPPONENT at TN - 9/11 vs. CB - 9/18 at CHI - 10/31 vs. CB - 9/18 at CHI - 10/31 vs. CB - 11/3 vs. CB - 11/3 vs. CB - 11/3 vs. CBT - 11/3 at WAS - 11/13 vs. CBT - 11/3 at WAS - 11/13 vs. CBT - 11/3 at WAS - 11/13 vs. CBT - 11/23 at DET - 11/24 vs. DAL - 12/1 at WAS - 11/13 vs. CBT - 11/3 at WAS - 11/13 at WS. CAR - 11/20 at DET - 11/24 vs. DAL - 12/1 at JAX - 12/11	3 8 4 3 2 0 	A 2 3 3 2 1 1	T   5   111   6   6   6   1	TFL S 0 0 0 0 0 0 0 0 0 0 0 0 0 0 0 0 0 0	K QHH	0 0 0 0 0 0 0 0 - - - - - - - - - - - -	1 1 0 0 0 0 0	0 0 0 0 0 0 0 0 0 0 0 0 0 0 0 0 0 0 0	at TN - 9/TI vs. CB - 9/18 at CAR - 9/25 vs. NVC - 10/3 vs. HUU 10/9 at PHI - 10/23 at CHI - 10/31 vs. DET - 11/8 at WAS - 11/3 vs. CAR - 11/20 at WAS - 11/24 vs. CAR - 11/20 at CBR - 12/24 vs. CHI - 12/17 at JAX - 12/11 vs. IND - 12/18 at CBR - 12/24 vs. CHI - 17/17 COREER  OPPONENT at TN - 9/TI vs. CBR - 9/25 vs. NVG - 10/3 vs. CBR - 9/25 vs. NVG - 10/3 at CHI - 10/21 at CHI - 10/21 vs. CBR - 11/24 vs. CHI - 10/21 vs. CBR - 11/24 vs. CHI - 10/21 at CHI - 10/21 vs. CBR - 11/24 at CBR - 11/24 at CBR - 11/24 at CBR - 11/24	U 0 0 0 0 0 0 0 0 0 0 0 0 0 0 0 0 0 0 0	A 0 0 0 0 0 0 0 0 0 0	T   TII   TI	FL Skin Skin Skin Skin Skin Skin Skin Skin	QHO	H	0 0 0 0 0 0 0 0 0 0 0 0 0 0 0 0 0 0 0	0 0 0 1 0 0 0 - - - - - 1 20 T PD
at TN - 9/11 vs. CB - 9/18 at CAR - 9/25* vs. NVG - 10/3* vs. HOU 10/9* at PHI - 10/23* at CHI - 10/31 vs. DET - 11/8 at WAS - 11/13 vs. CAR - 11/20 at DET - 11/24 vs. DAL - 12/1 at JAX - 12/1 vs. IND - 12/18 at CB - 12/24 vs. CHI - 1/1/17 2016 TOTALS CAREER  OPPONENT at TN - 9/11 vs. GB - 9/18 at CAR - 9/25 vs. NVG - 10/3 vs. HOU 10/9 at PHI - 10/23 at CHI - 10/31 vs. DET - 11/8 at WAS - 11/13 vs. DET - 11/8 at WAS - 11/13 vs. CAR - 11/20 at CAR - 11/20 at DET - 11/24 vs. DAL - 12/1 at JAX - 12/11 vs. IND - 12/18	0 2 2 4 	A 0 0 0 0 0 0 0 0 0 0 0 0 0 0 0 0 0 0 0	T   0 2 2 4 4 8 190   0 0 0 0 0 0 0	TFL SI NAC'  INAC'  INAC'  0 0 0.0  0 0.0  1 0.0  1 0.0  1 1 0.0  1 1 0.0  1 1 0.0  1 0.0  0	C	0 0 0 1 1	0 0 0 0 0 0 0 0 0 0 0 0 0 0 0 0 0 0 0	1 1 2 2	at TN - 9/11* vs. GB - 9/18* at CAR - 9/25* vs. NVC - 10/3* vs. HOU 10/9* at PHI - 10/23* at CHI - 10/31 vs. DET - 11/8 at WAS - 11/10 at DET - 11/24 vs. CAR - 11/20 at DET - 11/24 vs. CHI - 12/11 at JAX - 12/11 vs. IND - 12/18 at GB - 12/24 vs. CHI - 11/17/ 2016 TOTALS CAREER  OPPONENT at TN - 9/11 vs. GB - 9/18 at CAR - 9/25 vs. NVC - 10/3 at CHI - 10/31 vs. CB - 11/24 vs. CHI - 10/31 vs. CB - 11/24 vs. CHI - 10/31 vs. CB - 11/34 vs. CB - 11/24 vs. DA - 12/11 vs. INO - 12/18	3 8 4 3 2 0 0 - - - - - - - - - - - - - - - - -	A 2 3 3 2 1 1	T   5   111   6   6   6   1	TFL S 0 0 0 0 0 0 0 0 0 0 0 0 0 0 0 0 0 0	K QHH	0 0 0 0 0 0 0 0 - - - - - - - - - - - -	1 1 0 0 0 0 0 0	0 0 0 0 0 0 0 0 0 0 0 0 0 0 0 0 0 0 0	at TN - 9/TI vs. CB - 9/18 at CAR - 9/25 vs. NVC - 10/3 vs. HUU 10/9 at PHI - 10/23 at CHI - 10/31 vs. DET - 11/8 at WAS - 11/3 vs. CAR - 11/20 at US - 12/24 vs. CHI - 11/27 2016 TOTALS CAREER  OPPONENT at TN - 9/TI vs. CB - 12/24 vs. CHI - 11/17 2016 TOTALS CAREER  OPPONENT at TN - 9/TI vs. CB - 19/25 vs. NVG - 10/3 vs. CB - 19/25 vs. NVG - 10/3 at CBI - 10/24 vs. CBI - 10/24 vs. CBI - 10/24 vs. CBI - 11/24 vs. CBI - 11/27 vs. CBI - 11/24 vs. CBI - 11/27	U 0 0 0 0 0 0 0 0 0 0 0 0 0 0 0 0 0 0 0	A 0 0 0 0 0 0 0 0 0 0	T   TII   TI	FL Skin Skin Skin Skin Skin Skin Skin Skin	C QHO O O O O O O O O O O O O O O O O O O	H	0 0 0 0 0 0 0 0 0 0 0 0 0 0 0 0 0 0 0	0 0 0 1 0 0 0 - - - - - 1 20 T PD
at TN - 9/11 vs. CB - 9/18 at CAR - 9/25* vs. NVG - 10/3* vs. HOU 10/9* at PHI - 10/23* at CHI - 10/31 vs. DET - 11/8 at WAS - 11/13 vs. CAR - 11/20 at DET - 11/24 vs. DAL - 12/1 at JAX - 12/11 at JAX - 12/11 vs. IND - 12/18 at GB - 12/24 vs. CHI - 11/17/17 2016 TOTALS CAREER  OPPONENT at TN - 9/11 vs. CB - 9/18 at CAR - 9/25 vs. NVG - 10/3 vs. DET - 11/8 at CHI - 10/13 vs. DET - 11/8 at CHI - 10/13 vs. DET - 11/8 at WAS - 11/13 vs. CAR - 11/20 at DET - 11/24 vs. CAR - 11/20 at DET - 11/24 vs. CAR - 11/20	0 2 2 4 	0 0 0 0 0 0 	T   0 2 2 4 4 8 190   0 0 0 0 0 0 0	TFL SI NACC   NA	C	0 0 0 0 1	0 0 0 0 0 0 1	1 1 2 2	at TN - 9/11* vs. GB - 9/18* at CAR - 9/25* vs. NVC - 10/3* vs. NVC - 10/3* vs. HOU 10/9* at CHI - 10/31 at CHI - 10/31 vs. DET - 11/8 at WAS - 11/13 vs. CAR - 11/20 at DET - 11/24 vs. DAL - 12/1 at JAX - 12/11 vs. TAR - 12/10 at JAX - 12/11 vs. CAR - 11/20 OPPONENT at TN - 9/11 vs. CB - 9/18 at CHI - 10/31 vs. CB - 9/18 at CHI - 10/31 vs. CB - 11/3 vs. CB - 11/3 vs. CB - 11/3 vs. CBT - 11/3 at WAS - 11/13 vs. CBT - 11/3 at WAS - 11/13 vs. CBT - 11/3 at WAS - 11/13 vs. CBT - 11/23 at DET - 11/24 vs. DAL - 12/1 at WAS - 11/13 vs. CBT - 11/3 at WAS - 11/13 at WS. CAR - 11/20 at DET - 11/24 vs. DAL - 12/1 at JAX - 12/11	3 8 4 3 2 0 	A 2 3 3 2 1 1	T   5   11   6   6   6   6   6   6   7   7   7   7	TFL S 0 0 0 0 0 0 0 0 0 0 0 0 0 0 0 0 0 0	C	0 0 0 0 0 0 0 0 - - - - - - - - - - - -	1 1 0 0 0 0 0 0 0 0 0 0 0 0 0 0 0 0 0 0	0 0 0 0 0 0 0 0 0 0 0 0 0 0 0 0 0 0 0	at TN - 9/TI vs. CB - 9/18 at CAR - 9/25 vs. NVC - 10/3 vs. HOU 10/9 at CHI - 10/23 at CHI - 10/23 at CHI - 10/23 at CHI - 10/23 at CHI - 10/31 vs. DET - 11/8 at WAS - 11/13 vs. CAR - 11/20 at DET - 11/24 vs. DAL - 12/1 at JAX - 12/11 vs. CAREER  OPPONENT at TN - 9/TI vs. CB - 9/18 at CAR - 9/25 vs. NVC - 10/3 vs. HOU 10/9 at PHI - 10/23 at WS 11/13 vs. DET - 11/24 vs. DAL - 12/1 vs. ND - 12/18 at GB - 12/24 vs. DAL - 12/1 vs. ND - 12/18 at GB - 12/24 vs. DAL - 12/11 vs. ND - 12/18 at GB - 12/24 vs. DAL - 12/11 vs. ND - 12/18 at GB - 12/24 vs. DAL - 12/11 vs. ND - 12/18 at GB - 12/24 vs. CRI - 11/17/17	U 0 0 0 0 0 0 0 0 0 0 0 0 0 0 0 0 0 0 0	A 0 0 0 0	T   TI  T   TI  T   TI  T   TI  T   T   TI  T   T	FILE SHAPE S	C QHO O O O O O O O O O O O O O O O O O O	H FF 0 0 0 0 0 0 0 0 0 0 0 0 0 0 0 0 0 0	0 0 0 0 0 0 0 0 0 0 0 0 0 0 0 0 0 0 0	0 0 0 1 0 0 0 - - - - - 1 20 T PD
at TN - 9/11 vs. GB - 9/18 at CAR - 9/25* vs. NVG - 10/3* vs. HOU 10/9* at PHI - 10/23* at CHI - 10/31 vs. DET - 11/8 at WAS - 11/13 vs. CAR - 11/20 at DET - 11/24 vs. DAL - 12/1 at JAX - 12/11 zs. IND - 12/18 at GB - 12/24 vs. CHI - 1/1/17 2016 TOTALS CAREER  OPPONENT at TN - 9/11 vs. GB - 9/18 at CAR - 9/25 vs. NVG - 10/3 at CHI - 10/31 vs. GAR - 11/20 at DET - 11/24 vs. DAL - 12/1 at JAX - 12/11 vs. CB - 11/24 vs. DAL - 12/1 at JAX - 12/11 vs. CB - 11/24 vs. DAL - 12/1 at JAX - 12/11 vs. IND - 12/18 at GB - 12/24 vs. DAL - 12/1 at JAX - 12/11 vs. IND - 12/18 at GB - 12/24 vs. DAL - 12/1 at JAX - 12/11 vs. IND - 12/18 at GB - 12/24 vs. DAL - 12/1	0 2 2 4 	A 0 0 0 0 0 0 0 0 0 0 0 0 0 0 0 0 0 0 0	T    0 2 2 4 4	TFL SI	C QH	0 0 0 1 1	0 0 0 0 0 1	1 1 2 2 2 2 2 2 2 2 2 2 2 2 2 2 2 2 2 2	at TN - 9/11* vs. GB - 9/18* at CAR - 9/25* vs. NVG - 10/3* vs. HOU 10/9* at CHI - 10/23* at CHI - 10/31 vs. BCT - 11/8 at WAS - 11/10 at DAX - 12/11 vs. DAL - 12/1 at JAX - 12/11 vs. DAL - 12/1 at JAX - 12/11 vs. ND - 12/18 at CB - 12/24 vs. CHI - 11/17/2 2016 TOTALS CAREER  OPPONENT at TN - 9/11 vs. GB - 9/18 at CAR - 9/25 vs. NVC - 10/3 at CHI - 10/31 at CAR - 11/20 vs. CAR - 11/20 vs. DAL - 12/1 vs. DAL - 12/11 vs. NDL - 12/18 at CB - 12/24 vs. CB - 12/24 vs. CB - 12/28 at CB - 12/24 vs. CB - 12/28 at CB - 12/28 vs. NDC - 10/3 at CB - 11/27 vs. NDL - 12/18 at CB - 12/28 at CB - 12/28 cDT - 10/17 2016 TOTALS	3 8 4 3 2 0 	A 2 2 3 2 2 1 4 4 1	T   11	TFL S 0 0 0 0 0 0 0 0 0 0 0 0 0 0 0 0 0 0	K QHH	0 0 0 0 0 0 0 - - - - - - - - - - - - -	1 1 0 0 0 0 0	0 0 0 0 0 0 0 0 0 0 0 0 0 0 0 0 0 0 0	at TN - 9/11 vs. CB - 9/18 at CAR - 9/25 vs. NVC - 10/3 vs. HOU 10/9 at CHI - 10/23 at CHI - 10/23 at CHI - 10/23 at CHI - 10/23 at CHI - 11/24 vs. CAR - 11/20 at DET - 11/24 vs. CAR - 11/20 at DET - 11/24 vs. CHI - 11/17 2016 TOTALS CAREER  OPPONENT at TN - 9/11 vs. GB - 9/25 vs. NVC - 10/3 at CAR - 9/25 vs. NVC - 10/3 at CAR - 11/20 at DET - 11/24 vs. CAR - 11/20 at CAREER	U 0 0 0 0 0 0 0 0 0 0 0 0 0 0 0 0 0 0 0	A 0 0 0 0 0	T   TI  TI	Fig. 1. Sky 1. S	C QHO	H	0 0 0 0 0 0 0 0 0 0 0 0 1 1 FR INT	0 0 0 1 0 0 0 - - - - - - - - - - - - -
at TN - 9/11 vs. CB - 9/18 at CAR - 9/25* vs. NVG - 10/3* vs. HOU 10/9* at PHI - 10/23* at CHI - 10/31 vs. DET - 11/8 at WAS - 11/13 vs. CAR - 11/20 at DET - 11/24 vs. DAL - 12/1 at JAX - 12/11 at JAX - 12/11 vs. IND - 12/18 at CB - 12/24 vs. CHI - 11/17 2016 TOTALS CAREER  OPPONENT at TN - 9/11 vs. CB - 9/18 at CAR - 9/25 vs. NVG - 10/3 vs. HOU 10/9 at PHI - 10/23 at CHI - 10/31 vs. DET - 11/8 at CB - 12/24 vs. CHI - 11/17 vs. IND - 12/18 at CB - 12/24 vs. DET - 11/24 vs. DAL - 12/1 vs. IND - 12/18 at CB - 12/24 vs. CHI - 11/17	0 2 2 4 	0 0 0 0 0 0 	T   0 2 2 4 4	TFL SI NACC   NA	C QH	0 0 0 1 1	0 0 0 0 0 0 0 0 0 0 0 0 0 0 0 0 0 0 0	1 1 2 2 2 2 2 2 2 2 2 2 2 2 2 2 2 2 2 2	at TN - 9/11* vs. GB - 9/18* at CAR - 9/25* vs. NVC - 10/3* vs. HOU 10/9* at PHI - 10/23* at CHI - 10/31 vs. DET - 11/8 at WAS - 11/13 vs. CAR - 11/20 at DET - 11/44 vs. DAL - 12/1 at JAX - 12/11 vs. IND - 12/18 at CB - 12/24 vs. CHI - 10/31 vs. CAREER	3 8 4 3 3 2 2 - - - - - - - - - - - - - - - -	A 2 2 3 2 2 1 4 4 1 1	T   5   11   11   6   6   6   6   1	TFL S 0 0 0 0 0 0 0 0 0 0 0 0 0 0 0 0 0 0	K QHH	0 0 0 0 0 0 0 - - - - - - - - - - - - -	1 1 0 0 0 0 0	0 0 0 0 0 0 0 0 0 0 0 0 0 0 0 0 0 0 0	at TN - 9/TI vs. CB - 9/18 at CAR - 9/25 vs. NVC - 10/3 vs. HOU 10/9 at CHI - 10/23 at CHI - 10/23 at CHI - 10/23 at CHI - 10/23 at CHI - 10/31 vs. DET - 11/8 at WAS - 11/13 vs. CAR - 11/20 at DET - 11/24 vs. DAL - 12/1 at JAX - 12/11 vs. CAREER  OPPONENT at TN - 9/TI vs. CB - 9/18 at CAR - 9/25 vs. NVC - 10/3 vs. HOU 10/9 at PHI - 10/23 at WS 11/13 vs. DET - 11/24 vs. DAL - 12/1 vs. ND - 12/18 at GB - 12/24 vs. DAL - 12/1 vs. ND - 12/18 at GB - 12/24 vs. DAL - 12/11 vs. ND - 12/18 at GB - 12/24 vs. DAL - 12/11 vs. ND - 12/18 at GB - 12/24 vs. DAL - 12/11 vs. ND - 12/18 at GB - 12/24 vs. CRI - 11/17/17	U 0 0 0 0 0 0 0 0 0 0 0 0 0 0 0 0 0 0 0	A 0 0 0 0 0 0 0 0 0 0 0 0 0 0 0	T   TI    TI	Fig. 1. Sky 1. S	C QHO	H	0 0 0 0 0 0 0 0 0 0 0 0 0 0 0 0 0 0 0	0 0 0 1 0 0 0 - - - - - - - - - - - - -

<sup>\*</sup> Denotes started game

# **GAME-BY-GAME DEFENSIVE STATISTICS**



				_															•
ODDONENT		HAD GREEN			ODDONENT				DRICKS		E EDINE DO	ODDONENT			NTHONY			·	LINIT DD
OPPONENT	U A			QH   FF FR   INT PD	OPPONENT	U	A		FL SK		F FR INT PD	OPPONENT	U		T TFL				INT PD
at TN - 9/11*	0 0	0 0	0.0	0 0 0 0 0	at TN - 9/11*	_ 5	2		1 0.0		0 0 1 1	at TN - 9/11*	2	1	3 0	0.0	3 0		0 1
vs. GB - 9/18	1 2	3 1	0.0	0 0 0 0 0	vs. GB - 9/18*	3	2		1 0.0		1 0 0 2	vs. GB - 9/18*	2	1	3 0	0.0	2 0		0 0
at CAR - 9/25	2 1	3 0	0.0	0 0 0 0 0	at CAR - 9/25*	_ 7	5		0.0		0 0 1	at CAR - 9/25*	9	2	11 1	1.0	2 0		0 0
vs. NYG - 10/3	0 0	0 0	0.0	0 0 0 0 0	vs. NYG - 10/3*	6	2		0.0		0 0 1	vs. NYG - 10/3*	3	0	3 0	0.0	0 0		0 1
vs. HOU 10/9*	2 0	2 0	0.0	0 0 0 0 0	vs. HOU 10/9*	_ 5	0	-	0.0		0 0 0 2	vs. HOU 10/9*	2	1	3 0	0.0	4 0		0 0
at PHI - 10/23*	3 1	4 0	0.0	0 0 0 0 0	at PHI - 10/23*	9	3		0.0		0 0 0 0	at PHI - 10/23*	4	1	5 0	0.0	1 0		0 0
at CHI - 10/31			-	<u> </u>	at CHI - 10/31		-	-		-		at CHI - 10/31		-		-		-	
vs. DET - 11/8			-	<u> </u>	vs. DET - 11/8	-	-	-		-	<u> </u>	vs. DET - 11/8	-	-		-		-	
at WAS - 11/13			-		at WAS - 11/13		-	-			<u> </u>	at WAS - 11/13		-		-		-	<u> </u>
vs. CAR - 11/20			-	<u></u>	vs. CAR - 11/20	-	-	-			<u> </u>	vs. CAR - 11/20	-	-		-		-	
at DET - 11/24			-	<u> </u>	at DET - 11/24		-	-		-	<u> </u>	at DET - 11/24		-		-		-	
vs. DAL - 12/1			-		vs. DAL - 12/1	-	-	-		-	<u> </u>	vs. DAL - 12/1	-	-		-		-	
at JAX - 12/11			-	<u> </u>	at JAX - 12/11		-	-		-	<u> </u>	at JAX - 12/11		-		-		-	
vs. IND - 12/18			-		vs. IND - 12/18	-	-	-			<u> </u>	vs. IND - 12/18	-	-		-		-	
at GB - 12/24			-	<u></u>	at GB - 12/24		-	-			<u> </u>	at GB - 12/24		-		-		-	
vs. CHI - 1/1/17			-		vs. CHI - 1/1/17	-	-	-		-		vs. CHI - 1/1/17	-	-		-			
2016 TOTALS	8 4	12 1	0.0	0 0 0 0 0	2016 TOTALS	35	14	49	2 0.0	0	1 0 1 7	2016 TOTALS	22	6	28 1	1.0	12 0	1	0 2
CAREER	865 436	1,301 64	18.0	55 10 11 10 45	CAREER	115	39	154	13 4.0	9	1 0 1 9	CAREER	155	52	207 11	8.5	37 5	4	1 12
											•				,				
	57	· AUDIE CO	LE · LB				59 · EM	MANUE	LAMUR	LB				73 · SI	IARRIF F		DT		
OPPONENT	U A	T TFL	SK	QH FF FR INT PD	OPPONENT	U	Α	T T	FL SK	QH F	F FR INT PD	OPPONENT	U	Α	T TFL	SK	QH FI	FR	INT PD
at TN - 9/11	0 0	0 0	0.0	0 0 0 0	at TN - 9/11	0	0	0	0.0	0 (	0 0 0	at TN - 9/11	0	0	0 0.0	0.0	0 0	0	0 0
vs. GB - 9/18	0 0	0 0	0.0	0 0 0 0 0	vs. GB - 9/18	0	0	0	0.0	0 (	0 0 0	vs. GB - 9/18				INACT	VE		
at CAR - 9/25	0 0	0 0	0.0	0 0 0 0 0	at CAR - 9/25	1	0	1	0.0	0 (	0 0 0	at CAR - 9/25				INACT	VE		
vs. NYG - 10/3	0 0	0 0	0.0	0 0 0 0 0	vs. NYG - 10/3	0	0	0	0.0	0 (	0 0 0	vs. NYG - 10/3				INACT	VE		
vs. HOU 10/9	0 0	0 0	0.0	0 0 0 0 0	vs. HOU 10/9	0	0	0	0.0	0 (	0 0 0	vs. HOU 10/9				INACT	VE		
at PHI - 10/23	0 0	0 0	0.0	0 0 0 0 0	at PHI - 10/23	0	0	0	0.0	0 (	0 0 0	at PHI - 10/23				INACT	VE		
at CHI - 10/31			-		at CHI - 10/31	-	-	-				at CHI - 10/31	-	-		-		-	
vs. DET - 11/8			-		vs. DET - 11/8		-	-		-		vs. DET - 11/8		-		-		-	
at WAS - 11/13			-		at WAS - 11/13	-	-	-		-		at WAS - 11/13	-	-		-			
vs. CAR - 11/20			-		vs. CAR - 11/20		-	-				vs. CAR - 11/20		-		-		-	
at DET - 11/24			-		at DET - 11/24	-	-	-		-		at DET - 11/24	-	-		-		-	
vs. DAL - 12/1			-		vs. DAL - 12/1		-	-		-		vs. DAL - 12/1		-		-		-	
at JAX - 12/11			-		at JAX - 12/11	-	-	-		-		at JAX - 12/11	-	-		-		-	
vs. IND - 12/18			-		vs. IND - 12/18		-	-		-		vs. IND - 12/18		-		-		-	
at GB - 12/24			-		at GB - 12/24	-	-	-		-		at GB - 12/24	-	-		-		-	
vs. CHI - 1/1/17			-		vs. CHI - 1/1/17		-	-		-		vs. CHI - 1/1/17		-		-			
2016 TOTALS	0 0	0 0	0.0	0 0 0 0 0	2016 TOTALS	1	0	1	0.0	0 (	0 0 0 0	2016 TOTALS	0	0	0 0	0.0	0 0	0	0 0
CAREER	48 19	67 4		7 1 0 0 4	CAREER	26	54		4 0.5	3		CAREER	65		121 26		70 0		0 6
O, II (LL) (	.0 .0	0.   .	1.0		O/ II ILLI I		٥.	00	. 0.0	٠,		O, II LELI I		-	.2.1 20	0.0		١	, , ,
	92	том јониѕ	ON · DT				93 · SH	AMAR S	TEPHEN	DT			9	94 · JU	STIN TR	ATTOU .	DE		
OPPONENT	U A	T TFL	. SK	QH FF FR INT PD	OPPONENT	U	Α	Т	FL SK	QH F	F FR INT PD	OPPONENT	U	Ā	T TFL	SK	QH FI	FR	INT PD
at TN - 9/11	0 0	0 0	0.0	3 0 0 0 0	at TN - 9/11*	1	0		0.0		0 0 0	at TN - 9/11	0	0	0 0	0.0	0 0		0 0
vs. GB - 9/18	2 3	5 2	1.0	7 0 0 0 0	vs. GB - 9/18*	3	2		0.0		0 1 0 0	vs. GB - 9/18	0	0	0 0	0.0	1 0		0 0
at CAR - 9/25	3 0	3 0		10 0 0 1 1	at CAR - 9/25*	1	4	_	0.0	_	0 0 0	at CAR - 9/25	0	0	0 0	0.0	0 0		0 0
vs. NYG - 10/3	2 0	2 1	0.0	1 0 0 0 0	vs. NYG - 10/3*	0	1		0.0		0 0 0	vs. NYG - 10/3	0	0	0 0	0.0	0 0		0 0
vs. HOU 10/9	2 0	2 1		10 0 0 0 0	vs. HOU 10/9*	2	1		0 0.0		0 0 0	vs. HOU 10/9	0	0	0 0	0.0	0 0		0 0
at PHI - 10/23	0 1	1 0	0.0	2 0 0 0 0	at PHI - 10/23*	2	0		0.0		0 0 0	at PHI - 10/23	0	0	0 0	0.0	0 0		0 0
at CHI - 10/31			-		at CHI - 10/31	<del>-</del> -	-					at CHI - 10/31	-	-		-		-	
vs. DET - 11/8					vs. DET - 11/8	_						vs. DET - 11/8	_						
at WAS - 11/13					at WAS - 11/13							at WAS - 11/13							
vs. CAR - 11/20					vs. CAR - 11/20	-						vs. CAR - 11/20	<del>-</del>						
at DET - 11/24					at DET - 11/24				<del></del>			at DET - 11/24						-	
						-							<del>-</del>					-	
vs. DAL - 12/1			-	<del></del>	vs. DAL - 12/1		-	-		-		vs. DAL - 12/1		-		-		-	
at JAX - 12/11			-		at JAX - 12/11		-	-		-		at JAX - 12/11		-					
vs. IND - 12/18			-	<del></del>	vs. IND - 12/18	-	-				<del></del>	vs. IND - 12/18	-	-		-		-	
at GB - 12/24			-	<del></del>	at GB - 12/24		-	-		-	<del></del>	at GB - 12/24		-		-		-	
vs. CHI - 1/1/17		40	-	00 0 0 0 0	vs. CHI - 1/1/17	-	-	47				vs. CHI - 1/1/17	-	-		-			
2016 TOTALS	9 4	13 4		33 0 0 1 1	2016 TOTALS	9	8		0.0	8 (		2016 TOTALS	0	0	0 0	0.0	1 0		0 0
CAREER	94 71	165 14	19.0	83 2 0 1 2	CAREER	38	34	72	0.0	15 (	0 2 0 0	CAREER	1	3	4 0	0.0	4 0	0	2 2

## **GAME-BY-GAME DEFENSIVE STATISTICS**



		96 · I	BRIAN	ROBIS	ON · E	DE				
OPPONENT	U	Α	Т	TFL	SK	QH	FF	FR	INT	PD
at TN - 9/11*	1	1	2	1	0.0	0	0	0	0	1
vs. GB - 9/18*	1	1	2	1	1.0	1	1	0	0	0
at CAR - 9/25*	2	1	3	1	1.0	2	0	0	0	0
vs. NYG - 10/3*	0	0	0	0	0.0	0	0	0	0	0
vs. HOU 10/9*	2	1	3	3	2.0	8	1	0	0	0
at PHI - 10/23*	3	0	3	1	0.0	2	0	0	0	0
at CHI - 10/31	-	-	-	-	-	-	-	-	-	-
vs. DET - 11/8	-	-	-	-	-	-	-	-	-	-
at WAS - 11/13	-	-	-	-	-	-	-	-	-	-
vs. CAR - 11/20	-	-	-	-	-	-	-	-	-	-
at DET - 11/24	-	-	-	-	-	-	-	-	-	-
vs. DAL - 12/1	-	-	-	-	-	-	-	-	-	-
at JAX - 12/11	-	-	-	-	-	-	-	-	-	-
vs. IND - 12/18	_	-	-	-	-	-	-	-	-	-
at GB - 12/24	-	-	-	-	-	-	-	-	-	-
vs. CHI - 1/1/17	-	-	-	-	-	-	-	-	-	-
2016 TOTALS	9	4	13	7	4.0	13	2	0	0	1
CARFER	193	106	299	70	52.5	256	12	8	Ω	22

		97 · E	VERSO	N GRII	FEN -	DE				
OPPONENT	U	Α	Т	TFL	SK	QH	FF	FR	INT	PD
at TN - 9/11*	3	0	3	0.0	0.0	5	0	0	0	0
vs. GB - 9/18*	2	1	3	2.0	1.0	5	1	0	0	0
at CAR - 9/25*	3	1	4	3.0	3.0	9	0	0	0	0
vs. NYG - 10/3*	1	0	1	0.0	0.0	0	0	0	0	0
vs. HOU 10/9*	0	4	4	0.0	0.0	11	0	0	0	0
at PHI - 10/23*	2	1	3	0	0.0	2	0	0	0	0
at CHI - 10/31	-	-	-	-	-	-	-	-	-	-
vs. DET - 11/8	-	-	-	-	-	-	-	-	-	-
at WAS - 11/13	-	-	-	-	-	-	-	-	-	-
vs. CAR - 11/20	-	-	-	-	-	-	-	-	-	-
at DET - 11/24	-	-	-	-	-	-	-	-	-	-
vs. DAL - 12/1	-	-	-	-	-	-	-	-	-	-
at JAX - 12/11	-	-	-	-	-	-	-	-	-	-
vs. IND - 12/18	-	-	-	-	-	-	-	-	-	-
at GB - 12/24	-	-	-	-	-	-	-	-	-	-
vs. CHI - 1/1/17	-	-	-	-	-	-	-	-	-	-
2016 TOTALS	11	7	18	5	4.0	32	1	0	0	0
CAREER	141	89	230	66.0	44.0	245	4	3	1	12

	99 · DANIELLE HUNTER· DE														
OPPONENT	U	Α	Т	TFL	SK	QH	FF	FR	INT	PD					
at TN - 9/11	3	1	4	1	1.0	5	0	1	0	0					
vs. GB - 9/18	3	1	4	1	1.0	2	1	0	0	0					
at CAR - 9/25	1	4	5	1	1.0	4	0	0	0	0					
vs. NYG - 10/3	2	0	2	0	0.0	0	0	0	0	0					
vs. HOU 10/9	_ 1	2	3	1	1.0	7	0	0	0	1					
at PHI - 10/23	3	2	5	0	0.0	0	0	0	0	0					
at CHI - 10/31		-	-	-	-	-	-	-	-	-					
vs. DET - 11/8	-	-	-	-	-	-	-	-	-	-					
at WAS - 11/13	-	-	-	-	-	-	-	-	-	-					
vs. CAR - 11/20	-	-	-	-	-	-	-	-	-	-					
at DET - 11/24	-	-	-	-	-	-	-	-	-	-					
vs. DAL - 12/1	-	-	-	-	-	-	-	-	-	-					
at JAX - 12/11	-	-	-	-	-	-	-	-	-	-					
vs. IND - 12/18	-	-	-	-	-	-	-	-	-	-					
at GB - 12/24	-	-	-	-	-	-	-	-	-	-					
vs. CHI - 1/1/17	-	-	-	-	-	-	-	-	-	-					
2016 TOTALS	13	10	23	4	4.0	18	1	1	0	1					
CAREER	37	20	57	14	10.0	43	2	1	0	2					

		98 · L	INVA	L JOS	EPH ·	DT				
OPPONENT	U	Α	Т	TFL	SK	QH	FF	FR	INT	PD
at TN - 9/11*	2	6	8	1	1.0	2	1	0	0	0
vs. GB - 9/18*	5	3	8	3	1.0	5	0	0	0	0
at CAR - 9/25*	2	5	7	1	1.0	3	0	0	0	0
vs. NYG - 10/3*	2	1	3	0	0.0	1	0	0	0	0
vs. HOU 10/9*	4	2	6	0	0.0	4	0	0	0	0
at PHI - 10/23*	1	5	6	0	0.0	0	0	0	0	0
at CHI - 10/31	-	-	-	-	-	-	-	-	-	-
vs. DET - 11/8	-	-	-		-	-	-	-	-	-
at WAS - 11/13	-	-	-	-	-	-	-	-	-	-
vs. CAR - 11/20	-	-	-		-	-	-	-	-	-
at DET - 11/24	-	-	-	-	-	-	-	-	-	-
vs. DAL - 12/1	-	-	-	-	-	-	-	-	-	-
at JAX - 12/11	-	-	-	-	-	-	-	-	-	-
vs. IND - 12/18	-	-	-		-	-	-	-	-	-
at GB - 12/24	-	-	-	-	-	-	-	-	-	-
vs. CHI - 1/1/17	-	-	-		-	-	-	-	-	-
2016 TOTALS	16	22	38	5	3.0	15	1	0	0	0
CAREER	235	154	389	13	15.0	41	4	3	0	6



Minnesota Vikings CB Xavier Rhodes has been an playmaker in the secondary and a menace to the opposing teams' top receiver. After returning from an knee injury in Week 3, he's accounted for 8 combined tackles, 2 interceptions, 6 pass defenses, 1 tackle for a loss and 1 forced fumble.

Rhodes has held his primary matchups in the past four games relatively quiet. Receiving totals from opponent's WR1 from Weeks 3-7: 23 targets, 11 receptions, 89 yards and 1 TD (Week 3-Kevin Benjamin: 1 target, 0 receptions, 0 yards, Week 4-Odell Beckham Jr.: 9 targets, 3 receptions, 23 yards, Week 5-DeAndre Hopkins: 9 targets, 5 receptions, 56 yards, 1 TD, and Week 7-Jordan Matthews: 4 targets, 3 receptions, 10 yards).

\* Denotes started game

## **GAME-BY-GAME SPECIAL TEAMS STATISTICS**



										}	
	· ADAM THIELEN ·			ACKENSIE ALEXAND			JERICK McI				
OPPONENT	UAT	FF FR B		UAT	FF FR BK	OPPONENT	U		FF		BK
at TN - 9/11 vs. GB - 9/18*	2 0 2 0 0 0	0 0 0	at TN - 9/11 vs. GB - 9/18	0 1 1	0 0 0	at TN - 9/11 vs. GB - 9/18	0 (		0	0	0
at CAR - 9/25	1 0 1	0 0 0		0 0 0	0 0 0	at CAR - 9/25	0 (		0	0	0
vs. NYG - 10/3	0 0 0	0 0 0	vs. NYG - 10/3	0 0 0	0 0 0	vs. NYG - 10/3*	0 (		0	0	0
vs. HOU 10/9*	0 0 0	0 0 0	vs. HOU 10/9	0 0 0	0 0 0	vs. HOU 10/9*	0 (		0	0	0
at PHI - 10/23*	0 0 0	0 0 0	at PHI - 10/23	0 0 0	0 0 0	at PHI - 10/23		0	0	0	0
at CHI - 10/31			at CHI - 10/31			at CHI - 10/31		-	-	-	-
vs. DET - 11/8			vs. DET - 11/8			vs. DET - 11/8	-	-	-	-	-
at WAS - 11/13						at WAS - 11/13			-	-	-
vs. CAR - 11/20			vs. CAR - 11/20			vs. CAR - 11/20		-	-	-	-
at DET - 11/24 vs. DAL - 12/1			at DET - 11/24 vs. DAL - 12/1			at DET - 11/24 vs. DAL - 12/1		· -	-	-	_
at IAX - 12/11						at IAX - 12/11				-	<u> </u>
vs. IND - 12/18			– ' <u> </u>			vs. IND - 12/18			-	-	_
at GB - 12/24			at GB - 12/24			at GB - 12/24	-		-	-	-
vs. CHI - 1/1/17			vs. CHI - 1/1/17			vs. CHI - 1/1/17	-		-	-	-
2016 TOTALS	3 0 3	0 0 0	2016 TOTALS	0 1 1	0 0 0	2016 TOTALS	1 '	1 2	0	0	0
٦.		CD.			_	24	ANDDEN	CENIDEI			
OPPONENT	TRAE WAYNES			· JAYRON KEARSE		OPPONENT	· ANDREW	•			DIZ
at TN - 9/11*	U A T	FF FR BF	at TN - 9/11	U A T 1 0 1	FF FR BK 0 0 0	at TN - 9/11*	U /		FF 0	FR 0	BK 0
vs. GB - 9/18*	0 0 0	0 0 0	vs. GB - 9/18	0 0 0	0 0 0	vs. GB - 9/18*		) 0	0	0	0
at CAR - 9/25	0 0 0	0 0 0	at CAR - 9/25	0 0 0	0 0 0	at CAR - 9/25*		) 0	0	0	0
vs. NYG - 10/3	0 0 0	0 0 0	vs. NYG - 10/3	0 0 0	0 0 0	vs. NYG - 10/3*	0 (		0	0	0
vs. HOU 10/9	1 0 1	0 0 0	vs. HOU 10/9	0 1 1	0 0 0	vs. HOU 10/9*	1		0	0	0
at PHI - 10/23	0 0 0	0 0 0	at PHI - 10/23	0 0 0	0 0 0	at PHI - 10/23*	0 (		0	0	0
at CHI - 10/31			at CHI - 10/31			at CHI - 10/31	-	-	-	-	-
vs. DET - 11/8			vs. DET - 11/8			vs. DET - 11/8	-	-	-	-	-
at WAS - 11/13			at WAS - 11/13			at WAS - 11/13		-	-	-	-
vs. CAR - 11/20			vs. CAR - 11/20			vs. CAR - 11/20		-	-	-	-
at DET - 11/24			at DET - 11/24			at DET - 11/24		-	-	-	-
vs. DAL - 12/1			vs. DAL - 12/1			vs. DAL - 12/1		-	-	-	-
at JAX - 12/11			at JAX - 12/11 vs. IND - 12/18			at JAX - 12/11 vs. IND - 12/18			-	-	
vs. IND - 12/18 at GB - 12/24			at GB - 12/18			at GB - 12/18		· -		-	
vs. CHI - 1/1/17			vs. CHI - 1/1/17			vs. CHI - 1/1/17				-	_
2016 TOTALS	1 0 1	0 0 0	2016 TOTALS	1 1 2	0 0 0	2016 TOTALS	2 2		0	0	0
2010 101ALS 1 0 1 0 0 0 2010 101ALS 1 1 2 0 0 0											
						2010 1017120					
	MARCUS SHERELS			· ANTHONY HARRIS			48 · ZACH I	.INE · FE			
OPPONENT	U A T	FF FR B	OPPONENT	· <b>anthony harris</b> U A T	FF FR BK	OPPONENT	<b>48 · ZACH I</b> ∪ /	.INE · FE	FF		BK
OPPONENT at TN - 9/11	U A T 1 0 1	FF FR Bh	OPPONENT at TN - 9/11	• <b>ANTHONY HARRIS</b> U A T  0 1 1	FF FR BK 0 0 0	OPPONENT at TN - 9/11*	<b>48 · ZACH I</b> U /	. <b>INE · FE</b> A T	FF 0	0	0
OPPONENT at TN - 9/11 vs. GB - 9/18	U A T 1 0 1 0 0 0	FF FR BF 0 0 0 0 0 0	OPPONENT at TN - 9/11 vs. GB - 9/18	• ANTHONY HARRIS  U A T  0 1 1  1 0 1	FF FR BK 0 0 0 0 0	OPPONENT at TN - 9/11* vs. GB - 9/18	48 · ZACH I	.INE · FE	FF 0 0	0	0
OPPONENT at TN - 9/11 vs. GB - 9/18 at CAR - 9/25	U A T 1 0 1 0 0 0 0 0 0	FF FR BF 0 0 0 0 0 0 0 0 0	OPPONENT at TN - 9/11 vs. GB - 9/18 at CAR - 9/25	• ANTHONY HARRIS  U A T  0 1 1  1 0 1  2 0 2	FF FR BK 0 0 0 0 0 0 0 0 0	OPPONENT at TN - 9/11* vs. GB - 9/18 at CAR - 9/25	48 · ZACH I	INE • FE	FF 0 0	0 0	0 0
OPPONENT at TN - 9/11 vs. GB - 9/18 at CAR - 9/25 vs. NYG - 10/3	U A T 1 0 1 0 0 0 0 0 1 0 1	FF FR BF 0 0 0 0 0 0 0 0 0 0 0 0 0 0 0 0 0 0	OPPONENT at TN - 9/11 vs. GB - 9/18 at CAR - 9/25 vs. NYG - 10/3	U A T 0 1 1 1 0 1 2 0 2 0 0 0	FF FR BK 0 0 0 0 0 0 0 0 0 0 0	OPPONENT at TN - 9/11* vs. GB - 9/18 at CAR - 9/25 vs. NYG - 10/3*	48 · ZACH I U / 0 ( 1 ( 0 (	.INE · FE	FF 0 0 0	0 0 0	0 0 0
OPPONENT at TN - 9/11 vs. GB - 9/18 at CAR - 9/25 vs. NYG - 10/3 vs. HOU 10/9	U A T 1 0 1 0 0 0 0 0 1 0 1 0 1 1	FF FR BP 0 0 0 0 0 0 0 0 0 0 0 0 0 0 0 0 0 0	OPPONENT at TN - 9/11 vs. GB - 9/18 at CAR - 9/25 vs. NYG - 10/3 vs. HOU 10/9	U A T 0 1 1 1 0 1 2 0 2 0 0 0 1 0 1	FF FR BK 0 0 0 0 0 0 0 0 0 0 0 0 0 0 0 0 0	OPPONENT at TN - 9/11* vs. GB - 9/18 at CAR - 9/25 vs. NVG - 10/3* vs. HOU 10/9	48 · ZACH I  U 0 1 1 0 0 0 0 0 0 0 0 0 0 0 0 0 0 0	INE · FE  A T  D 0  D 1  D 0  D 0  D 0  D 0	FF 0 0 0 0	0 0 0 0	0 0 0 0
OPPONENT at TN - 9/11 vs. GB - 9/18 at CAR - 9/25 vs. NYG - 10/3 vs. HOU 10/9 at PHI - 10/23	U A T 1 0 1 0 0 0 0 0 1 0 1	FF FR BF 0 0 0 0 0 0 0 0 0 0 0 0 0 0 0 0 0 0	OPPONENT at TN - 9/11 vs. GB - 9/18 at CAR - 9/25 vs. NYG - 10/3 vs. HOU 10/9 at PHI - 10/23	U A T 0 1 1 1 0 1 2 0 2 0 0 0	FF FR BK 0 0 0 0 0 0 0 0 0 0 0	OPPONENT at TN - 9/11* vs. GB - 9/18 at CAR - 9/25 vs. NYG - 10/3* vs. HOU 10/9 at PHI - 10/23	48 · ZACH I  U 0 1 1 0 0 0 0 0 0 0 0 0 0 0 0 0 0 0	INE · FE  A T  D 0  D 1  D 0  D 0  D 0  D 0  D 0	FF 0 0 0	0 0 0	0 0 0
OPPONENT at TN - 9/11 vs. GB - 9/18 at CAR - 9/25 vs. NYG - 10/3 vs. HOU 10/9	U A T 1 0 1 0 0 0 0 0 1 0 1 0 1 0 1 0 1 0 0 0	FF FR BH 0 0 0 0 0 0 0 0 0 0 0 1 0 0 0 0 0 0 0 0 0 0	OPPONENT at TN - 9/11 vs. GB - 9/18 at CAR - 9/25 vs. NYG - 10/3 vs. HOU 10/9	U A T 0 1 1 1 0 1 2 0 2 0 0 0 1 0 1 0 0 0	FF FR BK 0	OPPONENT at TN - 9/11* vs. GB - 9/18 at CAR - 9/25 vs. NVG - 10/3* vs. HOU 10/9	48 · ZACH I	TO 0 0 0 0 0 0 0 0 0 0 0 0 0 0 0 0 0 0 0	FF 0 0 0 0 0 0 0 0 0 0 0 0 0 0 0 0 0 0	0 0 0 0 0	0 0 0 0 0
OPPONENT at TN - 9/11 vs. GB - 9/18 at CAR - 9/25 vs. NYG - 10/3 vs. HOU 10/9 at PHI - 10/23 at CHI - 10/31	U A T 1 0 1 0 0 0 0 0 1 0 1 0 1 1 0 1 1 0 0 0 0	FF FR BH 0 0 0 0 0 0 0 0 0 0 0 0 1 0 0 0 0 0 0 0 0 0 0 0 0 0	OPPONENT at TN - 9/11 vs. GB - 9/18 at CAR - 9/25 vs. NYG - 10/3 vs. HOU 10/9 at PHI - 10/23 at CHI - 10/31 vs. DET - 11/8	VANTHONY HARRIS  U A T  0 1 1  1 0 1  2 0 2  0 0 0  1 0 1  0 0 0	FF FR BK 0	OPPONENT at TN - 9/11* vs. GB - 9/18 at CAR - 9/25 vs. NYG - 10/3* vs. HOU 10/9 at PHI - 10/23 at CHI - 10/31	48 · ZACH I  U 0 1 0 0 0 0 0 0 0 0 0 0 0 0 0 0 0 0	TO 0 0 0 0 0 0 0 0 0 0 0 0 0 0 0 0 0 0 0	FF 0 0 0 0 0 0	0 0 0 0 0 0	0 0 0 0 0 0
OPPONENT at TN - 9/11 vs. GB - 9/18 at CAR - 9/25 vs. NYG - 10/3 vs. HOU 10/9 at PHI - 10/23 at CHI - 10/31 vs. DET - 11/8	U A T 1 0 1 0 0 0 0 0 0 1 0 1 0 1 1 0 0 0 1 0 1 0 0 0	FF FR BH 0 0 0 0 0 0 0 0 0 0 0 0 1 0 0 0 0 0 0 0 0 0 0 0 0 0	OPPONENT at TN - 9/11 vs. GB - 9/18 at CAR - 9/25 vs. NYG - 10/3 vs. HOU 10/9 at PHI - 10/23 at CHI - 10/31 vs. DET - 11/8 at WAS - 11/13 vs. CAR - 11/20	VANTHONY HARRIS  U A T 0 1 1 1 0 1 2 0 2 0 0 0 1 0 1 1 0 1 0 0 0	FF FR BK 0	OPPONENT at TN - 9/11* vs. GB - 9/18 at CAR - 9/25 vs. NYG - 10/3* vs. HOU 10/9 at PHI - 10/23 at CHI - 10/31 vs. DET - 11/8	48 · ZACH I  U 0 1 0 0 0 0 0 0 0 0 0 0 0 0 0 0 0 0	LINE - FE	FF 0 0 0 0 0 0 -	0 0 0 0 0 0	0 0 0 0 0 0
OPPONENT at TN - 9/11 vs. GB - 9/18 at CAR - 9/25 vs. NVG - 10/3 vs. HOU 10/9 at PHI - 10/23 at CHI - 10/31 vs. DET - 11/8 at WAS - 11/13 vs. CAR - 11/20 at DET - 11/24	U A T 1 0 1 0 0 0 0 0 0 1 0 1 0 1 1 0 0 0 0 0 0	FF FR BH 0 0 0 0 0 0 0 0 0 0 0 0 1 0 0 0 0 0 0 0 0 0 0	OPPONENT at TN - 9/11 vs. GB - 9/18 at CAR - 9/25 vs. NYG - 10/3 vs. HOU 10/9 at PHI - 10/23 at CHI - 10/31 vs. DET - 11/8 at WAS - 11/13 vs. CAR - 11/20 at DET - 11/24	VANTHONY HARRIS  U A T 0 1 1 1 0 1 2 0 2 0 0 0 1 0 1 0 0 0	FF FR BK 0	OPPONENT at TN - 9/11* vs. GB - 9/18 at CAR - 9/25 vs. NYG - 10/3* vs. HOU 10/9 at PHI - 10/23 at CHI - 10/31 vs. DET - 11/8 at WAS - 11/13 vs. CAR - 11/20 at DET - 11/24	48 · ZACH I	LINE - FE	FF 0 0 0 0 0 0 0	0 0 0 0 0 0 -	0 0 0 0 0 0
OPPONENT at TN - 9/11 vs. GB - 9/18 at CAR - 9/25 vs. NYG - 10/3 vs. HOU 10/9 at PHI - 10/23 at CHI - 10/31 vs. DET - 11/8 at WAS - 11/13 vs. CAR - 11/20 at DET - 11/24 vs. DAL - 12/1	U A T 1 0 1 0 0 0 0 0 1 0 1 0 0 1 0 0 1 0 0 1 0 0 0	FF FR Br 0 0 0 0 0 0 0 0 0 1 0	OPPONENT at TN - 9/11 vs. GB - 9/18 at CAR - 9/25 vs. NYG - 10/3 vs. HOU 10/9 at PHI - 10/23 at CHI - 10/31 vs. DET - 11/8 at WAS - 11/120 at DET - 11/24 vs. DAL - 12/1	VANTHONY HARRIS  U A T 0 1 1 1 0 1 2 0 2 0 0 0 1 0 1 0 0 0	FF FR BK 0	OPPONENT at TN - 9/11* vs. GB - 9/18 at CAR - 9/25 vs. NYG - 10/3* vs. HOU 10/9 at PHI - 10/23 at CHI - 10/31 vs. DET - 11/8 at WAS - 11/13 vs. CAR - 11/20 at DET - 11/24 vs. DAL - 12/1	48 · ZACH I	LINE - FE A T O O O 1 O O O O O O O O O O O O O O O O	FF 0 0 0 0 0 0	0 0 0 0 0 0	0 0 0 0 0 0 - - - -
OPPONENT at TN - 9/11 vs. GB - 9/18 at CAR - 9/25 vs. NYG - 10/3 vs. HOU 10/9 at PHI - 10/23 at CHI - 10/31 vs. DET - 11/8 at WAS - 11/13 vs. CAR - 11/20 at DET - 11/24 vs. DAL - 12/1 at JAX - 12/11	U A T 1 0 1 0 0 0 0 0 0 1 0 1 0 0 0 1 0 1 0 0 0	FF FR Br 0 0 0 0 0 0 0 0 0 0 0 0 1 0 0 0 0 0 0 0 0 0 0 0 0 0	OPPONENT at TN - 9/11 vs. GB - 9/18 at CAR - 9/25 vs. NYG - 10/3 vs. HOU 10/9 at PHI - 10/23 at CHI - 10/31 vs. DET - 11/8 at WAS - 11/120 at DET - 11/24 vs. DAL - 12/1 at JAX - 12/11	V ANTHONY HARRIS  U A T 0 1 1 1 0 1 2 0 2 0 0 0 1 0 1 0 0 0	FF FR BK 0	OPPONENT at TN - 9/11* vs. GB - 9/18 at CAR - 9/25 vs. NYG - 10/3* vs. HOU 10/9 at PHI - 10/23 at CHI - 10/31 vs. DET - 11/8 at WAS - 11/13 vs. CAR - 11/20 at DET - 11/24 vs. DAL - 12/1 at JAX - 12/11	48 · ZACH I  U  1  0  1  0  0  0  0  0  0	INE - FE	FF 0 0 0 0 0 0 0	0 0 0 0 0	0 0 0 0 0 0 - - - -
OPPONENT at TN - 9/11 vs. GB - 9/18 at CAR - 9/25 vs. NYG - 10/3 vs. HOU 10/9 at PHI - 10/23 at CHI - 10/31 vs. DET - 11/8 at WAS - 11/13 vs. CAR - 11/20 at DET - 11/24 vs. DAL - 12/1 at JAX - 12/11 vs. IND - 12/18	U A T 1 0 1 0 0 0 1 0 1 0 1 1 0 1 1 0 1 1 0	FF FR BH 0 0 0 0 0 0 0 0 0 0 0 0 1 0 0 0 0 0 0 0 0 0 0 0 0 0 0	OPPONENT at TN - 9/11 vs. GB - 9/18 at CAR - 9/25 vs. NYG - 10/3 vs. HOU 10/9 at PHI - 10/23 vs. DET - 11/8 at WAS - 11/13 vs. CAR - 11/20 at DET - 11/24 at DET - 11/24 vs. DAL - 12/1 at JAX - 12/1 vs. IND - 12/18	VANTHONY HARRIS  U A T 0 1 1 1 0 1 2 0 2 0 0 0 1 0 1 0 0 0	FF FR BK 0	OPPONENT at TN - 9/11* vs. GB - 9/18 at CAR - 9/25 vs. NYG - 10/3* vs. HOU 10/9 at PHI - 10/31 vs. DET - 11/8 at WAS - 11/13 vs. CAR - 11/20 at DET - 11/24 vs. DAL - 12/1 at JAX - 12/11 vs. IND - 12/18	48 · ZACH I	INE - FE	FF 0 0 0 0 0 0 0	0 0 0 0 0 0	0 0 0 0 0 0 - - - - -
OPPONENT at TN - 9/11 vs. GB - 9/18 at CAR - 9/25 vs. NYG - 10/3 vs. HOU 10/9 at PHI - 10/23 at CHI - 10/31 vs. DET - 11/8 at WAS - 11/13 vs. CAR - 11/20 at DET - 11/24 vs. DAL - 12/11 at JAX - 12/11 vs. IND - 12/18 at GB - 12/24	U A T 1 0 1 0 0 0 0 0 0 1 0 1 0 1 1 0 0 0 0	FF FR BH 0	OPPONENT at TN - 9/11 vs. GB - 9/18 at CAR - 9/25 vs. NYG - 10/3 vs. HOU 10/9 at PHI - 10/31 vs. DET - 11/8 at WAS - 11/13 vs. CAR - 11/20 at DET - 11/24 vs. DAL - 12/1 vs. IND - 12/11 at JAX - 12/11 vs. IND - 12/18 at GB - 12/24	VANTHONY HARRIS  U A T 0 1 1 1 0 1 2 0 2 0 0 0 1 0 1 0 0 0	FF FR BK 0	OPPONENT at TN - 9/11* vs. GB - 9/18 at CAR - 9/25 vs. NYG - 10/3* vs. HOU 10/9 at PHI - 10/23 at CHI - 10/31 vs. DET - 11/8 at WAS - 11/13 vs. CAR - 11/20 at DET - 11/24 vs. DAL - 12/1 at JAX - 12/11 vs. IND - 12/18 at GB - 12/24	48 · ZACH I	INE - FE	FF 0 0 0 0 0 0 0	0 0 0 0 0 0	0 0 0 0 0 0 - - - - -
OPPONENT at TN - 9/11 vs. GB - 9/18 at CAR - 9/25 vs. NVG - 10/3 vs. HOU 10/9 at PHI - 10/23 at CHI - 10/31 vs. DET - 11/8 at WAS - 11/13 vs. CAR - 11/20 at DET - 11/24 vs. DAL - 12/1 at JAX - 12/11 vs. IND - 12/18 at GB - 12/14 vs. CHI - 1/1/17	U A T 1 0 1 0 0 0 0 0 0 1 0 1 0 0 0 1 0 1 0 0 0	FF FR Br 0 0 0 0 0 0 0 0 0 1 0	OPPONENT at TN - 9/11 vs. GB - 9/18 at CAR - 9/25 vs. NYG - 10/3 vs. HOU 10/9 at PHI - 10/23 at CHI - 10/31 vs. DET - 11/8 at WAS - 11/13 vs. CAR - 11/20 at DET - 11/24 vs. DAL - 12/1 at JAX - 12/11 vs. IND - 12/18 at GB - 12/24 vs. CHI - 1/1/17	V ANTHONY HARRIS  U A T 0 1 1 1 0 1 2 0 2 0 0 0 1 0 1 0 0 0	FF FR BK 0	OPPONENT at TN - 9/11* vs. GB - 9/18 at CAR - 9/25 vs. NYG - 10/3* vs. HOU 10/9 at PHI - 10/23 at CHI - 10/31 vs. DET - 11/8 at WAS - 11/13 vs. CAR - 11/20 at DET - 11/24 vs. DAL - 12/1 at JAX - 12/11 vs. IND - 12/18 at GB - 12/24 vs. CHI - 1/1/17	48 · ZACH I	INE - FE	FF 0 0 0 0 0 0 0	0 0 0 0 0 0 0	0 0 0 0 0 - - - - - - - -
OPPONENT at TN - 9/11 vs. GB - 9/18 at CAR - 9/25 vs. NYG - 10/3 vs. HOU 10/9 at PHI - 10/23 at CHI - 10/31 vs. DET - 11/8 at WAS - 11/13 vs. CAR - 11/20 at DET - 11/24 vs. DAL - 12/11 at JAX - 12/11 vs. IND - 12/18 at GB - 12/24	U A T 1 0 1 0 0 0 0 0 0 1 0 1 0 1 1 0 0 0 0	FF FR BH 0	OPPONENT at TN - 9/11 vs. GB - 9/18 at CAR - 9/25 vs. NYG - 10/3 vs. HOU 10/9 at PHI - 10/31 vs. DET - 11/8 at WAS - 11/13 vs. CAR - 11/20 at DET - 11/24 vs. DAL - 12/1 vs. IND - 12/11 at JAX - 12/11 vs. IND - 12/18 at GB - 12/24	VANTHONY HARRIS  U A T 0 1 1 1 0 1 2 0 2 0 0 0 1 0 1 0 0 0	FF FR BK 0	OPPONENT at TN - 9/11* vs. GB - 9/18 at CAR - 9/25 vs. NYG - 10/3* vs. HOU 10/9 at PHI - 10/23 at CHI - 10/31 vs. DET - 11/8 at WAS - 11/13 vs. CAR - 11/20 at DET - 11/24 vs. DAL - 12/1 at JAX - 12/11 vs. IND - 12/18 at GB - 12/24	48 · ZACH I	INE - FE	FF 0 0 0 0 0 0 0	0 0 0 0 0 0	0 0 0 0 0 0 - - - - -
OPPONENT at TN - 9/11 vs. GB - 9/18 at CAR - 9/25 vs. NYG - 10/3 vs. HOU 10/9 at PHI - 10/23 at CHI - 10/31 vs. DET - 11/8 at WAS - 11/13 vs. CAR - 11/20 at DET - 11/24 vs. DAL - 12/1 at JAX - 12/11 vs. IND - 12/18 at GB - 12/24 vs. CHI - 1/1/17 2016 TOTALS	U A T 1 0 1 0 0 0 0 0 0 1 0 1 0 1 1 0 0 0 0 2 1 3	FF FR BH 0 1 0 NLB	OPPONENT at TN - 9/11 vs. GB - 9/18 at CAR - 9/25 vs. NYG - 10/3 vs. HOU 10/9 at PHI - 10/23 vs. DET - 11/8 at WAS - 11/13 vs. CAR - 11/20 at DET - 11/24 vs. DAL - 12/1 at JAX - 12/1 vs. IND - 12/18 at GB - 12/24 vs. CHI - 1/1/17	VANTHONY HARRIS  U A T 0 1 1 1 0 1 2 0 2 0 0 0 1 0 1 0 0 0	FF FR BK 0	OPPONENT at TN - 9/11* vs. GB - 9/18 at CAR - 9/25 vs. NYG - 10/3* vs. HOU 10/9 at PHI - 10/23 at CHI - 10/31 vs. DET - 11/8 at WAS - 11/13 vs. CAR - 11/20 at DET - 11/24 vs. DAL - 12/1 at JAX - 12/11 vs. IND - 12/18 at GB - 12/24 vs. CHI - 1/1/17 2016 TOTALS	48 · ZACH I  0 0  1 0  0 0  0 0  1 0  EMMANUEI	INE - FE	FF 0 0 0 0 0 0 0 0 0 0 0 0 0 0 0 0 0 0	0 0 0 0 0 0 0 0 0 0 0 0 0 0 0 0 0 0 0 0	0 0 0 0 0 0 - - - - - - - - -
OPPONENT at TN - 9/11 vs. GB - 9/18 at CAR - 9/25 vs. NYG - 10/3 vs. HOU 10/9 at PHI - 10/23 at CHI - 10/31 vs. DET - 11/8 at WAS - 11/13 vs. CAR - 11/20 at DET - 11/24 vs. DAL - 12/1 at JAX - 12/11 vs. IND - 12/18 at GB - 12/24 vs. CHI - 1/1/17 2016 TOTALS	U A T 1 0 1 0 0 0 0 0 0 1 0 1 0 0 0 1 0 1 0 0 0 2 1 3  EDMOND ROBINSO U A T	FF FR BH 0 1 0  N·LB FF FR BH	OPPONENT at TN - 9/11 vs. GB - 9/18 at CAR - 9/25 vs. NYG - 10/3 vs. HOU 10/9 at PHI - 10/23 at CHI - 10/31 vs. DET - 11/8 at WAS - 11/13 vs. CAR - 11/20 at DET - 11/24 vs. DAL - 12/1 vs. IND - 12/11 at JAX - 12/11 vs. IND - 12/18 at GB - 12/24 vs. CHI - 1/1/17	VANTHONY HARRIS  U A T 0 1 1 1 0 1 2 0 2 0 0 0 1 0 1 0 0 0	FF FR BK 0	OPPONENT at TN - 9/11* vs. GB - 9/18 at CAR - 9/25 vs. NYG - 10/3* vs. HOU 10/9 at PHI - 10/23 at CHI - 10/31 vs. DET - 11/8 at WAS - 11/13 vs. CAR - 11/20 at DET - 11/24 vs. DAL - 12/11 vs. IND - 12/18 at GB - 12/24 vs. CHI - 1/1/17 2016 TOTALS	48 - ZACH I  U 0 0 0 0 0 0 0 0 0 0 0 0	INE - FE A T O O O O O O O O O O O O O O O O O O O	FF 0 0 0 0 0 0 0 0 0 0 0 0 0 0 0 0 0 0	0 0 0 0 0 0 - - - - - - - 0	0 0 0 0 0 0 - - - - - - - 0
OPPONENT at TN - 9/11 vs. GB - 9/18 at CAR - 9/25 vs. NYG - 10/3 vs. HOU 10/9 at PHI - 10/23 at CHI - 10/31 vs. DET - 11/8 at WAS - 11/13 vs. CAR - 11/20 at DET - 11/24 vs. DAL - 12/1 at JAX - 12/11 vs. IND - 12/18 at GB - 12/24 vs. CHI - 1/1/17 2016 TOTALS	U A T 1 0 1 0 0 0 0 0 0 1 0 1 0 0 0 1 0 1 0 0 0 2 1 3  EDMOND ROBINSO U A T INA	FF FR BH 0 0 0 0 0 0 0 0 0 0 1 0	OPPONENT at TN - 9/11 vs. GB - 9/18 at CAR - 9/25 vs. NYG - 10/3 vs. HOU 10/9 at PHI - 10/23 at CHI - 10/31 vs. DET - 11/8 at WAS - 11/13 vs. CAR - 11/20 at DET - 11/24 vs. DAL - 12/1 at JAX - 12/11 vs. IND - 12/18 at GB - 12/24 vs. CHI - 1/1/17 2016 TOTALS	VANTHONY HARRIS  U A T 0 1 1 1 0 1 2 0 2 0 0 0 1 0 1 0 0 0 1 0 1 57 - AUDIE COLE- LB U A T 0 0 0	FF FR BK 0	OPPONENT at TN - 9/11* vs. GB - 9/18 at CAR - 9/25 vs. NYG - 10/3* vs. HOU 10/9 at PHI - 10/23 at CHI - 10/13 vs. DET - 11/8 at WAS - 11/13 vs. CAR - 11/20 at DET - 11/24 vs. DAL - 12/11 vs. IND - 12/18 at GB - 12/24 vs. CHI - 1/1/17 2016 TOTALS	48 - ZACH I  U  0  1  0  0  0  0  0  1  1  (	T	FF 0 0 0 0 0 0 0 0 0 0 0 0 0 0 0 0 0 0	0 0 0 0 0 0 - - - - - - 0	0 0 0 0 0 0 0 
OPPONENT at TN - 9/11 vs. GB - 9/18 at CAR - 9/25 vs. NVG - 10/3 vs. HOU 10/9 at PHI - 10/23 at CHI - 10/31 vs. DET - 11/8 at WAS - 11/120 at DET - 11/24 vs. DAL - 12/1 at JAX - 12/11 vs. IND - 12/18 at GB - 12/24 vs. CHI - 1/1/17 2016 TOTALS  51 ·  OPPONENT at TN - 9/11 vs. GB - 9/18	U A T 1 0 1 0 0 0 0 0 0 1 0 1 0 0 0 1 0 1 0 0 0 2 1 3  EDMOND ROBINSO U A T INA INA INA	FF FR BH 0	OPPONENT at TN - 9/11 vs. GB - 9/18 at CAR - 9/25 vs. NYG - 10/3 vs. HOU 10/9 at PHI - 10/23 at CHI - 10/31 vs. DET - 11/8 at WAS - 11/13 vs. CAR - 11/20 at DET - 11/24 vs. DAL - 12/1 at JAX - 12/11 vs. IND - 12/18 at GB - 12/24 vs. CHI - 1/1/17 2016 TOTALS  OPPONENT at TN - 9/11 vs. GB - 9/18	VANTHONY HARRIS  U A T 0 1 1 1 0 1 2 0 2 0 0 0 1 0 1 0 0 0	FF FR BK 0	OPPONENT at TN - 9/11* vs. GB - 9/18 at CAR - 9/25 vs. NYG - 10/3* vs. HOU 10/9 at PHI - 10/23 at CHI - 10/31 vs. DET - 11/8 at WAS - 11/13 vs. CAR - 11/20 at DET - 11/24 vs. DAL - 12/1 vs. IND - 12/18 at GB - 12/24 vs. CHI - 1/1/17 2016 TOTALS	48 - ZACH I  U  0  1  0  0  0  0  0  0	T	FF 0 0 0 0 0 0 0 0 0 0 0 0 0 0 0 0 0 0	0 0 0 0 0 0 - - - - - - - 0	0 0 0 0 0 0 0 
OPPONENT at TN - 9/11 vs. GB - 9/18 at CAR - 9/25 vs. NVG - 10/3 vs. HOU 10/9 at PHI - 10/23 at CHI - 10/31 vs. DET - 11/8 at WAS - 11/13 vs. CAR - 11/20 at DET - 11/24 vs. DAL - 12/1 at JAX - 12/11 vs. IND - 12/18 at GB - 12/24 vs. CHI - 1/1/17 2016 TOTALS	U A T 1 0 1 0 0 0 0 0 0 1 0 1 0 0 0 1 0 1 0 0 0 2 1 3  EDMOND ROBINSO U A TM INA 1NA 0 1 1	FF FR BH 0	OPPONENT at TN - 9/11 vs. GB - 9/18 at CAR - 9/25 vs. NYG - 10/3 vs. HOU 10/9 at PHI - 10/23 at CHI - 10/31 vs. DET - 11/8 at WAS - 11/13 vs. CAR - 11/20 at DET - 11/24 vs. DAL - 12/1 at JAX - 12/1 vs. IND - 12/18 at GB - 12/24 vs. CHI - 1/1/17 2016 TOTALS  OPPONENT at TN - 9/11 vs. GB - 9/18 at CAR - 9/25	VANTHONY HARRIS  U A T 0 1 1 1 0 1 2 0 2 0 0 0 1 0 1 0 0 0	FF FR BK 0	OPPONENT at TN - 9/11* vs. GB - 9/18 at CAR - 9/25 vs. NYG - 10/3* vs. HOU 10/9 at PHI - 10/23 at CHI - 10/31 vs. DET - 11/8 at WAS - 11/13 vs. CAR - 11/20 at DET - 11/24 vs. DAL - 12/11 vs. IND - 12/18 at GB - 12/24 vs. CHI - 1/1/17 2016 TOTALS  OPPONENT at TN - 9/11 vs. GB - 9/18 at CAR - 9/25	48 · ZACH I  U  0  1  0  0  0  0  0  0  0  1  0  0  0	NE - FE	FF 0 0 0 0 0 0 0 0 0 0 0 0 0 0 0 0 0 0	0 0 0 0 0 0 	0 0 0 0 0 0 
OPPONENT at TN - 9/11 vs. GB - 9/18 at CAR - 9/25 vs. NYG - 10/3 vs. HOU 10/9 at PHI - 10/23 at CHI - 10/31 vs. DET - 11/8 at WAS - 11/13 vs. CAR - 11/20 at DET - 11/24 vs. DAL - 12/11 at JAX - 12/11 vs. IND - 12/18 at GB - 12/24 vs. CHI - 1/1/17 2016 TOTALS  51 ·  OPPONENT at TN - 9/11 vs. GB - 9/18 at CAR - 9/25 vs. NYG - 10/3	U A T 1 0 1 0 0 0 0 0 0 1 0 1 0 1 1 0 0 0 0 2 1 3  EDMOND ROBINSO U A T INA INA 0 1 1 0 0 0 0	FF FR BH 0	OPPONENT at TN - 9/11 vs. GB - 9/18 at CAR - 9/25 vs. NYG - 10/3 vs. HOU 10/9 at PHI - 10/23 at CHI - 10/31 vs. DET - 11/8 at WAS - 11/13 vs. CAR - 11/20 at DET - 11/24 vs. DAL - 12/1 at JAX - 12/1 vs. IND - 12/18 at GB - 12/24 vs. CHI - 1/1/17 2016 TOTALS  OPPONENT at TN - 9/11 vs. GB - 9/18 at CAR - 9/25 vs. NYG - 10/3	VANTHONY HARRIS  U A T 0 1 1 1 0 1 2 0 2 0 0 0 1 0 1 0 0 0	FF FR BK 0 FF FR BK 0 0 0 0 0 0 0	OPPONENT at TN - 9/11* vs. GB - 9/18 at CAR - 9/25 vs. NYG - 10/3* vs. HOU 10/9 at PHI - 10/23 at CHI - 10/31 vs. DET - 11/8 at WAS - 11/13 vs. CAR - 11/20 at DET - 11/24 vs. DAL - 12/1 at JAX - 12/11 vs. IND - 12/18 at GB - 12/24 vs. CHI - 1/1/17 2016 TOTALS  59 - OPPONENT at TN - 9/11 vs. GB - 9/18 at CAR - 9/25 vs. NYG - 10/3	48 - ZACH I  U  0 0 0 0 0 0 0 0 0 0 0 0 0 0 0 0 0	NE - FE	FF 0 0 0 0 0 0 0 0 0 0 0 0 0 0 0 0 0 0	0 0 0 0 0 0 	0 0 0 0 0 0 
OPPONENT at TN - 9/11 vs. GB - 9/18 at CAR - 9/25 vs. NYG - 10/3 vs. HOU 10/9 at PHI - 10/23 at CHI - 10/31 vs. DET - 11/8 at WAS - 11/13 vs. CAR - 11/20 at DET - 11/24 vs. DAL - 12/1 at JAX - 12/11 vs. IND - 12/18 at GB - 12/24 vs. CHI - 1/1/17 2016 TOTALS  51 · OPPONENT at TN - 9/11 vs. GB - 9/18 at CAR - 9/25 vs. NYG - 10/3 vs. HOU 10/9	U A T 1 0 1 0 0 0 0 0 0 1 0 1 0 0 0 1 0 1 0 0 0 2 1 3  EDMOND ROBINSO U A T IN/ IN/ 0 1 1 0 0 0 0 0 0 0 0 0 0 0 0 0 0	FF FR BH 0	OPPONENT at TN - 9/11 vs. GB - 9/18 at CAR - 9/25 vs. NYG - 10/3 vs. HOU 10/9 at PHI - 10/23 at CHI - 10/31 vs. DET - 11/8 at WAS - 11/13 vs. CAR - 11/20 at DET - 11/24 vs. DAL - 12/1 at JAX - 12/11 vs. IND - 12/18 at GB - 12/24 vs. CHI - 1/1/17 2016 TOTALS  OPPONENT at TN - 9/11 vs. GB - 9/18 at CAR - 9/25 vs. NYG - 10/3 vs. HOU 10/9	VANTHONY HARRIS  U A T 0 1 1 1 0 1 2 0 2 0 0 0 1 0 1 0 0 0	FF FR BK 0  FF FR BK 0 0 0 0 0 0 0 0 0 0	OPPONENT at TN - 9/11* vs. GB - 9/18 at CAR - 9/25 vs. NYG - 10/3* vs. HOU 10/9 at PHI - 10/23 at CHI - 10/31 vs. DET - 11/8 at WAS - 11/13 vs. CAR - 11/20 at DET - 11/24 vs. DAL - 12/11 vs. IND - 12/18 at GB - 12/24 vs. CHI - 1/1/17 2016 TOTALS  59 OPPONENT at TN - 9/11 vs. GB - 9/18 at CAR - 9/25 vs. NYG - 10/3 vs. HOU 10/9	48 - ZACH I  0 (1) 0 (1) 0 (1) 0 (1) 0 (1)	T	FF 0 0 0 0 0 0 0 0 0 0 0 0 0 0 0 0 0 0	0 0 0 0 0 0 - - - - - - 0 0 FR 0 0 0	0 0 0 0 0 0 
OPPONENT at TN - 9/11 vs. GB - 9/18 at CAR - 9/25 vs. NYG - 10/3 vs. HOU 10/9 at PHI - 10/23 at CHI - 10/31 vs. DET - 11/8 at WAS - 11/13 vs. CAR - 11/20 at DET - 11/24 vs. DAL - 12/1 at JAX - 12/11 vs. IND - 12/18 at GB - 12/24 vs. CHI - 1/1/17 2016 TOTALS  51 ·  OPPONENT at TN - 9/11 vs. GB - 9/18 at CAR - 9/25 vs. NYG - 10/3 vs. HOU 10/9 at PHI - 10/23	U A T 1 0 1 0 0 0 0 0 0 1 0 1 0 1 1 0 0 0 0 2 1 3  EDMOND ROBINSO U A T INA INA 0 1 1 0 0 0 0	FF FR BH 0	OPPONENT at TN - 9/11 vs. GB - 9/18 at CAR - 9/25 vs. NYG - 10/3 vs. HOU 10/9 at PHI - 10/23 at CHI - 10/31 vs. DAL - 11/13 vs. CAR - 11/20 at DET - 11/24 vs. DAL - 12/1 at JAX - 12/11 vs. IND - 12/18 at GB - 12/24 vs. CHI - 1/1/17 2016 TOTALS  OPPONENT at TN - 9/11 vs. GB - 9/18 at CAR - 9/25 vs. NYG - 10/3 vs. HOU 10/9 at PHI - 10/23	VANTHONY HARRIS  U A T 0 1 1 1 0 1 2 0 2 0 0 0 1 0 1 0 0 0	FF FR BK 0 FF FR BK 0 0 0 0 0 0 0	OPPONENT at TN - 9/11* vs. GB - 9/18 at CAR - 9/25 vs. NYG - 10/3* vs. HOU 10/9 at PHI - 10/23 at CHI - 10/31 vs. DET - 11/8 at WAS - 11/13 vs. CAR - 11/20 at DET - 11/24 vs. DAL - 12/1 at JAX - 12/11 vs. IND - 12/18 at GB - 12/24 vs. CHI - 1/1/17 2016 TOTALS  59 - OPPONENT at TN - 9/11 vs. GB - 9/18 at CAR - 9/25 vs. NYG - 10/3 vs. HOU 10/9 at PHI - 10/23	48 - ZACH I  U  0 0 0 0 0 0 0 0 0 0 0 0 0 0 0 0 0	T	FF 0 0 0 0 0 0 0 0 0 0 0 0 0 0 0 0 0 0	0 0 0 0 0 0 	0 0 0 0 0 0 
OPPONENT at TN - 9/11 vs. GB - 9/18 at CAR - 9/25 vs. NYG - 10/3 vs. HOU 10/9 at PHI - 10/23 at CHI - 10/31 vs. DET - 11/8 at WAS - 11/120 at DET - 11/24 vs. DAL - 12/1 at JAX - 12/11 vs. IND - 12/18 at GB - 12/24 vs. CHI - 1/1/17 2016 TOTALS  51 ·  OPPONENT at TN - 9/11 vs. GB - 9/18 at CAR - 9/25 vs. NYG - 10/3 vs. HOU 10/9 at PHI - 10/23 at CHI - 10/31	U A T 1 0 1 0 0 0 0 0 0 1 0 1 0 0 0 1 0 1 0 0 0 2 1 3  EDMOND ROBINSO U A T IN/ IN/ IN/ 0 1 1 0 0 0 0 0 0 0 0 0 0 0 0 0 0	FF FR BH 0	OPPONENT at TN - 9/11 vs. GB - 9/18 at CAR - 9/25 vs. NYG - 10/3 vs. HOU 10/9 at PHI - 10/23 at CHI - 10/31 vs. DET - 11/8 at WAS - 11/13 vs. CAR - 11/20 at DET - 11/24 vs. DAL - 12/1 at JAX - 12/11 vs. IND - 12/18 at GB - 12/24 vs. CHI - 1/1/17 2016 TOTALS  OPPONENT at TN - 9/11 vs. GB - 9/18 at CAR - 9/25 vs. NYG - 10/3 vs. HOU 10/9 at PHI - 10/23 at CHI - 10/31	VANTHONY HARRIS  U A T 0 1 1 1 0 1 2 0 2 0 0 0 1 0 1 0 0 0 1 0 1 5 57 - AUDIE COLE- LB U A T 0 0 0 0 1 1 0 0 0 1 1 0 1 1 0 0 0	FF FR BK 0	OPPONENT at TN - 9/11* vs. GB - 9/18 at CAR - 9/25 vs. NYG - 10/3* vs. HOU 10/9 at PHI - 10/23 at CHI - 10/31 vs. DET - 11/20 at DET - 11/20 at DET - 11/20 at DET - 11/21 vs. DAL - 12/1 vs. DAL - 12/1 vs. IND - 12/18 at GB - 12/24 vs. CHI - 1/1/17 2016 TOTALS  59 · OPPONENT at TN - 9/11 vs. GB - 9/18 at CAR - 9/25 vs. NYG - 10/3 vs. HOU 10/9 at PHI - 10/23 at CHI - 10/31	48 - ZACH I  U  0  1  0  0  0  0  0  0  0  0  0  0  0	T	FF 0 0 0 0 0 0 0 0 0 0 0 0 0 0 0 0 0 0	0 0 0 0 0 0 	0 0 0 0 0 0 
OPPONENT at TN - 9/11 vs. GB - 9/18 at CAR - 9/25 vs. NYG - 10/3 vs. HOU 10/9 at PHI - 10/23 at CHI - 10/31 vs. DET - 11/8 at WAS - 11/13 vs. CAR - 11/20 at DET - 11/24 vs. DAL - 12/1 at JAX - 12/11 vs. IND - 12/18 at GB - 12/24 vs. CHI - 1/1/17 2016 TOTALS  51 ·  OPPONENT at TN - 9/11 vs. GB - 9/18 at CAR - 9/25 vs. NYG - 10/3 vs. HOU 10/9 at PHI - 10/23	U A T 1 0 1 0 0 0 0 0 0 1 0 1 0 0 0 1 0 1 0 0 0 2 1 3  EDMOND ROBINSO U A T INA 0 1 1 0 0 0 0 1 0 0 0 0 0 0 0 0 0 0 0 0	FF FR BH 0	OPPONENT at TN - 9/11 vs. GB - 9/18 at CAR - 9/25 vs. NYG - 10/3 vs. HOU 10/9 at PHI - 10/23 at CHI - 10/31 vs. DAL - 11/13 vs. CAR - 11/20 at DET - 11/24 vs. DAL - 12/1 at JAX - 12/11 vs. IND - 12/18 at GB - 12/24 vs. CHI - 1/1/17 2016 TOTALS  OPPONENT at TN - 9/11 vs. GB - 9/18 at CAR - 9/25 vs. NYG - 10/3 vs. HOU 10/9 at PHI - 10/23 at CHI - 10/31	VANTHONY HARRIS  U A T 0 1 1 1 0 1 2 0 2 0 0 0 1 0 1 0 0 0 1 0 1 57 - AUDIE COLE- LB U A T 0 0 0 0 1 1 0 0 0 1 0 1 1 0 1 1 0 1	FF FR BK 0	OPPONENT at TN - 9/11* vs. GB - 9/18 at CAR - 9/25 vs. NYG - 10/3* vs. HOU 10/9 at PHI - 10/23 at CHI - 10/31 vs. DET - 11/8 at WAS - 11/13 vs. CAR - 11/20 at DET - 11/24 vs. DAL - 12/1 at JAX - 12/11 vs. IND - 12/18 at GB - 12/24 vs. CHI - 1/1/17 2016 TOTALS  59 - OPPONENT at TN - 9/11 vs. GB - 9/18 at CAR - 9/25 vs. NYG - 10/3 vs. HOU 10/9 at PHI - 10/23	48 · ZACH I  0 0  1 0  0 0  0 0  0 0  1 0  EMMANUEI  U / 0 0  0 0  1 1  0 0	LINE - FE	FF 0 0 0 0 0 0 0 0 0 0 0 0 0 0 0 0 0 0	0 0 0 0 0 0 	0 0 0 0 0 0 0 
OPPONENT at TN - 9/11 vs. GB - 9/18 at CAR - 9/25 vs. NYG - 10/3 vs. HOU 10/9 at PHI - 10/23 at CHI - 10/31 vs. DET - 11/8 at WAS - 11/13 vs. CAR - 11/20 at DET - 11/24 vs. DAL - 12/11 vs. IND - 12/18 at GB - 12/24 vs. CHI - 1/1/17 2016 TOTALS  51 ·  OPPONENT at TN - 9/11 vs. GB - 9/18 at CAR - 9/25 vs. NYG - 10/3 vs. HOU 10/9 at PHI - 10/23 at CHI - 10/23 vs. HOU 10/9 at PHI - 10/23 vs. DET - 11/8	U A T 1 0 1 0 0 0 0 0 0 1 0 1 0 1 1 0 0 0 0 1 0 1 1 0 1 0 0 0 0 2 1 3  EDMOND ROBINSO U A T INA INA INA 0 0 0 0 0 0 0 0 0 0 0 0 0 0 0 0 0 0 0	FF FR BH 0 1 0  N•LB FF FR BH ACTIVE ACTIVE 0 0 0 0 0 0 0 0 0 0 0 0 0 0 0 0 0 0 0	OPPONENT at TN - 9/11 vs. GB - 9/18 at CAR - 9/25 vs. NYG - 10/3 vs. HOU 10/9 at PHI - 10/23 at CHI - 10/21 vs. DET - 11/8 at WAS - 11/13 vs. CAR - 11/20 at DET - 11/24 vs. DAL - 12/1 at JAX - 12/1 vs. IND - 12/18 at GB - 12/24 vs. CHI - 1/1/17 2016 TOTALS  OPPONENT at TN - 9/11 vs. GB - 9/18 at CAR - 9/25 vs. NYG - 10/3 vs. HOU 10/9 at PHI - 10/23 at CHI - 10/21	VANTHONY HARRIS  U A T 0 1 1 1 0 1 2 0 2 0 0 0 1 0 1 0 0 0 1 5 57 - AUDIE COLE- LB U A T 0 0 0 0 0 1 1 0 0 0 1 0 1 1 0 1 1 0 1 1 0 1	FF FR BK 0	OPPONENT at TN - 9/11* vs. GB - 9/18 at CAR - 9/25 vs. NYG - 10/3* vs. HOU 10/9 at PHI - 10/23 at CHI - 10/31 vs. DET - 11/8 at WAS - 11/13 vs. CAR - 11/20 at DET - 11/20 vs. CHI - 10/11 vs. CHI - 10/11 vs. CHI - 10/13 vs. HOU 10/9 at PHI - 10/23 at CHI - 10/31 vs. DET - 11/8	48 - ZACH I  U  0  0  0  0  0  0  0  0  0  0  0  0	NE - FE	FF 0 0 0 0 0 0 0 0 0 0 0 0 0 0 0 0 0 0	0 0 0 0 0 0 	0 0 0 0 0 0 0 
OPPONENT at TN - 9/11 vs. GB - 9/18 at CAR - 9/25 vs. NYG - 10/3 vs. HOU 10/9 at PHI - 10/23 at CHI - 10/31 vs. DET - 11/8 at WAS - 11/12 vs. IND - 12/18 at GB - 12/14 vs. DAL - 12/1 vs. IND - 12/18 at GB - 12/24 vs. CHI - 1/1/17 2016 TOTALS  51 ·  OPPONENT at TN - 9/11 vs. GB - 9/18 at CAR - 9/25 vs. NYG - 10/3 vs. NYG - 10/3 vs. HOU 10/9 at PHI - 10/23 at CHI - 10/31 vs. DET - 11/8 at WAS - 11/120 st. DET - 11/18 at WAS - 11/120 st. DET - 11/24	U A T 1 0 1 0 0 0 0 0 0 1 0 1 1 0 1 0 1 1 0 0 0 0 2 1 3  EDMOND ROBINSO U A T INA INA 0 1 1 0	FF FR BH 0	OPPONENT at TN - 9/11 vs. GB - 9/18 at CAR - 9/25 vs. NYG - 10/3 vs. HOU 10/9 at PHI - 10/23 at CHI - 10/31 vs. DET - 11/8 at WAS - 11/13 vs. CAR - 11/20 at DET - 11/24 vs. DAL - 12/1 at JAX - 12/11 vs. IND - 12/18 at GB - 12/24 vs. CHI - 1/1/17 2016 TOTALS  OPPONENT at TN - 9/11 vs. GB - 9/18 at CAR - 9/25 vs. NYG - 10/3 vs. HOU 10/9 at PHI - 10/23 at CHI - 11/8 at WAS - 11/13 vs. CAR - 11/20 at DET - 11/24	VANTHONY HARRIS  U A T 0 1 1 1 0 1 2 0 2 0 0 0 1 0 1 0 0 0 5 7 - AUDIE COLE- LB U A T 0 0 0 0 1 1 0 0 0 1 0 1 1 0 1 1 0 1 1 0 1	FF FR BK 0	OPPONENT at TN - 9/11* vs. GB - 9/18 at CAR - 9/25 vs. NYG - 10/3* vs. HOU 10/9 at PHI - 10/23 at CHI - 11/14 vs. DAL - 12/1 at JAX - 12/11 vs. IND - 12/18 at GB - 12/24 vs. CHI - 1/1/17 2016 TOTALS  59 · OPPONENT at TN - 9/11 vs. GB - 9/18 at CAR - 9/25 vs. NYG - 10/3 vs. HOU 10/9 at CHI - 10/31 vs. DET - 11/23 at CAR - 11/20 vs. CHI - 1/1/17 2016 TOTALS	48 - ZACH I  U  0 0 0 0 0 0 0 0 0 0 0 0 0 0 0 0 0	NE - FE	FF 0 0 0 0 0 0 0 0 0 0 0 0 0 0 0 0 0 0	0 0 0 0 0 0 - - - - - 0 0 FR 0 0 0 0 0 - - - 0 0 0 0 0 0 0 0 0 0 0	0 0 0 0 0 0 0 
OPPONENT at TN - 9/11 vs. GB - 9/18 at CAR - 9/25 vs. NYG - 10/3 vs. HOU 10/9 at PHI - 10/23 at CHI - 10/31 vs. DET - 11/8 at WAS - 11/120 vs. DAL - 12/1 at JAX - 12/11 vs. IND - 12/18 at GB - 12/24 vs. DAL - 12/1 vs. IND - 12/18 at GB - 12/24 vs. CHI - 1/1/17 2016 TOTALS  51 ·  OPPONENT at TN - 9/11 vs. GB - 9/18 at CAR - 9/25 vs. NYG - 10/3 vs. HOU 10/9 at PHI - 10/23 at CHI - 10/31 vs. DET - 11/8 at WAS - 11/13 vs. DET - 11/8 at WAS - 11/13 vs. DAL - 12/1	U A T 1 0 1 0 0 0 0 0 0 1 0 1 0 0 1 0 0 0 1 0 1 0 0 0 2 1 3  EDMOND ROBINSO U A T IN/ IN/ 0 1 1 0	FF FR BH 0	OPPONENT at TN - 9/11 vs. GB - 9/18 at CAR - 9/25 vs. NYG - 10/3 vs. HOU 10/9 at PHI - 10/23 at CHI - 11/8 at WAS - 11/120 at DET - 11/24 vs. DAL - 12/1 at JAX - 12/11 vs. IND - 12/18 at GB - 12/24 vs. CHI - 1/1/17 2016 TOTALS  OPPONENT at TN - 9/11 vs. GB - 9/18 at CAR - 9/25 vs. NYG - 10/3 vs. HOU 10/9 at PHI - 10/23 at CHI - 10/31 vs. DET - 11/8 at WAS - 11/18 vs. CAR - 11/20 at DET - 11/24 vs. DAL - 12/1	VANTHONY HARRIS  U A T 0 1 1 1 0 1 2 0 2 0 0 0 1 0 1 0 0 0	FF FR BK 0	OPPONENT at TN - 9/11* vs. GB - 9/18 at CAR - 9/25 vs. NYG - 10/3* vs. HOU 10/9 at PHI - 10/23 at CHI - 11/20 at DET - 11/20 at DET - 11/20 vs. DAL - 12/11 vs. IND - 12/18 at GB - 12/24 vs. CHI - 1/1/17 2016 TOTALS  59 · OPPONENT at TN - 9/11 vs. GB - 9/18 at CAR - 9/25 vs. NYG - 10/3 vs. HOU 10/9 at PHI - 10/23 at CHI - 10/31 vs. CAR - 11/20 at DET - 11/8 at WAS - 11/13 vs. CAR - 11/20 at DET - 11/20	48 - ZACH I  U  0  1  0  0  0  0  0  0  0  0  0  0  0	LINE - FE	FF 0 0 0 0 0 0 0 0 0 0 0 0 0 0 0 0 0 0	0 0 0 0 0 0 - - - - - - 0 0 FR 0 0 0 0 - - - - 0 0	0 0 0 0 0 0 0 0 
OPPONENT at TN - 9/11 vs. GB - 9/18 at CAR - 9/25 vs. NYG - 10/3 vs. HOU 10/9 at PHI - 10/23 at CHI - 10/31 vs. DET - 11/8 at WAS - 11/13 vs. CAR - 11/120 at DET - 11/24 vs. DAL - 12/1 at JAX - 12/11 vs. IND - 12/18 at GB - 12/24 vs. CHI - 1/1/17 2016 TOTALS  51 ·  OPPONENT at TN - 9/11 vs. GB - 9/18 at CAR - 9/25 vs. NYG - 10/3 vs. HOU 10/9 at PHI - 10/23 at CHI - 10/31 vs. DET - 11/8 at WAS - 11/13 vs. CAR - 11/20 at DET - 11/20	U A T 1 0 1 0 0 0 0 0 0 1 0 1 0 1 1 0 0 0 0 2 1 3  EDMOND ROBINSO U A T INA 10 0	FF FR BH 0 1 0  N LB FF FR BH ACTIVE ACTIVE 0	OPPONENT at TN - 9/11 vs. GB - 9/18 at CAR - 9/25 vs. NYG - 10/3 vs. HOU 10/9 at PHI - 10/23 at CHI - 11/20 at DET - 11/20 at DET - 11/24 vs. DAL - 12/1 at JAX - 12/1 vs. GB - 9/18 at CAR - 9/25 vs. NYG - 10/3 vs. GB - 9/18 at CAR - 9/25 vs. NYG - 10/3 vs. GB - 9/18 at CAR - 11/20 at DET - 11/24 vs. CAR - 11/20 at TN - 9/11 vs. CB - 9/18 at CAR - 9/25 vs. NYG - 10/3 vs. HOU 10/9 at PHI - 10/23 at CHI - 10/23 at CHI - 11/24 vs. DAL - 12/1 at JAX - 12/11	VANTHONY HARRIS  U A T 0 1 1 1 0 1 2 0 2 0 0 0 1 0 1 0 0 0 1 5 57 - AUDIE COLE- LB U A T 0 0 0 0 0 1 1 0 0 0 1 0 1 1 0 1 1 0 1 1 0 1	FF FR BK 0	OPPONENT at TN - 9/11* vs. GB - 9/18 at CAR - 9/25 vs. NYG - 10/3* vs. HOU 10/9 at PHI - 10/23 at CHI - 10/23 vs. DET - 11/8 at WAS - 11/13 vs. CAR - 11/20 at DET - 11/24 vs. DAL - 12/11 vs. IND - 12/18 at GB - 12/24 vs. CHI - 11/17 2016 TOTALS  OPPONENT at TN - 9/11 vs. GB - 9/18 at CAR - 9/25 vs. NYG - 10/3 vs. HOU 10/9 at PHI - 10/23 at CHI - 10/31 vs. DET - 11/8 at WAS - 11/13 vs. CAR - 11/20 at DET - 11/20 at DET - 11/20 at DAL - 12/1 at JAX - 12/11 at JAX - 12/11 at JAX - 12/11	48 · ZACH I  U  0  1  0  0  0  0  0  0  0  0  0  0  0	LINE - FE	FF 0 0 0 0 0 0 0 0 0 0 0 0 0 0 0 0 0 0	0 0 0 0 0 0 0 	0 0 0 0 0 0 0 
OPPONENT at TN - 9/11 vs. GB - 9/18 at CAR - 9/25 vs. NYG - 10/3 vs. HOU 10/9 at PHI - 10/23 at CHI - 10/31 vs. DET - 11/8 at WAS - 11/13 vs. CAR - 11/20 at DET - 11/24 vs. DAL - 12/11 ts. IND - 12/18 at GB - 12/24 vs. CHI - 1/1/17 2016 TOTALS  51 ·  OPPONENT at TN - 9/11 vs. GB - 9/18 at CAR - 9/25 vs. NYG - 10/3 vs. HOU 10/9 at PHI - 10/23 at CHI - 10/31 vs. DET - 11/8 at WAS - 11/13 vs. CAR - 11/20 at DET - 11/24 vs. DAL - 12/1 at JAX - 12/11 vs. IND - 12/18	U A T 1 0 1 0 0 0 0 0 0 1 0 1 0 1 1 0 0 0 0 1 0 1 1 0 1 0 0 0 0 2 1 3  EDMOND ROBINSO U A T INA 0 1 1 0	FF FR BH 0	OPPONENT at TN - 9/11 vs. GB - 9/18 at CAR - 9/25 vs. NYG - 10/3 vs. HOU 10/9 at PHI - 10/23 at CHI - 10/31 vs. DET - 11/20 at DET - 11/24 vs. DAL - 12/1 at JAX - 12/11 vs. IND - 12/18 at CAR - 9/25 vs. NYG - 10/3 vs. HOU 10/9 at PHI - 10/23 at CHI - 1/1/17 2016 TOTALS  OPPONENT at TN - 9/11 vs. GB - 9/18 at CAR - 9/25 vs. NYG - 10/3 vs. HOU 10/9 at PHI - 10/23 at CHI - 11/20 at DET - 11/20 at DET - 11/20 at DAL - 12/1 at JAX - 12/11 vs. IND - 12/18	VANTHONY HARRIS  U A T 0 1 1 1 0 1 2 0 2 0 0 0 1 0 1 0 0 0 1 0 1 5 57 -AUDIE COLE- LB U A T 0 0 0 0 1 1 0 1 0 0 0 0 1 1 0 1 1 0 1 1 0 1 1 0 1 1 0 1	FF FR BK 0	OPPONENT at TN - 9/11* vs. GB - 9/18 at CAR - 9/25 vs. NYG - 10/3* vs. HOU 10/9 at PHI - 10/23 at CHI - 10/31 vs. DET - 11/20 at DET - 11/24 vs. DAL - 12/11 vs. IND - 12/18 at GB - 12/24 vs. CHI - 1/1/17 2016 TOTALS  59 · OPPONENT at TN - 9/11 vs. GB - 9/18 at CAR - 9/25 vs. NYG - 10/3 vs. HOU 10/9 at PHI - 10/31 vs. DET - 11/8 at WAS - 11/18 vs. CAR - 11/24 vs. DAL - 12/1 at JAX - 12/11 vs. CAR - 11/20 at DET - 11/24 vs. DAL - 12/1 at JAX - 12/11 vs. IND - 12/18	48 · ZACH I  U  0 0 0 0 0 0 0 0 0 0 0 0 0 0 0 0 0	NE - FE	FF 0 0 0 0 0 0 0 0 0 0 0 0 0 0 0 0 0 0	0 0 0 0 0 0 - - - - - - 0 0 FR 0 0 0 0 - - - - - - - - - - - - - - -	0 0 0 0 0 0 0 
OPPONENT at TN - 9/11 vs. GB - 9/18 at CAR - 9/25 vs. NYG - 10/3 vs. HOU 10/9 at PHI - 10/23 at CHI - 10/31 vs. DET - 11/8 at WAS - 11/13 vs. CAR - 11/20 at DET - 11/24 vs. DAL - 12/1 at JAX - 12/11 vs. IND - 12/18 at GB - 12/24 vs. CHI - 1/1/17 2016 TOTALS  51 ·  OPPONENT at TN - 9/11 vs. GB - 9/18 at CAR - 9/25 vs. NYG - 10/3 vs. HOU 10/9 at PHI - 10/23 at CHI - 10/31 vs. DET - 11/8 at WAS - 11/13 vs. CAR - 11/20 at DET - 11/24 vs. DAL - 12/1 at JAX - 12/11 vs. IND - 12/18 at GB - 12/24	U A T 1 0 1 0 0 0 0 0 0 1 0 1 0 1 1 0 0 0 2 1 3  EDMOND ROBINSO  U A T INV  INV  0 1 1 0	FF FR BH 0	OPPONENT at TN - 9/11 vs. GB - 9/18 at CAR - 9/25 vs. NYG - 10/3 vs. HOU 10/9 at PHI - 10/23 at CHI - 10/21 at WAS - 11/13 vs. CAR - 11/20 at DET - 11/24 vs. DAL - 12/1 at JAX - 12/11 vs. IND - 12/18 at GB - 12/24 vs. CHI - 1/1/17 2016 TOTALS  OPPONENT at TN - 9/11 vs. GB - 9/18 at CAR - 9/25 vs. NYG - 10/3 vs. HOU 10/9 at PHI - 10/23 at CHI - 10/31 vs. DET - 11/8 at WAS - 11/13 vs. CAR - 11/20 at DET - 11/24 vs. DAL - 12/1 at JAX - 12/11 vs. IND - 12/18 at WAS - 11/13 vs. CAR - 11/20 at DET - 11/24 vs. DAL - 12/1 at JAX - 12/11 vs. IND - 12/18 at GB - 12/24	- ANTHONY HARRIS  U A T 0 1 1 1 0 1 2 0 2 0 0 0 1 0 1 0 0 0 1 0 1 5 57 - AUDIE COLE- LB U A T 0 0 0 0 1 1 0 0 0 1 0 1 1 0 1 1 0 1 1 0 1 1 0 1 1 0 1 1 0 1 1 0 1 1 0 1	FF FR BK 0	OPPONENT at TN - 9/11* vs. GB - 9/18 at CAR - 9/25 vs. NYG - 10/3* vs. HOU 10/9 at PHI - 10/23 at CHI - 10/31 vs. DET - 11/8 at WAS - 11/13 vs. CAR - 11/20 at DET - 11/24 vs. DAL - 12/1 at JAX - 12/11 vs. IND - 12/18 at GB - 12/24 vs. CHI - 1/1/17 2016 TOTALS  59 - OPPONENT at TN - 9/11 vs. GB - 9/18 at CAR - 9/25 vs. NYG - 10/3 vs. HOU 10/9 at PHI - 10/23 at CHI - 10/31 vs. DET - 11/8 at WAS - 11/120 at DET - 11/24 vs. DAL - 12/1 at JAX - 12/11 vs. IND - 12/18	48 - ZACH I  U  0 0 0 0 0 0 0 0 0 0 0 0 0 0 0 0 0	NE - FE	FF 0 0 0 0 0 0 0 0 0 0 0 0 0 0 0 0 0 0	0 0 0 0 0 0 - - - - - 0 0 FR 0 0 0 0 - - - - - - - - - - - - - - -	0 0 0 0 0 0 0 
OPPONENT at TN - 9/11 vs. GB - 9/18 at CAR - 9/25 vs. NYG - 10/3 vs. HOU 10/9 at PHI - 10/23 at CHI - 10/31 vs. DET - 11/8 at WAS - 11/13 vs. CAR - 11/20 at DET - 11/24 vs. DAL - 12/11 ts. IND - 12/18 at GB - 12/24 vs. CHI - 1/1/17 2016 TOTALS  51 ·  OPPONENT at TN - 9/11 vs. GB - 9/18 at CAR - 9/25 vs. NYG - 10/3 vs. HOU 10/9 at PHI - 10/23 at CHI - 10/31 vs. DET - 11/8 at WAS - 11/13 vs. CAR - 11/20 at DET - 11/24 vs. DAL - 12/1 at JAX - 12/11 vs. IND - 12/18	U A T 1 0 1 0 0 0 0 0 0 1 0 1 0 1 1 0 0 0 0 1 0 1 1 0 1 0 0 0 0 2 1 3  EDMOND ROBINSO U A T INA 0 1 1 0	FF FR BH 0	OPPONENT at TN - 9/11 vs. GB - 9/18 at CAR - 9/25 vs. NYG - 10/3 vs. HOU 10/9 at PHI - 10/23 at CHI - 10/31 vs. DET - 11/8 at WAS - 11/13 vs. CAR - 11/20 at DET - 11/24 vs. DAL - 12/1 at JAX - 12/11 vs. IND - 12/18 at GB - 12/24 vs. CHI - 1/1/17 2016 TOTALS  OPPONENT at TN - 9/11 vs. GB - 9/18 at CAR - 9/25 vs. NYG - 10/3 vs. HOU 10/9 at PHI - 10/23 at CHI - 10/31 vs. DET - 11/8 at WAS - 11/13 vs. CAR - 11/20 at DET - 11/24 at JAX - 12/1 at JAX - 12/11 vs. IND - 12/18 at GB - 12/24 vs. IND - 12/18 at GB - 12/24	VANTHONY HARRIS  U A T 0 1 1 1 0 1 2 0 2 0 0 0 1 0 1 0 0 0 1 0 1 5 57 -AUDIE COLE- LB U A T 0 0 0 0 1 1 0 1 0 0 0 0 1 1 0 1 1 0 1 1 0 1 1 0 1 1 0 1	FF FR BK 0	OPPONENT at TN - 9/11* vs. GB - 9/18 at CAR - 9/25 vs. NYG - 10/3* vs. HOU 10/9 at PHI - 10/23 at CHI - 10/31 vs. DET - 11/20 at DET - 11/24 vs. DAL - 12/11 vs. IND - 12/18 at GB - 12/24 vs. CHI - 1/1/17 2016 TOTALS  59 · OPPONENT at TN - 9/11 vs. GB - 9/18 at CAR - 9/25 vs. NYG - 10/3 vs. HOU 10/9 at PHI - 10/31 vs. DET - 11/8 at WAS - 11/18 vs. CAR - 11/24 vs. DAL - 12/1 at JAX - 12/11 vs. CAR - 11/20 at DET - 11/24 vs. DAL - 12/1 at JAX - 12/11 vs. IND - 12/18	48 - ZACH I  U  0 0 0 0 0 0 0 0 0 0 0 0 0 0 0 0 0	LINE - FE	FF 0 0 0 0 0 0 0 0 0 0 0 0 0 0 0 0 0 0	0 0 0 0 0 0 - - - - - - 0 0 FR 0 0 0 0 - - - - - - - - - - - - - - -	0 0 0 0 0 0 0 

# **GAME-BY-GAME SPECIAL TEAMS STATISTICS**



84 · CORDA	RREL	LE PA	TTER!	50N · \	ΝR	
OPPONENT	U	Α	Т	FF	FR	BK
at TN - 9/11	0	0	0	0	0	0
vs. GB - 9/18	0	0	0	0	0	0
at CAR - 9/25*	1	0	1	0	0	0
vs. NYG - 10/3	0	0	0	0	0	0
vs. HOU 10/9*	1	0	1	0	0	0
at PHI - 10/23*	0	0	0	0	0	0
at CHI - 10/31	-	-	-	-	-	-
vs. DET - 11/8	-	-	-	-	-	-
at WAS - 11/13	-	-	-	-	-	-
vs. CAR - 11/20	-	-	-	-	-	-
at DET - 11/24	-	-	-	-	-	-
vs. DAL - 12/1	-	-	-	-	-	-
at JAX - 12/11	-	-	-	-	-	-
vs. IND - 12/18	-	-	-	-	-	-
at GB - 12/24	-	-	-	-	-	-
vs. CHI - 1/1/17	-	-	-	-	-	-
2016 TOTALS	2	0	2	0	0	0

94 · JUSTIN TRATTOU · DE							
OPPONENT	U	Α	Т	FF	FR	BK	
at TN - 9/11	0	0	0	0	0	0	
vs. GB - 9/18	0	0	0	0	0	0	
at CAR - 9/25	0	0	0	0	0	0	
vs. NYG - 10/3	1	0	1	0	0	0	
vs. HOU 10/9	0	1	1	0	0	0	
at PHI - 10/23	0	0	0	0	0	0	
at CHI - 10/31		-	-	-	-	-	
vs. DET - 11/8	-	-	-	-	-	-	
at WAS - 11/13		-	-	-	-	-	
vs. CAR - 11/20	-	-	-	-	-	-	
at DET - 11/24		-	-	-	-	-	
vs. DAL - 12/1	-	-	-	-	-	-	
at JAX - 12/11	-	-	-	-	-	-	
vs. IND - 12/18	-	-	-	-	-	-	
at GB - 12/24	-	-	-	-	-	-	
vs. CHI - 1/1/17	-	-	-	-	-	-	
2016 TOTALS	1	1	2	0	0	0	

99 · DANIELLE HUNTER · DE								
OPPONENT	U	Α	Т	FF	FR	BK		
at TN - 9/11	0	1	1	0	0	0		
vs. GB - 9/18	0	0	0	0	0	0		
at CAR - 9/25	0	0	0	0	0	0		
vs. NYG - 10/3	0	0	0	0	0	0		
vs. HOU 10/9	0	0	0	0	0	0		
at PHI - 10/23	0	0	0	0	0	0		
at CHI - 10/31		-	-	-	-	-		
vs. DET - 11/8	-	-	-	-	-	-		
at WAS - 11/13		-	-	-	-	-		
vs. CAR - 11/20	-	-	-	-	-	-		
at DET - 11/24		-	-	-	-	-		
vs. DAL - 12/1	-	-	-	-	-	-		
at JAX - 12/11		-	-	-	-	-		
vs. IND - 12/18	-	-	-	-	-	-		
at GB - 12/24		-	-	-	-	-		
vs. CHI - 1/1/17	-	-	-	-	-	-		
2016 TOTALS	0	1	1	0	0	0		



# THE LAST TIME...(playoff games in italics)

BY THE VIKINGS	CATEGORY	BY AN OPPONENT
403 yards, at Oakland, 11/15/15 475 yards, at New Orleans, 1/24/10	400 Yards Total Offense	433 yards, vs. Seattle, 12/6/15 518 yards, at N.Y. Giants, 1/14/01
558 yards, vs. Atlanta, 9/28/14 Has never happened	500 Yards Total Offense	512 yards, at Miami, 12/21/14 518 yards, at N.Y. Giants, 1/14/01
Teddy Bridgewater, 335 yards, at Arizona, 12/10/15 Brett Favre, 310 yards, at New Orleans, 1/24/10	300 Yards Passing In A Game By A Player	Carson Palmer, 310 yards, at Arizona, 12/10/15 Donovan McNabb, 300 yards, vs. Philadelphia, 1/4/08
Brett Favre, 446 yards, vs. Arizona, 11/7/10 Jeff George, 424 yards, at St. Louis, 1/16/00	400 Yards Passing In A Game By A Player	Nick Foles, 428 yards, vs. Philadelphia, 12/15/13 Has never happened
Teddy Bridgewater, vs. Chicago, 12/20/15 Brett Favre, vs Dallas, 1/17/10	4 TD Passes In A Game By A Player	Ryan Tannehill, at Miami, 12/21/14 Kerry Collins (5), at N.Y. Giants, 1/14/01
Adrian Peterson, 104 yards, vs N.Y. Giants, 12/27/15 Adrian Peterson, 122 yards, at New Orleans, 1/24/10	100 Yards Rushing In A Game By A Player	Thomas Rawls, 101 yards, vs. Seattle, 12/6/15 Terry Kirby, 120 yards, at San Francisco, 1/3/98
Adrian Peterson, 203 yards, at Oakland, 11/15/15 Has never happened	200 Yards Rushing In A Game By A Player	Walter Payton, 275 yards, at Chicago, 11/20/77 Has never happened
Matt Asiata, vs. Washington, 11/2/14 Adrian Peterson, at New Orleans, 1/24/10	3 TDs Rushing In A Game By A Player	Steven Jackson, vs. St. Louis, 12/31/06 Has never happened
Adam Thielen, 127 yards, vs. Houston, 10/9/16 Bernard Berrian, 102 yards, at New Orleans, 1/24/10	100 Yards Receiving In A Game By A Player	James Jones, 102 yards, at Green Bay, 1/3/16 Ike Hilliard, 155 yards, at N.Y. Giants, 1/14/01
Sidney Rice, 201 yards, vs. Baltimore, 10/18/09 Anthony Carter, 227 yards, at S.F., 1/9/88	200 Yards Receiving In A Game By A Player	Alshon Jeffery, 249 yards, vs. Chicago, 12/1/13 Has never happened
Marcus Robinson (15, 15, 2), vs. Cleveland, 11/27/05 Sidney Rice, (47, 16, 45), vs. Dallas, 1/17/10	3 TD Catches In A Game By A Player	Jordan Cameron (19,11,7), vs. Cleveland, 9/22/13 Has never happened
Matt Asiata, vs. Washington, 11/2/14 (3 rushing) Adrian Peterson, at New Orleans, 1/24/10 (3 rushing)	3 TD In A Game By A Player	Marshawn Lynch, at Seattle 11/17/13 (2 rushing, 1 receiving) <i>Mario Bates, vs. Arizona, 1/10/99 (3 rushing)</i>
Ahmad Rashad, vs. San Francisco, 9/2/79 (4 receiving) Has never happened	4 TD In A Game By A Player	Steven Jackson, vs. St. Louis 12/31/06 (3 rushing, 1 receiving)  Has never happened
Darren Sharper, at N.Y. Giants, 11/13/05 Has never happened	3 INTs In A Game By A Player	Deltha O'Neal, at Cincinnati, 9/18/05 Has never happened
Marcus Sherels, 79 yards, vs. Houston, 10/9/16 Anthony Carter, 84 yards, at New Orleans, 1/3/88	Punt Returned For A TD	Micah Hyde, 93 yards, vs. Green Bay, 10/27/13 Golden Richards, 63 yards, at Dallas, 12/30/73
Cordarrelle Patterson, 101 yards, vs. Seattle, 12/6/15 Has never happened	Kickoff Returned For A TD	Josh Huff, 98 yards, at Philadelphia, 10/23/16 Tony Horne, 95 yards, at St. Louis, 1/16/00
Eric Kendricks, 77 yards, at Tennessee, 9/11/16 Reggie Rutland, 27 yards, at San Francisco, 1/9/88	INT Returned For A TD	Vincent Rey, 25 yards, at Cincinnati, 12/22/13 Asante Samuel, 44 yards, vs. Philadelphia, 1/4/08
Danielle Hunter, 24 yards, at Tennessee, 9/11/16 Nate Wright, 20 yards, vs. St. Louis, 12/21/74	Fumble Returned For A TD	Nick Hayden, Recovered in End Zone, at Dallas, 11/3/13 Kevin Miniefield, 48 yards, vs. Chicago, 1/1/95
Adam Thielen and Jasper Brinkley, vs. Carolina, 11/30/14 Scott Studwell, at L.A. Rams, 12/31/78	Punt Blocked	Terrence Fede, at Miami, 12/21/14 Spencer Tillman, at San Francisco, 1/6/90
Adam Thielen, 30 yards and Everson Griffen 43 yards vs. Carolina, 11/30/14 (Blocked by Adam Thielen and Jasper Brinkley, respectively) Terry Brown, recovered in end zone, vs. Pittsburgh 1/12/75 (Blocked by Matt Blair)	Punt Blocked For TD	Garrett Wolfe, 17 yds, at Chicago, 10/19/08 (Blocked by Craig Steltz) Doug Rogers recovered blocked kick in end zone, vs. Atlanta, 1/9/83 (Blocked by Paul Davis)
Mike Merriweather, vs. L.A. Rams, 11/5/89 Has never happened	Punt Blocked For Safety	Terrence Fede, at Miami, 12/21/14 Has never happened
Cam Newton sacked in end zone by Danielle Hunter vs. Carolina, 9/25/16 Ron Jaworski tackled in end zone by Doug Martin and Matt Blair, at Philadelphia, 1/3/81	Safety Recorded	Jeff Locke, at Detroit, 10/25/15 Ran out of bounds in the end zone Fran Tarkenton tackled in end zone, vs. Pittsburgh, 1/12/75
Andrew Sendejo, at San Francisco, 9/14/15 Matt Blair, at Philadelphia, 1/3/81	Field Goal Blocked	Keith McGill at Oakland, 11/15/15 at Green Bay, 1/9/05
Antoine Winfield, 59 yards, at New Orleans, 10/6/08 Bobby Bryant, 90 yards, vs. L.A. Rams, 12/26/76	Blocked FG Returned For A TD	Chandler Jones, 58 yards, vs. New England, 9/14/14 Has never happened
Blair Walsh, at Carolina, 10/3/16 Chuck Nelson, at San Francisco, 1/1/89	PAT Missed (1 pt.)	Jason Hanson (kick aborted), at Detroit, 12/19/04 Mike Cofer, at San Francisco, 1/6/90
Everson Griffen, at New Orleans, 9/21/14 Carl Eller, at Dallas, 1/1/78	PAT Blocked	Remi Ayodele, at New Orleans, 9/9/10 Has never happened
Minnesota 50, Jacksonville 10, 12/20/98 Has never happened	50 Points Scored In A Game	San Francisco 51, Minnesota 7, 12/8/84 Has never happened
Minnesota 49, N.Y. Giants 17, vs N.Y. Giants, 12/27/15 Minnesota 41, Arizona 21, 1/10/99	40 Points Scored In A Game	Green Bay 42, Minnesota 10, at Green Bay, 10/2/14 N.Y. Giants 41, Minnesota 0, 1/14/01
Minnesota 13, Detroit 0, 12/5/93 Has never happened	Shutout Scored	Green Bay 34, Minnesota 0, 11/11/07 N.Y. Giants 41, Minnesota 0, 1/14/01
Minnesota 21, St. Louis 18, 11/8/15 Has never happened	Overtime Victory	Detroit 26, Minnesota 23, 9/25/11 New Orleans 31, Minnesota 28, 1/24/10
Jerick McKinnon rush, at Carolina, 9/25/16 Leroy Hoard run, at St. Louis, 1/16/00	Successful Two-Point Conversion	Carson Wentz rush at Philadelphia, 10/24/16 Has never happened



# U.S. BANK STADIUM INAUGURAL SEASON

# **MISCELLANEOUS STATS**

- First Downs and Fourth Down Efficiency
  - Red Zone Efficiency
  - Takeaways And Turnovers
    - Scoring Drives
- Individual and Team Single-Game Bests
- Week-by-Week Leaders and Week-by-Week Starters
  - · Vikings Record When
    - · Long Plays
    - · Gameday Inactives
    - Game Summaries

## **FIRST DOWNS EARNED - 2016 REGULAR SEASON**



# Total First Downs (First Downs on Third or Fourth Downs) One awarded to passer and receiver on passing plays

PLAYER	RUSHING	RECEIVING	PASSING	TOTAL
Sam Bradford	-	-	59 (24)	59
Stefon Diggs	-	21 (6)	-	21
Kyle Rudolph	-	19 (8)	-	19
Matt Asiata	12 (5)	4 (3)	-	16
Adam Thielen	-	14 (6)	-	14
Shaun Hill	-	-	12 (5)	12
Jerick McKinnon	8	2 (1)	-	10
Cordarrelle Patterson	1	7 (2)	-	8
Adrian Peterson	3 (2)	-	-	3
Charles Johnson	-	2	-	2
Jarius Wright	-	2 (2)	-	2
Zach Line	2 (1)	-	-	2
Rhett Ellison	1	-	-	1
Penalty	1 (1)	5 (2)	5 (2)	6
TOTAL	27 (9)	76 (31)	76 (31)	103 (40)*

<sup>\*</sup> Does not include passing first downs

# **2016 FOURTH DOWN EFFICIENCY AND CHALLENGE SUMMARY**



## **FOURTH DOWN EFFICIENCY**

	1111		
Game	Att.	Quarter	Play/Result/Drive Result
at Tennessee (9/11) vs. Green Bay (9/18)	0/0 4th-and-1 4th-and-19	- 2nd 4th	S. Bradford 4-yd pass to S. Diggs / Success / Touchdown S. Bradford incomplete pass / Fail / End of Game
at Carolina (9/25) vs. New York Giants (10/3) vs. Houston (10/9)	0/0 0/0 0/0	- - -	
at Philadelphia (10/23)	4th-and-1 4th-and-3 4th-and-14	4th 4th 4th	M. Asiata rush for no gain / Fail / T.O.D.  S. Bradford incomplete pass to K. Rudolph / Fail / T.O.D  S. Bradford 14-yard TD pass to C. Patterson / Success/ TD
at Chicago (10/31)	-	-	3. Diadrora 11 yara 12 pass to c. ratterson 7 success, 12
vs. Detroit (11/6)	-	-	
at Washington (11/13)	-	-	
vs. Arizona (11/20)	-	-	
at Atlanta (11/30)	-	-	
at Detroit (11/24)	-	-	
vs. Dallas (12/1)	-	-	
at Jacksonville (12/11)	-	-	
vs. Indianapolis (12/18)	-	-	
at Green Bay (12/24)			
vs. Chicago (1/1/17)			

#### **2016 REPLAY CHALLENGES**

2/5

# Date Opponent Quarter Time on Clock LOS Original Play/Challenge Challenged by Result Play Result

Regular Season

**TOTAL** 

Vikings: 0/0 Opponents: 0/0

# 2016 RED ZONE EFFICIENCY



			y)
AT TENNES	<b>SSEE (9/11/16)</b> 1st 2nd 3rd 4th OT Poss. TI	os FGs PTs	VS. DALLAS (12/1/16)
OFFENSE		2 6	1st 2nd 3rd 4th OT Poss. TDs FGs PTs OFFENSE
		1 16	
DEFENSE	1 1 0 1 - 3 2	1 10	DEFENSE
VS. GREEN	I BAY (9/18/16)		AT JACKSONVILLE (12/11/16)
	1st 2nd 3rd 4th OT Poss. TI		1st 2nd 3rd 4th OT Poss. TDs FGs PTs
OFFENSE	0 1 0 0 - 1 1	0 7	OFFENSE
DEFENSE	1 0 1 1 - 3 2	0 14	DEFENSE
AT CAROL	INA (9/25/16)		VS. INDIANAPOLIS (12/18/16)
	1st 2nd 3rd 4th OT Poss. TI		1st 2nd 3rd 4th OT Poss. TDs FGs PTs
OFFENSE	0 0 1 2 - 3 1	2 13	OFFENSE
DEFENSE	1 0 0 0 - 1 1	- 7	DEFENSE
VS. NEW Y	ORK GIANTS (10/3/16)		AT GREEN BAY (12/24/16)
	1st 2nd 3rd 4th OT Poss. TI		1st 2nd 3rd 4th OT Poss. TDs FGs PTs
OFFENSE	1 1 0 1 - 3 3	- 21	OFFENSE
DEFENSE	0 1 0 1 - 2 1	1 10	DEFENSE
VS. HOUS	TON (10/9/16)		VS. CHICAGO (1/1/17)
	1st 2nd 3rd 4th OT Poss. TI	os FGs PTs	1st 2nd 3rd 4th OT Poss. TDs FGs PTs
OFFENSE	1 1 0 1 - 3 2	1 17	OFFENSE
DEFENSE	0 1 0 1 - 2 1	1 10	DEFENSE
AT PHILAD	DELPHIA (10/23/16)		SEASON TOTALS
	1st 2nd 3rd 4th OT Poss. TI	os FGs PTs	1st 2nd 3rd 4th OT Poss. TDs FGs PTs
OFFENSE	2 0 0 2 - 4 1	- 7	OFFENSE 4 4 2 7 - 17 8 5 71
DEFENSE	0 1 1 1 - 3 1	2 13	DEFENSE 3 4 2 5 - 14 8 5 70
AT CHICAC	GO (10/31/16)		2016 COIN TOSS
	1st 2nd 3rd 4th OT Poss. TI	os FGs PTs	
OFFENSE			Date Opponent Call Actual Result
DEFENSE			9/11/16 at Tennessee Tails Heads Tenn. win and receive 9/18/16 vs. Green Bay Tails Tails GB win and defer, Vikings rec
			9/18/16 vs. Green Bay Tails Tails GB win and defer, Vikings rec 9/25/16 at Carolina Tails Tails MN win and defer
VS. DETRO	DIT (11/6/16)		10/3/16 vs. NY Giants Tails Heads MN win and defer
	1st 2nd 3rd 4th OT Poss. TI	os FGs PTs	10/9/16 vs. Houston Tails Tails Hou, win and defer
OFFENSE			10/23/16 at Philadelphia Tails Tails MIN win and defer
DEFENSE			10/31/16 at Chicago
			11/616 vs. Detroit
AT WASHII	NGTON (11/13/16)		11/13/16 at Washington
	1st 2nd 3rd 4th OT Poss. Ti	os FGs PTs	11/20/16 vs. Arizona
OFFENSE			11/24/16 at Detroit
DEFENSE			12/1/16 vs. Dallas 12/11/16 at Jacksonville
VS. ARIZO	NA (11/20/16)		12/18/16 vs. Indianapolis
	1st 2nd 3rd 4th OT Poss. TI	s FGs PTs	12/24/16 at Green Bay
OFFENSE			1/1/17 vs. Chicago
DEFENSE			Regular Season
AT DETRO	IT (11/24/16)		Vikings: 2/3 Opponents 2/3
DEINO	1st 2nd 3rd 4th OT Poss. To	s FGs PTs	5pp-1.0.10 413
OFFENSE			
DEFENSE			
DEI FINSE			

## **2016 TAKEAWAYS AND TURNOVERS**



#### **TAKEAWAYS**

16 Takeaways (9 INT, 7 FR)
5 resulted in 26 Vikings points
1 inside Vikings 20

6 First Half Takeaways (3 INT, 3 FR) 1 resulted in 7 Vikings points 1 inside Vikings 20

5 1st Quarter Takeaways (2 INT, 3 FR) 1 resulted in 7 Vikings points 0 inside Vikings 20

1 2nd Quarter Takeaway (1 INT, 0 FR) 0 resulted in 0 Vikings points 1 inside Vikings 20

10 Second Half Takeaways (6 INT, 4 FR) 5 resulted in 26 Vikings points 0 inside Vikings 20

4 3rd Quarter Takeaways (4 INT, 0 FR) 3 resulted in 12 Vikings points 0 inside Vikings 20

6 4th Quarter Takeaways (2 INT, 4 FR) 2 resulted in 14 Vikings points 0 inside Vikings 20

#### **TURNOVERS**

5 Turnovers (1 INT, 4 FL)

2 - resulted in 6 - opponents points

1 - inside opponents 20

4 First Half Turnovers (1 INT, 3 FL) 1 resulted in 3 opponents points 1 inside opponents 20

3 1st Quarter Turnovers (1 INT, 2 FL) 0 resulted in 0 opponents points 1 inside opponents 20

1 2nd Quarter Turnover (0 INT, 1 FL) 1 resulted in 3 opponents points 0 inside opponents 20

1 Second Half Turnover (0 INT, 1 FL) 1 resulted in 3 opponents points 0 inside opponents 20

0 3rd Quarter Turnoves (0 INT, 0 FL) 0 resulted in 0 opponents points 0 inside opponents 20

1 4th Quarter Turnover (0 INT, 1 FL) 1 resulted in 3 opponents points 0 inside opponents 20

4 Turnovers

3 Turnovers

1 Turnover

**0 Turnovers** 

**0 Turnovers** 

1 Turnover

**0 Turnovers** 

#### **PLUS/MINUS TURNOVER RATIO**

First Half	6 Takeaways
First Quarter	5 Takeaways
Second Quarter	1 Takeaways
Second Half	10 Takeaways
Third Quarter	4 Takeaways
Fourth Quarter	6 Takeaways
Overtime	0 Takeaways

16 Takeaways Totals 5 Turnovers

First Half

First Ouarter

Second Half

Overtime

Third Quarter

Fourth Quarter

Second Ouarter

**KEY** 

**Totals** 

INT = Interception FR = Fumbles Recovered FL = Fumbles Lost +11 Turnover Ratio

## **2016 TAKEAWAYS AND TURNOVERS BREAKDOWN**



## TAKEAWAYS - FUMBLE RECOVERIES & INTERCEPTIONS

DATE	OPPONENT	TAKEAWAY	QTR.	YD-LINE	RESULT
9-11	Tennessee	Interception - Eric Kendricks; 77-yard return (TD)	3rd	MIN-23	Touchdown
9-11	Tennessee	Fumble; Recover - Hunter (TD)	4th	TEN-24	Touchdown
9-11	Tennessee	Fumble; Forced- Joseph, Recover - Sendejo	4th	TEN-48	Punt
9-18	Green Bay	Fumble; Forced-Kendricks, Recover-Sendejo	1st	GB-10	Fumble
9-18	Green Bay	Fumble; Forced-Robison, Recover-Stephen	4th	MN-46	Punt
9-18	Green Bay	Interception - Trae Waynes; 4-yd return	4th	MN-45	End of Game
9-25	Carolina	Interception - Trae Waynes; no return	2nd	MN-5	End of Half
9-25	Carolina	Interception - Terence Newman; no return	3rd	CAR-43	Field Goal
9-25	Carolina	Interception - Tom Johnson; 5-yd return	4th	MN-31	Punt
10-3	New York	Fumble; Recover - Sherels	1st	NYG-41	Touchdown
10-3	New York	Interception - Xavier Rhodes; 29-yard return	3rd	MN-28	Field Goal
10-9	Houston	Interception - Andrew Sendejo; 2-yard return	3rd	MN-49	Punt
10-23	Philadelphia	Interception - Andrew Sendejo;16-yard return	1st	PHI-18	Interception
10-23	Philadelphia	Fumble; Aborted, Recover - Barr	1st	PHI-34	Fumble
10-23	Philadelphia	Interception - Xavier Rhodes; no return	1st	MIN-39	Punt
10-23	Philadelphia	Fumble; Forced - Rhodes, Recover - H. Smith	4th	MIN-46	Touchdown

## TURNOVERS - FUMBLES LOST & HAD INTERCEPTED

DATE	OPPONENT	TURNOVER	QTR.	YD-LINE	RESULT
9-18	Green Bay	Fumble - Sendejo; Forced - Cobb, Recover-Cobb	1st	GB-13	Punt
10-23	Philadelphia	Interception - McLeod; Touchback	1st	PHI (-8)	Fumble
10-23	Philadelphia	Fumble - Bradford; Forced - Barwin, Recover - Jenkins	1st	PHI-25	Interception
10-23	Philadelphia	Fumble - Bradford; Forced - McLeod, Recover - Allen	2nd	PHI-41	Field Goal
10-23	Philadelphia	Fumble - Sherels; Recover - Burton	4th	50	Field Goal

## **FUMBLE BREAKDOWN**

FUMBLE BREAKDOWN		
PLAYER	FUMBLES	LOST
Sam Bradford	4	2
Marcus Shereles	1	1
Andrew Sendejo	1	1
Adam Thielen	1	0
Tom Johnson	1	0
TOTAL	8	4

# 2016 SCORING DRIVES



		Poss.		Net	How	•
Opponent	Plays	Time	Quarter	Yards	Acquired	Scoring Play
Tennessee Titans (9/11)	4	1:04	3	2	Kickoff	B. Walsh 50-yard Field Goal
Tennessee Titans (9/11)	11	5:31	3	58	Punt	B. Walsh 33-yard Field Goal
Tennessee Titans (9/11)	10	4:05	4	42	Punt	B. Walsh 45-yard Field Goal
Tennessee Titans (9/11)	7	4:33	4	45	Punt	B. Walsh 30-yard Field Goal
Green Bay Packers (9/18)		4:46	2	54	Punt	K. Rudolph 8-yard Toouchdown Reception
Green Bay Packers (9/18)	6	2:46	3	87	Downs	S. Diggs 25-yard Touchdown Reception
Carolina Panthers (9/25)	10	5:17	3	79	Kickoff	K. Rudolph 15-yard Touchdown Reception
Carolina Panthers (9/25)	7	2:46	4	33	Interception	B. Walsh 28-yard Field Goal
Carolina Panthers (9/25)	11	5:55	4	49	Punt	B. Walsh 31-yard Field Goal
New York Giants (10/3)	6	2:43	1	41	Fumble	M. Asiata 1-yard Touchdown Run
New York Giants (10/3)	9	4:56	2	75	Punt	K. Rudolph 7-yard Touchdown Reception
New York Giants (10/3)	6	2:16	3	17	Interception	B. Walsh 44-yard Field Goal
New York Giants (10/3)	8	4:18	4	76	Kickoff	J. McKinnon 4-yard Touchdown Run
Houston Texans (10/9)	8	3:37	1	84	Kickoff	A. Thielen 36-yard Touchdown Recepetion
Houston Texans (10/9)	9	3:52	1	55	Punt	M. Asiata 1-yard Touchdown Run
Houston Texans (10/9)	15	6:19	2	58	Downs	B. Walsh 19-yard Field Goal
Houston Texans (10/9)	9	4:42	3/4	65	Downs	C. Patterson 9-yard Touchdown Reception
Philadelphia Eagles (10/23)	12	4:57	2	50	Punt	B. Walsh 48-yard Field Goal
Philadelphia Eagles (10/23)	11	3:56	4	56	Fumble	C. Patterson 14-yard Touchdown Reception

## **DEFENSIVE & SPECIAL TEAMS TOUCHDOWNS**

Opponent	Quarter	Yards	Scoring Play
Tennessee Titans (9/11/16)	3rd	77	Eric Kendricks 77-yard Interception Return
Tennessee Titans (9/11/16)	4th	24	Danielle Hunter 24-yard Fumble Return
Carolina Panthers (9/25/16)	1st		Danielle Hunter Safety (Cam Newton Sacked)
Carolina Panthers (9/25/16)	2nd	54	Marcus Sherels 54-yard Punt Return
Houston Texans (10/9/16)	2nd	79	Marcus Sherels 79-yard Punt Return

# **2016 LEAGUE LEADERS**



# OFFENSE

Category	NFC Rank	NFL Rank	Value
Turnover Differential	1st	1st	+11
Interceptions Thrown	1st	T2nd	1
4th-and-Long Conversion %	T1st	T2nd	50%
Passer Rtng on 21-yd+ Att.	2nd	2nd	135.4
First Down Play Selection - Rush Pct.	2nd	2nd	59.1%
Giveaways	T2nd	T2nd	5
Drives Starting Inside Opp. 50-Yd	T2nd	T4th	10
Avg. Length of Scoring Drives	3rd	4th	8.80
Second Half Time of Possession	3rd	3rd	16:42
Pct. of Catchable Passes Dropped	3rd	3rd	1.9%
3rd-and-Short Conversion %	T3rd	T3rd	69.6%
Time of Possession	4th	4th	31:42
Scoring Differential	4th	7th	+45
Passer Rating	5th	10th	96.5
Yards Lost on Negative Plays	5th	T7th	175
Avg Time of Scoring Drives	5th	5th	4:08
Completion Percentage	7th	12th	65.3%

## **DEFENSE**

Category	NFC Rank	NFL Rank	Value
Takeaways	1st	1st	16
Opp. Yards Per Play	1st	1st	4.44
Opp. Yards Per Game	1st	1st	279.5
Rush Defense on First Down	1st	1st	3.20
Opp. Passer Rating	1st	1st	63.7
Opp. Plays of 20+	1st	1st	13
Opp. Scoring Efficiency	1st	1st	21.7
Opp. Passer Rating on Third Down	1st	1st	30.1
Opp. Yards Per Play on First Down	1st	1st	3.89
Opp. Scoring Drives < 4 Plays	1st	1st	0
Opp. Completion Percentage	1st	2nd	55.7
Opp. Yards Per Pass Play	1st	2nd	4.81
Total Points Allowed	T1st	T1st	84
Giveaway Points Allowed	T1st	T1st	6
Opp. 3rd and 4th-and-1 Conv Pct.	T1st	T1st	42.9
Opp. 4th-and-Long Conv. Pct.	T1st	T1st	0.0%
Touchdowns of 20+ Yds Allowed	T1st	T1st	0
Opp. Rushes of 20+ Yds	T1st	T1st	1
Two-Minute Defense Points Allowed	T1st	T1st	0
Opp. Scoring Outside of the Red Zone	T1st	T1st	6
Opp. Rush Yds Per Game	2nd	3rd	81.7

# SPECIAL TEAMS

Category	NFC Rank	NFL Rank	Value
Avg. Starting Position	1st	1st	32.5
Punt Return TDs	1st	1st	2
Two Point Conversion Percentage	1st	1st	100%
Avg. Starting Position after KO	2nd	2nd	26.9
Punts Inside the 20	3rd	3rd	15
Punt Return Average	3rd	3rd	15.3
Punt Returns of 20+ Yards	3rd	T3rd	2
Opp. Touchback Percentage	3rd	3rd	47.6%
Kickoff Return Average	5th	8th	23.6
Opp. Punt Return Average	6th	13th	7.9

# 2016 VIKINGS INDIVIDUAL SINGLE-GAME BESTS



## **VIKINGS OFFENSE**

RUSHING Yards Rushing Rushing Attempts TDs Rushing Longest Rush Longest TD Rush	85 20 1 29 4	Jerick McKinnon vs. New York Giants (10/3/16) Jerick McKinnon vs. Houston (10/9/16) 3 times, last Matt Asiata vs. Houston (10/9/16) Matt Asiata at Philadelphia (10/23/16) Jerick McKinnon vs. New York Giants (10/3/16)
PASSING Yards Passing Passing Attempts Passes Completed TDs Passing Longest Pass Longest TD Pass	286 41 26 2 46 36	Sam Bradford vs. Green Bay (9/18/16) Sam Bradford at Philadelphia (10/23/16) Sam Bradford vs. New York Giants (10/3/16) 2 times, last Sam Bradford vs. Houston (10/9/16) Sam Bradford vs. Green Bay (9/18/16) Sam Bradford vs. Houston (10/9/16)
RECEIVING Yards Receiving Receptions Longest Reception TDs Receiving	182 9 46 1	Stefon Diggs vs. Green Bay (9/18/16) Stefon Diggs vs. Green Bay (9/18/16) Stefon Diggs from Sam Bradford vs. Green Bay (9/18/16) 4 times, last Cordarrelle Pattterson at Philadelphia (10/23/16)

## **VIKINGS DEFENSE**

Interceptions Longest Interception Return	1 77t	9 times, last Xavier Rhodes at Philadelphia (10/23/16) Eric Kendricks at Tennessee (9/11/16)
Fumble Recoveries	1	6 times, last Harrison Smith at Philadelphia (10/23/16)
Longest Fumble Return	24t	Danielle Hunter at Tennessee (9/11/16)
Forced Fumbles	1	4 times, last Xavier Rhodes at Philadelphia (10/23/16)
QB Sacks	3	Everson Griffen at Carolina (9/25/16)
Solo Tackles	11	Trae Waynes at Tennessee (9/11/16)
Assisted Tackles	7	Harrison Smith at Philadelphia (10/23/16)
Combined Tackles	12	3 times, last Eric Kendricks at Philadelphia (10/23/16)
TFLs	3	3 times, last Brian Robison vs. Houston (10/9/16)
QB Hurries	11	Everson Griffen vs. Houston (10/9/16)
Passes Defensed	2	7 times, last Xavier Rhodes at Philadelphia (10/23/16)

## **VIKINGS SPECIAL TEAMS**

Field Goals Made Field Goals Attempted Longest Field Goal Longest Punt Longest Punt Return Longest Kickoff Return Field Goal Block PAT Block Tackles	4 6 50 62 79t 61 - -	Blair Walsh at Tennessee (9/11/16) Blair Walsh at Tennessee (9/11/16) Blair Walsh at Tennessee (9/11/16) Jeff Locke at Carolina (9/25/16) Marcus Sherels vs. Houston (10/9/16) Cordarrelle Patterson at Tennessee (9/11/16)  Emmanuel Lamur vs. Houston (10/9/16)
Fumble recoveries	4 1	Marcus Sherels at NY Giants (10/3/16)

# 2016 OPPONENTS INDIVIDUAL SINGLE-GAME BESTS



## **OPPONENTS OFFENSE**

RUSHING Yards Rushing Rushing Attempts TDs Rushing Longest Rush Longest TD Rush	56 14 1 20 10	Ryan Mathews at Philadelphia (10/23/16) Ryan Mathews at Philadelphia (10/23/16) 3 times, last Orleans Darkwa vs. New York Giants (10/3/16) Ryan Mathews at Philadelphia (10/23/16) Aaron Rodgers vs. Green Bay (9/18/16)
PASSING Yards Passing Passing Attempts Passes Completed TDs Passing Longest Pass Longest TD Pass	271 45 25 2 67 6	Marcus Mariota at Tennessee (9/11/16) Eli Manning vs. New York Giants (10/3/16) 2 times, last Eli Manning vs. New York Giants (10/3/16)) Marcus Mariota at Tennessee (9/11/16) Eli Manning vs. New York Giants (10/3/16) Marcus Mariota at Tennessee (9/11/16)
RECEIVING Yards Receiving Receptions Longest Reception TDs Receiving	76 7 67 2	Tajae Sharpe at Tennessee (9/11/16) 2 times, last Bobby Rainey vs. New York Giants (10/3/16) Paul Perkins from Eli Manning vs. New York Giants (10/3/16) DeMarco Murray at Tennessee (9/11/16)

## **OPPONENTS DEFENSE**

Interceptions Longest Interception Return Fumble recoveries Longest Fumble Return Forced Fumbles OB Sacks	1 0 1 10 1 1.5	Rodney McLeod at Philadelphia (10/23/16) Rodney McLeod at Philadelphia (10/23/16) 3 times, last Beau Allen at Philadelphia (10/23/16) Beau Allen at Philadelphia (10/23/16) 5 times, last Malcolm Jenkins at Philadelphia (10/23/16) 2 times, last Whitney Mercilus vs. Houston (10/9/16)
Solo Tackles	9	Landon Collins vs. New York Giants (10/3/16)
Assisted Tackles	5	Benardrick McKinney vs. Houston (10/9/16)
Combined Tackles	13	Luke Kuechly at Carólina (9/25/16)
TFLs	4	Jadeveon Clowney vs. Houston (10/9/16)
QB Hurries	5	2 times, last Brandon Graham at Philadelphia (10/23/16)
Passes Defensed	2	2 times, last Jordan Hicks at Philadelphia (10/23/16)

## **OPPONENTS SPECIAL TEAMS**

Field Goals Made	2	2 times, last Caleb Sturgis at Philadelphia (10/23/16)
Field Goals Attempted 3	3	Nick Novak vs. Houston (10/9/16)
Longest Field Goal	48	Graham Gano at Carolina (9/25/16)
Longest Punt 6	64	Brett Kern at Tennessee (9/11/16)
Longest Punt Return 1	18	Tyler Ervin vs. Houston (10/9/16)
Longest Kickoff Return	98t	Josh Huff at Philadelphia (10/23/16)
Field Goal Block -	-	•
PAT Block -	-	
Tackles 3	3	Dwayne Harris vs. New York Giants (10/3/16)

# 2016 VIKINGS & OPPONENTS TEAM SINGLE GAME BEST



## **VIKINGS OFFENSE**

Points	31	vs. Houston (10/9/16)
First Downs	22	2 times, last vs. Houston (10/9/16)
Total Offense	366	vs. New York Giants (10/3/16)
Net Yards Rushing	104	vs. New York Giants (10/3/16)
Net Yards Passing	286	vs. Green Bay (9/18/16)
Rushing Attempts	37	vs. Houston (10/9/16)
Passing Attempts	41	at Philadelphia (10/23/16)
Passes Completed	26	vs. New York Giants (10/3/16)

## **VIKINGS DEFENSE**

Points	10	2 times, last vs. New York Giants (10/3/16)
Interceptions	3	at Carolina (9/25/16)
Longest Interception Return	77t	at Tennessee (9/11/16)
Longest Fumble Return	24t	at Tennessee (9/11/16)
QB Sacks	8	at Carolina (9/25/16)
QB Hurries	44	vs. Houston (10/9/16)
Tackles for Loss	8	at Carolina (9/25/16)
Forced Fumbles	4	vs. Green Bay (9/18/16)
Passes Defensed	10	vs. Houston (10/9/16)
Solo Tackles	54	at Carolina (9/25/16)
Combined Tackles	84	at Carolina (9/25/16)

# **OPPONENTS OFFENSE**

Points	21	at Philadelphia (10/23/16)
First Downs	20	vs. Green Bay (9/18/16)
Total Offense	339	vs. New York Giants (10/3/16)
Net Yards Rushing	105	at Carolina (9/25/16)
Net Yards Passing	271	at Tennessee (9/11/16)
Rushing Attempts	28	at Carolina (9/25/16)
Passing Attempts	45	vs. New York Giants (10/3/16)
Passes Completed	25	2 times, last vs. New York Giants (10/3/16)
Net Yards Passing Rushing Attempts Passing Attempts	271 28 45	at Tennessee (9/11/16) at Carolina (9/25/16) vs. New York Giants (10/3/16)

## **OPPONENTS DEFENSE**

Interceptions	1	at Philadelphia (10/23/16)
Longest Interception Return	0	at Philadelphia (10/23/16)
Longest Fumble Return	10	at Philadelphia (10/23/16)
QB Sacks	6	at Philadelphia (10/23/16)
QB Hurries	12	at Philadelphia (10/23/16)
Tackles for Loss	9	vs. Green Bay (9/18/16)
Forced Fumbles	4	at Philadelphia (10/23/16)
Passes Defensed	9	at Philadelphia (10/23/16)
Solo Tackles	53	at Philadelphia (10/23/16)
Combined Tackles	68	vs. Houston (10/9/16)

# **2016 WEEK-BY-WEEK LEADERS**



<b>OPPONENT</b> 9/11	RUSHES	RUSH YDS	RECEPT.	REC. YDS	SACKS	TACKLES
at Tennessee	A. Peterson (19)	A. Peterson (31)	S. Diggs (7)	S. Diggs (103)	Joseph (1.0) <u>Hunter (1.0)</u>	Waynes (12)
9/18 vs. Green Bay 9/25	A. Peterson (12)	A. Peterson (19)	S. Diggs (9)	S. Diggs (182)	Robison (1.0) Griffen (1.0) Joseph (1.0) Johnson (1.0) Hunter (1.0)	Sendejo (11)
at Carolina	J. McKinnon (16)	J. McKinnon (45)	K. Rudolph (7)	K. Rudolph (70)	Griffen (3.0)	Kendricks (12)
10/3 vs. NYG	J. McKinnon (18)	J. McKinnon (85)	K. Rudolph (5) S. Diggs (5 C. Patterson (5)	K. Rudolph (55)	None	H. Smith (9)
10/9 vs. Houston	J. McKinnon (18)	M. Asiata (55)	A. Thielen (7)	A. Thielen (127)	B. Robison (2.0)	H. Smith (8)
10/23 at Philadelphia	M. Asiata ( 12)	M. Asiata (55)	C. Patterson (7)	C. Patterson (67)	None	Kendricks (12)
10/31 at Chicago						
11/6 vs. Detroit						
11/13 at Washington						
11/20 vs. Arizona						
11/24 at Detroit						
12/1 vs. Dallas						
12/11 at Jacksonville						
12/18 vs. Indianapoli	<u>s</u>					
12/24 at Green Bay						
1/1/17 vs. Chicago						

# **2016 GAME-BY-GAME STARTERS**



# **VIKINGS OFFENSE**

<b>Date/Opp.</b> 9/11	WR	LT	LG	C	RG	RT	TE	WR/TE	QB	RB	FB/TE2/WR3
at Tennessee	Diggs	Kalil	Boone	Berger	Fusco	A. Smith	Rudolph	Johnson	Hill	Peterson	<u>Line</u>
9/18 vs. Green Bay	Diggs	Kalil	Boone	Berger	Fusco	A. Smith	Rudolph	Johhnson	Bradford	Peterson	Thielen
9/25 at Carolina	Diggs	Clemmings	Boone	Berger	Fusco	A. Smith	Rudolph	Patterson	Bradford	Asiata	Ellison
10/3 vs. NYG	Diggs	Clemmings	Boone	Berger	Fusco	A. Smith	Rudolph	Ellison	Bradford	McKinnon	<u>Line</u>
10/9 vs. Houston	Thielen	Clemmings	Boone	Berger	Fusco	Sirles	Rudolph	Patterson	Bradford	McKinnon	Wright
10/23 at Philadelphia	Thielen	Clemmings	Boone	Berger	Fusco	Sirles	Rudolph	Diggs	Bradford	Asiata	<u>Patterson</u>

10/31 at Chicago

11/6 vs. Detroit

11/13 at Washington

11/20 vs. Arizona

11/24 at Detroit

12/1 vs. Dallas

12/11 at Jacksonville

12/18 vs. Indianapolis

12/24 at Green Bay

1/1/17 vs. Chicago

# **VIKINGS DEFENSE**

Date/Opp.	LE	DT	NT	RE	SLB	MLB	WLB/DB	LCB	RCB	FS	SS
9/11 at Tennessee	Robison	Stephen	Joseph	Griffen	Barr	Kendricks	Greenway	Newman	Waynes	H. Smith	<u>Sendejo</u>
9/18 vs. Green Bay	Robison	Stephen	Joseph	Griffen	Barr	Kendricks	Munnerlyn	Newman	Waynes	H. Smith	Sendejo
9/25t at Carolina	Robison	Stephen	Joseph	Griffen	Barr	Kendricks	Munnerlyn	Newman	Rhodes	H. Smith	Sendejo
10/3 vs. NYG	Robison	Stephen	Joseph	Griffen	Barr	Kendricks	Munnerlyn	Newman	Rhodes	H. Smith	Sendejo
10/9 vs. Houston	Robison	Stephen	Joseph	Griffen	Barr	Kendricks	Greenway	Newman	Rhodes	H. Smith	Sendejo
10/23 at Philadelphia	Robison	Stephen	Joseph	Griffen	Barr	Kendricks	Greenway	Newman	Rhodes	H. Smith	Sendejo

10/31 at Chicago

11/6 vs. Detroit

11/13 at Washington

11/20 vs. Arizona

11/24 at Detroit

12/1 vs. Dallas

12/11 at Jacksonville

12/18 vs. Indianapolis

12/24 at Green Bay

1/1/17 vs. Chicago

# **2016 LONG PLAYS**

# **RUSHES OF 15+ YARDS (2)**

- 29 Matt Asiata at Philadelphia (10/23/16)
- 25 Jerick Mckinnonn vs. New York (10/3/16)

# **CATCHES OF 20+ YARDS (17)**

- Stefon Diggs from Sam Bradford vs. Green Bay (9/18/16) 44 Stefon Diggs from Sam Bradford vs. Green Bay (9/18/16)
- 40 Charles Johnson from Sam Bradford vs. New York (10/3/16)
- 36t Adam Thielen from Sam Bradford vs. Houston (10/9/16)
- 33 Stefon Diggs from Shaun Hill at Tennessee (9/11/16)
- 31 Adam Thielen from Sam Bradford vs. Houston (10/9/16) 30 Charles Johnson from Sam Bradford vs. New York (10/3/16)
- 27 Adam Thielen from Sam Bradford at Philadelphia (10/23/16)
- 25 Adam Thielen from Sam Bradford at Philadelphia (10/23/16)
- 25t Stefon Diggs from Sam Bradford vs. Green Bay (9/18/16)
- Adam Thielen from Sam Bradford vs. Houston (10/9/16) 23
- Matt Asiata from Sam Bradofrd vs. Houston (10/9/16) 23
- 22 Kyle Rudolph from Sam Bradford at Philadelphia (10/23/16) 21
- Cordarrelle Patterson from Sam Bradford vs. New York (10/3/16)
- 21 Stefon Diggs from Sam Bradford vs. New York (10/3/16)
- Kyle Rudolph from Shaun Hill at Tennessee (9/11/16)
- Adam Thielen from Shaun Hill at Tennessee (9/11/16)

# PASSES OF 20+ YARDS (17)

- Sam Bradford to Stefon Diggs vs. Green Bay (9/18/16)
- Sam Bradford to Stefon Diggs vs. Green Bay (9/18/16)
- Sam Bradford to Charles Johnson vs. New York (10/3/16) 40
- Sam Bradford to Adam Thielen vs. Houston (10/9/16) 361
- Shaun Hill to Stefon Diggs at Tennessee (9/11/16) 33
- 31 Sam Bradford to Adam Thielen vs. Houston (10/9/16)
- 30 Sam Bradford to Charles Johnson vs. New York (10/3/16)
- 27
- Sam Bradford to Adam Thielen at Philadelphia (10/23/16) 25 Sam Bradford to Adam Thielen at Philadelphia (10/23/16)
- 25t Sam Bradford to Stefon Diggs vs. Green Bay (9/18/16)
- Sam Bradford to Adam Thielen vs. Houston (10/9/16) 23
- Sam Bradford to Matt Asiata vs. Houston (10/9/16) 23
- 22 Sam Bradford to Kyle Rudolph at Philadelphia (10/23/16)
- Sam Bradford to Cordarrelle Patterson vs. New York (10/3/16) 21
- Sam Bradford to Stefon Diggs vs. New York (10/3/16) 21
- 21 Shaun Hill to Kyle Rudolph at Tennessee (9/11/16)
- Shaun Hill to Adam Thielen at Tennessee (9/11/16)

# FUMBLE RETURNS OF 10+ YARDS (1)

24t Danielle Hunter at Tennessee (9/11/16)

# **RETURNS OF 10+ YARDS (3)**

- 77t Eric Kendricks at Tennessee (9/11/16)
- 29 Xavier Rhodes vs. New York Giants (10/3/16)
- Andrew Sendejo at Philadelphia (10/23/16)

# **LONG FIELD GOALS OF 40+ (5)**

- Blair Walsh at Tennessee (9/11/16)
- Blair Walsh at Philadelphia (10/23/16)
- Blair Walsh vs. Green Bay (9/18/16) 45 Blair Walsh at Tennessee (9/11/16)
- Blair Walsh vs. New York Giants (10/3/16)

# LONG TDs OF 15+ YARDS (4)

- Eric Kendricks Interception Return at Tennessee (9/11/16)
- 25 Stefon Diggs from Sam Bradford vs. Green Bay (9/18/16) 24 Danielle Hunter Fumble Return at Tennessee (9/11/16)
- 15 Kyle Rudolph from Sam Bradford at Carolina (9/25/16)

# PUNTS OF 50+ YARDS (12)

- Jeff Locke at Carolina (9/25/16)
- Jeff Locke at Carolina (9/25/16)
- 55 Jeff Locke vs. Houston (10/9/16) 53 Jeff Locke at Carolina (9/25/16)
- 53 Jeff Locke vs. New York (10/3/16)
- 53 Jeff Locke vs. New York (10/3/16)
- 51 Jeff Locke at Tennessee (9/11/16)
- 51 Jeff Locke vs. Houston (10/9/16)
- 50 Jeff Locke at Philadelphia (10/23/16)
- Jeff Locke at Philadelphia (10/23/16) 50
- Jeff Locke at Carolina (9/25/16) 50
- Jeff Locke vs. New York (10/3/16)

# **2016 GAMEDAY INACTIVES**



### **AT TENNESSEE (9/11/16)**

LB Kentrell Brothers, C Nick Easton, TE MyCole Pruitt, CB Xavier Rhodes, LB Edmond Robinson, T Jeremiah Sirles, WR Jarius Wright

### **VS. GREEN BAY (9/18/16)**

LB Kentrell Brothers, C Nick Easton, DT Sharrif Floyd, TE MyCole Pruitt, CB Xavier Rhodes, LB Edmond Robinson, WR J. Wright

### **AT CAROLINA (9/25/16)**

LB Kentrell Brothers, C Nick Easton, DT S harrif Floyd, RB Ronnie Hillman, TE MyCole Pruitt, WR Laquon Treadwell

### **VS. NY Giants (10/3/16)**

G Willie Beavers, LB Kentrell Brothers, C Nick Easton, DT Sharrif Floyd, RB Ronnie Hillman, TE David Morgan, WR Jarius Wright

### **VS. HOUSTON (10/9/16)**

LB Kentrell Brothers, WR Stefon Diggs, TE Rhett Ellison, DT Sharrif Floyd, RB Ronnie Hillman, TE David Morgan, T Andre Smith

### **AT PHILADELPHIA (10/23/16)**

G Willie Beavers, LB Kentrell Brothers, C Nick Easton, DT Sharrif Floyd, TE MyCole Pruitt, WR Laquon Treadwell, WR Jarius Wright

**AT CHICAGO (10/31/16)** 

**VS. DETROIT (11/6/16)** 

**AT WASHINGTON (11/13/16)** 

**VS. ARIZONA (11/20/16)** 

**AT DETROIT (11/24/16)** 

**VS. DALLAS (12/1/16)** 

AT JACKSONVILLE (12/11/16)

**VS. INDIANAPOLIS (12/18/16)** 

**AT GREEN BAY (12/24/16)** 

**VS. CHICAGO (1/1/17)** 



### **VIKINGS 25, TITANS 16**

At Nissan Stadium, September 11, 2016

Attendance – 63,816

VISITOR:	Minnesota Vikings	0	0	12	13	0	25
HOME:	Tennessee Titans	3	7	0	6	0	16

Scoring Plays

Team	Qtr	Time	Play Description (Extra Point) (Drive Info)	Visitor	Home
Titans	1	4:45	R.Succop 28 yd. Field Goal (8-53, 4:24)	0	3
Titans	2	0:41	D.Murray 6 yd. pass from M.Mariota (R.Succop kick) (13-73, 4:14)	0	10
Vikings	3	13:56	B.Walsh 50 yd. Field Goal (4-2, 1:04)	3	10
Vikings	3	5:59	B.Walsh 33 yd. Field Goal (11-58, 5:31)	6	10
Vikings	3	1:24	E.Kendricks 77 yd. interception return (kick failed, wr)	12	10
Vikings	4	11:17	B.Walsh 45 yd. Field Goal (10-42, 4:05)	15	10
Vikings	4	11:03	D.Hunter 24 yd. fumble return (B.Walsh kick)	22	10
Vikings	4	2:36	B.Walsh 30 yd. Field Goal (7-45, 4:33)	25	10
Titans	4	0:28	D.Murray 4 yd. pass from M.Mariota (pass failed) (9-74, 2:08)	25	16

	VIKINGS	TITANS
First Downs	15	19
Rushes/Yards	28/65	22/64
Passing Yards	236	271
Punt Return/Yards	3/19	1/14
KO Return/Yards	1/61	5/118
Passes (A-C-I)	33-18-0	41-25-1
Times Sacked/Yards	0-0	2-19
Punts	3	5
Fumbles/Lost	0-0	2-2
Penalties/Yards	3-39	2-10
Possession Time	29:35	30:25

#### **PASSING**

**VIKINGS** – Hill 18-33-236, 54.5%, 0 TD, 0 INT - 77.3 **TITANS** – Mariota 25-41-271, 61% 2 TD, 1 INT - 86.5

### **RUSHING**

VIKINGS – A. Peterson 19-31, M. Asiata 4-13, S. Hill 2-8, C. Patterson 1-8, J. McKinnon 1-6

**TITANS** – D. Murray 13-42, M. Mariota 4-19, D. Henry 5-3

### **RECEIVING**

**VIKINGS** – S. Diggs.7-103, K. Rudolph 4-65, A. Thielen 4-54, C. Patterson 1-6, C. Johnson 1-5, J. McKinnon 1-3

**TITANS** – T. Sharpe 7-76, D. Murray 5-35, D. Walker 3-42, A. Johnson 3-30, R. Matthews 3-26, D. Henry 2-41, H. Douglas 2-21

### **SACKS**

**VIKINGS** – L. Joseph 1.0, D. Hunter, 1.0 **TITANS** –None

#### **TACKLES**

**VIKINGS** – T. Waynes 11-1-12, H. Smith 6-3-9, L. Joseph 2-6-8, E. Kendricks 5-2-7, T. Newman 6-1-7, A. Sendejo 3-2-5, D. Hunter 3-1-4, A. Barr 2-1-3, E. Griffen 3-0-3, B. Robison 1-1-2, C. Munnerlyn 1-1-2, S. Stephen 1-0-1 **TITANS** – D. Searcy 8-0-8, A. Williamson 3-3-6, K. Byard 4-0-4, J. Casey 3-1-4, B. McCain 3-0-3, J. McCourty 3-0-3, P. Cox 3-0-3, D. Stafford 3-0-3, R. Johnson 2-1-3, W. Woodyard 2-0-2, K. Klug 2-0-2, A. Woods 2-0-2, S. Spence 1-1-2, A. Blackson 1-1-2, D. Morgan 0-2-2, Au. Johnson 0-1-1

### INTERCEPTIONS

VIKINGS – E. Kendricks (1) TITANS – None

### **GAME NOTES**

- The Vikings are now in 31-24-1 on opening day.
- The duo of Eric Kendricks and Danielle Hunter, each scoring their first career touchdowns, mark the 6th time in team history that one player scored by an interception and one scored by a fumble return.
- 1) 26t Roy Winston (fum), 47t Ed Sharockman (int) vs. Green Bay, 10/13/1963
- 2) 0t Jim Lindsey (fum), 29t Roy Winston (int) vs. Detroit, 12/11/1971
- 3) 25t Carlos Jenkins (fum), 27t Chris Doleman (int) vs. Tampa Bay, 11/8/1992
- 4) 12t Corey Fuller (fum), 45t Orlando Thomas (int) vs. Pittsburgh, 9/24/1995
- 5) 0t Ben Leber (fum), 45t E.J. Henderson (int) vs. Detroit, 10/8/2006
- 6) 24t Danielle Hunter (fum), 77t Eric Kendricks (int) vs. Tennessee, 9/11/2016
- Eric Kendricks 77 yard interception return ranks 6th longest by a linebacker.
- 1) 94t Walker Lee Ashley vs. Chicago, 12/19/1988
- 2) 91t Chad Greenway vs. San Diego, 9/27/2015
- 3) 84t Jack Del Rio @ Chicago, 11/2/1992
- 4) 80t Mike Nattiel vs. Seattle, 12/7/2003
- 5) 78t Jesse Solomon vs. New Orleans, 12/4/1988
- 6) 77t Eric Kendricks @ Tennessee, 9/11/2016
- Kyle Rudolph moved into 4th place all-time among tight ends in career yards.
- 1) 6,307 Steve Jordan, 1982-94
- 2) 2,424 Visanthe Shiancoe, 2007-11
- 3) 1,919 Stu Voigt, 1970-80
- 4) 1,846 Kyle Rudolph, 2011-16
- 5) 1,822 Joe Senser, 1980-84
- Brian Robison becomes only the 5th player in team history to start in 50 consecutive games at defensive end.
- 1) 270 Jim Marshall, 9/17/1961 12/16/1979
- 2) 125 Carl Eller, 9/22/1967 12/20/1975
- 3) 111 Chris Doleman, 12/7/1986 12/31/1993
- 4) 96 Jared Allen, 9/8/2008 12/29/2013
- 5) 50 Brian Robison, 12/30/12 9/11/2016
- The last time the Vikings offense didn't give up a sack or throw an interception in game before today was 9/28/2014, Teddy Bridgewater vs. Atlanta. The last time this happened in a season opener was 9/7/2014 vs. the Rams when Shaun Hill was the QB for St. Louis.



### **VIKINGS 17, PACKERS 14**

At U.S. Bank Stadium, September 18, 2016 Attendance - 66, 813

		1	2	3	4	OI	rotar
VISITOR:	Green Bay Packers	7	0	0	7	0	14
HOME:	Minnesota Vikings	0	10	7	0	0	17

-	Scoring Plays————————————————————————————————————							
Team	Qtr	Time	Play Description (Extra Point) (Drive Info)	Visitor	Home			
Packers	1	5:39	J.Nelson 1 yd. pass from A.Rodgers (M.Crosby kick) (5-52, 3:08)	7	0			
Vikings	2	10:14	K.Rudolph 8 yd. pass from S.Bradford (B.Walsh kick) (10-54, 4:46)	7	7			
Vikings	2	0:27	B.Walsh 46 yd. Field Goal (8-59, 4:14)	7	10			
Vikings	3	2:11	S.Diggs 25 yd. pass from S.Bradford (B.Walsh kick) (6-87, 2:46)	7	17			
Packers	4	12:41	A.Rodgers 10 yd. run (M.Crosby kick) (10-75, 4:30)	14	17			
Paid Attenda	ance: 66,8	13		Tir	me: 3:12			

	<b>PACKERS</b>	VIKINGS
First Downs	20	15
Rushes/Yards	23/83	22/30
Passing Yards	180	254
Punt Return/Yards	1/2	0/0
KO Return/Yards	1/21	2/62
Passes (A-C-I)	36-20-1	31-22-0
Times Sacked/Yards	5-33	4-32
Punts	5	7
Fumbles/Lost	4-2	2-1
Penalties/Yards	6-72	13-137
Possession Time	29:42	30:18

#### **PASSING**

Paid Attendance: 66,813

VIKINGS - Bradford 22-31-286, 71%, 2 TD, 0 INT - 121.2 **PACKERS** – Rodgers 20-36-213, 55.5%, 1 TD, 1 INT - 70.7

### RUSHING

VIKINGS -A. Peterson 12-19, M. Asiata 6-14, J. McKinnon 2-2 **PACKERS** – E. Lacy 12-50, A. Rodgers 3-29-1 TD, R. Cobb 1-1

### **RECEIVING**

VIKINGS - S. Diggs 9-182-1 TD, A. Thielen 4-41, K. Rudolph 3-31, C. Johnson 2-15, A. Peterson 2-7, M. Asiata 1-11

**PACKERS** – J. Nelson 5-73, R. Cobb 5-42, J. Cook 4-31, D. Adams 3-26, R. Rodgers 2-25, J. Starks 1-16

### **SACKS**

VIKINGS - L. Joseph 1.0, D. Hunter 1.0, E. Griffen 1.0, Tom Johnson 1.0, B. Robison 1.0

PACKERS – J. Peppers 1.5, M. Daniels 1.0, C. Matthews 1.0, N. Perry 0.5

### **TACKLES**

**VIKINGS** – A. Sendejo 8-3-11, H. Smith 5-3-8, L. Joseph 5-3-8, T. Waynes 3-2-5, E. Kendricks 3-2-5, T. Johnson 2-3-5, S. Stephen 3-2-5, D. Hunter 3-1-4, T. Newman 2-1-3, A, Barr 2-1-3, C. Greenway 1-2-3, E. Griffen 2-1-3, B. Robison 1-1-2

**PACKERS** – L. Gunter 6-0-6, J. Ryan 3-3-6, J. Thomas 5-0-5, B. Martinez 4-1-5, D. Randall 4-0-4, M. Daniels 3-1-4, C. Matthews 3-0-3, H. Clinton-Dix 3-0-3, N. Perry 0-3-3, K. Clark 2-0-2, Q. Rollins 2-0-2, M. Hyde 2-0-2, J. Peppers 1-1-2, L. Guion 1-1-2, D. Jones 1-0-1, K. Fackrell 1-0-1, M. Burnet 0-1-1

### INTERCEPTIONS

VIKINGS - T. Waynes 1-4 PACKERS - None

### **GAME NOTES**

- The Vikings are now 18-17 in Sunday Night games and 11-6 at home. Against the Packers, the Vikings are 3-4 on
- The Vikings improve their record to 51-59-2 vs. the Packers and 27-28 at home. In the month of September, the Vikings are 11-6 vs. Green Bay.
- Jeff Locke tied a team record with 5 punts inside the 20. 1t) 5 Jeff Locke vs. Green Bay, 9/18/2016
- 1t) 5 Chris Kluwe vs. Atlanta, 9/9/2007
- 1t) 5 Mitch Berger @ Indianapolis, 12/24/2000
- 1t) 5 Mitch Berger @ Chicago, 9/15/1996
- 1t) 5 Mike Saxon vs. New Orleans, 11/6/1994
- 1t) 5 Fred Cox vs. Los Angeles, 11/3/1963
- · The Vikings set a new home attendance record.
- 66,813 vs. Green Bay, 9/18/2016 1)
- 2) 64,482 vs. Green Bay, 11/2/2003
- Stefon Diggs becomes only the 3rd receiver to have back to back 100 yard games receiving in weeks one and two and the first since Cris Carter in 1997.
- Gene Washington, 1969 (152, 172)
- Cris Carter, 1997 (121, 107) 2)
- 3) Stefon Diggs, 2016 (103, 182)
- Stefon Diggs receiving yards after two games start of season ranks 2nd most.
- 324 Gene Washington, 1969 1)
- 2) 285 Stefon Diggs, 2016
- 232 Sammy White, 1981
- Sam Bradford set a team record for most passing yards in first game played as Vikings QB.
- 1) 286 Sam Bradford vs. Green Bay, 9/18/2016
- 2) 250 Fran Tarkenton vs. Chicago, 9/17/1961
- 3) 234 Tony Adams vs. Green Bay, 10/4/1987
- The Vikings defense 5 sacks of Aaron Rodgers set a team record for most career opponent QB sacks.
- 52 Aaron Rodgers, Green Bay, 2005-16 1)
- 2) 50 Brett Favre, Green Bay, 1991-2007
- 45 Greg Landry, Detroit, 1969-77
- Kyle Rudolph moved into 4th place all-time among Tight Ends in career receptions.
- 498 Steve Jordan, 1982-94 1)
- 2) 208 Visanthe Shiancoe, 2007-11
  - 192 Jim Kleinsasser, 1999-11
- 4) 189 Kyle Rudolph, 2011-16
- 5) 186 Jermaine Wiggins, 2004-06

3)



### **VIKINGS 22, PANTHERS 10**

At Bank of America Stadium, September 25, 2016 Attendance - 73, 813

		1	2	3	4	ΟI	rotai
VISITOR:	Minnesota Vikings	2	6	8	6	0	22
HOME:	Carolina Panthers	10	0	0	0	0	10

**Scoring Plays** 

Team	Qtr	Time	Play Description (Extra Point) (Drive Info)	Visitor	Home
Panthers	1	10:52	G.Gano 48 yd. Field Goal (7-48, 4:08)	0	3
Panthers	1	5:20	C.Newton 3 yd. run (G.Gano kick) (7-57, 3:51)	0	10
Vikings	1	1:44	C.Newton sacked in end zone by D.Hunter for a Safety	2	10
Vikings	2	3:21	M.Sherels 54 yd. punt return (kick failed, wr)	8	10
Vikings	3	9:43	K.Rudolph 15 yd. pass from S.Bradford (J.McKinnon run) (10-79, 5:17)	16	10
Vikings	4	13:14	B.Walsh 28 yd. Field Goal (7-33, 2:46)	19	10
Vikings	4	5:07	B.Walsh 31 yd. Field Goal (11-49, 5:55)	22	10
Paid Attendance: 73,813		Tir	ne: 3:05		

	VIKINGS	PANTHERS
First Downs	13	18
Rushes/Yards	24/58	28/105
Passing Yards	153	201
Punt Return/Yards	2/58	2/0
KO Return/Yards	3/58	2/44
Passes (A-C-I)	28-18-0	36-22-3
Times Sacked/Yards	2-18	8-64
Punts	7	4
Fumbles/Lost	1-0	0-0
Penalties/Yards	6-42	10-65
Possession Time	25:08	34:52

#### **PASSING**

VIKINGS - S. Bradford 18-28-171, 64.3%, 1 TD, 0 INT - 93.0 PANTHERS - C. Newton 21-35-262, 60%, 0 TD, 3 INT - 47.6, D. Anderson 1-1-3, 100%, 0 TD, 0 INT - 79.2

### RUSHING

VIKINGS – J. McKinnon 16-45, M. Asiata 6-15

PANTHERS - C. Artis-Payne 12-47, C. Newton 7-26-1 TD, F. Whittaler 5-22, T. Ginn 2-5, M. Tolbert 2-5

#### RECEIVING

VIKINGS – K. Rudolph 7-70-1 TD, S. Diggs 4-40, A. Thielen 3-29, R. Ellison 1-18, C. Patterson 1-8, M. Asiata 1-4, J. McKinnon 1-2

**PANTHERS** – G. Olsen 6-64, F. Whittaker 5-34, C. Brown 4-57, T. Ginn 3-62, M. Tolbert 2-14, E. Dickson 1-23, C. Artis-Payne 1-11

#### SACKS

**VIKINGS** – E. Griffen 3.0, H. Smith 1.0, L. Joseph 1.0, A. Barr 1.0, D. Hunter 1.0 B. Robison 1.0

PANTHERS - T. Davis 1.0, L. Edwards 1.0

### **TACKLES**

**VIKINGS** – E. Kendricks 7-5-12, A. Barr 9-2-11, L. Joseph 2-5-7, T. Waynes 6-0-6, A. Sendejo 4-2-6, H. Smith 6-0-6, C. Munnerlyn 3-3-6, T. Newman 4-1-5, D.Hunter 1-4-5, S. Stephen 1-4-5, E. Griffen 3-1-4, C. Greenway 2-1-3, B. Robison 2-1-3, T. Johnson 3-0-3, E. Lamur 1-0-1, M. Alexander 0-1-1 **PANTHERS** – L. Kuechly 9-4-13, T. Davis 7-3-10, K. Coleman 2-5-7, K. Short 1-4-5, K. Ealy 0-4-4, L. Edwards 2-1-3, J. Bradberry 2-1-3, R. McClain 2-1-3, S. Lotulelei 0-2-2, T. Boston 1-0-1, M. Addison 1-0-1, C. Johnson 1-0-1, V. Butler 0 - 1 - 1

### INTERCEPTIONS

VIKINGS – T. Waynes 1-0, T. Newman 1-0, Tom Johnson 1-5 **PANTHERS** - None

### **GAME NOTES**

- The Vikings improve their record to 8-5 vs. Carolina and 2-2 away. In the month of September, the Vikings are 3-2 vs. the Panthers.
- Last time the Vikings were 3-0 was 2009.
- The last time the Vikings had a safety was Jared Allen vs. Denver, 12/4/2011 before Danielle Hunter recorded his career first. This was the first on the road since 10/5/2003 vs. Atlanta.
- Tom Johnson intercepted his first career pass. He becomes the 11th defensive tackle in intercept a pass. He joins Kevin Williams with 5, Keith Millard 2, Tim Newton 2, Henry Thomas 2, Jason Fisk 2, Alan Page 1, Jim Prestel 1, James White 1, Charles Johnson 1, and John Randle with 1.
- Danielle Hunter becomes only the second player in team history to have a safety and fumble returned for a touchdown in the same season.

1t) 1 Jared Allen, 2009 (54t)

1t) 1 Danielle Hunter, 2016 (24t)

- Trae Waynes becomes the first player to have two consecutive games with an interception since Captain Munnerlyn did so back in 10/26/2014 - 11/2/2014.
- Harrison Smith tied Antoine Winfield for 4th place all-time for most QB sacks by a defensive back in a career with 6.5.
- Kyle Rudolph moved into 3rd place all-time among Tight Ends in career receptions.
- 1) 498 Steve Jordan, 1982-94
- 2) 208 Visanthe Shiancoe, 2007-11
- 3) 196 Kyle Rudolph, 2011-16
- 4) 192 Jim Kleinsasser, 1999-11
- Kyle Rudolph moved into 3rd place all-time among tight ends in career yards.
- 1) 6,307 Steve Jordan, 1982-94
- 2) 2,424 Visanthe Shiancoe, 2007-11
- 3) 1,947 Kyle Rudolph, 2011-16
- Kyle Rudolph moved into 2nd place tie all-time among tight ends in career TD's.
- 1) 28 Steve Jordan, 1982-94
- 2t) 24 Kyle Rudolph, 2011-16
- 2t) 24 Visanthe Shiancoe, 2007-11
- Brian Robison passed the 50-sack mark for his career with 50.5 sacks



### **VIKINGS 24, GIANTS 10**

At U.S. Bank Stadium October 3, 2016 Attendance – 66,690

	1	2	3	4	ОТ	Total
New York Giants	0	3	0	7	0	10
Minnesota Vikings	7	7	3	7	0	24

### - Scoring Plays

Qtr	Time	Play Description (Extra Point) (Drive Info)	Visitor	Home
1	6:28	M.Asiata 1 yd. run (B.Walsh kick) (6-41, 2:42)	0	7
2	7:59	K.Rudolph 7 yd. pass from S.Bradford (B.Walsh kick) (9-65, 4:56)	0	14
2	0:02	J.Brown 40 yd. Field Goal (11-44, 2:44)	3	14
3	7:39	B.Walsh 44 yd. Field Goal (6-17, 2:16)	3	17
4	13:38	O.Darkwa 1 yd. run (J.Brown kick) (5-91, 1:47)	10	17
4	9:20	J.McKinnon 4 yd. run (B.Walsh kick) (8-76, 4:18)	10	24

	GIANTS	VIKINGS
First Downs	18	20
Rushes/Yards	18/78	33/104
Passing Yards	261	262
Punt Return/Yards	1/0	2/13
KO Return/Yards	3/94	2/29
Passes (A-C-I)	45-25-1	36-26-0
Times Sacked/Yards	0-0	0-0
Punts	6	6
Fumbles/Lost	1-1	0-0
Penalties/Yards	8-69	6-37
Possession Time	24:28	35:32

#### **PASSING**

**VIKINGS** – S. Bradford 26-36-262, 72.2%, 1 TD, 0 INT – 101.9 **GIANTS** – E. Manning 25-45-262, 55.5%, 0 TD, 1 INT – 63.3

#### RUSHING

**VIKINGS** –J. McKinnon 18-85-1 TD, M. Asiata 6-6-1 TD, S. Bradford 4-6, Z. Line 3-6, C. Patterson 1-2

**GIANTS**- O. Darkwa 12-48-1 TD, B. Rainey 4-22, P. Perkins 2-8

### **RECEIVING**

**VIKINGS** – K. Rudolph 5-55-1 TD, S. Diggs 5-47, C. Patterson 5-38, J. McKinnon 3-10, C. Johnson 2-70, A. Thielen 2-21, M. Asiata 2-12, M. Pruitt 1-7, R. Ellison 1-2

**GIANTS** – B. Rainey 7-43, V. Cruz 5-50, W. Tye 4-43, S. Shepard 4-30, O. Beckham 3-23, P. Perkins 2-72

### **SACKS**

VIKINGS – None GIANTS – None

### **TACKLES**

**VIKINGS** – H. Smith 6-3-9, C. Munnerlyn 7-1-8, E. Kendricks 6-2-8, A. Sendejo 3-1-4, T. Newman 3-1-4, A. Barr 3-0-3, L. Joseph 2-13, Tom Johnson 2-0-2, X. Rhodes 2-0-2, D. Hunter 2-0-2, E. Griffen 1-0-1, S. Stephen 0-1-1

**GIANTS** – L. Collins 9-1-10, T. Wade 6-0-6, L. Hall 3-3-6, J. Casillas 3-3-6, K. Robinson 3-3-6, A. Adams 2-4-6, K. Sheppard 2-3-5, D. Harrison 3-1-4, D. Kennard 2-2-4, O. Vernon 3-0-3, J. Pierre-Paul 1-2-3, M. Hunter 2-0-2, J. Jenkins 2-0-2, J. Hankins 1-1-2, J. Bromley 0-1-1, R. Okwara 0-1-1

### **INTERCEPTIONS**

VIKINGS – X. Rhodes 1-29 GIANTS – None

### **GAME NOTES**

- The Vikings improve their record to 16-12 vs. the Giants, 8-5 at home.
- The Vikings improve their MNF record to 27-31 and 14-9 at home. This ends a seven game losing streak and is the Vikings first MNF win since 10/5/2009 vs. Green Bay.
- This was the first Vikings game since 12/2/2001 @ Pittsburgh, where neither team recorded a quarterback sack.
- Kyle Rudolph tied a team record for most consecutive games with a touchdown by a TE.
- 1t) 3 Joe Senser, 11/2/80 11/16/1980
- 1t) 3 Joe Senser, 12/14/80 9/5/1981
- 1t) 3 Joe Senser, 11/15/81 11/29/1981
- 1t) 3 Visanthe Shiancoe, 10/5/09 10/18/2009
- 1t) 3 Kyle Rudolph, 11/11/12 12/2/2012
- 1t) 3 Kyle Rudolph, 9/18/16 10/3/2016
- Sam Bradford's passing completion pct. ranks 3rd highest in a MNF game in team history.
- 1) 78.7 Daunte Culpepper @ Philadelphia, 9/20/2004
- 2) 77.4 Brett Favre vs. Green Bay, 10/5/2009

### 3) 72.2 Sam Bradford vs. N.Y. Giants, 10/3/2016

- Stefon Diggs receiving yards after 4 games ranks 6th most.
- 1) 434 Randy Moss, 2003
- 2) 397 Gene Washington, 1969
- 3) 393 Sammy White, 1982
- 4) 390 Jake Reed, 1996
- 5) 388 Ahmad Rashad, 1979
- 6) 372 Stefon Diggs, 2016
- Kyle Rudolph becomes the 3rd TE to reach 200 career receptions.
- 1) 498 Steve Jordan, 1982-94
- 2) 208 Visanthe Shiancoe, 2007-11
- 3) 201 Kyle Rudolph, 2011-16
- Kyle Rudolph becomes the 3rd TE to reach 2,000 career yards.
- 1) 6,307 Steve Jordan, 1982-94
- 2) 2,424 Visanthe Shiancoe, 2007-11
- 3) 2,002 Kyle Rudolph, 2011-16
- $\bullet$  Kyle Rudolph becomes the 2nd TE to reach 25 career receiving TDs.
- 1) 28 Steve Jordan, 1982-94
- 2) 25 Kyle Rudolph, 2011-16



### **VIKINGS 31, TEXANS 13**

At U.S. Bank Stadium October 9, 2016 Attendance – 66,683

			2	3	4	O1	iotai
VISITOR:	Houston Texans	0	6	0	7	0	13
HOME:	Minnesota Vikings	14	10	0	7	0	31

Scoring Plays Team Qtr Time Play Description (Extra Point) (Drive Info) Visitor Home 11:23 A.Thielen 36 yd. pass from S.Bradford (B.Walsh kick) (8-84, 3:37) Vikings 1 0 7 6:28 M.Asiata 1 yd. run (B.Walsh kick) (8-55, 3:52) 0 14 Vikinas 1 Vikings 2 9:58 B.Walsh 19 yd. Field Goal (15-58, 6:19) 0 17 8:46 M.Sherels 79 yd. punt return (B.Walsh kick) 24 Vikings 0 **Texans** 2 5:42 N.Novak 38 yd. Field Goal (8-55, 3:04) 3 24 Texans 2 1:37 N.Novak 30 yd. Field Goal (10-42, 2:04) 6 24 31 Vikinas 4 14:09 C.Patterson 9 yd. pass from S.Bradford (B.Walsh kick) (9-65, 4:42) 6 3:46 D.Hopkins 1 yd. pass from B.Osweiler (N.Novak kick) (12-75, 4:29) Texans 13 31

	<b>TEXANS</b>	VIKINGS
First Downs	16	22
Rushes/Yards	14/59	37/96
Passing Yards	155	255
Punt Return/Yards	3/47	4/100
KO Return/Yards	3/68	3/50
Passes (A-C-I)	42-19-1	30-22-0
Times Sacked/Yards	4-29	2-16
Punts	5	5
Fumbles/Lost	1-0	0-0
Penalties/Yards	4-15	9-97
Possession Time	22:32	37:28

### **PASSING**

**VIKINGS** – S. Bradford 22-30-271, 73.3%, 2 TD, 0 INT – 123.1 **TEXANS** – B. Osweiler 19-42-184, 45.2%, 1 TD, 1 INT - 56.1

#### RUSHING

**VIKINGS** – M. Asiata 14-55, 1 TD, J. McKinnon 20-36, C. Patterson 1-7, S. Bradford 2- (-2)

**TEXANS** – A. Blue 6-39, L. Miller 8-20

### **RECEIVING**

**VIKINGS** – A. Thielen 7-127, 1 TD, C. Patterson 4-39, 1 TD, J. Wright 4-32, M. Asiata 3-46, K. Rudolph 2-15, J. McKinnon 1-10, C. Johnson 1-2

**TEXANS** – D. Hopkins 5-56, 1 TD, J. Strong 5-39, C. Fiedorowicz 4-61, R. Griffin 2-8, B. Miller 1-12, W. Fuller 1-4, L. Miller 1-4

### **SACKS**

VIKINGS - B. Robison 2.0, D. Hunter 1.0, Tom Johnson 1.0

**TEXANS** – W. Mercilus 1.5, A. Smith 0.5

### **TACKLES**

**VIKINGS** – H. Smith 5-3-8, A. Sendejo 2-4-6, C. Munnerlyn 5-1-6, L. Jospeh 4-2-6, E. Kendricks 5-0-5, E. Griffen 0-4-4, S. Stephen 2-1-3, B. Robison 2-1-3, D. Hunter 1-2-3, A. Barr 2-1-3, Tom Johnson 2-0-2, X. Rhodes 2-0-2, C. Greenway 2-0-2, M. Alexander 1-0-1

**TEXANS** – B. McKinney 5-5-10, J. Clowney 7-1-8, C. James 6-1-7, J. Simon 3-3-6, K. Johnson 4-1-5, C. Covington 3-2-5, J. Joseph 3-1-4, B. Cushing 2-2-4, W. Mercilus 2-1-3, A. Bouye 2-0-2, V. Wilfork 1-1-2, K. Dillon 1-1-2, C. Moore 1-1-2, A. Smith 0-2-2, Q. Demps 0-2-2, A. Dent 1-0-1, J. Heath 1-0-1, B. Scarlett 0-1-1, D. Reader 0-1-1

### INTERCEPTIONS

VIKINGS – A. Sendejo 1-2

**TEXANS** - None

### **GAME NOTES**

- The last time the Vikings started 5-0 was 2009. This is their eighth time; 1973, 1974, 1975, 1998, 2000, 2003, 2009, and 2016
- The last time the Vikings won 8 straight regular season games was 2002-03 before today. This is tied for the 6th longest streak in team history.
- 1) 13 12/01/1974 11/23/1975
- 2) 12 09/28/1969 12/14/1969 3) 10 12/20/1999 - 10/22/2000
- 4t) 9 09/16/1973 11/11/1973
- 4t) 9 09/16/19/3 11/11/19/3 4t) 9 11/08/1998 - 09/12/1999
- 6t) 8 12/21/1997 10/25/1998
- 6t) 8 12/15/2002 10/19/2003
- 6t) 8 12/20/2015 10/09/2016
- Marcus Sherels tied a team record for most combined kick return touchdowns in a career.

1t) 5 Percy Harvin, 2009-12 (5 kr, 0 pr)

1t) 5 Marcus Sherels, 2010-16 (0 kr, 5 pr)

- Marcus Sherels set a team record for most punt return touchdowns in a season.
- 1) 2 Marcus Sherels, 2016

2t) 1 Fourteen (14) times, last time: Marcus Sherels, 2015

- Adam Thielen had his first 100 yard game receiving with 127 yards and career high 7 receptions.
- Marcus Sherels becomes the first player to have two 100 yard punt return games in a career.
- 1) 19 Marcus Sherels @ N.Y. Giants, 10/21/2013
- 2) 107 Charlie West vs. Washington, 11/3/1968
- 3) 101 Leo Lewis vs. Tampa Bay, 10/1/1989
- 4) 100 Marcus Sherels vs. Houston, 10/9/2016
- Sam Bradford has now gone four games without throwing an interception, tied for 2nd best in team history.
- 1) 5 Fran Tarkenton, 10/21/73 11/19/1973
- 2t) 4 Sam Bradford, 9/18/16 10/9/2016
- 2t) 4 Christian Ponder, 9/9/12 9/30/2012
- 2t) 4 Brett Favre, 11/1/09 11/29/2009
- 2t) 4 Randall Cunningham, 9/20/98 10/18/1998
- 2t) 4 Warren Moon, 10/30/95 11/19/1995
- 2t) 4 Tommy Kramer, 9/7/86 9/28/1986
- Marcus Sherels moved into 2nd place all-time for punt return yards.
- 1) 1,812 Leo Lewis, 1981-91
- 2) 1,688 Marcus Sherels, 2010-16
- 3) 1,610 David Palmer, 1994-2000



### **EAGLES 21, VIKINGS 10**

At Lincoln Financial Field October 23, 2016 Attendance – 69,596

		1	2	3	4	ОТ	Total
VISITOR:	Minnesota Vikings	0	3	0	7	0	10
HOME:	Philadelphia Eagles	0	11	7	3	0	21

Scoring Plays

			Scoring Flays		
Team	Qtr	Time	Play Description (Extra Point) (Drive Info)	Visitor	Home
Vikings	2	9:01	B.Walsh 48 yd. Field Goal (12-50, 4:57)	3	0
Eagles	2	8:48	J.Huff 98 yd. kickoff return (C.Wentz run) (0-0, 0:13)	3	8
Eagles	2	0:07	C.Sturgis 35 yd. Field Goal (10-35, 2:35)	3	11
Eagles	3	5:45	D.Green-Beckham 5 yd. pass from C.Wentz (C.Sturgis kick) (9-77, 5:51)	3	18
Eagles	4	6:09	C.Sturgis 21 yd. Field Goal (9-47, 5:32)	3	21
Vikings	4	0:34	C.Patterson 14 yd. pass from S.Bradford (B.Walsh kick) (11-56, 3:56)	10	21
Paid Attendance	: 69,596			Tim	ne: 3:09

	VIKINGS	<b>EAGLES</b>
First Downs	18	15
Rushes/Yards	27/93	26/101
Passing Yards	189	138
Punt Return/Yards	2/9	0/0
KO Return/Yards	0/0	1/98
Passes (A-C-I)	41-24-1	28-16-2
Times Sacked/Yards	6-35	0-0
Punts	4	4
Fumbles/Lost	5-3	4-2
Penalties/Yards	7-56	7-53
Possession Time	32:08	27:52

### PASSING

VIKINGS - S. Bradford 24-41-224, 58.5%, 1 TD, 1 INT - 71.6 **EAGLES** – C. Wentz 16-28-138, 57.1%, 1 TD, 2 INT - 52.4

### RUSHING

VIKINGS - M. Asiata 12-55, J. McKinnon 11-43, Z. Line 2-2, S. Bradford 1- (-1), R. Hillman 1- (-6)

EAGLES - R. Mathews 14-56, D. Sproles 3-26, W. Smallwood 4-13, C. Wentz 5-6

### RECEIVING

**VIKINGS** – C. Patterson 7-67-1, M. Asiata 6-25, K. Rudolph 5-55, A. Thielen 2-52, S. Diggs 2-18, J. McKinnon 1-5, R. Hillman 1-2 **EAGLES** – J. Huff 4-39, J. Matthews 3-10, D. Sproles 2-23, N. Agholor 2-10, D. Green-Beckham 2-8-1, R. Mathews 1-27, Z. Ertz 1-14, B. Celek 1-7

#### SACKS

VIKINGS – None

EAGLES - J. Hicks - 1.0, R. McLeod - 1.0, N. Bradham - 1.0, C. Barwin -1.0, B. Graham - 1.0, S. Means - 1.0

### **TACKLES**

**VIKINGS** – E. Kendricks 9-3-12, H. Smith 4-7-11, J. Kearse 1-5-6, L. Joseph 1-5-6, A. Barr 4-1-5, D. Hunter 3-2-5, X. Rhodes 4-0-4, C. Greenway 3-1-4, B. Robison 3-0-3, E. Griffen 2-1-3, S. Stephen 2-0-2, T. Waynes 2-0-2, T. Newman 1-0-1, C. Munnerlyn 1-0-1, Tom Johnson 0-1-1, A. Sendejo 0-1-1

**EAGLES** – J. Hicks 8-3-11, R. McLeod 7-0-7, N. Bradham 6-1-7, N. Carroll 4-1-5, J. Mills 4-0-4, M. Jenkins 4-0-4, C. Barwin 3-1-4, M. Kendricks 3-0-3, B. Graham 2-1-3, B. Allen 2-1-3, F. Cox 2-0-2, J. Watkins 2-0-2, L. McKelvin 2-0-2, M. Smith 2-0-2, S. Means 1-0-1, D. Vaeao 1-0-1

### **GAME NOTES**

- Blair Walsh moved into 7th place all-time in career points scored with 545 surpassing Gary Anderson's 542.
  - 1) 1,365 Fred Cox, 1963-77
  - 670 Cris Carter, 1990-2001
  - 614 Adrian Peterson, 2007-16
  - 633 Ryan Longwell, 2006-11
  - 5) 598 Fuad Reveiz, 1990-95
  - 564 Randy Moss, 1998-04, 2010
  - 7) 545 Blair Walsh, 2012-16
- · Kyle Rudolph moved into 2nd place tie all-time in career receptions by a TE.
- 498 Steve Jordan, 1982-94
- 208 Kyle Rudolph, 2011-16 2t)
- 2t) 208 Visanthe Shiancoe, 2007-11
- Joe Berger moved into 2nd place all-time among centers in career games played.
- 240 Mick Tingelhoff, 9/16/1962 12/17/1978 1)
- 83 Joe Berger, 10/2/2011 10/23/2016 2)
- 3) 82 Dennis Swilley, 10/22/1978 - 12/17/1983
- Blair Walsh tied a team record for longest FG made vs. Philadelphia.
- 1t) 48 Ryan Longwell, 10/28/2007
- 1t) 48 Blair Walsh, 10/23/2016
- Sam Bradford's 24 completions vs. Philadelphia ranks 3rd most all-time.
- 37 Daunte Culpepper, 9/20/2004 1) 2)
  - 30 Fran Tarkenton, 12/3/1978
- 3t) 24 Tommy Kramer, 10/18/1981
- 3t) 24 Sam Bradford, 10/23/2016



# **UPDATED PLAYER BIOS**

- Includes Updated Career Statistics
- · Updated Coach and Player Bios Not Included in Media Guide



### **MACKENSIE ALEXANDER #20**

**POSITION: CORNERBACK** HEIGHT/WEIGHT: 5-10/192 DOR: 11-12-93

HOMETOWN: IMMOKALEE, FL

**COLLEGE: CLEMSON** ACOUIRED: D2 (#54) '16 NEL SEASON: R VIKINGS SEASON: R

Career GP/GS 2016 GP/GS Playoffs GP/GS 6/0 6/0 0/0

- Semifinalist for the lim Thorpe Award and selected 2nd-team All-American in 2015.
- · Declared for the NFL Draft following his redshirt sophomore season after leading Clemson to a National Championship Game berth against Alabama his final season at Clemson.
- · Proud of his Haitian heritage, his parents moved to Florida in 1980 and earned their living in the fruit and citrus fields.

OFF THE FIELD Honored by Collier County, Florida, when June 28, 2016, was recognized as Mackensie Alexander Day to honor his success and charitable works...Twin brother, Mackenro, played at Auburn and Northeast Mississippi Community College before transferring to Iowa State, where he currently plays...Born to Haitian immigrants in South Florida who picked tomatoes and oranges to provide for the family...Friends with Raiders 2016 1st-round selection S Karl Joseph and his family who also share the Haitian heritage...Teamed up with Adidas to donate \$10.000 worth of shoes to the Collier County Boys and Girls Club in his hometown just days after being drafted... Majored in parks, recreation and tourism.

PRO Posted his 1st career PD vs. Houston (10/9/16)...Notched his 1st career tackle at Carolina (9/25/16)...Made his NFL debut at Tennessee (9/11/16)...Selected with the 54th overall pick in the 2016 NFL Draft...Teammates at Clemson in the defensive backfield with Vikings 7th-rounder Jayron Kearse...Was the 2nd of 9 Clemson Tigers to be picked in the 2016 draft, and 7 of the 9 Clemson selections were on the defensive side of the ball, including 3 DBs.

2016 Saw action on special teams at Philadelphia (10/23)... Tallied 1 solo tackle and his 1st career PD vs. Houston (10/9)... Competed on special teams vs. NY Giants (10/3)...Posted his

#### **CATCH A TIGER**

Mackensie Alexander was the third member of the Clemson draft class in 2016 that saw 9 Tigers get selected, the 2ndmost from a school behind Ohio State's 12. Alexander is the highest-drafted Clemson player by the Vikings in team history, and he marked the 4th time in the past 5 years the Vikings have selected a DB in the 1st or 2nd rounds of the Draft, Alexander was teammates with Vikings 7th-round pick safety Jayron Kearse in the Clemson defensive backfield

2016 DRAFTEES BY COLLEGE
Ohio State

Clemson ......9

1st career tackle at Carolina (9/25)...Competed on defense and special teams vs. Green Bay (9/18)...Notched 1 special teams tackle in his NFL debut at Tennessee (9/11).

COLLEGE Declared for the NFL Draft following his redshirt sophomore season...Allowed only 2 TDs in his collegiate career and none in his final 23 games...Key cog on the back end of 2 nationally ranked defenses in 2014 and '15...Named a semifinalist for the Jim Thorpe Award as well as selected 2nd-team All-American by the AP in his final season at Clemson...Recorded 4 tackles in the National Championship game against Alabama (1/11/16) before leaving the game with a hamstring injury... Had 30 tackles and 6 PBUs in his redshirt sophomore season in 2015...Was selected 1st-team freshman All-American by FWAA and Honorable Mention All-ACC by both the media and coaches in 2014...Had 22 tackles, 2 TFL, 6 PBUs and 1 FR in 13 games as a redshirt freshman...Redshirted in 2013 after suffering an injury in the preseason.

PREP Was rated the #4 overall player in the nation and #2 player in Florida by ESPN...Played in the U.S. Army All-American game...1st-team all state selection as a senior... Helped his Immokalee HS team to an 11-4 record and a berth in 5A title game in 2012...Totaled 139 tackles and 10 INTs in his HS career...Also ran track and wrestled...Rated in the top-15 wrestlers in Florida in his weight class.



#### **ALEXANDER'S NFL TOTALS**

	Tacki	es								Special
YearGP/GS	Solo	Asst.	Total	Sacks	INTs	PBU	TFL	QВН	FF/FR	Teams
2016 (Min)6/0	1	1	2	0.0	0	1	0	0	0/0	1
Totals6/0	1	1	2	0.0	0	1	0	0	0/0	1

#### SINGLE-GAME CAREER HIGHS

Tackles	1	at Ca	rolina, 9/25/16
Special Teams Ta	ckle1	at Te	nnessee, 9/11/16



### MATT ASIATA #44

POSITION: RUNNING BACK HEIGHT/WEIGHT: 6-0/219 DOB: 7-24-87 HOMETOWN: SANTA ANA. CA COLLEGE: UTAH
ACQUIRED: FA '12
NFL SEASON: 5
VIKINGS SEASON: 5

2016 GP/GS

Career GP/GS 64/12 Playoffs GP/GS 2/0

- Worked in an industrial supply warehouse and continued to train and pursue his NFL dreams during 2011 season following his release by Vikings.
- Rushed for 3 TDs on 3 different occasions- vs. Philadelphia (12/15/13), vs. Atlanta (9/28/14) and vs. Washington (11/2/14)-2nd most by a Viking in a career trailing only Adrian Peterson who has accomplished the feat 5 times.

**OFF THE FIELD** Earned degree in criminal justice...Married to Tangi, couple has 5 children...While out of football for most of 2011, he worked in an industrial supply warehouse in Utah... Brother, Shawn, played RB at Utah.

PRO Has appeared in 64 games and started 12 in his career... Ranks 2nd in Vikings history by rushing for 3 TDs in 3 career games: vs. Philadelphia (12/15/13), vs. Atlanta (9/28/14) and vs. Washington (11/2/14)...Contributed primarily on special teams in 2015, recording a career-high 6 special teams tackles... Led team with 10 TDs (9 rushing, 1 receiving) while rushing for a career-best 570 yards in 2014, serving as the Vikings primary ball carrier in the absence of Adrian Peterson...Had 1st career start against Philadelphia (12/15/13) and rushed for 3 TDs...Ran for career-high 115 yards in the 2013 finale vs. Detroit (12/29/13), the final game played in the Metrodome...Signed by Vikings on 1/12/12...Spent part of opening week of 2011 on Vikings practice squad before his release on 9/7/11...Joined Vikings as a rookie free agent for 2011 training camp and preseason.

2016 Gained 80 scrimmage yards – 55 on 12 carries and 25 on 6 receptions – at Philadelphia (10/23)...Secured the 2nd most receptions in his career, and the most since 12/14/14 at Detroit, against the Eagles...Notched his 14th career rushing TD, 7th from the 1-yard line, and totaled 55 yards on 14 carries (3.9 average) and 46 yards on 3 receptions (15.3 average) vs. Houston (10/9)...Scored a 1st quarter TD on a 1-yard rush, finishing with 6 yards on 6 carries, vs. NY Giants (10/3)...Recorded 6 carries for 15 yards and 1 reception for 4 yards at Carolina (9/25)...Posted 14 yards on 6 carries and 11 yards on 1 reception vs. Green Bay (9/18)...Gained 13 yards on 4 carries in the season-opener at Tennessee (9/11).

ASIATA'S TOUCHDOWNS	
GAME	PLAY
vs. Philadelphia, 12/15/13	1 run, 1 run, 5 run
vs. New England, 9/14/14	25 pass
vs. Atlanta, 9/28/14	. 3 run, 6 run, 1 run
vs. Washington, 11/2/14	1 run, 7 run, 2 run
at Detroit, 12/14/14	2 run
at Miami, 12/21/14	1 run, 5 run
vs. New York Giants, 10/3/16	1 run
vs. Houston Texans, 10/9/16	1 run
Total	15 (14 run, 1 pass)

ASIATA'S 100-YARD GAME	
GAME	RUSHES-YDS-TDs
vs. Detroit. 12/29/13	14-115-0

**2015** Played in all 16 games for the 2nd time in his career... Saw action in his 2nd career playoff game... A special teams contributor, corralling a career-high 6 special teams tackles... Had 29 carries for 112 yards yards (3.9 avg) and caught 19 passes for 132 yards (6.9 avg)... Tied his season best with 5 carries and had a season-high 28 rushing yards vs. Chicago (12/20/16).

**2014** Appeared in 15 games and started a career-high 9... Set career highs and led the team in rushing attempts (164), rushing yards (570) and rushing TDs (9)...Ranked 3rd in the NFL with 9 rushing TDs...Recorded 3 rushing TDs vs. Atlanta (9/28) and vs. Washington (11/2), both wins...Caught a career-best 7 passes for a career-high 50 receiving yards at Detroit (12/14)... Rushed for a season-high 91 yards on 19 carries in the season finale win vs. Chicago (12/28).

2013 Played an integral part on special teams and filled in at RB late in the season due to injuries...Tied franchise record with 3 rushing TDs in 1st career start against Philadelphia (12/15)...

Became the 1st NFL player since Daunte Culpepper (9/3/00) to rush for 3 TDs in his 1st career start...Had 30 carries for 51 yards vs. Philadelphia...Ran for a career-high 115 rushing yards on 14 carries in the season finale vs. Detroit (12/29).

2012 Saw action in all 16 regular season games and Wild Card playoff...Caught 1st career pass and returned a pair of kickoffs in season opener vs. Jacksonville (9/9)...Had 2 rushing attempts vs. Tennessee (10/7)...Made 53-man roster coming out of preseason after being out of football in 2011.

2011 Signed with the Vikings as an undrafted free agent after the lockout was lifted and spent training camp and preseason with the club...Signed to practice squad on 9/5 and released from practice squad 2 days later on 9/7...Spent rest of 2011 out of football.

COLLEGE Ended Utah career ranked 3rd in school history with 24 career rushing TDs...His 26 career TDs tied for 3rd in school history...Had 3 career 100-yard games...Ended tenure at Utah ranked 14th in career rushing yards with 1,748...Scored game-winning 3-yard TD against BYU as a senior...Ran for career-high 156 yards on 36 carries against Utah State in 2009...Ran for 12 TDs in 2008...Had 3 passing completions in 2008, throwing 2 for TDs...Broke leg in collegiate debut against Oregon State in 2007.

**PREP** Was a standout RB at Hunter High in West Valley, UT... Played basketball and football...Helped team win Utah Class SA state titles in football and basketball as a junior.

#### **3RD TIME'S A CHARM**

Matt Asiata has shown a nose for the end zone, posting 3 career games with 3 rushing TDs. The mark is 2nd best in Vikings history behind backfield mate Adrian Peterson, who has achieved the feat with his feet 5 times in the regular season. Asiata has 14 career rushing TDs on 288 carries, finding the end zone approximately every 20 attempts.

#### 

ASIATA'S NFL TOTALS													
ASIAIA S IN E TOTALS	RUSH	ING					REC	EIVING					
YearGP/GS	No.	Yds.	Avg.	Lg	TD		No	Yds	Avg	Lg	TD	STT	
2012 (Min)16/0	3	9	3.0	5	0		1	2	2.0	2	0	4	
Playoffs1/0	0	0	0.0	0	0		0	0	0.0	0	0	0	
2013 (Min)11/1	44	166	3.8	39	3		5	13	2.6	8	0	0	
2014 (Min)15/9	164	570	3.5	19	9	/	14	312	7.1	41	1	1	
2015 (Min)16/0	29	112	3.9	19	0		19	132	6.9	22	0	6	
Playoffs1/0	0	0	0.0	0	0		1	13	13.0	13	0	0	
2016 (Min)6/2	48	158	3.3	29	2		13	98	7.5	23	0	0	
Total64/12	288	1015	3.5	29 <b>39</b>	14		15 <b>82</b>	557	6.8	41	1	11	
	200 0	1015 <i>0</i>	0.0	<i>0</i>	0		1	331 13	13.0		0	0	
Playoffs2/0			<i>U.U</i>	U	U		,	13	13.0	13	U	U	
Other: 9 KO Returns, 130 yards SINGLE-GAME CAREER HIGHS	s, 14.4 avg	., 22 long											
Rushing Attempts	30 ۱	/s. Philadel	phia,	12/15/13									
Rushing Yards	115 \	/s. Detroit,	12/29	/13									
Rushing TDs	۰3 ۱	/s. Philadel	phia,	12/15/13	; vs. Atlar	nta, 9/2	8/14;	vs. Was	nington,	11/2/1	4		
Long Rush	39 ۱	/s. Detroit,	12/29	/13									
Receptions	7 a	at Detroit, 1	2/14/	14									
Long Reception	41 a	at New Orle	ans, 9	9/21/14									
Receiving Yards	50 a	at Detroit, 1	2/14/	14									
ASIATA CAREER GAME-BY-GAM	E (*-start)	)											
2012MINNESOTA	At	t. Yan	İs	Avg.	Long	TD		No.	Υ	ards	Avg.	Long	TD
9/9Jacksonville		0	0	0.0	0	0		1		2	2.0	2	0
10/7 Tennessee		2	8	4.0	5	0		0		0	0.0	0	0
12/23 @ Houston		.1	1	1.0	1	0		0		0	0.0	0	0
Totals GP/GS: 16/0		3	9	3.0	5	0		1		2	2.0	2	0
PLAYOFFS													
1/5/13 @ Green Bay		0	0	0.0	0	0		0		0	0.0	0	0
2013MINNESOTA	At	t. Yarı	İs	Avg.	Long	TD		No.	Y	ards	Avg.	Long	TD
12/15 Philadelphia*	3	0 !	51	1.7	10	3		3		15	5.0	8	0
12/22 @ Cincinnati		INACTIV	E										
12/29 Detroit	1	4 11	5	8.2	39	0		2		-2	-1.0	5	0
Totals GP/GS: 11/1	4	4 16	6	3.7	39	3		5		13	2.6	8	0
2014MINNESOTA	At	t. Yarı	ls	Avg.	Long	TD		No.	γ	ards	Avg.	Long	TD
9/7@ St. Louis		.2 1	0	5.0	5	0		1		5	5.0	5	0
9/14 New England*	1	13 3	6	2.8	7	0		5		48	9.6	25t	1
9/21 @ New Orleans	s* 1	12 3	5	2.9	8	0		3		36	12	41	0
9/28 Atlanta*	2	0 7	8	3.9	12	3		3		22	7.3	12	0
10/2 @ Green Bay*	1	15 7	2	4.8	11	0		0		0	0.0	0	0
10/12 Detroit		2 -	5	-2.5	-2	0		1		18	18.0	18	0
10/19 @ Buffalo		.6 2	4	4.0	11	0		1		13	13.0	13	0
10/26 @ Tampa Bay			1	0.3	5	0		4		26	6.5	10	0
11/2 Washington	1	0 2	6	2.6	2.6	3		4		31	7.8	11	0
11/16@ Chicago			2	2.0	2	0		3		12	4.0	7	0
11/23 Green Bay													
11/30 Carolina*			2	3.7	8	0		4		5	1.3	4	0
12/7 NY Jets*			4	2.8	8	0		3		10	3.3	6	0
12/14 @ Detroit*	······································	11 3	6	3.3	9	1		7		50	7.1	10	0

58

91

570

3.6

4.8

3.5

10 2

19 0

19 9

3

2

44

19

17

312

6.3

8.5

7.1

9 0

10

41

0

1

12/21 ...... @ Miami\* ...... 16

12/28......19

Totals ..... GP/GS: 15/9...... 164

2015Att.	Yards	Avg.	Long	TD	No.	Yards	Avg.	Long	TD
9/14 @ San Francisco 1	4	4.0	4	0	2	28	14.0	21	0
9/202	8	4.0	6	0	0	0	0.0	0	0
9/272	10	5.0	8	0	2	5	2.5	6	0
10/4 at Denver 1	3	3.0	3	0	0	0	0.0	0	0
10/185	27	5.4	11	0	1	8	8.0	8	0
10/25 @ Detroit 0	0	0.0	0	0	2	5	2.5	5	0
11/1 @ Chicago 1	5	5.0	5	0	3	6	2.0	12	0
11/82	4	2.0	2	0	0	0	0.0	0	0
11/15 @ Oakland2	7	3.5	6	0	2	18	9.0	11	0
11/22 Green Bay 0	0	0.0	0	0	1	9	9.0	9	0
11/29 @ Atlanta 1	3	3.0	3	0	3	17	5.7	8	0
12/62	-1	-0.5	3	0	0	0	0.0	0	0
12/10 @ Arizona 0	0	0.0	0	0	2	30	15.0	22	0
12/20 Chicago5	28	5.6	19	0	1	6	6.0	6	0
12/27 NY Giants5	14	2.8	7	0	0	0	0.0	0	0
1/3/16 @ Green Bay 0	0	0.0	0	0	0	0	0.0	0	0
Totals GP/GS: 16/029	112	3.9	19	0	19	132	6.9	22	0
PLAYOFFS									
1/10/16 Seattle 0	0	0.0	0	0	1	13	13.0	13	0
		RUSHING				R	ECEIVING		
2016Att.	Yards	Avg.	Long	TD	No.	Yards	Avg.	Long	TD
9/11 @ Tennessee 4	13	3.3	6	0	0	0	0.0	0	0
9/18 vs. Green Bay6	14	2.3	12	0	1	11	11.0	11	0
9/25@ Carolina*6	15	2.5	8	0	1	4	4.0	4	0
10/36	6	1.0	4	1	2	12	6.0	7	0
10/9 vs. Houston14	55	3.9	8	1	3	46	15.3	23	0
10/23 @ Philadelphia* 12	55	4.6	29	0	12	55	4.6	29	0
10/31 @ Chicago									
11/6vs. Detroit									
11/13 @ Washington									
11/20 vs. Arizona									
11/24 @ Detroit									
12/1vs. Dallas									
12/11@ Jacksonville									
12/18 vs. Indianapolis									
12/24 @ Green Bay									
1/1/17 vs. Chicago									
Totals GP/GS: 6/248	158	3.3	29	2	13	98	7.5	23	0





### **ANTHONY BARR #55**

POSITION: LINEBACKER
HEIGHT/WEIGHT: 6-5/255
DOB: 3-18-92
HOMETOWN: SAN PEDRO, CA

COLLEGE: UCLA
ACQUIRED: D1a (#9) '14
NFL SEASON: 3
VIKINGS SEASON: 3

2016 GP/GS 6/6 Career GP/GS 32/32 Playoffs GP/GS 1/1

- Started all 32 games in which he has appeared and helped lead the NFL's 5th-ranked scoring defense in 2015 (18.9 ppg).
- The 2nd-highest LB drafted by Vikings, behind only Hall of Famer Chris Doleman at #4 in 1985, who later moved to DE.

OFF THE FIELD Majored in business...Launched the Anthony Barr Foundation to benefit single mothers...Collegiate roommate of Vikings LB Eric Kendricks...Father, Tony Brooks, was a 4th-round draft pick RB by the Philadelphia Eagles in 1992 out of Notre Dame...Has 3 uncles who also played in the NFL.

**HONORS** Selected to 2015 **Pro Bowl...**Named **NFC Defensive Player of the Week** for game at Tampa Bay (10/26/14).

PRO Has started all 32 games in which he has appeared...Key cog to a defense that ranked 5th in points allowed (18.9) in 2015...Earned Pro Bowl recognition after posting 80 tackles, 3.5 sacks and 3 FF in 2015...Snared 1st career INT off future Hall of Famer Peyton Manning at Denver (10/4/15)...Ranked 6th in Vikings history for tackles by a rookie with 99 stops...Started 12 games before going on injured reserve (12/27/15), the 3rd-most starts by a rookie LB in team history...Notched the 1st game-winning FR-TD in OT in club history at Tampa Bay (10/26/14), forcing, recovering and returning the fumble 27 yards for the score on 1st play from scrimmage of the OT period...Selected with the #9 overall pick in 2014 NFL Draft after Minnesota traded from #8 to #9 with Cleveland...The 2nd-highest drafted LB in Vikings history, behind only Chris Doleman at #4 in 1985.

2016 Registered 5 tackles (4 solo), 1 QBH and 1 FR part of 4 Eagles turnovers on the day – at Philadelphia (10/23)...Notched 3 tackles (2 solo) and 4 QBHs vs. Houston (10/9)...Posted 3 tackles (all solo) and 1 PD vs. NV Giants (10/3)...Totaled 11 tackles (9 solo), 1.0 TFL, 1.0 sack and 2 QBHs at Carolina (9/25)... Tallied 3 tackles (2 solo) and 1 QBH in the regular season homeopener vs. Green Bay (9/18)...Recorded 3 tackles (2 solo), 3 OBHs and 1 PD at Tennessee (9/11).

2015 Started 14 games and helped the Vikings defense rank 5th in scoring (18.9)...Named to Pro Bowl...Started the Wild Card playoff game vs. Seattle (1/10/16), recording 4 tackles and a QB hurry in his 1st playoff game...Totaled 80 tackles, 3.5 sacks, 6 TFLs, 12 QB hurries, 3 FFs, 1 INT and 7 PDs in his sophomore campaign...Set a new career best with 12 tackles in Week 1 at San Francisco (9/14)...Registered 1st sack of the season on Philip Rivers in Week 3 vs. San Diego (9/27)...Snagged 1st career INT at Denver (10/4) when grabbing a Peyton Manning pass and returning it 32 yards... Had a half-sack at Detroit (10/25)... Sacked Matt Rvan for the 2nd time in his career and totaled 9 tackles, 2 TFLs, 1.0 sack, 2 FFs and 1 PD at Atlanta (11/29). Chased down Falcons RB Tevin Coleman and recorded his 1st of a career-high 2 FFs early in the contest on a huge momentumshifting play, punching the ball out from behind that was recovered by S Antone Exum...In the NFC North-clinching win at Green Bay (1/3/16), had 5 tackles, 2 TFLs, 1.0 sack and had a PD on Aaron Rodgers last-second hail mary attempt.

2014 Named to analyst Gil Brandt's NFL.com All-Rookie team...Started season opener at St. Louis (9/7), the lone rookie start...Started season opener at St. Louis (9/7), the lone rookie starter for the Vikings...Placed on injured reserve on 12/27... Ended season ranked 4th on team with 99 tackles. 2nd amone

Vikings LBs behind Chad Greenway...Started all 12 games he played, the 3rd-most starts in team history by a rookie LB... Scored game-winning TD at Tampa Bay (10/26) with a 27-yard FR TD on the 1st play from scrimmage of OT, marking the 1st time in team history an OT game was won on a defensive TD and only the 4th time in NFL history an OT game was won on a FR... Totaled 9 tackles, 1.0 sack, 3 08 hurries, 1FF, 1FR and 1PD and was named NFC Defensive Player of the Week for game at Tampa Bay...Notched 11 tackles vs. New England (9/14)... Notched 1st career sack at New Orleans (9/21) and had 10 tackles...Sacked Falcons QB Matt Ryan vs. Atlanta (9/28) late in 4th quarter and recorded 10 tackles that game...Had a pair of FRs at Buffalo (10/19), nearly tying the Vikings record of 3 FRs in a game...Notched sack vs. Washington (11/2)...Inactive for game vs. NY Jets (12/7) and at Detroit (12/14) with knee injury.

COLLEGE Started 37 of his 51 career games for Bruins, 10 as a FB early in his career and 27 at LB...Earned All-America praise as a junior and senior...Capped collegiate career with consensus All-America honors as a senior in 2013 and unanimous All-Pac 12 honors...Earned All-America from Walter Camp, AFCA, USA Today, among others...UCLA defensive MVP and team captain...Was a finalist for Butkus, Lombardi and Bednarik Awards as a senior...Ranked 2nd in country with 4 FRs and 5th in country with 5 FFs...Notched 3 FFs against Nebraska in 2013...Was 2nd-Team All-American by Associated Press as a junior in 2012...Named 1st-Team All-Pac 12 as a junior...Ranked 8th in country with 13.5 sacks...Ranked 2nd on team with 83 tackles...Had 8 tackles and 1.5 sacks against Stanford in Pac-12 Championship Game...Had 9 tackles in Holiday Bowl against Baylor...Began his UCLA career as a FB...Started 7 games as a sophomore blocking back and scored his 1st TDs...Started 4 of his 12 games as a freshman, earning the team Rookie of the Year award

PREP Was ranked the best athlete in the country as a senior at Loyola High (Los Angeles) by Tom Lemming and Max Preps... Selected to US Army, All-America game but could not participate...Rivals had him ranked 5th-best athlete and Scout.com ranked him 10th among LBS...Missed majority of senior season with ankle injury...Earned All-State RB honors with 1,890 yards and 20 TDs as a junior...Standout in track.

#### RAISING THE BARR

Despite only playing 12 games during his rookie campaign, LB Anthony Barr was 5th in franchise history among rookies in tackles with 99. Barr notched the 1st-ever defensive TD to win a game in OT in Vikings history at Tampa Bay in 2014.

J , , ,	
MOST TACKLES BY A VIKINGS ROOKIE	TACKLES
Harrison Smith, S, 2012	129
Rip Hawkins, LB, 1961	126
Chris Doleman, LB, 1985	109
Eric Kendricks, LB, 2015	105
Tim Newton, DT, 1985	102
Anthony Barr, LB, 2014	99
SACKS IN A SEASON BY VIKINGS ROOKIE LBs	SACKS
Dwayne Rudd, 1997	5.0
Anthony Barr, 2014	4.0

BARR'S INTERCEPTION		
<b>GAME</b> at Denver, 10/4/15	QB	INT (Yds)
at Denver, 10/4/15	Peyton Mann	ing 1 (32)
Total		1 (32)

BARR'S SACKS	
GAME	QB SACKS
at New Orleans, 9/21/14	. Drew Brees 1.0
vs. Atlanta, 9/28/14	. Matt Ryan1.0
at Tampa Bay, 10/26/14	. Mike Glennon1.0
vs. Washington, 11/2/14	. Robert Griffin III 1.0
vs. San Diego, 9/27/15	. Philip Rivers 1.0
at Detroit, 10/25/15	. Matthew Stafford0.5
at Atlanta, 11/29/15	. Matt Ryan 1.0
at Green Bay, 1/3/16	. Aaron Rodgers 1.0
at Carolina, 9/25/16	. Cam Newton 1.0
Total	8.5

#### **GIVING BACK TO GIVING MOMS**

The Anthony Barr Foundation was launched in spring 2016 as a way to provide support to single mothers through childcare assistance and providing scholarship funds for mothers wishing to continue their education. Barr was raised by his single mother, Lori, and took advantage of his platform as an NFL player to help give back. "As a young child, I witnessed my mother work hard to put herself through college after having me when she was only 19 years old. She worked as a classroom assistant in the morning hours, went to school in the afternoon, and waited tables at night. Even so, she still had to take out student loans to pay for college, loans she is still paying off today."



#### BARR'S NFL TOTALS

Tackles										Special
YearGP/GS	Solo	Asst.	Total	Sacks	INTs	PBU	TFL	QBH	FF/FR	Teams
2014 12/12	72	27	99	4.0	0	3	4.0	13	2/3	0
201514/14	61	19	80	3.5	1 (32)	7	6.0	12	3/0	0
Playoffs1/1	3	1	4	0.0	0	0	0.0	1	0/0	0
20166/6	22	6	28	1.0	0	2	1.0	12	0/1	0
Totals32/32	155	52	27	8.5	1 (32)	12	11.0	37	5/4	0
Playoffs 1/1	3	1	4	0.0	0	0	0.0	1	0/0	0

#### SINCLE-CAME CAREED HIGHS

SHIGEE GAME CAREER		
Tackles	12	. at San Francisco, 9/14/15
Solo Tackles	10	. at St. Louis, 9/7/14; at San Francisco, 9/14/15
Sack	1.0	. 7x, last at Carolina, 9/25/16
QB Hurries	4	. vs. Houston, 10/9/16
Tackles For Loss	2	. vs. Washington, 11/2/14; at Atlanta, 11/29/15; at Green Bay 1/3/16
Pass Defensed	1	. 11x, last vs. NY Giants, 10/3/16
Forced Fumbles	2	. at Atlanta, 11/29/15
Fumble Recoveries	2	. at Buffalo, 10/19/14
Touchdown	1	at Tamna Bay 10/26/14 (27 FP)



The Vikings had 5 players in Hawaii for the Pro Bowl following the 2015 season: QB Teddy Bridgewater, RB Adrian Peterson, LB Anthony Barr, DE Everson Griffen and 5 Harrison Smith. Barr and Bridgewater were both 1st-round draft picks by the Vikings in 2014, while Peterson was a 1st-rounder in 2007, 5mith in 2012 and Griffen was a 4th-rounder in 2010. The Vikings have 11 players (Treadwell, Waynes, Bridgewater, Barr, Patterson, Rhodes, Floyd, Smith, Kalil, Peterson, Greenway) on the 2016 roster who were selected by the club in the 1st round and 4 other players who were 1st-round draft picks by their original clubs (Terence Newman - Dallas, Andre Smith - Cincinnati, Jake Long - Miami and Sam Bradford - St. Louis).



### **WILLIE BEAVERS #64**

POSITION: GUARD HEIGHT/WEIGHT: 6-5/322 DOB: 10-2-93

HOMETOWN: SOUTHFIELD, MI

COLLEGE: WESTERN MICHIGAN ACQUIRED: D4 (#121) '16

NFL SEASON: R VIKINGS SEASON: R

 2016 GP/GS
 Career GP/GS
 Playoffs GP/GS

 0/0
 0/0
 0/0

- Shares Western Michigan alma mater with Vikings alums Bob Lurtsema and Greg Jennings.
- Originally committed to Illinois as a defensive lineman but eventually signed with WMU as offensive lineman.

**OFF THE FIELD** Majored in business...Grew up a Lions fan in Southfield, MI.

PRO The lone offensive lineman the Vikings drafted in 2016...2nd Western Michigan player the Vikings have selected in the history of the franchise, joining DE Bill Slater in the 7th round of 1972...Was 1 of 2 Western Michigan players drafted in 2016, joining WR Daniel Braverman (Chicago Bears)...Taken with 4th-round draft pick (#121 overall).

**2016** Inactive at Philadelphia (10/23)...Active but did not play vs. Houston (10/9)...Inactive for his 1st game on the 53-man roster vs. NY Giants (10/3)...Elevated to the Vikings active roster on 9/27...Joined the Vikings practice squad on 9/4.

COLLEGE Full-time starter in his final 3 seasons at Western Michigan, started 40 consecutive games from the end of his redshirt freshman season through his final game...Did not miss a start once he moved into the lineup... Selected to participate in Senior Bowl...Started all 13 games as a senior at LT en route to 1st-Team All-MAC honors...Keved Broncos to an 8-5 mark and a win over Middle Tennessee State in the Bahamas Bowl, the 1st bowl win in Western Michigan program history...Helped pave the way for rushing attack that averaged 204.6 yards per game, 2nd-best mark in the MAC in 2015...Started all 13 games in 2014 as a junior at LT and earned 2nd-Team All-MAC honors...Helped Broncos post an 8-5 mark as a junior and play in Famous Idaho Potato Bowl, falling to Boise State...WMU had the top RB in the MAC with Jarvion Franklin...As a sophomore, started all 12 games...As a redshirt freshman in 2012, played in 8 games and earned 2 starts...Made 1st career start vs. Northern Illinois in 2012...Redshirted in 2011 as a freshman.

PREP Standout at Southfield-Lathrop High School in suburban Detroit...Earned Honorable Mention All-Conference as sophomore, junior and senior...Ranked as #30 recruit in the state by Rivals.com...Consensus 3-star recruit.

#### VIKINGS ORIGINAL STARTING LINEUP

The Vikings have seen the NFL change dramatically over the years. The players who started the upset win over Chicago in the 1961 opener were a mix of future stars and aging veterans who were embarking on a new adventure with the NFL's fledgling franchise. The team started veteran signal-caller George Shaw instead of rookie phenom Fran Tarkenton, a footnote in history to Tarkenton's Hall of Fame career. Tarkenton came off the bench late in the 1st quarter to spearhead the Vikings to a win over the same Bears club that posted a dominating 30-7 win only two weeks prior in a preseason game played in Cedar Rapids, IA.

Tarkenton thew 4 TD passes and hit on 17-of-23 for 250 yards. The Vikings opened the scoring in the game with a Mike Mercer FG. Tarkenton connected with Bob Schnelker on the 1st TD pass of his career on a 14-yard toss. Tarkenton went on to throw TDs to Jerry Reichow from 29 yards, Hugh McElhenny from a yard out and ran for a 3-yard TD himself on a QB keeper. He rounded out the day with a 2-yard TD pass to Dave Middleton, and the upstart Vikings notched a 37-13 win.

# VIKINGS STARTING LINEUP IN 1961 OPENER VS. CHICAGO WR......Dave Middelton. 6-1, 190, 7th Year, Auburn

LT......Grady Alderman, 6-3, 235, 2nd Year, Detroit LG......Gerry Huth, 5-11, 228, 4th Year, Wake Forest C.....Bill Lapham, 6-3, 250, 2nd Year, Iowa

RG Mike Rabold, 6-2, 240, 3rd Year, Indiana
RTFrank Youso, 6-4, 260, 4th Year, Minnesota
TEBob Schnelker, 6-4, 215, 9th Year, Bowling Green
WR Dick Haley, 5-10, 195, 2nd Year, Pittsburgh
QB George Shaw, 6-0, 185, 7th Year, Oregon
HB Hugh McElhenny, 6-1, 190, 10th Year, Washington
FBMel Triplett, 6-1, 215, 7th Year, Toledo
DE Jim Marshall, 6-3, 230, 2nd Year, Ohio State
DT Bill Bishop, 6-4, 250, 10th Year, North Texas State
DT Ed Culpepper, 6-1, 255, 4th Year, Alabama
DE Don Joyce, 6-3, 255, 11th Year, Tulane
LBDick Grecni, 6-1, 230, Rookie, Ohio
LBRip Hawkins, 6-3, 230, Rookie, North Carolina
LB Clancy Osborne, 6-3, 217, 3rd Year, Arizona State
CB Jack Morris, 6-0, 190, 4th Year, Oregon
CBDick Pesonen, 6-0, 190, 2nd Year, Minnesota-Duluth
SSRich Mostardi, 5-11, 188, 2nd Year, Kent State
FS Charlie Sumner, 6-1, 195, 5th Year, William & Mary





### **IOE BERGER #61**

POSITION: CENTER/GUARD HEIGHT/WEIGHT: 6-5/305 DOB: 5-25-82 HOMETOWN: NEWAYGO, MI **COLLEGE: MICHIGAN TECH** ACOUIRED: FA '11 NEL SEASON: 12 VIKINGS SEASON: 6

2016 GP/GS

Career GP/GS

121/60 (4/0-DAL; 34/20-MIA; 83/40-MIN)

Playoffs GP/GS 2/1-MIN

- · Vikings senior statesman on offense line, is in his 12th NFL season and 6th with the Vikings in 2016.
- · Played his 83rd-consecutive game as a Viking at Philadelphia (10/23/16), moving into 2nd place all time among centers in franchise history (Mick Tingelhoff - 240).
- · Started all 16 games and the playoff game at center in 2015, his 1st season starting every game.

OFF THE FIELD Earned mechanical engineering degree from Michigan Tech...Married to Abigail, the couple has 4 children and are active supporters of adoption and adoption family causes...Couple has 2 adopted and 2 biological children...Active with Team Keegan, a childhood cancer foundation that sends get-well packages to young patients across the country... Enjoys building furniture and woodworking projects along with trap shooting in his free time...Restored a 1953 Studebaker truck... Avid outdoorsman, enjoys hunting and fishing in his free time.

PRO Has appeared in 83 games, making 40 starts, over the past 6 seasons for Vikings...Has started games at RG, LG and C during his Vikings tenure...His 16 regular season starts and playoff start during the Vikings 2015 run to the NFC North title at center were a career-high...Started his 1st career playoff game in Wild Card matchup vs. Seattle (1/10/16) and both career playoffs games he has played in have been with the Vikings...Helped pave the way for Adrian Peterson to lead the NFL in rushing in 2015 with 1,485 yards...Acquired by Vikings on 9/12/11...Competed in 31 games, making 20 starts, from 2009-11 for Miami under Minnesota's current Offensive Line Coach Tony Sparano, who led the Dolphins from 2008-11... Signed as an unrestricted free agent on 2/27/09 by Miami from Dallas...Spent final part of 2006 season, 2007 and 2008 seasons with Dallas after being claimed off waivers by Dallas from Miami on 11/24/06...Played in Dallas when Mike Zimmer was Cowboys defensive coordinator...Saw action in final 3 games as a rookie with Miami in 2005 after spending opening 11 games of season inactive...Joined Miami after being signed off Carolina practice squad on 9/7/05...Waived by Carolina on 9/3/05 and signed to Panthers practice squad the following day before being signed by Miami to 53-man roster... Spent training camp and preseason with Carolina in 2005 after being drafted in 6th round (#183).

2016 Started at center, moving into 2nd all time in franchise history among centers with 83-consecutive games played (Mick Tingelhoff - 240), at Philadelphia (10/23)...Started at center vs. Houston (10/9)...Started at center for an O-line that helped total 104 rushing yards and did not allow a sack vs. NY Giants (10/3)...Started at center at Carolina (9/25) and vs. Green Bay (9/18)...Started at center for an O-line that did not permit a sack at Tennessee (9/11).

2015 Stepped into starting lineup at C for all 16 games and the Wild Card Playoffs...Started every game in a season for the 1st time in his career...Helped Adrian Peterson lead the NFL in rushing for the 3rd time in his career, notching 1,485 yards and powering the Vikings to the NFC North title with an 11-5 mark and earning a home Wild Card playoff game...Vikings posted the #4 rushing offense in the NFL...Part of a shuffled offensive line that was hit by preseason injuries, taking regular starters John Sullivan (C) and Phil Loadholt (RT) away for the season...

The Vikings line was the only in the NFL to start all 16 games as a unit (Kalil- LT, Fusco-LG, Berger-C, Harris-RG, Clemmings-RT)...The group helped Peterson earn 2015 FedEx Ground Player of the Year after claiming the weekly FedEx Ground award twice during the season: at Oakland (11/15) and at Atlanta (11/29)... Peterson was named NFC Offensive Player of the Month for November when he ran for 634 yards and 5 TDs, setting a club record for most yards rushing in November as the team went 4-1 in the month...Peterson rumbled for 203 yards in a win at Oakland (11/15), the 6th time in his career he broke the 200-vard plateau, tying him with O.J. Simpson for the NFL record.

2014 Started the final 9 games at RG after starter Brandon Fusco was placed on IR...Team went 5-4 in his starts... Appeared in all 16 games...Finished the season having played in 61 consecutive games...Protected QB Teddy Bridgewater on his way to the most productive season by a rookie OB in team history...Blocked for RB Jerick McKinnon's 103-rushing yard effort against one of the NFL's best run defenses at Buffalo (10/19).

2013 Appeared in all 16 games, starting 2, contributing on specials teams and providing depth along the offensive line... Started at LG and RG in place of injured starters Charlie Johnson and Brandon Fusco, respectively, vs. Washington (11/7) and vs. Philadelphia (12/15)...Helped backup RB Matt Asiata tie the Vikings record with a 3-TD rushing day in upset win over playoff-bound Eagles...Vikings won both games he started... Played integral role on kickoff return unit that helped rookie WR/KR Cordarrelle Patterson set team records for return yards, return average and return TDs...Team led the NFL in average starting field position after kickoffs (27.2).

2012 Played in all 16 games and saw his 1st career playoff action in Wild Card game at Green Bay (1/5/13)...Primarily played on special teams but saw action on offensive line vs. Tennessee (10/7) and vs. Detroit (11/11)...Regular on KO return unit that ranked among NFL leaders in KO return average and was tied for 3rd in the NFL with 6 KO returns of 40+ yards.

2011 Saw time in 13 games with 7 starts...Started at C, RG and LG during season, opening 1 game at C, 4 at RG and 2 at LG... Started his 1st game of the season at C vs. Green Bay (10/23), the 1st start of rookie QB Christian Ponder's career...Saw 1st extended action of season at Chicago (10/16), replacing injured starter John Sullivan at C in the 2nd half...Started 4-game span at RG in place of starter Anthony Herrera, the 1st of the 4 games coming at Carolina (10/30)...Started final 2 games of season at LG in place of starter Steve Hutchinson...Signed by Vikings on 9/12, a day after the season opener at San Diego...Spent training camp and preseason with Miami.

2010 Saw time in 15 games with Miami with career-high 14 starts at C...Started opening 9 games of the season...Missed lone game of season vs. Chicago (11/18) with knee injury.

2009 Started final 6 games of season at C for Miami...Earned 1st career start at Buffalo (11/29)...Played in all 16 games.

2008 Saw time on special teams for Dallas in opening 3 games of the season...Inactive for the final 11 games.

2007 Played in 1 game, the regular season finale, at Washington (12/30)...Inactive for 13 games...Dressed but did not play in 2 games...Was inactive for playoff game.

**2006** Spent time with Miami and Dallas during season...Was inactive for all 16 games during season between the 2 clubs... Inactive in 11 games with Miami and 5 with Dallas after being claimed off waivers from Miami on 11/24.

2005 Saw action in 3 games as a rookie with Miami, each of the final 3 contests...Inactive in 12 games for the Dolphins... Signed off Carolina practice squad to Miami's 53-man roster in Week 1 of season on 9/7...Waived following preseason by Carolina and signed to Panthers practice squad the following day on 9/4...Originally drafted in 6th round (#183) by Carolina.

#### R U D-2?

The Vikings have several key contributors who have been fighting an uphill battle after playing collegiality at smaller Division II institutions. Joe Berger is the Vikings leader among the small-school players with 121 career games and 60 starts.

#### **DIVISION II VIKINGS**

PLAYER, SCHOOL	CAREER GP/GS
Joe Berger, C/G, Michigan Tech	121/60
Brandon Fusco, G, Slippery Rock	59/56
Adam Thielen, Minnesota State, Mankato.	38/7
Charles Johnson, WR, Grand Valley State	28/12
Edmond Robinson, LB, Newberry	12/2
C I Ham RR Augustana	Practice Souad

#### BERGER'S CAREER GAMES/STARTS

Year	GP/GS
2005 (Mia)	3/0
2006 (Mia/Dal)	0/0
2007 (Dal)	1/0
2008 (Dal)	3/0
2009 (Mia)	16/6
2010 (Mia)	15/14
2011 (Min)	13/7
2012 (Min)	16/0
Playoffs	1/0
2013 (Min)	
2014 (Min)	16/9
2015 (Min)	16/16
Playoffs	1/1
2016 (Min)	6/6
Totals	121/60
Playoffs	

**COLLEGE** Was a 28-game starter at Michigan Tech at RT... Earned 1st-Team All-Great Lakes Intercollegiate Conference honors as a junior and senior...Earned Jim Langer Award as the top lineman in the Cactus Bowl, the Division II all-star game... Started 3 games as a redshirt freshman in 2001 at LT.

PREP Earned All-Conference honors and Academic All-State as a senior...Played 2 seasons of football at Newaygo High in Michigan...Served as team captain as a senior...Competed in field events on track team.

#### STEADY AT CENTER

Joe Berger competing in his 83rd-consecutive game as a Viking at Philadelphia (10/23/16), marking the 2nd-longest streak among centers in franchise history. Only Pro Football Hall of Fame inductee and Vikings Ring of Honor member Mick Tingelhoff has played in more consecutive games than Berger with 240.

#### MOST CONSECUTIVE GAMES PLAYED BY A VIKINGS CENTER

PLAYER, DATE RANGE	CONSECUTIVE GP
Mick Tingelhoff, 9/16/1962 - 12/17/1978	240
Joe Berger, 10/2/2011 - 10/23/2016	83
Dennis Swilley, 10/22/1978 - 12/17/1983	





### **ALEX BOONE #76**

POSITION: GUARD
HEIGHT/WEIGHT: 6-8/310
DOB: 5-4-87
HOMETOWN: LAKEWOOD. OH

COLLEGE: OHIO STATE ACQUIRED: FA '16 NFL SEASON: 7 VIKINGS SEASON: 1

**2016 GP/GS** 

Career GP/GS 83/65 (77/59-SF; 6/6-MIN) Playoffs GP/GS 8/6-SF

- · Started Super Bowl XLVII for 49ers against Baltimore.
- Entered NFL as a rookie free agent with San Francisco in 2009.
- · Active supporter of veterans causes and military charities.

OFF THE FIELD Majored in history at OSU...Married to Dana, the couple has 3 children...The San Francisco Zoo named a rhinoceros Boone in his honor...Sought out mentorship from former NFL lineman and fellow Cleveland native LeCharles Bentley early in his NFL career and continues his offseason training with him in Arizona...Has a brother who served in Marine Corps and has a special affection for military charities and programs.

PRO Joined Vikings as a priority free agent acquisition in 2016...Started in Super Bowl XLVII against Baltimore...Has 83 career games under his belt with 65 starts and has started 6 of the 8 playoff games he has been in, all coming with San Francisco...Did not move into starting lineup until his 4th NFL season, beginning his career in 2009 on 49ers practice squad... Vikings offensive line coach Tony Sparano served as 49ers TEs coach in 2015...Boone was teammates with Vikings backup QB Shaun Hill with the 49ers in 2009, his rookie season...Earned San Francisco's Bobb McKittrick Award in 2013, honoring the 49ers lineman who best displays the qualities of the late offensive line coach for the club.

2016 Started at LG at Philadelphia (10/23) and vs. Houston (10/9)...Started at LG for an offensive line that helped total 104 rushing yards and did not permit a sack vs. NY Giants (10/3)...Started at LG at Carolina (9/25) and vs. Green Bay (9/18)...Started at LG for an O-line that did not permit a sack at Tennessee (9/11).

#### **SUPER MEN**

The 2016 Vikings have several players and coaches who have been on the NFL's biggest stage- the Super Bowl. Vikings free agent pickup Alex Boone helped San Francisco win the NFC title in 2012 and advance to Super Bowl XLVII, a thriller vs. Baltimore played in New Orleans. Defensive tackle Linval Joseph was a starter for the NY Giants when they won Super Bowl XLVI over New England in Indianapolis. Adam Zimmer helped New Orleans claim the Super Bowl XLIV title with a win over Indianapolis following the 2009 season. Zimmer and his father, Head Coach Mike Zimmer, are the rare family with a pair of Lombardi Trophies on the mantle. There are 4 members of the Vikings coaching staff who have played or coached in the big game and 3 who have won the game.

### VIKINGS WITH SUPER BOWL EXPERIENCE

PARTICIPANT, TEAM	SUPER BOWL
Mike Zimmer, Dallas (coach)	XXX vs. Pittsburgh
Norv Turner, Dallas (coach) XXVII vs. Buffa	lo, XXVIII vs. Buffalo
Hank Fraley, Philadelphia (player) XXX	IX vs. New England
Adam Zimmer, New Orleans (coach)X	LIV vs. Indianapolis
Linval Joseph, NY Giants (player) XL	VI vs. New England
Justin Trattou, NY Giants (player) XL	VI vs. New England
Alex Boone, San Francisco (player)	XLVII vs. Baltimore
Ronnie Hillman, Denver (player)	50 vs. Carolina

2015 Started all 13 games he played...Missed final 3 games of the season, going on injured reserve on 12/26...Season-opening game vs. Minnesota (9/14) was the 2nd game of a Monday Night Football double-header for opening weekend...Helped pave the way for Carlos Hyde to run for 168 yards and 2 TDs in the 20-3 upset win over Minnesota (9/14).

2014 Started 14 games and played in 15 on the season...Squad went 8-8 and fell out of the playoffs after a 3-year streak in the postseason...Helped set a franchise record with 355 yards rushing vs. San Diego (12/20), the highest mark in the NFL since 2007

2013 Started all 16 regular season games and all 3 playoff contests...Helped 49ers go 12-4 and finish 2nd in the NFC West, and advance to NFC Championship game at Seattle, a narrow 23-17 loss to their division rivals...Team piled up 494 yards in the season opener vs. Green Bay (9/8), 404 through the air... Helped 3 San Francisco RBs into the end zone at 5t. Louis (9/26)...Helped carve up Falcons defense vs. Atlanta (12/23) for 199 yards rushing on 30 carries, an average of 6.6.

2012 In 1st season starting opened all 16 regular season games and all 3 in playoffs, advancing to face Baltimore in Super Bowl XLVII...Niners won the NFC West with an 11-4-1 mark...Topped Green Bay 45-31 in NFC Divisional Playoff (1/12/13) and won at Atlanta 28-24 in NFC Championship game (1/20/13)...Boone and the San Francisco line were honored as 2012 Madden Most Valuable Protectors of the Year...Made 1st career start in season opener at Green Bay (9/9), helping Frank Gore rush for 112 yards to become 1st Niners back to crack 100 yards in opener since Garrison Hearst...Team set club record with 621 yards of offense vs. Buffalo (10/7), 311 rushing and 310 passing, also setting an NFL mark as the 1st team with 300+ passing and rushing in the same game. QB Alex Smith threw for 300+, WR Michael Crabtree (113) and TE Vernon Davis (106) each had 100+ receiving and Gore (106) ran for 100+ while the line did not allow a sack in the game...Set an NFL playoff record vs. Green Bay (1/12/13) in Divisional Playoff with 2 players rushing for 100+ with Gore (119) and QB Colin Kaepernick (181) and had a 100+ receiver with Crabtree (119), helping set a 49ers playoff record with 579 yards of offense in the game...In an extremely close 34-31 Super Bowl loss, the 49ers offense became the 1st in Super Bowl history to have a 300+ passer- Kaepernick (302), a 100+ rusher- Gore (110) and 2 receivers break 100+ with Crabtree (109) and Davis (104).

#### 

2011 Played in all 16 regular season games and both playoff contests for the NFC West Champions, posting 13-3 mark... Team won NFC Divisional Playoff game vs. New Orleans 36-32 and advanced to NFC Championship game vs. NY Giants (1/22/12), a 20-17 OT loss to the Giants, who went on to win Super Bowl XLVI...Saw action in short-yardage packages and on special teams...Played extensively at LT when starter Joe Staley left game at Arizona (12/11) with head injury.

2010 Made NFL debut in Week 17 game vs. Arizona (1/2/11), playing at LT...Was inactive each of the opening 15 games of the season...Made 53-man roster following training camp and preseason, his 1st season on the active roster.

**2009** Spent rookie campaign on practice squad for all 17 weeks of the season...Released in final roster cuts and then signed to practice squad...Went through training camp and preseason with 49ers...Originally joined San Francisco as a rookie free agent on 4/30/09.

**COLLEGE** Started 35 of his 46 career games played for Buckeyes...Team went 41-8 during his tenure...Earned All-America honors as a senior...Named 1st-Team All Big Ten as a senior and 2nd-Team as a junior...Regular starter on OSU teams as a sophomore and junior that advanced to the national championship games- losing to Florida as a sophomore and losing to LSU as a junior...Helped Buckeyes to 4 Big Ten titles during his career.

**PREP** Named All-Ohio as a junior and senior at St. Edward High in Cleveland... A 3-year starter in football...Earned Parade and *USA Today* All-America honors...Helped football team to state title game as a junior...Competed in track and basketball.



### **MORITZ BÖHRINGER #81**

POSITION: WIDE RECEIVER HEIGHT/WEIGHT: 6-4/225 DOB: 10-16-93 HOMETOWN: Aalen, Germany COLLEGE: NONE
ACQUIRED: D6a (#180) '16
NFL SEASON: R
VIKINGS SEASON: R

 2016 GP/GS
 Career GP/GS
 Playoffs GP/GS

 PS
 0/0
 0/0

- 1st-ever player drafted by an NFL team directly from Europe.
- Started playing competitive American football in 2013.

OFF THE FIELD Was majoring in mechanical engineering at University Aalen with an expected graduation date of 2017 prior to being drafted...Started playing competitive American football in 2013...Inspired to pick up the game by watching highlight videos of Vikings running back Adrian Peterson...Played soccer for DJK Aalen and TSG Hofhernweiler...Father, Guenter, is an engineer and mother, Katrin Fassmeyer, is a museum worker... Has 2 brothers, Paul and Tim, and 1 sister, Ronia.

PRO 1st-ever player to be drafted by an NFL team directly from Europe...Selected in the 6th round (#180) in the 2016 NFL Draft.

2016 Joined the Vikings practice squad on 9/4.


GFL/CLUB Played for the Schwäbisch Hall Unicorns of the German Football League in 2015...Was named the GFL's Rookie of the Year after catching 70 passes for 1,461 yards and 16 TDs in 21 games played...Played for the Crailsheim Titans club team from 2013-14...In 9 games in 2014, totaled 51 receptions for 1,697 yards and 21 TDs...Had 43 catches for 1,169 yards and 20 TDs in 2013 playing in 10 games...Also recorded 6 INTs and returned 3 for TDs during the 2013 season.

**PREP** Prepped at Schubart-Gymnasium Aalen, where he played soccer.

DECEMBER

#### BÖHRINGER'S GFL/CLUB TOTALS

		KEU	EIVING	
YearGP	No.	Yds.	Avg.	TD
2013 (Titans)10	43	1,169	27.2	20
2014 (Titans)9	51	1,697	33.3	21
2015 (Unicorns)21	70	1,461	20.9	16
Total40	164	4,327	26.4	57





### **SAM BRADFORD #8**

**POSITION:** QUARTERBACK **HEIGHT/WEIGHT:** 6-4/224

**DOB:** 11-8-87

HOMETOWN: OKLAHOMA CITY, OK

COLLEGE: OKLAHOMA ACQUIRED: T (PHI) '16 NFL SEASON: 7 VIKINGS SEASON: 1

2016 GP/GS 5/5 Career GP/GS 68/68 Playoffs GP/GS 0/0

- Has thrown for 16,004 yards, 85 TDs, 53 INTs and an 82.3 passer rating in his 68 career games (all starts).
- Set Eagles franchise records in completions (346) and completion percentage (65.0) and finished 4th in team history with 3,725 passing yards in his lone season with the club (2015).
- Selected No. 1 overall by the St. Louis Rams in the 2010 NFL Draft and earned NFL Offensive Rookie of the Year and set the league's rookie completion record (354).
- Became just the 2nd underclassman in NCAA history to win the **Heisman Trophy**, leading the Sooners to a 2009 BCS National Championship Game appearance.

**OFF THE FIELD** Was an honor student and finance major at Oklahoma...Rang the opening bell at the New York Stock Exchange 3 days after winning the Heisman Trophy; the Dow rose 100 points that day...Father, Kent, was a 2-year (1977-78) letterman on the Oklahoma offensive line...Enjoys playing golf and was introduced to the sport by his grandfather at age 5.

HONORS Named the 2010 NFL Offensive Rookie of the Year by the Associated Press..Earned the 2008 Heisman Trophy, becoming just the 2nd underclassman in NCAA history to achieve the honor.

PRO Has registered 16,004 yards, 85 TDs, 53 INTs and an 82.3 passer rating in his 68 career games (all starts) since entering the league in 2010...Totaled 346 completions for a 65.0% completion rate, both Philadelphia single-season franchise records, and finished fourth in team history with 3,725 passing yards in 2015...Set rookie records in completions (354) and attempts (590), ranking 2nd in NFL history among rookies in passing yards (3,512) and earning NFL Offensive Rookie of the Year honors in 2010...Completed 174-consecutive passes without an interception in 2010, also an NFL rookie record... Became just the 4th rookie quarterback to play all of his team's snaps during a 16-game regular season and the only rookie quarterback to do so in 2010.

2016 Helped the Vikings become the 2nd team since 1933 (Los Angeles Rams, 1969) to start 5-0 without throwing an INT... Totaled 224 yards, 1 TD and 1 INT on 24-of-41 passing (58.5%) for a 71.6 passer rating at Philadelphia (10/23)...Completed 22 of 30 passes (73.3%) for 271 yards, 2 TDs and 0 INTs for a 123.1 passer rating vs. Houston (10/9)...Recorded 262 yards and 1 TD on 26 of 36 passing for a 101.9 rating vs. NY Giants (10/3)... Notched the 3rd best completion percentage (72.2) in a Monday Night Football game in team history against the Giants...Was 18-of-28 passing (64.3%) for 171 yards, 1 TD, 0 INTs and a 93.0 passer rating at Carolina (9/25)...Completed 22 of 31 passes (71.0%) for 286 yards, 2 TDs, 0 INTs and a 121.2 passer rating in the 1st-ever regular season game at U.S. Bank Stadium vs. Green Bay (9/18)...Ranked top-5 in multiple passing categories by a QB a debut game for the Vikings: passing yards (1st), passer rating (5th), completions (2nd)...Was active, but did not play at Tennessee (9/11).

2015 Competed in 14 games (all starts), recording Eagles franchise records in completions (346) and completion percentage (65.0%) while totaling the fourth-most passing yards (3,725) in club history...Set a single-game record with a 78.9% completion rate (30-of-38) by an Eagles quarterback with more than 30 attempts, posting 320 yards, 2 TDs and a 108.3 passer rating at NY Giants (1/3/16)...Tied an Eagles

franchise record with 37 completions and threw for a careerbest 380 yards vs. Washington (12/26).

**2014** Missed the 2014 campaign, his final season with the Rams, after suffering a season-ending injury (anterior cruciate ligament tear) in a preseason matchup vs. Cleveland (8/23/14).

2013 Ranked 8th in the NFL with 159 completions and tied for 5th with 14 TD passes prior to sustaining a season-ending knee injury vs. Carolina (10/23) and being placed in Injured Reserve (10/23)...Tallied a career-high 134.6 passer rating, completing 12 of 16 passes for 117 yards and 3 TDs 3rd 3-TD performance of the season), at Houston (10/13)... Registered a 105.3 passer rating on 222 yards and 3 TDs vs. Jacksonville (10/6)...Recorded 352 passing yards and 3 TDs at Atlanta (9/15)...Completed 27 of 38 passes (71.1%) for 299 yards and 2 TDs (100.7 passer rating) vs. Arizona (9/8).

2012 Threw for 3,702 yards, 21 TDs (career high) and an 82.6 passer rating in 16 games (all starts)...Connected with TE Lance Kendricks on a career-long 80-yard TD strike at Tampa Bay (12/23)...Completed a 13-yard TD pass to WR Brandon Gibson to cap a 14-play, 84-yard game-winning drive in the 4th quarter at Buffalo (12/9)...Posted 275 yards and 2 TDs on 26-07-29 passing at San Francisco (11/11)...Threw for 315 yards and notched a rushing TD at Miami (10/14)...Completed 26 of 35 passes (74.3%) for 310 yards and 3 TDs vs. Washington (9/16).

2011 Started 10 games, missing 6 due to injury, and totaled 2,164 yards and 6 TDs on 191-of-357 passing...Registered 321 yards on 28-of-44 passing at Green Bay (10/16)...Notched a then-career-high 331 passing yards at NY Giants (9/19).

2010 Received NFL Offensive Rookie of the Year accolades by the Associated Press after completing 354 passes on 590 attempts (both league rookie records) for 3,512 yards, 2nd most among rookies in NFL history behind Peyton Manning's 3,739 yards in 1998...Registered the 5th-most passing TDs (18) by a rookie in league history...Completed an NFL-rookie-record 174-consecutive passes without an interceptions...Recorded his 1st-career 300-yard passing game at Den. (11/28), throwing for 308 yards and 3 TDs (113.3 passer rating)...Tallied 253 yards and one touchdown in his first career start, completing 32 of 55 passes. vs. Arizona (9/12).

COLLEGE Became just the 2nd underclassman in NCAA history to win the Heisman Trophy after leading the country in TD passes (50) and passing efficiency (180.84) in 2008...Also won the Davey O'Brien Award, Sammy Baugh Trophy and the Chic Harley Award following the 2008 campaign... Became the program's all-time leader in 15 categories, including passing yards (8,403), passing TDs (88) and completion percentage (67.6) as a 3-year starter... Eclipsed the 8,000-yard passing mark for the first time in program history as a redshirt junior in 2009...Led the Sooners to the 2008 BCS National Championship Game and became the 1st OU quarterback to win 2 Big 12 titles...Earned Big 12 Offensive Player of the Year and 1st-team All-American honors by the Associated Press and Sporting News after setting school records for passing yards (4,720), total offense (4,767), TDs (50) and 300-yard passing games (12)... Finalist for the Manning Award (nation's top quarterback) as a redshirt freshman after setting an NCAA freshman record with 36 TD passes...Named Sporting News Freshman of the Year and garnered freshman All-American honors from several outlets... Redshirted as a true freshman in 2006

**PREP** Named to the Oklahoma Coaches Association All-State Team and 2nd-team All-State squad by *The Oklahoman* after throwing for 2,422 yards and 19 TDs as a senior at Putnam

#### BRADFORD'S NFL TOTALS

YearGP/GS	Att	Comp	Pct	Yds	TD	INT	Lg	Sk/Yds	Rtg	Rush	Yds	TD
2010 (StL) 16/16	590	354	60.0%	3,512	18	15	49	34/244	76.5	27	63	1
2011 (StL)10/10	357	191	53.5%	2,164	6	6	68	36/248	70.5	18	26	0
2012 (StL) 16/16	551	328	59.5%	3,702	21	13	80t	35/233	82.6	36	124	1
2013 (StL)7/7	262	159	60.7%	1,687	14	4	73	15/97	90.9	15	31	0
2014 (StL)0/0				INJ	URED R	ESERV	Æ.					
2015 (Phi)14/14	532	346	65.0%	3,725	19	14	78t	28/200	86.4	26	39	0
2016 (Min.)5/5	166	112	67.5%	1,214	7	1	46	14/101	100.3	10	-2	0
Totals68/68	2,458	1,490	60.6%	16,004	85	53	80t	162/1,123	82.3	132	281	2

Record as Starter: Record as Starter: 29-38-1; 7-9 in 2010, 1-9 in 2011, 7-8-1 in 2012, 3-4 in 2013, 7-7 in 2015, 4-1 in 2016.

#### SINGLE-GAME CAREER HIGHS

Attempts56 vs. Washington, 12/26/15
Completions37 vs. Washington, 12/26/15
Passing Yards 380 vs. Washington, 12/26/15
Passing TDs33x, last at Washington 10/4/15
Interceptions3 vs. Arizona, 9/12/10; vs. NY Giants, 10/19/15
Long Pass80t at Tampa Bay, 12/23/12
2-Point Conversions1 vs. Arizona, 9/8/13 (Run)
Rushes 6 vs. San Diego, 10/17/10
Rush Yards 34 at Miami, 10/14/12
Rushing TD1 at New Orleans, 12/12/10; at Miami, 10/14/12
Rush Yards 43 vs. Green Bay, 11/22/15

BRADFORD'S CAREER GAME-BY-GAME	(*starts; so	ores for ga	mes start	ed only	; game	with 1	00+ passer r	ating in bold)	)			
2010 ST. LOUIS Att.	Comp.	Yards	Pct.	TD	INT	Lg	Sk/Yds	Rating	Rush	Yds	TD	Score
9/1255	32	253	58.2	1	3	39	2/13	53.1	0	0	0	L 13-27
9/19@ Oakland*25	14	167	56.0	2	1	36	3/32	86.6	0	0	0	L 14-16
9/26 Washington* 37	23	235	62.2	1	1	30	1/3	78.1	1	2	0	W 30-16
10/3 Seattle* 41	23	289	56.1	2	1	49	4/28	84.3	2	8	0	W 30-3
10/10@ Detroit* 45	23	215	51.1	0	2	30	1/2	46.1	0	0	0	L 6-44
10/17 San Diego* 31	18	198	58.1	1	0	38t	3/15	87.8	6	8	0	W 20-17
10/24@ Tampa Bay* 26	13	126	50.0	2	0	19	1/2	89.6	2	2	0	L 17-18
10/31 Carolina*32	25	191	78.1	2	0	33	2/7	112.4	5	2	0	W 20-10
11/14@ San Francisco* . 42	30	251	71.4	1	0	25	3/23	94.4	2	11	0	L 20-23
11/21 Atlanta* 42	27	233	64.3	2	1	25t	0/0	84.7	1	17	0	L 17-34
11/28 @ Denver*37	22	308	59.5	3	0	45	2/0	113.3	1	-1	0	W 36-33
12/5 @ Arizona* 29	18	187	62.1	0	1	26	2/18	66.3	3	7	0	W 19-6
12/12 @ New Orleans*32	18	231	56.3	0	2	32	3/40	53	2	5	1	L 13-31
12/19 Kansas City* 43	21	181	48.8	0	2	25	3/26	40.9	2	2	0	L 13-27
12/26San Francisco*37	28	292	75.7	1	0	46	1/17	107	0	0	0	W 25-17
1/2/2011 @ Seattle* 36	19	155	52.8	0	1	20	3/18	52.4	0	0	0	L 6-16
Totals590	354	3,512	60.0	18	15	49	34/244	76.5	27	63	- 1	
	_											_
2011 ST. LOUISAtt.	Comp.	Yards	Pct.	TD	INT	Lg	Sk/Yds	Rating	Rush	Yds	TD	Score
9/11 Philadelphia* 30	17	188	56.7	0	0	31	4/22	75.4	1	-15	0	L 13-31
9/11 Philadelphia* 30 9/19 @ NY Giants* 46	17 22	188 331	56.7 47.8	0 1	0	31 68	4/22 2/23	75.4 79.2	1	-15 15	0	L 13-31 L 16-28
9/11 Philadelphia* 30 9/19 @ NY Giants* 46 9/25 Baltimore* 32	17 22 16	188 331 166	56.7 47.8 50.0	0 1 1	0 0 1	31 68 34t	4/22 2/23 5/34	75.4 79.2 62.8	1 3 3	-15 15 22	0 0 0	L 13-31 L 16-28 L 7-37
9/11Philadelphia* 30 9/19@ NY Giants* 46 9/25Baltimore*32 10/2Washington* 43	17 22 16 20	188 331 166 164	56.7 47.8 50.0 46.5	0 1 1 1	0 0 1 0	31 68 34t 25	4/22 2/23 5/34 7/37	75.4 79.2 62.8 64.5	1 3 3 0	-15 15 22 0	0 0 0	L 13-31 L 16-28 L 7-37 L 10-17
9/11Philadelphia* 30 9/19@ NY Giants* 46 9/25Baltimore* 32 10/2Washington* 43 10/16@ Green Bay* 45	17 22 16 20 29	188 331 166 164 328	56.7 47.8 50.0	0 1 1	0 0 1	31 68 34t	4/22 2/23 5/34	75.4 79.2 62.8	1 3 3	-15 15 22	0 0 0	L 13-31 L 16-28 L 7-37
9/11Philadelphia* 30 9/19@ NY Giants* 46 9/25Baltimore* 32 10/2Washington* 43 10/16@ Green Bay* 45 10/23@ Dallas	17 22 16 20 29 ID NOT P	188 331 166 164 328 LAY	56.7 47.8 50.0 46.5	0 1 1 1	0 0 1 0	31 68 34t 25	4/22 2/23 5/34 7/37	75.4 79.2 62.8 64.5	1 3 3 0	-15 15 22 0	0 0 0	L 13-31 L 16-28 L 7-37 L 10-17
9/11Philadelphia*30 9/19@ NY Giants*46 9/25Baltimore*	17 22 16 20 29 ID NOT P	188 331 166 164 328 LAY	56.7 47.8 50.0 46.5 64.4	0 1 1 1 0	0 0 1 0	31 68 34t 25 45	4/22 2/23 5/34 7/37 3/22	75.4 79.2 62.8 64.5 76.9	1 3 3 0 2	-15 15 22 0 0	0 0 0 0	L 13-31 L 16-28 L 7-37 L 10-17 L 3-24
9/11Philadelphia*	17 22 16 20 29 ID NOT P ID NOT P 23	188 331 166 164 328 LAY LAY 255	56.7 47.8 50.0 46.5 64.4	0 1 1 1 0	0 0 1 0 1	31 68 34t 25 45	4/22 2/23 5/34 7/37 3/22	75.4 79.2 62.8 64.5 76.9	1 3 3 0 2	-15 15 22 0 0	0 0 0 0	L 13-31 L 16-28 L 7-37 L 10-17 L 3-24
9/11	17 22 16 20 29 ID NOT P ID NOT P 23 15	188 331 166 164 328 PLAY PLAY 255 155	56.7 47.8 50.0 46.5 64.4 63.9 60.0	0 1 1 1 0	0 0 1 0 1	31 68 34t 25 45	4/22 2/23 5/34 7/37 3/22 4/22 1/7	75.4 79.2 62.8 64.5 76.9	1 3 3 0 2	-15 15 22 0 0	0 0 0 0 0 0	L 13-31 L 16-28 L 7-37 L 10-17 L 3-24 L 12-19 W 13-12
9/11Philadelphia*	17 22 16 20 29 ID NOT P ID NOT P 23 15	188 331 166 164 328 LAY LAY 255 155 181	56.7 47.8 50.0 46.5 64.4 63.9 60.0 50.0	0 1 1 1 0 0	0 0 1 0 1	31 68 34t 25 45 26 24 30t	4/22 2/23 5/34 7/37 3/22 4/22 1/7 5/38	75.4 79.2 62.8 64.5 76.9 73.3 74.6 60.5	1 3 3 0 2	-15 15 22 0 0	0 0 0 0 0 0	L 13-31 L 16-28 L 7-37 L 10-17 L 3-24 L 12-19 W 13-12 L 7-24
9/11Philadelphia*	. 17 22 16 20 29 ID NOT P ID NOT P 23 15 20	188 331 166 164 328 LAY LAY 255 155 181 203	56.7 47.8 50.0 46.5 64.4 63.9 60.0	0 1 1 1 0	0 0 1 0 1	31 68 34t 25 45	4/22 2/23 5/34 7/37 3/22 4/22 1/7	75.4 79.2 62.8 64.5 76.9	1 3 3 0 2	-15 15 22 0 0	0 0 0 0 0 0	L 13-31 L 16-28 L 7-37 L 10-17 L 3-24 L 12-19 W 13-12
9/11Philadelphia*	17 22 16 20 29 ID NOT P ID NOT P 23 15 20 17	188 331 166 164 328 LAY 'LAY 255 155 181 203	56.7 47.8 50.0 46.5 64.4 63.9 60.0 50.0 54.8	0 1 1 1 0 0	0 0 1 0 1	31 68 34t 25 45 26 24 30t 35	4/22 2/23 5/34 7/37 3/22 4/22 1/7 5/38 2/17	75.4 79.2 62.8 64.5 76.9 73.3 74.6 60.5 85.8	1 3 3 0 2 1 4 2	-15 15 22 0 0	0 0 0 0 0 0 0 0	L 13-31 L 16-28 L 7-37 L 10-17 L 3-24 L 12-19 W 13-12 L 7-24 L 20-23
9/11	17 22 16 20 29 ID NOT P ID NOT P 23 15 20 17	188 331 166 164 328 LAY LAY 255 155 181 203 LAY	56.7 47.8 50.0 46.5 64.4 63.9 60.0 50.0	0 1 1 1 0 0	0 0 1 0 1	31 68 34t 25 45 26 24 30t	4/22 2/23 5/34 7/37 3/22 4/22 1/7 5/38	75.4 79.2 62.8 64.5 76.9 73.3 74.6 60.5	1 3 3 0 2	-15 15 22 0 0	0 0 0 0 0 0 0 0	L 13-31 L 16-28 L 7-37 L 10-17 L 3-24 L 12-19 W 13-12 L 7-24
9/11	17 22 16 20 29 ID NOT P ID NOT P 23 15 20 17 ID NOT P	188 331 166 164 328 LAY LAY 255 155 181 203 LAY 193	56.7 47.8 50.0 46.5 64.4 63.9 60.0 50.0 54.8	0 1 1 1 0 0	0 0 1 0 1	31 68 34t 25 45 26 24 30t 35	4/22 2/23 5/34 7/37 3/22 4/22 1/7 5/38 2/17	75.4 79.2 62.8 64.5 76.9 73.3 74.6 60.5 85.8	1 3 3 0 2 1 4 2	-15 15 22 0 0	0 0 0 0 0 0 0 0	L 13-31 L 16-28 L 7-37 L 10-17 L 3-24 L 12-19 W 13-12 L 7-24 L 20-23
9/11	17 22 16 20 29 ID NOT P 23 15 20 17 ID NOT P 12 ID NOT P 12 ID NOT P	188 331 166 164 328 LAY LAY 255 181 203 LAY 193 LAY	56.7 47.8 50.0 46.5 64.4 63.9 60.0 50.0 54.8	0 1 1 1 0 0	0 0 1 0 1	31 68 34t 25 45 26 24 30t 35	4/22 2/23 5/34 7/37 3/22 4/22 1/7 5/38 2/17	75.4 79.2 62.8 64.5 76.9 73.3 74.6 60.5 85.8	1 3 3 0 2 1 4 2	-15 15 22 0 0	0 0 0 0 0 0 0 0	L 13-31 L 16-28 L 7-37 L 10-17 L 3-24 L 12-19 W 13-12 L 7-24 L 20-23
9/11	17 22 16 20 29 ID NOT P 23 15 20 17 ID NOT P 12 ID NOT P 12 ID NOT P	188 331 166 164 328 LAY LAY 255 181 203 LAY 193 LAY	56.7 47.8 50.0 46.5 64.4 63.9 60.0 50.0 54.8	0 1 1 1 0 0	0 0 1 0 1	31 68 34t 25 45 26 24 30t 35	4/22 2/23 5/34 7/37 3/22 4/22 1/7 5/38 2/17	75.4 79.2 62.8 64.5 76.9 73.3 74.6 60.5 85.8	1 3 3 0 2 1 4 2	-15 15 22 0 0	0 0 0 0 0 0 0 0	L 13-31 L 16-28 L 7-37 L 10-17 L 3-24 L 12-19 W 13-12 L 7-24 L 20-23

9/23 @ Chicago*35	18	152	51.4	0	2	30	6/51	39.2	2	14	0	L 6-23
9/30 Seattle* 30	16	221	53.3	0	1	52	2/12	63.3	2	-2	0	W 19-13
10/4 Arizona* 21	7	141	33.3	2	1	51t	1/10	69.7	5	0	0	W 17-3
10/14@ Miami* 39	26	315	66.7	0	0	65	3/15	91.3	4	34	1	L 14-17
10/21Green Bay* 34	21	255	61.8	1	1	56	3/9	82.4	0	0	0	L 20-30
10/288 New England* 30	22	205	73.3	1	1	50t	2/25	88.9	2	0	0	L 7-45
11/11 @ San Francisco*39	26	275	66.7	2	0	36t	2/16	104.1	1	0	0	T 24-24 (OT)
11/18 NY Jets*	23	170	52.3	2	1	36	1/3	67.4	1	7	0	L 13-27
11/25 @ Arizona* 17	8	205	47.1	2	1	38	2/11	106.3	2	1	0	W 31-17
12/2 San Francisco* 39	26	221	66.7	0	0	22	2/13	81.3	3	31	0	W 16-13
12/9 @ Buffalo*	19	209	48.7	1	1	24	1/2	62.9	4	13	0	W 15-12
12/16 Minnesota*55	35	377	63.6	3	1	26	4/32	94.3	2	9	0	L 22-36
12/23@ Tampa Bay*27	13	196	48.1	2	1	80t	0/0	81.7	2	-1	0	W 28-13
12/30 @ Seattle* 42	25	252	59.5	1	1	37	0/0	74.7	1	6	0	L 13-20
Totals551	328	3,702	59.5	21	13	80t	35/233	82.6	36	124	- 1	
2013 ST. LOUIS Att.	C	Vauda	Det	TD	INT	1-	CI- IV-I-	Rating	Durch	V-I-	TD	Cana
9/8 Arizona* 38	Comp.	Yards	Pct.	TD 2	1	Lg 47	Sk/Yds	100.7	Rush 2	Yds 1	TD	
9/15@ Atlanta*55	<b>27</b> 32	<b>299</b> 352	<b>71.1</b> 58.2	3	1	<b>47</b> 47	<b>0/0</b> 0/0	87.8	3	25		<b>W 27-24</b> L 24-31
9/22@ Dallas*48	29	240	60.4	1	0	29		80.2	0	0		L 7-31
							6/43					
9/26 San Francisco* 41	19	202	46.3	1	1	27	5/32	59.2	3	-4		L 11-35
10/6 Jacksonville* 34	19 12	222 117	55.9	3	0	31t	2/14	105.3	5 1	4		W 34-20
10/13 @ Houston*16			75.0			34	0/0	134.6				W 38-13
10/20 @ Carolina* 30	21 ID NOT D	255	70.0	1	1	73	2/8	93.1	1	1	U	L 15-30
10/28 Seattle D												
11/3 Tennessee D												
11/10@ Indianapolis D												
11/24 Chicago												
12/1 @ San Francisco D												
12/8 @ Arizona D												
12/15 New Orleans D												
12/22 Tampa Bay D												
12/29@ Seattle		LAY							45			
Totals 262	159	1,687	60.7	14	4	73	15/97	90.9	15	31	0	
262 2015 PHILADELPHIA Att.	159 Comp.	1,687 Yards	60.7 Pct.	TD	4 INT	73 Lg	15/97 Sk/Yds	90.9 Rating	Rush	31 Yds	O TD	Score
											TD	<b>Score</b> L 24-26
<b>2015 PHILADELPHIAAtt.</b> 9/14@ Atlanta*	Comp.	Yards	<b>Pct.</b> 69.2	TD	INT	Lg	<b>Sk/Yds</b> 0/0	Rating 77.1	Rush	Yds	<b>TD</b> 0	
<b>2015 PHILADELPHIA</b>	<b>Comp.</b> 36	Yards 336	Pct.	<b>TD</b>	INT 2	<b>Lg</b> 25	<b>Sk/Yds</b> 0/0 1/5	Rating	Rush O	Yds O	<b>TD</b> 0	L 24-26
<b>2015 PHILADELPHIA</b>	<b>Comp.</b> 36 23	<b>Yards</b> 336 224	Pct. 69.2 62.2	<b>TD</b> 1	INT 2 2	<b>Lg</b> 25 32	<b>Sk/Yds</b> 0/0 1/5 1/10	<b>Rating</b> 77.1 65.6	Rush 0 2	<b>Yds</b> 0 9	TD 0 0	L 24-26 L 10-20
2015 PHILADELPHIA	Comp. 36 23 14	<b>Yards</b> 336 224 118	Pct. 69.2 62.2 50.0	<b>TD</b> 1 1 1	INT 2 2 0	<b>Lg</b> 25 32 23t	Sk/Yds 0/0 1/5 1/10 5/37	77.1 65.6 73.2 122.6	Rush 0 2 3	<b>Yds</b> 0 9 -2	TD 0 0 0 0 0	L 24-26 L 10-20 W 24-17
2015 PHILADELPHIA	Comp. 36 23 14 15	Yards 336 224 118 270 333	Pct. 69.2 62.2 50.0 <b>53.6</b> 71.1	TD 1 1 1 3	INT 2 2 0 0	Lg 25 32 23t <b>62t</b>	<b>Sk/Yds</b> 0/0 1/5 1/10 <b>5/37</b> 0/0	77.1 65.6 73.2 122.6 88.5	Rush 0 2 3 1	Yds 0 9 -2 14	TD 0 0 0 0 0 0 0	L 24-26 L 10-20 W 24-17 <b>L 20-23</b> W 39-17
2015 PHILADELPHIA	Comp. 36 23 14 15 32	Yards 336 224 118 270	Pct. 69.2 62.2 50.0 <b>53.6</b> 71.1 63.2	TD 1 1 1 3 2	INT 2 2 0 0 2	Lg 25 32 23t <b>62t</b> 41t	Sk/Yds 0/0 1/5 1/10 <b>5/37</b> 0/0 1/10	77.1 65.6 73.2 122.6	Rush 0 2 3 1	Yds 0 9 -2 14 3	TD 0 0 0 0 0 0 0 0	L 24-26 L 10-20 W 24-17 <b>L 20-23</b> W 39-17 W 27-7
2015 PHILADELPHIA	Comp. 36 23 14 15 32 24 26	Yards 336 224 118 270 333 280 205	Pct. 69.2 62.2 50.0 <b>53.6</b> 71.1 63.2 56.5	TD 1 1 1 3 2 1 0	2 2 0 0 2 3 1	Lg 25 32 23t 62t 41t 43 24	5k/Yds 0/0 1/5 1/10 5/37 0/0 1/10 5/33	77.1 65.6 73.2 122.6 88.5 61.3 58.7	Rush 0 2 3 1 1 5	Yds 0 9 -2 14 3 2 6	TD 0 0 0 0 0 0 0 0 0 0	L 24-26 L 10-20 W 24-17 <b>L 20-23</b> W 39-17 W 27-7 L 16-27
2015 PHILADELPHIA	Comp. 36 23 14 15 32 24 26 25	Yards 336 224 118 270 333 280 205	Pct. 69.2 62.2 50.0 <b>53.6</b> 71.1 63.2 56.5	TD 1 1 1 3 2 1 0 1	2 2 0 0 2 3 1	Lg 25 32 23t 62t 41t 43 24	5k/Yds 0/0 1/5 1/10 5/37 0/0 1/10 5/33 1/8	77.1 65.6 73.2 122.6 88.5 61.3 58.7	Rush 0 2 3 1 1 5 3 1	Yds 0 9 -2 14 3 2 6 -1	TD 0 0 0 0 0 0 0 0 0 0 0	L 24-26 L 10-20 W 24-17 <b>L 20-23</b> W 39-17 W 27-7 L 16-27 <b>W 33-27</b>
2015 PHILADEL PHIA	Comp. 36 23 14 15 32 24 26 25	Yards 336 224 118 270 333 280 205 295 236	Pct. 69.2 62.2 50.0 <b>53.6</b> 71.1 63.2 56.5	TD 1 1 1 3 2 1 0	2 2 0 0 2 3 1	Lg 25 32 23t 62t 41t 43 24	5k/Yds 0/0 1/5 1/10 5/37 0/0 1/10 5/33	77.1 65.6 73.2 122.6 88.5 61.3 58.7	Rush 0 2 3 1 1 5	Yds 0 9 -2 14 3 2 6	TD 0 0 0 0 0 0 0 0 0 0 0	L 24-26 L 10-20 W 24-17 <b>L 20-23</b> W 39-17 W 27-7 L 16-27
2015 PHILADEL PHIA	Comp.  36 23 14 15 32 24 26 25 19	Yards 336 224 118 270 333 280 205 295 236	Pct. 69.2 62.2 50.0 <b>53.6</b> 71.1 63.2 56.5	TD 1 1 1 3 2 1 0 1	2 2 0 0 2 3 1	Lg 25 32 23t 62t 41t 43 24	5k/Yds 0/0 1/5 1/10 5/37 0/0 1/10 5/33 1/8	77.1 65.6 73.2 122.6 88.5 61.3 58.7	Rush 0 2 3 1 1 5 3 1	Yds 0 9 -2 14 3 2 6 -1	TD 0 0 0 0 0 0 0 0 0 0 0	L 24-26 L 10-20 W 24-17 <b>L 20-23</b> W 39-17 W 27-7 L 16-27 <b>W 33-27</b>
2015 PHILADEL PHIA	Comp.  36 23 14 15 32 24 26 25 19 ID NOT P	Yards 336 224 118 270 333 280 205 295 236 LAY LAY	Pct. 69.2 62.2 50.0 <b>53.6</b> 71.1 63.2 56.5 <b>69.4</b> <b>76.0</b>	TD 1 1 1 3 2 1 0 1 1	INT 2 2 0 0 2 3 1 0 0	Lg 25 32 23t 62t 41t 43 24 44 60	Sk/Yds 0/0 1/5 1/10 5/37 0/0 1/10 5/33 1/8 4/39	Rating 77.1 65.6 73.2 122.6 88.5 61.3 58.7 103.4 118.1	Rush 0 2 3 1 1 5 3 1	Yds 0 9 -2 14 3 2 6 -1	TD 0 0 0 0 0 0 0 0 0 0 0	L 24-26 L 10-20 W 24-17 L 20-23 W 39-17 W 27-7 L 16-27 W 33-27 L 19-20
2015 PHILADELPHIA	Comp.  36 23 14 15 32 24 26 25 19 ID NOT P 14	Yards 336 224 118 270 333 280 205 295 236 LAY LAY 120	Pct. 69.2 62.2 50.0 <b>53.6</b> 71.1 63.2 56.5 <b>69.4</b> <b>76.0</b>	TD 1 1 1 3 2 1 0 1 1 2	INT 2 2 0 0 2 3 1 0 0 0	Lg 25 32 23t 62t 41t 43 24 44 60	Sk/Yds 0/0 1/5 1/10 5/37 0/0 1/10 5/33 1/8 4/39	Rating 77.1 65.6 73.2 122.6 88.5 61.3 58.7 103.4 118.1	Rush 0 2 3 1 1 5 3 1 1	Yds 0 9 -2 14 3 2 6 -1 0	TD 0 0 0 0 0 0 0 0 0 0 0 0 0 0 0 0 0 0 0	L 24-26 L 10-20 W 24-17 L 20-23 W 39-17 W 27-7 L 16-27 W 33-27 L 19-20
2015 PHILADELPHIA	Comp. 36 23 14 15 32 24 26 25 19 ID NOT P 14 23	Yards 336 224 118 270 333 280 205 295 236 LAY LAY 120 247	Pct. 69.2 62.2 50.0 <b>53.6</b> 71.1 63.2 56.5 <b>69.4</b> <b>76.0</b>	TD 1 1 1 3 2 1 0 1 1 1	INT 2 2 0 0 2 3 1 0 0 1	Lg 25 32 23t 62t 41t 43 24 44 60	Sk/Yds 0/0 1/5 1/10 5/37 0/0 1/10 5/33 1/8 4/39	Rating 77.1 65.6 73.2 122.6 88.5 61.3 58.7 103.4 118.1	Rush 0 2 3 1 1 5 3 1 1 1 3	Yds 0 9 -2 14 3 2 6 -1 0	TD 0 0 0 0 0 0 0 0 0 0 0 0 0 0 0 0 0 0 0	L 24-26 L 10-20 W 24-17 L 20-23 W 39-17 W 37-7 L 16-27 W 33-27 L 19-20 W 35-28 W 23-20
2015 PHILADEL PHIA	Comp. 36 23 14 15 32 24 26 25 19 ID NOT P 14 23 28	Yards 336 224 118 270 333 280 205 295 236 LAY LAY 120 247 361	Pct. 69.2 62.2 50.0 <b>53.6</b> 71.1 63.2 56.5 <b>69.4 76.0</b> 58.3 60.5 68.3	TD 1 1 1 3 2 1 0 1 1 1 1 2 1 2 1 2	2 0 0 2 3 1 0 0 0 1 2	Lg 25 32 23t 62t 41t 43 24 44 60  20 53t 78t	Sk/Yds 0/0 1/5 1/10 5/37 0/0 1/10 5/33 1/8 4/39	Rating 77.1 65.6 73.2 122.6 88.5 61.3 58.7 103.4 118.1	Rush 0 2 3 1 1 5 3 1 1 1 1 1	Yds 0 9 -2 14 3 2 6 -1 0	TD 0 0 0 0 0 0 0 0 0 0 0 0 0 0 0 0 0 0 0	L 24-26 L 10-20 W 24-17 L 20-23 W 39-17 W 27-7 L 16-27 W 33-27 L 19-20 W 35-28 W 23-20 L 17-40
2015 PHILADELPHIA	Comp.  36 23 14 15 32 24 26 25 19 ID NOT P 14 23 28 37	Yards 336 224 118 270 333 280 205 295 236 LAY LAY 120 247 361 380	Pct. 69.2 62.2 50.0 <b>53.6</b> 71.1 63.2 56.5 <b>69.4 76.0</b> 58.3 60.5 68.3 66.1	TD 1 1 1 3 2 1 0 1 1 1 1 2 1 2 1 1	2 0 0 2 3 1 0 0 0 1 2 0 0	Lg 25 32 23t 62t 41t 43 24 44 60 20 53t 78t 43	Sk/Yds 0/0 1/5 1/10 5/37 0/0 1/10 5/33 1/8 4/39 1/0 1/15 2/11 5/27	Rating 77.1 65.6 73.2 122.6 88.5 61.3 58.7 103.4 118.1 99.3 77.4 91.6 91.4	Rush 0 2 3 1 1 5 3 1 1 1 2	Yds 0 9 -2 14 3 2 6 -1 0	TD 0 0 0 0 0 0 0 0 0 0 0 0 0 0 0 0 0 0 0	L 24-26 L 10-20 W 24-17 L 20-23 W 39-17 W 27-7 L 16-27 W 33-27 L 19-20 W 35-28 W 23-20 L 17-40 L 24-28
2015 PHILADEL PHIA	Comp. 36 23 14 15 32 24 26 25 19 ID NOT P 10 NOT P 14 23 28 37 30	Yards 336 224 118 270 333 280 205 295 236 LAY LAY 120 247 361 380 320	Pct. 69.2 62.2 50.0 <b>53.6</b> 71.1 63.2 56.5 <b>69.4</b> <b>76.0</b> 58.3 60.5 68.3 66.1 <b>78.9</b>	TD 1 1 1 3 2 1 0 1 1 1 2 1 2 1 2 1 2	2 2 0 0 2 3 1 0 0 0 1 2 0 1 1 2 0 1 1	25 32 23t 62t 41t 43 24 44 60 20 53t 78t 43 60	Sk/Yds 0/0 1/5 1/10 5/37 0/0 1/10 5/33 1/8 4/39  1/0 1/15 2/11 5/27 1/5	Rating 77.1 65.6 73.2 122.6 88.5 61.3 58.7 103.4 118.1 99.3 77.4 91.6 91.4 108.3	Rush 0 2 3 1 1 5 3 1 1 1 2 2	Yds 0 9 -2 14 3 2 6 -1 0 -1 3 4 4 4 -2	TD 0 0 0 0 0 0 0 0 0 0 0 0 0 0 0 0 0 0 0	L 24-26 L 10-20 W 24-17 L 20-23 W 39-17 W 27-7 L 16-27 W 33-27 L 19-20 W 35-28 W 23-20 L 17-40
2015 PHILADEL PHIA	Comp.  36 23 14 15 32 24 26 25 19 ID NOT P 14 23 28 37	Yards 336 224 118 270 333 280 205 295 236 LAY LAY 120 247 361 380	Pct. 69.2 62.2 50.0 <b>53.6</b> 71.1 63.2 56.5 <b>69.4 76.0</b> 58.3 60.5 68.3 66.1	TD 1 1 1 3 2 1 0 1 1 1 1 2 1 2 1 1	2 0 0 2 3 1 0 0 0 1 2 0 0	Lg 25 32 23t 62t 41t 43 24 44 60 20 53t 78t 43	Sk/Yds 0/0 1/5 1/10 5/37 0/0 1/10 5/33 1/8 4/39 1/0 1/15 2/11 5/27	Rating 77.1 65.6 73.2 122.6 88.5 61.3 58.7 103.4 118.1 99.3 77.4 91.6 91.4	Rush 0 2 3 1 1 5 3 1 1 1 2	Yds 0 9 -2 14 3 2 6 -1 0	TD 0 0 0 0 0 0 0 0 0 0 0 0 0 0 0 0 0 0 0	L 24-26 L 10-20 W 24-17 L 20-23 W 39-17 W 27-7 L 16-27 W 33-27 L 19-20 W 35-28 W 23-20 L 17-40 L 24-28
2015 PHILADEL PHIA	Comp. 36 23 14 15 32 24 26 25 19 ID NOT P 10 NOT P 14 23 28 37 30	Yards 336 224 118 270 333 280 205 295 236 LAY LAY 120 247 361 380 320 3,725	Pct. 69.2 62.2 50.0 53.6 71.1 63.2 56.5 69.4 76.0 58.3 60.5 68.3 66.1 78.9 65.0	TD 1 1 1 3 2 1 0 1 1 1 2 1 2 1 2 1 9	INT 2 2 0 0 2 3 1 0 0 1 2 0 1 14	25 32 23t 62t 41t 43 24 44 60 20 53t 78t 43 60 78t	Sk/Yds 0/0 1/5 1/10 5/37 0/0 1/10 5/33 1/8 4/39  1/0 1/15 2/11 5/27 1/5 28/200	Rating 77.1 65.6 73.2 122.6 88.5 61.3 58.7 103.4 118.1  99.3 77.4 91.6 91.4 108.3 86.4	Rush 0 2 3 1 1 5 3 1 1 1 2 2	Yds 0 9 -2 14 3 2 6 -1 0 -1 3 4 4 4 -2	TD 0 0 0 0 0 0 0 0 0 0 0 0 0 0 0 0 0 0 0	L 24-26 L 10-20 W 24-17 L 20-23 W 39-17 W 27-7 L 16-27 W 33-27 L 19-20 W 35-28 W 23-20 L 17-40 L 24-28
2015 PHILADEL PHIA	Comp.  36 23 14 15 32 24 26 25 19 ID NOT P 14 23 28 37 30 346	Yards 336 224 118 270 333 280 205 295 236 LAY LAY 120 247 361 380 320 3,725	Pct. 69.2 62.2 50.0 53.6 71.1 63.2 56.5 69.6 56.5 69.6 68.3 66.1 78.9 65.0 NICE-B	TD 1 1 1 3 2 1 0 1 1 1 2 1 2 1 2 1 9 ACK	INT 2 2 0 0 2 3 1 1 0 0 1 1 2 0 1 1 1 4 QU	25 32 23t 62t 41t 43 24 44 60 20 53t 78t 43 60 78t	Sk/Yds 0/0 1/5 1/10 5/37 0/0 1/10 5/33 1/8 4/39 1/0 1/15 2/11 5/27 1/5 28/200 ERBAC	Rating 77.1 65.6 73.2 122.6 88.5 61.3 58.7 103.4 118.1 99.3 77.4 91.6 91.4 108.3 86.4	Rush 0 2 3 1 1 1 5 3 1 1 1 2 2 2 2 5 6	Yds 0 9 -2 14 3 2 6 -1 0 -1 3 4 4 4 -2 39	0 0 0 0 0 0 0 0 0 0 0 0 0 0 0 0 0 0 0	L 24-26 L 10-20 W 24-17 L 20-23 W 39-17 W 27-7 L 16-27 W 33-27 L 19-20 W 35-28 W 23-20 L 17-40 L 24-28 W 35-30
2015 PHILADEL PHIA	Comp.  36 23 14 15 32 24 26 25 19 ID NOT P 14 23 28 37 30 346	Yards 336 224 118 270 333 280 205 295 236 LAY LAY 120 247 361 380 320 3,725	Pct. 69.2 62.2 50.0 53.6 71.1 63.2 56.5 69.6 56.5 69.6 68.3 66.1 78.9 65.0 NICE-B	TD 1 1 1 3 2 1 0 1 1 1 2 1 2 1 2 1 9 ACK	INT 2 2 0 0 2 3 1 1 0 0 1 1 2 0 1 1 1 4 QU	25 32 23t 62t 41t 43 24 44 60 20 53t 78t 43 60 78t	Sk/Yds 0/0 1/5 1/10 5/37 0/0 1/10 5/33 1/8 4/39 1/0 1/15 2/11 5/27 1/5 28/200 ERBAC	Rating 77.1 65.6 73.2 122.6 88.5 61.3 58.7 103.4 118.1 99.3 77.4 91.6 91.4 108.3 86.4	Rush 0 2 3 1 1 1 5 3 1 1 1 2 2 2 2 5 6	Yds 0 9 -2 14 3 2 6 -1 0 -1 3 4 4 4 -2 39	0 0 0 0 0 0 0 0 0 0 0 0 0 0 0 0 0 0 0	L 24-26 L 10-20 W 24-17 L 20-23 W 39-17 W 27-7 L 16-27 W 33-27 L 19-20 W 35-28 W 23-20 L 17-40 L 24-28 W 35-30
2015 PHILADEL PHIA	Comp. 36 23 14 15 32 24 26 25 19 ID NOT P 14 23 28 37 30 346	Yards 336 224 118 270 333 280 205 295 236 LAY LAY 120 247 361 380 320 3,725 BOUL	Pct. 69.2 62.2 50.0 53.6 71.1 63.2 56.5 69.6 56.5 69.6 68.3 66.1 78.9 65.0 NICE-B	TD 1 1 1 3 2 1 0 1 1 1 2 1 2 1 2 1 9 ACK	INT 2 2 0 0 2 3 1 1 0 0 1 1 2 0 1 1 1 4 QU	25 32 23t 62t 41t 43 24 44 60 20 53t 78t 43 60 78t	Sk/Yds 0/0 1/5 1/10 5/37 0/0 1/10 5/33 1/8 4/39 1/0 1/15 2/11 5/27 1/5 28/200 ERBAC	Rating 77.1 65.6 73.2 122.6 88.5 61.3 58.7 103.4 118.1 99.3 77.4 91.6 91.4 108.3 86.4	Rush 0 2 3 1 1 1 5 3 1 1 1 2 2 2 2 5 6	Yds 0 9 -2 14 3 2 6 -1 0 -1 3 4 4 4 -2 39	0 0 0 0 0 0 0 0 0 0 0 0 0 0 0 0 0 0 0	L 24-26 L 10-20 W 24-17 L 20-23 W 39-17 W 27-7 L 16-27 W 33-27 L 19-20 W 35-28 W 23-20 L 17-40 L 24-28 W 35-30
2015 PHILADEL PHIA	Comp.  36 23 14 15 32 24 26 25 19 ID NOT P 14 23 28 37 30 346	Yards 336 224 118 270 333 280 205 295 236 LAY 120 247 361 380 3,725 BOUT Bradford GLES QB	Pct. 69.2 50.0 53.6 71.1 63.2 56.5 69.4 76.0 58.3 60.5 68.3 66.1 78.9 65.0 VICE-E	10 1 1 3 2 1 1 0 1 1 1 1 2 1 1 1 2 1 1 1 2 1 1 1 2 1 1 1 2 1	INT 2 2 0 0 2 3 1 1 0 0 1 1 2 0 1 1 1 4 QU	Lg 25 32 23t 62t 41t 43 24 44 60 53t 78t 43 60 78t ART	Sk/Yds 0/0 1/5 1/10 5/37 0/0 1/10 5/33 1/8 4/39  1/0 1/15 2/11 5/27 1/5 28/200  ERBACI records in 0	Rating 77.1 65.6 73.2 122.6 88.5 61.3 58.7 103.4 118.1 99.3 77.4 91.6 91.4 108.3 86.4	Rush 0 2 3 1 1 1 5 3 1 1 1 2 2 26	Yds 0 9 -2 114 3 2 6 6 -1 0 -1 3 4 4 -2 39	0 0 0 0 0 0 0 0 0 0 0 0 0 0 0 0 0 0 0	L 24-26 L 10-20 W 24-17 L 20-23 W 39-17 W 27-7 L 16-27 W 33-27 L 19-20 W 35-28 W 23-20 L 17-40 L 24-28 W 35-30
2015 PHILADEL PHIA	Comp. 36 23 14 15 32 24 26 25 19 ID NOT P 14 23 28 37 30 346	Yards 336 224 118 270 333 280 205 295 236 LAY LAY 120 247 361 380 320 3,725 BOUL	Pct. 69.2 62.2 50.0 53.6 71.1 63.2 56.9 4 76.0 58.3 66.1 78.9 65.0 VCE-E	TD 1 1 1 3 2 1 1 0 1 1 1 1 2 1 1 2 1 1 2 1 1 2 1 1 2 1 1 2 1 2 1 1 1 2 1 1 1 2 1 1 1 2 1 1 1 2 1 1 1 2 1 1 1 2 1	INT 2 2 0 0 0 2 3 1 1 0 0 1 1 2 0 1 1 1 4 CQU.	Lg 25 32 41t 44 44 60 53t 43 60 78t ART eason	Sk/Yds 0/0 1/5 1/10 5/37 0/0 1/10 5/33 1/8 4/39 1/0 1/15 2/11 5/27 1/5 28/200  ERBACK records in o	Rating 77.1 65.6 73.2 122.6 88.5 61.3 58.7 103.4 118.1 99.3 77.4 91.6 91.4 108.3 86.4	Rush 0 2 3 1 1 1 5 3 1 1 1 2 2 2 2 6	Yds 0 9 -2 114 3 2 6 6 -1 0 0 -1 3 4 4 4 -2 39 0 omplet	0 0 0 0 0 0 0 0 0 0 0 0 0 0 0 0 0 0 0	L 24-26 L 10-20 W 24-17 L 20-23 W 39-17 W 27-7 L 16-27 W 33-27 L 19-20 W 35-28 W 23-20 L 17-40 L 24-28 W 35-30
2015 PHILADEL PHIA	Comp. 36 23 14 15 32 24 26 25 19 ID NOT P 14 23 28 37 30 346	Yards 336 224 118 270 333 280 205 295 236 LAY LAY 120 247 361 380 320 3,725 BOUI	Pct. 69.2 50.0 53.6 71.1 63.2 56.5 69.4 76.0 58.3 60.5 68.3 60.1 78.9 65.0 NCE-B	TD 1 1 1 3 2 1 0 1 1 1 1 2 1 1 2 1 1 2 1 1 2 1 1 2 1 1 5 5 5 . 0 6 6 4 . 1	INT 2 2 0 0 0 2 3 1 1 0 0 1 1 2 0 1 14 QU.	Lg 25 32 41t 43 24 44 60 20 53t 78t 43 60 78t ART	Sk/Yds 0/0 1/5 1/10 5/37 0/0 1/10 5/33 1/8 4/39 1/0 1/15 2/11 5/27 1/5 28/200 ERBACI records in o	Rating 77:1 65:6 73:2 122:6 88:5 61:3 58:7 103:4 118:1 99:3 77:4 91:6 91:4 108:3 86:4  Completion	Rush 0 2 3 1 1 5 3 1 1 2 2 6 ms and c	Yds 0 9 -2 14 3 2 6 -1 0 -1 3 4 4 -2 39	0 0 0 0 0 0 0 0 0 0 0 0 0 0 0 0 0 0 0	L 24-26 L 10-20 W 24-17 L 20-23 W 39-17 W 39-17 W 27-7 L 16-27 W 33-27 L 19-20 W 35-28 W 23-20 L 17-40 L 24-28 W 35-30
2015 PHILADEL PHIA	Comp. 36 23 14 15 32 24 26 25 19 ID NOT P 14 23 28 37 30 346	Yards 336 224 118 270 333 280 205 295 236 LAY 120 247 361 380 320 3,725 BOUL Bradford GLES QB	Ptt. 69.2 62.2 50.0 53.6 71.1 63.2 56.5 69.4 76.0 58.3 66.1 78.9 65.0 VICE-B set Eag	10 1 1 1 2 1 2 1 1 1 2 1 1 1 2 1 1 1 2 1 1 1 2 1 1 1 2 1 1 1 2 1 1 1 2 1 1 1 2 1	INT 2 2 0 0 2 3 1 1 0 0 0 1 1 2 0 1 1 14	Lg 25 32 23t 62t 41t 43 24 44 60 20 53t 78t 43 60 78t ART	Sk/Yds 0/0 1/5 1/10 5/37 0/0 1/10 5/33 1/8 4/39  1/0 1/15 2/11 5/27 1/5 28/200  ERBACI records in o	Rating 77.1 65.6 73.2 122.6 88.5 61.3 58.7 103.4 118.1 99.3 77.4 91.6 91.4 108.3 86.4  (	Rush 0 2 3 1 1 1 5 3 1 1 2 2 26	Yds 0 9 -2 14 3 2 6 -1 0 -1 3 4 4 -2 39 9	TD 0 0 0 0 0 0 0 0 0 0 0 0 0 0 0 0 0 0 0	L 24-26 L 10-20 W 24-17 L 20-23 W 39-17 W 27-7 L 16-27 W 33-27 L 19-20 W 35-28 W 23-20 L 17-40 L 24-28 W 35-30 Decreentage
2015 PHILADELPHIA	Comp. 36 23 14 15 32 24 26 25 19 ID NOT P 14 23 28 37 30 346	Yards 336 224 118 270 333 280 205 295 236 LAY LAY 120 247 361 380 320 3,725 BOUL Bradford GLES QB	Ptt. 69.2 62.2 50.0 53.6 71.1 63.2 56.5 69.4 76.0    S8.3 60.5 68.3 66.1 78.9 65.0    NCE-B	10 1 1 1 2 1 1 1 2 1 1 1 2 1 1 1 2 1	INT 2 2 0 0 0 2 3 1 1 0 0 1 1 2 0 1 14 QU.	25 32 23t 62t 41t 43 24 44 60  20 53t 78t 43 60 78t  ARTT  eason	Sk/Yds 0/0 1/5 1/10 5/37 0/0 1/10 5/33 1/8 4/39  1/0 1/15 2/11 5/27 1/5 28/200  ERBACH records in o	Rating 77.1 65.6 73.2 122.6 88.5 61.3 58.7 103.4 118.1 99.3 77.4 91.6 91.4 108.3 86.4  Completion d (2015) labb (2000) lingham (1)	Rush 0 2 3 1 1 1 5 3 1 1 2 2 2 6 8 8 8 8 9 8 8 8 8 8 8 8 8 8 8 8 8 8 8	Yds 0 9 -2 14 3 2 6 -1 0 0 -1 3 4 4 -2 39 0 0 mplet	TD 0 0 0 0 0 0 0 0 0 0 0 0 0 0 0 0 0 0 0	L 24-26 L 10-20 W 24-17 L 20-23 W 39-17 W 39-17 W 27-7 L 16-27 W 33-27 L 19-20 W 35-28 W 23-20 L 17-40 L 24-28 W 35-30

2012 ST. LOUIS...... Att. Comp.

9/16..... Washington\*......35

9/23 ......@ Chicago\* .......35

Yards

18 152

9/9 ...... @ Detroit\* ............25 17 198 68.0 1 0 23t

Pct. TD INT Lg

51.4 0 2 30

26 310 74.3 3 1 56

Sk/Yds

6/51

Rating Rush Yds TD Score

39.2 2 14 0 L 6-23

4/25 105.1 2 2 0 L 23-27

2/9 117.6 3 10 0 W 31-28

2016 MINNESOTA Att.	Comp.	Yards	Pct.	TD	INT	Lg	Sk/Yds	Rating	Rush	Yds	TD	Score
9/11 @ Tennessee D	ID NOT PI	LAY										
9/18 vs. Green Bay* 31	22	286	71.0%	2	0	46	4/32	121.2	1	-3	0	W 17-14
9/25@ Carolina* 28	18	171	64.3%	1	0	19	2/18	93.0	2	-2	0	W 22-10
10/3vs. NY Giants*36	26	262	72.2%	1	0	40	0/0	101.9	4	6	0	W 24-10
10/9vs. Houston*22	30	271	73.3%	2	0	36t	2/16	123.1	2	-2	0	W 31-13
10/23@ Philadelphia*41	24	224	58.5%	1	1	27	6/35	71.6	1	-1	0	L 21-10
10/31@ Chicago												
11/6vs. Detroit												
11/13@ Washington												
11/20 vs. Arizona												
11/24@ Detroit												
12/1vs. Dallas												
12/11@ Jacksonville												
12/18 vs. Indianapolis												
12/24@ Green Bay												
1/1/17 vs. Chicago												
Totals GP/GS: 4/4 125	166	112	67.5%	7	1	46	14/101	100.3	10	-2	0	

#### **SAM STEPS IN**

On Tuesday, August 30, Vikings QB Teddy Bridgewater suffered a season-ending knee injury during a non-contact drill in practice. Four days later (9/3), the Vikings acquired Sam Bradford via trade with the Philadelphia Eagles.

After Shaun Hill led Minnesota to a 25-16 Week 1 victory at Tennessee (9/11). Bradford got the start in the 1st-ever regular season game played in U.S. Bank Stadium against divisionrival Green Bay (9/18).

Against the Packers, Bradford set a team record for most passing yards in the 1st game played as the Vikings QB and registered the 5th-best passer rating (121.2) in such contests.

#### PASSING YARDS IN 1ST GAME AS VIKINGS QB

RK	QB (Opponent)	Yards
1	Sam Bradford (vs. Green Bay, 9/18/2016)	286
2	Fran Tarkenton (vs. Chicago, 9/17/1961)	250
3	Tony Adams (vs. Green Bay, 10/4/1987)	234

#### PASSER RATING IN 1ST GAME AS VIKINGS QB

RK	QB (Opponent)Pa	isser Rating
1	Gus Frerotte (vs. San Francisco, 9/28/2003).	157.2
2	Fran Tarkenton (vs. Chicago, 9/17/1961)	148.6
3	Todd Bouman (vs. Tennessee, 12/9/2001)	131.5
4	Matt Cassel (vs. Pittsburgh, 9/29/2013)	123.4
5	Sam Bradford (vs. Green Bay, 9/18/2016)	121.2

# ATTEMPTS IN 1ST GAME AS VIKINGS QB RK OB (Opponent) .....

.31
ons
i

Spergon Wynn (vs. Jacksonville, 12/23/2001) ........... 39

Spergon Wynn (vs. Jacksonville, 12/23/2001) ........... 24

#### TD PASSES IN 1ST GAME AS VIKINGS QB

2

RK	QB (Opponent)TD Passes
1	Fran Tarkenton (vs. Chicago, 9/17/1961)4
2t	Sam Bradford (vs. Green Bay, 9/18/2016)2
2t	Matt Cassel (vs. Pittsburgh, 9/29/2013) 2



U.S. BANK STADIUM
INAUGURAL SEASON

### A QB'S BEST FRIEND

Entering Week 8, the Vikings defense ranks among the NFL's best, allowing the fewest points (14.0, tied) and fewest yards (279.5) per game. During his 1st 6 years in the league, Bradford never benefited from a defense that finished the season ranked higher than 12th in yards or points allowed.

#### SAM BRADFORD'S DEFENSES BY SEASON

Season (Team)	YPG Allowed	PPG Allowed
2016 (Min.)	279.5 (1st)	14.0 (t-1st)
2015 (Phi.)	401.6 (30th)	26.9 (28th)
2014 (StL)	351.6 (17th)	22.1 (t-16th)
2013 (StL)	345.0 (15th)	22.8 (13th)
2012 (StL)	342.6 (14th)	21.8 (t-14th)
2011 (StL)	358.4 (22nd)	25.4 (26th)
2010 (StL)	336.8 (19th)	20.5 (12th)

#### **BULLSEYE BRADFORD**

Sam Bradford has been 1 of the NFL's most efficient QBs since Week 17 of the 2015 season, ranking 1st in completion percentage (69.6) and 4th in passer rating (102.0) while throwing 9 TDs and 2 INTs during that span.

#### NFL COMPLETION PERCENTAGE LEADERS / SINCE 2015 WEEK 17 (MIN. 200 ATT.)

RK	QB (Team)	Percentage
1	Sam Bradford (PhiMin.)	69.6
2	Drew Brees (NO)	69.5
3	Matthew Stafford (Det.)	68.6
4t	Kirk Cousins (Was.)	67.5
4t	Matt Ryan (Atl.)	67.5

### NFL PASSER RATING LEADERS / SINCE 2015 WEEK 17 (MIN. 200 ATT.)

NFL PASSER RATING LEADERS / SINCE 2015 WEER 1/ (MIN. 200 AT 1.)					
RK	QB (Team)	Rating			
1	Matt Ryan (Atl.)	112.2			
2	Matthew Stafford (Det.)	107.6			
3	Drew Brees (NO)	104.5			
4	Sam Bradford (PhiMin.)	102.0			
5	Andy Dalton (Cin.)0	100.7			

#### **TOP-RATE PASSER**

Only 2 QBs in team history (Daunte Culpepper – 2004 and Brett Favre – 2009) have posted a better passer rating (102.0) or completion percentage (67.5%) through Week 7 of a season than Sam Bradford has in 2016.

#### PASSER RATING THROUGH WEEK 5 IN VIKINGS HISTORY

RK	QB (Season)	Rating
1	Daunte Culpepper (2004)	126.0
2	Brett Favre (2009)	104.1
3	Sam Bradford (2016)	102.0
4	Joe Kapp (1969)	98.6
4 5	Joe Kapp (1969) Fran Tarkenton (1964)	

BRADFORD'S TOUCHDOWNS	
GAME	Play
	36 pass to M. Hoonmanawanui, 2 pass to B. Bajema, 26 pass to Bajema
vs. Baltimore, 9/25/11	
vs. Washington, 10/2/11	
vs. Seattle, 11/20/11	
	1run
vs. Arizona, 9/8/13	
	6 pass to T. Austin, 3 pass to A. Pettis, 10 pass to T. Austin
	6 pass to L. Kendricks
	16 pass to L. Kendricks, 4 pass to A. Pettis, 31 pass to A. Pettis
	5 pass to D. Murray
	32 pass to R. Cooper
	4 pass to J. Mathews, 3 pass to J. Mathews
	8 pass to K. Rudolph, 25 pass to S. Diggs
	15 pass to K. Rudolph
	7 pass to K. Rudolph
	36 pass to A. Thielen, 9 pass to C. Patterson
	14 Pass to C. Patterson
lotal	
BRADFORD'S 2-POINT CONVERSIONS	
GAME	Play
	riay run
	1 (1 rushing)
	i (Trusining)

### BRADFORD'S CAREER 4TH-QUARTER/OVERTIME COMEBACK WINS

	Final	Pre Drive		Drive	Drive		Start	Last	Drive	Net	Time
DateOpponent	Score	Score	QTR	Start	End	Scoring Play	LOS	LOS	Plays	Yds	Poss.
11/13/2011 @ Cleveland	13-12	10-12	4	0:33 (3)	7:47	Brown 34 FG	CB35	CB16	6	11	7:18
9/16/2012 Washington	31-28	23-28	4	1:51 (3)	14:55	Mulligan 1t catch	WR24	WR1	4	24	1:56
12/2/2012San Francisco	16-13	13-13	OT	4:11	0:26	Zuerlein 54 FG	SR41	SF37	7	22	3:45
12/9/2012@ Buffalo	15-12	7-12	4	4:55	0:48	Gibson 13t catch	SR16	BB13	14	84	4:07
9/8/2013 Arizona	27-24	24-24	4	1:45	0:40	Zuerlein 48 FG	SR20	AC30	8	50	1:05



### **TEDDY BRIDGEWATER #5**

POSITION: QUARTERBACK HEIGHT/WEIGHT: 6-2/215 DOB: 11-10-92 HOMETOWN: MIAMI. FL COLLEGE: LOUISVILLE
ACQUIRED: D1b (#32) '14
NFL SEASON: 3
VIKINGS SEASON: 3

2016 GP/GS

Career GP/GS 29/28 Playoffs GP/GS 1/1

- Guided Vikings to NFC North title in 2015, going 11-5, and earned a spot in the Pro Bowl.
- Named Pepsi Rookie of the Year, selected as QB on PFWA's All-Rookie team and twice named Pepsi NFL Rookie of the Week for games vs. Atlanta (9/28/14) and vs. Carolina (11/30/14).

OFF THE FIELD Earned bachelor's degree in December 2013, majoring in sports administration...Mother, Rose Murphy, is a breast cancer survivor...Mother took part in Vikings tradition of sounding the Gjallarhorn vs. Detroit (10/12/14) as part of Breast Cancer Awareness Month...Prior to NFL Draft, he followed through on a promise he made his mother as a youngster that he would get her a pink Escalade, presenting the gift to her with the help of Cadillac...Played on the same 7-on-7 team, South Florida Express, as college and current teammate DE B.J. DuBose...Served as Grand Marshall of the 2015 Kentucky Derby and gave the "Riders Up" command at the start of the race... Honored as a Distinguished Alumni by University of Louisville in fall 2015.

#### STEADY BRIDGEWATER

Teddy Bridgewater has made an impact on the Vikings record book and grown in his role as starting QB. He led the club to the NFC North title with a 11-5 mark while starting all 16 games. His 65.3 completion % in 2015 is the 3rd-best in team history, and he notched the 2nd-best passer rating in a game in 2015 win vs. Chicago.

VIKINGS	PASSER	RATING	IN A	GAME
---------	--------	--------	------	------

OB. GAME.....

Gus Frerotte, vs. San Francisco (9/28/03)	157.2
Teddy Bridgewater, vs. Chicago (12/20/15)	154.4
Warren Moon, vs. New Orleans (11/19/95)	152.9
Fran Tarkenton, vs. Houston (10/13/74)	151.8
VIKINGS COMPLETION % IN A GAME	

#### OR GAME

QD, GAPIL	
Brett Favre, vs. Seattle (11/22/09)	88.0 (22-25)
Brett Favre, at Detroit (9/20/09)	85.2 (23-27)
Teddy Bridgewater, vs. Chicago (12/20/15)	85.0 (17-20)

#### VIKINGS COMPLETION % IN A SEASON

QB, SEASON	%
Daunte Culpepper, 2004,	69.2 (379-548)
Brett Favre, 2009	68.4 (363-531)
Teddy Bridgewater, 2015	65.3 (292-447)

#### VIKINGS CAREER 100+ PASSER RATING GAMES

QB	100+ GAMES
Fran Tarkenton	40
Daunte Culpepper	30
Tommy Kramer	16
Brad Johnson	12
Brett Favre	11
Wade Wilson	10
Randall Cunningham	9
Teddy Bridgewater	8

HONORS Selected to Pro Bowl following 2015 season...Named the Pepsi NFL Rookie of the Year...Named to 2014 PFWA All-Rookie tearm...Selected twice as Pepsi NFL Rookie of the Week for games vs. Atlanta (9/28/14) and vs. Carolina (11/30/14)...Named Vikings Rookie of the Year and Offensive Player of the Year.

PRO Tied for 4th in the NFL from Week 13 of 2014 through the 2015 season (21 games) with 14 wins as a starter... Has a 17-11 record as a starter...Posted 11-5 mark and started all 16 games for the Vikings in 2015, winning the NFC North for the 1st time since 2009 and hosting a Wild Card Playoff game... Tied Fran Tarkenton (vs. Chicago, 9/17/61) for Vikings record with 4 TD passes and 1 TD run in a game, posting a career-best 154.4 passer rating (2nd in club history) in 38-17 win vs. Chicago (12/20/15)...Set virtually every Vikings rookie QB record... Posted 6-6 record in his 12 starts in 2014...Ranked among the NFL's top QBs in the month of December 2014 in passer rating and completion percentage...Had 3rd-highest completion percentage by a rookie QB in NFL history and the 7th-highest passer rating by a rookie QB...Matched Vikings season record with 4 comeback wins, the most by a rookie...Drafted #32 overall in 2014 with a choice obtained from Seattle in trade... The 4th QB the Vikings have drafted in the 1st round...The 3rd QB selected in 2014 behind Blake Bortles (#3, Jacksonville) and Johnny Manziel (#22, Cleveland).

2016 Placed on Injured Reserve on 8/31.

2015 Started all 16 games and led team to NFC North title and Wild Card playoff berth...Earned Pro Bowl berth...Notched 11-5 mark as a starter, tied for 2nd-best mark for the team since 2000...After a 2-2 start to the season, the Vikings went 9-3 the

#### DO CALL IT A COMEBACK

Teddy Bridgewater has shown grace under pressure in leading the Vikings to 5 career comeback wins in the 4th quarter or overtime. His 4 comeback victories as a rookie tied the Vikings record for a season.

WING

#### VIKINGS 4TH QUARTER/OT COMEBACK WINS IN A SEASON

Teddy Bridgewater, 2014, rookie	4
Daunte Culpepper, 2002, 4th year	4
Daunte Culpepper, 2000, 2nd year	4
Jeff George, 1999, 10th year	4
Brad Johnson, 1997, 6th year	
Brad Johnson, 1996, 5th year	4
Warren Moon, 1994, 11th year	4
Tommy Kramer, 1985, 9th year	4
Tommy Kramer, 1980, 4th year	4
, , , , , , , , , , , , , , , , , , , ,	

#### VIKINGS 4TH QUARTER/OT COMEBACK WINS IN A CAREER

QB	WINS
Fran Tarkenton	
Tommy Kramer	18
Daunte Culpepper	14
Brad Johnson	11
Warren Moon	8
Wade Wilson	7
Teddy Bridgewater	5

PATING

rest of the year, including a 5-game win streak in games 5-9... The Vikings 5-3 mark in road games was the best for the team since the record-setting 1998 team was 7-1...The NFC North crown was 1st for Vikings since 2009, wrestling the title away from Green Bay in the regular season finale at Lambeau Field (1/3/16)...Notched 3rd-best single-season completion percentage in Vikings history at 65.3, trailing only Daunte Culpepper's 69.2 in 2004 and Brett Favre's 68.4 in 2009...Had career-best 154.4 passer rating in 38-17 win vs. Chicago (12/20), the 2nd-best mark in team history and tied a club record held since the 1st game in team history by Fran Tarkenton (vs. Chicago, 9/17/61) with 4 TD passes and 1 TD run in a game...Had 2 games on the season where he distributed passes to 11 different players, the most different receivers in a game by a lone QB in team history...Keyed comeback in the 4th quarter at Chicago (11/1).

2014 Posted best season by a Vikings rookie QB in team history on his way to being named Pepsi NFL Rookie of the Year... Named to PFWA All-Rookie team...Twice named Pepsi NFL Rookie of the Week during season...Saw 1st game action at New Orleans (9/28) when he came in during the 2nd quarter for injured starter Matt Cassel and hit 12 of 20 passes for 150 yards and ran 6 times for 27 yards...Became the 3rd Vikings rookie OB to win his 1st career start with 41-28 outing vs. Atlanta (9/28), throwing for 317 yards, the most by a Vikings rookie in his 1st start, and running for 1st career TD. Led team back from 4th quarter deficit for the win and connected with TE Rhett Ellison on a 2-point conversion pass en route to Pepsi NFL Rookie of the Week honors...Started 2nd career game and suffered 1st loss vs. Detroit (10/12), throwing 1st INTs of career and was sacked 8 times...Threw 1st career TD to Cordarrelle Patterson on a 4-yard score at Buffalo (10/19)...Won 1st career road game and 2nd game overall at Tampa Bay (10/26), leading team back from 4th quarter deficit to tie game 13-13 as time expired and force OT. Game was won on FR TD by fellow rookie Anthony Barr....Won 2nd consecutive game vs. Washington (11/2), bringing team back from a 4th-quarter deficit for the 3rd time on the season...Threw season-high 2 TDs vs. Green Bay (11/23) to Chase Ford and Greg Jennings...Matched season-best 2 TDs vs. Carolina (11/30), hitting Kyle Rudolph and Jennings for scores in 31-13 win to earn 2nd Pepsi NFL Rookie of the Week honor... Engineered 4th comeback win of the season vs. NY Jets (12/7) to tie team record. Hit Jarius Wright on 87-yard TD pass in OT for 2nd-longest OT game winner in NFL history and the 3rd-longest pass play in Vikings history...Set Vikings rookie record with 31 completions at Detroit (12/14).

### **BRIDGEWATER ANSWERS THE BELL**

Teddy Bridgewater had a career game vs. Chicago (12/20/15), throwing for 4 TDs, posting one of the highest passer ratings and completion % marks in Vikings history. He earned a spot in the Vikings record book as a rookie with an 87-yard gamewinning TD in OT over the NY Jets (12/7/14). It stands as the 3rd-longest pass play in team history and is the longest OT game-winning pass play in Vikings history.

#### LONGEST PASS PLAYS IN VIKINGS HISTORY

PI AY ....

G. Frerotte to B. Berrian, vs. Chicago (10/30/08)	99t
F. Tarkenton to C. Ferguson, at Chicago (11/11/62)	89t
T. Bridgewater to J. Wright, vs. NYJ (12/7/14)	87t
G. Frerotte to B. Berrian, vs. Detroit (10/12/08)	86t
W. Moon to Q. Ismail, vs. Detroit (9/10/95)	85t
J. Kapp to G. Washington, vs. St. Louis (10/8/67)	85t
LONGEST GAME-WINNING OT TO PASSES IN VIKINGS HISTORY PLAY	vns
T. Bridgewater to J. Wright, vs. NYJ (12/7/14)	
W. Moon to C. Carter, vs. Chicago (12/1/94)	
VIKINGS QBs WITH 4 PASSING TDs AND 1 RUSHING TD PLAYER, GAME	
T. Bridgewater vs. Chicago (12/20/15)	W 38-17

F. Tarkenton, vs. Chicago (9/17/61) .....

**COLLEGE** Helped lead a resurgence at Louisville, winning back-to-back Big East titles (2011-2012) and making 3 bowl appearances, winning 2- the Sugar Bowl over #4-ranked Florida to cap the 2012 season and the Russell Athletic Bowl over Miami in 2013, his final collegiate game...In his final 2 seasons, guided the Cardinals to a 23-3 record...In only 3 seasons at Louisville, left the school tied for the team record with 27 wins (27-9 as a starter), matching the wins of Dave Ragone (27-10)... Set school record with a 68.4% completion percentage and threw only 24 INTs in 1,142 pass attempts...As a junior in 2013, took team to 12-1 mark and win over Miami in bowl game... Only loss of the season came against Central Florida...Named 2nd-Team All-AAC with 1st-Team honors going to fellow 1stround QB Bortles...2012 Big East Offensive Player of the Year as team won 2nd straight Big East title...Named MVP of 2013 Sugar Bowl win over #4-ranked Florida, 33-23...Made 1st start vs. Marshall in 2011...Was 0-3 in 1st 3 starts of his career before notching 1st win over Rutgers...Went 5-2 as a starter for final 7 games of freshman campaign.

PREP 3-year starter at QB for Northwestern (Miami) program...
Ranked as #2 dual-threat QB in the country by Rivals.com...
Selected to US Army All-American Bowl...Guided team to Class
6A state semi as a senior...Named 2nd-Team All-State (6A) as a
junior...Led team to 6A state title game as a sophomore, falling
to Seminole High...Set Dade County record with 7 TD passes in

#### **TEDDY AS SHE GOES**

Since finding his groove as the Vikings starter as a rookie, Teddy Bridgewater has continued to improve statistically and win games, many in comeback fashion. His victories rank among the NFL leaders and his poise is ahead of his years.

#### NFL OB WINS - 2014 WEEK 13 THROUGH 2015 (21 GMS)

QBV	/INS
Cam Newton, Carolina	18
Tom Brady, New England	15
Russell Wilson, Seattle	15
Teddy Bridgewater, Minnesota	. 14
Aaron Rodgers, Green Bay	14

#### NEL COMPLETION % - 2014 WEEK 13 THROUGH 2015 (21 CMS)

NEL COMPLETION 70 - 2014 WEEK 13 THROUGH 2013 (21 GM3)	
QB	COMP %
Kirk Cousins, Washington	69.8
Drew Brees, New Orleans	67.8
Teddy Bridgewater, Minnesota	67.0
Ben Roethlisberger, Pittsburgh	67.0

### **TOUGH IN THE CLUTCH**

The 2015 Vikings won the final 3 regular season games to finish 11-5 and claim the NFC North title with a win at Lambeau Field, snapping the Packers 4-season run as champs. It was the 1st Vikings win at Green Bay since 2009, also the last season the Vikings won the NFC North.

#### 2015 NFL 3RD-DOWN PASSER RATING - WEEKS 14-17

ŲB	KATING
Kirk Cousins	140.5
Teddy Bridgewater	134.4

#### 2015 NFL 3RD-DOWN COMPLETION % - WEEKS 14-17

Alex Smith	
Russell Wilson	78.4 (29-37)
Teddy Bridgewater	76.5 (26-34)
lay Cutler	76.5 (26-34)
•	

..... W, 37-13

Vnc



		TOTALS	

YearGP/GS	Att	Comp	Pct	Yds	TD	INT	Lg	Sk/Yds	Rtg	Rush	Yds	TD
2014 (Min) 13/12	402	259	64.4	2,919	14	12	87t	39/249	85.2	47	209	1
2015 (Min)16/16	447	292	65.3	3,231	14	9	52	44/307	88.7	44	192	3
Playoffs1/1	24	17	70.8	146	0	0	24	3/21	86.5	3	0	0
2016 (Min)0/0												
Totals29/28	849	551	64.9	6,150	28	21	87t	83/556	87.0	91	401	4
Playoffs 1/1	24	17	70.8	146	0	0	24	3/21	86.5	3	0	0

Record as Starter (regular/playoffs): 17-11/0-1; 6-6 in 2014, 11-5/0-1 in 2015.

### SINGLE-GAME CAREER HIGHS

Attempts	. 42 at Tampa Bay, 10/26/14; vs. Washington, 11/2/14
Completions	31 at Detroit, 12/14/14
Passing Yards	335 at Arizona, 12/10/15
Passing TDs	4 vs. Chicago, 12/20/15
Interceptions	3 vs. Detroit, 10/12/14
Long Pass	87t vs. NY lets. 12/7/14

Rush Yards...... 43..... vs. Green Bay, 11/22/15

Rushing TD......1..... vs. Atlanta, 9/28/14; vs. Detroit, 9/20/15; vs. St. Louis, 11/8/15; vs. Chicago, 12/20/15

#### BRIDGEWATER'S CAREER GAME-BY-GAME (\* starts; scores for games started only; games with 100+ passer rating in bold)

2014 MINNESOTA Att.	Comp.	Yards	Pct.	TD	INT	Lg	Sk/Yds	Rating	Rush	Yds	TD	Score
9/7 @ St. Louis DI	D NOT PI	LAY										
9/14 New England DI	D NOT PI	LAY										
9/21@ New Orleans 20	12	150	60.0	0	0	41	2/15	83.3	6	27	0	
9/28 Atlanta* 30	19	317	63.3	0	0	52	0/0	98.9	5	27	1	W 41-28
10/2@ Green Bay IN	ACTIVE											
10/12 Detroit*37	23	188	62.1	0	3	18	8/45	41.3	3	11	0	L 3-17
10/19@ Buffalo* 26	15	157	57.7	1	2	38	5/39	56.1	1	7	0	L 16-17
10/26@ Tampa Bay* 42	24	241	57.1	1	0	28	1/6	81.5	1	3	0	W 19-13(OT)
11/2 Washington* 42	26	268	61.9	1	0	22	2/16	88.2	3	20	0	W 29-26
11/16@ Chicago*28	18	158	64.2	1	1	24	2/11	76.2	4	2	0	L 13-21
11/23Green Bay*37	21	210	56.8	2	1	23	2/14	79.8	5	32	0	L 21-24
11/30 Carolina*21	15	138	71.4	2	0	35	3/20	120.7	2	12	0	W 31-13
12/7 NY Jets*27	19	309	70.3	2	1	87t	3/12	117.7	3	7	0	W 30-24(OT)
12/14 @ Detroit41	31	315	75.6	1	2	40	4/31	84.9	3	30	0	L 14-16
12/21@ Miami* 26	19	259	73.1	2	1	40	4/12	114.1	5	13	0	L 35-37
12/28Chicago*25	17	209	68.0	1	1	44t	3/19	90.2	6	18	0	W 13-9
Totals402	259	2,919	64.4	14	12	87t	39/249	85.2	47	209	- 1	

2015 MINNESOTA Att.	Comp.	Yards	Pct.	TD	INT	Lg	Sk/Yds	Rating	Rush	Yds	TD	Score
9/14 @ San Francisco*32	23	231	71.9	0	1	27	5/64	79.0	3	16	0	L 3-20
9/20 Detroit*18	14	153	77.8	1	0	49	1/2	120.6	6	21	1	W 26-16
9/27 San Diego*24	13	121	54.4	0	1	19	0/0	50.9	1	-1	0	W 31-14
10/4 @ Denver* 41	27	269	65.9	1	0	25	7/57	92.4	3	23	0	L 20-23
10/18 Kansas City* 31	17	249	54.8	1	2	52	2/12	65.1	3	-5	0	W 16-10
10/25@ Detroit*35	25	316	71.4	2	0	49	4/31	118.0	3	1	0	W 28-19
11/1 @ Chicago* 30	17	187	56.7	1	1	40t	1/7	72.5	2	21	0	W 23-20
11/8 St. Louis* 21	13	144	61.9	0	1	30	0/0	62.4	3	17	1	W 21-18 OT
11/15@ Oakland*22	14	140	63.6	1	0	37	4/18	96.8	2	13	0	W 30-14
11/22 Green Bay*37	25	296	67.6	1	0	47t	6/48	100.7	4	43	0	L 13-30
11/29 @ Atlanta* 28	20	174	71.4	0	1	23	0/0	72.6	4	-3	0	W 20-10
12/6 Seattle*	17	118	60.7	0	1	25	4/24	55.4	1	2	0	L 7-38
12/10 @ Arizona*36	25	335	69.4	1	0	41	3/18	108.0	1	3	0	L 20-23
12/20 Chicago* 20	17	231	85.0	4	0	34	1/10	154.4	4	17	1	W 38-17
12/27NY Giants*25	15	168	60.0	1	0	28t	3/18	93.4	2	12	0	W 49-17
1/3 @ Green Bay* 19	10	99	52.6	0	1	22	3/8	45.7	2	2	0	W 20-13
Totals447	292	3,231	65.3	14	9	52	44/307	88.7	44	192	3	
PLAYOFFS												
1/10 Seattle* (WC)24	17	146	70.8	0	0	24	3/21	86.5	3	0	0	L 9-10

#### BRIDGEWATER'S CAREER 4TH-QUARTER/OVERTIME COMEBACK WINS

	Final	Pre Drive		Drive	Drive		Start	Last	Drive	Net	Time
DateOpponent	Score	Score	QTR	Start	End	Scoring Play	LOS	LOS	Plays	Yds	Poss.
9/28/14vs. Atlanta	41-28	27-28	4	14:41	10:50	Asiata 1 run	MV22	AF1	9	78	3:51
10/26/14at Tampa Bay^	19-13	10-12	4	2:02	0:00	Walsh 38 FG	MV20	TB19	9	61	2:02
11/2/14 vs. Washington	29-26	21-26	4	9:01	3:27	Asiata 1 run; 2 pt run	MV27	WR1	12	73	5:34
12/7/14vs. NY Jets	30-24	24-24	OT	12:00	10:21	Wright 87t catch	MV8	MV13	3	82	1:39
11/1/15 at Chicago*	23-20	13-20	4	4:55	1:49	Diggs 40t catch	MV16	CB40	7	84	3:06
	23-20	20-20	4	1:00	0:00	Walsh 36 FG	MV34	CB18	4	48	1:00

<sup>^-</sup> Bridgewater led drive to tie game in 4th Qtr, which was won in OT on a Vikings defensive TD

BRIDGEWATER'S TOUCHDOWNS	
GAME	Play
vs. Atlanta, 9/28/14	13 run
@ Buffalo, 10/19/14	4 pass to C. Patterson
@ Tampa Bay, 10/26/14	17 pass to G. Jennings
vs. Washington, 11/2/14	20 pass to C. Ford
@ Chicago, 11/16/14	7 pass to R. Ellison
vs. Green Bay, 11/23/14	22 pass to C. Johnson, 5 pass to G. Jennings
vs. Carolina, 11/30/14	
vs. Jets, 12/7/14	56 pass to C. Johnson, 87 pass to J. Wright
@ Detroit, 12/14/14	8 pass to G. Jennings
@ Miami, 12/21/14	21 pass to G. Jennings, 8 pass to J. Wright
vs. Chicago, 12/28/14	
vs. Detroit, 9/20/15	5 pass to K. Rudolph, 1 run
at Denver, 10/4/15	4 pass to M. Wallace
vs. Kansas City, 10/18/15	4 pass to K. Rudolph
at Detroit, 10/25/15	1 pass to K. Rudolph, 36 pass to S. Diggs
at Chicago, 11/1/15	40 pass to S. Diggs
vs. St. Louis, 11/8/15	6 run
at Oakland, 11/15/15	11 pass to R. Ellison
vs. Green Bay, 11/22/15	
	7 pass to M. Wallace
vs. Chicago, 12/20/1515 pass to S. D	Diggs, 17 pass to J. McKinnon, 33 pass to S. Diggs, 21 run, 4 pass to Z. Line
vs. NY Giants, 12/27/15	28 pass to K. Rudolph
Total	
BRIDGEWATER'S 2-POINT CONVERSIONS	
GAME	Play
	pass to R. Ellison
· · · · · · · · · · · · · · · · ·	pass to C. Johnson
	run (scored TD on 6-yd run and scored 2-pt conversion on same drive)
Total	3 (2 passing, 1 rushing)



### **KENTRELL BROTHERS #40**

**POSITION:** LINEBACKER **HEIGHT/WEIGHT:** 6-1/242 **DOB:** 2-8-93

HOMETOWN: EDMOND, OK

COLLEGE: MISSOURI ACQUIRED: D5 (#160) '16

NFL SEASON: R VIKINGS SEASON: R

**2016 GP/GS** 

Career GP/GS

Playoffs GP/GS 0/0

• Helped Guthrie High to 3 state titles, 2 in basketball and 1 in football during prep career.

• Led the NCAA with 152 tackles as a senior.

**OFF THE FIELD** Earned degree in arts and sciences at Missouri in December 2015...Active with Boys and Girls Club events...Aspires to a career in counseling or coaching following football...Has never been to an NFL game as a spectator...Mom is a nurse and step-dad is a health care provider.

PRO The lone LB the Vikings drafted in 2016...Trained with fellow Vikings 2016 draftee DE Stephen Weatherly during the pre-draft process in Atlanta...Selected in the 5th round (#160 overall)...Is the 1st Missouri player drafted by the Vikings since DT C.J. Mosley in 2005.

**2016** Inactive at Philadelphia (10/24), vs. Houston (10/9), vs. NY Giants (10/3), at Carolina (9/25), vs. Green Bay (9/18) and at Tennessee (9/11).

COLLEGE Ended career at Mizzou with 358 tackles, 4.5 sacks and 5 INTs...Helped Tigers win consecutive SEC East titles in 2013 and 2014...Defeated Minnesota Golden Gophers in Citrus Bowl to end 2014 season and helped defeat Oklahoma State in Cotton Bowl to end 2013...Capped productive college career with 1st-Team All-SEC honors for the Tigers after notching 2nd-Team All-SEC as a junior...Named Mizzou MVP as a senior along with LB of the Year for the squad and claimed the "Mo Award"...Led the nation in tackles with 152...Named SEC Defensive Player of the Week for game vs. Arkansas State as a senior when he had 16 tackles and 2 INTS...Posted 7 straight games with 10+ tackles during senior campaign...Had careerbest 17 stops at Georgia as a senior...Led squad in tackles as a junior with 122...Forced 3 fumbles to lead team...Notched season-best 14 tackles vs. Alabama in the SEC title game...Had 11 stops and forced a fumble that sealed the win over Arkansas with 2:13 left in the game...Stepped into starting lineup as a sophomore in 2013 and started every game, the only Tigers LB to do so...Ranked 4th on team with 70 tackles and ranked 2nd on squad with 3 INTs...Had season-high 10 tackles and snared an INT late in the game during win at #7 Georgia...Saw action in 11 games as a redshirt freshman in 2012...Notched season-high 5 tackles in season finale at Texas A&M...Competed in spring practice after being sidelined with injury for all of his true freshman season in 2011...Redshirted as true freshman with leg injury suffered in preseason scrimmage.

PREP Standout WR and LB at Guthrie High in Guthrie, OK... Ranked #9 overall prospect in Oklahoma...Helped team to 2007 Class 5A state title in football...Played guard on basketball team that won 2 state championships...Played tennis in high school.



#### **KYLE CARTER #86**

POSITION: TIGHT END
HEIGHT/WEIGHT: 6-3, 245
DOB: 12-17-92
HOMETOWN: NEW CASTLE. DE

COLLEGE: PENN STATE ACQUIRED: UDFA '16 NFL SEASON: R VIKINGS SEASON: R

2016 GP/GS

Career GP/GS 0/0 Playoffs GP/GS 0/0

- Appeared in 46 games, making 19 starts during PSU career.
- Academic All-Big Ten all 4 years and selected as the Quarterback Club Award winner for the student-athlete who deserves special recognition.

**OFF THE FIELD** Graduated in December 2014 with a degree in kinesiology and is interested in a career in physical therapy or as an athletic trainer after his playing career...Father was an Air Force mechanic.

PRO Signed to Minnesota's practice squad on 9/4/16 after being released by the team on 9/3/16...Originally joined the Vikings as a rookie free agent on 5/2/16.

2016 Joined the Vikings practice squad on 9/4/16.

COLLEGE Appeared in 46 games, making 19 starts during PSU career...Academic All-Big Ten all 4 years and selected as the Quarterback Club Award winner for the student-athlete who deserves special recognition...Hauled in the game-tying TD pass that set up the game-winning PAT against Boston College in the 2014 New Era Pinstripe Bowl...Named a consensus 1st-Team Freshman All-American and 1st-Team All-Big Ten Selection by the media in 2012 after recording 36 receptions for 453 yards and 2 TDs...Notched 4 catches, including his 1st career touchdown on an 8-yard connection with Matt McGloin, at Virginia (9/8/12)...Registered a career-high 6 catches for 77 yards and a TD against Ohio State (10/27/12).

PREP 3rd-team all-state selection at William Penn High School (DE) as a senior.



### T.J. CLEMMINGS #68

POSITION: TACKLE HEIGHT/WEIGHT: 6-5/309 DOB: 11-18-91

HOMETOWN: TEANECK. N.I.

COLLEGE: PITTSBURGH ACQUIRED: D4 (#110) '15 NFL SEASON: 2 VIKINGS SEASON: 2

2016 GP/GS 5/4

Career GP/GS 21/20

Playoffs GP/GS 1/1

- · Started every game at RT as a rookie, only the 3rd Vikings rookie OT (Matt Kalil, 2012, and Todd Steussie, 1994) to start all 16 games in a season.
- · Helped Adrian Peterson lead the NFL in rushing en route to the NFC North title and a Wild Card playoff berth.
- · Did not play offensive line until his redshirt junior season at Pittsburg, having played D-line up to that point.

OFF THE FIELD Earned his degree in administration of justice...Has three sisters...Turned down several Division I basketball scholarships to pursue his football career at Pittsburgh.... Full name is Trevor Anthony Clemmings, Jr.

PRO Started all 16 games and Wild Card playoff contest in 2015...Helped tie a team record when 6 rookies started in a game at Arizona (12/10/15)...Helped Peterson lead NFL in rushing with 1,485 yards and posted #4-ranked rushing attack in the NFL...Selected in the 4th round (#110 overall)...Was the 1st of 3 offensive linemen selected by Minnesota in the 2015 draft... Was the 10th offensive tackle selected in the 2015 draft...Early in college career as a defensive lineman at Pittsburgh, played alongside DT Aaron Donald, who was selected by the St. Louis Rams in the 1st round (#13 overall) in the 2014 NFL Draft.

2016 Started at LT at Philadelphia (10/23) and vs. Houston (10/9)...Started at LT for an O-line that helped total 104 rushing yards and did not allow a sack vs. NY Giants (10/3)...Started at LT at Carolina (9/18)...Competed on special teams vs. Green Bay (9/18)...Was active, but did not play at Tennessee (9/11).

CLEMMINGS' CAREER GAMES/STARTS	
Year	GP/GS
2015 (Min)	16/16
Playoffs	1/1
2016 (Min)	4/3
Totals	21/20
CLEMMINGS' CAREER GAMES/STARTS	1/1

2015 Part of offensive line that started every game as a unit, the only group in the NFL that did so in 2015...Payed way for Peterson to lead the NFL in rushing with 1,485 yards...Helped club go 11-5 and earn 1st NFC North title since 2009...One of two (TB's Donovan Smith) rookie OTs to start all 16 regular season games in 2015...Joined fellow rookies WR Stefon Diggs, LB Edmond Robinson, LB Eric Kendricks, CB Trae Waynes and S Anthony Harris to tie a Vikings record with 6 rookies starting a game when they all opened the Thursday Night Football matchup at Arizona (12/10)...Cleared way for Peterson to run for 203 yards at Oakland (11/15), his 6th career 200-yard performance, tying O.J. Simpson for the NFL record...Stepped into starting lineup at RT during preseason when veteran regular Phil Loadholt was lost to injury for the season.

COLLEGE Named 2nd-Team All-American by Football Writers of America in 2014...First-Team All-ACC by media and coaches in 2014...3-time ACC Offensive Lineman of the Week (Boston College, Virginia Tech, Duke)...Started all 13 games at RT as a junior and senior...Selected to play in the Senior Bowl... Offensive captain for the 2014 season...4-year letterman... Made the switch to offensive line as a redshirt junior in 2013... Spent the 2010-12 seasons as a DE...As a DE in 2012, played in 8 games and started 6...Recorded 20 tackles and 1 TFL on the vear...Career-high 8 tackles at Buffalo in 2012...Redshirted in 2011...Lettered as a true freshman in 2010.

PREP Excelled in basketball at Paterson Catholic in Teaneck, NJ...Turned down basketball scholarship offers from Providence and Seton Hall to attend Pittsburgh on a football scholarship...Only played 2 seasons of football but was named the top prospect in New Jersey and the nation's 6th-ranked DE by Scout...Named SuperPrep All-American...Named All-New Jersey and North Jersey Defensive Player of the Year as a senior...Led his team to back-to-back Non-Public Group 1 State Championships...The Cougars went 11-0 his senior season.





### **AUDIE COLE #57**

POSITION: LINEBACKER HEIGHT/WEIGHT: 6-5/248 DOB: 6-1-89 HOMETOWN: MONROE, MI COLLEGE: NORTH CAROLINA STATE
ACQUIRED: D7a (#210) '12
NFL SEASON: 5
VIKINGS SEASON: 5

2016 GP/GS 6/0 Career GP/GS 47/7 Playoffs GP/GS 1/0

- Has stepped into starting lineup 7 times in 2013-16 for the Vikings, 6 starts at MLB in 2013 and '15 and 1 at WLB in 2014.
- · Involved in Golden Gloves boxing as a youth.

OFF THE FIELD Cut his trademark long hair during 2013 and 2015 offseasons and donated to charity program benefitting youth fighting cancer- Children With Hair Loss- in Michigan... Took part in 2013, 2015 and 2016 Minnesota Governor's Fishing Opener, helping youth get involved in outdoor activities and promote outdoors programs through Minnesota Department of Natural Resources...Graduated from NCSU in 2011 with a parks, recreation and tourism degree...A Golden Gloves winner in boxing...Enjoys waterfowl and deer hunting along with walleye fishing.

PRO Has played in 47 games making 7 starts...Tallied 2 tackles, 1 FR and 4 special teams stops in 2015 before being placed on injured reserve on 11/10/15...Started 1 game in 2014, contributing mostly on special teams...Has led the team in tackles twice in his 6 career starts...Started 5 games in 2013 after playing in 5 as a rookie in 2012...Was released on 11/7/13 prior to the Washington game and re-signed after clearing waivers on 11/9/13...Made his 1st career start at Green Bay (11/24/13) and had 1st sack when he led team with season-best 18 tackles, 2 TFLs and 1.0 sack... Selected in 7th round (#210) by Vikings in 2012.

2016 Tallied 1 special teams tackle at Philadelphia (10/23), vs. Houston (10/9) and vs. NY Giants (10/3)...Name special teams captain at Carolina (9/25)...Notched 1 special teams tackle vs. Green Bay (9/18)...Competed on special teams at Tennessee (9/11).

2015 Played in 7 games and started 1 before being sidelined by leg injury...Started game vs. St. Louis (11/8), replacing injured Eric Kendricks at MLB before leaving game with an injury himself...Recovered fumble on a muffed punt at San Francisco (9/14) in season opener, the 1st of his career...Had a pair of special teams tackles vs. Detroit (9/20)...Placed on injured reserve on 11/10.

**2014** Saw action in all 16 games while starting 1, the season finale vs. Chicago (12/28)...Was 2nd on the team in special teams tackles with 12...Started in place of injured Chad

Greenway at WLB vs. Chicago (12/28) and led the team with 14 tackles in regular season finale...Totaled 16 tackles on defense along with 1 TFL and 1 PBU...Had a career-best 2 special teams tackles on 4 occasions - vs. Atlanta (9/28), vs. Washington (11/2), at Chicago (11/16) and vs. NY Jets (12/7).

2013 Appeared in 13 games while starting 5...Was released on 11/7 prior to the Washington game and re-signed after clearing waivers on 11/9...Played mainly on special teams until his 1st career start at Green Bay (11/24) when he had a team season-best 18 tackles, 2 TFLs and 1.0 sack...Started 5 straight games at MLB...Registered 12 tackles at Chicago (12/1) and at Baltimore (12/8)...Totaled 49 tackles, 3.0 TFLs, 1.0 sack and 3 PBUs in limited time...Also added 3 special teams tackles...Was injufred at Cincinnati (12/22) and placed on IR on 12/27.

2012 Earned spot on special teams as a rookie...Saw time in 5 regular season games and in the Wild Card playoff contest at Green Bay (1/5/13)...Made NFL debut vs. San Francisco (9/23)...A longshot to make the team as a 7th-round draft pick, he cracked the 53-man roster with a strong preseason performance, returning a pair of INTs for TDs against Buffalo on back-to-back defensive plays.

COLLEGE Finished his career at N.C. State ranked 12th in school history with 328 tackles...His 32.5 TFLs rank 13th and his 15 sacks rank him 10th in school history...Led the team in tackles in his final 3 seasons at State...A semi-finalist for the 2011 Butkus Award after he led the team with 132 tackles... Started every game at MLB in 2011 after moving to the position during spring drills...Recorded a career-high 16 tackles at Cincinnati and vs. Georgia Tech in 2011...Tied for the team lead in tackles with 97 in 2010 and led the defense with 809 defensive snaps...Led the team with 12 tackles and nabbed his 1st INT at Central Florida in 2010 and was named ACC Defensive Player of the Week by the league for his performance...Team's leading tackler in 2009 with 85 stops while making all 12 starts...Recipient of the team's Al Michaels Award for selfless play...Redshirted in 2007.

PREP Attended Monroe HS in Monroe, MI, where he played QB, S and LB...Threw for 3,285 yards and 23 TDs in his career... Named All-League as a senior...3-year starter at QB and played defense as a senior...Lettered in baseball and basketball, in addition to football.



		Tackles								Special
YearGP/GS	Solo	Asst.	Total	Sacks	INTs	PBU	TFL	QBH	FF/FR	Teams
2012 (Min)5/0	0	0	0	0.0	0	0	0.0	0	0/0	0
Playoffs 1/0	0	0	0	0.0	0	0	0.0	0	0/0	0
2013 (Min)13/5	33	16	49	1.0	0	3	3.0	6	1/0	4
2014 (Min)16/1	13	3	16	0.0	0	1	1.0	1	0/0	12
2015 (Min)7/1	2	0	2	0.0	0	0	0.0	0	0/1	4
2016 (Min)6/0	0	0	0	0.0	0	0	0.0	0	0/0	4
Totals 47/7	48	19	67	1.0	0	4	4.0	7	1/1	24
Playoffs1/0	0	0	0	0	0	0	0.0	0	0/0	0

#### SINGLE-GAME CAREER HIGHS

Tackles	18	at Green Bay, 11/24/13
Solos	13	at Green Bay, 11/24/13
Pass Defensed	2	vs. Chicago, 12/1/13
Tackle for Loss	2	at Green Bay, 11/24/13
Sack	1.0	at Green Bay, 11/24/13
Forced Fumbles	1	vs. Chicago, 12/1/13
Fumble Recovery	1	at San Francisco, 9/14/15
Special Teams Tackles.	2	4x, last vs. NY Jets, 12/7/1

COLE'S SACK GAME at Green Bay, 11/24/13		
GAME	QB	SACK
at Green Bay, 11/24/13	Scott Tolzien	1.0
Total		1.0



### **SCOTT CRICHTON #95**

POSITION: DEFENSIVE END HEIGHT/WEIGHT: 6-3/273 DOB: 10-30-91 HOMETOWN: TACOMA, WA

ACQUIRED: D3a (#72) '14 NFL SEASON: 3 VIKINGS SEASON: 3

**COLLEGE: OREGON STATE** 

2016 GP/GS IR Career GP/GS 21/0 Playoffs GP/GS

- Family hails from Western Samoa. Scott and his siblings are the 1st generation of his family born in the United States.
- Was the 1st Oregon State player drafted by VIkings since WR Bob Grim in 1967.

**OFF THE FIELD** Majored in human development and family sciences...Father, Lucky, and mother, Malama, are both natives of Western Samoa...Father lost his leg due to health issues but continues to work in a warehouse...The youngest of 4 children.

PRO Regular part of the Vikings defensive line rotation in his 2nd season in 2015...Played in 6 of the final 8 games of his rookie season in 2014 after being inactive for 6 of the opening 8 contests...1 of 3 of the Vikings opening 5 draft picks in 2014 coming from the Pac-12, joining LB Anthony Barr (UCLA, 1st round) and G David Yankey (Stanford, 5th round)...The 1st Oregon State player drafted by the Vikings since 1967 when WR Bob Grim was taken in the 2nd round...Was 1 of 2 OSU players drafted in 2014, joining Saints 1st-round WR Brandin Cooks...Declared early for NFL Draft...Selected in 3rd round (#72 overall).

2016 Placed on Injured Reserve on 8/31.

**2015** Saw action in 12 games before being placed on injured reserve for the final 4 games of the regular season...Had season-high 2 tackles in the opening 3 games of the season each...Notched 5 special teams tackles on the season, 1 each in 5 games during the year...Suffered injury at Arizona (12/10) and was placed on injured reserve on 12/19.

2014 Contributed on special teams and saw limited time on defense as a rookie...Playing time increased later in the season, seeing time in 6 of the last 8 games, including the final 3 contests..Saw action in season opener at St. Louis (9/7), notching a tackle for loss and 2 QB hurries...Played in 2nd career game and notched a tackle at Buffalo (10/19)...Played vs. Washington (11/2) and vs. Green Bay (11/23)...Posted special teams tackle vs. Green Bay (11/23)...

COLLEGE Started 38 of the 39 games he played, missing only 1 start in 2012...Declared for NFL Draft following junior season...Set school record with 10 FFs, ranks 3rd all-time at OSU with 22.5 sacks and his 51.0 TFLs are 4th in school history...While playing at OSU in 2013, his 22.5 sacks ranked 11th among all active FBS players nationwide...Helped squad to Hawaii Bowl against Boise State as a junior and Alamo Bowl as a sophomore, facing Texas...Earned 1st-Team All-Pac 12 honors as a sophomore, 2nd-Team All-Pac 12 as a junior and was an honorable mention choice as a freshman in 2011...Selected to Freshman All-America teams in 2011 by College Football News, Sporting News, among others...Named a semi-finalist in 2012 for the Ted Hendricks Award, awarded annually to the top collegiate DE...Notched career-best 9.0 sacks in 2012...As a sophomore, was 1 of 2 Pac-12 underclassmen on the 1st-Team honors unit...Led the Beavers in sacks each of his 3 seasons... Had career-high 74 tackles as a redshirt freshman in 2011 and led team with 6.0 sacks...Redshirted in 2010 and earned scout team defensive co-MVP accolades.

PREP Tabbed as Class 4A All-State as a senior at Henry Foss HS in Tacoma, WA...A 3-star recruit by Rivals.com, ranked as the 44th-best DE prospect in the country...Standout 3-year starter at LB and DE...Earned Narrows League Defensive MVP... Threw shot put and discus and played a season of volleyball.

#### CRICHTON'S NEL TOTALS

	Tackl	es								Special	
YearGP/GS	Solo	Asst.	Total	Sacks	INTs	PBU	TFL	QВН	FF/FR	Teams	
2014 (Min)8/0	1	1	2	0.0	0	0	1.0	3	0/0	2	
2015 (Min)13/0	6	3	9	0.0	0	0	0.0	0	0/0	5	
2016 (Min)0/0			IN	JURED RES	ERVE						
Total21/0	7	4	11	0.0	0	0	1.0	3	0/0	7	

#### SINGLE-GAME CAREER HIGHS

Tackles		. at San Francisco, 9/14/15; vs. Detroit, 9/20/15; vs. San Diego, 9/27/15
Solo Tackles	.2	vs. Detroit, 9/20/15; vs. San Diego, 9/27/15
Tackle for Loss	. 1	at St. Louis, 9/7/14
QB Hurries	.2	at St. Louis, 9/7/14



### **STEFON DIGGS #14**

POSITION: WIDE RECEIVER
HEIGHT/WEIGHT: 6-0/191
DOB: 11-29-93
HOMETOWN: GAITHERSBURG, MD

COLLEGE: MARYLAND ACQUIRED: D5b (#146) '15 NFL SEASON: 2 VIKINGS SEASON: 2

**2016 GP/GS** 5/5 Career GP/GS 18/15 Playoffs GP/GS 1/1

- 12th in the NFL with 78.0 receiving yards per game in 2016.
- Ranks 3rd in Vikings history for catches by a rookie (52) and 5th in receiving yards by a rookie (720) in a season.
- · 1st Vikings rookie to lead the team in receptions.
- · Named to PFWA All-Rookie team in 2015.

OFF THE FIELD Younger brother, Trevon Diggs, is a freshman on the Alabama football team in 2016, joining the defending national champion Crimson Tide as a consensus 4-star recruit... Majored in American studies at Maryland...College WRs coach in 2014 was former NFL WR Keenan McCardell...Took part in several community outreach events during his rookie season, including the Vikings Winter Blast in Duluth, MN, an offseason event celebrating winter activities in conjunction with Minnesota-based Polaris...Helped dedicate field along with US Bank Places to Play program, bringing new or refurbished fields, courts and playgrounds to under-funded areas of Minnesota.

HONORS Earned NFC Offensive Player of the Week for game vs. Green Bay (9/18/16)...Named All-Rookle by PFWA in 2015... Pepsi Rookle of the Week vs. Kansas City (10/18/15)...Selected as Vikings Vikings Children's Fund Rookle of the Year.

PRO Made huge impact on Vikings passing game despite not playing in the opening 3 games of the 2015 season...Led team with 52 receptions, the 1st rookie in team history to achieve the feat...Earned All-Rookie honors from PFWA...Joined 5 other Vikings rookie classmates to tie a team record with 6 rookies starting in a game at Arizona (12/10/15)...Selected in the 5th round (#146) of the 2015 NFL Draft...The 20th WR drafted in 2015...Was the 1st Terrapin selected by the Vikings since TE Jeff Dugan (7th round, #220) in 2004...Played final college game where he began his NFL career, Levi's Stadium, where he was inactive for the 2015 season opener vs. the 49ers.

2016 Ranks 12th in the NFL with 78.0 receiving yards per game...Secured 2 receptions for 18 yards and 2 1st downs at Philadelphia (10/23)...Inactive (groin) vs. Houston (10/9)... Gained 47 yards on 5 receptions, including 3 for 1st downs, vs. NY Giants (10/3)...Netted 40 yards on 4 receptions at Carolina (9/25)...Registered an NFL-high 182 receiving yards on 9 catches (both career highs), including a career-long 46-yarder and 1 TD, vs. Green Bay (9/18)...Posted game highs with 7 receptions

and 103 yards, 5th most among NFC wideouts in Week 1, at Tennessee (9/11)...3rd Vikings WR with back-to-back 100-yard receiving games in Weeks 1 and 2 (1st since Cris Carter in 1997) and 2nd-most receiving yards by a Vikings WR after Weeks 1 and 2 in franchise history (Gene Washington, 324 in 1969).

**2015** Became 1st Vikings rookie to lead the team in receptions en route to All-Rookie honors from the PFWA...Ranked 3rd in team history in rookie receptions with 52 and 5th in rookie receiving yards with 720...Became 1st Vikings rookie WR since Randy Moss in 1998 to post consecutive 100-yard games- 129 vs. Kansas City (10/18) and 108 at Detroit (10/25)...Caught 1st career TD pass on a diving 36-yarder from Teddy Bridgewater at Detroit (10/25), earning Pepsi Rookie of the Week honors for the game...Had season-best 2 TD catches vs. Chicago (12/20)... Had 6 catches for 87 yards in his NFL debut at eventual Super Bowl 50 champion Denver, tying a Vikings record for most catches by a player in his debut game and ranking 3rd in club history for most yards receiving in a debut...Joined fellow rookie classmates OT T.J. Clemmings, LB Edmond Robinson, LB Eric Kendricks, CB Trae Waynes and S Anthony Harris to tie a Vikings record with 6 rookies starting a game when they all opened the Thursday Night Football matchup at Arizona (12/10)...His season-long 40-yard TD catch with 1:49 left in game at Chicago (11/1) tied the game 20-20 and set the stage for K Blair Walsh to win the game with a FG as time expired... His 720 receiving yards and 13 catches of 20+ yards on the season ranked 2nd among NFL rookies behind Oakland's Amari Cooper...Caught a pass in every game he played...Helped team to NFC North title and Wild Card playoff berth.

**COLLEGE** Started 24 of his 28 career games at Maryland... Ended college career with 150 receptions, 2,227 yards and 14 TDs in 28 games...Had 62 receptions for 792 yards and 5 TDs as a junior, his final year at Maryland...Named 2nd-Team All-Big Ten by the league's coaches in 2014...Caught 10 passes totaling 138 yards in the Foster Farms Bowl vs. Stanford (12/30/14)...Led the team in receptions his freshman and junior seasons and had his sophomore campaign cut short due to injury...Had 1,896 all-purpose yards his freshman season, 2nd most in school history.

PREP One of the top recruits in the nation and a consensus 5-star recruit at Good Counsel HS in Gaithersburg, MD...Decided to stay in his home state of Maryland after considering offers from Florida, USC and Auburn...Selected 2012 U.S. Army All-American...Named 1st-Team All-State and runner-up Gatorade Maryland Player of the Year as a junior.

#### DIGG THIS

Entering Week 8, Stefon Diggs ranks 12th in the NFL in receiving yards per game (78.0). The 2nd-year standout became just the 3rd wideout in franchise history to tally back-to-back 100-yard receiving games in Weeks 1 and 2 (1st since Cris Carter in 1997).

<b>BACK-TO-BACK 100-YARD RECEIVING GAMES IN</b>	WEEKS 1 AND 2 / VIKING
PLAYER, SEASON	RECEIVING YARDS
Gene Washington, 1969	152, 172
Cris Carter, 1997	121, 107
Stefon Diggs, 2016	103, 182

Only 1 player in team history totaled more receiving yards after the 1st 2 weeks of the season than Diggs.

RECEIVING YARDS	<b>AFTER 2 GAMES</b>	/ VIKINGS	
			_

RK	PLAYER, SEASON	RECEIVING YARDS
1	Gene Washington, 1969	324
2	Stefon Diggs, 2016	
3	Sammy White, 1981	232

In Week 2, Diggs chased the single-game record for most receiving yards against the Packers by a Vikings WR, helping elevate Minnesota to victory in the 1st-ever game at U.S. Bank Stadium.

#### RECEIVING YARDS AGAINST GREEN BAY / VIKINGS

	/					
RK	PLAYER, DATE RECEIVING YARDS					
1	Randy Moss, 10/5/1998190					
2	Stefon Diggs, 9/18/2016182					
3	Randy Moss, 11/22/1998153					

#### **GETTIN' DIGGY WITH IT**

Stefon Diggs made an impact on the Vikings passing game and became the 1st rookie in club history to lead the team in receptions, and his 52 catches are the 3rd most by a Vikings rookie in team history. He ranked 2nd in the NFL among rookie WRs with 720 yards receiving, despite only playing 13 games, and earned All-Rookie accolades.

#### RECEPTIONS BY VIKINGS ROOKIES

RECEI HORS DI VIRINGS ROORIES	
PLAYER, SEASON	RECEPTIONS
Randy Moss, 1998	69
Percy Harvin, 2009	60
Stefon Diggs, 2015	52

#### 100+ YARD RECEIVING GAMES BY VIKINGS ROOKIES


100 · TAKD KECEIVING GAPIES DI VIKINGS KOOKIES	
PLAYER, SEASON100-	+ GAMES
Randy Moss, 1998	4
Sammy White, 1976	
Hassan Jones, 1986	3
Stefon Diggs, 2015	
Paul Flatley, 1963	
Day Doage 1963	

#### RECEIVING YARDS BY 2015 NEI ROOKIES

RECEIVING PARES DI 2015 HI E ROOKIES					
PLAYER	GMS/YARDS/AVG/REC				
Amari Cooper, Oakland	16/1,070/14.9/72				
Stofon Diggs Minnosota	12/720/12 0/52				

#### RECEPTIONS OF 20+ YARDS BY 2015 NFL ROOKIES

PLAYER20+ CATCHES	S/TOTAL CATCHES
Amari Cooper, Oakland	16/72
Stefon Diggs, Minnesota	13/52



RECEIVING					RUSHING						
Year GP/GS	No.	Yds.	Avg.	Lg	TD	No.	Yds.	Avg.	Lg	TD	
2015 (Min)13/9	52	720	13.8	40t	4	3	13	4.3	10	0	
Playoffs 1/1	4	26	6.5	9	0	1	6	6.0	6	0	
2016 (Min)5/5	27	390	14.4	46	1	2	-2	-1.0	-1	0	
Total18/14	79	1110	14.1	46	5	5	11	2.2	10	0	
Playoffs 1/1	4	26	6.5	9	0	1	6	6.0	6	0	

## SINGLE-GAME CAREER HIGHS

Receptions	9 vs. Green Bay, 9/18/16
Receiving Yards	182 vs. Green Bay, 9/18/16
Long reception	46 vs. Green Bay, 9/18/16
TD Receptions	2 vs. Chicago, 12/20/15
Rushing Attempts	1 5x, last vs. NY Giants, 10/3/16
Rushing Yards	10 at Oakland, 11/15/15
Long Rush	10 at Oakland, 11/15/15

DIGGS' TOUCHDOWNS GAME (*playoffs)	PLAY
	36 pass from T. Bridgewater
at Chicago, 11/1/15	40 pass from T. Bridgewater
vs. Chicago, 12/20/15	15, 33 pass from T. Bridgewater
vs. Green Bay, 9/18/16	25 pass from S. Bradford
Total	5 (5 receiving)

		-,							
	ECEIVING					RUSHING			
2015 MINNESOTA No.	Yards	Avg.	Long	TD	Att.	Yards	Avg.	Long	TD
9/14 @ San Francisco	IN	ACTIVE							
9/20 Detroit	IN	ACTIVE							
9/27 San Diego	IN	ACTIVE							
10/4 at Denver6	87	14.5	25	0	0	0	0.0	0	0
10/18 Kansas City*7	129	18.4	31	0	0	0	0.0	0	0
10/25@ Detroit*6	108	18.0	36t	1	1	9	9.0	9	0
11/1@ Chicago*6	95	15.8	40t	1	0	0	0.0	0	0
11/83	42	14.0	30	0	0	0	0.0	0	0
11/15 @ Oakland*2	46	23.0	37	0	1	10	10.0	10	0
11/226	66	11.0	17	0	0	0	0.0	0	0
11/29 @ Atlanta* 4	31	7.8	16	0	0	0	0.0	0	0
12/62	22	11.0	14	0	1	-6	-6.0	-6	0
12/10 @ Arizona*2	12	6.0	7	0	0	0	0.0	0	0
12/20 Chicago3	55	18.3	33t	2	0	0	0.0	0	0
12/27 NY Giants 4	19	4.8	10	0	0	0	0.0	0	0
1/3/16 @ Green Bay*1	8	8.0	8	0	0	0	0.0	0	0
Totals GP/GS: 13/9 52	720	13.8	40t	4	3	13	4.3	10	0
PLAYOFFS									
1/10/16 Seattle* 4	26	6.5	9	0	1	6	6.0	6	0
	RECEIVING					RUSHING			
2016No.	Yards	Avg.	Long	TD	Att.	Yards	Avg.	Long	TD
9/11 @ Tennessee* 7	103	14.7	33	0	1	-1	-1.0	-1	0
9/18 vs. Green Bay*9	182	20.2	46	1	0	0	0.0	0	0
9/25 @ Carolina* 4	40	10.0	16	0	0	0	0.0	0	0
10/3 vs. NY Giants*5	47	9.4	21	0	1	-1	-1.0	-1	0
10/9 vs. Houston	IN	ACTIVE							
10/23 @ Philadelphia*2	18	9.0	14	0	0	0	0.0	0	0
10/31 @ Chicago									
11/6 vs. Detroit									
11/13 @ Washington									
11/20 vs. Arizona									
11/24 @ Detroit									
12/1vs. Dallas									
12/11 @ Jacksonville									
12/18 vs. Indianapolis									
12/24 @ Green Bay									
1/1/17 vs. Chicago									
Totals GP/GS: 5/579	1110	14.1	46	5	5	11	2.2	10	0
				-	-				



## B.J. DuBOSE #90

**POSITION:** DEFENSIVE END **HEIGHT/WEIGHT:** 6-4/284

**DOB**: 1-19-92

HOMETOWN: OAKLAND PARK, FL

COLLEGE: LOUISVILLE
ACQUIRED: D6b (#193) '15
NFL SEASON: 1
VIKINGS SEASON: 1

2016 GP/GS

Career GP/GS 0/0 Playoffs GP/GS

- Signed from Vikings practice squad to 53-man roster for Wild Card Playoff game vs. Seattle (1/10/16).
- College teammates at Louisville with Teddy Bridgewater and played youth football with him in Miami, suiting up for the South Florida Express in 7-on-7 league.

**OFF THE FIELD** Graduated in the fall of 2014 with a communications degree...Played TE and LB on the same 7-on-7 team, South Florida Express, as college and current teammate QB Teddy Bridgewater.

PRO Placed on injured reserve in spring 2016 after suffering injury in OTA practice...Made move to 53-man roster for week of Wild Card Playoff game vs. Seattle as a rookie...Spent entire regular season of rookie campaign on Vikings practice squad... Selected in the 6th round (#193 overall) in the 2015 NFL Draft... Was the 2nd of 2 DEs drafted by the Vikings in 2015.

2016 Was waived/injured on 5/31.

**2015** Signed from Vikings practice squad to the 53-man roster for the Wild Card Playoff game vs. Seattle (1/10/16) and was active for the game but did not play...Spent entire regular season on the club's practice squad...Competed in preseason and throughout training camp for a roster spot before being waived on 9/5 in final roster cuts and signed to practice squad on 9/6.

**COLLEGE** Appeared in 44 games at Louisville, making 20 starts...Was a member of the same recruiting class as Teddy Bridgewater and also played on the same 7-on-7 team, South Florida Express...Had a career year as a senior earning Honorable Mention All-ACC honors and starting all 13 games totaling 41 tackles, 4.0 sacks and 7.5 TFLs, all career bests.... Totaled 94 tackles, 7.5 sacks and 15.5 TFLs in his 4-year career... Started his 1st career game as a freshman at Cincinnati.

PREP Was named the Fort Lauderdale Sun-Sentinel Broward County Defensive Player of the Year in 2010 at Northeast High... As a senior, led school to its best record in nearly 30 years, finishing 9-4 and reaching the 6A Regional final.



## **NICK EASTON #62**

HEIGHT/WEIGHT: 6-3/303 DOB: 6-16-92 HOMETOWN: LENDIR, N.C.

POSITION: CENTER

COLLEGE: HARVARD ACQUIRED: T (SF) '15 NFL SEASON: 2 VIKINGS SEASON: 2

2016 GP/GS

Career GP/GS 0/0 Playoffs GP/GS

- 0/0 0/0 0/0

   Joined Vikings in a trade from San Francisco in October 2015.
- · Part of Harvard's undefeated season as a senior.

OFF THE FIELD Majored in economics...Joins former Vikings standout C Matt Birk as former Harvard players to suit up at center for the Vikings.. Teammates in San Francisco with fellow lineman Alex Boone and played for 49ers when current Vikings offensive line coach Tony Sparano was tutoring the Niners TFS.

PRO Made his NFL debut, blocking on Matt Asiata's 1-yard TD run, vs. Houston (10/9/16)...Joined Vikings from San Francisco in trade during 2015 bye week...Inactive for each game with Vikings in 2015...Was traded 2 times during his rookie campaign, sent from Baltimore to San Francisco on 9/5/15 and from San Francisco to Minnesota on 10/6/15...Originally signed as a rookie free agent by Baltimore on 5/8/15.

2016 Competed on 13 offensive snaps in his NFL debut, including a 1-yard TD run by Matt Asiata, vs. Houston (10/9)...Inactive

at Philadelphia (10/23), vs. NY Giants (10/3), at Carolina (9/25), vs. Green Bay (9/18) and at Tennessee (9/11).

**2015** Spent final 12 regular season games and the Wild Card playoff week with Vikings on the 53-man roster but was inactive for each game...Joined Vikings in trade on 10/6...Was active for 49ers for a pair of games but did not see game action... Active for 1st career game as a member of 49ers at Arizona (9/27), but did not play...Active but did not play vs. Green Bay (10/4)...Traded to San Francisco from Baltimore on 9/5...Joined Ravens as a rookie free agent following the 2015 NFL Draft where he competed in training camp and preseason.

**COLLEGE** Part of lvy League championship at Harvard as a senior, posting an undfeated record...Honored as a 3rd-Team AP FCS All-American as a senior...Earned 1st-Team All-lvy as a junior and senior...Started all 10 games as a senior in 2014.

PREP Was named All-State as a senior in football at Hibriten HS in Lenoir, NC...Team captain as a senior...Helped football squad to 1st-ever undefeated season as a senior...All-Conference and All-County as a junior and senior in football... Standout in discus, earning conference and county titles.



## **RHETT ELLISON #85**

POSITION: TIGHT END
HEIGHT/WEIGHT: 6-5/250
DOB: 10-3-88
HOMETOWN: PORTOLA VALLEY, CA

COLLEGE: SOUTHERN CALIFORNIA ACQUIRED: D4b (#128) '12 NFL SEASON: 5 VIKINGS SFASON: 5

2016 GP/GS 5/2 Career GP/GS 63/37 Playoffs GP/GS 1/0

- Father, Riki, was a 3-time Super Bowl champ and 10-year LB with San Francisco (1983-89) and the LA Raiders (1990-92).
- Spent 3 years in his father's homeland, attending school and playing rugby and cricket in Christchurch, New Zealand, and returned for a visit with his father during the 2015 offseason.

**OFF THE FIELD** Married to Raina in spring 2016...Earned bachelor's degree in international relations in spring 2011 and master's degree in communication management in 2013 off-season...Father, Riki, was a USC standout at LB from 1978-82, helping the Trojans to the 1978 National Championship, and played for the Trojans when Vikings offensive coordinator Norv Turner served on coaching staff...Riki went on to a 10-year NFL career with San Francisco (1983-89) and LA Raiders (1990-92)... Sister, Wesley, played water polo at Michigan and continues to work in the UM athletic department...Father was the 1st New Zealander to play in the NFL, and Rhett lived in New Zealand from age 4-7...Returned to visit New Zealand and the famous All Blacks rugby team during the 2015 offseason...Has family ties to the Twin Cities and his mother grew up in Edina...Uncle, Dave Maley, played in the NHL.

PRO Recorded a career-long 41-yard reception from QB Teddy Bridgewater at Arizona (12/10/15)...Caught his 1st NFL TD on a 12-yard pass from Christian Ponder at Green Bay (11/24/13).

2016 Competed from scrimmage and on special teams at Philadelphia (10/23)...Inactive (knee) vs. Houston (10/9)... Started and secured 1 reception for 2 yards vs. NY Giants (10/3)...Started and posted an 18-yard reception at Carolina (9/25)...Subbed and competed on offense and special teams vs. Green Bay (9/18) and in the season opener at Tennessee (9/11).

2015 Valuable part of the Vikings running game as a blocker and capable receiver...Had season cut short by knee injury suffered at Green Bay (1/3/16) in regular season finale...Helped Vikings claim NFC North title with 11-5 mark, winning division crown in final game of the regular season at Green Bay, snapping the 4-season streak the Packers had held...Placed on injured reserve on 1/6/16 and missed Wild Card playoff game... Helped Adrian Peterson lead the NFL in rushing with 1,485 yards on the ground...Caught lone TD of season at Oakland (11/15) on an 11-yarder from Teddy Bridgewater...Helped pave way for Peterson to earn 1st-Team Associated Press All-Pro honors, a Pro Bowl berth and win FedEx Ground Player of the Year...Peterson broke the 100-yard mark in 7 games and cracked the 200-yard plateau at Oakland (11/15), for the 6th time in his career, to tie the NFL record with 0.1. Simpson.

2014 Had a breakout season in 2014 in his 1st year in Offensive Coordinator Norv Turner's system, setting career highs in receptions (19), receiving yards (208), long receptions (40) and starts (13)...Doubled his career receptions, receiving yards and TDs in his 3rd NFL season...Saw more time as a pass-catching TE after spending most of his opening 2 seasons as a blocker and special teams player...Caught a career-best 4 passes from rookie QB Teddy Bridgewater in the Vikings win vs. Washington (11/2), helping the offense also rush for 3 TDs...Caught his 2nd career TD on a 7-yard pass from Bridgewater when the Vikings visited Chicago (11/16)...Hauled in a career-high 47 receiving yards, along with a career-long 40-yard catch at Miami (12/21).

2013 Appeared in 11 games, starting 6 of them during his 2nd NFL season...Started the season opener at Detroit (9/8), serving as the lead blocker on Adrian Peterson's 78-yard TD run on the Vikings 1st play from scrimmage...Hauled in his 1st career TD on a 12-yard pass from Christian Ponder at Green Bay (11/24)...Had a season-best 2 catches at Cincinnati (12/22)...2 separate injuries held him out of 5 games throughout the course of the season...Spent time on special teams, recording 3 tackles on the season...Had 4 of his 5 receptions result in 1st downs for the Vikings.

2012 Started 7 games as a rookie, playing in all 16 regular season games and the Wild Card playoff at Green Bay...Regular on special teams units, ranked 3rd on team with 13 special teams tackles...Had season-best 2 catches with a long of 29 vs. Tennessee (10/7)...Hauled in 16-yard catch at Washington (10/14)...Played as an in-line TE and out of the backfield, paving the way for 2012 NFL MVP Adrian Peterson to rush for 2,097 yards, the 2nd-best season in NFL history...Started 1st career game at Detroit (9/30).

COLLEGE Started 31 career games...Versatile performer who saw time at TE and FB while excelling on special teams as swell...Was a full-time starter as a sophomore and junior before moving to FB as a senior...Started all 25 games over his final 2 seasons...Served as a team captain as a senior...Carnered 15t-Team All-Pac 12 honors as a special teamer as a senior in 2011...Earned Honorable Mention All-Pac 10 as a junior... Named USC's Co-Lifter of the Year as a junior and won team's Leadership Award...Scored final collegiate TD in final game as a Trojan against UCLA in 2011...Had career-high 45 yards receiving at Minnesota as a junior in 2010...Scored career-best 3 TDs in 2010, catching TDs against Hawaii, Arizona and UCLA...Scored 1st career TD against San Jose State in 2009.

**PREP** Standout TE and LB at St. Francis High in Mountain View, CA...Earned SuperPrep All-Far West and Prep Star All-West honors as a senior.

RECEIVING							
Year GP/GS	No.	Yds.	Avg.	Lg	TD	2 PT	STT
2012 (Min)16/7	7	65	9.3	29	0	0	13
Playoffs1/0	0	0	0.0	0	0	0	0
2013 (Min)11/6	5	61	12.2	17	1	0	3
2014 (Min) 16/13	19	208	10.9	40	1	1 (rec)	7
2015 (Min)15/9	11	124	11.3	41	1	0	2
2016 (Min)5/2	2	20	10.0	18	0	0	0
Total63/37	44	478	10.9	41	3	1	25
Playoffs 1/0	0	0	0.0	0	0	0	0

## SINGLE-GAME CAREER HIGHS

Receptions	4 vs. Washington, 11/2/14
Receiving Yards	47 at Miami, 12/21/14
Long Reception	41 at Arizona, 12/10/15
Receiving Touchdowns	1 3x, last at Oakland, 11/15/15
2-Point Conversion	1 vs. Atlanta, 9/28/14 (receiving)
Forced Fumble	1 vs. Arizona, 10/21/12
Special Teams Tackles	2 6x, last vs. St. Louis, 11/8/15

ELLISON'S TOUCHDOWNS	
Game	Play
@ Green Bay, 11/24/13	12 pass from C. Ponder
@ Chicago, 11/16/14	7 pass from T. Bridgewater
@ Oakland, 11/15/15	11 pass from T. Bridgewater
Total	3 (3 receiving)

## **50 GREATEST VIKINGS HONORED DURING VIKINGS 50TH SEASON**

The 50 Greatest Vikings were recognized as the pinnacle of a season-long celebration of the club's 50th season in 2010. The Vikings legends took part in a weekend of activities leading up to the regular season home finale vs. Chicago on 12/20/10.

50 GREATEST VIKINGS	
	SEASONS
PLAYER, POSITION	
Grady Alderman, T	
Jared Allen, DE	
Matt Birk, C	
Matt Blair, LB	
Bill Brown, RB	
Joey Browner, S	
Bobby Bryant, CB	
Anthony Carter, WR	
Cris Carter, WR	1990-200
Fred Cox, K	1963-77
Daunte Culpepper, QB	1999-2005
Chris Doleman, DE	1985-93, '99
Carl Eller, DE	
Chuck Foreman, RB	1973-79
John Gilliam, WR	1972-75
Bud Grant, Head Coach	1967-83, '85
Wally Hilgenberg, LB	1968-79
Steve Hutchinson, G	2006-1
Tim Irwin, T	1981-93
Steve Jordan, TE	1982-94
Tommy Kramer, QB	
Paul Krause, S	
Gary Larsen, DT	
Carl Lee, CB	
Jim Marshall, DT	
,	

Randall McDaniel, G	1988-99
Keith Millard, DT	1985-91
Randy Moss, WR	1998-2004, '10
Dave Osborn, RB	1965-75
Alan Page, DT	
Adrian Peterson, RB	2007-present
John Randle, DT	1990-2000
Ahmad Rashad, WR	1976-82
Ed Sharockman, CB	1962-72
Jeff Siemon, LB	1972-82
Robert Smith, RB	1993-2000
Scott Studwell, LB	1977-90
Doug Sutherland, DT	1971-81
Fran Tarkenton, QB	1961-66, '72-78
Henry Thomas, DT	1987-94
Mick Tingelhoff, C	
Stu Voigt, TE	1970-80
Gene Washington, WR	
Ed White, G	1969-77
Sammy White, WR	1976-86
Kevin Williams, DT	2003-13
Antoine Winfield, CB	2004-12
Roy Winston, LB	1962-76
Ron Yary, T	1968-81
Gary Zimmerman, T	1986-92





## **ANTONE EXUM, JR. #32**

POSITION: SAFETY
HEIGHT/WEIGHT: 6-0/219
DOB: 2-27-91
HOMETOWN: GLEN ALLEN, VA

COLLEGE: VIRGINIA TECH ACQUIRED: D6a (#182) '14 NFL SEASON: 3 VIKINGS SEASON: 3

 2016 GP/GS
 Career GP/GS
 Playoffs GP/GS

 IR
 27/2
 0/0

- · Active with Vikings breast cancer awareness causes.
- · Started 1st career game at Atlanta (11/29/15).

**OFF THE FIELD** Graduated with a degree in finance and is completing coursework for a 2nd degree in marketing...Mother, a breast cancer survivor, served as the Honorary Captain for the team's game vs. Detroit (10/12/14).

PRO Earned a pair of starts in 2015, opening games at Atlanta and vs. Seattle...Played in 12 games before going on injured reserve (12/18/15)...Saw time in 15 games in 2014, the 2nd most by a Vikings rookie behind DT Shamar Stephen, who played in every game...Saw time on defense in regular season opener win at St. Louis (9/7/14)...1st S drafted by the Vikings since Harrison Smith (29th overall in 2012)...Highest selection of the 3 DBs picked in the Vikings 2014 draft class.

2016 Placed on Injured Reserve on 8/31.

2015 Started 2 of the 12 games he played...Placed on injured reserve 12/8...Made 1st career start at Atlanta (11/29) and followed it a week later vs. Seattle (12/6)...Replaced injured Harrison Smith in 1st start and injured Andrew Sendejo in the 2nd...Notched career-high 9 tackles to lead the team at Atlanta, including 6 solo stops, a tackle for loss and recovered a fumble after LB Anthony Barr made a big play down the field to strip the Falcons ballcarrier and negate a big gain...Forced and recovered the fumble on same play vs. Seattle (12/6), stripping RB Thomas Rawls on the opening drive of the game.

**2014** Tied for 5th on team with 7 special teams tackles...Had 3 special teams tackles in the final 4 games of the season... Saw action in season opener at 5t. Louis (9/7)...Played in 1st home game vs. New England (9/14)...Had 1 special teams tackle vs. Detroit (10/12)...Inactive for game vs. Washington (11/2)...Notched season-high 2 special teams tackles vs. NY Jets (12/7)...Had tackle on defense at Detroit (12/14).

COLLEGE Started the final 30 games he appeared in, totaling 35 starts in 44 games played...Versatile player who saw time at multiple positions while at Virginia Tech, playing S and nickel in 2010, S and rover in 2011, CB in 2012 and S in 2013...Named 2nd-Team All-ACC and SI Honorable Mention All-American in 2012 after recording a career-high 5 INTs and 48 tackles...Named 2012 Russell Athletic Bowl MVP after snaring an INT in the win over Rutgers.

PREP Was an offensive standout at Deep Run HS in Glen Allen, VA, accounting for 2,357 yards and 30 TDs during his senior year...Excelled on both sides of the ball and was ranked the No. 33 Heltee prospect in the nation by Rivals...Named to PrepStar's All-Atlantic Region Team as a QB as well as a 1st-Team All-Metro selection as a defender by the Richmond Times-Dispatch.



Antone Exum, the son of a breast cancer survivor, helps raise awareness of the disease through the Crucial Catch campaign and the Vikings luncheon honoring women each October.

#### **EXUM'S NFL TOTALS**

	Tackles									Special	
Year GP/GS	Solo	Asst.	Total	Sacks	INTs	PBU	TFL	QВН	FF/FR	Teams	
2014 (Min)15/0	2	0	2	0.0	0	0	0.0	0	0/0	7	
2015 (Min)12/2	12	4	16	0.0	0	0	1.0	0	1/2	6	
2016 (Min)0/0 INJURED RESERVE											
Totals 27/2	14	4	18	00	0	0	1.0	0	1/2	13	

#### SINGLE-GAME CAREER HIGHS

Tackles	. 9	. at	Atlanta,	11/29/15	
Solo Tackles	6	. at	Atlanta,	11/29/15	
Forced Fumble	1	. vs.	Seattle,	12/6/15	
Fumble Recovery	1	. at	Atlanta,	11/29/15; vs. Seattle	, 12/6/15
Special Teams Tackles	2	٧s	NV lets	12 /7/14 · at ∩akland	11/15/15



## SHARRIF FLOYD #73

**POSITION:** DEFENSIVE TACKLE **HEIGHT/WEIGHT:** 6-3/311

**DOB:** 5-28-91

HOMETOWN: PHILADELPHIA, PA

COLLEGE: FLORIDA ACQUIRED: D1a (#23) '13 NFL SEASON: 4 VIKINGS SEASON: 4

**2016 GP/GS** Career GP/GS Playoffs GP/GS 1/0 44/24 1/1

 The 1st of 3 players drafted in the 1st round by the Vikings in 2013, only the 2nd time the Vikings have had 3 picks in the 1st round and 1st time by an NFL team since St. Louis in 2001.

OFF THE FIELD Visited and spoke to Gainesville elementary students while at Florida...Position coach at Florida was former NFL All-Pro DT Bryant Young...Majored in social and behavioral sciences...Switched jersey to #73 for the 2014 season, going back to his high school and college number after wearing #95 for his rookie NFL campaign...Visits St. Croix with teammate Linval Joseph, a native of the island, during offseason.

PRO Regular starter at DT and teamed with NT Linval Joseph to give the Vikings a tough interior tandem...Started 12 of the 13 games he played in regular season and started Wild Card Playoff game in 2015...Took over as a starter in 2nd season in 2014, making 11 starts in 14 appearances...Appeared in all 16 games during rookie season...Made 1st career start vs. Washington (11/7/15), finishing with 3 tackles...Selected #23 overall in 2013, the 3rd DT selected overall... Shared 1st NFL sack with Jared Allen during International Series game vs. Pittsburgh in London (9/29/13)...Was the 1st DT selected by the Vikings in the 1st round since 2003 when the club drafted Kevin Williams 9th overall...The 1st of 3 players drafted by the Vikings in the 1st round of 2013, marking only the 2nd time in team history the team had 3 picks in the 1st round and the 1st time for an NFL team since St. Louis did it in 2001... Was 1 of 8 Gators selected in the 2013 NEL Draft

**2016** Inactive at Philadelphia (10/23), vs. Houston (10/9), vs. NY Giants (10/3) and at Carolina (9/25) after undergoing knee surgery on 9/22...Inactive (knee) vs. Green Bay (9/18)...Part of a deep D-line rotation in the season opener at Tennessee (9/11).

2015 Helped Vikings defense climb from #25 in the NFL in rushing defense in 2014 to #17 in 2015...Part of defense that keyed Vikings 11-5 regular season mark that won the NFC North for the 1st time since 2009...Vikings ranked #13 in the NFL in total defense...Started 12 of the 13 games he played in and started Wild Card Playoff game vs. Seattle (1/10/16)....Missed 3

#### **FIRST ROUND FOCUS**

The Vikings feature 15 players who entered the NFL as a 1st-round draft choices, 11 of which were selected by the Vikings.

VIKINGS 1ST-ROUND TALENTS	
PLAYER, SCHOOL, POS., TEAM	SEASON, SELECTION
Terence Newman, Kansas State, CB, Dallas	2003, #5
Chad Greenway, Iowa, LB, Minnesota	2006, #17
Adrian Peterson, Oklahoma, RB, Minnesota	2007, #7
Jake Long, Michigan, T, Miami	2008, #1
Andre Smith, Auburn, T, Cincinnati	2009, #6
Sam Bradford, Oklahoma, QB, St. Louis	2010, #1
Matt Kalil, USC, T, Minnesota	2012, #4
Harrison Smith, Notre Dame, S, Minnesota	2012, #29
Sharrif Floyd, Florida, DT, MInnesota	2013, #23
Xavier Rhodes, Florida State, CB, Minnesota	2013, #25
Cordarrelle Patterson, Tennessee, WR, Minneson	ta2013, #29
Anthony Barr, UCLA, LB, Minnesota	2014, #9
Teddy Bridgewater, Louisville, QB, Minnesota	2014, #32
Trae Waynes, Michigan State, CB, MInnesota	2015, #11
Laquon Treadwell, Mississippi, WR, Minnesota .	2016, #23

straight games mid-season with knee injury...Notched seasonhigh 7 tackles in 3 different games...Posted 2.5 sacks on the season...Sacked Aaron Rodgers in regular season finale at Lambeau Field (1/3/16) en route to wrestling NFC North title away from Packers after 4-season hold on the crown.

2014 Served as a regular starter during his 2nd NFL season... Part of a defense that, under 1st year Head Coach Mike Zimmer, was the most improved in the NFL in 2014, allowing 7.1 fewer points per game than in 2013...Recorded career highs in tackles (55), sacks (4.5), TFLs (11), and QB pressures (43)...Set career highs in tackles (9) and solo tackles (5) in the Vikings OT victory at Tampa Bay (10/26)...Recorded his 1st sack of the season on Thursday Night Football at Green Bay (10/2)...Had 3 straight games with at least 0.5 sack (at Buffalo, at Tampa Bay, vs. Washington)...Sacked Panthers QB Cam Newton on the 1st series of the Vikings 31-13 victory over Carolina, 1 of his 4.5 sacks on the season...Missed 2 games with a knee injury (vs. Green Bay, 11/23; at Detroit, 12/14).

2013 Saw action in all 16 games, including 1 start, during his rookie season...Recorded the 1st sack of his career when he and lared Allen shared a sack on Pittsburgh's Ben Roethlisberger during the NFL International Series in London (9/29)...Notched 1st full sack vs. Carolina (10/13) when he wrapped up Panthers QB Cam Newton...Tipped a pass at the line of scrimmage vs. Cleveland (9/22) that resulted in an Erin Henderson INT, a turnover that resulted in a Viking score...Recorded a season-best 4 tackles at Baltimore (12/8)...Finished with 3 tackles in his 1st NFL start at Washington (11/7)...1 of 10 Vikings rookies to see action during the 2013 season.

COLLEGE Played in 37 career games, making 26 starts as a Gator...Declared for the NFL Draft following his junior season... Had 115 career tackles, 26.0 TFL, 4.5 sacks, a pass breakup, 3 blocked FGs and 1 FF...His 3 career kick/punt blocks is tied for 5th in school history...Appeared in and started all 13 games during the 2012 season and was named 1st-Team Defense AP All-SEC (DT), 1st-Team Defense Coaches' All-SEC (DL), Sporting News All-American, Phil Steele Postseason All-SEC 1st-Team (DL)...1st DL at Florida since 2001 to earn All-America honors... Recorded 46 tackles on the season and led the team with 13.0 TFL, added 1 forced fumble and 2 blocked kicks during his junior season...Recorded 5 tackles, including 2.0 sacks for a loss of 12 yards and blocked a field goal against his current Vikings teammate Teddy Bridgewater and Louisville in the Sugar Bowl... Started the final 11 games of the season at DE after being suspended for the 1st 2 games by the NCAA in 2011...Totaled 46 tackles, 6.5 TFL, 1.5 sacks, a pass breakup and a blocked kick during his sophomore campaign...Named to the 2010 Coaches' Freshman All-SEC Team...Had 23 tackles, 13 assisted and 10 solo, with 6.5 for loss in 2010...Was 1 of 7 true freshmen to make a start in 2010...Earned a starting spot and contributed 2 tackles, including 1 for loss, in the Gators' win over Penn State in the Outback Bowl.

PREP Was ranked the No. 1 DT by Scout.com and selected the Maxwell Football Club's National High School Player of the Year in 2009...Attended Philadelphia's George Washington High School...Garnered Public League Player of the Year accolades and was named to the All-City squad by the Daily News his senior year...Also named to the Daily News All-Decade Team as well as naming him the Public League Player of the Decade... Graduated with a 3.0 GPA.

#### Tarkles

YearGP/GS	Solo	Asst.	Total	Sacks	INTs	PBU	TFL	QBH	FF/FR
2013 (Min)16/1	17	12	29	2.5	0	4	7.5	7	0/0
2014 (Min)14/11	27	28	55	4.5	0	1	11.0	43	0/0
2015 (Min)13/12	21	16	37	2.5	0	1	7.0	20	0/0
2016 (Min)1/0	0	0	0	0.0	0	0	0.0	0	0/0
Totals44/24	65	56	121	9.5	0	6	25.5	70	0/0

#### SINGLE-GAME CAREER HIGHS

QB Pressures ..........6......at Buffalo, 10/19/14; vs. Washington, 11/2/14; vs. Chicago, 12/28/14

## **DOUBLE TROUBLE**

From 2013-15, Sharrif Floyd (9.5) and Tom Johnson (14) combined for 23.5 sacks, the 4th most by a pair of defensive tackles who entered the 2016 season the same NFC roster.

RK	TEAM	PLAYERS	SACKS
1	Tampa Bay	Gerald McCoy & Clinton McDonald	37.0
2	Los Angeles	Aaron Donald & Michael Brockers	30.5
3	Carolina	Kawann Short & Dwan Edwards	24.0
4	Minnesota	Tom Johnson & Sharrif Floyd	23.5

FLOYD'S SACKS		
GAME	QB	SACK
vs. Pittsburgh, 9/29/13	. Ben Roethlisberger	0.5
vs. Carolina, 10/13/13	. Cam Newton	1.0
vs. Chicago, 12/1/13	. Josh McCown	1.0
at Green Bay, 10/2/14	. Aaron Rodgers	1.0
@ Buffalo, 10/19/14	. Kyle Orton	1.0
@ Tampa Bay, 10/26/14	. Mike Glennon	1.0
vs. Washington, 11/2/14	. Robert Griffin III	0.5
vs. Carolina, 11/30/14	. Cam Newton	1.0
vs. San Diego, 9/27/15	. Philip Rivers	0.5
vs. Kansas City, 10/18/15	. Alex Smith	0.5
vs. Chicago, 12/20/15	. Jay Cutler	0.5
@ Green Bay, 1/3/16	. Aaron Rodgers	1.0
Total	_	9.5



## **ISAAC FRUECHTE #15**

POSITION: WIDE RECEIVER
HEIGHT/WEIGHT: 6-3/210
DOB: 3-7-91
HOMETOWN: CALEDONIA. MN

COLLEGE: MINNESOTA ACQUIRED: UDFA '15 NFL SEASON: 1 VIKINGS SEASON: 1

016 GP/GS	Career GP/GS	Playoffs GP/GS
PS	0/0	0/0

- Spent the entire 2015 season on the Vikings practice squad after signing as undrafted free agent after the 2015 NFL Draft.
- Played collegiately at University of Minnesota and Rochester Community College as well as high school in-state at Caledonia in rural SE Minnesota.

**OFF THE FIELD** Majored in recreation, parks and leisure...Has completed student-teaching duties and aspiries to a career in coaching and teaching after football...Avid outdoorsman, enjoys hunting and fishing in his free time along with golf...Father, Carl Fruechte, is state championship-winning high school coach at his alma mater, Caledonia HS...Has 2 sisters, 1 older and 1 younger, who competed collegiately in volleyball at Minnesota State, Mankato and Winnona State, respectively...The Vikings honored Caledonia High in spring 2016 for their state title in 2015 and consistent success as Minnesota High School Football Program of the Year with a special 2-day Town Takeover.

PRO Spent entire rookie season, regular season and playoffs, on Vikings practice squad...Joins CB Marcus Sherels (Rochester John Marshall), WR Adam Thielen (Detroit Lakes), TE Brian Leonhardt (Spring Lake Park), WR Terrell Sinkfield (Hopkins), OT Carter Bykowski (Eden Prairie) and C.J. Ham (Duluth Denfeld) as former Minnesota high school products on the Vikings roster...Shares hometown with Tennessee Titans DT Karl Klue, who played for Fruechte's father at Caledonia


HS...The Caledonia tandem faced each other in the final preseason game of 2015 with a large crowd from their hometown in Nashville.

**2016** Joined the Vikings practice squad on 9/27 after brief stint on Detroit's practice squad.

**2015** Spent season on Vikings practice squad...Caught 6 passes for 49 yards in preseason action for the Vikings... Competed in training camp and preseason for roster spot... Originally joined Vikings as a rookie free agent following Vikings rookie ramp.

**COLLEGE** Played 3 seasons at Minnesota after transferring from Rochester Community College following his freshman season...Started 18 of the 38 games he played for the Cophers...Reeled in 18 passes for 292 yards and a TD as a senior...Earned UM's Wide Receiver of the Year as a senior and n 2011 as a sophomore...Had career-best 105 yards receiving at Illinois as a senior and scored his lone TD of the year...Caught 2 TD passes as a sophomore, his 1st vs. New Hampshire and 2nd at lowa...Posted career-high 19 catches as sophomore in 2012 at Minnnesota...Had 805 yards and 9 TDs at RCC as a freshman.

PREP Standout on perennial state power Caledonia where he helped Warriors to the 2007 and 2008 state championships in Class 2A, 3 section titles, 3 titles in the 3 Rivers Conference... Named Honorable Mention Associated Press All-State as a junior and senior...Earned berth in state track and field meet 4 times during prep career.



## **BRANDON FUSCO #63**

POSITION: GUARD HEIGHT/WEIGHT: 6-4/306 DOB: 7-26-88

HOMETOWN: CRANBERRY TOWNSHIP. PA

COLLEGE: SLIPPERY ROCK ACQUIRED: D6c (#172) '11 NFL SEASON: 6 VIKINGS SEASON: 6

2016 GP/GS

Career GP/GS 59/56 Playoffs GP/GS 2/2

- The highest-drafted player from Slippery Rock in school history and 1st to be invited to Senior Bowl and Combine.
- High school teammates with Packers G/T Don Barclay at Seneca Valley High and remains close friends.
- Part of Vikings OL in 2012 that started all 16 games as a unit, paving the way for Adrian Peterson to earn NFL MVP honors and rush for 2,097 yards, the 2nd-best total in NFL history.

OFF THE FIELD Majored in safety and environmental management at SRU, earning degree in December 2010...Has a twin brother, Josh, who played rugby at Clarion University...High school honor roll student...Helped teach kids about outdoor activities and fishing at the annual Lake Minnetonka Crappie Contest in 2013, sponsored by Minnesota Bound TV...High school tearmmates with Packers G/T Don Barclay at Seneca Valley High and remains close friends...Had his jersey #74 retired at Slippery Rock in Spring 2016 and was inducted into SRU Athletics Hall of Fame.

PRO Moved from RG to LG for 2015 and started every game for the NFC North champions...Helped Adrian Peterson lead the NFL in rushing for the 3rd time in Peterson's career in 2015... Signed a contract extension with the Vikings prior to the 2014 opener...Started the opening 3 games of the 2014 season before being placed on injured reserve with pectoral injury suffered at New Orleans (9/21/14)...Started all 15 games he appeared in during 2013, missing only the game vs. Philadelphia (12/15/13) due to a knee injury...Helped the Vikings rush for an NFL-best 23 TDs during 2013...Started all 16 games and Wild Card playoff game in 2012 at RG...Helped Peterson lead the NFL in rushing for the 2nd time in his career, the only Vikings player who has led the League in rushing...Saw time in 3 games during rookie season...Spent 13 weeks of his rookie season as an inactive player or did not play as he learned the NFL game...Became the 5th overall player and the highest-drafted player selected from Slippery Rock at #172 overall...Was the 1st SRU player to earn invites to the Senior Bowl and to the Scouting Combine.

**2016** Started at RG at Philadelphia (10/23)...Started at RG and played 8 offensive snaps before leaving the game in the 1st quarter with a concussion...Started at RG for an 0-line that helped total 104 rushing yards and did not allow a sack vs. NY Giants (10/3)...Started at RG at Carolina (9/26) and vs. Green Bay (9/18)...Started at RG for an offensive line that did not permit a sack at Tennessee (9/11).

**2015** Moved from RG to LG and started every game, helping Adrian Peterson lead the NFL in rushing for the 3rd time in his career and for the 2nd time with Fusco in the starting lineup... The Vikings line started every game as a unit for the NFC North champions, the only line in the NFL to do so in 2015...Part of an offensive line that paved the way for the #4-ranked rushing attack...Peterson amassed 1,485 yards and 11 TDs en route to 1st-Team All-Pro honors, a Pro Bowl berth and winning the FedEx Ground Player of the Year...Peterson broke the 100-yard mark 7 times on the season and had a season-best 203 yards at Oakland (11/15), matching the NFL record with 0.J. Simpson for most career 200-yard games.

**2014** Started the 1st 3 games of the season before suffering a season-ending injury at New Orleans (9/21)...Placed on injured

reserve on 9/24.. Signed a contract extension just prior to the beginning of the season... Part of an OL unit that didn't allow a sack in the 1st game of the season at 5t. Louis (9/7), just 1 of 5 teams to do so... Aided the Vikings rushing attack as they went for 186 rushing yards on the day... Protected rookie QB Teddy Bridgewater in his 1st appearance, at New Orleans (9/21), before suffering an injury that sidelined him for the season.

**2013** Made 15 starts during his 2nd season as a full-time starter at RG...Part of an offensive line that helped the Vikings finish 8th in the NFL in total rushing yards (2,081) and 1st in rushing TDs (23)...Helped pave the way for Adrian Peterson's 79-yard TD run on the Vikings 1st offensive play of the season vs. Detroit (9/8)...Helped the team set a season-high 232 total rushing yards in a tie at Green Bay (11/24)...Blocked for Adrian Peterson's season-best 211 rushing yards on a career-high 35 carries vs. Chicago (12/1)...In the final game of the season and at Mall of America Field at HHH Metrodome vs. Detroit (12/29) helped Matt Asiata to rush for a career-high 115 yards.

2012 Stepped into starting lineup at RG in his 2nd season... Part of Vikings offensive line that started all 16 games and the Wild Card playoff game as a unit...Started 1st career game in season opener vs. Jacksonville (9/9)...Helped Peterson bounce back from severe knee injury to rush for 2,097 yards, the 2nd-best single-season performance in NFL history, en route to earning NFL MVP honors...Peterson matched his own team record with 10 games of 100+ yards on the season.

2011 Saw action in 3 games...Made NFL debut vs. Green Bay (10/23), getting time at RG in place of injured Anthony Herrera...Helped Adrian Peterson rush for season-high 175 yards in Packers game...Played at RG at Washington (12/24).

COLLEGE Ended career as one of the most decorated players in Slippery Rock history...Recognized by SRU in a 2016 ceremony in which his jersey number (74) was retired, just the 3rd such honor in program history...1st player in SRU history to be invited to NFL Scouting Combine and play in the Senior Bowl... Winner of the Gene Upshaw Award (top Division II offensive lineman) and the Division II Rimington Award (top centers in college football)...Earned All-America honors as a senior from AFCA, Daktronics and earned a spot on Associated Press Little All-America team honor non-Division I players...Named All-Pennsylvania State Athletic Conference - Western Division as a sophomore, junior and senior...Named Offensive MVP as a junior...Moved from OT to C during spring practice of his redshirt freshman season...Redshirted in 2006.

PREP Standout OT at Seneca Valley High in Harmony, PA... Named to All-WPIAL Class AAA-1 team as a senior and was honorable mention Quad North All-Star as a junior...High school teammate of Green Bay Packers offensive lineman Don Barclay.

FUSCO'S CAREER GAMES/STARTS	
Year	GP/GS
2011 (Min)	3/0
2012 (Min)	16/16
Playoffs	1/1
2013 (Min)	15/15
2014 (Min)	3/3
2015 (Min)	16/16
Playoffs	1/1
2016 (Min)	6/6
Totals	59/58
Playoffs	2/2



## **CHAD GREENWAY #52**

POSITION: LINEBACKER
HEIGHT/WEIGHT: 6-3/237
DOB: 1-12-83
HOMETOWN: MT. VERNON, S.D.

COLLEGE: 10WA
ACQUIRED: D1 (#17) '06
NFL SEASON: 11
VIKINGS SEASON: 11

2016 GP/GS 6/3 146/138

Playoffs GP/GS 5/5

- · Ranks 4th in team history with 1,301 career tackles.
- Honored as 2015 Byron "Whizzer" White Award winner by NFL Players Association and named Vikings Community Man of the Year in 2011, 2014 and 2015.
- Vikings Defensive MVP in 2010, 2012 and 2013.

OFF THE FIELD Recognized as 2015 Vikings Community Man of the Year for his generosity and charity in the Twin Cities and his home state of South Dakota, his 3rd time earning the honor...Has donated several "Chad's Lockers" to hospitals throughout the Upper Midwest, giving patients and their families a resource to find games and books...Works through his Lead The Way Foundation to enhance education and health opportunities for children...Honing his business accumen by partnering with locally owned Aspire Beverage company, joining the company in winter 2016...Raised on a farm in South Dakota and still involved in farming today, he has been active with the ANF- America Needs Farmers- efforts that have been re-kindled with the lowa football program and lowa Farm Bureau in recent years...Named 2015 Byron "Whizzer" White Award winner from the NFLPA, the honor given by the players association, for his work in the community...Donated funds to build a new track at his alma mater, Mt. Vernon High School... Made generous donation of \$100,000 to Sanford Hospital in Sioux Falls, SD in spring 2008 to help children's cancer patients and families...Recognized by teammates as the 2007 winner of the Ed Block Courage Award for his dedication and effort coming back from season-ending knee injury as a rookie... Graduated with a degree in communication studies from lowa... Married in July 2006 to Jennifer Capista, a former track and field athlete at Iowa...Couple has daughters Maddyn, Beckett and Blakely...Joins his wife in hosting the annual Greenway Gridiron Gallop 5K fun run on Father's Day...Grew up on a hog and crop farm in Mount Vernon, SD, which has a population under 400... Played 9-man football in high school...Had his high school jersey, #8, retired in a winter 2009 event at Mt. Vernon High.

HONORS 2012 Associated Press 2nd Team All-Pro...Earned Pro Bowl berths in 2011 and 2012...Named by NFLPA as the

2015 recipient of the Byron "Whizzer" White Award for his efforts off the field...Recognized as 2012 Korey Stringer Good Guy Award winner...Selected as 2011, 2014 and 2015 Vikings Community Man of the Year...Named Vikings Defensive MVP in 2010, 2012 and 2013 by teammates...NFC Defensive Player of the Week at Detroit (9/20/09)...Voted by Vikings teammates as the Ed Block Courage Award winner in 2007.

PRO Ranks 4th in Vikings history with 1,301 career defensive tackles (not including special teams), trailing only Scott Studwell (1,928), Matt Blair (1,404) and Jeff Siemon (1,375)... Ranks 4th in team history for starts by a LB with 138, trailing only Studwell (160), Roy Winston (160) and Siemon (149)...Has 203 career yards on INT returns, 2nd most by a Vikings LB in team history, trailing only Rip Hawkins (232)...Ranks 3rd in team history by a LB with 18.0 career sacks, trailing Blair (23) and Ed McDaniel (20.5)...Earned consecutive Pro Bowl berths in 2011 and 2012, the 1st Vikings LB to achieve the feat since Scott Studwell in 1987-88...Voted by teammates as Defensive MVP in 2010, 2012 and 2013...Led Vikings in tackles in 2008-2013 and ranked 2nd in 2007...Posted career-best 191 tackles in 2012... Tied Scott Studwell for the Vikings franchise record by leading the team in tackles for 6 straight seasons (2008-13)...Set a career high with 22 tackles vs. Oakland (11/20/11), the 2nd-most in Vikings history behind Studwell's 24 at Detroit in 1985... Since spending his rookie season on injured reserve with a preseason knee injury, he played in 115 consecutive games before missing his 1st action in 8 seasons vs. Atlanta (9/28/14)...Has started 136 of the 142 career games he has played and all 5 playoff contests...From 2007-13, his 11 FRs ranks tied for 2nd in the NFL...Notched 6 takeaways in each 2007 and 2009... Named NFC Defensive Player of the Week for game at Detroit (9/20/09) when he had 3 takeaways (2 INT, 1 FR) and recovered an onside kick...Tied for NFL lead with 4 FRs in 2007 and tied for 2nd in 2009 with 3...Scored 1st career TD on a 37-yard INT return at NY Giants (11/25/07), part of a record-setting day against Giants as the Vikings returned 3 INTs for TDs...Helped Vikings tie team record with 6 INT-return TDs in 2007, matching the mark of the 1992 team...Helped Vikings rank #1 in the NFL against the run in 2007 and 2008...Is the only lowa LB ever selected in the 1st round of the NFL Draft...Selected #17 overall in the 2006 NFL Draft and was the 3rd LB taken, behind only A.J. Hawk (#5) and Ernie Sims (#9).



Chad Greenway, the Vikings Community Man of the Year 3 times during his career and the 2015 NFLPA Whizzer White Award winner, has made an impact in the community in a variety of ways. One of his favorites is his annual Greenway Gridiron 5k on Father's Day.

**2016** Posted 4 tackles (3 solo) at Philadelphia (10/23)... Tallied 2 solo stops vs. Houston (10/9)...Notched 3 tackles (2 solo) at Carolina (9/25)...Recorded 3 tackles (1 solo), including 1 TFL, vs. Green Bay (9/18)...Started his 141st-career game at Tennessee (9/11).

2015 Helped Vikings rank #13 in total defense in NFL en route to winning the NFC North title for the 1st time since 2009... Started in Wild Card Playoff game vs. Seattle (1/10/16), his 5th career playoff game and start...Earned Vikings Community Man of the Year for the 2nd straight season and for the 3rd time in his career...Notched the longest INT-return TD of his career, a 91-yarder, vs. San Diego (9/27), the 5th-longest INT return in Vikings history and the 6th-longest by a LB in NFL history... Made 1st career start at MLB at Oakland (11/15), filling in for injured rookie Eric Kendricks.

2014 Helped lead the most-improved defense in the NFL as the most experienced player on the defensive side of the ball... Was 1 of 3 returning starters on the Vikings defense in 2014, joining DE Brian Robison and S Harrison Smith...Sat out his 1st game (vs. Atlanta, 9/28) since the 2007 season with a rib injury, missing 4 total on the season...Despite playing in just 12 games, finished 2nd on the team with 115 (78 solo)...Recorded lone sack of the season vs. Washington (11/2), tying him for 4th in franchise history among Vikings LBs with 15.5 sacks in his career...Forced the 10th career fumble of his career at Buffalo (10/19)...Recorded 10+ tackles 7 times during the season, including a season-high 15 at Chicago (11/16)...Missed the final game of the season with a knee injury after suffering an injury the week before at Miami (12/21).

2013 Played in all 16 games for the 6th consecutive season... Led the team in tackles (167) for the 6th straight season, tying former LB Scott Studwell's franchise record...Was voted by teammates as Vikings Defensive MVP for the 2nd-consecutive season and 3rd time overall...Appeared in his 100th career game when the Vikings faced the Steelers in the NFL International Series in London (9/29)...The 7th Vikings player to record 1,000 career tackles when he tallied 7 at Dallas (11/3).

2012 Named Associated Press 2nd-Team All-Pro...Earned 2nd straight Pro Bowl berth...Selected by teammates as Vikings Defensive MVP...Helped key Vikings defensive effort that jumped from #21 overall to #16 in total defense...Led team with a career-best 191 tackles...Posted 10+ tackles in 11 games in regular season...Led team with 14 tackles in Wild Card Playoff game at Green Bay (1/5/13)...Had career-high 2.0 sacks in win San Francisco (9/23), catching Alex Smith twice.

2011 Selected to Pro Bowl for the 1st time in his career...Led team with a then-career-best 174 tackles...Shattered his previous career-high tackles of 150 set in 2008...Set career-high and notched 2nd-best mark in team history with 22-tackle day vs. Oakland (11/20)...Notched 10+ tackles in 9 games.

#### **PICKIN' AND GRINNIN'**

Chad Greenway owns 10 career INTs, tied for 7th in Vikings history by a LB and ranks 3rd among LBs with 18.0 sacks.

## VIKINGS CAREER SACKS BY LINEBACKERS

PLAYER	SACKS
Matt Blair	23.0
Ed McDaniel	20.5
Chad Greenway	18.0
•	

## VIKINGS CAREER INTERCEPTIONS BY LINEBACKERS

PLAYER	INTs
Matt Blair	16
Lonnie Warwick	12
Roy Winston	12
Rip Hawkins	12
Scott Studwell	11
Jeff Siemon	11
Jack Del Rio	10
Chad Greenway	10

2010 Recognized by teammates as Vikings Defensive MVP... Helped Vikings defense rank in NFL's top-10 for 3rd straight season...Led team in tackles for 3rd straight season with 149, just shy of his career-best 150...Notched 10+ tackles in 6 games during the season...Notched a sack vs. Arizona (11/7)... Recovered a Lions fumble on punt coverage vs. Detroit (9/26) that led to a Vikings TD...Posted 14 tackles vs. Detroit.

2009 Led team in tackles for 2nd straight season...Posted team-high 6 takeaways (3 INTs, 3 FRs) which was tops for NFL LBs...Only the 3rd Vikings LB to have a 3-takeaway game at Detroit (9/20) with 2 INTs and a FR, returning an INT 36 yards for his season long...Earned 1st career NFC Defensive Player of the Week honor at Detroit...Key part of the Vikings defense that finished ranked #\$ in the NFL for total defense for the 2nd straight year...Led team in tackles during NFC Championship game with 9...Posted 1st career playoff sack vs. Dallas in Divisional Playoff game against Tony Romo.

2008 Led the team in tackles with 150 and posted the 4thbest total by a Vikings LB in team history with 5.5 sacks...Key part of the Vikings ranking #1 in the NFL against the run for the 3rd straight season...Helped Vikings rank #6 in the NFL in total defense, the highest rank since 1994...Had sacks in 3 straight games...Had 10+ tackles in 6 games...Led team with 10 tackles in Wild Card playoff game vs. Philadelphia (1/4/09).

2007 Bounced back from knee injury that cost him his rookie year to lead the team in takeaways with 6...Led the team with 4 FFs and finished 2nd in tackles with 130...Part of record-setting defensive effort that matched the Vikings record with 6 INT-return TDs and posted team-best 3 INT-return TDs in a game at NV Giants (11/25), joining Darren Sharper and Dwight Smith scoring on returns...The 3 INT-return TDs tied for the 2nd-most in an NFL game...Scored 1st career TD on a 37-yard INT return at NY Giants (11/25) off Eli Manning, his 2nd straight week with an INT after picking Daunte Culpepper the week before.

**2006** Suffered torn ACL in left knee on kickoff coverage in the preseason opener vs. Oakland (8/14)...Placed on injured reserve on 8/17, ending his rookie season.

## **TOPS IN STOPS**

Chad Greenway continues to make a mark on the Vikings record book with his prolific performances, ranking 4th in franchise history in career tackles.

# VIKINGS CAREER TACKLES PLAYER, GAMES .....

Scott Studwell. 202
Matt Blair, 160
Jeff Siemon, 156
Chad Greenway, 1461,301
Alan Page, 160
TACKLES BY A VIKING IN A GAME
PLAYER, GAME TACKLES
Scott Studwell, at Detroit (11/17/85)
Chad Greenway, vs. Oakland (11/20/11)
Scott Studwell, at Pittsburgh (9/24/89)21
Ed McDaniel, at Green Bay (9/4/94)21
EU MCDalliel, at Green Bay (5/4/54)21
CONSECUTIVE SEASONS LEADING VIKINGS IN TACKLES
PLAYER, SEASONSCONSECUTIVE SEASONS
Scott Studwell, 1980-856
Chad Greenway, 2008-13 6
CAREER GAMES STARTED BY VIKINGS LBs
PLAYERSTARTS
Scott Studwell (1977-90)160
Roy Winston (1962-76)160
Jeff Siemon (1972-82)149
Chad Greenway (2006-Present)138
Characteristics (2000 1 reselle)

Matt Blair (1974-85)......130

COLLEGE A 2-time All-Big Ten selection who finished his career ranked 5th in Iowa history with 416 tackles...Started 3rd-Team as a sophomore at Mount Vernon (SD) High...Played 38 of the 45 games he played in and recorded 10+ tackles in a 9-man football in high school...Led team to back-to-back state game 25 times...lowa's Co-MVP as a senior...His 156 tackles as a senior in '05 rank 3rd in school history...Earned 2nd-Team All-Big Ten honors as a sophomore...Redshirted in 2001.

PREP A 1st-Team All-State selection as a junior and senior and titles as a QB and FS...Named Gatorade Player of the Year for the state...Team captain in football for 3 straight years...Also lettered in basketball, baseball, and track...Won 4 events at the 2000 state track meet, including the triple jump.

#### GREENWAY'S NFL TOTALS

	Tackles									Special
YearGP/GS	Solo	Asst.	Total	Sacks	INTs	PBU	TFL	QBH	FF/FR	Teams
2006 (Min)INJI	URED RES	ERVE								
2007 (Min)16/16	83	47	130	0.0	2 (37)	5	3.0	7	4/4	8
2008 (Min)16/15	103	47	150	5.5	0	8	8.0	11	3/0	2
Playoffs1/1	9	1	10	0.0	0	1	1.0	1	0/0	1
2009 (Min)16/16	88	39	127	0.0	3 (49)	7	4.0	4	1/3	1
Playoffs2/2	12	5	17	1.0	0	2	1.0	1	0/0	0
2010 (Min)16/16	106	43	149	1.0	0	2	10.0	1	1/1	5
2011 (Min)16/16	104	70	174	2.0	0	5	13.0	4	0/1	0
2012 (Min)16/16	121	70	191	3.0	1 (3)	7	7.0	6	0/2	0
Playoffs1/1	9	5	14	0.0	0	1	0.0	0	0/0	0
2013 (Min)16/16	113	54	167	3.0	3 (23)	7	10.0	11	0/0	0
2014 (Min)12/12	78	37	115	1.0	0	3	4.0	6	1/0	0
2015 (Min)16/12	61	25	86	2.5	1 (91t)	1	4.0	4	0/0	0
Playoffs1/1	4	0	4	0.0	0	0	0.0	0	0/0	0
2016 (Min)6/3	8	4	12	0.0	0	0	1.0	0	0/0	0
Total146/138	865	436	1,301	18.0	10 (203)	45	64.0	54	10/11	16
Playoffs5/5	34	11	45	1.0	0	4	2.0	2	0/0	1

#### SINGLE-GAME CAREER HIGHS

Tackles	22 vs. Oakland, 11/20/11
Solo Tackles	15 at Tampa Bay, 11/16/08
Sacks	2.0 vs. San Francisco, 9/23/12
QB Hurries	3 at Arizona, 12/14/08; vs. Chicago, 1/1/12
Passes Defensed	3 at Arizona, 12/14/08; @ Cleveland, 9/13/09
Interceptions	2 at Detroit, 9/20/09
Forced Fumbles	2 vs. Green Bay, 9/30/07
Fumble Recovery	11x, last at St. Louis, 12/16/12
Tackles For Loss	4.0 vs. Oakland, 11/20/11

GREENWAY'S INTERCEPTIONS	GREENWAY'S SACKS (*Playoffs)
GAME INTs	GAMEQBSACKS
vs. Oakland, 11/18/07 Daunte Culpepper 1 (0)	vs. Carolina, 9/21/08 Jake Delhomme 1.0
@ NY Giants, 11/25/07 Eli Manning	vs. Houston, 11/2/08 Matt Schaub1.0
@ Detroit, 9/13/09 Matthew Stafford2 (49)	vs. Green Bay, 11/9/08 Aaron Rodgers 1.0
vs. NY Giants, 1/3/101 (0)	@ Tampa Bay, 11/16/08 Jeff Garcia 1.0
vs. Detroit, 11/11/12 Matthew Stafford 1 (3)	@ Arizona, 12/14/08 Kurt Warner1.0
vs. Cleveland, 9/22/13 Brian Hoyer	vs. NY Giants, 12/28/08 David Carr0.5
vs. Pittsburgh, 9/29/13 Ben Roethlisberger 1 (0)	vs. Dallas, 1/17/10* Tony Romo 1.0
@ Baltimore, 12/8/13 Joe Flacco	vs. Arizona, 11/7/10 Derek Anderson 1.0
vs. San Diego, 9/27/15 Philip Rivers 1 (91t)	vs. Oakland, 11/20/11 Carson Palmer 1.0
Total	vs. Chicago, 1/1/12 Josh McCown 1.0
	vs. San Francisco, 9/23/12 Alex Smith2.0
GREENWAY'S TOUCHDOWNS	@ St. Louis, 12/16/12 Sam Bradford 1.0
GAMEPlay	vs. Pittsburgh, 9/29/13 Ben Roethlisberger 1.0
@ NY Giants, 11/25/0737 INT return	vs. Green Bay, 10/27/13 Aaron Rodgers 1.0
vs. San Diego, 9/27/1591 INT return	vs. Chicago, 12/1/13
Total2 (2 interception returns)	vs. Washington, 11/2/14Robert Griffin III 1.0
	@ San Francisco, 9/14/15 Colin Kaepernick
	@ Detroit, 10/25/15 Matthew Stafford 1.0
	vs. Chicago, 12/20/15 Jay Cutler
	Total



## **EVERSON GRIFFEN #97**

**POSITION:** DEFENSIVE END **HEIGHT/WEIGHT:** 6-3/273 **DOB:** 12-22-87

HOMETOWN: AVONDALE, AZ

COLLEGE: SOUTHERN CALIFORNIA ACQUIRED: D4 (#100) '10 NFL SEASON: 7 VIKINGS SEASON: 7

- Earned 1st career Pro Bowl berth in 2015.
- Scored 2nd career TD on a 43-yard blocked punt return vs.
   Carolina (11/30/14), a day the team set a record with 2 blocked punt return TDs.
- Tied for 5th in the NFL since 2014 with 26.5 sacks.
- Attended same high school, Agua Fria in Avondale, AZ, as Vikings Hall of Famer Randall McDaniel.

**OFF THE FIELD** Spearheaded the Bowl with the Vikings fundraiser for the Vikings Children's Fund during the 2015 season... Active in the *Leaders of Tomorrow* program that makes meals available for school-age kids in Minnesota...Married, has 2 sons, Greyson and Ellis...Takes part in the annual Vikings blood drive and community events with teammates...Has adopted a family during Holiday season to help spread some Christmas cheer...Majored in sociology at USC...Enjoys being on the water in his free time, with boating, wave runners and water skiing among his favorite activities...Enjoys fishing...Looked up to Vikings legend Randall McDaniel as a young athlete.

HONORS Named NFC Defensive Player of the Week for game at Carolina (9/25/16)...Earned Pro Bowl honors in 2015... Named NFC Defensive Player of the Week for game at Green Bay (1/3/16)...Named NFC Defensive Player of the Month in October 2014...2014 Vikings Defensive MVP.

PRO Named to 1st Pro Bowl following 2015 season...Led Vikings with 10.5 sacks in 2015...Earned NFC Defensive Player of the Week in 2015 regular season finale when team clinched NFC North title on Packers home field, taking the title away after a 4-year streak of Green Bay holding it...Has 8.0 career sacks against rival Aaron Rodgers of the Packers, including playoffs, including 3 in 2015...Has scored 2 career TDs, 1 on an INT return at St. Louis (12/16/12) and the 2nd on a blocked punt return vs. Carolina (11/30/14)...Named the Vikings 2014 Defensive MVP...Re-signed with Vikings prior to the opening of free agency in 2014 offseason...Named NFC Defensive Player of the Month in October 2014 after recording 6.0 sacks and a FF in 4 contests...Recorded 5.5 sacks in 2013, including 2.5 in the

## **GRIFFEN GRINDING**

Everson Griffen ranks tied for 5th in the NFL since 2014 with 26.5 sacks, trailing only JJ. Watt among DEs. Since taking over as the starter in 2014, he has notched 10+ sacks each complete season: 12.0 in 2014 and 10.5 in 2015.

2014-16 NFL SACKS	
PLAYER	SACKS
J.J. Watt, Houston, DE	39.5
Von Miller, Denver, LB	32.5
Justin Houston, Kansas City, LB	29.5
Ryan Kerrigan, Washington, LB	29.0
Everson Griffen, Minnesota, DE	26.5
Carlos Dunlap, Cincinnati, DE	26.5
Connor Barwin, Philadelphia, LB	23.5
Chandler Jones, Arizona, LB	23.5
Aaron Donald, Los Angeles, DT	23.0
Elvis Dumervil, Baltimore, LB	23.0
Willie Young, Chicago, LB	22.5

last 2 games of season...Had 1st FF of his career vs. Pittsburgh in the NFL International Series in London (9/29/13)...Made impact on Vikings defense in 2012, ranking 3rd on team with 8.0 sacks...Scored 1st career TD on 1st career INT at St. Louis (12/16/12), taking back a Sam Bradford pass 29 yards for a TD... Posted career-best 3.0 sacks vs. Green Bay (12/30/12) in regular season finale, a must-win game that gave the Vikings a playoff berth...Ranked 4th on team in 2011 with 4.0 sacks despite not starting a game...Notched 18 special teams tackles in 2011 to rank #2 on team...Carved out role on special teams to get playing time as a rookie, seeing action in final 11 games of season... Burst onto scene with 5 tackles in his 1st career game, at Green Bay (11/21/10)...Selected with the 2nd pick in the 4th round of the 2010 NFL Draft, the 100th player selected overall...Declared for draft as a junior.

2016 Registered 3 tackles (2 solo) and 2 QBHs at Philadelphia (10/23)...Notched 4 stops and a career-high 11 QBHs vs. Houston (10/9)...Recorded 1 solo stop vs. NV Giants (10/3)... Registered 4 tackles (3 solo), 3.0 TFL, 3.0 sacks and 9 QBHs at Carolina (9/25)...Totaled 3 tackles (2 solo), including 2 TFL and 1 sack, 5 QBHs and 1 FF vs. Green Bay (9/18)...Tallied 3 tackles (all solo) and 5 QBHs in the season opener at Tennessee (9/11).

2015 Keyed Vikings run to NFC North title and playoff berth by leading team in sacks with 10.5...Earned Pro Bowl honors for the 1st time in his career and was tabbed NFC Defensive Player of the Week at Green Bay (1/3/16)...Helped Vikings defense rank #13 in total defense...Earned NFC honors for Green Bay game when he had 6 tackles, 2 sacks and forced a fumble on a sack that was returned 55 yards for a TD by Captain Munnerlyn to help win at Lambeau Field for the 1st time since 2009 and wrestle the NFC North title away from the Packers after 4 years...Started playoff game vs. Seattle (1/10/16) and notched a sack on Russell Wilson...Had 3-game streak with a sack in middle of season, at Oakland, vs. Green Bay and at Atlanta... Had season-high 6 tackles at Green Bay (1/3/16) and in Wild Card playoff game vs. Seattle (1/10/16).

2014 Had a breakout season in his 1st year as a full-time starter, helping the Vikings defense have the most improved defense in the NFL in 2014... 2014 Vikings Defensive MVP... Recorded a career-hest 12 O sacks on the season in 16 contests...Started 16 games after entering the season after posting 1 start in his opening 4 seasons...Named NFC Defensive Player of the Month in October after recording 6.0 sacks and a FF in 4 games...Returned a Jasper Brinkley blocked punt 43 yards vs. Carolina (11/30) for the longest blocked punt return TD in franchise history and the 2nd Vikings blocked punt return TD on the day, a franchise record and tying an NFL record for 2 blocked punt return TDs by the same team in 1 game...Recorded a sack in 5 consecutive games, a career-long streak...Had career day at Buffalo (10/19) when he recorded a career-high 9 tackles and tied a career-high with 3.0 sacks...Notched multiple sacks in 3 games, including the season-opening win at St. Louis.

2013 Finished with 5.5 sacks, including 2.5 in the final 2 games of the season...Recorded the game-winning strip-sack against Pittsburgh in the NFL International Series in London (9/29), the 1st FF of his career...Tipped a Jay Cutler pass at Chicago (9/15) that led to a Kevin Williams interception in the endzone for a touchback...Recorded sacks in back-to-back games twice during the season...Had a career-best 6 tackles and tied a career high with 3.0 TFLs at Cincinnati (12/22).

2012 Came on strong late in season, posting 5.0 sacks, 1 INT, 1 TD and 16 QB hurries in the final 7 games...Had a sack in his playoff debut at Green Bay (1/5/13) in NFC Wild Card game... Posted career-best 3.0 sacks vs. Green Bay (12/30) in regular season finale win over Packers that gave the Vikings a playoff berth...Started 1st career game at Houston (12/23)...Scored 1st career TD on 1st career INT at 5t. Louis (12/16/12), taking back a Sam Bradford pass 29 yards for a TD...His 29-yard INT return TD ranks as the 4th-longest in Vikings history by a defensive lineman...Posted a 22-yard sack against Andrew Luck at Indianapolis (9/16), the 3rd-longest sack in team history.

2011 Played in all 16 games, notching 4.0 sacks (4th on team)...Ranked 2nd on team with 18 special teams tackles... Posted 1st career sack vs. Tampa Bay (9/18) when he caught Josh Freeman...Notched career-best 3 special teams tackles at Kansas City (10/2) and vs. Green Bay (10/23)...Versatile special teamer played as a gunner on punt coverage at times as well as serving as a regular on return units...Contributed to the Vikings 50.0 sacks on the season, tied for 1st in the NFL...Helped Vikings special teams unit set a then team record with 26.9 kickoff return average for the season and tied for 1st in the NFL with 4 kickoff returns of 50+ vards.

**2010** Played in final 11 games after being inactive for the opening 5 contests...Notched career-high 5 tackles vs. Green Bay (11/21)...Had 5 QB hurries in a 5-game span with a season-high 2 vs. Buffalo (12/5)...Posted 8 special teams tackles, notching season-high 2 at Chicago (11/14) and at Detroit (1/2/11).

COLLEGE Helped USC win or tie for PAC 10 titles in 2007 and 2008...Trojans won Rose Bowl as a freshman and sophomore, topping Illinois as a freshman and Penn State as a sophomore... USC won Emerald Bowl over Boston College as a junior...Earned 2nd-Team All-Pac 10 honors as a junior...Burst onto the scene as a true freshman, starting 2 games...Started 2007 opener vs. Idaho as a true freshman, becoming the 1st USC true freshman to start an opener since Tim Ryan in 1986...Notched career-high 3.5 sacks vs. Oregon State as a true freshman.

PREP Attended Agua Fria High in Avondale, AZ...Named Super Prep and Scout.com Player of the Year in Arizona...Consensus All-America...Gatorade Circle of Champions Player of the Year for Arizona...Had 16.0 sacks on defense and ran for 1,251 yedd and 20 TDs on offense as a senior...Earned 1st-Team All-Region in basketball...Competed as a shot putter...Played AAU hoops.

GRIFFEN'S SACKS (*Playoffs)	
GAME	QB SACKS
vs. Tampa Bay, 9/18/11	Josh Freeman 1.0
@ Kansas City, 10/2/11	. Matt Cassel 1.0
vs. Green Bay, 10/13/11	. Aaron Rodgers 1.0
@ Atlanta, 11/27/11	. Matt Ryan1.0
@ Indianapolis, 9/16/12	. Andrew Luck 1.0
@ Detroit, 9/30/12	. Matthew Stafford2.0
vs. Detroit, 11/11/12	. Matthew Stafford1.0
vs. Chicago, 12/9/12	. Jay Cutler 1.0
vs. Green Bay, 12/30/12	. Aaron Rodgers3.0
@ Green Bay, 1/5/13*	. Aaron Rodgers 1.0
vs. Pittsburgh, 9/29/13	. Ben Roethlisberger 1.0
@ Dallas, 11/3/13	. Tony Romo 1.0
vs. Washington, 11/7/13	. Robert Griffin III1.0
@ Cincinnati, 12/22/13	. Andy Dalton1.5
vs. Detroit, 12/29/13	. Matthew Stafford 1.0
@ St. Louis, 9/7/14	. Austin Davis2.0
@ Green Bay, 10/2/14	. Aaron Rodgers 1.0
vs. Detroit, 10/12/14	. Matthew Stafford1.0
@ Buffalo, 10/19/14	. Kyle Orton3.0
@ Tampa Bay, 10/26/14	. Mike Glennon1.0
vs. Washington, 11/2/14	. Robert Griffin III1.0
vs. Carolina, 11/30/14	. Cam Newton2.0

vs. NY Jets, 12/7/14	Geno Smith1.0
@ San Francisco, 9/14/15	Colin Kaepernick0.5
vs. Detroit, 9/20/15	Matthew Stafford1.0
vs. San Diego, 9/27/15	Philip Rivers1.5
at Detroit, 10/25/15	Matthew Stafford1.5
at Oakland, 11/15/15	Derek Carr1.0
vs. Green Bay, 11/22/15	Aaron Rodgers 1.0
at Atlanta, 11/29/15	Matt Ryan1.0
at Arizona, 12/10/15	Carson Palmer1.0
at Green Bay, 1/3/16	Aaron Rodgers2.0
vs. Seattle, 1/10/16*	Russell Wilson1.0
vs. Green Bay, 9/18/16	Aaron Rodgers 1.0
at Carolina, 9/25/16	Cam Newton3.0
Total	44.0
GRIFFEN'S INTERCEPTION	
	QBINT
@ St. Louis, 12/16/12	Sam Bradford1 (29t)
Total	1 (29t)
GRIFFEN'S TOUCHDOWNS	
GAME	PLAY
@ St. Louis, 12/16/12	29 INT Return
	43 BP Return
Total	2 (1 interception return, 1 blocked punt)



#### CDIECEN'S NEI TOTALS

	Tackles									Special
YearGP/GS	Solo	Asst.	Total	Sacks	INTs	PBU	TFL	QBH	FF/FR	Teams
2010 (Min)11/0	5	2	7	0.0	0	0	0	5	0/0	8
2011 (Min) 16/0	12	3	15	4.0	0	2	4.0	8	0/1	18
2012 (Min)16/1	21	15	36	8.0	1 (29t)	3	10.0	27	0/2	7
Playoffs1/0	3	1	4	1.0	0	0	1.0	1	0/0	0
2013 (Min)16/0	19	11	30	5.5	0	1	9.0	27	1/0	2
2014 (Min)16/16	46	29	75	12.0	0	2	21.0	70	1/0	0
2015 (Min)15/15	27	22	49	10.5	0	4	17.0	76	1/0	0
Playoffs1/1	4	2	6	1.0	0	0	2.0	9	0/0	0
2016 (Min)6/6	11	7	18	4.0	0	0	5.0	32	1/0	0
Total96/38	141	89	230	44.0	1 (29t)	12	66.0	245	4/3	35
Playoffs2/1	7	3	10	2.0	0	0	3.0	10	0/0	0

#### SINGLE-GAME CAREER HIGHS



# C.J. HAM #30

POSITION: RUNNING BACK HEIGHT/WEIGHT: 5-11, 235 DOB: 7-22-93

HOMETOWN: DULUTH, MN

COLLEGE: AUGUSTANA (SD)
ACQUIRED: UDFA '16
NFL SEASON: R
VIKINGS SEASON: R

2016 GP/GS PS Career GP/GS 0/0 Playoffs GP/GS 0/0

 Played at Division II Augustana College in Sioux Falls, SD, helping the Vikings advance to the NCAA playoffs, and led the Northern Sun Conference in rushing yards and TDs.

 Notched career-high 1,097 rushing yards as a senior and 16 TDs, matching the school record in rushing TDs, and becoming only 4th Augustana RB to top the 1,000-yard plateau.

**OFF THE FIELD** Earned degree in physical education and health in spring 2016... Aspires to a career in mentoring youth and working with non-profit organizations... Grandfather was a Golden Gloves boxer and a Navy veteran.

PRO Signed to Minnesota's practice squad on 9/4/16 after being released by the team on 9/3/16...Joined Vikings on May 10, 2016, following Vikings rookie camp, signing with the team as a free agent after competing in the rookie camp on a tryout basis...Joins fellow Minnesota high school products Thielen (Detroit Lakes) and Marcus Sherels (Rochester John Marshall).

**2016** Joined the Vikings practice squad on 9/4.

COLLEGE Played at Division II Augustana College in Sioux Falls, SD, helping the Vikings advance to the NCAA playoffs, and led the Northern Sun Conference in rushing yards and TDs... Notched career-high 1,097 rushing yards as a senior and 16 TDs, matching the school record in rushing TDs, and becoming only 4th Augustana RB to top the 1,000-yard plateau...Started all 12 games as a senior and had career-high 160 yards on the ground against Southwest Minnesota State...Ran for 2,662 yards in his career and 29 rushing TDs along with 96 catches for 949 yards and 6 TDs in 43 career games...Played in NSIC along with fellow Vikings TE Brian Leonhardt (Bemidji State), DE Zach Moore (Concordia-5t. Paul) and WR Adam Thielen (Minnesota State, Mankato).

**PREP** Twice named All-Conference and rushed for more than 1,800 yards combined as a junior and senior at Duluth Denfeld High School.



## **ANTHONY HARRIS #41**

POSITION: SAFETY
HEIGHT/WEIGHT: 6-1/192
DOB: 10-9-91
HOMETOWN: CHESTERFIELD. VA

COLLEGE: VIRGINIA ACQUIRED: UDFA '15 NFL SEASON: 2 VIKINGS SEASON: 2

2016 GP/GS	Career GP/GS	Playoffs GP/G
6/0	10/2	1/0

- Joined 5 other Vikings rookie classmates to set a team record with 6 rookies starting a game at Arizona (12/10/15).
- Only 2015 Vikings rookie undrafted free agent to start a game.

## **OFF THE FIELD** Earned degree in sociology in December 2014.

PRO Moved from Vikings practice squad to the 53-man roster for the game at Arizona (12/10/15) on Thursday Night Football and started the contest...Only Vikings rookie free agent in 2015 to start a game...Spent opening 12 games of the season on Vikings practice squad...Originally joined Vikings as a rookie free agent following the 2015 Draft.

**2016** Competed mostly on special teams at Philadelphia (10/23), vs. Houston (10/9), vs. NY Giants (10/3), at Carolina (9/25), vs. Green Bay (9/18) and at Tennessee (9/11), notching 4 special teams stops.

2015 Started 2 games and played in the final 4 of the regular season and the playoff game vs. Seattle (1/10/16)...Moved from practice squad to 53-man roster due to injuries in defensive backfield and started the 1st game he played in, at Arizona

(12/10), matching a Vikings team record with 6 rookies starting in the game (T Clemmings, WR Diggs, CB Waynes, LB Kendricks, LB Robinson, S Harris)...Notched career-high 10 tackles in Arizona game...Started again vs. Chicago (12/20) in place of injured Harrison Smith...Joined only QB Taylor Heinicke as Vikings rookie free agents to make the 53-man roster during the season...Competed during training camp and preseason for roster spot but was released in final roster cuts on 9/5, signed to practice squad on 9/6.

**COLLEGE** Started 35 of his 49 career games played at Virginia... Ended career ranked 10th in school history with 11 INTs...Named 1st-Team All-ACC as a junior and earned 2nd-Team Walter Camp All-America honors when he had career-high 8 INTs...His 8 picks were most by a Cavalier since Ronde Barber in 1994...Set school record as a junior with an INT in 5 straight games...As a senior, earned 3rd-Team All-ACC when he posted career-high 108 tackles and started all 12 games...Ended college career with 289 tackles, 2.0 Sacks, 11 INTs, 2 FFs.

PREP Standout at QB, WR and DB at Lloyd C. Bird High in Chesterfield, VA...Earned All-State honors as junior and senior at DB...Notched over 1,000 passing yards and 800 rushing yards as a junior QB...Starter on the basketball team.

	Tackles									Special
YearGP/GS	Solo	Asst.	Total	Sacks	INTs	PBU	TFL	QBH	FF/FR	Teams
2015 (Min)4/2	11	7	18	0.0	0	2	0.0	0	0/0	0
Playoffs1/0	0	0	0	0.0	0	0	0.0	0	0/0	0
2016 (Min)5/0	0	0	0	0.0	0	0	0.0	0	0/0	4
Total9/2	11	7	18	0.0	0	2	0.0	0	0/0	4
Playoffs1/0	0	0	0	0.0	0	0	0.0	0	0/0	0

#### SINGLE-GAME CAREER HIGHS

Pass Defensed ......1..... at Arizona, 12/10/15; vs. Chicago, 12/20/15

Special Teams Tackles ........ 1..... at Tennessee, 9/11/16; vs. Green Bay, 9/18/16; at Carolina, 9/26/16; vs. Houston, 10/9/16





## MIKE HARRIS #79

POSITION: GUARD HEIGHT/WEIGHT: 6-5/338 DOB: 12-5-88

HOMETOWN: DUARTE, CA

COLLEGE: UCLA
ACQUIRED: W (SD) '14
NFL SEASON: 5
VIKINGS SEASON: 3

 2016 GP/GS
 Career GP/GS
 Playoffs GP/GS

 NFI
 48/33 (20/12-SD; 28/21-MIN)
 1/1

- Played rookie season under Vikings Offensive Coordinator Norv Turner in San Diego in 2012 when Turner was Chargers head coach, starting 9-of-15 games.
- · Started every game, at RG in 2015 for the Vikings.

**OFF THE FIELD** Earned degree in history from UCLA in 2011... Spoke at the 2013 Rookie Symposium after not being invited as an undrafted free agent in 2012...Father is a career U.S. Army soldier now working in recruiting.

PRO Stepped into full-time starting job at RG in 2015 for the Vikings, opening all 16 games and playoff contest...Helped Adrian Peterson lead the NFL in rushing in 2015 with 1,485 yards, earn 1st-Team All-Pro, Pro Bowl honors and FedEx Ground Player of the Year...Started final 5 games of 2014 for the Vikings in his 1st season with the club...Started 1st career game on Monday Night Football at Oakland on 9/10/12...Spent final 11 games of the 2013 season on injured reserve with an ankle injury...Played for Chargers Head Coach Norv Turner as a rockie in 2012

2016 Placed on Reserve/Non-Football Illness List on 8/30.

2015 Started every game at RG for a unit that paced the #4 rushing attack in the NFL and started every game as a unit, the only line in the NFL to achieve the feat during the season... Helped Adrian Peterson lead the NFL in rushing with 1,485 yards, his 3rd time leading the NFL in rushing in his career... Peterson went on to earn 1st-Team All-Pro, Pro Bowl and FedEx Ground Player of the Year honors.

2014 Started 5 games, appearing in 12, during his 1st season with the Vikings...Started final 5 games of season at RT, replacing regular starter Phil Loadholt after he was placed on injured reserve...Helped club go 3-2 in his 5 starts...Made his 1st career appearance at guard, filling in for an injured Vlad Ducasse, at Buffalo (10/19), when Ducasse left game with injury...Started the final 5 games of the season at RT, protecting rookie QB Teddy Bridgewater...Spent training camp and preseason with San Diego before being claimed off waivers by Vikings on 8/31.

**2013** Appeared in the opening 2 games of the season...Started games 3-5 at both LT and RT, replacing King Dunlap and rookie D.J. Fluker...Missed final 11 games with an ankle injury.

2012 Opened 9 of 15 games as an undrafted free agent... Played rookie season under Vikings Offensive Coordinator Norv Turner, who served as San Diego's head coach...Started 1st career game in season opener on Monday Night Football at Oakland on 9/10/12...In 2nd career start helped San Diego rush for a season-high 148 yards and 2 TDs in a win over Tennessee.

**COLLEGE** Started 42 career games at RT for UCLA...Helped team to Pac-12 South title as a senior, finishing collegiate career with an appearance in the Kraft Fight Hunger Bowl...Earned Brown Memorial Award as team's most improved player in 2008...Named to Athletic Director's Honor Roll during redshirt season in 2007.

PREP CIF Southern Section Mid-Valley Team and Lineman of Year in Montview League in final season at Duarte (CA) High School...Played basketball for 4 seasons and participated in track and field in the shot put and discus.

HARRIS' CAREER GAMES/STARTS	
Year	GP/GS
2012 (SD)	15/9
2013 (SD)	5/3
2014 (Min)	12/5
2015 (Min)	16/16
Playoffs	1/1
2016 (Min)	NFI
Totals	48/33
Playoffs	1/1

#### **U.S. BANK STADIUM SIGNATURE ITEMS**

With plenty of space inside the 1.75 million-square foot building, the Vikings turned to local artists to create a collection that will cover otherwise barren walls. Approximately 40 artists were commissioned following a selection process to create hundreds of pieces of art including 350 original pieces of work, 250 photographs and 12,000 square feet of wall graphics. Included in the stadium's art collection are three former players – Matt Blair (photography), Carl Eller (sculpture) and Jim Marshall (drawing).







## **TAYLOR HEINICKE #6**

POSITION: QUARTERBACK
HEIGHT/WEIGHT: 6-1/210
DOB: 3-15-93
HOMETOWN: SUWANEE, GA

COLLEGE: OLD DOMINION ACQUIRED: UDFA '15 NFL SEASON: 2 VIKINGS SEASON: 2

2016 GP/GS

Career GP/GS 0/0 Playoffs GP/GS 0/0

- Joined only S Anthony Harris as Vikings 2015 rookie free agents to make the 53-man roster during their rookie season.
- Won Walter Payton Award in 2012 as the FCS Player of the Year along with AP and Walter Camp All-America honors.

**OFF THE FIELD** Majored in mechanical engineering at ODU... Late father, Brett, was a collegiate golfer at Hawaii.

PRO Spent entire rookie campaign on Vikings 53-man roster but did not dress for a game...Lone Vikings rookie free agent to make 53-man roster after preseason and was joined on regular roster later in season by S Anthony Harris...Competed during training camp and preseason for roster spot...Like Vikings backup QB Shaun Hill, entered the NFL as an undrafted rookie.

2016 Placed on Reserve/Non-Football Injury List on 9/3.

**2015** Did not dress for a game during regular season or playoffs, inactive for every game...Made the 53-man roster following preseason action...Had 279-yard passing performance with 2 TDs in preseason finale at Tennessee (9/3)...Spent training camp and preseason competing for roster spot...Originally ioined Vikings as an undrafted rookie following the 2015 Draft.

**COLLEGE** Started 44 of the 46 games he played at ODU as the school transitioned from FCS to FBS affiliation...Ended collegiate career ranked 4th in FBS history with 132 TD passes and ranked 6th with 14,959 yards passing...Ran for 22 TDs in his career...Played in East-West Shrine All-Star Game to cap his career...Earned Walter Payton Award as a sophomore as the FCS Player of the Year as well as All-America honors from Associated Press and Walter Camp...As a sophomore, he led the nation with 5,076 yards passing and 44 TD passes along with 11 rushing TDs...Posted 9 games with 300+ yards passing in record-setting sophomore campaign.

**PREP** Named Old Spice Player of the Year in Georgia as a senior, guiding Collins Hill to state semi-finals...Went on to earn MVP honors in Georgia North-South All-Star game.



## **SEAN HICKEY #66**

POSITION: TACKLE
HEIGHT/WEIGHT: 6-5/305
DOB: 9/29/91
HOMETOWN: MURRYSVILLE, PA

ACQUIRED: FA '16 NFL SEASON: 1 VIKINGS SEASON: 1

**2016 GP/GS** PS Career GP/GS

Playoffs GP/GS 0/0

- Joined Vikings as a free agent in July 2016.
- $\bullet$  Spent time on the Saints' and Patriots' practices squads before signing with the Jets in January 2016
- Only offensive lineman to start every game for the Orange in 2014, earning Third-Team All-ACC by Coaches and *Phil Steele*

OFF THE FIELD Majored in supply chain management.

PRO Joined Vikings as a free agent entering training camp in 2016...Spent time on New Orleans' and New England's practice squads during his rookie campaign...Originally signed as a rookie free agent by New Orleans on 5/4/15.

**2016** Rejoined the Vikings practice squad in 9/27 after spending training camp with Minnesota.

**2015** Signed with the Jets in January after spending time on the Saints' and Patriots' practice squads during his rookie year.

**COLLEGE: SYRACUSE** 

COLLEGE Started all 38 games in which he played at Syracuse, earning three letters and Third-Team All-ACC by league coaches and Phil Steele in 2014 as a redshirt senior...Only offensive lineman to start every game (12) for the Orange in 2014...Started all 13 games at left tackle in 2013 and opened 4 games at left tackles and 9 games at right tackle in 2012...Made his college debut against Northwestern in 2012...Missed the entire 2011 campaign with a lower-body injury.

PREP Tallied 20 tackles (17 solo) and 1 sack for the Western Pennsylvania Interscholastic Athletic League champions as a senior captain...2-time (2008 and 2009) all-state and All-WPIAL selection...Set school record for pancake blocks.



## **SHAUN HILL #13**

POSITION: QUARTERBACK HEIGHT/WEIGHT: 6-3/230 DOB: 1-9-80 HOMETOWN: PARSONS. KS COLLEGE: MARYLAND ACQUIRED: FA '15 NFL SEASON: 15 VIKINGS SEASON: 6

2016 GP/GS 1/1 Career GP/GS 47/35 (5/1-MIN; 18/16-SF; 15/10-DET; 9/8-STL) Playoffs GP/GS 0/0

- Started a career-high 10 games with Detroit in 2010 for an injured Matthew Stafford, finishing with 2,686 yards and 16 TDs.
- Played under Vikings Offensive Coordinator Norv Turner in San Francisco during the 2006 season.
- Originally joined Vikings as a rookie free agent from 2002-05, being allocated to Amsterdam of NFL Europa for 2003 season and returning to Minnesota in 2015.

**OFF THE FIELD** Earned Kinesiology degree from Maryland... Works with causes in his hometown through his Shaun Hill PASS (Parsons Area Support System) and the Parsons Community Foundation...Enjoys fishing in his free time... Married to Ashton and the couple has 2 children.

HONORS Earned NFC Offensive Player of the Week (San Francisco vs. St. Louis, 11/16/08)...2011 Detroit Lions Ed Block Courage Award winner.

PRO Returned to Minnesota in 2015, where he began his NFL career as a rookie free agent from 2002-05...Played in the final game of the Metrodome as a member of the Lions (12/29/13)...Started 14 straight games for San Francisco over 2 seasons (2008-09)...Played in NFL Europa as a member of the Amsterdam Admirals in 2003...Teammates with current Vikings Youth Football Manager E.J. Henderson at Maryland (2000-01) and with the Vikings (2003-05).

**2016** Active but did not play at Philadelphia (10/23), vs. Houston (10/9), vs. NY Giants (10/3), at Carolina (9/25) and vs. Green Bay (9/18)...Claimed a win in his 1st start as a Viking, completing 18 of 33 passes for 236 yards without committing a turnover, at Tennessee (9/11)...Ran for 8 yards on 2 carries against the Titans.

2015 Returned to Vikings, where he spent the opening 4 seasons of his career, and saw action in 3 games...Most extensive action came against his former Rams teammates, vs. St. Louis (11/8), when starter Teddy Bridgewater left game with injury...Helped lead Vikings down the field on game-winning FG drive in OT to give Vikings win over St. Louis...Went 2-of-6 with 15 yards passing in his 21 offensive plays against St. Louis...Came into game vs. Green Bay (11/22) when Bridgewater left for a play due to injury and attempted 1 pass...Sealed win vs. NY Giants (12/27) in victory formation.

2014 Started 8 games, making 9 appearances in his lone season in St. Louis...Finished the season 145-of-229 passing for 1,657 yards, 8 TDs, 7 INTs and an 83.9 passer rating...Named the starting OB for the season opener vs. Minnesota (9/7) in place of injured Sam Bradford, completing 8-of-13 passes for 81 yards before injuring his quad and leaving game for the 2nd half...Started the final 7 games of the regular season, posting 4 games with a 100.0+ passer rating...In his 1st start back, led the Rams to a 22-7 victory over the eventual AFC West Champions vs. Denver (11/16).

2013 Backed up Lions QB Matthew Stafford for the entire season...Saw 2 snaps, taking kneel-downs in the final seconds, in the Lions victory vs. Green Bay (11/28)...Final game as a Lion came in the final game of the Metrodome at Minnesota (12/29). 2012 Played in 1 game for the Lions, leading a come-from-behind win after entering the game in the final 2 minutes...Became the 1st QB in NFL history to throw 2 TDs in the final 18 seconds to either take the lead or send the game to OT at Tennessee (9/23), he connected with Calvin Johnson on a 3-yard score before a 46-yard Hail Mary pass to Titus Young to extend the game...Finished the game 10-of-13 for 172 yards, 2 TDs and a 157.9 passer rating.

2011 Recognized by Lions teammates with Ed Block Courage Award...Saw action late in 2 victories as the Lions backup QB...A member of the Lions 1st playoff team since the 1999 season... Completed 2-of-3 attempts for 33 yards over the course of the 2 contests...Backed up starter Matthew Stafford, who threw for 5,038 yards, at the time the 5th most in NFL history.

2010 Started 10 games for Detroit, replacing injured Stafford, after being traded from San Francisco for a 7th-round pick during the offseason...Threw for a career-best 2,686 yards on 257-0f-416 passing with 16 TDs and 12 INTs...Replaced Stafford in the 3rd quarter of the regular season opener at Chicago (9/12) and started the next 5 games...Involved in a controversial play in the season opener when he threw what was originally a go-ahead TD to Calvin Johnson in the final minute of the game but was later ruled an incomplete pass...Threw for a career-high 335 yards in his 1st game as a starter with the Lions, including a career-long 75-yard TD pass to RB Jahvid Best vs. Philadelphia (9/19)...Notched wins as a starter in back-to-back games to close the regular season...Threw for 300+ yards 3 times during the season.

**2009** Started the opening 6 games of the regular season in his final season in San Francisco...Completed 87-of-155 passes for 943 yards, 5 TDs and 2 INTs helping the 49ers to a 3-3 record...Posted his lone 100+ passer rating (104.9) in a win vs. St. Louis (10/4)... Rushed for a career-high 53 yards vs. Atlanta (10/11).

2008 Started the final 8 games of the season for the 49ers, leading the club to a 4-4 record...Saw 1st game action in the 2nd half vs. Seattle (10/26), interim Head Coach Mike Singletary's 1st game...Led the 49ers to a 4-1 record in their final 5 games... Named NFC Offensive Player of the Week after posting a careerbest 142.3 passer rating in his 1st win of the season, vs. St. Louis (11/16), becoming the 1st starting QB in 49ers history to have a perfect passer rating in a half...Recorded his 1st 300+ yard game when he finished 21-of-33 for 303 at Dallas (11/21)...Completed passes to 10 different receivers in win vs. NY Jets (12/7)...Led comerrom-behind victory vs. St. Louis (12/21) after completing 10-of-15 passes for 127 yards and 2 TDs in the 4th quarter.

2007 Saw 1st true game action of career after Trent Dilfer suffered a concussion vs. Minnesota (12/9), facing his old teammates...Started for the 1st time in his career when he led the 49ers to victories in back-to-back weeks...Made 1st career start, leading the 49ers to a 20-13 victory over Cincinnati (12/15) and scored 1st career TD when he rushed from 3 yards out for the opening score of the game...Completed 11-of-24 passes in his 2nd start vs. Tampa Bay (12/23), throwing for 123 yards, 3 TDs and 1 INT in his final action of the season.

2006 Served as the 49ers 3rd QB for the entire season...Played under Vikings Offensive Coordinator Norv Turner in his 1st year in San Francisco...Helped tutor former #1 overall pick Alex Smith in his 2nd NFL season...Did not see game action during the season in his 1st campaign in San Francisco. 2005 The Vikings 3rd QB for the entire season in his final year in Minnesota...Backed up Brad Johnson and Daunte Culpepper...Saw 1st career action when he took 2 kneel-downs in the season finale vs. Chicago (1/1/06).

**2004** A member of the Vikings squad that advanced to the Divisional round of the playoffs after earning a Wild Card berth... Inactive for all 16 regular season games and both playoff contests...Backed up Culpepper during his All-Pro season.

2003 The Vikings 3rd QB for 15 games and backup for at Atlanta (10/5)...Allocated to NFL Europa where he played for the Amsterdam Admirals...Twice named NFL Europa's Offensive Player of the Week...Led NFL Europa with 2,256 passing yards.

**2002** Inactive for all 16 games in his rookie season in the NFL... Joined the Vikings as an undrafted free agent and spent the entire year on the club's active roster.

COLLEGE Helped lead a turnaround in Terrapin football fortunes... Earned 2nd-Team All-Conference while leading Maryland to its 1st Atlantic Coast Conference title since 1985 as a senior in 2001...School finished #10 in the country and made an appearance in the Orange Bowl in his final year...Lettered in final 2 years after transferring from Hutchinson (KS) Community College...Finished 2 seasons at Maryland with 3,158 passing yards and 19 touchdowns...Earned All-Jayhawk Conference honorable mention as a sophomore at Hutchinson CC... All-Jayhawk Conference choice and an honorable mention NJCAA All-American as a freshman.

PREP A 3-year starter at QB and 2-year starter at S at Parsons (KS) HS...2-time 1st-Team All-Southeast Kansas selection...All-State honorable mention as a senior...Lettered in basketball, baseball and track...A 3-time All-State selection in baseball...State qualifier in track as a senior.

#### HILL'S NFL TOTALS

#### PASSING

YearGP/GS	Att.	Comp.	Pct.	Yards	Yds/Att	TD	INT	LG	Sk/Yds	Rating
2005 (Min)1/0	0	0	0.0	0	0.0	0	0	0	0/0	0.0
2007 (SF) 3/2	79	54	68.4	501	6.3	5	1	26	6/31	101.1
2008 (SF)9/8	288	181	62.8	2,046	7.1	13	8	48t	23/148	87.5
2009 (SF)6/6	155	87	56.1	843	6.1	5	2	61	18/107	79.6
2010 (Det)11/10	416	257	61.8	2,686	6.5	16	12	75t	17/113	81.3
2011 (Det)2/0	3	2	66.7	33	11.0	0	0	28	0/0	103.5
2012 (Det)1/0	13	10	76.9	172	13.2	2	0	46t	0/0	157.9
2013 (Det)1/0	0	0	0.0	0	0.0	0	0	0	0/0	0.0
2014 (StL)9/8	229	145	63.3	1,657	7.2	8	7	63t	18/116	83.9
2015 (Min)3/0	7	2	28.6	15	2.1	0	0	9	1/11	39.6
2016 (Min)1/1	33	18	54.5	236	7.2	0	0	33	0/0	77.3
Totals 47/35	1,190	738	62.0	8,053	6.8	49	30	75t	83/526	85.2

Record as Starter (regular/playoffs): 16-18: 2-0 in 2007. 5-3 in 2008. 3-3 in 2009. 3-7 in 2010. 3-5 in 2014. 1-0 in 2016.

#### RUSHING

YearAtt.	Yards	Avg.	LG	TD
2005 (Min)2	-2	-1.0	-1	0
2007 (SF)12	14	1.2	12	1
2008 (SF)24	115	4.8	24	2
2009 (SF)8	70	8.8	22	0
2010 (Det)22	123	5.6	40	0
2011 (Det)1	-1	-1.0	-1	0
2012 (Det)1	-1	-1.0	-1	0
2013 (Det)2	-2	-1.0	-1	0
2014 (St. L) 10	10	1.0	9	1
2015 (Min)4	-5	-1.3	-1	0
2016 (Min)2	8	4.0	9	0
Totals 86	321	3.7	40	4

#### SINGLE-GAME CAREER HIGHS

Attempts ...... 54..... at Green Bay, 10/3/10

Completions ...... 34..... at Green Bay, 10/3/10

Passing Yards ......335..... vs. Philadelphia, 9/19/10

Long Pass ...... 75t..... vs. Philadelphia, 9/19/10

Highest QB Rating...... 142.3.... vs. St. Louis, 11/16/08

Rushing Attempts...... 6..... vs. Tampa Bay, 12/23/07

Rushing Yards......53..... vs. Atlanta, 10/11/09; at Green Bay, 10/3/10

Long Rush ...... 40..... at Green Bay, 10/3/10

Rushing TDs ......1..... 4x, last vs. Oakland, 11/30/14

2005 MINNESOTA Att.	Comp.	Yards	Pct.	TD	INT	Lg	Sk/Yds	Rating	Rush	Yds	TD	Score
1/2/06@ Chicago0	0	0	0.0	0	0	0	0/0	0.0	2	-2	0	
Totals0	0	0	0.0	0	0	0	0/0	0.0	2	-2	0	
2007 SAN FRANCISCO Att.	Comp.	Yards	Pct.	TD	INT	Lg	Sk/Yds	Rating	Rush	Yds	TD	Score
12/9 Minnesota27	22	181	81.5	1	0	26	2/8	106.9	1	3	0	
12/15 Cincinnati* 28	21	197	75.0	1	0	19	2/16	105.8	5	12	1	W 20-13
12/22Tampa Bay*24	11	123	45.8	3	1	23t	2/7	83.9	6	-1	0	W 21-19
Totals79	54	501	68.4	5	1	26	6/31	101.3	12	14	1	
2008 SAN FRANCISCO Att.	Comp.	Yards	Pct.	TD	INT	Lg	Sk/Yds	Rating	Rush	Yds	TD	Score
10/26 Seattle23	15	173	65.2	1	0	33	2/11	102.3	2	20	0	
11/10@ Arizona* 40	19	217	47.5	2	2	31t	0/0	60.1	2	12	0	L 24-29
11/16 St. Louis* 20	15	213	75.0	2	0	42	2/14	142.3	3	5	1	W 35-16
11/23 @ Dallas*33	21	303	63.6	2	1	47	4/25	100.9	1	0	0	L 35-22
11/30 @ Buffalo*23	14	161	60.9	1	0	20	3/28	96.5	4	0	0	W 10-3
12/7 NY Jets* 39	28	285	71.8	2	1	31	2/10	98.8	1	8	0	W 24-14
12/14 @ Miami* 46	30	233	65.2	0	0	20	5/27	77.5	3	17	0	L 9-14
12/21@ St. Louis* 34	18	216	52.9	2	3	48t	4/26	52.9	4	45	0	W 17=16
12/28 Washington* 30	21	245	70.0	1	1	29	1/7	91.7	4	8	1	W 27-24
Totals288	181	2,046	62.8	13	8	48t	23/148	87.5	24	115	2	
2009 SAN FRANCISCO Att.	Comp.	Yards	Pct.	TD	INT	Lg	Sk/Yds	Rating	Rush	Yds	TD	Score
<b>2009 SAN FRANCISCO Att.</b> 9/13@ Arizona*	<b>Comp.</b> 18	Yards 209	<b>Pct.</b> 58.1	<b>TD</b>	INT O	<b>Lg</b> 50	<b>Sk/Yds</b> 4/27	Rating 89.3	Rush O	Yds O	<b>TD</b> 0	Score W 20-16
						-	-	-				
9/13 @ Arizona* 31	18	209	58.1	1	0	50	4/27	89.3	0	0	0	W 20-16
9/13@ Arizona*	18 19	209 144	58.1 73.1	1 0	0	50 17	4/27 4/21	89.3 86.1	0 1	0 17	0	W 20-16 W 23-10
9/13@ Arizona*	18 19 15	209 144 195	58.1 73.1 60.0	1 0 2	0 0 1	50 17 31	4/27 4/21 1/7	89.3 86.1 94.6	0 1 0	0 17 0	0 0 0	W 20-16 W 23-10 L 24-27
9/13@ Arizona*	18 19 15 <b>14</b>	209 144 195 <b>152</b>	58.1 73.1 60.0 <b>58.3</b>	1 0 2 <b>2</b>	0 0 1 0	50 17 31 <b>24t</b>	4/27 4/21 1/7 <b>4/20</b>	89.3 86.1 94.6 <b>104.9</b>	0 1 0 <b>2</b>	0 17 0 -2	0 0 0	W 20-16 W 23-10 L 24-27 W 35-0
9/13@ Arizona*	18 19 15 <b>14</b>	209 144 195 <b>152</b> 198	58.1 73.1 60.0 <b>58.3</b> 39.5	1 0 2 <b>2</b> 0	0 0 1 <b>0</b>	50 17 31 <b>24t</b> 61	4/27 4/21 1/7 <b>4/20</b> 3/19	89.3 86.1 94.6 <b>104.9</b> 45.7	0 1 0 <b>2</b> 4	0 17 0 <b>-2</b> 53	0 0 0 <b>0</b>	W 20-16 W 23-10 L 24-27 <b>W 35-0</b> L 10-45
9/13@ Arizona*	18 19 15 <b>14</b> 15 6	209 144 195 <b>152</b> 198 45	58.1 73.1 60.0 <b>58.3</b> 39.5 54.5	1 0 2 <b>2</b> 0	0 0 1 0 1	50 17 31 <b>24t</b> 61 18	4/27 4/21 1/7 <b>4/20</b> 3/19 2/13	89.3 86.1 94.6 <b>104.9</b> 45.7 64.6	0 1 0 <b>2</b> 4	0 17 0 -2 53 2	0 0 0 0 0	W 20-16 W 23-10 L 24-27 <b>W 35-0</b> L 10-45
9/13@ Arizona*	18 19 15 <b>14</b> 15 6	209 144 195 <b>152</b> 198 45 <b>943</b>	58.1 73.1 60.0 <b>58.3</b> 39.5 54.5 <b>56.1</b>	1 0 2 <b>2</b> 0 0 5	0 0 1 0 1 0 2	50 17 31 <b>24t</b> 61 18 <b>61</b>	4/27 4/21 1/7 <b>4/20</b> 3/19 2/13 <b>18/107</b>	89.3 86.1 94.6 <b>104.9</b> 45.7 64.6 <b>79.6</b>	0 1 0 <b>2</b> 4 1 <b>8</b>	0 17 0 -2 53 2 70	0 0 0 0 0	W 20-16 W 23-10 L 24-27 <b>W 35-0</b> L 10-45 L 21-24
9/13@ Arizona*	18 19 15 14 15 6 87 Comp.	209 144 195 <b>152</b> 198 45 <b>943</b> Yards	58.1 73.1 60.0 <b>58.3</b> 39.5 54.5 <b>56.1</b> Pct.	1 0 2 2 0 0 5 TD	0 0 1 0 1 0 2 INT	50 17 31 <b>24t</b> 61 18 <b>61</b> Lg	4/27 4/21 1/7 <b>4/20</b> 3/19 2/13 <b>18/107</b> <b>Sk/Yds</b>	89.3 86.1 94.6 <b>104.9</b> 45.7 64.6 <b>79.6</b> Rating	0 1 0 2 4 1 8 Rush	0 17 0 -2 53 2 70 Yds	0 0 0 0 0 0	W 20-16 W 23-10 L 24-27 <b>W 35-0</b> L 10-45 L 21-24
9/13@ Arizona*	18 19 15 <b>14</b> 15 6 <b>87</b> <b>Comp.</b>	209 144 195 <b>152</b> 198 45 <b>943</b> <b>Yards</b> 88	58.1 73.1 60.0 <b>58.3</b> 39.5 54.5 <b>56.1</b> Pct.	1 0 2 2 0 0 5 TD	0 0 1 0 1 0 2 INT	50 17 31 <b>24t</b> 61 18 <b>61</b> <b>Lg</b> 24	4/27 4/21 1/7 <b>4/20</b> 3/19 2/13 <b>18/107</b> <b>Sk/Yds</b> 1/9	89.3 86.1 94.6 <b>104.9</b> 45.7 64.6 <b>79.6</b> <b>Rating</b> 38.9	0 1 0 <b>2</b> 4 1 <b>8</b> <b>Rush</b> 3	0 17 0 -2 53 2 70 Yds -4	0 0 0 0 0 0 0	W 20-16 W 23-10 L 24-27 <b>W 35-0</b> L 10-45 L 21-24
9/13@ Arizona*	18 19 15 14 15 6 87 Comp.	209 144 195 <b>152</b> 198 45 <b>943</b> <b>Yards</b> 88 335	58.1 73.1 60.0 58.3 39.5 54.5 56.1 Pct. 47.4 55.6	1 0 2 2 0 0 5 TD 0 2	0 0 1 0 1 0 2 INT 1 2	50 17 31 <b>24t</b> 61 18 <b>61</b> <b>Lg</b> 24 75t	4/27 4/21 1/7 <b>4/20</b> 3/19 2/13 <b>18/107</b> <b>Sk/Yds</b> 1/9 2/6	89.3 86.1 94.6 <b>104.9</b> 45.7 64.6 <b>79.6</b> <b>Rating</b> 38.9 75.7	0 1 0 2 4 1 8 Rush 3	0 17 0 -2 53 2 70 Yds -4 16	0 0 0 0 0 0 TD 0	W 20-16 W 23-10 L 24-27 <b>W 35-0</b> L 10-45 L 21-24 Score
9/13@ Arizona*	18 19 15 <b>14</b> 15 6 <b>87</b> <b>Comp.</b> 9 25	209 144 195 <b>152</b> 198 45 <b>943</b> <b>Yards</b> 88 335 237	58.1 73.1 60.0 <b>58.3</b> 39.5 54.5 <b>56.1</b> <b>Pct.</b> 47.4 55.6 67.4	1 0 2 2 0 0 5 TD 0 2 1	0 0 1 0 1 0 2 INT 1 2 2	50 17 31 <b>24t</b> 61 18 <b>61</b> <b>Lg</b> 24 75t 24	4/27 4/21 1/7 <b>4/20</b> 3/19 2/13 <b>18/107</b> <b>Sk/Yds</b> 1/9 2/6 1/5	89.3 86.1 94.6 <b>104.9</b> 45.7 64.6 <b>79.6</b> <b>Rating</b> 38.9 75.7 69.6	0 1 0 2 4 1 8 Rush 3 3	0 17 0 -2 53 2 70 Yds -4 16 4	0 0 0 0 0 0 TD 0	W 20-16 W 23-10 L 24-27 <b>W 35-0</b> L 10-45 L 21-24 Score L 32-35 L 10-24
9/13@ Arizona*	18 19 15 14 15 6 87 Comp. 9 25 29 34	209 144 195 152 198 45 943 Vards 88 335 237 331	58.1 73.1 60.0 <b>58.3</b> 39.5 54.5 <b>56.1</b> <b>Pct.</b> 47.4 55.6 67.4 63.0	1 0 2 2 0 0 5 TD 0 2 1 2	0 0 1 0 1 0 2 INT 1 2 2 2	50 17 31 <b>24t</b> 61 18 <b>61</b> <b>Lg</b> 24 75t 24 25	4/27 4/21 1/7 <b>4/20</b> 3/19 2/13 <b>18/107</b> <b>Sk/Yds</b> 1/9 2/6 1/5 3/23	89.3 86.1 94.6 <b>104.9</b> 45.7 64.6 <b>79.6</b> <b>Rating</b> 38.9 75.7 69.6 77.0	0 1 0 2 4 1 8 Rush 3 3 2 4	0 17 0 -2 53 2 70 Yds -4 16 4 53	0 0 0 0 0 0 0 0 0	W 20-16 W 23-10 L 24-27 <b>W 35-0</b> L 10-45 L 21-24 Score L 32-35 L 10-24 L 26-28
9/13@ Arizona*	18 19 15 14 15 6 87 Comp. 9 25 29 34 21	209 144 195 152 198 45 943 Yards 88 335 237 331 227	58.1 73.1 60.0 <b>58.3</b> 39.5 54.5 <b>56.1</b> <b>Pct.</b> 47.4 55.6 67.4 63.0 <b>65.6</b>	1 0 2 2 0 0 5 TD 0 2 1 2 3	0 0 1 0 1 0 2 INT 1 2 2 2	50 17 31 <b>24t</b> 61 18 <b>61</b> <b>Lg</b> 24 75t 24 25 <b>29</b>	4/27 4/21 1/7 <b>4/20</b> 3/19 2/13 <b>18/107</b> <b>Sk/Yds</b> 1/9 2/6 1/5 3/23 <b>1/5</b>	89.3 86.1 94.6 <b>104.9</b> 45.7 64.6 <b>79.6</b> <b>Rating</b> 38.9 75.7 69.6 77.0 <b>117.6</b>	0 1 0 2 4 1 8 Rush 3 3 2 4 2	0 17 0 -2 53 2 70 Yds -4 16 4 53 9	0 0 0 0 0 0 TD 0 0	W 20-16 W 23-10 L 24-27 <b>W 35-0</b> L 10-45 L 21-24 Score L 32-35 L 10-24 L 26-28 <b>W 44-6</b>
9/13@ Arizona*	. 18 19 15 14 15 6 87 Comp. 9 25 29 34 21	209 144 195 152 198 45 943 Yards 88 335 237 331 227	58.1 73.1 60.0 <b>58.3</b> 39.5 54.5 <b>56.1</b> Pct. 47.4 55.6 67.4 63.0 <b>65.6</b> 60.0	1 0 2 2 0 0 5 TD 0 2 1 2 3	0 0 1 0 1 0 2 INT 1 2 2 2 0 0	50 17 31 <b>24t</b> 61 18 <b>61</b> <b>Lg</b> 24 75t 24 25 <b>29</b> 22	4/27 4/21 1/7 <b>4/20</b> 3/19 2/13 <b>18/107</b> <b>Sk/Yds</b> 1/9 2/6 1/5 3/23 <b>1/5</b> 0/0	89.3 86.1 94.6 <b>104.9</b> 45.7 64.6 <b>79.6</b> <b>Rating</b> 38.9 75.7 69.6 77.0 <b>117.6</b> 99.6	0 1 0 2 4 1 8 Rush 3 3 2 4 2	0 17 0 -2 53 2 70 Yds -4 16 4 53 9	0 0 0 0 0 0 0 0 0 0 0 0	W 20-16 W 23-10 L 24-27 W 35-0 L 10-45 L 21-24 Score L 32-35 L 10-24 L 26-28 W 44-6 L 20-28
9/13@ Arizona*	. 18 19 15 14 15 6 87 Comp. 9 25 29 34 21 9	209 144 195 152 198 45 943 Yards 88 335 237 331 227 91 323	58.1 73.1 60.0 <b>58.3</b> 39.5 54.5 <b>56.1</b> Pct. 47.4 55.6 67.4 63.0 <b>65.6</b> 60.0 58.0	1 0 2 2 2 0 0 5 TD 0 2 1 2 3 1 1	0 0 1 0 1 0 2 INT 1 2 2 2 0 0	50 17 31 24t 61 18 61 Lg 24 75t 24 25 29	4/27 4/21 1/7 <b>4/20</b> 3/19 2/13 <b>18/107</b> <b>Sk/Yds</b> 1/9 2/6 1/5 3/23 <b>1/5</b> 0/0 1/9	89.3 86.1 94.6 <b>104.9</b> 45.7 64.6 <b>79.6</b> <b>Rating</b> 38.9 75.7 69.6 77.0 <b>117.6</b> 99.6 75.7	0 1 0 2 4 1 8 Rush 3 3 2 4 2 0	0 17 0 -2 53 2 70 Yds -4 16 4 53 9 0	0 0 0 0 0 0 0 0 0 0 0 0 0	W 20-16 W 23-10 L 24-27 W 35-0 L 10-45 L 21-24  Score L 32-35 L 10-24 L 26-28 W 44-6 L 20-28 L 12-14
9/13@ Arizona*	18 19 15 14 15 6 87 Comp. 9 25 29 34 21 9 29 32	209 144 195 152 198 45 943 Yards 88 335 237 331 227 91 323 289	58.1 73.1 60.0 <b>58.3</b> 39.5 54.5 <b>56.1</b> Pct. 47.4 55.6 67.4 63.0 <b>65.6</b> 60.0 58.0 68.1	1 0 2 2 0 0 5 TD 0 2 1 2 3 1 1 2 2	0 0 1 0 1 0 2 INT 1 2 2 2 0 0	50 17 31 <b>24t</b> 61 18 <b>61</b> <b>Lg</b> 24 75t 24 25 <b>29</b> 22 29 58	4/27 4/21 1/7 <b>4/20</b> 3/19 2/13 <b>18/107</b> <b>5k/Yds</b> 1/9 2/6 1/5 3/23 <b>1/5</b> 0/0 1/9 3/26	89.3 86.1 94.6 104.9 45.7 64.6 79.6 Rating 38.9 75.7 69.6 77.0 117.6 99.6 75.7 89.8	0 1 0 2 4 1 8 8 8 8 8 8 2 4 2 0 1	0 17 0 -2 53 2 70 Yds -4 16 4 53 9 0	0 0 0 0 0 0 0 0 0 0 0 0 0	W 20-16 W 23-10 L 24-27 W 35-0 L 10-45 L 21-24 Score L 32-35 L 10-24 L 26-28 W 44-6 L 20-28 L 12-14 L 19-35
9/13@ Arizona*	18 19 15 14 15 6 87 Comp. 9 25 29 34 21 9 29 32 27	209 144 195 152 198 45 943 Yards 88 335 237 331 227 91 323 289 285	58.1 73.1 60.0 <b>58.3</b> 39.5 54.5 <b>56.1</b> <b>Pct.</b> 47.4 55.6 67.4 63.0 <b>65.6</b> 60.0 58.0 68.1 58.7	1 0 2 2 0 0 5 TD 0 2 1 2 3 1 1 2 1	0 0 1 0 1 0 2 INT 1 2 2 2 0 0 1 1	50 17 31 <b>24t</b> 61 18 <b>61</b> <b>Lg</b> 24 75t 24 25 <b>29</b> 22 29 58	4/27 4/21 1/7 4/20 3/19 2/13 18/107 5k/Yds 1/9 2/6 1/5 3/23 1/5 0/0 1/9 3/26 2/8	89.3 86.1 94.6 104.9 45.7 64.6 79.6 Rating 38.9 75.7 69.6 77.0 117.6 99.6 75.7 89.8 65.9	0 1 0 2 4 1 8 Rush 3 2 4 2 0 1	0 17 0 -2 53 2 70 Yds -4 16 4 53 9 0 1 0	0 0 0 0 0 0 0 0 0 0 0 0 0 0 0 0 0 0 0	W 20-16 W 23-10 L 24-27 W 35-0 L 10-45 L 21-24 Score L 32-35 L 10-24 L 26-28 W 44-6 L 20-28 L 12-14 L 19-35 L 24-45

2044 PETPOIT	_						et avi					-
2011 DETROIT Att.	Comp. 1	Yards	Pct.	TD	INT	Lg	Sk/Yds	Rating 118.8	Rush	Yds	TD O	Score
9/18 Kansas City1		<b>28</b> 5	100.0	0	0	<b>28</b> 5	0/0		0	<b>0</b> -1	0	
10/30 @ Denver 2	1		50.0	0	0		0/0	56.3	1			
Totals3	2	33	66.7	0	0	28	0/0	103.5	1	-1	0	
2012 DETROIT Att.	Comp.	Yards	Pct.	TD	INT	Lg	Sk/Yds	Rating	Rush	Yds	TD	Score
9/23@ Tennessee13	10	170	76.9	2	0	46t		157.9	Rusii 1	-1	0	Score
Totals 13	10	170	76.9	2	0	46t	0/0 0/0	157.9	1	-1	0	
lotals 13	10	1/0	70.3	2	U	401	0/0	157.5	'	-1	U	
2013 DETROITAtt.	Comp.	Yards	Pct.	TD	INT	Lg	Sk/Yds	Rating	Rush	Yds	TD	Score
11/28 vs. Green Bay 0	0	0	0.0	0	0	0	0/0	0.0	2	-2	0	Score
Totals0	0	0	0.0	0	0	0	0/0	0.0	2	-2	0	
			0.0	ŭ			0,0	0.0		_		
2014 ST.LOUIS Att.	Comp.	Yards	Pct.	TD	INT	Lg	Sk/Yds	Rating	Rush	Yds	TD	Score
9/7 Minnesota* 13	8	81	61.5	0	1	23	1/6	47.3	1	-1	0	L 6-34
11/2 @ San Francisco 0	0	0	0.0	0	0	0	0/0	0.0	0	0	0	
11/16 vs. Denver* 29	20	220	69.0	1	0	63t	3/14	102.7	0	0	0	W 22-7
11/23@ San Diego*35	18	198	51.4	1	2	27	1/7	54.2	1	0	0	L 24-27
11/30 vs. Oakland*22	13	183	59.1	2	0	35t	1/7	116.3	2	1	1	W 52-0
12/7@ Washington*22	16	213	72.7	2	0	41	4/15	133.3	2	-1	0	W 24-0
12/11vs. Arizona* 39	20	229	51.3	0	1	38	2/18	58.6	3	11	0	L 6-12
12/21 vs. NY Giants*32	24	290	75.0	2	1	47t	2/9	110.2	1	0	0	L 27-37
12/28@ Seattle*37	26	243	70.3	0	2	20	4/40	65.5	0	0	0	L 6-20
Totals 229	145	1,657	63.3	8	7	63t	18/116	83.9	10	10	1	
2015 MINNESOTA Att.	Comp.	Yards	Pct.	TD	INT	Lg	Sk/Yds	Rating	Rush	Yds	TD	Score
11/8 vs. St. Louis 6	2	15	33.3	0	0	9	1/11	42.4	1	-1	0	
11/22 vs. Green Bay1	0	0	0.0	0	0	0	0/0	39.6	0	0	0	
12/27 vs. NY Giants 0	0	0	0.0	0	0	0	0/0	0.0	3	-4	0	
Totals7	2	15	28.6	0	0	9	1/11	39.6	4	-5	0	
2016 MINNESOTAAtt.	C	Vd-	D-4	TD	INT		Cl. DGI-	D-4'	Durch	V-I-	TD	Score
9/11 @ Tennessee*33	Comp. 18	Yards 236	Pct. 54.5	0	INT O	<b>Lg</b> 33	Sk/Yds 0/0	Rating 77.3	Rush 2	Yds 8	0	W 25-16
.,			54.5	U	U	33	U/U	//.3	2	8	U	VV 25-16
9/18 vs. Green Bay D												
9/25 @ Carolina D 10/3 vs. NY Giants D												
10/9 vs. Houston D												
•												
10/23 @ Philadelphia D	וטאטו פו	LAY										
10/31@ Chicago 11/6vs. Detroit												
11/13@ Washington												
11/20vs. Arizona												
11/24 @ Detroit												
12/1vs. Dallas												
12/11@ Jacksonville												
12/11 @ Jacksonville												
12/18 vs. Indianapolis 12/24 @ Green Bay												
1/1/17 vs. Chicago												
-	10	225	54.5	0		22	0/0	77.3	2	8	0	
Totals 33	18	236	54.5	U	0	33	0/0	11.3	2	ğ	U	

HILL'S TOUCHDOWNS	
GAME	Play
vs. Minnesota. 12/9/07	
vs. Cincinnati. 12/15/07	
	31 pass to J. Morgan, 18 pass to V. Davis
	2 pass to V. Davis, 2 pass to B. Johnson, 1 run
	4 pass to F. Gore, 3 pass to B. Johnson
@ St. Louis. 12/21/08	
vs. Washington, 12/28/08	
@ Arizona, 9/13/09	
@ Minnesota, 9/27/09	
vs. St. Louis, 10/4/09	13 pass to V. Davis, 24 pass to J. Morgan
vs. Philadelphia, 9/19/10	
@ Minnesota, 9/26/10	5 pass to T. Scheffler
	23 pass to C. Johnson, 21 pass to C. Johnson
vs. St. Louis, 10/10/10	1 pass to C. Johnson, 3 pass to B. Pettigrew, 26 pass to N. Burleson
@ New York Giants, 10/17/10	14 pass to N. Burleson
	20 pass to C. Johnson
@ Dallas, 11/21/10	9 pass to N. Burleson, 14 pass to C. Johnson
	19 pass to C. Johnson
	20 pass to B. Pettigrew, 53 pass to J. Best
vs. Minnesota, 1/2/11	7 pass to N. Burleson
	3 pass to C. Johnson, 46 pass to T. Young
	63 pass to K. Britt
	35 pass to T. Mason, 4 pass to C. Harkey, 2 run
	35 pass to J. Cook, 1 pass to J. Cook
	23 pass to L. Kendricks, 47 pass to C. Givens
Total	

## **SWEET HOME MINNESOTA**

Shaun Hill, who enters his 15th NFL season, returned to Minnesota in 2015 after beginning his professional football career with the Vikings as a rookie free agent in 2002. Hill served as a backup during his first Vikings tenure (2002-05) before moving on to San Francisco, Detroit and St. Louis, where he started 34 combined games. Hill was allocated to Amsterdam of NFL Europa for the 2003 season to hone his skills and thrived when given the opportunity to start. In 2015, Hill saw action in 3 games while backing up 3rd-year QB Teddy Bridgewater, including a game-winning FG drive in OT to lift the Vikings over his former team, St. Louis. While undrafted, Hill's work ethic and ability to adjust have helped him outlast the QBs drafted in 2002.

QBs DRAFTED IN 2002	
PLAYER, COLLEGE	.TEAM, ROUND, SELECTION
David Carr, Fresno State	Houston, 1, #1
Joey Harrington, Oregon	Detroit, 1, #3
Patrick Ramsey, Tulane	Washington, 1, #32
Josh McCown, Sam Houston State	Arizona, 3, #81
David Garrard, East Carolina	Jacksonville, 4, #108
Randy Fasani, Stanford	Carolina, 5, #137
Kurt Kittner, Illinois	Atlanta, 5, #158
Brandon Doman, Brigham Young	
Craig Nall, Northwestern State	
J.T. O'Sullivan, California-Davis	New Orelans, 6, #186
Seth Burford, Cal Poly-SLO	
Jeff Kelly, Southern Mississippi	Seattle, 7, #232
Ronald Curry, North Carolina	Oakland, 7, #235
Wes Pate, Stephen F. Austin	Baltimore, 7, #236





## **RONNIE HILLMAN #33**

POSITION: RUNNING BACK HEIGHT/WEIGHT: 5-9/195 DOB: 9/14/91

HOMETOWN: LA HARBA, CA

COLLEGE: SAN DIEGO STATE
ACQUIRED: FA '16

NFL SEASON: 5
VIKINGS SEASON: 1

2016 GP/GS

Career GP/GS

Playoffs GP/GS

49/14 2/0

- Received AFC Offensive Player of the Week after rushing for a career-high 117 yards San Diego (1/3/16).
- Set a Broncos' postseason rookie record by carrying the ball 22 times in the AFC Divisional Playoff Game vs. Baltimore (1/12/13).

**OFF THE FIELD** Studied social science at San Diego State... Played on a youth football team in Los Angeles coached by rapper Snoop Dogg.

PRO Has appeared in 49 games (14 starts), totaling 1,839 yards and 12 TDs on 454 carries (4.1 average)...Registered career highs in all rushing categories in 2015: 207 rushes for 863 yards (4.2 average) and 7 TDs, including a 72-yard career-long gain... Posted 434 yards and 3 TDs, adding 21 receptions for 139 yards, in 8 games (4 starts) in 2014...Recorded a Broncos postseason rookie-record 22 carries for 83 yards in Denver's AFC Divisional Playoff Game vs. Baltimore (1/12/13)...Selected in the 3rd round (67th overall) by Denver in the 2012 NFL Draft.

**Honors** Earned **AFC Offensive Player of the Week** after rushing for a career-best 117 yards San Diego (1/3/16).

2016 Made his Vikings debut, securing a 2-yard reception and rushing for a 6-yard loss, at Philadelphia (10/23)...Inactive vs. Houston (10/9), vs. NY Giants (10/3) and at Carolina (9/25)... Signed with Minnesota on 9/21 after being released by Denver on 9/3.

2015 Set career highs in games played (16), starts (10), carries (207), rushing yards (863), rushing average (4.2), rushing TDs (7), 100-yard rushing games (4) and receptions (24)...Saw action in all 3 of Denver's playoff games (2 starts), posting 32 carries for 54 yards...Named AFC Offensive Player of the Week after tallying his 4th 100-yard rushing output of the season – a 117-yard, 1-TD effort – vs. San Diego (1/3)...Posted 21 carries for 102 yards (4.2 avg.) at Chicago (11/22)...Scored on a pair of first half runs vs. Green Bay (11/1)...Totaled a career-high 111 yards on 20 carriers (5.6 avg.) at Cleveland (10/18)...Totaled 11 carries for 103 yards (9.4 average) with a career-long 72-yard TD – 4th longest scoring run in team history – vs. Minnesota (10/4).

2014 Rushed 106 times for 434 yards (4.1 average) with 3 TDs, adding 21 receptions for 139 yards (6.6 average) and 1 TD...Returned for Denver's final regular-season game (missed games 10-15 with a foot injury) and totaled 56 rushing yards on 15 carries (3.7 average) vs. Oakland (12/28)...Rushed for 109 yards on 20 carries (5.5 average) vs. San Diego (10/23)...Notched his first career multiple-TD game with 2 rushing scores on Sunday Night Football vs. San Francisco (10/19)...Became just the 4th player in team history to reach the century mark in his 1st NFL start when he rushed for a then-career-high 100 yards on 24 carries (4.2 average) at New York Jets (10/12).

2013 Totaled 55 carries for 218 yards (4.0 average)...Posted 4 catches for 42 yards at Dallas (10/6)...Averaged 7.3 yards per carry, rushing 9 times for a game-high 66 yards on Monday Night Football vs. Oakland (9/23).

2012 Finished 3rd on the team with 330 rushing yards and 1 TD on 85 carries...Relieved injured starter Knowshon Moreno in Denver's AFC Divisional Playoff Game vs. Baltimore (1/12) and totaled 83 yards on 22 carries (3.8 average) to mark the most attempts by a Broncos rookie in postseason history...Ran the ball a team-high 12 times for 59 yards vs. San Diego (11/18)... Scored his 1st career TD on a 5-yard run at Carolina (11/11)... Set career marks with 14 carries for 86 yards (6.1 average) and a long of 31 vs. New Orleans (10/28)...Made his NFL debut, registering two carries for seven yards and one catch for one yard vs. Houston (9/23).

COLLEGE Compiled 15 100-yard rushing games and 3 200-yard outputs, while scoring 36 rushing touchdowns...Named first-team All-Mountain West Conference as a redshirt sophomore in 2011 after rushing for a career-high 1,711 yards and 19 TDs on 311 carries (5.5 average) and earning MWC Player of the Week honors on 3 occasions...Ranked 4th in the NCAA in rushing (131.6 ypg) and ninth in scoring (9.2 ppg) in 2011...Selected as the MWC Freshman of the Year in 2010 after totaling 262 carries for 1,532 yards (5.8 avg.) with 17 TDs.

PREP Attended La Habra (CA), where he led his team to the 2008 CIF Southern Section Southwest Division title after rushing for 1,251 yards and 14 TDs on just 97 carries (12.9 average) as a senior...Accounted for 2,104 all-purpose yards and 27 total TDs to earn first-team all-county honors from the *Orange County Register*...Also selected as the Freeway League MVP... Earned Southeast Division Offensive Player of the Year honors following his junior season in which he amassed 1,615 yards and 20 TDs rushing.

#### HILLMAN'S NFL TOTALS

		RU	SHING				RE	CEIVING		
YearGP/GS	No.	Yds.	Avg.	Lg	TD	No	Yds	Avg	Lg	TD
2012 (Den)14/0	85	330	3.9	31	1	10	62	6.2	29	0
2012 (Den)1/0	22	83	3.8	11	0	3	20	6.7	11	0
2013 (Den) 10/0	55	218	4	19	1	12	119	9.9	19	0
2014 (Den)8/4	106	434	4.1	37t	3	21	139	6.6	16	1
2014 (Den)1/0	2	8	4	10	0	0	0	0	0	0
2015 (Den)10/10	207	863	4.2	72t	7	24	111	4.6	14	0
2015 (Den) 3/2	32	54	1.7	9	0	1	7	7	7	0
2016 (Min)1/0	1	-6	-6.0	-6	0	1	2	2.0	2	0
Total49/14	454	1839	4.1	72t	12	68	433	6.4	29	1
Playoffs5/2	<i>56</i>	145	2.6	11	0	4	27	6.8	11	0

#### SINGLE-GAME CAREER HIGHS

Rushing Attempts	24 at New York Jets, 10/12/14
Rushing Yards	117 vs. San Diego, 1/3/16
Rushing TDs	2 vs. San Francisco, 10/19/14; vs. Green Bay, 11/1/15
Long Rush	72t vs. Minnesota, 10/4/15
Receptions	7 at New England, 11/2/14; vs. Oakland, 12/13/15
Receiving Yards	47 at New England, 11/2/14
Receiving TDs	1 at New England, 11/2/14
Long Reception	29 vs. Oakland, 9/30/12

Γ	HILLMAN'S 100-YARD GAMES	
	GAME	RUSHES-YDS-TDs
ı	at New York Jets, 10/12/14	24-100-0
Т	vs. San Diego, 10/23/14	20-109-0
ŀ	vs. Minnesota, 10/4/15	11-103-1
ı	at Cleveland, 10/18/15	20-111-0
П	at Chicago, 11/22/15	21-102-0
Ŀ	vs. San Diego, 1/3/16	15-117-1

HILLMAN'S TOUCHDOWNS	
GAME	PLAY
at Carolina, 11/11/12	5 run
vs. Oakland, 9/23/13	1 run
vs. San Francisco, 10/19/14	37 run, 1 run
at New England, 11/2/14	
at Detroit, 9/27/15	1 run
vs. Minnesota, 10/4/15	72 run
vs. Green Bay, 11/1/15	1 run, 15 run
vs. Kansas City, 11/15/15	1 run
vs. New England, 11/29/15	19 run
vs. San Diego, 1/3/16	23 run
Total	13 (12 run, 1 pass)



## **DANIELLE HUNTER #99**

POSITION: DEFENSIVE END HEIGHT/WEIGHT: 6-5/252 DOB: 10-29-94 HOMETOWN: KATY. TX COLLEGE: LSU
ACQUIRED: D3 (#88) '15
NFL SEASON: 2
VIKINGS SEASON: 2

- Earned spot on PFWA All-Rookie team in 2015.
- Ranked 2nd in the NFL among 2015 rookies with 6.0 sacks.
- · Born in Jamaica, moved to the United States at age 8.

**OFF THE FIELD** Name is pronounced Duh-neal...Parents are of Jamaican descent; the family moved to the United States when Danielle was 8 years old...Majored in sports administration at LSU...Enjoys flying his Inspire 1 drone...During 2016 NFL Draft, he announced the Vikings 4th-round pick, Willie Beavers from Western Michigan, during a community event at Mall of America...Enjoys motor sports and is a Mopar enthusiast.

## HONORS Named to 2015 PFWA All-Rookie team.

PRO Scored his 1st-career TD on a 24-yard fumble recovery at Tennessee (9/11/16), pairing with LB Eric Kendricks (77-yard INT-TD) to mark the 6th time in team history TDs were scored by INT and fumble returns in a single game...Gained playing time late in his rookie campaign, posting 3.5 sacks in the final 4 regular season games...Selected to Pro Football Writers of America All-Rookie team in 2015...Was the youngest player in the NFL in 2015, born 10/29/94, celebrating his 21st birthday 3 days before notching his 1st career full sack at Chicago (11/1) against Jay Cutler...The 3rd of 3 defensive players drafted by the Vikings with their opening 3 picks in 2015...The last LSU player drafted by the Vikings was DT Henry Thomas in 3rd round (#72) of 1987 draft, the beginning of a standout career... Played 5 seasons of football, 2 as a prep and 3 in college, before being selected in the NFL...Drafted in 3rd round (#88) in 2015.

2016 Notched 5 tackles (3 solo) at Philadelphia (10/23)... Recorded 3 tackles (1 solo), 1 sack, 1 TFL, 1 PD and a careerhigh-tying 7 QBHs vs. Houston (10/5)...Tallied 2 solo stops vs. NY Giants (10/3)...Posted 5 tackles (1 solo), 1.0 TFL, 1.0 sack and 4 QBHs at Carolina (9/25)...Dropped QB Cam Newton in the Panthers end zone for the Vikings' 1st safety since 12/4/2011 (Jared Allen vs. Denver) and the 1st on the road since 10/5/03 (at Atlanta)...Became the 2nd player in team history (Jared Allen, 2009) to produce a safety (Week 3) and return a fumble for a TD (Week 1) in the same season...Recorded 4 tackles (3 solo), including 1 TFL and 1 sack, 2 QBHs and 1 FF vs. Green Bay (9/18)...Scored his 1st-career TD on a 24-yard fumble recovery at Tennessee (9/11)...Paired with LB Eric Kendricks (77-yard INT-TD) to mark the 6th time in team history TDs were scored by INT and fumble returns in a single game...Also recorded 4 tackles (3 solo), 1 sack, 1 TFL and 5 QBHs against the Titans.

2015 Continued to develop throughout his rookie season, playing his best in the final month of the season...Earned spot on PFWA All-Rookie team...Was 1 of 7 Vikings rookies to start during the season...Ranked 2nd in the NFL for sacks by a rookie with 6.0, trailing only Washington LB Preston Smith...Started 1st career game vs. Kansas City (10/18) and notched 1st shared sack of his career, teaming with Sharrif Floyd to sack Alex Smith...Had season-best 6 tackles and 1.5 sacks vs. Chicago (12/20)...Had 3-game streak late in the regular season when had a sack in each contest- at Arizona (12/10), vs. Chicago (12/20) and vs. NY Giants (12/27)...Played in 1st career playoff game vs. Seattle (1/10/16), notching 4 tackles in Wild Card Playoff game...Was inactive for a pair of games- vs. Detroit (9/20) and vs. San Diego (9/27).

COLLEGE Full-time starter for the Tigers as a sophomore and junior...Played in 38 games with 23 starts, capping his career with 23 consecutive starts...Had 4.5 sacks and 21.0 tackles for loss in his career along with 142 tackles...Started all 13 games as a junior...Scored lone career TD vs. Mississippi State when he picked up a QB Dak Prescott fumble and rumbled 25 yards for the score on the 1st play of the 2nd half...Led LSU with 13.0 tackles for loss and ranked 10th in the SEC...Keyed Tigers defense that led the SEC with 316.8 yards allowed, 164.2 passing yards allowed and ranked #2 in the conference in points allowed at 17.5 points per game...Notched career-best 12 tackles against Auburn...Helped in upset win over #3 Ole Miss with 9 tackles and 2 tackles for loss in the 10-7 victory... Capped college career with 9 tackles against Notre Dame in

Music City Bowl...Started 10 of the 13 games he played as a sophomore...Earned 1st start in 4th game of sophomore season against Auburn and never let go of the job...In 1st career start, had 8 tackles against eventual National Champion runner-up Auburn...Had 4 tackles and a sack in Outback Bowl win over lowa...Saw action in 12 games as a freshman...Played primarily on special teams as a freshman.

**PREP** Ranked as a 4-star recruit at Morton Ranch High in Katy, TX...Helped school earn 1st Class 5A state playoff appearance... Played DE and TE.

HUNTER'S SACKS		
GAME	QB	SACK
vs. Kansas City, 10/18/15	Alex Smith	0.5
@ Chicago, 11/1/15	Jay Cutler	1.0
@ Oakland, 11/15/15	Derek Carr	1.0
@ Arizona, 12/10/15		
vs. Chicago, 12/20/15	Jay Cutler	1.5
vs. NY Giants, 12/27/15	Eli Manning	1.0
at Tennessee, 9/11/16	Marcus Mariota	1.0
vs. Green Bay, 9/18/16		
at Carolina, 9/25/16		
vs. Houston, 10/9/16	Brock Osweiler	1.0
Total		10.0

#### HUNTER'S NFL TOTALS

	Tackles								Special	
YearGP/GS	Solo	Asst.	Total	Sacks	INTs	PBU	TFL	QBH	FF/FR	Teams
2015 (Min)14/1	24	10	34	6.0	0	1	10.0	25	1/0	5
Playoffs1/0	2	2	4	0.0	0	0	0.0	8	0/0	0
2016 (Min)6/0	13	10	20	4.0	0	1	4.0	18	1/1	1
Total20/1	37	20	57	10.0	0	2	14.0	43	2/1	6
Playoffs1/0	2	2	4	0.0	0	0	0.0	8	0/0	0

#### SINGLE-GAME CAREER HIGHS

Tackles 6	. vs. Chicago, 12/20/15
Solo Tackles5	. vs. Chicago, 12/20/15
Sacks1.5	. vs. Chicago, 12/20/15
Tackles For Loss 2.0	. vs. Chicago, 12/20/15
Forced Fumble1	. 2x, last vs. vs. Green Bay 9/18/16
Fumble Recovery1	. at Tennessee, 9/11/16





# **CHARLES JOHNSON #12**

**POSITION:** WIDE RECEIVER **HEIGHT/WEIGHT:** 6-2/217

**DOB:** 2-27-89

HOMETOWN: ERLANGER, KY

COLLEGE: GRAND VALLEY STATE ACQUIRED: PS (CLE) '14 NFL SEASON: 4 VIKINGS SEASON: 3

 2016 GP/GS
 Career GP/GS
 Playoffs GP/GS

 6/2
 28/12 (PS-GB,CLE; 28/12-MIN)
 0/0

- Played part of 2013 season under Offensive Coordinator Norv Turner and Quarterbacks Coach Scott Turner in Cleveland.
- Emerged late in the season for the Vikings in 2014, leading primary receivers with 15.3 yards per catch.
- Had 1st career 100-yard game in the OT victory vs. NY Jets (12/7/14).

**OFF THE FIELD** Earned degree in biology in December 2012... Active with youth outreach programs...Aspires to a coaching career after his playing days are over...Brother played WR at Kentucky...Enjoys traveling in his free time and is trying to learn guitar...Helped Vikings honor the small Minnesota town of Caledonia and their CHS Warriors as the top football town in the state after another state title in 2015...Visited fans during the 2015 Minnesota State Fair.

PRO Led the Vikings WRs with a 15.3 yard-per-catch average during the 2014 season...Caught his 1st career TD pass on a 22-yard pass from rookie QB Teddy Bridgewater against the team that drafted him - vs. Green Bay (11/23/14)...Originally drafted by the Packers in the 7th round (#216 overall) in the 2013 NFL Draft...Went through training camp and the preseason with the Packers before being signed to their practice squad on 9/2/13...Signed to the Cleveland Browns active roster 10/12/13...Placed on Cleveland's reserve/non-football injury list on 10/16/13...Spent the 2014 preseason with Cleveland before being signed to the Vikings active roster on 9/20/14.

**2016** Saw action from scrimmage and on special teams at Philadelphia (10/23)...Posted a 2-yard reception and 16-yard kickoff return vs. Houston (10/9)...Totaled 70 yards on 2 receptions (35.0 average), including a 40-yard grab that set up a Jerick McKinnon 4-yard TD rush on the next play, vs. NY Giants (10/3)...Gained 15 yards on 2 catches vs. Green Bay (9/18)... Secured 1 reception for 5 yards at Tennessee (9/11).

2015 Saw action in 11 games with 4 starts...Had a long of 35 on key drive at Chicago (11/1)...Started season opener at San Francisco (9/14)...Had season-high 3 catches vs. Detroit (9/20) in Vikings 1st win of the season...Had 3-game stretch with a catch of 20+ yards at Detroit (10/25), at Chicago (11/1) and vs. St. Louis (11/8) with a 21-yarder, 35-yarder and 25-yarder, respectively...Was inactive for final 3 games of the season and Wild Card Playoff game vs. Seattle (1/10/16).

2014 Had breakout 1st season on the field after spending the entire 2013 season on practice squads (Green Bay and Cleveland) and reserve/non-football injury list (Cleveland)... Signed by the Vikings to the 53-man roster off Cleveland's practice squad on 9/20 and was inactive on game day for opening 2 contests...Appeared in 1st career NFL game against the team that drafted him at Green Bay (10/2)...Started 6 games, appearing in 11 during 1st season seeing the field...Caught 1st career TD in 1st start vs. Green Bay (11/23)...Had lone career 100-yard game in Vikings OT victory vs. NY Jets (12/7), ending day with 103 yards on 4 catches with a career-long 56-yard TD from Bridgewater.

2013 Drafted in the 7th round of the 2013 NFL Draft by the Green Bay Packers...Spent the preseason with the Packers before being signed to the practice squdad on 9/2/13...Signed to Cleveland's 53-man roster on 10/12/13 4 days before being placed on reserve/non-football injury.

**COLLEGE** Earned 2nd-Team All-American honors in his 2nd and final season at Grand Valley State (MI)...Caught 128 passes for 2,229 yards and 31 TDs during time at Grand Valley State... Spent 2007 season at Eastern Kentucky...Spent a season playing at Antelope Valley College (2008) before sitting out of football in 2009.

PREP Attended Lloyd Memorial High in Elsmere, KV... Standout in 3 sports- football, basketball and track...Earned All-State honors in football...Placed 3rd and 4th, respectively, at state track meet as a senior in the 200m and 100m sprints.



#### JOHNSON'S NFL TOTALS

	RECEIVING					
YearGP/GS	No.	Yds.	Avg.	Lg	TD	
2014 (Min) 11/6	31	475	15.3	56t	2	
2015 (Min)11/4	9	127	14.1	35	0	
2016 (Min)6/2	6	92	15.3	40	0	
Total28/12	46	694	15.1	56t	2	

#### SINGLE-GAME CAREER HIGHS

Receptions 6	VS.	Chicago,	11/16/14	
Receiving Yards103	VS.	NY Jets,	12/7/14	
Long Reception 56t	VS.	NY lets.	12/7/14	

Touchdown ...... 1..... vs. Green Bay, 11/23/14; vs. NY Jets, 12/7/14

JOHNSON'S TOUCHDOWNS
GamePlay
vs. Green Bay, 11/23/14 22 pass from Bridgewater
vs. NY Jets, 12/7/1456 pass from Bridgewater
Total2 (2 receiving)

JOHNSON'S 100 YARD GAME	
Game	Yds/Rec/TD
vs. NY Jets, 12/7/14	103/4/1

JOHNSON	N'S CAREER GAME-BY-GAME (*-si	tarts)				2015	MINNESOTA No.	Yards	Avg.	Long	TD
2014	MINNESOTA No.	Yards	Avg.	Long	TD	9/14	@ San Francisco* 2	27	13.5	18	0
9/7	@ St. LouisNO	T WITH	TEAM			9/20	vs. Detroit* 3	20	3.3	4	0
9/14	vs. New England NO	T WITH	TEAM			9/27	vs. San Diego*1	9	9.0	9	0
9/21	@ New Orleans IN/	ACTIVE				10/4	@ Denver I	NACTIVE			
9/28	vs. Atlanta IN	ACTIVE				10/18	vs. Kansas City I	NACTIVE			
10/2	@ Green Bay1	7	7.0	7	0	10/25	@ Detroit1	21	21.0	21	0
10/12	vs. Detroit2	22	11.0	15	0	11/1	@ Chicago1	35	35.0	35	0
10/19	@ Buffalo IN/	ACTIVE				11/8	vs. St. Louis1	25	25.0	25	0
10/26	@ Tampa Bay2	18	9.0	12	0	11/15	@ Oakland0	0	0.0	0	0
11/2	vs. Washington1	13	13.0	13	0	11/22	vs. Green Bay0	0	0.0	0	0
11/16	@ Chicago6	87	14.5	24	0	11/29	@ Atlanta0	0	0.0	0	0
11/23	vs. Green Bay* 3	52	17.3	22	1	12/6	vs. Seattle*0	0	0.0	0	0
11/30	vs. Carolina*2	41	20.5	24	0	12/10	@ Arizona0	0	0.0	0	0
12/7	vs. NY Jets*4	103	25.8	56t	1	12/20	vs. Chicago I	NACTIVE			
12/14	@ Detroit*5	72	14.4	40	0	12/27	vs. NY Giants I	NACTIVE			
12/21	@ Miami*3	38	12.7	25	0	1/3/16	@ Green Bay I	NACTIVE			
12/28	vs. Chicago* 2	22	11.0	18	0	Totals	GP/GS: 11/49	127	14.1	35	0
Totals	GP/GS: 11/631	475	15.3	56t	2	PLAY0	FFS				
						1/10/16	vs. Seattle I	NACTIVE			

## **U.S. BANK STADIUM SIGNATURE ITEMS**

Minnesota's largest public works project kept most of the work confined within the state's border. During the duration of the 31-month construction period, more than 300 Minnesota businesses contributed to U.S. Bank Stadium construction with approximately 90% of the construction dollars, or more than \$700 million going back to Minnesotans. Mortenson Construction, based out of Golden Valley, Minn., built the stadium that broke ground on December 3, 2013.



2016 MINNESOTANo.	Yards	Avg.	Long	TD
9/11 @ Tennessee*1	5	5.0	5	0
9/18vs. Green Bay*2	15	7.5	10	0
9/25 @ Carolina0	0	0.0	0	0
10/3vs. NY Giants2	70	35.0	40	0
10/9 vs. Houston1	2	2.0	2	0
10/23@ Philadelphia0	0	0.0	0	0
10/31@ Chicago				
11/6vs. Detroit				
11/13@ Washington				
11/20 vs. Arizona				
11/24 @ Detroit				
12/1 vs. Dallas				
12/11@ Jacksonville				
12/18 vs. Indianapolis				
12/24@ Green Bay				
1/1/17 vs. Chicago				
Totals GP/GS: 6/26	92	15.3	40	0



# **TOBY JOHNSON #69**

**POSITION:** DEFENSIVE TACKLE **HEIGHT/WEIGHT:** 6-4/325 **DOB:** 9-1-91

HOMETOWN: COLLEGE PARK, GA

COLLEGE: GEORGIA ACQUIRED: PS '15 NFL SEASON: 1 VIKINGS SEASON: 1

- Spent 1st week as a Viking on the practice squad for the playoff game vs. Seattle.
- Teammates at Hutchinson Community College with Vikings WR Cordarrelle Patterson.

**OFF THE FIELD** Majored in sociology at Georgia and is 1 class away from his degree...Hopes to pursue a career in criminal justice following football...Born in Moorhead, MS and moved to College Park, CA as a youngster...Played drums in his church.

PRO Joined Vikings for playoff week on practice squad, signing with club on 1/6/16...Spent time on practice squad with 3 teams during his rookie season: Jacksonville, Chicago and Minnesota...Originally signed with Tennessee as a rookie free agent, spending training camp and preseason with the Titans.

**2016** Joined the Vikings practice squad on 9/4.

2015 Finished season on Vikings practice squad during playoff week vs. Seattle, joining club on 1/6/16...Vikings were the 3rd team he was part of practice squad with during his rookie campaign...Spent 1 week with Chicago practice squad during Week 16 of NFL season, signing on 12/15 and released on 12/22...Signed to Jacksonville practice squad for opening week of season, added to Jaguars roster on 9/7 and released on 9/15... Originally signed by Tennessee as a rookie free agent following the 2015 Draft, going through preseason and training camp with Titans before his release on 9/1.

**COLLEGE** Saw action in 23 career games in his 2 seasons at UCA...Played for 2 seasons at Georgia after transferring from Hutchinson CC...Made 34 tackles and 5 TFLs at Georgia...Piled up 87 tackles, 17 TFLs, 5.0 sacks, 9 PBUs, 1 FF, 1 FR and blocked 2 kicks during his junior college career at Hutchinson.

PREP Attended Banneker High in suburban Atlanta...Earned All-State honors as a TE and All-Region recognition as a DE... Standout in basketball and football.



# **TOM JOHNSON #92**

POSITION: DEFENSIVE TACKLE HEIGHT/WEIGHT: 6-3/288

**DOB:** 8-30-84

**HOMETOWN:** MOSS POINT, MS

COLLEGE: SOUTHERN MISSISSIPPI ACQUIRED: FA '14 NFL SEASON: 6

2016 GP/GS 6/0 Career GP/GS 78/10 (40/0-NO; 38/10-MIN) Playoffs GP/GS 5/0 (1/0-MIN; 4/0-NO)

- Played in NFL Europa, Arena Football League and Canadian Football League before landing a roster spot in 2011 with New Orleans, 5 seasons after his rookie season in 2006.
- Started career-high 8 games in 2015 for the Vikings, with all 10 career starts coming as a Viking in the past 2 seasons.
- Ranked 5th among NFC DTs with 6.5 sacks on the 2014 season, his career high in sacks for his career.

**OFF THE FIELD** Majored in coaching and sport administration...Aspires to a career in real estate when his football playing days are over...Has started a non-profit in his hometown of Moss Point, MS that promotes youth education...Has a daughter, Autumn Celeste Johnson...Father works as an electrician in the local shipyards in Mississippi.

PRO Ranks 8th in the NFL among interior linemen since 2014 with 14.0 sacks, the highest total by an undrafted DT in that span...Played in 5th career playoff game when Vikings hosted Seattle in Wild Card matchup (1/10/16)...Has found a home on the Vikings line, notching best 2 seasons (2014-15) of his career in Minnesota...Re-signed with the Vikings during the 2015 offseason...Signed with the Vikings as a free agent in 2014 and had a career year, recording 6.5 sacks after entering the season with 5.0 sacks in 40 previous career games...Career took a winding path before finally earning a roster spot with New Orleans, playing in NFL Europa, the Arena Football League and Canadian Football League from 2007-10...Notched his 1st NFL sack against the Vikings in 2011...Originally entered NFL as a rookie free agent with Indianapolis in 2006, the same year Chad Greenway was a 1st-round pick by the Vikings, but did not see action in an NFL regular season game until 2011.

2016 Notched 1 tackle and 2 QBHs at Philadelphia (10/23)... Tallied 2 solo tackles, 1 sack, 1 TFL and a career-high-tyring 10 QBHs vs. Houston (10/9)...Recorded 2 tackles, 1 TFL and 1 QBH vs. NY Giants (10/3)...Posted 3 tackles (all solo) and his 1st career INT, becoming the 11th Vikings DT to notch a pick and the 1st since Kevin Williams (9/15/13 at Chi.), at Carolina (9/25)...Compiled 5 tackles (2 solo), including 2 TFL and 1 sack, and 7 QBHs vs. Green Bay (9/18)...Registered 3 QBHs at Tennessee (9/11).

2015 Started career-high 8 games and played in all 16 along with Wild Card Playoff game...Helped Vikings claim NFC North title, winning the crown in the regular season finale at Green Bay (1/3/16), snapping the Packers' 4-year streak...Notched 5.5 sacks on the season, trailing only his career-high 6.5 set in his 2014 Vikings debut...Started 8 games at DT when Sharrif Floyd would shift to NT in place of injured Linval Joseph...Posted 1st career multi-sack game vs. NY Giants (12/27) when he caught Eli Manning twice...Had career-high 7 tackles vs. St. Louis (11/8), helping hold rookie phenom Todd Gurley in check during Vikings OT victory.

2014 Had a breakout season as a reserve with the Vikings after signing as a free agent with the club during the 2014 offseason...Had streak of 4 straight weeks with at least 0.5 sack in a game- vs. Detroit (10/12), at Buffalo (10/19), at Tampa Bay (10/26) and vs. Washington (11/2)...Ranked 5th in NFC for

sacks by a DT with 6.5...Started 1st career game against his old teammates at New Orleans (9/21) and later started at Detroit (12/14)...Recorded 6.5 sacks in 16 appearances after entering the season with 5.0 sacks in 40 career games in his 1st 3 seasons...Played a key role in the Vikings defensive transformation, the most improved defense in the NFL in 2014...Started the season with a strip-sack and 2 tackles in opener at St. Louis (9/7)...Notched career-high 5 tackles vs. Carolina (11/30).

VIKINGS SEASON: 3

**2013** Played in 12 games as Saints went 11-5 and earned Wild Card berth in the playoffs...Saw action in Wild Card Playoff win at Philadelphia (1/4/14) and Divisional Game loss to eventual Super Bowl champions Seattle (1/11/14)... Had season-high 4 tackles at Seattle (12/4)...Had a pair of games with a sack- at New England (10/13) and vs. Dallas (11/10).

**2012** Had career-high 33 tackles during the season and 2.0 sacks...Had season-high 4 tackles vs. Carolina (12/30)... Notched sacks at Oakland (11/18) and at Dallas (12/23).

**2011** Made debut on an NFL regular-season roster for Saints club that went 13-3 and advanced to the NFC Divisional Playoffs...Played in both New Orleans playoff games, a win over Detroit in Wild Card round and loss at San Francisco in Divisional Round...Posted 1st career sack when he caught Christian Ponder at Minnesota (12/18).

**2010** Played for Calgary in CFL...Helped Stampeders go 13-5 in regular season before losing in West Final to Saskatchewan... Had 4.0 sacks and 39 tackles.

**2009** Saw action in 6 games for Calgary in his CFL debut season, starting all 6 games...Notched 3.0 sacks and 13 tackles... Club advanced to West Final before losing to Saskatchewan.

2008 Played in the Arena Football League with Philadelphia Soul and Grand Rapids Rampage.

2007 Allocated by Colts to NFL Europa's Cologne Centurions...

Notched 2.5 sacks...Returned to the United States to go to training camp with Colts...Released on 8/28 in roster cutdown.

**2006** Joined Colts as a rookie free agent on 5/9 and waived following preseason on 9/3...Was out of football for rest of 2006 season.

COLLEGE Played final 2 seasons with 12 starts at Southern Miss after transferring from Gulf Coast CC...Named 2nd-Team All-Conference USA as a senior at Southern Miss...Helped Golden Eagles to consecutive 7-5 seasons in 2004 and 2005, capping each season with victory in New Orleans Bowl, over North Texas and Arkansas State respectively...In 1st career game with Southern Miss, helped upset Nebraska in Lincoln 21-17 in 2004 season opener...Notched 54 tackles as a senior... Earned 2nd-Team NJCAA All-America honors in 2003 at Gulf Coast CC and was team's Defensive Line MVP both seasons

PREP Helped Moss Point (MS) High to Class SA state title in 2000...Played football as a junior and senior, earning All-State and All-Coast honors as a senior...Invited to play in Mississippi state all-star game...Did not play football until junior year.

#### JOHNSON'S NFL TOTALS

	Tackles	5							
YearGP/GS	Solo	Asst.	Total	Sacks	INTs	PBU	TFL	QBH	FF/FR
2011 (NO)13/0	11	14	25	1.0	0	1			1/0
Playoffs2/0	0	1	1	0.0	0	0			0/0
2012 (NO)15/0	21	12	33	2.0	0	0			0/0
2013 (NO) 12/0	6	9	15	2.0	0	0			0/0
Playoffs2/0	0	1	1	0.0	0	0			0/0
2014 (Min)16/2	21	11	32	6.5	0	0	8.0	30	1/0
2015 (Min)16/8	26	21	47	5.5	0	0	10.0	50	0/0
Playoffs1/0	1	1	2	0.0	0	0	0.0	1	0/0
2016 (Min)6/0	9	4	13	2.0	1	1	4.0	33	0/0
Totals78/10	94	71	165	19.0	1	2			2/0
Playoffs5/0	1	3	4	0.0	0	0		4	0/0

#### SINGLE-GAME CAREER HIGHS

Tackles	.7 vs. St. Louis, 11/8/15
Solo Tackles	.4 vs. NY Giants, 12/27/15
Sacks	.2.0 vs. NY Giants, 12/27/15
Interception	.1 at Carolina, 9/25/16
Pass Break Up	.1 2x, last at Carolina, 9/25/16
Tackles For Loss	.2.0 2x, last vs. Green Bay, 9/18/16
QB Hurries	.10 at Carolina, 9/25/16; vs. Houston, 10/9/16

Forced Fumble........... 2x, last at St. Louis, 9/7/14

## **SUPERIOR INTERIOR**

Vikings DT Tom Johnson has enjoyed the top 3 seasons of his career since joining the Vikings and helped the club rebuild the defense in the sound, disciplined image Head Coach Mike Zimmer wants. The 2016 Vikings have allowed the fewest points per game (14.0, tied) and fewest yards per game (279.5) in the NFL. Johnson is tied for 8th among DTs with 14.0 sacks since 2014.

## 2014-16 NFL SACKS BY DTs

PLAYER, TEAM	SACKS
Aaron Donald, Los Angeles	23.0
Gerald McCoy, Tampa Bay	20.0
Ndamukong Suh, Miami	18.0
Fletcher Cox, Philadelphia	17.5
Geno Atkins, Cincinnati	16.5
Kawann Short, Carolina	15.5
Jurrell Casey, Tennessee	15.0
Tom Johnson, Minnesota	14.0
Marcell Dareus, Buffalo	12.0
Timmy Jernigan, Baltimore	12.0

JOHNSON'S SACKS		
GAME	QB	SACK
@ Minnesota, 12/18/11		
@ Oakland, 11/189/12		
@ Dallas, 12/23/12	Tony Romo	1.0
@ New England, 10/13/13	Tom Brady	1.0
vs. Dallas, 11/10/13	Tony Romo	1.0
@ St. Louis, 9/7/14		
vs. New England, 9/14/14		
vs. Detroit, 10/12/14	Matthew Stafford	1.0
@ Buffalo, 10/19/14	Kyle Orton	1.0
@ Tampa Bay, 10/26/14		
vs. Washington, 11/2/14		
@ Miami, 12/21/14		
vs. San Diego, 9/27/15	Philip Rivers	1.0
@ Detroit, 10/25/15	Matthew Stafford	1.0
vs. Chicago, 12/20/15	Jay Cutler	1.0
vs. NY Giants, 12/27/15	Eli Manning	2.0
@ Green Bay, 1/3/16	Aaron Rodgers	0.5
vs. Green Bay, 9/18/16	Aaron Rodgers	1.0
vs. Houston, 10/9/16	Brock Osweiler	1.0
Total		19.0





# **LINVAL JOSEPH #98**

**POSITION:** DEFENSIVE TACKLE **HEIGHT/WEIGHT:** 6-4/329

**DOB**: 10-10-88

HOMETOWN: GAINESVILLE, FL

COLLEGE: EAST CAROLINA ACQUIRED: FA '14 NFL SEASON: 7 VIKINGS SEASON: 3

**2016 GP/GS** 6/6 Career GP/GS 87/80 (53/46-NYG; 34/34-MIN) Playoffs GP/GS 5/5 (1/1-MIN, 4/4-NYG)

- Veteran DT earned Super Bowl XLVI title as a starter with NY Giants in win over New England to cap the 2011 season.
- Named NFC Defensive Player of the Week for game vs. St. Louis (11/8/15).
- Was born in the Virgin Islands and moved with his family to Florida when he was 10 years old.

**OFF THE FIELD** Born in the Virgin Islands and moved to the U.S. at age 10, settling with his family in Florida...Has a daughter, Elani...Active with Open Door Ministry in his home town of Gainesville, FL...Visited his home islands with Vikings defensive lineman Sharrif Floyd...Floyd and Joseph have become friends as Joseph grew up in Gainesville, where Floyd attended UF...Majored in communications at ECU...Has a Maltese-Vorkie cross named Lucky...Was a state-champion weightlifter as a junior in high school...Had his #76 retired at Santa Fe HS during the 2015 of Foseson

PRO Named NFC Defensive Player of the Week vs. St. Louis (11/8/15), only the 3rd time in Vikings history a DT has been presented the award and the 1st time in his career earning the honor...Signed with the Vikings as an unrestricted free agent in 2014...Starter on Giants run to Super Bowl XLVI title after the 2011 season when the team went from a 9-7 regular season to the Super Bowl win, including road wins in the NFC Divisional Round (at Green Bay) and NFC Championship Game (at San Francisco)...Durable player with 62 starts in 69 career games and has missed only 1 game from 2011-14...Originally selected in 2nd round (#46) by Giants in 2010.

HONORS Selected as 2015 Vikings Defensive MVP...Named NFC Defensive Player of the Week vs. St. Louis (11/8/15).

2016 Notched 6 tackles (1 solo) at Philadelphia (10/23)... Registered 6 tackles (4 solo) and 4 QBHs vs. Houston (10/9)... Tallied 3 tackles (2 solo) and 1 QBH vs. NY Giants (10/3)... Posted 7 tackles (2 solo), 1.0 TFL, 1.0 sack and 3 QBHs at Carolina (9/25)... Recorded 8 tackles (5 solo), including 1 sack and a career-high-tying 3 TFL, and 5 QBHs vs. Green Bay (9/18)... Totaled 8 tackles (6 solo), 1TFL, 1 sack, 2 QBHs and 1 FR (recovered by 5 Andrew Sendejo) at Tennessee (9/11).

2015 Had strong season hampered by injuries, but helped lead Vikings stifling defense that keyed run to NFC North title... Played big role in Vikings ranking #5 in the NFL in scoring defense, allowing 18.9 points per game and ranking #13 in total defense...Named NFC Defensive Player of the Week for performance vs. St. Louis (11/8), the 1st time in his career being selected for the honor...Had a pair of 9-tackle games at Oakland (11/15) and vs. Green Bay (11/22)...Missed 4 games during the regular season but returned to start Wild Card Playoff game vs. Seattle (1/10/16), his 5th career playoff start.

2014 1 of 3 new starters along the Vikings defensive line in 2014...Started all 16 games after signing with the club as an unrestricted free agent during the offseason...Finished 2nd along the defensive line with 73 tackles, trailing only Everson Griffen (75)... Made his Vikings debut, which included 6 tackles, 1 TFL, 1.0 sack and 4 QB hurries, in the season opening win at St. Louis (9/7)... Helped the Vikings defense become the NFL's most improved in 2014, allowing 7.1 less offensive points per game than in 2013...1 of 8 new defensive starters for the Vikings in 2014.

2013 Started 15 games...Part of NYG defense that ranked #12 in the NFL in total defense...Posted career-high 10 tackles at Carolina (9/22)...Notched 7 tackles and a sack against eventual Super Bowl champion vs. Seattle (12/15)...Missed 1 game with injury, inactive vs. Philadelphia (10/6)...Notched sack in a game at Philadelphia (10/27) when he caught Matt Barkley...Shared sack on Cowboys' Tony Romo at Dallas (9/8).

2012 Started all 16 games for 1st time in career...Ranked 5th on team with 72 tackles...Notched career-high 4.0 sacks... Posted career-best 2.0 sacks at Dallas (10/28)...Had FF and FR vs. Washington (10/21).

2011 Moved into full-time starter role with 15 starts and played in 16 games...Opened all 4 playoff games en route to Super Bowl XLVI title...Had career-high 9 solo tackles vs. Green Bay (12/4)...Had a tackle and tackle for loss in Super Bowl... Had 3 tackles each in opening 3 playoff games of run to the title...Notched 1st career sack on Dolphins QB Matt Moore vs. Miami (10/30/11).

**2010** Saw time in 6 games as a rookie, inactive for 10...Had season-best 5 solo stops at Green Bay (12/26)...Played in 1st NFL game vs. Chicago (10/3).

## **LINVAL LEADS THE WAY**

The Vikings defense paved the way for the club to go 11-5, win the NFC North and rank #5 in the NFL in scoring defense, largely because of the efforts up front led by Linval Joseph. In his 2nd season with the Vikings, Joseph earned his 1st career NFC Defensive Player of the Week for his breakout game vs. St. Louis in 2015 and was honored by the team as its Defensive MVP at the end of the season. Joseph became only the 3rd Vikings DT to earn the Defensive Player of the Week, joining some elite company in Hall of Famer John Randle and Vikings legend Keith Millard. Joseph is coached by Vikings defensive line mentor Andre Patterson, who also coached Randle during some of his most productive seasons with the Vikings in 1998-99 when Randle was an All-Pro and Pro Rowler.

## VIKINGS DTs NAMED NFC DEFENSIVE PLAYER OF THE WEEK

 PLAYER, GAME

 Keith Millard, vs. Det., 10/8/89
 3 sacks, 7 tackles, 11NT

 John Randle, @ Chi., 10/25/93
 3.5 sacks, 7 tackles

 John Randle, vs. SF, 12/26/94
 2 sacks, 1 FF, 1 FR, 2 tackles

 John Randle, vs. GB, 9/22/96
 2 sacks, 2 FF, 3 tackles

 John Randle, vs. TB, 10/3/99
 2 sacks, 1 FF, 1 FR, 1 PD, 4 tackles

 John Randle, vs. Det., 1/2/00
 2 sacks, 1 FF, 3 tackles

 Kevin Williams, vs. Jax., 11/28/04
 6 tackles, 1 sack, 1 FRTD

 Linval loseph, vs. Stt, 11/8/15
 8 tackles, 3 TFL, 0.5 Sack, 4 09M

**COLLEGE** Started 27 of his 41 career games at ECU, opening 9 at NT and 18 at RDE...Earned 1st-Team All-Conference USA as a senior in 2009...Earned Honorable Mention All-Conference USA as a junior...Scored a rushing TD in 2009 for the Pirates on a 1-yard carry.

PREP Twice named Class AAA All-State and lettered 4 times in football...Earned state title in weightlifting as a junior... Competed in shot put and discus as team advanced to state meet...Holds the school record in the shot put and discus.

JOSEPH'S SACKS		
GAME	QB	SACK
vs. Miami, 10/30/11	Matt Moore	1.0
@ San Francisco, 11/13/11	Alex Smith	1.0
vs. Dallas, 9/5/12	Tony Romo	1.0
@ San Francisco, 10/14/12	Alex Smith	1.0
@ Dallas, 10/28/12	Tony Romo	2.0
@ Dallas, 9/8/13	Tony Romo	0.5
@ Philadelphia, 10/27/13	Matt Barkley	1.0
vs. Dallas, 11/24/13	Tony Romo	0.5
vs. Seattle, 12/15/13	Russell Wilson	1.0
@ St. Louis, 9/7/14	Austin Davis	1.0
vs. Detroit, 10/12/14	Matthew Stafford	0.5
@ Buffalo, 10/19/14	Kyle Orton	1.0
vs. Chicago, 12/28/14	Jay Cutler	0.5
vs. St. Louis, 11/8/15	Nick Foles	0.5
at Tennessee, 9/11/16	Marcus Mariota	1.0
vs. Green Bay, 9/18/16	Aaron Rodgers	1.0
at Carolina, 9/25/16	Cam Newton	1.0
Total		15.5

#### JOSEPH'S NFL TOTALS

	Tackles								
YearGP/GS	Solo	Asst.	Total	Sacks	INTs	PBU	TFL	QBH	FF/FR
2010 (NYG)6/0	8	3	11	0.0	0	0			0/0
2011 (NYG)16/15	34	15	49	2.0	0	3			0/0
Playoffs4/4	6	5	11	0.0	0	0			0/0
2012 (NYG)16/16	39	33	72	4.0	0	0			1/2
2013 (NYG)15/15	51	24	75	3.0	0	0			1/1
2014 (Min)16/16	44	29	73	3.0	0	1	7.0	27	0/0
2015 (Min)12/12	43	28	71	0.5	0	2	8.0	26	1/0
Playoffs1/1	4	2	6	0.0	0	0	0.0	1	0/0
2016 (Min)6/6	16	22	38	3.0	0	0	5.0	15	1/0
Totals87/80	235	154	389	15.5	0	6			4/3
Playoffs5/5	10	7	17	0.0	0	0			0/0

## SINGLE-GAME CAREER HIGHS

Tackles10 at Carolina, 9/22/13
Solo Tackles9 vs. Green Bay, 12/4/11
Sacks 2.0 at Dallas, 10/28/12
Tackles for Loss vs. St. Louis, 11/8/15; vs. Green Bay, 9/18/16
Forced Fumble vs. Washington, 10/21/12; at Dallas, 9/9/13; at Oakland, 11/15/15; at Tennessee, 9/11/16





## MATT KALIL #75

**POSITION:** TACKLE **HEIGHT/WEIGHT:** 6-7/317 **DOB:** 7-6-89

HOMETOWN: CORONA. CA

COLLEGE: SOUTHERN CALIFORNIA ACQUIRED: D1a (#4) '12 NFL SEASON: 5 VIKINGS SEASON: 5

**2016 GP/GS** 2/2

Career GP/GS 66/66 Playoffs GP/GS 2/2

- The 2nd-highest drafted offensive lineman in Vikings history behind Hall of Famer and fellow USC star Ron Yarv. #1 in 1968.
- Brother, Ryan, is a Pro Bowl C for Carolina and father, Frank, was signed by Buffalo as a C before playing in the USFL.
- Had not missed a game in his opening 5 NFL seasons with 66 consecutive regular season starts and 2 in the playoffs prior to being played on Injured Reserve on 9/23/16.

OFF THE FIELD Strong football family includes father, Frank, who played C at Arkansas and Arizona before being signed by Buffalo (1982) and going on to play in the USFL with the Arizona Wranglers (1983) and Houston Camblers (1984)... Brother, Ryan, is a Pro Bowl C for Carolina Panthers...Mother, Cheryl, was Miss California 1981...Sister, Danielle, has performed the National Anthem at NFL games, including Vikings-Carolina game in 2013 when her brothers were playing against each other for the 1st time in their careers...Majored in sociology...Owns several locations of Pieology Pizzeria in California and Minnesota...Married to Haley in 2016 offseason...Active in the Twin Cities through the Minnesota Coalition for Battered Women...Has worked to raise funds for the Cancer Research Center at the University of Minnesota.

HONORS Named to 2012 Pro Bowl...Earned 2012 All-Rookie honors from PFW/PFWA.

PRO Has started all 66 regular season games and 2 playoff games through his opening 5 years in the NFL before being placed on injured reserve (9/23/16)...Helped Adrian Peterson run to 2nd-best rushing season in NFL history with 2,097 yards in 2012 en route to earning MVP honors...Honored with a Pro Bowl berth and All-Rookie honors in 2012...Stepped into starting lineup at LT as a rookie in 2012, opening all 16 games and Wild Card playoff...Joined Todd Steussie in 1994 as the only OTs to start all 16 games of their rookie campaigns in team history (now includes T.J. Clemmings in 2015)...Was the #4 overall pick in 2012 Draft and the highest-selected offensive lineman... Became the 8th offensive lineman drafted by the Vikings in the 1st round in team history...The 2nd-highest drafted O-lineman in Vikings history behind Hall of Famer and fellow USC OT Ron Yary, the #1 overall pick in 1968... Becomes the 3rd USC OT the Vikings have drafted in the 1st round, joining Yary and Steve Riley, #25 in 1974...Was the highest-drafted Vikings player since Hall of Fame DE Chris Doleman was #4 pick in the 1985 Draft...Declared for the NFL Draft following his junior season.

**2016** Placed on Injured Reserve (hip) on 9/23...Started at LT vs. Green Bay (9/18)...Started at LT for an offensive line that did not permit a sack at Tennessee (9/11).

2015 Cleared the way for Adrian Peterson to lead the NFL with 1,485 yards rushing, the 3rd time in his career leading the NFL in rushing...Helped Vikings to 11-5 mark and NFC North championship, the 1st time since 2009 winning the Division and earning a playoff berth for the 2nd time in his career...Provided Vikings consistency at LT as rest of the line was shuffled due to injury, Kalil was the only lineman in 2015 to return to his same position from 2014...Part of offensive line that started every game as a unit, the only 2015 NFL line to do so...Started every game for the 4th consecutive season, including playoff contest vs. Seattle (1/10/16)...Part of a disciplined line unit that committed 30 penalties as an offense, the fewest by an offense in the NFL.

2014 Started all 16 games at LT for 3rd straight season...In the Vikings opening win at St. Louis (9/7), Kalil anchored the left side of the offensive line that paved the way for Cordarrelle Patterson to run for 102 yards, the highest rushing output by a WR in team history...Started all 16 games for the 3rd consecutive season...Anchored the left side of the offensive line that saw 8 different starters and 5 different starting offensive line combinations...Paved the way for 3 different leading rushers in the 1st 4 games of the 2014 campaign...Protected QB Teddy Bridgewater on his way to being named Pepsi Rookie of the Year...Cleared the way for rookie RB Jerick McKinnon to surpass to 100-yard rushing mark twice (vs. Atlanta, 9/28 and at Buffalo, 10/19)...Was the only Vikings OL to play every offensive snap of the season.

2013 Started all 16 games for the 2nd consecutive season... Joins John Sullivan as the only 2 offensive linemen to start in every game over the past 2 seasons...Played a major role in Adrian Peterson eclipsing the 1,000 yard rushing mark with 10+ rushing TDs for the 2nd consecutive season...Paved the way for 3rd-string RB Matt Asiata to tie Vikings record with 3 rushing TDs in a game vs. Philadelphia (12/15) and 2 in the final game played at Mall of America Field...Helped the Vikings offense put up a franchise-record 48 offensive points in the Metrodome vs. Philadelphia (27/15/13)...The Vikings rushing attack ranked 8th in the NFL and led the NFL with 23 rushing TDs as a team.

2012 Part of Vikings line that started all 16 games and the Wild Card playoff game as a unit...Helped Adrian Peterson set franchise record and post the 2nd-best season in NFL history with 2,097 yards en route to earning NFL MVP honors...Tabbed as an All-Rookie choice...Named to Pro Bowl roster as a late injury replacement...Paved the way for Peterson to tie his own Vikings record with 10 games over the 100-yard mark and tied his own team record with 2 games of 200+ yards during the season.

COLLEGE Consensus All-American as a junior in 2011...Joined brother, Ryan, as only the 3rd set of brothers in USC history to each earn 1st-Team All-America honors, joining Marlin and Mike McKeever and Clay and Bruce Matthews...Started his final 26 games at USC at LT along with his 1st career start coming at RT in the 2009 Emerald Bowl...Won the Morris Trophy as a junior, presented to the Pac 12's top offensive lineman, joining brother, Ryan, in winning the award in 2006, the only brother duo to earn the honor...As a junior, notched a pair of blocked PATs and FGs...Tabbed as 1st-Team All-Pac 12 as a sophomore and junior...Started 13 games as junior and 13 games as a sophomore at LT...Started 1st career game at RT in 2009 vs. Boston College in Emerald Bowl...Redshirted in 2008.

PREP Standout at Servite High in Anaheim...Earned consensus All-America honors from Parade, Super Prep and Prep Star...Named 2nd-Team USA Today All-USA honoree...Tabbed as 1st-Team All-State player as a sophomore, junior and senior...Selected as All-Trinity League Co-Lineman of the Year as a senior...A 5-star recruit by Rivals.com.

KALIL'S CAREER GAMES/STARTS	
Year	GP/GS
<b>Year</b>	16/16
Playoffs	1/1
2013 (Min)	16/16
2014 (Min)	16/16
2015 (Min)	16/16
Playoffs	1/1
2016 (Min)	2/2
Totals	66/66
Playoffs	2/2



## **JAYRON KEARSE #27**

POSITION: SAFETY HEIGHT/WEIGHT: 6-4/215 DOB: 2-11-94

HOMETOWN: FORT MYERS, FL

COLLEGE: CLEMSON ACQUIRED: D7b (#244) '16 NFL SEASON: R

VIKINGS SEASON: R

2016 GP/GS	Career GP/GS	Playoffs GP/G
6/0	6/0	0/0

- · Nephew of former NFL standout DE Jevon Kearse.
- Played on youth football teams in South Florida with future Clemson and Vikings teammate Mackensie Alexander.

**OFF THE FIELD** Related to former NFL players DE Jevon Kearse (uncle) and CB Phillip Buchanon (cousin), both 1st-round selections...Majored in communication studies at Clemson... Has a daughter, Ja'riah.

PRO Registered a career-high 6 tackles (1 solo) at Philadelphia (10/23/16)...Notched a special teams tackles in his NFL debut at Tennessee (9/11)...Selected in the 7th round (#244) of the 2016 NFL Draft after declaring after his junior year...Clemson's 9 players drafted in 2016 trailed only Ohio State's 12.

2016 Subbed for an injured Andrew Sendejo and recorded his 1st career defensive statistics, 6 tackles (1 solo), at Philadelphia (10/23)...Posted 1 special teams tackle vs. Houston (10/9)... Competed on special teams vs. Houston (10/9), vs. NY Giants (10/3), at Carolina (9/25) and vs. Green Bay (9/18)...Tallied 1 special teams tackle in his NFL debut at Tennessee (9/11).

**COLLEGE** A 2-year starter at SS, appearing in 40 games with 29 starts at Clemson...Earned 1st-team All-American honors from the AP in 2015, totaling 87 tackles, 6.5 TFLs, 1 INT and 8 PBUs...Shared Player of the Game honors after setting a careerbest with 3 TFLs vs. Georgia Tech (10/10/15)...Had 10 tackles in the Capital One Orange Bowl vs. Oklahoma (12/31/15)... Recorded 3 tackles in the National Championship Game against Alabama (1/11/16)...Had 67 tackles, 5 TFLs, 3.0 sacks, 2 INTs and 7 PBUs in 2014...Collected 4 tackles and 1 INT at #1 Florida State (9/20/14)...Had 4 tackles and 1 FR in the Russell Athletic Bowl vs. Oklahoma (12/29/14)...Totaled 55 tackles, 0.5 TFLs and a career-high 4 INTs in 2013...Had 9 tackles and a key INT vs. Ohio State (1/13/14) in the Orange Bowl.

PREP Was rated the #16 athlete in the nation by Rivals. com...Named the area Defensive Player of the Year at South Fort Myers HS...Helped his team to an 11-2 record as a senior... Scored 10 total TDs on offense as a senior...Had 1,600 rushing yards and 17 TDs as a junior...Attended the same HS as Bills WR Sammy Watkins, who also played at Clemson...Played in the Offense-Defense Bowl in Houston.

#### **KEARSE'S NFL TOTALS**

Tackles										Special
YearGP/GS	Solo	Asst.	Total	Sacks	INTs	PBU	TFL	QBH	FF/FR	Teams
2016 (Min)6/0	1	5	6	0.0	0	0	0	0	0/0	1
Totals6/0	1	5	6	0.0	0	0	0	0	0/0	1

#### SINGLE-GAME CAREER HIGHS (\* playoffs)

Tackles	4	at	Philadelphia,	10/23/16
Solo Tackles	.1	at	Philadelphia,	10/23/16
Special Teams Tackles	1	٧c	Houston 10	9/16





## **ERIC KENDRICKS #54**

**POSITION:** LINEBACKER **HEIGHT/WEIGHT:** 6-0/232 **DOB:** 2-29-92

HOMETOWN: FRESNO, CA

COLLEGE: UCLA
ACQUIRED: D2 (#45) '15
NFL SEASON: 2
VIKINGS SEASON: 2

• The 2nd Vikings rookie to lead team in tackles in team history and the 1st since 1961 expansion season when Rip Hawkins led the club.

• UCLA's all-time leading tackler with 481 career stops. Led the nation in solo tackles (101) in 2014.

OFF THE FIELD Earned his degree in political science... Father, Horace, was a RB at UCLA and went on to play in the Canadian Football League...Brother, Mychal, attended California and was drafted by the Philadelphia Eagles in the 2nd round (#46 overall) in the 2012 NFL Draft, 1 pick lower than little brother Eric would go 3 years later...The Kendricks brothers will face each other during the 2016 regular season when the Vikings visit Philadelphia...Named to the Athletic Director's Honor Roll each year from 2011-14..."Leap Year" baby born on 2/29/92 in Clovis, CA....1 of 8 siblings.

HONORS Named NFC Defensive Player of the Week for game at Tennessee (9/11/16)...Named to PFWA All-Rookie Team for 2015...Earned NFC Defensive Rookie of the Month for October 2015.

PRO Scored his 1st-career TD, returning an INT 77 yards, at Tennessee (9/11/16)...Paired with DE Danielle Hunter (24-yard FR-TD) to mark the 6th time in team history TDs were scored by INT and fumble returns in a single game...Took over regular starting role for Vikings at MLB as a rookie in 2015...Became the 2nd Vikings rookie to lead team in tackles when he posted 105 in 2015 (Rip Hawkins, 1961)...Selected in the 2nd Round with the #45 overall pick in 2015 NFL Draft...College roommate and teammate of 2014 1st-round selection, Anthony Barr.

2016 Led the team with 12 tackles (9 solo) at Philadelphis (10/23)...Competed against his brother, Eagles LB Mychal Kendricks, for just the 2nd time and 1st since college when Eric's UCLA Bruins played Mychal's Cal Bears...Posted 5 solo stop and 2 PD vs. Houston (10/9)...Led Vikings LBs with 8 tackles (6 solo), adding 1 PD, at NY Giants (10/3)...Recorded 12 tackles (7 solo) and 1 PD at Carolina (9/25)...Posted 5 stops (3 solo), including 1 TFL, 1 FF (recovered by S Andrew Sendejo) and 1 PD vs. Green Bay (9/18)...Scored his 1st-career TD, returning an INT Yyards, to give the Vikings its 1st lead of the day in the season opener at Tennessee (9/11)...Paired with DE Danielle Hunter (24-yard FR-TD) to mark the 6th time in team history TDs were scored by INT and fumble returns in a single game...Also posted 7 tackles (5 solo), including 1 TFL, against the Titans.

2015 Stepped into starting role early in rookie campaign and went on to lead team in tackles with 105, the 2nd time in team history a rookie led the team in stops...Honored in postseason with spot on the PFWA/PFW All-Rookie Team...Selected as NFC Defensive Rookie of the Month for October 2015 when he had 25 tackles and 4 sacks in a 3-game span...Ranked tied for 2nd in Vikings history with 4.0 sacks by a rookie LB and ranks tied for 4th in club history for starts by a rookie LB... Helped Vikings to an 11-5 mark and NFC North title, winning the Division for the 1st time since 2009 and snapping a 4-year streak by Green Bay, winning the crown at Lambeau Field in the regular season finale...Part of rookie group that tied a team record by starting 6 players in a game when Kendricks joined T.J., Clemmings, WR Stefon Diggs, LB Edmond Robinson, CB Trae Waynes and S Anthony Harris in the starting lineup at

Arizona (12/10)...Notched season-best 13 tackles vs. Kansas City (10/18)...Had season-high 2.0 sacks at Detroit...Took over starting duties at MLB at eventual Super Bowl champion Denver (10/4), a narrow 23-20 loss, and notched 1st career sack when he hauled down future Hall of Famer Peyton Manning... Missed 2 games, vs. St. Louis (11/8) and at Oakland (11/15) with injury...Had 3-game streak with a sack- at Denver, vs. Kansas City and at Detroit.

COLLEGE All-time leading tackler in UCLA history with 481 tackles...Started 42 career games for the Bruins...Became UCLA's 1st Butkus Award winner in 2014...Won the Lott IMPACT Trophy, the 2nd straight season a Bruin won that award (Anthony Barr, 2013)...Earned All-American praise as a senior... Led UCLA in tackles each season from 2012-14...INT return for TD vs. Virginia, 3rd TD of his career...Co-Captain in 2014...Presented at team banquet with Best Leadership Award, Heart Award and Most Valuable Player Award...Co-Captain in 2013 earning honorable mention all-conference and all-academic team. Started all 14 games as a sophomore and earned honorable mention All-Pac-12 and academic all-conference as sophomore...Started 3 of his 14 contests as a freshman and ranked 2nd on the team in tackles (76), earning the Bruins Rookie of the Year award... Honorable mention as freshman All-American and Pac-12 allacademic team...Took a redshirt in 2010 and was named the team's Outstanding Scout Team Player.

PREP 3-year letter winner at Herbert Hoover High School in Fresno, CA...Saw action at LB, QB, RB, K and P...Served as team captain during his junior and senior seasons...Notched 117 tackles and 2 INTs as a senior...Scored 14 TDs on offense...Named 1st-Team All-League defense by the Fresno Bee during junior and senior campaigns...Standout in basketball and baseball... Team captain and 1st-Team All-League in 2009 in basketball... Team Captain and 1st-Team All-League in 2009-10 in baseball...Named 2010 male Tri-Athlete of the Year at Herbert Hoover HS.

## **BIG-PLAY BACKER**

Vikings LB **Eric Kendricks** scored his 1st career TD on a 77-yard INT return in Week 1 at Tennessee (9/11/16), marking the longest INT return by a LB in an NFL season opener.

# | LONGEST INT RETURNS BY LBS IN SEASON OPENER | PLAYER, TEAM, DATE | INT RETURN | Fric Kendricks, Minnesota, 9/11/2016 | 77t | Derrick Johnson, Kansas City, 9/13/2009. | 70t | 70t | 70t | 70t | 70t | 70t | 70t | 70t | 70t | 70t | 70t | 70t | 70t | 70t | 70t | 70t | 70t | 70t | 70t | 70t | 70t | 70t | 70t | 70t | 70t | 70t | 70t | 70t | 70t | 70t | 70t | 70t | 70t | 70t | 70t | 70t | 70t | 70t | 70t | 70t | 70t | 70t | 70t | 70t | 70t | 70t | 70t | 70t | 70t | 70t | 70t | 70t | 70t | 70t | 70t | 70t | 70t | 70t | 70t | 70t | 70t | 70t | 70t | 70t | 70t | 70t | 70t | 70t | 70t | 70t | 70t | 70t | 70t | 70t | 70t | 70t | 70t | 70t | 70t | 70t | 70t | 70t | 70t | 70t | 70t | 70t | 70t | 70t | 70t | 70t | 70t | 70t | 70t | 70t | 70t | 70t | 70t | 70t | 70t | 70t | 70t | 70t | 70t | 70t | 70t | 70t | 70t | 70t | 70t | 70t | 70t | 70t | 70t | 70t | 70t | 70t | 70t | 70t | 70t | 70t | 70t | 70t | 70t | 70t | 70t | 70t | 70t | 70t | 70t | 70t | 70t | 70t | 70t | 70t | 70t | 70t | 70t | 70t | 70t | 70t | 70t | 70t | 70t | 70t | 70t | 70t | 70t | 70t | 70t | 70t | 70t | 70t | 70t | 70t | 70t | 70t | 70t | 70t | 70t | 70t | 70t | 70t | 70t | 70t | 70t | 70t | 70t | 70t | 70t | 70t | 70t | 70t | 70t | 70t | 70t | 70t | 70t | 70t | 70t | 70t | 70t | 70t | 70t | 70t | 70t | 70t | 70t | 70t | 70t | 70t | 70t | 70t | 70t | 70t | 70t | 70t | 70t | 70t | 70t | 70t | 70t | 70t | 70t | 70t | 70t | 70t | 70t | 70t | 70t | 70t | 70t | 70t | 70t | 70t | 70t | 70t | 70t | 70t | 70t | 70t | 70t | 70t | 70t | 70t | 70t | 70t | 70t | 70t | 70t | 70t | 70t | 70t | 70t | 70t | 70t | 70t | 70t | 70t | 70t | 70t | 70t | 70t | 70t | 70t | 70t | 70t | 70t | 70t | 70t | 70t | 70t | 70t | 70t | 70t | 70t | 70t | 70t | 70t | 70t | 70t | 70t | 70t | 70t | 70t | 70t | 70t | 70t | 70t | 70t | 70t | 70t | 70t | 70t | 70t | 70t | 70t | 70t | 70t | 70t | 70t | 70t | 70t | 70t | 70t | 70t | 70t | 70t | 70t | 70t | 70t | 70t | 70t | 70t | 70t | 70t | 70t | 70t | 70t | 70t | 70t | 70t | 70t | 70t | 70t | 70t | 70t | 70t | 70t | 70t | 70t | 70t | 70t | 70t

#### KENDRICKS' NFL TOTALS

	Tackles								
YearGP/GS	Solo	Asst.	Total	Sacks	INTs	PBU	TFL	QBH	FF/FR
2015 (Min)14/11	80	25	105	4.0	0	2	11.0	9	0/0
Playoffs1/1	4	4	8	0.0	0	2	0.0	0	0/0
2016 (Min)6/6	35	14	49	0.0	1	7	2.0	0	1/0
Totals 20/17	115	39	154	4.0	1	9	13.0	9	1/0
Playoffs1/1	4	4	8	0.0	0	2	0.0	0	0/0

#### SINGLE-GAME CAREER HIGHS

Tackles	13	. vs. Kansas City, 10/18/15
Solo Tackles	11	. vs. Kansas City, 10/18/15
Sacks	2.0	. at Detroit, 10/25/15
Tackles for Loss	3.0	. 2x, last at Green Bay, 1/3/16
QB Hurries	4	. at Detroit, 10/25/15
Interception	1	. at Tennessee, 9/11/16
Long INT Return.	77t	. at St. Louis, 9/7/14
INT Return TDs	1	. at Tennessee, 9/11/16

Passes Defensed ......2...... vs. Kansas City, 10/18/15; vs. Houston, 10/9/16

## **ROOKIE TOPS IN TACKLES**

Vikings LB Eric Kendricks became only the 2nd rookie in team history to lead the club in tackles, a feat not accomplished since the inaugural season in 1961 when LB Rip Hawkins notched 126. Kendricks also ranked 2nd in Vikings history for sacks in a season by a rookie LB with 4.0 and tied for 4th for most starts in a season by a rookie LB with 11.

## TACKLES IN A SEASON BY VIKINGS ROOKIES

PLAYER, SEASON, TEAM RANK	TACKLES
Harrison Smith, S, 2012, #2	129
Rip Hawkins, LB, 1961, #1	126
Chris Doleman, DE, 1985, #3	109
Eric Kendricks, LB, 2015, #1	105

KENDRICKS' INTERCEPTION		
GAME	QB	INT (YDS)
@ Tennessee, 9/11/16	Marcus Mariota	1 (77t)

KENDRICKS' TOUCHDOWN	
GAME	PLAY
@ Tennessee, 9/11/16	77 INT

KENDRICKS' SACKS		
GAME	QB	SACK
@ Denver, 10/4/15	Peyton Manning	1.0
vs. Kansas City, 10/18/15	Alex Smith	1.0
@ Detroit, 10/25/15	Matthew Stafford	2.0
Total		4.0



Eric Kendricks and Chad Greenway showed their artistic talents during the Vikings 11th Annual Playground Build in 2016 at Linwood Monroe Arts School in St. Paul.



## **ZAC KERIN #67**

**POSITION:** GUARD **HEIGHT/WEIGHT:** 6-5/305

**DOB:** 8-13-91

HOMETOWN: LEWIS CENTER, OH

COLLEGE: TOLEDO
ACQUIRED: UDFA '14
NFL SEASON: 2
VIKINGS SEASON: 2

 2016 GP/GS
 Career GP/GS
 Playoff GP/GS

 3/0
 7/0
 1/0

- $\bullet$  Signed as an undrafted free agent following the 2014 NFL Draft.
- Made NFL debut vs. St. Louis (11/8/15).

**OFF THE FIELD** Will receive bachelor's degree in civil engineering from Toledo upon completion of an internship...Enjoys fishing and paintball...Father is a police officer and mother is an accountant.

PRO Saw action in 4 regular season games and the Wild Card Playoff in 2015...Began 2015 on Vikings 53-man roster but did not play in a game until his debut vs. St. Louis (11/8/15)...Entered the league as an undrafted free agent following the 2014 NFL Draft... Continued to develop throughout rookie season in 2014 spending all 16 weeks on the Vikings practice squad.

**2016** Competed from scrimmage and on special teams at Philadelphia (10/23)...Subbed at RG for an injured Brandon Fusco vs. Houston (10/9)...Competed on offense and special teams vs. NY Glants (10/3)...Was active, but did not play at Carolina (9/25), vs. Green Bay (9/18) and at Tennessee (9/11).

**2015** Spent season as backup and played on special teams... Made NFL game debut vs. St. Louis (11/8) when he replaced injured G Brandon Fusco for 1 play...Played on special teams in final 3 straight regular season games and playoff game...Saw time on career-high 10 special teams snaps vs. NY Giants (12/27) on Sunday Night Football.

2014 Was 1 of 4 Vikings to earn a place on the Vikings practice squad throughout his entire rookie season...Released in roster cuts on 8/30 and signed to practice squad on 8/31 where he remained for rest of rookie campaign...Saw preseason action with Vikings at C and on special teams...Joined Vikings on 5/13 as a rookie free agent.

**COLLEGE** Selected to the All-MAC team 3 consecutive seasons, 2013 (2nd-Team), 2012 (1st-Team), 2011 (2nd-Team)...Appeared in 50 games, earning 38 career starts. Did not miss a game over thin 13 years of his collegiate career...Anchored an offensive line that allowed only 5 sacks during the 2013 campaign, which ranked 1st nationally.

**PREP** Named 1st-Team All-District and special mention All-State at Olentangy (OH) HS... Selected to play in the North-South All-Star Game...Played OL and DL.

#### **LONDON CALLING**

The NFL has raised the profile of the game internationally in recent years, and in 2013, the Vikings experienced the 1st regular season game on international soil in club history, a 34-27 victory over the Pittsburgh Steelers. The Vikings have a proud history of playing internationally and were among the groundbreaking teams in the NFL to play overseas- playing the 1st NFL game in London and the 1st NFL game in Sweden.



Vikings practice in the shadow of Berlin's Olympic Stadium in the 1993 preseason.

#### VIKINGS INTERNATIONAL GAMES (PRESEASON)

8/6/83.... London, England ...... Minnesota 28, St. Louis 10 8/14/88 .. Goteborg, Sweden ... Minnesota 28, Chicago 21 8/7/93 ... Berlin, Germany ...... Minnesota 20, Buffalo 6 8/6/94 ... Tokyo, Japan ...... Minnesota 17, Kansas City 9





# **EMMANUEL LAMUR #59**

**POSITION: LINEBACKER** HEIGHT/WEIGHT: 6-4/245 **DOB**: 6-8-89

ACQUIRED: FA '16 NFL SEASON: 5 HOMETOWN: WEST PALM BEACH, FL VIKINGS SEASON: 1

**COLLEGE: KANSAS STATE** 

2016 GP/GS Career GP/GS 6/0 45/15 (29/15-CIN; 6/0-MIN) Playoffs GP/GS 2/1-CIN

- · Originally joined the Bengals as a rookie free agent and went on to start 15 career games.
- · Played in Cincinnati under Mike Zimmer in 2012-13 when he was the Bengals Defensive Coordinator.

OFF THE FIELD Works closely with charities in Haiti and Florida, especially with the Mission of Grace orphanage in Haiti...Returns to Haiti each offseason to do mission work... loined on 2016 Vikings by rookie CB Mackensie Alexander. who also has Haitian roots...Twin brother, Samuel, was his teammate at Kansas State and spent time with Tampa Bay... Majored in sociology...Name is pronounced luh-MUHR.

PRO Started career-best 13 games at SLB in 2014 with Bengals and ranked 3rd on team with 90 tackles... Has 2 career INTs, both coming off Joe Flacco in 2014, 1 each in the road game and home game against Baltimore...Originally joined Cincinnati as a rookie free agent in 2012, moving from practice squad to regular roster and played in 9 regular season games...Was a rookie minicamp tryout player for the Bengals in 2012 and went on to start in the Wild Card Playoff game at Houston that postseason.

2016 Competed on special teams at Philadelphia (10/23)... Totaled 4 special teams tackles (1 solo) vs. Houston (10/9)... Tallied 1 solo stop, his 1st as a Vikings, at Carolina (9/25)... Notched 1 special teams tackle vs. Green Bay (9/18) and in his Vikings debut in the season opener at Tennessee (9/11).

2015 Started 2 games and played in all 16 for the AFC North champion Bengals...Suffered knee injury in regular season finale that kept him out of the playoffs...Started games vs. Kansas City (10/4) and at Buffalo (10/18)...Notched 1st sack of career when he shared a sack when he and Carlos Dunlap teamed to wrangle Russell Wilson down vs. Seattle (10/11)... Recovered a fumble vs. San Diego (9/20) when he jumped on a muffed punt to set up a Bengals TD...Notched season-high 6 tackles at Buffalo (10/18).

2014 Had best season of his career, starting 13 of his 14 games played and ranking 3rd on team with 90 tackles...Had a pair of INTs on season, the first of his career...Started 1st career game in season opener at Baltimore (9/7), posted team-high 10 tackles and snared 1st career INT when he grabbed a Joe Flacco pass...Had 2nd INT of career later in season vs. Baltimore (10/26) when he picked off Flacco again...Had career-best 11 tackles vs. Cleveland (11/6)...Had 6 tackles in Wild Card Playoff at Indianapolis (1/4/15).

2013 Placed on injured reserve on 8/31 with shoulder injury suffered in preseason...Injured shoulder in preseason game vs. Indianapolis (8/29)...Played in 3 preseason games.

2012 Moved from rookie minicamp tryout player to earning spot on practice squad to moving to 53-man roster and eventually starting in playoff game at Houston (1/5/13)...Moved from practice squad to regular roster and played in 9 regular season games...Played in final 9 straight regular season games... Saw action in 1st career game vs. Denver (11/4)...Ranked 5th on team with 8 special teams tackles despite only playing in 9 games on season...Notched season-high 5 tackles vs. Baltimore (12/30).

**COLLEGE** Saw action in 37 games for K-State after spending 2008 at Independence Community College...Voted by teammates as a team captain in 2010 and 2011...Played safety early in college career before moving to LB as a junior...Named Honorable Mention All-Big 12 as a senior.

PREP Standout at King's Academy in West Palm Beach, FL... Selected to Honorable Mention All-State squad and All-Palm Beach County as a senior...Competed in track and field.

#### LAMUR'S NFL TOTALS

	Tackles									
YearGP/GS	Solo	Asst.	Total	Sacks	INTs	PBU	TFL	QBH	FF/FR	STT
2012 (Cin)9/0	12	7	19	0.0	0	2			0/0	
Playoffs1/1	3	1	4	0.0	0	0			0/0	
2013 (Cin)			INJ	URED RESE	RVE					
2014 (Cin)14/13	52	38	90	0.0	2 (6)	7			0/0	
Playoffs1/0	6	0	6	0.0	0	0			0/0	
2015 (Cin)16/2	20	12	32	0.5	0	3			1/0	
Playoffs			INA	ACTIVE - IN	JURED					
2016 (Min)6/0	1	0	1	0.0	0	0	0.0	0	0/0	6
Totals 45/15	85	57	142	0.5	2 (6)	12			1/0	
Playoffs2/1	9	1	10	0.0	0	0			0/0	

Tackles	11	rs. Cleveland, 11/6/14
Sack	0.5 \	rs. Seattle, 10/11/15
Fumble Recovery	1\	s. San Diego, 9/20/15
Interception	12	2x, last vs. Baltimore, 10/26/14
Special Teams Tackles	4	rs. Houston, 10/9/16

	LAMUR'S INTERCEPTIONS		
	GAME	QB	INT (YDS)
	@ Baltimore, 9/7/14	. Joe Flacco	1 (1)
	vs. Baltimore, 10/26/14	. Joe Flacco	1 (5)
	Total		
	LAMUR'S SACK		
ı	GAME	OB	SACK
	vs. Seattle, 10/11/15	. Russell Wilson	0.5



# **BRIAN LEONHARDT #87**

POSITION: TIGHT FND HEIGHT/WEIGHT: 6-5/255 DOB: 4-2-90

**COLLEGE: BEMIDII STATE** ACOUIRED: FA '16 NEL SEASON: 3 HOMETOWN: SPRING LAKE PARK, MN VIKINGS SEASON: 1

2016 GP/GS PS

Career GP/GS 16/3 (12/3-OAK, 4/0-SF) Playoffs GP/GS n/n

- · Minnesota native, attended high school and college in-state at Spring Lake Park HS and Bemidii State.
- · Joins Marcus Sherels (Rochester), Adam Thielen (Detroit Lakes), Isaac Fruechte (Caledonia) and C.I. Ham (Duluth) as Minnesota high school products playing for the 2016 Vikings.

OFF THE FIELD Holds degree in business administration from Bemidji State...Married to Brittany...Enjoys fishing and hunting in his free time...Participated in 2016 Minnesota Governor's Fishing Opener events on Big Sandy Lake...Shares same alma mater. Bemidii State, as 49ers GM Trent Baalke.

PRO Joined Vikings as a free agent in 2016 after spending opening 3 seasons of his NFL career with Oakland and San Francisco...Spent time with Cleveland and San Francisco in 2015 before moving to 49ers 53-man roster...Played for 49ers under TEs coach Tony Sparano and played under Sparano in Oakland in 2014 when he was interim head coach of the Raiders for 12 games, who takes over as the Vikings offensive line coach in 2016...Hauled in 1st career NFL TD pass for Oakland in NFL International Series game in London vs. Miami (9/29/14)... Caught 1st career pass in 2014 opener at NY Jets (9/7), a 12-yarder in his 1st career game played...Originally joined Oakland as a rookie free agent in 2013, spending entire rookie campaign on Raiders practice squad.

2016 Joined the Vikings practice squad on 10/5 after spending the offseason and training camp with the team.

2015 Played in the final 4 games of the season for San Francisco...Caught a 4-yard pass in 1st game as a 49er at Cleveland (12/13)...Joined 49ers 53-man roster on 12/12 and played in 1st game for team the next day at Cleveland (12/13)... Joined 49ers practice squad on 11/17, where he spent 3 weeks before his promotion to active roster...Waived from the Cleveland practice squad on 11/11 after being signed on 10/20... Spent training camp and preseason with San Francisco before his release on 9/5 in final roster cuts.

**2014** Played in 12 games with 3 starts...Caught 1st career pass in NFL debut at NY Jets (9/7)...Hauled in 1st career TD on a 3-vard toss from Derek Carr at London's Wemblev Stadium vs. Miami (9/28)...Started 1st career game at Seattle (11/2), also opening game vs. Denver (11/9) and vs. Kansas City (11/20)... Placed on injured reserve on 12/28.

#### LEONHARDT'S NFL TOTALS

		RECI	EIVING		
YearGP/GS	No.	Yds.	Avg.	Lg	TD
2014 (Oak)12/3	6	35	5.8	12	1
2015 (SF)4/0	1	4	4.0	4	0
2016 (Min)	PR	ACTICE S	QUAD		
Total16/3	7	39	5.6	12	1

2013 Spent entire rookie campaign on Raiders practice squad...Signed to practice squad on 9/2 after his release in roster cuts on 8/31...Spent training camp and preseason with Raiders...Had 2 catches for 37 yards in Raiders preseason.

COLLEGE Played in 43 career games for the Beavers... Hauled in 112 catches for 1.431 vards and 15 TDs...Selected to Daktronics All-America 2nd-Team Offense as a junior and Honorable Mention All-America by D2Football.com after leading team with 35 catches...Earned 1st-Team All-Northern Sun Intercollegiate Conference as a sophomore and junior, adding Honorable Mention All-NSIC as a freshman...Competed on Bemidji State track and field team as a thrower, earning 3rd in the NSIC indoor conference meet and 4th in outdoor.

PREP Attended Spring Lake Park High School in northern Twin Cities suburb of Blaine...Garnered All-State honors as a senior in 2007...Was an All-State honoree in track as a shot put and discus thrower...Competed in wrestling where he was a 2-time All-State honoree and 2-time team captain wrestling at 215 pounds.



Brian Leonhardt grew up fishing and hunting in Minnesota and helped pass on his passion for the outdoors to youth during the 2016 Minnesota Governor's Fishing Opener activities on Big Sandy Lake.

Receptions	1 7x, last at Cleveland, 12/13/15
Receiving Yards	12 at NY Jets, 9/7/14
Long Reception	12 at NY Jets, 9/7/14
Touchdown	1 vs. Miami, 9/28/14

```
LEONHARDT'S TOUCHDOWN (*International Series - London)
vs. Miami (9/28/14)*.....3 pass from D. Carr
Total.......1 (1 receiving)
```



# **7ACH I INF #48**

**POSITION: FULLBACK** HEIGHT/WEIGHT: 6-1/233 **DOB:** 4-26-90 HOMETOWN: OXFORD, MI

1/0

COLLEGE: SMU ACOUIRED: UDFA '13 NFL SEASON: 4 VIKINGS SEASON: 4

2016 GP/GS Career GP/GS Playoffs GP/GS 6/2 26/8

- . Tied with Eric Dickerson for rushing TDs at SMU with 47, 2nd in SMU history with 4,185 rushing yards, trailing only the
- · Conference USA Offensive Player of the Year in 2012.

OFF THE FIELD Received bachelor's degree in sport management...Married to McKenzie, couple has a daughter, Blake... Prior to game at Detroit in 2013 season opener, was inducted into his high school hall of fame at nearby Oxford, MI...Younger brother, Prescott, is a RB at SMU.

PRO Had best season as a pro in 2015, scoring 3 TDs on 12 offensive touches and helped pave the way for Adrian Peterson to lead the NFL in rushing with 1,485 yards...Played in 1st career game at Detroit (9/8/13) and scored 1st career vs. Detroit (9/20/15) against his home town team he grew up rooting for... Went from rookie free agent to making his 1st career start in his 3rd career game vs. Cleveland (9/22/13)...Made his NFL debut on 9/8/13 at Detroit, caught 1 pass for 8 yards...Signed with the Vikings as an undrafted free agent on 5/3/13...Recorded the longest offensive play in the 2013 preseason with a 61-yard TD reception against Houston (8/9/13).

2016 Posted 2 carries for 2 yards at Philadelphia (10/23)... Gained 6 vards on 3 carries (both career highs) vs. NY Giants (10/3)...Competed from scrimmage and on special teams vs. Houston and at Carolina (9/25)...Notched 1 special teams tackle vs. Green Bay (9/18)...Helped block for an offense that did not permit a sack, at Tennessee (9/11).

2015 Scored 3 TDs, 2 by rushing and 1 receiving, on only 12 offensive touches...Key blocker for Adrian Peterson as he led the NFL with 1,485 yards rushing and ran for 11 TDs en route to All-Pro and Pro Bowl honors along with being named FedEx Ground Player of the Year honors...Played in all 16 games with 5 starts and played in Wild Card Playoff...His 3 TDs were tied for 3rd in the NFL among FBs...Started 1st career game and scored 1st career TD on a 1-yard run vs. Detoit (9/20), his hometown team he rooted for as a kid...Hauled in career-long 49-yard reception at Detroit (10/25), the 2nd-longest Vikings pass play of the season behind Jarius Wright's 52-yarder...Scored 1st career receiving TD on a 4-yard pass from Teddy Bridgewater vs. Chicago (12/20)...Caught 2 passes in Wild Card Playoffs vs. Seattle (1/10/16) for 7 yards.

2014 Played in 1 game for the Vikings during the 2014 campaign...Finished the season with 1 assisted special teams tackle in his 1st game active during the 2014 season, the season finale against Chicago (12/28)...Was inactive for 12 games, spent 2 weeks on the practice squad and 1 week not with the team... Assisted on 1 special teams tackle against Chicago (12/28), which was his 1st NFL tackle.

2013 Appeared on offense in his NFL debut at Detroit (9/8) and caught 1 pass for 8 yards...Made his 1st NFL start vs. Cleveland (9/22)...Filled in at FB while regular starter Jerome Felton was serving NFL suspension...Placed on IR with an ankle injury on 9/23...Had impressive start to his NFL career when he caught a 61-yard TD in his 1st preseason action vs. Houston (8/9).

COLLEGE Totaled 4,185 rushing yards, which is 2nd in school history behind Eric Dickerson, and added 47 rushing TDs, which is tied for the most in school history with Dickerson, in 50 career games, including 41 starts...Only player in SMU history to have 3 seasons of 1,200+ rushing yards...Had 4,784 career all-purpose yards (2nd at SMU) and 282 career points (3rd at SMU)...Named the Conference USA Offensive Player of the Year after rushing for 1,278 yards and 13 TDs in 2012...Selected 1st-Team All-C-USA 3 straight seasons (2010-12).

PREP Attended Oxford HS in Michigan where he was an All-State selection after rushing for 1,723 yards and 17 TDs...Threw for 3 TDs as a senior...Recorded 154 tackles, forced 8 fumbles and recovered 4 fumbles while playing defense...Finished 3rd at state in wrestling...Inducted into the Oxford HS Hall of Fame prior to the 2013 NFL season.

# LINE'S NFL TOTALS

RUSHING			RECEIVING									
Year GP/GS	No.	Yds.	Avg.	Lg	TD	No.	Yds.	Avg.	Lg	TD	STT	
2013 (Min)3/1	0	0	0.0	0	0	1	8	8.0	8	0	0	
2014 (Min)1/0	0	0	0.0	0	0	0	0	0.0	0	0	1	
2015 (Min)16/5	6	10	1.7	3	2	6	95	15.8	49	1	2	
Playoffs1/0	0	0	0.0	0	0	2	7	3.5	11	0	1	
2016 (Min)6/2	5	8	1.6	2	0	0	0	0.0	0	0	1	
Total 26/8	10	18	1.8	3	2	7	103	14.7	49	1	4	
Playoffs 1/0	0	0	0.0	0	0	2	7	3.5	11	0	1	

Receptions1 7x, last vs. Chicago, 12/20/15	Game
Receiving Yards 49 at Detroit, 10/25/15	vs. Detroit,
Long Reception 49 at Detroit, 10/25/15	vs. San Die vs. Chicago
Receiving TD1 vs. Chicago, 12/20/15	Total
Rushesvs. NY Giants, 10/3/16	
Rushing Yards 6 vs. NY Giants, 10/3/16	
Long Rush	ts, 12/27/15
Rushing TD	, 9/27/15

LINE'S TOUCHDOWNS	
Game	Play
vs. Detroit, 9/20/15	1 run
vs. San Diego, 9/27/15	1 run
vs. Chicago, 12/20/154 pas	
Total	.3 (2 rushing, 1 receiving)



# **IEFF LOCKE #18**

POSITION: PUNTER
HEIGHT/WEIGHT: 6-0/195
DOB: 9-27-89
HOMETOWN: GLENDALE, AZ

COLLEGE: UCLA
ACQUIRED: D5 (#155) '13
NFL SEASON: 4
VIKINGS SEASON: 4

2016 GP/GS 6/0 Career GP/GS 54/0 Playoffs GP/GS 1/0

 Set a Vikings rookie record with 75 punts, ranked 2nd with 23 punts inside the 20, ranked 2nd with a 44.2 gross punting average and ranked 3rd in team history with a 39.2 net average in 2013.

 Was born in Germany while his father was stationed there with the U.S. Air Force.

**OFF THE FIELD** Takes an active role in helping give back to U.S. military veterans, frequently visiting the VA hospital... Along with K Blair Walsh, makes weekly visits to a local childen's hospital...Took part in Longest Day of Golf through Tee It Up for the Troops to benefit the troops in 2015 and 2016, playing 70 and 85 holes respectively...Appeared on the UCLA honor roll each year from 2008-2012...Was a 3-year representative on UCLA's student-athlete advisory council...Graduated with a degree in economics...Has interest in going back to school to earn his MBA and run his own business...Earned 1st-Team All-Pac 12 academic honors in 2012, was named 2nd-Team twice... Presented with the Athletic Director's Academic Excellence Award in 2012...Selected as UCLA's 2011-12 Male Student-Athlete of the Year...Enjoys military history books...Was born in Frankfurt, Germany, and has lived in Kansas and Arizona.

PRO Holds Vikings career record with 38.8 net punting average (min. 100 punts) and ranks 4th in team history with a 43.5 gross average (min. 100 punts)...Has only had 16 career touchbacks on 248 punts, a touchback mark of 6.5%, the 3rd-fewest in club history (min. 100 punts)...Ranked 2nd in Vikings rookie history with a 44.2 gross punting average in 2013 and ranked 3rd in team history with a 39.2 net average...Selected in 5th round (#155 overall), the highest-selected punter in Vikings history... Joins several former UCLA teammates with Vikings...The 1st PKK selected in the 2013 NFL Draft.

2016 Tied for 2nd in the NFL with 15 punts downed inside the 20-yard line on the season...Posted a 45.3-yard gross and net average on 4 punts, dropping 2 inside the 20-yard line, at Philadelphia (10/23)...Tallied a 46.2 gross average, 36.8 net average and 1 punt inside the 20-yard line vs. Houston (10/9)... Registered a 44.0 gross average, 40.7 net average and 3 boots inside the 20-yard line on 6 punts vs. NY Giants (10/3)...Yielded a 48.4-yard gross average, a 45.6-yard net average, 3 boots inside the 20-yard line and a season-long 62-yarder on 7 punts at Carolina (9/25)...Matched a franchise record with 5 punts inside the 20-yard line, including a 50-yarder to the Packers' 9, vs. Green Bay (9/18)...Punted 3 times, downing a 51-yarder on the Titans' 14-yard line, while not allowed a TB...Held for K Blair Walsh, who tied his own team record with 4 FGM in a season opener.

2015 Punted 66 times on the season and handled all holding duties on FGs and PATs for the NFC North champions...Held for K Blair Walsh as he led the NFL with 34 FGs made on the season...Had season-best 44.0 net average vs. Detroit (9/20)... Season-high 47.7 gross average came at Oakland (11/15)... Booted season-long 61-yarder vs. St. Louis...Played in 1st career playoff action in Wild Card game vs. Seattle (1/10/16).

**2014** Punted and handled holding duties on FGs and PATs for all 16 games...Booted a season-long 62-yard punt against Atlanta (9/28)...Recorded a 50+ yard punt in 14 of his 16 games

for the 2nd-consecutive season...Kicked the exact same number of punts as his rookie campaign...Placed 21 kicks inside the 20-yard line, recorded 20 punts of 50+ yards and posted 2 boots of 60+ yards.

**2013** Punted and handled holding duties on FGs and PATs for all 16 games as a rookie...Registered at least 1 50-yard punt in 14 of his 16 games and had 24 punts of 50+ for the season...Held on Blair Walsh's NFL-record 12th consecutive FG of 50+ yards at Wembley Stadium vs. Pittsburgh (9/29) during International Series game, a 54-yarder...Handled kickoff duties for Blair Walsh vs. Carolina (10/13)...Ranked 2nd in team rookie history with a 44.2 gross punting average...Finished 3rd in team rookie history with a 39.2 net average.

COLLEGE Appeared in 53 games at UCLA...Won back-to-back Pac-12 South Division Championships in 2011-12...Served as a special teams co-captain in 2012...Handled punting and kicking duties for UCLA...Ranks 2nd in UCLA history in punts (275), vardage (12,163) and punting average (44.23)...1st-Team All-Pac-12 as selected by the coaches in 2012, 2nd-Team All-Pac-12 in 2009, '10...Selected to play in the Senior Bowl...Named to The Sporting News All-Freshman team...As a senior, led Pac 12 punters with 35 punts inside the 20 (21 at or inside the opponent's 10-yard line)...Ranked 5th in the nation in gross punting average (44.3) in 2011...Earned the UCLA Tommy Prothro award in '11 for the Outstanding Special Teams Player, also shared the honor in 2009, '10...In 2010, ranked 1st in the Pac-10 and 4th in the NCAA in punting average...Recorded a career-long 81-yard punt at Arizona in 2009...Did not see action in 2008 as a redshirt.

PREP A 4-year letterman at Mountain Ridge HS in Glendale, AZ...Played WR, K and P...Was a Parade All-American, EA Sports 1st-Team All-American and ranked as the #1 kicker coming out of HS by ESPN.com...Appeared in the Under Armour All-American Game...As a senior, was selected All-Arizona and 1st-Team All-State...Team captain as a senior and named 5A all-state as a K...Standout in soccer...Named All-Region in soccer in the 3 years that he participated...Selected as 2nd-Team All-State as a junior and Region Player of the Year.

# PINNIN' 'EM DEEP

Jeff Locke has dropped 15 punts inside the opponents' 20-yard line, tied 2nd most in the NFL. During his 4-year career, Locke has totaled 82 kicks in the red zone, the 4th best mark in team history.

#### MOST PUNTS INSIDE THE 20-YARD LINE / 2016

PLAYER (TEAM)	IN 20
Johnny Hekker (LA)	22
Jeff Locke (Min)	15
Brett Kern (Ten)	15
Marquette King (Oak)	15
Andy Lee (Car)	

# MOST PUNTS INSIDE THE 20-YARD LINE / VIKINGS HISTORY

PLAYER (SEASUN)	IN 2U	
Chris Kluwe (2005-12)	198	
Greg Coleman (1978-87)	155	
Mitch Berger (1996-2001)	109	
leff Locke (2013-16)	82	
Harry Newsome (1990-93)	80	

#### LOCKE'S NFL TOTALS

YearGP/GS	No	Yds	Gr Avg	Net Avg	Long	IN20	50+	TBs
2013 (Min)16/0	75	3,316	44.2	39.2	65	23	23	3
2014 (Min) 16/0	75	3,318	44.2	38.7	62	21	24	6
2015 (Min)16/0	66	2,746	41.6	37.8	61	23	10	5
Playoffs 1/0	5	172	34.4	32.4	47	1	0	0
2016 (Min)6/0	32	1,401	43.8	40.6	62	15	15	2
Totals54/0	248	10,781	43.5	38.8	65	83	72	16
Playoffs1/0	5	172	34.4	32.4	47	1	0	0

#### **SINGLE-GAME CAREER HIGHS**

Punts	9 at Baltimore, 12/8/13
Punting Yards	397 at Baltimore, 12/8/13
Punting Average	56.7 at Chicago, 9/15/13
Net Average	50.3 at Miami, 12/21/14
Long Punt	65 at Chicago, 9/15/13
Inside 20-Yd line	5 vs. Green Bay, 9/18/16
50+ Yd Punts	4 at Carolina, 9/25/16
Kickoffs	3 vs. Carolina, 10/13/13

# **LOCKED IN**

Jeff Locke holds the franchise record for career net punting average with a 38.8-yard mark (min. 100 punts) and ranks tied for 3d in team history with a 43.5 gross average (min. 100 punts). With 248 career punts, Locke has only yielded 16 touchbacks, a touchback mark of 6.5%, the 3rd-fewest in club history (min. 100 punts).

# **VIKINGS CAREER NET PUNTING AVERAGE (MIN. 100 PUNTS)**

RK	PLAYER (SEASONS)	.NET AVERAGE
1	Jeff Locke (2013-16)	38.8
2	Chris Kluwe (2005-12)	37.2
3	Harry Newsome (1990-93)	35.1
4	Mitch Berger (1996-2001)	35.0
5	Mike Saxon (1994-95)	

#### **VIKINGS CAREER GROSS PUNTING AVERAGE (MIN. 100 PUNTS)**

RK	PLAYER (SEASONS)	GROSS AVERAGE
1	Chris Kluwe (2005-12)	44.4
2	Harry Newsome (1990-93)	
3t	Jeff Locke (2013-16)	
3t	Mitch Berger (1996-2001)	
5	Bohby Walden (1964-67)	

#### **U.S. BANK STADIUM SIGNATURE ITEMS**

Fans will have no shortage of entry points to Vikings home games at U.S. Bank Stadium, but without a doubt the most popular will be the Legacy Gate that is made up of the world's five largest doors on the stadium's west side. The doors are each 55 feet wide and will welcome fans in a larger-than-life way as they step inside U.S. Bank Stadium. The five glass doors stand between 75 and 95 feet tall and weigh 57,000 pounds each. Although the unique factor of the doors is the ability to pivot open, there are 10 smaller doors located within each larger door.









# **JAKE LONG #72**

POSITION: TACKLE HEIGHT/WEIGHT: 6-7/312 DOB: 5-9-85

HOMETOWN: LAPPER, MI

COLLEGE: MICHIGAN ACQUIRED: FA '16 NFL SEASON: 9 VIKINGS SEASON: 1

2016 GP/GS 1/0 Career GP/GS 101/96 Playoffs GP/GS 1/1

- Played with current teammates Sam Bradford (2013-14) and Shaun Hill (2014) in St. Louis and Joe Berger (2009-10) in Miami.
- Vikings Offensive Line Coach Tony Sparano was the Dolphins head coach for each of Long's 4 Pro Bowl seasons in Miami.
- 3rd OT drafted No. 1 overall in NFL history, the 1st being 2001 Pro Football Hall of Fame inductee, Vikings Ring of Honor member and 1968 Minnesota draft pick Ron Yary.
- 4th No. 1 overall pick since 1970 to earn **Pro Bowl** honors as a rookie and the 1st since 1981 (RB George Rogers NO).

OFF THE FIELD Has a 2-year-old daughter with his wife Jackie...Hiked Mt. Tallac near Lake Tahoe with Jackie and her father this offseason...Hosted a fundraiser for North Star Reach, which provides life-changing camp experiences to children with serious health challenges and their families free of charge, in Ann Arbor during the offseason...Younger brother, Joe, spent time with the Rams (2012), Steelers (2012-13), Bears (2013) and Lions (2014)...Older brother, John, is a teacher and football coach at Corunna (MI) High School...Majored in general studies at Michigan.

Honors Named First-Team All-Pro by the AP, The Sporting News, Sports Illustrated (Peter King) and the PFWA in 2010... Tabbed First-Team All-Pro by The Sporting News and Second-Team All-Pro by the AP in 2009...Received Pro Bowl honors in each of his 1st 4 seasons (2008-11) in the league.

PRO Has started 96 of 101 career games with the Dolphins, Rams and Falcons...Earned 4-consecutive (2008-11) Pro Bowl nods, First Team All-Pro honors (2010) and Second Team All-Pro accolades (2009)...Received the Dolphins Ed Block Courage Award in 2011

**2016** Made his Vikings debut, competing on 13 offensive snaps, at Philadelphia (10/23)...Joined the Vikings as a free agent on 10/11.

2015 Saw action in 4 games with Atlanta after signing with the team on 9/15.

2014 Appeared in 7 games (all starts) before being placed on injured reserve (10/28)...Helped produce 4 100-yard rushing games during the 7 games in which he played before suffering a season-ending knee injury at Kansas City (10/26)...Started for an offensive line that did not allow a sack and helped generate 102 rushing yards vs. Seattle (10/19)...Started for an offensive line that did not permit a sack and helped gain 448 total net yards (327 passing and 121 rushing) vs. Dallas (9/21).

2013 Started 15 games for an offensive line that surrendered the NFL's 8th-fewest sacks (36) and led the way for 9 100-yard rushing games, including 8 consecutive (Week 8-16)...Placed on injured reserve (12/25)...Started for an offensive line that helped gain 258 rushing yards vs. Chicago (11/24) and 200 rushing yards vs. Seattle (10/28).

2012 Started 12 games before being placed on injured reserve (12/4) after suffering a torn triceps vs. New England (12/2)... Started at LT and helped gain 185 rushing yards while not permitting a sack vs. NY Jets (9/23)... Started at LT on an offensive line that allowed just 1 sack and helped produce 452 total net vards (189 passing and 263 rushing) vs. Oakland (9/16).

2011 Earned his 4th-consecutive Pro Bowl nod after starting 14 games at LT on an offensive line that helped Reggie Bush rush for 1,086 yards...Dolphins ranked 11th in the NFL with 1,987 rushing yards for a 4.2 yards-per-carry average...Placed on injured reserve (12/28).

2010 Started all 16 games at LT for the 3rd straight season and earned Pro Bowl accolades for the 3rd straight year... Earned First-Team All-Pro by the AP, The Sporting News, Sports Illustrated (Peter King) and the PFWA...Played the last 7 games of the season with a shoulder harness after injuring his left shoulder vs. Tennessee (11/14)...Part of offensive line that helped the team rush for 186 yards at Oakland (11/28).

2009 Started all 16 games at left tackle for the 2nd straight season...Named a starter on the AFC Pro Bowl squad...Became the 1st Dolphins offensive lineman to be selected to consecutive Pro Bowls since Richmond Webb was named to 7 straight (1990-96)...Named First-Team All-Pro by The Sporting News and Second-Team All-Pro by the AP...Anchored offensive line that paved the way for the NFL's 4th-ranked rushing attack... Played a key role as Dolphins gained 250 yards on the ground vs. Buffalo (10/4)...Member of an offensive line that did not allow a sack vs. Tampa (11/15) and at Carolina (11/19).

2008 Started all 16 games at LT and became the 4th No. 1 overall pick since 1970 to receive Pro Bowl recognition as a rookie and the 1st since 1981 (RB George Rogers, NO)....Joined Rogers, Houston Oilers RB Earl Campbell (1978) and Detroit Lions RB Billy Sims (1980) as top picks to earn Pro Bowl honors as rookies...Made his playoff debut in a starting role at left tackle in AFC Wild Card game vs. Baltimore (1/4/09)...Made his NFL debut in a starting role vs. NY. Jets (9/7).

COLLEGE 4-year (2004-07) letterman at Michigan, where he started 40 games, including his last 26 at LT...Was a 2-time team captain and the 1st Wolverine to receive Big Ten Offensive Lineman of the Year honors in consecutive seasons... Earned consensus first-team All-America honors...Finished second in the voting for the Lombardi Award and Outland Trophy...Was a unanimous First-Team All-Big Ten selection and named the league's Offensive Lineman of the Year for the 2nd straight season...Added Academic All-Big Ten honors... Earned first-team All-America accolades from The NFL Draft Report, American Football Coaches Association, Walter Camp Football Foundation, Football Writers Association of America, AP, Rivals.com and Sports Illustrated...Named the Big Ten's Offensive Lineman of the Year...Saw action in 12 games, starting the final 10 contests at right offensive tackle, as a redshirt freshman in 2004...Earned second-team All-Big Ten honors from the league's coaches and honorable mention from the media...Redshirted as a freshman in 2003, performing on the scout team.

PREP Attended Lapeer (Mich.) East High School, where he was a 3-year starter on the offensive line...Became the first player in school history to earn first-team all-state honors...Did not allow a quarterback sack in 3 seasons as a starter...Recorded 213 tackles, 11 sacks, 38 TFL and 9 FF...Rushed for 4 TDS...Also lettered in baseball, setting the school single-season home run and RBI records as a junior...Was also the starting center on the basketball team and broke the single-season record for shooting percentage during his junior year (62.3%).

LONG'S CAREER GAMES/STARTS	
Year	
2008 (Mia)	16/16
Playoffs	1/1
2009 (Mia)	16/16
2010 (Mia)	16/16
2011 (Mia)	14/14
2012 (Mia)	
2013 (StL)	15/15
2014 (StL)	7/7
2015 (Atl)	
2016 (Min)	0/0
Totals	100/96
Playoffs	1/1





# **KEVIN McDERMOTT #47**

**POSITION:** LONG SNAPPER **HEIGHT/WEIGHT:** 6-5/240 **DOB:** 1-12-90

HOMETOWN: NASHVILLE.TN

COLLEGE: UCLA
ACQUIRED: FA '15
NFL SEASON: 4
VIKINGS SEASON: 2

2016 GP/GS

Career GP/GS 45/0 (16/0-SF; 7/0-BAL; 22/0-MIN) Playoffs GP/GS 4/0 (1/0- MIN, 3/0-SF)

- Handled all snapping duties since joining the Vikings in 2015.
- Played in all 16 regular season games for the 49ers and 3 playoff games in 2013, advancing to the NFC Championship.
- College teammates with P Jeff Locke at UCLA, was primary long snapper for Locke in 2011 and 2012.

**OFF THE FIELD** Political science major at UCLA...Has 1 brother, Conor, a standout OT at UCLA...Enjoys fishing and watching movies in free time...Has a white lab named Cash... Was a 3-sport athlete at Ensworth HS, competing in football, basketball and lacrosse...Got married during the 2015 offseason...Met his wife, Lauren, in college.

PRO Helped Vikings win NFC North title for first time since 2009 in his 1st season with Minnesota, taking over snapping duties for the entire regular season and Wild Card Playoff game...Joined Vikings on 4/6/15...Was teammates with 2016 Vikings free agent pickup Alex Boone in San Francisco...Played in 23 career games, including 16 as a rookie with the 49ers in 2013...Helped the 49ers advance to the NFC Championship game in 2013, while appearing in all 3 playoff contests.

**2016** Handled all snapping duties thus far in 2016...Helped punt unit and Jeff Locke tie the team record for punts inside the 20 (5) vs. Green Bay (9/18)...Helped Blair Walsh connect on an NFL-best 4 FGs in Week 1 at Tennessee (9/11).

2015 Took over long snapping duties during training camp and handled job throughout entire regular season and playoff game for the NFC North Champions...Snapped on Blair Walsh's NFL-leading 34 FGs during the season...Delivered snap on a pair of Walsh's game-winning FGs in consecutive games- a 36-yarder at Chicago (11/1) as time expired and a 40-yarder in OT vs. St. Louis (11/8)...Reunited during 2015 with college punter Jeff Locke, who serves as the Vikings holder.

**2014** Signed by Baltimore (10/20), after Morgan Cox tore his ACL...Played in 7 games for the Ravens from 10/26 to 12/14.

**2013** Appeared in all 16 regular season and 3 playoff games for the 49ers during rookie campaign...Helped San Francisco advance to the NFC Championship Game at Seattle (1/19/14).

COLLEGE Appeared in 28 games as the long snapper in his final 2 seasons at UCLA...Snapped to Vikings P Jeff Locke during the 2011 and 2012 campaigns, was teammates with Locke all 5 years the duo attended UCLA...Saw action in all 14 games in 2012, working as the snapper on all kicks during the season... Received honorable mention Academic All-Pac-12 team for the 2nd-consecutive year, selected to play in the Casino del Sol Collegiate All-Star Game as a senior....Saw action in all 14 games during the 2011 campaign, working as the snapper on all kicks during the season named honorable mention Academic All-Pac-12 team...Served as a reserve long snapper/TE as a redshirt freshman and sophomore after not seeing any game action as a true freshman in 2008.

PREP Played 4 seasons at Ensworth HS in Nashville, TN... Was team captain his senior year and a 3-time team captain for his basketball team...Was the 6th-ranked long snapper in the 2008 class by ProKicker.com...Was named to the TSSAA Basketball All-Region Tournament Team in 2008...Also played lacrosse for 3 seasons.

McDERMOTT'S CAREER GAMES	
Year	GP
2013 (SF)	16
Playoffs	3
2014 (Bal)	7
2015 (Min)	16
Playoffs	1
<i>Playoffs</i> 2016 (Min)	6
Totals	45
Playoffs	4

# VIKINGS CARVE UP OPPONENTS ON THANKSGIVING

For the 4th time in team history the Vikings will travel to Detroit for a contest on Thanksgiving Day in 2016. The Vikings are 5-1 overall on games played on the holiday. The Vikings have not been featured on Thanksgiving Day since the 2000 season and have not been to the Motor City for Turkey Day since 1995, the only loss in the holiday series. The Vikings offense ruled the day in the 2000 game when Randy Moss, Robert Smith, Cris Carter and Daunte Culpepper all celebrated the win with a drumstick.

# **VIKINGS THANKSGIVING DAY GAMES**

at Detroit, 11/27/69	W, 27-0
at Dallas, 11/26/87	W, 44-38 (OT)
at Detroit, 11/24/87	W, 23-0
at Detroit, 11/23/95	L, 38-44
at Dallas, 11/26/98	W, 46-36
at Dallas, 11/23/00	W, 27-15
at Detroit. 11/24/16	11:30 a.m. CT. CBS





# **IERICK McKINNON #21**

**POSITION: RUNNING BACK** HEIGHT/WEIGHT: 5-9/205 DOB: 5-3-92 HOMETOWN: MARIETTA, GA **COLLEGE: GEORGIA SOUTHERN** ACOUIRED: D3b (#96) '14 NEL SEASON: 3

VIKINGS SEASON: 3

2016 GP/GS 6/2

Career GP/GS 33/8

Playoffs GP/GS 1/0

· Vikings leading rusher in 2016 with 217 yards on 68 carries (3.2 avg) filling in for an injured Adrian Peterson.

 Notched 1st career 2-TD performance vs. NY Giants (12/27/15), scoring on runs of 7 and 68 yards.

OFF THE FIELD Nicknamed "Jet"...Majored in general studies and is a semester shy of earning his bachelor's degree...Actively involved with the Vikings Community Relations efforts...Took part in February 2016 Vikings Winterfest in Duluth, MN, visiting fans in Northern Minnesota...Led Minnesota Wild fans in the "Let's play hockey" chant on 2/7/15 vs. the Colorado Avalanche at the Xcel Energy Center...Brother, Lester Norwood, was a DB at Florida from 1998-2002...Changed jersey from #31 to #21 during 2016 offseason to honor his mom.

PRO Surpassed the career 1,000-rushing yard mark at Philadelphia (10/23/16)...Started 6 of the 11 games he played as rookie...Became the 7th Vikings rookie RB to run for 100+ yards twice in a season...His 135 yards rushing vs. Atlanta (9/28/14) is the 6th most by a Vikings rookie in team history... Started 1st career game vs. Detroit (10/12/14), joining fellow rookie Teddy Bridgewater as the 1st QB/RB rookie starting tandem since 1961 for the Vikings when Fran Tarkenton and Tommy Mason opened the Detroit game on 11/19/61...Selected with the Vikings 2nd pick in the 3rd round of the 2014 Draft, the #96 overall selection...The pick was obtained as part of the Percy Harvin trade to Seattle in 2013.

2016 Totaled 43 rushing yards on 11 carries and had 1 catch for 5 yards at Philadelphia (10/23)...Career-high 20 rushing attempts for 36 yards vs. Houston (10/9)...Season-high 85 rushing yards on 18 attempts while scoring his 1st TD of the season vs. NY Giants (10/3)...Also caught 3 passes for 10 yards against the Giants...16 carries for 45 yards at Carolina (9/25) in his first significant playing time of the season on offense after Adrian Peterson was placed in IR...Carried the ball twice for 2 yards and caught 1 pass for -1 yard vs. Green Bay (9/18)...Tied for the team lead with 2 special teams tackles, caught 1 pass for 3 yards and had 1 carry for 6 yards at Tennessee (9/11).

2015 Continued role as Vikings change-of-pace RB and is a strong presence in the passing game out of the backfield... Played in all 16 games and saw action in his 1st career playoff game...Had most productive games late in the season with season-high 76 yards receiving vs. Chicago (12/20) and seasonhigh 89 rushing yards vs. NY Giants (12/27)...Ran for career-high 2 TDs vs. NY Giants, scoring on a 7-vard rush and career-long 68-yard run...Scored 1st career TD on a 17-yard pass from Teddy Bridgewater in win over Chicago (12/20) and hauled in a careerlong 30-yard pass in the game, ending the day with 4 catches for 76 vards...Averaged 5.2 vards per carry on his 52 rushing attempts for the season...In final 3 regular season games he had 24 offensive touches for 231 yards and 3 TDs, an average of 9.6 yards per touch (14-114-2 rushing, 9-117-1 receiving).

2014 Led team with a 4.8 yards-per-carry average and ranked 2nd on team in rushing yards despite only playing in 11 games with 6 starts...Had promising rookie campaign cut short by back injury, placed on injured reserve on 12/6...Ran for a pair of 100-yard games...Ranked 3rd in the NFC in rushing yards by a rookie and 8th in the NFL with 538...Posted 5th-longest run by a rookie RB in the NFL in 2014, a 55-yard scamper vs. Atlanta (9/28)...Tied for 7th-most starts by rookie RB in team history...Missed game vs. Carolina (11/30) with back injury and went on injured reserve on 12/6...Played in season opener at St. Louis (9/7) and caught 1st career pass from Matt Cassel, a 1-yarder...Had 1st career game with rushing attempt and reception vs. New England (9/14)...Had most productive day of his career with 135 yards rushing on 18 carries with a long of 55 vs. Atlanta (9/28), posting the 6th-most rushing yards in a game by a Vikings rookie...His 55-yard jaunt is the 4th longest by a Vikings rookie in team history and he became the 1st Vikings rookie to break the 100-vard mark since Adrian Peterson in 2007...Started 1st career game vs. Detroit (10/12) and led team in rushing and receiving, with 40 yards on 11 carries and 42 yards on 6 receptions...Ran for 103 yards on 19 carries against Bills #1-ranked NFL rush defense at Buffalo (10/19), his 2nd game of 100+ yards in 4 weeks.

**COLLEGE** Dynamic player who lined up at multiple positions during his 47-game collegiate career with 31 starts...Started at QB, WR, RB and CB during his tenure at Georgia Southern... Notched 17 career games with 100+ rushing yards...Ran for 3,899 career yards and 42 rushing TDs...Threw for 12 career TDs and caught 1 TD pass...As a sophomore, had 2 INTs at CB... Led team in rushing as a junior and senior...Named team MVP as a junior and senior...Scored winning TD as a senior as GSU won their 1st game over a BCS team at Florida, rushing for 125 yards on 9 carries against the Gators... As a junior, had 3rd-best single-season rushing mark in school history with 1,817 yards, trailing former Chicago Bear Adrian Peterson's school record by 115 yards...During sophomore season in 2011, started 7 of the 13 games he played in...Ended 2011 season with 705 all-purpose yards and 9 TDs, catching his lone career TD...Played in 10 games as a true freshman, seeing most action at QB and WR... Selected to play in 2014 Senior Bowl.

PREP Earned All-State honors at QB from Atlanta Journal-Constitution and from Georgia Sportwriters as an athlete after his senior season at Sprayberry High in Marietta, GA...Earned Region VII AAAA Player of the Year...Threw for 1,500 yards and ran for 1,300 as a senior...Standout in track, running 100m, 200m, 4x100 relay and competed in long jump.



Jerick McKinnon and teammates visited fans during the 2016 Vikings Winterfest in Duluth, MN. The event gave the Vikings a chance to see fans in northern Minnesota and celebrate the year-round activities that make living in Minnesota special.

# McKINNON'S NFL TOTALS

RUSHING						RECEIVING					
Year GP/GS	No.	Yds.	Avg.	Lg	TD	No.	Yds.	Avg.	Lg	TD	
2014 (Min)11/6	113	538	4.8	55	0	27	135	5.0	17	0	
2015 (Min) 16/0	52	271	5.2	68t	2	21	173	8.2	30	1	
Playoffs 1/0	2	7	3.5	6	0	3	22	7.3	9	0	
2016 (Min)6/2	68	217	3.2	25	1	8	29	3.6	10	0	
Total 33/8	233	1,026	4.4	68t	3	56	337	6.0	30	1	
Playoffs 1/0	2	7	3.5	6	0	3	22	7.3	9	0	

RUSHING

Avg.

5.2

3.5

-0.5

7.5

TD

Long

1 0

4 0

1 0

55 0

Yards

1

7

-1

135

#### **SINGLE-GAME CAREER HIGHS**

2014.....Att.

9/14 ...... vs. New England .......2

9/21........... @ New Orleans.............2

9/28 ......18

Rushing Attempts	20 vs. Houston, 10/9/16
Rushing Yards	135 vs. Atlanta, 9/28/14
Long Rush	68t vs. NY Giants, 12/27/15
Rushing TDs	2 vs. NY Giants, 12/27/15
Receptions	6 vs. Detroit, 10/12/14
Receiving Yards	76 vs. Chicago, 12/20/15
Long Catch	30 vs. Chicago, 12/20/15
Receiving TD	1 vs. Chicago, 12/20/15

McKINNON'S TOUCHDOWNS
GAME PLAY
vs. Chicago, 12/20/1517 pass from T. Bridgewater
vs. NY Giants, 12/27/15 7 run, 68t run
vs. NY Giants, 10/3/164 run
Total 4 (3 rushing, 1 receiving)

McKINNON'S 100-YARD RUSHING GAMES	
GAME	Att/Yds/TD
vs. Atlanta, 9/28/14	18/135/0
@ Buffalo, 10/19/14	19/103/0

Yards

0

5

9

17

No.

0

2

2

1

RECEIVING

Avg.

0.0

2.5

4.5

17.0

TD

0

Long

0

3 0

7 0

17 0

10/2 @ Green Bay7	24	3.4	10	0	3	22	7.3	8	0
10/1211	40	3.6	9	0	6	42	7.0	13	0
10/19 @ Buffalo*19	103	5.4	29	0	2	-2	-1.0	4	0
10/26 @ Tampa Bay* 16	83	5.2	28	0	1	-1	-1	-1	0
11/2 vs. Washington* 14	54	3.9	15	0	3	14	4.7	15	0
11/16 @ Chicago* 8	38	4.8	23	0	4	20	5.0	14	0
11/23 vs. Green Bay*15	54	3.6	10	0	3	9	3.0	8	0
11/30 vs. Carolina IN	ACTIVE								
12/7vs. NY JetsINJI	URED RES	ERVE							
12/14 @ DetroitINJI	URED RES	ERVE							
12/21 @MiamiINJI	URED RES	ERVE							
12/28 vs. ChicagoINJI	URED RES	ERVE							
Totals GP/GS: 11/6 113	538	4.8	55	0	27	135	5.0	17	0
	F	RUSHING				RI	CEIVING		
2015Att.	Yards	Avg.	Long	TD	No.	Yards	Avg.	Long	TD
9/14 @ San Francisco3	20	6.7	15	0	2	8	4.0	10	0
9/20 Detroit3	6	2.0	3	0	0	0	0.0	0	0
9/276	18	3.0	9	0	0	0	0.0	0	0
10/4 at Denver1	6	6.0	6	0	0	0	0.0	0	0
10/181	2	2.0	2	0	0	0	0.0	0	0
10/25 @ Detroit9	36	4.0	9	0	1	1	1.0	1	0
11/1@ Chicago2	18	9.0	16	0	0	0	0.0	0	0
11/8 St. Louis 0	0	0.0	0	0	2	11	5.5	9	0
11/15 @ Oakland 0	0	0.0	0	0	1	7	7.0	7	0
11/22 Green Bay 0	0	0.0	0	0	2	15	7.5	13	0
11/29 @ Atlanta5	33	6.6	10	0	0	0	0.0	0	0
12/6 Seattle 4	18	4.5	12	0	3	6	2.0	7	0
12/10 @ Arizona 0	0	0.0	0	0	1	8	8.0	8	0
12/207	10	1.4	4	0	4	76	19.0	30	1
12/277	89	12.7	68t	2	2	8	4.0	7	0
1/3/16 @ Green Bay 4	15	3.8	10	0	3	33	11.0	15	0
Totals GP/GS: 16/0 52	271	5.2	68t	2	21	173	8.2	30	1
PLAYOFFS									
1/10/16 Seattle2	7	3.5	6	0	3	22	7.3	9	0

	RUSHING				R	ECEIVING			
2016Att.	Yards	Avg.	Long	TD	No.	Yards	Avg.	Long	TD
9/11 @ Tennessee 1	6	6.0	6	0	1	3	3.0	3	0
9/182	2	1.0	2	0	1	-1	-1.0	-1	0
9/25 @ Carolina16	45	2.8	14	0	1	2	2.0	2	0
10/3 vs. NY Giants*16	85	4.7	25	1	3	10	3.3	6	0
10/9 vs. Houston*20	36	1.8	8	0	1	10	10.0	10	0
10/23 @ Philadelphia11	43	3.9	9	0	1	5	5.0	5	0
10/31 @ Chicago									
11/6vs. Detroit									
11/13 @ Washington									
11/20 vs. Arizona									
11/24 @ Detroit									
12/1vs. Dallas									
12/11 @ Jacksonville									
12/18 vs. Indianapolis									
12/24 @ Green Bay									
1/1/17 vs. Chicago									
Totals GP/GS: 6/268	217	3.2	25	1	8	29	3.6	10	0



# DAVID MORGAN #89

POSITION: TIGHT END HEIGHT/WEIGHT: 6-4/265 DOB: 5-19-93 **HOMETOWN: MARBLE FALLS, TX**  COLLEGE: TEXAS-SAN ANTONIO ACQUIRED: D6b (#188) '16 NFL SEASON: R VIKINGS SEASON: R

2016 GP/GS Career GP/GS Playoffs GP/GS 4/0 4/0 0/0

- · Contributor on offense and special teams during rookie campaign 2016.
- . The 1st player ever drafted to the NFL in UTSA history, a football program that began in 2010.

OFF THE FIELD Earned business management degree and played final season of college ball as a graduate... Enjoys hunting and fishing...Father played football at Shippensburg... Aspires to a career in high school coaching...Is 2nd cousins with former PGA golfer Gil Morgan, a member of 2 Ryder Cup teams...UTSA played its home games at the Alamodome.

PRO The 1st player drafted from Texas-San Antonio in the history of the fledgling football program...Invited to 2016 Scouting Combine and to play in East-West Shrine Game but did not compete in game...Selected with Vikings 2nd choice in the 6th round (#188 overall)

2016 Saw action on special teams at Philadelphia (10/23)... Inactive vs. Houston (10/9) and vs. NY Giants (10/3)...Appeared in his first NFL game at Tennessee (9/11)...Contributed on offense and special teams at Tennessee (9/11), vs Green Bay (9/18) and at Carolina (9/25).

**COLLEGE** Capped standout career at UTSA with best season as a senior...Hauled in 45 passes for 566 yards and 5 TDs as a senior...Earned 2nd-Team All-America honors from USA TODAY...Named 2nd-Team All-Conference USA as a senior and honorable mention as a junior...Set then school records with 9 receptions in a game, achieving the feat twice, at Arizona and vs. Louisiana Tech in 2015...Set school record with 2 TD receptions in a game vs. Louisiana Tech in 2015...Had career-high 109 receiving yards against Arizona...Started all 12 games he played in 2015...Opened 6 of the 9 games he played as a junior... Caught his Ione TD of the season vs. Arizona and had seasonbest 5 receptions...Started 2 of the 11 games he played in 2013 after being sidelined for 2012 season by injury...Missed season opener as a sophomore in 2013 due to lingering injury...Caught 7 passes on the season...Redshirted in 2012 with seasonending injury...Saw action in all 10 games and started 2 as a true freshman...Made 1st career start at Sam Houston State... Hauled in career-long reception with 63-yard catch-and-run in season opener vs. Northeastern State...Scored 1st career TD on 10-yarder at Southern Utah.

PREP Earned 2nd-Team Class 4A All-State honors as a senior at Marble Falls (TX) High...Named 1st-Team All-CenTex and All-District 25-4A as a WR...Reeled in 14 TDs as a senior and 8 as a junior...All-District choice as a junior...Named Academic All-District 3 times and named Honoable Mention Academic All-State...Played basketball and soccer in high school.

# MORGAN'S CAREER GAME-BY-GAME

2016No	Yards	Avg.	Lg	TD
9/11 @ Tennessee 0	0	0.0	0	0
9/18 vs. Green Bay 0	0	0.0	0	0
9/25 @ Carolina 0	0	0.0	0	0
10/3 vs. NY Giants II	NACTIVE			
10/9 vs. Houston II	NACTIVE			
10/23 @ Philadelphia 0	0	0.0	0	0
10/31 @ Chicago				
11/6vs. Detroit				
11/13 @ Washington				
11/20 vs. Arizona				
11/24 @ Detroit				
12/1vs. Dallas				
12/11 @ Jacksonville				
12/18 vs. Indianapolis				
12/24 @ Green Bay				
1/1/17 vs. Chicago				
Totals GP/GS: 4/00	0	0.0	0	0



# **CAPTAIN MUNNERLYN #24**

POSITION: CORNERBACK HEIGHT/WEIGHT: 5-9/195 DOB: 4-10-88 HOMETOWN: MOBILE. AL COLLEGE: SOUTH CAROLINA ACQUIRED: FA '14 NFL SEASON: 8 VIKINGS SEASON: 3

2016 GP/GS 6/3 Career GP/GS 115/74 (77/50-CAR: 38/24-MIN) Playoffs GP/GS 2/1 (1/0-MIN, 1/1-CAR)

- · Serves as the Vikings slot corner in nickel packages.
- Signed with the Vikings 1 day after DT Linval Joseph, becoming the 1st free agents to sign with Minnesota under Mike Zimmer.
- Holds Carolina Panthers career INT return TD record with 5 and twice tied for single-season record with 2, achieved in both 2012 and 2013.
- · Has not missed a game since the 2011 season.

OFF THE FIELD Active with March of Dimes charities, a cause close to his heart as he was a premature baby himself...Majored in criminal justice at South Carolina...Was college teammates and roommates with former Viking LB Jasper Brinkley...Named after his great grandfather-Captain Moore...Married to Lakisha and has 2 sons, Captain and Champ, and daughter, Eden...Has hosted youth football camps in Mobile each season he's been in the NFL...Owns a trucking company, L4R Trucking...Is in the process of getting his real estate license.

PRO In his 1st season in purple, helped the Vikings defense improve from 31st to 7th in pass yards allowed during the 2014 campaign...Joined Minnesota as a free agent on 3/13/14...Joined DT Linval Joseph as the 1st free agents to sign with the Vikings under Coach Zimmer...Has returned 5 of his 11 career INTs for TDs...Zod in NFL from 2010-14 with 5 INT return TDs...Scored 6th career TD, 1st by FR, in 2015 regular season finale at Green Bay (1/3/16)...Holds Panthers career INT return TD record with 5 and is tied for the club single-season record with 2, a feat he achieved in 2012 and in 2013, the only Panthers player to have multiple INT return TDs in a season twice...Helped Panthers win NFC South title in 2013 and earn #2 seed in NFC playoffs... Originally joined Panthers as a 7th-round (#216) pick in the 2009 NFL Draft.

**HONORS** Named **2015** Korey Stringer Good Guy Award winner by media covering the Vikings.

2016 Had 1 tackle at Houston (10/23)...Had 6 tackles (5 solo), 1 TFL and 1 pass defensed vs. Houston (10/9)...Started vs. NY Giants (10/3) and totaled 8 tackles... Started at nickel at Carolina (9/25), his former team, and had 6 tackles... Started at nickel and had 5 tackles, 1 TFL and 1 PD vs Green Bay (9/18)... Totaled 2 tackles at Tennessee (9/11).

2015 Settled into nickel back role, playing in all 16 games and playoff game with 5 starts...Had 2 INTs on the season and scored 1st career FR TD on a 55-yarder at Green Bay (1/3/16)... Helped Vikings rank #5 in the NFL in defensive points allowed at 18.9 ppg, a key element in the Vikings winning the NFC North title for the 1st time since 2009 and hosting a Wild Card Playoff game...Started games at Denver (10/4), at Oakland (11/15), vs. Green Bay (11/22), vs. Seattle (12/6) and vs. NY Giants (12/27)... Had season-best 7 tackles at Oakland (11/15) and at Arizona (12/20)...Snared INTs at Atlanta (11/29) and vs. NY Giants (12/27)... Posted 1st sack as a Viking vs. Green Bay (11/22) when the corralled Aaron Rodgers...Forced a fumble vs. Detroit (9/20) and had a FR vs. San Diego (9/27) and at Green Bay (1/3/16).

**2014** Matched a career-high 16 starts in his 1st season as a Viking...Began his Viking career against St. Louis (9/7) in the season opener with 5 unassisted tackles in his 1st start as a Viking, helping the team to a 34-6 win...Recorded INTs in back-to-back weeks against Mike Glennon (TB) and Robert Griffin III (Was.) 10/26 and 11/2, respectively...Finished the season

tied for 4th on the team with 7 PDs...9th on the team with 69 total tackles...Helped the Vikings defense improve from 31st in passing yards per game in 2013 to 7th during the 2014 campaign...Helped increase the INT total among all Viking DBs from 6 in 2013 to 12 in 2014.

2013 Started all 16 regular season games and NFC Divisional Playoff game vs. San Francisco, his 1st career playoff game... Started all 16 games for 1st time in his career...Scored TDs on both INTs during the season, matching the team record for a single season, a mark he also tied in 2012...Helped Panthers defense rank #3 in the NFL in total defense...Ranked 3rd on team with 86 tackles and led club with 13 passes defensed... Led Panthers with 86 INT return yards...Had career-best 3.5 sacks...Scored TDs on INTs vs. St. Louis (10/20) and vs. NY Jets (12/15)...Scored on INT vs. Rams on 1st play of the game, notching the 2nd-fastest score in Panthers franchise history, a mere: 21 seconds into the game...Added a career-high 2.0 sacks along with the INT-return TD vs. NY Jets...Notched career-best 13 tackles at Miami (11/24)...Had 1.5 sacks on Drew Brees vs. New Orleans (12/22)...Forced a fumble on Adrian Peterson at Vikings (10/13).

2012 Started 11 of his 16 games during the season...Tied team record with 2 INT return TDs, taking back both INTs on the season for TDs...Notched 66 tackles for Panthers defense that ranked #10 in the NFL in total defense...Started 11 of the final 12 games of the season...Led team with 14 punt returns... Scored on 33-yard INT return TD vs. Seattle (10/7) and took back a Josh Freeman pass 74 yards for a score vs. Tampa Bay (11/18)...Had season-high 7 tackles vs. Denver (11/11) and at New Orleans (12/30).

2011 Started all 14 games he played...Notched 55 tackles and a pair of sacks, the first 2 sacks of his career...Missed final 2 games of season with hamstring injury, going on injured reserve on 12/23...Posted 1st career sack vs. New Orleans (10/9) when he caught Drew Brees on a blitz...Caught Vikings QB Christian Ponder vs. Minnesota (10/30) and later in the game had a FF and FR on the same play against WR Percy Harvin.

2010 Played in all 16 and started 5 games...Led team with 10 passes defensed and tied for 2nd on club with 3 INTs... Scored 1st INT return TD at Cleveland (11/28), returning a Jake Delhomme pass 30 yards for the score...Notched 1st career INT vs. Cincinnati (9/26) off Bengals QB Carson Palmer...Had 30 punt returns with a 10.9-yard average...Returned a pair of kickoffs during the season...Started 5 of the final 6 games of the season.

2009 Saw action in 15 games and made 4 starts...Averaged 9.0 yards per return on 31 punt returns during the season... Notched 1st career start vs. Buffalo (10/25)...Posted 1st career FR at New England (12/13)...Had a FF on Eli Manning at NY Giants (12/27)...Made NFL debut in season opener vs. Philadelphia (9/13)...Drafted in 7th round (#216) by Carolina.

COLLEGE Started 28 of his 36 career games at South Carolina...Declared for NFL Draft after his junior season...Had career 127 tackles, 5 INTs, 2.0 sacks and 19 PBU...Scored TD on an 81-yard blocked FG return vs. Kentucky as a junior in 2008 and also had 84-yard KOR during game...Named 1st-Team All-SEC in 2007...Started 6 games as a freshman in 2005.

PREP Standout at Murphy HS in Mobile, AL...Earned All-State as a senior and was All-Region 3 times...Helped team to a 10-2 mark as a senior and finished as regional runner-up...Won Class 6A state title in the 100m as a junior in high school.

#### MUNNERLYN'S NFL TOTALS

		Tackles								Special
YearGP/GS	Solo	Asst.	Total	Sacks	INTs	PBU	TFL	QBH	FF/FR	Teams
2009 (Car)15/4	35	8	43	0.0	0	2			1/1	4
2010 (Car)16/5	41	6	47	0.0	3 (37)	10			1/0	0
2011 (Car)14/14	36	19	55	2.0	0	7			1/1	6
2012 (Car)16/11	51	15	66	0.0	2 (107)	6			0/0	2
2013 (Car)16/16	60	26	86	3.5	2 (86)	13		3	1/1	0
Playoffs1/1	4	0	4	0.0	0	0		0	0/0	0
2014 (Min)16/16	54	15	69	0.0	2 (1)	7	1	0	0/1	1
2015 (Min)16/5	48	8	56	1.0	2 (30)	7	4	3	1/2	0
Playoffs 1/0	2	0	2	0.0	0	0	0	0	0/0	0
2016 (Min)6/3	19	9	28	0.0	0	2	2	0	0/0	0
Totals115/74	344	106	450	6.5	11 (261)	54	7	6	5/6	13
Playoffs2/1	6	0	6	0.0	0	0		0	0/0	0

Tackles	9	3x, last vs. New Orleans, 12/22/13
Solo Tackles	8	at Miami, 11/24/13
Passes Defensed	3	at Seattle, 12/5/10
Forced Fumble	1	4x, last vs. Detroit, 9/20/15
Fumble Recovery	1	8x, last @ Green Bay, 1/3/16
Long Fumble Return	55t	at Green Bay, 1/3/16
Sacks	2.0	vs. NY Jets, 12/15/13
Interception	1	11x, last vs. NY Giants, 12/27/15
Long INT Return	74t	vs. Tampa Bav. 11/18/12

	MUNNERLYN'S SACKS		
ı	GAME	QB	SACK
	MUNNERLYN'S SACKS  GAMEvs. New Orleans, 10/9/11vs. Minnesota, 10/30/11	. Drew Brees	1.0
	vs. Minnesota, 10/30/11	. Christian Ponder	1.0
	vs. NY Jets, 12/15/13 vs. New Orleans, 12/22/13 vs. Green Bay, 11/22/15 Total	. Geno Smith	2.0
	vs. New Orleans, 12/22/13	. Drew Brees	1.5
	vs. Green Bay, 11/22/15	. Aaron Rodgers	1.0
	Total		6.5

MUNNERLYN'S TOUCHDOWNS	DIAV
at Cleveland, 11/28/10	
vs. Seattle, 12/5/10	
vs. Tampa Bay, 11/18/12	
vs. St. Louis, 10/20/13	
vs. NY lets, 12/15/13	
at Green Bay, 1/3/16	55-vd FR return
at Green Bay, 1/3/16	6 (5 INTs, 1 FR)

MUNNERLYN'S INTERCEPTIONS GAME	.0В	. INT (YDS)
vs. Cincinnati, 9/26/10	Carson Palmer Jake Delhomme Matt Hasselbeck Russell Wilson Josh Freeman Sam Bradford Geno Smith Mike Glennon Robert Griffin III Matt Ryan	1 (2)1 (37t)1 (-2)1 (33t)1 (74t)1 (45t)1 (41t)1 (0)1 (1)
vs. NY Giants, 12/27/15 Total	Eli Manning	



Captain Munnerlyn, who was born 3 months premature and spent the 1st full year of his life in the hospital, hosted a family impacted by premature birth at the team's facility during the 2016 offseason. Becca Hillstead introduced Munnerlyn to her twin daughters, Olivia and Layla, then 22 months old. At the time of their birth, Layla weighed 2.2 pounds and Olivia weighed just 13 ounces, about the size of a smart phone. Because of his personal experience, Munnerlyn said premature bables have a special place in his heart, which is why he's active with March of Dimes, a leading nonprofit organization for pregnancy and baby health.



# **TERENCE NEWMAN #23**

POSITION: CORNERBACK HEIGHT/WEIGHT: 5-10/197 DOB: 9-4-78 HOMETOWN: SALINA, KS COLLEGE: KANSAS STATE ACQUIRED: FA '15 NFL SEASON: 14 VIKINGS SEASON: 2

2016 GP/GS

Career GP/GS 196/194 (133/131-DAL;42/42-CIN; 22/22-MIN) Playoffs GP/GS 8/7 (5/5-DAL; 2/1-CIN; 1/1-MIN)

- The Vikings most-senior defender, enters his 14th season.
- Played for Mike Zimmer in Dallas from 2003-06 and in Cincinnati from 2012-13 before joining the Vikings in 2015.
- 2-time Pro Bowler ranks 1st among active DBs with 192 games played and 2nd among active NFL players with 41 career INTs.

**OFF THE FIELD** Active in community service throughout his career in both Dallas and Cincinnati, supporting many causes including Children's Cancer Fund, Leukemia and Lymphoma Society, American Diabetes Association and Salvation Army... Avid golfer...Started "Breakfast Buddies," a program similar to Big Brothers Big Sisters, in his hometown.

HONORS Pro Bowler in 2007 and 2009...Selected All-Rookie in 2003 by *Pro Football Weekly*...Named NFC Defensive Player of the Week after recording 3 INTs at Washington (12/14/03)... Named NFC Defensive Player of the Week after recording 2 INTs at Oakland (11/15/15).

PRO Has played in 196 games, starting 194...Twice named NFC Defensive Player of the Week in his career, once as a rookie and again in his 13th season...Drafted by Dallas in the 1st round (#5 overall) of the 2003 NFL draft...2-time Pro Bowl honoree (2007, 2009), has 40 career INTs...Has played more games than any other active NFL DB...Played for Vikings Head Coach Mike Zimmer in Dallas from 2003-06 and in Cincinnati from 2012-13...Played for Vikings LBs Coach Adam Zimmer when he was the Assistant DBs coach for the Bengals during the 2013 season...Helped Dallas rank in the top-10 in total defense 5 times in his 9 years as a Cowboy and aided Cincinnati to top-10 rankings 2 out of 3 years... Has been on 8 playoff teams, including 3 division-winning squads (Dallas - 2007, 2009; Minnesota 2015)...Has played in 8 career playoff games, starting 7... Appeared in 133 games with 131 starts recording 33 INTs with the Cowboys from 2003-11...Released by Dallas on 3/14/12 and signed with Cincinnati on 4/13/12...Grabbed 5 INTs and started all 41 games he appeared in with the Bengals over the 2013-14 seasons...Signed with the Vikings on 3/27/15.

2016 Had 1 tackle at Philadelphia (10/23)...Posted 2 passes defensed vs. Houston (10/9), helping limit Will Fuller to 1 catch for 4 yards...Had 4 tackles (3 solo) vs. NY Giants (10/3)... Registered his 41st career INT and 5 tackles at Carolina (9/25)... Had 3 tackles and 2 PDs vs. Green Bay (9/18)...Corralled 7 tackles (6 solo) at Tennessee (9/11).

2015 Snared 3 INTs, his most since 2011 with Dallas...Started every game, including Wild Card Playoff...Opened 15 regular season games at LCB and 1 at S due to injuries in the defensive backfield, his 1st career start at S...Earned NFC Defensive Player of the Week after a 2-INT day in the win at Oakland (11/15). the 2nd time in his caerer winning the award and the

#### **PICK KINGS**

Terence Newman is ranked 2nd among all active NFL players with 41 INTS, 20 of which have come with Mike Zimmer as his defensive coordinator or head coach (12 in DAL, 4 in CIN, 4 in MIN).

# INTERCEPTION LEADERS AMONG ACTIVE PLAYERS

PLAYER IN	IIS
1) DeAngelo Hall, CB, Washington (IR)	43
2) Terence Newman, CB, Minnesota	41
3) Antonio Cromartie CB Free Agent	31

1st since 2003...Grabbed his 40th career INT at Atlanta (11/29)... Helped the Vikings rank #5 in the NFL in defensive points allowed at 18.9...Led Vikings with 3 INTs...His 76 tackles are his most since 2010 in Dallas when he posted 81...Had 12 tackles, matching his career high, at Chicago (11/1)...Notched 6th career multi-INT game at Oakland (11/15).

2014 Started all 13 games he appeared in...Led Cincinnati with 14 PDs...Added 71 tackles, 5th on the team...Recorded 1 INT on the season, picking off Josh McCown at Tampa Bay (11/30)... Had season highs in tackles (10) and PDs (3) and recorded his lone special teams tackle of the year vs. Atlanta (9/14)...Did not start and had 3 tackles and 1 PD in the Wild Card playoff loss at Indianapolis (1/4/15).

2013 Played in and started 13 games...Logged 51 tackles and 2 INTs...Ranked 2nd on the team with 14 PDs...Had a season-high 6 tackles, 1 INT and returned a fumble 58 yards for the game winning TD vs. Green Bay (9/22)...Was inactive due to injury for the final 3 regular season games and for the Wild Card loss vs. San Diego.

2012 Started all 15 games he appeared in...Had 75 tackles, 2 INTs and a team-leading 14 PDs...Snared both INTs on the season and tied a career high with 4 PDs against Peyton Manning when hosting the Broncos (11/4)...His 2-INT output marked his 5th career multi-INT game in his career...Started in the Wild Card playoff loss at Houston (1/5/13) tallying 7 tackles and 1 PD.

2011 Missed the 1st 2 games of the season with an injury and started the remaining 14 games...Tied for the team lead with 4 INTs and 10 PDs...Corralled 57 tackles...Intercepted 2 passes vs. Buffalo (1/13), including one returned 43 yards for a TD.

**2010** Started all 16 games...Totaled career highs in tackles (81) and INTs (5)...Had 2 INTs at Philadelphia (1/2/11) in the season finale, his 3rd multi-INT game of this career.

2009 Started all 16 games en route to his 2nd Pro Bowl nod... Had 68 tackles, 3 INTs and a career-high 21 PDs helping the Cowboys to an 11-5 record and the NFC East crown...Forced a career-best 3 fumbles...Returned an INT 27 yards for a TD vs. Carolina (9/28)...Started both playoff contests, a Wild Card victory vs. Philadelphia (1/9/10) and a Divisional Round loss at Minnesota (1/17/10).

**2008** Appeared and started in 10 games, missing time due to groin and abdominal injuries...Had 39 tackles, 4 INTs and 13 PDs for the NFL's 5th ranked passing defense...Intercepted Eli Manning 2 times vs. the NV Giants (12/14).

2007 Earned 1st Pro Bowl selection helping Dallas secure the NFC East with a 13-3 record...Played in 13 games and started 1....Tallied 62 tackles with 4 liNs...Recorded a career high with 129 INT return yards on the season, including a 70-yard return at Buffalo (10/8) and a 50-yard TD, his 1st career INT TD, vs. NY Jets (11/22)...Had an INT in 3 consecutive games picking off passes vs. Washington (11/18), vs. NY Jets (11/22) and vs. Green Bay (11/29)...Cowboys defense finished 9th in total defense... Started Divisional Round loss vs. NY Giants (1/13/08).

2006 Started all 16 games for the 4th consecutive season... Had 66 tackles and 1 INT...Helped Dallas to a 9-7 record and a Wild Card berth...Had most prolific season as a punt returner averaging 10.1 yards on 20 returns, including a 56-yard TD vs. Detroit (12/31)...Started the Wild Card loss at Seattle (1/6/07) and totaled 6 tackles and 2 PDs in his 2nd playoff appearance.

2005 Started all 16 games...Recorded 70 tackles, 3 INTs, 15 PDs and 1 sack...Returned 10 punts for 55 yards...Recorded 2nd career sack bringing down Donovan McNabb vs. Philadelphia (10/9).

2004 Started all 16 games...Totaled 66 tackles and set a career high with 12 tackles vs. Pittsburgh (10/17)...Led the team with 4 INTs becoming the 1st Cowboy since Everson Walls (1981-82) to lead the team outright in consecutive seasons.

2003 Started all 16 games for the NFL's top-ranked defense, earning All-Rookie honors by *Pro Football Weekly.*..Recorded 80 tackles and 4 INTs helping Dallas rank 1st in pass defense for the 3rd time in tearn history...Had a career day picking off Tim Hasselbeck 3 times at Washington (12/14) and was named NFC Defensive Player of the Week...Helped Dallas to 10-6 record and a playoff berth...Started 1st playoff game in the Wild Card loss at Carolina (1/3/04).

**COLLEGE** Played 4 seasons (1999-2002) at Kansas State... Redshirted in 1998...A consensus All-America selection and the 1st Kansas State player to win the Jim Thorpe Award as nation's top DB...Named the Big 12 Defensivie Player of the Year as a senior...Holds career totals of 133 tackles, 10 INTs and 32 PDs...Was teammates with former Vikings LB Ben Leber at Kansas State from 1999-2001...Also participated in track, setting a school record in the 100-meter dash (10.20 seconds) and winning 2 Big 12 100-meter championships.

**PREP** Helped Central HS in Salinas, KS capture the 1996 football State Championship vs. Liberal HS...Lettered twice in football, 3 times in track, 3 times in basketball and once in baseball for the Mustangs...State champion in the 100, 200, 400 and 2nd in the long jump...Was heavily recruited for track, receiving offers from nearly every top program.

#### **NEWMAN'S NFL TOTALS**

		Tackles	;							Special
Year GP/GS	Solo	Asst.	Total	Sacks	INTs	PBU	TFL	QBH	FF/FR	Teams
2003 (Dal)16/16	69	11	80	1.0	4	14	2.5	-	0/1	0
Playoffs1/1	5	0	5	0.0	0	0	0.0	-	0/0	0
2004 (Dal)16/16	61	5	66	0.0	4	13	1.0	-	2/0	0
2005 (Dal)16/16	55	15	70	1.0	3	15	1.0	-	1/4	0
2006 (Dal)16/16	54	12	66	0.0	1	12	1.0	-	0/0	1
Playoffs1/1	5	1	6	0.0	0	1	0.0	-	0/0	0
2007 (Dal)13/11	51	11	62	0.0	4	15	0.0	-	1/0	0
Playoffs1/1	0	0	0	0.0	0	0	0.0	-	0/0	0
2008 (Dal)10/10	31	8	39	0.0	4	13	3.0	-	0/1	0
2009 (Dal)16/16	54	14	68	0.0	3	21	2.0	-	3/0	0
Playoffs2/2	8	2	10	0.0	0	1	0.0	-	0/0	0
2010 (Dal)16/16	67	14	81	0.0	5	14	2.0	-	0/1	0
2011 (Dal)14/14	40	17	57	0.0	4	10	1.0	-	0/1	0
2012 (Cin)15/15	49	26	75	0.0	2	14	4.0	-	1/2	2
Playoffs1/1	7	0	7	0.0	0	1	0.0	-	0/0	0
2013 (Cin)13/13	44	7	51	0.0	2	14	4.0	-	0/1	0
PlayoffsInactive										
2014 (Cin)13/13	47	24	71	0.0	1	14	0.0	-	0/0	0
Playoffs1/0	3	0	3	0.0	0	1	0.0	-	0/0	0
2015 (Min)16/16	58	18	76	0.0	3	14	3.0	-	0/0	0
Playoffs1/1	1	0	1	0.0	0	0	0.0	-	0/0	0
2016 (Min)6/6	16	4	20	0.0	1	5	0.0	-	0/0	0
Totals 196/194	696	186	882	2.0	41	188	24.5	-	8/11	3
Playoffs 8/7	29	3	32	0.0	0	4	0.0	-	0/0	0

		PUNT	RETURN	IS	
Year GP/GS	No.	Yds.	Avg.	Lg	TD
2004 (Dal)16/16	2	13	6.5	7	0
2005 (Dal)16/16	10	55	5.5	26	0
2006 (Dal)16/16	20	202	10.1	56t	1
Playoffs 1/1	1	17	17.0	17	0
2007 (Dal)13/11	4	26	6.5	13	0
2009 (Dal)16/16	2	-11	-5.5	0	0
Total16/16	38	285	7.5	56t	1
Playoffs1/1	1	17	17.0	17	0

#### **SINGLE-GAME CAREER HIGHS**

Tackles	12	vs. Pittsburgh, 10/17/04
Solo Tackles	11	vs. Pittsburgh, 10/17/04
Passes Defensed	5	at Oakland, 11/15/15
Forced Fumble	1	8x, last vs. Cleveland, 9/16/12
Fumble Recovery	2	vs. Denver, 11/24/05
Sacks	1.0	vs. Arizona, 10/5/03
		vs. Philadelphia, 10/9/05
Interception	3	at Washington, 12/14/03
Long INT Return	70	at Buffalo 10/8/07
Punt Returns	3	4x, last vs. NY Jets, 11/22/07
Punt Return Yards	56	vs. Detroit, 12/31/06
Long Punt Return	56t	vs. Detroit, 12/31/06
Punt Return Avg	13.3	vs. Washington, 9/17/06 (min.
Punt Return TD	1	vs. Detroit, 12/31/06



3 returns)

NEWMAN'S INTERCEPTIONS	
GAME QB	
at NY Giants, 9/15/03 Kerry Collins	
at Washington, 12/14/03 Tim Hasselbeck	
vs. Cleveland, 9/19/04 Jeff Garcia	
vs. Chicago, 11/25/04 Jonathan Quinn	1 (11)
at Philadelphia, 12/19/04 Donovan McNabb	
vs. Washington, 12/26/04 Patrick Ramsey	1 (-1)
vs. Washington, 9/19/05 Mark Brunell	
at Seattle, 10/23/05 Drew Bledsoe	
vs. Denver, 11/24/05 Jake Plummer	
vs. NY Giants, 10/23/06 Eli Manning	
at Buffalo, 10/8/07 Trent Edwards	
vs. Washington, 11/18/07 Jason Campbell	
vs. NY Jets, 11/22/07 Kellen Clemens	1 (50)
vs. Green Bay, 11/29/07 Brett Favre	
at Washington, 11/16/08. Jason Campbell	
vs. Seattle, 11/27/08 Matt Hasselbeck	
vs. NY Giants, 12/14/08 Eli Manning	
vs. Carolina, 9/28/09 Jake Delhomme	1 (27)
vs. San Diego, 12/13/09 Philip Rivers	
at Washington, 12/27/09 Jason Campbell	
vs. NY Giants, 10/25/10 Eli Manning	
vs. Detroit, 11/21/10 Shaun Hill	
vs. Washington, 12/19/10 Rex Grossman	
at Philadelphia, 1/2/11 Kevin Kolb	
at New England, 10/16/11 Tom Brady	1 (1)

GAME	)BINT
vs. Seattle, 11/6/11	Farvaris Jackson1 (17)
vs. Buffalo, 11/13/11	Ryan Fitzpatrick 2 (62)
vs. Denver, 11/4/12	Péyton Manning 2 (0)
at Baltimore, 11/10/13 J	oe Flacco1 (9)
vs. Green Bay, 9/22/13	Aaron Rodgers1 (-1)
at Tampa Bay, 11/30/14 J	osh McCown1 (3)
at Oakland, 11/15/15 I	Derek Carr 2 (4)
at Atlanta, 11/29/15	Matt Ryan1 (0)
at Carolina, 9/25/16 (	Cam Newton1 (0)
Total	41 (348)
NEWMAN'S SACKS	
	QBSACKS
	eff Blake1.0
	Donovan McNabb1.0
Total	2.0
NEWMAN'S TOUCHDOWNS	
	PLAY
	56-yd punt return
	50-yd INT return
	27-yd INT return
	43-yd INT return
vs. Green Bay, 9/22/13	58-yd fumble return



# CORDARRELLE PATTERSON #84

**POSITION: WIDE RECEIVER** HEIGHT/WEIGHT: 6-2/220 **DOB:** 3-17-91

HOMETOWN: ROCK HILL, SC

**COLLEGE:** TENNESSEE ACQUIRED: D1c (#29) '13 NFL SEASON: 4 VIKINGS SEASON: 4

2016 GP/GS Career GP/GS Playoffs GP/GS 6/3 54/17 1/0

- · Set Vikings record and tied NFL mark with 109-yard KO return on opening kickoff vs. Green Bay (10/27/13), setting mark for longest NFL KO return and tying the longest play in NFL history.
- Tied for Vikings team record with 2 KOR TDs in a season (2013, 2015) and is 1 shy of the Vikings career KOR TD record (5).
- · Earned 2013 1st-Team AP All-Pro honors and Pro Bowl berth, only the 3rd Vikings rookie to earn 1st-Team honors from the AP

OFF THE FIELD Majored in communications at UT and returned to campus in 2014 offseason...Has a daughter. Cienna...Threw out 1st pitch at Twins game vs. Kansas City in April 2014...Active in the local sports scene, regularly attending Wild, Timberwolves and Twins games...Responded to a 1st-grader's request for a visit to a Maple Grove, MN school in May 2014...Shares hometown of Rock Hill, SC, with fellow NFL 1st-rounders ladeveon Clowney and Stephon Gilmore...lunior college teammate with Vikings DT Toby Johnson at Hutchinson CC where and a fellow Blue Dragon alum with Vikings QB Shaun Hill

HONORS Named 1st-Team All-Pro by PFWA in 2015...Named 1st-Team All-Pro by Associated Press in 2013...Selected to Pro Bowl in 2013...Voted Vikings Special Teams MVP and Vikings Children's Fund Rookie of the Year by teammates in 2013...NFC Special Teams Player of the Month in September 2013...NFC Special Teams Player of the Week vs. Green Bay (10/27/13)... NFL Offensive Rookie of the Month in December 2013.

PRO Earned 1st-Team All-Pro honors from Associated Press and selected to Pro Bowl in 2013...Only the 3rd Vikings rookie to be 1st-Team AP All-Pro in team history, joining Randy Moss (1998) and Blair Walsh (2012)...Scored 9 TDs, 4th most by a rookie in Vikings history...Scored a TD in each of the final 5 games of rookie season...Scored 3 different ways during his rookie season- rushing, receiving and return- only the 6th player in team history to achieve the feat and the 1st rookie...Scored 1st career TD in his 2nd career game with a 105-yard KO return TD at Chicago (9/15/13)...Scored 2nd career TD with a 109-vard KO return vs. Green Bay (10/27/13), setting Vikings record for longest play in team history, matching team record for most KO return TDs in a season with 2 and tied an NFL record for the longest play in league history...Both kickoff return TDs as a rookie were on the opening kickoff of the game...Set NFL record for most rushing yards in a single game by a WR with 102 at St. Louis (9/7/14)...67-yard rushing TD was a career long and the longest scoring rush by a WR in team history...1st WR in the NFL to have a 35+ yard TD rush in 3 consecutive games (35t at Cin., 12/22/13, 50t vs. Det., 12/29/13, 67t at StL, 9/7/14)...1st WR in NFL history with 50+ yard TD rushes in back-to-back games (50t vs. Det., 12/29/13, 67t at StL, 9/7/14)...Has 4 career rushing TD, which ties Percy Harvin for most rushing TDs in team history by a WR...Acquired with #29 overall pick in 2013 Draft after a trade with New England, giving the Vikings 3 picks in the 1st round for only the 2nd time in franchise history, the last coming in 1967...Was the 3rd WR drafted in 2013...Scored the final 2 TDs in the Metrodome scoring twice in the finale vs. the Lions (12/29/13), a 50-yard rush and an 8-yard reception.

2016 Started and caught a TD at Philadephia (10/23), giving him recieving TDs in consecutive games for the 1st time since Week 15 of 2013...Totaled 67 yards on a season-high 7 catches against the Eagles...Started and had 4 receptions for 39 yards and 1 TD vs. Houston (10/9), his 1st receiving TD since 10/19/14 at Buffalo...Added 1 rush for 7 yards, 1 KR for 17 yards and 1 special teams tackle against the Texans...Caught 5 passes for 38 yards and had 1 rush for 2 yards vs. NY Giants (10/3)...Started his 1st game of the season at Carolina (9/25)...Had 1 catch for 8 yards and saw his 1st career action as a gunner on the punt unit, recording 1 tackle and downing a punt at the 2-yard line against the Panthers...Returned 2 kicks for 62 yards, inculding a 37-yarder, and had 1 carry for -2 yards vs. Green Bay (9/18)... Returned a kick 61 yards to open the 3rd quarter at Tennessee (9/11)...Caught 1 pass for 6 yards, had 1 carry for 8 yards and returned a punt for 9 yards after PR Marcus Sherels handed him the hall on a reverse. Touched the hall in 4 different ways. (rush, reception, PR, KR) for the 1st time in NFL career.

2015 Moved his career KO return TDs total to 4, matching the Vikings club record with 2 on the season...His 2 KOR TDs on the season match his own total from 2013 and Percy Harvin in 2009...Named to PFWA All-Pro team after leading the NFL with a 31.8 KOR avg on the season...Led NFL with 2 KOR TDs... Is 1 career KOR TD shy of Vikings franchise record held by Percy Harvin (5)...His 31.8 KOR avg. was 2nd in team history behind his own 32.4 set in 2013...Has led the NFL in KOR avg. 2 times in his career, the only Vikings player to achieve the feat once...Had KOR TDs of 101t vs. Seattle (12/6) and 93t at Oakland (11/15).

2014 Set NFL record for most rushing yards in a single game by a WR with 102 at St. Louis (9/7)...67-yard rushing TD was a career-long and the longest scoring rush by a WR in team history...Has 4 career rushing TDs, which ties Percy Harvin for most rushing TDs in team history by a WR...Finished the season with 384 receiving yards on 33 receptions and 1 TD (at Buffalo, 10/19)...Season-high 6 receptions and 84 receiving yards at Tampa Bay (10/26)...Rushed 10 times for 117 yards with 1 TD for the season...Finished 6th in the NFL, 2nd in NFC, with a 25.6 kick return average...Long kick return on the season was 51 yards at Detroit (12/14).

2013 Led NFL and set Vikings record with 32.4-yard average on KO returns...Set team record with 1,393 kickoff return yards in a season, a mark held by Buster Rhymes since 1985...Tied longest play in NFL history and set longest KO return with 109-yarder vs. Green Bay (10/27) and took opening kickoff at Chicago (9/15) back 105 yards for a TD in his 2nd career game...Tied Vikings record with 2 KO return TDs in a season...Scored TDs 3 different ways during season- rushing, receiving and returning- only the 6th Viking to do so and the 1st rookie in team history...The 1st NFL player with a 100+ KO return TD, a 75+ receiving TD and a 50+ rushing TD...Scored 9 TDs on the season, the 4th-most by a rookie in team history...Notched career-high 141 receiving yards, the 2nd-most by a 2013 rookie, and hauled in 79-yard TD from Matt Cassel at Baltimore (12/8), the 3rd-longest reception by a Vikings rookie in team history...Posted longest rushing

TD and 2nd-longest rush by a Vikings WR with a 50-yarder vs. Detroit (12/29) in the final game at the Metrodome and caught an 8-yard TD, scoring the final 2 TDs in Dome history...Set an NFL record since the 1970 merger and a Vikings record for most rushing TDs by a WR in a season with 3...Caught 1st career pass from Christian Ponder for 10-yard gain at Detroit (9/8) in season opener.

COLLEGE In his lone season of Division I football, earned All-SEC honors and started all 12 games for Tennessee...Tabbed as 1st-Team All-SEC by Associated Press as an All-Purpose Player...Earned 1st-Team All-SEC All-Purpose Player by conference coaches and 2nd-Team Return Specialist by the coaches... SEt UT record with 1,858 all-purpose yards, breaking record set by Reggie Cobb in 1987...Became 1st player in NCAA to score a TD 4 different ways in a season since 2008 (receiving, rushing, PR, KOR)...Was rated the #1 JUCO WR recruit coming out of Hutchinson CC and #4 overall JUCO prospect...Earned NJCAA All-America honors both seasons at Hutchinson CC...Ran on Hutch track team...Teammates with current Vikings DT Toby Johnson at Hutchinson CC during 2011 season.

PREP Standout WR at Northwestern High in Rock Hill, SC... Helped lead team to Class 4A Division II state title game as a senior in 2008...Named All-State as a senior...High school teammate with future UT teammate QB Justin Worley... Attended North Carolina Tech Christian Academy in 2010.

#### PATTERSON'S NFL TOTALS

		RECE	IVING				R	USHING		
Year GP/GS	No.	Yds.	Avg.	Lg	TD	No.	Yds.	Avg.	Lg	TD
2013 (Min)16/6	45	469	10.4	79t	4	12	158	13.2	50t	3
2014 (Min)16/7	33	384	11.6	28	1	10	117	11.7	67t	1
2015 (Min)16/1	2	10	5.0	9	0	2	15	7.5	9	0
Playoffs 1/0	0	0	0.0	0	0	0	0	0.0	0	0
2016 (Min)6/3	18	158	8.8	21	2	4	15	3.8	8	0
Total54/17	91	954	10.5	79t	7	28	305	10.9	67t	4
Playoffs 1/0	0	0	0.0	0	0	0	0	0.0	0	0

		1	KICKOFF	RETURN	ıs	
Year	GP/GS	No.	Yds.	Avg.	Lg	TD
2013 (Min)	16/6	43	1,393	32.4	109t	2
2014 (Min)	16/7	34	871	25.6	51	0
2015 (Min)	16/1	32	1,019	31.8	101t	2
Playoffs	1/0	3	65	21.7	34	0
2016 (Min)	6/3	7	209	29.9	61	0
Total	54/17	116	3,492	30.1	109t	4
Playoffs	1/0	3	65	21.7	34	0

#### SINGLE-GAME CAREER HIGHS

		c Barchinore, 12/0/15
Long Reception 79t.	a	t Baltimore, 12/8/13
Receiving TD1.	7	x, last at Philadelphia, 10/23/16
Rushing Attempts3.	a	t Cincinnati, 12/22/13; at St. Lou
Rushing Yards102.	a	t St. Louis, 9/7/14
Long Rush 67t.	a	t St. Louis, 9/7/14
Rushing TD1.	4	x, last at St. Louis, 9/7/14
Kickoff Returns5.	3	x, last vs. Seattle, 12/6/15
Kickoff Return Yards228.	V	s. Green Bay, 10/27/13
Long Kickoff Return 109t.	V	s. Green Bay, 10/27/13

Kickoff Return Avg. ...... 49.7.... at Chicago, 9/15/13 (min. 3)

Special Teams Tackle .......... 1..... 2x, at Carolina, 9/25/16; vs. Houston, 10/9/16

PATTERSON'S TOUCHDOWN	S
GAME	PLAY
@ Chicago, 9/15/13	105 KO Return
vs. Green Bay, 10/27/13	109 KO Return
vs. Washington, 11/7/13	2 pass from Ponder
vs. Chicago, 12/1/13	33 run
@ Baltimore, 12/8/13	79 pass from Cassel
vs. Philadelphia, 12/15/13	5 pass from Cassel
@ Cincinnati, 12/22/13	
vs. Detroit, 12/29/13	50 run, 8 pass from Cassel
@ St. Louis, 9/7/14	67 run
@ Buffalo, 10/19/14	4 pass from Bridgewater
@ Oakland, 11/15/15	93 KO Return
vs. Seattle, 12/6/15	101 KOR Return
vs. Houston, 10/9/16	9 pass from Bradford
@ Philadelphia, 10/23/16	14 pass from Bradford
Total15	4 KOR, 7 receiving, 4 rushing)

	RECEIVING					RUSHING			
2013 No.	Yards	Avg.	Long	TD	Att.	Yards	Avg.	Long	TD
9/8 @ Detroit1	10	10	10	0	0	0	0	0	0
9/15	14	7	14	0	0	0	0	0	0
9/222	49	24.5	37	0	1	0	0	0	0
9/29 Pittsburgh1	9	9	9	0	0	0	0	0	0
10/132	3	1.5	5	0	0	0	0	0	0
10/21 @ NY Giants3	22	7.3	15	0	1	2	2	2	0
10/27 Green Bay2	26	13	17	0	0	0	0	0	0
11/3 @ Dallas3	13	4.3	5	0	0	0	0	0	0
11/72	22	11	20	1	0	0	0	0	0
11/17 @ Seattle*3	28	9.3	15	0	0	0	0	0	0
11/24 @ Green Bay 8	54	6.8	21	0	0	0	0	0	0
12/1 Chicago*1	4	4	4	0	2	27	13.5	33t	1
12/8 @ Baltimore* 5	141	28.2	79t	1	1	6	6	6	0
12/15 Philadelphia*5	35	7.9	11	1	2	15	7.5	12	0
12/22 @ Cincinnati*3	8	2.7	11	0	3	54	18	35t	1
12/29 Detroit*2	31	15.5	23	1	2	54	27	50t	1
Totals GP/GS: 16/645	469	10.4	79t	4	12	158	13.2	50t	3
	RECEIVING					RUSHING			
2014No.	Yards	Avg.	Long	TD	Att.	Yards	Avg.	Long	TD
9/7 @ St. Louis* 3	26	8.7	13	0	3	102	34	67t	1
9/14 New England* 4	56	14	26	0	0	0	0	0	0
9/21 @ New Orleans 4	61	15.3	28	0	1	-7	-7	-7	0
9/28 Atlanta*2	38	19	22	0	0	0	0	0	0
10/2 @ Green Bay*2	8	4	6	0	0	0	0	0	0
10/12 Detroit*2	15	7.5	9	0	1	2	2	2	0
10/19 @ Buffalo2	9	4.5	5	1	1	3	3	3	0
10/26 @ Tampa Bay*6	86	14.3	28	0	1	10	10	10	0
11/2 Washington*1	9	9	9	0	0	0	0	0	0
11/16 @ Chicago2	24	12	17	0	1	3	3	3	0
11/232	18	9	10	0	0	0	0	0	0
11/30 Carolina 0	0	0	0	0	0	0	0	0	0
12/7 New York Jets 0	0	0	0	0	1	6	6	6	0
12/14 @ Detroit2	16	8	9	0	0	0	0	0	0
12/21 @ Miami	18	18	18	0	1	-2	-2	-2	0
12/28 Chicago 0	0	0	0	0	0	0	0	0	0
Totals GP/GS: 16/7 33	384	11.6	28	1	10	117	11.7	67t	1
	RECEIVING					RUSHING			
2015Att.	Yards	Avg.	Long	TD	No.	Yards	Avg.	Long	TD
9/14 @ San Francisco 1	1	1.0	1	0	0	0	0.0	0	0
9/20 Detroit 0	0	0.0	0	0	0	0	0.0	0	0
9/27 San Diego 0	0	0.0	0	0	1	9	9.0	9	0
10/4 at Denver*1	9	9.0	9	0	0	0	0.0	0	0
10/18 Kansas City 0	0	0.0	0	0	0	0	0.0	0	0
10/25 @ Detroit 0	0	0.0	0	0	0	0	0.0	0	0
11/1 @ Chicago 0	0	0.0	0	0	0	0	0.0	0	0
11/8 St. Louis 0	0	0.0	0	0	0	0	0.0	0	0
11/15 @ Oakland 0	0	0.0	0	0	1	6	6.0	6	0
11/22 Green Bay 0	0	0.0	0	0	0	0	0.0	0	0
11/29 @ Atlanta 0	0	0.0	0	0	0	0	0.0	0	0
12/6 Seattle 0	0	0.0	0	0	0	0	0.0	0	0
12/10 @ Arizona 0	0	0.0	0	0	0	0	0.0	0	0
12/20 Chicago 0	0	0.0	0	0	0	0	0.0	0	0
12/27 NY Giants 0	0	0.0	0	0	0	0	0.0	0	0
1/3/16 @ Green Bay 0	0	0.0	0	0	0	0	0.0	0	0
1/3/16 @ Green Bay 0 Totals GP/GS: 16/1 2 PLAYOFFS	0 <b>10</b>	5.0	<b>9</b>	0	2	15	7.5	<b>9</b>	<b>0</b>

0 0 0 0.0

0 0

	RECE	IVING					RUSHING			
2016MINNESOTAAtt		Yards	Avg.	Long	TD	No.	Yards	Avg.	Long	TD
9/11 @ Tennessee		6	6.0	6	0	1	8	8.0	8	0
9/18 vs. Green Bay		0	0.0	0	0	1	-2	-2.0	2	0
9/25 @ Carolina*		8	8.0	8	0	0	0	0.0	0	0
10/3 vs. NY Giants		38	7.6	21	0	1	2	2.0	2	0
10/9 vs. Houston*		39	9.8	15	1	1	7	7.0	7	0
10/23 @ Philadelphia*		67	9.6	15	1	0	0	0.0	0	0
10/31 @ Chicago										
11/6 vs. Detroit										
11/13 @ Washington										
11/20 vs. Arizona										
11/24 @ Detroit										
12/1vs. Dallas										
12/11 @ Jacksonville										
12/18 vs. Indianapolis										
12/24 @ Green Bay										
1/1/17 vs. Chicago										
Totals GP/GS: 6/318	3	158	8.8	21	2	4	15	3.8	8	0
KICKOFF RETURNS						THE CORE	ADDEL	LEBE	A.I.	
2013No	Yards	Avg.	Lg	TD		THE CORE				
9/8 @ Detroit 2	54	27.0	30	0		Patterson has			igs record	book
9/15 @ Chicago 3	149	49.7	105t	1	on kickott r	eturn prowess	ın nıs 3+ s	easons.		
9/22 Cleveland 2	59	29.5	30	0		ER KO RETURN TO	-		_	
9/29 Pittsburgh 5	144	28.8	42	0		n				
10/13 Carolina 0	0	0.0	0	0		tterson				
10/21 @ NY Giants1	69	69.0	69	0	11 others tie	ed with				.1
10/27 Green Bay 5	228	45.6	109t	1	VIKINGS SING	LE-SEASON KO RE	TURN TDs			
11/3 @ Dallas 4	105	26.3	45	0		E			тг	)s
11/7 Washington 2	37	18.5	23	0		tterson, 2015 (93				
11/17 @ Seattle* 4	117	29.3	35	0		<b>itterson, 2013 (10</b> ! n, 2009 (101t, 8				
11/24 @ Green Bay 4 12/1 Chicago* 0	126 0	31.5 0.0	57 0	0 0						-
12/8 @ Baltimore* 4	111	27.8	42	0		RETURNS IN VIKIN E			VADE	nc .
12/15 Philadelphia* 0	0	0.0	0	0		tterson, vs. Green				
12/22 @ Cincinnati* 4	143	35.8	48	0	Cordarrelle Pa	tterson, at Chicag	o, 9/15/13		10!	5t
12/29 Detroit*	51	17.0	23	0	Percy Harvi	n, at Detroit, 9	/30/12		105	it
Totals43	1,393	32.4	109t	2	LONGEST PLAY	YS IN NFL HISTORY	1			
						E				
2014No	Yards	Avg.	Lg	TD		itterson, Minn vs. martie, SD at Mi				
9/7 @ St. Louis* 2	48	24.0	29	0		d at				
9/141	23	23.0	23	0	VIVINCE VO D	ETURN AVERAGE I	N A CEACON			
9/21 @ New Orleans 4	120	30.0	43	0		ON			AV	IG .
9/28 Atlanta*	86	43.0	49	0	Cordarrelle Pa	tterson, 2013			32.	.4
10/2 @ Green Bay* 3	59	19.7	27	0		ittesron, 2015 lison, 2007				
10/121	15	15.0	15	0						. /
10/19 @ Buffalo 3 10/26 @ Tampa Bay* 3	40 79	13.3 26.3	24 31	0		RN AVERAGE IN A				
11/2 Washington* 3	70	23.3	32	0		ON , Baltimore, 193				
11/16 @ Chicago1	21	21.0	21	0		, LA Rams, 198				
11/23 Green Bay 2	75	37.5	42	0		r, Chicago, 1970				
11/30 Carolina1	28	28.0	28	0	Lordarrelle Pa	itterson, 2013			32.	.4
12/7 New York Jets 4	86	21.5	29	0		ETURN AVERAGE I				
12/14 @ Detroit 2	74	37.0	51	0		ON				
12/21 @ Miami 2	47	23.5	29	0	Percy Harvi	nn			27.	
12/28 Chicago 0	0	0.0	0	0	·	ER KO RETURN YA				
Totals34	871	25.6	51	0		ER NU KETUKN TA			УГ	ıs
					Darrin Nels	on			3,61	9
					Cordarrelle Pa	tterson			3,49	12
					VIKINGS CARE	ER 50+ YARD KO I	RETURNS			
						tterson n				
					. c.c, marvi					-

2015No	Yards	Avg.	1-	TD
9/14 @ San Francisco 1	21	Avg. 21.0	<b>Lg</b> 21	0
9/20 Detroit	62	31.0	33	n
9/27 San Diego 2	53	26.5	32	n
10/4 @ Denver* 2	34	17.0	20	0
10/18 Kansas City 2	51	25.5	33	n
10/25 @ Detroit 4	107	26.8	30	n
11/1 @ Chicago 2	43	21.5	26	n
11/8 St. Louis	75	25.0	47	n
11/15 @ Oakland	93	93.0	93t	1
11/22 Green Bay 3	103	34.4	52	0
11/29 @ Atlanta 0	0	0.0	0	0
12/6 Seattle 5	198	39.6	101t	1
12/10 @ Arizona 3	93	31.0	41	0
12/20 Chicago	0	0.0	0	n
12/27 NY Giants1	16	16.0	16	0
1/3/16 @ Green Bay1	70	70.0	70	0
Totals 32	1,019	31.8	101t	<b>2</b>
PLAYOFFS	1,015	31.0	1011	2
1/10/16 Seattle 3	65	21.7	34	0
1/10/10 Seattle	03	21.7	34	U
2016No	Yards	Avg.	Lg	TD
9/11 @ Tennessee 1	61	61.0	61	0
9/18 vs. Green Bay 2	62	21.0	37	0
9/25 @ Carolina* 2	40	20.0	25	0
10/31	29	29.0	29	0
10/9 vs. Houston* 1	17	17.0	17	0
10/23 @ Philadelphia* 0	0	0.0	0	0
10/31 @ Chicago				
11/6vs. Detroit				
11/13 @ Washington				
11/20 vs. Arizona				
11/24 @ Detroit				
12/1vs. Dallas				
12/11 @ Jacksonville				
12/18 vs. Indianapolis				
12/24 @ Green Bay				
1/1/17 vs. Chicago				
Totals7	209	30.1	61	0

# RUNNING DOWN A DREAM

Cordarrelle Patterson proved he is a threat to score any way at any time during his first 3 years in the NFL. He set an NFL record since the 1970 merger with 3 rushing TDs by a WR in 2013 and has tied the Vikings career record for rushing TDs by a WR with 4. In 2014, his opening day 67-yard rushing TD at 5t. Louis (9/7/14) was the longest by a WR in franchise history. A big-play threat during his opening 3 seasons, Patterson has etched his name throughout the Vikings record book and looks to build on his resume in 2016.

RUSHING	TDs IN	A SEASON	BY WRs	SINCE	1970	MERGER	

PLAYERIU	5
Cordarrelle Patterson, 2013	3
Jerry Rice, 1994	
Percy Harvin, 2011	
, and the second	

# CAREER RUSHING TDs BY VIKINGS WRs

PLAYER	TDs
Cordarrelle Patterson	4
Percy Harvin	4

# LONGEST RUSHES BY VIKINGS WRs

PLAYER, GAME	YDS
Cordarrelle Patterson, @ St. Louis, 9/7/14	67t
Bob Grim, at NY Giants , 10/31/71	. 54
Cordarrelle Patterson, vs. Detroit, 12/29/13	50t

# CAREER RUSHING YARDS BY VIKINGS WRS

PLAYER, GAME	YDS
1) Percy Harvin, 2009-12	
2) Cordarrelle Patterson, 2013	
3) Anthony Carter, 1985-93	

# TRIPLE THREAT

Only 6 players in the history of the NFL, and 3 since the merger, have scored 4+ KR TDs, 4+ rushing TDs and 6+ receiving TDs, including Cordarrelle Patterson.

PLAYER. YEARS	TDs
Ollie Matson, 1952-66	72 (40 rush, 23 rec, 6 KOR, 3 PR)
Bobby Mitchell, 1958-68	91 (65 rec, 18 rush, 5 KOR, 3 PR)
	4 (31 rush, 26 rec, 5 KOR, 1 PR, 1 pass)
	. 57 (39 rush, 9 rec, 6 KOR, 2 PR, 1 pass)
Percy Harvin, 2009-15	32 (22 rec, 5 rush, 5 KOR)
Cordarrelle Patterson, 2013	15 (7 rec, 4 rush, 4 KOR)





# ADRIAN PETERSON #28

POSITION: RUNNING BACK HEIGHT/WEIGHT: 6-1/220 DOB: 3-21-85 HOMETOWN: PALESTINE, TX COLLEGE: OKLAHOMA ACQUIRED: D1 (#7) '07 NFL SEASON: 10 VIKINGS SEASON: 10

2016 GP/GS 2/2

Career GP/GS 122/115

Playoffs GP/GS 5/5

- · In 2012 became 3rd Vikings player to earn NFL MVP honors, joining Alan Page (1971) and Fran Tarkenton (1975).
- · Has led the NFL in rushing 3 times and posted the 2nd-best rushing yardage season in NFL history in 2012 at 2,097 yards.
- · Set NFL single-game rushing record with 296 yards vs. San Diego in 2007, the 8th game of his career.

OFF THE FIELD Recently opened O Athletik, a 35,000-squarefoot gym, where he trains in the offseason, in Houston...Has taken mission trips to Africa in recent offseasons, working with Starkey Hearing to provide hearing aids to disadvantaged children and adults, joining other NFL stars on the trips... Addressed crowd following game vs. Detroit (12/29/13) as part of the closing ceremonies at Mall of America Field following the final game at the stadium...Works with youth through his All Day Foundation, with the motto "Giving Back Every Day, All Day"...Has hosted Special Olympics of Minnesota Punt, Pass and Kick events at Winter Park...Comes from an athletic family as mother. Bonita lackson, was a track and field star and father, Nelson Peterson, was a collegiate basketball player at Idaho State...His uncle, Ivory Lee Brown, was an NFL player and suited up for the Vikings in 1993...Majored in sociology...Active yearly around Holiday season through "Shop With A Viking" program...Sponsors an AAU girl's basketball team in Texas-the AD Elite team...Married to wife, Ashley.

HONORS Named 2012 NFL MVP...Selected 2012 NFL Offensive Player of the Year...2008, 2009, 2012, 2015 Associated Press All-Pro 1st Team and 2nd-Team honoree in 2007 and 2013...2008 and 2012 Bert Bell Player of the Year Award winner by Maxwell Club...Named to 50 Greatest Vikings team as part of 50th season celebration in 2010...Named to Vikings All-Mall of America Field Team in 2013 in honoring the final season in the Dome...2008, 2015 FedEx Ground Player of the Year...2007, 2008, 2009, 2012, 2015 Pro Bowl starter, 2010 and 2013 Pro Bowl selection but not a starter...Pro Bowl MVP as a rookie...2007 Associated Press Offensive Rookie of the Year...2007 Diet Pepsi NFL Rookie of the Year...2007, 2008, 2010, 2012 and 2013 Vikings Offensive MVP as voted by teammates...2007 Pro Football Weekly All-Rookie Team...NFL Rookie of the Month in September 2007 and October 2007.... NFC Offensive Player of the Month in November 2015...NFC Offensive Player of the Week at Chicago (10/14/07), vs. San Diego (11/4/07), vs. Green Bay (11/9/08), vs. Detroit (9/26/09), vs. Arizona (10/9/11)...FedEx Ground Player of the Week at Chicago (10/14/07), vs. San Diego (11/4/07), vs. Arizona (10/9/11), vs. Arizona (10/21/12), vs. Pittsburgh (9/29/13), vs. Chicago (12/1/13), at Oakland (11/29/15), at Atlanta (11/29/15).

PRO Bounced back in 2015 from nearly a year hiatus to lead the NFL in rushing for the 3rd time in his career with 1,485 yards on the ground...In 9 NFL seasons, he has posted 7 of the top 10 single-season rushing yardage marks in Vikings history... Moved into 9th in NFL history with 97 career rushing TDs and moved to 16th in NFL history with 11,706 career rushing yards.... Tied NFL record held by O.J. Simpson with 6 career games with 200+ rushing yards...Notched 2nd-best single-season rushing mark in NFL history with 2,097 yards in 2012...Set team record with 10 games of 100+ rushing in 2008 and 2012...Holds Vikings career record with 97 rushing TDs...Posted 10+ rushing TDs in 8 NFL seasons, joining only LaDainian Tomlinson as the only players who have achieved the feat in NFL history... Holds Vikings career rushing yardage record at 11,675...Ranks 1st in team history for career 100-yard rushing games with 49, passing Robert Smith's 29...Set Vikings record with 18 rushing TDs in 2009 and ranks 2nd in team history for total TDs in a season, trailing Chuck Foreman's 22 in 1975...Holds Vikings record with 20 career runs of 50+ yards...Became the 1st Viking to lead the NFL in rushing in 2008...Tabbed by the Maxwell Club as the Bert Bell Award winner as the Player of the Year in 2008 and 2012...Rewrote the Vikings rookie record book with one of the biggest debut seasons in NFL history en route to the NFL Offensive Rookie of the Year and Diet Pepsi NFL Rookie of the Year awards...Set NFL single-game rushing mark with 296 yards vs. San Diego (11/4/07)...Came to the Vikings as the 10th RB selected by the team in the 1st round...The only Vikings RBs selected as high or higher were Tommy Mason (#1, 1961), Clinton Iones (#2, 1967) and Darrin Nelson (#7, 1982).

2016 Placed on Injured Reserve on 9/23...Had 12 carries for 19 yards before leaving with a torn meniscus vs. Green Bay (9/18)... Totaled 31 yards on 19 rushing attempts at Tennessee (9/11).

2015 Led NFL in rushing for the 3rd time in his career, posting 1,485 yards on the ground... Earned consensus 1st-Team All-Pro honors and Pro Bowl berth...Named FedEx Ground Player of the Year...Ran for season-best 203 yards at Oakland (11/15), his 6th career game over the 200-yard plateau, tied with O.J. Simpson for the most in NFL history...His 1,485 yards is the 3rd-highest mark of his career and the 4th-best single-season mark in Vikings history...Broke the 100-yard mark in 7 games, the 4th-best total in Vikings history...Tied for NFL lead with 11 rushing TDs on the season...Ranked 3rd in NFL in total yards from scrimmage with 1,707 (1,485 rushing, 222 receiving).

2014 Appeared in 1 game during the season due to being placed on the Commissioner's Exempt List along with a suspension...Started at St. Louis (9/7) and rushed for 75 yards on 21 carries and caught 2 passes for 18 yards.

2013 Earned 2nd-Team Associated Press All-Pro honors, his 5th time being 1st or 2nd-team in his 7-year career...Selected to Pro Bowl but did not play due to injury...Ran for 1,000+ yards for 6th time in his 7 seasons...Notched 7th straight season with 10+ rushing TDs...Set career high with 35 carries vs. Chicago (12/1) and season-high 211 yards rushing, his 5th career game with 200+...Surpassed 10,000 career rushing yards vs. Chicago (12/1)...Had 146 yards at Green Bay (11/24) and notched a rushing TD...Rushed for 140 yards at Dallas (11/3)...Ran for 2 TDs vs. Washington (11/7)...Notched a pair of rushing TDs and ran for 140 yards in International Series game vs. Pittsburgh (9/29) in London, scoring on runs of 60 and 7 yards...Ran for 100 yards at Chicago (9/15)...Took the 1st offensive play of the season for the Vikings for a 78-yard TD run at Detroit (9/8), matching Robert Smith's team record for longest opening-day run and setting an NFL record for the longest TD run on a player's first carry in a season since the 1970 merger...Tied career high with 3 TDs in opener at Detroit, scoring 2 rushing TDs and 1 receiving score.

2012 Earned NFL MVP, Offensive Player of the Year and 1st-Team All-Pro honors by Associated Press following offseason knee surgery...Became only the 3rd Vikings player to take home NFL MVP, joining Alan Page in 1971 and Fran Tarkenton

in 1975...Ran for 2,097 yards, the 2nd-best mark in NFL history behind Eric Dickerson's 2,105...Tied his own team record with 10 games of 100+ yards on the season and 2 games of 200+ on the season...Matched NFL record held by Earl Campbell in 1980 with 7 games with 150+ yards...Tied NFL record with 7 runs of 50+ yards on the season, matching Barry Sanders in 1997... Broke Vikings career rushing yardage record in season opener vs. Jacksonville (9/9)...Set NFL record for rushing yards in a month when he amassed 861 yards during December...Posted career-long 82-yard TD run in a pair of games, at Green Bay (12/2) and at St. Louis (12/16).

2011 Ran for 970 yards in 12 games during the season, falling just 66 yards shy of the Vikings career rushing yards record... Broke the Vikings career rushing TDs record vs. Tampa Bay (9/18) with his 53rd career score on a 1-yard run in the 1st quarter...Missed 3 games following ankle injury suffered vs. Oakland (11/20)...Had season cut short by knee injury at Washington (12/24), going on injured reserve before the season finale...Ended season with 12 rushing TDs, giving him 64 for his career...Ranked 3rd in NFL with 12 rushing TDs...Broke the 100-yard mark 3 times during the season, moving his career total to 27...Tied Vikings record and career-best with 3 rushing TDs vs. Arizona (10/9) in the 1st win of the season...Named NFC Offensive Player of the Week and FedEx Ground Player of the Week vs. Arizona...Posted season-best 175 yards on the ground vs. Green Bay (10/23).

2010 Earned 4th trip to Pro Bowl...Rushed for 1,298 yards, the 6th-best total in team history...Tied for Vikings career rushing TDs record with 52, matching total of Chuck Foreman and Bill Brown...Tied for the 5th-best mark in Vikings history with 12 rushing TDs...Notched career-long rush with 80-yard TD burst vs. Detroit (9/26)...Moved into 3rd place in team history for career rushing yards with 5,782...Had 5 games with 100+ yards rushing, giving him 24 games over the 100-yard mark for his career...Notched his 4th career 3-rushing TD game vs. Buffalo (12/5)...Had a streak of 350 offensive touches without a fumble (11/29/09-12/28/10), the 2nd-longest streak in Vikings history.

2009 Earned 1st-Team Associated Press All-Pro and selected to the Pro Bowl...Set Vikings record with 18 rushing TDs and led all NFL non-kickers in scoring...Posted the 4th-highest single-season rushing total in team history...Teamed with Sidney Rice to form the NFC's top rushing-receiving tandem with a combined 2.695 yards (1,383 rushing/1,312 receiving)... Moved into tie for 3rd in team history with 40 career rushing TDs....Moved into 2nd in Vikings history with 19 career 100-yard rushing games...Ranked 2nd in the NFC in rushing yards...Had career-best 43 receptions for 436 yards...Ran for 3 TDs to set a team playoff record and tied a team playoff record with 3 total TDs with his performance at New Orleans (1/24/10) in NFC Championship game...His 122 rushing yards at New Orleans are the 3rd most in a playoff game in Vikings history...Set a Vikings pening-day record with 180 yards rushing at Cleveland (9/13).

2008 Led NFL in rushing and set a then-Vikings single-season record with 1,760 yards, becoming the 1st Vikings RB to lead the League in rushing yards...Recognized by Maxwell Club with the Bert Bell Player of the Year award, 1st-Team Associated Press All-Pro honoree, Pro Bowl starter and voted by teammates as Vikings Offensive MVP...Tied for 2nd in Associated Press voting for Offensive Player of the Year and finished 4th in AP polling for NFL MVP...Set Vikings record with 10 games over the 100-yard mark...Set team record for rushing attempts with 363, breaking the old record held by Chester Taylor in 2006 by 60 carries...Set then-Vikings record for yards rushing per game at 110.0...Ran for 192 yards vs. Green Bay (11/9)...Named the NFC Offensive Player of the Week for his performance vs. Green Bay (11/9) along with FedEx Ground Player of the Week... Earned FedEx Ground Player of the Week honors for games vs. Houston (11/2) and at Arizona (12/14).

2007 Burst onto the NFL scene with a record-breaking rookie season...Earned Offensive Rookie of the Year honors from Associated Press and Diet Pepsi Rookie of the Year...Named a starter in the Pro Bowl and earned MVP of the game...Led the NFC with 1,341 rushing yards, ranked 2nd in the NFL and had the 5th-best single season in Vikings history, 2nd-best at the time...Set an NFL single-game record with 296 rushing yards vs. San Diego (11/4), breaking the old record of 295 by Jamal Lewis...Set the #1 and #2 single-game rushing totals in Vikings history with the 296 vs. San Diego and 224 at Chicago (10/14)...Teamed with Chester Taylor to set a Vikings record for combined rushing yards with 2,185...The Vikings set a team rushing record with 2,634 yards and helped team rank #1 in the NFL in rushing offense...Led the NFL in rushing yards per game with 95.8...Set then-Vikings record with an average of 5.6 yards per carry...Set then-Vikings record with 4 rushes of 50+ yards during the season and tied a Vikings record with 7 plays of 50+ yards (4 runs, 1 reception, 2 kickoff returns).

COLLEGE A 3-time All-Big 12 1st-Team honoree...2004 Heisman Trophy runner-up...2004 AP ist-Team All-America, the 1st OU true freshman to earn the honor and the 1st true freshman on the team since 1996 (Dre Bly)...Played 31 games over 3 seasons...Set the school record with 1,925 yards as a freshman in 2004, breaking Billy Sims' record of 1,896 in 1978... Broke Ron Dayne's NCAA freshman rushing record...Ranks 3rd in OU history with 4,045 yards and 4th with 41 rushing TDs... The only OU RBs with more career yards are Billy Sims and Joe Washington...Broke the 100-yard mark 22 times in 31 games.

PREP Was the consensus National Player of the Year as a senior at Palestine (TX) High...Broke the 2,000-yard mark as a junior and senior, going for 2,051 as a junior and 2,960 as a senior with 22 TDs as a junior and 32 as a senior...Named to Army All-America Game and given Hall Trophy as Army National Player of the Year...Competed in basketball and track...Finished 2nd in 100m at state meet.



Adrian Peterson bounced back in 2015 from nearly a year hiatus to lead the NFL in rushing for the 3rd time in his career with 1,485 yards on the ground. Peterson capped off his 2015 season by helping lead the Vikings to a NFC North Title with a victory at Lambeau Field in Week 17.

	RUSHING				RECEIVING					
Year GP/GS	No.	Yds.	Avg.	Lg	TD	No.	Yds.	Avg.	Lg	TD
2007 (Min)14/9	238	1,341	5.6	73t	12	19	268	14.1	60t	1
2008 (Min)16/15	363	1,760	4.8	67t	10	21	125	6.0	16	0
Playoffs 1/1	20	83	4.2	40t	2	0	0	0.0	0	0
2009 (Min)16/15	314	1,383	4.4	64t	18	43	436	10.1	63	0
Playoffs2/2	51	185	3.6	27	3	3	33	11.0	19	0
2010 (Min) 15/15	283	1,298	4.6	80t	12	36	341	9.5	34	1
2011 (Min) 12/12	208	970	4.7	54	12	18	139	7.7	22	1
2012 (Min)16/16	348	2,097	6.0	82t	12	40	217	5.4	20	1
Playoffs 1/1	22	99	4.5	18	0	1	8	8.0	8	0
2013 (Min)14/14	279	1,266	4.5	78t	10	29	171	5.9	22	1
2014 (Min)1/1	21	75	3.6	17	0	2	18	9.0	9	0
2015 (Min)16/16	327	1,485	4.5	80t	11	30	222	7.4	49	0
Playoffs 1/1	23	45	2.0	13	0	2	13	6.5	8	0
2016 (Min)2/2	31	50	1.6	9	0	2	7	3.5	7	0
Total 122/115	2,412	11,725	4.9	82t	97	240	1,944	8.1	63	5
Playoffs 5/5	116	412	3.6	40t	5	6	54	9.0	19	0

VICUOEE	RETURNS
KICKOFF	RETURNS

Year No.	Yds.	Avg.	Lg	TD
2007 (Minn)16	412	25.8	53	0
2008 (Minn)1	16	16.0	16	0
Playoffs1	20	20.0	20	0
Total 17	428	25.2	53	0
Playoffs 1	20	20.0	20	0

#### **SINGLE-GAME CAREER HIGHS**

Rushing Attempts35 vs. Chicago, 12/1/13
Rushing Yards296 vs. San Diego, 11/4/07
Long Rush 82t at GB, 12/2/12; at St.L , 12/16/12
Rushing TDs35x, last vs. Arizona, 10/9/11
Receptions7 at Washington, 10/14/12
Receiving Yards76 at Carolina, 10/30/11
Receiving TD15x, last at Detroit, 9/8/13
Long Reception63 at Carolina, 12/20/09
Kickoff Returns 4 at Chicago, 10/14/07
Kickoff Return Yds 128 at Chicago, 10/14/07
Long Kickoff Return53 at Chicago, 10/14/07

# **CARRYING THE LOAD**

Adrian Peterson's 96.1 yards per game and his yards per carry ranks among all-time leaders with a minimum of 1,000 attempts.

#### 

NFL CAREER YARDS PER CARRY (MIN. 1,000	ATTEMPTS)
PLAYER, ATT/YDS	AVG
Jamaal Charles, 1,332 att/7,260 yds	5.45
Jim Brown, 2,539 att/12,312 yds	5.22
Barry Sanders, 3,062 att/15,269 yds	4.99
Adrian Peterson, 2,412 att/11,725 yds	4.86

# **BIG-PLAY POTENTIAL**

Adrian Peterson has showcased his ability to change games by running the ball, catching passes and fielding returns.

PETERSON'S LONGEST PLAYS (& Int'l S	eries)
OPPONENT	
@ St. Louis, 12/16/12	82t rush
@ Green Bay, 12/2/12	82t rush
vs. Detroit, 9/26/10	80t rush
@ Oakland, 11/15/15	80t rush
@ Detroit, 9/8/13	78t rush
@ Detroit, 10/25/15	75 rush
@ Seattle, 11/4/12	74 rush
at Chicago, 10/14/07	73t rush
vs. NY Giants, 12/28/08	67t rush
at Chicago,10/14/07	67t rush
vs. Tampa Bay, 10/25/12	64t rush
at Cleveland, 9/13/09	64t rush
vs. San Diego, 11/4/07	64t rush
at Carolina, 12/20/09	63 reception
vs. Detroit, 11/11/12	61t rush
vs. Atlanta, 9/9/07	
vs. Pittsburgh, 9/29/13 &	60t rush
vs. Chicago, 11/30/08	59 rush
vs. Baltimore, 10/18/09	58 rush
vs. Green Bay, 9/30/07	55 rush
at Chicago, 10/19/08	54t rush
vs. Green Bay, 10/23/11	54 rush
at Chicago, 10/14/07	.53 kickoff return
@ St. Louis, 12/16/12	52 rush
@ Dallas, 11/1/13	
vs. Chicago, 12/9/12	
vs. Green Bay, 9/30/07	. 51 kickoff return

# A.D. FOR THE TD

Adrian Peterson cracked the NFL's top-10 all time in career rushing TDs with 97. He's poised to rush for his 100th career TD in 2016, a feat accomplished by only 8 NFL players.

# NFL CAREER RUSHING TDs

Player, Years	TDs
1) Emmitt Smith, 1990-04	164
2) LaDainian Tomlinson, 2001-11	145
3) Marcus Allen, 1982-97	123
4) Walter Payton, 1975-87	110
5) Jim Brown, 1957-65	106
6) John Riggins, 1971-85	104
7t) Shaun Alexander, 2000-08	100
7t) Marshall Faulk, 1994-05	100
9) Barry Sanders, 1989-98	99
10) Adrian Peterson, 2007-present	97
11t) Jerome Bettis, 1993-05	91
11t) Franco Harris, 1972-84	91

# RACKING UP THE RECORDS

Adrian Peterson has notched 6 games of 200+ yards, a feat only achieved once by any other Viking.

,
VIKINGS SINGLE-GAME RUSHING YARDS
PLAYER, GAMEYARDS
Adrian Peterson, vs. San Diego, 11/4/07296
Adrian Peterson, at Chicago, 10/14/07224
Adrian Peterson, at St. Louis, 12/16/12212
Adrian Peterson, vs. Chicago, 12/1/13
Adrian Peterson, at Green Bay, 12/2/12210
Adrian Peterson, at Oakland, 11/15/15203
Chuck Foreman, at Philadelphia, 10/24/76200
Adrian Peterson, vs. Green Bay, 12/30/12199
* * * *
PETERSON'S RUSHING YARDS/NFL RANK
SEASON YARDS/NFL RANK
2007
20081,760/#1
2009
2010
2011
20122,097/#1
2012

PETERSON'S 100+ RUSHING GAMES (49 Reg	
GAME (+-starts; *-playoffs; &-Int'l Series)	YARDS-ATT-TD
vs. Atlanta, 9/9/07	103-19-0
@ Kansas City, 9/23/07+	102-25-1
vs. Green Bay, 9/30/07	112-12-0
@ Chicago, 10/14/07+	224-20-3
vs. San Diego, 11/4/07+	296-30-3
vs. Detroit, 12/2/07+	116-15-2
@ Green Bay, 9/8/08+	103-19-1
vs. Indianapolis, 9/14/08+	160-29-0
vs. Detroit, 10/12/08+	111-25-0
@ Chicago, 10/19/08+	121-22-2
vs. Houston, 11/2/08+	139-25-1
vs. Green Bay, 11/9/08+	192-30-1
vs. Chicago, 11/30/08+	131-28-1
@ Detroit, 12/7/08+	105-22-0
@ Arizona, 12/14/08+	165-28-0
vs. NY Giants, 12/28/08+	103-21-1
@ Cleveland, 9/13/09+	180-25-3
vs. Baltimore, 10/18/09+	143-22-0
vs. Detroit, 11/15/09+	
@ New Orleans, 1/24/10*+	
vs. Miami, 9/19/10+	28-145-1
vs. Detroit, 9/26/10+	
@ Green Bay, 10/24/10+	28-131-1
vs. Buffalo, 12/5/10+	
@ Philadelphia, 12/28/10+	
vs. Tampa Bay, 9/18/11+	
vs. Arizona, 10/9/11+	
vs. Green Bay, 10/23/11+	
@ Detroit, 9/30/12+	
vs. Arizona, 10/21/12+	
vs. Tampa Bay, 10/25/12+	
@ Seattle, 11/4/12+	
vs. Detroit, 11/11/12+	
@ Chicago, 11/25/12+	
@ Green Bay, 12/2/12+	
vs. Chicago, 12/9/12+	
@ St. Louis, 12/16/12+	
vs. Green Bay, 12/30/12+	
@ Chicago, 9/15/13+	
vs. Pittsburgh, 9/29/13+ &	
@ Dallas, 11/3/13+	
@ Green Bay, 11/24/13+	
vs. Chicago, 12/1/13+	
vs. Detroit, 9/20/15+	
vs. San Diego, 9/27/15+	
@ Chicago, 11/1/15+	
vs. St. Louis, 11/8/15+	
@ Oakland, 11/15/15+	
@ Atlanta, 11/29/15+	
vs. NY Giants, 12/27/15+	22-104-1

PETERSON'S TOUCHDOWNS
Game (*playoffs, &International Series in London) Play
vs. Atlanta, 9/9/0760 pass from T. Jackson
@ Kansas City, 9/23/07
@ Chicago, 10/14/07
vs. San Diego, 11/4/071 run, 64 run, 46 run
vs. Detroit, 12/2/07
vs. Chicago, 12/17/071 run, 8 run
@ Green Bay, 9/8/08 3 run
@ Tennessee, 9/28/0828 run, 3 run
@ Chicago, 10/19/081 run, 54 run
vs. Houston, 11/2/081 run
vs. Green Bay, 11/9/08
@ Jacksonville, 11/23/0816 run vs. Chicago, 11/30/081 run
vs. NY Giants, 12/30/08
vs. Philadelphia, 1/4/09*40 run, 3 run
@ Cleveland, 9/13/091 run, 1 run, 64 run
@ Detroit, 9/20/0927 run
vs. Green Bay, 10/5/091 run
@ St. Louis, 10/11/09 5 run, 7 run
@ Pittsburgh, 10/25/09
@ Green Bay, 11/1/09
vs. Detroit, 11/15/0922 run, 1 run vs. Chicago, 11/29/095 run
vs. Cincinnati, 12/13/091 run, 3 run
@ Carolina, 12/20/094 run
@ Chicago, 12/28/091 run, 1 run
vs. NY Giants, 1/3/101 run
@ New Orleans, 1/24/10*19 run, 1 run, 2 run
vs. Miami, 9/19/101 run
vs. Detroit 9/26/10 6 run, 80 run
vs. Dallas, 10/17/101 run
@ Green Bay, 10/24/101 run @ New England, 10/31/101 run
vs. Arizona, 11/7/1012 pass from B. Favre, 4 run
@ Washington, 11/28/10 5 run
vs. Buffalo, 12/5/102 run, 3 run, 43 run
@ Philadelphia, 12/28/101 run
vs. Tampa Bay, 9/18/111 run, 9 run
vs. Detroit, 9/25/116 run
vs. Arizona, 10/9/114 run, 24 run, 14 run
@ Chicago, 10/16/11
vs. Green Bay, 10/23/111 run @ Carolina, 10/30/1119 pass from C. Ponder, 9 run
@ Green Bay, 11/14/11 3 run
vs. Oakland, 11/20/1112 run
@ Washington, 12/24/111 run
vs. Jacksonville, 9/9/123 run, 2 run
vs. Arizona, 10/21/1213 run
vs. Tampa Bay, 10/25/1264 run
@ Seattle, 11/4/12
vs. Detroit, 11/11/12
@ Green Bay, 12/2/12
@ St. Louis, 12/16/12
vs. Green Bay, 12/30/127 run, 2 pass from Ponder
@ Detroit, 9/8/13 78 run, 4 run, 4 pass from Ponder
vs. Cleveland, 9/22/132 run
vs. Pittsburgh, 9/29/13&60 run, 7 run
vs. Green Bay, 10/27/13 8 run
@ Dallas, 11/3/13
vs. Washington, 11/7/13
@ Green Bay, 11/24/131 run vs. San Diego, 9/27/15
@ Denver, 10/4/15
vs. St. Louis, 11/8/15
@ Oakland, 11/15/1580 run
vs. Green Bay, 11/22/156 run
@ Atlanta, 11/29/151 run, 35 run
@ Arizona, 12/10/15
vs. NY Giants, 12/27/15
@ Green Bay, 1/3/163 run Total107 (102 regular season- 97 rushing, 5 receiving)
Totalining, or (102 regular seasons or rushing, o receiving)

PETERSUN'S CAREER GAME-BY-GAME (* 5)	arts)	RUSHING					RECE	IVING	
2007Att.	Yards	Avg.	Long	TD	No.	Yards	Avg.	Long	TD
9/919	103	5.4	15	0	1	60	60.0	60t	1
9/16 @ Detroit*20	66	3.3	11	0	4	52	13.0	24	0
9/23 @ Kansas City* 25	102	4.1	16	1	3	48	16.0	35	0
9/3012	112	9.3	55	0	1	6	6.0	6	0
10/14 @ Chicago* 20	224	11.2	73t	3	1	9	9.0	9	0
10/21 @ Dallas12	63	5.3	20t	1	1	12	12.0	12	0
10/28 Philadelphia*20	70	3.5	17	0	0	0	0.0	0	0
11/430	296	9.9	64t	3	1	19	19.0	19	0
11/11 @ Green Bay*11 11/18 Oakland	45	4.1	12	0	3	14	4.7	11	0
11/25 @ NY Giants									
12/2Detroit*15	116	7.7	28	2	1	10	10.0	10	0
12/9 @ San Francisco 14	3	0.2	4	0	0	0	0.0	0	0
12/17 Chicago*20	78	3.9	28	2	1	17	17.0	17	0
12/23 Washington*9	27	3.0	18	0	2	21	10.5	14	0
12/30 @ Denver11	36	3.3	8	0	0	0	0.0	0	0
Totals GP/GS: 14/9 238	1,341	5.6	73t	12	19	268	14.1	60t	1
2008Att.	Yards	Avg.	Long	TD	No.	Yards	Avg.	Long	TD
9/8@ Green Bay*19	103	5.4	34	1	1	11	11.0	11	0
9/14 Indianapolis* 23	160	5.5	29	0	4	20	5.0	13	0
9/21 Carolina* 17	77	4.5	14	0	0	0	0.0	0	0
9/28 @ Tennessee* 18	80	4.4	28t	2	4	21	5.3	8	0
10/6 @ New Orleans* 21	32	1.5	7	0	1	9	9.0	9	0
10/12 Detroit* 25	111	4.4	13	0	1	-5	-5.0	-5	0
10/19@ Chicago*22	121	5.5	54t	2	1	9	9.0	9	0
11/2 Houston* 25	139	5.6	40	1	0	0	0.0	0	0
11/9 Green Bay* 30	192	6.4	29t	1	3	33	11.0	16	0
11/16 @ Tampa Bay* 19	85	4.5	22	0	1	3	3.0	3	0
11/23 @ Jacksonville 17	80	4.7	21	1	0	0	0.0	0	0
11/30 Chicago*	131 105	4.7 4.8	59 25	1	2 1	-1 15	-0.5 15.0	1 15	0
12/14@ Arizona*	165	5.9	32	0	0	0	0.0	0	0
12/21 Atlanta*22	76	3.5	17	0	2	16	8.0	11	0
12/30 NY Giants*12	103	4.9	67t	1	0	0	0.0	0	0
Totals GP/GS: 16/15 363	1,760	4.8	67t	10	21	125	6.0	16	0
PLAYOFFS									
1/4/09 Philadelphia20	83	4.2	40t	2	0	0	0.0	0	0
2009Att.	Yards	Avg.	Long	TD	No.	Yards	Avg.	Long	TD
9/13@ Cleveland*25	180	7.2	64t	3	1	18	18.0	18	0
9/20 @ Detroit*15	92	6.1	27t	1	4	24	6.0	11	0
9/27 San Francisco* 19	85	4.5	35	0	2	14	7.0	9	0
10/5 Green Bay*25	55	2.2	12	1	1	0	0.0	0	0
10/11@ St. Louis*	63	4.5	15	2	2	6	3.0	9	0
10/18 Baltimore*	143	6.5	58	0	4	23	5.8	10	0
10/25 @ Pittsburgh 18 11/1 @ Green Bay* 25	69 97	3.8 3.9	19 33	1 1	4 1	60 44	15.0 44.0	29 44	0
11/15 Detroit*18	133	7.4	43	2	2	10	5.0	11	0
11/22 Seattle*24	82	3.4	16	0	4	16	4.0	11	0
11/29 Chicago*25		3.4	15	1	2	18	9.0	14	0
12/6 @ Arizona*13	19	1.5	11	0	6	46	7.7	21	0
12/13 Cincinnati*26	97	3.7	15	2	3	40	13.3	28	0
12/20 @ Carolina*12	35	2.9	10	1	3	73	24.3	63	0
12/28@ Chicago*24		3.9	10	2	3	43	14.3	16	0
1/3/10 NY Giants*9	54	6.0	23	1	1	1	1.0	1	0
Totals GP/GS: 16/15314 PLAYOFFS	1,383	4.4	64t	18	43	436	10.1	63	0
1/17/10 Dallas*26	63	2.4	11	0	1	19	19.0	19	0
1/24/10 @ New Orleans* 25		4.9	27	3	2	14	7.0	11	0
Totals GP/GS: 2/251	185	3.6	27	3	3	33	11.0	19	0

		RUSHING					RECEI	VING	
2010Att.	Yards	Avg.	Long	TD	No.	Yards	Avg.	Long	TD
9/9 @ New Orleans* 19	87	4.6	14	0	3	14	4.7	11	0
9/19 Miami* 28	145	5.2	23	1	5	41	8.2	16	0
9/26 Detroit* 23	160	7.0	80t	2	5	30	6.0	17	0
10/11 @ NY Jets*18	88	4.9	30	0	1	20	20.0	20	0
10/17 Dallas*24	73	3.0	15	1	1	-2	-2.0	-2	0
10/24 @ Green Bay* 28	131	4.7	17	1	2	41	20.5	26	0
10/31 @ New England*25	92	3.7	9	1	5 4	50	10.0	25	0
11/7 Arizona*	81 51	5.4	30	1 0	4	63	15.8	33	1
11/14 @ Chicago*	72	3.0 5.1	20 25	0	1	24 16	6.0 16.0	8 16	0
11/28@ Washington*6	36	6.0	14	0	1	34	34.0	34	0
12/5Buffalo*16	107	6.7	43t	3	1	1	1.0	1	0
12/13 NY Giants*14	26	1.9	7	0	0	0	0.0	0	0
12/20 Chicago		5	•	Ü	· ·	· ·	0.0	Ü	Ü
12/28@ Philadelphia* 22	118	5.4	27	1	1	11	11.0	11	0
1/2/11 @ Detroit*	31	2.2	10	0	2	-2	-1.0	6	0
Totals GP/GS: 15/15 283	1,298	4.6	80t	12	36	341	9.5	34	1
,,,,,,,,,,,,,,,,,,,,,,,,,,,,,,,,,,,,,,,	,								
2011Att.	Yards	Avg.	Long	TD	No.	Yards	Avg.	Long	TD
9/11 @ San Diego* 16	98	6.1	46	0	2	6	3.0	4	0
9/18 Tampa Bay* 25	120	4.8	19	2	2	21	10.5	10	0
9/25 Detroit* 17	78	5.0	43	1	4	19	4.8	7	0
10/2 @ Kansas City*23	80	3.5	14	0	1	3	3.0	3	0
10/9 Arizona* 29	122	4.2	24	3	0	0	0.0	0	0
10/16 @ Chicago*12	39	3.3	8	1	1	0	0.0	0	0
10/23 Green Bay*24	175	7.3	54	1	1	0	0.0	0	0
10/30 @ Carolina*20	83	4.1	15	1	5	76	15.2	22	1
11/1414	51	3.6	13	1	0	0	0.0	0	0
11/20 Oakland*6	26	4.3	12t	1	0	0	0.0	0	0
11/27 @ Atlanta									
12/4 Denver									
12/11 @ Detroit									
12/18 New Orleans*	60	6.0	39	0	0	0.0	0	0	0
12/24 @ Washington* 12	38	3.2	12	1	2	14	7.0	9	0
1/1/12 Chicago	-			45	40	420			
Totals GP/GS: 12/12 208	970	4.7	54	12	18	139	7.7	22	1
2012Att.	Yards	Avg.	Long	TD	No.	Yards	Avg.	Long	TD
9/9 acksonville*	84	4.9	20	2	1	3	3.0	3	0
9/16 @ Indianapolis* 16	60	3.8	6	0	3	20	6.7	20	0
9/23San Francisco*25	86	3.4	20	0	2	21	10.5	12	0
9/30@ Detroit*21	102	4.9	18	0	4	20	5.0	9	0
10/7 Tennessee* 17	88	5.2	34	0	3	15	5.0	10	0
10/14 @ Washington* 17	79	4.6	32	0	7	50	7.1	18	0
10/21 Arizona* 23	153	6.7	27	1	2	6	3.0	4	0
10/25 Tampa Bay* 14	123	8.2	64t	1	1	4	4.0	4	0
11/4 @ Seattle*17	182	10.7	74	2	3	11	3.7	5	0
11/11 Detroit* 27	171	6.3	61t	1	3	5	1.7	6	0
11/25@ Chicago*18	108	6.0	23	0	6	30	5.0	9	0
12/2@ Green Bay*21	210	10.0	82t	1	1	10	10.0	10	0
12/931	154	5.0	51	2	2	16	8.0	14	0
12/16 @ St. Louis* 24	212	8.8	82t	1	0	0	0.0	0	0
12/23@ Houston*25	86	3.4	21	0	1	4	4.0	4	0
12/30 Green Bay*34	199	5.9	28	1	1	2	2.0	2t	1
Totals GP/GS: 16/16 348	2,097	6.0	82t	12	40	217	5.4	20	1
PLAYOFFS									
1/5/13@ Green Bay*22	99	4.5	18	0	1	8	8.0	8	0

		RUSHING				ь	ECEIVING		
2013Att.	Yards	Avg.	Long	TD	No.	Yards	Avg.	Long	TD
9/8 @ Detroit*	93	5.2	78t	2	4	18	4.5	Eulig 9	1
9/15@ Chicago*26	100	3.8	36	0	1	7	7.0	7	0
9/22Cleveland*25	88	3.5	9	1	6	27	4.5	7	0
9/29 Pittsburgh* 23	140	6.1	60t	2	0	0	0.0	0	0
10/13 Carolina*10	62	6.2	31	0	3	21	7.0	11	0
10/21 @ NY Giants*	28	2.2	8	0	2	28	14.0	22	0
10/27 Green Bay*13	60	4.6	17	1	3	23	7.7	13	0
11/3 @ Dallas*25	140	5.6	52	1	3	37	12.3	19	0
11/7 Washington*20	75	3.8	18	2	2	2	1.0	5	0
11/17 @ Seattle*21	65	3.1	13	0	0	0	0.0	0	0
11/24 @ Green Bay* 32	146	4.6	22	1	1	2	2.0	2	0
12/1 Chicago* 35	211	6.0	23	0	2	0	0.0	2	0
12/8 @ Baltimore*7	13	1.9	4	0	1	4	4.0	4	0
12/15 Philadelphia	INACTIVE								
12/22 @ Cincinnati*11	45	4.1	11	0	1	2	2.0	2	0
12/29 Detroit									
Totals GP/GS: 14/14 279	1,266	4.5	78t	10	29	171	5.9	22	1
2014Att.	Yards	Avg.	Long	TD	No.	Yards	Avg.	Long	TD
9/7	75	3.6	17	0	2	18	9.0	9	0
9/14 New England	INACTIVE								
9/21-12/7l	VENADT/CON								
	EVEININ I / COI	4MISIUNE	RS PERM	ISSION					
12/14-12/28		MISIUNE	RS PERM	ISSION					
· · · ·		3.6	RS PERM	IISSION 0	2	18	9.0	9	0
12/14-12/28	SUSPENDED 75	3.6			2			9	0
12/14-12/28	SUSPENDED <b>75</b>	3.6 Rushing	17	0	_	R	ECEIVING		
12/14-12/28	SUSPENDED 75 I Yards	3.6 RUSHING Avg.	17 Long	O TD	No.	R Yards	ECEIVING Avg.	Long	TD
12/14-12/28	SUSPENDED 75  Yards 31	3.6 RUSHING Avg. 3.1	<b>17 Long</b> 9	0 TD 0	No. 3	R Yards 21	ECEIVING Avg. 7.0	Long 17	<b>TD</b>
12/14-12/28	75 Yards 31 134	3.6 RUSHING Avg. 3.1 4.6	17 Long 9 25	0 TD 0	No. 3 2	R Yards 21 58	ECEIVING Avg. 7.0 29.0	Long 17 49	TD 0 0
12/14-12/28	75 Yards 31 134 126	3.6 RUSHING Avg. 3.1 4.6 6.3	17 Long 9 25 43t	0 TD 0 0	No. 3 2	R Yards 21 58 0	ECEIVING Avg. 7.0 29.0	Long 17 49 0	TD 0
12/14-12/28	75 75 Yards 31 134 126 81	3.6 RUSHING Avg. 3.1 4.6 6.3 5.1	17 Long 9 25 43t 48t	ο ΤD Ο ο 2	No. 3 2 0	R Yards 21 58 0	Avg. 7.0 29.0 0.0 3.3	Long 17 49 0	TD 0 0 0 0 0
12/14-12/28	75 75 Yards 31 134 126 81	3.6 RUSHING Avg. 3.1 4.6 6.3 5.1 2.3	17 Long 9 25 43t 48t 23	0 TD 0 0 2 1	No. 3 2 0 4	Yards 21 58 0 13 -3	Avg. 7.0 29.0 0.0 3.3 -3.0	Long 17 49 0 9 -3	TD 0 0 0 0 0 0
12/14-12/28	75 75 Yards 31 134 126 81 60 98	3.6  RUSHING  Avg.  3.1  4.6  6.3  5.1  2.3  5.2	17 Long 9 25 43t 48t 23 75	0 TD 0 0 2 1 0	No. 3 2 0 4 1	Yards 21 58 0 13 -3 12	Avg. 7.0 29.0 0.0 3.3 -3.0 4.0	Long 17 49 0 9 -3	TD 0 0 0 0 0 0 0 0
12/14-12/28	Tards 31 134 126 81 60 98 103	3.6  RUSHING  Avg.  3.1  4.6  6.3  5.1  2.3  5.2  5.2	17 Long 9 25 43t 48t 23 75 12	0 TD 0 0 2 1 0 0	No. 3 2 0 4 1 3	R Yards 21 58 0 13 -3 12 6	Avg. 7.0 29.0 0.0 3.3 -3.0 4.0 3.0	Long 17 49 0 9 -3 11 5	TD 0 0 0 0 0 0 0 0 0 0
12/14-12/28	Tards 31 134 126 81 60 98 103 125	3.6  RUSHING  Avg.  3.1  4.6  6.3  5.1  2.3  5.2  5.2  4.3	Long 9 25 43t 48t 23 75 12	0 TD 0 0 2 1 0 0	No. 3 2 0 4 1 3 2	R Yards 21 58 0 13 -3 12 6	ECEIVING Avg. 7.0 29.0 0.0 3.3 -3.0 4.0 3.0	Long 17 49 0 9 -3 11 5	TD 0 0 0 0 0 0 0 0 0 0 0
12/14-12/28	SUSPENDED 75  Yards 31 134 126 81 60 98 103 125 203	3.6  RUSHING  Avg.  3.1  4.6  6.3  5.1  2.3  5.2  5.2  4.3  7.8	Long 9 25 43t 48t 23 75 12 15 80t	TD 0 0 2 1 0 0 0 1 1 1	No. 3 2 0 4 1 3 2 2	R Yards 21 58 0 13 -3 12 6 18	Avg. 7.0 29.0 0.0 3.3 -3.0 4.0 3.0 9.0 6.5	Long 17 49 0 9 -3 11 5 9	TD 0 0 0 0 0 0 0 0 0 0 0 0 0 0 0 0 0 0 0
12/14-12/28	Tards 31 134 126 81 60 98 103 125	3.6  RUSHING  Avg.  3.1  4.6  6.3  5.1  2.3  5.2  5.2  4.3	Long 9 25 43t 48t 23 75 12	0 TD 0 0 2 1 0 0	No. 3 2 0 4 1 3 2	R Yards 21 58 0 13 -3 12 6	ECEIVING Avg. 7.0 29.0 0.0 3.3 -3.0 4.0 3.0	Long 17 49 0 9 -3 11 5	TD 0 0 0 0 0 0 0 0 0 0 0
12/14-12/28	SUSPENDED 75  Yards 31 134 126 81 60 98 103 125 203 45	3.6  RUSHING  Avg. 3.1  4.6  6.3  5.1  2.3  5.2  5.2  4.3  7.8  3.5	Long 9 25 43t 48t 23 75 12 15 80t	TD 0 0 2 1 0 0 0 1 1 1 1	No. 3 2 0 4 1 3 2 2 2 2 2	R Yards 21 58 0 13 -3 12 6 18 13 16	Avg. 7.0 29.0 0.0 3.3 -3.0 4.0 3.0 9.0 6.5	Long 17 49 0 9 -3 11 5 9 16	TD 0 0 0 0 0 0 0 0 0 0 0 0 0 0 0 0 0 0 0
12/14-12/28	SUSPENDED 75  Yards 31 134 126 81 60 98 103 125 203 45	3.6  RUSHING Avg. 3.1 4.6 6.3 5.1 2.3 5.2 5.2 4.3 7.8 3.5 5.4	Long 9 25 43t 48t 23 75 12 15 80t 11 35t	TD 0 0 2 1 0 0 0 1 1 1 1 1 1	No	R Vards 21 58 0 13 -3 12 6 18 13 16 29	Avg. 7.0 29.0 0.0 3.3 -3.0 4.0 3.0 9.0 6.5 8.0 14.5	Long 17 49 0 9 -3 11 5 9 16 10 18	TD 0 0 0 0 0 0 0 0 0 0 0 0 0 0 0 0 0 0 0
12/14-12/28	SUSPENDED 75  Yards 31 134 126 81 60 98 103 125 203 45 158 18	3.6  RUSHING  Avg. 3.1  4.6  6.3  5.1  2.3  5.2  4.3  7.8  3.5  5.4  2.3	17 Long 9 25 43t 48t 23 75 12 15 80t 11 35t 5	0 TD 0 0 2 1 0 0 1 1 1 1	No. 3 2 0 4 1 3 2 2 2 2 2 4	R Vards 21 58 0 13 -3 12 6 18 13 16 29 6	29.0 0.0 3.3 -3.0 4.0 3.0 9.0 6.5 8.0	Long 17 49 0 9 -3 11 5 9 16 10 18 3	TD 0 0 0 0 0 0 0 0 0 0 0 0 0 0 0 0 0 0 0
12/14-12/28	SUSPENDED 75  Yards 31 134 126 81 60 98 103 125 203 45 158 18 69	3.6  RUSHING Avg. 3.1 4.6 6.3 5.1 2.3 5.2 5.2 4.3 7.8 3.5 5.4 2.3 3.0	17 Long 9 25 43t 48t 23 75 12 15 80t 11 35t 5	0 0 0 2 1 0 0 0 1 1 1 1	No. 3 2 0 4 1 3 2 2 2 2 2 4 1	R Yards 21 58 0 13 -3 12 6 18 13 16 29 6 17	29.0 0.0 3.3 -3.0 4.0 9.0 6.5 8.0 14.5 1.5	Long 17 49 0 9 -3 11 5 9 16 10 18 3	TD 0 0 0 0 0 0 0 0 0 0 0 0 0 0 0 0 0 0 0
12/14-12/28	SUSPENDED 75  Yards 31 134 126 81 60 98 103 125 203 45 158 169 63	3.6  Avg. 3.1  4.6  6.3  5.1  2.3  5.2  4.3  7.8  3.5  5.4  2.3  3.0  3.5	Long 9 25 43t 48t 23 75 12 15 80t 11 35t 5 21	TD 0 0 2 1 0 0 0 1 1 1 1 0 0 1 0 0	No. 3 2 0 4 1 3 2 2 2 2 2 4 1	R Yards 21 58 0 13 -3 12 6 18 13 16 29 6 17 0	Avg. 7.0 29.0 0.0 3.3 -3.0 4.0 3.0 9.0 6.5 8.0 14.5 1.5	Long 17 49 0 9 -3 11 5 9 16 10 18 3 17	TD 0 0 0 0 0 0 0 0 0 0 0 0 0 0 0 0 0 0 0
12/14-12/28	SUSPENDED 75  Yards 31 134 126 81 60 98 103 125 203 45 158 69 63 104	3.6  Avg. 3.1 4.6 6.3 5.1 2.3 5.2 5.2 4.3 7.8 3.5 5.4 2.3 3.0 3.5 4.7	Long 9 25 43t 48t 23 75 12 15 80t 11 35t 5 21 10 39	TD 0 0 0 2 1 0 0 0 1 1 1 1 0 0 1 0 1 0 1	No. 3 2 0 4 1 3 2 2 2 2 4 1 0 1	R Yards 21 58 0 13 -3 12 6 18 13 16 29 6 17 0	Avg. 7.0 29.0 0.0 3.3 -3.0 4.0 9.0 6.5 8.0 14.5 1.5 17.0 0.0 15.0	Long 17 49 0 9 -3 11 5 9 16 10 18 3 17 0 15	TD 0 0 0 0 0 0 0 0 0 0 0 0 0 0 0 0 0 0 0

1/10/16.....Seattle\*......23 45 2.0 13 0 2 13 6.5 8 0

	F	RUSHING				RE	CEIVING		
2016Att.	Yards	Avg.	Long	TD	No.	Yards	Avg.	Long	TD
9/11 @ Tennessee* 19	31	1.6	9	0	0	0	0.0	0	0
9/18 vs. Green Bay*12	19	1.6	5	0	2	7	3.5	7	0
9/25 @ CarolinaINJU	JRED RES	ERVE							
10/3vs. NY GiantsINJU	JRED RES	ERVE							
10/9vs. HoustonINJU	JRED RES	ERVE							
10/23 @ PhiladelphiaINJU	JRED RES	ERVE							
10/31 @ Chicago									
11/6vs. Detroit									
11/13 @ Washington									
11/20 vs. Arizona									
11/24 @ Detroit									
12/1vs. Dallas									
12/11 @ Jacksonville									
12/18 vs. Indianapolis									
12/24 @ Green Bay									
1/1/17 vs. Chicago									
TotalsGP/GS: 2/231	50	1.6	9	0	2	7	3.5	7	0

# PETERSON POWERS ON

Adrian Peterson continues to move up the NFL's all-time rushing yardage list and passing players he admired and watched as a youngster. Peterson currently ranks 16th all-time.

# NFL ALL-TIME LEADING RUSHERS (\*-active in 2016)

THE FALL TIME LEADING ROSHERS (	active in 2010)
RB, SEASONS	YARDS
1) Emmitt Smith, 1990-2004 (15)	18,355
2) Walter Payton, 1975-87 (13)	16,726
3) Barry Sanders, 1989-98 (10)	15,269
4) Curtis Martin, 1995-2005 (11)	14,101
5) LaDainian Tomlinson, 2001-11 (11)	13,684
6) Jerome Bettis, 1993-2005 (13)	13,662
7) Eric Dickerson, 1983-93 (11)	13,259
8) Tony Dorsett, 1977-88 (12)	12,739
9) Frank Gore, 2005-2016* (12)	12,535
10) Jim Brown, 1957-65 (9)	12,312
11) Marshall Faulk, 1994-2005 (12)	12,279
12) Edgerrin James, 1999-2009 (11)	12,246
13) Marcus Allen, 1982-97 (16)	12,243
14) Franco Harris, 1972-84 (13)	12,120
15) Thurman Thomas, 1988-2000 (13)	12,074
16) Adrian Peterson, 2007-16* (10)	11,725
17) Fred Taylor, 1998-2010 (13)	11,695
18) Steven Jackson, 2004-15 (12)	11,438
19) John Riggins, 1971-85 (14)	11,352
20) Corey Dillon, 1997-2006 (10)	11,241

# PLOWING UP THE RECORD BOOK

Adrian Peterson's 102 career TDs ranks 20th in NFL history and he is closing in on the Vikings franchise TD record of 110 held by Pro Football Hall of Famer Cris Carter.

#### NFL CAREER TDs

IN E CARLETT IDS	
Player, Years	TDs (rush/rec/return)
1) Jerry Rice	208 (10/197/1)
2) Emmitt Smith	175 (164/11/0)
3) LaDainian Tomlinson	162 (145/17/0)
4) Randy Moss	157 (0/156/1)
5) Terrell Owens	
6) Marcus Allen	145 (123/21/0)
7) Marshall Faulk	136 (100/36/0)
8) Cris Carter	131 (0/131/0)
9) Marvin Harrison	128 (0/128/0)
10) Jim Brown	126 (106/20/0)
11) Walter Payton	125 (110/15/0)
12) John Riggins	116 (104/12/0)
13) Lenny Moore	113 (63/48/2)
14) Shaun Alexander	112 (100/12/0)
15) Tony Gonzalez	111 (0/111/0)
16) Barry Sanders	109 (99/10/0)
17t) Tim Brown	105 (1/100/4)
17t) Don Hutson	
19) Antonio Gates	104 (0/104/0)
20) Adrian Peterson	102 (97/5/0)



The annual Vikings Children's Fund golf outing at The Meadows at Mystic Lake in June 2016 featured a star-studded lineup. Adrian Peterson was surrounded by fellow Vikings legends (L-R) John Randle, Keith Millard, Scott Studwell, Greg Coleman, Henry Thomas, Doug Sutherland and Chris Doleman.



# **JABARI PRICE #25**

**POSITION:** CORNERBACK **HEIGHT/WEIGHT:** 5-11/200 **DOB:** 8-31-92

HOMETOWN: POMPANO BEACH, FL

COLLEGE: NORTH CAROLINA ACQUIRED: D7c (#225) '14 NFL SEASON: 3 VIKINGS SEASON: 3

2016 GP/GS

Career GP/GS 14/0 Playoffs GP/GS 0/0

- Did not see game action in 2015, placed on injured reserve on 10/27/15.
- High school teammate with Arizona Cardinals standout Patrick Peterson at Ely High in Pompano Beach, FL.

**OFF THE FIELD** Took part in "The Walk of Hearts" in June 2016, a 1,000+ mile walk from Pompano Beach, FL to Washington, DC to help end childhood obesity...Majored in exercise and sport science, earning his degree in December 2013...High school teammates with Arizona Cardinals standout Patrick Peterson...Attended same high school as former Golden Gophers and Vikings DB Tyrone Carter.

PRO Placed on Injured Rerserve on 9/3/16 after suffering an injury in the final preseason game vs. Los Angeles (8/28/16)... Placed on Vikings injured reserve on 10/27/15, ending his season...The final pick of the Vikings 2014 Draft class...Was 1 of 3 DBs drafted by the Vikings in 2014 as the club used 7 of its 10 draft picks on the defensive side of the ball...The 1st North Carolina CB drafted since 2004...Selected with 225th overall selection, a pick obtained in trade of draft picks with Carolina.

2016 Placed on Injured Reserve on 9/3.

2015 Did not see game action during his 2nd NFL season... Spent opening 2 weeks on suspened list and the next 4 weeks inactive for game day...Suffered injury and went on injured reserve on 10/27, ending his season. 2014 Saw action in 14 games during his rookie season... Played in season opener at St. Louis (9/7) on defense and special teams and had season-high 4 tackles...Notched 2 tackles at New Orleans (9/21)...Had career-best 2 ST stops at Buffalo (10/19)...Had a special teams stop at Detroit (12/14).

COLLEGE Started final 24 games of his career at LCB for the Heels...Named Honorable Mention All-ACC as a senior...Started all 13 games at LCB as a senior...Ranked 4th on team in 2013 with 80 tackles...Notched career-high 10 tackles against Miami as a senior...Started all 11 games at LCB as a junior and ranked 3rd on team with 76 tackles...Had lone career sack and 8 tackles in win over East Carolina as a junior, earning ACC Defensive Back of the Week for the game...Played in all 13 games as a true freshman and started the final 4 games at RCB.

PREP Honored as 2nd-Team All-State Class 5A and earned All-Broward County honors as a senior at Ely High in Pompano Beach...Helped squad advance to the Class 5A regionals where the team nearly upset national #1 team 5t. Thomas Aquinas... Standout at CB and S...Ran track, excelling in 400m and 4x100 relay...Helped team win 4x100 state championship as a senior.

#### PRICE'S NFL TOTALS

	Tackl	es								Special
YearGP/GS	Solo	Asst.	Total	Sacks	INTs	PBU	TFL	QВН	FF/FR	Teams
2014 (Min)14/0	6	0	6	0.0	0	0	0.0	0	0/0	7
2015 (Min)0/0	IN	JURED R	ESERVE							
2016 (Min)0/0	IN	JURED R	ESERVE							
Total14/0	6	0	6	0.0	0	0	0.0	0	0/0	7

Tackles	4	at St	. Louis,	9/7/14
Solo Tackles	4	at St	. Louis,	9/7/14
Special Teams Tackles	.2	at Bu	ffalo, 1	10/19/14



# MyCOLE PRUITT #83

POSITION: TIGHT END HEIGHT/WEIGHT: 6-2/258

DOB: 3-24-92

HOMETOWN: ST. LOUIS, MO

COLLEGE: SOUTHERN ILLINOIS ACQUIRED: D5a (#143) '15 NFL SEASON: 2 VIKINGS SEASON: 2

2016 GP/GS Career GP/GS 2/0 18/3

1/1

Playoffs GP/GS

· Started 3 times and played in every game during rookie season with Vikings in 2015.

• The 1st player from Southern Illinois the Vikings have drafted in franchise history.

OFF THE FIELD Earned degree in industrial technology in December 2014...Attended same high school, Kirkwood High, as NFL WR Jeremy Maclin...Was a 4-year honor roll student in high school...Shares the same college alma mater as Vikings General Manager Rick Spielman.

PRO Made 3 starts during rookie campaign with Vikings in 2015...The 1st player drafted by the Vikings from Southern Illinois...Highest-drafted SIU player since NY Giants selected Brandon Jacobs in the 4th round of the 2005 Draft...Selected by Vikings with their 1st pick in the 5th round (#143) in 2015.

2016 Inactive at Philadelphia (10/23)...Left game vs. Houston (10/9) with a knee injury...Saw his 1st action of the season vs. NY Giants (10/3) and caught his 1st pass of the season for 7 yards...inactive at Tennessee (9/11), vs. Green Bay (9/18) and at Carolina (9/25)...

2015 Played in every game, including Wild Card Playoff, as a rookie for Vikings as the club won the NFC North for the 1st time since 2009...Started 1st career game at Oakland (11/15)... Caught 1st career pass at Detroit (10/25), a 13-yarder from Teddy Bridgewater...Had season-high 2 catches in 3 games on the season: at Chicago (11/1), at Oakland (11/15) and at Arizona (12/10)...Notched season-high 36 receiving yards at Arizona (12/10), including a season-long 32-yarder.

**COLLEGE** Capped record-setting career at SIU as a 2-time consensus 1st-Team All-America choice and 3-time 1st-Team All-MVFC choice...Set SIU record for career receptions (221), single-season record for receptions (81) and ranks 2nd in school history in receiving yards (2,601) and receiving TDs (25)... Caught a pass in 43 of 44 career games...Set Missouri Valley Football Conference record for a TE in catches, receiving yards and TDs...Earned spot as the best TE in MVFC history as part of the 30-year conference anniversary... As a senior, set SIU school record with 81 catches...Earned 1st-Team All-America by Associated Press, AFCA and Walter Camp...Led MVFC with 81 catches and had 13 TDs en route to 2nd-straight 1st-Team All-Conference honors...Named 1st-Team All-America by Associated Press and AFCA as a junior...Missed final 2 games of junior season with broken leg...Started all 11 games as a sophomore in 2012...Named Honorable Mention All-Conference in 2011 and earned spot on MVFC All-Newcomer Team... Redshirted in 2010

PREP Standout DE and TE at Kirkwood High in St. Louis... Named All-Conference 3 times at DE and as a senior at TE... Helped team advance to state playoffs as a sophomore and junior...Played on basketball and volleyball teams...Helped basketball team to 2008-09 district title.

#### PRUITT'S NEL TOTALS

		RECE	IVING		
Year GP/GS	No.	Yds.	Avg.	Lg	TD
2015 (Min)16/3	10	89	8.9	32	0
Playoffs1/1	2	22	11.0	18	0
2016 (Min)2/0	1	7	7.0	7	0
Totals18/3	11	96	8.7	32	0
Playoffs1/1	2	22	11.0	18	0
SINGLE-GAME CAREER HIGHS					

Receptions......2.....3x, last at Arizona, 12/10/15 Receiving Yards ......36..... at Arizona, 12/10/15 Long Reception ......32..... at Arizona, 12/10/15 Special Teams Tackle ......... 1..... vs. NY Giants, 12/27/15



nd teammates joined to pack meals for Second Harvest Heartland in a program almed at reducing hunger among senior citizens in the Twin Cities community.

PRUITT'S CAREER GAME BY GAM	<b>IES</b>							
2015 MINNESOTA No.	Yards	Avg.	Long	TD	2016 MINNESOTA No. Yards	Avg.	Long	TD
9/14 @ San Francisco 0	0	0.0	0	0	9/11 @ Tennessee INACTIVE			
9/20 Detroit 0	0	0.0	0	0	9/18 vs. Green Bay INACTIVE			
9/27 San Diego 0	0	0.0	0	0	9/25 @ Carolina INACTIVE			
10/4 at Denver 0	0	0.0	0	0	10/3 vs. NY Giants 7	7.0	7	0
10/18 Kansas City 0	0	0.0	0	0	10/9 vs. Houston 0 0	0.0	0	0
10/25 @ Detroit1	13	13.0	13	0	10/23 @ Philadelphia INACTIVE			
11/1 @ Chicago 2	15	7.5	9	0	10/31 @ Chicago			
11/81	6	6.0	6	0	11/6 vs. Detroit			
11/15 @ Oakland* 2	7	3.5	4	0	11/13 @ Washington			
11/22 Green Bay1	8	8.0	8	0	11/20 vs. Arizona			
11/29 @ Atlanta 0	0	0.0	0	0	11/24 @ Detroit			
12/61	4	4.0	4	0	12/1 vs. Dallas			
12/10 @ Arizona 2	36	18.0	32	0	12/11 @ Jacksonville			
12/20 Chicago* 0	0	0.0	0	0	12/18 vs. Indianapolis			
12/27 NY Giants*0	0	0.0	0	0	12/24 @ Green Bay			
1/3/16 @ Green Bay* 0	0	0.0	0	0	1/1/17 vs. Chicago			
Totals GP/GS: 16/310	89	8.9	13	0	Totals GP/GS: 2/0 7	7.0	7	0
PLAYOFFS								
1/10/16Seattle*2	22	11.0	18	0				



# XAVIER RHODES #29

POSITION: CORNERBACK HEIGHT/WEIGHT: 6-1/218 DOB: 6-19-90 HOMETOWN: MIAMI, FL COLLEGE: FLORIDA STATE ACQUIRED: D1b (#25) '13 NFL SEASON: 4 VIKINGS SEASON: 4

2016 GP/GS	Career GP/GS	Playoffs GP/GS
4/4	49/42	1/1

- Has already set a new career high with 2 INTs through 4 games in 2016.
- Set Vikings rookie record with 23 passes defensed in 2013, the 2nd-most passes defensed in a season in team history.

OFF THE FIELD Majored in social science at Florida State and is 16 credits shy of graduating...Joined teammates for the Adoption Family FunFest at Winter Park during 2013 season, supporting families who adopt...Hosts annual holiday shopping sprees for Uoff Masonic Children's Hospital patients to spread some cheer...Would like to run his own business after football...Has a son, Justin.

PRO Has 4 career INTs...Finished 4th in the NFL, 2nd in the NFC, with 18 passes defensed in 2014...Led team in PBUs during 2013-14 seasons...Started all 16 games as a 2nd-year player...1st NFL interception at Chicago (11/16/14) off Jay Cutler...Started 6 of the 13 games he played as a rookie, missing the final 3 games with ankle injury...Set Vikings rookie record with 23 passes defensed in 2013...Part of the Vikings 3-member 1st-round draft class in 2013, only the 2nd time in team history the team has had 3 picks in the 1st round, the other coming in 1967...Selected #25 overall in 2013 by the Vikings...Declared for NFL Draft after his junior season at FSU...Was the 4th DB in team history selected in the 1st round and the 2nd CB among the 4, joining 2012 pick Harrison Smith in consecutive seasons at DB in 1st round.

2016 1 of 2 players (Yannick Ngakoue, JAX) to have an INT, FF and TFL in the same game in 2016 after totaling 4 tackles, 1 TFL, 1 FF, 1 INT and 2 passes defensed at Philadelphia (10/23)... Had 2 tackles and a pass defensed vs. Houston (10/9)...Caught 1st INT of the season and helped limit Odell Beckham Jr. to a career low 23 receiving yards on 3 catches vs. NY Giants (10/3)...Started at Carolina (9/25) and had 1 PBU in his return from a knee injury...Inactive at Tennessee (9/11) and vs. Green Bay (9/18).

2015 Started every game in regular season and Wild Card playoff game for NFC North champions...Snared INT off Aaron

Rodgers in end zone of game at Lambeau (1/3/16) in regular season finale that gave Vikings the Division title...Helped Vikings rank #5 in NFL in points allowed per game and rank #12 in NFL in passing defense...Part of Vikings defensive backfield that featured 4 players who were 1st-round draft picks- Harrison Smith, Tre Waynes, Terence Newman and Rhodes...Notched season-high 7 tackles at San Francisco (9/14) in season opener and had season-high 3 passes defensed at Arizona (12/10).

2014 Started all 16 games in a breakout season for the 2nd year CB...Worked closely with Head Coach Mike Zimmer and DB coach Jerry Gray...Finished the season with a team-high 18 passes defensed, ranked 4th in the NFL and 2nd in the NFC...A major part in the Vikings pass defense improving to 7th overall in the NFL after being ranked 31st in 2013...Recorded his 1st NFL interception off Jay Cutler at Chicago (11/16)...Tied careerhigh with 4 passes defensed vs. Atlanta (9/28)...Posted 4 games with multiple passes defensed.

2013 Set Vikings rookie record with 23 passes defensed, the 2nd most in team history...Started 6 games and saw action in 3, missing final 3 with ankle injury...Opened game at Green Bay (11/24), ended with season-high 9 tackles and 4 passes defensed...Started consecutive games at Dallas (11/3) and vs. Washington (11/7)...Started NFL debut in season opener at Detroit (9/8) when team opened in nickel defense...Notched season-high 8 tackles, a TFL and PD vs. Green Bay (10/27).

**COLLEGE** Appeared in 43 games at Florida State, making 38 starts...Was part of teams that went 38-16 during his FSU career...Won the ACC Atlantic Division in 2010 and 2012...Won the ACC Championship in 2012...4-0 in bowl games at FSU with wins at the Gator Bowl, Chick-Fil-A Bowl, Champs Sports Bowl and the BCS Orange Bowl...Earned 1st-Team All-ACC honors following his junior season...ACC Defensive Rookie of the Year in 2010

PREP Attended Norland High in Miami, playing RB and WR... Led Norland in both rushing and receiving as a senior, earned Miami Herald All-Dade honors as an all-purpose back...Earned All-Dade honors on the defensive side of the ball.

	Tackl	es								Special
YearGP/GS	Solo	Asst.	Total	Sacks	INTs	PBU	TFL	QBH	FF/FR	Teams
2013 (Min)13/6	48	13	61	0.0	0	23	2	0	1/0	1
2014 (Min)16/16	43	10	53	0.0	1 (0)	18	3	0	0/0	0
2015 (Min)16/16	55	13	68	0.0	1 (0)	13	6	0	1/0	0
Playoffs1/1	3	0	3	0.0	0	2	0	0	0/0	0
2016 (Min)4/4	8	0	8	0.0	2 (29)	6	1	0	1/0	0
Totals 49/42	154	36	190	0.0	4 (29)	60	12	0	3/0	1
Playoffs 1/1	3	0	3	0.0	0	2	0	0	0/0	0

#### **SINGLE-GAME CAREER HIGHS**

Tackles	9	at Green Bay, 11/24/13
Solo Tackles	.7	3x, last vs. Chicago, 12/1/13
Interception	.1	4x, last at Philadelphia, 10/23/16
Passes Defensed	4	4x, last vs. Atlanta, 9/28/14
Tackle For Loss	.1	12x, last at Philadelphia, 10/23/16
Forced Fumble	.1	3x, last at Philadelphia, 10/23/16
ST Tackle	1	vs Pittshurgh 9/29/13

RHODES' INTERCEPTIONS		
GAME	QB	INTs (Yds)
@ Chicago, 11/16/14	Jay Cutler	1 (0)
@ Green Bay, 1/3/16	Aaron Rodgers .	1 (0)
vs. NY Giants, 10/3/16	Eli Manning	1 (29)
@ Philadelphia, 10/23/16	Carson Wentz	1 (0)
Total		4 (29)



Xavier Rhodes hosted a Strikes For Kids bowling event in the Twin Cites to raise money to aid education costs for under priveledged college-bound high school seniors. Several Vikings teammates joined in on the cause and for a successful night of fundraising and enjoyment.

#### **U.S. BANK STADIUM SIGNATURE ITEMS**

Vikings fans won't have to look far from the field in order to catch instant replays at U.S. Bank Stadium. The stadium boasts two of the best-positioned LED video boards in the NFL. Located in both the east and west end zones, the video boards have been strategically placed as low as possible to eye level to ensure fans can simply shift their eyes from the field to the boards without head movement.

It will be hard for Vikings fans to not notice the video boards as soon as they enter the stadium. The larger of the two boards – manufactured by Daktronics in Redwood Falls, Minn. – measures 120x68, or 8,160 square feet. Placed on the west side of the stadium just beyond the five large pivoting glass doors, the board is 13 times larger than the Metrodome video boards.



# NORTH & SOUTH METRODOME BOARDS 646 SQ FT NEW STADIUM EAST BOARD 4.400 SQ FT



# TRE ROBERSON #36

POSITION: CORNERBACK
HEIGHT/WEIGHT: 6-0/200
DOB: 10-22-92
HOMETOWN: INDIANAPOLIS, IN

COLLEGE: ILLINOIS STATE ACQUIRED: UDFA '16 NFL SEASON: R VIKINGS SEASON: R

- Signed to the Vikings practice squad after being released during final cuts.
- · Making the transition from college QB to CB with the Vikings.

**OFF THE FIELD** Majored in kinesiology/health and aspires to a career in athletic strength and conditioning...Grandfather, Larry Highbaugh, played DB and ran track at Indiana (1968-71), where he won the Big Ten 100, 220, long jump and sprint relay at the conference meet before going on to briefly play with the Dallas Cowboys before going on to a CFL Hall of Fame career with Edmonton.

PRO Signed as an UDFA following the 2016 NFL Draft...Joined the Vikings practice squad after being released during final cuts and has been let go and brought back multiple times.

2016 Member of the Vikings practice squad.

COLLEGE Played final 2 college seasons at Illinois State (FCS) after transferring from Indiana (2011-13)...Helped Illinois State climb to national prominence, guiding team to 2014 FCS National Championship game as a junior in his 1st season on campus, facing NDSU in the title game, throwing for 3 TDs and rushing for another in the 29-27 loss...Named 1st-Team All-Missouri Valley Conference as a senior in 2015, accounting for 29 total TDs (18 passing, 11 rushing)...Started 12 of 13 games at QB as a senior and led the FCS in yards per completion (18.7), finishing season with 2,225 passing yards and 777 rushing yards...Tabbed as MVC Newcomer of the Year in 2014 and earned 1st-Team All-Conference honors...Tallied 3,221 yards on 208-of-359 attempts (57.9%) with 30 TDs and 10 INTs and ran for 1,029 yards with 11 TDs...Had career-high 382 yards passing and 4 TDs in 2nd-round FCS playoff game vs. Northern Iowa... Started 4 times at QB for Indiana in 2013 and ranked 2nd in the Big Ten with a 158.9 pass efficiency mark.. Earned Big Ten Player of the Week in 2013 vs. Purdue when he tossed 6 TDs to tie a school record, throwing for 273 yards and rushing for 151 to end day with 424 total yards...Granted medical redshirt in 2012 when he broke his leg in the 2nd game of the season...Became 1st true freshman QB in Hoosiers history to start, opening 5 of the 9 games he played, making 1st career start at lowa and earned Big Ten Freshman of the Week.

PREP Named Indiana's Mr. Football as a senior at Lawrence Central High in Indianapolis and named Class SA All-State while guiding team to 1st SA state title game...All-State choice as a junior and lettered in basketball twice.





# **EDMOND ROBINSON #51**

**POSITION:** LINEBACKER **HEIGHT/WEIGHT:** 6-3/245

**DOB**: 2-23-92

HOMETOWN: WADMALAW ISLAND, S.C. VIKINGS SEASON: 2

COLLEGE: NEWBERRY ACQUIRED: D7b (#232) '15 NFL SEASON: 2

2016 GP/GS	Career GP/GS	Playoffs GP/GS
4/0	13/2	1/0

- The 1st player from Division II Newberry drafted since 1974.
- Joined 5 other VIkings rookies in start at Arizona (12/10/15), matching a Vikings franchise record.

**OFF THE FIELD** Received bachelor's degree in business administration in December 2014...Volunteers at the Emanuel African Methodist Episcopal Church in Charleston...Plays the drums at church...Volunteers with Special Olympics.

PRO Lowest-drafted rookie to start a game for the Vikings in 2015...Joined 5 other rookies starting game at Arizona (12/10/15), to tie team record with 6 rookies opening a game... The 10th of 10 players drafted by the Vikings in 2015...Drafted in the 7th round (#232 overall) of the 2015 NFL Draft...The 1st NCAA Division II player taken in the 2015 NFL Draft...

**2016** Played on special teams at Philadelphia (10/23), vs. Houston (10/9) and vs. NV Giants (10/3)...Active for the first time at Carolina and secured 1 special teams tackle...Inactive at Tennessee (9/11) and vs. Green Bay (9/18).

2015 Started 2 games during rookie campaign... Opened games at Arizona (12/10) and vs. Chicago (12/27), filling in for injured Anthony Barr at SLB... Played in final 4 games of regular season, amassing all his defensive snaps on the season in those game... Part of Vikings team-record-tying 6 rookies to start in a game at Arizona (12/10), 4 of those on defense (Clemmings, OT; Diggs, WR; Kendricks, LB; Waynes, CB; Harris, S; Robinson, LB)... Played in 1st career game vs. Kansas City (10/18) and had 2 special teams stops... Had season-high 4 tackles vs. NY Giants (12/27)... Played in 1st career playoff game vs. Seattle (1/10/16).

COLLEGE Newberry's leading tackler during the 2015 season with 68 tackles, 7.5 TFLS, 5 PBUs and 2 FRS during the 2014 campaign... A 1st team all-South Atlantic Conference selection and East-West Shrine Game participant following senior season...Earned 1st team All-SAC honors for 2 consecutive years and was also a Daktronics 1st team all-Super Region 2 honoree as a junior in 2013...Played in a total of 41 games.

PREP Attended St. John's HS in John's Island, SC...A 4-year starter on the varsity basketball team...Named All-Region VI in basketball...Received All-State honors on both the hardwood and the gridiron as a junior and a senior.

#### **ROBINSON'S NFL TOTALS**

	Tacki	es								Special
YearGP/GS	Solo	Asst.	Total	Sacks	INTs	PBU	TFL	QBH	FF/FR	Teams
2015 (Min)9/2	5	4	9	0.0	0	1	0.0	0	0/0	8
Playoffs 1/0	0	0	0	0.0	0	0	0.0	0	0/0	0
2016 (Min)4/0	0	0	0	0.0	0	0	0.0	0	0/0	1
Totals 13/2	5	4	9	0.0	0	1	0.0	0	0/0	9
Playoffs1/0	0	0	0	0.0	0	0	0.0	0	0/0	0

#### SINGLE-GAME CAREER HIGHS

#### THE EVOLVING SYMBOL OF THE NFL

The NFL shield, one of the most recognizable symbols in the sports world, underwent a stylistic upgrade during the 2008 offseason. The new font and design changes pay homage to the history of the League and the logo while turning an eye forward on the future. As the NFL enters its 97th season in 2016 the new shield symbolizes the progress of the league over those decades and the excellence that has laid the foundation for the modern NFL.

Adjustments to the logo include 8 stars representing the 8 Divisions in the NFL and the design of the football reflects the design of the football atop the Vince Lombardi Trophy. The blue color is darker and bolder than past shields and the shape has been refined over past versions.











# **BRIAN ROBISON #96**

POSITION: DEFENSIVE END HEIGHT/WEIGHT: 6-3/259 DOB: 4-27-83 HOMETOWN: SPLENDORA.TX COLLEGE: TEXAS
ACQUIRED: D4 (#102) '07
NFL SEASON: 10
VIKINGS SEASON: 10

2016 GP/GS 6/6 Career GP/GS 148/92 Playoffs GP/GS 5/3

- Works through his Reel 'Em In Foundation, which in 2016 partnered with K9s4Cops, an organization that provides K9s to law enforcement and education.
- Goes down in history as the last Viking to sack Brett Favre in game vs. Green Bay (9/30/07).
- Exceptional UT athlete was a full-time starter his final 3 seasons in football and was NCAA runner-up in the shot put.

OFF THE FIELD Majored in liberal arts at Texas...Father played on the Ranger (TX) Junior College team that won a national title...Wife, Jayme Miller, is an accomplished rodeo barrel racer...Couple has a daughter, Madelyn, and son, Parker... Competed in shot put during 2009 offseason, re-kindling his track and field skills as an unattached thrower...Avid fisherman, especially bass, spends his free time prowling the waters in Texas and Minnesota...Has fished in pro-am tournaments throughout 2014 and 2015 offseasons and competes in the Texas Team Trail Bass Championships...Works through his Reel 'Em In Foundation, which in 2016 partnered with K9s4Cops, an oranization that provides K9s to law enforcement and education...2014 Korey Stringer Media Good Guy Award recipient.

HONORS 2014 Korey Stringer Good Guy Award winner...2013
USA Today All-Joe Team...2007 Pro Football Weekly All-Rookie
Team.

PRO Has a career 52.5 sacks, 11th in team history and 0.5 behind Keith Millard (53.0) for 10th...Ranks 5th in Vikings history by a DE with 148 career games played and can climb into 3rd in team history by playing majority of games in 2016... Has only missed 2 games entering his 10th NFL season...Set career high for a season with 9.0 sacks in 2013 after posting 2.0 vs. Philadelphia (12/15/13)...Scored 1st career TD on a 61-yard return of a Jay Cutler fumble forced by Jared Allen on a sack at Chicago (9/15/13)...His 8 passes defensed in 2012 are tied for the 2nd-most by a Vikings defensive lineman behind Kevin Williams' 10 in 2004...Posted sacks on back-to-back plays at Dallas (11/3/13) on Tony Romo, marking the 1st time since Kevin Williams vs. San Francisco (9/28/03) had sacks on consecutive plays and 1 play shy of the team record held by Gary Larsen vs. Detroit (10/6/68)...Became only the 7th Vikings DE to appear in 100+ career games during 2013 season...Signed contract extension in-season in 2013...Notched 8.5 sacks in 2012...Had career-best 3.5 sack day vs. Arizona (10/21/12)... Helped Vikings amass 50 sacks in 2011 to tie for the NFL lead... Signed contract extension in 2011 offseason...Was the last Viking to sack Packers QB Brett Favre.

2016 Had 3 tackles and 1 TFL at Philadelphia (10/23)...Posted 3 tackles, 2.0 sacks, 3 TFLs and a FF vs. Houston (10/9)... Started vs. NY Giants (10/3)... Registered 3 tackles and 1.0 sack at Carolina, aiding the Vikings defense to 8 total sacks on the day... Corraled a momentum changing strip-sack recovered by DT Shamar Stephen in the win vs. Green Bay (9/18)... Totaled 2 tackles, 1 TFL, 1.0 sack and 1 FF in Week 2...Had 2 tackles, TFL and 1 pass defensed at Tennessee (9/11).

2015 Opened every game, including playoffs, for NFC North champions...Completed 5th season as full-time starter at LDE...Notched 4.0 sacks in the final 5 regular season games as the team went on a 3-game win streak to end 11-5 with NFC North title...Sacked both Peyton and Eli Manning during the

season...Had 2.0 sacks of Russell Wilson vs. Seattle (12/6)... His 4 passes defensed were his most since 2012 with 8... Played in 5th career playoff game with 3rd start vs. Seattle (1/10/16) in Wild Card game...Notched season-best 6 tackles vs. Detroit (9/20).

2014 Tallied 4.5 sacks, his 6th consecutive season with at least that many sacks...His 4.5 sacks came in a 8-week span... Split a sack of Matthew Stafford vs. Detroit (10/12), brought down Mike Glennon at Tampa Bay (10/26), leveled Robert Griffin III vs. Washington (11/2), chased down Aaron Rodgers vs. Green Bay (11/23) and met Geno Smith in the backfield vs. NY Jets (12/7)...Set a career-high with 45 0B pressures, 2nd on the team...Started all 16 games for the 3rd time in his career.

2013 Started all 16 games for 2nd time in his career...Earned spot on USA Today's All-Joe Team, honoring the unsung players in the NFL...Led team with 40 QB hurries and notched career-high 9.0 sacks, ranking 2nd on team...Notched career-high 14 TFLs...Had sacks in 5 consecutive games from at Seattle (11/17) to vs. Philadelphia (12/15)...Had sacks on consecutive plays at Dallas (11/3), 1 play short of the Vikings team record of 3 straight plays with a sack...Had season-high 2.0 sacks in a pair of games- at Dallas (11/3) and vs. Philadelphia (12/15)...Posted a sack against Packers QB Scott Tolzien at Green Bay (11/24)...Notched 1st sack of season vs. Cleveland (9/22)... Posted the 3rd-longest FR by a Vikings DL at Chicago (9/15) with a 61-yard score, his 1st career TD.

2012 Spent 2nd season as full-time starter at LDE...Started all 15 games he played in regular season and started Wild Card playoff game...Had 8.5 sacks and ranked 2nd on team behind Jared Allen...Posted career-high 8 passes defensed, tied for the 2nd-most in team history by a defensive lineman in a season... Ranked tied for 2nd on team with 3 FFs...Set career-best with 3.5 sacks vs. Arizona (10/21)...Notched 3 passes defensed vs. Tampa Bay (10/25)...Notched career-best 11 tackles vs. Arizona (10/21) and tied career-high with 6 QB hurries during game.

2011 Took over as full-time starter at LDE in 2011, posting then career-best 8.0 sacks, ranking 2nd on team...Helped Vikings tie for NFL lead with 50 sacks as a team, the 3rd-most in Vikings history...Part of defensive line that produced 40.5 of the 50 team sacks...Started opposite Jared Allen as he set the Vikings single-season record with 22.0 sacks and led the NFL...Ranked 2nd on team with 40 QB hurries...Started season fast with 4.5 sacks in opening 5 games.

**2010** Helped Vikings defense rank #8 in the NFL, the 3rd straight season with a top-10 ranking in the League...Started a pair of games at LDE in place of Ray Edwards, vs. Buffalo

# **LEGENDARY ENDS**

Brian Robison's consistency and durability has moved him into elite company in Vikings history. He ranks 5th in club history for career games played by a DE with 148 and is poised to move into 3rd if he competes in the majority of the games this season.

# VIKINGS CAREER GAMES PLAYED BY DES PLAYER GAMES jim Marshall 270 Carl Eller 209 Chris Doleman 154 Mark Mullaney 151 Brian Robison 148

(12/5) and vs. NY Giants (12/13)...Saw action in all 16 games... Notched 1st sack of season when he caught Shaun Hill vs. Detroit (9/26)...Recovered a pair of fumbles vs. Buffalo (12/5)... Replaced Edwards in the 2nd half of game at Washington (11/28) where he notched a sack of Donovan McNabb.

2009 Tied a then career-best with 4.5 sacks on the season... Posted sacks in 3 of the final 4 regular season games...Played in all 16 games and both playoff contests...Ranked 4th on team with 13 QB hurries...Had 1.5 of the Vikings 8.0 sacks against Green Bay (10/5), which was 1 sack shy of the Vikings team record in a game...Posted 3 tackles at Arizona (12/6).

2008 Saw action in 15 games as Jared Allen's primary backup... Had a team-best 7 OB hurries in the Wild Card Playoffs vs. Philadelphia (1/4/09), also registering 2 solo tackles, and a tackle for a loss...Started Wild Card game in place of injured Ray Edwards, his lone start of the season...Notched his 2nd sack and 1st FF of the year when he knocked the ball free from Kurt Warner at Arizona (12/14).

2007 Earned spot on Pro Football Weekly's All-Rookie Team and started 5 games...Opened the final 4 straight games at RDE and started 1st career game at Detroit (9/16) at LDE... Ranked 3rd in the NFL for sacks among rookies with 4.5... Had 2.0 sacks in the regular season opener vs. Atlanta (9/9)... Sacked Favre (9/30) on the day he broke NFL TD passes record.

COLLEGE His 6 career blocked kicks set a UT record, and his 4 blocks in 2003 tied a single-season record...2006 NCAA runnerup in shot put as a junior and won Big 12 shot put title in 2005 and 2006...Won Big 12 shot put and discus titles in 2006... Holds the school record in the shot put at 68-4.25 and ranks 3rd in UT history with a discus mark of 195-10...Helped Longhorns win 2005 national championship with Rose Bowl win over USC.

PREP All-State in football and track at Splendora (TX) High... Won Class 3A discus title as a junior and senior and shot title as a senior...Had best throws in all Texas classes as a senior at 215-2 in the discus and 66-2 in the shot...Had #40 jersey retired at Splendora High in 2004.

#### ROBISON'S NFL TOTALS

	Tackl	es								Special
YearGP/GS	Solo	Asst.	Total	Sacks	INTs	PBU	TFL	QBH	FF/FR	Teams
2007 (Min)16/5	15	10	25	4.5	0	0	6	14	1/0	2
2008 (Min)15/0	12	8	20	2.5	0	1	3	19	1/0	0
Playoffs1/1	2	0	2	0.0	0	0	1	7	0/0	0
2009 (Min)16/0	10	2	12	4.5	0	0	2	13	1/0	1
Playoffs2/0	1	0	1	0.0	0	0	0	2	0/0	0
2010 (Min)16/2	14	4	18	2.0	0	1	2	15	0/2	0
2011 (Min)16/16	33	21	54	8.0	0	1	10	40	3/2	0
2012 (Min)15/15	26	26	52	8.5	0	8	8	21	3/1	0
Playoffs1/1	0	0	0	0.0	0	0	0	0	0/0	0
2013 (Min)16/16	32	11	43	9.0	0	3	14	40	0/1	0
2014 (Min)16/16	18	10	28	4.5	0	3	7	45	0/0	0
2015 (Min)16/16	24	10	34	5.0	0	4	11	36	1/2	0
Playoffs1/1	2	1	3	0.0	0	0	0	3	0/0	0
2016 (Min)6/6	9	4	13	4.0	0	1	7	13	2/0	0
Totals148/92	193	106	299	52.5	0	22	70	256	12/8	3
Playoffs5/3	5	1	6	0.0	0	0	1.0	12	0/0	0

# SINGLE-GAME CAREER HIGHS

Tackles	11 vs. Arizona, 10/21/12
Sacks	3.5 vs. Arizona, 10/21/12
Forced Fumble	1 10x, last vs. Chicago, 12/10/15
Fumble Recoveries.	2 vs. Buffalo, 12/5/10
Long Fumble Ret	61t at Chicago, 9/15/13
QB Pressures	6 4x, last at Green Bay, 11/24/13
Tackles For Loss	3.0 vs. Arizona, 10/21/12
Passes Defensed	3 vs. Tampa Bay, 10/25/12

ROBISON'S TOUCHDOWN	
GAME PLAY	
@ Chicago, 9/15/13 61t Fumble Return	
Total1 (1 FR)	

ROBISON'S SACKS	ОВ	SACKS
vs. Atlanta, 9/9/07		
vs. Green Bay, 9/30/07		
@ Dallas, 10/21/07		
vs. Oakland, 11/18/07		
vs. Green Bay, 11/9/08		
vs. Chicago, 11/30/08		
@ Arizona, 12/14/08		
vs. Green Bay, 10/5/09		
vs. Cincinnati, 12/13/09		
@ Chicago, 12/28/09	Jay Cutler	1.0
vs. NY Giants, 1/3/10	Eli Manning	1.0
vs. Detroit, 9/26/10	Shaun Hill	1.0
@ Washington, 11/28/10	Donovan McNabb.	1.0
@ San Diego, 9/11/11	Philip Rivers	0.5
vs. Detroit, 9/25/11	Matthew Stafford	2.0
vs. Arizona, 10/9/11	Kevin Kolb	2.0
vs. Oakland, 11/20/11	Carson Palmer	1.0
@ Detroit, 12/11/11	Matthew Stafford	0.5
@ Washington, 12/24/11	Rex Grossman	1.0
vs. Chicago, 1/1/12	Josh McCown	1.0
vs. Tennessee, 10/7/12	Matt Hasselbeck	1.0
vs. Arizona, 10/21/12	lohn Skelton	3.5
@ Seattle, 11/4/12		

GAME	QB	SACKS
vs. Chicago, 12/9/12	Jay Cutler	1.0
@ St. Louis, 12/16/12	Sam Bradford	1.0
vs. Green Bay, 12/30/12	Aaron Rodgers	1.0
vs. Cleveland, 9/22/13	Brian Hoyer	1.0
@ Dallas, 11/3/13	Tony Romo	2.0
@ Seattle, 11/17/13	Russell Wilson	1.0
@ Green Bay, 11/24/13	Scott Tolzien	1.0
vs. Chicago, 12/1/13	Josh McCown	1.0
@ Baltimore, 12/8/13	Joe Flacco	1.0
vs. Philadelphia, 12/15/13	Nick Foles	2.0
vs. Detroit, 10/12/14	Matthew Stafford	0.5
@ Tampa Bay, 10/26/14	Mike Glennon	1.0
vs. Washington, 11/2/14	Robert Griffin III	1.0
vs. Green Bay, 11/23/14	Aaron Rodgers	1.0
vs. NY Jets, 12/7/14	Geno Smith	1.0
@ Denver, 10/4/15	Peyton Manning	1.0
vs. Seattle, 12/6/15	Russell Wilson	2.0
vs. Chicago, 12/20/15	Jay Cutler	1.0
vs. NY Giants, 12/27/15	Eli Manning	1.0
vs Green Bay, 9/18/16	Aaron Rodgers	1.0
@ Carolina, 9/26/16	Cam Newton	1.0
vs. Houston, 10/9/16	Brock Osweiler	2.0
Total		52.5



# **KYLE RUDOLPH #82**

POSITION: TIGHT END
HEIGHT/WEIGHT: 6-6/265
DOB: 11-9-89
HOMETOWN: CINCINNATI. OH

COLLEGE: NOTRE DAME ACQUIRED: D2 (#43) '11 NFL SEASON: 6 VIKINGS SEASON: 6

2016 GP/GS

Career GP/GS 70/62 Playoffs GP/GS 2/2

- Became 5th Viking to earn Pro Bowl MVP honors and is only the 4th Vikings TE selected to play in the all-star game.
- The 1st TE selected in the 2011 NFL Draft, #43 overall selection, the 2nd-highest drafted TE in Vikings history behind Hal Bedsole (#19) in 1964.
- Highly-recruited basketball player in high school declined scholarship offers from ACC powers to pursue football.

OFF THE FIELD Married Jordan during 2016 offseason, and the couple had their 1st children, twin girls - Andersyn and Finley - born in early October...Working with University of Minnesota Masonic Children's Hospital to develop Kyle Rudolph's End Zone, a play area of children receiving treatment and their families...Majored in management-consulting at Notre Dame and is 2 semesters shy of earning his degree... Member of National Honor Society at Cincinnati's Elder High... Active with the Vikings Fuel Up To Play 60 initiative with the Vikings and Midwest Dairy Association, a program that works with local schools to raise awareness about proper diet and physical fitness...Has worked closely with the Minnesota Muscular Dystrophy Association "Muscle Team."

HONORS Selected for 2012 Pro Bowl...Named 2012 Pro Bowl MVP...Earned All-Rookie honors from Pro Football Weekly and National Football Post.

PRO Selected to 2012 Pro Bowl and named Pro Bowl MVP, an honor only won by 4 other Vikings- Fran Tarkenton, Ahmad Rashad, Randy Moss and Adrian Peterson...Ranks 2nd for most career TDs by a TE (25) in club histoy...Has caught a TD from 5 different Viking starting QBs since 2011 (Christian Ponder, Joe Webb, Matt Cassel, Teddy Bridgewater and Sam Bradford)...In 2012, scored 9 TDs, the 2nd most in a season by a Vikings TE and tied for the 2nd-most by an NFL TE in 2012...Tied Vikings record for TDs in a game by a TE with 2 vs. San Francisco (9/23/12)...Scored all 3 of his TDs in the final 7 games of his rookie year...Was the 1st TE selected in the 2011 NFL Draft... Selected #43 overall, the 2nd-highest drafted TE in Vikings history behind Hal Bedsole (#19 overall) in 1964.

2016 Tied for 2nd most receptions by a TE in Vikings history with Visanthe Shiancoe with 208 career grabs...Had 5 catches for 55 yards at Philadelphia (10/23)...Hauled in 2 passes for 15 yards vs. Houston (10/9)...Registered his 3rd consecutive game with a TD after hauling in 5 passes for 55 yards, including a 7-yard TD vs NY Giants (10/9)...Recorded season highs in receptions (7) and yards (70) while catching his 2nd TD of the year at Carolina (9/25)...Had 3 receptions for 31 yards and his 1st TD of the season vs. Green Bay (9/18)...Caught 4 passes for 65 yards at Tennessee (9/11).

2015 Played in every game, including Wild Card Playoff, starting every contest...Helped team win NFC North title for 1st time in his career...Earned 2nd career playoff berth...Cleared way for Adrian Peterson to lead the NFL in rushing with 1,485 yards on the ground...Had career-high 495 yards receiving and had 2nd-best totals of his career in receptions (49) and TDs (5)... Set single-game career high with 106 yards receiving vs. Green Bay (11/22), including a career-long 47-yard TD...Caught seasonhigh 7 passes in win at Atlanta (11/29).

2014 Opened the season with a 7-yard TD reception from Matt Cassel in win at St. Louis (9/7)...Hampered by sports hernia and ankle injuries that would hold him out 7 weeks during the season...Had season-high 7 receptions and 69 receiving yards at Detroit (12/14)...2nd TD of the season came vs. Carolina (11/30) on the opening drive on a 4-yard TD toss from Teddy Bridgewater...Appeared in 9 games, making 8 starts.

2013 Had promising season cut short by injury after 30 catches and 3 TDs in the opening 8 games of the season...Placed on injured reserve on 12/9...Inactive for 5 games after foot injury suffered at Dallas...Caught 31-yard TD at Dallas (11/3), his longest play of the season, and injured foot on play...Hauled in 1st TD of the season on 20-yarder from Ponder at Chicago (9/15)... Started season opener at Detroit (9/8) and caught 2 passes... Hauled in career-best 9 catches for career-best 97 yards and a 23-yard TD vs. Carolina (10/13)...Led team with 4 catches for 51 yards vs. Green Bay (10/27).

2012 Tabbed as Pro Bowl MVP after a 5-reception, 122-yard 1-TD effort in the all-star game...Late addition to Pro Bowl roster for NFC...Had breakout season with 9 TDs, the 2nd-most by a Vikings TE in a season in team history...His 9 TD catches were tied for 2nd-most by a TE in the NFL in 2012...Had career-best 2 TD catches vs. San Francisco (9/23), matching the Vikings single-game best by a TE...Caught a TD pass and 2-point conversion pass at Washington (10/14)...Hauled in 6-yard TD pass with :31 remaining in game at Indianapolis (9/16) to tie game 20-20 after being down 20-6 entering the 4th quarter of game that Colts won on late FG 23-20...Pulled in career-high 7 catches vs. Detroit (11/11) and had a then career-best 67 yards vs. Jacksonville (9/9) in the season opener.

2011 Earned All-Rookie honors from *Pro Football Weekly* and National Football Post...Assumed larger role in offense as season progressed, catching all 3 of his TDs in the final 7 games of the season...Started 8 games and played in 15...Snared seasonlong 41-yard pass at Kansas City (10/2)...Had season-high 3 catches in 5 games...Scored 1st career TD on 1-yard pass from fellow rookie Christian Ponder vs. Oakland (11/20)...Hauled in TDs vs. Denver (12/4) and at Washington (12/24).

**COLLEGE** Ended 3-season Notre Dame career ranked among the all-time leading TEs in school history...Set ND record for receiving yards in a game by a TE vs. Michigan in 2010 with 164 yards...Ranks 2nd for receptions in a game by an Irish TE with 8 catches vs. Michigan and at Michigan State in consecutive games in 2010...Hauled in the 2nd-longest pass play in Notre Dame history with a 95-yard TD vs. Michigan in 2010...Was just shy of the school-record 96-yard pass play...Had promising junior season derailed by hamstring injury that ended his season after 6 games..Became the 1st Irish true freshman TE to start a season opener in 2008.

PREP Productive in 2 sports at Cincinnati's Elder High... Selected to play in US Army All-America game...Earned 1st Team All-America honors by USA Today as a senior TE...Named All-State by AP...Named conference basketball player of the year 3 times as a prep...Ended high school career as the 2nd-leading scorer in Elder High history and the 2nd player to break the 1,000-point mark.

RUDOLPH'S NFL TOTAL	S					DUDOL DUIS TOUSUDOWNS				
		RECE	IVING			RUDOLPH'S TOUCHDOWNS GAME			DI A	v I
Year GP/GS	No.	Yds.	Avg.	Lg	TD	vs. Oakland, 11/20/11				
2011 (Min)15/8	26	249	9.6	41	3	vs. Denver, 12/4/11				
2012 (Min)16/16	53	493	9.3	29	9	@ Washington, 12/24/11				
Playoffs1/1	3	42	14.0	23	0	@ Indianapolis, 9/16/12				
2013 (Min)8/8	30	313	10.4	31t	3	vs. San Francisco, 9/23/121 vs. Tennesssee, 10/7/12				
2014 (Min)9/8	24	231	9.6	23	2	@ Washington, 10/14/12				
2015 (Min)16/16	49	495	10.1	47t	5	vs. Detroit, 11/11/12				
Playoffs1/1	1	24	24.0	24	0	@ Chicago, 11/25/12				
2016 (Min)6/6	26	291	11.2	22	3	@ Green Bay, 12/2/12				
						@ Houston, 12/23/12 @ Chicago, 9/15/13				
Totals 70/62	208	2,072	9.9	47t	25	vs. Carolina, 10/13/13				
Playoffs 2/2	4	66	16.5	24	0	@ Dallas, 11/3/13				
SINGLE-GAME CAREER HIGHS						@ St. Louis, 9/7/14	7 pas	s from l	M. Cass	el
Receptions	q	vs Caroli	na 10/1	3/13		vs. Carolina, 11/30/14				
•						vs. Detroit, 9/20/15 vs. Kansas City, 10/18/15				
Receiving Yards						@ Detroit, 10/25/151				
Long Reception						vs. Green Bay, 11/22/154				
Long TD Reception	Long TD Reception 47t vs. Green Bay, 11/22/15 vs. NY Giants, 12/27/15				ter					
TD Receptions	2	vs. San F	rancisco	, 9/23/1	2	vs. Green Bay, 9/18/16				
2-Point Conversion	1	at Washi	ngton, 1	0/14/12		at Carolina, 9/25/16 vs. NY Giants, 10/3/16				
			-			Total				
								( :		5/
RUDOLPH'S CAREER GAME-BY	/ .									
	-GAME (*	starts)								
2011 MINNESOTA		starts) Yards	Avg.	Long	TD	2013 MINNESOTA No.	Yards	Avg.	Long	TD
2011 MINNESOTA	No.		<b>Avg.</b> 0.0	<b>Long</b> O	<b>TD</b> 0	<b>2013NINNESOTA</b>	Yards 27	<b>Avg.</b> 13.5	Long 21	<b>TD</b> 0
	<b>No.</b> 0	Yards	_	_				-	_	
9/11 @ San Diego	<b>No.</b> 0	Yards O	0.0	0	0	9/8 @ Detroit*2	27	13.5	21	0
9/11 @ San Diego 9/18 Tampa Bay	No. 0 1	<b>Yards</b> 0 15	0.0 15.0	0 15	0	9/8@ Detroit*	27 42	13.5 14.0	21 20t	0 1
9/11 @ San Diego 9/18 Tampa Bay 9/25 Detroit	No. 0 1 3	<b>Yards</b> 0 15	0.0 15.0 13.0	0 15 20	0 0 0	9/8 @ Detroit*	27 42 28	13.5 14.0 5.6	21 20t 9	0 1 0
9/11 @ San Diego 9/18 Tampa Bay 9/25 Detroit 10/2 @ Kansas City	No033	Yards 0 15 39 44	0.0 15.0 13.0 14.7	0 15 20 41	0 0 0	9/8@ Detroit*	27 42 28 6	13.5 14.0 5.6 3.0	21 20t 9 6	0 1 0
9/11 @ San Diego 9/18 Tampa Bay 9/25 Detroit 10/2 @ Kansas City 10/9 Arizona	No01332	Yards 0 15 39 44	0.0 15.0 13.0 14.7 0.0	0 15 20 41	0 0 0 0	9/8@ Detroit*	27 42 28 6 97	13.5 14.0 5.6 3.0 10.8	21 20t 9 6 23t	0 1 0 0
9/11 @ San Diego 9/18 Tampa Bay 9/25 Detroit 10/2 @ Kansas City 10/9 Arizona 10/16 @ Chicago	No03300	Yards 0 15 39 44 0 20	0.0 15.0 13.0 14.7 0.0 10.0	0 15 20 41 0 18	0 0 0 0 0	9/8@ Detroit*	27 42 28 6 97 27	13.5 14.0 5.6 3.0 10.8 9.0	21 20t 9 6 23t 21	0 1 0 0 1
9/11@ San Diego 9/18 Tampa Bay 9/25 Detroit 10/2@ Kansas City 10/9 Arizona 10/16 @ Chicago	No03302	Yards 0 15 39 44 0 20	0.0 15.0 13.0 14.7 0.0 10.0	0 15 20 41 0 18	0 0 0 0 0	9/8@ Detroit*	27 42 28 6 97 27 51 35	13.5 14.0 5.6 3.0 10.8 9.0 12.8	21 20t 9 6 23t 21	0 1 0 0 1 0
9/11 @ San Diego 9/18 Tampa Bay 9/25 Detroit 10/2 @ Kansas City 10/9 Arizona 10/16 @ Chicago 10/23 Green Bay 10/30 @ Carolina	No01330222	Yards 0 15 39 44 0 20 0 15	0.0 15.0 13.0 14.7 0.0 10.0 0.0 7.5	0 15 20 41 0 18 0	0 0 0 0 0 0	9/8@ Detroit*	27 42 28 6 97 27 51 35 ACTIVE	13.5 14.0 5.6 3.0 10.8 9.0 12.8	21 20t 9 6 23t 21	0 1 0 0 1 0
9/11 @ San Diego 9/18 Tampa Bay 9/25 Detroit 10/2 @ Kansas City 10/9 Arizona 10/16 @ Chicago 10/23 Green Bay 10/30 @ Carolina	No0330222	Yards 0 15 39 44 0 20 0 15 37 7	0.0 15.0 13.0 14.7 0.0 10.0 0.0 7.5 12.3	0 15 20 41 0 18 0 13 21	0 0 0 0 0 0 0	9/8@ Detroit*	27 42 28 6 97 27 51 35 ACTIVE	13.5 14.0 5.6 3.0 10.8 9.0 12.8	21 20t 9 6 23t 21	0 1 0 0 1 0
9/11 @ San Diego 9/18 Tampa Bay 9/25 Detroit 10/2 @ Kansas City 10/9 Arizona 10/16 @ Chicago 10/23 Green Bay 10/30 @ Carolina 11/14 Green Bay 11/20 Oakland	No013302023	Yards 0 15 39 44 0 20 0 15 37 7	0.0 15.0 13.0 14.7 0.0 10.0 0.0 7.5 12.3	0 15 20 41 0 18 0 13 21	0 0 0 0 0 0 0	9/8@ Detroit*	27 42 28 6 97 27 51 35 ACTIVE ACTIVE	13.5 14.0 5.6 3.0 10.8 9.0 12.8	21 20t 9 6 23t 21	0 1 0 0 1 0
9/11 @ San Diego 9/18 Tampa Bay 9/25 Detroit 10/2 @ Kansas City 10/9 Arizona 10/16 @ Chicago 10/23 Green Bay 11/14 Green Bay 11/20 Oakland	No03	Yards 0 15 39 44 0 20 0 15 37 7 NACTIVE	0.0 15.0 13.0 14.7 0.0 10.0 0.0 7.5 12.3 2.3	0 15 20 41 0 18 0 13 21	0 0 0 0 0 0 0 0	9/8@ Detroit*	27 42 28 6 97 27 51 35 ACTIVE ACTIVE ACTIVE ACTIVE	13.5 14.0 5.6 3.0 10.8 9.0 12.8	21 20t 9 6 23t 21	0 1 0 0 1 0
9/11 @ San Diego 9/18 Tampa Bay 9/25 Detroit 10/2 @ Kansas City 10/9 Arizona 10/16 @ Chicago 10/23 Green Bay 10/30 @ Carolina 11/14 Green Bay 11/20 Oakland 11/27 @ Atlanta	No0	Yards 0 15 39 44 0 20 0 15 37 7 NACTIVE 19	0.0 15.0 13.0 14.7 0.0 10.0 0.0 7.5 12.3 2.3	0 15 20 41 0 18 0 13 21 4	0 0 0 0 0 0 0 0 0 1	9/8@ Detroit*	27 42 28 6 97 27 51 35 ACTIVE ACTIVE ACTIVE ACTIVE ACTIVE ACTIVE URED RE	13.5 14.0 5.6 3.0 10.8 9.0 12.8 17.5	21 20t 9 6 23t 21	0 1 0 0 1 0
9/11 @ San Diego 9/18 Tampa Bay 9/25 Detroit 10/2 @ Kansas City 10/9 Arizona 10/16 @ Chicago 10/23 Green Bay 10/30 @ Carolina 11/14 Green Bay 11/20 Oakland 11/27 @ Atlanta 12/4 Denver	No	Yards 0 15 39 44 0 20 0 15 37 7 NACTIVE 19 0	0.0 15.0 13.0 14.7 0.0 10.0 0.0 7.5 12.3 2.3 19.0 0.0 7.5 11.5	0 15 20 41 0 18 0 13 21 4 19t 0 8 17t	0 0 0 0 0 0 0 0 0 1	9/8@ Detroit*	27 42 28 6 97 27 51 35 ACTIVE ACTIVE ACTIVE ACTIVE ACTIVE URED RE	13.5 14.0 5.6 3.0 10.8 9.0 12.8 17.5	21 20t 9 6 23t 21	0 1 0 0 1 0
9/11 @ San Diego 9/18 Tampa Bay 9/25 Detroit 10/2 @ Kansas City 10/9 Arizona 10/16 @ Chicago 10/30 @ Carolina 11/14 Green Bay 11/20 Oakland 11/27 @ Atlanta 12/11 @ Detroit 12/11 @ Detroit 12/18 New Orleans 12/24 @ Washington 11/12 Chicago	No0133020211	Yards 0 15 39 44 0 20 0 15 37 7 NACTIVE 19 0 15	0.0 15.0 13.0 14.7 0.0 10.0 0.0 7.5 12.3 2.3 19.0 0.0 7.5 11.5 5.0	0 15 20 41 0 18 0 13 21 4 19t 0 8 17t 9	0 0 0 0 0 0 0 0 0 1	9/8@ Detroit*	27 42 28 6 97 27 51 35 ACTIVE ACTIVE ACTIVE ACTIVE ACTIVE URED RE	13.5 14.0 5.6 3.0 10.8 9.0 12.8 17.5	21 20t 9 6 23t 21 17 31t	0 1 0 0 1 0
9/11 @ San Diego 9/18 Tampa Bay 9/25 Detroit 10/2 @ Kansas City 10/9 Arizona 10/16 @ Chicago 10/23 Green Bay 10/30 @ Carolina 11/14 Green Bay 11/20 Oakland 11/27 @ Atlanta 12/4 Denver 12/11 @ Detroit 12/18 New Orleans 12/24 @ Washington .	No0133020211	Yards 0 15 39 44 0 20 0 15 37 7 NACTIVE 19 0 15 23	0.0 15.0 13.0 14.7 0.0 10.0 0.0 7.5 12.3 2.3 19.0 0.0 7.5 11.5	0 15 20 41 0 18 0 13 21 4 19t 0 8 17t	0 0 0 0 0 0 0 0 0 1	9/8@ Detroit*	27 42 28 6 97 27 51 35 ACTIVE ACTIVE ACTIVE ACTIVE ACTIVE URED RE	13.5 14.0 5.6 3.0 10.8 9.0 12.8 17.5	21 20t 9 6 23t 21	0 1 0 0 1 0
9/11 @ San Diego 9/18 Tampa Bay 9/25 Detroit	No03302231111	Yards  0 15 39 44 0 20 15 37 7 NACTIVE 19 0 15 23 15 249	0.0 15.0 13.0 14.7 0.0 10.0 0.0 7.5 12.3 2.3 19.0 0.0 7.5 11.5 5.0	0 15 20 41 0 18 0 13 21 4 19t 0 8 17t 9	0 0 0 0 0 0 0 0 0 0 0 0 0 1	9/8@ Detroit*	27 42 28 6 97 27 51 35 ACTIVE ACTIVE ACTIVE ACTIVE URED RE URED RE URED RE URED RE	13.5 14.0 5.6 3.0 10.8 9.0 12.8 17.5 SERVE SERVE SERVE 10.4	21 20t 9 6 23t 21 17 31t	0 1 0 0 1 0 0 1 1
9/11 @ San Diego 9/18 Tampa Bay 9/25 Detroit 10/2 @ Kansas City 10/9 Arizona 10/16 @ Chicago 10/30 @ Carolina 11/14 Green Bay 11/20 Oakland 11/27 @ Atlanta 12/11 @ Detroit 12/11 @ Detroit 12/18 New Orleans 12/24 @ Washington 11/12 Chicago	No0	Yards 0 15 39 44 0 20 0 15 37 7 NACTIVE 19 0 15 23 15	0.0 15.0 13.0 14.7 0.0 10.0 0.0 7.5 12.3 2.3 19.0 0.0 7.5 11.5 5.0	0 15 20 41 0 18 0 13 21 4 19t 0 8 17t 9	0 0 0 0 0 0 0 0 0 1	9/8@ Detroit*	27 42 28 6 97 27 51 35 ACTIVE ACTIVE ACTIVE ACTIVE URED RE URED RE URED RE	13.5 14.0 5.6 3.0 10.8 9.0 12.8 17.5 SERVE SERVE SERVE	21 20t 9 6 23t 21 17 31t	0 1 0 0 1 0 0 1

11/20 Oakland 3	7	2.3	4	1	11/17 @ Seattle INA	ACTIVE				
11/27 @ Atlanta INACTIVE 11/24 @ Green Bay INACTIVE										
12/4 Denver1	19	19.0	19t	1	12/1 Chicago INA	ACTIVE				
12/11 @ Detroit1	0	0.0	0	0	12/8 @ Baltimore INA	ACTIVE				
12/18 New Orleans 2	15	7.5	8	0	12/15 Philadelphia INJU	JRED RE	SERVE			
12/24 @ Washington 2	23	11.5	17t	1	12/22 @ CincinnatiINJU	JRED RE	SERVE			
1/1/12 Chicago 3	15	5.0	9	0	12/29 DetroitINJU	JRED RE	SERVE			
Totals GP/GS: 15/8 26	249	9.6	41	3	Totals GP/GS: 8/830	313	10.4	31t	3	
2012 MINNESOTA No.	Yards	Avg.	Long	TD	2014 MINNESOTA No.	Yards	Avg.	Long	TD	
9/9 Jacksonville*5	67	13.4	29	0	9/7 @ St. Louis*2	16	8.0	9	1	
9/16 @ Indianapolis* 3	35	11.7	15	1	9/14 New England* 5	53	10.6	17	0	
9/23 San Francisco* 5	36	7.2	16	2	9/21 @ New Orleans* 3	27	9.0	10	0	
9/30 @ Detroit* 2	8	4.0	7	0	9/28 Atlanta INA	ACTIVE				
10/74	23	5.8	15t	1	10/2 @ Green Bay INA	ACTIVE				
10/14 @ Washington* 6	56	9.3	18	1	10/12 Detroit INA					
10/21 Arizona*0	0	0.0	0	0	10/19 @ Buffalo INA	ACTIVE				
10/25 Tampa Bay* 2	17	8.5	12	0	10/26 @ Tampa Bay INA					
11/4 @ Seattle*0	0	0.0	0	0	11/2 Washington INA	ACTIVE				
11/11 Detroit* 7	64	9.1	20t	1	11/16 @ Chicago0	0	0.0	0	0	
11/25 @ Chicago* 5	55	11.0	25	1	11/23 Green Bay* 3	50	16.7	23	0	
12/2 @ Green Bay* 6	51	8.5	21	1	11/30 Carolina* 2	7	3.5	4t	1	
12/9 Chicago*0	0	0.0	0	0	12/7 NY Jets*2	9	4.5	6	0	
12/16 @ St. Louis* 3	22	7.3	14	0	12/14 @Detroit* 7	69	9.9	21	0	
12/23 @ Houston* 3	39	13.0	27	1	12/21 @ Miami INA					
12/30 Green Bay*2	20	10.0	10	0	12/28 Chicago*0	0	0.0	0	0	
Totals GP/GS: 16/16 53	493	9.3	29	9	Totals GP/GS: 9/824	231	9.6	23	2	
PLAYOFFS										
1/5/13 @ Green Bay3	42	14.0	23	0						
				,						
	'	NEEK	8 - V	IKIN	GS AT BEARS					

2015 MINNESOTA No.	Yards	Avg.	Long	TD
9/14 @ San Francisco* 5	53	10.6	19	0
9/20 Detroit* 5	30	6.0	11	1
9/27 San Diego* 2	14	7.0	10	0
10/4 at Denver* 2	7	3.5	6	0
10/18 Kansas City* 2	9	4.5	5	1
10/25 @ Detroit* 2	10	5.0	9	1
11/1 @ Chicago* 2	22	11.0	16	0
11/8 St. Louis* 2	30	15.0	15	0
11/15 @ Oakland*1	7	7.0	7	0
11/22 Green Bay* 6	106	17.7	47t	1
11/29 @ Atlanta*7	53	7.6	13	0
12/6 Seattle* 3	13	4.3	6	0
12/10 @ Arizona* 6	67	11.2	17	0
12/20 Chicago* 2	21	10.5	12	0
12/27 NY Giants* 2	53	26.5	28t	1
1/3/16 @ Green Bay* 0	0	0.0	0	0
Totals GP/GS: 16/16 49	495	10.1	47t	5
PLAYOFFS				
1/10/16Seattle*1	24	24.0	24	0
2016 MINNESOTA No.	Yards	Avg.	Long	TD
9/11 @ Tennessee* 4	65	16.3	21	0
9/18 vs. Green Bay* 3	31	10.3	19	1
9/25 @ Carolina*7	70	10.0	18	1
10/3 vs. NY Giants* 5	55	11.0	16	1
10/9 vs. Houston* 2	15	7.5	14	0
10/23 @ Philadelphia* 5	55	11.0	22	0
10/31 @ Chicago				
11/6 vs. Detroit				
11/13 @ Washington				
11/20 vs. Arizona				
11/24 @ Detroit				
12/1 vs. Dallas				
12/11 @ Jacksonville				
12/18 vs. Indianapolis				
12/24 @ Green Bay				
1/1/17 vs. Chicago				
Totals GP/GS: 6/6 26	291	11.2	22	3

# **HAWAIIN DELIGHT**

Kyle Rudolph joined rare company when he was named the MVP of the 2012 Pro Bowl, a feat achieved for only the 5th time in Vikings history. Rudolph is 1 of 4 Vikings TEs to earn a Pro Bowl berth in Vikings history and earned MVP accolades in the 2012 contest after hauling in 5 catches for 122 yards and a TD from Eli Manning in the 62-35 NFC victory. He gifted the complimentary car that comes with MVP to his father.

VIKINGS PRO BOWL TES	
PLAYER	SEASON
Joe Senser	1981
Steve Jordan 1986,	
Byron Chamberlain	
Kyle Rudolph	
,,,,,,,,,,,,,,,,,,,,,,,,,,,,,,,,,,,,,,,	
VIKINGS PRO BOWL MVPs	
PLAYER	SEASON
Fran Tarkenton	1964
Ahmad Rashad	1978
Randy Moss	1999
Adrian Peterson	
Kyle Rudolnh	2012

# RUDOLPH THE END ZONE REINDEER

Kyle Rudolph has been a scoring threat since entering the NFL in 2011, highlighted by his 9-TD season in 2012. He continues to climb the Vikings record book in 2016.

VIKINGS CAREER TD RECEPTIONS BY TES
PLAYERTDs
Steve Jordan
Kyle Rudolph25
Visanthe Shiancoe24
VIKINGS SINGLE-SEASON TD RECEPTIONS BY TES
PLAYER, YEAR TDs
Visanthe Shiancoe, 200911
Kyle Rudolph, 2012 9
Joe Senser, 1981 8
VIKINGS CAREER RECEPTIONS BY TES
PLAYERREC
Steve Jordan498
Visanthe Shiancoe208
Kyle Rudolph208



# **ANDREW SENDEJO #34**

HEIGHT/WEIGHT: 6-1/210 DOB: 9-9-87 HOMETOWN: SAN ANTONIO, TX

**POSITION: SAFETY** 

ACQUIRED: FA '11 NFL SEASON: 6 VIKINGS SEASON: 5

COLLEGE: RICE

- Started career-high 13 games in 2015.
- Had career-best 17 tackles vs. Washington (11/7/13).
- Began pro career with UFL's Sacramento Mountain Lions.

OFF THE FIELD Took part in the Over The Edge challenge to raise funds and awareness for Make-A-Wish® Central and South Texas during the 2016 offseason...Took part in Vikings annual Arctic Blast snowmobile rally during the 2014 offseason...Teammates at Rice with Corey Frazier, son of former Vikings Head Coach Leslie Frazier...Earned sports management degree from Rice...Plays guitar and piano...Has extensive background in martial arts and his father was an instructor.

HONORS Vikings Special Teams Player of the Year in 2014.

PRO Had career-best 17 tackles to lead team in win vs. Washington (11/7/13) on Thursday Night Football...Earned 1st career starts in 2013, starting 10 of the career-high 16 games he played on the season- 9 in

place of Harrison Smith and 1 in place of Jamarca Sanford...Played in 13 games and the Wild Card playoff in 2012...Regular contributor on special teams...Led the team in special teams tackles in 2014 with 13...Saw action in 3 games for the Vikings in 2011...Played 2 games as a rookle in 2010 for Dallas...Began pro career with UFL's Sacramento Mountain Lions in 2010 under Dennis Great

2016 Had an INT at Philadelphia (10/23) giving him picks in back to back games...Left game against Eagles with an ankle injury...Snagged his 1st INT of the season and had 6 tackles vs. Houston (10/9)...Had 4 tackles vs. NV Giants (10/3) and 6 tackles at Carolina (9/25)... Led the Vikings with 11 tackles and recovered a fumble for the 2nd straight game vs Green Bay (9/18)...Registered 5 tackles (3 solo) and recovered a fumble he returned 2 yards at Tennessee (9/11)...Tied for team lead with 2 special teams tackles against the Titans.

2015 Ranked 2nd on team with 100 tackles despite missing 3 games on the season...Helped Vikings rank #5 in NFL in offensive points allowed...Notched 1st career sack when he shared one with Linval

Joseph vs. St. Louis (11/8) on QB Nick Foles...Started 1st career playoff game in Wild Card vs. Seattle (1/10/16)...Posted season-best 14 tack-les at Green Bay (1/3/16) in game that sealed NFC North title for the Vikings and wrestled crown away from Packers after 4 year stretch of winning division...Had 10+ tackles in 5 games on season...Scooped up 1st career FR and had 28-yard return vs. Detroit (9/20), gathering a Lance Moore fumble forced by fellow DB Captain Munnerlyn.

2014 Led the team with 13 special teams tackles...Appeared in all 16 games, making 3 starts...Forced his 1st career fumble close to the goal line vs. NY Jets (12/7) that was recovered by Captain Munnerlyn and kept the Jets out of the end zone...Season-high 10 tackles at Detroit (12/14)...Had 3 games with multiple special teams tackles.

2013 Ranked 3rd on team and led Vikings DBs with 104 tackles despite not starting a game until the 4th week of the season and 3rd on team with 13 special teams stops...Led team with 12 tackles at Seattle (11/17)...Had 4 games with 10+ tackles...Snared 1st Career INT at Baltimore (12/8)...Started and had career-high 17 tackles vs. Washington (11/7) on Thursday Night...Started on Sunday Night vs. Green Bay (10/27) and had 13 tackles...Started 1st NFL game vs. PittSburgh (9/29) in International Series game at London...Started on Monday Night at NY Giants (10/21) in place of injured Smith...Replaced Sanford mid-game following injury vs. Cleveland (9/22).

2012 Ranked 4th on team with 11 special teams tackles...Played in career-best 13 games and played in 1st career playoff game in Wild Card matchup at Green Bay (1/5/13)...Missed a pair of games with ankle injury in Weeks 4-5 but bounced back to play in final 11

regular season games...Had a pair of special teams stops in Wild Card playoff game.

2011 Played in 3 games with the Vikings and was inactive for 2... Played in 1st game for Vikings in his 2nd week with the team at Detroit (12/11)...Saw time in the final 2 games of season at Washington (12/24) and vs. Chicago (1/1/12)...Signed by Vikings on 11/29...Spent preseason with Dallas, released before regular season...Joined NY Jets on 9/4 and was inactive for season opener vs. Dallas (9/11)... Released by Jets and signed to their practice squad on 9/14 before his release on 9/77.

2010 Made NFL debut as a rookie with Dallas...Moved from Dallas practice squad to 53-man roster on 11/29...Played in a pair of games, notching a special teams tackle vs. Washington (12/19)...Played in 1st career game vs. Philadelphia (12/12)...Spent time with Sacramento Mountain Lions of the UFL...Tied for 2nd in UFL in tackles.

**COLLEGE** Ended collegiate career as an honorable mention All-Conference USA choice as a junior and senior...Left Rice ranked tied for 2nd in career tackles and tied for 7th in career INTs...Promising senior season was cut short by injury, playing in only 7 games...Notched 318 tackles, 9 INTs, 2 sacks and 7 FFs...Started all 12 games as a true freshman an en route to Freshman All-America honors.

PREP Standout in football, track and soccer at Smithson Valley High in Spring Branch, TX...Named honorable mention All-State as a junior and senior...Earned county Defensive Player of the Year as a senior.

## SENDEIO'S NFL TOTALS

Tackles								Special		
YearGP/GS	Solo	Asst.	Total	Sacks	INTs	PBU	TFL	QBH	FF/FR	Teams
2010 (Dal)2/0	0	0	0	0.0	0	0	0	0	0/0	1
2011 (Min)3/0	0	0	0	0.0	0	0	0	0	0/0	3
2012 (Min)13/0	0	0	0	0.0	0	0	0	0	0/0	11
Playoffs1/0	0	0	0	0.0	0	0	0	0	0/0	2
2013 (Min)16/10	67	37	104	0.0	1 (1)	4	4	1	0/0	13
2014 (Min)16/3	14	6	20	0.0	0	1	0	1	1/0	13
2015 (Min)13/13	57	43	100	0.5	1 (9)	6	0	1	0/1	2
Playoffs1/1	3	0	3	0.0	0	2	0	0	0/0	0
2016 (Min)6/6	20	13	33	0.0	2 (18)	2	0	0	0/2	2
Totals 68/31	158	98	256	0.5	3 (28)	13	4	3	1/3	45
Playoffs 2/1	3	0	3	0.0	0	2	0	0	0/0	2

## SINGLE-GAME CAREER HIGHS

Tackies17 17 VS. Washington, 11/7/15
Solo Tackles16 vs. Washington, 11/7/13
Interception1 4x, last at Philadelphia, 10/23/16
Passes Defensed
Forced Fumble1 vs. New York Jets, 12/7/14
Fumble Recovery1 3x, vs. Detroit, 9/20/15; at Tennessee, 9/11/16; vs. Green Bay, 9/18/16
Tackles for Loss1 4 times, last vs. Philadelphia, 12/15/13
Special Teams Tackles3 vs. Chicago, 12/9/12: vs. Green Bay, 10/27/13

vs Washington 11/7/12

SENDEJO'S INTERCEPTIONS	QB	INT
@ Baltimore, 12/8/13		
vs. NY Giants, 12/27/15	Eli Manning	1 (9)
vs. Houston, 10/9/16	Brock Osweiler	1 (2)
@ Philadelphia, 10/23/16	Carson Wentz	. 1 (16)
Total		4 (28)



# **MARCUS SHERELS #35**

POSITION: CORNERBACK
HEIGHT/WEIGHT: 5-10/175
DOB: 9-30-87
HOMETOWN: ROCHESTER, MN

Playoffs GP/GS

2/0

COLLEGE: MINNESOTA ACQUIRED: UDFA '10 NFL SEASON: 6 VIKINGS SEASON: 6

**2016 GP/GS Career GP/GS** 6/0 87/7

- · Holds Vikings career record with 5 career punt return TDs.
- Local product attended Rochester John Marshall High and University of Minnesota. His brother, Mike, is LBs coach at the University of Minnesota, and the brothers were teammates with the Golden Gonbers.

**OFF THE FIELD** Earned bachelor's degree in political science in spring 2010...Aspires to attend law school after his playing career...Older brother, Mike, played LB for the Gophers from 2004-07 and captained the team as a junior and senior. He was invited to Vikings rookie mini camp for a tryout in 2008... Brother, Mike, now serves on Gophers coaching staff, coaching LBs...Earned Academic All-Big Ten as a sophomore.

**HONORS** Named NFC Special Teams Player of the Week for game at Chicago (11/1/15).

PRO Holds Vikings record with 5 career PR TDs, passing career marks of 2 held by Mewelde Moore and David Palmer...Ranks 2st in the NFL in both punt return yards (1,411) and PR TDs (5) since 2012....Started career-high 4 games in 2013...Set Vikings single-season record with a 15.2 PR avg, breaking the previous mark of 13.2 set by David Palmer in 1995...Ranks 1st in Vikings history with a 10.6 career punt return avg. (159 for 1,688)... Holds team record with 7 career PRs of 50+ and set team mark with 2 PRs of 50+ in a season in 2013 and 2016...Notched the 3rd-longest PR TD in club history with 86-yarder at NY Giants (10/21)...Set Vikings single-game record with 119 punt return vards on Monday Night Football at NY Giants (10/21)...Became the 10th player in Vikings history to return a punt for a TD with a 77-vard return for a score at Detroit (9/30/12), the 7th-longest punt return in team history and the 6th-longest PR TD in team history...Set Vikings preseason record with a 109-yard KOR TD vs. Tennessee in the 2013 preseason finale at MOA Field...

# **MANY HAPPY RETURNS**

PUNT RETURN TDs IN VIKINGS HISTORY	
Marcus Sherels, vs. Houston (10/9/16)	79t
Marcus Sherels, at Carolina (9/25/16)	54t
Marcus Sherels, at Chicago (11/1/15)	65t
Marcus Sherels, at NY Giants (10/21/13)	86t
Marcus Sherels, at Detroit (9/30/12)	77t
Bernard Berrian, at Arizona (12/14/08)	82t
Mewelde Moore, vs. New England (10/30/06)	71t
Mewelde Moore, at NY Giants (11/13/05)	71t
Nate Burleson, at Indianapolis (11/8/04)	91t
Randy Moss, at Kansas City (12/12/99)	64t
David Palmer, at NY Giants (9/29/96)	69t
David Palmer, at Detroit (11/23/95)	74t
Leo Lewis, vs. Atlanta (11/22/87)	78t
Charlie West, vs. Washington (11/3/68)	98t
Billy Butler, vs. San Francisco (9/29/63)	60t
Hugh McElhenny, at Chicago (12/17/61)	81t

# LONGEST PUNT RETURNS IN VIKINGS HISTORY

channe west, vs. washington (11/5/00/	
Nate Burleson, at Indianapolis (11/8/04)	91t
Marcus Sherels, at NY Giants (10/21/13)	86t
Bernard Berrian, at Arizona (12/14/08)	82t
Bob Grim. vs. NY Giants (11/5/67)	81
Hugh McElhenny, at Chicago (12/17/61)	
Marcus Sherels, vs. Houston (10/9/16)	
Leo Lewis, vs. Atlanta (11/22/87)	
Marcus Sherels at Detroit (9/30/12)	

Climbed from rookie free agent to seeing game action in 2010 regular season finale at Detroit (1/2/11)...Signed as a rookie free agent on 5/4/10 after performance in Vikings rookie camp where he participated on a tyout basis.

**2016** 2 punt returns for 9 yards at Philadelphia (10/23)... Returned his 5th career punt for a TD on a 79-yard return vs. Houston (10/9), extending his team career record...Finished with 4 PRs for 100 yards against and 1 special teams tackle against the Texans...Recovered a muffed punt early in the game vs. NY Giants (10/3) to gain momentum...Also added 1 special teams tackle and returned 2 punts for 13 yards against the Giants... Returned a punt 54 yards for a score at Carolina (9/25), the 4th of his career...Recorded his 1st PBU and returned his 1st KO of the season 18 yards vs. the Panthers...Had 3 fair catches vs. Green Bay (9/18)...Returned 3 punts for 10 yards (3.3 avg) and had 1 special teams tackle at Tennessee (9/11).

2015 Scored his Vikings-record 3rd career punt return TD, notching a 65-yard TD return at Chicago (11/1), helping break an 8-game losing streak at Soldier Field...Set Vikings record with his 5th career punt return of 50+ yards...Earned 1st career NFC Special Teams Player of the Week honors for game at Chicago (11/1)...Jumped on a 49ers FG blocked by teammate Andrew Sendejo at San Francisco (9/14) in season opener and returned it 44 yards...Ranked 5th on team with 8 special teams tackles.

2014 Became the franchise leader in career punt return average with a 10.5 (114 for 1,196) average...11.0 punt return average on the season...Tied for 6th in the NFL, 3rd in the NFC, in punt return average...Longest punt return came at Detroit (12/14) with a 35-yard return...Returned 4 kickoffs for 110 yards a 27.5 average and a long return of 46 yards at Green Bay (10/2)...4th on the team with a career-high 11 special teams tackles while adding 1 forced fumble...Appeared in all 16 games.

2013 Set team record with a 15.2 avg on PRs for the sea-

## **ACTIONS SPEAK LOUDER THAN WORDS**

Marcus Sherels has made a splash in the Vikings record book for average and TDs in his 5 seasons as the primary punt return man.

# VIKINGS SINGLE-SEASON PUNT RETURN AVERAGE

PLAYER, SEASON, RE15/YD5	AVG
Marcus Sherels, 2013, 22/335	15.2
David Palmer, 1995, 26/342	13.2
David Palmer, 1997, 34/444	.13.1

# **VIKINGS CAREER PUNT RETURN AVERAGE**

PLATER, RE13/103	AVU
Marcus Sherels (161/1,697)	10.5
Mewelde Moore (74/768)	10.4
David Palmer (162/1,610)	9.9
Billy Butler (55/545)	9.9

## **CAREER PUNT RETURN TDs IN VIKINGS HISTORY**

Marcus Sherels	j
David Palmer	2
Mewelde Moore	,

# VIKINGS CAREER PUNT RETURNS OF 50+ YARDS PLAYER .......50+ RETURNS

son6breaking the previous mark by 2 yards per return (David Palmer, 13.2 in 1995)...Tied Vikings career record with his 2nd career PR TD, an 86-yard score at NY Giants (10/21)...Set team record for single-game PR yards with 119 at NY Giants (10/21)... Set Vikings mark with 2 PRs of 50+ yards on season and is tied for club's career record with 4 PRs of 50+ for his career...Snared 1st career INT at Baltimore (12/8)...Had a pair of 8-tackle games during season, at Dallas (11/3) and at Cincinnati (12/22)... Notched 4 tackles at Green Bay (11/24)...Started at RCB for International Series game in London vs. Pittsburgh (9/29)... Stepped in for injured Chris Cook vs. Cleveland (9/22) and tied for team-high with career-best 10 tackles, including 9 solos and led team with 4 passes defensed...Had 2 tackles and a TFL vs. Green Bay (10/27) on Monday Night Football.

2012 Handled all punt return duties and tied for team-high in kickoff returns with 16...Ranked 7th in NFC in PR average at 9.0 yards per...Scored 1st career TD on a 77-yard punt return at Detroit (9/30), helping match a Vikings record with a punt return and KO return in the same game when Percy Harvin also scored on a 105-yard KOR TD...The Vikings set an NFL record by posting their 3rd all-time game with a PR TD and KO return TD in the same game in club history...His 77-yard PR TD was the 1st since 2008 for the Vikings and ranks as the 7th-longest PR in team history...Returned 16 kickoffs during the season, tied with Percy Harvin for the team-lead.

2011 Moved from special teams role to start 3 games as a CB or nickel back as injuries took their toll on the Vikings backfield... Handled all punt return duties and tied for 2nd on team with 16 kickoff returns...Earned 1st career start vs. Arizona (10/9), the 1st win of the season...Notched the Vikings longest punt return of season with 53-yarder vs. Detroit (9/25) and the 3rd-longest kickoff return with a 78-yarder at Carolina (10/30)...Helped Vikings post a team-record 26.9-yard kickoff return average as a team...Started other 2 games of season vs. New Orleans (12/18) and at Washington (12/24)...Notched 1st career sack against Aaron Rodgers vs. Green Bay (10/23).

2010 Impressed the Vikings coaches enough to earn a spot on the 2010 practice squad...Released on 9/28/10 but was re-signed to the practice squad 10/13/10...Spent a total of 15 weeks on practice squad in 2010...Signed to the Vikings' active roster on 12/31/10 and made his NFL debut in Detroit on 1/2/11...Originally joined Vikings as a rookie free agent.

**COLLEGE** Worked his way from walk-on to full-time starter as a junior and senior at CB for the Gophers...Excelled on special teams during career as a return man and in coverage...Had a pair of INTs as a junior and senior...Notched an 88-yard fumble return as a senior.

PREP Earned Honorable Mention All-State as a senior RB at Rochester John Marshall...Standout in basketball.

## SHERELS' NFL TOTALS

	Tack	es								Special
YearGP/GS	Solo	Asst.	Total	Sacks	INTs	PBU	TFL	QBH	FF/FR	Teams
2010 (Min)1/0	0	0	0	0.0	0	0	0	0	0/0	0
2011 (Min)16/3	20	4	24	1.0	0	3	0	0	0/0	6
2012 (Min)16/0	2	3	5	0.0	0	2	0	0	0/0	6
Playoffs1/0	0	0	0	0.0	0	0	0	0	0/0	1
2013 (Min)16/4	39	7	46	0.0	1 (0)	14	2.0	0	1/0	7
2014 (Min)16/0	0	0	0	0.0	0	0	0	0	0/0	11
2015 (Min)16/0	1	0	1	0.0	0	0	0	0	0/0	8
Playoffs 1/0	0	0	0	0.0	0	0	0	0	0/0	0
2016 (Min)6/0	0	0	0	0.0	0	1	0	0	0/0	3
Totals 87/7	62	14	76	1.0	1 (0)	20	2.0	0	1/0	41
Playoffs 2/0	0	0	0	0.0	0	0	0	0	0/0	1

	P	unt Retur	ns				Ki	ckoff Ret	urns	
Year PR	FC	Yds	Avg	Long	TD	KOR	Yds	Avg	Long	TD
2011 (Min)33	20	277	8.4	53	0	16	445	27.8	78	0
2012 (Min)32	27	287	9.0	77t	1	16	422	26.4	41	0
Playoffs3	5	25	8.3	17	0	2	60	30.0	37	0
2013 (Min)22	26	335	15.2	86t	1	0	0	0.0	0	0
2014 (Min)27	26	297	11.0	35	0	4	110	27.5	46	0
2015 (Min)34	15	311	9.1	65t	1	2	33	16.5	21	0
Playoffs2	0	7	3.5	10	0	0	0	0.0	0	0
2016 (Min)13	8	190	14.6	79t	2	2	35	17.5	18	0
Totals 161	123	1,697	10.5	86t	5	40	1,045	26.1	78	0
Playoffs 5	5	32	6.4	17	0	2	60	30.0	37	0

## SINGLE-GAME CAREER HIGHS

Punt Returns	6 at Houston, 12/23/12
Punt Return Yards	119 at NY Giants, 10/21/13
Long Punt Return	86t at NY Giants, 10/21/13
Punt Return TD	1 5x, last vs. Houston, 10/9/16
Kickoff Returns	5 vs. Denver, 12/4/11
Kickoff Return Yards	124 vs. Green Bay, 12/30/12
Long Kickoff Return	78 at Carolina, 10/30/11
Tackles	10 vs. Cleveland, 9/22/13
Sack	1.0 vs. Green Bay, 10/23/11
Tackle For Loss	1.0 2x, last vs. Green Bay, 10/27/13
Interception	1 at Baltimore, 12/8/13
Pass Defensed	4 vs. Cieveiand, 9/22/13

		 50.0	3,	
@ Detroit, 9 @ NY Giants @ Chicago, 1 @ Carolina, s vs. Houston	/30/12 5, 10/21/13 . 11/1/15 9/25/16 , 10/9/16		77-yd punt 86-yd punt 65-yd punt 54-yd punt 79-yd punt	return return return return return
vs. Green Ba	ny, 10/23/11	 . Åaron Ro	odgers	1.0
SHERELS' II GAME @ Baltimore Total	, 12/8/13	 Joe Flacc	0	1 (0)



# **JEREMIAH SIRLES #78**

POSITION: TACKLE
HEIGHT/WEIGHT: 6-6/315
DOB: 8-8-91
HOMETOWN: LAKEWOOD. CO

COLLEGE: NEBRASKA ACQUIRED: T (SD) '15 NFL SEASON: 3 VIKINGS SEASON: 2

**2016 GP/GS** 4/2 Career GP/GS 6/3 (2/1-SD, 4/2-MIN) Playoffs GP/GS 0/0

 Went from undrafted rookie free agent in 2014 to starting by end of his rookie campaign in San Diego.

• Played his senior season at Nebraska as a grad student.

OFF THE FIELD Married to Emma during 2016 offseason... Active with charity efforts through Team Jack, Tyson's Treasure Chest and fighting pediatric brain cancer...Earned degree in management in May 2012 from Nebraska and played his senior year as a grad student...Named 2nd-Team Academic All-Big 12 in 2010...Earned 3 spots on Nebraska Scholar-Athlete Honor Roll and 2-time Big 12 Commissioners Honor Roll selection... Named to Nebraska's Brook Berringer Citizenship team in 2012 and 2013...Active in community outreach programs throughout collegiate and pro career.

PRO Started his game as a Viking vs. Houston (10/9) at RT... Acquired by Vikings via trade with San Diego on 9/6/1S...Did not play in a game for Vikings in 2015, either inactive on game day or dressed but did not play...Moved from practice squad to 53-man roster in San Diego as a rookie in 2014...Played in 2 games and started 1 late in 2014 season...Signed with San Diego as a rookie free agent on 5/31/14.

2016 Started at RT for the 2nd straight game at Philadelphia (10/23)...Started at RT, marking his 1st career start as a Viking, vs. Houston (10/9/16)...Played in the absence of injured RT Andre Smith vs. New York Giants (10/3)...Played in the absence of injured C Alex Boone at Carolina (9/25)...Active but did not play vs. Green Bay (9/18)...Saw 1st action as a Viking at Tennessee (9/11).

**2015** Inactive for 14 regular season games and Wild Card playoff matchup...Dressed for the 46-man game day roster but did not play vs. San Diego (9/27) and vs. Kansas City (10/18)... Acquired in trade from San Diego in final roster moves following preseason on 9/6...Went to training camp and through preseason with Chargers.

2014 Played in 2 games and started 1 in his rookie season... Made 1st career start at Kansas City (12/28) at RG...Filled in for injured Johnnie Troutman at RG in 3rd quarter of game at San Francisco (12/20) in a 38-35 OT win for the Chargers on a Saturday night CBS national game, capping a furious 21-point comeback win, matching a team record for deficit overcome... Moved from practice squad to 53-man roster and was active but did not play for 3 weeks...Spent opening 11 weeks of season on Chargers practice squad...Released at the end of preseason and signed the following day to practice squad...Joined San Diego originally as a rookie free agent on 5/31, going through training camp and preseason.

**COLLEGE** Started 41 of his 53 career games played...Huskers moved to Big Ten in 2011, his sophomore season...All-Big Ten Honorable Mention as senior and 2nd-Team as a junior... Academic All-Big Ten as a senior...2013 Recipient of Nebraska's Guy Chamberlain Award, honoring the player who contributes to betterment of the University on and off the field...Started opening 8 games of senior year at LT and final 5 at RT...Started every game as a junior for Big Ten's top total offense...Did not start as sophomore after coming off spring shoulder injury... Started every game as redshirt freshman in 2010 at LT for Big 12 North champs...Redshirted in 2009.

PREP Earned All-Colorado honors as a junior and senior at Bear Creek High in the Denver suburb of Lakewood...Competed in basketball and track...Helped lead team to state basketball tournament as a senior.

SIRLES' CAREER GAMES/STARTS	
Year	GP/GS
2014 (SD)	2/1
2015 (Min)	
Playoffs	0/0
2016 (Min)	4/2
Totals	6/3
Playoffs	0/0

# VIKINGS RANK AMONG NFL'S ALL-TIME LEADERS

The Vikings 26 all-time playoff berths and 17 Division titles since the 1970 merger rank among the NFL's all-time leaders with only Pittsburgh and Dallas making more trips to the playoffs than the Vikings and only Pittsburgh, San Francisco and Dallas have more Division titles than the Vikings 17. The Vikings have 397 wins since the 1970 merger, good for 7th in the league in that span and trailing only Dallas (413) and San Francisco (400) in the NFC.

NFL DIVISION TITLES SINCE THE 1970 MERGER	
Pittsburgh	21
San Francisco	19
Dallas	18
Minnesota	. 17
New England	17

NFL PLAYOFF BERTHS SINCE THE 1970 MERGER	
Pittsburgh	28
Dallas	27
Minnesota	26
San Francisco	24



# **ANDRE SMITH #71**

POSITION: TACKLE HEIGHT/WEIGHT: 6-4/325 DOB: 1-25-87 HOMETOWN: BIRMINGHAM, AL COLLEGE: ALABAMA ACQUIRED: FA '16 NFL SEASON: 8 VIKINGS SEASON: 1

2016 GP/GS 4/4 Career GP/GS 86/77 (82/73-CIN, 4/4-MIN) Playoffs GP/GS 5/4-CIN

- Joined Vikings as a free agent in the 2016 offseason and started the 1st 4 games before being placed on IR on 10/11/16 wtih a tricep injury.
- Spent opening 5 seasons of his NFL career with Bengals while Mike Zimmer was Defensive Coordinator for the club.
- Winner of 2008 Outland Trophy as top lineman in college football during his junior season at Alabama.

**OFF THE FIELD** Majored in general studies...Brother, Christian, played WR/DB at Hampton University...Enjoys fishing in his free time...A motorsports enthusiast, enjoys NASCAR and NHRA racing...Is the oldest of 4 children in his family... Family has dealt with fighting breast cancer...Active in community causes that benefit children and the homeless...Was with Bengals when the club was featured on HBO's Hard Knocks, a behind-the-scenes look at training camp with an NFL team, during the 2009 and 2013 seasons- both times the club won the AFC North title...Cousin of 2005 Kansas City Chiefs Sthround draft pick Alphonso Hodge, a DB who played collegiately at Ohio University

PRO Joined Vikings as a free agent in the 2016 offseason and started the 1st 4 games befroe being placed on IR on 10/11/16 with a triceps injury...Spent opening 7 seasons of NFL career with Cincinnati where he was the #6 overall draft pick in 2009... Tearmates in Cincinnati with Vikings CB Terence Newman and LB Emmanuel Lamur...Over the past 5 seasons (2011-15), he has started every game he has played...Part of Bengals AFC North championship teams in 2009, 2013 and 2015...Helped Cincinnati advance to playoffs in 6 of his 7 seasons with the club...Has been part of 10+ win teams 5 times in his 7 seasons. Originally joined Bengals as #6 overall pick in 2009 Draft, the 2nd OT selected in the Draft behind Jason Smith of Baylor going to St. Louis at #2.

2016 Placed on Injured Rerserve on 10/11...Started but left the game with an elbow injury vs NY Giants (10/3)...Started vs. Green Bay (9/18) and at Carolina (9/25)...Started his 1st game for the Vikings at Tennessee (9/11) and helped keep QB Shaun Hill unscathed, giving up 0 sacks as a team.

2015 Started 14 games and the Wild Card Playoff matchup against Pittsburgh...Helped Bengals to 12-4 mark, the best record posted in his 7 seasons in Cincinnati...Missed 2 games at midseason with concussion suffered at Pittsburgh (11/1), inactive for games vs. Cleveland (11/5) and vs. Houston (11/16)... Protected QB Andy Dalton as he posted 106.3 passer rating, was sacked only 20 times in 386 attempts and threw for 25 TDs and 7 INTs...Dalton ranked #2 in the NFL in passer rating behind only Russell Wilson, and his 106.3 was Dalton's career high by 18 points...Bengals running game had 2 RBs with 700+ rushing yards- Jeremy Hill with 794 and Giovanni Bernard with 730, ranking #13 and #18 in the NFL in rushing respectively...Hill tied for the NFL lead with 11 rushing TDs...Helped Dalton throw for career-high 383 yards at Baltimore (9/27)...Team rallied in 4th quarter to score 17 points to erase a 24-7 deficit and racked up 419 total yards vs. Seattle (10/11).

2014 Started all 9 games he played...Battled injuries in preseason and again throughout the year, landing on injured reserve on 11/25...Bengals went 10-5-1 to finish as AFC North runners-up...Helped team rank #3 in NFL in sacks allowed with only 23...Squad did not allow a sack in the opening 3 games of the season...Did not play in preseason as he came back from concussion but did start season opener...Missed games 9 and

10 on the season with ankle injury, returning to play in 11th game of the year where he suffered a triceps injury...Threw key block on Bernard's 89-yard TD run vs. Carolina (10/12), the 2nd-longest run in team history...Helped Bengals post the #6 rushing offense in the NFL with an average of 134.2 yards per game...Helped Dalton earn Pro Bowl honors.

2013 Started 15 games in regular season and the Wild Card Playoff contest for the AFC North champions...Helped Dalton to his best statistical season of his career en route to setting team records in passing yards (4,293), passing TDs (33) and post 5 games of 300+ passing yards...Helped lead Cincinnati offense to rank #10 in the NFL in total offense with an average of 368.2 yards per game...Protected Dalton as he found WR A.J. Green for 98 receptions and 1,426 yards with 11 receiving TDs to earn Pro Bowl honors for the 3rd straight season...Green posted 6 games with 100+ receiving yards to set a Bengals record... Helped WR Marvin Jones set a Bengals record with 4 receiving TDs in a game vs. NY Jets (10/27).

2012 Started all 16 games and Wild Card Playoff...Helped key a rally in the 2nd half of the season that propelled the club to a 10-6 record, bouncing back from a 3-5 start to the season to go 7-1 down the stretch, the only loss a 20-19 nail-biter vs. Dallas (12/9)...The Bengals offense featured Dalton throwing for 3,669 yards and 27 TDs, RB BenJarvus Green-Ellis rushing for 1,094 and Green hauled in 97 passes for 1,350 yards and 11 TDs...Green set a franchise record by scoring at least 1 TD in 9 straight games.

2011 In his 1st season as a full-time starter, opened all 14 games he played in and started in Wild Card Playoff game... Bengals bounced back from a 4-12 outing in 2010 to go 9-7 and earn Wild Card Playoff berth, finishing 3rd in the AFC North...Started games 1-12 and 15-16, missing 2 games with ankle injury...Team ranked #4 in the NFL for fewest sacks allowed with 25...Helped rookie QB Dalton earn Pro Bowl berth and saw the Bengals offense post a 1,000-yard RB (Cedric Benson-1,067) and 1,000-yard WR (Green-1,057)...Dalton threw for 3,398 yards and 20 TDs in his rookie campaign, despite not being able to spend time with the team during the NFL lock-out...Dalton's emergence allowed the Bengals to trade veteran QB Carson Palmer, who had been in a contract holdout...Dalton and Green became the 1st rookie WR/QB duo to each earn Pro Bowl berths in NFL history.

**2010** Earned starting spot at RT in his 2nd season but was sidelined with broken bone in foot, going on injured reserve on 11/13...Team struggled to 4-12 record, including a 10-game losing streak...Benson rushed for 1,111 yards and Terrell Owens led team with 983 yards on 72 catches in Palmer's last season as starting QB for the Bengals.


2009 Saw action in final 6 games of season and earned 1 start...Earned 1st NFL start at Minnesota (12/13), opening game at RT...Due to injury and contract impasse, did not play in a game until the 11th game of his rookie season...Made NFL debut vs. Cleveland (11/29)...Bengals went 10-6 and won AFC North, advancing to Wild Card Playoffs...Missed most of preseason during contract negotiation and injured foot on 9/1 in his 1st week of practice with the team...Was on roster exemption for season opener vs. Denver (9/13)...Added to regular roster on 9/14 and was inactive for games 2-10...Played in games 11-16...Helped set Bengals playoff record when Benson ran for 169 yards in Wild Card loss to NY Jets (1/9/10).

COLLEGE Regular starter in his 3 seasons for the Tide... Started 38 career games at LT...Consensus All-America as a junior in 2008 and won the Outland Trophy...Shared the SEC's

Jacobs Blocking Trophy as the best offensive lineman in the league in 2008...Named 1st-Team All-SEC as a sophomore and junior...Became only 7th Alabama true freshman to start his 1st game in the program and the 4th true freshman OL to start, opening all 13 games in his debut season in 2006...Named to Freshman All-America team...Played under Mike Shula as a freshman before Nick Saban took over program in 2007.

PREP Standout at Huffman High in Birmingham...Consensus top-ranked OL in the nation as a senior...Became 1st OL to win Alabama's Mr. Football award...Earned USA Today All-America dama was selected to US Army All-America Game...Earned All-State honors as a junior and senior and Class 6A Lineman of the Year in 2005

SMITH'S CAREER GAMES/STARTS	
Year	GP/GS
2009 (Cin)	6/1
Playoffs	1/0
2010 (Cin)	7/4
2011 (Cin)	14/14
Playoffs	1/1
2012 (Cin)	16/16
Playoffs	1/1
2013 (Cin)	16/15
Playoffs	1/1
2014 (Cin)	9/9
Playoffs	IR
2015 (Cin)	14/14
Playoffs	1/1
2016 (Min)	4/4
Totals	86/77
Playoffs	5/4



# **HARRISON SMITH #22**

POSITION: FREE SAFETY
HEIGHT/WEIGHT: 6-2/214

DOB: 2-2-89 HOMETOWN: KNOXVILLE, TN

COLLEGE: NOTRE DAME
ACQUIRED: D1b (#29) '12
NFL SEASON: 5
VIKINGS SEASON: 5

2016 GP/GS 6/6 Career GP/GS 59/58 Playoffs GP/GS 2/2

- · Named to Pro Bowl in 2015 for 1st time in his career.
- Earned **All-Rookie** honors in 2012 and tied for Vikings rookie record with a pair of INT return TDs on the season.
- Set Vikings record in 2015 with his 4th career INT return TD, returning 4 of his 12 INTs for scores in his 4 NFL seasons.

OFF THE FIELD Graduated with a managent-entrepreneurship degree in 2011 and was enrolled in graduate studies program during his senior season...His aunt, Elaine Hendrix, is an actress and has appeared in such films and shows as Friends, NCIS, and The Parent Trap...Active with hospital visits to the U of M Masonic Children's Hospital and assisted with the Greenway Gridiron Gallop 5k race on Father's Day... Hosts annual Kickin' It With Harrison kickball event at Vikings Winter Park headquarters that welcomes participants from Big Brothers Big Sisters of the Twin Cities, an organization he supports year round.

HONORS Named to Pro Bowl in 2015...Named All-Rookie in 2012 by Pro Football Weekly/PFWA and National Football Post...Voted by teammates as Vikings Children's Fund Rookie of the Year in 2012.

PRO Signed contract extension in 2016 offseason...Garnered 1st career Pro Bowl berth following 2015 season...Set Vikings record by returning his 4th career INT TD vs. NY Giants (12/27/15), breaking old mark of 3 shared by 8 players...Ranks tied for 4th in team history for career sacks by a DB with 6.5... Ranks 6th in Vikings history with 276 career INT return yards... Led the team in tackles and interceptions in 2014...Tied for 3rd in the NFL with 5 INTs and 2nd in INT return yards with 150 in 2014...Only player in the NFL in 2014 with at least 3 sacks and 3 INTs...Career-long INT return at St. Louis (9/7/14) when taking an Austin Davis pass 81 yards for a TD...4 career INT return TDs is Vikings franchise record...His 3 INT returns of 50+ yards is a Vikings record...5 INTs in 2014 is most by a Vikings safety since Darren Sharper snagged 9 in 2005...Earned All-Rookie honors in 2012...Tied Vikings rookie record with 2 INT return TDs on the season and was 1 shy of the team record for a season... Returned 2 of his opening 3 NFL INTs for TDs...Became 1st Vikings rookie safety to start all 16 games in a season...Selected #29 overall in 2012 by the Vikings...Became just the 3rd Notre Dame player and 3rd DB chosen by the Vikings in the 1st round in team history.

2016 Posted 11 tackles and recovered his 4th career fumble at Philadelphia (10/3)...Led the Vikings in tackles for the 2nd consecutive game, totaling 8 tackles and 1 pass defensed vs. Houston (10/9)...Led the Vikings in tackles with 9 vs. NY Ciants (10/3)...Helped lead a defense that held the No. 1 scoring offense to only 10 points at Carolina (9/25)... Had 6 tackles, and the 1st sack of the season at Carolina (9/25), giving him 6.5 for his career, tied for 4th most in Vikings history among DBs with Antoine Winfield...Tallied 8 tackles vs. Green Bay (9/18)... Had 9 tackles (6 solo), 1 TFL and 1 pass defensed at Tennessee (9/11), the 1st game in his home state since high school...Had INT called back after a roughing the passer penalty against the Titans.

2015 Named to Pro Bowl for 1st time in his career...Key part of Vikings defense that set the tone for NFC North Champions, ranking #5 in the NFL in scoring defense and jumped to #12 in the NFL in passing defense, #13 in total defense...Set Vikings record with 4th career INT return TD on his 12th career pick... Snared INTs off both Peyton and Eli Manning during the season...Started all 13 regular season games he played and Wild Card Playoff...Missed 3 games with injury...Sacked Matthew Stafford at Detroit (10/25) and shared sack of Aaron Rodgers at Green Bay (1/3/16) with DT Tom Johnson...Notched season-high 11 tackles vs. San Diego (9/27) and had season-high 8 solo stops vs. San Diego (9/27) and at Oakland (11/15).

2014 Led the team with a career-high 5 INTs, that ranked tied for 3rd in the NFL and tied for 2nd in the NFC...His 150 INT return yards was 2nd best in the NFL...Led the team in tackles for the 1st time in his career...Career highs in tackles (120), solo tackles (82), sacks (3.0), TFLs (4.0) and INTs (5)...Was the only player in the NFL to have at least 3 INTs and 3 sacks...His 5 INTs were the most by a Vikings safety since Darren Sharper had 9 in 2005...Played a major role in improving the Vikings pass defense from 31st in 2013 to 7th in 2014...Career-long INT return for a TD Week 1 at St. Louis (9/7) when taking back an Austin Davis pass 81 yards for a TD, 9th longest INT return in team history...He is tied for the franchise record with 3 INTs returned for TD...His 3 INT returns of 50+ yards is a team record...Set a career-high in tackles vs. New England (9/14) with 13...His 2 TFLs vs. Carolina (11/30) was a career-high...3 passes defensed against Drew Brees at New Orleans (9/21) was a career-high... Started all 16 games.

**2013** Averaged over 8 tackles per game, notching 66 in 8 games played...Returned to the field for the final 3 games of regular season, coming back vs. Philadelphia (12/15) in upset

win over playoff-bound Eagles...Vikings went 2-1 in final 3 games of season...Missed 8 games as he recovered from injury et finished 5th on team in tackles...Suffered injured toe vs. Carolina (10/13) and was placed on injured reserve for recall... Grabbed 2nd INT in consecutive games vs. Cleveland (9/22)... Snagged 1st INT of season at Chicago (10/15) when he picked off Jay Cutler...Started season opener at Detroit (9/8) and led DBs with 10 tackles...Intercepted multiple passes (2) for the 2nd time in his career, finishing 2nd on the team

2012 Impact rookie had record-setting debut...Started all 16 games and Wild Card playoff game...Tied Vikings rookie record with 2 INT-return TDs and was 1 shy of overall club record for a season...Ranked tied for 3rd in NFL with pair of INT-return scores and ranked 2nd among NFL rookies...Led all NFL safeties with 2 INTs return TDs...Ranked 2nd on team with 129 tackles and led team with 87 yards on INT returns while matching the team-high with 3 INTs...Set Vikings record with 16 starts by a rookie safety, passing previous high of 14 by Chuck Lamson in 1962...Ranks 3rd in INT return yards by a Vikings rookie...Had 10+ tackles in 5 games on the season and season-high 12 stops at Green Bay (12/2) and at St. Louis (12/16)...Notched lone sack at Houston (12/23), catching Matt Schaub.

**COLLEGE** Started in 47 of his 51 collegiate contests...Is the only player in Irish history to register more than 200 tackles (309), 15 TFLs (18.5) and 15 pass breakups (28) in a career...Was the lone captain of the 2011 Fighting Irish, an honor that has only been bestowed on 4 players at Notre Dame in the past 40 years...Split time at Notre Dame at outside linebacker and safety....Made 15 starts at LB before making the full-time switch to safety 6 games into the 2009 season...Started final 38 games... Ranks 2nd in ND history with 28 career pass breakups...Is 9th all-time with 309 career tackles...Had 3 INTs vs. Miami in 2010 Sun Bowl, setting ND single-game record.

PREP Named the Gatorade Player of the Year in Tennessee in 2006...Attended Knoxville Catholic High School...Honored as 2006 American General Tennessee Mr. Football Back of the Year after rushing for 1,340 yards and 19 TDs...Named 2006 Tennessee Class 3A All-State DB...East Tennessee HS Player of the Year in 2007...Earned Tennessee Class 3A 1st-team All-State honors as a junior...Played basketball.

## SMITH'S NFL TOTALS

	Tack	les								Special
YearGP/GS	Solo	Asst.	Total	Sacks	INTs	PBU	TFL	QBH	FF/FR	Teams
2012 (Min)16/16	79	50	129	1.0	3 (87)	13	2	5	1/1	9
Playoffs1/1	7	1	8	0.0	0	0	2	0	0/0	0
2013 (Min)8/7	50	16	66	0.0	2 (4)	3	2	0	1/1	5
2014 (Min)16/16	82	38	120	3.0	5 (150)	9	4	3	1/0	1
2015 (Min)13/13	56	31	87	1.5	2 (35)	2	3	6	1/0	0
Playoffs1/1	3	1	4	0.0	0	1	1	0	0/0	0
2016 (Min)6/6	32	19	51	1.0	0	2	2	1	0/2	0
Totals59/58	299	154	453	6.5	12 (276)	29	13	15	4/4	15
Playoffs2/2	10	2	12	0.0	0	1	3	0	0/0	0

## SINGLE-GAME CAREER HIGHS

Tackles	13	vs. New England, 9/14/14
Solo Tackles	10	2x, last vs. Washington, 11/2/14
Interception	1	12x, last vs. NY Giants, 12/27/15
Long INT Return	.81t	at St. Louis, 9/7/14
INT Return TDs	1	4x, last vs. NY Giants, 12/27/15
Sack	. 1.0	6x, last at Carolina, 9/27/16
Tackles For Loss	.2.0	vs. Carolina, 11/30/14
QB Hurries	4	at Houston, 12/23/12
Passes Defensed	3	2x, last at New Orleans, 9/21/14
Forced Fumble	1	4x, last vs. Detroit, 9/20/15
Fumble Recovery	1	4x, last at Philadelphia, 10/23/16



Harrison Smith hosts an annual "Kickin' it with Harrison" kickball game at the team's Winter Park facility for the Twin Cities chapter of the Big Brothers Big Sisters program. The event brings smiles to young people and those a little older who provide mentorship and friendship for their "little" brothers and sisters.

SMITH'S TOUCHDOWNS GAME vs. Arizona, 10/21/12 vs. Chicago, 12/9/12 @ St. Louis, 9/7/14 vs. NY Giants, 12/27/15 Total.	31 INT return56 INT reutrn81 INT return35 INT return
SMITH'S INTERCEPTIONS	, ,
GAME	OB INT (Vds)
vs. Arizona, 10/21/12	
@ Green Bay, 12/2/12	
vs. Chicago, 12/9/12	
@ Chicago, 9/15/13	
vs. Cleveland, 9/22/13	
@ St. Louis, 9/7/14	Austin Davis1 (81t)
vs. Atlanta, 9/28/14	Matt Ryan 1 (1)
@ Green Bay, 10/2/14	Matt Flynn1 (5)
@ Chicago, 11/16/14	
@ Miami, 12/21/14	
@ Denver, 10/4/15	
vs. NY Giants, 12/27/15	, , , , , , , , , , , , , , , , , , , ,
Total	12 (276)
SMITH'S SACKS	
	OBSACK
@ Houston, 12/23/12	Matt Schaub1.0
@ St. Louis, 9/7/14	
vs. Carolina, 11/30/14	Cam Newton1.0
vs. New York Jets, 12/7/14	
@ Detroit, 10/25/15	
	Aaron Rodgers 0.5
@ Carolina, 9/25/16	
Total	6.5

# **BACKFIELD TO THE FRONT**

Harrison Smith was the 3rd DB drafted in the 1st round in Vikings history and is the 2nd-highest drafted safety.

VIKINGS ALL-TIME 1ST ROUND PICK DEFENSIVE BACKS
PLAYER, SCHOOL YEAR, PICK
Joey Browner, S, USC1983, #19
Dewayne Washington, CB, North Carolina St1994, #18
Harrison Smith, S, Notre Dame2012, #29
Xavier Rhodes, CB, Florida State2013, #25
Trae Waynes CR Michigan State 2015 #11

# HARASSIN' SMITH

Safety Harrison Smith set a Vikings record with his 4th career INT return TD, snapping the mark of 3 that was shared by 8 players. Smith's nose for the end zone has made him one of the top big-play defenders in the NFL since he entered the league in 2012. Smith is part of a defensive backfield that features 4 former 1st-round draft picks in 2016, a talented group with experience playing thogether.

group with experience playing together.	. E
VIKINGS CAREER INTERCEPTIONS RETURNED FOR TDs	
PLAYERTDs/INTs	
Harrison Smith	
Darren Sharper3/18	
Jimmy Hitchcock3/9	
Dewayne Washington	
Audray McMilliam3/19	
Joey Browner3/37	
Bobby Bryant 3/51	
Ed Sharockman 3/40	
Rip Hawkins	
VIKINGS SEASON INTERCEPTIONS RETURNED FOR TDs	
PLAYER, YEAR TDs	
Jimmy Hitchcock, 1998 3	
Darren Sharper, 2005 2	
Carl Lee, 1988 2	
Dewayne Washington, 19942	
Anthony Parker, 19942	
Audray McMillian, 1992	
Harrison Smith, 2012	
VIKINGS CAREER INT RETURNS OF 50+ YARDS	
PLAYER, YEARS 50+ RETURNS	
Harrison Smith, 2012-15 3 (56t, 81t, 52)	
Charlie West, 1968-733 (89, 54, 50)	
VIKINGS CAREER INT RETURN YARDS	
PLAYERYARDS	
Paul Krause	
Ed Sharockman804	
Bobby Bryant	
Joey Browner465	
Darren Sharper359	
Harrison Smith276	
VIKINGS SINGLE-SEASON SACKS BY DEFENSIVE BACKS	
DI AVED VEAD CACKE	

# VIKINGS SINGLE-SEASON SACKS BY DEFENSIVE BACKS PLAYER, YEAR SACKS Robert Griffith, 1999 4 Harrison Smith, 2014 3 Brian Williams, 2003 3 Joey Browner, 1990 3 Tommy Hannon, 1979 3

VIKINGS CAREER SACKS BY DEFENSIVE BACKS	5
PLAYER	SACKS
Joey Browner	9.5
Robert Griffith	7.5
Karl Kassulke	7.5
Antoine Winfield	6.5
Harrison Smith	6.5





# **IOEL STAVE #2**

POSITION: OUARTERBACK HEIGHT/WEIGHT: 6-5/230

DOB: 5-16-92 HOMETOWN: GREENFIELD. WI COLLEGE: WISCONSIN ACOUIRED: UDFA '16 NFL SEASON: R VIKINGS SEASON: R

2016 GP/GS

Career GP/GS

Playoffs GP/GS 0/0

- · Joined the Vikings practice squad on 9/4/16 after being released during final cuts
- · Finished with a 31-10 record as a starter, making him Wisconsin's all-time winningest QB, and his .756 win percentage ranks No. 3 among UW quarterbacks.

OFF THE FIELD Graduated in December 2015 with a degree in civil engineering...Academic All-Big Ten selection in all 4 years at Wisconsin...Graduated high school with only 1 scholarship offer to Western Michigan and a walk-on invitation to Wisconsin...Joins CB Trae Waynes as the only Wisconsin natives on the Vikings roster.

PRO Signed as an UDFA following the 2016 NFL Draft...Signed to the Vikings practice squad on 9/4/16.

2016 Joined the Vikings practice squad on 9/4/16 after being released during final cuts.

COLLEGE Started 41 games, 3rd most by a QB in school history...First QB in Wisconsin program history to post a 4-0 record against an opponent, doing so against Purdue, Illinois and Minnesota...Went 22-6 (.786) as a starter in Big Ten games, setting school records for wins and winning percentage in conference games...Threw for 7.635 yards and 48 touchdowns. ranking 2nd in school history in both categories. He also finished career ranked No. 2 in passing attempts (1,031) and completions (613) and No. 4 in completion percentage (59.5%) at UW...Named the 2015 Holiday Bowl Offensive MVP for leading Badgers to 23-21 win over USC on Dec. 30, completing 18 of 27 passes for 217 yards and a touchdown.

PREP Attended Whitnall High School (WI) near Milwaukee, where he threw for 5,094 yards and 41 TDs and had 12 rushing TDs...As a senior, earned 1st-team all-state honors by the WFCA and honorable mention all-state by Associated Press. Was also tabbed as unanimous conference player of the year.

# **DUNGY, FAVRE ENTER PRO FOOTBALL HALL OF FAME**

A pair of 2016 Pro Football Hall of Fame inductees have strong Vikings ties and earn their busts in the hallowed ground of Canton, Ohio on August 6. The following night, the 2016 NFL season will kick off with the Hall of Fame game between the clubs that Dungy and Favre are most recognized with- Indianapolis and Green Bay.

Tony Dungy has a long history with Minnesota, beginning as a QB for the Golden Gophers from 1973-76 and eventually on to serving as Defensive Coordinator for the Vikings from 1992-95. The 1993 Vikings ranked #1 in total defense and the 1994 squad finished #1 in rush defense during Dungy's tenure. Dungy was tabbed by Tampa Bay to take over as head coach in 1996 after he had solidified his reputation as an innovative coach with great leadership skills during his 4 seasons with the Vikings. Dungy would go on to lead the Buccaneers out of decades of futility to make them a contender and later lead Indianapolis to the Super Bowl XLI crown. Dungy inherited a Tampa Bay club that had suffered 10+ losses in 12 of the previous 13 seasons before his arrival in 1996. In his 6 seasons with the Bucs he took the club to the playoffs 4 times. He went on to coach Indianapolis from 2002-08, winning 12+ games in each of his final 6 seasons and became the 1st African-American head coach to win a Super Bowl. His combined regular season and playoff record as a head coach was 148-79.

Brett Favre built his Hall of Fame career with the Vikings fierce Division rival Packers from 1992-2007 but played one of his finest seasons with the Vikings in 2009. The ironman of QBs, Favre played in 299 consecutive games and re-wrote the NFL record book during his career. He was a 3-time NFL MVP (1995, '96, '97), played in a pair of Super Bowls and won the title in Super Bowl XXXI to cap the 1996 campaign. An 11-time Pro Bowler, he played 20 seasons in the NFL with Atlanta, Green Bay, NY Jets and Vikings. Favre had 71,838 yards, 508 TDs, had 62 games over 300 yards and had a 186-112 record as a starter in the regular season. Favre's 107.2 passer rating in 2009 with the Vikings was the highest of his career and he threw his 500th career TD pass with the Vikings in 2010.







# **SHAMAR STEPHEN #93**

**POSITION:** DEFENSIVE TACKLE **HEIGHT/WEIGHT:** 6-5/310 **DOB:** 2-25-91

**HOMETOWN:** WESTBURY, N.Y.

COLLEGE: CONNECTICUT ACQUIRED: D7a (#220) '14 NFL SEASON: 3

2016 GP/GS	Career GP/GS	Playoffs GP/GS
6/6	27/9	0/0

- Has started a career-high 6 games in 2016.
- Notched 51 tackles, 2nd only to LB Anthony Barr among Vikings rookie defenders in 2014.

**OFF THE FIELD** Received bachelor's degrees in economics and sociology...Father served in US Air Force...Participates in many Vikings community outreach efforts...Surname pronounced STEF-an.

PRO Saw action in all 16 games and started 3 during rookie season...Drafted in the 7th round (#220 overall) in the 2014 NFL Draft...The 1st player from UConn drafted by the Vikings since RB Vince Clements (1971)...First of 3 Vikings 7th-round selections in 2014...One of the Vikings 7 defensive selections in 2014...

2016 Registered 3 QB hurries and 2 tackles at Philadelphia (10/23)...Recorded 3 tackles vs. Houston (10/9)...Had 1 tackle vs. NV Giants (10/3)...Had 5 tackles and a career-high 5 QB hurries on a defense that held the No. 1 scoring offense to only 10 points at Carolina (9/25)...Started and had 5 tackles and a fumble recovery vs Green Bay (9/18)...Made his 4th career start at Tennessee Titans (9/11) and had 1 tackle.

2015 Saw action in 5 games before being sidelined with toe injury that placed him on injured reserve...Played in each of opening 5 games of the season...Recovered 1st career fumble vs. Detroit (9/20), scooping up a Theo Riddick fumble forced by Harrison Smith...Had season-best 2 tackles vs. San Diego (9/27) in season-high 20 defensive snaps.

2014 Only 1st-round LB Anthony Barr was more productive among Vikings rookie defenders...Played in all 16 games, the only Vikings rookie to do so, and started 3 times...Had a tackle in every game...Started 2nd career game vs. Carolina (11/30) and notched career-best 10 tackles, with 5 solo stops...Had season-high 4 QB hurries at Miami (12/21)...Played in season opener at 5t. Louis (9/7) and notched 2 tackles....Had 3 tackles

and a QB hurry vs. New England (9/14)...Had season-high 4 tackles at New Orleans (9/21)...Matched season-high with 4 tackles vs. Detroit (10/12)...Made 1st career start vs. Green Bay (11/23), replacing Shariff Floyd at DT against the Packers, matching his career-best with 4 tackles in the game...Started vs. NY Jets (12/7) and had 4 tackles with a QB hurry...Posted 2 tackles at Detroit (12/14).

VIKINGS SEASON: 3

COLLEGE Started 30-of-46 games, including the final 22 games...Named 2nd-Team All-American Athletic Conference after recording 60 tackles, 3 sacks and 10 TFLs as a senior... Named Team MVP for 2013 season after being named Team Captain heading into the campaign...Participated in the 2014 Senior Bowl...Started final 10 games of 2012 season after missing the first 2 due to an injury...Registered 26 tackles, 4 passes defensed and 2 TFLs as a junior...Earned Honorable Mention Freshman All-American honors as a redshirt freshman in 2010, recording 27 tackles, 4 TFLs and 2.0 sacks...Helped UConn to an 8-5 record and a berth in the Tostitos Fiesta Bowl in 2010... Named Defensive Scout Team Player of the Week during redshirt season in 2009...Faced Teddy Bridgewater 3 times during collegiate career, finishing with a 1-2 record.

PREP Two-sport standout at Long Island Lutheran (Brookville, NY) High School, playing football and basketball...Earned All-American Lutheran Team honors after guiding school to 7-2 record as a senior...Finished final prep year with 57 tackles, 12.0 sacks and 2 blocked kicks...Played one season of basketball with current Detroit Pistons player Tobias Harris.

## STEPHEN'S NFL TOTALS

				Special						
YearGP/GS	Solo	Asst.	Total	Sacks	INTs	PBU	TFL	QBH	FF/FR	Teams
2014 (Min)16/3	28	23	51	0.0	0	0	0	7	0/0	0
2015 (Min)5/0	1	3	4	0.0	0	0	0	0	0/1	0
2016 (Min)6/6	9	8	17	0.0	0	0	0	8	0/1	0
Totals27/9	38	34	72	0.0	0	0	0	15	0/2	0

## SINGLE-GAME CAREER HIGHS

Tackles	.10	VS.	Carolina,	11/30/14
Solo Tackles	5	VS.	Carolina,	11/30/14
QB Hurries	5	at	Carolina,	9/25/16
Fumble Recovery	1	VS.	Detroit.	1/20/15

# **ADAM THIELEN #19**

POSITION: WIDE RECEIVER HEIGHT/WEIGHT: 6-2/200 DOB: 8-22-90 HOMETOWN: DETROIT LAKES, MN **COLLEGE: MINNESOTA STATE** ACOUIRED: UDFA '13 NEL SEASON: 3 VIKINGS SEASON: 3

2016 GP/GS 6/3

Career GP/GS 38/7

Playoffs GP/GS 1/0

- · Named the NFC Special Teams Player of the Week for his performance against Carolina (11/30/14).
- 1st NFL TD came by way of a blocked punt returned for a score.
- Played collegiate football at Minnesota State, the annual site of Vikings training camp.

OFF THE FIELD Majored in management and earned bachelor's degree from MSU...Married to college sweetheart Caitlin in May of 2015...Joins Carter Bykowski (Eden Prairie), Isaac Fruechte (Caledonia), C.J. Ham (Duluth), Brian Leonhardt (Spring Lake Park), Marcus Sherels (Rochester) and Terrell Sinkfield (Minnetonka) as Minnesotans on the Vikings roster in 2016...Avid golfer, spent time golfing in Arizona in the offseason...A Detroit Lakes, MN native, was a 4-sport standout athlete in HS for the Lakers (football, basketball, baseball, golf)...Helped his team to a state championship on the golf course...Active in Vikings community relations efforts including work with the Humane Society with his wife, as well as attending the annual Vikings Arctic Blast in Thief River Falls and Winterfest in Duluth...Hosts youth football camps in the Twin Cities and his hometown Detroit Lakes...Opened a gym, ETS Elite Thielen during the 2016 offseason in Lakeville, MN, iust south of the Twin Cities.

HONORS 2015 Vikings Special Teams Player of the Year... NFC Special Teams Player of the Week vs. Carolina (11/30/14).

PRO Significant contributor on offense and most phases of special teams...Started and set new career highs in receptions (7) and receiving yards (127), as well as scoring his 3rd career TD vs Houston (10/9/16)...Played in all 16 games for the Vikings during the 2014 and 2015 campaigns, including starts vs. NY Giants (12/27/2015), vs. Chicago (12/20/2015), at Buffalo (10/19/14) and at New Orleans (9/21/14)...Named Vikings Vikings Special Teams Player of the Year... Earned NFC Special Teams Player of the Week honors after scoring his first NFL TD against the Carolina Panthers (11/30/14), blocking a Brad Nortman punt and returning it 30 yards for a TD ... Became the 4th player to block a punt and return it for a TD in Vikings history...Hauled in his 1st receiving TD week 17 against Chicago (12/28/14), a 44-yard pass from Teddy Bridgewater, marking the game's only TD...Continued to develop throughout 2013 season and spent all 16 weeks on Vikings practice squad... Earned invitation to continue with team following 2013 Vikings rookie camp and earned rookie free agent contract...Competed in scouting regional in Chicago and Dallas that led to his invite to the Vikings rookie camp in 2013.

2016 Significant contributor on offense and all phases of special teams...Leads the Vikings with 6 receptions of 20+ yards this season...Caught 2 passes for 52 yards at Philadelphia (10/23)...Started and set new career highs in receptions (7) and receiving yards (127), as well as scoring his 3rd career TD vs Houston (10/9)...Caught 2 passes for 21 yards, including an 18-yarder vs. NY Giants (10/3)...Caught 3 passes for 29 yards at Carolina (9/25), including a diving, 1-handed, 19-yard reception in the 4th quarter converting on a key 3rd down...Also had 1 special teams stop against the Panthers...Caught 4 passes for 41 yards vs Green Bay (9/18).....Tied for the team lead with 2 special teams tackles and caught 4 passes for 54 yards at Tennessee (9/11).

2015 Took over leadership role on special teams and played in every phase...Honored as Vikings Special Teams Player of the Year...Ranked tied for 2nd in special teams tackles with 10...Notched 1st career rushing attempts, posting best offensive day in regular season finale at Green Bay (1/3/16) when the Vikings clinched NFC North title at Lambeau Field, wrestling the crown away from the Packers after a 4-year run as champs...Ran for 67 yards on 2 carries, with a long of 41 on a fake punt, at Green Bay and added a 16-yard catch, ranking tied for 2nd in Vikings history for rushing yards in a game by a WR with the effort...Hauled in career-high 6 passes for 70 yards at eventual Super Bowl champions Denver (10/4)...Had seasonlong 30-yard catch at Detroit (10/25)...Posted 1st career rushing attempt at Oakland (11/15) for a 14-vard gain.

2014 Earned a spot on the 53-man roster to start the 2014 campaign...Made NFL debut at St. Louis (9/7)...A special teams ace, finished tied for 2nd in special teams tackles, totaling 12 on the season...Named NFC Special Teams Player of the Week after blocking a punt against Carolina (11/30) and returning it 30 yards to paydirt, at the time was the longest blocked punt returned for a TD in team history, a record that was broken in the same game by DE Everson Griffen...1st NFL reception came at Green Bay (10/2), led the team in receiving that game finishing with 4 receptions for 57 vards...Recorded 1st NFL receiving TD Week 17 vs. the Bears (12/28), a 44-yard strike from QB Teddy Bridgewater, marking the game's only TD.

2013 Earned practice squad position throughout entire season...Saw preseason action with Vikings at WR and on special teams...Was signed on 5/6 to rookie free agent contract following Vikings rookie camp when unsigned rookies are invited to practice with draft choices and rookie free agent signings to showcase their ability...Released on 8/31 and signed on 9/1 to the Vikings practice squad for the remainder of the season.

COLLEGE Started 37 of his 46 career games at Minnesota State...Ended college career ranked #2 in school history in receptions (198), 3rd in receiving yards (2,802), 3rd in receiving TDs (20), 3rd in punt return yards (582) and 3rd in punt returns (57)...Had 74 receptions for 1,176 yards and 8 TDs as a senior...Named 1st-Team All-Northern Sun Conference South Division as a senior and 2nd-Team as a junior...Helped lead the Mavericks to a 13-1 record and a national semi-final berth as a senior...7th MSU Alumni to play in the NFL, joining Bob Bruer (1979-80 with San Francisco; 1980-83 with Minnesota) and Tywan Mitchell (2000-01 with Arizona) as the only 3 former Mavericks to play in a non-lockout NFL regular season.

PREP 4-sport standout at Detroit Lakes High in northern Minnesota, competing in football, basketball, golf and baseball...Helped team to a 9-1 mark as a senior and named All-State...Member of Lakers state champs golf team...Played basketball for the Lakers and considered playing collegiality.

# **CAN'T FIGHT THIS THIELEN ANYMORE**

Adam Thielen has shown a knack for making big plays in big situations during his Vikings career. He has excelled on special teams, receiving and rushing the ball.

## LONGEST RUSHES BY VIKINGS WRS

PLAYER, GAME	YARDS
Cordarrelle Patterson, at St. Louis, 9/7/14	102
Adam Thielen, at Green Bay, 1/3/16	67
Percy Harvin, at Kansas City, 10/2/11	67

## LONGEST VIKINGS FAKE PUNTS

PLAYER, GAME	YARDS
Andrew Sendejo, at Chicago, 9/7/14	48 run
Bobby Walden, vs. San Francisco, 10/30/66	.45 run
Adam Thielen, at Green Ray, 1/3/16	41 run

# LONGEST REOCKED PHAT RETURN TO BRY VIKINGS

PLAYER, GAME	YARDS
Everson Griffen, vs. Carolina, 11/30/14	43t
Adam Thielen, vs. Carolina, 11/30/14	30t
Nate Allen, vs. NY Giants, 10/17/76	28t

## THIELEN'S NFL TOTALS

		RUS	HING		RECEIVING						
Year GP/GS	No.	Yds.	Avg.	Lg	TD	No.	Yds.	Avg.	Lg	TD	STT
2014 (Min)16/2	0	0	0.0	0	0	8	137	17.1	44t	1	12
2015 (Min)16/2	4	89	22.3	41	0	12	144	12.0	30	0	10
Playoffs 1/0	0	0	0.0	0	0	0	0	0.0	0	0	0
2016 (Min)6/3	0	0	0.0	0	0	22	324	14.7	36t	1	3
Total 38/7	4	89	22.3	41	0	42	605	14.4	44t	2	25
Playoffs 1/0	0	0	0.0	0	0	0	0	0.0	0	0	0

## SINGLE-GAME CAREER HIGHS

**PLAY** 

THIELEN'S TOUCHDOWNS

GAME

Long Kickoff Return ........ 21..... vs. Green Bay, 11/23/14

# THIELEN'S CAREER GAME-BY-GAME (\*-starts)

INIELEN 3 CAREER GAME-DT-GAME ( -50	drts)								
REC	EIVING			RECEIVING					
2014 MINNESOTANo.	Yards	Avg.	Long	TD	2016 MINNESOTANo.	Yards	Avg.	Long	TD
9/7@ St. Louis0	0	0	0	0	9/11 @ Tennessee4	54	13.5	21	0
9/14 New England0	0	0	0	0	9/18 vs. Green Bay*4	41	10.3	15	0
9/21 @ New Orleans*0	0	0	0	0	9/25@ Carolina3	29	9.7	19	0
9/28 Atlanta0	0	0	0	0	10/3vs. NY Giants2	21	10.5	18	0
10/2 @ Green Bay4	57	14.3	17	0	10/9 vs. Houston7	127	18.1	36t	1
10/12 Detroit0	0	0	0	0	10/23 @ Philadelphia2	52	26.0	27	0
10/19@ Buffalo*0	0	0	0	0	10/31@ Chicago				
10/26 @ Tampa Bay0	0	0	0	0	11/6 vs. Detroit				
11/2 Washington0	0	0	0	0	11/13@ Washington				
11/16@ Chicago0	0	0	0	0	11/20vs. Arizona				
11/23 Green Bay0	0	0	0	0	11/24 @ Detroit				
11/30 Carolina0	0	0	0	0	12/1 vs. Dallas				
12/7 New York Jets0	0	0	0	0	12/11@ Jacksonville				
12/14 @ Detroit0	0	0	0	0	12/18 vs. Indianapolis				
12/21 @ Miami1	12	12.0	12	0	12/24@ Green Bay				
12/28Chicago3	68	22.6	44t	1	1/1/17 vs. Chicago				
Totals GP/GS: 16/28	137	17.1	44t	1	Totals GP/GS: 6/322	324	14.7	36t	1

			RUSHING						
2015No.	Yards	Avg.	Long	TD	Att.	Yards	Avg.	Long	TD
9/14 @ San Francisco 0	0	0.0	0	0	0	0	0.0	0	0
9/20 Detroit 0	0	0.0	0	0	0	0	0.0	0	0
9/272	16	8.0	11	0	0	0	0.0	0	0
10/46	70	11.7	18	0	0	0	0.0	0	0
10/18 Kansas City0	0	0.0	0	0	0	0	0.0	0	0
10/25 @ Detroit	30	30.0	30	0	0	0	0.0	0	0
11/1 @ Chicago 0	0	0.0	0	0	0	0	0.0	0	0
11/8 St. Louis 0	0	0.0	0	0	0	0	0.0	0	0
11/15 @ Oakland 0	0	0.0	0	0	1	14	14.0	14	0
11/22 Green Bay 0	0	0.0	0	0	0	0	0.0	0	0
11/29 @ Atlanta 0	0	0.0	0	0	0	0	0.0	0	0
12/6 Seattle 0	0	0.0	0	0	0	0	0.0	0	0
12/10 @ Arizona 1	7	7.0	7	0	0	0	0.0	0	0
12/20 Chicago* 0	0	0.0	0	0	1	8	8.0	8	0
12/27 NY Giants*1	5	5.0	5	0	0	0	0.0	0	0
1/3/16 @ Green Bay 1	16	16.0	16	0	2	67	33.5	41	0
TotalsGP/GS: 16/212	144	12.0	30	0	4	89	22.3	41	0
PLAYOFFS									
1/10/16 Seattle 0	0	0.0	0	0	0	0	0.0	0	0



# **JUSTIN TRATTOU #94**

POSITION: DEFENSIVE END HEIGHT/WEIGHT: 6-4/258 DOB: 8-28-88 HOMETOWN: RAMSEY. N.I. COLLEGE: FLORIDA ACQUIRED: FA '13 NFL SEASON: 5 VIKINGS SEASON: 3

**2016 GP/GS**6/0
27/0 (11/0-NYG, 16/0-MIN)

Playoffs GP/GS 1/0

- Tied Vikings record for a DL with 2 INTs in a season in 2015.
- Achieved the rare feat of winning a HS national title (2009 USA Today and National Prep Ranking), a collegiate national title and a Super Bowl victory.

OFF THE FIELD Earned degree in sports management at Florida...Twice named to SEC's academic honor roll at UF... Attended Don Bosco Prep with NFL QB Matt Simms, the son of former NY Giants QB Phil Simms...Was teammates with linemate Sharrif Floyd at Florida...A member of the Super Bowl XLVI champion NY Giants with fellow defensive limman, Linval Joseph...Grandfather, Frank Casella, was combat wounded WWII veteran in Europe and went on to drive a cab in NYC for decrades after

PRO Played in 5 games with Vikings in 2015, his most with the club...Tied for 2nd on team with 2 INTs on 2015 season and matched a Vikings record by a defensive lineman with 2 INTs in a season...Spent the opening 13 weeks of the 2014 campaign on the Vikings practice squad before joining the active roster for the final 4 contests...Assisted in 1 tackle against NY Jets (12/71/4)...Recorded 2 OBH on Matthew Stanford and the Lions (12/14/14)...Originally joined Vikings during Week 6 of 2013 as a free agent as Vikings prepared to play Carolina...Played in opening 5 games of 2013 season with Giants...Posted 4 ST tackles and 1 defensive tackle in his 11 games with New York...
Spent 2012 on Giants injured reserve...Saw time in 6 games as a rookie free agent with the Super Bowl XLVI-champion Giants... Originally joined Giants as a rookie free agent on 7/28/11.

**2016** Saw action at Philadelphia (10/23) on special teams... Had 1 special teams tackle vs. Houston (10/9)...Served as the special teams captain against his former team vs. NY Giants (10/3) and had 1 special teams tackle...Appeared in each of the 1st 3 games - at Tennessee (9/11), vs. Green Bay (9/18) and at Carolina (9/25).

2015 Saw action in 5 games, including playing in the final 3 regular season games and the Wild Card Playoff matchup vs. Seattle (1/10/16)...Tied for 2nd on team with 2 INTs, leading all Vikings linemen, snaring picks vs. Detroit (9/20) and vs. Chicago (12/20)...Returned 1st career INT off Matthew Stafford

vs. Detroit (9/20) for 11 yards...Took INT off Jay Cutler vs. Chicago (12/20) back 3 yards...Tied Vikings record for a defensive lineman with 2 INTs in a season.

**2014** Spent a majority of the 2014 campaign on the Vikings practice squad before being promoted to the 53-man roster on 12/6 for the final 4 games of the season...Was cut on 8/30 and added to the practice squad on 8/31...Recorded 1 assisted tackle in his season debut vs. NVJ (12/7)...Posted 1 solo tackle and 2 OBH at Detroit (12/14)...Added a special teams tackle at Miami (12/21).

2013 Saw action in 1st game with Vikings vs. Detroit (12/29) in the final game played at Mall of America Field...Saw time in the opening 5 games of the season for NV Giants...Nothched 3 special teams stops vs. Denver (9/15)...Waived by Giants on 10/8 and signed by Vikings on 10/9...Inactive for a pair of games with Vikings vs. Carolina (10/13) and at NY Giants (10/21)...Spent 6 weeks on Vikings practice squad, moving to 53-man roster for game at Cincinnati (12/22) where he was inactive...Played in opening 5 games of season with Giants...Went to training camp and competed in preseason with NY Giants.

**2012** Placed on injured reserve after suffering ankle injury during preseason...Waived/injured on 8/16 and placed on injured reserve on 8/31.

2011 Saw time in 6 games as a rookie...Inactive for all 4 playoff games as team ran to Super Bowl XLVI title over New England... Played in 1st NFL game in season opener at Washington (9/11) and notched a tackle...Notched special teams stop vs. Washington (12/18).

COLLEGE Started 31 of 52 career games played at UF...Served as a team captain as a senior....Helped Gators to the 2008 BCS National Championship over Oklahoma...Started all 13 games as a senior and ranked 4th on team with 57 tackles and led team with 12.0 tackles for loss...Scored on a 35-yard INT return against South Florida in 2010.

PREP Helped Don Bosco Prep to a 12-0 mark and state title as a senior...Part of team that went to state championship game as a junior...Ranked #4 prospect in New Jersey as a senior... Played in US Army All-America eame.

# TRATTOU'S NFL TOTALS

YearGP/GS	Solo	Asst.	Total	Sacks	INTS	PBU	TFL	QBH	FF/FR	511
2011 (NYG)6/0	0	1	1	0.0	0	0	0	0	0/0	1
2012 (NYG)INJ	URED RESI	ERVE								
2013 (NYG)5/0	0	0	0	0.0	0	0	0	0	0/0	3
(Min)1/0	0	0	0	0.0	0	0	0	0	0/0	1
2014 (Min)4/0	1	1	2	0.0	0	0	0	2	0/0	1
2015 (Min)5/0	0	1	1	0.0	2 (14)	2	0	1	0/0	2
Playoffs1/0	0	0	0	0.0	0	0	0	0	0/0	0
2016 (Min)6/0	0	0	0	0.0	0	0	0	1	0/0	2
Totals27/0	1	3	4	0.0	2 (14)	2	0	4	0/0	10
Playoffs1/0	0	0	0	0.0	0	0	0	0	0/0	

## SINGLE-GAME CAREER HIGHS

Tackles	1 4x, last vs. Detroit, 9/20/15
Interception	1 2x, last vs. Chicago, 12/20/15
QB Hurries	2 at Detroit, 12/14/14
Special Teams Tackles	3 vs. Denver, 9/15/13

TRATTOU'S INTERCEPTIO	INS	
GAME	QB	INT (Yds)
vs. Detroit, 9/20/15	Matthew Staffo	ord1 (11)
vs. Chicago, 12/20/15	lav Cutler	1 (3)
Total		2 (14)



# **LAQUON TREADWELL #11**

**POSITION: WIDE RECEIVER** HEIGHT/WEIGHT: 6-2/215 **DOB:** 6-14-95 HOMETOWN: CRETE, IL

COLLEGE: MISSISSIPPI ACQUIRED: D1 (#23) '16 NFL SEASON: R VIKINGS SEASON: R

2016 GP/GS	Career GP/GS	Playoffs GP/GS
3/0	3/0	0/0
• Holds 12	University of Mississippi records	, including single

- season receptions (82), single-season receiving yards (1,153), single-season receiving TDs (11) and career catches (202).
- . The 1st Ole Miss WR drafted in the 1st round in school history and the 2nd Mississippi player drafted in 1st round by Vikings.
- · Led the SEC with 11 receiving TDs and 1,153 yards in 2015.

OFF THE FIELD Hosted his 1st football camp before the 2016 NFL Draft in Oxford, MS, with the proceeds providing scholarships to low-income and underprivileged players...Stayed up until 2 a.m. following his Sugar Bowl victory, his final collegiate game, to sign autographs for every kid and fan at team hotel...Spoke at 3 Chicago-area schools: Crete-Monee, Balmoral Elementary and Cottage Grove Upper Grade Center prior to the NFL Draft to encourage and thank the students...Close with his mother, Tami, who raised him along with 3 brothers and 2 sisters...Has a daughter, Madison, who attended the NFL Draft in his hometown of Chicago and went on stage with him when selected...Enjoys fishing and cooking and would like to start his own business.

PRO Selected with the 23rd pick in the 2016 NFL draft... Declared for the NFL draft as a junior...Was the 2nd of 3 Ole Miss players to be selected in the 1st round of 2016...4th WR chosen in the 1st round of 2016... 1st Mississippi WR drafted in the 1st round in school history...Formed a bond with Vikings 2nd-year WR Stefon Diggs, who offered guidance and support leading up to the NFL Draft.

2016 Played in 8 snaps on offense and 6 on special teams vs. Houston (10/9)...Appeared in 2 snaps on offense and 3 on special teams vs. NY Giants (10/3)...Was inactive at Philadelphia and at Carolina (9/25)...Played 2 snaps on offense vs. Green Bay (9/18)... Was active but did not play at Tennessee (9/11).

COLLEGE Appeared in 35 games, making 31 starts during his Mississippi career...Caught at least 2 passes in all 35 games... Had career highs in receptions (82), receiving yards (1,153) and TDs (11) as a junior...Biletnikoff Award finalist for best WR in the nation...All-American honors from multiple national outlets...All-SEC 1st-Team as voted on by the coaches...Midseason Comeback Player of the Year award from ESPN.com...Led SEC with 1,153 receiving yards and 2nd with 82 receptions...6 games with 100+ yards and 6-consecutive games with 1+ TD, both are single-season school records...Caught 5 passes for 80 yards and 1 TD while winning at #2 Alabama (9/19)...Career highs in receptions (14) and receiving yards (144) at #22 Memphis (10/17) and threw a 68-vard TD pass...Shined in the Sugar Bowl victory over Oklahoma State with 6 catches for 71 yards and a careerhigh 3 TDs...All-SEC 2nd-Team as a sophomore after having his season cut short due to a severe leg/ankle injury...Played in 9 games with 8 starts while totaling 48 receptions, 632 receiving yards and 5 TDs...Appeared in 13 games, making 12 starts at slot receiver as a true freshman...Named SEC Freshman of the Year by league coaches... 1st player in school history to win the award...1st-Team freshman All-American by 3 national outlets...Established freshman records at Ole Miss in receptions (72), receiving yards (608) and TDs (5). The 72 catches were 2nd most in team history at the time

PREP Led Crete-Monee to its 1st-ever Illinois Class 6A state title...All-American selection by numerous national outlets...#1 WR prospect by various recruiting websites...Named Illinois Male Athlete of the Year by the NWI Times along with Chicago Player of the Year...1st-Team All-State as a junior and senior... As a senior, produced 81 catches for 1,424 yards and 16 TDs while rushing for 257 yards and 7 TDs while adding 56 tackles and 6 INTs on defense...Played DE and complied 45 tackles, 10 TFLs and 8.0 sacks as a junior...Recorded 75 catches for 1,391 yards and 18 TDs...Also played basketball at Crete-Monee.

# TREADWELL'S CAREER GAME-BY-GAME (\*-starts)

RECEIVING					
2016 MINNESOTANo	. Yards	Avg.	Long	TD	
9/11@ TennesseeDI	D NOT F	LAY			
9/18 vs. Green Bay0	0	0.0	0	0	
9/25 @ CarolinaIN	ACTIVE				
10/3 vs. NY Giants0	0	0.0	0	0	
10/9 vs. Houston0	0	0.0	0	0	
10/23 @ PhiladelphiaIN	ACTIVE				
10/31@ Chicago					
11/6 vs. Detroit					
11/13@ Washington					
11/20 vs. Arizona					
11/24 @ Detroit					
12/1vs. Dallas					
12/11@ Jacksonville					
12/18 vs. Indianapolis					
12/24@ Green Bay					
1/1/17 vs. Chicago					
Totals (GP/GS: 3/0)0	0	0.0	0	0	
	2016   MINNESOTA   No	2016	2016	2016         MINNESOTA         No.         Yards         Avg.         Long           9/11         @ Tennessee         DID NOT PLAY         9/18         0         0.         0.         0         0         0         0         9         9/25         @ Carolina         NNACTIVE         VS         0	



# **BLAIR WALSH #3**

POSITION: KICKER
HEIGHT/WEIGHT: 5-10/170
DOB: 1-80-90
HOMETOWN: BOCA RATON, FL

ACQUIRED: D6 (#175) '12 NFL SEASON: 5 VIKINGS SEASON: 5

**COLLEGE: GEORGIA** 

 2016 GP/GS
 Career GP/GS
 Playoffs GP/GS

 6/0
 70/0
 2/0

- Had best debut season by a kicker in NFL history, setting League record with 10 FGs of 50+ in a season and 3 of 50+ in a game, matching Vikings record for longest FG with a 56-yarder and setting team record with 53 touchbacks on kickoffs.
- · Led NFL with 34 FGs made in 2015.
- Earned 1st-Team AP All-Pro and Pro Bowl honors as a rookie.
- Has connected on 24 FGs of 50+ yards, the most in Vikings history, setting an NFL record by starting his career 12-of-12 from 50+.

**OFF THE FIELD** Majored in speech communication...Avid golfer...Sister is currently a golfer at University of Miami... Brother played soccer at Harvard...Started a teen volunteer program with his brother called "Hospice and Home Care"...Enjoys surfing...Joins P Jeff Locke in weekly visits to the Children's Hospital...Was the Vikings hunger relief spokesman in 2013 and joined UnitedHealthcare Volunteers at the annual Food Packing Party at Second Harvest Heartland...Partnered with the Midwest Dairy Council's Fuel Up To Play 60 campaign by helping at the "It Starts with Breakfast" at John Clenn Middle School in Maplewood...Traveled to Sioux Falls, SD during the 2014 and 2015 offseasons to help promote Fuel Up To Play 60.

HONORS 2012 Pro Bowl honoree...Named 2012 1st-Team All-Pro by Associated Press, Pro Football Weekly/PFWA... Named NFC Special Teams Player of the Week vs. Jacksonville (9/9/12), vs. St. Louis (12/16/12), vs. Green Bay (12/30/12) and vs. NY Giants (12/27/15)...NFC Special Teams Player of the Month in December 2012.

PRO Prolific kicker in his opening 4 seasons has made his mark on NFL and team record books...Set NFL single-season record

## **BLAIR ON A TEAR**

Blair Walsh has connected on 5 game-winning kicks in his 4-year Vikings career, 3 of those in OT. Walsh's name is climbing throughout the Vikings record book.

VIKINGS CAREER GAME WINNING FGs IN OT	
PLAYER	OT WINNERS
Blair Walsh	3
Ryan Longwell	2
Fuad Reveiz	2
Benny Ricardo	2
VIIVINGS EG- IN A CEACON	
VIKINGS FGS IN A SEASON	
PLAYER, SEASON	FGs
Blair Walsh, 2012	
Gary Anderson, 1998	
Blair Walsh, 2015	
Fuad Reveiz, 1994	34
VIKINGS CAREER FGs MADE	
PLAYER	FGs
Fred Cox	282
Ryan Longwell	
Fuad Reveiz	
Blair Walsh	
VIKINGS CAREER FG PERCENTAGE	
PLAYER	FG% (FG/FGA)

Rlair Walsh .....

with 10 FGs of 50+, breaking old record of 8 in a season held by Jason Hanson (2008) and Morten Andersen (1995)...Tied NFL record with 3 FGs of 50+ in a game at St. Louis (12/16/12)...Tied Vikings career-long with a 56-yd FG at Houston (12/23/12)...Has connected on 24 career 50+ yard FGs, the most in Vikings history, setting an NFL record by starting his career 12-of-12 from 50+...Has 197 career touchbacks, the most in Vikings history... Led NFL in 2015 with 34 FGs made...Set Vikings single-season touchbacks record with 53 as a rookie in 2012, FGs by a rookie with 35, rookie scoring with 141 points, tied FGs in a season with 35 and is 2nd in team history for season scoring with 141 points...Set NFL record for rookie FG percentage at 92.1 (35/38)...Finished season 2nd in NFL history for rookie scoring with 141 points, trailing Kevin Butler's 144 in 1985...Selected in 6th Round (#175 overall) in 2012...The 6th kicker ever drafted by the Vikings and the 1st since 1978...The 3rd kicker selected in the 2012 NFL Draft.

**2016** Hit a 48-yard FG at Philadelphia (10/23)...Made a 19-yard FG and was 4-for-4 on PATs vs. Houston (10/9)...Went 1-for-2 on FGs and 3-for-3 on PATs vs. NY Giants (10/3)...Was 2-for-2 (28,31) at Carolina (9/25)...Connected on his lone FG attempt from 46 yards vs Green Bay (9/18)...Went 4-for-6 on FGs at Tennessee (9/11), including his 24th career 50+ yard FG.

2015 Led NFL with 34 FGs made on the season...Notched 135 points, the 3rd-highest point total in Vikings history, trailing Gary Anderson's team-record 165 in 1998 and his own 141 points as a rookie in 2012...Hit 6-of-8 FGs of 50+ yards on the season...
Tied career-high with 5 FGs in a game at Detroit (10/25) and vs. NY Giants (12/27)...Had a pair of games with 2 FGs of 50+ yards, at Detroit (10/25) hitting from 53 and 51 and vs. NY Giants (12/27), making kicks of 52 and 53...Set career-high with 18 points vs. NY Giants (12/27), making 5 FGs and 3 PATs...Made season-long 54 yard FG at Arizona (12/15)...Kicked season-high 5 PATs vs. Chicago (12/20).

2014 Finished 10th in the NFC in scoring with 107 points... Moved into 5th place in team history for points by a kicker with 369, surpassing Rick Danmeier's 364...Made 26-of-35 FG attempts (74.3%)...Booted a season-best 6 touchbacks at New Orleans (9/21) and vs. Atlanta (9/28)...Finished 6th in the NFL in touchback percentage (64.0%), tallying 48 TBs on 75 KOs... Connected on 29-of-29 PATs...Made multiple FGs in 9 games, including a season-high 4 FGs against Atlanta (9/28)...Sent the game to OT against TB in an eventual Vikings win as time expired with a 38-yard FG...Established the team's all-time record for most touchbacks booting his 134th against Carolina (11/30) surpassing Fred Cox's 133...Attempted the longest FG in Vikings history, a 68-yarder to win the game at Detroit (12/14), the kick fell short.

2013 Tied career-best with 7 touchbacks vs. Philadelphia (12/15)...Missed 1 FG from under 50 yards on the season, a 44-yarder at Wembley Stadium vs. Pittsburgh (9/29)...In consecutive games at Green Bay (11/24) and vs. Chicago (12/1), played a key role in a pair of overtime games...Kicked 3rd career game-winner vs. Chicago (12/1), winning the game with a 34-yarder in the 23-20 win after knotting the game at 20-20 with a 30-yard FG with:20 left in the game...Went season-high 6-of-6 on PATs in 48-30 win over playoff-bound Philadelphia

...... 84.5 (131/155)

(12/15), setting the franchise record for most offensive points scored in the Metrodome...Hit 4-of-4 FGs, including a 35-yarder in OT to tie game at Green Bay (11/24) that ended in a 26-26 deadlock for the Vikings 1st tie since 1978...Notched seasonbest 14 points in game at Green Bay (11/24)...Connected on 50th career FG at Seattle (11/17), booting a 45-yarder to reach the milestone...Scored 10 points in Vikings win vs. Washington (11/7) on Thursday Night Football...Missed 1st PAT of career at Dallas (11/3)...Set NFL record with 12th consecutive 50+ FG and set Vikings record when he connected on a 54-yarder at Wembley Stadium during International Series game vs. Pittsburgh (9/29)...Tied Vikings record with 11th career 50+ FG in season opener at Detroit (9/8) when he connected on a 52-yard FG and notched 5 touchbacks...Had season-high 3-of-3 FG day at Chicago (9/15).

2012 Posted best rookie kicking debut in NFL history and re-wrote Vikings record book...Earned 1st-Team AP All-Pro and Pro Bowl honors...Tabbed as NFC Special Teams Player of the Week 3 times during season...In 1st career game, kicked 55-yard FG to tie opener vs. Jacksonville (9/9) and send game to OT, then kicking game-winner in OT from 38 yards out...Set Vikings and NFL record with 10 FGs of 50+ vards on the season...Set team record with 53 touchbacks on kickoffs...Set club rookie record with 141 points and ranked 2nd in team singleseason scoring...Tied Vikings record and led NFL in 2012 with 35 FGs made...Tied team record for longest FG with 56-yarder at Houston (12/23)...Tied for 3rd in Vikings history with 5 FGs made at St. Louis (12/16).

COLLEGE Named to Georgia's Team of the Decade...Set NCAA record with at least 1 FG in 45 games...His 412 points is a Georgia and SEC record and is also ranked 2nd in NCAA history...Holds Georgia record with 184 career PATs...Set school record for consecutive PATS made when he made the opening 119 of his career...Against Coastal Carolina in 2011, made a career-long 56-yard FG...Appeared in the 2011 East-West Shrine Game...Semifinalist for the Lou Groza Award in 2010...Named All-SEC 1st Team by conference's coaches in 2010.

PREP Attended Cardinals Gibbons High School in Boca Raton. FL...USA Today All-USA 1st-Team Offense...Named Class AAA 2007 All-State 2nd-Team offense...Appeared in 2008 U.S. Army All-American Bowl...Made 14-of-20 FGs, including 2 from 59 yards and 30-of-31 PATs as a senior.

# WALSH'S NFL TOTALS

SCORING										
Year GP	FG	FGA	Pct	Lg	Blk	XP	XPA	Pct	Blk	Pts
2012 (Min)16	35	38	92.1	56	0	36	36	100.0	1	141
Playoffs1	1	1	100.0	33	0	1	1	100.0	0	4
2013 (Min)16	26	30	86.7	54	0	43	44	97.7	0	121
2014 (Min)16	26	35	74.3	55	2	29	29	100.0	0	107
2015 (Min)16	34	39	87.2	54	1	32	36	88.8	0	135
Playoffs1	3	4	75.0	47	0	0	0	0.0	0	9
2016 (Min)6	10	13	76.9	50	0	11	13	84.6	0	41
Totals70	131	155	84.5	56	3	152	159	95.6	1	545
Playoffs2	4	5	80.0	47	0	1	1	100.0	0	13
Playoffs2 FIELD GOALS	4	5	80.0	47	0	1	1	100.0	0	13
,	4 Pct	20-29	<i>80.0</i> Pct	<i>47</i> 30-39	<i>O</i> Pct	<i>1</i> 40-49	1 Pct	<i>100.0</i> 50+	O Pct	13
FIELD GOALS										13
FIELD GOALS Year1-19	Pct	20-29	Pct	30-39	Pct	40-49	Pct	50+	Pct	13
FIELD GOALS  Year1-19 2012 (Min)0/0	<b>Pct</b> 0.0	<b>20-29</b> 10/10	Pct 100.0	<b>30-39</b> 8/9	Pct 88.8	<b>40-49</b> 7/9	<b>Pct</b> 77.7	<b>50+</b> 10/10	Pct 100.0	13
FIELD GOALS Year1-19 2012 (Min)0/0 Playoffs0/0	Pct 0.0 0.0	<b>20-29</b> 10/10 <i>0/0</i>	Pct 100.0 0.0	<b>30-39</b> 8/9 1/1	Pct 88.8 100.0	<b>40-49</b> 7/9 <i>0/0</i>	Pct 77.7 0.0	<b>50+</b> 10/10 <i>0/0</i>	Pct 100.0 0.0	13
FIELD GOALS         Year       1-19         2012 (Min)       0/0         Playoffs       0/0         2013 (Min)       0/0	Pct 0.0 0.0 0.0	<b>20-29</b> 10/10 <i>0/0</i> 7/7	Pct 100.0 0.0 100.0	<b>30-39</b> 8/9 1/1 12/12	Pct 88.8 100.0 100.0	<b>40-49</b> 7/9 <i>0/0</i> 5/6	Pct 77.7 0.0 83.3	<b>50+</b> 10/10 <i>0/0</i> 2/5	Pct 100.0 0.0 40.0	13

3/4

44/50

1/1 1.00

75.0

88.0

4/5

29/36

2/2

80.0

80.5

100.0

1/2

0/0

24/34

50.0

70.6

0.0

# Playoffs......0/0 SINGLE-GAME CAREER HIGHS

2016 (Min).....1/1

Totals......3/3 100.00

FG Attempts ...... 6..... at Tennessee, 9/11/16 FG Made ...... at St. Louis, 12/16/12; at Detroit, 10/25/15; vs. NY Giants, 12/27/15 Long FG ......56..... at Houston, 12/23/12 PAT Attempts ...... 6..... vs. Philadelphia, 12/15/13 PAT Made ...... 6..... 6.... vs. Philadelphia, 12/15/13 

1/1 100.0

1/2 50.0

96.9

31/32

LONGEST FGS IN VIKINGS HISTORY	
PLAYER, GAME (*rookie)	FG
Blair Walsh*, at Houston , 12/23/12	56
Paul Edinger, vs. Green Bay, 10/23/05	56
Blair Walsh*, vs. Jacksonville, 9/9/12	55
Blair Walsh*, at Seattle, 11/4/12	55
Blair Walsh, vs. Atlanta, 9/28/14	55
Blair Walsh, at Buffalo, 10/19/14	55
Ryan Longwell, at Chicago, 10/14/07	55

100.0

0.00

SINGLE-SEASON SCORING IN VIKINGS HISTORY	
PLAYER, SEASON (*rookie)	POINTS
Gary Anderson, 1998	164
Blair Walsh*, 2012	141
Blair Walsh, 2015	135
Ryan Longwell, 2009	132
Fuad Reveiz, 1994	132
Chuck Foreman (RB), 1975	132
Ryan Longwell, 2008	127

VIKINGS ALL-TIME SCORING BY KICKERS				
PLAYERTD	2 PT.	PAT	FG	TOTAL
1. Cox, Fred (1963-77)	-	519	282	1,365
2.Longwell, Ryan (2006-11)	_	228	135	633
3. Reveiz, Fuad (1990-95)	_	199	133	598
4. Walsh, Blair (2012-) –	-	152	131	545
5. Anderson, Gary (1998-02)–	-	215	109	542

SINGLE-GAME SCORING IN VIKINGS HISTORY	
PLAYER, GAME	POINTS
Chuck Foreman, at Buffalo, 12/20/75	24 (4 TD)
Ahmad Rashad, vs. San Francisco, 9/2/79	24 (4 TD)
Rich Karlis, vs. LA Rams, 11/5/89	21 (7 FG)
Randy Moss, at Dallas, 11/26/98	20 (3 TD, 1 conv)
Matt Asiata, vs. Washington, 11/2/14	20 (3 TD, 1 conv)
Gary Anderson, at Baltimore, 12/13/98	20 (6 FG, 2 PAT)
Rich Karlis, vs. Atlanta, 12/10/89	19 (5 FG, 4 PAT)

WALSH'S GAME WINNERS (5)			
DATE	FG	TIME	FINAL
9/9/12vs. Jacksonville	38	11:06 OT	26-23
12/30/12vs. Green Bay	29	0:00	37-34
12/1/13vs. Chicago	34	1:43 OT	23-20
11/1/15@ Chicago	36	0:00	23-20
11/8/15vs. St. Louis			

9/9/12vs. Jacksonville .	38	11:0	5 OT 26-23
12/30/12vs. Green Bay			
12/1/13vs. Chicago			
11/1/15@ Chicago			
11/8/15vs. St. Louis			
11/6/15VS. St. LOUIS	40	9:21	J U I 21-16
WALSH'S CAREER GAME-BY-GAME			
2012 MINNESOTA PAT	FG	PTS	FGs (missed)
9/9 Jacksonville 2-2	4-4	14	20, 42, 55, 38
9/16 @ Indianapolis 2-2	2-2	8	51, 29
9/23 San Francisco 3-3	1-1	6	52
9/30@ Detroit 2-2	2-3	8	49, 27, (46)
10/7 Tennessee 3-3	3-3	12	42, 36, 26
10/14@ Washington0-0	4-4	12	20, 27, 27, 37
10/21 Arizona 3-3	0-0	3	
10/25 . Tampa Bay 2-2	1-1	5	51
11/4 @ Seattle 2-2	2-2	8	36, 55
11/11 Detroit 2-2 11/25 @ Chicago1-1	4-4 1-2	14 4	48, 23, 23, 33 40, (30B)
12/2@ Green Bay 2-2	0-1	2	(42)
12/9 Chicago	0-0	3	(42)
12/16 @ St. Louis 3-3	5-5	18	50, 38, 42, 53, 51
12/23@ Houston 2-2	3-3	11	56, 41, 39
12/30 . Green Bay 4-4	3-3	13	54, 37, 29
TOTALS36-36	35-38	141	- , - , -
PLAYOFFS			
1/5/13@ Green Bay1-1	1-1	4	33
2013 MINNESOTA PAT	rc.	DTC	re-/
9/8@ Detroit	FG 1-1	PTS 6	FGs (missed) 52
9/15@ Chicago	3-3	12	28, 28, 22
9/22Cleveland	2-2	9	43, 30
9/29 Pittsburgh4-4	2-3	10	54, 37, (44)
10/13 Carolina1-1	1-1	4	22
10/21@ NY Giants1-1	0-1	1	(54)
10/27 Green Bay4-4	1-1	7	36
11/3 @ Dallas 2-3	1-1	5	23
11/7 Washington4-4	2-2	10	39, 40
11/17@ Seattle2-2	2-2	8	32, 45
11/24 @ Green Bay 2-2	4-4	14	36, 47, 29, 35
12/1 Chicago 2-2 12/8 @ Baltimore 2-2	3-4 2-2	11 8	32, 30, (57), 34 39, 40
12/8 @ Baitimore 2-2 12/15 Philadelphia 6-6	2-2	12	(55), 21, 38
12/22 @ Cincinnati 2-2	0-0	2	(22), 21, 30
12/29 Detroit 2-2	0-0	2	
TOTALC 43.44	30-0	424	

26-30 121

2-2 10 0-1

3-3 9

4-5 15

1-1 4 26 3 1-1

0-0

2-3 2-2

1-1

1-3

2-2 2-2

26-30

**FGs (missed)** 52, 46 (48)

25, 30, 40

26, 50 (38) 39, 51

20, (39), (56)

(26), (53), (68)

40 33, 40, 55 38, 46 (56)

39

18, 33 37, 44 107

10 7 3-3 2-3

6 2 9 7 0-3

18, 33, 41, 55 (48)

TOTALS......43-44

2014..... MINNESOTA...... PAT 9/7 ..... @ St. Louis .......... 4-4 9/14 ... New England .......1-1

9/21.... @ New Orleans ..... 0-0

9/28... Atlanta......3-3

10/2 ... @Green Bay ...... 1-1 10/12 . Detroit ...... 0-0 10/19 .. @ Buffalo ...... 1-1 10/26 .@ Tampa Bay .....1-1

11/2 .... Washington ....... 3-3 11/16... @ Chicago ......1-1

11/23 .. Green Bay ......1-1 11/30 .. Carolina ...... 4-4

TOTALS......43-44

WALSH'S 50-YARDERS (24)		
DATE	FG	FINAL
9/9/12vs. Jacksonville	55	W 26-23
9/16/12@ Indianapolis	51	L 20-23
9/23/12vs. San Francisco	52	W 24-13
10/25/12vs. Tampa Bay	51	L 17-36
11/4/12@ Seattle	55	L 20-30
12/16/12@ St. Louis	50, 53, 51	W 36-22
12/23/12@ Houston	56	W 23-6
12/30/12vs. Green Bay	54	W 37-34
9/8/13@ Detroit	52	L 24-34
9/29/13vs. Pittsburgh	54	W 34-27
9/7/14@ St. Louis	52	W 34-6
9/28/14vs. Atlanta	55	W 41-28
10/19/14@ Buffalo	55	L 16-17
11/16/14@ Chicago	50	L 13-21
11/23/14vs. Green Bay	51	L 21-24
10/25/15@ Detroit	53, 51	W 28-19
12/10/15@ Arizona	54	L 20-23
12/20/15vs. Chicago	53	W 38-17
12/27/15vs. NY Giants	52, 53	W 49-17
9/11/16at Tennessee	50	W 25-16

2015	FG 1-2 2-2 1-1 2-3 3-3 5-5 3-3 2-2 3-5 0-0 2-3 0-0 2-2 1-1 5-5 2-2 34/39	PTS 3 8 7 8 10 16 11 7 12 1 8 1 8 18 8 185	FGs (missed) (44), 37 28, 23 24 (38), 38, 33 24, 45, 45 37, 53, 51, 35, 22 43, 48, 36 34, 40 20, 38, (53), (39), 34 (51), 29, 39 44, 54 53 32, 52, 22, 53, 27 39, 32
1/10/16 Seattle0-0	3-4	9	22, 43, 47, (27)
<b>2016 MINNESOTA PAT</b> 9/11 @ Tennessee 1-2	<b>FG</b> 4-6	<b>PTS</b> 13	<b>FGs (missed)</b> (37), (56), 50,
9/18 vs. Green Bay	1-1 2-2 1-2 1-1 1-1	5 6 7 4	33, 45, 30 46 28, 31 (46), 44 19 48
11/6 vs. Detroit	10/13	41	



# **TRAE WAYNES #26**

POSITION: CORNERBACK HEIGHT/WEIGHT: 6-0/190 DOB: 7-25-92 HOMETOWN: KENOSHA, WI COLLEGE: MICHIGAN STATE ACQUIRED: D1 (#11) '15 NFL SEASON: 2 VIKINGS SEASON: 2

**2016 GP/GS** 6/2 Career GP/GS 21/3 Playoffs GP/GS 1/0

- Is the highest-drafted DB in Vikings history and the 5th DB selected in the 1st round
- Has been friends since boyhood with Chargers RB Melvin Gordon, a fellow 1st-round pick in 2015, going 4 choices later at #15 overall. The high school friends met on the field in Week 3 of their rookie campaigns when San Diego visited the Vikings and the duo will face each other again in the opening game at U.S. Bank Stadium on 8/28/16, the first-ever NFL game at the new Vikings home and the 3rd game of the 2016 preseason.

OFF THE FIELD Majored in psychology at Michigan State... Brother, Mason, runs track at Eastern Michigan...Son of Ron and Erin Waynes, who both work as guidance counselors... Both parents were track and field student-athletes at Kansas State University...Celebrated 23rd birthday the day the Vikings reported for 2015 Training Camp in Mankato, MN, as a rookie.

PRO Started 1 of the 15 games he played in as a rookie in 2015 for the NFC North champions...Grabbed 1st career INT in Wild Card Playoff vs. Seattle (1/10/16)...Selected with the 11th pick in the 2015 NFL draft, passing Dewayne Washington (#18 in 1994) as the highest drafted DB in Vikings history...Declared for the NFL draft as a redshirt junior...Joined CB Terence Newman, S Harrison Smith and CB Xavier Rhodes as former 1st-round picks in the Vikings 2015 secondary...Became the 3rd DB selected by Vikings in the 1st round from 2012-15 and 5th overall DB drafted by the team in the 1st round.

2016 Posted 2 tackles at Philadelphia (10/23)...Played on defense and special teams and posted 1 special teams tackle vs. Houston (10/9)...Had 1 PBU vs. NY Giants (10/3)... Caught his 2nd INT in as many weeks when he picked off Cam Newton and totaled 6 tackles at Carolina (9/25) Snagged his 1st career regular season INT vs. Green Bay (9/18) to help seal the victory...Also had 5 tackles and 2 PBUs against the Packers in Week 2...Started his 2nd career game at Tennessee (9/11) and led the Vikings with 12 tackles (11 solo)...Added 2 PBUs and 1 TFL at Tennessee (9/11)...

2015 Saw time in 15 games during rookie campaign and Wild Card Playoff vs. Seattle (1/10/16)...Led Vikings with 14 special teams tackles...Started 1st career game at Arizona (12/10), a game when 6 rookies started the contest, matching a Vikings team record, joining T Clemmings, WR Diggs, LB Robinson, LB Kendricks and S Harris...Started game at Arizona (12/10) at LCB, taking over for regular starter Terence Newman, who moved to S for the game with the Vikings defensive backs decimated by injuries...Snared 1st career INT in Wild Card Playoff vs. Seattle (1/10/16), picking off Russell Wilson...Notched season-high 4 tackles in a pair of games, vs. San Diego (9/27) and at Arizona (12/10)...Posted a pair of passes defensed vs. San Diego (9/27) and at Arizona (12/10)...Had season-best 4 special teams tackles vs. NY Giants (12/27).

COLLEGE Appeared in 36 games at Michigan State, making

27 starts...Was a major part of a stingy Spartan defense that ranked in the top 10 in total defense the past two seasons while serving as a full-time starter...Recorded a career 101 tackles, 6 INTs- 3 each in 2013 and 2014- and 13 pass break ups...Snagged 1st career INTs vs. Minnesota (11/30/13), collecting 2 in the contest...Won the Big Ten Championship in 2013, defeating Ohio State, and went on to beat Stanford in the 2014 Rose Bowl that same season...Helped team win 2015 Cotton Bowl taking down Baylor...Spartans were 4-0 in bowl games during tenure winning the 2012 Outback Bowl, 2012 Buffalo Wild Wings Bowl, 2014 Rose Bowl and 2015 Cotton Bowl...Earned 2nd-Team All-American and 1st-Team All-Big Ten as a junior in 2014...Was a 2014 Thorpe Award finalist...Recipient of the MSU's Tommy Love Award (most improved player) in 2013 and the lim Adams Award (unsung hero: defense) in 2014...Redshirted his 1st year at Michigan State in 2011.

PREP Attended Mary D. Bradford HS in Kenosha, Wl... Teammates with Chargers RB Melvin Gordon in HS...Excelled in baseball and track in addition to football for the Red Devils...1st-Team All-state and All-Region as a senior by the Wisconsin Football Coaches Association despite missing 3 games due to injury...Earned 1st-Team All-County honors in baseball 2010 as an outfielder, leading his team in home runs (3) and finishing 2nd in batting average (.452, 28-of-62)...Finished 3rd in the 100 (10.7) at the 2011 Division I state track and field championships.



Friends since childhood, Chargers RB Melvin Gordon and Waynes pose for a picture after playing against each other in Week 3 of the 2015 season.

# **WAYNES' NFL TOTALS**

	Tackl	es								Special
YearGP/GS	Solo	Asst.	Total	Sacks	INTs	PBU	TFL	QВН	FF/FR	Teams
2015 (Min)15/1	14	5	19	0.0	0	5	0	0	0/0	14
Playoffs 1/0	1	0	1	0.0	1 (24)	3	0	0	0/0	2
2016 (Min)6/2	22	3	25	0.0	2 (4)	6	1	0	0/0	1
Totals21/3	36	8	44	0.0	2 (4)	11	1	0	0/0	15
Playoffs1/0	1	0	1	0.0	1 (24)	3	0	0	0/0	2

# SINGLE-GAME CAREER HIGHS (\* playoffs)

Tackles	.12 at Tennessee, 9/11/16
Solo Tackles	11 at Tennessee, 9/11/16
Passes Defensed	2 4 times, last vs Green Bay, 9/18/16
Interception	1 3 times, last at Carolina, 9/25/16
Special Teams Tackles	4 vs NV Giants 12/27/15

WAYNES' INTERCEPTION (* playoffs) GAMEQBINT (Yds)								
GAME	)BINT (Yds)							
vs. Seattle, 1/10/16* F	Russell Wilson1 (24)							
vs. Green Bay, 9/18/16	Aaron Rodgers1 (4)							
at Carolina, 9/25/16	am Newton1 (0)							
Total	2 (28)							



WR Stefon Diggs, QB Sam Bradford and CB Trae Waynes pictured with Michele Tafoya of NBC's Sunday Night Football following the Vikings 17-14 win over the Green Bay Packers in the inaugural game at U.S. Bank Stadium. Diggs set career highs in receptions (9) and receiving yards (182), while Bradford posted a 121.2 passer rating (3rd best of his career) and Waynes secured a game-sealing interception, the first regular season pick of his career.



# **STEPHEN WEATHERLY #91**

POSITION: DEFENSIVE END HEIGHT/WEIGHT: 6-5/265 DOB: 3-19-94 HOMETOWN: SNELLVILLE, GA

IOI-IE I OTTN. SNEELV

COLLEGE: VANDERBILT ACQUIRED: D7a (#227) '16 NFL SEASON: R VIKINGS SEASON: R

2016 GP/GS

Career GP/GS 0/0 Playoffs GP/GS 0/0

- Only 2nd Vanderbilt player drafted by the Vikings.
- Middle name, Dian, is a tribute to his grandmother, a Harvard and MIT graduate.

OFF THE FIELD Majored in sociology at Vanderbilt...Active with the One Love Foundation, dedicated to eliminating relationship violence through education and empowerment on college campuses and worked closely with Vanderbilt's Project Safe Center while in school...Traveled through Germany as a teen with the Fulton County Youth Commission...Part of his high school's robotics team...Has a musical side, having learned to play 9 instruments: flute, clarinet, trumpet, trombone, baritone, tuba, tenor sax, steel drums and piano...Aspires to a career in high school coaching following his playing days... Played in 2014 and 2015 at Vanderbilt under former Vikings assistant defensive backs coach Derek Mason, who took over Vandy head coaching job in 2014.

PRO The 2nd Vanderbilt player ever drafted by the Vikings, joining DT James Manley in 1996 (2nd round, #45)...The lone defensive lineman selected by Vikings in 2016...The 3rd of 3 SEC players drafted by the Vikings, joining WR Laquon Treadwell (1st round) and LB Kentrell Brothers (5th round)...Selected with 1st of 2 picks by Vikings in the 7th round (#227 overall)... Signed as an UDFA following the 2016 NFL Draft...Signed to the Vikings practice squad on 9/4/16.

**2016** Joined the Vikings practice squad on 9/4/16 after being released during final cuts.

COLLEGE Started 21 of the 36 career games he played at Vanderbilt...Started all 12 games as a junior in 2015 at OLB... Ended collegiate career with streak of 17 straight starts... Notched season-high 8 tackles against Georgia...Vandy capped 2016 season with a 4-8 mark...Had career-best 4.5 sacks and 12.5 tackles for loss in 2014...Started 9 games at OLB as team moved to 3-4 defensive scheme...Started final 5 games of the season...Set school record with 5 tackles for loss vs. Tennessee...Set career-high at Missouri with 2.0 sacks... Notched career-best with 12 tackles vs. Mississippi State... Started 1st career game vs. Temple...Saw action in 12 of possible 13 games as a redshirt freshman in 2013...Helped squad post 9-4 mark and advance to the Compass Bowl where the Commodores topped Houston 41-24...The bowl win was the 1st for Vandy since the 1982 Hall of Fame Bowl...Had 3 tackles and 1.5 sacks in win over rival Tennessee to cap the regular season... Dodchirtod in 2012

PREP As a senior, attended Shiloh High after spending freshman-junior seasons at North Atlanta...Earned All-Area honors as a senior...Competed in Gwinnett County All-Star Game following senior season.

# **U.S. BANK STADIUM SIGNATURE ITEMS**


U.S.Bank Stadium will cut an impressive figure against the downtown Minneapolis skyline and serve as the state-of-the-art home of the Minnesota Vikings beginning in summer 2016.

The most unique design feature of U.S. Bank Stadium will have frans thinking they are sitting outdoors, even on a cold Minnesota afternoon. The 248,000-sqaure foot ethylene-tetra-fluoro-ethylene (ETFE) roof provides a compromise of an open-air stadium. The transparent material that makes up 60% of the stadium? sroof is designed to let light in but is lighter and more economical than glass. The material will allow fans to experience an outdoor view in a climate-controlled environment.

The design of the roof is built to withstand even the worst winters Minnesota has to offer. The downward slopes that go east and west and north to south allows the stadium's roof to shed snow in a timely fashion. The material combined with the natural heat rise from the inside of the building helps the snow melt and shed off the roof into diverters along the edges of the roof.



U.S. BANK STADIUM
INAUGURAL SEASON





# **JARIUS WRIGHT #17**

POSITION: WIDE RECEIVER HEIGHT/WEIGHT: 5-10/191 DOB: 11-25-89 HOMETOWN: WARREN, AR COLLEGE: ARKANSAS ACQUIRED: D4a (#118) '12 NFL SEASON: 5 VIKINGS SEASON: 5

2016 GP/GS 2/0 Career GP/GS 57/14 Playoffs GP/GS 2/0

• Had career-bests in starts (7), receptions (42), receiving yards (588), rushing yards (71) and all-purpose yards (659) in 2014.

- Had the 2nd-longest reception of the 2014 NFL season, an 87-yard game-winning TD in OT vs. NY Jets (12/7/14).
- Caught 2 longest passes by a Viking in 2012 as a rookie.

**OFF THE FIELD** Studied sociology at Arkansas and was named to the Razorbacks Honor Roll in the fall of 2011 based on his performance in the classroom...Sponsors an AAU basketball team in his hometown...Avid outdoorsman, enjoys fishing, hiking and boating...Father is a retired Arkansas state trooper and Army reservist.

PRO Signed contract extension in-season in 2015...Recorded longest game-winning TD in Vikings history against the NY Jets (12/7/14), an 87-yard TD from Teddy Bridgewater in OT... Started a career-best 7 games during the 2014 campaign...Had 2 longest catches by Vikings during his rookie season in 2012 with 65- and 54-yarders...Helped set Vikings record (since broken) when 5 rookies started game vs. Chicago (12/9/12), Wright joined T Matt Kaili, TE Rhett Ellison, CB Josh Robinson and S Harrison Smith...Selected in 4th round (#134 overall) in 2012... Joined former college and high school teammate Greg Childs in the Vikings 2012 draft class...Was the 1st of 3 Vikings picks in the 4th Round of the 2012 NFL Draft.

**2016** Saw his 1st playing time of the season vs. Houston (10/9) and caught 4 passes for 32, including 2 for 1st downs... Inactive vs. NY Giants (10/3)...Saw his 1st action of the season at Carolina (9/25)...Inactive at Philadelphia (10/23), vs. Green Bay (9/18) and at Tennessee Titans (9/11).

2015 Played in all 16 games and Wild Card Playoff with 3 starts during season...Caught a pass in all but 1 game...Hauled in season-long 52-yarder vs. Kansas City (10/18)...Started games at San Francisco (9/14), vs. Kansas City (10/18) and at Detroit (10/25)...Posted career-long rush vs. Detroit (9/20) with a 29-yarder...Had season-best 5 receptions in Thursday Night game at Arizona (12/10)...Topped 50 yards receiving in a game 4 times on the season...Had 3 catches for 57 yards vs. NY Giants (12/27).

2014 Played in all 16 games, starting 7...Posted a career-best 588 receiving yards and 71 rushing yards, amassing 659 all-purpose yards and 2 receiving TDs...Became the 1st Viking to record multiple 100-yard receiving games in a single season since Percy Harvin in 2012...524 of Wright's 588 yards and both TDs came from Bridgewater...Scored the game-winning TD in OT against NV Jets (12/7), when he took a screen pass from Bridgewater 87 yards to paydirt, giving the Vikings the 30-24 win...Finished with 123 yards and 1 TD against NV Jets (12/7), paired with Charles Johnson's 103 yards and 1 TD, becoming the 1st Vikings WR duo to both amass 100 yards in the same game since Nate Burleson (134) and Randy Moss (102) at Detroit (12/19/04).

2013 Scored career-high 3 TDs in his 2nd season...Hauled in season-best 95 receiving yards vs. Philadelphia (12/15) in upset win over the playoff-bound Eagles...Lone catch at Cincinnati (12/22) was a 36-yard TD from Matt Cassel...Started season finale game vs. Detroit (12/29), the final game at Mall of America Field...Reeled in a career-best pair of TD catches at Seattle (11/17), a 38-yarder from Christian Ponder and a 21-yarder from Matt Cassel, also started game in place of injured Greg Jennings...Caught 28-yard pass vs. Washington (11/7)...Hauled season-high 3 catches vs. Cleveland (9/22)...Hauled

in 21-yard pass at Chicago (9/15), his 1st catch of the season... Saw action in season opener at Detroit (9/8).

2012 Hauled in 2 TDs on the season to lead Vikings rookies... Played in final 7 regular season games and the Wild Card playoff at Green Bay with 1 start in regular season vs. Chicago (12/9)...Reeled in the 2 longest passes on the Vikings season with 65-yarder vs. Green Bay (12/30) and 54-yarder vs. Detroit (11/11)...His 1st NFL reception in his 1st game, a 54-yard strike from Christian Ponder vs. Detroit (11/11)...Had career-high 7 catches in his 2nd career game at Chicago (11/25)...Scored 1st career TD on 3-yarder from Ponder vs. Detroit (11/11)...Hauled in 8-yard score vs. Green Bay (12/30) in season finale.

COLLEGE Appeared in 50 games during his Arkansas career, making 44 starts...Missed only 1 game during his career, in 2011 vs. Troy...Left Arkansas ranked 1st in program history in receptions (168) and receiving yards (2,934)...Ranks 5th all-time in SEC history in receiving yards...His 24 career receiving TDs rank 2nd in school history and tied for 15th in SEC history... Wright had 9 100+ yard games, which is tied for 2nd in program history...Set single-season records for Arkansas in 2011 with 66 receptions, 1,117 yards and 12 TDs despite missing 1 game...SEC Co-Offensive Player of the Week after torching Texas AGM in 2011 with 13 receptions for 281 yards and 2 TDs, the 281 yards was 2nd in SEC history and an Arkansas single-game record.

PREP Named to the 2007 All-State team at Warren High School in Warren, AR and the 2007 All-Arkansas team by the Arkansas Democrat-Gazette...Earned a spot on the AP Super Team...Racked up 58 receptions for 1,350 yards and 15 TDs as a senior...Had 3 returns (1 KR, 2 PR) for TDs during the '07 season...All-State choice during his junior season when he finished with 51 receptions, 1,086 yards and 15 TDs to go with 5 return TDs (3 KR, 2 PR).

# **IARIUS GOES AGAIN**

Jarius Wright has shown the uncanny ability to get get deep in his 4 seasons with the Vikings and has made his mark on the team record book in doing so. Wright has the 3rd-longest TD catch in team history, longest OT game-winner by a Viking and the 2nd-longest in NFL history.

LONGEST TD PASSES IN VIKINGS HISTORY
PLAYER PLAY
Bernard Berrian from Gus Frerotte, vs. Chicago, 10/30/0899t
Charley Ferguson from Fran Tarkenton, at Chicago, 11/11/62 89t
Jarius Wright from Teddy Bridgewater,vs. NYJets, 12/7/1487t
LONGEST GAME-WINNING PASSES IN VIKINGS HISTORY
PLAYERS, GAME (*-Overtime Game Winner) PLAY
Jarius Wright from Teddy Bridgewater,vs. NYJets, 12/7/14 87t*
Sammy White from Tommy Kramer, vs. San Francisco, 12/4/77 69t
John Gilliam from Fran Tarkenton, at LA Rams, 11/19/72 66t
Cris Carter from Warren Moon, vs. Chicago, 12/1/94 65t*
LONGEST OT GAME-WINNING PASSES IN NFL HISTORY
PLAYERS, GAME PLAY
Mike Quick from Ron Jaworski, Phil. vs. Atl., 11/10/8599t
Jarius Wright from Teddy Bridgewater, vs. NYJets, 12/7/1487t

# WRIGHT'S NFL TOTALS

WKIGHT SINE TOTALS										
RECEIVING				RUSHING						
Year GP/GS	No.	Yds.	Avg.	Lg	TD	No.	Yds.	Avg.	Lg	TD
2012 (Min)7/1	22	310	14.1	65	2	2	11	5.5	8	0
Playoffs 1/0	2	13	6.5	8	0	0	0	0.0	0	0
2013 (Min)16/3	26	434	16.7	38t	3	0	0	0.0	0	0
2014 (Min)16/7	42	588	14.0	87t	2	5	71	14.2	27	0
2015 (Min)16/3	34	442	13.0	52	0	1	29	29.0	29	0
Playoffs 1/0	1	9	9.0	9	0	0	0	0.0	0	0
2016 (Min)2/0	4	32	8.0	11	0	0	0	0.0	0	0
Total57/14	128	1,806	14.1	87t	7	8	111	13.9	29	0
Playoffs2/0	3	22	7.3	9	0	0	0	0.0	0	0

SINGLE-GAME CAREE	R HIGHS
Receptions	8 vs. Atlanta, 9/28/14
Receiving Yards	132 vs. Atlanta, 9/28/14
Long Reception	87t vs. New York Jets, 12/7/14
Receiving TD	2 at Seattle, 11/7/13
Rushing Attempts	1 8x, last vs. Detroit, 9/20/15
Rushing Yards	29 vs. Detroit, 9/20/15
Long Rush	27 vs. Miami, 12/21/14

WRIGHT'S TOUCHDOWNS (* denotes game-winning touchdown)							
Game	Play						
vs. Detroit, 11/11/12	3 pass from Ponder						
vs. Green Bay, 12/30/12	8 pass from Ponder						
@ Seattle, 11/17/1338 pass fron	n Ponder, 21 pass from Cassel						
@ Cincinnati, 12/22/13	36 pass from Cassel						
vs. New York Jets, 12/7/14	87 pass from Bridgewater*						
@ Miami, 12/21/14	8 pass from Bridgewater						
Total	7 (7 receiving)						

WRIGHT'S 100-YARD GAMES	
Game	Yds/Rec/TD
9/28/14 vs. Atlanta	132/8/0
12/7/14 vs. NY Jets	123/4/1

WRIGHT'S 50+YARD RECEPTIONS	
Game	Play
9/28/14 vs. Atlanta	52 yards
10/18/15 vs. Kansas City	52 yards
11/11/12 vs. Detroit	54 yards
12/30/12 vs. Green Bay	65 yards
12/7/14 vs. NY Jets	87-yard TD
Total	5

# WRIGHT'S GAME-BY-GAME (\* start)

	R	ECEIVING				1	RUSHING		
2012No	Yards	Avg.	Long	TD	Att	Yards	Avg.	Long	TD
11/11 Detroit3	65	21.7	54	1	1	3	3.0	3	0
11/25 @ Chicago7	49	7.0	12	0	0	0	0.0	0	0
12/2 @ Green Bay1	13	13.0	13	0	0	0	0.0	0	0
12/92	29	14.5	16	0	0	0	0.0	0	0
12/16 @ St. Louis1	11	11.0	11	0	0	0	0.0	0	0
12/23 @ Houston5	53	10.6	21	0	1	8	8.0	8	0
12/30 Green Bay3	90	30.0	65	1	0	0	0.0	0	0
Totals GP/GS: 7/1 22	310	14.1	65	2	2	11	5.5	8	0
PLAYOFFS									
1/5/13 @ Green Bay2	13	6.5	8	0	0	0	0.0	0	0
2013 No	Yards	Avg.	Long	TD	Att.	Yards	Avg.	Long	TD
9/8 @ Detroit 0	0	0.0	0	0	0	0	0.0	0	0
9/15 @ Chicago*1	21	21.0	21	0	0	0	0.0	0	0
9/223	35	11.7	20	0	0	0	0.0	0	0
9/291	6	6.0	6	0	0	0	0.0	0	0
10/132	10	5.0	8	0	0	0	0.0	0	0
10/21 @ NY Giants1	13	13.0	13	0	0	0	0.0	0	0
10/27 Green Bay 0	0	0.0	0	0	0	0	0.0	0	0
11/3 @ Dallas3	31	10.3	13	0	0	0	0.0	0	0
11/72	34	17.0	28	0	0	0	0.0	0	0
11/17 @ Seattle*3	69	23.0	38t	2	0	0	0.0	0	0
11/24 @ Green Bay 0	0	0.0	0	0	0	0	0.0	0	0
12/13	53	17.7	24	0	0	0	0.0	0	0
12/8 @ Baltimore 0	0	0.0	0	0	0	0	0.0	0	0
12/15 Philadelphia 4	95	23.8	42	0	0	0	0.0	0	0
12/22 @ Cincinnati1	36	36.0	36t	1	0	0	0.0	0	0
12/29 Detroit*2	31	15.5	19	0	0	0	0.0	0	0
Totals GP/GS: 16/326	434	16.7	38t	3	0	0	0.0	0	0

2014No	Yards	Avg.	Long	TD	Att.	Yards	Avg.	Long	TD
9/7@ St. Louis2	25	12.5	15	0	0	0	0.0	0	0
9/141 New England1	12	12.0	12	0	1	-5	-5.0	-5	0
9/21 @ New Orleans* 0	0	0.0	0	0	0	0	0.0	0	0
9/288	132	16.5	52	0	0	0	0.0	0	0
10/2 @ Green Bay3	27	9.0	18	0	0	0	0.0	0	0
10/124	17	4.3	6	0	1	21	21.0	21	0
10/19 @ Buffalo*4	60	15.0	28	0	0	0	0.0	0	0
10/26 @ Tampa Bay 2	13	6.5	17	0	0	0	0.0	0	0
11/2 Washington	29	14.5	21	0	0	0	0.0	0	0
11/16 @ Chicago 0	0	0.0	0	0	0	0	0.0	0	0
11/23 Green Bay 0	0	0.0	0	0	0	0	0.0	0	0
·				0	1	5		5	0
11/30 Carolina	40	20.0	35				5.0		
12/7 New York Jets4	123	30.8	87t	1	1	23	23.0	23	0
12/14 @ Detroit4	49	12.3	16	0	0	0	0.0	0	0
12/21 @ Miami	38	12.7	20	1	1	27	27.0	0	0
12/283	23	7.7	11	0	0	0	0.0	0	0
Totals GP/GS: 16/7 42	2 588	14.0	87t	2	5	71	8.0	27	0
2015No.	Yards	Avg.	Long	TD	Att.	Yards	Avg.	Long	TD
9/14 @ San Francisco* 1	27	27.0	27	0	0	0	0.0	0	0
9/20 Detroit	17	17.0	17	0	1	29	29.0	29	0
9/27 San Diego	28	9.3	17	0	0	0	0.0	0	0
10/4 at Denver 0	0	0.0	0	0	0	0	0.0	0	0
10/18 Kansas City*2	69	34.5	52	0	0	0	0.0	0	0
10/25 @ Detroit*3	31	10.3	16	0	0	0	0.0	0	0
11/1 @ Chicago	8	8.0	8	0	0	0	0.0	0	0
11/81	12	12.0	12	0	0	0	0.0	0	0
11/15 @ Oakland	2		2	0	0	0	0.0	0	0
	50	2.0		0	0				0
11/22 Green Bay 4		12.5	18	0	0	0	0.0	0	U
11/29 @ Atlanta	13	6.5	8	0	0	0.0	0	0	0
12/6 Seattle	24	12.0	17			0	0.0	0	0
12/10 @ Arizona5	51	10.2	22	0	0	0	0.0	0	0
12/20 Chicago*	32	10.7	15	0	0	0	0.0	0	0
12/27 NY Giants*3	57	19.0	2	0	0	0	0.0	0	0
1/3/16 @ Green Bay3	21	10.5	11	0	0	0	0.0	0	0
Totals GP/GS: 16/3 34	442	13.0	52	0	1	29	29.0	29	0
PLAYOFFS									
1/10/16 Seattle	9	9.0	9	0	0	0	0.0	0	0
2016No.	Yards	Avg.	Long	TD	Att.	Yards	Avg.	Long	TD
9/11 @ Tennessee	INACTIVE	_	•						
9/18 vs. Green Bay	INACTIVE								
9/25 @ Carolina 0	0	0.0	0	0	0	0	0.0	0	0
10/3 vs. NY Giants									
10/9 vs. Houston 4	32	8.0	11	0	0	0	0.0	0	0
10/23 @ Philadelphia									
10/31 @ Chicago									
11/6vs. Detroit									
11/13 @ Washington									
11/20vs. Arizona									
11/24 @ Detroit									
12/1 vs. Dallas									
12/11 @ Jacksonville									
12/18 vs. Indianapolis									
12/24 @ Green Bay									
1/1/17 vs. Chicago									
Totals GP/GS: 2/04	32	8.0	11	0	0	0	0.0	0	0
	32	0.0					0.0		



# LAST WEEK'S PLAY-BY-PLAY

# **National Football League Game Summary**

NFL Copyright © 2016 by The National Football League. All rights reserved. This summary and play-by-play is for the express purpose of assisting media in their coverage of the game; any other use of this material is prohibited without the written permission of the National Football League.

Updated: 10/24/2016

Date: Sunday, 10/23/2016 Minnesota Vikings at Philadelphia Eagles Start Time: 1:02 PM EDT

at Lincoln Financial Field, Philadelphia, Pa.

Game Day Weather -

Game Weather: Clear

Temp: 62° F (16.7° C) Humidity: 46%, Wind: W 20 mph

Played Outdoor on Turf: Grass

Officials -

Referee: Hussey, John (35) Umpire: Michalek, Tony (115)
Line Judge: Marinucci, Ron (107) Side Judge: Baynes, Allen (56)

Head Linesman: Mackie, Wayne (106)

Field Judge: Coleman, James (95)

Back Judge: Ferguson, Keith (61) Replay Official: Wimmer, Mike ()

Lineups

		Minnesota Vikings					Philadelphia	Eagles		
	Offense			Defense			Offense			Defense
WR	19 A.Thielen	LE	96	B.Robison	WR	17	N.Agholor	DE	55	B.Graham
LT	68 T.Clemmings	DT	93	S.Stephen	LT	71	J.Peters	DT	91	F.Cox
LG	76 A.Boone	NT	98	L.Joseph	LG	76	A.Barbre	DT	94	B.Allen
С	61 J.Berger	RE	97	E.Griffen	С	62	J.Kelce	DE	98	C.Barwin
RG	63 B.Fusco	WLB	52	C.Greenway	RG	79	B.Brooks	OLB	53	N.Bradham
RT	78 J.Sirles	MLB	54	E.Kendricks	RT	72	H.Vaitai	MLB	58	J.Hicks
TE	82 K.Rudolph	SLB	55	A.Barr	TE	86	Z.Ertz	CB	33	R.Brooks
WR	14 S.Diggs	LCB	23	T.Newman	TE	87	B.Celek	CB	21	L.McKelvin
WR	84 C.Patterson	RCB	29	X.Rhodes	WR	81	J.Matthews	CB	22	N.Carroll
HB	44 M.Asiata	SS	34	A.Sendejo	RB	24	R.Mathews	S	23	R.McLeod
QB	8 S.Bradford	FS	22	H.Smith	QB	11	C.Wentz	S	27	M.Jenkins

# Substitutions — Substitutions –

K 3 B.Walsh, WR 12 C.Johnson, P 18 J.Locke, CB 20 M.Alexander, RB 21 J.McKinnon, CB 24 C.Munnerlyn, CB 26 T.Waynes, S 27 J.Kearse, RB 33 R.Hillman, CB 35 M.Sherels, S 41 A.Harris, LS 47 K.McDermott, FB 48 Z.Line, LB 51 E.Robinson, LB 57 A.Cole, LB 59 E.Lamur, G 67 Z.Kerin, T 72 J.Long, TE 85 R.Ellison, TE 89 D.Morgan, DT 92 Tom.Johnson, DE 94 J.Trattou, DE 99 D.Hunter

K 6 C.Sturgis, P 8 D.Jones, WR 13 J.Huff, WR 18 D.Green-Beckham, S 26 J.Watkins, RB 28 W.Smallwood, CB 31 J.Mills, RB 34 K.Barner, S 42 C.Maragos, RB 43 D.Sproles, LS 46 J.Dorenbos, TE 47 T.Burton, LB 50 S.Tulloch, DE 51 S.Means, LB 52 N.Goode, LB 54 K.Grugier-Hill, DE 56 B.Braman, C/G 61 S.Wisniewski, G/T 64 M.Tobin, DE 75 V.Curry, DE 90 M.Smith, LB 95 M.Kendricks, DT 97 D.Vaeao

— Did Not Play — Did Not Play —

QB 13 S.Hill

Not Active

QB 10 C.Daniel

WR 11 L.Treadwell, WR 17 J.Wright, LB 40 K.Brothers, C 62 N.Easton, G 64 W.Beavers, DT 73 S.Floyd, TE 83 M.Pruitt

Not Active

WR 16 B.Treggs, S 29 T.Brooks, CB 37 C.Smith, C/G 68 J.Andrews, G 69 D.Gordon, G 73 I.Seumalo, DT 96 B.Logan

\_ Field Goals (made ( ) & missed) \_

		(, , , , , , , , , , , , , , , , , , ,					
B.Walsh	(48)	C.Sturgis			(35) (21)		
		1	2	3	4	ОТ	Total
VISITOR:	Minnesota Vikings	0	3	0	7	0	10
HOME:	Philadelphia Eagles	0	11	7	3	0	21

Scoring Plays -

Qtr	Time	Play Description (Extra Point) (Drive Info)	Visitor	Home
2	9:01	B.Walsh 48 yd. Field Goal (12-50, 4:57)	3	0
2	8:48	J.Huff 98 yd. kickoff return (C.Wentz run) (0-0, 0:13)	3	8
2	0:07	C.Sturgis 35 yd. Field Goal (10-35, 2:35)	3	11
3	5:45	D.Green-Beckham 5 yd. pass from C.Wentz (C.Sturgis kick) (9-77, 5:51)	3	18
4	6:09	C.Sturgis 21 yd. Field Goal (9-47, 5:20)	3	21
4	0:34	C.Patterson 14 yd. pass from S.Bradford (B.Walsh kick) (11-56, 3:56)	10	21
	2 2 2 3 4	2 9:01 2 8:48 2 0:07 3 5:45 4 6:09	<ul> <li>9:01 B.Walsh 48 yd. Field Goal (12-50, 4:57)</li> <li>8:48 J.Huff 98 yd. kickoff return (C.Wentz run) (0-0, 0:13)</li> <li>0:07 C.Sturgis 35 yd. Field Goal (10-35, 2:35)</li> <li>5:45 D.Green-Beckham 5 yd. pass from C.Wentz (C.Sturgis kick) (9-77, 5:51)</li> <li>6:09 C.Sturgis 21 yd. Field Goal (9-47, 5:20)</li> </ul>	2       9:01       B.Walsh 48 yd. Field Goal (12-50, 4:57)       3         2       8:48       J.Huff 98 yd. kickoff return (C.Wentz run) (0-0, 0:13)       3         2       0:07       C.Sturgis 35 yd. Field Goal (10-35, 2:35)       3         3       5:45       D.Green-Beckham 5 yd. pass from C.Wentz (C.Sturgis kick) (9-77, 5:51)       3         4       6:09       C.Sturgis 21 yd. Field Goal (9-47, 5:20)       3

Paid Attendance: 69,596 Time: 3:09

# **Final Individual Statistics**

	Min	nocot	a Viki		IIai .	IIIU	IVIU	uai	Ju	atiStic		adala	hia E	aloc			
RUSHING	MIIII	nesot	a VIKI ATT	YDS	AVG	LG	TD	RUSH	TNG		PIIII	adelp	IIIA E	YDS	AVG	LG	TD
M.Asiata			12	55	4.6	29	0	R.Math					14	56	4.0	20	
J.McKinnon			11	43	3.9	9	0	D.Sprc					3	26	8.7	17	0
Z.Line			2	2	1.0	2	0	W.Sma		d			4	13	3.3	4	0
S.Bradford			1	-1	-1.0	-1	0	C.Wen		-			5	6	1.2	6	0
R.Hillman			1	-6	-6.0	-6	0										
Total			27	93	3.4	29	0	Total					26	101	3.9	20	0
PASSING	ATT	СМР	YDS	SK/YD	TD L	G IN	RT	PASS	ING		ATT	СМР	YDS	SK/YD	TD L	.G IN	RT
S.Bradford	41	24	224	6/35	1 2	7 1	71.6	C.Wen	ıtz		28	16	138	0/0	1 2	27 2	52.4
Total	41	24	224	6/35	1 2	7 1	71.6	Total			28	16	138	0/0	1 :	27 2	52.4
PASS RECEIVING		TAR	REC	YDS	AVG	LG	TD			IVING		TAR	REC	YDS	AVG	LG	TD
C.Patterson		7	7	67	9.6	15	1	J.Huff				4	4	39	9.8	14	0
M.Asiata		8	6	25	4.2	7	0	J.Matt	hews			4	3	10	3.3	10	0
K.Rudolph		11	5	55	11.0	22	0	D.Sprc				3	2	23	11.5	19	0
A.Thielen		5	2	52	26.0	27	0	N.Agh	olor			6	2	10	5.0	6	0
S.Diggs		5	2	18	9.0	14	0	D.Gree	en-Bed	kham		4	2	8	4.0	5	1
J.McKinnon		1	1	5	5.0	5	0	R.Math	news			1	1	27	27.0	27	0
R.Hillman		1	1	2	2.0	2	0	Z.Ertz				3	1	14	14.0	14	0
C.Johnson		1	0	0	0.0	0	0	B.Cele	k			2	1	7	7.0	7	0
								T.Burt	on			1	0	0	0.0	0	0
Total		39	24	224	9.3	27	1	Total				28	16	138	8.6	27	1
INTERCEPTIONS			NO	YDS	AVG	LG	TD			TIONS			NO	YDS	AVG	LG	TD
A.Sendejo			1	16	16.0	16	0	R.McL	eod				1	0	0.0	0	0
X.Rhodes			1	0	0.0	0	0	<b>.</b>							0.0	0	0
Total			2	16	8.0	16	0	Total					1	0	0.0	0	0
PUNTING	NO	YDS	AVG	NET		IN20	LG	PUNT			NO	YDS	AVG	NET	ТВ	IN20	LG
J.Locke	4	181	45.3	45.3	0	2	50	D.Jone	es		4	202	50.5	43.3	1	1	60
Total	4	181	45.3	45.3	0	2	50	Total			4	202	50.5	43.3	1	1	60
PUNT RETURNS		NO	YDS	AVG	FC	LG	TD	PUNT		JRNS		NO	YDS	AVG	FC	LG	TD
M.Sherels		2	9	4.5	1	9	0	D.Sprc				0	0	0.0	1	0	0
[TOUCHBACK]		1	0	0.0	0	0	0	[DOW	NED]			3	0	0.0	0	0	0
Total		2	9	4.5	1	9	0	Total				0	0	0.0	1	0	0
KICKOFF RETURNS		NO	YDS	AVG	FC	LG	TD			ETURNS		NO	YDS	AVG	FC	LG	TD
[TOUCHBACK]		5	0	0.0	0	0	0	J.Huff				1	98	98.0	0	98	1
								_		UNDS]		1	0	0.0	0	0	0
<b>-</b>			•			•		[TOUC	CHBAC	KJ		1	0	0.0	0	0	0
Total		0	0	0.0	0	0	0	Total				1	98	98.0	0	98	1
Minnesota Vil FUMBLES	kings			FUM	LOST	OV	VN-REC	YDS	TD	FORCED	OPP	-REC	YDS	TD	OUT-	BDS	
S.Bradford				4	. 2		1	0	0	0		0	0	0		0	
M.Sherels				1			0		0	0		0	0	0		0	
A.Boone				0			1		0	0		0	0	0		0	
X.Rhodes				0			0		0	1		0	0	0		0	
A.Barr				0			0		0	0		1	0	0		0	
H.Smith				0			0		0	0		1	0	0		0	
Total				5			2		0	1		2	0	0		0	
	Englos			3	, ,		۷	U	U	1		۷	U	U		U	
Philadelphia I FUMBLES	cagies	•		FUM	LOST	OV	VN-REC	YDS	TD	FORCED	OPP	-REC	YDS	TD	OUT-	BDS	
C.Wentz				3	1		1	-22	0	0		0	0	0		0	
R.Mathews				1			0		0	0		0	0	0		0	
D.Sproles				0			1		0	0		0	0	0		0	

# **Final Individual Statistics**

C.Barwin	0	0	0	0	0	1	0	0	0	0
B.Graham	0	0	0	0	0	1	0	0	0	0
R.McLeod	0	0	0	0	0	1	0	0	0	0
S.Means	0	0	0	0	0	1	0	0	0	0
B.Allen	0	0	0	0	0	0	1	10	0	0
T.Burton	0	0	0	0	0	0	1	0	0	0
M.Jenkins	0	0	0	0	0	0	1	0	0	0
Total	4	2	2	-22	0	4	3	10	0	0

# **Final Team Statistics**

	Visitor Vikings	Home
TOTAL FIRST DOWNS	Vikings 18	Eagles 15
By Rushing	5	5
By Passing	11	9
By Penalty	2	1
THIRD DOWN EFFICIENCY	9-19-47%	4-11-36%
FOURTH DOWN EFFICIENCY	1-3-33%	1-1-100%
TOTAL NET YARDS	282	239
Total Offensive Plays (inc. times thrown passing)	74	54
Average gain per offensive play	3.8	4.4
NET YARDS RUSHING	93	101
Total Rushing Plays	27	26
Average gain per rushing play	3.4	3.9
Tackles for a loss-number and yards	2-10	1-3
NET YARDS PASSING	189	138
Times thrown - yards lost attempting to pass	6-35	0-0
Gross yards passing	224	138
PASS ATTEMPTS-COMPLETIONS-HAD INTERCEPTED	41-24-1	28-16-2
Avg gain per pass play (inc.# thrown passing)	4.0	4.9
KICKOFFS Number-In End Zone-Touchbacks	3-1-1	5-5-5
PUNTS Number and Average	4-45.3	4-50.5
Had Blocked	0	0
FGs - PATs Had Blocked	0-0	0-0
Net Punting Average	45.3	43.3
TOTAL RETURN YARDAGE (Not Including Kickoffs)	25	0
No. and Yards Punt Returns	2-9	0-0
No. and Yards Kickoff Returns	0-0	1-98
No. and Yards Interception Returns	2-16	1-0
PENALTIES Number and Yards	7-56	7-53
FUMBLES Number and Lost	5-3	4-2
TOUCHDOWNS	1	2
Rushing	0	0
Passing	1	1
Kickoff Returns	0	1
EXTRA POINTS Made-Attempts	1-1	2-2
Kicking Made-Attempts	1-1	1-1
Rushing Made-Attempts	0-0	1-1
FIELD GOALS Made-Attempts	1-1	2-2
RED ZONE EFFICIENCY	1-4-25%	1-3-33%
GOAL TO GO EFFICIENCY	1-2-50%	1-1-100%
SAFETIES	0	0
FINAL SCORE	10	21
TIME OF POSSESSION	32:08	27:52

# **Ball Possession And Drive Chart**

# **Minnesota Vikings**

#	Time Recd	Time Lost		How Ball Obtained	Drive Began	# Play	Yds Gain	Yds Pen	Net Yds	1st Down	Last Scrm	How Given Up
1	13:04	10:27	2:37	Punt	MIN 19	6	15	5	20	1	MIN 39	Punt
2	9:32	8:17	1:15	Interception	PHI 2	3	1	-5	-4	0	* PHI 6	Interception
3	6:49	6:44	0:05	Fumble	PHI 17	1	-7	0	-7	0	* PHI 17	Fumble
4	5:21	2:55		Interception	MIN 39	6	16	0	16	1	PHI 45	Punt
5	13:58	9:01		Punt	MIN 20	12	50	0	50	3	PHI 30	Field Goal
6	8:48	7:12	1:36	Kickoff	MIN 25	3	1	0	1	0	MIN 26	Punt
7	5:40	2:42	2:58	Punt	MIN 24	8	38	0	38	2	PHI 31	Fumble
8	0:07	0:00	0:07	Kickoff	MIN 25	1	-1	0	-1	0	MIN 25	End of Half
9	15:00	11:36	3:24	Kickoff	MIN 25	5	2	0	2	1	MIN 27	Punt
10	5:45	13:21	7:24	Kickoff	MIN 25	14	69	0	69	4	* PHI 6	Downs
11	6:09	4:46	1:23	Kickoff	MIN 25	5	17	5	22	2	MIN 47	Downs
12	4:30	0:34	3:56	Fumble	MIN 44	11	81	-25	56	4	* PHI 14	Touchdown

(452) Average MIN 38

# **Philadelphia Eagles**

#	Time Recd	Time Lost		How Ball Obtained	Drive Began	# Play	Yds Gain	Yds Pen	Net Yds	1st Down	Last Scrm	How Given Up
1	15:00	13:04	1:56	Kickoff	PHI 25	3	10	-5	5	0	PHI 30	Punt
2	10:27	9:32	0:55	Punt	PHI 11	2	6	-8	-2	0	PHI 9	Interception
3	8:17	6:49	1:28	Interception	PHI 20	3	-3	0	-3	1	PHI 39	Fumble
4	6:44	5:21	1:23	Fumble	PHI 39	3	-1	0	-1	0	PHI 38	Interception
5	2:55	13:58	3:57	Punt	PHI 2	9	42	0	42	4	PHI 44	Punt
6	9:01	8:48	0:13	Kickoff		0	0	0	0	0		Touchdown
7	7:12	5:40	1:32	Punt	PHI 36	3	-4	0	-4	0	PHI 32	Punt
8	2:42	0:07	2:35	Fumble	PHI 48	10	35	0	35	2	* MIN 17	Field Goal
9	11:36	5:45	5:51	Punt	PHI 23	9	82	-5	77	5	* MIN 5	Touchdown
10	13:21	11:29	1:52	Downs	PHI 6	3	3	0	3	0	PHI 9	Punt
11	11:29	6:09	5:20	Fumble	MIN 49	9	47	0	47	3	* MIN 2	Field Goal
12	4:46	4:30	0:16	Downs	MIN 47	1	1	0	1	0	MIN 47	Fumble
13	0:34	0:00	0:34	Kickoff	PHI 36	1	-1	0	-1	0	PHI 36	End of Game

(350) Average PHI 29

<sup>\*</sup> inside opponent's 20

Time of	Possession by Quarter	1st	2nd	3rd	4th	ОТ	Total
Visitor	Minnesota Vikings	6:23	9:38	9:09	6:58		32:08
Home	Philadelphia Eagles	8:37	5:22	5:51	8:02		27:52

Vikings: 5 - MIN 25

Eagles: 2 - PHI 30

Kickoff Drive No.-Start Average

# **Final Defensive Statistics**

Minnesota Vikings			R	egular	Defens	ive P	lays					S	pecial '	Team	ıs			Misc		
	TKL	AST	СОМВ	SK	/ YDS	TFL	Q	IN	PD	FF	FR	TKL	AST	FF	FR	BL	TKL	AST	FF	FR
E.Kendricks	8	1	9	0	0	0	0	0	0	0	0	0	0	0	0	0	0	0	0	0
H.Smith	6	0	6	0	0	0	0	0	0	0	1	0	0	0	0	0	0	0	0	0
A.Barr	4	1	5	0	0	0	) 1	0	0	0	1	0	0	0	0	0	0	0	0	0
X.Rhodes	4	0	4	0	0	1	. 0	1	1	1	0	0	0	0	0	0	0	0	0	0
D.Hunter	3	0	3	0	0	0	0	0	0	0	0	0	0	0	0	0	0	0	0	0
J.Kearse	2	0	2	0	0	0	0	0	0	0	0	0	0	0	0	0	0	0	0	0
C.Greenway	2	0	2	0	0	0	0	0	0	0	0	0	0	0	0	0	0	0	0	0
B.Robison	2	0	2	0	0	1	. 0	0	0	0	0	0	0	0	0	0	0	0	0	0
T.Newman	1	0	1	0	0	0	0	0	0	0	0	0	0	0	0	0	0	0	0	0
T.Waynes	1	0	1	0	0	0	0	0	0	0	0	0	0	0	0	0	0	0	0	0
S.Stephen	1	0	1	0	0	0	0	0	0	0	0	0	0	0	0	0	0	0	0	0
C.Munnerlyn	1	0	1	0	0	0	0	0	0	0	0	0	0	0	0	0	0	0	0	0
E.Griffen	1	0	1	0	0	0	0	0	0	0	0	0	0	0	0	0	0	0	0	0
L.Joseph	1	0	1	0	0	0	0	0	0	0	0	0	0	0	0	0	0	0	0	0
Tom.Johnson	0	0	0	0	0	0	) 1	0	0	0	0	0	0	0	0	0	0	0	0	0
A.Sendejo	0	0	0	0	0	0	0	1	1	0	0	0	0	0	0	0	0	0	0	0
A.Cole	0	0	0	0	0	0	0	0	0	0	0	1	0	0	0	0	0	0	0	0
A.Thielen	0	0	0	0	0	0	0	0	0	0	0	0	0	0	0	0	1	0	0	0
K.Rudolph	0	0	0	0	0	0	0	0	0	0	0	0	0	0	0	0	1	0	0	0
J.Long	0	0	0	0	0	0	0	0	0	0	0	0	0	0	0	0	1	0	0	0
S.Bradford	0	0	0	0	0	0	0	0	0	0	0	0	0	0	0	0	0	0	0	1
A.Boone	0	0	0	0	0	0	0	0	0	0	0	0	0	0	0	0	0	0	0	1
Total	37	2	39	0	0	2	2	2	2	1	2	1	0	0	0	0	3	0	0	2

TKL = Tackle AST = Assist COMB = Combined QH=QB Hit IN = Interception PD = Pass Defense FF = Forced Fumble FR = Fumble Recovery

Philadelphia Eagles			R	egular	Defens	ive Pla	ays					S	pecial '	Team	ıs			Misc		
	TKL	AST	СОМВ	SK	/ YDS	TFL	QН	IN	PD	FF	FR	TKL	AST	FF	FR	BL	TKL	AST	FF	FR
J.Hicks	8	3	11	1	3	3	2	0	2	0	0	0	0	0	0	0	0	0	0	0
R.McLeod	7	0	7	1	7	0	0	1	1	1	0	0	0	0	0	0	0	0	0	0
N.Bradham	6	1	7	1	9	1	2	0	1	0	0	0	0	0	0	0	0	0	0	0
N.Carroll	4	1	5	0	0	0	0	0	2	0	0	0	0	0	0	0	0	0	0	0
J.Mills	4	0	4	0	0	0	0	0	1	0	0	0	0	0	0	0	0	0	0	0
M.Jenkins	4	0	4	0	0	0	0	0	0	0	1	0	0	0	0	0	0	0	0	0
C.Barwin	3	1	4	1	7	0	0	0	0	1	0	0	0	0	0	0	0	0	0	0
M.Kendricks	3	0	3	0	0	0	2	0	0	0	0	0	0	0	0	0	0	0	0	0
B.Graham	2	1	3	1	4	0	5	0	0	1	0	0	0	0	0	0	0	0	0	0
B.Allen	2	1	3	0	0	0	1	0	0	0	1	0	0	0	0	0	0	0	0	0
J.Watkins	2	0	2	0	0	0	0	0	1	0	0	0	0	0	0	0	0	0	0	0
L.McKelvin	2	0	2	0	0	0	0	0	1	0	0	0	0	0	0	0	0	0	0	0
M.Smith	2	0	2	0	0	1	0	0	0	0	0	0	0	0	0	0	0	0	0	0
F.Cox	2	0	2	0	0	1	0	0	0	0	0	0	0	0	0	0	0	0	0	0
S.Means	1	0	1	1	5	0	0	0	0	1	0	0	0	0	0	0	0	0	0	0
D.Vaeao	1	0	1	0	0	0	0	0	0	0	0	0	0	0	0	0	0	0	0	0
V.Curry	0	0	0	0	0	0	1	0	0	0	0	0	0	0	0	0	0	0	0	0
T.Burton	0	0	0	0	0	0	0	0	0	0	0	1	0	0	1	0	0	0	0	0
N.Agholor	0	0	0	0	0	0	0	0	0	0	0	0	0	0	0	0	2	0	0	0
C.Wentz	0	0	0	0	0	0	0	0	0	0	0	0	0	0	0	0	1	1	0	1
A.Barbre	0	0	0	0	0	0	0	0	0	0	0	0	0	0	0	0	0	1	0	0
D.Sproles	0	0	0	0	0	0	0	0	0	0	0	0	0	0	0	0	0	0	0	1
Total	53	8	61	6	35	6	13	1	9	4	2	1	0	0	1	0	3	2	0	2

# **First Half Summary**

PERIOD SCORES

21

10

93

9.3

Total

TIME OF POSSESSION

		Scoring Flays	
		————— Scoring Plays —	
Eagles	0 11 = 11	Eagles	13:59
Vikings	0 3 = 3	Vikings	16:01

			oconing i layo		
Team	Qtr	Time	Play Description (Extra Point) (Drive Info)	Visitor	Home
Vikings	2	9:01	B.Walsh 48 yd. Field Goal (12-50, 4:57)	3	0
Eagles	2	8:48	J.Huff 98 yd. kickoff return (C.Wentz run) (0-0, 0:13)	3	8
Eagles	2	0:07	C.Sturgis 35 yd. Field Goal (10-35, 2:35)	3	11

	Minnesota Vikings	Philadelphia Eagles
TOTAL FIRST DOWNS	7	7
First Downs Rushing-Passing-by Penalty	2 - 4 - 1	3 - 4 - 0
THIRD DOWN EFFICIENCY	5-11-45%	2-7-29%
TOTAL NET YARDS	113	107
Total Offensive Plays	39	32
NET YARDS RUSHING	34	54
NET YARDS PASSING	79	53
Gross Yards Passing	93	53
Times thrown-yards lost attempting to pass	2-14	0-0
Pass Attempts-Completions-Had Intercepted	22 - 10 - 1	20 - 9 - 2
Punts-Number and Average	3 - 43.7	3 - 53.3
Penalties-Number and Yards	4 - 26	4 - 23
Fumbles-Number and Lost	2 - 2	1 - 1
Red Zone Efficiency	0-2-0%	0-1-0%
Average Drive Start	MIN 42	PHI 26

	Mi	innesot	a Vikir	ngs				Philadelphia Eagles										
RUSHING			ATT	YDS	AV	G	LG	TD	RUSHING			ATT	YDS	AVO	3	LG	TD	
M.Asiata			8	20	2.	5	7	0	R.Mathews			9	45	5.0	0	20	0	
J.McKinnon			4	19	4.	8	9	0	C.Wentz			2	6	3.	0	6	0	
Z.Line			1	2	2.	0	2	0	W.Smallwood			1	3	3.	0	3	0	
S.Bradford			1	-1	-1.	0	-1	0										
R.Hillman			1	-6	-6.	0	-6	0										
Total			15	34	2.	3	9	0	Total			12	54	4.	5	20	0	
PASSING	ATT	СМР	YDS	SK/YD	TD	LG	IN	RT	PASSING	ATT	СМР	YDS	SK/YD	TD	LG	IN	RT	
S.Bradford	22	10	93	2/14	0	27	1	38.6	C.Wentz	20	9	53	0/0	0	14	2	12.5	
Total	22	10	93	2/14	0	27	1	38.6	Total	20	9	53	0/0	0	14	2	12.5	
PASS RECEIVING		TAR	REC	YDS	AV	G	LG	TD	PASS RECEIVING		TAR	REC	YDS	AVO	G	LG	TD	
K.Rudolph		7	3	37	12.	3	22	0	J.Huff		2	2	14	7.	0	12	0	
C.Patterson		2	2	15	7.	.5	8	0	N.Agholor		5	2	10	5.	0	6	0	
A.Thielen		3	1	27	27.	0	27	0	J.Matthews		3	2	5	2.	5	10	0	
J.McKinnon		1	1	5	5.	0	5	0	Z.Ertz		3	1	14	14.	0	14	0	
S.Diggs		4	1	4	4.	0	4	0	B.Celek		2	1	7	7.	0	7	0	
M.Asiata		2	1	3	3.	0	3	0	D.Green-Beckham		3	1	3	3.	0	3	0	
R.Hillman		1	1	2	2.	0	2	0	T.Burton		1	0	0	0.0	0	0	0	
C.Johnson		1	0	0	0.	0	0	0	D.Sproles		1	0	0	0.0	0	0	0	

Minnesota Vikings		Regular Defensive Plays									Special Teams								Misc			
	TKL	AST	СОМВ	SK	/ YDS	TFL	Q	IN	PD	FF	FR	TKL	AST	FF	FR	BL	TKL	AST	FF	FR		
E.Kendricks	4	0	4	0	0	0	0	0	0	0	0	0	0	0	0	0	0	0	0	0		
X.Rhodes	3	0	3	0	0	1	0	1	1	0	0	0	0	0	0	0	0	0	0	0		
H.Smith	3	0	3	0	0	0	0	0	0	0	0	0	0	0	0	0	0	0	0	0		
B.Robison	2	0	2	0	0	1	0	0	0	0	0	0	0	0	0	0	0	0	0	0		
Total	12	0	12	0	0	2	0	1	1	0	0	0	0	0	0	0	0	0	0	0		

0

Total

9

53

5.9

14

0

20

27

# **First Half Summary**

Philadelphia Eagles		Regular Defensive Plays										S	Misc							
	TKL	AST	СОМВ	SK	/ YDS	TFL	QН	IN	PD	FF	FR	TKL	AST	FF	FR	BL	TKL	AST	FF	FR
C.Barwin	3	1	4	1	7	0	0	0	0	1	0	0	0	0	0	0	0	0	0	0
J.Hicks	2	2	4	0	0	1	0	0	0	0	0	0	0	0	0	0	0	0	0	0
M.Kendricks	3	0	3	0	0	0	2	0	0	0	0	0	0	0	0	0	0	0	0	0
N.Carroll	2	0	2	0	0	0	0	0	1	0	0	0	0	0	0	0	0	0	0	0
Total	10	3	13	1	7	1	2	0	1	1	0	0	0	0	0	0	0	0	0	0

First Quarter Play By Play 10/23/2016

MIN wins the coin toss and elects to defer. PHI elects to Receive, and MIN elects to defend the north goal.

B.Walsh kicks 65 yards from MIN 35 to end zone, Touchback.

DI 11 1 1 1 1 1 1 1 1 1 1 1 1 1 1 1 1 1	T 1 4	15.00
Philadelphia	Eagles at	15:00

1-10-PHI 25	(15:00) (Shotgun) C.Wentz pass short right to N.Agholor to PHI 29 for 4 yards (T.Newman).
2-6-PHI 29	(14:26) PENALTY on PHI-H.Vaitai, False Start, 5 yards, enforced at PHI 29 - No Play.
2-11-PHI 24	(14:05) R.Mathews left end to PHI 30 for 6 yards (E.Kendricks).
3-5-PHI 30	(13:22) (Shotgun) C.Wentz pass incomplete short left to D.Green-Beckham.
4-5-PHI 30	(13:18) D.Jones punts 60 yards to MIN 10, Center-J.Dorenbos. M.Sherels to MIN 19 for 9 yards (T.Burton).

# Minnesota Vikings at 13:04

1-10-MIN 19

2-7-MIN 22	(12:40) (Shotgun) S.Bradford pass short left to M.Asiata to MIN 25 for 3 yards (R.McLeod).	
3-4-MIN 25	(12:02) (Shotgun) S.Bradford pass incomplete short right to M.Asiata.	
4-4-MIN 25	(11:58) J.Locke punts 60 yards to PHI 15, Center-K.McDermott. D.Sproles to PHI 15 for no gain (M.Sherels).	
	PENALTY on PHI-K.Grugier-Hill, Running Into the Kicker, 5 yards, enforced at MIN 25 - No Play.	X1
1-10-MIN 30	(11:49) (Shotgun) J.McKinnon up the middle to MIN 31 for 1 yard (M.Kendricks).	

(13:04) M.Asiata left tackle to MIN 22 for 3 yards (B.Allen).

2-9-MIN 31 (11:24) (No Huddle, Shotgun) S.Bradford pass incomplete deep left to C.Johnson (N.Carroll) [B.Graham].

3-9-MIN 31 (11:19) (Shotgun) S.Bradford pass short middle to K.Rudolph to MIN 39 for 8 yards (J.Hicks).

4-1-MIN 39 (10:34) J.Locke punts 50 yards to PHI 11, Center-K.McDermott, fair catch by D.Sproles.

# Philadelphia Eagles at 10:27

2-4-PHI 17 (9:46) C.Wentz pass incomplete short right to B.Celek [S.Stephen].

PENALTY on PHI-A.Barbre, Offensive Holding, 8 yards, enforced at PHI 17 - No Play.

2-12-PHI 9 (9:41) (Shotgun) C.Wentz pass short right intended for B.Celek INTERCEPTED by A.Sendejo at PHI 18. A.Sendejo to PHI 2 for 16 yards

(C.Wentz; A.Barbre).

# Minnesota Vikings at 9:32

1-2-PHI 2 (9:32) M.Asiata up the middle to PHI 1 for 1 yard (N.Bradham).

2-1-PHI 1 (8:52) PENALTY on MIN-R.Ellison, False Start, 5 yards, enforced at PHI 1 - No Play.

2-6-PHI 6 (8:27) (Shotgun) S.Bradford pass incomplete short right to S.Diggs.

3-6-PHI 6 (8:22) (Shotgun) S.Bradford pass short middle intended for A.Thielen INTERCEPTED by R.McLeod [B.Graham] at PHI -8. Touchback

(A.Thielen).

# Philadelphia Eagles at 8:17

1-10-PHI 20 (8:17) (Shotgun) C.Wentz pass short right to B.Celek to PHI 27 for 7 yards (J.Kearse).

2-3-PHI 27 (7:33) (Shotgun) C. Wentz pass short left to J. Huff pushed ob at PHI 39 for 12 yards (X. Rhodes).

1-10-PHI 39 (7:00) C.Wentz FUMBLES (Aborted) at PHI 34, RECOVERED by MIN-A.Barr at PHI 17. A.Barr to PHI 17 for no gain (C.Wentz).

# Minnesota Vikings at 6:49

1-10-PHI 17 (6:49) S.Bradford sacked at PHI 25 for -8 yards (C.Barwin). FUMBLES (C.Barwin) [V.Curry], RECOVERED by PHI-M.Jenkins at PHI 24.

M.Jenkins for 76 yards, TOUCHDOWN.

The Replay Official reviewed the runner was not down by contact ruling, and the play was REVERSED.

S.Bradford sacked at PHI 25 for -8 yards (C.Barwin). FUMBLES (C.Barwin) [V.Curry], RECOVERED by PHI-M.Jenkins at PHI 24. M.Jenkins

P1

R2

to PHI 24 for no gain (K.Rudolph).

PENALTY on MIN-J.Long, Face Mask (15 Yards), 15 yards, enforced at PHI 24.

# Philadelphia Eagles at 6:44

1-10-PHI 39	(6:44) R.Mathews left end pushed ob at PHI 36 for -3 yards (X.Rhodes).

2-13-PHI 36 (6:13) C. Wentz pass short right to J. Huff to PHI 38 for 2 yards (H. Smith).

(5:28) (Shotgun) C.Wentz pass deep middle intended for N.Agholor INTERCEPTED by X.Rhodes at MIN 39. X.Rhodes to MIN 39 for no gain 3-11-PHI 38 (N.Agholor).

# Minnesota Vikings at 5:21

1-10-MIN 39	(5:21) Direct snap to J.McKinnon.	J.McKinnon up the middle to MIN 47 for 8 yards (M.Kendricks).
-------------	-----------------------------------	---

2-2-MIN 47 (4:59) (No Huddle) J.McKinnon up the middle to MIN 48 for 1 yard (M.Jenkins).

3-1-MIN 48 (4:27) Z.Line up the middle to 50 for 2 yards (D.Vaeao).

1-10-50 (3:48) (Shotgun) S.Bradford pass incomplete short right to K.Rudolph.

2-10-50 (3:42) (Shotgun) S.Bradford pass incomplete deep right to S.Diggs (J.Mills) [M.Kendricks].

3-10-50 (3:36) (Shotgun) S.Bradford pass short left to J.McKinnon to PHI 45 for 5 yards (J.Hicks; B.Graham). PHI-R.Brooks was injured during the play.

4-5-PHI 45 (3:06) J.Locke punts 43 yards to PHI 2, Center-K.McDermott, downed by MIN-M.Sherels.

# Philadelphia Eagles at 2:55

1-10-PHI 2

1-5-PHI 7	(2:55) R.Mathews up the middle to PHI 13 for 6 yards (D.Hunter).	R2
<u>1-10-PHI 13</u>	(2:16) C.Wentz pass short right to J.Matthews to PHI 23 for 10 yards (T.Waynes).	P3
1-10-PHI 23	(1:40) (Shotgun) C.Wentz pass short right to D.Green-Beckham to PHI 26 for 3 yards (E.Kendricks).	
2-7-PHI 26	(1:00) W.Smallwood right guard to PHI 29 for 3 yards (C.Greenway).	
3-4-PHI 29	(:16) (Shotgun) C.Wentz pass short left to N.Agholor to PHI 35 for 6 yards (X.Rhodes).	P4

END OF QUARTER		Time			owns		<b>Efficiencies</b>		
	Score	Poss	R	P	X	T	3 Down	4 Down	
Minnesota Vikings	0	6:23	1	0	1	2	1/5	0/0	
Philadelphia Eagles	0	8:37	1	3	0	4	1/3	0/0	

(2:55) PENALTY on MIN-Tom. Johnson, Encroachment, 5 yards, enforced at PHI 2 - No Play.

**Second Quarter Play By Play** 10/23/2016

Philadel	nhia	Fagles	continued	1
I IIIIauci	uma	Lagics	Communec	

	madelpina Bagies e		
	<u>1-10-PHI 35</u>	(15:00) (Shotgun) C.Wentz pass short middle to Z.Ertz to PHI 49 for 14 yards (H.Smith).	P5
	<u>1-10-PHI 49</u>	(14:22) C.Wentz pass incomplete short left to Z.Ertz.	
	2-10-PHI 49	(14:18) (Shotgun) PENALTY on PHI-J.Kelce, False Start, 5 yards, enforced at PHI 49 - No Play.	
	2-15-PHI 44	(14:18) (Shotgun) C.Wentz pass incomplete short right to D.Sproles.	
		Timeout #1 by PHI at 14:13.	
	3-15-PHI 44	(14:13) (Shotgun) C.Wentz pass incomplete deep right to N.Agholor.	
	4-15-PHI 44	(14:05) D.Jones punts 56 yards to end zone, Center-J.Dorenbos, Touchback.	
N	linnesota Vikings a	t 13:58	
	1-10-MIN 20	(13:58) (Shotgun) J.McKinnon up the middle to MIN 29 for 9 yards (N.Carroll).	
	2-1-MIN 29	(13:31) (Shotgun) M.Asiata up the middle to MIN 36 for 7 yards (C.Barwin; J.Hicks).	R3
	<u>1-10-MIN 36</u>	(12:48) (Shotgun) M.Asiata right tackle to MIN 41 for 5 yards (C.Barwin).	
	2-5-MIN 41	(12:20) (Shotgun) M.Asiata right tackle to MIN 43 for 2 yards (N.Bradham; B.Allen).	
	3-3-MIN 43	(11:35) (Shotgun) S.Bradford pass short right to S.Diggs to MIN 47 for 4 yards (M.Kendricks).	P4
	<u>1-10-MIN 47</u>	(10:57) M.Asiata right end to MIN 48 for 1 yard (M.Smith).	
	2-9-MIN 48	(10:32) S.Bradford pass incomplete deep right to S.Diggs.	
	3-9-MIN 48	(10:29) (Shotgun) S.Bradford pass deep middle to K.Rudolph to PHI 30 for 22 yards (J.Watkins) [B.Graham].	P5
	<u>1-10-PHI 30</u>	(9:54) (Shotgun) M.Asiata right tackle to PHI 30 for no gain (M.Jenkins).	
	2-10-PHI 30	(9:12) (Shotgun) S.Bradford pass incomplete short left to A.Thielen.	

# MIN 3 PHI 0, 12 plays, 50 yards, 4:57 drive, 5:59 elapsed

# B.Walsh kicks 63 yards from MIN 35 to PHI 2. J.Huff for 98 yards, TOUCHDOWN.

# Philadelphia Eagles at 9:01

3-10-PHI 30

4-10-PHI 30

C.Sturgis extra point is GOOD, Center-J.Dorenbos, Holder-D.Jones.

PENALTY on MIN-H.Smith, Roughing the Kicker, 1 yard, enforced at MIN 2 - No Play.

(9:09) (Shotgun) S.Bradford pass incomplete short right to K.Rudolph [N.Bradham].

(9:05) B.Walsh 48 yard field goal is GOOD, Center-K.McDermott, Holder-J.Locke.

TWO-POINT CONVERSION ATTEMPT. C. Wentz rushes up the middle. ATTEMPT SUCCEEDS.

# MIN 3 PHI 8, 0 plays, 98 yards, 0:13 drive, 6:12 elapsed

C.Sturgis kicks 65 yards from PHI 35 to end zone, Touchback. PHI-C.Maragos was injured during the play. His return is Probable.

# Minnesota Vikings at 8:48

1-10-MIN 25	(8:48) R.Hillman left end to MIN 19 for -6 yards (J.Hicks).				
2-16-MIN 19	(8:06) (Shotgun) S.Bradford pass incomplete short right to K.Rudolph (L.McKelvin).				
3-16-MIN 19	(8:01) (Shotgun) S.Bradford pass short right to C.Patterson to MIN 26 for 7 yards (C.Barwin).				
4-9-MIN 26	(7:23) J.Locke punts 38 yards to PHI 36, Center-K.McDermott, downed by MIN-J.Trattou.				
Philadelphia Eagles at 7:12					
1-10-PHI 36	(7:12) R.Mathews left end to PHI 37 for 1 yard (S.Stephen).				
2-9-PHI 37	(6:30) C.Wentz pass incomplete short left to Z.Ertz.				
3-9-PHI 37	(6:24) (Shotgun) C.Wentz pass short right to J.Matthews to PHI 32 for -5 yards (B.Robison) [A.Barr].				
4-14-PHI 32	(5:46) D.Jones punts 44 yards to MIN 24, Center-J.Dorenbos, fair catch by M.Sherels.				
Minnesota Vikings a	t 5:40				
1-10-MIN 24	(5:40) (Shotgun) S.Bradford pass incomplete short middle to K.Rudolph (N.Bradham).				
2-10-MIN 24	(5:36) M.Asiata up the middle to MIN 25 for 1 yard (F.Cox).				
3-9-MIN 25	(4:56) (Shotgun) S.Bradford pass deep left to A.Thielen to PHI 48 for 27 yards (N.Carroll).				
	Penalty on PHI-N.Carroll, Illegal Use of Hands, declined.				
<u>1-10-PHI 48</u>	(4:41) (Shotgun) S.Bradford pass short right to C.Patterson to PHI 40 for 8 yards (B.Graham).				

2-2-PHI 40 (4:08) (Shotgun) S.Bradford pass incomplete short right.

3-2-PHI 40 (4:03) S.Bradford pass short right to K.Rudolph pushed ob at PHI 33 for 7 yards (J.Mills).

1-10-PHI 33 (3:28) (Shotgun) S.Bradford pass short right to R.Hillman to PHI 31 for 2 yards (J.Mills).

(2:51) (Shotgun) S.Bradford sacked at PHI 41 for -10 yards (R.McLeod). FUMBLES (R.McLeod) [M.Kendricks], RECOVERED by PHI-B.Allen 2-8-PHI 31 at PHI 38. B.Allen to PHI 48 for 10 yards (J.Long).

P6

P7

Philadelphia Eagles at 2:42

1-10-PHI 48	(2:42) R.Mathews up the middle to 50 for 2 yards (E.Kendricks).	
Two-Minute Warning		
2-8-50	(2:00) (Shotgun) R.Mathews left tackle to MIN 44 for 6 yards (B.Robison).	
3-2-MIN 44	(1:25) C.Wentz pass incomplete short left to T.Burton.	
	Timeout #2 by PHI at 01:21.	
4-2-MIN 44	(1:21) (Shotgun) C.Wentz left end to MIN 38 for 6 yards (A.Barr).	R6
<u>1-10-MIN 38</u>	(:55) (No Huddle, Shotgun) C.Wentz pass incomplete deep left to D.Green-Beckham [Tom.Johnson].	
2-10-MIN 38	(:49) (Shotgun) R.Mathews up the middle to MIN 37 for 1 yard (E.Kendricks).	
3-9-MIN 37	(:25) (No Huddle, Shotgun) R.Mathews left guard to MIN 17 for 20 yards (C.Munnerlyn).	R7
	Timeout #3 by PHI at 00:20.	
<u>1-10-MIN 17</u>	(:20) (Shotgun) C.Wentz pass incomplete deep right to N.Agholor.	
	Timeout #1 by MIN at 00:15.	
2-10-MIN 17	(:15) (Shotgun) C.Wentz pass incomplete deep left to J.Matthews.	
3-10-MIN 17	(:10) C.Sturgis 35 yard field goal is GOOD, Center-J.Dorenbos, Holder-D.Jones.	

MIN 3 PHI 11, 10 plays, 35 yards, 2:35 drive, 14:53 elapsed

C.Sturgis kicks 65 yards from PHI 35 to end zone, Touchback.

# Minnesota Vikings at 0:07

1-10-MIN 25 (:07) S.Bradford kneels to MIN 24 for -1 yards.

END OF QUARTER		F	irst D	owns		<b>Efficiencies</b>			
	Score	Poss	R	P	$\mathbf{X}$	T	3 Down	4 Down	
Minnesota Vikings	3	9:38	1	4	0	5	4/6	0/0	
Philadelphia Eagles	11	5:22	2	1	0	3	1/4	1/1	

Play By Play Third Quarter 10/23/2016

MIN elects to Receive, and PHI elects to defend the South goal.

C.Sturgis kicks 65 yards from PHI 35 to end zone, Touchback.

	1-10-MIN 25	(15:00) J.McKinnon left tackle to MIN 34 for 9 yards (R.McLeod).	
	2-1-MIN 34	(14:26) J.McKinnon left end to MIN 39 for 5 yards (R.McLeod).	R8
	<u>1-10-MIN 39</u>	(13:49) J.McKinnon up the middle to MIN 39 for no gain (J.Hicks).	
	2-10-MIN 39	(13:12) (Shotgun) S.Bradford sacked at MIN 36 for -3 yards (J.Hicks).	
	3-13-MIN 36	(12:28) (Shotgun) S.Bradford sacked at MIN 27 for -9 yards (N.Bradham).	
	4-22-MIN 27	(11:49) J.Locke punts 50 yards to PHI 23, Center-K.McDermott, downed by MIN-C.Patterson.	
P	hiladelphia Eagles a	at 11:36	
	1-10-PHI 23	(11:36) R.Mathews left end to PHI 30 for 7 yards (E.Kendricks; A.Barr).	
	2-3-PHI 30	(10:55) R.Mathews right end to PHI 33 for 3 yards (E.Kendricks).	R8
	<u>1-10-PHI 33</u>	(10:16) W.Smallwood up the middle to PHI 37 for 4 yards (E.Kendricks). PHI-B.Brooks was injured during the play. His return is Probable.	
	2-6-PHI 37	(9:43) W.Smallwood left tackle to PHI 40 for 3 yards (H.Smith).	
	3-3-PHI 40	(9:00) (Shotgun) C.Wentz pass incomplete short left to D.Green-Beckham.	
		PENALTY on MIN-T. Waynes, Defensive Pass Interference, 5 yards, enforced at PHI 40 - No Play.	X9
	<u>1-10-PHI 45</u>	(8:56) C. Wentz pass short left to R. Mathews ran ob at MIN 28 for 27 yards.	P10
		Penalty on MIN-L.Joseph, Illegal Use of Hands, declined.	
	<u>1-10-MIN 28</u>	(8:25) (Shotgun) C.Wentz to MIN 33 for -5 yards. FUMBLES, and recovers at MIN 36. C.Wentz pass short right to D.Sproles to MIN 9 for 19	P11
	<u>1-9-MIN 9</u>	yards (A.Barr). (7:39) (Shotgun) D.Sproles up the middle to MIN 5 for 4 yards (H.Smith).	
		PENALTY on PHI-A.Barbre, Offensive Holding, 10 yards, enforced at MIN 9 - No Play.	
	1-19-MIN 19	(7:13) (Shotgun) C.Wentz pass short left to J.Huff to MIN 5 for 14 yards (E.Kendricks).	
	2-5-MIN 5	(6:30) (Shotgun) C.Wentz FUMBLES (Aborted) at MIN 10, recovered by PHI-D.Sproles at MIN 9. D.Sproles to MIN 5 for 4 yards (A.Barr).	
	3-5-MIN 5	(5:49) (Shotgun) C.Wentz pass short right to D.Green-Beckham for 5 yards, TOUCHDOWN.	P12

# MIN 3 PHI 18, 9 plays, 77 yards, 1 penalty, 5:51 drive, 9:15 elapsed

C.Sturgis kicks 65 yards from PHI 35 to end zone, Touchback.

# Minnesota Vikings at 5:45

1-10-MIN 25	(5:45) (Shotgun) S.Bradford pass incomplete short left to A.Thielen (N.Carroll).	
2-10-MIN 25	(5:41) (Shotgun) S.Bradford pass short left to K.Rudolph to MIN 33 for 8 yards (N.Carroll).	
3-2-MIN 33	(5:13) (Shotgun) M.Asiata up the middle to MIN 36 for 3 yards (J.Hicks).	R9
<u>1-10-MIN 36</u>	(4:33) S.Bradford pass incomplete right (J.Hicks) [J.Hicks].	
	Timeout #1 by MIN at 04:26.	
2-10-MIN 36	(4:26) (Shotgun) J.McKinnon up the middle to MIN 32 for -4 yards (F.Cox).	
3-14-MIN 32	(3:44) (Shotgun) M.Asiata right tackle pushed ob at PHI 39 for 29 yards (N.Carroll).	R10
<u>1-10-PHI 39</u>	(3:07) J.McKinnon up the middle to PHI 36 for 3 yards (N.Bradham).	
2-7-PHI 36	(2:30) (Shotgun) J.McKinnon left guard to PHI 31 for 5 yards (N.Carroll; J.Hicks).	
3-2-PHI 31	(1:45) (Shotgun) S.Bradford pass short right to M.Asiata to PHI 29 for 2 yards (J.Mills) [B.Allen].	P11
<u>1-10-PHI 29</u>	(:59) S.Bradford pass short right to S.Diggs to PHI 15 for 14 yards (J.Mills) [B.Graham]. PHI-J.Mills was injured during the play. His return is Probable.	P12
1-10-PHI 15	(:27) Direct snap to J.McKinnon. J.McKinnon left end to PHI 9 for 6 yards (R.McLeod).	

	Time	F.	irst D	owns		Efficiencies		
Score	Poss	R	P	X	T	3 Down	4 Down	
3	9:09	3	2	0	5	3/4	0/0	
18	5:51	1	3	1	5	1/1	0/0	
	3	Score Poss 3 9:09	Score Poss R 3 9:09 3	Score Poss R P 3 9:09 3 2	Score Poss R P X 3 9:09 3 2 0	Score Poss R P X T 3 9:09 3 2 0 5	Score Poss R P X T 3 Down 3 9:09 3 2 0 5 3/4	

C.Sturgis extra point is GOOD, Center-J.Dorenbos, Holder-D.Jones.

Fourth Quarter Play By Play 10/23/2016 Minnesota Vikings continued. 2-4-PHI 9 (15:00) M.Asiata up the middle to PHI 6 for 3 yards (L.McKelvin). 3-1-PHI 6 (14:14) Z.Line up the middle to PHI 6 for no gain (J.Hicks). 4-1-PHI 6 (13:28) M.Asiata left guard to PHI 6 for no gain (B.Allen). Philadelphia Eagles at 13:21 1-10-PHI 6 (13:21) R.Mathews right guard to PHI 6 for no gain (D.Hunter). 2-10-PHI 6 (12:37) R.Mathews up the middle to PHI 6 for no gain (C.Greenway). Penalty on PHI-M. Tobin, Illegal Formation, declined. 3-10-PHI 6 (12:17) (Shotgun) W.Smallwood up the middle to PHI 9 for 3 yards (E.Griffen). (11:41) D.Jones punts 42 yards to MIN 49, Center-J.Dorenbos. M.Sherels to 50 for 1 yard. FUMBLES, RECOVERED by PHI-T.Burton at MIN 4-7-PHI 9 49. T.Burton to MIN 49 for no gain (A.Cole). Philadelphia Eagles at 11:29 1-10-MIN 49 (11:29) D.Sproles right tackle to MIN 32 for 17 yards (L.Joseph). R13 1-10-MIN 32 (10:44) D.Sproles right tackle to MIN 31 for 1 yard (J.Kearse). 2-9-MIN 31 (10:03) (Shotgun) C.Wentz pass short right to J.Matthews to MIN 26 for 5 yards (H.Smith). 3-4-MIN 26 (9:21) (Shotgun) C.Wentz pass short left to D.Sproles to MIN 22 for 4 yards (E.Kendricks). P14 P15 1-10-MIN 22 (8:36) (Shotgun) C. Wentz pass short right to J. Huff to MIN 11 for 11 yards (D. Hunter). 1-10-MIN 11 (7:47) (Shotgun) C. Wentz right end to MIN 10 for 1 yard (H.Smith). 2-9-MIN 10 (7:03) (Shotgun) C. Wentz pass incomplete short right to N. Agholor. 3-9-MIN 10 (6:59) (Shotgun) D.Sproles left end to MIN 2 for 8 yards (A.Barr). 4-1-MIN 2 (6:10) C.Sturgis 21 yard field goal is GOOD, Center-J.Dorenbos, Holder-D.Jones. MIN 3 PHI 21, 9 plays, 47 yards, 5:20 drive, 8:51 elapsed C.Sturgis kicks 65 yards from PHI 35 to end zone, Touchback. Minnesota Vikings at 6:09 1-10-MIN 25 (6:09) (Shotgun) S.Bradford pass short right to M.Asiata to MIN 33 for 8 yards (J.Watkins) [B.Allen]. PENALTY on PHI-L.McKelvin, Illegal Contact, 5 yards, enforced at MIN 25 - No Play. X13 (5:48) (Shotgun) S.Bradford pass short right to K.Rudolph to MIN 40 for 10 yards (N.Bradham). P14 1-10-MIN 30 (5:24) (No Huddle, Shotgun) S.Bradford pass short middle to M.Asiata to MIN 47 for 7 yards (M.Jenkins). 1-10-MIN 40 2-3-MIN 47 (5:01) (No Huddle, Shotgun) S.Bradford pass incomplete short right to K.Rudolph (J.Hicks). 3-3-MIN 47 (4:56) (Shotgun) S.Bradford pass incomplete short right to M.Asiata. 4-3-MIN 47 (4:52) (Shotgun) S.Bradford pass incomplete short left to K.Rudolph (J.Watkins). Philadelphia Eagles at 4:46 (4:46) R.Mathews right guard to MIN 46 for 1 yard (X.Rhodes). FUMBLES (X.Rhodes), RECOVERED by MIN-H.Smith at MIN 44. H.Smith to 1-10-MIN 47 MIN 44 for no gain (N.Agholor). Minnesota Vikings at 4:30 1-10-MIN 44 (4:30) (Shotgun) S.Bradford pass short left to C.Patterson to PHI 48 for 8 yards (M.Jenkins). 2-2-PHI 48 (4:03) (No Huddle, Shotgun) S.Bradford pass short right to C.Patterson to PHI 42 for 6 yards (L.McKelvin). P15 1-10-PHI 42 (3:45) (No Huddle, Shotgun) S.Bradford sacked at PHI 50 for -8 yards (B.Graham). FUMBLES (B.Graham), and recovers at PHI 46. S.Bradford to PHI 46 for no gain (J.Hicks). 2-14-PHI 46 (3:16) (Shotgun) S.Bradford pass short left to C.Patterson to PHI 31 for 15 yards (N.Bradham). P16 Penalty on PHI-M.Smith, Defensive Offside, declined. (3:10) (No Huddle, Shotgun) S.Bradford sacked at PHI 39 for -8 yards (S.Means). FUMBLES (S.Means), recovered by MIN-A.Boone at PHI 36. 1-10-PHI 31 A.Boone to PHI 36 for no gain (M.Smith). 2-15-PHI 36 (2:40) (Shotgun) S.Bradford pass short right to M.Asiata to PHI 33 for 3 yards (N.Bradham). 3-12-PHI 33 (2:18) (No Huddle, Shotgun) S.Bradford pass deep left to A.Thielen to PHI 8 for 25 yards (R.McLeod). P17 Two-Minute Warning 1-8-PHI 8 (2:00) (Shotgun) S.Bradford pass incomplete short left to K.Rudolph [F.Cox]. PENALTY on MIN-A.Boone, Offensive Holding, 10 yards, enforced at PHI 8 - No Play. PENALTY on MIN-A.Boone, Unsportsmanlike Conduct, 15 yards, enforced between downs. 1-33-PHI 33 (1:54) S.Bradford pass short middle to M.Asiata to PHI 30 for 3 yards (J.Hicks). 2-30-PHI 30 (1:26) S.Bradford pass short left to M.Asiata to PHI 23 for 7 yards (R.McLeod) [B.Graham]. Timeout #2 by MIN at 01:04. 3-23-PHI 23 (1:04) S.Bradford pass short right to C.Patterson to PHI 14 for 9 yards (J.Watkins).

(:37) (No Huddle, Shotgun) S.Bradford pass short middle to C.Patterson for 14 yards, TOUCHDOWN.

P18

4-14-PHI 14

PENALTY on PHI-R.McLeod, Unnecessary Roughness, 15 yards, enforced between downs.

B.Walsh extra point is GOOD, Center-K.McDermott, Holder-J.Locke.

# MIN 10 PHI 21, 11 plays, 56 yards, 3:56 drive, 14:26 elapsed

(Onside Kick formation) B.Walsh kicks 14 yards from 50 to PHI 36, out of bounds.

# Philadelphia Eagles at 0:34

1-10-PHI 36 (:34) C.Wentz kneels to PHI 35 for -1 yards.

END OF QUARTER		Time	F	irst D	owns		<b>Efficiencies</b>			
	Score	Poss	R	P	X	T	3 Down	4 Down		
Minnesota Vikings	10	6:58	0	5	1	6	1/4	1/3		
Philadelphia Eagles	21	8:02	1	2	0	3	1/3	0/0		

# **Miscellaneous Statistics Report**

# Minnesota Vikings vs Philadelphia Eagles 10/23/2016 at Lincoln Financial Field

Ten Long	oct Dlave	for Minn	osota V	likinas
Ten Long	est Piavs		ESULA V	IKIIIUS

Yards	Qtr	Play Start	Play Description
29	3	3-14-MIN 32	(3:44) (Shotgun) M.Asiata right tackle pushed ob at PHI 39 for 29 yards (N.Carroll).
27	2	3-9-MIN 25	(4:56) (Shotgun) S.Bradford pass deep left to A.Thielen to PHI 48 for 27 yards (N.Carroll). Penalty on PHI-N.Carroll, Illegal Use of Hands, declined.
25	4	3-12-PHI 33	(2:18) (No Huddle, Shotgun) S.Bradford pass deep left to A.Thielen to PHI 8 for 25 yards (R.McLeod).
22	2	3-9-MIN 48	(10:29) (Shotgun) S.Bradford pass deep middle to K.Rudolph to PHI 30 for 22 yards (J.Watkins) [B.Graham].
15	4	2-14-PHI 46	(3:16) (Shotgun) S.Bradford pass short left to C.Patterson to PHI 31 for 15 yards (N.Bradham). Penalty on PHI-M.Smith, Defensive Offside, declined.
14	3	1-10-PHI 29	(:59) S.Bradford pass short right to S.Diggs to PHI 15 for 14 yards (J.Mills) [B.Graham]. PHI-J.Mills was injured during the play. His return is Probable.
14	4	4-14-PHI 14	(:37) (No Huddle, Shotgun) S.Bradford pass short middle to C.Patterson for 14 yards, TOUCHDOWN. PENALTY on PHI-R.McLeod, Unnecessary Roughness, 15 yards, enforced between downs.
10	4	1-10-MIN 30	(5:48) (Shotgun) S.Bradford pass short right to K.Rudolph to MIN 40 for 10 yards (N.Bradham).
9	2	1-10-MIN 20	(13:58) (Shotgun) J.McKinnon up the middle to MIN 29 for 9 yards (N.Carroll).
9	3	1-10-MIN 25	(15:00) J.McKinnon left tackle to MIN 34 for 9 yards (R.McLeod).

# Ten Longest Plays for Philadelphia Eagles

Yards	Qtr	Play Start	Play Description
27	3	1-10-PHI 45	(8:56) C.Wentz pass short left to R.Mathews ran ob at MIN 28 for 27 yards.
20	2	3-9-MIN 37	(:25) (No Huddle, Shotgun) R.Mathews left guard to MIN 17 for 20 yards (C.Munnerlyn).
19	3	1-10-MIN 28	(8:25) (Shotgun) C.Wentz to MIN 33 for -5 yards. FUMBLES, and recovers at MIN 36. C.Wentz pass short right to D.Sproles
17	4	1-10-MIN 49	(11:29) D.Sproles right tackle to MIN 32 for 17 yards (L.Joseph).
14	2	1-10-PHI 35	(15:00) (Shotgun) C.Wentz pass short middle to Z.Ertz to PHI 49 for 14 yards (H.Smith).
14	3	1-19-MIN 19	(7:13) (Shotgun) C.Wentz pass short left to J.Huff to MIN 5 for 14 yards (E.Kendricks).
12	1	2-3-PHI 27	(7:33) (Shotgun) C.Wentz pass short left to J.Huff pushed ob at PHI 39 for 12 yards (X.Rhodes).
11	4	1-10-MIN 22	(8:36) (Shotgun) C.Wentz pass short right to J.Huff to MIN 11 for 11 yards (D.Hunter).
10	1	1-10-PHI 13	(2:16) C.Wentz pass short right to J.Matthews to PHI 23 for 10 yards (T.Waynes).
8	4	3-9-MIN 10	(6:59) (Shotgun) D.Sproles left end to MIN 2 for 8 yards (A.Barr).

Touchdown Sco	ring Information	Offense	Defense	<b>Special Teams</b>
VISITOR	Minnesota Vikings	1	0	0
HOME	Philadelphia Eagles	1	0	1

# **Player Scoring Information**

Club	Player	TD	Rush TD	Rec K	O TD	Punt Int TD	: TD	Fum TD	Misc TD	FG	ХP	2Pt Rush	2Pt Rec	Sfty	Points
MIN	C.Patterson	0	0	1	0	0	0	0	0	0	0	0	0	0	6
MIN	B.Walsh	0	0	0	0	0	0	0	0	1	1	0	0	0	4
PHI	C.Sturgis	0	0	0	0	0	0	0	0	2	1	0	0	0	7
PHI	D.Green-Beckham	0	0	1	0	0	0	0	0	0	0	0	0	0	6
PHI	J.Huff	0	0	0	1	0	0	0	0	0	0	0	0	0	6
PHI	C.Wentz	0	0	0	0	0	0	0	0	0	0	1	0	0	2

Possession Detail	First H	alf	Second I	Half	Game	•
	Visitor	Home	Visitor	Home	Visitor	Home
Largest Lead	3	8	0	18	3	18
Drives Leading	0	3	0	5	0	8
Time of Possession Leading	0:00	4:20	0:00	13:53	0:00	18:13
Largest Deficit	-8	-3	-18	0	-18	-3
Drives Trailing	3	0	4	0	7	0
Time of Possession Trailing	4:41	0:00	16:07	0:00	20:48	0:00
Times Score Tied Up		0		0		0
Lead Changes		2		0		2

# **Playtime Percentage**

Percent of playtime per player on offense, defense and special teams

ota Vikings

Philadelphia Eagle

	Minnesota Vikings				Phil	Philadelphia Eagles								
		Offense	Defense	Special T	Гeams			Offe	ense	Defe	nse	Special	Teams	
J Berger	С	76 100%		2	9%	H Vaitai	Т	58	100%			4	17%	
T Clemmings	Т	76 100%		2	9%	A Barbre	G	58	100%			4	17%	
B Fusco	G	76 100%		2	9%	J Kelce	С	58	100%					
A Boone	G	76 100%				C Wentz	QB	58	100%					
S Bradford	QB	76 100%				B Brooks	G	53	91%			4	17%	
K Rudolph	TE	72 95%		2	9%	Z Ertz	TE	48	83%			7	30%	
A Thielen	WR	67 88%		4	17%	J Matthews	WR	45	78%					
J Sirles	Т	63 83%		2	9%	J Peters	Т	43	74%					
S Diggs	WR	61 80%				N Agholor	WR	43	74%					
M Asiata	RB	57 75%		10	43%	B Celek	TE	28	48%			9	39%	
C Patterson	WR	51 67%		10	43%	D Green-Beckham	WR	28	48%					
C Johnson	WR	18 24%		5	22%	D Sproles	RB	26	45%			6	26%	
J McKinnon	RB	16 21%				R Mathews	RB	26	45%					
Z Line	FB	15 20%		7	30%	J Huff	WR	20	34%			6	26%	
R Ellison	TE	13 17%		8	35%	M Tobin	G	20	34%			4	17%	
J Long	Т	13 17%				T Burton	TE	13	22%			16	70%	
Z Kerin	G	6 8%		2	9%	W Smallwood	RB	5	9%			10	43%	
R Hillman	RB	4 5%				S Wisniewski	С	5	9%			4	17%	
A Barr	LB 		58 100%		17%	K Barner	RB	3	5%			9	39%	
E Kendricks	LB		58 100%		17%	M Jenkins	SS			76 1	00%	9	39%	
H Smith	FS		58 100%		17%	N Bradham	LB			76 1	00%	6	26%	
E Griffen	DE		56 97%		17%	J Hicks	LB			76 1	00%	4	17%	
J Kearse	SS		52 90%		70%	N Carroll	СВ			75	99%	8	35%	
L Joseph	NT		50 86%		17%	R McLeod	FS			75	99%	6	26%	
T Newman X Rhodes	CB CB		48 83% 44 76%		13%	B Graham	DE			57	75%	3	13%	
B Robison	DE		44 76% 41 71%		13%	F Cox	DT			54	71%	1	4%	
C Munnerlyn	CB		34 59%		1370	B Allen	DT			51	67%	7	30%	
S Stephen	NT		33 57%		22%	C Barwin	DE			49	64%	2	9%	
D Hunter	DE		27 47%		4%	J Watkins	SS			46	61%	14	61%	
T Johnson	DT		25 43%		4%	L McKelvin	СВ			44	58%	2	9%	
T Waynes	СВ		24 41%		35%	V Curry	DE			41	54%	3	13%	
C Greenway	LB		24 41%		17%	D Vaeao	DT			30	39%	2	9%	
A Sendejo	SS		6 10%		9%	J Mills	СВ			27	36%	6	26%	
M Sherels	СВ			21	91%	M Kendricks	LB			24	32%	5	22%	
A Cole	LB			17	74%	M Smith	DE			18	24%	7	30%	
E Robinson	LB			17	74%	R Brooks	СВ			7	9%			
A Harris	FS			17	74%	S Means	DE			5	7%	4	17%	
J Trattou	DE			16	70%	S Tulloch	LB			5	7%			
E Lamur	LB			15	65%	C Maragos	FS					18	78%	
J Locke	Р			7	30%	B Braman	DE					18	78%	
K McDermott	LS			7		N Goode	LB					15	65%	
M Alexander	СВ			7		C Sturgis	K					9	39%	
D Morgan	TE			5		J Dorenbos	LS					8	35%	
B Walsh	K			5	22%	D Jones	Р					8	35%	