

REGULAR SEASON WEEK SEVEN MINNESOTA VIKINGS AT PHILADELPHIA EAGLES LINCOLN FINANCIAL FIELD • 10/23/16





WEEK 7 - MINNESOTA VIKINGS AT PHILADELPHIA EAGLES

SUNDAY, OCTOBER 23, 2016 - LINCOLN FINANCIAL FIELD - NOON CT - FOX

| 2016 VIKINGS SCHEDULE | | | | |
|--|----------------------|------------|-----------|--|
| PRESEASON (4-0) | | | | |
| Date | Opponent | Time (CT) | TV/Result | |
| 8/12 (Fri.) | at Cincinnati | 6:30 p.m. | W, 17-16 | |
| 8/18 (Thurs.) | at Seattle | 9:00 p.m. | W, 18-11 | |
| 8/28 (Sun.) | SAN DIEGO | Noon | W, 23-10 | |
| 9/1 (Thurs.) | LOS ANGELES | 7:00 p.m. | W, 27-25 | |
| | REGULAR SEASC | ON (5-0) | | |
| Date | Opponent | Time (CT) | TV/Result | |
| 9/11 (Sun.) | at Tennessee | Noon | W, 25-16 | |
| 9/18 (Sun.) | GREEN BAY | 7:30 p.m. | W, 17-14 | |
| 9/25 (Sun.) | at Carolina | Noon | W, 22-10 | |
| 10/3 (Mon.) | NEW YORK GIANTS | 7:30 p.m. | W, 24-10 | |
| 10/9 (Sun.) | HOUSTON | Noon | W, 31-13 | |
| 10/16 (Sun.) | BYE WEEK | | | |
| 10/23 (Sun.) | at Philadelphia | Noon | FOX | |
| 10/31 (Mon.) | at Chicago | 7:30 p.m. | ESPN | |
| 11/6 (Sun.) | DETROIT | Noon* | FOX | |
| 11/13 (Sun.) | at Washington | Noon* | FOX | |
| 11/20 (Sun.) | ARIZONA | Noon* | FOX | |
| 11/24 (Thurs.) | at Detroit | 11:30 a.m. | CBS | |
| 12/1 (Thurs.) | DALLAS | 7:25 p.m. | NBC/NFLN | |
| 12/11 (Sun.) | at Jacksonville | Noon* | FOX | |
| 12/18 (Sun.) | INDIANAPOLIS | Noon* | CBS | |
| 12/24 (Sat.) | at Green Bay | Noon* | FOX | |
| 1/1/17 (Sun.) | CHICAGO | Noon* | FOX | |
| *Subject to flex scheduling All preseason and regular season games will be radio broadcast on KFAN/KTLK (FM 100.3) / (AM 1130) | | | | |

WEEKLY MEDIA SCHEDULE

Tuesday, October 18 No Media Access

Wednesday, October 19

11:00 a.m. – Zimmer/Bradford Press Conferences & Open Locker Room

1:00 p.m. – Practice (Filming available at beginning) **Thursday, October 20**

11:00 a.m. – Coordinators Press Conferences & Open Locker Room

1:00 p.m. – Practice (Filming available at beginning) Friday, October 21

11:00 a.m. – Practice (Filming available at beginning) 12:30 p.m. – Zimmer Press Conference & Open Locker Room **Saturday, October 22**

No Media Access

Sunday, October 23

Noon CT – Minnesota Vikings at Philadelphia Eagles on FOX *Practice open to media at the beginning Reminder - No tweeting or live streaming from practice field during open portion of practice

STAT OF THE WEEK

The Minnesota Vikings are coming off their Bye in Week 6. Under Head Coach Mike Zimmer, the Vikings are 1-1 in games following the Bye - a 13-21 loss at Chicago (11/16/14) and a 16-10 win vs. Kansas City (10/18/16), which started a 5-game win streak for the Vikings in 2015.

GAME SUMMARY



The Minnesota Vikings (5-0), winners of 8 straight regular season games, travel to play the Philadelphia Eagles (3-2) in Week 7. The Vikings are 5-0 for the 1st time since 2009, powered by the NFL's 1st-ranked defense in points allowed, giving up 12.6 points per game, and an offensive unit that has yet to commit a turnover, helping the team lead the NFL with a +11 turnover margin.

The Vikings defense, which ranks 2nd in the NFL allowing 287.6 yards per game, has totaled 19 sacks, 3rd most in the NFL. The Vikings defense has held opponents to a league-low 65.3 passer rating and is tied for the most takeaways with 12 (7 INTs, 5 FRs). Even with the early Bye, Minnesota is the only team in the NFL to have 4 players with 3+ sacks - DE **Everson Griffen** (4.0), DE **Danielle Hunter** (4.0), DE **Brian Robison** (4.0) and DT **Linval Joseph** (3.0).

Vikings QB **Sam Bradford**, who has started 4 games since being acquired via trade from Philadelphia on September 3, is 2nd in the NFL with a 109.8 passer rating. Bradford has thrown 6 TDs and 0 INTs on 88-of-125 passing (70.4 %, 1st in NFL). TE **Kyle Rudolph** has 3 TDs through 5 games, tying him for 2nd in the NFL among all TEs this season.

CB **Marcus Sherels** has returned 2 punts for a TD this season, extending his franchise record for career PR TDs to 5, and became the 1st player in team history to have multiple PR TDs in a season. Sherels ranks 3rd in the NFL with a 16.5 punt return average this season.

BROADCAST COVERAGE

NATIONAL TELEVISION: FOX

Play-by-Play: Thom Brennaman Analyst: Troy Aikman Sideline Reporter: Erin Andrews

NATIONAL RADIO: WESTWOOD ONE

Play-by-Play: John Sadak Analyst: Mike Mayock

LOCAL RADIO: KFAN-FM 100.3/KTLK-AM 1130 Play-by-Play: Paul Allen Analyst: Pete Bercich Sideline Reporters: Greg Coleman and Ben Leber Pre-Game Show: Mike Mussman – 10:00 a.m. CT KFAN and KTLK serve as the flagship stations for the 72-station, 5-state Vikings Radio Network.

VestwoodOne SPORTS SPORTS RADIO FRE TODS

NFLON DX

NORSEMAN NOTABLES

- As a unit, the Vikings defensive linemen have combined for 17.0 sacks (1st in NFL), 5 FFs (T1st in NFL), 17 TFLs (T2nd in NFL), 1 INT (T1st in NFL) and 1 safety (T2nd in NFL).
- The Vikings defense has allowed 63 points through the 1st 5 games, the lowest mark for the franchise since allowing 49 points through 5 games in 1977.
- On passing attempts over 20 yards, the Vikings defense has held opponents to 5-of-19 passing, 0 TDs and recorded 3 INTs for an NFL-low passer rating of 18.9.
- After totaling 21 catches for 236 yards and 3 TDs through 5 games, TE Kyle Rudolph moved into 2nd for receptions in team history by a TE with 203. Rudolph, who caught his 25th career TD in Week 4, is just 3 TDs shy of matching Steve Jordan's Vikings team record for TDs by a TE with 28.
- The Vikings defense is holding opponents to a league-low 3.5 yards per play on 1st downs. WR **Adam Thielen** recorded his 1st career 100-yard receiving game, posting career highs in
- catches (7) and yards (127) while hauling in his 3rd career TD (2 receiving, 1 blocked punt return). Thielen joins WR **Stefon Diggs** as Vikings with 100+ receving yards in a game this season.
- The Vikings rank 1st in the NFL with a +11 TO differential and have not commited a turnover while on offense this season.
- The Vikings defense sacked Cam Newton 8 times in Week 3, marking the 9th time in 37 regular season games under Zimmer the Vikings have recorded at least 5 sacks in a game.
- DE **Danielle Hunter**, who was 2nd in the NFL among all rookies with 6.0 sacks last season, has 4.0 sacks through the first 5 games. Hunter, who turned 21 last October 29, is still the 2nd-youngest player on the Vikings roster (Laquon Treadwell).
- Hunter recorded the Vikings 1st safety since Jared Allen tackled Willis McGahee in the end zone vs. Denver (12/4/11). Hunter is also the 1st player since Allen in 2009 to record a safety and return a fumble for a TD in the same season.
- The Vikings have won 8 consecutive regular season games for the 1st time since Minnesota won 9 in row at the end of the '02 season to the start of the '03 campaign.

HEAD COACH MIKE ZIMMER

MIKE ZIMMER



NFL Head Coach: 3rd year Overall NFL Experience: 23rd Year Coaching Experience: 38th Year Overall NFL Record: 23-15 (.605) Regular Season: 23-14 (.622) Postseason: 0-1 (.000) Record with MIN: 23-15 (.605)

Despite being dealt significant injury blows early in the 2016 season, Mike Zimmer is in his 3rd season as Vikings Head Coach in 2016 with a team gaining confidence and a roster full of young talent hungry to build on the foundation that begun in 2014. The team moves into m poised for sustained success.

state-of-the-art U.S. Bank Stadium poised for sustained success. Zimmer was hired as the 9th head coach in Vikings history on Jan. 15, 2014. A veteran

defensive coordinator, Zimmer enters his 23rd season on an NFL sideline in 2016. In his 2nd season leading the Vikings in 2015, Zimmer piloted the club to an NFC North title and a Wild Card Playoff berth. The team played clean, smart football down the stretch and won 3 in a row to end the regular season, capturing the division crown at Green Bay and taking the title from the 4-time defending NFC North champs. The Vikings 11-5 mark tied for the 2nd-best record since 2000, gave the Vikings their 1st North crown since 2009, and the club gained valuable playoff experience. Minnesota was the least-penalized team in the NFL with 88 and lowest penalized offense in the NFL, with only 30 on the season.

The 2015 Vikings earned their success with a strong running game and stingy defense. Adrian Peterson led the NFL in rushing for the 3rd time in his career en route to 1st-Team All-Pro and Pro Bowl honors. Teddy Bridgewater continued to grow in his role as a playmaker and engineering the offense, improving throughout his 2nd pro season. The defense improved to #13 in total defense, jumping from the #25 rush defense to #17. The Vikings defense ranked 5th in the NFL by allowing only 18.9 points per game. It marked the 4th time in the past 5 seasons a Zimmer defense ranked in the top 5 in NFL points allowed.

The Vikings rookies made strong contributions for the 2nd straight season. The club was led in tackles by rookie LB Eric Kendricks and in receiving by WR Stefon Diggs. Rookie DE Danielle Hunter ranked 2nd on the team in sacks, and the team tied a franchise record by having 6 rookies start in a game, at Arizona.

The 2014 Vikings turned to Bridgewater to start 12 games of his rookie season, and he responded with a 6-6 record, going 3-2 in his final 5 starts, and set virtually every frachise record for a rookie QB. Defensively, the 2014 Vikings improved from #31 in total defense to #14 in the NFL with a new lineup. The Vikings #7 ranking in the NFL in passing defense was the highest finish since the 1993 season when the club was #6. The Vikings had a 113-point improvement in offensive points allowed from 2013 to 2014, the biggest improvement in the NFL in that span.

In his NFL tenure, Zimmer has been a part of 12 playoff teams and teams that have won 8 Division titles. He coached the Cowboys DBs when Dallas won Super Bowl XXX over Pittsburgh after the 1995 season. From 2009-13, Zimmer's Bengals defenses ranked in the NFL's top 10 in total defense 4 times, climbing to #3 in 2013. From 2011-13, the Bengals ranked #2 in the NFL with 139 sacks (46.3 per season) and allowed 18.8 points per game, ranking #4 in the NFL in points allowed. The 2013 Bengals posted 20 INTs, the 5th-best mark in the NFL.

Zimmer's arrival in Cincinnati for the 2008 season signaled a franchise turnaround on

the defensive side of the ball. The Bengals notched top-10 defensive rankings in 2009, '11, '12 and '13 after only cracking the NFL's top 10 once in 18 seasons prior to Zimmer joining the team. During his tenure, Zimmer coached Geno Atkins as he became one of the top DTs in the NFL, earning consensus All-Pro honors in 2012 and Pro Bowl berths in 2011 and 2012. In 2013, LB Vontaze Burfict continued his rise from an undrafted rookie free agent in 2012 to a Pro Bowler in 2013. Atkins became the 1st Bengals defensive lineman since Tim Krumrie in 1988 to earn a Pro Bowl trip, and Burfict was the 1st Bengals LB to be honored since Jim LeClair in 1976. Over the 2012 and 2013 seasons, the Bengals had 4 different players earn AFC Defensive Player of the Week honors - Michael Johnson, Carlos Dunlap, Atkins and Burfict.

Zimmer led top-10 defenses for Dallas in both a 4-3 and 3-4 scheme. The 2003 Cowboys defense ranked #1 in the NFL with only 253.3 yards per game allowed. During Zimmer's tenure in Dallas as DBs coach (1994-99) and defensive coordinator (2000-06) the team ranked in the top 5 of NFL scoring defense a total of 6 times. The 1995 Cowboys hoisted the Lombardi Trophy in Super Bowl XXX with a win over Pittsburgh, and one of Zimmer's pupils, CB Larry Brown, won the Super Bowl MVP award with a pair of INTs in the game. Brown is 1 of only 3 DBs to earn Super Bowl MVP honors in the history of the game.

Before moving to the NFL ranks, Zimmer spent 15 seasons coaching at the collegiate level. He spent his final 5 seasons in the college ranks as defensive coordinator at Washington State from 1989-93. Zimmer was at Weber State from 1981-88, serving as defensive coordinator from '83-88. He entered the profession at Missouri as an assistant from 1979-80.

Zimmer played QB and later LB at Illinois State, earning a degree in physical education. He has 3 children - son, Adam, and daughters, Corri and Marki. Adam is coaching the Vikings LBs after having spent time with Kansas City, New Orleans and Cincinnati as an assistant LBs and DBs coach. The father and son have each both earned Super Bowl titles with Adam's coming after the 2009 season when the Saints won Super Bowl XLIV over Indianapolis. Coaching is a family tradition with the Zimmers as Mike's father, Bill, earned Illinois Hall of Fame honors as a prep football and wrestling coach. Zimmer played football, baseball and wrestled at Lockport Township High School in suburban Chicago. Both Bill and Mike Zimmer have been inducted into the Lockport Hall of Fame, and Bill is also in the Bradley University (Peoria, IL) and Illinois High School Halls of Fame.

Vikki Zimmer, Mike's wife of 27 years, passed away in Cincinnati on Oct. 8, 2009. The Pro Football Writers of America recognized Zimmer overcoming the tragedy and the Bengals #4 ranked defense playing a key role in winning the AFC North title by voting him the winner of the Halas Award for the season, an annual award presented to the individual in the NFL that overcame the most adversity to succeed.

| Zimmer's Background Player |
|--|
| 1974-76Illinois State (QB/LB) |
| Coach |
| 1979 Missouri (Assistant Coach) |
| 1981-82 Weber State (Assistant Coach |
| 1983-88 Weber State (Defensive Coordinator) |
| 1989-93 Washington State (Defensive Coordinator) |
| 1994-1999 Dallas Cowboys (Assistant Coach) |
| 2000-06 Dallas Cowboys (Defensive Coordinator) |
| 2007 Atlanta Falcons (Defensive Coordinator) |
| 2008-13 Cincinnati Bengals (Defensive Coordinator) |
| 2014 Minnesota Vikings (Head Coach) |

ZIMMER'S COACHING BACKGROUND

| ear To | eam | .Position | W-L-T | .ResultNF | L Ranking Yds/Off P |
|-------------|------------------|-------------------|--------------------------|--|---------------------|
| | 1issouri | .Assistant Coach | 7-5 | . Hall of Fame Bowl (W) | - |
| 980N | 1issouri | .Assistant Coach | 8-4 | . Hall of Fame Bowl (W) Liberty Bowl (L) | |
| 81W | /eber State | Assistant Coach | | | |
| 82W | /eber State | .Assistant Coach | 4-7 | | |
| 83W | /eber State | .Def. Coordinator | 6-5 | | |
| 84W | leber State | Def. Coordinator | . 5-6 | | |
| 85W | /eber State | .Def. Coordinator | 6-5 | | |
| 26 M | Johor Stato | Def Coordinator | 20 | | |
| 87 W | /eber State | Def Coordinator | 10-3 | ECS Playoffs – 2nd Round | |
| 88 W | leber State | Def Coordinator | 5-6 | | |
| 39 W | ashington State | Def Coordinator | 6-5 | | |
| 90 W | ashington State | Def Coordinator | 3-8 | .FCS Playoffs – 2nd Round | |
| 91W | ashington State | Def Coordinator | 4-7 | | |
| 12 14 | lachington State | Det Coordinator | 0_3 | Copper Bowl | |
| 93 IN | lashington State | Def Coordinator | 5-6 | NFC East Champs, NFC Championship Game NFC East Champs, Super Bowl XXX Champions NFC East Champs, Divisional | |
| 94D | allas | DBs | 12-4 | NEC Fast Champs NEC Championship Game | |
| 95D | allas | DBs | 12-4 | NEC East Champs, Mile Championship Game and | |
| 06 D | allac | DBs | 10-6 | NEC East Champs, Super Down XXX Champions | |
| 90D 97 D | anas Isllac | DBc | | . Ni C Last Champs, Divisional | |
| | allas | DBc | 10-10 10-6 | . NFC East Champs, Wild Card | |
| | allas | DBs | 8_Q | . Wild Card | |
| 0D | allas | Dof Coordinator | 5 11 | | 10/21 |
| סD ח | anas Isllac | Def Coordinator | | | //10 |
| 2D | allas | Def Coordinator | 5 11 | | 10/10 |
|)3D | allas | Def Coordinator | | . NFC East Champs, Wild Card | 10/12 1/4 |
| 4D | allas | Def Coordinator | 10-0 6 10 | . NFC East Champs, who Card | |
| | allas | Def Coordinator | | | 10/27 |
| | allas | Def Coordinator | | . Wild Card | |
| | tlanta | Def Coordinator | 7 -7 1 1 2 | . wild Card | 13/21t |
| ۸A | indinid | Def Coordinator | | | |
| ٥C | incinnati | Def Coordinator | 4- I I - I 10 6 | AFC North Champs, Wild Card | I Z/ I 4 /0+ |
| 19C | incinnati | Def Coordinator | | . AFC North Champs, Wild Card | |
| | | | | | 15/19 |
| | | | | . Wild Card | |
| | incinnati | .Det. Coordinator | 10-6 | . Wild Card | |
| | incinnați | .Det. Coordinator | -5 | . AFC North Champs, Wild Card | |
| | linnesota | .Head Coach | /-9 | | |
| 15N | 'iinnesota | .Head Coach | -5 | . NFC North Champs, Wild Card | |
| 16N | 'linnesota | .Head Coach | 5-0 | | |

MONDAY, OCTOBER 17, 2016 Vikings Head Coach Mike Zimmer

Q: What did you accomplish during your dye week?

A: We got a chance to look into a five-game self-scout and things we feel like we need to get better, things we need to improve and what we're doing good. I think it was productive, hopefully.

Q: In what areas do you think you need to improve?

A: There are lots of things. Some of the coverages we're playing, we have to do a better job of. Offensively, we've got to eliminate minus plays – keeps putting us in difficult situations – and a lot of it is philosophical talk about five weeks, too, which I'm not going to talk about.

Q: As a coach, do you sit around and watch the games on a Sunday, or do you try to do something away from football?

A: I'll watch them. Some, but not all of them.

Q: Is there an importance to let the players know how they can improve?

A: I just got done telling them about a few things we've got to do better, but yeah, definitely.

Q: What are you looking for in the first workout after the break, if they're picking up where they left off or their attitude?

A: A little bit of both, how they came back. I talked to them about making sure when you come back that you don't come out here and pull muscles, get some workouts in, watch some tape. They did a good job in meetings today. For the most part, they did a good job in practice as far as being on point with things. There were a couple things I had to mention to them that we need to do better today, but I think overall, these guys are pretty focused most of the time.

Q: How is Jake Long integrating himself into the team after a couple practices?

A: I think good. Obviously, I haven't seen the tape today yet, and they had 12 plays the other day or something. So, it's kind of hard to evaluate on that right now.

Q: Do you think he could see action Sunday? When will you know?

A: Probably Friday.

Q: On the offensive line, is that theoretically something where someone could come in and play fairly quickly, or is that something where you have to get the guy into the mix?

A: It's hard, but Jake's a smart guy. He has been with [Offensive Line Coach] Tony [Sparano] before, so all those things kind of help. It's probably not as hard as being the quarterback and coming in.

Q: What advantage is it to Sam Bradford this week to face a defense he has seen a lot of?

A: I haven't talked to him about that yet, about any of those things, but I know he knows those guys are pretty good, because he practiced against them for quite a while. So, I don't think it's a big deal. We still have to do what we do.

Q: When you look at Carson Wentz, what do you think has allowed him to thrive?

A: I think he has done a really good job of ... It seems like he understands where the ball is going quickly. He has done a nice job of avoiding pressure in the pocket and using his athletic ability, and he has got a great arm. He looks very accurate to me. He has got a great deep ball. So, he has been impressive.

Q: You guys have played five games; a lot of team have played six. Where do you see yourselves ranking in the NFC or just in general?

A: I think it 0-0 now, and we start a new season. You just forget about what has happened in the past, and we start moving on. So, now it's, for us, I think it's an 11-game season, and we'll see where we're at then.

Q: Would you say the bye week was productive in terms of guys healing up?

A: Yeah, I think so. We've got a lot of guys on IR, but that's the name of the game.

Q: Did your knee get the rest it needed?

A: I don't know if it's rested but it'll be fine.

Q: Can Sam be helpful in terms of what the Eagles offense will look to do?

A: Obviously, we're going to ask him. I think all that stuff is really overrated. I think we have to execute what we do. Some games we get signals from other teams and things like that and a lot of guys don't play good when they know that stuff. We typically kind of just play and do what we do and don't worry too much about the other team. Obviously we're always going to look for tips and how we can help the players. A lot of players play better when they focus on their keys and focus on the things that they do.

Q: What were your thoughts on Isame Faciane's arrest this past week?

A: My thoughts are that it's disappointing and that's one of the things that I'm trying to get rid of around here. Making sure that our fans are being represented in the right way. It was stupid and we'll see.

Q: What about his future with the team?

A: We're looking through all the things right now with what's going on, getting all the facts.

FROM HEAD COACH MIKE ZIMMER



Q: Do you set being the number one scoring defense in the league as a goal?

A: Not really, obviously, we don't want them to score. I think so many other things get factored into that – how you play in the red zone, are you giving up big plays, how are you on third down. I think all those things are a combination of getting to the scoring defense. To me, it's a product of the other things that you do defensively.

Q: Is that the ultimate team goal when guys aren't focused on individual stats?

A: I don't know, I've never talked to them about number one in scoring defense. Actually, I've never talked to them about number one in defense ever. For us, I know it sounds cliché or something, but we just try and work on the process of guys doing their job, being in the right place and making plays.

Q: How much of an advantage is it to have extra time in practice this week for installs?

A: A little bit, part of it is getting back with it again. To me, today was important to see these guys come out here and where they were. My first year, when I'd give them some time off they'd come back and forget everything they had learned. Today it wasn't like that. Now there was some things that I saw that we had to correct quickly. Their recall right now is so much better than what it was. That was the important thing to me, to see what kind of recall we had with the things that we do.

Q: Will Taylor Heinicke get back into practice this week?

A: He probably will, yes.

Q: Will he start practicing Wednesday?

A: This week, probably.

VIKINGS-EAGLES GAME INFORMATION



DOUG PEDERSON



NFL Head Coach: 1st Year Overall NFL Experience: 20th Year Coaching Experience: 12th Year Overall NFL Record: 3-2 (.600) Regular Season: 3-2 (.600) Postseason: 0-0 (.000) Record with PHI: 3-2 (.600) Record vs. MIN: 0-0 (.000) College: Northeast Louisiana '92

The Philadelphia Eagles announced the hiring of Kansas City Chiefs offensive coordinator Doug Pederson as the team's new head coach on January 18, 2016.

The 47-year-old Pederson comes to the Eagles with a combined 19 years of NFL experience as both a coach and player, including the last three seasons as the Chiefs' offensive coordinator. This will be his third stint with the Eagles, as he previously served as the team's quarterbacks coach (2011-12) and offensive quality control coach (2009-10), and played quarterback for the team in 1999.

"We are excited to introduce Doug Pederson as our new head coach," said Eagles Chairman and CEO Jeffrey Lurie. "Doug is a strategic thinker, a compelling leader and communicator, and someone who truly knows how to get the best out of his players. All of these factors were what initially attracted us to Doug and we believe that he is the right man to help us achieve our ultimate goal."

As the Chiefs' offensive coordinator from 2013-15, Pederson helped guide Kansas City to a 31-17 regular-season record and playoff appearances in 2013 and 2015. During his three seasons as the team's offensive coordinator, the Chiefs ranked first in the NFL in rushing touchdowns (54), third in yards per carry (4.64) and seventh in total rushing yards (6,018). In 2015, Pederson helped the Chiefs rebound from a 1-5 start to win a team-record 11 consecutive games, including Kansas City's first playoff victory in 22 years.

During Pederson's first two years as Kansas City's offensive coordinator, Pro Bowl running back Jamaal Charles enjoyed remarkable success as he ranked third amongst NFL running backs in yards per carry (4.99) and third overall in rushing touchdowns (21), fifth in rushing yards per game (77.3) and sixth in total rushing yards (2,320). In 2013, Charles' first season in Pederson's offense, the eight-year veteran set career highs in yards from scrimmage (1,980), total touchdowns (19), receptions (70) and receiving yards (693).

While Charles was already in the fold when Pederson arrived in Kansas City, the Chiefs acquired quarterback Alex Smith via trade in 2013 and the former No. 1 overall pick went on to post single-season career highs in passing yards (3,313) and passing touchdowns (23), while earning his first trip to the Pro Bowl in his first year under Pederson's tutelage. During his three years in Pederson's offense, Smith has notched three-consecutive 3,000-yard seasons, has thrown the second-fewest interceptions among quarterback with nore than 1,000 attempts (20) and ranked fourth among all quarterbacks with 1,183 rushing yards.

As a first-time offensive coordinator for Kansas City in 2013, Pederson was part of a coaching staff that turned a 2-14 Chiefs team into an 11-5 playoff squad, marking the largest one-year turnaround in team history. Prior to his tenure with the Chiefs, Pederson spent two seasons as the Eagles' quarterbacks coach (2011-12) and helped quarterback Michael Vick become the second quarterback in NFL history to top the 3,000-yard passing and 500yard rushing plateaus in consecutive seasons. In 2011, the Eagles' offense recorded the second-most net yards in team history (6,386) and a franchiserecord 356 first downs.

Before coaching, Pederson enjoyed a 12-year playing career in the NFL with the Packers, Dolphins, Eagles and Browns. As a backup quarterback for the Packers, he was part of a team that won Super Bowl XXXI, captured two NFC Championships (1996 and 1997) and earned eight playoff berths and six division titles. During his playing career, Pederson was coached by three of the most successful coaches in NFL history: Don Shula, Mike Holmgren and Andy Reid. Additionally, Pederson played alongside Pro Bowl quarterbacks Brett Favre, Dan Marino, Donovan McNabb and Jim McMahon.

Pederson, a native of Bellingham, Washington, earned a degree in management from Northeast Louisiana (now Louisiana-Monroe) in 1990. He and his wife, Jeannie, have three sons, Drew, Josh and Joel.

PEDERSON'S COACHING/PLAYING BACKGROUND

| Coach | |
|------------------------------------|--|
| 2005-08 | Calvary Baptist Academy Head Coach |
| 2009-10 | Philadelphia Eagles Offensive Quality Control |
| 2011-12 | |
| 2013-15 | Kansas City Chiefs Offensive Coordinator |
| 2016 | Philadelphia Eagles Head Coach |
| Player (QB) | |
| 1002 | New York/New Jersey Knights |
| 1992 | INEW TOTA/ NEW JEISEY KINGINS |
| | |
| 1993-95 | |
| 1993-95 1996-98 | Miami Dolphins |
| 1993-95 1996-98 1999 | Miami Dolphins Green Bay Packers |
| 1993-95 1996-98 1999 2000 | Miami Dolphins Green Bay Packers Philadelphia Eagles |

VIKINGS-EAGLES CONNECTIONS

VIKINGS-EAGLES CONNECTIONS

- Vikings LB Eric Kendricks' older brother, Mychal Kendricks, has been a full-time starter for the Eagles since being drafted in 2012. It will be the 1st matchup between the brothers since October 29, 2011, when Eric's UCLA Bruins defeated Mychal's Cal Bears, 31-14, in Pasadena at the Rose Bowl. Vikings LB Anthony Barr also played in the game as a RB.
- Vikings QB Sam Bradford played for Philadelphia in 2015, setting Eagles franchise records for completions in a season (346) and completion percentage in a season (65.0). The Eagles acquired Bradford via trade on March 10, 2014 from St. Louis and traded him to Minnesota on September 3, 2016.
- Vlkings TEs Coach Pat Shurmur has spent 13 seasons with the Eagles
 – 1999-2001 as the OL/TEs Coach, 2002-08 as the QBs Coach and 2013 15 as the Offensive Coordinator. Shurmur served as the Eagles interim
 head coach for the 2015 regular season finale, a 35-30 win over the Gi ants, after the dismissal of Chip Kelly the previous week.
- Vikings Assistant OL Coach Hank Fraley played 6 seasons (2000-05) for the Eagles, starting 71 of the 72 games he appeared in with Philadelphia. Fraley started 10 postseason games for the Eagles, including Super Bowl XXXIX in Jacksonville against the New England Patriots.
- Vikings Director of Sports Medicine/Head Athletic Trainer Eric Sugarman, Coordinator of Rehabilitation/Assistant Athletic Trainer Tom Hunkele and Assistant Athletic Trainer Rob Roche all spent time with the Eagles prior to joining the Vikings.
- Eagles WRs Coach Greg Lewis played for the Vikings in 2009 and 2010, catching 25 passes for 293 yards and 1 TD, a game-winning score from Brett Favre vs. San Francisco (9/27/09) in his 1st game as a Viking.

LOCAL CONNECTIONS

- Vikings G Brandon Fusco is a native of Cranberry Township, PA.
 Vikings RBs Coach Kevin Stefanski attended St. Joseph's Prep in Phila-
- Vikings kbs Coach kevin steranski attended st. Joseph's Prep in Philadelphia before going to school at Pennsylvania.
- Vikings DT Sharrif Floyd attended George Washington High School in Philadelphia.
- Eagles DT **Beau Allen** is a Minnetonka, MN native and was named to the Minnesota Vikings All-State HS Football Team in 2009.
- Vikings Quality Control-Offensive Andrew Janocko is a native of Clearfield, PA and attended Clearfield Area HS before playing football at the University of Pittsburgh.

COLLEGE CONNECTIONS

- Vikings CB Terence Newman and Eagles RB Darren Sproles were teammates at Kansas State from 2001-02.
- Vikings CB Xavier Rhodes started alongside Eagles S Terrence Brooks and LB Nigel Bradham while at Florida State.
- Vikings DT Sharrif Floyd was teammates with Eagles TE Trey Burton, K Caleb Sturgis and S Jaylen Watkins at Florida.
- Vikings DE Danielle Hunter played with Eagles G Dillon Gordon, DT Bennie Logan and CB Jalen Milles while at LSU.
- Vikings G Alex Boone and Eagles S Malcolm Jenkins played together all 4 years (2005-08) while at Ohio State.



Greg Lewis hauling in the game-winning TD vs. San Francisco (9/27/09).

VIKINGS-EAGLES GAME INFORMATION

VIKINGS TOP PERFORMERS VS. EAGLES



VIKINGS BIG DAYS VS. EAGLES

- Vikings RB Matt Asiata scored his 1st career TDs in the NFL vs. Philadelphia (12/15/13). Asiata had a career-high 30 attempts for 51 yards and scored 3 TDs on runs of 1, 1, and 5 yards in the 48-30 victory over the Eagles.
- Vikings CB Terence Newman had 6 tackles and 2 INTs at Philadelphia (1/2/11), 1 of 6 career games with multiple INTs. Newman also recorded 1 of his 2 career sacks vs. Philadelphia (10/9/05) when he corralled Donovan McNabb.
- Vikings WR Cordarrelle Patterson caught 5 passes for 35 yards and 1 TD vs. Philadelphia (12/15/13) in the 2nd to last game played in the Metrodome.
- Vikings DE **Brian Robison** registered 2.0 sacks vs. Philadelphia (12/15/13), 1 of 8 times he has had at least 2.0 sacks in a game.

VIKINGS-EAGLES SERIES NOTES

- Weather delayed the 2010 matchup between the two teams, pushing it from Sunday to Tuesday. The Vikings won the game at Philadelphia 24-14. QB Joe Webb made his 1st career start and led the Vikings to victory.
- The Vikings won the first 7 games of the series.
- The Vikings scored 28 points in the 4th quarter of the game on 12/22/85 to help them overcome a 23-point deficit, the 2nd-largest deficit overcome in Vikings franchise history.
- The Vikings and Eagles have met 3 times in the playoffs with Philadelphia holding the series 3-0.

A WIN WOULD

- Give the Vikings 9-game regular season win streak, the longest for Minnesota since 2002-03.
- Improve Mike Zimmer's overall record to 24-15 including playoffs.
- Give the Vikings a 2-1 record under Zimmer after the Bye.
- Give the Vikings 3 consecutive wins against the Eagles for the first time since they won the 1st 7 games of the series (1962-78).



In the 2nd to last game played in the Metrodome, WR Cordarrelle Patterson scored his 6th of 9 total TDs as a rookie in 2013 in a 48-30 win vs. Philadelphia (12/15/13).

VIKINGS-EAGLES SERIES

| VIKINGS VS. EAGLES ALL-TIME Won 13, Lost 12; Home 7-4, Away 6-8 | | | | |
|--|--------------------|--------------------|--|--|
| Year | Site | Result | | |
| 1962 | Minnesota | Minnesota 31-21 | | |
| 1963 | Philadelphia | Minnesota 34-13 | | |
| 1968 | Philadelphia | Minnesota 24-17 | | |
| 1971 | Philadelphia | Minnesota 13-0 | | |
| | Minnesota | | | |
| 1976 | Philadelphia | Minnesota 31-12 | | |
| | Minnesota | | | |
| | Minnesota | | | |
| | *Philadelphia | | | |
| | Minnesota | | | |
| 1984 | Philadelphia | Philadelphia 19-17 | | |
| | Philadelphia | | | |
| | Minnesota | | | |
| | Minnesota | | | |
| | Philadelphia | | | |
| | Philadelphia | | | |
| 1992 | Philadelphia | Philadelphia 28-17 | | |
| | Minnesota | | | |
| | Philadelphia | | | |
| | Philadelphia | | | |
| | *Philadelphia | Philadelphia 27-14 | | |
| | Minnesota | | | |
| | #Minnesota | | | |
| | Philadelphia | | | |
| | Minnesota | | | |
| *NFC Divis | ional Playoff Game | | | |
| | Card Playoff Game | | | |

VIKINGS-EAGLES SERIES BY THE NUMBERS

| Record vs. Eagles | Vikings 13-12 |
|--------------------------------|---------------|
| Last regular season game | |
| Vikings largest winning margin | |
| Eagles largest winning margin | |
| Current series streak | Vikings 2 |
| Vikings longest win streak | |
| Eagles longest win streak | |
| Most Points, Vikings | |
| Most Points, Eagles | |
| Most Points, both teams | |
| Fewest Points, Vikings | |
| Fewest Points, Eagles | 0, (1971) |
| Fewest Points, both teams | |

VIKINGS-EAGLES GAME INFORMATION



2016 INDIVIDUAL LEADERS

| 2016 Minnesota Vikings | | | | | |
|--|--------------------|-------|----------|----------|--|
| Qualifying Players Only/2016 Regular Season NFL Rankings | | | | | |
| Category | Player | Total | NFC Rank | NFL Rank | |
| Scoring | Walsh | 37 | | 26t | |
| Passing Yds. | Bradford | 990 | | | |
| Passing TDs | Bradford | 6 | 13t | 22t | |
| Passer Rating | Bradford | 109.7 | | 2 | |
| Completion Pct. | | | | | |
| Rushing Att. | McKinnon | 57 | | 24 | |
| Rushing Yds. | McKinnon | 174 | | | |
| Rushing TDs | Asiata | 2 | 9t | 21t | |
| Receptions | Diggs | | | | |
| Receiving Yds. | Diggs | | | | |
| Receiving TDs | Rudolph | | | | |
| Interceptions | Waynes | | | | |
| Tackles* | Smith | | | | |
| Forced Fumbles | Robison | | 2t | 5t | |
| Fumble Rec. | Sendejo | 2 | 1t | 1t | |
| Sacks | Griffen/Hunter/Rol | | | | |
| FGs Made | Walsh | 9 | 8t | 15t | |
| FG Pct. | Walsh | 75.0 | 12t | 22t | |
| Net Punting Avg | Locke | | 7 | | |
| Punt Ret. Avg. | Sherels | | | 3 | |
| KO Ret. Avg. | Patterson | 29.9 | | 1 | |
| *League Stats #Rook | ie | | | | |

2016 Philadelphia Eagles Category Player NFC Rank **NFL Rank** Total Scoring ...49 Sturgis. .4.. 7t Passing Yds. Wentz#. 1,186 25 13 Passing TOS Passing TOS Passer Rating Completion Pct. Rushing Att. Wentz# 9t 17t . 7 .99.9 Wentz# 7 8 ..65.0 Wentz#. ..9 15 Mathews 27 12 Rushing Yds. Rushing TDs .206 Mathews.. 11 27 Mathews. ... 3 6t 11t Receptions Matthews. .22 31 .61t **Receiving Yds.** Matthews. 344 15 31 **Receiving TDs** Matthews. . 2 .19t 34t Interceptions McLeod. 2 2t 6t Tackles* McLeod. ..35 24t 44t Forced Fumbles 4 tied ... 1 .10t 22t Opp. FR 4 tied .4t 9t 1 Sacks Cox4.0 .8t 15t FGs Made Sturgis .12 .2t 7t FG Pct. Sturgis. .92.3 .5 8 Net Punting Avg. Jones38.2 13.. 24 Punt Ret. Avg. Sproles... ...11.2 7 .10 KO Ret. Avg. Smallwood46.3 ..DNQ

*League Stats #Rookie

2016 NFL WEEK 7 SCHEDULE

| THURSDAY, SEPTEMBER 20 Chicago at Green Bay | 7:25p |
|--|-------|
| SUNDAY, OCTOBER 23 | |
| New York Giants at Los Angeles (London) | 8:30a |
| Cleveland at Cincinnati | Noon |
| Washington at Detroit | Noon |
| Oakland at Jacksonville | Noon |
| New Orleans at Kansas City | Noon |
| Buffalo at Miami | |
| Baltimore at New York Jets | Noon |
| Minnesota at Philadelphia | Noon |
| Indianapolis at Tennessee | Noon |
| San Diego at Atlanta | 3:05p |
| Tampa Bay at San Francisco | 3:05p |
| New England at Pittsburgh | |
| Seattle at Arizona | 7:30p |

MONDAY, OCTOBER 24

| Houston at Denver7: | 30p |
|---------------------|-----|
|---------------------|-----|

Byes: Carolina, Dallas *All times central

2016 STATISTICAL SNAPSHOT

| 2016 NFL rankings in parenthesis | | | | |
|------------------------------------|--------------------------------|--|--|--|
| <u>Vikings</u> | <u>Eagles</u> | | | |
| 5-0 Reco | rd 3-2 | | | |
| 119 Total Point | s Scored 135 | | | |
| 23.8 (14)Points Pe | r Game 27.0 (4t) | | | |
| 87 First D o | owns | | | |
| 302.6 (30) Total Offense | Per Game | | | |
| 4.9 Avg. Yards | | | | |
| 70.6 (32) Net Rushing Ya | r ds Per Game 113.6 (8) | | | |
| 232.0 (24)Net Passing Yar | rds Per Game | | | |
| 0/0Had Intercepted/ | Yards Returned1/11 | | | |
| 1 Total Giv e | | | | |
| 8/66Sacks Allowed | I/Yards Lost12/60 | | | |
| 31:36 Possession | Average | | | |
| 28/70 Third Down | Efficiency21/63 | | | |
| 1/2 Fourth Down | efficiency | | | |
| 37/352 Penalties | / Yards 49/404 | | | |
| 63 Opp. Total Po | ints Scored 78 | | | |
| 12.6 (1) Opp. Points | Per Game15.6 (3t) | | | |
| 91 Opp. First | | | | |
| 287.6 (2) Opp. Total Offe | nse Per Game | | | |
| 4.4 Opp. Avg. Yar | - | | | |
| 77.8 (4) Opp. Net Rushing | . , | | | |
| 209.8 (6) Opp. Net Passing | | | | |
| 30/231 Opp. Penalt | | | | |
| 7/116 Defensive Interceptic | | | | |
| 12 Total Tak | • | | | |
| 19/145 Defensive S a | | | | |
| +11 Turnove | | | | |
| 28/39.9 Punts/Net Pu | nting Avg23/38.2 | | | |

2016 NFC NORTH STANDINGS

| Team | WLT Pct. | Home Away Div. | Conf. PF | PA Streak |
|-----------|-------------|----------------|----------|------------|
| Minnesota | 5 0 0 1.000 | 3-0 2-0 1-0 | 3-0 119 | 63 Won 5 |
| Green Bay | 3 2 0 .600 | 2-1 1-1 1-1 | 2-2 114 | 113 Lost 1 |
| Detroit | 3 3 0 .500 | 2-1 1-2 0-2 | 2-2 150 | 153 Won 2 |
| Chicago | 1 5 0 .167 | 1-2 0-3 1-0 | 1-2 101 | 143 Lost 2 |

VIKINGS VS. NFC NORTH

| Team | Total Games | All-Time Series | Titles* |
|-------------------|-------------|-----------------|---------|
| Green Bay Packers | 112 | | 7 |
| Detroit Lions | | | 0 |
| Chicago Bears | | | 2 |

* Since 2002 division realignment

The following numbers are combined NFC Central and NFC North since 1961:

| Playoff Appearances | Western Conf./Division Titles |
|-----------------------|-------------------------------|
| 28 Minnesota Vikings | 19 Minnesota Vikings |
| 27 Green Bay Packers | 17 Green Bay Packers |
| 15 Chicago Bears | 8 Chicago Bears |
| 10Detroit Lions | 3 Detroit Lions |
| 6Tampa Bay Buccaneers | 3 Tampa Bay Buccaneers |

VIKINGS MEDIA-ONLY FTP SITE

For instructions on how to access the Vikings media-only FTP site, which contains transcripts, headshots, press conference audio files and other valuable media information, please visit the final page of this section.

2016 VIKINGS COACHING STAFF





***NORV TURNER**

Offensive Coordinator

Norv Turner enters his 32nd season of NFL coaching in 2016 and his 3rd as Offensive Coordinator of the Vikings. A veteran head coach and coordinator, Turner has 15 seasons as a head coach under his belt, and as offensive coordinator for Dallas, he helped the Cowboys win Super Bowl XXVII (vs. Buffalo, 1992) and XXVIII (vs. Buffalo, 1993).

The 2015 Vikings continued to grow offensively with 2nd-year QB Teddy Bridgewater leading the way and benefited from the return of All-Pro RB Adrian Peterson. Peterson led the NFL with 1,485 yards and 11 TDs on the ground en route to AP 1st Team All-Pro honors and his 7th career Pro Bowl berth. The Vikings rode the NFL's #4-ranked rushing attack to an 11-5 mark, the NFC North title for the 1st time since 2009 and a home Wild Card playoff berth. The Vikings also featured the least-penalized offensive unit in the NFL and had the 4th-fewest turnovers in the league. The offense overcame injuries to starters at C and RT during the preseason and fielded a shuffled O-line that started all 16 games and the playoff game as a unit - the only group in the NFL to do so. Along with Bridgewater's accuracy, the offense found a playmaker in All-Rookie WR Stefon Diggs, who became the 1st Vikings rookie to lead the team in catches in club history.

In his 1st season with the Vikings, Turner's offense hit its stride during the second half of the season after a myriad of circumstances led to early struggles. Turner led Bridgewater to the best season for a rookie QB in team history. Bridgewater was thrust into the starting lineup after starting QB Matt Cassel suffered a season-ending foot injury in the 3rd game of the season. Bridgewater set virtually every franchise rookie passing record and had the 3rd-best completion percentage (64.6%) and the 7th-highest passer rating (85.2) in a season in NFL history by a rookie.

Before joining the Vikings, Turner most recently served as offensive coordinator in Cleveland for the 2013 season and had 8 total seasons as a coordinator with other teams: Dallas (1991-93), San Diego (2001), Miami (2002-03), San Francisco (2006) and Cleveland (2013). His 3 stints as a head coach came with Washington (1994-2000), Oakland (2004-05) and San Diego (2007-12). Turner has amassed a 114-122-1 record in the regular season as a head coach and has a 4-4 postseason mark, earning playoff berths in 4 seasons as head coach. During his head coaching career, Turner has won 4 division titles, adding 3 more division crowns and 7 more playoff seasons as an assistant.

Since 2007, Turner's teams have ranked in the NFL's top 5 in offensive points 3 times, and the 2010 Chargers notched the #1 offense in the league with a 395.6 yards-per-game output. Turner's system has produced the NFL's leading rusher on 5 different occasions: Emmitt Smith (1991-93), Ricky Williams (2002) and LaDainian Tomlinson (2007). With Cleveland in 2013, Browns WR Josh Gordon led the NFL with 1,646 yards and 9 TDs on 87 catches in only 14 games, doubling his yardage output from the season before. Gordon joined Michael Irvin as WRs under Turner who led the NFL in receiving. Since 1991, when Turner joined Dallas as offensive coordinator, he has had backs rush for 1,000+ yards 15 times and boasted a 1,000-yard receiver 15 times.

Turner was raised in the Bay Area suburb of Martinez, CA and attended Alhambra High. As a standout QB and DB, Turner earned a scholarship to Oregon where he was a 3-year letterman for the Ducks (1972-74). Turner and wife, Nancy, have 3 children. The eldest, Scott, serves on the Vikings coaching staff working with the QBs after working as an assistant coach with Carolina (2011-12) and Cleveland (2013).



GEORGE EDWARDS

Defensive Coordinator

The Vikings defense under George Edwards has made steady improvements in the past 2 seasons. His ability to get production out of young players and pair schemes to play to the strengths of his personnel has the Vikings poised for a top-10 defense.

Édwards' stint with the Vikings marks his 3rd as an NFL defensive coordinator: Washington (2003) and Buffalo (2010-2011). The 2016 season will be Edwards' 19th in the NFL and 27th as a coach, all spent on defense.

The 2015 Vikings won the NFC North and hosted a Wild Card Playoff game, highlighted by a stingy defense that jumped to #5 in the NFL in points allowed at 18.9, after ranking #11 in 2014. For the 1st time since the inaugural season in 1961, the team was led in tackles by a rookie when LB Eric Kendricks posted 105 stops. A fellow rookie, DE Danielle Hunter, ranked 2nd on the team with 6.0 sacks, the 2nd-highest total among 2015 NFL rookies and the most by a rookie defensive lineman. The Vikings defense was honored with 3 NFC Defensive Players of the Week - DT Linval Joseph vs. St. Louis, CB Terence Newman at Oakland and Everson Griffen at Green Bay. Kendricks and Hunter were each named to the PFWA All-Rookie Team.

Inheriting the defense that allowed the most points per game and 2nd-most yards per game in 2013, Edwards helped turn the Vikings defense around in 2014, his 1st season as defensive coordinator. With the help of rookie LB Anthony Barr, 1st-year starter Griffen and S Harrison Smith, the Vikings had the NFL's most-improved defense in 2014, allowing 7.1 fewer offensive points per game in 2014 than in 2013. With a revamped defense that included 8 new starters, Edwards helped numerous Vikings have breakout seasons. Griffen recorded a career-best 12.0 sacks and was named NFC Defensive Player of the Month in October after recording 6.0 sacks and a forced fumble in a 4-game span. Smith led the Vikings defense with 5 interceptions and was the only player in the NFL with 3+ interceptions and 3.0+ sacks. Edwards played an instrumental role in the development of Barr, a rookie 1st-round pick (#9 overall). Barr was named NFC Defensive Player of the Week in Week 8 after forcing and recovering a fumble in OT and returning it for a TD. Free agent pickup DT Tom Johnson notched a career-high 6.5 sacks as he found a home on the Vikings line after a journeyman career.

Edwards entered the NFL with the Dallas Cowboys and remained there from 1998-2001. Serving as the LBs coach, Edwards worked under Defensive Coordinator Mike Zimmer, who led the Cowboys' defensive attack. Under Edwards' guidance, Dexter Coakley, a 3rd-round draft choice in 1997, was selected to the Pro Bowl twice over the 4-year span (1999, 2001).

Before making the leap to the NFL ranks, Edwards held collegiate assistant posts at Florida (1991), Appalachian State (1992-95), Duke (1996) and Georgia (1997). A 4-year letterman at Duke University, Edwards was twice named the special teams captain and an honorable mention All-ACC selection at linebacker in 1989. A native of Siler City, N.C., Edwards and his wife, Jami, have a son, B.J.



MIKE PRIEFER

Special Teams Coordinator

Mike Priefer enters his 6th year with the Vikings as the special teams coordinator. The 15-year NFL coaching veteran has held the same title with the Denver Broncos and Kansas City Chiefs in years past.

Priefer's special teams units are known for creating big-play opportunities. Since entering the NFL, Priefer has seen his units account for 23 scores (11 KOR, 7 PR, 3 blocked punts, 1 botched fake FG and 1

safety). He has also seen his squads block 23 kicks (9 punts, 9 FGs and 5 PATs) since 2002. Since Priefer joined the Vikings in 2011, Minnesota is tied with the Eagles for the most special teams TDs with 11 (6 KOR, 3 PR and 2 blocked punts) over that 5-year span.

Priefer has helped David Tyree (ST), Chris Hanson (P), Blair Walsh (K) and Cordarrelle Patterson (RS) earn Pro Bowl nods. Both Walsh and Patterson were named 1st-team All Pro as rookies in 2012 and 2013, respectively. Priefer went to the playoffs with the Giants in 2005 (NFC East Champions), 2006 with Kansas City (Wild Card), 2012 with the Vikings (Wild Card) and 2015 (NFC North Champions). In 2012, Priefer was named Special Teams Coach of the Year as voted on by his NFL counterparts, and his units ranked #1 in the NFL by the acclaimed *Dallas Morning News* special teams rankings.

In 2015, the Vikings ST special teams units were again among the NFL's best. For the 2nd time in the last 3 years, the Vikings led the NFL in kick return average. Patterson led the way with a 31.8 kick return average and tied for the NFL lead with 2 KR TDs. Patterson was selected as an All-Pro by the PFWA. PR Marcus Sherels continued to be one of the most reliable and elusive return men in the league. Sherels took back his franchise-best 3rd PR for a TD at Chicago (11/1/15), earning NFC Special Teams Player of the Week honors for his performance against the Bears. Since 2013, Sherels leads the NFL in PR average with an 11.4 clip. The former Gopher has the most 50+ yard punt returns in team history with 5. P Jeff Locke continues to hold the career-best net punting average for Minnesota at 38.7. Locke stopped 23 punts inside the 20 in 2015. K Blair Walsh led the NFL with 34 FGs (2nd most in team history), including 2 game-winners: at Chicago (11/1/15) and vs. St. Louis (11/8/15). Walsh connected on 6 FGs of 50+ yards, 2nd-best in the NFL (Robbie Gould, 7). Since 2012, Walsh leads the NFL with 23 FGs of 50+ yards and has the 3rd-most FGs (121). Walsh earned NFC Special Teams Player of the Week Honors vs NYG (12/27/15) for his 5-FG performance.

In 2013, the Vikings showcased the #1 KR man in the NFL, Cordarrelle Patterson, and the #2 PR man in Marcus Sherels. Patterson was named 1st-Team All-Pro and selected to the Pro Bowl after his record-breaking season. Patterson was also named NFC Special Teams Player of the Month for September and NFC Special Teams Player of the Week for his performance vs. Green Bay (Week 8). The rookie broke the Vikings' single-season record with 1,393 KR yards on 43 returns (32.4 average) with 2 KR TDs, leading the NFL in all categories. The 32.4 KR average is 4th-highest in the NFL since the 1970 merger and highest since 1985. Not to be outdone, PR Marcus Sherels set the team record with a 15.2 PR average (2nd in the NFL).

The 2012 Vikings' special teams units reached new heights. Priefer's KOR unit ranked 2nd in the NFL with a 24.6 average start following kickoffs. Rookie K Blair Walsh made NFL history going 10-10 on FGs of 50+ yards, earning Pro Bowl and 1st-Team All-Pro by the AP.

Prior to joining the Vikings in 2011, Priefer served as an NFL special teams coach for 9 seasons: Jacksonville (2002), New York Giants (2003-05), Kansas City (2006-08) and Denver (2009-10). From 1994-2001, Priefer coached special teams at the collegiate level, working for Navy (1994-96), Youngstown State (1997-98), VMI (1999) and Northern Illinois (2000-01).

Priefer owns a bachelor's degree from Navy and a master's degree from the University of Maryland. His father, Chuck, was a long-time coach who worked in the NFL (Detroit, Green Bay and San Diego) for 17 seasons and college ranks for 12 years. Priefer was born in Cleveland and moved frequently as a coach's son, graduating high school in Green Bay. He is married to Debbie, with whom he has 4 children: Samantha. Michael Jr. Wilson and Katie.

2016 ASSISTANT COACHES

RYAN FICKEN Assistant Special Teams Coach *HANK FRALEY Assistant Offensive Line Coach *JONATHAN GANNON Assistant Defensive Backs Coach JERRY GRAY Defensive Backs Coach *JEFF HOWARD Defensive Assistant JEFF HURD Assistant Strength & Conditioning Coach *ANDREW JANOCKO Quality Control-Offense **CHAZ MAHLE** Assistant Strength & Conditioning Coach ANDRE PATTERSON Defensive Line Coach *DREW PETZING Assistant Wide Receivers Coach *ROBERT RODRIGUEZ Assistant Defensive Line Coach **BRENT SALAZAR** Strength & Conditioning Coach PAT SHURMUR Tight Ends Coach **TONY SPARANAO** Offensive Line Coach **KEVIN STEFANSKI** Running Backs Coach **GEORGE STEWART** Wide Receivers Coach SCOTT TURNER Ouarterbacks Coach *ADAM ZIMMER Linebackers Coach * Denotes in booth on game day

2016 SCHEDULE NOTES



| Date | Opponent | Series | Notes |
|--------|--------------------------|----------------------|--|
| 9/11 | at Tennessee W, 26-15 | 9-4-0 (2-3-0) | The Vikings captured their 1st victory of the season thanks to suffocating defense. LB Eric Kendricks scored on a 77-yard INT return and DE Danielle Hunter returned a fumble 24 yards for a TD, carrying the Vikings to a 25-16 win. QB Shaun Hill, who made his 1st start as a Viking, threw for 236 yards and helped lead an offense that did not turn the ball over once. Defensively, the Vikings created 3 turnovers and held the Titans to only 64 yards rushing in the Kickoff Weekend contest. WR Stefon Diggs recorded his 3rd career 100+ yard receiving effort with a 7-catch 103-yard peformance. |
| 9/18 | Green Bay W, 17-14 | 51-59-2 (27-28-0) | QB Sam Bradford led the Vikings to a 17-14 victory in his 1st game with Minnesota. Bradford threw for 286 yards, 2 TDs and 0 INTs on 22-of-31 passing. WR Stefon Diggs had a career night hauling in 9 passes for 182 yards and 1 TD. Diggs' 182 yards is the 8th most in Vikings history in a single game. The Vikings defense got to Aaron Rodgers for 5 sacks and forced 4 fumbles, recovering 2 of them. For the 1st time since 2009, the Vikings secured back-to-back wins over the Packers. |
| 9/25 | at Carolina W, 22-10 | 8-5-0 (2-2-0) | In the team's first trip to Carolina since Oct. 30, 2011, the Vikings brought home their 6th-straight regular season win with a 22-10 victory over the defending NFC Champions. The Vikings totaled 8 sacks, 1 shy of tying the team record, had 3 INTs and registered the 1st safety since 2011. DE Everson Griffen tied his career high with 3.0 sacks in the game. QB Sam Bradford and TE Kyle Rudolph connected for a TD for the 2nd consecutive game. |
| 10/3 | NY Giants W, 24-10 | 16-12-0 (8-5-0) | The Vikings extended their regular season win streak to 7 after defeating the New York Giants, 24-10, on Monday Night Football in Week 4. QB Sam Bradford threw for 262 yards, 1 TD, 0 INTs and compiled a passer rating of 101.9. TE Kyle Rudolph caught a TD for the 3rd consecutive game and CB Xavier Rhodes secured his 3rd career INT to help power the Vikings to a 4-0 record. |
| 10/9 | Houston W, 31-13 | 4-0-0 (2-0-0) | Vikings QB Sam Bradford threw for 271 yards on 22-of-30 passing against the NFL's top ranked passing defense en route to a 31-13 victory over the Houston Texans. The Vikings defense held the Texans to 214 total yards and didn't allow a TD until late in the game. WR Adam Thielen had a career game hauling in 7 passes for 127 yards (both career highs) and 1 TD. |
| 10/23 | at Philadelphia | 13-12-0 (6-8-0) | The Philadelphia Eagles play host to the Minnesota Vikings for the 1st time since the 2010 season, a 24-14 Viking win in the NFL's 1st Tuesday night game since 1946, a postponement forced by a winter storm. In their most recent contest, the Vikings downed the Eagles, 48-30, in the final season at the H.H.H. Metrodome. Vikings QB Sam Bradford returns to Philadelphia where he spent last season and all of the 2016 offseason before being traded to Minnesota on September 3. |
| 10/31 | at Chicago | 57-51-2 (22-30-2) | The Vikings look to post their 2nd-straight win at Soldier Field for the 1st time since the 1999-2000 seasons. Last season, the Vikings won in Chicago, 23-20, marking the 1st time since 2007 Minnesota won at Soldier Field. In the 2015 matchup at Chicago, RB Adrian Peterson rushed for 103 yards and K Blair Walsh kicked a 36-yard FG as time expired to earn the Vikings a 23-20 win, ending a 7-game skid at Solider Field. QB Teddy Bridgewater engineered two late scoring drives fueled by long completions to Vikings to F2 are the concrete. |
| 11/6 | Detroit | 71-36-2 (39-14-1) | completions to WRs Stefon Diggs and Charles Johnson to avoid OT and lift the Vikings to 5-2 on the season. Minnesota hosts Detroit for the 55th time in franchise history. The Vikings improved their home record against the Lions to 39-14-1 with a 26-16 win in Week 2 of the 2015 campaign. In RB Adrian Peterson's 1st game in Minnesota in 658 days, the Pro Bowler accounted for 192 total yards, including 134 yards rushing. |
| 11/13 | at Washington | 12-12-0 (6-6-0) | The Vikings will travel to the Nation's Capital looking to capture the lead over the Washington Redskins in the series that stands at 12-12 overall and 6-6 both in Washington and Minnesota. The Vikings own a 2-game win streak over the Redskins, with both wins taking place in Minnesota. The Vikings fell to the Redskins 38-26 in Washington during the 2012 campaign. The game marks the 6th time in 7 seasons for Minnesota to square off against Washington. |
| 11/20 | Arizona | 15-11-0 (9-4-0) | A season ago, Minnesota squared off against Arizona in a <i>Thursday Night Football</i> , a game that ended with a 23-20 Cardinals win, the Vikings final loss of the 2015 regular season. QB Teddy Bridgewater threw for a career-high 336 yards and posted a 108.0 passer rating, but the Vikings' rally fell short in the desert. |
| 11/24 | at Detroit | 71-36-2 (32-22-1) | Coming off a season sweep of the Lions during the 2015 campaign, the Vikings look to improve on their 5-1 Thanksgiving record as they head to Detroit. In last season's Week 7 contest at Ford Field, Minnesota prevailed 28-19, as rookie WR Stefon Diggs burst onto the scene. The rookie pass catcher hauled in six catches for 108 yards and a highlight-reel diving TD grab. In his 1st three NFL games, Diggs recorded 19 catches for 324 yards and one TD. |
| 12/1 | Dallas | 14-15-0 (7-9-0) | The Dallas Cowboys and Minnesota Vikings square off in the regular season for the first time since 2013, a 27-23 Cowboys win at AT&T Stadium. The Cowboys lead the series 15-14 and have won 7 of 9 games played in the Land of 10,000 Lakes. The last game in Minnesota between the two teams was a 24-21 Viking win on Oct. 17, 2010. |
| 12/11 | at Jacksonville | 4-1-0 (1-0-0) | Minnesota returns to Jacksonville for only the 2nd time in franchise history, looking to remain perfect against the Jaguars in their stadium. In the last meeting between the two teams it took overtime to decide the outcome. The Vikings won the 2012 regular season opener 26-23 to start their 2012 playoff campaign against Minnesota native Gus Bradley, the Jaguars head coach. |
| 12/18 | Indianapolis | 7-16-1 (7-5-1) | The Vikings look to snap a 4-game skid against the Indianapolis Colts dating back to Dec. 24, 2000, a 31-10 Colts win. In the most recent matchup, Minnesota fell to Indianapolis 23-20 in Indianapolis on Sept. 16, 2012. The Vikings hold a 7-5-1 record at home against the Colts despite an 0-11 record on the road. |
| 12/24 | at Green Bay | 50-59-2 (24-31-2) | In the 2015 season finale at Lambeau Field, Minnesota won its 1st contest in Green Bay since 2009 in QB Brett Favre's return to Lambeau. The Vikings 20-13 victory a season ago earned Minnesota the NFC North crown breaking a 4-year run by Green Bay. The win also gave 2nd-year head coach Mike Zimmer his 1st playoff appearance as a head coach and was the 1st time since 2012 Minnesota earned a playoff berth. |
| 1/1/17 | Chicago | 57-51-2 (35-21-0) | In the 1st of three wins to end the 2015 campaign and capture the NFC North the Vikings downed the Bears 38-17 in the 3rd meeting between the franchises at TCF Bank Stadium. In the win, 2nd-year QB Teddy Bridgewater accounted for 5 TDs (4 passing, 1 rushing) in his most productive day as a pro. |

2016 TEAM NOTES



2016 CAPTAINS

The Minnesota Vikings named LB **Chad Greenway**, DE **Everson Griffen**, RB **Adrian Peterson**, DE **Brian Robison** and TE **Kyle Rudolph** the team captains for the entire 2016 season. In addition to the season captains another Viking will be selected to join on a game-by-game basis.

| Game | . Weekly Game Captain |
|----------------------------|-----------------------|
| at Tennessee (9/11) | |
| vs. Green Bay (9/18) | CB Marcus Sherels |
| at Carolina (9/25) | LB Audie Cole |
| vs. New York Giants (10/3) | DE Justin Trattou |
| vs. Houston Texans (10/9) | RB Matt Asiata |



2016 ATTENDANCE BY GAME

| Game | . Attendance |
|----------------------------|-------------------------------------|
| at Tennessee (9/11) | . 63,816 |
| vs. Green Bay (9/18) | . 66,813 (Vikings home game record) |
| at Carolina (9/17) | . 73,813 |
| vs. New York Giants (10/3) | . 66,690 |
| vs. Houston (10/9) | . 66,683 |

2016 GJALLARHORN SOUNDERS

Game...... Sounder (Description)



2016 NEW FACES

FREE AGENTS/TRADES/WAIVERS (5)

| Player | Pos. | School |
|--------------------------|------|---------------------------|
| Sam Bradford (T-Phi.) | QB | School Oklahoma |
| Alex Boone (FA-S.F.) | G | Ohio State |
| Ronnie Hillman (FA-Den.) | RB | San Diego State |
| Emmanual Lamur (FA-Cin.) | LB | Kansas State |
| Jake Long (FA-Atl.) | T | Michigan |
| | | |

DRAFTED ROOKIES BY ROUND (6)

| Player | Pos. | School |
|--|--------|-------------------|
| 1) Laguon Treadwell (#23). | WR | Mississippi |
| 2) Mackensie Alexander (# | 54) CB | Clemson |
| 4) Willie Beavers (#121) | G | Western Michigan |
| | | Missouri |
| 6) David Morgan (#188) | TE | Texas-San Antonio |
| | | Clemson |
| ,,,,,,,,,,,,,,,,,,,,,,,,,,,,,,,,,,,,,, | | erenson |



2016 VIKINGS PRACTICE SQUAD

The following 10 players make up the Vikings practice squad in 2016:

| Pos. | School | Exp. |
|------|---|-----------------|
| WR | N/A (Germany) | R |
| TE | Penn State | R |
| OL | Florida International | 1 |
| WR | Minnesota | 1 |
| RB | Augustana | R |
| T | Syracuse | 1 |
| | | |
| | | |
| TE | Bemidji State | 3 |
| | | |
| | WR TE OL WR RB T DT QB TE | Pos. School |

VIKINGS TEAM NOTES



2016 VIKINGS SEASON HONOR ROLL

WR Stefon Diggs

- NFC Offensive Player of the Week Week 2, 2016 vs. GB (9/18)
- Set career highs in receptions (9) and receiving yards (182).
- Hauled in a 25-yard TD reception, his 1st TD of the 2016 season, in the 17-14 win over Green Bay in the inaugural game at U.S. Bank Stadium.



DE Everson Griffen

- NFC Defensive Player of the Week Week 3, 2016 at CAR (9/25) - Tied career high with 3.0 sacks on Cam Newton.
- Totaled 4 tackles and 3 TFLs, helping the Minnesota defense hold the league's No. 1 scoring offense to 10 points.



LB Eric Kendricks

NFC Defensive Player of the Week - Week 1, 2016 - at TEN (9/11) - Returned his 1st career INT 77 yards for a his 1st career TD.

- Had 7 tackles, including 1 TFL, and added 1 PD in the road victory.



VIKINGS NFC PLAYERS OF THE WEEK

Minnesota has 12 current players that have earned 22 NFC Player of the Week honors as members of the Vikings. Below is the list of honorees in the Mike Zimmer era.

Anthony Barr - Defensive Player of the Week at TB (10/26/14)

Finished with 9 tackles, 1 sack, 3 QB hurries and 1 PD.
Forced a fumble, recovered it and returned it 27 yards for the game-winning TD in OT.

Stefon Diggs - Offensive Player of the Week vs. GB (9/18/16)

- Set career highs in receptions (9) and receiving yards (182).
- Scored on a 25-yard reception, his 1st TD of the 2016 season and 5th of his career.

Everson Griffen - Defensive Player of the Week at CAR (9/25/16)

- Tied career high with 3.0 sacks on Cam Newton
- Totaled 4 tackles and 3 TFLs, helping the Minnesota defense hold the league's No. 1 scoring offense to 10 points.

Linval Joseph - Defensive Player of the Week vs. STL (11/8/15)

- Joseph was credited with 10 tackles (7 solo), 0.5 sacks, 3 TFLs and 2 pressures in the victory.
- The 10 combined tackles from Joseph was tied for the most by a DT in a game that season.

Eric Kendricks - Defensive Player of the Week at TEN (9/11/16)

- Returned his 1st career INT 77 yards for his 1st career TD.
- Had 7 tackles, including 1 TFL, and added 1 PD in the road victory.

Terence Newman - Defensive Player of the Week at OAK (11/15/15)

- Newman picked off 2 passes, the 6th time in his career that he recorded multiple INTs in a game.
- Had a career-high 5 passes defensed and 4 tackles in the road victory.

Marcus Sherels - Special Teams Player of the Week at CHI (11/1/15)

- Returned a punt 65 yards for a touchdown in the 1st quarter to give the Vikings a 7-3 lead against the Bears at Soldier Field.
- He also returned a punt 12 yards to kick-start the Vikings game-winning drive.
- Sherels averaged 25.7 yards on 3 returns and led the Vikings with 2 special teams tackles.

Adam Thielen - Special Teams Player of the Week vs. CAR (11/30/14)

- Blocked a punt in the first quarter of the contest and returned it 30 yards for a touchdown, the Vikings first blocked punt return touchdown since October 12, 1986 (Issiac Holt). Also added 2 special teams tackles.
- The 30-yard return on the blocked punt was the longest in franchise history until Everson Griffen returned a Jasper Brinkley blocked punt 43 yards in the second quarter of the game. The two blocked punt return touchdowns marked the 4th time since the 1970 merger and the 1st time since September 30, 1990 (Kansas City Chiefs) that the feat has occurred.

Blair Walsh - Special Teams Player of the Week vs. NYG (12/27/15)

Was a perfect 5-for-5 on field goals of 32, 52, 22, 53 and 27 yards. He also made four of the five extra points from this year's new distance of 33 yards.
Scored 19 points, the most in a game by an NFC player in 2015.

2016 ROSTER NOTES



A look at the most difficult schedules in 2016 based on opponents' 2015 record.

| Rank Team | Comphined W/ L Dat |
|---|---|
| T-1. San Francisco 49ers | |
| T-1. Atlanta Falcons | |
| | |
| 3. Los Angeles Rams | |
| 4. New Orleans Saints | |
| T-5. Seattle Seahawks | |
| T-5. Tampa Bay Buccaneers | |
| T-7. Arizona Cardinals | |
| T-7. New York Jets | |
| 9 .New England Patriots | |
| 10. Buffalo Bills | 133-123520 |
| 11. Miami Dolphins | |
| 12. Carolina Panthers | 131-125 |
| 13. San Diego Chargers | 130-126 |
| 14. Denver Broncos | 129-127 |
| 15. Oakland Raiders | 128-128 |
| | |
| 16. Kansas City Chiefs | 127-129 |
| 16. Kansas City Chiefs 17. Washington Redskins | |
| | 126-130 |
| 17. Washington Redskins | 126-130 |
| 17. Washington Redskins 18. Minnesota Vikings T-19. Houston Texans | 126-130 |
| 17. Washington Redskins 18. Minnesota Vikings T-19. Houston Texans T-19. Baltimore Ravens | 126-130 |
| 17. Washington Redskins 18. Minnesota Vikings T-19. Houston Texans T-19. Baltimore Ravens 21. Cleveland Browns | 126-130 |
| 17. Washington Redskins 18. Minnesota Vikings T-19. Houston Texans T-19. Baltimore Ravens 21. Cleveland Browns 22. Indianapolis Colts | 126-130 |
| Washington Redskins | 126-130 |
| Washington Redskins | 126-130 |
| Washington Redskins | 126-130 |
| 17. Washington Redskins | 126-130 |
| 17. Washington Redskins | 126-130 |
| 17. Washington Redskins | 126-130 |
| Washington Redskins | 126-130 492 125-131 488 124-132 484 124-132 484 123-133 480 122-134 477 121-135 473 121-135 473 121-135 473 120-136 469 119-137 465 119-137 465 |
| 17. Washington Redskins | 126-130 492 125-131 488 124-132 484 124-132 484 123-133 480 122-134 477 121-135 473 121-135 473 121-135 473 121-135 473 121-135 473 121-135 473 120-136 469 119-137 465 119-137 465 118-138 461 |
| Washington Redskins | |

PRONUNCIATION GUIDE

| PLAYER | PRONUNCIATION |
|-----------------------|-------------------|
| Matt Asiata | |
| Moritz Böhringer | MO-ritz BO-ringer |
| Joe Berger | |
| Audie Cole | |
| Stefon Diggs | Steff-ON |
| Isame Faciane | |
| Brandon Fusco | FUSS-co |
| Taylor Heinicke | high-na-KEY |
| Danielle Hunter | |
| Linval Joseph | lin-VALL |
| Matt Kalil | |
| Jayron Kearse | JAY-rahn |
| Zac Kerin | CARE-in |
| Emmanuel Lamur | luh-MER |
| Cordarrelle Patterson | core-DARE-ul |
| Brian Robison | ROB-ah-sin |
| Andrew Sendejo | sin-DAY-ho |
| Joel Stave | STAH-vay |
| Shamar Stephen | STEF-an |
| Marcus Sherels | SHARE-els |
| Adam Thielen | THEE-lin |
| | |
| COACHES | PRONUNCIATION |
| Mike Priefer | PREE-fer |

Andrew Janocko.....juh-NO-coe

| Oldest Viking Player | Terence Newman | 38, born 9/7/78 |
|-----------------------------------|------------------|---|
| Youngest Viking Player | Laquon Treadwell | 21, born 6/14/95 |
| Most Seasons as a Viking | Chad Greenway | 11 |
| Most NFL Seasons | Shaun Hill | 15 |
| *College with the most Vikings | UCLA | 4 |
| *Conference with the most Vikings | SEC | 10 players on roste |
| Largest Viking | Linval Joseph | 6-4, 329 lbs |
| Smallest Viking | Blair Walsh | 5-10, 170 lbs |
| Former 1st-Round Draft Picks | 15 | Anthony Barr Sam Bradford Teddy Bridgewater Sharrif Floyd Chad Greenway Matt Kalil Jake Long Terence Newman Cordarrelle Patterson Adrian Peterson Xavier Rhodes Andre Smith Harrison Smith Laquon Treadwell Trae Waynes |
| Pro Bowlers | 12 | Anthony Barr Teddy Bridgewater Chad Greenway Everson Griffen Matt Kalil Jake Long Terence Newman Cordarrelle Patterson Adrian Peterson Kyle Rudolph Harrison Smith Blair Walsh |
| Coaches who played in the NFL | 3 | Hank Fraley Jerry Gray George Stewart |

*According to the 53-man roster

VIKINGS TEAM NOTES

2016 BY THE NUMBERS

0

Turnovers by the Vikings offense through the 1st 5 weeks of the 2016 regular season.

11

Defensive starters returning for the Vikings for a unit that ranked 5th in points allowed in 2015.

12

Career interceptions for S **Harrison Smith** since entering the League in 2012. Smith is 1 of 3 players (Luke Kuechly, CAR; Reshad Jones, MIA) in the NFL to have at least 12 INTs and 6.0 sacks since 2012.

23

Receiving yards for Odell Beckham, Jr. against the Vikings defense in Week 4, the lowest total of his career.

24

Career 50+ yard FGs for K **Blair Walsh**, marking a team record and the most in the NFL since he entered the League in 2012. Dan Bailey and Justin Tucker are tied for 2nd with 21.

47.6

Cam Newton's passer rating against the Vikings in Week 3. It is the 4th-lowest passer rating of Newton's career.

65.3

Opponent's passer rating against the Vikings in 2016, the lowest mark in the NFL. The Vikings have held teams under a 65.0 rating in 3 of the 5 contests.

70.7

Aaron Rodgers' passer rating against the Vikings in Week 2. It is the lowest passer rating of Rodgers career in his 17 games vs. the Vikings.

152

Consecutive passes without an INT for QB **Sam Bradford** dating back to last season, his 2nd longest such streak of his career. 169 consecutive passes without and INT is his career best.

236

QB **Shaun Hill's** passing yards at Tennessee (9/11) in his 1st start as a Viking. Hill was on Minnesota's 53-man roster for 80 games before seeing his first action as a Viking.

1,092

Receiving yards for 2nd-year WR **Stefon Diggs** in his 1st 17 career games. Diggs also has 77 receptions and 5 TDs.



2016 NFL STANDINGS

| AFC East | | | | | | | | | | |
|-------------|---|-----|------|------|------|------|-------|-----|-----|--------|
| Team | W | LΤ | Pct. | Home | Away | Div. | Conf. | PF | PA | Streak |
| New England | 5 | 10 | .833 | 3-1 | 2-0 | 1-1 | 4-1 | 149 | 91 | Won 2 |
| Buffalo | 4 | 20 | .667 | 2-1 | 2-1 | 1-1 | 1-2 | 162 | 103 | Won 4 |
| Miami | 2 | 4 0 | .333 | 2-1 | 0-3 | 0-1 | 2-3 | 118 | 134 | Won 1 |
| NY Jets | 1 | 40 | .200 | 0-2 | 1-2 | 1-0 | 1-3 | 92 | 136 | Lost 3 |
| | | | | | | | | | | |

| AFC North | | | | | | | |
|------------|------------|----------|--------|------|------|-----|--------|
| Team | WLT Pct. | Home Awa | y Div. | Conf | . PF | PA | Streak |
| Pittsburgh | 4 2 0 .667 | 3-0 1-2 | 1-0 | 3-1 | 154 | 123 | Lost 1 |
| Baltimore | 3 3 0 .500 | 1-2 2-1 | 1-0 | 3-1 | 117 | 115 | Lost 3 |
| Cincinnati | 2 4 0 .333 | 1-1 1-3 | 0-1 | 2-3 | 109 | 145 | Lost 2 |
| Cleveland | 0 6 0 .000 | 0-2 0-4 | 0-1 | 0-4 | 113 | 176 | Lost 6 |

| AFC South | | | | | | | | | | |
|--------------|---|----|------|------|------|------|-------|-----|-----|--------|
| Team | W | LΤ | Pct. | Home | Away | Div. | Conf. | PF | PA | Streak |
| Houston | 4 | 20 | .667 | 4-0 | 0-2 | 2-0 | 3-1 | 108 | 127 | Won 1 |
| Tennessee | 3 | 30 | .500 | 1-2 | 2-1 | 0-1 | 2-2 | 120 | 127 | Won 2 |
| Jacksonville | 2 | 30 | .400 | 1-2 | 1-1 | 1-0 | 1-2 | 101 | 127 | Won 2 |
| Indianapolis | 2 | 40 | .333 | 2-1 | 0-3 | 0-2 | 1-3 | 160 | 174 | Lost 1 |

| AFC West | | | | | | | | |
|-------------|------------|-----------|------|-------|-----|-----|--------|--|
| Team | WLT Pct. | Home Away | Div. | Conf. | PF | PA | Streak | |
| Denver | 4 2 0 .667 | 2-1 2-1 | 0-1 | 2-1 | 140 | 108 | Lost 2 | |
| Oakland | 4 2 0 .667 | 1-2 3-0 | 1-1 | 3-1 | 152 | 163 | Lost 1 | |
| Kansas City | 3 2 0 .600 | 2-0 1-2 | 2-0 | 3-2 | 109 | 102 | Won 2 | |
| San Diego | 2 4 0 .333 | 2-1 0-3 | 1-2 | 2-3 | 173 | 155 | Won 1 | |

| NFC East | | | | | | | | |
|--------------|------------|-----------|------|------|-----|-----|--------|--|
| Team | WLT Pct. | Home Away | Div. | Conf | PF | PA | Streak | |
| Dallas | 5 1 0 .833 | 2-1 3-0 | 1-1 | 4-1 | 159 | 107 | Won 5 | |
| Washington | 4 2 0 .667 | 2-2 2-0 | 2-1 | 2-1 | 142 | 142 | Won 4 | |
| Philadelphia | 3 2 0 .600 | 2-0 1-2 | 0-1 | 1-2 | 135 | 78 | Lost 1 | |
| NY Giants | 3 3 0 .500 | 2-1 1-2 | 1-1 | 2-3 | 116 | 131 | Won 1 | |

| NFC North | | | | | | | | | |
|-----------|-----|-------|------|--------|------|-------|-----|-----|--------|
| Team | WL. | Pct. | Home | e Away | Div. | Conf. | PF | PA | Streak |
| Minnesota | 500 | 1.000 | 3-0 | 2-0 | 1-0 | 3-0 | 119 | 63 | Won 5 |
| Green Bay | 320 | .600 | 2-1 | 1-1 | 1-1 | 2-2 | 114 | 113 | Lost 1 |
| Detroit | 330 | .500 | 2-1 | 1-2 | 0-2 | 2-2 | 150 | 153 | Won 2 |
| Chicago | 150 | .167 | 1-2 | 0-3 | 1-0 | 1-2 | 101 | 143 | Lost 2 |

| NFC South | | | | | | | | | |
|-------------|-------|------|------|--------|------|-------|-----|-----|--------|
| Team | WLT | Pct. | Home | e Away | Div. | Conf. | PF | PA | Streak |
| Atlanta | 4 2 0 | .667 | 1-1 | 3-1 | 2-1 | 2-2 | 199 | 166 | Lost 1 |
| New Orleans | 2 3 0 | .400 | 1-2 | 1-1 | 1-1 | 1-2 | 155 | 168 | Won 2 |
| Tampa Bay | 2 3 0 | .400 | 0-2 | 2-1 | 2-0 | 2-2 | 94 | 142 | Won 1 |
| Carolina | 1 5 0 | .167 | 1-2 | 0-3 | 0-3 | 1-4 | 161 | 176 | Lost 4 |

| NFC West | | | | | | | | | | | |
|----------|---------------|---|----|------|------|--------|------|-------|-----|-----|--------|
| | Team | W | LT | Pct. | Home | e Away | Div. | Conf. | PF | PA | Streak |
| | Seattle | 4 | 10 | .800 | 3-0 | 1-1 | 1-1 | 2-1 | 105 | 78 | Won 3 |
| | Los Angeles | 3 | 30 | .500 | 1-1 | 2-2 | 2-1 | 3-2 | 110 | 137 | Lost 2 |
| | Arizona | 2 | 30 | .400 | 1-2 | 1-1 | 1-1 | 2-1 | 125 | 101 | Won 1 |
| | San Francisco | 1 | 50 | .167 | 1-2 | 0-3 | 1-2 | 1-4 | 127 | 185 | Lost 5 |

VIKINGS 2016 TEAM NOTES



FIRST ROUND FOCUS

The Vikings feature 15 players on the roster who entered the NFL as 1st-round draft choices, 11 of which were selected by the Vikings.

VIKINGS 1ST-ROUND TALENTS

| PLAYER, TEAM | SEASON, SELECTION |
|----------------------------------|-------------------|
| Terence Newman, Dallas | 2003, #5 |
| Chad Greenway, Minnesota | |
| Adrian Peterson, Minnesota | |
| Jake Long, Miami | 2008, #1 |
| Andre Smith, Cincinnati | 2009, #6 |
| Sam Bradford, St. Louis | 2010, #1 |
| Matt Kalil, Minnesota | 2012, #4 |
| Harrison Smith, Minnesota | |
| Sharrif Floyd, Minnesota | |
| Xavier Rhodes, Minnesota | |
| Cordarrelle Patterson, Minnesota | |
| Anthony Barr, Minnesota | 2014, #9 |
| Teddy Bridgewater, Minnesota | |
| Trae Waynes, Minnesota | |
| Laquon Treadwell, Minnesota | |
| | |

ALOHA VIKINGS

The Vikings have 12 players who have earned a combined 23 Pro Bowl honors.

PRO BOWL BERTHS AMONG VIKINGS

| PLAYER | SEASONS |
|--------------------------------|------------------------------------|
| Adrian Peterson, RB, 7 | 2007, '08, '09, '10, '12, '13, '15 |
| Chad Greenway, LB, 2 | |
| Terence Newman, CB, 2 (Dallas) | |
| Jake Long, T, 4 (Miami) | |
| Matt Kalil, T, 1 | |
| Kyle Rudolph, TE, 1 | |
| Blair Walsh, K, 1 | |
| Cordarrelle Patterson, KR, 1 | |
| Everson Griffen, DE, 1 | |
| Harrison Smith, S, 1 | |
| Anthony Barr, LB, 1 | |
| Teddy Bridgewater, QB, 1 | |

HOUSEWARMING PARTY

The Vikings opened U.S. Bank Stadium in style with a nationally-televised NBC Sunday Night Football game vs. border rival Green Bay (9/18). The 17-14 win gave the Vikings a 3-0 mark when opening their home fields, at Met Stadium in 1961 (the opening game of the franchise), the Metrodome in 1982 and now U.S. Bank Stadium. Packers WR Jordy Nelson scored the 1st TD in the new stadium on a 1-yard pass from Aaron Rodgers at 5:04 in the 1st quarter. **Vikings TE Kyle Rudolph scored the 1st Vikings TD in the venue at 10:14 of the 2nd quarter on an 8-yard scoring throw from Sam Bradford.**

VIKINGS OPENING GAMES AT THEIR STADIUMS

| GAME | SCORE |
|---|---------|
| Met Stadium, 9/17/61 vs. Chicago (32,236) | W 37-13 |
| HHH Metrodome, 9/12/82 vs. Tampa Bay (58,44) | W 17-10 |
| U.S. Bank Stadium, 9/18/16 vs. Green Bay (68,813) | W 17-14 |

SUPER MEN

The Vikings have 3 players and 4 coaches who have been in the Super Bowl, including Head Coach Mike Zimmer, who helped Dallas claim Super Bowl XXX.

VIKINGS WITH SUPER BOWL EXPERIENCE

| PARTICIPANT, TEAM | SUPER BOWL |
|------------------------------------|---------------------------------------|
| Mike Zimmer, Dallas | XXX vs. Pittsburgh |
| Norv Turner, Dallas | XXVII vs. Buffalo, XXVIII vs. Buffalo |
| Hank Fraley, Philadelphia (player) | XXXIX vs. New England |
| Adam Zimmer, New Orleans | XLIV vs. Indianapolis |
| Linval Joseph, NY Giants (player) | XLVI vs. New England |
| Justin Trattou, NY Giants (player) | XLVI vs. New England |
| Alex Boone, San Francisco (player) | XLVII vs. Baltimore |
| Ronnie Hillman, Denver (player) | 50 vs. Carolina |

TEAM RECORDS SINCE 1970 MERGER \\

The Vikings **402 wins since the 1970 AFL-NFL merger rank 6th in the NFL** over that span and trail only behind Dallas and San Francisco in the NFC. The Vikings have won 17 Division titles since the 1970 season, the 4th-most among NFL teams, and have made 26 playoff appearances, the 3rd-most in the NFL and 2nd in the NFC behind only Dallas.

Wins by NFL teams since the 1970 AFL-NFL merger

| Team | Wins |
|------------------|------|
| 1) Pittsburgh | 437 |
| 2) Denver | 421 |
| 3) Dallas | 418 |
| 4) Miami | 416 |
| 5) New England | 404 |
| 6) Minnesota | 402 |
| 7) San Francisco | 401 |

Playoff berths by NFL teams since the 1970 AFL-NFL merger

| Team | Playoffs |
|------------------|----------|
| 1) Pittsburgh | 28 |
| 2) Dallas | 27 |
| 3) Minnesota | 26 |
| 4) San Francisco | 24 |

Division titles by NFL teams since the 1970 AFL-NFL merger

| Team | Playoffs |
|------------------|----------|
| 1) Pittsburgh | 21 |
| 2) San Francisco | 19 |
| 3) Dallas | 18 |
| 4t) Minnesota | 17 |
| 4t) New England | 17 |

HOME FIELD ADVANTAGE

The Vikings began a 2-year stint at TCF Bank Stadium in 2014 hoping to continue the strong home record they have held throughout their history. The Vikings finished 11-6 (11-5 in 2014-15) in their 17 regular season games at TCF Bank Stadium. The Vikings have amassed the 3rd-most home wins by an NFL team since the 1970 AFL-NFL merger. The club moved from Metropolitan Stadium following the 1981 season, playing at Mall of America Field at HHH Metrodome starting in 1982. The Vikings played 260 regular season and playoff games indoors, notching a 168-92 record. In 2010 the team endured the loss of the final 2 home games of the season following the collapse of the Dome roof due to heavy snows and blizzard conditions. The Vikings played "host" to the NY Giants at Detroit's Ford Field and played the regular season home finale at TCF Bank Stadium on the University of Minnesota campus when Chicago visited for a Monday Night Football matchup on 12/20/10. Ironically, the game was 29 years to the day since the last outdoor Vikings game in Minnesota, the finale at Met Stadium on 12/20/81 against Kansas City.

Home records of NFL teams since the 1970 AFL-NFL merger

| Team | Wins |
|---------------|-----------|
| Pittsburgh | 259-99-1 |
| Denver | |
| Minnesota | 241-118-1 |
| Miami | |
| Dallas | |
| New England | |
| Green Bay | |
| San Francisco | |

Vikings best home records- regular season

| Team | Record | |
|------|--------|----------------|
| 1989 | 8-0 | |
| 1998 | | 9-1 w/playoffs |
| 2009 | | 9-0 w/playoffs |
| 1969 | | |
| 1970 | 7-0 | |
| 1973 | | 9-0 w/playoffs |
| 1975 | 7-0 | |

VIKINGS 2015 TEAM NOTES



4 QUARTERS OR MORE

The Vikings OT win vs. St. Louis in 2015 was the 2nd in TCF Bank Stadium and the current 4-game OT win streak is the longest in Vikings history. **The Vikings are 3-0 in OT games under Mike Zimmer.**

Vikings Recent OT Games

| Game | Score |
|-------------------------|---------|
| 11/8/15 vs. St. Louis | 21-18 W |
| 12/7/14 vs. NY Jets | 30-24 W |
| 10/26/14 at Tampa Bay | 19-13 W |
| 12/1/13 vs. Chicago | |
| 11/24/13 at Green Bay | |
| 9/9/12 vs. Jacksonville | |

SPECIAL DELIVERY

The Vikings have notched **6 KO Return TDs, 5 PR TDs and 2 TDs on blocked punt returns** during the 6 seasons (2011-16) Mike Priefer has led the Vikings special teams units. The Vikings return and coverage units rank among the NFL leaders in recent seasons. Marcus Sherels extended his own team record with his 5th career PR TD vs. Houston (10/9/16), double the number of the next 2 Vikings punt returners.

| 2011-1 | 6 NFL S | pecial | Teams | TDs |
|--------|---------|--------|-------|-----|
| | | | | |

| Team | Special Teams TDs |
|-----------------|--------------------------------|
| 1) Minnesota | |
| 2) Philadelphia | 12- (5 PR, 3 KR, 4 BPR) |
| 3) Baltimore | 10- (4 PR, 4 KR, 1 BPR, 1 BFG) |

2013-16 NFL Punt Return Average

| Team | PR Avg |
|--------------|--------|
| 1) Minnesota | |
| 2) Baltimore | 11.4 |

2011-16 NFL Kickoff Return Average

| Team | KOR Avg. |
|----------------|----------|
| 1) Baltimore | |
| 2) Minnesota | |
| 3) Kansas City | |

| 2011-16 NFL | Kickoff Return | <u>Touchdowns</u> |
|-------------|----------------|-------------------|
| | | |

| Team | KO Returns/TDs |
|------------------|----------------|
| 1) Minnesota | |
| 2) Baltimore | |
| 3t) Kansas City | |
| 3t) Philadelphia | 203/3 |

VIKINGS BLOCK PARTY

The Vikings set a club record with 2 blocked punts for TDs vs. Carolina (11/30/14). Vikings WR **Adam Thielen** blocked the 1st punt of the day and returned it for the TD, becoming only the 4th Viking to do so in team history and the 1st since 1973. In the 2015 season opener at San Francisco (9/14), **Andrew Sendejo** blocked Phil Dawson's 1st FG attempt of the season and **Marcus Sherels** returned it 44 yards, the 2nd-longest in Vikings history.

| Longest Blocked FG Return- Vikings | |
|---|-----------------|
| Player, Game | Blocked FG Ret. |
| Antoine Winfield, at New Orleans, 10/6/08 | 59t |
| Marcus Sherels, at San Francisco, 9/14/15 | |

Blocked Punts Returned for TDs in a Game- NFL (*- both in a half, both in 1st) Game TDs

| NY Giants vs. Philadelphia, 10/24/43 | 2 |
|--|-----------|
| Miami vs. Baltimore, 11/11/73 | 2 |
| Detroit vs. Green Bay, 9/21/75 | 2* |
| Kansas City vs. Cleveland, 9/30/90 | |
| Minnesota vs. Carolina, 11/30/14 | |
| Longest Blocked Punt Return TDs - Vikings | |
| Longest Blocked Punt Return TDs - Vikings | |
| Longest Blocked Punt Return TDs - Vikings Player, Game | TD |
| Longest Blocked Punt Return TDs - Vikings Player, Game Everson Griffen, vs. Carolina, 11/30/14 | TD 43t |
| Longest Blocked Punt Return TDs - Vikings Player, Game | TD 43t |

Most Blocked Punts in a Game - Vikings Players, Game Punt Blocks Adam Thielen, Jasper Brinkley; vs. Carolina, 11/30/14....... 2 Rick Bell, Randy Holloway; vs. Chicago, 12/11/83......2

SCORING SPREE

Cordarrelle Patterson tied the 3rd-fastest score to open a game in Vikings history twice with 105 and 109-yard kickoff returns.

Flam and Flam

Fastest Scores in Vikings History

| Elapsed lime |
|--------------|
| n0:12 |
| 0:12 |
| 9t KOR 0:13 |
| t KOR 0:13 |
| 0:13 |
| 0:13 |
| |

THE REAL CORDARRELLE DEAL

Cordarrelle Patterson returned his 4th career KOR TD vs. Seattle (12/6/15), 1 shy of matching the team record and tied the team mark with 2 in a season. Patterson led the NFL in KO return average at 31.8 in 2015 and as a rookie in 2013.

2016 NFL Kickoff Return Leaders

| Player, Team | Avg | |
|----------------------------------|-------|---|
| Cordarrelle Patterson, Minnesota | 7/209 | j |
| Devin Hester, Baltimore | | |

| Devin Hester, Baltimore |
|---|
| 2013-16 NFL Kickoff Return Touchdowns Player, Season TDs Cordarrelle Patterson, Minnesota 4 Jacoby Jones 2 Knile Davis 2 |
| Longest Kickoff Returns- Vikings Yards Player, Game Yards Cordarrelle Patterson, vs. Green Bay, 10/27/13 109t Cordarrelle Patterson, at Chicago, 9/15/13 105t Percy Harvin, at Detroit, 9/30/12 105t Percy Harvin, at Atlanta, 11/27/11 104 Aundrae Allison, vs. Detroit, 12/2/07 104t Percy Harvin, at San Diego, 9/11/11 103t Cordarrelle Patterson, vs. Seattle, 12/6/15 101t Percy Harvin, vs. San Francisco, 9/27/09 101t Lance Rentzel, vs. Baltimore, 11/14/65 101t Edite Payton, vs. Oakland, 9/14/81 99t Clinton Jones, vs. NY Giants, 11/5/67 96t Cordarrelle Patterson, at Oakland, 11/15/15 93t Herschel Walker, vs. Philadelphia, 11/19/89 93t |
| Vikings Kickoff Return Average- Season Player, Season Cordarrelle Patterson, 2013 |
| NFL Kickoff Return Average in a Season since 1970 NFL MergerPlayer, Team, SeasonAvgJim Duncan, Baltimore, 197035.4Ron Brown, LA Rams, 198532.8Cecil Turner, Chicago, 197032.7Cordarrelle Patterson, Minnesota, 201332.4 |
| Career KO Return TDs- Vikings KOR TDs Player KOR TDs Percy Harvin 5 Cordarrelle Patterson 4 |
| Single-Season KO Return TDs- Vikings Player KOR TDs Cordarrelle Patterson, 20152 (93t, 101t) Cordarrelle Patterson, 20132 (105t, 109t) Percy Harvin, 2009 |
| Career 50+ Yard KO Returns- VikingsPlayer50+ ReturnsCordarrelle Patterson11Percy Harvin9 |
| Single-Season 50+ Yard KO Returns- Vikings Player 50+ Returns Cordarrelle Patterson, 2013 |
| Longest Plays in NFL History Player, Game Cordarrelle Patterson, Minn vs. GB (10/23/07)109t KOR Antonio Cromartie, SD at Minn (11/4/07)109t missed FG return Jacoby Jones, Balt vs. Dall (10/14/12) |

Nathan Vasher, Chi vs. SF (11/13/05) 108t missed FG return



TRADE BRINGS BRADFORD ABOARD

Sam Bradford was acquired on September 3 in a trade with Philadelphia that sent the Vikings 1st-round pick in 2017 and a 4th-round pick in 2018 to the Eagles. The former #1 overall pick in 2010, Bradford joins the Vikings with some key friendships already in place. He was college teammates with Adrian Peterson, played with fellow QB Shaun Hill in St. Louis (2014) and was coached by Vikings TÉ coach Pat Shurmur in both St. Louis (2010) and Philadelphia (2015) when Shurmur was the offensive coordinator for both clubs. Bradford had a career-high 3,725 yards and career-best 65.0 completion % for the Eagles in 2015. In his 66 career starts, Bradford has had a 100-yard rusher in the backfield with him 10 times, he has notched a 6-3-1 record in those games. Bradford started his 1st game as a Viking in the home opener against Green Bay (9/18), opening U.S. Bank Stadium with a strong performancethrowing for 286 yards and 2 TDs in the win. Bradford won his 2nd start as a Viking at defending NFC champion Carolina (9/25), leading a 2ndhalf surge that keyed a 22-10 Vikings win. Dating back to the 2015 Eagles season finale, Bradford has won 5 straight starts, the longest streak of his career. Bradford did not thow an interception and was not sacked vs. NY Giants (10/3) as the club won its 1st game on Monday Night Football since 2009. Dating back to the 2015 season finale, Bradford has 4 games with a passer rating of 100+ points in the past 5 contests.

2016 NFL Passer Rating Leaders

| Player | |
|---------------------------|--|
| Matt Ryan, Atlanta | |
| Sam Bradford, Minnesota | |
| Matthew Stafford, Detroit | |

2016 NFL Passing Completion % Leaders (min. 50 attempts) Player

| Flayer | |
|-------------------------|------|
| Tom Brady, New England | 76.0 |
| Sam Bradford, Minnesota | 70.4 |

2015-16 NFL Completion % - Since Week 17 2015 (1/3/16 - present) Player (min 75 att)

| Sam Bradford | 72.4 |
|------------------|------|
| Tom Brady | 71.9 |
| Matthew Stafford | |

2015-16 NFL Passer Rating - Since Week 17 2015 (1/3/16 - present)

| Player (min 75 att) | |
|---------------------|--|
| Tom Brady | |
| Matt Ryan | |
| Sam Bradford | |
| Matthew Stafford | |

Bradford Career-High Passer Rating Games

Game

| at Houston, 10/13/13 | 12/16, 117 yds, 3 TD, 0 INT, 134.6 |
|-------------------------|------------------------------------|
| vs. Houston, 10/9/162 | 2/30, 271 yds, 2 TD, 0 INT, 123.1 |
| at Washington, 10/4/15 | 15/28, 270 yds, 3 TD, 0 INT, 122.6 |
| vs. Green Bay, 9/18/162 | 2/31, 286 yds, 2 TD, 0 INT, 121.2 |

Passing Yards in a Vikings QB's 1st Start

| PI | ay | e |
|----|----|---|
| | | |

| Todd Bouman, vs. Tennessee (12/9/01) | |
|--|--|
| Teddy Bridgewater, vs. Atlanta (9/28/14) | |
| Sam Bradford, vs. Green Bay (9/18/16) | |

TAKING CARE OF THE BALL

The Vikings have started 2 different QBs in the opening 3 games of the season and gone 5-0 behind Sam Bradford and Shaun Hill. Neither QB has thrown an INT on the season and the Vikings have not had an offensive turnover. The Vikings lone lost fumble on the season came on a defensive play when a Vikings player picked up a Green Bay fumble and then fumbled the ball back to the Packers in the home opener.

NFL Turnover Ratio

| leam | |
|-------------------|----------------------------|
| Minnesota +11 (12 | 2 takeaways, 1 turnovers) |
| Buffalo+8 (| 12 takeaways, 4 turnovers) |
| Philadelphia+6 | (8 takeaways, 2 turnovers) |

BRADFORD'S CAREER PASSING

PASSING

| YearGP/GS | Att. | Comp. | Pct. | YardsYo | ls/Att | TD | INT | LG | Sk/Yds I | Rating |
|--|--------|---------|------|---------|--------|----|-----|-----|----------|--------|
| 2010 (St. L) 16/16 | 590 | 354 | 60.0 | 3,512 | 6.0 | 18 | 15 | 49 | 34/244 | 76.5 |
| 2011 (St. L) 10/10 | 357 | 191 | 53.5 | 2,164 | 6.1 | 6 | 6 | 68 | 36/248 | 70.5 |
| 2012 (St. L) 16/16 | 551 | 328 | 59.5 | 3,702 | 6.7 | 21 | 13 | 80t | 35/233 | 82.6 |
| 2013 (St. L) 7/7 | 262 | 159 | 60.7 | 1,687 | 6.4 | 14 | 4 | 73 | 15/97 | 90.9 |
| 2014 (St. L)ii | njured | reserve | | | | | | | | |
| 2015 (Phil)14/14 | 532 | 346 | 65.0 | 3,725 | 7.0 | 19 | 14 | 78t | 28/200 | 86.4 |
| 2016 (MIN) 4/4 | 125 | 88 | 70.4 | 990 | 7.9 | 6 | 0 | 46 | 8/66 | 109.8 |
| Totals66/66 | 2,417 | 1,466 | 60.7 | 15,780 | 6.5 | 84 | 52 | 80t | 156/1088 | 82.5 |
| Record as Starter (regular/playoffs): 29-37-1; 7-9 in 2010, 1-9 in 2011, 7-8-1 in 2012, 3-4 in 2013, 7/7 in 2015, 4-0 in 2016. | | | | | | | | | | |

BRADFORD'S TOUCHDOWNS

| BRADFORD S TOUCHL | JOWINS |
|-------------------------|---|
| GAME | Play |
| vs. Arizona, 9/12/10 | |
| at Oakland, 9/19/10 | |
| vs. Washington, 9/26/10 | |
| | |
| | |
| | |
| | |
| | |
| | |
| | 36 pass to M. Hoonmanawanui, 2 pass to B. Bajema, 26 pass to Bajema |
| | |
| | |
| | |
| | |
| | |
| | |
| | |
| | |
| | |
| | |
| | |
| | |
| | |
| | |
| | |
| | |
| | |
| | |
| | |
| | |
| | 2 pass to A. Pettis |
| | |
| | |
| | |
| | |
| | |
| | |
| | 4 pass to Z. Stacy |
| | |
| | |
| | |
| | |
| | |
| | |
| | |
| | 2 pass to J. Huff |
| | |
| | |
| | |
| | |
| | |
| | |
| | |
| | |
| | |
| | |
| 1 U l d l | |



DIGG THIS

Vikings rookie WR **Stefon Diggs** notched his 1st career 100-yard receiving game in his 1st career start and his 2nd career game played. Diggs' 129-yard outing vs. Kansas City (10/18/15) is the 5th-best among NFL rookies in 2015. **Diggs became the 1st Vikings rookie to lead the team in receptions (52)** in the 55-season history of the Vikings franchise. Diggs notched his 4th career 100-yard game in the in the Vikings home opener vs. Green Bay (9/18). The Vikings are 4-0 when Diggs goes for 100 yards.

| 2016 NFL Receiving Yards in a Game | Yards |
|---|-----------------------------|
| Player, Game Julio Jones, Atlanta vs. Carolina (10/2) | |
| Julio Jones, Atlanta VS. Carolina (10/2) | |
| Odell Beckham Jr., NY Giants vs. Baltimore (10/16) | |
| Marvin Jones, Detroit at Green Bay (9/25) | 205 |
| Stefon Diggs, Minnesota vs. Green Bay (9/18) | |
| Greg Olsen, Carolina vs. Tampa Bay (10/10) | 181 |
| 2016 NFL Receiving Yards Per Game | |
| Player | YPG/Games |
| Julio Jones, Atlanta | |
| Greg Olsen, Carolina | |
| A.J. Green, Cincinnati | |
| Amari Cooper, Oakland | |
| Odell Beckham, NY Giants | |
| Stefon Diggs, Minnesota | |
| | |
| Diggs' Career 100-Yard Games | D 0/1 |
| Game | Rec/Yds/TD |
| vs. Kansas City, 10/18/15, W 16-10 at Detroit, 10/25/15, W 28-19 | |
| at Tennessee, 9/11/16, W 25-16 | 7/103/0 |
| vs. Green Bay, 9/18/16, W 17-14 | 9/182/1 |
| vs. creen buy, 5/10/10, w 17/14 | |
| Vikings 100-Yard Games in Opening 2 Seasons | |
| Player, Seasons | 100+ Games |
| Randy Moss, 1998-99 | |
| John Gilliam, 1972-73 Cris Carter, 1990-91 | |
| Anthony Carter, 1985-86 | |
| Stefon Diggs, 2015-16 | |
| Sammy White, 1976-77 | 4 |
| Ahmad Rashad, 1976-77 | |
| Nate Burleson, 2003-04 | 4 |
| Bernard Berrian, 2008-09 | 4 |
| Percy Harvin, 2009-10 | 4 |
| Vikings Receiving Yards in Opening 3 Games of a | Faaran |
| Player, Season | Yards |
| Gene Washington, 1969 | |
| Stefon Diggs, 2016 | |
| Cris Carter, 1997 | |
| | |
| Vikings With 100+ Receiving in Opening 2 Games | <u>of a Season</u> Yards |
| Player, Season Gene Washington, 1969 | 152 172 |
| Cris Carter, 1997 | |
| Stefon Diggs, 2016 | |
| Steron Diggs, 2010 | |
| Vikings Single-Game Receiving Yards | |
| Player, Game | Yards |
| Sammy White, vs. Detroit, 11/7/76 | |
| Randy Moss, at Chicago, 11/14/99 | |
| Paul Flatley, at San Francisco, 10/24/65 | 202 |
| Sidney Rice, vs. Detroit, 11/15/09 Randy Moss, at Green Bay, 10/5/98 | 201 100 |
| Anthony Carter, vs. Detroit, 11/6/88 | 190 190 |
| Antony Carter, vs. Detroit, 11/0/88 | |
| Stefon Diggs, vs. Green Bay, 9/18/16 | |
| | |
| Vikings Rookie Receptions in a Season | _ |
| Player, Season | Receptions |
| Randy Moss, 1998 | |
| Percy Harvin, 2009 | |
| Stefon Diggs, 2015 | |
| | |

HILL AT THE HELM

Shaun Hill enters his 15th NFL season in 2016, joining Vikings CB Terence Newman as the most veteran players on the roster. Hill originally entered the NFL as a rookie free agent in 2002 with the Vikings, serving as a backup QB from 2002-05. Hill signed with San Francisco as a free agent where he spent 2006-09, getting his first experience working with offensive coordinator Norv Turner and getting his first career starts, opening 16 games over 3 seasons for the Niners and posting a 10-6 record. Hill went on to start a career-high 10 games for Detroit in 2010 and played for the Lions from 2010-13. He spent 2014 with St. Louis where he started 8 games before returning to Minnesota for the 2015 season. Hill won his 1st start as a Viking in the 2016 opener at Tennessee. Hill's smart play is one of the key reasons the Vikings joined only Oakland and Dallas in Week 1 as teams without a sack or turnover.

HILL'S CAREER PASSING

PASSING

| YearGP/GS | Att. | Comp. | Pct. | Yards | Yds/Att | TD | INT | LG | Sk/Yds | Rating |
|------------------|-------|-------|------|-------|---------|----|-----|-----|--------|--------|
| 2005 (Min) 1/0 | 0 | 0 | 0.0 | 0 | 0.0 | 0 | 0 | 0 | 0/0 | 0.0 |
| 2007 (SF) 3/2 | 79 | 54 | 68.4 | 501 | 6.3 | 5 | 1 | 26 | 6/31 | 101.1 |
| 2008 (SF) 9/8 | 288 | 181 | 62.8 | 2,046 | 7.1 | 13 | 8 | 48t | 23/148 | 87.5 |
| 2009 (SF) 6/6 | 155 | 87 | 56.1 | 843 | 6.1 | 5 | 2 | 61 | 18/107 | 79.6 |
| 2010 (Det) 11/10 | 416 | 257 | 61.8 | 2,686 | 6.5 | 16 | 12 | 75t | 17/113 | 81.3 |
| 2011 (Det) 2/0 | 3 | 2 | 66.7 | 33 | 11.0 | 0 | 0 | 28 | 0/0 | 103.5 |
| 2012 (Det) 1/0 | 13 | 10 | 76.9 | 172 | 13.2 | 2 | 0 | 46t | 0/0 | 157.9 |
| 2013 (Det) 1/0 | 0 | 0 | 0.0 | 0 | 0.0 | 0 | 0 | 0 | 0/0 | 0.0 |
| 2014 (StL) 9/8 | 229 | 145 | 63.3 | 1,657 | 7.2 | 8 | 7 | 63t | 18/116 | 83.9 |
| 2015 (Min) 3/0 | 7 | 2 | 28.6 | 15 | 2.1 | 0 | 0 | 9 | 1/11 | 39.6 |
| 2016 (Min) 1/1 | 33 | 18 | 54.5 | 236 | 7.1 | 0 | 0 | 33 | 0/0 | 77.3 |
| Totals47/35 | 1,223 | 756 | 61.8 | 8,289 | 6.8 | 49 | 30 | 75t | 83/526 | 85.0 |
| | | | | | | | | | | |

Record as Starter (regular/playoffs): 17-18; 2-0 in 2007, 5-3 in 2008, 3-3 in 2009, 3-7 in 2010, 3-5 in 2014, 1-0 in 2016

| - | | 1110 |
|----|-----|------|
| RU | ιхн | ING |
| | | |

| Year Att. | Yards | Avg. | LG | TD |
|-----------------|-------|------|----|----|
| 2005 (Min)2 | -2 | -1.0 | -1 | 0 |
| 2007 (SF) 12 | 14 | 1.2 | 12 | 1 |
| 2008 (SF) 24 | 115 | 4.8 | 24 | 2 |
| 2009 (SF)8 | 70 | 8.8 | 22 | 0 |
| 2010 (Det) 22 | 123 | 5.6 | 40 | 0 |
| 2011 (Det)1 | -1 | -1.0 | -1 | 0 |
| 2012 (Det)1 | -1 | -1.0 | -1 | 0 |
| 2013 (Det)2 | -2 | -1.0 | -1 | 0 |
| 2014 (St. L) 10 | 10 | 1.0 | 9 | 1 |
| 2015 (Min)4 | -5 | -1.3 | -1 | 0 |
| 2016 (Min)2 | 8 | 4.0 | 9 | 0 |
| Totals | 329 | 3.7 | 40 | 4 |

HILL'S TOUCHDOWNS

| | HILL'S TOUCHDOWNS |
|--|-------------------------|
| PLAY | |
| | vs. Minnesota, 12/9/07 |
| | |
| | vs. Tampa Bay, 12/23/07 |
| | |
| | at Arizona, 11/10/08 |
| | |
| | |
| | |
| | |
| | |
| | |
| | |
| | |
| | |
| | |
| | |
| | |
| 1 pass to C. Johnson, 3 pass to B. Pettigrew, 26 pass to N. Burleson | |
| | |
| | |
| 9 pass to N. Burleson, 14 pass to C. Johnson | |
| | |
| | |
| | |
| | |
| | |
| | |
| | |
| | |
| | |
| | TOTAL |
| | |



RUDOLPH THE RED ZONE REINDEER

Kyle Rudolph is averaging a TD every 8.1 catches for his career (203rec/25 TDs). Rudolph became the 6th Vikings TE to break the 100-yard mark receiving in a game and his 106 yards vs. Green Bay rank 6th by a Vikings TE. The 2012 Pro Bowl MVP is set to break the Vikings career TD receptions by a TE mark of 28 by Steve Jordan. Rudolph scored the 1st Vikings TD in U.S. Bank Stadium during the home opener against Green Bay (9/18), catching an 8-yard TD pass from Sam Bradford.

2016 NFL 3rd-Down Receiving Leaders

| Player | 3rd-Down Rec. |
|-----------------------------|---------------|
| Eddie Royal, Chicago | |
| Jordan Reed, Washington, TE | |
| Amari Cooper, Oakland | |
| Jarvis Landry, Miami | |
| Cole Beasley, Dallas | |
| DeAndre Hopkins, Houston | |
| Kyle Rudolph, Minnesota, TE | |
| 3 others tied with | |

2016 NFL Receptions for 1st Downs by TEs

| Player | Rec for 1st Down |
|-----------------------------|------------------|
| Greg Olsen, Carolina, TE | |
| Jordan Reed, Washington, TE | |
| Kyle Rudolph, Minnesota, TE | |

Vikings Career TD Receptions by TEs

| Player | TDs |
|---|------------|
| Steve Jordan | |
| Kyle Rudolph | 25 |
| Vikings Single-Season TD Receptions by TEs | |
| Player | TDs |
| Visanthe Shiancoe, 2009 | |
| Kyle Rudolph, 2012 | 9 |
| <u>Vikings Single-Game Receiving Yards by TEs</u> | |
| Player, Game | Yards |
| Steve Jordan, at Washington, 11/2/86 | |
| Visanthe Shiancoe, vs. Atlanta, 12/21/08 | |
| Gordon Smith, at San Francisco, 11/26/61 | 123 |
| Joe Senser, vs. NY Jets, 12/26/82 | |
| Steve Jordan, vs. Green Bay, 9/28/86 | 112 |
| Kyle Rudolph, vs. Green Bay, 11/22/15 | |
| Vikings Career Receptions by TEs | |
| Player | Receptions |
| Steve Jordan | |
| Visanthe Shiancoe | 208 |

| Vikings Career Yards by TEs | |
|-----------------------------|--|
| Jim Kleinsasser192 | |
| Kyle Rudolph201 | |
| Visanthe Shiancoe | |

| Vikings career rarus by res | |
|-----------------------------|-------|
| Player | Yards |
| Steve Jordan | 6,307 |
| Visanthe Shiancoe | |
| Kyle Rudolph | 2.002 |
| | , |

O-LINE OVERHAUL

The Vikings offensive line went through an overhaul with only C Joe Berger returning to start at the same spot as they did during 2015. Brandon Fusco moved from LG to RG to make way for free agent pickup LG Alex Boone, T.J. Clemmings moved into LT following Matt Kalil's injury and Jeremiah Sirles took over at RT when Andre Smith went on IR. Veteran line coach Tony Sparano was hired to tutor the unit for 2016. During the bye week the club signed former 2008 #1 overall draft pick OT Jake Long. **The Vikings have started 3 different o-line combos in the opening 5 games of the season.**

2016 Vikings Offensive Line Starters

| LT T.J. Clemmings^ | 4th round, 2015, #110 |
|-------------------------|---|
| LG Alex Boone | undrafted, 2009 (San Francisco) |
| C Joe Berger* | 6th Round, 2005, #183 overall (Carolina) |
| RG Brandon Fusco^ | 6th Round, 2011, #172 overall |
| RT Jeremiah Sirles | undrafted, 2014 (San Diego) |
| *returns to same positi | ion as 2015; ^starter in 2015 at different position |

A SPECIAL KIND OF THIELEN

WR **Adam Thielen**, a native of Detroit Lakes, MN and product of Minnesota State University (formerly Mankato State), has been making the most of his opportunities since he was signed as a rookie free agent following the rookie tryout camp and eventually landed a spot on the 2013 Vikings practice squad where he stayed all season. He earned his 1st career start in 2014 at New Olreans and led the team in catches in 2014 at Green Bay. For his performance against Carolina in 2014, Thielen was recognized as the **NFC Special Teams Player of the Week**. In the 2014 finale vs. Chicago, Thielen notched his 1st career receiving TD on a 44-yard strike from Teddy Bridgewater.

Thielen's Touchdowns

| Game | Play |
|---|------------------------------|
| vs. Carolina, 11/30/14 | |
| vs. Chicago, 12/28/15 | 44t pass from T. Bridgewater |
| vs. Houston, 10/9/16 | |
| Vikings Blocked Punt and Return TD on Same Play | |

| Vikings blocked Function Return TD on Same Flay | |
|---|--------------|
| Player, Game | Play |
| Adam Thielen, vs. Carolina, 11/30/14 | . 30t return |
| Wally Hilgenberg, vs. Detroit, 11/11/73 | 2t return |
| Mike Reilly, vs. Chicago, 10/12/69 | 0t return |
| Jim Hargrove, vs. Pittsburgh, 11/26/67 | 0t return |

| <u>Vikings Longest Fake Punts (* punter, others were up-backs)</u> | |
|--|--------|
| Player, Game | Play |
| Andrew Sendejo, at Chicago, 11/16/14 | 48 run |
| *Bobby Walden, vs. San Francisco, 10/30/66 | 45 run |
| Adam Thielen, at Green Bay, 1/3/16 | 41 run |
| Rushing Yards in a Game by Vikings WRs | |

| Rushing Tarus in a Game by Vikings WKS | |
|---|-------|
| Player, Game | Yards |
| Cordarrelle Patterson, at St. Louis, 9/7/14 | 102 |
| Adam Thielen, at Green Bay, 1/3/1667 | |
| Percy Harvin, at Kansas City, 10/2/11 | 67 |

RUD-2?

| Vikings players who attended Division II institutions. | |
|--|--------|
| Player, School CAREER G | |
| Adam Thielen, WR, Minnesota State, Mankate | o37/6 |
| Joe Berger, C, Michigan Tech | 120/59 |
| Brandon Fusco, G, Slippery Rock | |
| Charles Johnson, WR, Grand Valley State | |
| Edmond Robinson, LB, Newberry | |
| | |

PATTERSON PILES UP YARDS

Cordarrelle Patterson had one of the best rookie seasons in Vikings history and started his 2014 campaign with a bang, rushing for 102 yards in the opener at St. Louis, setting a Vikings record for yards in a game and for longest rush by a WR with his 67-yard TD jaunt.

| Rushing Yards In a Game by NFL WRs - Since 1970 Merg | er |
|---|-------|
| Player, Game | Yards |
| Condennalle Dettension Minnessets at St. Louis 0/7/14 | 100 |

| Cordarrelle Patterson, Minnesota at St. Louis, 9/7/14 | 102 |
|---|-----|
| Brad Smith, NY Jets vs. Cincinnati, 1/3/10 | 92 |
| Joey Galloway, Seattle vs. Jacksonville, 11/12/95 | 86 |

Longest Rushes by Vikings WRs

Player, GameYardsCordarrelle Patterson, at St. Louis, 9/7/14......67tBob Grim, at NY Giants, 10/31/71......54Cordarrelle Patterson, vs. Detroit, 12/29/13....50t

Rushing Yards In a Game by Vikings WRs

| Player, Game | Yards |
|---|-------|
| Cordarrelle Patterson, at St. Louis, 9/7/14 | 102 |
| Percy Harvin, at Kansas City, 10/2/11 | 67 |
| Adam Thielen, at Green Bay, 1/3/16 | 67 |

Rushing Yards In a Career by Vikings WRs

| Player | Yards |
|-----------------------|-------|
| Percy Harvin | |
| Cordarrelle Patterson | |
| Anthony Carter | |



REACHING 100

Adrian Peterson holds the Vikings career record with **49 regular season** games (50 with playoffs) of 100+ yards rushing:

Peterson's Regular Season 100-Yard Rushing Performances (Yds/Att/TD)

| Peterson's Regular Season 100-far | a Rusning P |
|---|-------------|
| vs. Atlanta, 9/9/07 at Kansas City, 9/23/07 | .103/19/0 |
| at Kansas City, 9/23/07 | .102/25/1 |
| vs. Green Bay, 9/30/07 | 112/12/0 |
| at Chicago, 10/14/07 | .224/20/3 |
| vs. San Diego, 11/4/07* | 296/30/3 |
| vs. Detroit, 12/2/07 | 116/15/2 |
| at Green Bay, 9/8/08 | 103/19/1 |
| vs. Indianapolis, 9/14/08 | 160/29/0 |
| vs. Detroit, 10/12/08 | 111/25/0 |
| at Chicago, 10/19/08 | 121/22/2 |
| vs. Houston, 11/2/08 | 139/25/1 |
| vs. Green Bay, 11/9/08 | 192/30/1 |
| vs. Chicago, 11/30/08 | 131/28/1 |
| at Detroit, 12/7/08 | 105/22/0 |
| at Arizona, 12/14/08 | 165/28/0 |
| vs. N.Y. Giants, 12/28/08 | |
| at Cleveland, 9/13/09 | 180/25/3 |
| vs. Baltimore, 10/18/09 | 143/22/0 |
| vs. Detroit, 11/15/09 | 133/18/2 |
| at New Orleans, 1/24/10# | 122/25/3 |
| vs. Miami, 9/19/10 | 145/28/1 |
| vs. Detroit, 9/26/10 | 160/23/2 |
| at Green Bay, 10/24/10 | |
| vs. Buffalo, 12/5/10 | 107/16/3 |
| at Philadelphia, 12/28/10 | 118/22/1 |
| vs. Tampa Bay, 9/18/11 | 120/25/2 |
| vs. Arizona, 10/9/11 | 122/29/2 |
| vs. Green Bay, 10/23/11 | 175/24/1 |
| at Detroit, 9/30/12 | |
| vs. Arizona, 10/21/12 | |
| vs. Tampa Bay, 10/25/12 | 123/15/1 |
| at Seattle, 11/4/12 | 182/17/2 |
| vs. Detroit, 11/11/12 | 171/27/1 |
| at Chicago, 11/25/12 | |
| at Green Bay, 12/2/12 | 210/21/1 |
| vs. Chicago, 12/9/12 | |
| at St. Louis, 12/16/12 | |
| vs. Green Bay, 12/30/12 | 100/34/1 |
| at Chicago 9/15/13 | 100/26/0 |
| at Chicago, 9/15/13 vs. Pittsburgh, 9/29/13^ | 140/23/2 |
| at Dallas, 10/3/13 | 140/25/2 |
| at Green Bay, 11/24/13 | 146/32/1 |
| vs. Chicago, 12/1/13 | 211/35/0 |
| vs. Detroit, 9/20/15 | 134/29/0 |
| vs. San Diego, 9/27/15 | 126/20/2 |
| at Chicago, 11/1/15 | 102/20/2 |
| vs. St. Louis, 11/8/15 | 105/20/0 |
| at Oakland, 11/15/15 | |
| at Atlanta, 11/29/15 | 150/20/1 |
| vs. NY Giants, 12/27/15 | 104/29/2 |
| * NFL Record, # Playoffs, ^ Internation | al Sorios |
| IN L RECOLU, # FIDYONS, ^ INTERNATION | ial Selles |

SINGLE-GAME RUSHING HIGHS

Peterson owns 10 of the top 11 Vikings single-game rushing totals. <u>Most Single-Game Rushing Yards - Vikings</u> Yards Player, Game

| laius | Flayer, Game |
|-------------|--|
| 1) 296 * | Adrian Peterson, vs. San Diego, 11/4/07 |
| 2) 224 | Adrian Peterson, at Chicago, 10/14/07 |
| 3) 212 | Adrian Peterson, at St. Louis, 12/16/12 |
| 4) 211 | Adrian Peterson, vs. Chicago, 12/1/13 |
| 5) 210 | Adrian Peterson, at Green Bay, 12/2/12 |
| 6) 203 | Adrian Peterson, at Oakland, 11/15/15 |
| 7) 200 | Chuck Foreman, at Philadelphia, 10/24/76 |
| 8) 199 | Adrian Peterson, vs. Green Bay, 12/30/12 |
| | Adrian Peterson, vs. Green Bay, 11/9/08 |
| 10) 182 | Adrian Peterson, at Seattle, 11/4/12 |
| | Adrian Peterson, at Cleveland, 9/13/09 |
| *NFL Record | |
| | |

PETERSON'S CAREER TDS

| Game, Date * Playoffs | atInternational Series Game at London Play |
|-----------------------------|--|
| | |
| at Kansas City, 9/23/07 | |
| at Chicago, 10/14/07 (3) | 67 run, 73 run, 35 run |
| | |
| | 1 run, 64 run, 46 run |
| | |
| | |
| | |
| | |
| | |
| | |
| | |
| | |
| | |
| | |
| VS. N. F. Glants, 12/30/08 | |
| | 2) 40 run, 3 run |
| | 1 run, 1 run, 64 run |
| | |
| | 1 run |
| | 5 run, 7 run |
| | |
| | 1 run |
| | |
| | 5 run |
| vs. Cincinnati, 12/13/09 (2 |)1 run, 3 run |
| at Carolina, 12/20/09 | |
| | 1 run, 1 run |
| | 1 run |
| at New Orleans, 1/24/10 * | (3) |
| | |
| | 6 run, 80 run |
| | |
| | |
| | |
| | |
| | |
| vs Buffalo 12/5/10 (3) | |
| | |
| | |
| vs. Detroit $0/25/11$ | |
| | |
| | |
| | |
| | |
| at Carolina, 10/30/11 (2) | |
| | |
| | |
| | |
| | 3 run, 2 run |
| vs. Arizona, 10/21/12 | |
| | 64 run |
| | 1 run, 4 run |
| | 61 run |
| at Green Bay, 12/2/12 | 82 run |
| | 1 run, 1 run |
| at St. Louis, 12/16/12 | |
| vs. Green Bay, 12/30/12 (2 |)7 run, 2 pass from Ponder |
| | |
| vs. Cleveland, 9/22/13 | |
| | at 60 run, 7 run |
| vs. Green Bay, 10/27/13 | |
| at Dallas, 11/3/13 | |
| | 2) 18 run, 1 run |
| | |
| vs San Diego 9/27/15 (2) | |
| at Denver $10/4/15$ | |
| | |
| | |
| | |
| vs. Green Bay, 11/22/15 | |
| at Atlanta, 11/29/15 | 1 run, 35 run |
| at Arizona, 12/10/15 | |
| | |
| | |
| Totals 1 | 07 (102 regular season; 97 rushing, 5 receiving) |



RUSHING TO THE TOP

Since entering the league in 2007, **Peterson has rushed for 11,725 yards** and 97 TDs. Peterson is the 3rd-fastest in NFL history to break the 11,000yard mark.

NFL Rushing Yards - current players

| Player | Rushing Yards |
|-------------------------|----------------------|
| 1) Frank Gore, SF/IND | 12,474 |
| 2) Adrian Peterson, MIN | 11,725 |

NFL Rushing Touchdowns - current players

| Player | Touchdowns |
|-------------------------|------------|
| 1) Adrian Peterson, MIN | 97 |
| 2) Frank Gore, SF/IND | 72 |

Career Rushing Leaders - Vikings

| Player | Att. | Yds. | Avg. | TD |
|-----------------------------------|---------------------|-------|------|----|
| 1) Adrian Peterson, 2007-present2 | 2,4121 ⁻ | 1,725 | 4.9 | 97 |
| 2) Robert Smith, 1993-00 | 1,411 | 6,818 | 4.8 | 32 |

Career Receptions by Vikings RBs

| Player | Rec. |
|--------------------|------|
| 1) Ted Brown | 339 |
| 2) Chuck Foreman | 336 |
| 3) Rickey Young | 292 |
| 4) Bill Brown | 284 |
| 5) Darrin Nelson | 251 |
| 6) Adrian Peterson | 240 |

GLASS HALF FULL

Peterson has rushed for 100 yards or more in a half 18 times in his career, 10 times in the 1st half, 8 in the 2nd half- most recently 110 yards in the 2nd half at Atlanta (11/29/15).

<u> 100 Yards Rushing In A Half - Vikings</u>

| Player | Games |
|----------------------------|------------------------|
| 1) Adrian Peterson, 2007-p | oresent 18 (10 in 1st) |
| 2) Robert Smith, 1993-00 | 2 |

Vikings Rushing Yards in a Half

Player

| layer | |
|---|------------------|
| Adrian Peterson vs. San Diego (11/4/07) | 253 (2nd half) |
| Adrian Peterson at Cleveland (9/13/09) | 155 (2nd half) |
| Adrian Peterson at Oakland (11/15/15) | 154 (2nd half) |
| Chuck Foreman at Philadelphia (10/24/76) | 145 (2nd half) |
| Adrian Peterson at Seattle (11/4/12) | 144 (1st half) |
| Adrian Peterson vs. Chicago (12/1/13) | 139 (2nd half) |
| Adrian Peterson at Green Bay (12/2/12) | 126 (1t half) |
| Adrian Peterson vs. Chicago (12/9/12) | |
| Robert Smith at St. Louis (9/13/98) | 121 (1st half) |
| Adrian Peterson at St. Louis (12/16/12) | 119 (1st half) |
| Adrian Peterson at Chicago (10/14/07) | 119 (2nd half) |
| Adrian Peterson vs. Indianapolis (9/14/08 |) 118 (1st half) |
| | |

ABOVE THE AVERAGE

Adrian Peterson has moved among the NFL's all-time greats in rushing average in his career.

NFL Single-Season Rushing Average Leaders - minimum 200 attempts

| Player | Avg. |
|---|------|
| Jim Brown, 1963 (291 att / 1,863 yds) | 6.4 |
| Jamaal Charles, 2010 (230 att / 1,467 yds) | 6.4 |
| Barry Sanders, 1997 (334 att / 2,053 yds) | 6.1 |
| Adrian Peterson, 2012 (348 att / 2,097 yds) | 6.0 |
| O.J. Simpson, 1973 (332 att / 2,003 yds) | 6.0 |

RUSHING RACE

Adrian Peterson led the NFL in rushing in 2015 with 1,485 yards. Peterson is the only Vikings RB to lead the NFL in rushing, achieving the feat 3 times in his career, also in 2008 (1,760 yards) and in 2012 (2,097 yards) when he was named NFL MVP.

Adrian Peterson in the NFL Rushing Rankings

| Season | Yards/Rank |
|--------|------------|
| 2007 | |
| 2008 | |
| 2009 | |
| 2010 | |
| 2011 | |
| 2012 | |
| 2013 | |
| 2015 | |

200 HUNDY RUNNING

Peterson broke the 200-yard plateau for the 6th time in his career at Oakland to tie an NFL record held by O.J. Simpson. Peterson broke the 10,000-yard barrier with a 200-yard rushing game (211 vs. Chicago on 12/1/13) and also broke the 11,000-yard plateau with a 200-yard effort at Oakland (11/15/15).

Career Games with 200+ Rushing Yards

| Player, Years | 200+ Games |
|-------------------------|------------|
| 1t) Adrian Peterson | 6 |
| 1t) O.J. Simpson | б |
| 3t) Tiki Barber | 5 |
| 3t) LaDainian Tomlinson | |

NFL Career Rushing TDs

| Player | TDs |
|------------------------|-----|
| 1) Emmitt Smith | |
| 2) LaDainian Tomlinson | 145 |
| 3) Marcus Allen | |
| 4) Walter Payton | |
| 5) Jim Brown | |
| 6) John Riggins | |
| 7t) Marshall Faulk | |
| 7t) Shaun Alexander | |
| 9) Barry Sanders | 99 |
| 10) Adrian Peterson | |
| 11t) Franco Harris | |
| 11t) Jerome Bettis | |

NFL Career TDs (*active)

| Player | TDs (Rush/Rec/Ret) |
|------------------------|--------------------|
| 1) Jerry Rice | |
| 2) Emmitt Smith | |
| 3) LaDainian Tomlinson | |
| 4) Randy Moss | |
| 5) Terrell Owens | |
| 6) Marcus Allen | |
| 7) Marshall Faulk | |
| 8) Cris Carter | |
| 9) Marvin Harrison | |
| 10) Jim Brown | |
| | |
| 11) Walter Payton | |
| 12) John Riggins | |
| 13) Lenny Moore | |
| 14) Shaun Alexander | |
| 15) Tony Gonzalez | |
| 16) Barry Sanders | |
| 17) Antonio Gates* | |
| 18t) Tim Brown | |
| 18t) Don Hutson | |
| 20) Larry Fitzgerald* | |
| 21) Adrian Peterson* | |
| 22) Steve Largent | |
| 23t) Franco Harris | |
| 23t) Curtis Martin | |
| 25) Eric Dickerson | 96 (90/6/0) |



ADRIAN PETERSON'S LONG RUNS \

Peterson owns 4 of the 8 longest runs in Vikings history and is the only Viking with a pair of 80-yard runs in a single season.

NFL Career Runs of 70+ Yards

| Player | 70+ Runs |
|--|---------------|
| 1t) Adrian Peterson | 8 |
| 1t) Fred Taylor | 7 |
| 1t) Chris Johnson | |
| 1t) Barry Sanders | 7 |
| Vikings Career 50+ Yard Plays | |
| Player | 50+ Plays |
| 1) Adrian Peterson 27 (23 runs, 2 cate | hes, 2 KOR) |
| 2) Randy Moss26 (25 c | atches, 1 PR) |

Longest Runs in Vikings History

| Player, Game | Run |
|--|-----|
| 1) Chester Taylor, at Seattle, 10/22/06 | 95t |
| 2) Michael Bennett, at Tampa Bay, 11/3/02 | 85t |
| 3) Chester Taylor, at San Francisco, 12/9/07 | 84t |
| 4t) Adrian Peterson, at Green Bay, 12/2/12 | 82t |
| 4t) Adrian Peterson, at St. Louis, 12/16/12 | 82t |
| 6t) Adrian Peterson, at Oakland, 11/15/15 | 80t |
| 6t) Adrian Peterson, vs. Detroit, 9/26/10 | 80t |
| 6t) Clinton Jones, vs. Chicago, 11/2/69 | 80t |

The following is a look at Peterson's longest career runs:

| THE IONOW | ing is a look at i eterson s longest | career runs |
|--------------|---|-------------|
| <u>Yards</u> | Game | <u>W/L</u> |
| 1t) 82t | at St. Louis, 12/16/12 | W |
| 1t) 82t | at Green Bay, 12/2/12 | L |
| 3t) 80t | at Oakland, 11/15/15at | W |
| 3t) 80t | vs. Detroit, 9/26/10 | W |
| 5) 78t | at Detroit, 9/8/13 | L |
| 6) 75 | at Detroit, 10/25/15 | W |
| 7) 74 | at Seattle, 11/4/12at | L |
| 8) 73t | at Chicago, 10/14/07 | W |
| 9t) 67t | vs. N.Y. Giants, 12/28/08 | W |
| 9t) 67t | at Chicago, 10/14/07 | W |
| 11t) 64t | vs. Tampa Bay, 10/25/12 | L |
| 11t) 64t | vs. San Diego, 11/4/07 | W |
| 11t) 64t | at Cleveland, 9/13/09 | W |
| *Internatio | onal Series game in London | |

CENTURY MARK

Peterson holds the Vikings mark for career 100-yard rushing performances with **49 in 122 career games** and has added 1 in playoff action. In 2012, Peterson had a streak of 8 consecutive 100-yard rushing games, a team record. Peterson led the NFL with 10 games over 100 yards during the 2012 season.

Single Season 100-Yard Rushing Games - Vikings

| 1t) Adrian Peterson, 2012 | 10 |
|---------------------------|----|
| 1t) Adrian Peterson, 2008 | 10 |
| 3) Robert Smith, 2000 | |
| 4) Adrian Peterson, 2015 | 7 |
| 5t) Adrian Peterson, 2007 | 6 |
| 5t) Robert Smith, 1997 | 6 |

TOPS IN TDS

Through 122 career games, Peterson has 97 rushing TDs, the most in team history. He has 102 total TDs, the 2nd-most in Vikings history.

Most Career Rushing TDs - Vikings

| Player | TDs |
|---|-----|
| 1) Adrian Peterson, 2007-present | |
| 2t) Chuck Foreman, 1973-79 | |
| 2t) Bill Brown, 1962-74 | |
| <u> Most Career Overall TDs - Vikings</u> | |
| Player, Years | TDs |
| 1) Cris Carter, 1990-01 | 110 |
| 2) Adrian Peterson, 2007-present | |

CLIMBING INTO IMMORTALITY

Adrian Peterson has climbed amongst the all-time leaders in NFL career rushing rushing leaders. His **11,725 career yards is currently 16th in NFL history**. Peterson is 2nd among active rushers behind Indianapolis' Frank Gore.

NFL Career Rushing Yards - * active

| Player, Games | Yards |
|-----------------------------|--------|
| 1) Emmitt Smith, 226 | 18,355 |
| 2) Walter Payton, 190 | 16,726 |
| 3) Barry Sanders, 153 | 15,269 |
| 4) Curtis Martin, 168 | |
| 5) LaDainian Tomlinson, 170 | 13,684 |
| 6) Jerome Bettis, 192 | 13,662 |
| 7) Eric Dickerson, 146 | 13,259 |
| 8) Tony Dorsett, 173 | 12,739 |
| 9) Frank Gore*, 170 | 12,474 |
| 10) Jim Brown, 118 | 12,312 |
| 11) Marshall Faulk, 176 | 12,279 |
| 12) Edgerrin James, 148 | 12,246 |
| 13) Marcus Allen, 222 | 12,243 |
| 14) Franco Harris, 173 | 12,120 |
| 15) Thurman Thomas, 182 | 12,074 |
| 16) Adrian Peterson*, 122 | 11,725 |
| 17) Fred Taylor, 153 | 11,695 |
| 18) Steven Jackson, 161 | 11,438 |
| 19) John Riggins, 175 | 11,352 |
| 20) Corey Dillon, 150 | 11,241 |
| 21) O.J. Simpson, 135 | 11,236 |

PETERSON'S RECORD BOOK RE-DO

NFL 150+ Yard Games in a Season

| Player | 150+ Yd Games |
|---------------------------|---------------|
| 1t) Adrian Peterson, 2012 | |
| 1t) Earl Campbell, 1980 | 7 |

NFL 150+ Yard Games in a Career

| Player | . 150+ Yd Games |
|---------------------|-----------------|
| 1) Barry Sanders | |
| 2) Jim Brown | |
| 3) Walter Payton | |
| 4t) Adrian Peterson | |
| 4t) Eric Dickerson | |
| 4t) Emmitt Smith | |
| | |

Top Rushing Games in NFL History

Player......Yards 1) Adrian Peterson, Minnesota vs. San Diego (11/4/07)....296

- 3) Jerome Harrison, Cleveland vs. Kansas City (12/20/09).....286

.

Top Rushing Seasons in NFL History

| Player Yards 1) Eric Dickerson, LA Rams, 1984 2,105 2) Adrian Peterson, Minnesota, 2012 2,007 3) Jamal Lewis, Baltimore, 2003 2,066 4) Barry Sanders, Detroit, 1997 2,053 5) Terrell Davis, Denver, 1998 2,008 |
|--|
| 3) Jamal Lewis, Baltimore, 2003 |
| 4) Barry Sanders, Detroit, 1997 |
| |
| 5) Terrell Davis Denver 1998 2 008 |
| |
| 6) Chris Johnson, Tennessee, 2009 |
| 7) O.J. Simpson, Buffalo, 1973 2,003 |

Most Seasons with 10+ Rushing TDs - NFL

| Player | Seasons w/ 10+ Rushing TDs |
|------------------------------------|----------------------------|
| 1) LaDainian Tomlinson, 2001-09. | 9 |
| 2t) Adrian Peterson, 2007-13, '1 | 58 |
| 2t) Emmitt Smith, 1990-92, '94-96, | '98-998 |

Single Season Rushing Leaders - Vikings

| Player | Yards |
|--------------------------|-------|
| 1) Adrian Peterson, 2012 | 2,097 |
| 2) Adrian Peterson, 2008 | 1,760 |
| 3) Robert Smith, 2000 | 1,521 |
| 4) Adrian Peterson, 2015 | 1,485 |
| 5) Adrian Peterson, 2009 | 1,383 |
| 6) Adrian Peterson, 2007 | 1,341 |
| 7) Adrian Peterson, 2010 | 1,298 |

DEFENSE NOTES



TURNING OVER A NEWMAN LEAF

Veteran DB Terence Newman is in his 15th NFL season in 2016 and celebrated his 38th birthday on September 4 heading into the regular season opener. Newman has the 2nd-most career INTs by an active NFL player. Newman's 195 games played ranks among the active leaders in the NFL.

| Interception Leaders Among Activ Player, Team DeAngelo Hall, Washington | e Players |
|---|-----------|
| Player, Team | INTs |
| DeÁngelo Hall, Washington | 43 |
| Terence Newman, Minnesota | |

Career Games by Active NFL Position Players (excluding specialists)

| Player Game Tom Brady | 27 |
|--------------------------|----|
| Julius Peppers | 23 |
| Drew Brees22 | 22 |
| Jason Witten | 13 |
| Steve Smith2 | |
| Dwight Freeney20 | 00 |
| Terence Newman 19 | 95 |
| Antonio Gates19 | |

MR. SMITH GOES TO THE ENDZONE

Vikings S Harrison Smith set the Vikings record with his 4th career INT return TD vs. NY Giants (12/27/15) on the night the club clinched a playoff spot. The INT marked the 2nd time during 2015 that Smith snared an INT off a Manning, having picked Peyton Manning at Denver (10/2/15). The INT marked Smith's 12th of his career.

| Vikings Career INT-return TDs | |
|-------------------------------|----------|
| Player | TDs/INTs |
| Harrison Smith | 4/12 |
| Darren Sharper | |
| Jimmy Hitchcock | 3/9 |
| Dewayne Washington | |
| Audray McMillian | |
| Joey Browner | |
| Bobby Bryant | |
| Ed Sharoćkman | |
| Rip Hawkins | |

Smith's INT-Return TDs

Game

Play

vs. Arizona, 10/21/12..... 31 INT Return off John Skelton vs. Chicago, 12/9/1256 INT Return off Jay Cutler at St. Louis, 9/7/14............81t INT Return off Austin Davis vs. NY Giants, 12/27/15.....35 INT return off Eli Manning

Vikings Career Sacks by a DB

| Player, Seasons | Sacks |
|---------------------------|-------|
| Joey Browner, 1983-91 | |
| Robert Griffith, 1994-01 | |
| Karl Kassulke, 1963-72 | |
| Harrison Smith, 2012-16 | |
| Antoine Winfield, 2004-12 | |

Vikings Career INT Returns of 50+ Yards

| Player | 50+ Returns |
|---------------------------|----------------|
| Harrison Smith, 2012-14 3 | (56t, 81t, 52) |
| Charlie West, 1968-73 | 3 (89, 54, 50) |

B-ROB BRINGS IT

Brian Robison is tied for the team lead with 4.0 sacks and has helped the Vikings defensive line lead all NFL D-line units with 17.0 sacks in 2016 and the Vikings join Denver as the only teams with 3 players who have notched 4.0 sacks or more. His 147 career games played ranks 5th by a Vikings DE, chasing Mark Mullaney's 151 for 4th place.

| Minnesota Vikings Career Sacks | |
|--------------------------------|-------|
| Team | Sacks |
| Carl Eller | |
| Jim Marshall | |
| John Randle | |
| Alan Page | |
| Chris Doleman | |
| Jared Allen | |
| Doug Martin | |
| Kevin Williams | 60.0 |
| Henry Thomas | |
| Keith Millard | 53.0 |
| Brian Robison | |

SHUTTING IT DOWN

The Vikings under Mike Zimmer have put pressure on opposing QBs and rank among the NFL leaders over the 2014-16 seasons with 103 sacks. The Vikings tallied 8 sacks at Carolina (9/25) in a win over the defending NFC champs.

2014-16 NFL Sacks

| Team | Sacks |
|-------------|-------|
| Denver | 114 |
| Minnesota | |
| Kansas City | |
| New England | |
| 5 | |

2016 NFL Sacks

| Team | Sacks |
|-----------|-------|
| Denver | 21 |
| Buffalo | |
| Minnesota | |

2016 NFL Offensive Points Allowed

| Team | Off Pts Allowed |
|--------------|-----------------|
| Minnesota | 63 (12.6 pg) |
| Philadelphia | |

GRIFFEN GRINDING

Vikings DE Everson Griffen set a new career-high in 2014 with 12.0 sacks, passing his 2012 season total of 8.0. Since the start of the 2014 season when Griffen took over as the starter at RDE for the Vikings he has 26.5 sacks. Griffen matched his career-high with 3.0 sacks at Carolina (10/3) in a win over the defending NFC champions and was named NFC Defensive Player of the Week for his effort. The honor was the 2nd time in his career Griffen has been recognized, the 1st coming in the 2015 regular season finale at Green Bay.

2014-16 NFL Sacks

| Player, Team | Sacks |
|---------------------------------|-------|
| J.J. Watt, Houston, DE | |
| Von Miller, Denver, LB | |
| Justin Houston, Kansas City, LB | |
| Ryan Kerrigan, Washington, LB | |
| Everson Griffen, Minnesota, DE | |
| Carlos Dunlan, Cincinnati, DF | 25.5 |

Griffen's Career-High Sack Games

| Game | Sacks |
|-------------------------|-------|
| vs. Green Bay, 12/30/12 | |
| at Buffalo, 10/19/14 | |
| at Carolina, 9/25/16 | |

PRESSURE LEADS TO PICKS

The Vikings rank tied for 3rd in the NFL with 7 INTs.

2016 NFL Interceptions

| Team | INTs |
|-------------|------|
| Kansas City | 9 |
| Arizona | |
| Balitmore | 8 |
| Minnesota | 7 |
| San Diego | 7 |

2016 NFL Interception Return Yards Te

| Team | INT Yards |
|-----------|-----------|
| Arizona | |
| Atlanta | |
| Minnesota | |
| | |

2016 NFL Interceptions

| Player, Team | INTs |
|--|------|
| Marcus Peters, Kansas City | 5 |
| Casey Hawyard, San Diego | 3 |
| Agib Talib, Denver | 3 |
| C.J. Mosley, Baltimore | |
| Marcus Cooper, Arizona | |
| Trae Waynes, Minnesota and other tied with | |
| | |

DEFENSE NOTES



DO NOT PASS. DO NOT GO

The Vikings are among the tops in the NFL in opponent completion % and lead the league in opponenent passer rating.

2016 NFL Opponent Passer Rating

| Team | Rating |
|--------------------------------|--------|
| Minnesota | |
| Arizona | 65.8 |
| 2016 NFL Opponent Completion % | |
| Team | % |
| Minnecota | 55.5 |

| Minnesota | .55 | .5 |
|-----------|------|-----|
| Denver | . 56 | i.1 |

MILLENIUM MAN

Vikings LB Chad Greenway joined elite company against Dallas in 2013 when he became only the 7th player in Vikings history to notch 1,000+ career tackles and only the 5th LB in club history to reach the mark. Greenway is 4th in career tackles for the Vikings with 1,297 stops in 145 career games.

Vikings Career Defensive Tackles (not including special teams)

| Player, Games | Tackles |
|-------------------------|---------|
| Scott Studwell, LB, 202 | 1,928 |
| Matt Blair, LB, 160 | 1,404 |
| Jeff Siemon, LB, 156 | 1,375 |
| Chad Greenway, LB, 145 | |
| Alan Page, DT, 160 | 1,118 |

Longest INT Returns in Vikings History

| Player, Game | Return |
|--|--------|
| Reggie Rutland, vs. LA Rams, 12/15/91 | 97t |
| Walker Lee Ashley, vs. Chicago, 12/19/88 | 94t |
| Dwight Smith, at NY Giants, 11/25/07 | 93t |
| Darren Sharper, at NY Giants, 11/13/05 | |
| Chad Greenway, vs. San Diego, 9/27/15 | |
| Issiac Holt, vs. Detroit, 10/8/89 | 90t |

Vikings Career Starts by Linebackers

| Player Scott Studwell | Starts |
|--------------------------|--------|
| Scott Studwell | |
| Roy Winston | |
| Jeff Siemon | |
| Chad Greenway | 137 |
| Matt Blair | |

INTERIOR DESIGN

Vikings DT Tom Johnson bounced from team to team and continent to continent before finding a home with the Vikings in 20114. Johnson has 14.0 sacks since 2014 to rank among the tops of all NFL DTs.

2014-16 NFL Sacks by DTs

| Player, Team | Sacks/Draft Position |
|----------------------------|----------------------|
| Aaron Donald, Los Angeles. | 23.0/1st round |
| Gerald McCoy, Tampa Bay | 19.0/1st round |
| Flethcer Cox, Philadelphia | 17.5/ 1st round |
| Ndamukong Suh, Detroit/M | iami 17.0/1st round |
| Geno Atkins, Cincinnati | 16.5/4th round |
| Kawaan Short, Carolina | 15.5/2nd round |
| Jurrell Casey, Tennessee | 15.0/3rd round |
| Tom Johnson, Minnesota. | 14.0/undrafted |
| Marcell Dareus, Buffalo | 12.0/1st round |

| INTs |
|------|
| 5 |
| 2 |
| 2 |
| 2 |
| 2 |
| 1 |
| 1 |
| 1 |
| 1 |
| 1 |
| |

Tom Johnson 1

OPPORTUNISTIC DEFENSE

The Vikings are tied for 2nd in the NFL with 12 takeaways and lead the NFL with a +11 turnover ratio and have a pair of defensive TDs along with a safety. The Vikings have only allowed 4 passing TDs on the season

2016 NFL Takeaways

| E o i o i ii E i aite aita yo | |
|--------------------------------------|--------------------|
| Team | Takeaways (INT/FR) |
| Arizona | |
| Minnesota | |
| Buffalo | |
| Kansas City | |
| • | |

2016 NFL Passing TDs Allowd

| Team | Pass TDs Allowed |
|-----------|------------------|
| Buffalo | |
| Minnesota | |
| Seattle | |
| Denver | |
| Houston | |

HUNTER HUNTING QUARTERBACKS

DE Danielle Hunter joined rare company in the win at Carolina (9/25). He is only the 2nd Vikings player to notch a safety and have a fumble recovery for a TD in the same season, joining Jared Allen in 2009.

Vikings With FR TD and Safety in Same Season

Player, SeasonPlays Jared Allen, 2009 sack in EZ vs. Green Bay (10/5); 52t FR at St. Louis (10/11) Danielle Hunter, 2016.... 24t FR at Tennessee (9/11); sack in EZ at Carolina (9/25)

2016 Vikings Defensive Scores

| Player, Game | Play |
|--------------------------------------|---------------------|
| Eric Kendricks, at Tennessee (9/11) | 77t INT return |
| Danielle Hunter, at Tennessee (9/11) | 24t FR |
| Danielle Hunter, at Carolina (9/25) | Safety (sack in EZ) |

AYE, AYE CAPTAIN

Vikings free agent CB Captain Munnerlyn was signed to give the Vikings some veteran experience in the defensive backfield and because of his nose for the ball. Munnerlyn's small stature doesn't diminish his ability to make big plays on the field. He has returned 5 of his 11 career INTs for TDs.

Career Games Played/Started Among Vikings DBs

| Player | Games/Starts |
|-------------------|--------------|
| Terrance Newman | |
| Captain Munnerlyn | 113/73 |
| Harrison Smith | 57/56 |

NFL INT Return TDs from 2010-16

| Player | TDs |
|-------------------|-----|
| Agib Talib | 9 |
| Captain Munnerlyn | 5 |
| Janoris Jenkins | 5 |
| William Gay | 5 |
| Charles Tillman | |

KENDRICKS COMES UP BIG

The Vikings defense took charge in the season opener with a pair of TDs, a rare feat accomlished with an Eric Kendricks INT return TD and a Danielle Hunter FR TD. Kendricks became the 1st Vikings rookie to lead the team in tackles since the 1st season in franchise history in 1961 when LB Rip Hawkins led the club.

Vikings Scoring Defensive TDs on FR and INT Same Game

| Game FR/INT TDs |
|--|
| vs. Green Bay, 10/13/63 (L)Roy Winston (26t FR) & Ed Sharockman (47t INT) |
| vs. Detroit, 12/11/71 (W)Jim Lindsey (0t FR) & Roy Winston (29t INT) |
| vs. Tampa Bay, 11/8/92 (W)Carlos Jenkins (25t FR) & Chris Doleman (27t INT) |
| at Pittsburgh, 9/24/95 (W)Corey Fuller (12t FR) & Orlando Thomas (45t INT) |
| vs. Detroit, 10/8/06 (W)Ben Leber (0t FR) and EJ Henderson (45t INT) |
| at Tennessee, 9/11/16 (W) Danielle Hunter (24t FR) & Eric Kendricks (77t INT |

2016 NFL Longest Interception Returns

| Player, Game | Keturn |
|-------------------------------|--------|
| Deion Jones, LB, Atlanta | 90t |
| Eric Kendricks, LB, Minnesota | 77t |

SPECIAL TEAMS NOTES



THE BLAIR WALSH PROJECT

Blair Walsh notched his 5th career game-winning FG vs. St. Louis (11/8/15), his 2nd straight game with a game-winning kick and he set a team record with his 3rd game-winner in OT. Walsh's 24 career makes from 50+ ranks him in a tie for 15th all time with former Viking Ryan Longwell and Rob Bironas.

| in a tie for 15th all time with former Vik | ang kyan Longwen and Kob |
|--|---|
| Walsh's Game-Winning FGs | |
| Waisn's Game-Winning FGs Player Kick 9/9/12 vs. Jacksonville 38 FG 12/30/12 vs. Green Bay 29 FG 12/1/13 vs. Chicago 34 FG 11/2/15 at Chicago 36 FG 11/2/15 vs. Chicago 40 FG | Time Final |
| 12/30/12 vs. Green Bay | |
| 12/1/13 vs. Chicago | 1:43 OT23-20 |
| 11/1/15 at Chicago | |
| 11/0/15 V3. 5t. E0015 | |
| Vikings Career Game-Winning FGs Player Properties | Game Winning EGs |
| Player Ryan Longwell Fred Cox | Game-winning FGS |
| Fred Cox | 9 |
| Fuad Reveiz Blair Walsh | |
| Rick Danmeier | |
| Vikings Game-Winning FGs in a Seaso | NP |
| Vikings Game-Winning FGs in a Seaso Player Ryan Longwell, 2008 | Game-Winning FGs |
| Ryan Longwell, 2008 | |
| Paul Edinger, 2005 | |
| Paul Edinger, 2005 Benny Ricardo, 1983 | |
| Vikings Career Game-Winning FGs in | от |
| Player | OT Game-Winning FGs |
| Vikings Career Game-Winning FGs in Player Blair Walsh Ryan Longwell | |
| Fuad Reveiz | 2 |
| Benny Ricardo | 2 |
| 2015 NFL FGs Made | |
| Player | FGs |
| Blair Walsh, Minnesota Stephen Gostowski, New England | |
| Robbie Gould, Chicago | |
| Justin Tucker, Baltimore | |
| 2012-16 NFL FGs Made | |
| Player Justin Tucker, Baltimore | FGs |
| Stephen Gostowski, New England | 144/161 |
| Adam Vinatieri, Indianapolis | |
| Blair Walsh, Minnesota | |
| | |
| 2012-16 NFL FGs of 50+ Made | 50 - 56 - |
| Playor | 50+ FGs 24/34 |
| Player Blair Walsh Dan Bailey | |
| Player Blair Walsh | |
| Player Blair Walsh Dan Bailey Justin Tucker 2015 NFL 50+ FGs Made | 24/34 21/27 21/33 |
| Player Blair Walsh Dan Bailey Justin Tucker 2015 NFL 50+ FGs Made Player | 24/34 21/27 21/33 |
| Player Blair Walsh Dan Bailey Justin Tucker 2015 NFL 50+ FGs Made Player Robbie Gould, Chicago | 24/34 21/27 21/33 50+ FGs 7 |
| Player Blair Walsh Dan Bailey Justin Tucker 2015 NFL 50+ FGs Made Player Robbie Gould, Chicago Blair Walsh, Minnesota | 24/34 21/27 21/33 50+ FGs 7 |
| Player Blair Walsh Dan Bailey Justin Tucker | 24/34 21/27 21/33 50+ FGs 7 6 |
| Player Blair Walsh Dan Bailey Justin Tucker | 24/34 21/27 21/33 50+ FGs 7 6 |
| Player Blair Walsh Dan Bailey Justin Tucker | 24/34 21/27 21/33 50+ FGs 7 6 |
| Player Blair Walsh Dan Bailey Justin Tucker | 24/34 21/27 21/33 50+ FGs 7 6 Distance 56 2 55 |
| Player Blair Walsh Dan Bailey Justin Tucker | 24/34 21/27 21/33 50+ FGs 7 6 Distance 56 2 55 |
| Player Blair Walsh | 24/34 21/27 21/33 50+ FGs 7 6 Distance 56 2 |
| Player Blair Walsh Dan Bailey Justin Tucker 2015 NFL 50+ FGs Made Player Robbie Gould, Chicago Blair Walsh, Minnesota Longest FGs in Vikings History Player, Game (* rookie) 11) *Blair Walsh at Houston, 12/23/12 11) *Blair Walsh at Houston, 12/23/12 11) *Blair Walsh at Houston, 12/23/12 11) *Blair Walsh at Houston, 12/23/13 31) *Blair Walsh at Seattle, 9/9/1 31) *Blair Walsh vs. Jacksonville, 9/9/1 31) *Blair Walsh vs. Atlanta, 9/28/14 31) Blair Walsh at Seattle, 11/4/12 31) Blair Walsh at Buffalo, 10/19/14 31) Ryan Longwell at Chicago, 10/14/07. | 24/34 21/27 21/33 50+ FGs 7 6 Distance 56 2 |
| Player Blair Walsh Dan Bailey Justin Tucker Player Robbie Gould, Chicago Blair Walsh, Minnesota Longest FGs in Vikings History Player, Game (* rookie) 11) *Blair Walsh at Houston, 12/23/12 11) *Blair Walsh at Houston, 12/23/12 11) *Blair Walsh at Seattle, 9/9/1 13) *Blair Walsh vs. Jacksonville, 9/9/1 13) *Blair Walsh vs. Jacksonville, 9/9/1 31) *Blair Walsh vs. Atlanta, 9/28/14 31) Blair Walsh vs. Atlanta, 9/28/14 31) Blair Walsh at Buffalo, 10/19/14 31) Ryan Longwell at Chicago, 10/14/07. 50+ FGs in a Career by Vikings | 24/34 21/27 21/33 50+ FGs 7 6 Distance 56 2 |
| Player Blair Walsh | 24/34 21/27 21/33 50+ FGs 7 6 Distance 56 2 55 55 55 55 55 55 55 55 55 55 55 55 5 |
| Player Blair Walsh | 24/34 21/27 21/33 50+ FGs 7 6 Distance 56 2 55 55 55 55 55 55 55 55 55 55 55 55 5 |
| Player Blair Walsh | 24/34 21/27 21/33 50+ FGs 7 6 Distance 56 2 55 55 55 55 55 55 55 55 55 55 55 55 5 |
| Player Blair Walsh | 24/34 21/27 21/33 50+ FGs 7 6 Distance 56 55 55 55 55 55 55 55 55 55 55 55 55 |
| Player Blair Walsh. Dan Bailey Justin Tucker | 24/34 21/27 21/33 50+ FGs 7 6 Distance 56 2 55 55 55 55 55 55 55 55 55 55 55 55 5 |
| Player Blair Walsh | 24/34 21/27 21/33 50+ FGs 7 6 Distance 56 56 2 55 55 55 55 55 55 55 55 55 |
| Player Blair Walsh. Dan Bailey Justin Tucker | 24/34 21/27 21/33 50+ FGs 7 6 Distance 56 56 2 55 55 55 55 55 55 55 55 55 |
| Player Blair Walsh Dan Bailey Justin Tucker 2015 NFL 50+ FGs Made Player Robbie Gould, Chicago Blair Walsh, Minnesota Blair Walsh, Minnesota Longest FGs in Vikings History Player, Game (* rookie) 11 *Blair Walsh at Houston, 12/23/12 1t) *Blair Walsh at Houston, 12/23/12 1t) *Blair Walsh at Seattle, 11/4/12 3t) *Blair Walsh at Seattle, 11/4/12 3t) Blair Walsh at Seattle, 10/19/14 3t) Blair Walsh at Buffalo, 10/19/14 3t) Rayir Walsh, 2012-present Ryan Longwell at Chicago, 10/14/07 S0+ FGs in a Career by Vikings Player Blair Walsh, 2012-present Ryan Longwell, 2006-11 FGs in a Season by Vikings Player, Season (* rookie) *Blair Walsh, 2012 Gary Anderson, 1998 Blair Walsh, 2015 Fuad Reveiz, 1994 NFL 50+ FGs in a Game | 24/34 21/27 21/33 50+ FGs 7 6 Distance 56 2 55 55 55 55 55 55 55 55 55 |
| Player Blair Walsh Dan Bailey Justin Tucker 2015 NFL 50+ FGs Made Player Robbie Gould, Chicago Blair Walsh, Minnesota Blair Walsh, Minnesota Longest FGs in Vikings History Player, Game (* rookie) 1t) *Blair Walsh at Houston, 12/23/12. 1t) Paul Edinger vs. Green Bay, 10/23/05 3t) *Blair Walsh vs. Jacksonville, 9/9/1 3t) *Blair Walsh vs. Atlanta, 9/28/14 | 24/34 21/27 21/33 50+ FGs 7 6 Distance 56 2 55 55 55 55 50+ FGs 24 11 FGs 35 34 34 2/(16/12) 3 (50 53 51) |
| Player Blair Walsh Dan Bailey Justin Tucker 2015 NFL 50+ FGs Made Player Robbie Gould, Chicago Blair Walsh, Minnesota Blair Walsh, Minnesota Longest FGs in Vikings History Player, Game (* rookie) 1t) *Blair Walsh at Houston, 12/23/12. 1t) Paul Edinger vs. Green Bay, 10/23/05 3t) *Blair Walsh vs. Jacksonville, 9/9/1 3t) *Blair Walsh vs. Atlanta, 9/28/14 | 24/34 21/27 21/33 50+ FGs 7 6 Distance 56 2 55 55 55 55 50+ FGs 24 11 FGs 35 34 34 2/(16/12) 3 (50 53 51) |
| Player Blair Walsh Dan Bailey Justin Tucker 2015 NFL 50+ FGs Made Player Robbie Gould, Chicago Blair Walsh, Minnesota Blair Walsh, Minnesota Longest FGs in Vikings History Player, Game (* rookie) 1t) *Blair Walsh at Houston, 12/23/12. 1t) Paul Edinger vs. Green Bay, 10/23/05 3t) *Blair Walsh vs. Jacksonville, 9/9/1 3t) *Blair Walsh vs. Atlanta, 9/28/14 | 24/34 21/27 21/33 50+ FGs 7 6 Distance 56 2 55 55 55 55 50+ FGs 24 11 FGs 35 34 34 2/(16/12) 3 (50 53 51) |
| Player Blair Walsh | 24/34 21/27 21/33 50+ FGs 7 6 Distance 56 2 55 55 55 55 50+ FGs 24 11 FGs 35 35 35 35 35 35 35 55 55 55 |
| Player Blair Walsh | 24/34 21/27 21/33 50+ FGs 7 6 Distance 56 2 55 55 55 55 50+ FGs 24 11 FGs 35 35 35 35 35 35 35 55 55 55 |
| Player Blair Walsh Dan Bailey Justin Tucker 2015 NFL 50+ FGs Made Player Robbie Gould, Chicago Blair Walsh, Minnesota Blair Walsh, Minnesota Longest FGs in Vikings History Player, Game (* rookie) 1t) *Blair Walsh at Houston, 12/23/12. 1t) Paul Edinger vs. Green Bay, 10/23/05 3t) *Blair Walsh vs. Jacksonville, 9/9/1 3t) *Blair Walsh vs. Atlanta, 9/28/14 | |

LOCKED IN

Jeff Locke is the highest-drafted punter in Vikings history and is enjoying the best start of his 4-year career in 2016. He tied a Vikings record in the 1st game at U.S. Bank Stadium by landing 5 punts inside the 20 vs. Green Bay (9/18).

| Vikings Net Punting Average in a Season (*-rookie) Player, Season Bobby Walden, 1964* | Net Avg. |
|---|---------------|
| Jeff Locke, 2016 | |
| Chris Kluwe, 2012 | |
| Jeff Locke, 2013* | |
| Chris Kluwe, 2010 | |
| Bobby Walden, 1967 | |
| Jeff Locke, 2014 Mitch Berger, 1999 | |
| 5 , | |
| Vikings Career Net Punting Average (minimum 100 | <u>punts)</u> |
| Player, Seasons | Net Avg. |
| Jeff Locke, 2013-16 | |
| Bobby Walden, 1964-67 | |
| 2016 NFL Punts Inside the 20 | |
| Player | In 20 |
| Johnny Hekker, Los Angeles | |
| Andy Lee, Carolina | 14 |
| Jeff Locke, Minnesota & 2 others tied with | 13 |
| <u>Vikings Punts Inside the 20 in a Game</u> | |
| Player, Game | In 20 |
| leff Locke vs. Green Bay 9/18/16 | 5 |

| Jeff Locke, vs. Green Bay, 9/18/16 | 5 |
|---|----|
| Chris Kluwe, vs. Atlanta, 9/9/07 | .5 |
| Mitch Berger, at Indianapolis, 12/24/00 | |
| Mitch Berger, at Chicago, 9/15/96 | |
| Mike Saxon, vs. New Orleans, 11/6/94 | |
| Fred Cox, vs. Los Angeles, 11/3/63 | |

SHIFTY SHERELS

Marcus Sherels holds the Vikings career record with 5 punt return TDs, notching his 5th vs. Houston (10/9/16). A rookie free agent with the Vikings, Sherels began his NFL career as the longest of long shots in 2010 and earned a place in Vikings history as the club's best punt returner of all time.

Vikings Career Punt Return TDs

| Player Marcus Sherels | PR TDs |
|--|-------------------------------------|
| Mewelde Moore David Palmer | 2 |
| 2012-16 NFL PR TDs Player Marcus Sherels Darren Sproles | PR TDs |
| 2012-16 NFL PRs of 20+ Yards Player PF Marcus Sherels Antonio Brown | Rs of 20+ 17 16 |
| Career Punt Returns of 50+ Yards in Vikings History | |
| Player 50+ Returns Marcus Sherels | |
| Single Season Punt Return Average in Vikings History Player, Season Marcus Sherels, 2013 | |
| Career Punt Return Average in Vikings History Avg. Player, Season Avg. Marcus Sherels 10.6 (159/1,688) Mewelde Moore 10.4 (74/768) | |
| Punt Return TDs in Vikings History Player, Game Yards Marcus Sherels, vs. Houston (10/9/16) | |
| Marcus Sherels, at Carolina (9/25/16) | |
| Marcus Sherels, at Detroit (9/30/12) 77t Bernard Berrian, at Arizona (12/14/08) 82t Mewelde Moore, vs. New England (10/30/06) 71t | |
| Mewelde Moore, at NY Giants (11/13/05) /1t Nate Burleson, at Indianapolis (11/8/04) 91t Randy Moss, at Kansas City (12/12/99) 64t | |
| David Palmer, at NY Giants (9/29/96) | |
| Leo Lewis, vs. Atlanta (11/22/87) | |

VIKINGS EXTRA POINTS



VOICES OF THE VIKINGS

Entering his 15th season in 2016 as the Vikings radio play-by-play voice is KFAN radio mid-day personality Paul Allen. Joining Allen as the color commentator is former Vikings LB and coach Pete Bercich.

Allen's run started as the Vikings Internet webcast play-by-play voice during the 2000 season and called one Vikings game during the 2001 season. He has become the "Voice of the Vikings."

Bercich returns for his 11th season with the broadcasts in 2016 and brings a decade of NFL experience from the field and sideline. A 7th-round draft pick by the Vikings in 1994, Bercich overcame the odds and played for the team from 1995-2000. A standout special teamer, Bercich parlayed his knowledge of the game into a coaching job with the team from 2002-05.

Joining Allen and Bercich from the sidelines will be former Vikings punter Greg Coleman. Coleman punted for the Vikings from 1978-87 and is the team's all-time leader in punts (721) and punting yards (29,391). He also ranks 2nd in punts inside the 20-yard line (154).

Entering his first season as part of the Vikings Radio Network broadcast, former Vikings LB Ben Leber will bring a new perspective to the team as he joins Coleman on the sidelines in 2016. Leber played for the Vikings from 2006-10 and has been a regular contributor to KFAN and VEN.

MINNESOTA

| MININESOTA | | | | | |
|---------------|---------|-------|-----------------|---------|-------|
| Market | Station | Freq. | Thief River | KTRF-AM | 1230 |
| Twin Cities | KFAN-FM | 100.3 | Wadena | KKWS-FM | 105.9 |
| Twin Cities | KTLK-AM | 1130 | Waseca | KRUE-AM | 1170 |
| Aitkin | KKIN-FM | 94.3 | Willmar | KWLM-AM | 1340 |
| Albert Lea | KQPR-FM | 96.1 | Winona | KWNO-AM | 1380 |
| Alexandria | KIKV-FM | 100.7 | Worthington | KWOA-AM | 730 |
| Bemidji | KBUN-AM | 1450 | | | |
| Blue Earth | KBEW-FM | 98.1 | IOWA | | |
| Brainerd | KBLB-FM | 93.3 | Des Moines | KXNO-AM | 1460 |
| Brainerd | KBLB-AM | 1380 | Sioux City | KMNS-AM | 620 |
| Crookston | KROX-AM | 1260 | Spencer | KICD-AM | 1240 |
| Dassel-Hutch | KARP-FM | 106.9 | | | |
| Detroit Lakes | KBOT-FM | 104.1 | NORTH DAKOTA | ۱. | |
| Detroit Lakes | KDLM-AM | 1340 | Bismark | KFYR-AM | 550 |
| Duluth | KQDS-FM | 92.1 | Carrington | KDAK-AM | 1600 |
| Duluth | KQDS-AM | 1490 | Devils Lake | KDLR-AM | 1240 |
| Ely | WELY-AM | 1450 | Dickinson | KLTC-AM | 1460 |
| Eveleth | KRBT-AM | 1340 | Fargo | KRWK-FM | 101.9 |
| Fergus Falls | KBRF-AM | 1250 | Fargo | KVOX-AM | 740 |
| Grand Rapids | KMFY-FM | 96.9 | Grand Forks | KKXL-AM | 1440 |
| Glencoe | KGLB-AM | 1310 | Valley City | KOVC-AM | 1490 |
| Hibbing | WMNT-AM | 650 | Williston | KEYZ-AM | 660 |
| Int'l Falls | KSDM-FM | 104.1 | | | |
| Jackson | KRAQ-FM | 105.7 | SOUTH DAKOTA | - | |
| Marshall | KARL-FM | 105.1 | Aberdeen | KSDN-AM | 930 |
| Mankato | KYSM-AM | 1230 | Pierre/Mobridge | | 100.7 |
| Mankato | KXLP-FM | 94.1 | Sisseton | KBWS-FM | 102.9 |
| Morris | KKOK-FM | 95.7 | Sioux Falls | KWSN-AM | 1230 |
| New Ulm | KNUJ-FM | 107.3 | Watertown | KPHR-FM | 106.3 |
| Pine City | WCMP-FM | 100.9 | Yankton | WNAX-AM | 570 |
| Rochester | KRCH-FM | 101.7 | | | |
| Rochester | KWEB-AM | 1270 | WISCONSIN | | |
| Roseau | KKWQ-FM | 92.5 | Eau Claire | WMEQ-AM | 880 |
| Saint Cloud | WJON-AM | 1240 | Hayward | WHSM-FA | 101.0 |
| Saint Cloud | KXXS-AM | 1390 | LaCrosse | KQYB-FM | 98.3 |
| Spring Grove | KQYB-FM | 98.3 | Rice Lake | WKFX-FM | 99.1 |



VEN KEEPS FANS IN THE GAME

Vikings Entertainment Network (VEN) is the umbrella for all Vikings content and entertainment initiatives including Preseason TV, team TV shows, Vikings. com, in-stadium programming as well as the Minnesota Vikings Cheerleaders (MVC), Skol Line Drum Team, and Viktor the Viking.

In 2016, Vikings Preseason TV will again be simulcast with games airing LIVE locally on FOX 9 KMSP as well as on KFAN 100.3 FM and the Vikings Radio Network. The simulcast team of Paul Allen, Pete Bercich, Greg Coleman and Ben Leber will return.

Vikings GamePlan returns for a 10th season featuring the "Voice of the Vikings" Paul Allen, as well as head coach Mike Zimmer, a weekly player guest, game film review and expert analysis. Vikings GamePlan is produced by VEN and airs Saturdays on FOX 9 KMSP and Sundays on FOX Sports North.

Vikings: Beyond the Gridiron, the Emmy Award winning documentary-style show focuses on the rare inside access that only a team network can provide. Beyond the Gridiron is in its 5th season and is co-produced by VEN and Elite Edge Productions and airs Fridays on My 29 WFTC, and Sundays on FOX 9 KMSP and Fox Sports North.

Vikings Connected is a Vikings fan-centric show driven by digital content and is co-hosted by Erin Newburg and Chris Hawkey from the Vikings Radio Flagship KFAN. Fans can interact with the show throughout the season by using #VikingsConnected. Vikings Connected is produced by VEN and airs Saturday nights on My 29 WFTC and Sundays on Fox Sports North.

New this year is Vikings GameDay LIVE, the team's live one hour pregame TV show. Featuring in-depth analysis and commentary to get you ready for each week's game, Vikings GameDay LIVE will bring you live reports from the field each week, all leading up to gameday. Vikings GameDay LIVE is produced by VEN in conjunction with FOX 9 KMSP and airs Sunday mornings on FOX 9 KMSP.

Also new this season is Vikings Huddle, a show for our young Vikings fans. Each week will feature a chance for fans to get to know their favorite Vikings players in a fun, entertaining way both on and off the field. Plus we'll teach you how lessons learned on the football field can be used in everyday life. Vikings Huddle is produced by VEN and airs Saturday mornings on FOX 9.

Vikings.com provides the most team content, with daily in-season video features and team updates. Vikings.com is your source for everything purple. For comments or questions regarding Vikings Entertainment Network, please email entertainmentatvikings.nfl.net.



QUICK HITS

Franchise Founded: January 28, 1960 First Head Coach: Norm Van Brocklin First Regular Season Game: 9/17/61 - Vikings 37, Chicago Bears 13 First Playoff Game: 12/22/68 - Vikings 14, Baltimore Colts 24 First Super Bowl: Super Bowl IV (1/11/70) Vikings 7, Chiefs 23 Playoff Appearances/Games: 27/46 Super Bowl Appearances: 4 - Super Bowls IV, VIII, IX and XI All-Time Record (Reg. Season & Postseason): 473-407-10 All-Time NFC Record (Reg. Season & Postseason): 387-316-10 All-Time Home Record (Reg. Season & Postseason): 281-159-4 All-Time Home Stadiums:

> Metropolitan Stadium (1961-1981) - 97-59-4 HHH Metrodome (1982-2013) - 168-92-0 TCF Bank Stadium (2014-2015) - 11-7-0 U.S. Bank Stadium (2016-present) - 3-0-0

Stadium Info: U.S. Bank Stadium Capacity: 66,655 (expandable to 72,000) Address: 900 S. 5th St., Minneapolis, MN 55415 Playing Surface: UBU Sports' Speed Series S5-M synthetic turf Training Facilities: Winter Park

Address: 9520 Viking Drive, Eden Prairie, MN 55344 Ticket Office Address: 801 4th St. S., Minneapolis, MN 55415 Training Camp: Minnesota State University-Mankato

Address: 700 Ellis Avenue, Mankato, MN 56002 Owner/Chairman: Zygi Wilf Owner/President: Mark Wilf

VIKINGS EXTRA POINTS

U.S. BANK STADIUM GAME DAY INFO

Credential requests are honored for accredited media on specific assignments and must be made through the Vikings' PR department. Credentials will NOT be issued to writers or photographers working on a free-lance basis unless the request is made by a recognized publication or news entity. The Vikings PR staff will evaluate online entities, including blogs, and determine whether or not those entities will be issued credentials.

2016 SEASON PRESS CREDENTIALS

- * All press credential requests for the full 2016 season must be submitted via email to Vikings Public Relations Manager Jon Ekstrom (ekstromjatvikings. nfl.net). Faxes will not be accepted.
- * Requests are to be submitted on company letterhead by your editor or station manager and should include the name of the person(s) that will be using the credential(s) as well as the specific job function (photographer, reporter, etc.).
- * Upon review of request, outlets will be notified of acceptance or denial, and credentials will be distributed prior to the first preseason game.

2016 SINGLE-GAME PRESS CREDENTIALS

- * Media representatives who have not been issued season press credentials must request single-game credentials no later than Monday of the specific game week.
- * Requests must be submitted via email to Jon Ekstrom (ekstromjatvikings. nfl.net). Faxes will not be accepted.
- * Requests are to be submitted on company letterhead by your editor or station manager. They should include the name of the person(s) that will be using the credential(s) as well as the specific job function (photographer, reporter, etc.).

2016 ROAD GAME PRESS CREDENTIALS

- * For road games, members of the media must request credentials no later than Thursday prior to the specific game week.
- Requests must be submitted via email to Bob Hagan (haganbatvikings.nfl. net).

PRESS WILL CALL/PRESS ENTRANCE

- * The Sid Hartman Media Entrance at U.S. Bank Stadium is located on the southeast side of the stadium near the player parking lot and Pentair Gate.
- * Working media must enter the stadium through the Sid Hartman Media Entrance, which has direct elevator access to the press box.

SECURITY

- * Picture identification is required at the press will call, and all bags will be searched. Any bag without a security tag is subject to removal by Vikings security.
- * A valid credential is required and should be displayed at all times while at U.S. Bank Stadium. This credential is not transferable between parties, even among members of the same media outlet. If the name on the credential does not match the name on the Vikings master list, the credential is subject to revocation by Vikings security.

VIKINGS YEAR-BY-YEAR

| <u>Year</u> | Preseason | <u>Regular Season</u> | <u>Playoffs</u> |
|-------------|------------------|-----------------------|-----------------|
| 1961 | 0-5-0 | | 0-0 |
| 1962 | 2-3-0 | | 0-0 |
| 1963 | 4-1-0 | 5-8-1 | 0-0 |
| 1964 | 5-0-0 | | 0-0 |
| 1965 | | | 0-0 |
| | | | |
| | | | |
| | | | |
| | | | |
| | | | |
| | | | |
| | | | |
| | | 7-7-0 | |
| | | | |
| 1974 | 3-2-0 | | 2-1 (SB loss) |
| 1975 | 2-3-1 | | 0-1 |
| 1976 | 3-3-0 | | 2-1 (SB loss) |
| 1977 | 4-2-0 | | |
| 1978 | | | 0-1 |
| | | | |
| | | | |
| | | 9-7-0 | |
| | | | |
| | | | |
| | | 8-8-0 | |
| | | | |
| | | 7-9-0 | |
| 1986 | 3-1-0 | | 0-0 |
| 1987 | 2-2-0 | | 2-1 |
| 1988 | 3-1-0 | | 1-1 |
| 1989 | 3-1-0 | | 0-1 |
| 1990 | 3-1-0 | | 0-0 |
| 1991 | | | 0-0 |
| | | | |
| | | | |
| | | | |
| | | | |
| | | | |
| | | | |
| | | | |
| | | | |
| | | | |
| 2000 | 1-3-0 | | 1-1 |
| 2001 | 4-0-0 | | 0-0 |
| 2002 | 2-2-0 | 6-10-0 | 0-0 |
| 2003 | 1-3-0 | | 0-0 |
| 2004 | 2-2-0 | | |
| | | | |
| | | | |
| 2007 | | | |
| | | | |
| | | | |
| | | | |
| | | 6-10-0 | |
| | | | |
| | | | |
| 2013 | 1-3-0 | | 0-0 |
| | 4-0-0 | | 0-0 |
| 2014 | | | |
| | | | 0-1 |
| 2015 | 4-1-0 | | |

VIKINGS COACHES

| | ILJ | | | | |
|---------------|-------------------|-------------|--------------------|--------------|------------------|
| <u>Years</u> | Head Coach | Total Games | Regular Season (%) | Playoffs (%) | Overall (%) |
| 1961-66 | Norm Van Brocklin | | | | 29-51-4 (.369) |
| 1967-83, 1985 | Bud Grant | | | | 168-108-5 (.607) |
| 1984 | Les Steckel | | | 0-0-0 (.000) | |
| 1986-91 | Jerry Burns | | | | 55-46-0 (.544) |
| 1992-2001 | Dennis Green | | | | 101-70-0 (.591) |
| 2002-05 | Mike Tice | 67 | 32-33-0 (.492) | 1-1-0 (.500) | 33-34-0 (.493) |
| 2006-2010 | Brad Childress | | | 1-2-0 (.333) | 40-37-0 (.519) |
| 2010-2013 | Leslie Frazier | | 21-32-1 (.398) | 0-1-0 (.000) | |
| 2014-Present | Mike Zimmer | | 23-14-0 (.621) | 0-1-0 (.000) | 23-15-0 (.605) |

VIKINGS 2016 MEDIA INFORMATION

VIKINGS PUBLIC RELATIONS STAFF



Bob Hagan Exec. Director of PR 612-327-7069 haganbatvikings.nfl.net



Tom West Asst. Director of PR 612-327-7075 westtatvikings.nfl.net



Jeff Anderson Exec. Director of Communications 612-247-4482 andersonjatvikings.nfl.net



Jon Ekstrom PR Manager 612-418-6265 ekstromjatvikings.nfl.net



Sam Newton PR Assistant 612-965-4712 newtonsatvikings.nfl.net



Lester Bagley Exec.VP of Public Affairs & Stadium Devlopment 612-237-7560 bagleylatvikings.nfl.net



Kelly Kleine College Scouting Assistant 612-619-4976 kleinekatvikings.nfl.net



Chase Russell PR Intern 612-718-4093 russellcatvikings.nfl.net



Walt Scher PR Intern 612-518-8963 scherwatvikings.nfl.net



Chuck Whitlock PR/Digital Media Intern 612-210-0074 whitlockcatvikings.nfl.net

WEEKLY MEDIA SCHEDULE

The typical Vikings weekly media schedule during the season is below:

MONDAY

12:15 p.m. - Open Locker Room 2:00 p.m. - Zimmer Press Conference

TUESDAY

Players Day Off - No Media Access

WEDNESDAY

11:35 a.m. - Zimmer Available 11:05 - 11:50 a.m. - Open Locker Room 1:00 - Practice*

THURSDAY

11:00 a.m. - Turner/Edwards/Priefer Available 11:05 a.m. - 11:50 p.m. - Open Locker Room/Peterson 1:00 - Practice*

FRIDAY

11:00 a.m. - Practice* 12:30 p.m. - Coach Zimmer Press Conference 12:30 p.m. - 1:15 p.m. - Open Locker Room

SATURDAY

No Media Access

SUNDAY

Post-Game - Coach Zimmer Press Conference Post-Game - Open Locker Room

* Practice is open to media through individual drills **Practice schedule subject to change**

VIKINGS ON THE WEB

The Minnesota Vikings official website, which can be viewed at http://www.vikings.com, provides Vikings fans with everything they need to follow their favorite team. Vikings.com is one of the league's most trafficked sites and is the only place on the web that provides complete video and audio of all Vikings press conferences. Additionally, the website provides unique and exclusive written and video content that can only be found on Vikings.com.

Vikings media members can find stats, press releases, weekly game releases and updated rosters under the press tab.

COACH ZIMMER PRESS CONFERENCES

Head Coach **Mike Zimmer** will be available in the fieldhouse or on the outdoor practice field on Mondays, Wednesdays and Fridays during the regular season.

COORDINATOR AVAILABILITY

Offensive Coordinator **Norv Turner**, Defensive Coordinator **George Edwards** and Special Teams Coordinator **Mike Priefer** will be available every Thursday during the regular season. All other interview requests for coordinators should be directed to a member of the PR staff.

ASSISTANT COACH AVAILABILITY



All position coach interviews must be scheduled through the PR department a day in advance. Position coaches are available for questions on specific players and the position group but coordinators will always serve as the primary spokesmen in their areas.

VIKINGS 2016 MEDIA INFORMATION



PRESS BOX

- * The press box is located above the Sid Hartman media entrance on the southeast side of the stadium. Media check-in and elevators are located directly inside the media entrance.
- * Seating charts and booth locations are located in the press box along with wireless internet information.
- * Pre-game meal and halftime snack will be available in the back of the press box.
- * Vikings PR representatives will be located in seats 9-12 in row 2 of the main press box.
- * The visiting team PR staff is located in seats 41-44 in row 2 of the main press box.
- * Play-by-play account, statistics and quotes will be distributed in the press box during and after the game.
- * For field/locker room access, take the elevators to -2 and follow the signage to your respective area.

STILL PHOTO/TV CAMERA/PRE-POST

- * There are three photo workrooms located inside the stadium. The main photo workroom is located by the broadcast compound on level -2. All seats will be assigned in this area. The 2nd area is the postgame press conference room for the Vikings that is located on level -2. Tables will be placed along the wall to serve as work stations. All seats along the tables will be assigned. The 3rd, and largest, area is the broadcast dining room. We will have access to this space 2 hours prior to kickoff after the Network TV meal has been served. This room is located next to the main photo workroom. This room will be open seating and is best for media that have pre/post area and that are not taking still photographs during the game.
- * All media members with a pre/post credential will be staged in either the Vikings press conference room of the broadcast dining room during the game. Media with a pre/post credential will not have access to the press box but will have access to both locker rooms and press conference rooms following the game.
- * Prior to going on the field, photographers must sign a liability waiver upon entering the Sid Hartman media entrance. If you need to check out a photo vest or register your wireless frequency this must also be done at the media entrance prior to entering the field.
- * Photographers, videographers and media members with a pre/post credential will have access to one meal on game day. Waters will be provided throughout the day in the photo workrooms.
- * Wireless internet and the ability to watch the game on TV is available in all photo workrooms.

POST GAME FIELD/LOCKER ROOM/PRESS CONFERENCE ACCESS

- * Media members are allowed on the field to interview Vikings players coming off the field.
- * Both home and visiting locker rooms will open approximately 10 minutes after the game.
- * The Vikings press conference room is directly across from the locker room on level -2.
- * Head Coach Mike Zimmer will address the media following every game. Quarterbacks and notable players will also address the media.
- * Post-game transcripts will be available in the press box after the game.

VIKINGS MEDIA-ONLY FTP SITE

The Minnesota Vikings media-only FTP site is designed to assist media members with their daily coverage needs. Along with access to audio files from press conferences, the site includes team logos, coach and player headshots, press releases, year-by-year media guides, among other media-related items. For more information on the FTP site, media members may contact Vikings Public Relations Assistant Sam Newton at 952-828-8382 or newtonsatvikings.nfl.net.

VIKINGS MEDIA-ONLY FTP SITE INSTRUCTIONS

FIREFOX/CHROME

- 1) Enter the URL ftp://vikings.flashspot.tv/
- 2) Enter the following username and password (case sensitive) when prompted:

Username: vPR-Read Password: M!nn3apolis-612

INTERNET EXPLORER

- 1) Enter the URL ftp://vikings.flashspot.tv/
- 2) Enter the following username and password (case sensitive) when prompted:

Username: vPR-Read Password: M!nn3apolis-612

- 3) Page will refresh and appear like the example below. Click the 'Page' dropdown and select 'Open FTP Site in Windows Explorer.'
- 4) A new pop up window will open. Enter the same username and password as above (may have to enter it twice).
- 5) FTP site will open via Windows Explorer and folders/files can be navigated/downloaded.





u.s. bank stadium INAUGURAL SEASON

VIKINGS VITALS

- Offensive and Defensive Statistics
 - Rosters and Depth Chart
 - Participation Chart
 - How The Vikings Were Built
 - Roster Moves
 - Game-By-Game Statistics
 - The Last Time

VIKINGS 2016 REGULAR SEASON STATISTICS



Won 5, Lost 0

| Won 5, Lost 0 | | | | | | | |
|---|-----------------------|-----------|----------|-------------|------------|------------|-----|
| 9/11 W, | W, 25-16 at Tennessee | | | | 63,81 | 6 | |
| 9/18 W, | W, 17-14 vs Green Ba | | | iy | 66,81 | 3 | |
| | 22-10 | at | Carolina | | 73,81 | 3 | |
| | 24-10 | vs | NY Giant | s | 66,69 | | |
| , | 31-13 | | Houston | | 66,68 | | |
| 10,5 | 51 15 | •5 | nouston | | 00,00 | 5 | |
| | | /innesota | 0 | ponent | | | |
| Total First Downs | | 87 | Οþ | 91 | | | |
| | | 21 | | 23 | | | |
| Rushing | | | | | | | |
| Passing | | 61 | | 53 | | | |
| Penalty | | 5 | | 15 | | | |
| 3rd Down: Made/A | tt | 28/70 | | 23/68 | | | |
| 3rd Down Pct. | | 40.0% | | 33.8% | | | |
| 4th Down: Made/A | tt | 1/2 | | 0/6 | | | |
| 4th Down Pct. | | 50.0% | | 0.0% | | | |
| Possession Avg. | | 31:36 | | 28:24 | | | |
| Total Net Yards | | 1513 | | 1438 | | | |
| Avg. Per Game | | 302.6 | | 287.6 | | | |
| Total Plays | | 310 | | 324 | | | |
| Avg. Per Play | | 4.9 | | 4.4 | | | |
| Net Yards Rushing | 1 | 353 | | 389 | | | |
| Avg. Per Game | | 70.6 | | 77.8 | | | |
| Total Rushes | | 144 | | 105 | | | |
| Net Yards Passing | | 1160 | | 1049 | | | |
| Avg. Per Game | | 232.0 | | 209.8 | | | |
| Sacked/Yards Lost | | 8/66 | 1 | 19/145 | | | |
| Gross Yards | | 1226 | | 1194 | | | |
| Attempts/Complet | ions | 158/106 | 20 | 20/111 | | | |
| Completion Pct. | 10113 | 67.1% | 20 | 55.5% | | | |
| Had Intercepted | | 07.170 | | 7 | | | |
| Punts/Average | | 28/43.6 | 2 | , 5/46.0 | | | |
| Net Punting Avg. | | 39.9 | 2 | 36.8 | | | |
| Penalties/Yards | | 37/352 | , | 30.8 | | | |
| Fumbles/Ball Lost | | 3//332 | 3 | 8/5 | | | |
| Touchdowns | | 13 | | 6/5 7 | | | |
| | | 3 | | 3 | | | |
| Rushing | | | | | | | |
| Passing | | 6 | | 4 | | | |
| Returns | | 4 | | 0 | | | |
| | | | | | | | |
| | | | | | | | |
| Score By Periods | Q1 | Q2 | Q3 | Q4 | ОТ | Pts | |
| Vikings | 23 | 33 | 30 | 33 | 0 | 119 | |
| Opponents | 20 | 16 | 0 | 27 | 0 | 63 | |
| | | | | | | | |
| | | | | | | | |
| Scoring | TD | Ru | Pa | Rt | PAT | FG | 2Pt |
| B.Walsh | 0 | 0 | 0 | 0 | 10/12 | 9/12 | 0 |
| K.Rudolph | 3 | 0 | 3 | 0 | 0/0 | 0/0 | 0 |
| M.Asiata | 2 | 2 | 0 | 0 | 0/0 | 0/0 | 0 |
| M.Sherels | 2 | 0 | 0 | 2 | 0/0 | 0/0 | 0 |
| J.McKinnon | 1 | 1 | 0 | 0 | 0/0 | 0/0 | 1 |
| D.Hunter | 1 | 0 | 0 | 1 | 0/0 | 0/0 | 0 |
| | 1 | 0 | 1 | 0 | 0/0 | 0/0 | 0 |
| S.Diggs | | • | 0 | 1 | 0/0 | 0/0 | 0 |
| S.Diggs E.Kendricks | 1 | 0 | 0 | | | 0/0 | 0 |
| | 1 1 | 0 | 1 | 0 | 0/0 | 0/0 | 0 |
| E.Kendricks A.Thielen | | | | | | | - |
| E.Kendricks A.Thielen C.Patterson | 1 | 0 0 | 1 1 | 0 0 | 0/0 0/0 | 0/0 0/0 | 0 |
| E.Kendricks A.Thielen | 1 | 0 | 1 | 0 | 0/0 | 0/0 | 0 |

| RUSHING J.McKinnon M.Asiata A.Peterson C.Patterson S.Hill Z.Line S.Bradford S.Diggs Vikings Opponents | No. 57 36 31 4 2 3 9 2 144 105 | Yds 174 103 50 15 8 6 -1 -2 353 389 | Avg 3.1 2.9 1.6 3.8 4.0 2.0 -0.1 -1.0 2.5 3.7 | Long 25 12 9 8 9 2 5 -1 25 17 | TD 1 2 0 0 0 0 0 0 0 0 3 3 | | |
|---|--|--|--|---|---|-------------------------------|--------------------------------------|
| RECEIVING S.Diggs K.Rudolph A.Thielen C.Patterson M.Asiata J.McKinnon C.Johnson J.Wright R.Ellison A.Peterson M.Pruitt Z.Line Vikings Opponents | No. 25 21 20 11 7 7 6 4 2 2 2 1 0 106 111 | Yds 372 236 272 91 73 24 92 32 20 7 7 7 0 1226 1194 | Avg 14.9 11.2 13.6 8.3 10.4 15.3 8.0 10.0 3.5 7.0 0 11.6 10.8 | Long 46 21 36t 23 100 40 111 18 7 7 0 46 67 | TD 1 3 1 0 0 0 0 0 0 0 0 0 0 0 0 0 | | |
| INTERCEPTIONS T.Waynes E.Kendricks X.Rhodes T.Johnson A.Sendejo T.Newman Vikings | 5 No. 2 1 1 1 1 1 7 | Yds 4 77 29 4 2 0 116 | Avg 2.0 77.0 29.0 4.0 2.0 0.0 16.6 | Long 4 77t 29 4 2 0 77t | TD 0 1 0 0 0 0 1 | | |
| PUNTING J.Locke Vikings Opponents | 28 1 | Yds 220 220 150 | Avg 43.6 43.6 46.0 | Net 39.9 39.9 36.8 | TB 2 2 2 2 | ln20 13 13 9 | Lg 62 62 64 |
| PUNT RETURNS M.Sherels C.Patterson Vikings Opponents | | Ret 11 0 11 8 | FC 7 0 7 12 | Yds 181 9 190 63 | Avg 16.5 0 17.3 7.9 | Long 79t 9 79t 18 | TD 2 0 2 0 |
| KICKOFF RETURI C.Patterson M.Sherels C.Johnson L.Treadwell Vikings Opponents | NS No. 7 2 1 1 1 11 14 | Yds 209 35 16 0 260 345 | Avg 29.9 17.5 16.0 0.0 23.6 24.6 | Long 61 18 16 0 61 44 | TD 0 0 0 0 0 0 | | |
| FIELD GOALS B.Walsh Vikings Opponents | 1 | 1/1 2 1/1 1/1 0/0 | 20-29 3 1/1 1/1 1/1 1/1 | 3/4 3/4 3/4 2/2 | 10-49 3/4 3/4 2/2 | 50+ 1/2 1/2 0/2 | |

Fumbles Lost: A. Sendejo 1 Total: 1 Opponent Fumble Recoveries: A.Sendejo 2, S.Stephen 1, D.Hunter 1, M.Sherels 1 Total: 5

Walsh: (37WL, 56WL, 50, 33, 45, 30) (46) (28, 31) (46WL, 44) (19) Opponent: (28) () (48, 54RU) (40) (51WR, 38, 30)

2-Pt. Conversions: Team 1/1, Opponents: 0/1

Sacks: Sacks: E.Griffen 4.0, D.Hunter 4.0, B.Robison 4.0, L.Joseph 3.0, T.Johnson 2.0, A.Barr

1.0, H.Smith 1.0

Vikings: 19.0, Opponents: 8.0

| PASSING | Att | Cmp | Yds | Cmp% | Yds/Att | TD | TD% | Int | Int% | Long | Sack | Rating |
|------------|-----|-----|------|---------------|---------|----|------|-----|------|------|--------|--------|
| S.Bradford | 125 | 88 | 990 | 70.4% | 7.9 | 6 | 4.8% | 0 | 0.0% | 46 | 8/66 | 109.7 |
| S.Hill | 33 | 18 | 236 | 54.5% | 7.2 | 0 | 0.0% | 0 | 0.0% | 33 | 0/0 | 77.3 |
| Vikings | 158 | 106 | 1226 | 67.1 % | 7.8 | 6 | 3.8% | 0 | 0.0% | 46 | 8/66 | 103.0 |
| Opponents | 200 | 111 | 1194 | 55.5% | 6.0 | 4 | 2.0% | 7 | 3.5% | 67 | 19/145 | 65.3 |

8 6

6 б

б 119

63

VIKINGS 2016 REGULAR SEASON STATISTICS

| | TKL | AST | сомв | TFL | SACK | QBH | FF | FR | INT | PD |
|---------------------|-----|-----|------|-----|------|-----|----|----|-----|----|
| Harrison Smith | 28 | 12 | 40 | 2 | 1.0 | 1 | 0 | 1 | 0 | 2 |
| Eric Kendricks | 26 | 11 | 37 | 2 | 0.0 | 0 | 1 | 0 | 1 | 7 |
| Andrew Sendejo | 20 | 12 | 32 | 0 | 0.0 | 0 | 0 | 2 | 1 | 1 |
| Linval Joseph | 15 | 17 | 32 | 5 | 3.0 | 15 | 1 | 0 | 0 | 0 |
| Captain Munnerlyn | 18 | 9 | 27 | 2 | 0.0 | 0 | 0 | 0 | 0 | 2 |
| Trae Waynes | 20 | 3 | 23 | 1 | 0.0 | 0 | 0 | 0 | 2 | 6 |
| Anthony Barr | 18 | 5 | 23 | 1 | 1.0 | 11 | 0 | 0 | 0 | 2 |
| Terence Newman | 15 | 4 | 19 | 0 | 0.0 | 0 | 0 | 0 | 1 | 5 |
| Danielle Hunter | 10 | 8 | 18 | 4 | 4.0 | 18 | 1 | 1 | 0 | 1 |
| Everson Griffen | 9 | 6 | 15 | 5 | 4.0 | 30 | 1 | 0 | 0 | 0 |
| Shamar Stephen | 7 | 8 | 15 | 0 | 0.0 | 5 | 0 | 1 | 0 | 0 |
| Tom Johnson | 9 | 3 | 12 | 4 | 2.0 | 31 | 0 | 0 | 1 | 1 |
| Brian Robison | 6 | 4 | 10 | 6 | 4.0 | 11 | 2 | 0 | 0 | 1 |
| Chad Greenway | 5 | 3 | 8 | 1 | 0.0 | 0 | 0 | 0 | 0 | 0 |
| Xaiver Rhodes | 4 | 0 | 4 | 0 | 0.0 | 0 | 0 | 0 | 1 | 4 |
| Mackensie Alexander | 1 | 1 | 2 | 0 | 0.0 | 0 | 0 | 0 | 0 | 1 |
| Emmanuel Lamur | 1 | 0 | 1 | 0 | 0.0 | 0 | 0 | 0 | 0 | 0 |
| Marcus Sherels | 0 | 0 | 0 | 0 | 0.0 | 0 | 0 | 0 | 0 | 1 |
| Justin Trattou | 0 | 0 | 0 | 0 | 0.0 | 1 | 0 | 0 | 0 | 0 |
| TOTALS | 212 | 106 | 318 | 33 | 19.0 | 123 | 6 | 5 | 7 | 34 |

|--|

| E. Griffen D. Hunter B. Robison L. Joseph T. Johnson | SACKS 4.0 4.0 3.0 2.0 |
|--|--|
| A. Barr | 1.0 |
| H. Smith TOTALS | <u> </u> |

| TACKLES FOR LOSS | | |
|------------------|-----|--|
| | TFL | |
| B. Robison | 6 | |
| L. Joseph | 5 | |
| E. Griffen | 5 | |
| D. Hunter | 4 | |
| T. Johnson | 4 | |
| E. Kendricks | 2 | |
| H. Smith | 2 | |
| C. Munnerlyn | 2 | |
| A. Barr | 1 | |
| C. Greenway | 1 | |
| T. Waynes | 1 | |
| TOTALS | 33 | |

QUARTERBACK HURRIES QBH 31 T. Johnson E. Griffen 30 D. Hunter 18 L. Joseph 15 B. Robison 11 A. Barr 11 S. Stephen 5 H. Smith 1 J. Trattou 1

123

1 - 0

7 - 116

TOTALS

T. Newman

TOTALS

| PASSES DEFENSE | D | |
|----------------|------------|--|
| | PD | |
| E. Kendricks | 7 | |
| T. Waynes | 6 | |
| T. Newman | 5 | |
| X. Rhodes | 4 | |
| A. Barr | 2 | |
| C. Munnerlyn | 2 | |
| H. Smith | 2 | |
| A. Sendejo | 1 | |
| B. Robison | 1 | |
| M. Sherels | 1 | |
| M. Alexander | 1 | |
| D. Hunter | 1 | |
| T. Johnson | 1 | |
| TOTALS | 34 | |
| INTERCEPTIONS | | |
| | INTS - YDS | |
| T. Waynes | 2 - 4 | |
| E. Kendricks | 1 - 77 | |
| X. Rhodes | 1 - 29 | |
| T. Johnson | 1 - 4 | |
| A. Sendejo | 1 - 2 | |

SPECIAL TEAMS

| | SOLO | AST | тот | FF | FR | BL |
|-------------------|------|-----|-----|----|----|----|
| E. Lamur | 1 | 5 | 6 | 0 | 0 | 0 |
| A. Harris | 4 | 1 | 5 | 0 | 0 | 0 |
| A. Sendejo | 2 | 2 | 4 | 0 | 0 | 0 |
| A. Thielen | 3 | 0 | 3 | 0 | 0 | 0 |
| A. Cole | 2 | 1 | 3 | 0 | 0 | 0 |
| M. Sherels | 2 | 1 | 3 | 0 | 1 | 0 |
| J. McKinnon | 1 | 1 | 2 | 0 | 0 | 0 |
| C. Patterson | 2 | 0 | 2 | 0 | 0 | 0 |
| J. Kearse | 1 | 1 | 2 | 0 | 0 | 0 |
| <u>J. Trattou</u> | 1 | 1 | 2 | 0 | 0 | 0 |
| Z. Line | 1 | 0 | 1 | 0 | 0 | 0 |
| J. McKinnon | 1 | 0 | 1 | 0 | 0 | 0 |
| T. Waynes | 1 | 0 | 1 | 0 | 0 | 0 |
| M. Alexander | 0 | 1 | 1 | 0 | 0 | 0 |
| D. Hunter | 0 | 1 | 1 | 0 | 0 | 0 |
| E. Robinson | 0 | 1 | 1 | 0 | 0 | 0 |
| TOTALS | 21 | 16 | 37 | 0 | 1 | 0 |

VIKINGS 2016 ALPHABETICAL ROSTER

UPDATED: OCTOBER 18, 2016

| UPL | AIED: OCIODER 16, 2010 | | | | | | | | | |
|-----------|-----------------------------|-----|------|-----|----------|-----------|--------|----------------------|--------------------------------|-----------------|
| No. | Name | Pos | Ht | Wt | Age | Birthdate | Ехр | College | HS Hometown | Acquired |
| 20 | Alexander, Mackensie | CB | 5-10 | 192 | 22 | 11/12/93 | R | Clemson | Immokalee, FL | D2'16 |
| 44 | Asiata, Matt | RB | 6-0 | 219 | 29 | 7/24/87 | 5 | Utah | Santa Ana, CA | FA '12 |
| 55 | Barr, Anthony | LB | 6-5 | 255 | 24 | 3/18/92 | 3 | UCLA | San Pedro, CA | D1a'14 |
| 64 | Beavers, Willie | G | 6-5 | 322 | 23 | 10/2/93 | R | Western Michigan | Southfield, MI | D4'16 |
| <u>61</u> | Berger, Joe | С | 6-5 | 305 | 34 | 5/25/82 | 12 | Michigan Tech | Newaygo, MI | FA '11 |
| 76 | Boone, Alex | G | 6-8 | 310 | 29 | 5/4/87 | 7 | Ohio State | Lakewood, OH | UFA '16 |
| 8 | Bradford, Sam | QB | 6-4 | 224 | 28 | 11/8/87 | 7 | Oklahoma | Oklahoma City, OK | T (PHI) '16 |
| 40 | Brothers, Kentrell | LB | 6-1 | 242 | 23 | 2/8/93 | R | Missouri | Edmond, OK | D5 '16 |
| 68 | Clemmings, T.J. | т | 6-5 | 309 | 24 | 11/18/91 | 2 | Pittsburgh | Teaneck, N.J. | D4'15 |
| 57 | Cole, Audie | LB | 6-5 | 248 | 27 | 6/1/89 | 5 | NC State | Monroe, MI | D7a'12 |
| 14 | Diggs, Stefon | WR | 6-0 | 191 | 22 | 11/29/93 | 2 | Maryland | Gaithersburg, MD | D5b'15 |
| 62 | Easton, Nick | С | 6-3 | 303 | 24 | 6/16/92 | 2 | Harvard | Lenoir, N.C. | T (SF) '15 |
| 85 | Ellison, Rhett | TE | 6-5 | 250 | 28 | 10/3/88 | 5 | Southern California | Portola Valley, CA | D4b'12 |
| 73 | Floyd, Sharrif | DT | 6-3 | 311 | 25 | 5/28/91 | 4 | Florida | Philadelphia, PA | D1a'13 |
| 63 | Fusco, Brandon | G | 6-4 | 306 | 28 | 7/26/88 | 6 | Slippery Rock | Cranberry Township, PA | D6c'11 |
| 52 | Greenway, Chad | LB | 6-3 | 237 | 33 | 1/12/83 | 11 | lowa | Mt. Vernon, S.D. | D1 '06 |
| 97 | Griffen, Everson | DE | 6-3 | 273 | 28 | 12/22/87 | 7 | Southern California | Avondale, AZ | D4'10 |
| 41 | Harris, Anthony | S | 6-1 | 192 | 25 | 10/9/91 | 2 | Virginia | Chesterfield, VA | UDFA '15 |
| 13 | Hill, Shaun | QB | 6-3 | 230 | 36 | 1/9/80 | 15 | Maryland | Parsons, KS | FA'15 |
| 33 | Hillman, Ronnie | RB | 5-9 | 195 | 25 | 9/14/91 | 5 | San Diego State | La Harba, CA | FA'16 |
| <u>99</u> | Hunter, Danielle | DE | 6-5 | 252 | 21 | 10/29/94 | 2 | LSU | Katy, TX | D3'15 |
| | Johnson, Charles | WR | 6-2 | 217 | 27 | 2/27/89 | 4 | Grand Valley State | | PS (CLE) '14 |
| 12 | | DT | 6-2 | 217 | 32 | 8/30/84 | 6 | Southern Mississippi | Erlanger, KY Moss Point, MS | FA '14 |
| 92 00 | Johnson, Tom | | | | | | | | | |
| 98 27 | Joseph, Linval | DT | 6-4 | 329 | 28 | 10/10/88 | 7 | East Carolina | Gainesville, FL | FA'14 |
| 27 | Kearse, Jayron | S | 6-4 | 215 | 22 | 2/11/94 | R | Clemson | Ft. Myers, FL | D7b'16 |
| 54 | Kendricks, Eric | LB | 6-0 | 232 | 24 | 2/29/92 | 2 | UCLA | Fresno, CA | D2'15 |
| 67 | Kerin, Zac | G | 6-5 | 305 | 25 | 8/13/91 | 2 | Toledo | Lewis Center, OH | UDFA'14 |
| 59 | Lamur, Emmanuel | LB | 6-4 | 245 | 27 | 6/8/89 | 5 | Kansas State | West Palm Beach, FL | UFA '16 |
| 48 | Line, Zach | FB | 6-1 | 233 | 26 | 4/26/90 | 4 | SMU | Oxford, MI | UDFA'13 |
| 18 | Locke, Jeff | Р | 6-0 | 195 | 27 | 9/27/89 | 4 | UCLA | Glendale, AZ | D5'13 |
| 72 | Long, Jake | Т | 6-7 | 312 | 31 | 5/9/85 | 9 | Michigan | Lapeer, MI | FA'16 |
| 47 | McDermott, Kevin | LS | 6-5 | 240 | 26 | 1/12/90 | 4 | UCLA | Nashville, TN | FA '15 |
| 21 | McKinnon, Jerick | RB | 5-9 | 205 | 24 | 5/3/92 | 3 | Georgia Southern | Marietta, GA | D3b'14 |
| 89 | Morgan, David | TE | 6-4 | 265 | 23 | 5/19/93 | R | Texas-San Antonio | Marble Falls, TX | D6b116 |
| <u>24</u> | Munnerlyn, Captain | CB | 5-9 | 195 | 28 | 4/10/88 | 8 | South Carolina | Mobile, AL | FA '14 |
| 23 | Newman, Terence | CB | 5-10 | 197 | 38 | 9/4/78 | 14 | Kansas State | Salina, KS | FA '15 |
| 84 | Patterson, Cordarrelle | WR | 6-2 | 220 | 25 | 3/17/91 | 4 | Tennessee | Rockhill, S.C. | D1c'13 |
| 83 | Pruitt, MyCole | TE | 6-2 | 258 | 24 | 3/24/92 | 2 | Southern Illinois | St. Louis, MO | D5a'15 |
| 29 | Rhodes, Xavier | CB | 6-1 | 218 | 26 | 6/19/90 | 4 | Florida State | Miami, FL | D1b'13 |
| 51 | Robinson, Edmond | LB | 6-3 | 245 | 24 | 2/23/92 | 2 | Newberry | Wadmalaw Island, S.C. | D7b'15 |
| 96 | Robison, Brian | DE | 6-3 | 259 | 33 | 4/27/83 | 10 | Texas | Splendora, TX | D4 '07 |
| 82 | Rudolph, Kyle | TE | 6-6 | 265 | 26 | 11/9/89 | 6 | Notre Dame | Cincinnati, OH | D2 '11 |
| 34 | Sendejo, Andrew | S | 6-1 | 210 | 29 | 9/9/87 | 6 | Rice | San Antonio, TX | FA '11 |
| 35 | Sherels, Marcus | CB | 5-10 | 175 | 29 | 9/30/87 | 6 | Minnesota | Rochester, MN | UDFA'10 |
| 78 | Sirles, Jeremiah | т | | 315 | 25 | 8/8/91 | 3 | Nebraska | Lakewood, CO | T (SD) '15 |
| 22 | Smith, Harrison | S | | 214 | 27 | 2/2/89 | 5 | Notre Dame | Knoxville, TN | D1b'12 |
| 93 | Stephen, Shamar | DT | 6-5 | 310 | 25 | 2/25/91 | 3 | Connecticut | Westbury, N.Y. | D7a'14 |
| 19 | Thielen, Adam | WR | 6-2 | | 26 | 8/22/90 | 3 | Minnesota State | Detroit Lakes, MN | UDFA'13 |
| 94 | Trattou, Justin | DE | 6-4 | 258 | 28 | 8/28/88 | 5 | Florida | Ramsey, N.J. | FA'13 |
| 11 | Treadwell, Laguon | WR | 6-2 | 215 | 20 | 6/14/95 | R | Mississippi | Crete, IL | D1 '16 |
| 3 | Walsh, Blair | K | | 170 | 26 | 1/8/90 | 5 | Georgia | Boca Raton, FL | Df 10 |
| 26 | Walsh, Blah Waynes, Trae | CB | 6-0 | 190 | 20 | 7/25/92 | 2 | Michigan State | Kenosha, WI | D0 12 D1 '15 |
| | | | | | 24 26 | | 2 5 | - | | |
| 17 | Wright, Jarius | WR | 5-10 | 191 | 20 | 11/25/89 | Э | Arkansas | Warren, AR | D4a'12 |
| | | | | | | | | | | |

ACTIVE ROSTER - 53

2016 MINNESOTA VIKINGS COACHING STAFF

Head Coach: Mike Zimmer

Coordinators: George Edwards (Defensive Coordinator), Mike Priefer (Special Teams Coordinator), Norv Turner (Offensive Coordinator). Assistants: Tony Sparano (Offensive Line), Ryan Ficken (Assistant Special Teams), Hank Fraley (Assistant Offensive Line), Jonathan Gannon (Assistant Defensive Backs), Jerry Gray (Defensive Backs), Jeff Howard (Defensive Assistant), Jeff Hurd (Assistant Strength & Conditioning Coach), Andrew Janocko (Quality Control - Offense), Chaz Mahle (Assistant Strength & Conditioning Coach), Brent Salazar (Strength & Conditioning Coach), Andrew Patterson (Defensive Line), Drew Petzing (Assistant Wide Receivers), Robert Rodriguez (Assistant Defensive Line), Pat Shurmur (Tight Ends), George Stewart (Wide Receivers), Scott Turner (Quarterbacks), Kevin Stefanski (Running Backs), Adam Zimmer (Linebackers).

WEEK 7 - VIKINGS AT EAGLES

VIKINGS 2016 NUMERICAL ROSTER

PRACTICE SQUAD

| UPD <u>No.</u> | Name | Pos | Ht | Wt | Age | Birthdate | Ехр | College | HS Hometown | Acquired |
|-------------------|-----------------------|-----|------|-----|----------|-----------|-----|----------------------|------------------------|---------------|
| 3 | Blair Walsh | K | 5-10 | 170 | 26 | 1/8/90 | 5 | Georgia | Boca Raton, FL | D6'12 |
| 8 | Sam Bradford | QB | 6-4 | 224 | 28 | 11/8/87 | 7 | Oklahoma | Oklahoma City, OK | T (PHI) '16 |
| 11 | Laquon Treadwell | WR | 6-2 | 215 | 21 | 6/14/95 | R | Mississippi | Crete, IL | D1'16 |
| 12 | Charles Johnson | WR | 6-2 | 217 | 27 | 2/27/89 | 4 | Grand Valley State | Erlanger, KY | PS (Cle.) '14 |
| 13 | Shaun Hill | QB | 6-3 | 230 | 36 | 1/9/80 | 15 | Maryland | Parsons, KS | FA '15 |
| 14 | Stefon Diggs | WR | 6-0 | 191 | 22 | 11/29/93 | 2 | Maryland | Gaithersburg, MD | D5b'15 |
| 17 | Jarius Wright | WR | 5-10 | 191 | 26 | 11/25/89 | 5 | Arkansas | Warren, AR | D4a '12 |
| 18 | Jeff Locke | Р | 6-0 | 195 | 27 | 9/27/89 | 4 | UCLA | Glendale, AZ | D5'13 |
| 19 | Adam Thielen | WR | 6-2 | 200 | 26 | 8/22/90 | 3 | Minnesota State | Detroit Lakes, MN | UDFA'13 |
| 20 | Mackensie Alexander | CB | 5-10 | 192 | 22 | 11/12/93 | R | Clemson | Immokalee, FL | D2'16 |
| 21 | Jerick McKinnon | RB | 5-9 | 205 | 24 | 5/3/92 | 3 | Georgia Southern | Marietta, GA | D3b'14 |
| 22 | Harrison Smith | S | 6-2 | 214 | 27 | 2/2/89 | 5 | Notre Dame | Knoxville, TN | D1b'12 |
| 23 | Terence Newman | CB | 5-10 | 197 | 38 | 9/4/78 | 14 | Kansas State | Salina, KS | FA '15 |
| 24 | Captain Munnerlyn | CB | 5-9 | 195 | 28 | 4/10/88 | 8 | South Carolina | Mobile, AL | FA '14 |
| 26 | Trae Waynes | CB | 6-0 | 190 | 24 | 7/25/92 | 2 | Michigan State | Kenosha, WI | D1'15 |
| 27 | Jayron Kearse | S | 6-4 | 215 | 22 | 2/11/94 | R | Clemson | Ft. Myers, FL | D7b'16 |
| 29 | Xavier Rhodes | CB | 6-1 | 218 | 26 | 6/19/90 | 4 | Florida State | Miami, FL | D1b'13 |
| 33 | Ronnie Hillman | RB | 5-9 | 195 | 25 | 9/14/91 | 5 | San Diego State | La Harba, CA | FA'16 |
| 34 | Andrew Sendejo | S | 6-1 | 210 | 29 | 9/9/87 | 6 | Rice | San Antonio, TX | FA '11 |
| 35 | Marcus Sherels | CB | 5-10 | 175 | 29 | 9/30/87 | 6 | Minnesota | Rochester, MN | UDFA'10 |
| 40 | Kentrell Brothers | LB | 6-1 | 242 | 23 | 2/8/93 | R | Missouri | Edmond, OK | D5'16 |
| 41 | Anthony Harris | S | 6-1 | 192 | 25 | 10/9/91 | 2 | Virginia | Chesterfield, VA | UDFA'15 |
| 44 | Matt Asiata | RB | 6-0 | 219 | 29 | 7/24/87 | 5 | Utah | Santa Ana, CA | FA'12 |
| 47 | Kevin McDermott | LS | 6-5 | 240 | 26 | 1/12/90 | 4 | UCLA | Nashville, TN | FA '15 |
| 48 | Zach Line | FB | 6-1 | 233 | 26 | 4/26/90 | 4 | SMU | Oxford, MI | UDFA'13 |
| 51 | Edmond Robinson | LB | 6-3 | 245 | 24 | 2/23/92 | 2 | Newberry | Wadmalaw Island, S.C. | D7b'15 |
| 52 | Chad Greenway | LB | 6-3 | 237 | 33 | 1/12/83 | 11 | lowa | Mt. Vernon, S.D. | D1'06 |
| 54 | Eric Kendricks | LB | 6-0 | 232 | 24 | 2/29/92 | 2 | UCLA | Fresno, CA | D2'15 |
| 55 | Anthony Barr | LB | 6-5 | 255 | 24 | 3/18/92 | 3 | UCLA | San Pedro, CA | D1a'14 |
| 57 | Audie Cole | LB | 6-5 | 248 | 27 | 6/1/89 | 5 | NC State | Monroe, MI | D7a'12 |
| 59 | Emmanuel Lamur | LB | 6-4 | 245 | 27 | 6/8/89 | 5 | Kansas State | West Palm Beach, FL | UFA '16 |
| 61 | Joe Berger | С | 6-5 | 305 | 34 | 5/25/82 | 12 | Michigan Tech | Newaygo, MI | FA '11 |
| 62 | Nick Easton | С | 6-3 | 303 | 24 | 6/16/92 | 2 | Harvard | Lenoir, N.C. | T (SF) '15 |
| 63 | Brandon Fusco | G | 6-4 | 306 | 28 | 7/26/88 | 6 | Slippery Rock | Cranberry Township, PA | D6c'11 |
| 64 | Willie Beavers | G | 6-5 | 322 | 23 | 10/2/93 | R | Western Michigan | Southfield, MI | D4'16 |
| 67 | Zac Kerin | G | 6-5 | 305 | 25 | 8/13/91 | 2 | Toledo | Lewis Center, OH | UDFA '14 |
| 68 | T.J. Clemmings | Т | 6-5 | 309 | 24 | 11/18/91 | 2 | Pittsburgh | Teaneck, N.J. | D4'15 |
| 72 | Jake Long | Т | 6-7 | 312 | 31 | 5/9/85 | 9 | Michigan | Lapeer, MI | FA '16 |
| 73 | Sharrif Floyd | DT | 6-3 | 311 | 25 | 5/28/91 | 4 | Florida | Philadelphia, PA | D1a'13 |
| 76 | Alex Boone | G | 6-8 | 310 | 29 | 5/4/87 | 7 | Ohio State | Lakewood, OH | UFA '16 |
| 78 | Jeremiah Sirles | Т | 6-6 | 315 | 25 | 8/8/91 | 3 | Nebraska | Lakewood, CO | T (SD) '15 |
| 82 | Kyle Rudolph | TE | 6-6 | 265 | 26 | 11/9/89 | 6 | Notre Dame | Cincinnati, OH | D2'11 |
| 83 | MyCole Pruitt | TE | 6-2 | 258 | 24 | 3/24/92 | 2 | Southern Illinois | St. Louis, MO | D5a'15 |
| 84 | Cordarrelle Patterson | WR | 6-2 | 220 | 25 | 3/17/91 | 4 | Tennessee | Rockhill, S.C. | D1c'13 |
| 85 | Rhett Ellison | TE | 6-5 | 250 | 28 | 10/3/88 | 5 | Southern California | Portola Valley, CA | D4b '12 |
| 89 | David Morgan | TE | 6-4 | 265 | 23 | 5/19/93 | R | Texas-San Antonio | Marble Falls, TX | D6b'16 |
| 92 | Tom Johnson | DT | 6-3 | 288 | 32 | 8/30/84 | 6 | Southern Mississippi | Moss Point, MS | FA '14 |
| 93 | Shamar Stephen | DT | 6-5 | 310 | 25 | 2/25/91 | 3 | Connecticut | Westbury, N.Y. | D7a'14 |
| 94 | Justin Trattou | DE | 6-4 | 258 | 28 | 8/28/88 | 5 | Florida | Ramsey, N.J. | FA '13 |
| 96 | Brian Robison | DE | 6-3 | 259 | 33 | 4/27/83 | 10 | Texas | Splendora, TX | D4'07 |
| 97 | Everson Griffen | DE | 6-3 | 273 | 28 | 12/22/87 | 7 | Southern California | Avondale, AZ | D4'10 |
| 98 | Linval Joseph | DT | 6-4 | 329 | 28 | 10/10/88 | 7 | East Carolina | Gainesville, FL | FA '14 |
| 99 | Danielle Hunter | DE | 6-5 | 252 | 20 | 10/29/94 | 2 | LSU | Katy, TX | D3'15 |
| | a annene manter | | | 202 | <u> </u> | | | | | |

| No. | Name | Pos | Ht | Wt | Age | Birthdate | Exp | College | HS Hometown | Acquired |
|-----------------------------|-----------------------|------|------|-----|-----|-----------|-----|-----------------------|----------------------|------------|
| 2 | Joel Stave | QB | 6-5 | 230 | 24 | 5/16/92 | R | Wisconsin | Greenfield, WI | UDFA'16 |
| 15 | Isaac Fruechte | WR | 6-3 | 210 | 25 | 3/7/91 | 1 | Minnesota | Caledonia, MN | UDFA'15 |
| 30 | C.J. Ham | RB | 5-11 | 235 | 23 | 7/22/93 | R | Augustana | Duluth, MN | UDFA'16 |
| 60 | Sean Hickey | Т | 6-5 | 305 | 25 | 9/29/91 | 1 | Syracuse | Murrysville, PA | FA '16 |
| 69 | Isame Faciane | G | 6-4 | 302 | 25 | 5/11/91 | 2 | Florida International | Slidell, LA | UDFA'14 |
| 81 | Moritz Böhringer | WR | 6-4 | 225 | 23 | 10/16/93 | R | N/A | Aalen, Germany | D6a'16 |
| 86 | Kyle Carter | TE | 6-3 | 245 | 23 | 12/17/92 | R | Penn State | New Castle, DE | UDFA'16 |
| 87 | Brian Leonhardt | TE | 6-5 | 255 | 26 | 4/2/90 | 3 | Bemidji State | Spring Lake Park, MN | FA '16 |
| 90 | Toby Johnson | DT | 6-4 | 325 | 25 | 9/1/91 | 1 | Georgia | College Park, GA | PS′ 15 |
| 91 | Stephen Weatherly | DE | 6-5 | 265 | 22 | 3/19/94 | R | Vanderbilt | Snellville, GA | D7a '16 |
| RESERVE/NON-FOOTBALL INJURY | | | | | | | | | | |
| 6 | Taylor Heinicke | QB | 6-1 | 210 | 23 | 3/15/93 | 2 | Old Dominion | Suwanee, GA | UDFA'15 |
| RES | ERVE/NON-FOOTBALL ILL | NESS | | | | | | | | |
| 79 | Mike Harris | G | 6-5 | 338 | 27 | 12/5/88 | 5 | UCLA | Duarte, CA | W (SD) '14 |
| INJU | JRED RESERVE | | | | | | | | | |
| 5 | Teddy Bridgewater | QB | 6-2 | 215 | 23 | 11/10/92 | 3 | Louisville | Miami, FL | D1b'14 |
| 25 | Jabari Price | CB | 5-11 | 200 | 24 | 8/31/92 | 3 | North Carolina | Pompano Beach, FL | D7c'14 |
| 28 | Adrian Peterson | RB | 6-1 | 220 | 31 | 3/21/85 | 10 | Oklahoma | Palestine, TX | D1 '07 |
| 32 | Antone Exum Jr. | S | 6-0 | 219 | 25 | 2/27/91 | 3 | Virginia Tech | Glen Allen, VA | D6a'14 |
| 71 | Andre Smith | Т | 6-4 | 325 | 29 | 1/25/87 | 8 | Alabama | Birmingham, AL | UFA '16 |
| 75 | Matt Kalil | Т | 6-7 | 317 | 27 | 7/6/89 | 5 | Southern California | Corona, CA | D1a'12 |
| 90 | B.J. DuBose | DE | 6-4 | 284 | 24 | 1/19/92 | 1 | Louisville | Oakland Park, FL | D6b'15 |
| 95 | Scott Crichton | DT | 6-3 | 273 | 24 | 10/30/91 | 3 | Oregon State | Tacoma, WA | D3a'14 |

VIKINGS 2016 ROSTER-BY-POSITION



| OFFENSE (25): NORV TURNER | | | | | | | | | | | | | | |
|--|---|---|---|---|---|--|---|---|--|--|--|--|--|--|
| Quarterbacks (2): Scott TurnerNo.Name8Bradford, Sam13Hill, Shaun | Pos QB QB | Ht 6-4 6-3 | Wt 224 230 | Age 28 36 | Birthdate 11/8/87 1/9/80 | Exp 7 15 | College Oklahoma Maryland | Hometown Oklahoma City, OK Parsons, KS | How Acq T (PHI) '16 FA '15 | | | | | |
| Running Backs (4): Kevin Stefan | iski | | | | | | | | | | | | | |
| No.Name44Asiata, Matt33Hillman, Ronnie48Line, Zach21McKinnon, Jerick | Pos RB RB FB RB | Ht 6-0 5-9 6-1 5-9 | Wt 219 195 233 205 | Age 29 25 26 24 | Birthdate 7/24/87 9/14/91 4/26/90 5/3/92 | Exp 5 5 4 3 | College Utah San Diego State SMU Georgia Southern | Hometown Santa Ana, CA La Harba, CA Oxford, MI Marietta, GA | How Acq FA'12 FA'16 UDFA'13 D3b'14 | | | | | |
| Wide Receivers (6): George Stev | vart/D | rew Pe | etzina | | | | | | | | | | | |
| No.Name14Diggs, Stefon12Johnson, Charles84Patterson, Cordarrelle19Thielen, Adam11Treadwell, Laquon17Wright, Jarius | | Ht 6-0 6-2 6-2 6-2 6-2 | Wt 191 217 220 200 | Age 22 27 25 26 21 26 | Birthdate 11/29/93 2/27/89 3/17/91 8/22/90 6/14/95 11/25/89 | Exp 2 4 4 3 R 5 | College Maryland Grand Valley State Tennessee Minnesota State Mississippi Arkansas | Hometown Gaithersburg, MD Erlanger, KY Rockhill, S.C. Detroit Lakes, MN Crete, IL Warren, AR | How Acq D5b'15 PS (CLE)'14 D1c'13 UDFA'13 D1'16 D4a'12 | | | | | |
| | Tight Ends (4): Pat Shurmur/Andrew Janocko | | | | | | | | | | | | | |
| No. Name 85 Ellison, Rhett 89 Morgan, David 83 Pruitt, MyCole 82 Rudolph, Kyle | Pos TE TE TE TE | Ht 6-5 6-4 6-2 6-6 | Wt 250 265 258 265 | Age 27 23 24 26 | Birthdate 10/3/88 5/19/93 3/24/92 11/9/89 | Exp 5 R 2 6 | College Southern California Texas-San Antonio Southern Illinois Notre Dame | Hometown Portola Valley, CA Marble Falls, TX St. Louis, MO Cincinnati, OH | How Acq D4b'12 D6b'16 D5a'15 D2'11 | | | | | |
| Offensive Line (9): Tony Sparane No. Name | o/Hanl Pos | | y Wt | Age | Birthdate | Ехр | College | Hometown | How Acq | | | | | |
| No. Name Berger, Joe Berger, Joe Boone, Alex Clemmings, TJ. Easton, Nick Fusco, Brandon Kerin, Zac Long, Jake Sirles, Jeremiah | G G G G G G G G G T C G G T T | 6-5 6-5 6-8 6-5 6-3 6-4 6-5 6-7 6-6 | 322 305 310 309 303 306 305 312 315 | 22 34 29 24 24 28 25 31 25 | 10/2/93 5/25/82 5/4/87 11/18/91 6/16/92 7/26/88 8/13/91 5/9/85 8/8/91 | Exp R 12 7 2 2 6 2 9 3 | Western Michigan Michigan Tech Ohio State Pittsburgh Harvard Slippery Rock Toledo Michigan Nebraska | Southfield, MI Newaygo, MI Lakewood, OH Teaneck, N.J. Lenoir, N.C. Cranberry Township, PA Lewis Center, OH Lapeer, MI Lakewood, CO | D4'16 FA'11 UFA'16 D4'15 T (SF)'15 D6c'11 UDFA'14 FA'16 T (SD)'15 | | | | | |
| DEFENSE (25): George Edwards | | | | | | | | | | | | | | |
| Defensive Line (8): Andre Patter | rson/R | obert | Rodrig | Jez | | | | | | | | | | |
| No.Name73Floyd, Sharrif97Griffen, Everson99Hunter, Danielle92Johnson, Tom98Joseph, Linval96Robison, Brian93Stephen, Shamar94Trattou, Justin | Pos DT DE DT DT DT DE DT DE | Ht 6-3 6-5 6-3 6-4 6-3 6-5 6-4 | Wt 311 273 252 288 329 259 310 258 | Age 25 28 21 32 27 33 25 28 | Birthdate 5/28/91 12/22/87 10/29/94 8/30/84 10/10/88 4/27/83 2/25/91 8/28/88 | Exp 4 7 2 6 7 10 3 5 | College Florida Southern California LSU Southern Mississippi East Carolina Texas Connecticut Florida | Hometown Philadelphia, PA Avondale, AZ Katy, TX Moss Point, MS Gainesville, FL Splendora, TX Westbury, N.Y. Ramsey, N.J. | How Acq D1a'13 D4'10 D3'15 FA'14 FA'14 D4'07 D7a'14 FA'13 | | | | | |
| Linebackers (7): Adam Zimmer | | | | | D'al-late | | C. II. | 11 | | | | | | |
| No. Name 55 Barr, Anthony 40 Brothers, Kentrell 57 Cole, Audie 52 Greenway, Chad 54 Kendricks, Eric 59 Lamur, Emmanuel 51 Robinson, Edmond | Pos LB LB LB LB LB LB LB | Ht 6-5 6-1 6-5 6-3 6-0 6-4 6-3 | Wt 255 242 248 237 232 245 245 245 | Age 24 23 27 33 24 27 24 | Birthdate 3/18/92 2/8/93 6/1/89 1/12/83 2/29/92 6/8/89 2/23/92 | Exp 3 R 5 11 2 5 2 | College UCLA Missouri NC State Iowa UCLA Kansas State Newberry | Hometown San Pedro, CA Edmond, OK Monroe, MI Mt. Vernon, S.D. Fresno, CA West Palm Beach, FL Wadmalaw Island, S.C. | How Acq D1a'14 D5'16 D7a'12 D1'06 D2'15 UFA'16 D7b'15 | | | | | |
| Defensive Backs (10): Jerry Gray | | | | Ago | Pirthdata | Evn | Collogo | Hometown | | | | | | |
| No.Name20Alexander, Mackensie41Harris, Anthony27Kearse, Jayron24Munnerlyn, Captain23Newman, Terence29Rhodes, Xavier34Sendejo, Andrew35Sherels, Marcus22Smith, Harrison26Waynes, Trae | CB S CB CB CB S CB S CB S CB | 6-1 6-4 5-9 5-10 6-1 6-1 | Wt 192 215 195 197 218 210 175 214 190 | Age 22 24 22 28 38 26 28 28 28 27 24 | Birthdate 11/12/93 10/9/91 2/11/94 4/10/88 9/4/78 6/19/90 9/9/87 9/30/87 2/2/89 7/25/92 | Exp R 2 R 8 14 4 6 5 2 | College Clemson Virginia Clemson South Carolina Kansas State Florida State Rice Minnesota Notre Dame Michigan State | Hometown Immokalee, FL Chesterfield, VA Ft. Myers, FL Mobile, AL Salina, KS Miami, FL San Antonio, TX Rochester, MN Knoxville, TN Kenosha, WI | How Acq D2'16 UDFA'15 D7b'16 FA'14 FA'15 D1b'13 FA'11 UDFA'10 D1b'12 D1'15 | | | | | |
| SPECIAL TEAMS (3): Mike Priefe | | | | | | | | | | | | | | |
| Specialists (3): Mike Priefer/Rya No. Name 18 Locke, Jeff 47 McDermott, Kevin 3 Walsh, Blair | n Fick Pos P LS K | Ht 6-0 6-5 | Wt 195 240 0 170 | Age 26 26 26 | Birthdate 9/27/89 1/12/90 1/8/90 | Exp 4 4 5 | College UCLA UCLA Georgia | Hometown Glendale, AZ Nashville, TN Boca Raton, FL ACT | How Acq D5'13 FA'15 D6'12 | | | | | |

ACTIVE ROSTER - 53

VIKINGS 2016 ROSTER BY EXPERIENCE

15th Year (1) Shaun Hill

14th Year (1) Terence Newman

12th Year (1) Joe Berger

11th Year (1) Chad Greenway

10th Year (1) Brian Robison

9th Year (1) Jake Long

8th Year (2) Captain Munnerlyn

7th Year (4) Alex Boone Sam Bradford Everson Griffen Linval Joseph

6th Year (5) Brandon Fusco Tom Johnson Kyle Rudolph Andrew Sendejo Marcus Sherels **5th Year (9)** Matt Asiata Audie Cole Rhett Ellison Emmanuel Lamur Harrison Smith Justin Trattou Blair Walsh Jarius Wright Ronnie Hillman

4th Year (7) Sharrif Floyd Charles Johnson Zach Line Jeff Locke Kevin McDermott Cordarrelle Patterson Xavier Rhodes

3rd Year (5) Anthony Barr Jerick McKinnon Jeremiah Sirles Shamar Stephen Adam Thielen

2nd year (10)

T.J. Clemmings Stefon Diggs Nick Easton Anthony Harris Danielle Hunter Eric Kendricks Zac Kerin MyCole Pruitt Edmond Robinson Trae Waynes

Rookies (6) Mackensie Alexander Kentrell Brothers Jayron Kearse David Morgan Laquon Treadwell

Willie Beavers



WEEK 7 - VIKINGS AT EAGLES

| OFFE | NSE | | | | | | |
|-----------|---------|------------------|-----------|-------------------|----|-----------------------|------------------|
| R: | 12 | Charles Johnson | <u>11</u> | Laquon Treadwell | | | |
| : | 68 | T.J. Clemmings | 72 | Jake Long | | | |
| i: | 76 | Alex Boone | 67 | Zac Kerin | | | |
| | 61 | Joe Berger | 62 | Nick Easton | | | |
| G | 63 | Brandon Fusco | <u>64</u> | Willie Beavers | | | |
| Г: | 78 | Jeremiah Sirles | | | | | |
| E: | 82 | Kyle Rudolph | 85 | Rhett Ellison | 83 | MyCole Pruitt | 89 David Morgan |
| /R: | 14 | Stefon Diggs | 19 | Adam Thielen | 84 | Cordarrelle Patterson | 17 Jarius Wright |
| B: | 8 | Sam Bradford | 13 | Shaun Hill | | | |
| B: | 48 | Zach Line | | | | | |
| B: | 21 | Jerick McKinnon | 44 | Matt Asiata | 33 | Ronnie Hillman | |
| DEFE | NSF | | | | | | |
| E: | 96 | Brian Robison | 99 | Danielle Hunter | | | |
| L.)T: | 93 | Shamar Stephen | 73 | Sharrif Floyd | | | |
| Т: | 98 | Linval Joseph | 92 | Tom Johnson | | | |
| E: | 97 | Everson Griffen | 94 | Justin Trattou | | | |
| /LB: | 52 | Chad Greenway | 59 | Emmanuel Lamur | | | |
| ALB: | 54 | Eric Kendricks | 57 | Audie Cole | 40 | Kentrell Brothers | |
| LB: | 55 | Anthony Barr | 51 | Edmond Robinson | | | |
| CB: | 23 | Terence Newman | 26 | Trae Waynes | 35 | Marcus Sherels | |
| CB: | 29 | Xavier Rhodes | 24 | Captain Munnerlyn | 20 | Mackensie Alexander | |
| S: | 34 | Andrew Sendejo | 27 | Jayron Kearse | | | |
| 5: | 22 | Harrison Smith | 41 | Anthony Harris | | | |
| | | | | | | | |
| SPEC | ALIST | s | | | | | |
| | 18 | Jeff Locke | | | | | |
| • | 3 | Blair Walsh | | | | | |
| (: .S: | 3 47 | Kevin McDermott | | | | | |
| .5: | 4/ | Revin MicDermoll | | | | | |

- H: 18 Jeff Locke 84 Cordarrelle Patterson KR: PR:
- 35 Marcus Sherels
 - 19 Adam Thielen
- * Underlined players denotes rookies

35 Marcus Sherels

PRONUNCIATION GUIDE

| COACH | PRONUNCIATION |
|----------------|---------------|
| Andrew Janocko | Juh-NO-ko |
| Mike Priefer | PREE-fer |

HOW THE 2016 VIKINGS WERE BUILT

| YEAR | | DRAFT | | TRADES | | FREE AGENCY/WAIVERS | |
|-------|----------|---|--------|------------------|------------|----------------------------------|--|
| 2006 | LB | Chad Greenway (1) | | | | | |
| 2007 | DE | Brian Robison (4) | | | | | |
| 2010 | DE | Everson Griffen (4) | | | CB | Marcus Sherels* | |
| 2011 | TE | Kyle Rudolph (2) | | | RB | Matt Asiata* | |
| | G | Brandon Fusco (6) | | | C | Joe Berger** | |
| | | | | | <u>S</u> | Andrew Sendejo** | |
| 2012 | S | Harrison Smith (1) | | | | | |
| | WR | Jarius Wright (4) | | | | | |
| | TE | Rhett Ellison (4) | | | | | |
| | K | Blair Walsh (6) | | | | | |
| | LB | Audie Cole (7) | | | | | |
| 2013 | DT | Sharrif Floyd (1) | | | FB | Zach Line* | |
| | CB | Xavier Rhodes (1) | | | DE | Justin Trattou** | |
| | WR | Cordarrelle Patterson (1) | | | WR | Adam Thielen* | |
| 201.1 | <u>P</u> | Jeff Locke (5) | | | D T | T 11 ×× | |
| 2014 | LB | Anthony Barr (1) | | | DT | Tom Johnson** | |
| | RB | Jerick McKinnon (3) | | | DT | Linval Joseph** | |
| | DT | Shamar Stephen (7) | | | WR | Charles Johnson** | |
| | | | | | G | Zac Kerin* | |
| 2015 | CD | $T_{re} = M_{ev} = e_{re}(1)$ | 6 | Nick Easton | CB | Captain Munnerlyn** | |
| 2015 | CB LB | Trae Waynes (1) Eric Kendricks (2) | C T | Jeremiah Sirles | QB CB | Shaun Hill** Terence Newman** | |
| | DE | | 1 | Jerennian Siries | LS | Kevin McDermott** | |
| | | Danielle Hunter (3) | | | LS | Anthony Harris* | |
| | TÉ | T.J. Clemmings (4) MyCole Pruitt (5) | | | 5 | Anthony hams" | |
| | WR | Stefon Diggs (5) | | | | | |
| | LB | Edmond Robinson (7) | | | | | |
| 2016 | WR | Laguon Treadwell (1) | OB | Sam Bradford | G | Alex Boone** | |
| 2010 | CB | Mackensie Alexander (2) | QD | Sambiauloiu | LB | Emmanuel Lamur** | |
| | G | Willie Beavers (4) | | | RB | Ronnie Hillman** | |
| | LB | Kentrell Brothers (5) | | | T | Jake Long** | |
| | TE | David Morgan (6) | | | I | Jake Long | |
| | Ś | Jayron Kearse (7) | | | | | |
| | 5 | Suyton (Curse (7) | | | | | |

* Rookie free agent prior to joining Vikings ** NFL veteran or had been in other NFL camps prior to joining Vikings



VIKINGS 2016 ROSTER MOVES



| DATE | POS | PLAYER | TRANSACTION | DATE | | PLAYER | TRANSACTION |
|------------------------------|----------|---------------------------------------|---|----------------------|----------|---|--------------------------------------|
| October 11 | Т | LONG, Jake | Signed to Active Roster | July 29 | G | HARRIS, Mike | Placed on Non-Football Illness |
| October 11 | <u>T</u> | SMITH, Andre | Placed on Injured Reserve | July 27 | LB | WHITTINGHAM, Jason | List Signed |
| October 5 | TE | LEONHARDT, Brian | Signed to Practice Squad Released from Practice Squad | July 27 | T | HICKEY, Sean | Signed |
| October 5 September 27 | CB G | ROBERSON, Tre BEAVERS, Willie | Signed to Active Roster | July 25 | Т | LOADHOLT, Phil | Reserve/Retired |
| September 27 | | FRUECHTE, Isaac | Signed to Practice Squad | June 16 | | LEWIS, Travis | Released |
| September 27 | | HICKEY, Sean | Signed to Practice Squad | June 16 | | GASTON, Bruce | Waived |
| September 27 | | WILSON, Julian | Released from Practice Squad | May 31 May 31 | | GASTON, Bruce DUBOSE, B.J. | Signed Waived/Injured |
| September 23 | | PETERSON, Adrian | Placed on Injured Reserve | May 23 | DT | RACITI, Travis | Signed |
| September 21 September 21 | | HILLMAN, Ronnie KALIL, Matt | Signed Placed on Injured Reserve | May 23 | | ROSS, Brandon | Wavied |
| September 13 | | WILSON, Julian | Signed to Practice Squad | May 12 | | TREADWELL, Laquon | Signed |
| September 13 | | ROBERSON, Tre | Signed to Practice Squad | May 10 | | HAM, C.J. | Signed Waived |
| September 13 | | GARY, Shamiel | Released from Practice Squad | May 10 May 9 | CB | LOWDERMILK, John ROBERSON, Tre | Signed |
| September 13 September 7 | S T S | BYKOWSKI, Carter GRIFFIN, Michael | Released from Practice Squad Released from Injured Reserve | May 9 | | STOUDERMIRE, Troy | Signed |
| September 6 | T | BYKOWSKI, Carter | Signed to Practice Squad | May 6 | CB | BAXTER, Keith | Signed |
| September 6 | CB | ROBERSON, Tre | Released from Practice Squad | May 6 | | STAVE, Joel | Signed |
| September 5 | S | GARY, Shamiel | Signed to Practice Squad | May 6 May 6 | RB RB | ROSS, Brandon PRESSLEY, Jhurell | Signed Signed |
| September 4 | G WR | BEAVERS, Willie | Signed to Practice Squad Signed to Practice Squad | May 6 | | PERINE, Denzell | Signed |
| September 4 September 4 | TE | BORINGER, Moritz CARTER, Kyle | Signed to Practice Squad | May 6 | | MICHEL, Marken | Signed |
| September 4 | G | FACIANE, Isame | Signed to Practice Squad | May 6 | | GANUS, Jake | Signed |
| September 4 | RB | HAM, CJ. | Signed to Practice Squad | May 6 | DE TE | COCKRAN, Theiren | Signed |
| September 4 | DT | JOHNSON, Toby | Signed to Practice Squad | May 6 May 6 | | CARTER, Kyle WEATHERLY, Stephen | Signed Signed |
| September 4 September 4 | CB QB | ROBERSON, Tre STAVE, Joel | Signed to Practice Squad Signed to Practice Squad | May 6 | | MORGAN, David | Signed |
| September 4 | DE | WEATHERLY, Stephen | Signed to Practice Squad | May 6 | S | KEARSE, Jayron | Signed |
| September 3 | QB | BRADFORD, Sam | Acquired via trade with Philadelphia | May 6 | | BROTHERS, Kentrell | Signed |
| September 3 | G | BEAVERS, Willie | Waived | May 6 May 6 | G DB | BEAVERS, Willie ALEXANDER, Mackensie | Signed Signed |
| September 3 | WR | BÖRINGER, Moritz | Waived | May 2 | | BOHRINGER, Moritz | Signed |
| September 3 September 3 | T TE | BYKOWSKI, Carter CARTER, Kyle | Wavied Wavied | April 18 | FB | LINE, Zach | Re-signed |
| September 3 | DT | ELLIS, Kenrick | Released | April 13 | LB | PLUMMER, Terrance | Waived |
| September 3 | G | FACIANE, Isame | Waived | April 13 | | SINGLETON, Alex | Waived |
| September 3 | WR | FRUECHTE, Isaac | Wavied | April 11 March 21 | | GREENWAY, Chad LEONHARDT, Brian | Re-signed Signed |
| September 3 September 3 | LB S | GANUS, Jake GRIFFIN, Michael | Wavied Placed on Injured Reserve | March 18 | | TRATTOU, Justin | Re-signed |
| September 3 | RB | HAM, CJ. | Wavied | March 18 | Т | SMITH, Andre | Signed |
| September 3 | DT | JOHNSON, Toby | Wavied | March 18 | | NEWMAN, Terence | Re-signed |
| September 3 | DE | MOORE, Zach | Wavied | March 16 March 15 | | ASIATA, Matt ELLISON, Rhett | Re-signed Re-signed |
| September 3 September 3 | DE RB | PERINE, Denzell PRESSLEY, Jhurell | Wavied Wavied | March 15 | | SHERELS, Marcus | Re-signed |
| September 3 | CB | PRICE, Jabari | Placed on Injured Reserve | March 14 | | GRIFFIN, Michael | Signed |
| September 3 | DT | RACITI, Travis | Wavied | March 10 | | LEWIS, Travis | Signed |
| September 3 | FB | RENAUD, Blake | Wavied | March 10 March 10 | | LAMUR, Emmanuel BOONE, Alex | Signed Signed |
| September 3 September 3 | CB QB | ROBERSON, Tre SORENSEN, Brad | Wavied Wavied | March 9 | | HARRIS, Mike | Re-signed |
| September 3 | QB | STAVE, Joel | Wavied | March 9 | DT | ELLIS, Kenrick | Re-signed |
| September 3 | LB | WATTS, Brandon | Wavied | March 8 | | WENTWORTH, Austin | Waived |
| September 3 | DE | WEATHERLY, Stephen | Wavied | March 8 March 8 | | WALLACE, Mike COLE, Audie | Released Re-signed |
| September 3 | QB | | ed on Reserve/Non-Football Injury List | March 7 | | SENDEJO, Andrew | Re-signed |
| August 31 August 31 | QB DT | BRIDGEWATER, Teddy CRICHTON, Scott | Placed on Injured Reserve Placed on Injured Reserve | March 7 | | THIELEN, Adam | Re-signed |
| August 31 | S | EXUM JR., Antone | Placed on Injured Reserve | March 7 | Т | BYKOWSKI, Carter | Re-signed |
| August 31 | QB | SORENSEN, Brad | Signed | January 23 | WR | SINKFIELD, Terrell | Reserve/Future Free Agent |
| August 30 | DE | COCKRAN, Theiren | Waived | January 15 | CB | WHITE, Melvin | Signing Reserve/Future Free Agent |
| August 30 August 30 | DT CB | CRICHTON, Scott EXUM JR., Antone | Waived/Injured Waived/Injured | | 65 | | Signing |
| August 30 | G | | ed on Reserve/Non-Football Illness List | January 11 | LB | SINGLETON, Alex | Reserve/Future Free Agent |
| August 30 | G | HICKEY, Sean | Waived | I | FD | | Signing Reserve/Future Free Agent |
| August 30 | TE | LEONHARDT, Brian | Waived | January 11 | FB | RENAUD, Blake | Signing |
| August 30 August 30 | DE WR | LOUIS, Claudell MICHEL, Marken | Waived Waived | January 11 | LB | PLUMMER, Terrance | Reserve/Future Free Agent |
| August 30 August 30 | LB | PLUMMER, Terrance | Waived | | | , | Signing |
| August 30 | G | SHEPHERD, Austin | Waived | January 11 | DB | LOWDERMILK, John | Reserve/Future Free Agent |
| August 30 | WR | SINKFIELD, Terrell | Waived | January 11 | DT | JOHNSON, Toby | Signing Reserve/Future Free Agent |
| August 30 August 30 | QB WR | SORENSEN, Brad STOUDERMIRE, Troy | Waived Waived | | | JOI 111 JOIN, 10 JY | Signing |
| August 30 August 30 | C | SULLIVAN, John | Released | January 11 | WR | FRUECHTE, Isaac | Reserve/Future Free Agent |
| August 25 | ĊB | WHITE, Melvin | Waived | | - | | Signing |
| August 23 | TE | | from Physically Unable to Perform List | January 11 | G | FACIANE, Isame | Reserve/Future Free Agent |
| August 20 | QB | SORENSEN, Brad | Signed | | | | Signing |
| August 20 August 4 | RB RB | MONANGAI, Kevin MONANGAI, Kevin | Waived Signed | | | | |
| August 1 | LB | PLUMMER, Terrance | Signed | | | | |
| July 31 | CB | BAXTER, Keith | Waived | | | | |
| Julý 31 | LB | WHITTINGHAM, Jason | Waived | | | | |
| July 31 | DT | ELLIS, Kenrick | Placed on Active Roster | | | | |
| July 30 July 29 | DT QB | LOUIS, Claudell HEINICKE, Taylor | Signed Placed on Non-Football Injury List | | | | |
| July 29 | DT | | ed on Physically Unable to Perform List | | | | |
| July 29 | TE | | ed on Physically Unable to Perform List | | | | |
| | | | | 1 | | | |

VIKINGS 2016 SEASON PARTICIPATION



| Date | 9/11 | 9/18 | 9/25 | 10/3 | 10/9 | 10/23 | 10/31 | 11/8 | 11/13 | 11/20 | 11/24 | 12/1 | 12/11 | 12/18 | 12/24 | 1/1 | | 2016 S | eason | | Car | reer |
|--------------------------------------|---------|---------|---------|----------|---------|-------|------------|-------|-------|-------|----------|------|----------|-------|-------|---------|----|--------|-------|----|---------|------|
| Opponent | @ TEN | GB | @ CAR | NYG | HOU | @ PHI | @ CHI | DET | @ WAS | CAR | @ DET | DAL | @ JAX | IND | @ GB | CHI | GP | GS | DNP | IA | GP | GS |
| Alexander, Mackensie | Р | Р | Р | Р | Р | | | | | | | | | | | | 5 | 0 | - | - | 5 | 0 |
| Asiata, Matt | P | Р | S | Р | Р | | | | | | | | | | | | 5 | 1 | - | - | 62 | 11 |
| Barr, Anthony | S | S | S | S | S | | | | | | | | | | | | 5 | 5 | - | - | 30 | 30 |
| Beavers, Willie | PS | PS | PS | I. | DNP | | | | | | | | | | | | 0 | 0 | 1 | 1 | 0 | 0 |
| Berger, Joe | S | S | S | S | S | | | | | | | | | | | | 5 | 5 | - | - | 119 | 58 |
| Böhringer, Moritz | PS | PS | PS | PS | PS | | | | | | | | | | | | 0 | 0 | - | | 0 | 0 |
| Boone, Alex | S | S | S | s | S | | | | | | | | | | | | 5 | 5 | - | | 83 | 65 |
| Bradford, Sam | DNP | S | S | S | S | | | | | | | | | | | | 4 | 4 | 1 | - | 67 | 67 |
| Bridgewater, Teddy | IR | IR | IR | IR | IR | | | | | | | | | | | | 0 | 0 | - | - | 28 | 27 |
| Brothers, Kentrell | 1 | 1 | 1 | 1 | 1 | | | | | | | | | | | | 0 | 0 | | 5 | 0 | 0 |
| Bykowski, Carter | PS | N | N | N | N | | | | | | | | | | | | 0 | 0 | | - | 0 | 0 |
| Carter, Kyle | PS | PS | PS | PS | PS | | | | | | | | | | | | 0 | 0 | | | 0 | 0 |
| Clemmings, T.J. | DNP | P | S | s | S | | | | | | | | | | | | 4 | 3 | 1 | - | 19 | 18 |
| Cole, Audie | P | P | P | P | P | | | | | | | | | | | | 5 | 0 | - | | 46 | 7 |
| | | | | | | | | | | | | | | | | | | | | • | | |
| Crichton, Scott | IR | IR | IR | IR | IR | | | | | | | | | | | | 0 | 0 | - | - | 21 | 0 |
| Diggs, Stefon | S | S | S | S | 1 | | | | | | | | | | | | 4 | 4 | - | 1 | 16 | 12 |
| DuBose, B.J. | IR | IR | IR | IR | IR | | | | | | | | | | | | 0 | 0 | - | - | 0 | 0 |
| Easton, Nick | 1 | 1 | 1 | 1 | Р | | | | | | | | | | | | 1 | 0 | - | 4 | 1 | 0 |
| Ellison, Rhett | Р | Р | S | S | I | | | | | | | | | | | | 4 | 2 | - | 1 | 61 | 36 |
| Exum Jr., Antone | IR | IR | IR | IR | IR | | | | | | | | | | | | 0 | 0 | - | - | 27 | 2 |
| Faciane, Isame | PS | PS | PS | PS | PS | | | | | | | L | L | | | | 0 | 0 | - | - | 0 | 0 |
| Floyd, Sharrif | Р | 1 | 1 | 1 | 1 | | | | | | | | | | | | 1 | 0 | - | 4 | 43 | 23 |
| Fruechte, Isaac | N | Ν | N | PS | PS | | | | | | | | | | | | - | - | - | - | 0 | 0 |
| Fusco, Brandon | S | S | S | S | S | | | | | | | | | | | | 5 | 5 | - | - | 57 | 54 |
| Gary, Shamiel | PS | N | N | N | N | | | | | | | | | | | | 0 | 0 | - | - | 0 | 0 |
| Greenway, Chad | S | Р | Р | Р | S | 1 | | | 1 | 1 | | 1 | 1 | | | | 5 | 2 | | | 144 | 136 |
| Griffen, Everson | S | S | S | S | S | 1 | | | 1 | l | | 1 | 1 | | | | 5 | 5 | | | 94 | 36 |
| Ham, C.J. | PS | PS | PS | PS | PS | | | | | | | | 1 | | | | 0 | 0 | - | | 0 | 0 |
| Harris, Anthony | P | P | P | P | P | | | | | | | | | | | | 5 | 0 | | - | 8 | 2 |
| Harris, Mike | NFI | NFI | NFI | P NFI | NFI | | | | | | | | | | | | 0 | 0 | - | | o 47 | 32 |
| Heinicke, Taylor | NFI | NFI | NFI | NFI | NFI | | | | | | | | | | | | 0 | 0 | - | - | 4/ | 0 |
| | | | | | | | | | | | | | | | | | | | | | | |
| Hickey, Sean | N | N | N | PS | PS | | | | | | | | | | | | - | - | - | - | 0 | 0 |
| Hill, Shaun | S | DNP | DNP | DNP | DNP | | | | | | | | | | | | 1 | 1 | 4 | - | 47 | 35 |
| Hillman, Ronnie | N | N | 1 | 1 | I | | | | | | | | | | | | 0 | 0 | - | 3 | 48 | 14 |
| Hunter, Danielle | Р | Р | Р | Р | Р | | | | | | | | | | | | 5 | 0 | - | - | 18 | 1 |
| Johnson, Charles | S | S | Р | Р | Р | | | | | | | | | | | | 5 | 2 | - | - | 27 | 12 |
| Johnson, Toby | PS | PS | PS | PS | PS | | | | | | | | | | | | 0 | 0 | | | 0 | 0 |
| | P | P | P | P | P | | | | | | | | | | | | 5 | 0 | | - | 76 | 9 |
| Johnson, Tom | S | S | S | S | S | | | | | | | | | | | | 5 | 5 | | | 86 | 79 |
| Joseph, Linval | | S | | | | | | | | | | | | | | | 2 | 2 | - | - | | |
| Kalil, Matt | S P | P | IR P | IR P | IR P | | | | | | | | | | | | _ | 2 | - | - | 65 5 | 65 |
| Kearse, Jayron | | | | | - | | | | | | | | | | | | 5 | | | | | 0 |
| Kendricks, Eric | S | S | S | S | S | | | | | | | | | | | | 5 | 5 | • | • | 18 | 15 |
| Kerin, Zac | DNP | DNP | DNP | Р | Р | | | | | | | | | | | | 2 | 0 | 3 | - | 5 | 0 |
| Lamur, Emmanuel | P | Ρ | Р | Р | P | | | | | | | | | | | | 5 | 0 | - | - | 45 | 15 |
| Leonhardt, Brian | N | N | N | N | PS | | | | | | | | | | | | 0 | 0 | | | 16 | 3 |
| Line, Zach | S | Р | Р | S | Р | | | | | | | | | | | | 5 | 2 | - | | 24 | 8 |
| Locke, Jeff | Р | Р | Р | Р | Р | | | | | | | | | | | | 5 | 0 | | | 52 | 0 |
| Long, Jake | N | N | N | N | N | | | | | | | | | | | | - | - | - | - | 100 | 96 |
| McDermott, Kevin | Р | Р | Р | Р | Р | | | | | | | | | | | | 5 | 0 | - | - | 43 | 0 |
| McKinnon, Jerick | Р | Р | Р | S | S | | | | | | | | | | | | 5 | 2 | | | 31 | 8 |
| Morgan, David | P | Ρ | Р | Ι | Ι | | | | | | | | | | | | 3 | 0 | - | 2 | 3 | 0 |
| Munnerlyn, Captain | P | S | S | S | Р | | | | | | | | | | | | 5 | 3 | - | - | 113 | 74 |
| Newman, Terence | S | S | S | S | S | | | | | | | | | | | | 5 | 5 | - | - | 194 | 192 |
| Patterson, Cordarrelle | Р | Р | S | P | S | | | | | | | | | | | | 5 | 3 | - | - | 52 | 17 |
| Peterson, Adrian | S | S | IR | IR | IR | | | | | | | | | | - | | 2 | 2 | - | - | 121 | 114 |
| Price, Jabari | IR | IR | IR | IR | IR | | | | | | | | | | | | 0 | 0 | - | - | 14 | 0 |
| Pruitt, MyCole | I | Ι | Т | Р | Р | | | | | | | | | | | | 2 | 0 | - | 3 | 17 | 3 |
| Rhodes, Xavier | I | I | S | S | S | | | | | | | | | | | | 3 | 3 | | 2 | 47 | 36 |
| Roberson, Tre | N | PS | PS | PS | N | İ | | | İ | l | | İ | 1 | | | | 0 | 0 | | | 0 | 0 |
| Robinson, Edmond | 1 | 1 | P | P | P | | | | | | | | | | | | 3 | 0 | | 2 | 11 | 2 |
| Robison, Brian | S | s | s | s | s | | 1 | | | | | | | | | - | 5 | 5 | | | 146 | 90 |
| Rudolph, Kyle | s | s | s | s | s | l | | | I | | | I | | | | | 5 | 5 | - | - | 68 | 60 |
| Sendejo, Andrew | S | s | s | s | s | | | | | | | | | | | | 5 | 5 | | | 67 | 30 |
| Sherels, Marcus | P | P | P | P | P | | | | | | | | | | | | 5 | 0 | - | - | 85 | 7 |
| Sirles, Jeremiah | | DNP | P | P | P S | | | | | | | | | | | | 3 | 1 | | | | 2 |
| | | | | | | | | | | | | | | | | | | | 1 | 1 | 6 97 | |
| Smith, Andre | S | S | S | S | 1 | | | | | | | | | | | | 4 | 4 | - | 1 | 87 | 78 |
| Smith, Harrison | S | S | S | S | S | | | | | | \vdash | | <u> </u> | | | | 5 | 5 | - | - | 57 | 56 |
| Stave, Joel | PS | PS | PS | PS | PS | | | | | | | | —— | | | | 0 | 0 | - | - | 0 | 0 |
| Stephen, Shamar | S | S | S | S | S | L | | L | L | L | | L | L | | | | 5 | 5 | - | - | 26 | 8 |
| Thielen, Adam | Р | S | Р | Р | S | L | | | L | | | L | | | | | 5 | 2 | - | - | 36 | 6 |
| Trattou, Justin | Р | Р | Р | Р | Р | | | | | | | | | | | | 5 | 0 | - | - | 25 | 0 |
| Treadwell, Laquon | DNP | Р | 1 | Р | Р | | | | | | | | | | | | 3 | 0 | 1 | 1 | 3 | 0 |
| Walsh, Blair | Р | Р | Р | Р | Р | | | | | | | | | | | | 5 | 0 | - | - | 68 | 0 |
| Waynes, Trae | S | S | Р | Р | Р | | | | | | | | | | | | 5 | 2 | - | - | 19 | 3 |
| waynes, mae | | PS | PS | PS | PS | | | | | | | | | | | | 0 | 0 | | | 0 | 0 |
| Weatherly, Stephen | PS | 10 | | | | | | | | | | | | | | | | | | | | |
| | PS N | PS | PS | N | Ν | | | | | | | | | | | | 0 | 0 | - | - | 0 | 0 |
| Weatherly, Stephen Wilson, Julian | N | PS | PS | N | | | | | | | | | | | | | | | - | | | |
| Weatherly, Stephen | N | PS I | PS P | I | S | N.Z | oothett 22 | field | | | | | | | | (alayer | 2 | 1 | - | 3 | 56 | 15 |

VIKINGS GAME-BY-GAME STATISTICS

| VIKIN | GS | | | | | | | | | | | | | | | | | | | | | | | | | | | | | | | |
|------------------------|-----------|----|----|------|-----|-----|------|--------|-----|-----|---|---|--------|----|----|---------|----|-----|--------|-------|----|----|--------|----|----|--------|------|----------|------|---------|------|----------|
| 1 | 1st Do | | | | | | | ffense | | | | | INTs B | | | Punts | | | unt Re | turns | | | KO Ret | | | Pen | Fum | | | Scoring | | |
| T | R | Pa | Pe | Yd | Ru | At | Pa S | Sk/Yd | A | C | | N | Yd | Lg | TD | N/Avg. | Ν | Yd | FC | Lg | TD | N | Yd | Lg | TD | N/Yd | N/LT | <u>R</u> | P Rt | PAT | FG | <u>s</u> |
| <u>at TN - 9/11 15</u> | 3 | 12 | 0 | 301 | 65 | 28 | 236 | 0/0 | 33 | 18 | 0 | 1 | 77 | 77 | 1 | 3/37.7 | 3 | 19 | 1 | 12 | 0 | 1 | 61 | 61 | 0 | 3/39 | 0/0 | 0 | 0 2 | 1/2 | 4/6 | 0 |
| vs. GB - 9/18 15 | 2 | 11 | 2 | 284 | 30 | 22 | 254 | 4/32 | 31 | 22 | 0 | 1 | 4 | 4 | 0 | 7/38.7 | 0 | 0 | 3 | 0 | 0 | 2 | 62 | 31 | 0 | 13/137 | 2/1 | 0 | 2 0 | 1/1 | 1/1 | 0 |
| at CAR - 9/25 13 | 2 | 11 | 0 | 211 | 58 | 24 | 153 | 2/18 | 28 | 18 | 0 | 3 | 4 | 4 | 0 | 7/48.4 | 2 | 58 | 1 | 54t | 1 | 3 | 58 | 25 | 0 | 6/42 | 1/0 | 0 | 1 1 | 1/2 | 2/2 | 1 |
| vs. NYG - 10/3 22 | 6 | 14 | 2 | 366 | 104 | 33 | 262 | 0/0 | 36 | 26 | 0 | 1 | 29 | 29 | 0 | 6/44.0 | 2 | 13 | 1 | 8 | 0 | 2 | 29 | 29 | 0 | 6/37 | 0/0 | 2 | 1 0 | 3/3 | 1/2 | 0 |
| vs. HOU 10/9 22 | 8 | 13 | 1 | 351 | 96 | 37 | 255 | 2/16 | 30 | 22 | 0 | 1 | 2 | 2 | 0 | 5/46.2 | 4 | 100 | 1 | 79t | 1 | 3 | 50 | 17 | 0 | 9/97 | 0/0 | 1 | 2 1 | 3/3 | 1/1 | 0 |
| at PHI - 10/23 - | - | - | - | - | - | - | - | - | - | - | - | - | - | - | - | - | - | - | - | - | - | - | - | - | - | - | - | - | | - | - | - |
| at CHI - 10/31 - | - | - | - | - | - | - | - | - | - | - | - | - | - | - | - | - | - | - | - | - | - | - | - | - | - | - | - | - | | - | - | - |
| vs. DET - 11/8 - | - | - | - | - | - | - | - | - | - | - | - | - | - | - | - | - | - | - | - | - | - | - | - | - | - | - | - | - | | - | - | - |
| at WAS - 11/13 - | - | - | - | - | - | - | - | - | - | - | - | - | - | - | - | - | - | - | - | - | - | - | - | - | - | - | - | - | | - | - | - |
| vs. CAR - 11/20 - | - | - | - | - | - | - | - | - | - | - | - | - | - | - | - | - | - | - | - | - | - | - | - | - | - | - | - | - | | - | - | - |
| at DET - 11/24 - | - | - | - | - | - | - | - | - | - | - | - | - | - | - | - | - | - | - | - | - | - | - | - | - | - | - | - | - | | - | - | - |
| vs. DAL - 12/1 - | | | - | - | - | - | | | - | - | - | - | | | - | - | - | - | - | - | | - | - | - | | - | - | - | | - | - | - |
| at JAX - 12/11 - | | | - | - | - | - | | | - | - | - | - | | | - | - | - | - | - | - | | - | - | - | | - | - | - | | - | - | - |
| vs. IND - 12/18 - | - | - | - | - | - | - | - | | - | - | - | - | - | - | - | - | - | - | - | - | | - | - | - | - | - | - | - | | - | - | - |
| vs. CB - 12/24 - | - | - | - | - | - | - | - | | - | - | - | - | - | - | - | - | - | - | - | - | | - | - | - | - | - | - | - | | - | - | - |
| . (111 - 1/1/17 | - | - | | - | - | - | - | - | - | - | - | - | - | - | - | - | | - | - | - | | - | - | - | - | - | | - | | - | - | - |
| TOTALS 87 | 21 | 61 | 5 | 1513 | 353 | 144 | 1160 | 6/50 | 158 | 106 | 0 | 7 | 116 | 77 | 1 | 17/42.6 | 11 | 190 | 7 | 79t | 2 | 11 | 260 | 61 | 0 | 22/218 | 3/1 | 3 | 64 | 10/12 | 9/12 | 1 |

THIRD DOWN EFFICIENCY: 28/70, 40.0%

| OPF | PONENTS | | | | | | | | | | | | |
|---|-------------------|-----------|------------------|-----------------|---|---|-----------------|---|---|------------------|---|---|--|
| vs. HOU 10, | /9 | 7/14 | 50.0% | vs. CAR - 11/20 | 0 | 0 | at GB - 12/24 | 0 | 0 | | | | |
| vs. NYG - 10 | 0/3 | 8/16 | 50.0% | at WAS - 11/13 | 0 | 0 | vs. IND - 12/18 | 0 | 0 | | | | |
| at CAR - 9/. | 25 | 3/12 | 25.0% | vs. DET - 11/8 | 0 | 0 | at JAX - 12/11 | 0 | 0 | | | | |
| vs. GB - 9/1 | 18 | 4/14 | 28.6% | at CHI - 10/31 | 0 | 0 | vs. DAL - 12/1 | 0 | 0 | | | | |
| at TN - 9/1 | 1 | 6/14 | 42.8% | at PHI - 10/23 | 0 | 0 | at DET - 11/24 | 0 | 0 | vs. CHI - 1/1/17 | 0 | 0 | |
| 111111111111111111111111111111111111111 | OWIN LITTULING IA | · 20/ / v | , TU.U /0 | | | | | | | | | | |

OPPONENTS

| | <u> </u> | | | <u> </u> | | | | | | | | | | | | | | | | | | | | | | | | | | | | |
|------------------------|----------|--------|-----|----------|------|-----|-----|---------|---------|-----|-----|---|---|--------|--------|----|---------|---|----|--------|-------|----|----|--------|------|----|--------|------|---|------|---------|-------|
| | | 1st Do | wns | | | | | Total C | Offense | | | | | INTs B | y Opp. | | Punts | | Ρι | unt Re | turns | | | KO Ret | urns | | Pen | Fum | | | Scoring | |
| | Т | R | Pa | Pe | Yd | Ru | At | Pa | Sk/Yd | Α | c | 1 | Ν | Yd | Lq | TD | N/Avg. | Ν | Yd | FC | Lg | TD | Ν | Yd | Lq | TD | N/Yd | N/LT | R | P Rt | PAT | FG S |
| at TN - 9/11 | 19 | 2 | 16 | 1 | 316 | 65 | 22 | 252 | 2/19 | 41 | 25 | 1 | 0 | 0 | 0 | 0 | 5/46.2 | 1 | 14 | 2 | 14 | 0 | 5 | 118 | 31 | 0 | 2/10 | 2/2 | 0 | 2 | 0 1/2 | 1/1 0 |
| vs. GB - 9/18 | 20 | 5 | 10 | 5 | 263 | 83 | 23 | 180 | 5/33 | 36 | 20 | 1 | 0 | 0 | 0 | 0 | 5/38.6 | 1 | 2 | 5 | 2 | 0 | 1 | 21 | 21 | 0 | 6/72 | 4/2 | 1 | 1 | J 2/2 | 0/0 0 |
| | 18 | 6 | 10 | 2 | 306 | 105 | 28 | 201 | 8/64 | 36 | 22 | 3 | 0 | 0 | 0 | 0 | 4/47.3 | 2 | 0 | 1 | 1 | 0 | 2 | 44 | 26 | 0 | 10/65 | 0/0 | 1 | 0 | 0 1/1 | 1/1 0 |
| vs. NYG - 10/3 | 18 | 6 | 9 | 3 | 339 | 78 | 18 | 261 | 0/0 | 45 | 25 | 1 | 0 | 0 | 0 | 0 | 6/46.7 | 1 | 0 | 3 | 0 | 0 | 3 | 94 | 44 | 0 | 8/69 | 1/1 | 1 | 0 | 0 1/1 | 1/1 0 |
| vs. HOU 10/9 | 16 | 4 | 8 | 4 | 214 | 59 | 14 | 155 | 4/29 | 42 | 19 | 1 | 0 | 0 | 0 | 0 | 5/51.4 | 3 | 47 | 1 | 18 | 0 | 3 | 68 | 33 | 0 | 4/15 | 1/0 | 0 | 1 | 0 1/1 | 2/3 0 |
| at PHI - 10/23 | - | - | - | - | - | - | - | - | - | - | - | - | - | - | - | - | - | - | - | - | - | - | - | - | - | - | - | - | - | - | | |
| at CHI - 10/31 | - | - | - | - | - | - | - | - | - | - | - | - | - | - | - | - | - | - | - | - | - | - | - | - | - | - | - | - | - | - | | |
| vs. DET - 11/8 | - | - | - | - | - | - | - | - | - | - | - | - | - | - | - | - | - | - | - | - | - | - | - | - | - | - | - | - | - | - | | |
| at WAS - 11/13 | - | - | | - | - | - | - | - | - | - | - | - | - | - | - | - | - | - | - | - | - | - | - | - | - | - | - | - | | - | | |
| <u>vs. CAR - 11/20</u> | - | - | - | - | - | - | - | - | | - | | - | - | - | - | - | - | - | - | - | - | - | - | - | - | - | - | - | - | - | | |
| <u>at DET - 11/24</u> | - | - | - | - | - | - | - | - | | - | | - | - | - | - | - | - | - | - | - | - | - | - | - | - | - | - | - | - | - | | |
| <u>vs. DAL - 12/1</u> | - | - | - | - | - | - | - | - | | - | - | - | - | - | - | - | - | - | - | - | - | - | - | - | - | - | - | - | - | - | | |
| <u>at JAX - 12/11</u> | - | - | - | - | - | - | - | - | - | | | | - | - | - | - | - | - | - | - | - | - | - | - | - | | | - | - | - | | |
| <u>vs. IND - 12/18</u> | - | - | - | - | - | - | - | - | | - | | - | - | - | - | - | - | - | - | - | - | - | - | - | - | - | - | - | - | - | | |
| <u>vs. CB - 12/24</u> | | - | - | - | - | - | - | - | | - | | - | - | - | - | - | - | - | - | - | - | - | - | - | - | - | - | - | - | - | | |
| at CHI - 1/1/17 | - | - | - | - | - | - | - | - | | - | | - | - | - | - | - | - | - | - | - | - | - | - | - | - | - | - | - | - | - | | |
| TOTALS | 91 | 23 | 53 | 15 | 1438 | 390 | 105 | 1049 | 15/116 | 200 | 111 | 7 | 0 | 0 | 0 | 0 | 14/43.8 | 8 | 63 | 12 | 14 | 0 | 14 | 345 | 44 | 0 | 18/147 | 6/4 | 3 | 4 | 0 6/7 | 5/6 0 |

THIRD DOWN EFFICIENCY: 23/68, 33.8%

| at TN - 9/11 | 8/14 | 42.8% | at PHI - 10/23 | 0 | 0 | at DET - 11/24 | 0 | 0 | vs. CHI - 1/1/17 | 0 | 0 |
|----------------|------|-------|-----------------|---|---|-----------------|---|---|------------------|---|---|
| vs. GB - 9/18 | 6/13 | 46.2% | at CHI - 10/31 | 0 | 0 | vs. DAL - 12/1 | 0 | 0 | | | |
| at CAR - 9/25 | 6/16 | 37.5% | vs. DET - 11/8 | 0 | 0 | at JAX - 12/11 | 0 | 0 | | | |
| vs. NYG - 10/3 | 2/12 | 16.7% | at WAS - 11/13 | 0 | 0 | vs. IND - 12/18 | 0 | 0 | | | |
| vs. HOU 10/9 | 1/13 | 7.7% | vs. CAR - 11/20 | 0 | 0 | at GB - 12/24 | 0 | 0 | | | |
| | | | | | | | | | | | |

SCORING SUMMARY

| | | | | VIKINGS | | | | | | OPP | ONENTS | | | |
|-------------------------|-----|-----|-----|---------|----|-------|---------------------------|--------------------|-----|-----|--------|----|-------|--------------|
| | 1ST | 2ND | 3RD | 4TH | OT | TOTAL | MINN. FG | 1ST | 2ND | 3RD | 4TH | OT | TOTAL | OPP. FG |
| AT TN - 9/11 | 0 | 0 | 12 | 13 | - | 25 3 | 7WL, 56WL, 50, 33, 45, 30 | AT TN - 9/11 3 | 7 | 0 | 6 | - | 16 | 28 |
| <u>VS. GB - 9/18</u> | 0 | 10 | 7 | 0 | - | 17 | 46 | VS. GB - 9/18 7 | 0 | 0 | 7 | - | 14 | - |
| AT CAR - 9/25 | 2 | 6 | 8 | 6 | - | 22 | 28, 31 | AT CAR - 9/25 10 | 0 | 0 | 0 | - | 10 | 48, 54RU |
| VS. NYG - 10/3 | 7 | 7 | 3 | 7 | - | 24 | 46WL, 44 | VS. NYG - 10/3 0 | 3 | 0 | 7 | - | 10 | 40 |
| VS. HOU 10/9 | 14 | 10 | 0 | 7 | - | 31 | 19 | VS. HOU 10/9 0 | 6 | 0 | 7 | - | 13 | 51WR, 38, 30 |
| AT PHI - 10/23 | - | - | - | - | - | - | - | AT PHI - 10/23 - | - | - | - | - | - | - |
| <u>AT CHI - 10/31</u> | - | - | - | - | - | - | - | AT CHI - 10/31 - | - | - | - | - | - | - |
| VS. DET - 11/8 | - | - | - | - | - | - | - | VS. DET - 11/8 - | - | - | - | - | - | - |
| <u>AT WAS - 11/13</u> | - | - | - | - | - | - | - | AT WAS - 11/13 - | - | - | - | - | - | - |
| VS. CAR - 11/20 |) - | - | - | - | - | - | - | VS. CAR - 11/20 - | - | - | - | - | - | - |
| <u>AT DET - 11/24</u> | - | - | - | - | - | - | - | AT DET - 11/24 - | - | - | - | - | - | - |
| VS. DAL - 12/1 | - | - | - | - | - | - | - | VS. DAL - 12/1 - | - | - | - | - | - | - |
| <u>AT JAX - 12/11</u> | - | - | - | - | - | - | - | AT JAX - 12/11 - | - | - | - | - | - | - |
| VS. IND - 12/18 | - | - | - | - | - | - | - | VS. IND - 12/18 - | - | - | - | - | - | - |
| <u>AT. GB - 12/24</u> | - | - | - | - | - | - | - | AT. GB - 12/24 - | - | - | - | - | - | - |
| <u>VS. CHI - 1/1/17</u> | 7 - | - | - | - | - | - | - | VS. CHI - 1/1/17 - | - | - | - | - | - | - |
| TOTALS | 23 | 33 | 30 | 33 | 0 | 119 | | TOTALS 20 | 16 | 0 | 27 | 0 | 63 | |

GAME-BY-GAME RUSHING STATISTICS



8 · SAM BRADFORD · QB

| | SPACE BILL | | 40 | | |
|------------------|------------|-----|------|----|----|
| OPPONENT | No | Yds | Avg | Lg | TD |
| at TN - 9/11 | 0 | 0 | 0.0 | 0 | 0 |
| vs. GB - 9/18* | 1 | -3 | -3.0 | -3 | 0 |
| at CAR - 9/25* | 0 | 0 | 0.0 | 0 | 0 |
| vs. NYG - 10/3* | 4 | 6 | 1.5 | 5 | 0 |
| vs. HOU 10/9* | 2 | -2 | -1.0 | -1 | 0 |
| at PHI - 10/23 | - | - | - | - | - |
| at CHI - 10/31 | - | - | - | - | - |
| vs. DET - 11/8 | - | - | - | - | - |
| at WAS - 11/13 | - | - | - | - | - |
| vs. CAR - 11/20 | - | - | - | - | - |
| at DET - 11/24 | - | - | - | - | - |
| vs. DAL - 12/1 | - | - | - | - | - |
| at JAX - 12/11 | - | - | - | - | - |
| vs. IND - 12/18 | - | - | - | - | - |
| at GB - 12/24 | - | - | - | - | - |
| vs. CHI - 1/1/17 | - | - | - | - | - |
| 2016 TOTALS | 7 | 1 | 0.1 | 5 | 0 |
| CAREER | 129 | 284 | 2.2 | 23 | 2 |

21 · JERICK McKINNON · RB

| OPPONENT | No | Yds | Avg | Lg | TD |
|------------------|-----|-----|-----|-----|----|
| at TN - 9/11 | 1 | 6 | 6.0 | 6 | 0 |
| vs. GB - 9/18 | 2 | 2 | 1.0 | 2 | 0 |
| at CAR - 9/25 | 16 | 45 | 2.8 | 14 | 0 |
| vs. NYG - 10/3* | 18 | 85 | 4.7 | 25 | 1 |
| vs. HOU 10/9* | 20 | 36 | 1.8 | 8 | 0 |
| at PHI - 10/23 | - | - | - | - | - |
| at CHI - 10/31 | - | - | - | - | - |
| vs. DET - 11/8 | - | - | - | - | - |
| at WAS - 11/13 | - | - | - | - | - |
| vs. CAR - 11/20 | - | - | - | - | - |
| at DET - 11/24 | - | - | - | - | - |
| vs. DAL - 12/1 | - | - | - | - | - |
| at JAX - 12/11 | - | - | - | - | - |
| vs. IND - 12/18 | - | - | - | - | - |
| at GB - 12/24 | - | - | - | - | - |
| vs. CHI - 1/1/17 | - | - | - | - | - |
| 2016 TOTALS | 57 | 174 | 3.1 | 25 | 0 |
| CAREER | 222 | 983 | 4.4 | 68t | 2 |

| OPPONENT | No | Yds | Avg | Lg | TD | | | |
|------------------|----|--------------|---------|----|----|--|--|--|
| at TN - 9/11* | 2 | 8 | 4.0 | 9 | 0 | | | |
| vs. GB - 9/18 | - | DID NO | OT PLAY | | | | | |
| at CAR - 9/25 | | DID NOT PLAY | | | | | | |
| vs. NYG - 10/3 | | DID NOT PLAY | | | | | | |
| vs. HOU 10/9 | | DID NOT PLAY | | | | | | |
| at PHI - 10/23 | - | - | - | - | - | | | |
| at CHI - 10/31 | - | - | - | - | - | | | |
| vs. DET - 11/8 | - | - | - | - | - | | | |
| at WAS - 11/13 | - | - | - | - | - | | | |
| vs. CAR - 11/20 | - | - | - | - | - | | | |
| at DET - 11/24 | - | - | - | - | - | | | |
| vs. DAL - 12/1 | - | - | - | - | - | | | |
| at JAX - 12/11 | - | - | - | - | - | | | |
| vs. IND - 12/18 | - | - | - | - | - | | | |
| at GB - 12/24 | - | - | - | - | - | | | |
| vs. CHI - 1/1/17 | - | - | - | - | - | | | |

13 · SHAUN HILL · QB

28 · ADRIAN PETERSON · RB

8

329

2

87

2016 TOTALS

CAREER

4.0 9 0

3.8 40 4

| OPPONENT | No | Yds | Avg | Lg | TD | | | |
|------------------|-------|-----------------|--------|-----|----|--|--|--|
| at TN - 9/11* | 19 | 31 | 1.6 | 9 | 0 | | | |
| vs. GB - 9/18* | 12 | 19 | 1.6 | 5 | 0 | | | |
| at CAR - 9/25 | | INJURED | RESER\ | /E | | | | |
| vs. NYG - 10/3 | | INJURED | RESER\ | /E | | | | |
| vs. HOU 10/9 | - | INJURED RESERVE | | | | | | |
| at PHI - 10/23 | - | - | - | - | - | | | |
| at CHI - 10/31 | - | - | - | - | - | | | |
| vs. DET - 11/8 | - | - | - | - | - | | | |
| at WAS - 11/13 | - | - | - | - | - | | | |
| vs. CAR - 11/20 | - | - | - | - | - | | | |
| at DET - 11/24 | - | - | - | - | - | | | |
| vs. DAL - 12/1 | - | - | - | - | - | | | |
| at JAX - 12/11 | - | - | - | - | - | | | |
| vs. IND - 12/18 | - | - | - | - | - | | | |
| at GB - 12/24 | - | - | - | - | - | | | |
| vs. CHI - 1/1/17 | - | - | - | - | - | | | |
| 2016 TOTALS | 31 | 50 | 1.6 | 9 | 0 | | | |
| CAREER | 2,412 | 11,725 | 4.9 | 82t | 97 | | | |

14 · STEFON DIGGS · WR

| OPPONENT | No | Yds | Avg | Lg | TD | | | |
|------------------|----|----------|------|----|----|--|--|--|
| at TN - 9/11* | 1 | -1 | -1.0 | -1 | 0 | | | |
| vs. GB - 9/18* | 0 | 0 | 0.0 | 0 | 0 | | | |
| at CAR - 9/25* | 0 | 0 | 0.0 | 0 | 0 | | | |
| vs. NYG - 10/3* | 1 | -1 | -1.0 | -1 | 0 | | | |
| vs. HOU 10/9 | | INACTIVE | | | | | | |
| at PHI - 10/23 | - | - | - | - | - | | | |
| at CHI - 10/31 | - | - | - | - | - | | | |
| vs. DET - 11/8 | - | - | - | - | - | | | |
| at WAS - 11/13 | - | - | - | - | - | | | |
| vs. CAR - 11/20 | - | - | - | - | - | | | |
| at DET - 11/24 | - | - | - | - | - | | | |
| vs. DAL - 12/1 | - | - | - | - | - | | | |
| at JAX - 12/11 | - | - | - | - | - | | | |
| vs. IND - 12/18 | - | - | - | - | - | | | |
| at GB - 12/24 | - | - | - | - | - | | | |
| vs. CHI - 1/1/17 | - | - | - | - | - | | | |
| 2016 TOTALS | 2 | -2 | -1.0 | -1 | 0 | | | |
| CAREER | 5 | 11 | 2.2 | 10 | 0 | | | |

44 · MATT ASIATA · RB

| OPPONENT | No | Yds | Avg | Lg | TD |
|------------------|-----|-----|-----|----|----|
| at TN - 9/11 | 4 | 13 | 3.3 | 6 | 0 |
| vs. GB - 9/18 | 6 | 14 | 2.3 | 12 | 0 |
| at CAR - 9/25* | 6 | 15 | 2.5 | 8 | 0 |
| vs. NYG - 10/3 | 6 | 6 | 1.0 | 4 | 1 |
| vs. HOU 10/9 | 14 | 55 | 3.9 | 8 | 1 |
| at PHI - 10/23 | - | - | - | - | - |
| at CHI - 10/31 | - | - | - | - | - |
| vs. DET - 11/8 | - | - | - | - | - |
| at WAS - 11/13 | - | - | - | - | - |
| vs. CAR - 11/20 | - | - | - | - | - |
| at DET - 11/24 | - | - | - | - | - |
| vs. DAL - 12/1 | - | - | - | - | - |
| at JAX - 12/11 | - | - | - | - | - |
| vs. IND - 12/18 | - | - | - | - | - |
| at GB - 12/24 | - | - | - | - | - |
| vs. CHI - 1/1/17 | - | - | - | - | - |
| 2016 TOTALS | 36 | 103 | 2.9 | 12 | 0 |
| CAREER | 276 | 960 | 3.5 | 39 | 12 |

48 · ZACH LINE · FB

| OPPONENT | No | Yds | Avg | Lg | TD |
|------------------|----|-----|-----|----|----|
| at TN - 9/11 | 0 | 0 | 0.0 | 0 | 0 |
| vs. GB - 9/18 | 0 | 0 | 0.0 | 0 | 0 |
| at CAR - 9/25 | 0 | 0 | 0.0 | 0 | 0 |
| vs. NYG - 10/3* | 3 | 6 | 2.0 | 2 | 0 |
| vs. HOU 10/9 | 0 | 0 | 0.0 | 0 | 0 |
| at PHI - 10/23 | - | - | - | - | - |
| at CHI - 10/31 | - | - | - | - | - |
| vs. DET - 11/8 | - | - | - | - | - |
| at WAS - 11/13 | - | - | - | - | - |
| vs. CAR - 11/20 | - | - | - | - | - |
| at DET - 11/24 | - | - | - | - | - |
| vs. DAL - 12/1 | - | - | - | - | - |
| at JAX - 12/11 | - | - | - | - | - |
| vs. IND - 12/18 | - | - | - | - | - |
| at GB - 12/24 | - | - | - | - | - |
| vs. CHI - 1/1/17 | - | - | - | - | - |
| 2016 TOTALS | 3 | 6 | 2.0 | 2 | 0 |
| CAREER | 9 | 16 | 1.8 | 5 | 2 |

84 CORDARRELLE PATTERSON · WR

| OPPONENT | No | Yds | Avg | Lg | TD |
|------------------|----|-----|------|-----|----|
| at TN - 9/11 | 1 | 8 | 8.0 | 8 | 0 |
| vs. GB - 9/18 | 1 | -2 | -2.0 | -2 | 0 |
| at CAR - 9/25* | 0 | 0 | 0.0 | 0 | 0 |
| vs. NYG - 10/3 | 1 | 2 | 2.0 | 2 | 0 |
| vs. HOU 10/9* | 1 | 7 | 7.0 | 7 | 0 |
| at PHI - 10/23 | - | - | - | - | - |
| at CHI - 10/31 | - | - | - | - | - |
| vs. DET - 11/8 | - | - | - | - | - |
| at WAS - 11/13 | - | - | - | - | - |
| vs. CAR - 11/20 | - | - | - | - | - |
| at DET - 11/24 | - | - | - | - | - |
| vs. DAL - 12/1 | - | - | - | - | - |
| at JAX - 12/11 | - | - | - | - | - |
| vs. IND - 12/18 | - | - | - | - | - |
| at GB - 12/24 | - | - | - | - | - |
| vs. CHI - 1/1/17 | - | - | - | - | - |
| 2016 TOTALS | 4 | 15 | 3.8 | 8 | 0 |
| CAREER | 28 | 305 | 10.9 | 67t | 4 |

GAME-BY-GAME PASSING STATISTICS

| | | | | | 1 | - | | | | |
|------------------|-------|-------|--------|-------|---------|------|-----|------|------|--------|
| OPPONENT | Att | Comp | Yds | Pct. | TD | INT | Lng | Sack | Lost | Rating |
| at TN - 9/11 | | | | | DID NOT | PLAY | | | | |
| vs. GB - 9/18* | 31 | 22 | 286 | 71.0% | 2 | 0 | 46 | 4 | 32 | 121.2 |
| at CAR - 9/25* | 28 | 18 | 171 | 64.3% | 1 | 0 | 19 | 2 | 18 | 93.0 |
| vs. NYG - 10/3* | 36 | 26 | 262 | 72.2% | 1 | 0 | 40 | 0 | 0 | 101.9 |
| vs. HOU 10/9* | 30 | 22 | 271 | 73.3% | 2 | 0 | 36 | 2 | 16 | 123.1 |
| at PHI - 10/23 | - | - | - | - | - | - | - | - | - | - |
| at CHI - 10/31 | - | - | - | - | - | - | - | - | - | - |
| vs. DET - 11/8 | - | - | - | - | - | - | - | - | - | - |
| at WAS - 11/13 | - | - | - | - | - | - | - | - | - | - |
| vs. CAR - 11/20 | - | - | - | - | - | - | - | - | - | - |
| at DET - 11/24 | - | - | - | - | - | - | - | - | - | - |
| vs. DAL - 12/1 | - | - | - | - | - | - | - | - | - | - |
| at JAX - 12/11 | - | - | - | - | - | - | - | - | - | - |
| vs. IND - 12/18 | - | - | - | - | - | - | - | - | - | - |
| at GB - 12/24 | - | - | - | - | - | - | - | - | - | - |
| vs. CHI - 1/1/17 | - | - | - | - | - | - | - | - | - | - |
| 2016 TOTALS | 125 | 88 | 990 | 70.4% | 6 | 0 | 46 | 8 | 66 | 109.7 |
| CAREER | 2,417 | 1,466 | 15,780 | 60.7% | 84 | 52 | 80t | 156 | 1088 | 82.5 |
| | | | | | | | | | | |

8 · SAM BRADFORD · QB

| | | | | 13 · SHAU | N HILL • QB | | | | | |
|------------------|-------|------|-------|-----------|-------------|------|-----|------|------|--------|
| OPPONENT | Att | Comp | Yds | Pct. | TD | INT | Lng | Sack | Lost | Rating |
| at TN - 9/11* | 33 | 18 | 236 | 54.5% | 0 | 0 | 33 | 0 | 0 | 77.3 |
| vs. GB - 9/18 | | | | | DID NOT | PLAY | | | | |
| at CAR - 9/25 | | | | | DID NOT | PLAY | | | | |
| vs. NYG - 10/3 | | | | | DID NOT | PLAY | | | | |
| vs. HOU 10/9 | | | | | DID NOT | PLAY | | | | |
| at PHI - 10/23 | - | - | - | - | - | - | - | - | - | - |
| at CHI - 10/31 | - | - | - | - | - | - | - | - | - | - |
| vs. DET - 11/8 | - | - | - | - | - | - | - | - | - | - |
| at WAS - 11/13 | - | - | - | - | - | - | - | - | - | - |
| vs. CAR - 11/20 | - | - | - | - | - | - | - | - | - | - |
| at DET - 11/24 | - | - | - | - | - | - | - | - | - | - |
| vs. DAL - 12/1 | - | - | - | - | - | - | - | - | - | - |
| at JAX - 12/11 | - | - | - | - | - | - | - | - | - | - |
| vs. IND - 12/18 | - | - | - | - | - | - | - | - | - | - |
| at GB - 12/24 | - | - | - | - | - | - | - | - | - | - |
| vs. CHI - 1/1/17 | - | - | - | - | - | - | - | - | - | - |
| 2016 TOTALS | 33 | 18 | 236 | 54.5% | 0 | 0 | 33 | 0 | 0 | 77.3 |
| CAREER | 1,223 | 756 | 8,289 | 61.8% | 49 | 30 | 75t | 83 | 526 | 85.2 |

GAME-BY-GAME RECEIVING STATISTICS



11 · LAQUON TREADWELL · WR

| OPPONENT | No | Yds | Avg | Lg | TD |
|------------------|----|-----|-----------|----|----|
| at TN - 9/11 | | D | ID NOT PL | AY | |
| vs. GB - 9/18 | 0 | 0 | 0.0 | 0 | 0 |
| at CAR - 9/25 | | | INACTIVE | 1 | |
| vs. NYG - 10/3 | 0 | 0 | 0.0 | 0 | 0 |
| vs. HOU 10/9 | 0 | 0 | 0.0 | 0 | 0 |
| at PHI - 10/23 | - | - | - | - | - |
| at CHI - 10/31 | - | - | - | - | - |
| vs. DET - 11/8 | - | - | - | - | - |
| at WAS - 11/13 | - | - | - | - | - |
| vs. CAR - 11/20 | - | - | - | - | - |
| at DET - 11/24 | - | - | - | - | - |
| vs. DAL - 12/1 | - | - | - | - | - |
| at JAX - 12/11 | - | - | - | - | - |
| vs. IND - 12/18 | - | - | - | - | - |
| at GB - 12/24 | - | - | - | - | - |
| vs. CHI - 1/1/17 | - | - | - | - | - |
| 2016 TOTALS | 0 | 0 | 0.0 | 0 | 0 |
| CAREER | 0 | 0 | 0.0 | 0 | 0 |

12 · CHARLES JOHNSON· WR

| | - CI 11 | | ,,0,,,,,,,,,,,,,,,,,,,,,,,,,,,,,,,,,,,, | | • | |
|------------------|---------|----|---|------|-----|----|
| OPPONENT | | No | Yds | Avg | Lg | TD |
| at TN - 9/11* | | 1 | 5 | 5.0 | 5 | 0 |
| vs. GB - 9/18* | | 2 | 15 | 7.5 | 10 | 0 |
| at CAR - 9/25 | | 0 | 0 | 0.0 | 0 | 0 |
| vs. NYG - 10/3 | | 2 | 70 | 35.0 | 40 | 0 |
| vs. HOU 10/9 | | 1 | 2 | 2.0 | 2 | 0 |
| at PHI - 10/23 | | - | - | - | - | - |
| at CHI - 10/31 | | - | - | - | - | - |
| vs. DET - 11/8 | | - | - | - | - | - |
| at WAS - 11/13 | | - | - | - | - | - |
| vs. CAR - 11/20 | | - | - | - | - | - |
| at DET - 11/24 | | - | - | - | - | - |
| vs. DAL - 12/1 | | - | - | - | - | - |
| at JAX - 12/11 | | - | - | - | - | - |
| vs. IND - 12/18 | | - | - | - | - | - |
| at GB - 12/24 | | - | - | - | - | - |
| vs. CHI - 1/1/17 | | - | - | - | - | - |
| 2016 TOTALS | | 6 | 92 | 15.3 | 40 | 0 |
| CAREER | | 46 | 694 | 15.1 | 56t | 2 |
| | | | | | | |

19 · ADAM THIELEN · WR

| | | | • •••• | | |
|------------------|----|-----|--------|-----|----|
| OPPONENT | No | Yds | Avg | Lg | TD |
| at TN - 9/11 | 4 | 54 | 13.5 | 21 | 0 |
| vs. GB - 9/18* | 4 | 41 | 10.3 | 15 | 0 |
| at CAR - 9/25 | 3 | 29 | 9.7 | 19 | 0 |
| vs. NYG - 10/3 | 2 | 21 | 10.5 | 18 | 0 |
| vs. HOU 10/9* | 7 | 127 | 18.1 | 36t | 1 |
| at PHI - 10/23 | - | - | - | - | - |
| at CHI - 10/31 | - | - | - | - | - |
| vs. DET - 11/8 | - | - | - | - | - |
| at WAS - 11/13 | - | - | - | - | - |
| vs. CAR - 11/20 | - | - | - | - | - |
| at DET - 11/24 | - | - | - | - | - |
| vs. DAL - 12/1 | - | - | - | - | - |
| at JAX - 12/11 | - | - | - | - | - |
| vs. IND - 12/18 | - | - | - | - | - |
| at GB - 12/24 | - | - | - | - | - |
| vs. CHI - 1/1/17 | - | - | - | - | - |
| 2016 TOTALS | 20 | 272 | 13.6 | 36t | 1 |
| CAREER | 40 | 553 | 13.8 | 44t | 2 |
| | | | | | |

44 · MATT ASIATA · RB

| 44 | ·MATT | ASIATA | A · RB | | |
|------------------|-------|--------|--------|----|----|
| OPPONENT | No | Yds | Avg | Lg | TD |
| at TN - 9/11 | 0 | 0 | 0.0 | 0 | 0 |
| vs. GB - 9/18 | 1 | 11 | 11.0 | 11 | 0 |
| at CAR - 9/25* | 1 | 4 | 4.0 | 4 | 0 |
| vs. NYG - 10/3 | 2 | 12 | 6.0 | 7 | 0 |
| vs. HOU 10/9 | 3 | 46 | 15.3 | 23 | 0 |
| at PHI - 10/23 | - | - | - | - | - |
| at CHI - 10/31 | - | - | - | - | - |
| vs. DET - 11/8 | - | - | - | - | - |
| at WAS - 11/13 | - | - | - | - | - |
| vs. CAR - 11/20 | - | - | - | - | - |
| at DET - 11/24 | - | - | - | - | - |
| vs. DAL - 12/1 | - | - | - | - | - |
| at JAX - 12/11 | - | - | - | - | - |
| vs. IND - 12/18 | - | - | - | - | - |
| at GB - 12/24 | - | - | - | - | - |
| vs. CHI - 1/1/17 | - | - | - | - | - |
| 2016 TOTALS | 7 | 73 | 10.4 | 23 | 0 |
| CAREER | 76 | 532 | 7.0 | 41 | 1 |
| | | | | | |

14 · STEFON DIGGS· WR

| OPPONENT | No | Yds | Avg | Lg | TD |
|------------------|----|------|--------|----|----|
| at TN - 9/11* | 7 | 103 | 14.7 | 33 | 0 |
| vs. GB - 9/18* | 9 | 182 | 20.2 | 46 | 1 |
| at CAR - 9/25* | 4 | 40 | 10.0 | 16 | 0 |
| vs. NYG - 10/3* | 5 | 47 | 9.4 | 21 | 0 |
| vs. HOU 10/9 | | IN | ACTIVE | | |
| at PHI - 10/23 | - | - | - | - | - |
| at CHI - 10/31 | - | - | - | - | - |
| vs. DET - 11/8 | - | - | - | - | - |
| at WAS - 11/13 | - | - | - | - | - |
| vs. CAR - 11/20 | - | - | - | - | - |
| at DET - 11/24 | - | - | - | - | - |
| vs. DAL - 12/1 | - | - | - | - | - |
| at JAX - 12/11 | - | - | - | - | - |
| vs. IND - 12/18 | - | - | - | - | - |
| at GB - 12/24 | - | - | - | - | - |
| vs. CHI - 1/1/17 | - | - | - | - | - |
| 2016 TOTALS | 25 | 372 | 14.9 | 46 | 1 |
| CAREER | 77 | 1092 | 14.2 | 46 | 5 |

21 · JERICK McKINNON · RB

| OPPONENT | No | Yds | Avg | Lg | TD |
|------------------|----|-----|------|----|----|
| at TN - 9/11 | 1 | 3 | 3.0 | З | 0 |
| vs. GB - 9/18 | 1 | -1 | -1.0 | -1 | 0 |
| at CAR - 9/25 | 1 | 2 | 2.0 | 2 | 0 |
| vs. NYG - 10/3* | 3 | 10 | 3.3 | 6 | 0 |
| vs. HOU 10/9* | 1 | 10 | 10.0 | 10 | 0 |
| at PHI - 10/23 | - | - | - | - | - |
| at CHI - 10/31 | - | - | - | - | - |
| vs. DET - 11/8 | - | - | - | - | - |
| at WAS - 11/13 | - | - | - | - | - |
| vs. CAR - 11/20 | - | - | - | - | - |
| at DET - 11/24 | - | - | - | - | - |
| vs. DAL - 12/1 | - | - | - | - | - |
| at JAX - 12/11 | - | - | - | - | - |
| vs. IND - 12/18 | - | - | - | - | - |
| at GB - 12/24 | - | - | - | - | - |
| vs. CHI - 1/1/17 | - | - | - | - | - |
| 2016 TOTALS | 7 | 24 | 3.4 | 10 | 0 |
| CAREER | 55 | 332 | 6.0 | 30 | 1 |

48 · ZACH LINE · FB

| OPPONENT | No | Yds | Avg | Lg | TD |
|------------------|----|-----|------|----|----|
| at TN - 9/11* | 0 | 0 | 0.0 | 0 | 0 |
| vs. GB - 9/18 | 0 | 0 | 0.0 | 0 | 0 |
| at CAR - 9/25 | 0 | 0 | 0.0 | 0 | 0 |
| vs. NYG - 10/3* | 0 | 0 | 0.0 | 0 | 0 |
| vs. HOU 10/9 | 0 | 0 | 0.0 | 0 | 0 |
| at PHI - 10/23 | - | - | - | - | - |
| at CHI - 10/31 | - | - | - | - | - |
| vs. DET - 11/8 | - | - | - | - | - |
| at WAS - 11/13 | - | - | - | - | - |
| vs. CAR - 11/20 | - | - | - | - | - |
| at DET - 11/24 | - | - | - | - | - |
| vs. DAL - 12/1 | - | - | - | - | - |
| at JAX - 12/11 | - | - | - | - | - |
| vs. IND - 12/18 | - | - | - | - | - |
| at GB - 12/24 | - | - | - | - | - |
| vs. CHI - 1/1/17 | - | - | - | - | - |
| 2016 TOTALS | 0 | 0 | 0.0 | 0 | 0 |
| CAREER | 7 | 103 | 14.7 | 49 | 1 |

| 17 · JARIUS WRIGHT · WR | | | | | | | | | | |
|-------------------------|-----|----------|------|-----|----|--|--|--|--|--|
| OPPONENT | No | Yds | Avg | Lg | TD | | | | | |
| at TN - 9/11 | | INACTIVE | | | | | | | | |
| vs. GB - 9/18 | | INACTIVE | | | | | | | | |
| at CAR - 9/25 | 0 | 0 | 0.0 | 0 | 0 | | | | | |
| vs. NYG - 10/3 | | INACTIVE | | | | | | | | |
| vs. HOU 10/9* | 4 | 32 | 8.0 | 11 | 0 | | | | | |
| at PHI - 10/23 | - | | | | | | | | | |
| at CHI - 10/31 | - | - | - | - | - | | | | | |
| vs. DET - 11/8 | - | - | - | - | - | | | | | |
| at WAS - 11/13 | - | - | - | - | - | | | | | |
| vs. CAR - 11/20 | - | - | - | - | - | | | | | |
| at DET - 11/24 | - | - | - | - | - | | | | | |
| vs. DAL - 12/1 | - | - | - | - | - | | | | | |
| at JAX - 12/11 | - | - | - | - | - | | | | | |
| vs. IND - 12/18 | - | - | - | - | - | | | | | |
| at GB - 12/24 | - | - | - | - | - | | | | | |
| vs. CHI - 1/1/17 | - | - | - | - | - | | | | | |
| 2016 TOTALS | 4 | 32 | 0.0 | 11 | 0 | | | | | |
| CAREER | 128 | 1,806 | 14.1 | 87t | 7 | | | | | |

28 · ADRIAN PETERSON · RB

| OPPONENT | No | Yds | Avg | Lg | TD | |
|------------------|-----|---|---------|------|----|--|
| at TN - 9/11* | 0 | 0 | 0.0 | 0 | 0 | |
| vs. GB - 9/18* | 2 | 7 | 3.5 | 7 | 0 | |
| at CAR - 9/25 | | INJU | RED RES | ERVE | | |
| vs. NYG - 10/3 | | INJU | RED RES | ERVE | | |
| vs. HOU 10/9 | | INJURED RESERVE INJURED RESERVE - - - - - - - - - - - - | | | | |
| at PHI - 10/23 | - | - | - | - | - | |
| at CHI - 10/31 | - | - | - | - | - | |
| vs. DET - 11/8 | - | - | - | - | - | |
| at WAS - 11/13 | - | - | - | - | - | |
| vs. CAR - 11/20 | - | - | - | - | - | |
| at DET - 11/24 | - | - | - | - | - | |
| vs. DAL - 12/1 | - | - | - | - | - | |
| at JAX - 12/11 | - | - | - | - | - | |
| vs. IND - 12/18 | - | - | - | - | - | |
| at GB - 12/24 | - | - | - | - | - | |
| vs. CHI - 1/1/17 | - | - | - | - | - | |
| 2016 TOTALS | 2 | 7 | 0.0 | 7 | 0 | |
| CAREER | 240 | 1,944 | 8.1 | 63 | 5 | |

GAME-BY-GAME RECEIVING STATISTICS



82 · KYLE RUDOLPH · TE

| OPPONENT | No | Yds | Avg | Lg | TD |
|------------------|-----|-------|------|-----|----|
| at TN - 9/11* | 4 | 65 | 16.3 | 21 | 0 |
| vs. GB - 9/18* | 3 | 31 | 10.3 | 19 | 1 |
| at CAR - 9/25* | 7 | 70 | 10.0 | 18 | 1 |
| vs. NYG - 10/3* | 5 | 55 | 11.0 | 16 | 1 |
| vs. HOU 10/9* | 2 | 15 | 7.5 | 14 | 0 |
| at PHI - 10/23 | - | - | - | - | - |
| at CHI - 10/31 | - | - | - | - | - |
| vs. DET - 11/8 | - | - | - | - | - |
| at WAS - 11/13 | - | - | - | - | - |
| vs. CAR - 11/20 | - | - | - | - | - |
| at DET - 11/24 | - | - | - | - | - |
| vs. DAL - 12/1 | - | - | - | - | - |
| at JAX - 12/11 | - | - | - | - | - |
| vs. IND - 12/18 | - | - | - | - | - |
| at GB - 12/24 | - | - | - | - | - |
| vs. CHI - 1/1/17 | - | - | - | - | - |
| 2016 TOTALS | 21 | 236 | 11.2 | 21 | 3 |
| CAREER | 203 | 2,017 | 9.9 | 47t | 25 |
| | | | | | |

| OPPONENT | No | Yds | Avg | Lg | TD | | | | |
|------------------|----|-----------|--------|----|----|--|--|--|--|
| at TN - 9/11 | | 11 | ACTIVE | | | | | | |
| vs. GB - 9/18 | | INACTIVE | | | | | | | |
| at CAR - 9/25 | | 11 | ACTIVE | | | | | | |
| vs. NYG - 10/3 | 1 | 7 | 7.0 | 7 | 0 | | | | |
| vs. HOU 10/9 | 0 | 0 0 0.0 0 | | | | | | | |
| at PHI - 10/23 | - | | | | | | | | |
| at CHI - 10/31 | | | | | | | | | |
| vs. DET - 11/8 | | | | | | | | | |
| at WAS - 11/13 | - | - | - | - | - | | | | |
| vs. CAR - 11/20 | - | - | - | - | - | | | | |
| at DET - 11/24 | - | - | - | - | - | | | | |
| vs. DAL - 12/1 | - | - | - | - | - | | | | |
| at JAX - 12/11 | - | - | - | - | - | | | | |
| vs. IND - 12/18 | - | - | - | - | - | | | | |
| at GB - 12/24 | - | - | - | - | - | | | | |
| vs. CHI - 1/1/17 | - | - | - | - | - | | | | |
| 2016 TOTALS | 1 | 7 | 7.0 | 7 | 0 | | | | |
| CAREER | 11 | 96 | 8.7 | 13 | 0 | | | | |

83 · MyCOLE PRUITT· TE

84 · CORDARRELLE PATTERSON · WR

| OPPONENT | No | Yds | Avg | Lg | TD |
|------------------|----|-----|------|-----|----|
| at TN - 9/11 | 1 | 6 | 6.0 | 6 | 0 |
| vs. GB - 9/18 | 0 | 0 | 0.0 | 0 | 0 |
| at CAR - 9/25* | 1 | 8 | 8.0 | 8 | 0 |
| vs. NYG - 10/3 | 5 | 38 | 7.6 | 21 | 0 |
| vs. HOU 10/9* | 4 | 39 | 9.8 | 15 | 1 |
| at PHI - 10/23 | - | - | - | - | - |
| at CHI - 10/31 | - | - | - | - | - |
| vs. DET - 11/8 | - | - | - | - | - |
| at WAS - 11/13 | - | - | - | - | - |
| vs. CAR - 11/20 | - | - | - | - | - |
| at DET - 11/24 | - | - | - | - | - |
| vs. DAL - 12/1 | - | - | - | - | - |
| at JAX - 12/11 | - | - | - | - | - |
| vs. IND - 12/18 | - | - | - | - | - |
| at GB - 12/24 | - | - | - | - | - |
| vs. CHI - 1/1/17 | - | - | - | - | - |
| 2016 TOTALS | 11 | 91 | 8.3 | 21 | 1 |
| CAREER | 91 | 954 | 10.5 | 79t | 6 |

85 \cdot RHETT ELLISON \cdot TE

| | 05 | | | | | | | | | | |
|------------------|----|----|----------|------|----|----|--|--|--|--|--|
| OPPONENT | | No | Yds | Avg | Lg | TD | | | | | |
| at TN - 9/11 | | 0 | 0 | 0.0 | 0 | 0 | | | | | |
| vs. GB - 9/18 | | 0 | 0 | 0.0 | 0 | 0 | | | | | |
| at CAR - 9/25* | | 1 | 18 | 18.0 | 18 | 0 | | | | | |
| vs. NYG - 10/3* | | 1 | 2 | 2.0 | 2 | 0 | | | | | |
| vs. HOU 10/9 | | | INACTIVE | | | | | | | | |
| at PHI - 10/23 | | - | - | - | - | - | | | | | |
| at CHI - 10/31 | | - | - | - | - | - | | | | | |
| vs. DET - 11/8 | | - | - | - | - | - | | | | | |
| at WAS - 11/13 | | - | - | - | - | - | | | | | |
| vs. CAR - 11/20 | | - | - | - | - | - | | | | | |
| at DET - 11/24 | | - | - | - | - | - | | | | | |
| vs. DAL - 12/1 | | - | - | - | - | - | | | | | |
| at JAX - 12/11 | | - | - | - | - | - | | | | | |
| vs. IND - 12/18 | | - | - | - | - | - | | | | | |
| at GB - 12/24 | | - | - | - | - | - | | | | | |
| vs. CHI - 1/1/17 | | - | - | - | - | - | | | | | |
| 2016 TOTALS | | 2 | 20 | 10.0 | 18 | 0 | | | | | |
| CAREER | | 44 | 478 | 10.9 | 41 | 3 | | | | | |
| | | | | | | | | | | | |

89 \cdot DAVID MORGAN \cdot TE

| OPPONENT | No | Yds | Avg | Lg | TD | | | |
|------------------|----------|----------|-----|----|----|--|--|--|
| at TN - 9/11 | 0 | 0 | 0.0 | 0 | 0 | | | |
| vs. GB - 9/18 | 0 | 0 | 0.0 | 0 | 0 | | | |
| at CAR - 9/25 | 0 | 0 | 0.0 | 0 | 0 | | | |
| vs. NYG - 10/3 | | INACTIVE | | | | | | |
| vs. HOU 10/9 | INACTIVE | | | | | | | |
| at PHI - 10/23 | - | - | - | - | - | | | |
| at CHI - 10/31 | - | - | - | - | - | | | |
| vs. DET - 11/8 | - | - | - | - | - | | | |
| at WAS - 11/13 | - | - | - | - | - | | | |
| vs. CAR - 11/20 | - | - | - | - | - | | | |
| at DET - 11/24 | - | - | - | - | - | | | |
| vs. DAL - 12/1 | - | - | - | - | - | | | |
| at JAX - 12/11 | - | - | - | - | - | | | |
| vs. IND - 12/18 | - | - | - | - | - | | | |
| at GB - 12/24 | - | - | - | - | - | | | |
| vs. CHI - 1/1/17 | - | - | - | - | - | | | |
| 2016 TOTALS | 0 | 0 | 0.0 | 0 | 0 | | | |
| CAREER | 0 | 0 | 0.0 | 0 | 0 | | | |
| | | | | | | | | |



GAME-BY-GAME SPECIAL TEAMS STATISTICS



| | II. LAQ | JON IREA | ADVVELL . | VVIC | | |
|------------------|---------|----------|-----------|------|----|----|
| OPPONENT | No | Yds | Avg | FC | Lg | TD |
| at TN - 9/11 | 0 | 0 | 0.0 | 0 | 0 | 0 |
| vs. GB - 9/18 | 0 | 0 | 0.0 | 0 | 0 | 0 |
| at CAR - 9/25* | 0 | 0 | 0.0 | 0 | 0 | 0 |
| vs. NYG - 10/3 | 1 | 0 | 0.0 | 0 | 0 | 0 |
| vs. HOU 10/9 | 0 | 0 | 0.0 | 0 | 0 | 0 |
| at PHI - 10/23 | - | - | - | - | - | - |
| at CHI - 10/31 | - | - | - | - | - | - |
| vs. DET - 11/8 | - | - | - | - | - | - |
| at WAS - 11/13 | - | - | - | - | - | - |
| vs. CAR - 11/20 | - | - | - | - | - | - |
| at DET - 11/24 | - | - | - | - | - | - |
| vs. DAL - 12/1 | - | - | - | - | - | - |
| at JAX - 12/11 | - | - | - | - | - | - |
| vs. IND - 12/18 | - | - | - | - | - | - |
| at GB - 12/24 | - | - | - | - | - | - |
| vs. CHI - 1/1/17 | - | - | - | - | - | - |
| 2016 TOTALS | 1 | 0 | 0.0 | 0 | 0 | 0 |
| CAREER | 1 | 0 | 0.0 | 0 | 0 | 0 |
| | | | | | | |

| 84 · CORDARRELLE PATTERSON · WR | | | | | | | | | | | |
|---------------------------------|-----|------|------|----|------|----|--|--|--|--|--|
| OPPONENT | No | Yds | Avg | FC | Lg | TD | | | | | |
| at TN - 9/11 | 1 | 61 | 61.0 | 0 | 61 | 0 | | | | | |
| vs. GB - 9/18 | 2 | 62 | 31.0 | 0 | 37 | 0 | | | | | |
| at CAR - 9/25* | 2 | 40 | 20.0 | 0 | 25 | 0 | | | | | |
| vs. NYG - 10/3 | 1 | 29 | 29.0 | 0 | 29 | 0 | | | | | |
| vs. HOU 10/9* | 1 | 17 | 17.0 | 0 | 17 | 0 | | | | | |
| at PHI - 10/23 | - | - | - | - | - | - | | | | | |
| at CHI - 10/31 | - | - | - | - | - | - | | | | | |
| vs. DET - 11/8 | - | - | - | - | - | - | | | | | |
| at WAS - 11/13 | - | - | - | - | - | - | | | | | |
| vs. CAR - 11/20 | - | - | - | - | - | - | | | | | |
| at DET - 11/24 | - | - | - | - | - | - | | | | | |
| vs. DAL - 12/1 | - | - | - | - | - | - | | | | | |
| at JAX - 12/11 | - | - | - | - | - | - | | | | | |
| vs. IND - 12/18 | - | - | - | - | - | - | | | | | |
| at GB - 12/24 | - | - | - | - | - | - | | | | | |
| vs. CHI - 1/1/17 | - | - | - | - | - | - | | | | | |
| 2016 TOTALS | 7 | 209 | 29.9 | 0 | 61 | 0 | | | | | |
| CAREER | 116 | 3492 | 30.1 | 0 | 109t | 4 | | | | | |

| | 35 · MA | RCUS SI | IERELS | в | | |
|-----------------|---------|---------|--------|----|----|----|
| OPPONENT | No | Yds | Avg | FC | Lg | TD |
| at TN - 9/11 | 0 | 0 | 0.0 | 0 | 0 | 0 |
| vs. GB - 9/18 | 0 | 0 | 0.0 | 0 | 0 | 0 |
| at CAR - 9/25 | 1 | 18 | 18.0 | 0 | 18 | 0 |
| vs. NYG - 10/3 | 0 | 0 | 0.0 | 0 | 0 | 0 |
| vs. HOU 10/9 | 1 | 17 | 17.0 | 0 | 17 | 0 |
| at PHI - 10/23 | - | - | - | - | - | - |
| at CHI - 10/31 | - | - | - | - | - | - |
| vs. DET - 11/8 | - | - | - | - | - | - |
| at WAS - 11/13 | - | - | - | - | - | - |
| vs. CAR - 11/20 | - | - | - | - | - | - |
| at DET - 11/24 | - | - | - | - | - | - |
| vs. DAL - 12/1 | - | - | - | - | - | - |
| at JAX - 12/11 | - | - | - | - | - | - |
| vs. IND - 12/18 | - | - | - | - | - | - |
| vs. CB - 12/24 | - | - | - | - | - | - |
| at CHI - 1/1/17 | - | - | - | - | - | - |
| 2016 TOTALS | 2 | 35 | 17.5 | 0 | 18 | 0 |
| CAREER | 40 | 1045 | 26.1 | 0 | 78 | 0 |

12 · CHARLES JOHNSON · WR

| OPPONENT | No | Yds | Avg | FC | Lg | TD |
|------------------|----|-----|------|----|----|----|
| at TN - 9/11 | 0 | 0 | 0.0 | 0 | 0 | 0 |
| vs. GB - 9/18 | 0 | 0 | 0.0 | 0 | 0 | 0 |
| at CAR - 9/25* | 0 | 0 | 0.0 | 0 | 0 | 0 |
| vs. NYG - 10/3 | 0 | 0 | 0.0 | 0 | 0 | 0 |
| vs. HOU 10/9 | 1 | 16 | 16.0 | 0 | 16 | 0 |
| at PHI - 10/23 | - | - | - | - | - | - |
| at CHI - 10/31 | - | - | - | - | - | - |
| vs. DET - 11/8 | - | - | - | - | - | - |
| at WAS - 11/13 | - | - | - | - | - | - |
| vs. CAR - 11/20 | - | - | - | - | - | - |
| at DET - 11/24 | - | - | - | - | - | - |
| vs. DAL - 12/1 | - | - | - | - | - | - |
| at JAX - 12/11 | - | - | - | - | - | - |
| vs. IND - 12/18 | - | - | - | - | - | - |
| at GB - 12/24 | - | - | - | - | - | - |
| vs. CHI - 1/1/17 | - | - | - | - | - | - |
| 2016 TOTALS | 1 | 16 | 16.0 | 0 | 16 | 0 |
| CAREER | 1 | 16 | 16.0 | 0 | 16 | 0 |
| | | | | | | |

PUNT RETURNS

35 · MARCUS SHERELS · CB

| OPPONENT | No | Yds | Avg | FC | Lg | TD |
|------------------|-----|-------|------|-----|-----|----|
| at TN - 9/11 | З | 10 | 3.3 | 1 | 12 | 0 |
| vs. GB - 9/18 | 0 | 0 | 0.0 | 3 | 0 | 0 |
| at CAR - 9/25 | 2 | 58 | 29.0 | 1 | 54t | 1 |
| vs. NYG - 10/3 | 2 | 13 | 6.5 | 1 | 8 | 0 |
| vs. HOU 10/9 | 4 | 100 | 25.0 | 1 | 79t | 1 |
| at PHI - 10/23 | - | - | - | - | - | - |
| at CHI - 10/31 | - | - | - | - | - | - |
| vs. DET - 11/8 | - | - | - | - | - | - |
| at WAS - 11/13 | - | - | - | - | - | - |
| vs. CAR - 11/20 | - | - | - | - | - | - |
| at DET - 11/24 | - | - | - | - | - | - |
| vs. DAL - 12/1 | - | - | - | - | - | - |
| at JAX - 12/11 | - | - | - | - | - | - |
| vs. IND - 12/18 | - | - | - | - | - | - |
| at GB - 12/24 | - | - | - | - | - | - |
| vs. CHI - 1/1/17 | - | - | - | - | - | - |
| 2016 TOTALS | 11 | 181 | 16.5 | 7 | 79t | 2 |
| CAREER | 159 | 1,688 | 10.6 | 122 | 86t | 5 |

* Denotes started game

WEEK 7 - VIKINGS AT EAGLES

GAME-BY-GAME SPECIAL TEAMS STATISTICS



| | | | | 18 · JEF | FLUCKE P | | | | | | |
|------------------|-----|--------|------|----------|-----------|----------|----------|----|-----|----|----|
| OPPONENT | No | Yds | Avg | Ret. | Ret. Yds. | Net Yds. | Net Avg. | ΤВ | 120 | LG | BL |
| at TN - 9/11 | 3 | 113 | 37.7 | 1 | 14 | 99 | 33.0 | 0 | 1 | 51 | 0 |
| vs. GB - 9/18 | 7 | 273 | 39.0 | 1 | 2 | 271 | 39.0 | 0 | 5 | 50 | 0 |
| at CAR - 9/25 | 7 | 339 | 48.4 | 2 | 0 | 319 | 45.6 | 1 | 3 | 62 | 0 |
| vs. NYG - 10/3 | 6 | 264 | 44.0 | 1 | 0 | 244 | 40.7 | 1 | 3 | 53 | 0 |
| vs. HOU 10/9 | 5 | 231 | 46.2 | 3 | 47 | 184 | 36.8 | 0 | 1 | 55 | 0 |
| at PHI - 10/23 | - | - | - | - | - | - | - | - | - | - | - |
| at CHI - 10/31 | - | - | - | - | - | - | - | - | - | - | - |
| vs. DET - 11/8 | - | - | - | - | - | - | - | - | - | - | - |
| at WAS - 11/13 | - | - | - | - | - | - | - | - | - | - | - |
| vs. CAR - 11/20 | - | - | - | - | - | - | - | - | - | - | - |
| at DET - 11/24 | - | - | - | - | - | - | - | - | - | - | - |
| vs. DAL - 12/1 | - | - | - | - | - | - | - | - | - | - | - |
| at JAX - 12/11 | - | - | - | - | - | - | - | - | - | - | - |
| vs. IND - 12/18 | - | - | - | - | - | - | - | - | - | - | - |
| at GB - 12/24 | - | - | - | - | - | - | - | - | - | - | - |
| vs. CHI - 1/1/17 | - | - | - | - | - | - | - | - | - | - | - |
| 2016 TOTALS | 28 | 1,220 | 43.6 | 8 | 63 | 1,117 | 39.9 | 2 | 13 | 62 | 0 |
| CAREER | 244 | 10,600 | 43.4 | 111 | 788 | 9,512 | 39.0 | 16 | 80 | 65 | 1 |
| | | | | | | | | | | | |

18 · JEFF LOCKE · P

KICKING

PUNTS

| | | | | | Э | · BLA | IR WA | ALSH · | Κ | | | | | | |
|------------------|----|----|----|-----|-----|-------|-------|--------|----|----|-----|-----|--------|-----|-----|
| | 1- | 19 | 20 | -29 | 30- | -39 | 40 | -49 | 50 |)+ | F F | Gs | FG | PA | Ts |
| OPPONENT | Μ | А | М | А | М | А | М | А | М | А | М | А | Pct | Μ | А |
| at TN - 9/11 | 0 | 0 | 0 | 0 | 2 | 3 | 1 | 1 | 1 | 2 | 4 | 6 | 66.7% | 1 | 2 |
| vs. GB - 9/18 | 0 | 0 | 0 | 0 | 0 | 0 | 1 | 1 | 0 | 0 | 1 | 1 | 100.0% | 2 | 2 |
| at CAR - 9/25 | 0 | 0 | 1 | 1 | 1 | 1 | 0 | 0 | 0 | 0 | 2 | 2 | 100.0% | 0 | 1 |
| vs. NYG - 10/3 | 0 | 0 | 0 | 0 | 0 | 0 | 1 | 2 | 0 | 0 | 1 | 2 | 50.0% | 3 | 3 |
| vs. HOU 10/9 | 1 | 1 | 0 | 0 | 0 | 0 | 0 | 0 | 0 | 0 | 1 | 1 | 100.0% | 4 | 4 |
| at PHI - 10/23 | - | - | - | - | - | - | - | - | - | - | - | - | - | - | - |
| at CHI - 10/31 | - | - | - | - | - | - | - | - | - | - | - | - | - | - | - |
| vs. DET - 11/8 | - | - | - | - | - | - | - | - | - | - | - | - | - | - | - |
| at WAS - 11/13 | - | - | - | - | - | - | - | - | - | - | - | - | - | - | - |
| vs. CAR - 11/20 | - | - | - | - | - | - | - | - | - | - | - | - | - | - | - |
| at DET - 11/24 | - | - | - | - | - | - | - | - | - | - | - | - | - | - | - |
| vs. DAL - 12/1 | - | - | - | - | - | - | - | - | - | - | - | - | - | - | - |
| at JAX - 12/11 | | - | - | - | - | - | - | - | - | - | - | - | - | - | - |
| vs. IND - 12/18 | - | - | - | - | - | - | - | - | - | - | - | - | - | - | - |
| at GB - 12/24 | - | - | - | - | - | - | - | - | - | - | - | - | - | - | - |
| vs. CHI - 1/1/17 | - | - | - | - | - | - | - | - | - | - | - | - | - | - | - |
| 2016 TOTALS | 1 | 1 | 1 | 1 | 3 | 4 | 3 | 4 | 1 | 2 | 9 | 12 | 75.0% | 10 | 12 |
| CAREER | 3 | 3 | 31 | 32 | 44 | 50 | 28 | 35 | 24 | 34 | 130 | 154 | 84.4% | 151 | 158 |

GAME-BY-GAME DEFENSIVE STATISTICS



0 0 2

0

5

0 0

0

0

41 188

| | 20 | • мас | KENSI | | | R · C | 3 | | | |
|------------------|----|-------|-------|-----|-----|-------|----|----|-----|----|
| OPPONENT | U | Α | Т | TFL | SK | QH | FF | FR | INT | PD |
| at TN - 9/11 | 0 | 0 | 0 | 0 | 0.0 | 0 | 0 | 0 | 0 | 0 |
| vs. GB - 9/18 | 0 | 0 | 0 | 0 | 0.0 | 0 | 0 | 0 | 0 | 0 |
| at CAR - 9/25 | 0 | 1 | 1 | 0 | 0.0 | 0 | 0 | 0 | 0 | 0 |
| vs. NYG - 10/3 | 0 | 0 | 0 | 0 | 0.0 | 0 | 0 | 0 | 0 | 0 |
| vs. HOU 10/9 | 1 | 0 | 1 | 0 | 0.0 | 0 | 0 | 0 | 0 | 1 |
| at PHI - 10/23 | - | - | - | - | - | - | - | - | - | - |
| at CHI - 10/31 | - | - | - | - | - | - | - | - | - | - |
| vs. DET - 11/8 | - | - | - | - | - | - | - | - | - | - |
| at WAS - 11/13 | - | - | - | - | - | - | - | - | - | - |
| vs. CAR - 11/20 | - | - | - | - | - | - | - | - | - | - |
| at DET - 11/24 | - | - | - | - | - | - | - | - | - | - |
| vs. DAL - 12/1 | - | - | - | - | - | - | - | - | - | - |
| at JAX - 12/11 | - | - | - | - | - | - | - | - | - | - |
| vs. IND - 12/18 | - | - | - | - | - | - | - | - | - | - |
| at GB - 12/24 | - | - | - | - | - | - | - | - | - | - |
| vs. CHI - 1/1/17 | - | - | - | - | - | - | - | - | - | - |
| 2016 TOTALS | 1 | 1 | 2 | 0 | 0.0 | 0 | 0 | 0 | 0 | 1 |
| CAREER | 1 | 1 | 2 | 0 | 0.0 | 0 | 0 | 0 | 0 | 1 |

24 · CAPTAIN MUNNERLYN · CB

| OPPONENT | U | А | т | TFL | SK | QH | FF | FR | INT | PD |
|------------------|-----|-----|-----|-----|-----|----|----|----|-----|----|
| at TN - 9/11 | 1 | 1 | 2 | 0 | 0.0 | 0 | 0 | 0 | 0 | 0 |
| vs. GB - 9/18* | 2 | 3 | 5 | 1 | 0.0 | 0 | 0 | 0 | 0 | 1 |
| at CAR - 9/25* | 3 | 3 | 6 | 0 | 0.0 | 0 | 0 | 0 | 0 | 0 |
| vs. NYG - 10/3* | 7 | 1 | 8 | 0 | 0.0 | 0 | 0 | 0 | 0 | 0 |
| vs. HOU 10/9 | 5 | 1 | 6 | 1 | 0.0 | 0 | 0 | 0 | 0 | 1 |
| at PHI - 10/23 | - | - | - | - | - | - | - | - | - | - |
| at CHI - 10/31 | - | - | - | - | - | - | - | - | - | - |
| vs. DET - 11/8 | - | - | - | - | - | - | - | - | - | - |
| at WAS - 11/13 | - | - | - | - | - | - | - | - | - | - |
| vs. CAR - 11/20 | - | - | - | - | - | - | - | - | - | - |
| at DET - 11/24 | - | - | - | - | - | - | - | - | - | - |
| vs. DAL - 12/1 | - | - | - | - | - | - | - | - | - | - |
| at JAX - 12/11 | - | - | - | - | - | - | - | - | - | - |
| vs. IND - 12/18 | - | - | - | - | - | - | - | - | - | - |
| at GB - 12/24 | - | - | - | - | - | - | - | - | - | - |
| vs. CHI - 1/1/17 | - | - | - | - | - | - | - | - | - | - |
| 2016 TOTALS | 18 | 9 | 27 | 2 | 0.0 | 0 | 0 | 0 | 0 | 2 |
| CAREER | 343 | 106 | 449 | 7 | 6.5 | 6 | 5 | 6 | 11 | 54 |

| 29 · XAVIER RHODES · CB | | | | | | | | | | | | |
|-------------------------|-----|----|-----|------|--------|----|----|----|-----|----|--|--|
| OPPONENT | U | А | Т | TFL | SK | QH | FF | FR | INT | PD | | |
| at TN - 9/11 | | | | . IV | IACTIV | E | | | | | | |
| vs. GB - 9/18 | | | | IN | IACTIV | E | | | | | | |
| at CAR - 9/25* | 0 | 0 | 0 | 0 | 0.0 | 0 | 0 | 0 | 0 | 1 | | |
| vs. NYG - 10/3* | 2 | 0 | 2 | 0 | 0.0 | 0 | 0 | 0 | 1 | 2 | | |
| vs. HOU 10/9* | 2 | 0 | 2 | 0 | 0.0 | 0 | 0 | 0 | 0 | 1 | | |
| at PHI - 10/23 | - | - | - | - | - | - | - | - | - | - | | |
| at CHI - 10/31 | - | - | - | - | - | - | - | - | - | - | | |
| vs. DET - 11/8 | - | - | - | - | - | - | - | - | - | - | | |
| at WAS - 11/13 | - | - | - | - | - | - | - | - | - | - | | |
| vs. CAR - 11/20 | - | - | - | - | - | - | - | - | - | - | | |
| at DET - 11/24 | - | - | - | - | - | - | - | - | - | - | | |
| vs. DAL - 12/1 | - | - | - | - | - | - | - | - | - | - | | |
| at JAX - 12/11 | - | - | - | - | - | - | - | - | - | - | | |
| vs. IND - 12/18 | - | - | - | - | - | - | - | - | - | - | | |
| at GB - 12/24 | - | - | - | - | - | - | - | - | - | - | | |
| vs. CHI - 1/1/17 | - | - | - | - | - | - | - | - | - | - | | |
| 2016 TOTALS | 4 | 0 | 4 | 0 | 0.0 | 0 | 0 | 0 | 1 | 4 | | |
| CAREER | 150 | 36 | 186 | 6 | 0.0 | 0 | 1 | 0 | 3 | 58 | | |

41 · ANTHONY HARRIS · S

. .

| OPPONENT | U | Α | Т | TFL | SK | QH | FF | FR | INT | PD |
|------------------|----|---|----|-----|-----|----|----|----|-----|----|
| at TN - 9/11 | 0 | 0 | 0 | 0 | 0.0 | 0 | 0 | 0 | 0 | 0 |
| vs. GB - 9/18 | 0 | 0 | 0 | 0 | 0.0 | 0 | 0 | 0 | 0 | 0 |
| at CAR - 9/25 | 0 | 0 | 0 | 0 | 0.0 | 0 | 0 | 0 | 0 | 0 |
| vs. NYG - 10/3 | 0 | 0 | 0 | 0 | 0.0 | 0 | 0 | 0 | 0 | 0 |
| vs. HOU 10/9 | 0 | 0 | 0 | 0 | 0.0 | 0 | 0 | 0 | 0 | 0 |
| at PHI - 10/23 | - | - | - | - | - | - | - | - | - | - |
| at CHI - 10/31 | - | - | - | - | - | - | - | - | - | - |
| vs. DET - 11/8 | - | - | - | - | - | - | - | - | - | - |
| at WAS - 11/13 | - | - | - | - | - | - | - | - | - | - |
| vs. CAR - 11/20 | - | - | - | - | - | - | - | - | - | - |
| at DET - 11/24 | - | - | - | - | - | - | - | - | - | - |
| vs. DAL - 12/1 | - | - | - | - | - | - | - | - | - | - |
| at JAX - 12/11 | - | - | - | - | - | - | - | - | - | - |
| vs. IND - 12/18 | - | - | - | - | - | - | - | - | - | - |
| at GB - 12/24 | - | - | - | - | - | - | - | - | - | - |
| vs. CHI - 1/1/17 | - | - | - | - | - | - | - | - | - | - |
| 2016 TOTALS | 0 | 0 | 0 | 0 | 0.0 | 0 | 0 | 0 | 0 | 0 |
| CAREER | 11 | 7 | 18 | 0 | 0.0 | 0 | 0 | 0 | 0 | 2 |

22 · HARRISON SMITH · S TFL SK QH FF FR INT PD OPPONENT U А 3 т at TN - 9/11* 0.0 0 0 0 0 1 6 vs. GB - 9/18* at CAR - 9/25* 0.0 0 0 0 0 5 6 0 6 1.0 0 0 0 vs. NYG - 10/3* 6 0.0 0 0 0 0 ٥ 0.0 vs. HOU 10/91 5 8 0 0 0 0 0 1 at PHI - 10/23 at CHI - 10/31 vs. DET - 11/8 at WAS - 11/13 vs. CAR - 11/20 at DET - 11/24 vs. DAL - 12/1 at IAX - 12/11 vs. IND - 12/18 at GB - 12/24 vs. CHI - 1/1/17 2016 TOTALS 2 28 40 0 0 CAREER 295 147 442 13 6.5 15 4 3 12 29

26 · TRAE WAYNES · CB

| OPPONENT | U | А | Т | TFL | SK | QH | FF | FR | INT | PD |
|------------------|----|---|----|-----|-----|----|----|----|-----|----|
| at TN - 9/11* | 11 | 1 | 12 | 1 | 0.0 | 0 | 0 | 0 | 0 | 2 |
| vs. GB - 9/18* | 3 | 2 | 5 | 0 | 0.0 | 0 | 0 | 0 | 1 | 2 |
| at CAR - 9/25 | 6 | 0 | 6 | 0 | 0.0 | 0 | 0 | 0 | 1 | 1 |
| vs. NYG - 10/3 | 0 | 0 | 0 | 0 | 0.0 | 0 | 0 | 0 | 0 | 1 |
| vs. HOU 10/9 | 0 | 0 | 0 | 0 | 0.0 | 0 | 0 | 0 | 0 | 0 |
| at PHI - 10/23 | - | - | - | - | - | - | - | - | - | - |
| at CHI - 10/31 | - | - | - | - | - | - | - | - | - | - |
| vs. DET - 11/8 | - | - | - | - | - | - | - | - | - | - |
| at WAS - 11/13 | - | - | - | - | - | - | - | - | - | - |
| vs. CAR - 11/20 | - | - | - | - | - | - | - | - | - | - |
| at DET - 11/24 | - | - | - | - | - | - | - | - | - | - |
| vs. DAL - 12/1 | - | - | - | - | - | - | - | - | - | - |
| at JAX - 12/11 | - | - | - | - | - | - | - | - | - | - |
| vs. IND - 12/18 | - | - | - | - | - | - | - | - | - | - |
| at GB - 12/24 | - | - | - | - | - | - | - | - | - | - |
| vs. CHI - 1/1/17 | - | - | - | - | - | - | - | - | - | - |
| 2016 TOTALS | 20 | 3 | 23 | 1 | 0.0 | 0 | 0 | 0 | 2 | 6 |
| CAREER | 34 | 8 | 42 | 1 | 0.0 | 0 | 0 | 0 | 2 | 11 |

| 34 · ANDREW SENDEJO · S | | | | | | | | | | | | |
|-------------------------|-----|----|-----|-----|-----|----|----|----|-----|----|--|--|
| OPPONENT | U | А | т | TFL | SK | QH | FF | FR | INT | PD | | |
| at TN - 9/11* | 3 | 2 | 5 | 0 | 0.0 | 0 | 0 | 1 | 0 | 0 | | |
| vs. GB - 9/18* | 8 | 3 | 11 | 0 | 0.0 | 0 | 0 | 1 | 0 | 0 | | |
| at CAR - 9/25* | 4 | 2 | 6 | 0 | 0.0 | 0 | 0 | 0 | 0 | 0 | | |
| vs. NYG - 10/3* | 3 | 1 | 4 | 0 | 0.0 | 0 | 0 | 0 | 0 | 0 | | |
| vs. HOU 10/9* | 2 | 4 | 6 | 0 | 0.0 | 0 | 0 | 0 | 1 | 1 | | |
| at PHI - 10/23 | - | - | - | - | - | - | - | - | - | - | | |
| at CHI - 10/31 | - | - | - | - | - | - | - | - | - | - | | |
| vs. DET - 11/8 | - | - | - | - | - | - | - | - | - | - | | |
| at WAS - 11/13 | - | - | - | - | - | - | - | - | - | - | | |
| vs. CAR - 11/20 | - | - | - | - | - | - | - | - | - | - | | |
| at DET - 11/24 | - | - | - | - | - | - | - | - | - | - | | |
| vs. DAL - 12/1 | - | - | - | - | - | - | - | - | - | - | | |
| at JAX - 12/11 | - | - | - | - | - | - | - | - | - | - | | |
| vs. IND - 12/18 | - | - | - | - | - | - | - | - | - | - | | |
| at GB - 12/24 | - | - | - | - | - | - | - | - | - | - | | |
| vs. CHI - 1/1/17 | - | - | - | - | - | - | - | - | - | - | | |
| 2016 TOTALS | 20 | 12 | 32 | 0 | 0.0 | 0 | 0 | 2 | 1 | 1 | | |
| CAREER | 158 | 98 | 256 | 4 | 0.5 | 3 | 1 | 3 | 3 | 12 | | |

40 · KENTRELL BROTHERS · LB

OPPONENT T | TFL SK QH | FF FR INT PD U А

| at TN - 9/11 | | | | 11 | VALIN | /E | | | | |
|------------------|---|---|---|----|--------|----|---|---|---|---|
| vs. GB - 9/18 | | | | 11 | VACTIV | /E | | | | |
| at CAR - 9/25 | | | | | VACTIV | | | | | |
| vs. NYG - 10/3 | | | | 11 | VACTIV | /Ε | | | | |
| vs. HOU 10/9 | | | | 11 | VACTIV | /Ε | | | | |
| at PHI - 10/23 | - | - | - | - | - | - | - | - | - | - |
| at CHI - 10/31 | - | - | - | - | - | - | - | - | - | - |
| vs. DET - 11/8 | - | - | - | - | - | - | - | - | - | - |
| at WAS - 11/13 | - | - | - | - | - | - | - | - | - | - |
| vs. CAR - 11/20 | - | - | - | - | - | - | - | - | - | - |
| at DET - 11/24 | - | - | - | - | - | - | - | - | - | - |
| vs. DAL - 12/1 | - | - | - | - | - | - | - | - | - | - |
| at JAX - 12/11 | - | - | - | - | - | - | - | - | - | - |
| vs. IND - 12/18 | - | - | - | - | - | - | - | - | - | - |
| at GB - 12/24 | - | - | - | - | - | - | - | - | - | - |
| vs. CHI - 1/1/17 | - | - | - | - | - | - | - | - | - | - |
| 2016 TOTALS | 0 | 0 | 0 | 0 | 0.0 | 0 | 0 | 0 | 0 | 0 |
| CAREER | 0 | 0 | 0 | 0 | 0.0 | 0 | 0 | 0 | 0 | 0 |
| | | | | | | | | | | |

35 · MARCUS SHERELS · CB

0 0

0

0 0 0.0

23 · TERENCE NEWMAN · CB

0 0.0 0 0 0

0

4

19

0 0 0.0

0 0.0

27 · JAYRON KEARSE · S

2.0 0 8

0.0

4

U A 0

0

0 0 0 0 0.0 0 0 0 0 0

0 0

0 0

0

0 0

0

695 186 881 25

OPPONENT

at TN - 9/11*

vs. GB - 9/18* at CAR - 9/25*

vs. NYG - 10/3*

vs. HOU 10/9

at PHI - 10/23

at CHI - 10/31

vs. DET - 11/8

at WAS - 11/13

vs. CAR - 11/20

at DET - 11/24

vs. DAL - 12/1

at IAX - 12/11

vs. IND - 12/18

at GB - 12/24

CAREER

OPPONENT

at TN - 9/11

vs. GB - 9/18

at CAR - 9/25

vs. NYG - 10/3

vs. HOU 10/9

at PHI - 10/23 at CHI - 10/31 vs. DET - 11/8 at WAS - 11/13 vs. CAR - 11/20 at DET - 11/24 vs. DAL - 12/1 at |AX - 12/11 vs. IND - 12/18 at GB - 12/24 vs. CHI - 1/1/17 2016 TOTALS

CAREER

vs. CHI - 1/1/17 2016 TOTALS

U A 1

6

ŝ

0

T | TFL SK QH | FF FR | INT PD 7 0 0.0 0 0 0 0 0

0

0 0 11

T TFL SK QH FF FR NT PD 0 0 0.0 0 0 0 0 0 0

0 0 0 0 0

0 0 0

0 0

0.0

0

0

0 0 0 0

0 0

0 0

0.0


0.0

0.0

| 55 · MARCUS SHERELS · CB | | | | | | | | | | | | |
|--------------------------|----|----|----|-----|-----|----|----|----|-----|----|--|--|
| OPPONENT | U | Α | Т | TFL | SK | QH | FF | FR | INT | PD | | |
| at TN - 9/11 | 0 | 0 | 0 | 0 | 0.0 | 0 | 0 | 0 | 0 | 0 | | |
| vs. GB - 9/18 | 0 | 0 | 0 | 0 | 0.0 | 0 | 0 | 0 | 0 | 0 | | |
| at CAR - 9/25 | 0 | 0 | 0 | 0 | 0.0 | 0 | 0 | 0 | 0 | 1 | | |
| vs. NYG - 10/3 | 0 | 0 | 0 | 0 | 0.0 | 0 | 0 | 0 | 0 | 0 | | |
| vs. HOU 10/9 | 0 | 0 | 0 | 0 | 0.0 | 0 | 0 | 0 | 0 | 0 | | |
| at PHI - 10/23 | - | - | - | - | - | - | - | - | - | - | | |
| at CHI - 10/31 | - | - | - | - | - | - | - | - | - | - | | |
| vs. DET - 11/8 | - | - | - | - | - | - | - | - | - | - | | |
| at WAS - 11/13 | - | - | - | - | - | - | - | - | - | - | | |
| vs. CAR - 11/20 | - | - | - | - | - | - | - | - | - | - | | |
| at DET - 11/24 | - | - | - | - | - | - | - | - | - | - | | |
| vs. DAL - 12/1 | - | - | - | - | - | - | - | - | - | - | | |
| at JAX - 12/11 | - | - | - | - | - | - | - | - | - | - | | |
| vs. IND - 12/18 | - | - | - | - | - | - | - | - | - | - | | |
| at GB - 12/24 | - | - | - | - | - | - | - | - | - | - | | |
| vs. CHI - 1/1/17 | - | - | - | - | - | - | - | - | - | - | | |
| 2016 TOTALS | 0 | 0 | 0 | 0 | 0.0 | 0 | 0 | 0 | 0 | 1 | | |
| CAREER | 62 | 14 | 76 | 2 | 1.0 | 0 | 1 | 0 | 1 | 20 | | |

51 \cdot EDMOND ROBINSON \cdot LB A T TFL SK QH FF FR INT PD INACTIVE OPPONENT U at TN - 9/11 vs. GB - 9/18 INACTIVE at CAR - 9/25 0 0 0 0 0.0 0 0 0 0 0 vs. NYG - 10/3 0 0.0 0 0 0 0 vs. HOU 10/9 0 0 0 0.0 0 0 0 at PHI - 10/23 at CHI - 10/31 vs. DET - 11/8 at WAS - 11/13 vs. CAR - 11/20 at DET - 11/24 vs. DAL - 12/1 at JAX - 12/11 vs. IND - 12/18 at GB - 12/24 vs. CHI - 1/1/17 2016 TOTALS 0.0 0.0 0 0 9 0 0 0 0 0 0 0 0 0 0 1 0 CAREER 5 4

GAME-BY-GAME DEFENSIVE STATISTICS



0

0

0

1

0

2 12

0

0

0

0

52 · CHAD GREENWAY · LB

| JE CHAD GREENWAT ED | | | | | | | | | | | | |
|---------------------|-----|-----|-------|-----|------|----|----|----|-----|----|--|--|
| OPPONENT | U | А | т | TFL | SK | QH | FF | FR | INT | PD | | |
| at TN - 9/11* | 0 | 0 | 0 | 0 | 0.0 | 0 | 0 | 0 | 0 | 0 | | |
| vs. GB - 9/18 | 1 | 2 | 3 | 1 | 0.0 | 0 | 0 | 0 | 0 | 0 | | |
| at CAR - 9/25 | 2 | 1 | 3 | 0 | 0.0 | 0 | 0 | 0 | 0 | 0 | | |
| vs. NYG - 10/3 | 0 | 0 | 0 | 0 | 0.0 | 0 | 0 | 0 | 0 | 0 | | |
| vs. HOU 10/9* | 2 | 0 | 2 | 0 | 0.0 | 0 | 0 | 0 | 0 | 0 | | |
| at PHI - 10/23 | - | - | - | - | - | - | - | - | - | - | | |
| at CHI - 10/31 | - | - | - | - | - | - | - | - | - | - | | |
| vs. DET - 11/8 | - | - | - | - | - | - | - | - | - | - | | |
| at WAS - 11/13 | - | - | - | - | - | - | - | - | - | - | | |
| vs. CAR - 11/20 | - | - | - | - | - | - | - | - | - | - | | |
| at DET - 11/24 | - | - | - | - | - | - | - | - | - | - | | |
| vs. DAL - 12/1 | - | - | - | - | - | - | - | - | - | - | | |
| at JAX - 12/11 | - | - | - | - | - | - | - | - | - | - | | |
| vs. IND - 12/18 | - | - | - | - | - | - | - | - | - | - | | |
| at GB - 12/24 | - | - | - | - | - | - | - | - | - | - | | |
| vs. CHI - 1/1/17 | - | - | - | - | - | - | - | - | - | - | | |
| 2016 TOTALS | 5 | 3 | 8 | 1 | 0.0 | 0 | 0 | 0 | 0 | 0 | | |
| CAREER | 862 | 435 | 1,297 | 64 | 18.0 | 55 | 10 | 11 | 10 | 45 | | |
| | | | | | | | | | | | | |

57 · AUDIE COLE · LB

| OPPONENT | U | А | т | TFL | SK | QH | FF | FR | INT | PD |
|------------------|----|----|----|-----|-----|----|----|----|-----|----|
| at TN - 9/11 | 0 | 0 | 0 | 0 | 0.0 | 0 | 0 | 0 | 0 | 0 |
| vs. GB - 9/18 | 0 | 0 | 0 | 0 | 0.0 | 0 | 0 | 0 | 0 | 0 |
| at CAR - 9/25 | 0 | 0 | 0 | 0 | 0.0 | 0 | 0 | 0 | 0 | 0 |
| vs. NYG - 10/3 | 0 | 0 | 0 | 0 | 0.0 | 0 | 0 | 0 | 0 | 0 |
| vs. HOU 10/9 | 0 | 0 | 0 | 0 | 0.0 | 0 | 0 | 0 | 0 | 0 |
| at PHI - 10/23 | - | - | - | - | - | - | - | - | - | - |
| at CHI - 10/31 | - | - | - | - | - | - | - | - | - | - |
| vs. DET - 11/8 | - | - | - | - | - | - | - | - | - | - |
| at WAS - 11/13 | - | - | - | - | - | - | - | - | - | - |
| vs. CAR - 11/20 | - | - | - | - | - | - | - | - | - | - |
| at DET - 11/24 | - | - | - | - | - | - | - | - | - | - |
| vs. DAL - 12/1 | - | - | - | - | - | - | - | - | - | - |
| at JAX - 12/11 | - | - | - | - | - | - | - | - | - | - |
| vs. IND - 12/18 | - | - | - | - | - | - | - | - | - | - |
| at GB - 12/24 | - | - | - | - | - | - | - | - | - | - |
| vs. CHI - 1/1/17 | - | - | - | - | - | - | - | - | - | - |
| 2016 TOTALS | 0 | 0 | 0 | 0 | 0.0 | 0 | 0 | 0 | 0 | 0 |
| CAREER | 48 | 19 | 67 | 4 | 1.0 | 7 | 1 | 0 | 0 | 4 |
| | | | | | | | | | | |

| 92 · TOM JOHNSON · DT | | | | | | | | | | | | |
|-----------------------|----|----|-----|-----|------|----|----|----|-----|----|--|--|
| OPPONENT | U | А | Т | TFL | SK | QH | FF | FR | INT | PD | | |
| at TN - 9/11 | 0 | 0 | 0 | 0 | 0.0 | 3 | 0 | 0 | 0 | 0 | | |
| vs. GB - 9/18 | 2 | 3 | 5 | 2 | 1.0 | 7 | 0 | 0 | 0 | 0 | | |
| at CAR - 9/25 | 3 | 0 | 3 | 0 | 0.0 | 10 | 0 | 0 | 1 | 1 | | |
| vs. NYG - 10/3 | 2 | 0 | 2 | 1 | 0.0 | 1 | 0 | 0 | 0 | 0 | | |
| vs. HOU 10/9 | 2 | 0 | 2 | 1 | 1.0 | 10 | 0 | 0 | 0 | 0 | | |
| at PHI - 10/23 | - | - | - | - | - | - | - | - | - | - | | |
| at CHI - 10/31 | - | - | - | - | - | - | - | - | - | - | | |
| vs. DET - 11/8 | - | - | - | - | - | - | - | - | - | - | | |
| at WAS - 11/13 | - | - | - | - | - | - | - | - | - | - | | |
| vs. CAR - 11/20 | - | - | - | - | - | - | - | - | - | - | | |
| at DET - 11/24 | - | - | - | - | - | - | - | - | - | - | | |
| vs. DAL - 12/1 | - | - | - | - | - | - | - | - | - | - | | |
| at JAX - 12/11 | - | - | - | - | - | - | - | - | - | - | | |
| vs. IND - 12/18 | - | - | - | - | - | - | - | - | - | - | | |
| at GB - 12/24 | - | - | - | - | - | - | - | - | - | - | | |
| vs. CHI - 1/1/17 | - | - | - | - | - | - | - | - | - | - | | |
| 2016 TOTALS | 9 | 3 | 12 | 4 | 2.0 | 31 | 0 | 0 | 1 | 1 | | |
| CAREER | 94 | 70 | 164 | 14 | 19.0 | 81 | 2 | 0 | 1 | 2 | | |

OPPONENT QH FF FR INT PD υ А TFL SK Т at TN - 9/11* vs. GB - 9/18* at CAR - 9/25* 0.0 1 0 0 0 1 1 0.0 0 0 2 12 0.0 0 vs. NYG - 10/3* vs. HOU 10/9* 0 6 8 1 0.0 2 at PHI - 10/23 at CHI - 10/31 vs. DET - 11/8 at WAS - 11/13 vs. CAR - 11/20 at DET - 11/24 vs. DAL - 12/1 at JAX - 12/11 vs. IND - 12/18 at GB - 12/24 vs. CHI - 1/1/17 2016 TOTALS 0 1 0 1 26 11 37 2 13 0.0 0 9 7 9 142 CAREER 106 36 4.0 1

54 · ERIC KENDRICKS· LB

59 · EMMANUEL LAMUR · LB

| OPPONENT | U | А | т | TFL | SK | QH | FF | FR | INT | PD |
|------------------|----|----|----|-----|-----|----|----|----|-----|----|
| at TN - 9/11 | 0 | 0 | 0 | 0 | 0.0 | 0 | 0 | 0 | 0 | 0 |
| vs. GB - 9/18 | 0 | 0 | 0 | 0 | 0.0 | 0 | 0 | 0 | 0 | 0 |
| at CAR - 9/25 | 1 | 0 | 1 | 0 | 0.0 | 0 | 0 | 0 | 0 | 0 |
| vs. NYG - 10/3 | 0 | 0 | 0 | 0 | 0.0 | 0 | 0 | 0 | 0 | 0 |
| vs. HOU 10/9 | 0 | 0 | 0 | 0 | 0.0 | 0 | 0 | 0 | 0 | 0 |
| at PHI - 10/23 | - | - | - | - | - | - | - | - | - | - |
| at CHI - 10/31 | - | - | - | - | - | - | - | - | - | - |
| vs. DET - 11/8 | - | - | - | - | - | - | - | - | - | - |
| at WAS - 11/13 | - | - | - | - | - | - | - | - | - | - |
| vs. CAR - 11/20 | - | - | - | - | - | - | - | - | - | - |
| at DET - 11/24 | - | - | - | - | - | - | - | - | - | - |
| vs. DAL - 12/1 | - | - | - | - | - | - | - | - | - | - |
| at JAX - 12/11 | - | - | - | - | - | - | - | - | - | - |
| vs. IND - 12/18 | - | - | - | - | - | - | - | - | - | - |
| at GB - 12/24 | - | - | - | - | - | - | - | - | - | - |
| vs. CHI - 1/1/17 | - | - | - | - | - | - | - | - | - | - |
| 2016 TOTALS | 1 | 0 | 1 | 0 | 0.0 | 0 | 0 | 0 | 0 | 0 |
| CAREER | 26 | 54 | 80 | 4 | 0.5 | 3 | 1 | 1 | 2 | 11 |

73 · SHARRIF FLOYD · DT T | TFL SK QH | FF FR | INT PD 0 0.0 0.0 0 0 0 0 0 INACTIVE INACTIVE OPPONENT U A 0 at TN - 9/11 0 vs. GB - 9/18 at CAR - 9/25 vs. NYG - 10/3 INACTIVE INACTIVE vs. HOU 10/9 at PHI - 10/23 at CHI - 10/31 vs. DET - 11/8 at WAS - 11/13 vs. CAR - 11/20 at DET - 11/24 vs. DAL - 12/1 at JAX - 12/11 at JAX - 12/11 vs. IND - 12/18 at GB - 12/24 vs. CHI - 1/1/17 2016 TOTALS 0 0 0 0 0 0 0 0 0 0 CAREER 65 56 121 26 9.5 70 0 6

OPPONENT

at TN - 9/11* vs. GB - 9/18*

at CAR - 9/25* vs. NYG - 10/3*

vs. HOU 10/9

at PHI - 10/23

at CHI - 10/31

vs. DET - 11/8 at WAS - 11/13

vs. CAR - 11/20 at DET - 11/24

vs. DAL - 12/1 at JAX - 12/11

vs. IND - 12/18 at GB - 12/24

vs. CHI - 1/1/17 2016 TOTALS CAREER

υ

9

18 151

A 1

3

3

5 23 1 51 202 11

0 0.0 3 0 0 0

0

0.0

1.0

0.0

0.0

1.0 11 0 5 0 3 0 1

8.5 36

0

| | | 93 · SI | намая | R STEP | HEN | DT | | | | |
|------------------|----|---------|-------|--------|-----|----|----|----|-----|----|
| OPPONENT | U | А | т | TFL | SK | QH | FF | FR | INT | PD |
| at TN - 9/11* | 1 | 0 | 1 | 0 | 0.0 | 0 | 0 | 0 | 0 | 0 |
| vs. GB - 9/18* | 3 | 2 | 5 | 0 | 0.0 | 0 | 0 | 1 | 0 | 0 |
| at CAR - 9/25* | 1 | 4 | 5 | 0 | 0.0 | 5 | 0 | 0 | 0 | 0 |
| vs. NYG - 10/3* | 0 | 1 | 1 | 0 | 0.0 | 0 | 0 | 0 | 0 | 0 |
| vs. HOU 10/9* | 2 | 1 | 3 | 0 | 0.0 | 0 | 0 | 0 | 0 | 0 |
| at PHI - 10/23 | - | - | - | - | - | - | - | - | - | - |
| at CHI - 10/31 | - | - | - | - | - | - | - | - | - | - |
| vs. DET - 11/8 | - | - | - | - | - | - | - | - | - | - |
| at WAS - 11/13 | - | - | - | - | - | - | - | - | - | - |
| vs. CAR - 11/20 | - | - | - | - | - | - | - | - | - | - |
| at DET - 11/24 | - | - | - | - | - | - | - | - | - | - |
| vs. DAL - 12/1 | - | - | - | - | - | - | - | - | - | - |
| at JAX - 12/11 | - | - | - | - | - | - | - | - | - | - |
| vs. IND - 12/18 | - | - | - | - | - | - | - | - | - | - |
| at GB - 12/24 | - | - | - | - | - | - | - | - | - | - |
| vs. CHI - 1/1/17 | - | - | - | - | - | - | - | - | - | - |
| 2016 TOTALS | 7 | 8 | 15 | 0 | 0.0 | 5 | 0 | 1 | 0 | 0 |
| CAREER | 36 | 34 | 70 | 0 | 0.0 | 12 | 0 | 2 | 0 | 0 |

94 · JUSTIN TRATTOU · DE

| J4 JOSTINI KATIOO DE | | | | | | | | | | | |
|----------------------|---|---|---|-----|-----|----|----|----|-----|----|--|
| OPPONENT | U | A | Т | TFL | SK | QH | FF | FR | INT | PD | |
| at TN - 9/11 | 0 | 0 | 0 | 0 | 0.0 | 0 | 0 | 0 | 0 | 0 | |
| vs. GB - 9/18 | 0 | 0 | 0 | 0 | 0.0 | 1 | 0 | 0 | 0 | 0 | |
| at CAR - 9/25 | 0 | 0 | 0 | 0 | 0.0 | 0 | 0 | 0 | 0 | 0 | |
| vs. NYG - 10/3 | 0 | 0 | 0 | 0 | 0.0 | 0 | 0 | 0 | 0 | 0 | |
| vs. HOU 10/9 | 0 | 0 | 0 | 0 | 0.0 | 0 | 0 | 0 | 0 | 0 | |
| at PHI - 10/23 | - | - | - | - | - | - | - | - | - | - | |
| at CHI - 10/31 | - | - | - | - | - | - | - | - | - | - | |
| vs. DET - 11/8 | - | - | - | - | - | - | - | - | - | - | |
| at WAS - 11/13 | - | - | - | - | - | - | - | - | - | - | |
| vs. CAR - 11/20 | - | - | - | - | - | - | - | - | - | - | |
| at DET - 11/24 | - | - | - | - | - | - | - | - | - | - | |
| vs. DAL - 12/1 | - | - | - | - | - | - | - | - | - | - | |
| at JAX - 12/11 | - | - | - | - | - | - | - | - | - | - | |
| vs. IND - 12/18 | - | - | - | - | - | - | - | - | - | - | |
| at GB - 12/24 | - | - | - | - | - | - | - | - | - | - | |
| vs. CHI - 1/1/17 | - | - | - | - | - | - | - | - | - | - | |
| 2016 TOTALS | 0 | 0 | 0 | 0 | 0.0 | 1 | 0 | 0 | 0 | 0 | |
| CAREER | 1 | 3 | 4 | 0 | 0.0 | 4 | 0 | 0 | 2 | 2 | |

GAME-BY-GAME DEFENSIVE STATISTICS



96 · BRIAN ROBISON · DE

| OPPONENT | U | А | т | TFL | SK | QH | FF | FR | INT | PD |
|------------------|-----|-----|-----|-----|------|-----|----|----|-----|----|
| at TN - 9/11* | 1 | 1 | 2 | 1 | 0.0 | 0 | 0 | 0 | 0 | 1 |
| vs. GB - 9/18* | 1 | 1 | 2 | 1 | 1.0 | 1 | 1 | 0 | 0 | 0 |
| at CAR - 9/25* | 2 | 1 | 3 | 1 | 1.0 | 2 | 0 | 0 | 0 | 0 |
| vs. NYG - 10/3* | 0 | 0 | 0 | 0 | 0.0 | 0 | 0 | 0 | 0 | 0 |
| vs. HOU 10/9* | 2 | 1 | 3 | 3 | 2.0 | 8 | 1 | 0 | 0 | 0 |
| at PHI - 10/23 | - | - | - | - | - | - | - | - | - | - |
| at CHI - 10/31 | - | - | - | - | - | - | - | - | - | - |
| vs. DET - 11/8 | - | - | - | - | - | - | - | - | - | - |
| at WAS - 11/13 | - | - | - | - | - | - | - | - | - | - |
| vs. CAR - 11/20 | - | - | - | - | - | - | - | - | - | - |
| at DET - 11/24 | - | - | - | - | - | - | - | - | - | - |
| vs. DAL - 12/1 | - | - | - | - | - | - | - | - | - | - |
| at JAX - 12/11 | - | - | - | - | - | - | - | - | - | - |
| vs. IND - 12/18 | - | - | - | - | - | - | - | - | - | - |
| at GB - 12/24 | - | - | - | - | - | - | - | - | - | - |
| vs. CHI - 1/1/17 | - | - | - | - | - | - | - | - | - | - |
| 2016 TOTALS | 6 | 4 | 10 | 6 | 4.0 | 11 | 2 | 0 | 0 | 1 |
| CAREER | 190 | 106 | 296 | 69 | 52.5 | 254 | 12 | 8 | 0 | 22 |
| | | | | | | | | | | |

| OPPONENT | U | Α | т | TFL | SK | QH | FF | FR | INT | PD |
|------------------|-----|----|-----|------|------|-----|----|----|-----|----|
| at TN - 9/11* | 3 | 0 | 3 | 0.0 | 0.0 | 5 | 0 | 0 | 0 | 0 |
| vs. GB - 9/18* | 2 | 1 | 3 | 2.0 | 1.0 | 5 | 1 | 0 | 0 | 0 |
| at CAR - 9/25* | 3 | 1 | 4 | 3.0 | 3.0 | 9 | 0 | 0 | 0 | 0 |
| vs. NYG - 10/3* | 1 | 0 | 1 | 0.0 | 0.0 | 0 | 0 | 0 | 0 | 0 |
| vs. HOU 10/9* | 0 | 4 | 4 | 0.0 | 0.0 | 11 | 0 | 0 | 0 | 0 |
| at PHI - 10/23 | - | - | - | - | - | - | - | - | - | - |
| at CHI - 10/31 | - | - | - | - | - | - | - | - | - | - |
| vs. DET - 11/8 | - | - | - | - | - | - | - | - | - | - |
| at WAS - 11/13 | - | - | - | - | - | - | - | - | - | - |
| vs. CAR - 11/20 | - | - | - | - | - | - | - | - | - | - |
| at DET - 11/24 | - | - | - | - | - | - | - | - | - | - |
| vs. DAL - 12/1 | - | - | - | - | - | - | - | - | - | - |
| at JAX - 12/11 | - | - | - | - | - | - | - | - | - | - |
| vs. IND - 12/18 | - | - | - | - | - | - | - | - | - | - |
| at GB - 12/24 | - | - | - | - | - | - | - | - | - | - |
| vs. CHI - 1/1/17 | - | - | - | - | - | - | - | - | - | - |
| 2016 TOTALS | 9 | 6 | 15 | 5.0 | 4.0 | 30 | 1 | 0 | 0 | 0 |
| CAREER | 139 | 88 | 227 | 66.0 | 44.0 | 243 | 4 | 3 | 1 | 12 |
| | | | | • | | | | | | |

97 · EVERSON GRIFFEN · DE

98 · LINVAL JOSEPH · DT OPPONENT υ T TFL SK QH FF FR INT A at TN - 9/11* vs. GB - 9/18* at CAR - 9/25* 1.0 vs. NYG - 10/3 vs. HOU 10/9* at PHI - 10/23 at CHI - 10/31 4 0.0 vs. DET - 11/8 at WAS - 11/13 vs. CAR - 11/20 at DET - 11/24 vs. DAL - 12/1 at JAX - 12/11 vs. IND - 12/18 at GB - 12/24 vs. CHI - 1/1/17 2016 TOTALS 15173253.0152341493831315.041 0 0 3 0 4 CAREER 0

99 · DANIELLE HUNTER· DE

| OPPONENT | U | Α | т | TFL | SK | QH | FF | FR | INT | PD |
|------------------|----|----|----|-----|------|----|----|----|-----|----|
| at TN - 9/11 | 3 | 1 | 4 | 1 | 1.0 | 5 | 0 | 1 | 0 | 0 |
| vs. GB - 9/18 | 3 | 1 | 4 | 1 | 1.0 | 2 | 1 | 0 | 0 | 0 |
| at CAR - 9/25 | 1 | 4 | 5 | 1 | 1.0 | 4 | 0 | 0 | 0 | 0 |
| vs. NYG - 10/3 | 2 | 0 | 2 | 0 | 0.0 | 0 | 0 | 0 | 0 | 0 |
| vs. HOU 10/9 | 1 | 2 | 3 | 1 | 1.0 | 7 | 0 | 0 | 0 | 1 |
| at PHI - 10/23 | - | - | - | - | - | - | - | - | - | - |
| at CHI - 10/31 | - | - | - | - | - | - | - | - | - | - |
| vs. DET - 11/8 | - | - | - | - | - | - | - | - | - | - |
| at WAS - 11/13 | - | - | - | - | - | - | - | - | - | - |
| vs. CAR - 11/20 | - | - | - | - | - | - | - | - | - | - |
| at DET - 11/24 | - | - | - | - | - | - | - | - | - | - |
| vs. DAL - 12/1 | - | - | - | - | - | - | - | - | - | - |
| at JAX - 12/11 | - | - | - | - | - | - | - | - | - | - |
| vs. IND - 12/18 | - | - | - | - | - | - | - | - | - | - |
| at GB - 12/24 | - | - | - | - | - | - | - | - | - | - |
| vs. CHI - 1/1/17 | - | - | - | - | - | - | - | - | - | - |
| 2016 TOTALS | 10 | 8 | 18 | 4 | 4.0 | 18 | 1 | 1 | 0 | 1 |
| CAREER | 34 | 18 | 52 | 14 | 10.0 | 43 | 2 | 1 | 0 | 2 |
| | | | | | | | | | | |



Minnesota Vikings DE Brian Robison has been an explosive player off of the edge. Through the the first five games of the 2016 season, Robison has recorded 10 combined tackles, 4.0 sacks, 6 tackles for loss and 1 forced fumble.

Robison found himself in Houston's backfield multiple times, delivering big plays in a game that improved the Vikings record to 5-0. Vikings coaches credited him with 3 combined tackles, 2.0 sacks, 8 quarterback hurries and 1 forced fumble against the Houston Texans.

GAME-BY-GAME SPECIAL TEAMS STATISTICS



18 · JEFF LOCKE · P

| | | , | LOCI | | | | |
|------------------|---|---|------|---|----|----|----|
| OPPONENT | | U | А | Т | FF | FR | BK |
| at TN - 9/11 | | 0 | 0 | 0 | 0 | 0 | 0 |
| vs. GB - 9/18 | | 0 | 0 | 0 | 0 | 0 | 0 |
| at CAR - 9/25 | | 0 | 0 | 0 | 0 | 0 | 0 |
| vs. NYG - 10/3 | _ | 0 | 0 | 0 | 0 | 0 | 0 |
| vs. HOU 10/9 | | 0 | 0 | 0 | 0 | 0 | 0 |
| at PHI - 10/23 | _ | - | - | - | - | - | - |
| at CHI - 10/31 | | - | - | - | - | - | - |
| vs. DET - 11/8 | | - | - | - | - | - | - |
| at WAS - 11/13 | | - | - | - | - | - | - |
| vs. CAR - 11/20 | | - | - | - | - | - | - |
| at DET - 11/24 | | - | - | - | - | - | - |
| vs. DAL - 12/1 | - | - | - | - | - | - | - |
| at JAX - 12/11 | _ | - | - | - | - | - | - |
| vs. IND - 12/18 | | - | - | - | - | - | - |
| at GB - 12/24 | | - | - | - | - | - | - |
| vs. CHI - 1/1/17 | | - | - | - | - | - | - |
| 2016 TOTALS | | 0 | 0 | 0 | 0 | 0 | 0 |
| | | | | | | | |

21 · IFRICK McKINNON · RB

| 21.1 | 21 · JERICK MCKINNON · RD | | | | | | | | | |
|------------------|---------------------------|---|---|----|----|----|--|--|--|--|
| OPPONENT | U | А | Т | FF | FR | BK | | | | |
| at TN - 9/11 | 1 | 1 | 2 | 0 | 0 | 0 | | | | |
| vs. GB - 9/18 | 0 | 0 | 0 | 0 | 0 | 0 | | | | |
| at CAR - 9/25 | 0 | 0 | 0 | 0 | 0 | 0 | | | | |
| vs. NYG - 10/3* | 0 | 0 | 0 | 0 | 0 | 0 | | | | |
| vs. HOU 10/9* | 0 | 0 | 0 | 0 | 0 | 0 | | | | |
| at PHI - 10/23 | - | - | - | - | - | - | | | | |
| at CHI - 10/31 | - | - | - | - | - | - | | | | |
| vs. DET - 11/8 | - | - | - | - | - | - | | | | |
| at WAS - 11/13 | - | - | - | - | - | - | | | | |
| vs. CAR - 11/20 | - | - | - | - | - | - | | | | |
| at DET - 11/24 | - | - | - | - | - | - | | | | |
| vs. DAL - 12/1 | - | - | - | - | - | - | | | | |
| at JAX - 12/11 | - | - | - | - | - | - | | | | |
| vs. IND - 12/18 | - | - | - | - | - | - | | | | |
| at GB - 12/24 | - | - | - | - | - | - | | | | |
| vs. CHI - 1/1/17 | - | - | - | - | - | - | | | | |
| 2016 TOTALS | 1 | 1 | 2 | 0 | 0 | 0 | | | | |

34 · ANDREW SENDEJO · S

| OPPONENT | U | Α | Т | FF | FR | ΒK |
|------------------|---|---|---|----|----|----|
| at TN - 9/11* | 1 | 1 | 2 | 0 | 0 | 0 |
| vs. GB - 9/18* | 0 | 0 | 0 | 0 | 0 | 0 |
| at CAR - 9/25* | 0 | 0 | 0 | 0 | 0 | 0 |
| vs. NYG - 10/3* | 0 | 0 | 0 | 0 | 0 | 0 |
| vs. HOU 10/9* | 1 | 1 | 2 | 0 | 0 | 0 |
| at PHI - 10/23 | - | - | - | - | - | - |
| at CHI - 10/31 | - | - | - | - | - | - |
| vs. DET - 11/8 | - | - | - | - | - | - |
| at WAS - 11/13 | - | - | - | - | - | - |
| vs. CAR - 11/20 | - | - | - | - | - | - |
| at DET - 11/24 | - | - | - | - | - | - |
| vs. DAL - 12/1 | - | - | - | - | - | - |
| at JAX - 12/11 | - | - | - | - | - | - |
| vs. IND - 12/18 | - | - | - | - | - | - |
| at GB - 12/24 | - | - | - | - | - | - |
| vs. CHI - 1/1/17 | - | - | - | - | - | - |
| 2016 TOTALS | 2 | 2 | 4 | 0 | 0 | 0 |

| 41 · ANTHONY HARRIS · S | | | | | | | | | |
|-------------------------|---|---|---|----|----|----|--|--|--|
| OPPONENT | U | Α | Т | FF | FR | BK | | | |
| at TN - 9/11 | 0 | 1 | 1 | 0 | 0 | 0 | | | |
| vs. GB - 9/18 | 1 | 0 | 1 | 0 | 0 | 0 | | | |
| at CAR - 9/25 | 2 | 0 | 2 | 0 | 0 | 0 | | | |
| vs. NYG - 10/3 | 0 | 0 | 0 | 0 | 0 | 0 | | | |
| vs. HOU 10/9 | 1 | 0 | 1 | 0 | 0 | 0 | | | |
| at PHI - 10/23 | - | - | - | - | - | - | | | |
| at CHI - 10/31 | - | - | - | - | - | - | | | |
| vs. DET - 11/8 | - | - | - | - | - | - | | | |
| at WAS - 11/13 | - | - | - | - | - | - | | | |
| vs. CAR - 11/20 | - | - | - | - | - | - | | | |
| at DET - 11/24 | - | - | - | - | - | - | | | |
| vs. DAL - 12/1 | - | - | - | - | - | - | | | |
| at JAX - 12/11 | - | - | - | - | - | - | | | |
| vs. IND - 12/18 | - | - | - | - | - | - | | | |
| at GB - 12/24 | - | - | - | - | - | - | | | |
| vs. CHI - 1/1/17 | - | - | - | - | - | - | | | |
| 2016 TOTALS | 4 | 1 | 5 | 0 | 0 | 0 | | | |

OPPONENT U A T FF FR BK at TN - 9/11 0 0 0 2 2 0 vs. GB - 9/18* 0____ 0 0 0 0 0 at CAR - 9/25 0 1 0 1 0 0 vs. NYG - 10/3 Π 0 0 0 0 0 vs. HOU 10/9* 0 0 0 0 0 0 at PHI - 10/23 at CHI - 10/31 vs. DET - 11/8 at WAS - 11/13 vs. CAR - 11/20 at DET - 11/24 -vs. DAL - 12/1 at JAX - 12/11 vs. IND - 12/18 at GB - 12/24 vs. CHI - 1/1/17

3 0 3 0 0 0

2016 TOTALS

19 · ADAM THIELEN · WR

| 26 · TRAE WAYNES · CB | | | | | | | | |
|-----------------------|---|---|---|----|----|----|--|--|
| OPPONENT | U | A | Т | FF | FR | BK | | |
| at TN - 9/11* | 0 | 0 | 0 | 0 | 0 | 0 | | |
| vs. GB - 9/18* | 0 | 0 | 0 | 0 | 0 | 0 | | |
| at CAR - 9/25 | 0 | 0 | 0 | 0 | 0 | 0 | | |
| vs. NYG - 10/3 | 0 | 0 | 0 | 0 | 0 | 0 | | |
| vs. HOU 10/9 | 1 | 0 | 1 | 0 | 0 | 0 | | |
| at PHI - 10/23 | - | - | - | - | - | - | | |
| at CHI - 10/31 | - | - | - | - | - | - | | |
| vs. DET - 11/8 | - | - | - | - | - | - | | |
| at WAS - 11/13 | - | - | - | - | - | - | | |
| vs. CAR - 11/20 | - | - | - | - | - | - | | |
| at DET - 11/24 | - | - | - | - | - | - | | |
| vs. DAL - 12/1 | - | - | - | - | - | - | | |
| at JAX - 12/11 | - | - | - | - | - | - | | |
| vs. IND - 12/18 | - | - | - | - | - | - | | |
| at GB - 12/24 | - | - | - | - | - | - | | |
| vs. CHI - 1/1/17 | - | - | - | - | - | - | | |
| 2016 TOTALS | 1 | 0 | 1 | 0 | 0 | 0 | | |

DE MARCUS SUERELS - CR

| 35 · M/ | ARCUS | SHE | RELS | • CB | | |
|------------------|-------|-----|------|------|----|----|
| OPPONENT | U | Α | Т | FF | FR | BK |
| at TN - 9/11 | 1 | 0 | 1 | 0 | 0 | 0 |
| vs. GB - 9/18 | 0 | 0 | 0 | 0 | 0 | 0 |
| at CAR - 9/25 | 0 | 0 | 0 | 0 | 0 | 0 |
| vs. NYG - 10/3 | 1 | 0 | 1 | 0 | 1 | 0 |
| vs. HOU 10/9 | 0 | 1 | 1 | 0 | 0 | 0 |
| at PHI - 10/23 | - | - | - | - | - | - |
| at CHI - 10/31 | - | - | - | - | - | - |
| vs. DET - 11/8 | - | - | - | - | - | - |
| at WAS - 11/13 | - | - | - | - | - | - |
| vs. CAR - 11/20 | - | - | - | - | - | - |
| at DET - 11/24 | - | - | - | - | - | - |
| vs. DAL - 12/1 | - | - | - | - | - | - |
| at JAX - 12/11 | - | - | - | - | - | - |
| vs. IND - 12/18 | - | - | - | - | - | - |
| at GB - 12/24 | - | - | - | - | - | - |
| vs. CHI - 1/1/17 | - | - | - | - | - | - |
| 2016 TOTALS | 2 | 1 | 3 | 0 | 1 | 0 |
| | | | | | | |

44 · MATT ASIATA · RB

| 44 · | MAII | ASIA | IA·H | В | | |
|------------------|------|------|------|----|----|----|
| OPPONENT | U | Α | Т | FF | FR | BK |
| at TN - 9/11 | 0 | 0 | 0 | 0 | 0 | 0 |
| vs. GB - 9/18 | 0 | 0 | 0 | 0 | 0 | 0 |
| at CAR - 9/25* | 0 | 0 | 0 | 0 | 0 | 0 |
| vs. NYG - 10/3 | 0 | 0 | 0 | 0 | 0 | 0 |
| vs. HOU 10/9 | 0 | 0 | 0 | 0 | 0 | 0 |
| at PHI - 10/23 | - | - | - | - | - | - |
| at CHI - 10/31 | - | - | - | - | - | - |
| vs. DET - 11/8 | - | - | - | - | - | - |
| at WAS - 11/13 | - | - | - | - | - | - |
| vs. CAR - 11/20 | - | - | - | - | - | - |
| at DET - 11/24 | - | - | - | - | - | - |
| vs. DAL - 12/1 | - | - | - | - | - | - |
| at JAX - 12/11 | - | - | - | - | - | - |
| vs. IND - 12/18 | - | - | - | - | - | - |
| at GB - 12/24 | - | - | - | - | - | - |
| vs. CHI - 1/1/17 | - | - | - | - | - | - |
| 2016 TOTALS | 0 | 0 | 0 | 0 | 0 | 0 |
| | | | | | | |

20 · MACKENSIE ALEXANDER · CB

| OPPONENT | U | А | Т | FF | FR | BK |
|------------------|---|---|---|----|----|----|
| at TN - 9/11 | 0 | 1 | 1 | 0 | 0 | 0 |
| vs. GB - 9/18 | 0 | 0 | 0 | 0 | 0 | 0 |
| at CAR - 9/25 | 0 | 0 | 0 | 0 | 0 | 0 |
| vs. NYG - 10/3 | 0 | 0 | 0 | 0 | 0 | 0 |
| vs. HOU 10/9 | 0 | 0 | 0 | 0 | 0 | 0 |
| at PHI - 10/23 | - | - | - | - | - | - |
| at CHI - 10/31 | - | - | - | - | - | - |
| vs. DET - 11/8 | - | - | - | - | - | - |
| at WAS - 11/13 | - | - | - | - | - | - |
| vs. CAR - 11/20 | - | - | - | - | - | - |
| at DET - 11/24 | - | - | - | - | - | - |
| vs. DAL - 12/1 | - | - | - | - | - | - |
| at JAX - 12/11 | - | - | - | - | - | - |
| vs. IND - 12/18 | - | - | - | - | - | - |
| at GB - 12/24 | - | - | - | - | - | - |
| vs. CHI - 1/1/17 | - | - | - | - | - | - |
| 2016 TOTALS | 0 | 1 | 1 | 0 | 0 | 0 |

27 · IAVRON KEARSE · S

| 2/ - | JAIRU | NIKEP | IRJE - | | | | |
|------------------|-------|-------|--------|----|----|----|--|
| OPPONENT | U | Α | Т | FF | FR | BK | |
| at TN - 9/11 | 1 | 0 | 1 | 0 | 0 | 0 | |
| vs. GB - 9/18 | 0 | 0 | 0 | 0 | 0 | 0 | |
| at CAR - 9/25 | 0 | 0 | 0 | 0 | 0 | 0 | |
| vs. NYG - 10/3 | 0 | 0 | 0 | 0 | 0 | 0 | |
| vs. HOU 10/9 | 0 | 1 | 1 | 0 | 0 | 0 | |
| at PHI - 10/23 | - | - | - | - | - | - | |
| at CHI - 10/31 | - | - | - | - | - | - | |
| vs. DET - 11/8 | - | - | - | - | - | - | |
| at WAS - 11/13 | - | - | - | - | - | - | |
| vs. CAR - 11/20 | - | - | - | - | - | - | |
| at DET - 11/24 | - | - | - | - | - | - | |
| vs. DAL - 12/1 | - | - | - | - | - | - | |
| at JAX - 12/11 | - | - | - | - | - | - | |
| vs. IND - 12/18 | - | - | - | - | - | - | |
| at GB - 12/24 | - | - | - | - | - | - | |
| vs. CHI - 1/1/17 | - | - | - | - | - | - | |
| 2016 TOTALS | 1 | 1 | 2 | 0 | 0 | 0 | |
| | | | | | | | |

AD . VENTOELL BOOTHEDS . LB

| 40 · KEI | VIREL | L BRU | IHER | 2 · LB | | | |
|------------------|----------|-------|------|--------|----|----|--|
| OPPONENT | U | Α | Т | FF | FR | BK | |
| at TN - 9/11 | | | INAC | TIVE | | | |
| vs. GB - 9/18 | | | | TIVE | | | |
| at CAR - 9/25 | | | | TIVE | | | |
| vs. NYG - 10/3 | INACTIVE | | | | | | |
| vs. HOU 10/9 | INACTIVE | | | | | | |
| at PHI - 10/23 | - | - | - | - | - | - | |
| at CHI - 10/31 | - | - | - | - | - | - | |
| vs. DET - 11/8 | - | - | - | - | - | - | |
| at WAS - 11/13 | - | - | - | - | - | - | |
| vs. CAR - 11/20 | - | - | - | - | - | - | |
| at DET - 11/24 | - | - | - | - | - | - | |
| vs. DAL - 12/1 | - | - | - | - | - | - | |
| at JAX - 12/11 | - | - | - | - | - | - | |
| vs. IND - 12/18 | - | - | - | - | - | - | |
| at GB - 12/24 | - | - | - | - | - | - | |
| vs. CHI - 1/1/17 | - | - | - | - | - | - | |
| 2016 TOTALS | 0 | 0 | 0 | 0 | 0 | 0 | |

47 · KEVIN McDERMOTT · LS

| OPPONENT | U | Α | Т | FF | FR | BK |
|------------------|---|---|---|----|----|----|
| at TN - 9/11 | 0 | 0 | 0 | 0 | 0 | 0 |
| vs. GB - 9/18 | 0 | 0 | 0 | 0 | 0 | 0 |
| at CAR - 9/25 | 0 | 0 | 0 | 0 | 0 | 0 |
| vs. NYG - 10/3 | 0 | 0 | 0 | 0 | 0 | 0 |
| vs. HOU 10/9 | 0 | 0 | 0 | 0 | 0 | 0 |
| at PHI - 10/23 | - | - | - | - | - | - |
| at CHI - 10/31 | - | - | - | - | - | - |
| vs. DET - 11/8 | - | - | - | - | - | - |
| at WAS - 11/13 | - | - | - | - | - | - |
| vs. CAR - 11/20 | - | - | - | - | - | - |
| at DET - 11/24 | - | - | - | - | - | - |
| vs. DAL - 12/1 | - | - | - | - | - | - |
| at JAX - 12/11 | - | - | - | - | - | - |
| vs. IND - 12/18 | - | - | - | - | - | - |
| at GB - 12/24 | - | - | - | - | - | - |
| vs. CHI - 1/1/17 | - | - | - | - | - | - |
| 2016 TOTALS | 0 | 0 | 0 | 0 | 0 | 0 |

GAME-BY-GAME SPECIAL TEAMS STATISTICS



0 0

0

48 · ZACH LINE · FB

| | 40 | · ZAC | | E . LD | | | | |
|------------------|----|-------|---|--------|----|----|----|--|
| OPPONENT | | U | А | Т | FF | FR | BK | |
| at TN - 9/11* | | 0 | 0 | 0 | 0 | 0 | 0 | |
| vs. GB - 9/18 | | 1 | 0 | 1 | 0 | 0 | 0 | |
| at CAR - 9/25 | | 0 | 0 | 0 | 0 | 0 | 0 | |
| vs. NYG - 10/3* | | 0 | 0 | 0 | 0 | 0 | 0 | |
| vs. HOU 10/9 | | 0 | 0 | 0 | 0 | 0 | 0 | |
| at PHI - 10/23 | | - | - | - | - | - | - | |
| at CHI - 10/31 | | - | - | - | - | - | - | |
| vs. DET - 11/8 | | - | - | - | - | - | - | |
| at WAS - 11/13 | | - | - | - | - | - | - | |
| vs. CAR - 11/20 | | - | - | - | - | - | - | |
| at DET - 11/24 | | - | - | - | - | - | - | |
| vs. DAL - 12/1 | | - | - | - | - | - | - | |
| at JAX - 12/11 | | - | - | - | - | - | - | |
| vs. IND - 12/18 | | - | - | - | - | - | - | |
| at GB - 12/24 | | - | - | - | - | - | - | |
| vs. CHI - 1/1/17 | | - | - | - | - | - | - | |
| 2016 TOTALS | | 1 | 0 | 1 | 0 | 0 | 0 | |

| 57 · AUDIE COLE· LB | | | | | | | | | |
|---------------------|--|---|---|---|----|----|----|--|--|
| OPPONENT | | U | Α | Т | FF | FR | BK | | |
| at TN - 9/11 | | 0 | 0 | 0 | 0 | 0 | 0 | | |
| vs. GB - 9/18 | | 0 | 1 | 1 | 0 | 0 | 0 | | |
| at CAR - 9/25 | | 0 | 0 | 0 | 0 | 0 | 0 | | |
| vs. NYG - 10/3 | | 1 | 0 | 1 | 0 | 0 | 0 | | |
| vs. HOU 10/9 | | 1 | 0 | 1 | 0 | 0 | 0 | | |
| at PHI - 10/23 | | - | - | - | - | - | - | | |
| at CHI - 10/31 | | - | - | - | - | - | - | | |
| vs. DET - 11/8 | | - | - | - | - | - | - | | |
| at WAS - 11/13 | | - | - | - | - | - | - | | |
| vs. CAR - 11/20 | | - | - | - | - | - | - | | |
| at DET - 11/24 | | - | - | - | - | - | - | | |
| vs. DAL - 12/1 | | - | - | - | - | - | - | | |
| at JAX - 12/11 | | - | - | - | - | - | - | | |
| vs. IND - 12/18 | | - | - | - | - | - | - | | |
| at GB - 12/24 | | - | - | - | - | - | - | | |
| vs. CHI - 1/1/17 | | - | - | - | - | - | - | | |
| 2016 TOTALS | | 2 | 1 | 3 | 0 | 0 | 0 | | |

| 84 · CORDARRELLE PATTERSON · WR | | | | | | | | | | | |
|---------------------------------|---|---|---|----|----|----|--|--|--|--|--|
| OPPONENT | U | Α | Т | FF | FR | BK | | | | | |
| at TN - 9/11 | 0 | 0 | 0 | 0 | 0 | 0 | | | | | |
| vs. GB - 9/18 | 0 | 0 | 0 | 0 | 0 | 0 | | | | | |
| at CAR - 9/25* | 1 | 0 | 1 | 0 | 0 | 0 | | | | | |
| vs. NYG - 10/3 | 0 | 0 | 0 | 0 | 0 | 0 | | | | | |
| vs. HOU 10/9* | 1 | 0 | 1 | 0 | 0 | 0 | | | | | |
| at PHI - 10/23 | - | - | - | - | - | - | | | | | |
| at CHI - 10/31 | - | - | - | - | - | - | | | | | |
| vs. DET - 11/8 | - | - | - | - | - | - | | | | | |
| at WAS - 11/13 | - | - | - | - | - | - | | | | | |
| vs. CAR - 11/20 | - | - | - | - | - | - | | | | | |
| at DET - 11/24 | - | - | - | - | - | - | | | | | |
| vs. DAL - 12/1 | - | - | - | - | - | - | | | | | |
| at JAX - 12/11 | - | - | - | - | - | - | | | | | |
| vs. IND - 12/18 | - | - | - | - | - | - | | | | | |
| at GB - 12/24 | - | - | - | - | - | - | | | | | |
| vs. CHI - 1/1/17 | - | - | - | - | - | - | | | | | |
| 2016 TOTALS | 2 | 0 | 2 | 0 | 0 | 0 | | | | | |

| 94 · JUSTIN TRATTOU · DE | | | | | | | | | | | |
|--------------------------|---|---|---|----|----|----|--|--|--|--|--|
| OPPONENT | U | Α | Т | FF | FR | BK | | | | | |
| at TN - 9/11 | 0 | 0 | 0 | 0 | 0 | 0 | | | | | |
| vs. GB - 9/18 | 0 | 0 | 0 | 0 | 0 | 0 | | | | | |
| at CAR - 9/25 | 0 | 0 | 0 | 0 | 0 | 0 | | | | | |
| vs. NYG - 10/3 | 1 | 0 | 1 | 0 | 0 | 0 | | | | | |
| vs. HOU 10/9 | 0 | 1 | 1 | 0 | 0 | 0 | | | | | |
| at PHI - 10/23 | - | - | - | - | - | - | | | | | |
| at CHI - 10/31 | - | - | - | - | - | - | | | | | |
| vs. DET - 11/8 | - | - | - | - | - | - | | | | | |
| at WAS - 11/13 | - | - | - | - | - | - | | | | | |
| vs. CAR - 11/20 | - | - | - | - | - | - | | | | | |
| at DET - 11/24 | - | - | - | - | - | - | | | | | |
| vs. DAL - 12/1 | - | - | - | - | - | - | | | | | |
| at JAX - 12/11 | - | - | - | - | - | - | | | | | |
| vs. IND - 12/18 | - | - | - | - | - | - | | | | | |
| at GB - 12/24 | - | - | - | - | - | - | | | | | |
| vs. CHI - 1/1/17 | - | - | - | - | - | - | | | | | |
| 2016 TOTALS | 1 | 1 | 2 | 0 | 0 | 0 | | | | | |

| 51 · EDMOND ROBINSON · LB | | | | | | | | | | | |
|---------------------------|---|---|------|------|----|----|--|--|--|--|--|
| OPPONENT | U | А | Т | FF | FR | BK | | | | | |
| at TN - 9/11 | - | | INAC | TIVE | | | | | | | |
| vs. GB - 9/18 | - | | INAC | TIVE | | | | | | | |
| at CAR - 9/25 | 0 | 1 | 1 | 0 | 0 | 0 | | | | | |
| vs. NYG - 10/3 | 0 | 0 | 0 | 0 | 0 | 0 | | | | | |
| vs. HOU 10/9 | 0 | 0 | 0 | 0 | 0 | 0 | | | | | |
| at PHI - 10/23 | - | - | - | - | - | - | | | | | |
| at CHI - 10/31 | - | - | - | - | - | - | | | | | |
| vs. DET - 11/8 | - | - | - | - | - | - | | | | | |
| at WAS - 11/13 | - | - | - | - | - | - | | | | | |
| vs. CAR - 11/20 | - | - | - | - | - | - | | | | | |
| at DET - 11/24 | - | - | - | - | - | - | | | | | |
| vs. DAL - 12/1 | - | - | - | - | - | - | | | | | |
| at JAX - 12/11 | - | - | - | - | - | - | | | | | |
| vs. IND - 12/18 | - | - | - | - | - | - | | | | | |
| at GB - 12/24 | - | - | - | - | - | - | | | | | |
| vs. CHI - 1/1/17 | - | - | - | - | - | - | | | | | |
| 2016 TOTALS | 0 | 1 | 1 | 0 | 0 | 0 | | | | | |

59 · EMMANUEL LAMUR · LB OPPONENT U FF FR BK А Т at TN - 9/11 0 0 0 0 1 1 vs. GB - 9/18 Π 0 Π 1 1 Π at CAR - 9/25 vs. NYG - 10/3 0 0 Π Π 0 0 0 0 Π 0 0 0 vs. HOU 10/9 1 3 4 0 0 0 at PHI - 10/23 at CHI - 10/31 vs. DET - 11/8 at WAS - 11/13 vs. CAR - 11/20 at DET - 11/24 vs. DAL - 12/1 at JAX - 12/11 vs. IND - 12/18 at GB - 12/24 vs. CHI - 1/1/17 2016 TOTALS 5 6 0 0 0 1

85 · RHETT ELLISON · TE

| •• • | | | | | | |
|------------------|---|---|-----|------|----|----|
| OPPONENT | U | Α | Т | FF | FR | ΒK |
| at TN - 9/11 | 0 | 0 | 0 | 0 | 0 | 0 |
| vs. GB - 9/18 | 0 | 0 | 0 | 0 | 0 | 0 |
| at CAR - 9/25* | 0 | 0 | 0 | 0 | 0 | 0 |
| vs. NYG - 10/3* | 0 | 0 | 0 | 0 | 0 | 0 |
| vs. HOU 10/9 | | | INA | TIVE | | |
| at PHI - 10/23 | - | - | - | - | - | - |
| at CHI - 10/31 | - | - | - | - | - | - |
| vs. DET - 11/8 | - | - | - | - | - | - |
| at WAS - 11/13 | - | - | - | - | - | - |
| vs. CAR - 11/20 | - | - | - | - | - | - |
| at DET - 11/24 | - | - | - | - | - | - |
| vs. DAL - 12/1 | - | - | - | - | - | - |
| at JAX - 12/11 | - | - | - | - | - | - |
| vs. IND - 12/18 | - | - | - | - | - | - |
| at GB - 12/24 | - | - | - | - | - | - |
| vs. CHI - 1/1/17 | - | - | - | - | - | - |
| 2016 TOTALS | 0 | 0 | 0 | 0 | 0 | 0 |
| | | | | | | |

99 · DANIELLE HUNTER · DE

| 55 · DANIELLE HONTER · DE | | | | | | | | | | | |
|---------------------------|---|---|---|----|----|----|--|--|--|--|--|
| OPPONENT | U | Α | Т | FF | FR | ΒK | | | | | |
| at TN - 9/11 | 0 | 1 | 1 | 0 | 0 | 0 | | | | | |
| vs. GB - 9/18 | 0 | 0 | 0 | 0 | 0 | 0 | | | | | |
| at CAR - 9/25 | 0 | 0 | 0 | 0 | 0 | 0 | | | | | |
| vs. NYG - 10/3 | 0 | 0 | 0 | 0 | 0 | 0 | | | | | |
| vs. HOU 10/9 | 0 | 0 | 0 | 0 | 0 | 0 | | | | | |
| at PHI - 10/23 | - | - | - | - | - | - | | | | | |
| at CHI - 10/31 | - | - | - | - | - | - | | | | | |
| vs. DET - 11/8 | - | - | - | - | - | - | | | | | |
| at WAS - 11/13 | - | - | - | - | - | - | | | | | |
| vs. CAR - 11/20 | - | - | - | - | - | - | | | | | |
| at DET - 11/24 | - | - | - | - | - | - | | | | | |
| vs. DAL - 12/1 | - | - | - | - | - | - | | | | | |
| at JAX - 12/11 | - | - | - | - | - | - | | | | | |
| vs. IND - 12/18 | - | - | - | - | - | - | | | | | |
| at GB - 12/24 | - | - | - | - | - | - | | | | | |
| vs. CHI - 1/1/17 | - | - | - | - | - | - | | | | | |
| 2016 TOTALS | 0 | 1 | 1 | 0 | 0 | 0 | | | | | |

vs. CHI - 1/1/17 2016 TOTALS 0 0 0 0

54 · ERIC KENDRICKS · LB

0

0 0 0 0

U А т FF FR ΒK

0 0 0 0 0 0

0

0 0 0 0 0

0 0 0 0 0 0

0 0 0 0 0 0

OPPONENT

at TN - 9/11*

vs. GB - 9/18*

at CAR - 9/25

vs. NYG - 10/3*

vs. HOU 10/9*

at PHI - 10/23 at CHI - 10/31 vs. DET - 11/8 at WAS - 11/13 vs. CAR - 11/20 at DET - 11/24 vs. DAL - 12/1 at JAX - 12/11 vs. IND - 12/18 at GB - 12/24

| 83 · MyCOLE PRUITT · TE | | | | | | | | | | |
|-------------------------|---|---|------|------|----|----|--|--|--|--|
| OPPONENT | U | Α | Т | FF | FR | BK | | | | |
| at TN - 9/11 | | | | TIVE | | | | | | |
| vs. GB - 9/18 | | | | TIVE | | | | | | |
| at CAR - 9/25 | | | INAC | TIVE | | | | | | |
| vs. NYG - 10/3 | 0 | 0 | 0 | 0 | 0 | 0 | | | | |
| vs. HOU 10/9 | 0 | 0 | 0 | 0 | 0 | 0 | | | | |
| at PHI - 10/23 | - | - | - | - | - | - | | | | |
| at CHI - 10/31 | - | - | - | - | - | - | | | | |
| vs. DET - 11/8 | - | - | - | - | - | - | | | | |
| at WAS - 11/13 | - | - | - | - | - | - | | | | |
| vs. CAR - 11/20 | - | - | - | - | - | - | | | | |
| at DET - 11/24 | - | - | - | - | - | - | | | | |
| vs. DAL - 12/1 | - | - | - | - | - | - | | | | |
| at JAX - 12/11 | - | - | - | - | - | - | | | | |
| vs. IND - 12/18 | - | - | - | - | - | - | | | | |
| at GB - 12/24 | - | - | - | - | - | - | | | | |
| vs. CHI - 1/1/17 | - | - | - | - | - | - | | | | |
| 2016 TOTALS | 0 | 0 | 0 | 0 | 0 | 0 | | | | |
| | | | | | | | | | | |

89 · DAVID MORGAN · TE OPPONENT FF FR ΒK U А Т at TN - 9/11 Π Π Π Π Π Π vs. GB - 9/18 0 0 0 0 0 0 at CAR - 9/25 0 0 Π Π 0 0 INACTIVE vs. NYG - 10/3 vs. HOU 10/9 INACTIVE at PHI - 10/23 at CHI - 10/31 vs. DET - 11/8 at WAS - 11/13 vs. CAR - 11/20 at DET - 11/24 vs. DAL - 12/1 at JAX - 12/11 vs. IND - 12/18 at GB - 12/24 vs. CHI - 1/1/17 2016 TOTALS 0 0 0 0 0 0

THE LAST TIME...(playoff games in italics)



| | | P · |
|--|--|--|
| BY THE VIKINGS | CATEGORY | BY AN OPPONENT |
| 403 yards, at Oakland, 11/15/15 475 yards, at New Orleans, 1/24/10 | 400 Yards Total Offense | 433 yards, vs. Seattle, 12/6/15 518 yards, at N.Y. Giants, 1/14/01 |
| 558 yards, vs. Atlanta, 9/28/14 Has never happened | 500 Yards Total Offense | 512 yards, at Miami, 12/21/14 518 yards, at N.Y. Giants, 1/14/01 |
| Teddy Bridgewater, 335 yards, at Arizona, 12/10/15 Brett Favre, 310 yards, at New Orleans, 1/24/10 | 300 Yards Passing In A Game By A Player | Carson Palmer, 310 yards, at Arizona, 12/10/15 Donovan McNabb, 300 yards, vs. Philadelphia, 1/4/08 |
| Brett Favre, 446 yards, vs. Arizona, 11/7/10 Jeff George, 424 yards, at St. Louis, 1/16/00 | 400 Yards Passing In A Game By A Player | Nick Foles, 428 yards, vs. Philadelphia, 12/15/13 Has never happened |
| Teddy Bridgewater, vs. Chicago, 12/20/15 Brett Favre, vs Dallas, 1/17/10 | 4 TD Passes In A Game By A Player | Ryan Tannehill, at Miami, 12/21/14 Kerry Collins (5), at N.Y. Giants, 1/14/01 |
| Adrian Peterson, 104 yards, vs N.Y. Giants, 12/27/15 Adrian Peterson, 122 yards, at New Orleans, 1/24/10 | 100 Yards Rushing In A Game By A Player | Thomas Rawls, 101 yards, vs. Seattle, 12/6/15 Terry Kirby, 120 yards, at San Francisco, 1/3/98 |
| Adrian Peterson, 203 yards, at Oakland, 11/15/15 Has never happened | 200 Yards Rushing In A Game By A Player | Walter Payton, 275 yards, at Chicago, 11/20/77 Has never happened |
| Matt Asiata, vs. Washington, 11/2/14 Adrian Peterson, at New Orleans, 1/24/10 | 3 TDs Rushing In A Game By A Player | Steven Jackson, vs. St. Louis, 12/31/06 Has never happened |
| Adam Thielen, 127 yards, vs. Houston, 10/9/16 Bernard Berrian, 102 yards, at New Orleans, 1/24/10 | 100 Yards Receiving In A Game By A Player | James Jones, 102 yards, at Green Bay, 1/3/16 lke Hilliard, 155 yards, at N.Y. Giants, 1/14/01 |
| Sidney Rice, 201 yards, vs. Baltimore, 10/18/09 Anthony Carter, 227 yards, at S.F., 1/9/88 | 200 Yards Receiving In A Game By A Player | Alshon Jeffery, 249 yards, vs. Chicago, 12/1/13 Has never happened |
| Marcus Robinson (15, 15, 2), vs. Cleveland, 11/27/05 Sidney Rice, (47, 16, 45), vs. Dallas, 1/17/10 | 3 TD Catches In A Game By A Player | Jordan Cameron (19,11,7), vs. Cleveland, 9/22/13 Has never happened |
| Matt Asiata, vs. Washington, 11/2/14 (3 rushing) Adrian Peterson, at New Orleans, 1/24/10 (3 rushing) | 3 TD In A Game By A Player | Marshawn Lynch, at Seattle 11/17/13 (2 rushing, 1 receiving) Mario Bates, vs. Arizona, 1/10/99 (3 rushing) |
| Ahmad Rashad, vs. San Francisco, 9/2/79 (4 receiving) Has never happened | 4 TD In A Game By A Player | Steven Jackson, vs. St. Louis 12/31/06 (3 rushing, 1 receiving) Has never happened |
| Darren Sharper, at N.Y. Giants, 11/13/05 Has never happened | 3 INTs In A Game By A Player | Deltha O'Neal, at Cincinnati, 9/18/05 Has never happened |
| Marcus Sherels, 79 yards, vs. Houston, 10/9/16 Anthony Carter, 84 yards, at New Orleans, 1/3/88 | Punt Returned For A TD | Micah Hyde, 93 yards, vs. Green Bay, 10/27/13 Golden Richards, 63 yards, at Dallas, 12/30/73 |
| Cordarrelle Patterson, 101 yards, vs. Seattle, 12/6/15 Has never happened | Kickoff Returned For A TD | Jacoby Jones, 77 yards, at Baltimore, 12/8/13 Tony Horne, 95 yards, at St. Louis, 1/16/00 |
| Eric Kendricks, 77 yards, at Tennessee, 9/11/16 Reggie Rutland, 27 yards, at San Francisco, 1/9/88 | INT Returned For A TD | Vincent Rey, 25 yards, at Cincinnati, 12/22/13 Asante Samuel, 44 yards, vs. Philadelphia, 1/4/08 |
| Danielle Hunter, 24 yards, at Tennessee, 9/11/16 Nate Wright, 20 yards, vs. St. Louis, 12/21/74 | Fumble Returned For A TD | Nick Hayden, Recovered in End Zone, at Dallas, 11/3/13 Kevin Miniefield, 48 yards, vs. Chicago, 1/1/95 |
| Adam Thielen and Jasper Brinkley, vs. Carolina, 11/30/14 Scott Studwell, at L.A. Rams, 12/31/78 | Punt Blocked | Terrence Fede, at Miami, 12/21/14 Spencer Tillman, at San Francisco, 1/6/90 |
| Adam Thielen, 30 yards and Everson Griffen 43 yards vs. Carolina, 11/30/14 (Blocked by Adam Thielen and Jasper Brinkley, respectively) Terry Brown, recovered in end zone, vs. Pittsburgh 1/12/75 (Blocked by Matt Blair) | Punt Blocked For TD | Garrett Wolfe, 17 yds, at Chicago, 10/19/08 (Blocked by Craig Steltz) Doug Rogers recovered blocked kick in end zone, vs. Atlanta, 1/9/83 (Blocked by Paul Davis) |
| Mike Merriweather, vs. L.A. Rams, 11/5/89 Has never happened | Punt Blocked For Safety | Terrence Fede, at Miami, 12/21/14 Has never happened |
| Cam Newton sacked in end zone by Danielle Hunter vs. Carolina, 9/25/16 Ron Jaworski tackled in end zone by Doug Martin and Matt Blair, at Philadelphia, 1/3/81 | Safety Recorded | Jeff Locke, at Detroit, 10/25/15 Ran out of bounds in the end zone Fran Tarkenton tackled in end zone, vs. Pittsburgh, 1/12/75 |
| Andrew Sendejo, at San Francisco, 9/14/15 Matt Blair, at Philadelphia, 1/3/81 | Field Goal Blocked | Keith McGill at Oakland, 11/15/15 at Green Bay, 1/9/05 |
| Antoine Winfield, 59 yards, at New Orleans, 10/6/08 Bobby Bryant, 90 yards, vs. L.A. Rams, 12/26/76 | Blocked FG Returned For A TD | Chandler Jones, 58 yards, vs. New England, 9/14/14 Has never happened |
| Blair Walsh, at Carolina, 10/3/16 Chuck Nelson, at San Francisco, 1/1/89 | PAT Missed (1 pt.) | Jason Hanson (kick aborted), at Detroit, 12/19/04 Mike Cofer, at San Francisco, 1/6/90 |
| Everson Griffen, at New Orleans, 9/21/14 Carl Eller, at Dallas, 1/1/78 | PAT Blocked | Remi Ayodele, at New Orleans, 9/9/10 Has never happened |
| Minnesota 50, Jacksonville 10, 12/20/98 Has never happened | 50 Points Scored In A Game | San Francisco 51, Minnesota 7, 12/8/84 Has never happened |
| Minnesota 49, N.Y. Giants 17, vs N.Y. Giants, 12/27/15 Minnesota 41, Arizona 21, 1/10/99 | 40 Points Scored In A Game | Green Bay 42, Minnesota 10, at Green Bay, 10/2/14 N.Y. Giants 41, Minnesota 0, 1/14/01 |
| Minnesota 13, Detroit 0, 12/5/93 Has never happened | Shutout Scored | Green Bay 34, Minnesota 0, 11/11/07 N.Y. Giants 41, Minnesota 0, 1/14/01 |
| Minnesota 21, St. Louis 18, 11/8/15 Has never happened | Overtime Victory | Detroit 26, Minnesota 23, 9/25/11 New Orleans 31, Minnesota 28, 1/24/10 |
| · F | | |



u.s. bank stadium INAUGURAL SEASON

MISCELLANEOUS STATS

- First Downs and Fourth Down Efficiency
 - Red Zone Efficiency
 - Takeaways And Turnovers
 - Scoring Drives
- Individual and Team Single-Game Bests
- Week-by-Week Leaders and Week-by-Week Starters
 - Vikings Record When
 - Long Plays
 - Gameday Inactives
 - Game Summaries

FIRST DOWNS EARNED - 2016 REGULAR SEASON



Total First Downs (First Downs on Third or Fourth Downs) One awarded to passer and receiver on passing plays

| PLAYER | RUSHING | RECEIVING | PASSING | TOTAL |
|-----------------------|---------|-----------|---------|----------|
| Sam Bradford | - | - | 48 (17) | 48 |
| Stefon Diggs | - | 19 (5) | - | 19 |
| Kyle Rudolph | - | 16 (6) | - | 16 |
| Adam Thielen | - | 12 (4) | - | 12 |
| Shaun Hill | - | - | 12 (5) | 12 |
| Matt Asiata | 9 (3) | 3 (2) | - | 12 |
| Jerick McKinnon | 7 | 2 (1) | - | 9 |
| Cordarrelle Patterson | 1 | 4 (1) | - | 5 |
| Adrian Peterson | 3 (2) | - | - | 3 |
| Charles Johnson | - | 2 | - | 2 |
| Jarius Wright | - | 2 (2) | - | 2 |
| Zach Line | 1 | - | - | 1 |
| Rhett Ellison | 1 | - | - | 1 |
| | | | | |
| Penalty | _ | 4 (2) | 4 (2) | 4 |
| | - | | | |
| TOTAL | 22 (5) | 64 (24) | 64 (24) | 64 (24)* |

* Does not include passing first downs

2016 FOURTH DOWN EFFICIENCY AND CHALLENGE SUMMARY

FOURTH DOWN EFFICIENCY

| Game | Att. | Quarter | Play/Result/Drive Result |
|---------------------------|-------------------------|------------|---|
| at Tennessee (9/11) | 0/0 | - | |
| vs. Green Bay (9/18) | 4th-and-1 4th-and-19 | 2nd 4th | S. Bradford 4-yd pass to S. Diggs / Success / Touchdown S. Bradford incomplete pass / Fail / End of Game |
| at Carolina (9/25) | 0/0 | - | |
| vs. New York Giants (10/3 | 3) 0/0 | - | |
| vs. Houston (10/9) | 0/0 | - | |
| at Philadelphia (10/23) | - | - | |
| at Chicago (10/31) | - | - | |
| vs. Detroit (11/6) | - | - | |
| at Washington (11/13) | | | |
| | - | - | |
| vs. Arizona (11/20) | - | - | |
| at Atlanta (11/30) | - | - | |
| at Detroit (11/24) | - | - | |
| vs. Dallas (12/1) | _ | _ | |
| vs. Danas (12/1) | | | |
| at Jacksonville (12/11) | - | - | |
| vs. Indianapolis (12/18) | - | - | |
| at Green Bay (12/24) | | | |
| vs. Chicago (1/1/17) | | | |
| TOTAL | 1/2 | | |
| 016 REPLAY CHA | | | |
| | rter Time on Clock LOS | 6 Original | Play/Challenge Challenged by Result Play Resu |

Regular Season Vikings: 0/0 Opponents: 0/0

2016 RED ZONE EFFICIENCY

AT TENNESSEE (9/11/16)

| | 1st | 2nc | l 3rd | 4th | OT | Poss. | TDs | FGs | PTs | |
|-------------------------|-----|-----|-------|-----|----|-------|-----|-----|-----|--|
| OFFENSE | 0 | 1 | 1 | 1 | - | 3 | 0 | 2 | 6 | |
| DEFENSE | 1 | 1 | 0 | 1 | - | 3 | 2 | 1 | 16 | |
| VS. GREEN BAY (9/18/16) | | | | | | | | | | |

1st 2nd 3rd 4th OT Poss. TDs FGs PTs OFFENSE 0 1 0 0 1 1 0 7 DEFENSE 1 0 1 1 3 2 0 14

AT CAROLINA (9/25/16)

| | 1st | 2nd | 3rd | 4th | OT | Poss. | TDs | FGs | PTs |
|---------|-----|-----|-----|-----|----|-------|-----|-----|-----|
| OFFENSE | 0 | 0 | 1 | 2 | - | 3 | 1 | 2 | 13 |
| DEFENSE | 1 | 0 | 0 | 0 | - | 1 | 1 | - | 7 |

VS. NEW YORK GIANTS (10/3/16)

| | 1st | 2nd | l 3rd | 4th | OT | Poss. | TDs | FGs | PTs |
|---------|-----|-----|-------|-----|----|-------|-----|-----|-----|
| OFFENSE | 1 | 1 | 0 | 1 | - | 3 | 3 | - | 21 |
| DEFENSE | 0 | 1 | 0 | 1 | - | 2 | 1 | 1 | 10 |

VS. HOUSTON (10/9/16)

| | 1st | 2nc | l 3rd | 4th | OT | Poss. | TDs | FGs | PTs |
|---------|-----|-----|-------|-----|----|-------|-----|-----|-----|
| OFFENSE | 1 | 1 | 0 | 1 | - | 3 | 2 | 1 | 17 |
| DEFENSE | 0 | 1 | 0 | 1 | - | 2 | 1 | 1 | 10 |

AT PHILADELPHIA (10/23/16)

| | 1st | 2nd | 3rd | 4th | OT | Poss. | TDs | FGs | PTs |
|---------|-----|-----|-----|-----|----|-------|-----|-----|-----|
| OFFENSE | - | - | - | - | - | - | - | - | - |
| DEFENSE | - | - | - | - | - | - | - | - | - |

AT CHICAGO (10/31/16)

| | 1st | 2nd | 3rd | 4th | OT | Poss. | TDs | FGs | PTs |
|---------|-----|-----|-----|-----|----|-------|-----|-----|-----|
| OFFENSE | - | - | - | - | - | - | - | - | - |
| DEFENSE | - | - | - | - | - | - | - | - | - |

VS. DETROIT (11/6/16)

| | 1st | 2nd | 3rd | 4th | OT | Poss. | TDs | FGs | PTs | |
|---------|-----|-----|-----|-----|----|-------|-----|-----|-----|--|
| OFFENSE | - | - | - | - | - | - | - | - | - | |
| DEFENSE | - | - | - | - | - | - | - | - | - | |

AT WASHINGTON (11/13/16)

| | 1st | 2nd | l 3rd | 4th | OT | Poss. | TDs | FGs | PTs |
|---------|-----|-----|-------|-----|----|-------|-----|-----|-----|
| OFFENSE | - | - | - | - | - | - | - | - | - |
| DEFENSE | - | - | - | - | - | - | - | - | - |

VS. ARIZONA (11/20/16)

| | 1st | 2nd | 3rd | 4th | OT | Poss. | TDs | FGs | PTs |
|---------|-----|-----|-----|-----|----|-------|-----|-----|-----|
| OFFENSE | - | - | - | - | - | - | - | - | - |
| DEFENSE | - | - | - | - | - | - | - | - | - |

AT DETROIT (11/24/16)

| | 1st | 2nd | 3rd | 4th | OT | Poss. | TDs | FGs | PTs |
|---------|-----|-----|-----|-----|----|-------|-----|-----|-----|
| OFFENSE | - | - | - | - | - | - | - | - | - |
| DEFENSE | - | - | - | - | - | - | - | - | - |

VS. DALLAS (12/1/16)

| | 1st | 2nd | 3rd | 4th | OT | Poss. | TDs | FGs | PTs |
|---------|-----|-----|-----|-----|----|-------|-----|-----|-----|
| OFFENSE | - | - | - | - | - | - | - | - | - |
| DEFENSE | - | - | - | - | - | - | - | - | - |

AT JACKSONVILLE (12/11/16)

| | 1st | 2nd | 3rd | 4th | OT | Poss. | TDs | FGs | PTs |
|---------|-----|-----|-----|-----|----|-------|-----|-----|-----|
| OFFENSE | - | - | - | - | - | - | - | - | - |
| DEFENSE | - | - | - | - | - | - | - | - | - |

VS. INDIANAPOLIS (12/18/16)

| | 1st | 2nd | 3rd | 4th | OT | Poss. | TDs | FGs | PTs |
|---------|-----|-----|-----|-----|----|-------|-----|-----|-----|
| OFFENSE | - | - | - | - | - | - | - | - | - |
| DEFENSE | - | - | - | - | - | - | - | - | - |

AT GREEN BAY (12/24/16)

| | 1st | 2nd | 3rd | 4th | OT | Poss. | TDs | FGs | PTs |
|---------|-----|-----|-----|-----|----|-------|-----|-----|-----|
| OFFENSE | - | - | - | - | - | - | - | - | - |
| DEFENSE | - | - | - | - | - | - | - | - | - |

VS. CHICAGO (1/1/17)

| | 1st | 2nd | 3rd | 4th | OT | Poss. | TDs | FGs | PTs |
|---------|-----|-----|-----|-----|----|-------|-----|-----|-----|
| OFFENSE | - | - | - | - | - | - | - | - | - |
| DEFENSE | - | - | - | - | - | - | - | - | - |

SEASON TOTALS

| | 1st | 2nd | 3rd | 4th | OT | Poss. | TDs | FGs | PTs |
|---------|-----|-----|-----|-----|----|-------|-----|-----|-----|
| OFFENSE | 2 | 4 | 2 | 5 | - | 13 | 7 | 5 | 64 |
| DEFENSE | 3 | 3 | 1 | 4 | - | 11 | 7 | 3 | 57 |

2016 COIN TOSS

12/11/16 at Jacksonville 12/18/16 vs. Indianapolis

12/24/16 at Green Bay

vs. Chicago

1/1/17

Regular Season Vikings: 1/2

Opponents 2/3

| Date | Opponent | Call | Actual | Result |
|----------|-----------------|-------|--------|-----------------------------------|
| 9/11/16 | at Tennessee | Tails | Heads | Tenn. win and receive |
| 9/18/16 | vs. Green Bay | Tails | Tails | GB win and defer, Vikings receive |
| 9/25/16 | at Carolina | Tails | Tails | MN win and defer |
| 10/3/16 | vs. NY Giants | Tails | Heads | MN win and defer |
| 10/9/16 | vs. Houston | Tails | Tails | Hou. win and defer |
| 10/23/16 | at Philadelphia | | | |
| 10/31/16 | at Chicago | | | |
| 11/616 | vs. Detroit | | | |
| 11/13/16 | at Washington | | | |
| 11/20/16 | vs. Arizona | | | |
| 11/24/16 | at Detroit | | | |
| 12/1/16 | vs. Dallas | | | |

2016 TAKEAWAYS AND TURNOVERS

TAKEAWAYS

- 12 Takeaways (7 INT, 5 FR) 4 resulted in 19 Vikings points 1 inside Vikings 20
- 3 First Half Takeaways (1 INT, 2 FR) 1 resulted in 7 Vikings points 1 inside Vikings 20
- 2 1st Quarter Takeaways (0 INT, 2 FR) 1 resulted in 7 Vikings points 0 inside Vikings 20
- 1 2nd Quarter Takeaway (1 INT, 0 FR) 0 resulted in 0 Vikings points 1 inside Vikings 20
- 9 Second Half Takeaways (6 INT, 3 FR) 4 resulted in 19 Vikings points 0 inside Vikings 20
- 4 3rd Quarter Takeaways (4 INT, 0 FR) 3 resulted in 12 Vikings points 0 inside Vikings 20
- 5 4th Quarter Takeaways (2 INT, 3 FR) 1 resulted in 7 Vikings points 0 inside Vikings 20

PLUS/MINUS TURNOVER RATIO

First Half First Quarter Second Quarter Second Half Third Quarter Fourth Quarter Overtime

Totals

0 Takeaways

3 Takeaways

2 Takeaways

1 Takeaways

9 Takeaways

4 Takeaway

5 Takeaways

12 Takeaways

TURNOVERS

- 1 Turnovers (0 INT, 1 FL)
 - 0 resulted in 0 opponents points 0 - inside opponents 20
- 1 First Half Turnovers (0 INT, 1 FL) 0 resulted in 0 opponents points 0 inside opponents 20
- 1 1st Quarter Turnovers (0 INT, 1 FL) 0 resulted in 0 opponents points 0 inside opponents 20
- 0 2nd Quarter Turnovers (0 INT, 0 FL) 0 resulted in 0 opponents points 0 inside opponents 20
- 0 Second Half Turnovers (0 INT, 0 FL) 0 resulted in 0 opponents points 0 inside opponents 20
- 0 3rd Quarter Turnoves (0 INT, 0 FL) 0 resulted in 0 opponents points 0 inside opponents 20
- 0 4th Quarter Turnovers (0 INT, 0 FL) 0 resulted in 0 opponents points 0 inside opponents 20
- First Half First Quarter Second Quarter Second Half Third Quarter Fourth Quarter Overtime

1 Turnover 0 Turnovers 0 Turnovers 0 Turnovers 0 Turnovers 0 Turnovers 0 Turnovers

Totals

1 Turnover

KEY INT = Interception FR = Fumbles Recovered FL = Fumbles Lost

+11 Turnover Ratio

2016 TAKEAWAYS AND TURNOVERS BREAKDOWN



TAKEAWAYS - FUMBLE RECOVERIES & INTERCEPTIONS

| DATE | OPPONENT | TAKEAWAY | QTR. | YD-LINE | RESULT |
|------|-----------|--|------|---------|-------------|
| 9-11 | Tennessee | Interception - Eric Kendricks; 77-yard return (TD) | 3rd | MIN-23 | Touchdown |
| 9-11 | Tennessee | Fumble; Recover - Hunter (TD) | 4th | TEN-24 | Touchdown |
| 9-11 | Tennessee | Fumble; Forced- Joseph, Recover - Sendejo | 4th | TEN-48 | Punt |
| 9-18 | Green Bay | Fumble; Forced-Kendricks, Recover-Sendejo | 1st | GB-10 | Fumble |
| 9-18 | Green Bay | Fumble; Forced-Robison, Recover-Stephen | 4th | MN-46 | Punt |
| 9-18 | Green Bay | Interception - Trae Waynes; 4-yd return | 4th | MN-45 | End of Game |
| 9-25 | Carolina | Interception - Trae Waynes; no return | 2nd | MN-5 | End of Half |
| 9-25 | Carolina | Interception - Terence Newman; no return | 3rd | CAR-43 | Field Goal |
| 9-25 | Carolina | Interception - Tom Johnson; 5-yd return | 4th | MN-31 | Punt |
| 10-3 | New York | Fumble; Recover - Sherels | 1st | NYG-41 | Touchdown |
| 10-3 | New York | Interception - Xavier Rhodes 29-yard return | 3rd | MN-28 | Field Goal |
| 10-9 | Houston | Interception - Andrew Sendejo 2-yard return | 3rd | MN-49 | Punt |

| TURNO | OVERS - FUM | BLES LOST & HAD INTERCE | PTED | | |
|-------|-------------|---|------|---------|--------|
| DATE | OPPONENT | TURNOVER | QTR. | YD-LINE | RESULT |
| 9-18 | Green Bay | Fumble - Sendejo; Forced - Cobb, Recover-Cobb | 1st | GB-13 | Punt |

FUMBLE BREAKDOWN

| FUMBLES | LOST | |
|---------|-------------|-------------------|
| 1 | 1 | |
| 1 | 0 | |
| 1 | 0 | |
| 3 | 1 | |
| | 1 1 1 | 1 1 1 0 1 0 |

2016 SCORING DRIVES

| - | | Poss. | _ | Net | How | V |
|--------------------------|-------|-------|---------|-------|--------------|---|
| Opponent | Plays | Time | Quarter | Yards | Acquired | Scoring Play |
| Tennessee Titans (9/11) | 4 | 1:04 | 3 | 2 | Kickoff | B. Walsh 50-yard Field Goal |
| Tennessee Titans (9/11) | 11 | 5:31 | 3 | 58 | Punt | B. Walsh 33-yard Field Goal |
| Tennessee Titans (9/11) | 10 | 4:05 | 4 | 42 | Punt | B. Walsh 45-yard Field Goal |
| Tennessee Titans (9/11) | 7 | 4:33 | 4 | 45 | Punt | B. Walsh 30-yard Field Goal |
| Green Bay Packers (9/18) | 10 | 4:46 | 2 | 54 | Punt | K. Rudolph 8-yard Toouchdown Reception |
| Green Bay Packers (9/18) | 6 | 2:46 | 3 | 87 | Downs | S. Diggs 25-yard Touchdown Reception |
| Carolina Panthers (9/25) | 10 | 5:17 | 3 | 79 | Kickoff | K. Rudolph 15-yard Touchdown Reception |
| Carolina Panthers (9/25) | 7 | 2:46 | 4 | 33 | Interception | B. Walsh 28-yard Field Goal |
| Carolina Panthers (9/25) | 11 | 5:55 | 4 | 49 | Punt | B. Walsh 31-yard Field Goal |
| New York Giants (10/3) | 6 | 2:43 | 1 | 41 | Fumble | M. Asiata 1-yard Touchdown Run |
| New York Giants (10/3) | 9 | 4:56 | 2 | 75 | Punt | K. Rudolph 7-yard Touchdown Reception |
| New York Giants (10/3) | 6 | 2:16 | 3 | 17 | Interception | B. Walsh 44-yard Field Goal |
| New York Giants (10/3) | 8 | 4:18 | 4 | 76 | Kickoff | J. McKinnon 4-yard Touchdown Run |
| Houston Texans (10/9) | 8 | 3:37 | 1 | 84 | Kickoff | A. Thielen 36-yard Touchdown Recepetion |
| Houston Texans (10/9) | 9 | 3:52 | 1 | 55 | Punt | M. Asiata 1-yard Touchdown Run |
| Houston Texans (10/9) | 15 | 6:19 | 2 | 58 | Downs | B. Walsh 19-yard Field Goal |
| Houston Texans (10/9) | 9 | 4:42 | 3/4 | 65 | Downs | C. Patterson 9-yard Touchdown Reception |

DEFENSIVE & SPECIAL TEAMS TOUCHDOWNS

| Opponent | Quarter | Yards | Scoring Play |
|-----------------------------|---------|-------|--|
| Tennessee Titans (9/11/16) | 3rd | 77 | Eric Kendricks 77-yard Interception Return |
| Tennessee Titans (9/11/16) | 4th | 24 | Danielle Hunter 24-yard Fumble Return |
| Carolina Panthers (9/25/16) | 1st | | Danielle Hunter Safety (Cam Newton Sacked) |
| Carolina Panthers (9/25/16) | 2nd | 54 | Marcus Sherels 54-yard Punt Return |
| Houston Texans (10/9/16) | 2nd | 79 | Marcus Sherels 79-yard Punt Return |

2016 VIKINGS INDIVIDUAL SINGLE-GAME BESTS

VIKINGS OFFENSE

RUSHING

| Yards Rushing Rushing Attempts TDs Rushing Longest Rush Longest TD Rush | 85 20 1 25 4 | Jerick McKinnon vs. New York Giants (10/3/16) Jerick McKinnon vs. Houston (10/9/16) 3 times, last Matt Asiata vs. Houston (10/9/16) Jerick McKinnon vs. New York Giants (10/3/16) Jerick McKinnon vs. New York Giants (10/3/16) |
|---|----------------------------------|--|
| PASSING Yards Passing Passing Attempts Passes Completed TDs Passing Longest Pass Longest TD Pass | 286 36 26 2 46 36 | Sam Bradford vs. Green Bay (9/18/16) Sam Bradford vs. New York Giants (10/3/16) Sam Bradford vs. New York Giants (10/3/16) 2 times, last Sam Bradford vs. Houston (10/9/16) Sam Bradford vs. Green Bay (9/18/16) Sam Bradford vs. Houston (10/9/16) |
| RECEIVING Yards Receiving Receptions Longest Reception TDs Receiving | 182 9 46 1 | Stefon Diggs vs. Green Bay (9/18/16) Stefon Diggs vs. Green Bay (9/18/16) Stefon Diggs from Sam Bradford vs. Green Bay (9/18/16) 3 times, last Cordarrelle Pattterson vs. Housston (10/9/16) |

| VIKINGS DEFENSE | | |
|--|----------|--|
| Interceptions Longest Interception Return | 1 77t | 7 times, last Andrew Sendejo vs. Houston (10/9/16) Eric Kendricks at Tennessee (9/11/16) |
| Fumble Recoveries Longest Fumble Return | 1 24t | 4 times, last Shamar Stephen vs. Green Bay (9/18/16) Danielle Hunter at Tennessee (9/11/16) |
| Forced Fumbles | 1 | 3 times, last Brian Robison vs. Houston (10/9/16) |
| QB Sacks Solo Tackles | 3 | Everson Griffen at Carolina (9/25/16) |
| Assisted Tackles | 11 6 | Trae Waynes at Tennessee (9/11/16) Linval Joseph at Tennessee (9/11/16) |
| Combined Tackles | 12 | 2 times, last Eric Kendricks at Carolina (9/25/16) |
| TFLs OB Hurries | 3 11 | 3 times, last Brian Robison vs. Houston (10/9/16) Everson Griffen vs. Houston (10/9/16) |
| Passes Defensed | 2 | 6 times, last Terrence Newman vs. Houston (10/9/16) |

VIKINGS SPECIAL TEAMS

| Field Goals Made Field Goals Attempted Longest Field Goal Longest Punt Longest Punt Return Longest Kickoff Return Field Goal Block PAT Block Tackles Fumble recoveries | 4 6 50 62 79t 61 - - 4 | Blair Walsh at Tennessee (9/11/16) Blair Walsh at Tennessee (9/11/16) Blair Walsh at Tennessee (9/11/16) Jeff Locke at Carolina (9/25/16) Marcus Sherels vs. Houston (10/9/16) Cordarrelle Patterson at Tennessee (9/11/16) Emmanuel Lamur vs. Houston (10/9/16) Marcus Sherels at NY Giants (10/3/16) |
|---|--|---|
| Fumble recoveries | 1 | Marcus Sherels at NY Giants (10/3/16) |

2016 OPPONENTS INDIVIDUAL SINGLE-GAME BESTS



RUSHING

| Yards Rushing Rushing Attempts TDs Rushing Longest Rush Longest TD Rush | 50 13 1 17 10 | Eddie Lacy vs. Green Bay (9/18/16) DeMarco Murray at Tennessee (9/11/16) 3 times, last Orleans Darkwa vs. New York Giants (10/3/16) Orleans Darkwa vs. New York Giants (10/3/16) Aaron Rodgers vs. Green Bay (9/18/16) |
|---|---------------------------------|---|
| PASSING Yards Passing Passing Attempts Passes Completed TDs Passing Longest Pass Longest TD Pass | 271 45 25 2 67 6 | Marcus Mariota at Tennessee (9/11/16) Eli Manning vs. New York Giants (10/3/16) 2 times, last Eli Manning vs. New York Giants (10/3/16)) Marcus Mariota at Tennessee (9/11/16) Eli Manning vs. New York Giants (10/3/16) Marcus Mariota at Tennessee (9/11/16) |
| RECEIVING Yards Receiving Receptions Longest Reception TDs Receiving | 76 7 67 2 | Tajae Sharpe at Tennessee (9/11/16) 2 times, last Bobby Rainey vs. New York Giants (10/3/16) Paul Perkins from Eli Manning vs. New York Giants (10/3/16) DeMarco Murray at Tennessee (9/11/16) |

OPPONENTS DEFENSE

| Interceptions Longest Interception Return Fumble recoveries | - - 1 | |
|---|-------------|--|
| Longest Fumble Return | 0 | Randall Cobb vs. Green Bay (9/18/16) |
| Forced Fumbles | 1 | LaDarius Gunter vs. Green Bay (9/18/16) |
| QB Sacks | 1.5 | 2 times, last Whitney Mercilus vs. Houston (10/9/16) |
| Solo Tackles | 9 | Landon Collins vs. New York Giants (10/3/16) |
| Assisted Tackles | 5 | Benardrick McKinney vs. Houston (10/9/16) |
| Combined Tackles | 13 | Luke Kuechly at Carolina (9/25/16) |
| TFLs | 4 | Jadeveon Clowney vs. Houston (10/9/16) |
| QB Hurries | 5 | Whitney Mercilus vs. Houston (10/9/16) |
| Passes Defensed | 2 | Eddie Pleasant vs. Houston (10/9/16) |

OPPONENTS SPECIAL TEAMS

| Field Goals Made Field Goals Attempted |
|---|
| Longest Field Goal |
| Longest Punt |
| Longest Punt Return |
| Longest Kickoff Return |
| Field Goal Block |
| PAT Block |
| Tackles |

- Nick Novak vs. Houston (10/9/16)
- Nick Novak vs. Houston (10/9/16)
 Graham Gano at Carolina (9/25/16)
 - Graham Gano at Carolina (9/25/16) Brett Kern at Tennessee (9/11/16)
 - Tyler Ervin vs. Houston (10/9/16)
 - Dwayne Harris vs. New York Giants (10/3/16)
- -3 Dwa

2 3

64

18

44

Dwayne Harris vs. New York Giants (10/3/16)

2016 VIKINGS & OPPONENTS TEAM SINGLE GAME BEST

VIKINGS OFFENSE

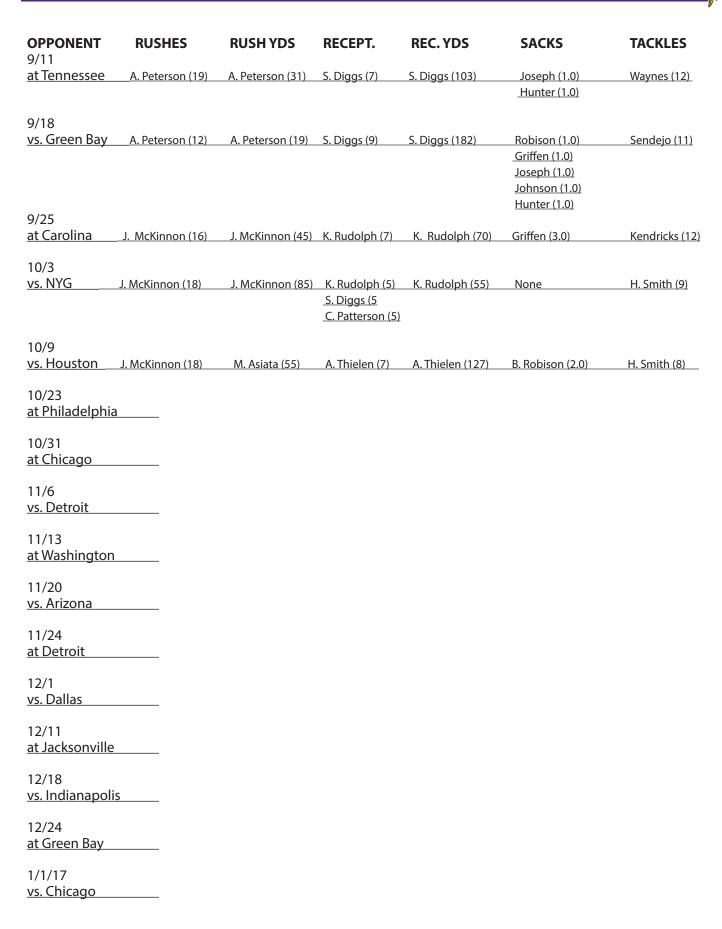
| Points | 31 | vs. Houston (10/9/16) |
|-------------------|-----|-------------------------------------|
| First Downs | 22 | 2 times, last vs. Houston (10/9/16) |
| Total Offense | 366 | vs. New York Giants (10/3/16) |
| Net Yards Rushing | 104 | vs. New York Giants (10/3/16) |
| Net Yards Passing | 286 | vs. Green Bay (9/18/16) |
| Rushing Attempts | 37 | vs. Houston (10/9/16) |
| Passing Attempts | 36 | vs. New York Giants (10/3/16) |
| Passes Completed | 26 | vs. New York Giants (10/3/16) |
| VIKINGS DEFENSE | | |

VIKINGS DEFENSE

| Points | 10 | 2 times, last vs. New York Giants (10/3/16) |
|-----------------------------|-----|---|
| Interceptions | 3 | at Carolina (9/25/16) |
| Longest Interception Return | 77t | at Tennessee (9/11/16) |
| Longest Fumble Return | 24t | at Tennessee (9/11/16) |
| QB Sacks | 8 | at Carolina (9/25/16) |
| QB Hurries | 44 | vs. Houston (10/9/16) |
| Tackles for Loss | 8 | at Carolina (9/25/16) |
| Forced Fumbles | 4 | vs. Green Bay (9/18/16) |
| Passes Defensed | 10 | vs. Houston (10/9/16) |
| Solo Tackles | 54 | at Carolina (9/25/16) |
| Combined Tackles | 84 | at Carolina (9/25/16) |
| | | |

| OPPONENTS OFFENSE | | |
|-----------------------------|-----|---|
| Points | 16 | at Tennessee (9/11/16) |
| First Downs | 20 | vs. Green Bay (9/18/16) |
| Total Offense | 339 | vs. New York Giants (10/3/16) |
| Net Yards Rushing | 105 | at Carolina (9/25/16) |
| Net Yards Passing | 271 | at Tennessee (9/11/16) |
| Rushing Attempts | 28 | at Carolina (9/25/16) |
| Passing Attempts | 45 | vs. New York Giants (10/3/16) |
| Passes Completed | 25 | 2 times, last vs. New York Giants (10/3/16) |
| OPPONENTS DEFENSE | | |
| Interceptions | - | |
| Longest Interception Return | - | |
| Longest Fumble Return | - | |
| QB Sacks | 4 | vs. Green Bay (9/18/16) |
| QB Hurries | 10 | vs. Green Bay (9/18/16) |
| Tackles for Loss | 9 | vs. Green Bay (9/18/16) |
| Forced Fumbles | 1 | vs. Green Bay (9/18/16) |
| Passes Defensed | 5 | vs. New York Giants (10/3/16) |
| Solo Tackles | 42 | vs. Houston (10/9/16) |
| Combined Tackles | 68 | vs. Houston (10/9/16) |

2016 WEEK-BY-WEEK LEADERS



2016 GAME-BY-GAME STARTERS

VIKINGS OFFENSE

| Date/Opp. 9/11 | WR | LT | LG | c | RG | RT | TE | WR/TE | QB | RB | FB/TE2/\ |
|--|--|--|--------------------------------------|--|------------------------------|--|---|--------------------------------------|--------------------------------------|--|--|
| 11 <u>Tennessee</u> 18 | Diggs | Kalil | Boone | Berger | Fusco | A. Smith | Rudolph | Johnson | Hill | Peterson | Line |
| . Green Bay | Diggs | Kalil | Boone | Berger | Fusco | A. Smith | Rudolph | Johhnson | Bradford | Peterson | Thielen |
| 25 Carolina | Diggs | Clemmings | Boone | Berger | Fusco | A. Smith | Rudolph | Patterson | Bradford | Asiata | Ellison |
|)/3 . NYG | Diggs | Clemmings | Boone | Berger | Fusco | A. Smith | Rudolph | Ellison | Bradford | McKinnon | Line |
| /9 . Houston | Thielen | Clemmings | Boone | Berger | Fusco | Sirles | Rudolph | Patterson | Bradford | McKinnon | Wright |
| /23 Philadelphi | <u>1</u> | | | | | | | | | | |
| /31 Chicago | | | | | | | | | | | |
| /6 . Detroit | | | | | | | | | | | |
| /13 Washingtor | | | | | | | | | | | |
| /20 . Arizona | | | | | | | | | | | |
| /24 Detroit | | | | | | | | | | | |
| 2/1 . Dallas | | | | | | | | | | | |
| /11 Jacksonville | | | | | | | | | | | |
| Indianapol | | | | | | | | | | | |
| 2/24 Green Bay | | | | | | | | | | | |
| /1/17 5. Chicago | | | | | | | | | | | |
| - | | | | | | | | | | | |
| | | FNSF | | | | | | | | | |
| | | DT | NT | RE | SLB | MLB | WLB/DB | LCB | RCB | FS | SS |
| i te/Opp. | | | NT Joseph | RE Griffen | SLB Barr | MLB Kendricks | WLB/DB | LCB Newman | | FS H. Smith | SS Sendejo |
| n te/Opp. 11 Tennessee | LE | DT | | | | | | Newman | Waynes | | |
| te/Opp. 11 Tennessee 18 Green Bay 25t | LE Robison | DT Stephen | Joseph | Griffen | Barr | Kendricks | Greenway | Newman Newman | Waynes | H. Smith | Sendejo |
| te/Opp. 11 Tennessee 18 Green Bay 25t Carolina | LE Robison Robison Robison | DT Stephen Stephen Stephen | Joseph Joseph Joseph | Griffen Griffen Griffen | Barr Barr Barr | Kendricks Kendricks Kendricks | Greenway Munnerlyn Munnerlyn | Newman Newman Newman | Waynes Waynes Rhodes | H. Smith H. Smith H. Smith | Sendejo Sendejo Sendejo |
| ite/Opp. 11 Tennessee 18 Green Bay 25t Carolina /3 .NYG | LE Robison Robison Robison | DT Stephen Stephen Stephen Stephen | Joseph Joseph Joseph Joseph | Griffen Griffen Griffen Griffen | Barr Barr Barr Barr | Kendricks Kendricks Kendricks Kendricks | Greenway Munnerlyn Munnerlyn Munnerlyn | Newman Newman Newman Newman | Waynes Waynes Rhodes Rhodes | H. Smith H. Smith H. Smith H. Smith | Sendejo Sendejo Sendejo Sendejo |
| ite/Opp. 11 Tennessee 18 Green Bay 25t Carolina /3 NYG /9 Houston | LE Robison Robison Robison Robison | DT Stephen Stephen Stephen Stephen | Joseph Joseph Joseph | Griffen Griffen Griffen | Barr Barr Barr | Kendricks Kendricks Kendricks | Greenway Munnerlyn Munnerlyn | Newman Newman Newman | Waynes Waynes Rhodes Rhodes | H. Smith H. Smith H. Smith | Sendejo Sendejo Sendejo |
| ite/Opp. 11 Tennessee 18 Green Bay 25t Carolina /3 NYG /9 Houston /23 Philadelphi | LE Robison Robison Robison Robison | DT Stephen Stephen Stephen Stephen | Joseph Joseph Joseph Joseph | Griffen Griffen Griffen Griffen | Barr Barr Barr Barr | Kendricks Kendricks Kendricks Kendricks | Greenway Munnerlyn Munnerlyn Munnerlyn | Newman Newman Newman Newman | Waynes Waynes Rhodes Rhodes | H. Smith H. Smith H. Smith H. Smith | Sendejo Sendejo Sendejo Sendejo |
| nte/Opp. 11 Tennessee 18 Green Bay 25t Carolina /3 .NYG .NYG .Youston /23 Philadelphia /31 Chicago | LE Robison Robison Robison Robison | DT Stephen Stephen Stephen Stephen | Joseph Joseph Joseph Joseph | Griffen Griffen Griffen Griffen | Barr Barr Barr Barr | Kendricks Kendricks Kendricks Kendricks | Greenway Munnerlyn Munnerlyn Munnerlyn | Newman Newman Newman Newman | Waynes Waynes Rhodes Rhodes | H. Smith H. Smith H. Smith H. Smith | Sendejo Sendejo Sendejo Sendejo |
| ite/Opp. 11 Tennessee 18 Green Bay 25t Carolina /3 .NYG /9 .Houston /23 Philadelphia /31 Chicago /6 .Detroit | LE Robison Robison Robison Robison | DT Stephen Stephen Stephen Stephen | Joseph Joseph Joseph Joseph | Griffen Griffen Griffen Griffen | Barr Barr Barr Barr | Kendricks Kendricks Kendricks Kendricks | Greenway Munnerlyn Munnerlyn Munnerlyn | Newman Newman Newman Newman | Waynes Waynes Rhodes Rhodes | H. Smith H. Smith H. Smith H. Smith | Sendejo Sendejo Sendejo Sendejo |
| ite/Opp. 11 Tennessee 18 Green Bay 25t Carolina /3 NYG /9 Houston /23 Philadelphia /23 Philadelphia /31 Chicago /6 Detroit /13 Washingtor | LE Robison Robison Robison Robison | DT Stephen Stephen Stephen Stephen | Joseph Joseph Joseph Joseph | Griffen Griffen Griffen Griffen | Barr Barr Barr Barr | Kendricks Kendricks Kendricks Kendricks | Greenway Munnerlyn Munnerlyn Munnerlyn | Newman Newman Newman Newman | Waynes Waynes Rhodes Rhodes | H. Smith H. Smith H. Smith H. Smith | Sendejo Sendejo Sendejo Sendejo |
| Arite/Opp. 11 Tennessee 18 Green Bay 25t Carolina //3 NYG //3 NYG //9 Houston //23 Philadelphia //3 Chicago //3 Chicago //3 Mashingtor //20 Arizona //24 Detroit | LE Robison Robison Robison Robison | DT Stephen Stephen Stephen Stephen | Joseph Joseph Joseph Joseph | Griffen Griffen Griffen Griffen | Barr Barr Barr Barr | Kendricks Kendricks Kendricks Kendricks | Greenway Munnerlyn Munnerlyn Munnerlyn | Newman Newman Newman Newman | Waynes Waynes Rhodes Rhodes | H. Smith H. Smith H. Smith H. Smith | Sendejo Sendejo Sendejo Sendejo |

vs. Dallas 12/11 at Jacksonville

12/18 <u>vs. Indianapolis</u>

12/24 at Green Bay

1/1/17 vs. Chicago

2016 LONG PLAYS

RUSHES OF 15+ YARDS (1)

25 Jerick Mckinnonn vs. New York (10/3/16)

CATCHES OF 20+ YARDS (14)

- 46 Stefon Diggs from Sam Bradford vs. Green Bay (9/18/16)
- 44 Stefon Diggs from Sam Bradford vs. Green Bay (9/18/16)
- 40 Charles Johnson from Sam Bradford vs. New York (10/3/16) 36t Adam Thielen from Sam Bradford vs. Houston (10/9/16)
- 33 Stefon Diggs from Shaun Hill at Tennessee (9/11/16)
- 31 Adam Thielen from Sam Bradford vs. Houston (10/9/16)
- 30 Charles Johnson from Sam Bradford vs. New York (10/3/16) 25t
- Stefon Diggs from Sam Bradford vs. Green Bay (9/18/16) 23 Adam Thielen from Sam Bradford vs. Houston (10/9/16)
- 23 Matt Asiata from Sam Bradofrd vs. Houston (10/9/16)
- Cordarrelle Patterson from Sam Bradford vs. New York (10/3/16) 21
- Stefon Diggs from Sam Bradford vs. New York (10/3/16) 21
- 21 Kyle Rudolph from Shaun Hill at Tennessee (9/11/16) Adam Thielen from Shaun Hill at Tennessee (9/11/16) 21

PASSES OF 20+ YARDS (14)

- 46 Sam Bradford to Stefon Diggs vs. Green Bay (9/18/16)
- 44 Sam Bradford to Stefon Diggs vs. Green Bay (9/18/16) 40 Sam Bradford to Charles Johnson vs. New York (10/3/16)
- Sam Bradford to Adam Thielen vs. Houston (10/9/16) 36t
- Shaun Hill to Stefon Diggs at Tennessee (9/11/16) 33
- Sam Bradford to Adam Thielen vs. Houston (10/9/16) 31
- Sam Bradford to Charles Johnson vs. New York (10/3/16) 30 25t Sam Bradford to Stefon Diggs vs. Green Bay (9/18/16)
- 23 Sam Bradford to Adam Thielen vs. Houston (10/9/16)
- 23 Sam Bradford to Matt Asiata vs. Houston (10/9/16)
- Sam Bradford to Cordarrelle Patterson vs. New York (10/3/16) 21
- 21 Sam Bradford to Stefon Diggs vs. New York (10/3/16)
- 21 Shaun Hill to Kyle Rudolph at Tennessee (9/11/16) 21 Shaun Hill to Adam Thielen at Tennessee (9/11/16)

24t

RETURNS OF 10+ YARDS (2)

Danielle Hunter at Tennessee (9/11/16)

Eric Kendricks at Tennessee (9/11/16) 77t 29 Xavier Rhodes vs. New York Giants (10/3/16)

LONG FIELD GOALS OF 40+ (4)

FUMBLE RETURNS OF 10+ YARDS (1)

- Blair Walsh at Tennessee (9/11/16) 50
- 46 Blair Walsh vs. Green Bay (9/18/16)
- 45 Blair Walsh at Tennessee (9/11/16)
- 44 Blair Walsh vs. New York Giants (10/3/16)

LONG TDs OF 15+ YARDS (4)

- Eric Kendricks Interception Return at Tennessee (9/11/16) 77
- 25 Stefon Diggs from Sam Bradford vs. Green Bay (9/18/16) Danielle Hunter Fumble Return at Tennessee (9/11/16) 24
- 15
 - Kyle Rudolph from Sam Bradford at Carolina (9/25/16)

PUNTS OF 50+ YARDS (10)

- 62 Jeff Locke at Carolina (9/25/16)
- 58 Jeff Locke at Carolina (9/25/16)
- 55 Jeff Locke vs. Houston (10/9/16) 53 Jeff Locke at Carolina (9/25/16)
- 53 Jeff Locke vs. New York (10/3/16)
- 53 Jeff Locke vs. New York (10/3/16)
- 51 Jeff Locke at Tennessee (9/11/16)
- 51 Jeff Locke vs. Houston (10/9/16) 50 Jeff Locke at Carolina (9/25/16)
- 50 Jeff Locke vs. New York (10/3/16)

2016 GAMEDAY INACTIVES

AT TENNESSEE (9/11/16)

LB Kentrell Brothers, C Nick Easton, TE MyCole Pruitt, CB Xavier Rhodes, LB Edmond Robinson, T Jeremiah Sirles, WR Jarius Wright

VS. GREEN BAY (9/18/16)

LB Kentrell Brothers, C Nick Easton, DT Sharrif Floyd, TE MyCole Pruitt, CB Xavier Rhodes, LB Edmond Robinson, WR J. Wright

AT CAROLINA (9/25/16) LB Kentrell Brothers, C Nick Easton, DT S harrif Floyd, RB Ronnie Hillman, TE MyCole Pruitt, WR Laquon Treadwell

VS. NY Giants (10/3/16)

G Willie Beavers, LB Kentrell Brothers, C Nick Easton, DT Sharrif Floyd, RB Ronnie Hillman, TE David Morgan, WR Jarius Wright

VS. HOUSTON (10/9/16)

LB Kentrell Brothers, WR Stefon Diggs, TE Rhett Ellison, DT Sharrif Floyd, RB Ronnie Hillman, TE David Morgan, T Andre Smith

AT PHILADELPHIA (10/23/16)

AT CHICAGO (10/31/16)

VS. DETROIT (11/6/16)

AT WASHINGTON (11/13/16)

VS. ARIZONA (11/20/16)

AT DETROIT (11/24/16)

VS. DALLAS (12/1/16)

AT JACKSONVILLE (12/11/16)

VS. INDIANAPOLIS (12/18/16)

AT GREEN BAY (12/24/16)

VS. CHICAGO (1/1/17)

VIKINGS 25, TITANS 16 At Nissan Stadium, September 11, 2016 Attendance – 63,816

| Attendance - | - 63,816 | | | | | | | | | | | |
|----------------------------|-------------------|----------------------|---|----------------------|--|--------------|---|--------------------|-------------------------------|-------------------------------------|-------------------------------|-----------|
| VISITOR: | Minnesota Vikings | | | | | | | 0 | 12 | 13 | 0 | 25 |
| HOME: | Ter | nnessee | Titans | ïtans | | | | 7 | 0 | 6 | 0 | 16 |
| | | | | | Scoring | Plays — | | | | | | |
| Team | Qtr | Time | Plav Des | cription (Extra | Point) (Drive Info) | | | | | | Visitor | Home |
| Titans | 1 | | - | 28 yd. Field Goa | ,,,,,,,,,,,,,,,,,,,,,,,,,,,,,,,,,,,,,,, | | | | | | 0 | 3 |
| Titans | 2 | | • | | M.Mariota (R.Succop k | ick) (13-73 | 3 4.14) | | | | 0 | 10 |
| Vikings | 3 | | | 0 yd. Field Goal | | ick) (15 7 5 | 5, 111) | | | | 3 | 10 |
| Vikings | 3 | | | 3 yd. Field Goal | | | | | | | 6 | 10 |
| Vikings | 3 | | | | ption return (kick failed | lwr) | | | | | 12 | 10 |
| Vikings | 4 | | | 5 yd. Field Goal | | , , , , | | | | | 15 | 10 |
| Vikings | 4 | | | | eturn (B.Walsh kick) | | | | | | 22 | 10 |
| Vikings | 4 | | | 0 yd. Field Goal | | | | | | | 25 | 10 |
| Titans | 4 | | | | M.Mariota (pass failed) | (9-74.2:(| 08) | | | | 25 | 16 |
| Titalio | • | | INGS | TITANS | | | | | | | _ | |
| First Downs | | 15 | INGS | 111 ANS 19 | | | T I: - \//: -: | | | <u>IE NOTES</u> | | |
| Rushes/Yard | | 28/6 | 55 | 22/64 | | | I ne viki | ngs ar | e now in 31 | -24-1 on ope | ening day. | |
| Passing Yard | | 236 | | 271 | | | The du | o of Er | ic Kendrick | s and Daniel | le Hunter, ea | ch scor- |
| Punt Return | | 3/19 | | 1/14 | | i | ng their | first ca | reer touch | downs, mark | the 6th time | e in team |
| KO Return/\ | ′ ards | 1/61 | I | 5/118 | | h | history th | nat one | e player sco | red by an int | terception ar | nd one |
| Passes (A-C- | | 33-1 | 8-0 | 41-25-1 | | S 1 | Scored by | / a fum | ble return. | t Ed Sharockr | non (int) vc | |
| Times Sacke | ed/Yards | 0-0 | | 2-19 | | | Green Bay | | | | nan (int) vs. | |
| Punts | | 3 | | 5 | | | | | | oy Winston (| int) vs. Detroi | t, |
| Fumbles/Lo Penalties/Ya | | 0-0 3-39 | 2 | 2-2 2-10 | | | 12/11/197 | | line (fune) 2 | | | |
| Possession | | 29:3 | | 30:25 | | | 3) 25t Carlos Jenkins (fum), 27t Chris Doleman (int) vs. Tampa Bay, 11/8/1992 | | | | | |
| 10556551011 | mile | 27.5 | | 50.25 | | | 4) 12t Corey Fuller (fum), 45t Orlando Thomas (int) vs. Pittsburgh, | | | | | |
| | | | | | | | 9/24/1995 | | | | | |
| PASSING | | | | | | | 5) 0t Ben Leber (fum), 45t E.J. Henderson (int) vs. Detroit, 10/8/2006 | | | | | |
| | | - | - |), 0 INT - 77.3 | | | 6) 24t Danielle Hunter (fum), 77t Eric Kendricks (int) vs. Ten- | | | | | |
| TITANS – N | lariota 25 | -41-271 | l, 61% 2 TI | D, 1 INT - 86.5 | | | nessee, 9/11/2016 | | | | | |
| RUSHING | | | | | | | | ndrick | c 77 vard in | torcontion r | oturn ranks A | th lon- |
| | A. Peterso | on 19-31 | I. M. Asiata | a 4-13, S. Hill 2 | -8, C. Patterson 1-8, | | • Eric Kendricks 77 yard interception return ranks 6th lon- gest by a linebacker. | | | | | |
| McKinnon 1 | | | ,,,,,,,,,,,,,,,,,,,,,,,,,,,,,,,,,,,,,,, | | | 1 | 1) 94t Walker Lee Ashley vs. Chicago, 12/19/1988 | | | | | |
| TITANS - D | . Murray | 13-42, N | Л. Mariota | 4-19, D. Henry | y 5-3 | 2 | 2) 91t Cha | d Gree | enway vs. Sa | n Diego, 9/27 | /2015 | |
| | | | | | | 3 | 3) 84t Jac 1) 80+ Mik | K Del K A Natti | io @ Chicago Al vs Seattle | (11/2/1992) | | |
| RECEIVING | | | | | | 5 | 4) 80t Mike Nattiel vs. Seattle, 12/7/2003 5) 78t Jesse Solomon vs. New Orleans, 12/4/1988 6) 77t Eric Kendricks @ Tennessee, 9/11/2016 | | | | | |
| | | | | 4-65, A. Thiele | en 4-54, C. Patterson | | | | | | | |
| C. Johnson | | | | | | | Kula Di | ما مرا به ام | un averal inst | . 446 | ll-time amor | |
| Matthews 3 | | | | | -42, A. Johnson 3-30 | | ends in c | | | o 4th place a | li-time amor | ig tight |
| Matthews 5 | -20, D. He | 2111 y 2-4 | п, п. Dou | yias 2-2 i | | | | | ordan, 1982-9 | 94 | | |
| SACKS | | | | | | | | | e Shiancoe, 2 | 2007-11 | | |
| VIKINGS - | L. Joseph | 1.0, D. | Hunter, 1. | 0 | | | 3) 1,919 Stu Voigt, 1970-80 | | | | | |
| TITANS -No | one . | | | | | | 4) 1,846 Kyle Rudolph, 2011-16 5) 1,822 Joe Senser, 1980-84 | | | | | |
| | | | | | | | | | | | | |
| TACKLES | T \A/ | - 1 1 1 1 | 2 11 6 | | | | Brian R | obiso | n becomes o | only the 5th ames at def | player in tea | m history |
| | | | | | eph 2-6-8, E. Kendric 3-1-4, A. Barr 2-1-3, E | | | | | 51 - 12/16/19 | | |
| | | | | | 5. Stephen 1-0-1 | | | | 9/22/1967 - | | | |
| | | | | | ard 4-0-4, J. Casey 3- | | | | | 1986 - 12/31/ | 1993 | |
| | | | | | afford 3-0-3, R. John | 4 | | | , 9/8/2008 - | 12/29/2013 / 12 - 9/11/20 | 16 | |
| 2-1-3, W. Wo | odyard 2 | 2-0-2, K. | Klug 2-0-2 | 2, A. Woods 2- | 0-2, S. Spence 1-1-2, | | J, JU DIId | | 13011, 12/30 | 12-9/11/20 | | |
| Blackson 1- | 1-2, D. Mo | organ 0 [.] | -2-2, Au. J | ohnson 0-1-1 | | | | | | | n't give up a | |
| | | | | | | | | | | | oday was 9/2 | |
| INTERCEPT | | alia (1) | | | | | | | | | t time this ha e Rams wher | |
| | | CKS (1) | | | | | | | for St. Louis | | | |
| TITANS – N | one | | | | | | | | | | | |
| | | | | | | | | | | | | |
| | | | | | | | | | | | | |

VIKINGS 17, PACKERS 14

At U.S. Bank Stadium, September 18, 2016 Attendance - 66, 813

| | | 1 | 2 | 3 | 4 | от | Total |
|----------|---|----------------|----|---|---|---------|-------|
| VISITOR: | Green Bay Packers | 7 | 0 | 0 | 7 | 0 | 14 |
| HOME: | Minnesota Vikings | 0 | 10 | 7 | 0 | 0 | 17 |
| | | | | | | | |
| Team | Qtr Time Play Description (Extra Point) |) (Drive Info) | | | | Visitor | Home |

| Packers | 1 | 5:39 | J.Nelson 1 yd. pass from A.Rodgers (M.Crosby kick) (5-52, 3:08) | 7 | 0 |
|---------------|-----------|-------|---|-------|------|
| Vikings | 2 | 10:14 | K.Rudolph 8 yd. pass from S.Bradford (B.Walsh kick) (10-54, 4:46) | 7 | 7 |
| Vikings | 2 | 0:27 | B.Walsh 46 yd. Field Goal (8-59, 4:14) | 7 | 10 |
| Vikings | 3 | 2:11 | S.Diggs 25 yd. pass from S.Bradford (B.Walsh kick) (6-87, 2:46) | 7 | 17 |
| Packers | 4 | 12:41 | A.Rodgers 10 yd. run (M.Crosby kick) (10-75, 4:30) | 14 | 17 |
| Paid Attendar | nce: 66,8 | 13 | | Time: | 3:12 |

| | PACKERS | VIKINGS |
|--------------------|---------|---------|
| First Downs | 20 | 15 |
| Rushes/Yards | 23/83 | 22/30 |
| Passing Yards | 180 | 254 |
| Punt Return/Yards | 1/2 | 0/0 |
| KO Return/Yards | 1/21 | 2/62 |
| Passes (A-C-I) | 36-20-1 | 31-22-0 |
| Times Sacked/Yards | 5-33 | 4-32 |
| Punts | 5 | 7 |
| Fumbles/Lost | 4-2 | 2-1 |
| Penalties/Yards | 6-72 | 13-137 |
| Possession Time | 29:42 | 30:18 |

PASSING

VIKINGS - Bradford 22-31-286, 71%, 2 TD, 0 INT - 121.2 PACKERS - Rodgers 20-36-213, 55.5%, 1 TD, 1 INT - 70.7

RUSHING

VIKINGS - A. Peterson 12-19, M. Asiata 6-14, J. McKinnon 2-2 PACKERS – E. Lacy 12-50, A. Rodgers 3-29-1 TD, R. Cobb 1-1

RECEIVING

VIKINGS - S. Diggs 9-182-1 TD, A. Thielen 4-41, K. Rudolph 3-31, C. Johnson 2-15, A. Peterson 2-7, M. Asiata 1-11 PACKERS – J. Nelson 5-73, R. Cobb 5-42, J. Cook 4-31, D. Adams 3-26, R. Rodgers 2-25, J. Starks 1-16

SACKS

VIKINGS - L. Joseph 1.0, D. Hunter 1.0, E. Griffen 1.0, Tom Johnson 1.0, B. Robison 1.0

PACKERS – J. Peppers 1.5, M. Daniels 1.0, C. Matthews 1.0, N. Perry 0.5

TACKLES

VIKINGS - A. Sendejo 8-3-11, H. Smith 5-3-8, L. Joseph 5-3-8, T. Waynes 3-2-5, E. Kendricks 3-2-5, T. Johnson 2-3-5, S. Stephen 3-2-5, D. Hunter 3-1-4, T. Newman 2-1-3, A, Barr 2-1-3, C. Greenway 1-2-3, E. Griffen 2-1-3, B. Robison 1-1-2

PACKERS - L. Gunter 6-0-6, J. Ryan 3-3-6, J. Thomas 5-0-5, B. Martinez 4-1-5, D. Randall 4-0-4, M. Daniels 3-1-4, C. Matthews 3-0-3, H. Clinton-Dix 3-0-3, N. Perry 0-3-3, K. Clark 2-0-2, Q. Rollins 2-0-2, M. Hyde 2-0-2, J. Peppers 1-1-2, L. Guion 1-1-2, D. Jones 1-0-1, K. Fackrell 1-0-1, M. Burnet 0-1-1

INTERCEPTIONS

VIKINGS – T. Waynes 1-4 PACKERS – None

GAME NOTES

• The Vikings are now 18-17 in Sunday Night games and 11-6 at home. Against the Packers, the Vikings are 3-4 on SNF.

 The Vikings improve their record to 51-59-2 vs. the Packers and 27-28 at home. In the month of September, the Vikings are 11-6 vs. Green Bay.

- Jeff Locke tied a team record with 5 punts inside the 20. 1t) 5 Jeff Locke vs. Green Bay, 9/18/2016
 - 1t) 5 Chris Kluwe vs. Atlanta, 9/9/2007
 - 1t) 5 Mitch Berger @ Indianapolis, 12/24/2000
 - 1t) 5 Mitch Berger @ Chicago, 9/15/1996
 - 1t) 5 Mike Saxon vs. New Orleans, 11/6/1994
 - 1t) 5 Fred Cox vs. Los Angeles, 11/3/1963

The Vikings set a new home attendance record.

- 66,813 vs. Green Bay, 9/18/2016 1)
- 2) 64,482 vs. Green Bay, 11/2/2003

• Stefon Diggs becomes only the 3rd receiver to have back to back 100 yard games receiving in weeks one and two and the first since Cris Carter in 1997.

- Gene Washington, 1969 (152, 172) 1)
- Cris Carter, 1997 (121, 107) 2)
- 3) Stefon Diggs, 2016 (103, 182)

Stefon Diggs receiving yards after two games start of season ranks 2nd most.

- 324 Gene Washington, 1969 1)
- 2) 285 Stefon Diggs, 2016
- 232 Sammy White, 1981 3)

Sam Bradford set a team record for most passing yards in first game played as Vikings QB.

- 1) 286 Sam Bradford vs. Green Bay, 9/18/2016
- 2) 250 Fran Tarkenton vs. Chicago, 9/17/1961
- 3) 234 Tony Adams vs. Green Bay, 10/4/1987

• The Vikings defense 5 sacks of Aaron Rodgers set a team record for most career opponent QB sacks.

- 52 Aaron Rodgers, Green Bay, 2005-16
- 50 Brett Favre, Green Bay, 1991-2007
- 45 Greg Landry, Detroit, 1969-77 3)

Kyle Rudolph moved into 4th place all-time among Tight Ends in career receptions.

- 498 Steve Jordan, 1982-94 1)
 - 208 Visanthe Shiancoe, 2007-11
 - 192 Jim Kleinsasser, 1999-11
 - 189 Kyle Rudolph, 2011-16
 - 186 Jermaine Wiggins, 2004-06

1)

2)

2) 3)

4)

5)

VIKINGS 22, PANTHERS 10 At Bank of America Stadium, September 25, 2016

Attendance – 73, 813

| Attendance - | - /3, 813 | | | | | | | | | | |
|---|--|---------------------|------------|---|---|---|---|---|--|-----------------|-----------|
| | | | | | | 1 2 | 2 | 3 | 4 | OT | Total |
| VISITOR: | Minnesota Vikings | | | | | | 6 | 8 | 6 | 0 | 22 |
| HOME: | Ca | rolina Pa | nthers | | | 10 | 0 | 0 | 0 | 0 | 10 |
| | | | | | Scoring Pla | ys — | | | | | |
| Team | Qtr | Time | Play Des | cription (Extra Poin | t) (Drive Info) | | | | | Visitor | Home |
| Panthers | 1 | 10:52 | G.Gano 4 | 8 yd. Field Goal (7-48, | 4:08) | | | | | 0 | 3 |
| Panthers | 1 | 5:20 | C.Newton | i 3 yd. run (G.Gano kic | k) (7-57, 3:51) | | | | | 0 | 10 |
| Vikings | 1 1:44 C.Newton sacked in end zone by D.Hunter for a Safety | | | | | | | | | 2 | 10 |
| Vikings | 2 3:21 M.Sherels 54 yd. punt return (kick failed, wr) | | | | | | | | | 8 | 10 |
| Vikings | 3 9:43 K.Rudolph 15 yd. pass from S.Bradford (J.McKinnon ru | | | | | | 9, 5:17) | | | 16 | 10 |
| Vikings | 4 | 13:14 | B.Walsh 2 | 28 yd. Field Goal (7-33 | , 2:46) | | | | | 19 | 10 |
| Vikings | 4 | 5:07 | B.Walsh 3 | 31 yd. Field Goal (11-4 | 9, 5:55) | | | | | 22 | 10 |
| Paid Attendar | nce: 73,81 | .3 | | | | | | | | Tir | ne: 3:05 |
| - | | | INGS | PANTHERS | | | | GAM | E NOTES | | |
| First Downs Rushes/Yarc | | 13 24/5 | 58 | 18 28/105 | | • The | e Vikings im | prove their | record to 8 | -5 vs. Carolina | a and 2-2 |
| Passing Yard | | 153 | | 20/105 | | | /. In the mo hers. | nth of Sept | ember, the | Vikings are 3- | 2 vs. the |
| Punt Return | | 2/58 | 8 | 2/0 | | Pant | ners. | | | | |
| KO Return/Y | | 3/58 | | 2/44 | | • Las | st time the V | ikings were | e 3-0 was 20 | 09. | |
| Passes (A-C- Times Sacke | , | | 18-0 ° | 36-22-3 8-64 | | • Th | a last time tl | he Vikinas h | ad a safety | was Jared Al | len vs |
| Punts | u/ faius | 2-10 7 | D | 0-04 4 | | Denv | /er, 12/4/20 | 11 before D | anielle Hun | ter recorded | his |
| Fumbles/Lo | st | 1-0 | | 0-0 | | career first. This was the first on the road since 1 | | | | ad since 10/5 | /2003 vs. |
| Penalties/Ya | | 6-42 | | 10-65 | | Atla | nta. | | | | |
| Possession Time 25:08 34:52 PASSING VIKINGS – S. Bradford 18-28-171, 64.3%, 1 TD, 0 INT – 93.0 PANTHERS – C. Newton 21-35-262, 60%, 0 TD, 3 INT - 47.6, D. Anderson 1-1- 3, 100%, 0 TD, 0 INT - 79.2 | | | | | • Tom Johnson intercepted his first career pass. He becomes the 11th defensive tackle in intercept a pass. He joins Kevin Williams with 5, Keith Millard 2, Tim Newton 2, Henry Thom- as 2, Jason Fisk 2, Alan Page 1, Jim Prestel 1, James White 1, Charles Johnson 1, and John Randle with 1. | | | | | | |
| RUSHING VIKINGS – J | l. McKinr – C. Arti: | non 16-4 s-Payne | | ata 6-15 Newton 7-26-1 TD, I | F. Whittaler 5-22, T. | Danielle Hunter becomes only the second player in team history to have a safety and fumble returned for a touch- down in the same season. 1t) 1 Jared Allen, 2009 (54t) 1t) 1 Danielle Hunter, 2016 (24t) | | | | | |
| | K. Rudolp | | | iggs 4-40, A. Thieler | 1 3-29, R. Ellison | • Trae Waynes becomes the first player to have two consecu- tive games with an interception since Captain Munnerlyn did so back in 10/26/2014 - 11/2/2014. | | | | | |
| PANTHERS | – G. Olse | en 6-64, | F. Whittak | . McKinnon 1-2 ker 5-34, C. Brown 4 [.] Payne 1-11 | -57, T. Ginn 3-62, M | • Harrison Smith tied Antoine Winfield for 4th place all-time for most QB sacks by a defensive back in a career with 6.5. | | | | | |
| B. Robison 1 | KINGS – E. Griffen 3.0, H. Smith 1.0, L. Joseph 1.0, A. Barr 1.0, D. Hunter 1.0 | | | | | | Kyle Rudolph moved into 3rd place all-time among Tight Ends in career receptions. 1) 498 Steve Jordan, 1982-94 2) 208 Visanthe Shiancoe, 2007-11 3) 196 Kyle Rudolph, 2011-16 4) 192 Jim Kleinsasser, 1999-11 | | | | g Tight |
| 6-0-6, A. Ser 5, D.Hunter Robison 2-1 PANTHERS 1-4-5, K. Ealy | TKINGS – E. Kendricks 7-5-12, A. Barr 9-2-11, L. Joseph 2-5-7, T. Waynes -0-6, A. Sendejo 4-2-6, H. Smith 6-0-6, C. Munnerlyn 3-3-6, T. Newman 4-1- , D.Hunter 1-4-5, S. Stephen 1-4-5, E. Griffen 3-1-4, C. Greenway 2-1-3, B. obison 2-1-3, T. Johnson 3-0-3, E. Lamur 1-0-1, M. Alexander 0-1-1 ANTHERS – L. Kuechly 9-4-13, T. Davis 7-3-10, K. Coleman 2-5-7, K. Short -4-5, K. Ealy 0-4-4, L. Edwards 2-1-3, J. Bradberry 2-1-3, R. McClain 2-1-3, S. otulelei 0-2-2, T. Boston 1-0-1, M. Addison 1-0-1, C. Johnson 1-0-1, V. Butler | | | | | | in career ya 307 Steve Jo 424 Visanthe 947 Kyle Ru | ards. rdan, 1982-9 Shiancoe, 2 dolph, 201 noved into eer TD's. n, 1982-94 olph, 2011-1 | 94 007-11 1-16 2nd place t | II-time among | |
| INTERCEPT VIKINGS – 7 PANTHERS | . Wayne | s 1-0, T. I | Newman | 1-0, Tom Johnson 1- | -5 | • Bria | | | | rk for his care | er with |

VIKINGS 24, GIANTS 10

At U.S. Bank Stadium October 3, 2016 Attendance - 66,690

| | 1 | 2 | 3 | 4 | ОТ | Total |
|-------------------|---|---|---|---|----|-------|
| New York Giants | 0 | 3 | 0 | 7 | 0 | 10 |
| Minnesota Vikings | 7 | 7 | 3 | 7 | 0 | 24 |
| | | | | | | |

Time Play Description (Extra Point) (Drive Info)

- 1 6:28 M.Asiata 1 yd. run (B.Walsh kick) (6-41, 2:42)
- 2 7:59 K.Rudolph 7 yd. pass from S.Bradford (B.Walsh kick) (9-65, 4:56)

6-37

35:32

- 2 0:02 J.Brown 40 yd. Field Goal (11-44, 2:44)
- 3 7:39 B.Walsh 44 yd. Field Goal (6-17, 2:16)
- 4 13:38 O.Darkwa 1 yd. run (J.Brown kick) (5-91, 1:47)
- 4 9:20 J.McKinnon 4 yd. run (B.Walsh kick) (8-76, 4:18)

| | GIANTS | VIKINGS | GAME NOTES |
|--------------------|---------|---------|--|
| First Downs | 18 | 20 | |
| Rushes/Yards | 18/78 | 33/104 | • The Vikings improve their record to 16-12 vs. the Giants, 8-5 at |
| Passing Yards | 261 | 262 | home. |
| Punt Return/Yards | 1/0 | 2/13 | |
| KO Return/Yards | 3/94 | 2/29 | The Vikings improve their MNF record to 27-31 and 14-9 at |
| Passes (A-C-I) | 45-25-1 | 36-26-0 | home. This ends a seven game losing streak and is the Vikings |
| Times Sacked/Yards | 0-0 | 0-0 | first MNF win since 10/5/2009 vs. Green Bay. |
| Punts | 6 | 6 | This was the first Vikings game since 12/2/2001 @ Pittsburgh, |
| Fumbles/Lost | 1-1 | 0-0 | where neither team recorded a quarterback sack |

PASSING

Penalties/Yards

Possession Time

Qtr

VIKINGS - S. Bradford 26-36-262, 72.2%, 1 TD, 0 INT - 101.9 GIANTS - E. Manning 25-45-262, 55.5%, 0 TD, 1 INT - 63.3

8-69

24:28

RUSHING

VIKINGS – J. McKinnon 18-85-1 TD, M. Asiata 6-6-1 TD, S. Bradford 4-6, Z. Line 3-6, C. Patterson 1-2 GIANTS- O. Darkwa 12-48-1 TD, B. Rainey 4-22, P. Perkins 2-8

RECEIVING

VIKINGS – K. Rudolph 5-55-1 TD, S. Diggs 5-47, C. Patterson 5-38, J. McKinnon 3-10, C. Johnson 2-70, A. Thielen 2-21, M. Asiata 2-12, M. Pruitt 1-7, R. Ellison 1-2

GIANTS - B. Rainey 7-43, V. Cruz 5-50, W. Tye 4-43, S. Shepard 4-30, O. Beckham 3-23, P. Perkins 2-72

SACKS

VIKINGS - None **GIANTS** – None

TACKLES

VIKINGS – H. Smith 6-3-9, C. Munnerlyn 7-1-8, E. Kendricks 6-2-8, A. Sendejo 3-1-4, T. Newman 3-1-4, A. Barr 3-0-3, L. Joseph 2-13, Tom Johnson 2-0-2, X. Rhodes 2-0-2, D. Hunter 2-0-2, E. Griffen 1-0-1, S. Stephen 0-1-1 GIANTS – L. Collins 9-1-10, T. Wade 6-0-6, L. Hall 3-3-6, J. Casillas 3-3-6, K. Robinson 3-3-6, A. Adams 2-4-6, K. Sheppard 2-3-5, D. Harrison 3-1-4, D. Kennard 2-2-4, O. Vernon 3-0-3, J. Pierre-Paul 1-2-3, M. Hunter 2-0-2, J. Jenkins 2-0-2, J. Hankins 1-1-2, J. Bromley 0-1-1, R. Okwara 0-1-1

INTERCEPTIONS

VIKINGS - X. Rhodes 1-29 **GIANTS** – None

tsburgh, where neither team recorded a quarterback sack. Kyle Rudolph tied a team record for most consecutive games with a touchdown by a TE. 1t) 3 Joe Senser, 11/2/80 - 11/16/1980 1t) 3 Joe Senser, 12/14/80 - 9/5/1981 1t) 3 Joe Senser, 11/15/81 - 11/29/1981 1t) 3 Visanthe Shiancoe, 10/5/09 - 10/18/2009 1t) 3 Kyle Rudolph, 11/11/12 - 12/2/2012 1t) 3 Kyle Rudolph, 9/18/16 - 10/3/2016 Sam Bradford's passing completion pct. ranks 3rd highest in a MNF game in team history. 1) 78.7 Daunte Culpepper @ Philadelphia, 9/20/2004 2) 77.4 Brett Favre vs. Green Bay, 10/5/2009 3) 72.2 Sam Bradford vs. N.Y. Giants, 10/3/2016 Stefon Diggs receiving yards after 4 games ranks 6th most. 1) 434 Randy Moss, 2003 2) 397 Gene Washington, 1969 3) 393 Sammy White, 1982 4) 390 Jake Reed, 1996 5) 388 Ahmad Rashad, 1979 6) 372 Stefon Diggs, 2016 Kyle Rudolph becomes the 3rd TE to reach 200 career receptions 1) 498 Steve Jordan, 1982-94 2) 208 Visanthe Shiancoe, 2007-11 3) 201 Kyle Rudolph, 2011-16 • Kyle Rudolph becomes the 3rd TE to reach 2,000 career yards. 1) 6,307 Steve Jordan, 1982-94 2) 2,424 Visanthe Shiancoe, 2007-11 3) 2,002 Kyle Rudolph, 2011-16 Kyle Rudolph becomes the 2nd TE to reach 25 career receiving TDs. 1) 28 Steve Jordan, 1982-94 2) 25 Kyle Rudolph, 2011-16



Visitor Home 0

0

3

3

10

10

7

14

14

17

17

24



VIKINGS 31, TEXANS 13 At U.S. Bank Stadium October 9, 2016

Attendance – 66,683

| Attendance – | 66,683 | | | | | | | | | | | | | | | | |
|---|--|------------------|---|-----------------------------------|------------------|---|---|----------------|-------------------------|------------------|---------|--|------------|---------------|-------------|----------------|-----|
| | | | | | | 1 | 2 | 3 | 4 | от | Total | | | | | | |
| VISITOR: | : Houston Texans | | | | | 0 | 6 | 0 | 7 | 0 | 13 | | | | | | |
| HOME: | Minnesota Vikings | | | 1 | 14 | 10 | 0 | 7 | 0 | 31 | | | | | | | |
| | | | | | Scoring Plays | 5 | | | | | | | | | | | |
| Team | Qtr | Time | Play De | escription (Extra Point) (Driv | ve Info) | | | | | Visitor | Home | | | | | | |
| Vikings | 1 | 11:23 | A.Thiele | n 36 yd. pass from S.Bradford (| B.Walsh kick) (8 | 3-84, 3:3 | 37) | | | 0 | 7 | | | | | | |
| Vikings | 1 | | | a 1 yd. run (B.Walsh kick) (8-55, | | | , | | | 0 | 14 | | | | | | |
| Vikings | 2 | | B.Walsh 19 yd. Field Goal (15-58, 6:19) | | | | | | | 0 | 17 | | | | | | |
| Vikings | 2 | | | els 79 yd. punt return (B.Walsh k | | | | | | 0 | 24 | | | | | | |
| Texans | 2 | | N.Novak 38 yd. Field Goal (8-55, 3:04) | | | | | | | 3 | 24 | | | | | | |
| Texans | 2 | | N.Novak 30 yd. Field Goal (10-42, 2:04) | | | | | | | 6 | 24 | | | | | | |
| Vikings | 4 | | C.Patterson 9 yd. pass from S.Bradford (B.Walsh kick) (9 | | | | 42) | | | 6 | 31 | | | | | | |
| Texans | 4 | | D.Hopkins 1 yd. pass from B.Osweiler (N.Novak kick) (12-75, 4:42) | | | | | | | 13 | 31 | | | | | | |
| יכאמויש איז איז איז איז איז איז איזעטרוש איז איזעטרויש איז איזעטרויש איז איזעטרויש איז איזעטרויש איז איזעטרויש א | | | | | | | | | | | | | | | | | |
| F: 1 D | | TEX 16 | ANS | VIKINGS | | | | | E NOTES | | | | | | | | |
| First Downs | Rushes/Yards | | ~ | 22 | | | | | | vas 2009. Thi | | | | | | | |
| | | | 9 | 37/96 | | eighth time; 1973, 1974, 1975, 1998, 20 | | | 00, 2003, 200 |)9, and | | | | | | | |
| Passing Yard | | 155 | | 255 | | 2016. | , | | | | | | | | | | |
| Punt Return | | 3/47 3/68 | | 4/100 | | • The | last time th | e Vikinas v | on 8 straig | ht regular sea | ason | | | | | | |
| | KO Return/Yards | | | 3/50 | | The last time the Vikings won 8 straig games was 2002-03 before today. This longest streak in team history. | | | | | | | | | | | |
| | Passes (A-C-I) | | 9-1 | 30-22-0 | | | | | | | | | | | | | |
| Times Sacked/Yards Punts | | 4-29 5 | | 2-16 5 | | , - | 12/01/1974 | | | | | | | | | | |
| Fumbles/Lost | | 5 1-0 | | 5 0-0 | | 2) 12 09/28/1969 - 12/14/1969 3) 10 12/20/1999 - 10/22/2000 | | | | | | | | | | | |
| | Penalties/Yards | | | 9-97 | | | 12/20/1999 09/16/197 | | | | | | | | | | |
| | Possession Time | | 2 | 37:28 | | ., . | 9 11/08/199 | | | | | | | | | | |
| 103303310111 | 1055055101111110 | | 2 | 57.20 | | 6t) 8 12/21/1997 - 10/25/1998 | | | | | | | | | | | |
| | | | | | | | 3 12/15/200 | | | | | | | | | | |
| PASSING | | | | | | 6t) 8 | 8 12/20/20 | 15 - 10/09/2 | 2016 | | | | | | | | |
| VIKINGS – S. Bradford 22-30-271, 73.3%, 2 TD, 0 INT – 123.1 | | | | | | | | | e ve coud fou | most sombin | ad kidk | | | | | | |
| TEXANS – B. Osweiler 19-42-184, 45.2%, 1 TD, 1 INT - 56.1 | | | | | | Marcus Sherels tied a team record for most combined kick return touchdowns in a career. | | | | | | | | | | | |
| | | | | | | | Percy Harvin, | | | | | | | | | | |
| RUSHING | | | | | | | Marcus She | | |) | | | | | | | |
| VIKINGS – M. Asiata 14-55, 1 TD, J. McKinnon 20-36, C. Patterson 1-7, S. | | | | | | | | | - | | | | | | | | |
| Bradford 2- (-2) | | | | | | Marcus Sherels set a team record for most punt return touchdowns in a season. 2 Marcus Sherels, 2016 | | | | | | | | | | | |
| TEXANS – A. Blue 6-39, L. Miller 8-20 | | | | | | | | | | | | | | | | | |
| | | | | | | | | | ime [.] Marcus | s Sherels, 2015 | | | | | | | |
| RECEIVING | | | | | | 20, 11 | ourceen(in) | , chines, lase | cu | 5 51161615, 2015 | | | | | | | |
| VIKINGS – A. Thielen 7-127, 1 TD, C. Patterson 4-39, 1 TD, J. Wright 4-32, M. | | | | | | • Ada | am Thielen l | nad his first | 100 yard g | ame receiving | g with | | | | | | |
| Asiata 3-46, K. Rudolph 2-15, J. McKinnon 1-10, C. Johnson 1-2 | | | | | | 127 yards and career high 7 receptions. | | | | | | | | | | | |
| TEXANS – D. Hopkins 5-56, 1 TD, J. Strong 5-39, C. Fiedorowicz 4-61, R. Grif- | | | | | | Ma | | | h a G wat w lav | | - 100 | | | | | | |
| fin 2-8, B. Mi | ller 1-12, | W. Fulle | er 1-4, L. | Miller 1-4 | | | ount return | | | /er to have tw | 0 100 | | | | | | |
| CACKE | | | | | | | Marcus She | | | /2013 | | | | | | | |
| SACKS | | | | | | 2) 107 Charlie West vs. Washington, 11/3/1968 | | | | | | | | | | | |
| | VIKINGS – B. Robison 2.0, D. Hunter 1.0, Tom Johnson 1.0 TEXANS – W. Mercilus 1.5, A. Smith 0.5 | | | | | | 3) 101 Leo Lewis vs. Tampa Bay, 10/1/1989 | | | | | | | | | | |
| IEAANS - W | . Merciic | 15 T.J, A. | Smith | | | 4) 10 | 0 Marcus S | herels vs. H | ouston, 10/ | 9/2016 | | | | | | | |
| TACKLES | | | | | | | | | | nes without tl | nrowing | | | | | | |
| VIKINGS – H. Smith 5-3-8, A. Sendejo 2-4-6, C. Munnerlyn 5-1-6, L. Jospeh 4-2-6, E. Kendricks 5-0-5, E. Griffen 0-4-4, S. Stephen 2-1-3, B. Robison 2-1-3, D. Hunter 1-2-3, A. Barr 2-1-3, Tom Johnson 2-0-2, X. Rhodes 2-0-2, C. Green- | | | | | | an interception, tied for 2nd best in team history. 1) 5 Fran Tarkenton, 10/21/73 - 11/19/1973 2t) 4 Sam Bradford, 9/18/16 - 10/9/2016 2t) 4 Christian Ponder, 9/9/12 - 9/30/2012 2t) 4 Brett Favre, 11/1/09 - 11/29/2009 2t) 4 Randall Cunningham, 9/20/98 - 10/18/1998 2t) 4 Warren Moon, 10/30/95 - 11/19/1995 | | | | | | | | | | | |
| | | | | | | | | | | | | way 2-0-2, M. Alexander 1-0-1 | | | | | |
| | | | | | | | | | | | | TEXANS – B. McKinney 5-5-10, J. Clowney 7-1-8, C. James 6-1-7, J. Simon | | | | | |
| 3-3-6, K. Johnson 4-1-5, C. Covington 3-2-5, J. Joseph 3-1-4, B. Cushing 2-2-4, | | | | | | | | | | | | | | | | | |
| W. Mercilus 2-1-3, A. Bouye 2-0-2, V. Wilfork 1-1-2, K. Dillon 1-1-2, C. Moore | | | | | | | | | | | | 2t) 41 | Tommy Kran | ner, 9/7/86 - | 9/28/1986 | | |
| 1-1-2, A. Smith 0-2-2, Q. Demps 0-2-2, A. Dent 1-0-1, J. Heath 1-0-1, B. Scar- | | | | | | | | | | | | . Ma | | movedint | o 2nd place | all-time for p | unt |
| lett 0-1-1, D. | кeader (| J-1-1 | | | | | rcus Shereis n yards. | moved int | o znu place | an-une for p | ant | | | | | | |
| | | | | | | 1) | | o Lewis, 198 | 1-91 | | | | | | | | |
| | | o 1-2 | | | | 2) 3) | 1,688 M | arcus Sher | els, 2010-16 | 5 | | | | | | | |
| | VIKINGS – A. Sendejo 1-2 TEXANS – None | | | | | | | avid Palmer, | 1994-2000 | | | | | | | | |
| I EARING - IN | UNE | | | | | | | | | | | | | | | | |



u.s. bank stadium INAUGURAL SEASON



•

• Includes Updated Career Statistics Updated Coach and Player Bios Not Included in Media Guide



MACKENSIE ALEXANDER #20

POSITION: CORNERBACK HEIGHT/WEIGHT: 5-10/192 DOB: 11-12-93 HOMETOWN: IMMOKALEE, FL COLLEGE: CLEMSON ACQUIRED: D2 (#54) '16 NFL SEASON: R VIKINGS SEASON: R

 2016 GP/GS
 Career GP/GS
 Playoffs GP/GS

 5/0
 5/0
 0/0

 • Semifinalist for the Jim Thorpe Award and selected 2nd-team

 Semifinalist for the Jim Thorpe Award and selected 2nd-team All-American in 2015.

 Declared for the NFL Draft following his redshirt sophomore season after leading Clemson to a National Championship Game berth against Alabama his final season at Clemson.

 Proud of his Haitian heritage, his parents moved to Florida in 1980 and earned their living in the fruit and citrus fields.

OFF THE FIELD Honored by Collier County, Florida, when June 28, 2016, was recognized as Mackensie Alexander Day to honor his success and charitable works...Twin brother, Mackenro, played at Auburn and Northeast Mississippi Community College before transferring to Iowa State, where he currently plays...Born to Haitian immigrants in South Florida who picked tomatoes and oranges to provide for the family...Friends with Raiders 2016 1st-round selection S Karl Joseph and his family who also share the Haitian heritage...Teamed up with Adidas to donate \$10,000 worth of shoes to the Collier County Boys and Cirls Club in his hometown just days after being drafted...

PRO Posted his 1st career PD vs. Houston (10/9/16)...Notched his 1st career tackle at Carolina (9/25/16)...Made his NFL debut at Tennessee (9/11/16)...Selected with the 54th overall pick in the 2016 NFL Draft...Tearmmates at Clemson in the defensive backfield with Vikings 7th-rounder Jayron Kearse...Was the 2nd of 9 Clemson Tigers to be picked in the 2016 draft, and 7 of the 9 Clemson selections were on the defensive side of the ball, including 3 DBs.

2016 Tallied 1 solo tackle and his 1st career PD vs. Houston (10/9)...Competed on special teams vs. NY Giants (10/3)... Posted his 1st career tackle at Carolina (9/25)...Competed on

CATCH A TIGER

Mackensie Alexander was the third member of the Clemson draft class in 2016 that saw 9 Tigers get selected, the 2ndmost from a school behind Ohio State's 12. Alexander is the highest-drafted Clemson player by the Vikings in team history, and he marked the 4th time in the past 5 years the Vikings have selected a DB in the 1st or 2nd rounds of the Draft. Alexander was teammates with Vikings 7th-round pick safety Jayron Kearse in the Clemson defensive backfield

2016 DRAFTEES BY COLLEGE

| Ohio State12 | |
|--------------|--|
| Clemson9 | |

defense and special teams vs. Green Bay (9/18)...Notched 1 special teams tackle in his NFL debut at Tennessee (9/11).

COLLEGE Declared for the NFL Draft following his redshirt sophomore season...Allowed only 2 TDs in his collegiate career and none in his final 23 games...Key cog on the back end of 2 nationally ranked defenses in 2014 and '15...Named a semifinalist for the Jim Thorpe Award as well as selected 2nd-team All-American by the AP in his final season at Clemson...Recorded 4 tackles in the National Championship game against Alabama (1/11/16) before leaving the game with a hamstring injury... Had 30 tackles and 6 PBUs in his redshirt sophomore season in 2015...Was selected 1st-team freshman All-American by FWAA and Honorable Mention All-ACC by both the media and coaches in 2014...Had 22 tackles, 2 TFL, 6 PBUs and 1 FR in 13 games as a redshirt freshman...Redshirted in 2013 after suffering an injury in the preseason.

PREP Was rated the #4 overall player in the nation and #2 player in Florida by ESPN...Played in the U.S. Army All-American game...1st-team all state selection as a senior... Helped his Immokalee HS team to an 11-4 record and a berth in SA title game in 2012...Totaled 139 tackles and 10 INTs in his HS career...Also ran track and wrestled...Rated in the top-15 wrestlers in Florida in his weight class.



ALEXANDER'S NFL TOTALS

| | Tackl | es | | | | | | | | Special |
|---------------|-------|-------|-------|-------|------|-----|-----|-----|-------|---------|
| YearGP/GS | Solo | Asst. | Total | Sacks | INTs | PBU | TFL | QBH | FF/FR | Teams |
| 2016 (Min)5/0 | 1 | 1 | 2 | 0.0 | 0 | 1 | 0 | 0 | 0/0 | 1 |
| Totals5/0 | 1 | 1 | 2 | 0.0 | 0 | 1 | 0 | 0 | 0/0 | 1 |

SINGLE-GAME CAREER HIGHS

| Tackles | 1 | at | Carolina, 9 | /25/16 |
|----------------------|---|----|-------------|---------|
| Special Teams Tackle | 1 | at | Tennessee | 9/11/16 |



2016 GP/GS

5/1

MATT ASIATA #44

POSITION: RUNNING BACK HEIGHT/WEIGHT: 6-0/219 DOB: 7-24-87 HOMETOWN: SANTA ANA, CA

Playoffs GP/GS

2/0

COLLEGE: UTAH ACOUIRED: FA '12 NFL SEASON: 5 VIKINGS SEASON: 5

63/11 · Worked in an industrial supply warehouse and continued to train and pursue his NFL dreams during 2011 season following his release by Vikings.

Career GP/GS

· Rushed for 3 TDs on 3 different occasions- vs. Philadelphia (12/15/13), vs. Atlanta (9/28/14) and vs. Washington (11/2/14)-2nd most by a Viking in a career trailing only Adrian Peterson who has accomplished the feat 5 times.

OFF THE FIELD Earned degree in criminal justice...Married to Tangi, couple has 5 children...While out of football for most of 2011, he worked in an industrial supply warehouse in Utah... Brother, Shawn, played RB at Utah.

PRO Has appeared in 63 games and started 11 in his career... Ranks 2nd in Vikings history by rushing for 3 TDs in 3 career games: vs. Philadelphia (12/15/13), vs. Atlanta (9/28/14) and vs. Washington (11/2/14)...Contributed primarily on special teams in 2015, recording a career-high 6 special teams tackles... Led team with 10 TDs (9 rushing, 1 receiving) while rushing for a career-best 570 yards in 2014, serving as the Vikings primary ball carrier in the absence of Adrian Peterson...Had 1st career start against Philadelphia (12/15/13) and rushed for 3 TDs...Ran for career-high 115 yards in the 2013 finale vs. Detroit (12/29/13), the final game played in the Metrodome...Signed by Vikings on 1/12/12...Spent part of opening week of 2011 on Vikings practice squad before his release on 9/7/11...Joined Vikings as a rookie free agent for 2011 training camp and preseason.

2016 Notched his 14th career rushing TD, 7th from the 1-yard line, and totaled 55 yards on 14 carries (3.9 average) and 46 yards on 3 receptions (15.3 average) vs. Houston (10/9)...Scored a 1st quarter TD on a 1-yard rush, finishing with 6 yards on 6 carries, vs. NY Giants (10/3)...Recorded 6 carries for 15 yards and 1 reception for 4 yards at Carolina (9/25)...Posted 14 yards on 6 carries and 11 yards on 1 reception vs. Green Bay (9/18)...Gained 13 yards on 4 carries in the season-opener at Tennessee (9/11).

2015 Played in all 16 games for the 2nd time in his career... Saw action in his 2nd career playoff game...A special teams contributor, corralling a career-high 6 special teams tackles... Had 29 carries for 112 yards yards (3.9 avg) and caught 19 passes for 132 yards (6.9 avg)...Tied his season best with 5 carries and had a season-high 28 rushing yards vs. Chicago (12/20/16).

2014 Appeared in 15 games and started a career-high 9.. Set career highs and led the team in rushing attempts (164), rushing yards (570) and rushing TDs (9)...Ranked 3rd in the NFL with 9 rushing TDs...Recorded 3 rushing TDs vs. Atlanta (9/28) and vs. Washington (11/2), both wins...Caught a career-best 7 passes for a career-high 50 receiving yards at Detroit (12/14)... Rushed for a season-high 91 yards on 19 carries in the season finale win vs. Chicago (12/28).

2013 Played an integral part on special teams and filled in at RB late in the season due to injuries...Tied franchise record with 3 rushing TDs in 1st career start against Philadelphia (12/15)... Became the 1st NFL player since Daunte Culpepper (9/3/00) to rush for 3 TDs in his 1st career start...Had 30 carries for 51 yards vs. Philadelphia...Ran for a career-high 115 rushing yards on 14 carries in the season finale vs. Detroit (12/29).

2012 Saw action in all 16 regular season games and Wild Card playoff...Caught 1st career pass and returned a pair of kickoffs in season opener vs. Jacksonville (9/9)...Had 2 rushing attempts vs. Tennessee (10/7)...Made 53-man roster coming out of preseason after being out of football in 2011.

2011 Signed with the Vikings as an undrafted free agent after the lockout was lifted and spent training camp and preseason with the club...Signed to practice squad on 9/5 and released from practice squad 2 days later on 9/7...Spent rest of 2011 out of football

COLLEGE Ended Utah career ranked 3rd in school history with 24 career rushing TDs...His 26 career TDs tied for 3rd in school history...Had 3 career 100-yard games...Ended tenure at Utah ranked 14th in career rushing yards with 1,748...Scored gamewinning 3-yard TD against BYU as a senior...Ran for career-high 156 yards on 36 carries against Utah State in 2009...Ran for 12 TDs in 2008...Had 3 passing completions in 2008, throwing 2 for TDs...Broke leg in collegiate debut against Oregon State in 2007.

PREP Was a standout RB at Hunter High in West Valley, UT... Played basketball and football...Helped team win Utah Class 5A state titles in football and basketball as a junior.

ASIATA'S NFL TOTALS

| | | RU | SHING | | | | RE | CEIVING | | | |
|----------------|-----|------|-------|----|----|----|-----|---------|----|----|-----|
| YearGP/GS | No. | Yds. | Avg. | Lg | TD | No | Yds | Avg | Lg | TD | STT |
| 2012 (Min)16/0 | З | 9 | 3.0 | 5 | 0 | 1 | 2 | 2.0 | 2 | 0 | 4 |
| Playoffs1/0 | 0 | 0 | 0.0 | 0 | 0 | 0 | 0 | 0.0 | 0 | 0 | 0 |
| 2013 (Min)11/1 | 44 | 166 | 3.8 | 39 | З | 5 | 13 | 2.6 | 8 | 0 | 0 |
| 2014 (Min)15/9 | 164 | 570 | 3.5 | 19 | 9 | 44 | 312 | 7.1 | 41 | 1 | 1 |
| 2015 (Min)16/0 | 29 | 112 | 3.9 | 19 | 0 | 19 | 132 | 6.9 | 22 | 0 | 6 |
| Playoffs1/0 | 0 | 0 | 0.0 | 0 | 0 | 1 | 13 | 13.0 | 13 | 0 | 0 |
| 2016 (Min)5/1 | 36 | 103 | 2.9 | 12 | 2 | 7 | 73 | 10.4 | 23 | 0 | 0 |
| Total63/11 | 276 | 960 | 3.5 | 39 | 14 | 76 | 532 | 7.0 | 41 | 1 | 11 |
| Plavoffs2/0 | 0 | 0 | 0.0 | 0 | 0 | 1 | 13 | 13.0 | 13 | 0 | 0 |

Other: 9 KO Returns, 130 yards, 14.4 avg., 22 long SINGLE-GAME CAREER HIGHS

Rushing Yards......115..... vs. Detroit, 12/29/13 Receptions......7.....at Detroit, 12/14/14 Receiving Yards 50.... at Detroit, 12/14/14

| ASIATA'S TOUCHDOWNS | | DI AM | | | 3RD TI | ME'S A | CHARM | 4 | |
|--|--------------------|----------------|------------|-------------|----------------|--------------|-------------|------------|-------|
| GAME vs. Philadelphia, 12/15/13 | 1 mm | PLAY | | Matt Asia | ta has shown | a nose fo | r the end | zone, pos | sting |
| vs. New England, 9/14/14 | | | | | nes with 3 ru | | | | |
| vs. Atlanta, 9/28/14 | | | | Vikings his | story behind l | oackfield m | ate Adria | n Petersor | n, w |
| vs. Washington, 11/2/14 | | | | | ved the feat | | | | |
| at Detroit, 12/14/14 at Miami, 12/21/14 | | | | | siata has 14 | | | | |
| vs. New York Giants, 10/3/16 | | 1 run | | finding the | e end zone ap | proximately | / every 20 | attempts. | |
| vs. Houston Texans, 10/9/16 | | | | CAREER 3-TO | RUSHING GAME | S BY VIKINGS | | | |
| Total | 15 (1 | 4 run, 1 pass) | | | terson | | | | 5 |
| ASIATA'S 100-YARD GAME | | | | | ta | | | | |
| GAME | | HES-YDS-TDs | | Chuck Fore | eman | | | | 2 |
| vs. Detroit, 12/29/13 | | 14-115-0 | | | | | | | |
| ASIATA CAREER GAME-BY-GAME (*-start) | | | | | | | | | |
| 2012Att. | Yards | Avg. | Long | TD | No. | Yards | Avg. | Long | 1 |
| 9/9Jacksonville0 | 0 | 0.0 | 0 | 0 | 1 | 2 | 2.0 | 2 | |
| 10/7 Tennessee2 | 8 | 4.0 | 5 | 0 | 0 | 0 | 0.0 | 0 | |
| 12/23 @ Houston1 | 1 | 1.0 | 1 | 0 | 0 | 0 | 0.0 | 0 | |
| Totals GP/GS: 16/0 | 9 | 3.0 | 5 | 0 | 1 | 2 | 2.0 | 2 | |
| PLAYOFFS | | | | | | | | | |
| 1/5/13 @ Green Bay 0 | 0 | 0.0 | 0 | 0 | 0 | 0 | 0.0 | 0 | |
| 2013MINNESOTAAtt. | Yards | Ave | long | TD | No. | Yards | Ave | Long | |
| 12/15 Philadelphia* | Tarus 51 | Avg. 1.7 | Long 10 | 3 | NO. 3 | taros 15 | Avg. 5.0 | Long 8 | |
| 12/22 @ Cincinnati | | / | 10 | د | | | 0.0 | 0 | |
| 12/29 Detroit | 115 | 8.2 | 39 | 0 | 2 | -2 | -1.0 | 5 | |
| Totals GP/GS: 11/1 | 166 | 3.7 | 39 | 3 | 5 | -2 | 2.6 | 8 | |
| | | | | | - | - | - | - | |
| 2014Att. | Yards | Avg. | Long | TD | No. | Yards | Avg. | Long | 1 |
| 9/7 @ St. Louis2 | 10 | 5.0 | 5 | 0 | 1 | 5 | 5.0 | 5 | |
| 9/14 New England* 13 | 36 | 2.8 | 7 | 0 | 5 | 48 | 9.6 | 25t | |
| 9/21 @ New Orleans* 12 | 35 | 2.9 | 8 | 0 | 3 | 36 | 12 | 41 | |
| 9/28 Atlanta*20 | 78 | 3.9 | 12 | 3 | 3 | 22 | 7.3 | 12 | |
| 10/2 @ Green Bay* | 72 | 4.8 | 11 | 0 | 0 | 0 | 0.0 | 0 | |
| 10/12 Detroit | -5 | -2.5 | -2 | 0 | 1 | 18 | 18.0 | 18 | |
| 10/19@ Buffalo6 | 24 | 4.0 | 11 | 0 | 1 | 13 | 13.0 | 13 | |
| 10/26@ Tampa Bay | 1 | 0.3 | 5 | 0 | 4 | 26 | 6.5 | 10 | |
| 11/2 Washington | 26 | 2.6 | 2.6 | 3 | 4 | 26 31 | 7.8 | 10 | |
| 11/16 @ Chicago | 20 | 2.0 | 2.0 | 0 | 3 | 12 | 4.0 | 7 | |
| - | | 2.0 | 2 | U | 2 | 12 | +.0 | / | |
| 11/23 Green Bay 14 | | 2 7 | 0 | C | Α | - | 1 7 | 4 | |
| 11/30 Carolina*14 | 52 | 3.7 | 8 | 0 | 4 | 5 | 1.3 | 4 | |
| 12/7 NY Jets* | 54 | 2.8 | 8 | 0 | 3 | 10 | 3.3 | 6 | |
| 12/14 @ Detroit*11 | 36 | 3.3 | 9 | 1 | 7 | 50 | 7.1 | 10 | |
| 12/21 @ Miami* 16 | 58 | 3.6 | 10 | 2 | 3 | 19 | 6.3 | 9 | |
| 12/28 Chicago*19 | 91 | 4.8 | 19 | 0 | 2 | 17 | 8.5 | 10 | |
| Totals GP/GS: 15/9 164 | 570 | 3.5 | 19 | 9 | 44 | 312 | 7.1 | 41 | |
| 2015 MINNESOTA Att. | Yards | Avg. | Long | TD | No. | Yards | Avg. | Long | 1 |
| 9/14 @ San Francisco | 4 | 4.0 | 4 | 0 | 2 | 28 | 14.0 | 21 | |
| 9/14 @ San Francisco 1 9/20 Detroit | | | | 0 | 2 | | | | |
| | 8 | 4.0 | 6 | | | 0 | 0.0 | 0 | |
| 9/27 San Diego2 | 10 c | 5.0 | 8 | 0 | 2 | 5 | 2.5 | 6 | |
| 10/4 at Denver | 3 | 3.0 | 3 | 0 | 0 | 0 | 0.0 | 0 | |
| 10/18 Kansas City5 | 27 | 5.4 | 11 | 0 | 1 | 8 | 8.0 | 8 | |
| 10/25 @ Detroit 0 | 0 | 0.0 | 0 | 0 | 2 | 5 | 2.5 | 5 | |
| 11/1 @ Chicago 1 | 5 | 5.0 | 5 | 0 | 3 | 6 | 2.0 | 12 | |
| 11/8 St. Louis2 | 4 | 2.0 | 2 | 0 | 0 | 0 | 0.0 | 0 | |
| 11/15@ Oakland2 | 7 | 3.5 | 6 | 0 | 2 | 18 | 9.0 | 11 | |
| 11/22 Green Bay 0 | 0 | 0.0 | 0 | 0 | 1 | 9 | 9.0 | 9 | |
| 11/29 @ Atlanta 1 | 3 | 3.0 | 3 | 0 | 3 | 17 | 5.7 | 8 | |
| 12/6 | -1 | -0.5 | 3 | 0 | 0 | 0 | 0.0 | 0 | |
| 12/10 @ Arizona 0 | 0 | 0.0 | 0 | 0 | 2 | 30 | 15.0 | 22 | |
| 12/20 Chicago | 28 | 5.6 | 19 | 0 | 1 | 6 | 6.0 | 6 | |
| 12/27 NY Giants5 | 14 | 2.8 | 7 | 0 | 0 | 0 | 0.0 | 0 | |
| 1/3/16@ Green Bay0 | 0 | 0.0 | Ó | 0 | 0 | 0 | 0.0 | 0 | |
| Totals GP/GS: 16/0 | 112 | 3.9 | 19 | 0 | 19 | 132 | 6.9 | 22 | |
| PLAYOFFS | | | | | | | 5.5 | | |
| 1/10/16 Seattle | 0 | 0.0 | 0 | 0 | 1 | 13 | 13.0 | 13 | |
| | - | | - | - | | | | | |

IARM

TD

TD

TD

TD

| | F | RUSHING | | | | R | ECEIVING | | |
|------------------------|-------|---------|------|----|-----|-------|----------|------|----|
| 2016Att. | Yards | Avg. | Long | TD | No. | Yards | Avg. | Long | TD |
| 9/11 @ Tennessee 4 | 13 | 3.3 | 6 | 0 | 0 | 0 | 0.0 | 0 | 0 |
| 9/18 vs. Green Bay6 | 14 | 2.3 | 12 | 0 | 1 | 11 | 11.0 | 11 | 0 |
| 9/25@ Carolina*6 | 15 | 2.5 | 8 | 0 | 1 | 4 | 4.0 | 4 | 0 |
| 10/3 vs. NY Giants6 | 6 | 1.0 | 4 | 1 | 2 | 12 | 6.0 | 7 | 0 |
| 10/9 vs. Houston | 55 | 3.9 | 8 | 1 | 3 | 46 | 15.3 | 23 | 0 |
| 10/23 @ Philadelphia | | | | | | | | | |
| 10/31@ Chicago | | | | | | | | | |
| 11/6 vs. Detroit | | | | | | | | | |
| 11/13 @ Washington | | | | | | | | | |
| 11/20 vs. Arizona | | | | | | | | | |
| 11/24 @ Detroit | | | | | | | | | |
| 12/1vs. Dallas | | | | | | | | | |
| 12/11 @ Jacksonville | | | | | | | | | |
| 12/18 vs. Indianapolis | | | | | | | | | |
| 12/24 @ Green Bay | | | | | | | | | |
| 1/1/17 vs. Chicago | | | | | | | | | |
| Totals GP/GS: 5/1 | 103 | 2.9 | 12 | 2 | 7 | 73 | 10.4 | 23 | 0 |



ANTHONY BARR #55

POSITION: LINEBACKER HEIGHT/WEIGHT: 6-5/255 DOB: 3-18-92 HOMETOWN: SAN PEDRO, CA COLLEGE: UCLA ACQUIRED: D1a (#9) '14 NFL SEASON: 3 VIKINGS SEASON: 3

| 2016 GP/GS | Career GP/GS | Playoffs GP/GS |
|------------|--------------|----------------|
| 5/5 | 31/31 | 1/1 |

 Started all 31 games in which he has appeared and helped lead the NFL's 5th-ranked scoring defense in 2015 (18.9 ppg).

• The 2nd-highest LB drafted by Vikings, behind only Hall of Famer Chris Doleman at #4 in 1985, who later moved to DE.

OFF THE FIELD Majored in business...Launched the Anthony Barr Foundation to benefit single mothers...Collegiate roommate of Vikings LB Eric Kendricks...Father, Tony Brooks, was a 4th-round draft pick RB by the Philadelphia Eagles in 1992 out of Notre Dame...Has 3 uncles who also played in the NFL.

HONORS Selected to 2015 Pro Bowl...Named NFC Defensive Player of the Week for game at Tampa Bay (10/26/14).

PRO Has started all 31 games in which he has appeared...Key cog to a defense that ranked 5th in points allowed (18.9) in 2015...Earned **Pro Bowl** recognition after posting 80 tackles, 3.5 sacks and 3 FF in 2015...Snared 1st career INT off future Hall of Famer Peyton Manning at Denver (10/4/15)...Ranked 6th in Vikings history for tackles by a rookie with 99 stops...Started 12 games before going on injured reserve (12/27/15), the 3rd-most starts by a rookie LB in team history...Notched the 1st game winning FR-TD in 0T in club history at Tampa Bay (10/26/14), forcing, recovering and returning the fumble 27 yards for the score on 1st play from scrimmage of the 0T period...Selected with the #9 overall pick in 2014 NFL Draft after Minnesota traded from #8 to #9 with Cleveland...The 2nd-highest drafted LB in Vikings history, behind only Chris Doleman at #4 in 1985.

2016 Notched 3 tackles (2 solo) and 4 QBHs vs. Houston (10/9)...Posted 3 tackles (all solo) and 1 PD vs. NY Giants (10/3)...Totaled 11 tackles (9 solo), 1.0 TFL, 1.0 sack and 2 QBHs at Carolina (9/25)...Tallied 3 tackles (2 solo) and 1 QBH in the regular season home-opener vs. Green Bay (9/18)...Recorded 3 tackles (2 solo), 3 QBHs and 1 PD at Tennessee (9/11).

2015 Started 14 games and helped the Vikings defense rank 5th in scoring (18.9)...Named to Pro Bowl...Started the Wild Card playoff game vs. Seattle (1/10/16), recording 4 tackles and a QB hurry in his 1st playoff game...Totaled 80 tackles, 3.5 sacks, 6 TFLs, 12 QB hurries, 3 FFs, 1 INT and 7 PDs in his sophomore campaign...Set a new career best with 12 tackles in Week 1 at San Francisco (9/14)...Registered 1st sack of the season on Philip Rivers in Week 3 vs. San Diego (9/27)...Snagged 1st career INT at Denver (10/4) when grabbing a Peyton Manning pass and returning it 32 yards... Had a half-sack at Detroit (10/25)... Sacked Matt Ryan for the 2nd time in his career and totaled 9 tackles, 2 TFLs, 1.0 sack, 2 FFs and 1 PD at Atlanta (11/29)... Chased down Falcons RB Tevin Coleman and recorded his 1st of a career-high 2 FFs early in the contest on a huge momentumshifting play, punching the ball out from behind that was recovered by S Antone Exum...In the NFC North-clinching win at Green Bay (1/3/16), had 5 tackles, 2 TFLs, 1.0 sack and had a PD on Aaron Rodgers last-second hail mary attempt.

2014 Named to analyst Gil Brandt's NFL.com All-Rookie team...Started season opener at St. Louis (9/7), the lone rookie starter for the Vikings...Placed on injured reserve on 12/27... Ended season ranked 4th on team with 99 tackles, 2nd among Vikings LBs behind Chad Greenway...Started all 12 games he played, the 3rd-most starts in team history by a rookie LB ... Scored game-winning TD at Tampa Bay (10/26) with a 27-vard FR TD on the 1st play from scrimmage of OT, marking the 1st time in team history an OT game was won on a defensive TD and only the 4th time in NFL history an OT game was won on a FR...Totaled 9 tackles, 1.0 sack, 3 QB hurries, 1 FF, 1 FR and 1 PD and was named NFC Defensive Player of the Week for game at Tampa Bay...Notched 11 tackles vs. New England (9/14).... Notched 1st career sack at New Orleans (9/21) and had 10 tackles...Sacked Falcons QB Matt Ryan vs. Atlanta (9/28) late in 4th quarter and recorded 10 tackles that game...Had a pair of FRs at Buffalo (10/19), nearly tying the Vikings record of 3 FRs in a game...Notched sack vs. Washington (11/2)....Inactive for game vs. NY Jets (12/7) and at Detroit (12/14) with knee injury.

COLLEGE Started 37 of his 51 career games for Bruins, 10 as a FB early in his career and 27 at LB...Earned All-America praise as a junior and senior...Capped collegiate career with consensus All-America honors as a senior in 2013 and unanimous All-Pac 12 honors...Earned All-America from Walter Camp, AFCA, USA Today, among others...UCLA defensive MVP and team captain...Was a finalist for Butkus, Lombardi and Bednarik Awards as a senior...Ranked 2nd in country with 4 FRs and 5th in country with 5 FFs...Notched 3 FFs against Nebraska in 2013...Was 2nd-Team All-American by Associated Press as a junior in 2012...Named 1st-Team All-Pac 12 as a junior...Ranked 8th in country with 13.5 sacks...Ranked 2nd on team with 83 tackles...Had 8 tackles and 1.5 sacks against Stanford in Pac-12 Championship Game ... Had 9 tackles in Holiday Bowl against Baylor...Began his UCLA career as a FB...Started 7 games as a sophomore blocking back and scored his 1st TDs...Started 4 of his 12 games as a freshman, earning the team Rookie of the Year award

PREP Was ranked the best athlete in the country as a senior at Loyola High (Los Angeles) by Tom Lemming and Max Preps... Selected to US Army Al-America game but could not participate...Rivals had him ranked 5th-best athlete and Scout.com ranked him 10th among LBs...Missed majority of senior season with ankle injury...Earned All-State RB honors with 1,890 yards and 20 TDs as a junior...Standout in track.

GIVING BACK TO GIVING MOMS

The Anthony Barr Foundation was launched in spring 2016 as a way to provide support to single mothers through childcare assistance and providing scholarship funds for mothers wishing to continue their education. Barr was raised by his single mother, Lori, and took advantage of his platform as an NFL player to help give back. "As a young child, I witnessed my mother work hard to put herself through college after having me when she was only 19 years old. She worked as a classroom assistant in the morning hours, went to school in the afternoon, and waited tables at night. Even so, she still had to take out student loans to pay for college, loans she is still paying off today."



BARR'S NFL TOTALS

| | Tacki | es | | | | | | | | Special |
|--------------|-------|-------|-------|-------|--------|-----|------|-----|-------|---------|
| YearGP/GS | Solo | Asst. | Total | Sacks | INTs | PBU | TFL | QBH | FF/FR | Teams |
| 2014 12/12 | 72 | 27 | 99 | 4.0 | 0 | 3 | 4.0 | 13 | 2/3 | 0 |
| 201514/14 | 61 | 19 | 80 | 3.5 | 1 (32) | 7 | 6.0 | 12 | 3/0 | 0 |
| Playoffs1/1 | 3 | 1 | 4 | 0.0 | 0 | 0 | 0.0 | 1 | 0/0 | 0 |
| 2016 5/5 | 18 | 5 | 23 | 1.0 | 0 | 2 | 1.0 | 11 | 0/0 | 0 |
| Totals | 151 | 51 | 202 | 8.5 | 1 (32) | 12 | 11.0 | 36 | 5/3 | 0 |
| Playoffs 1/1 | 3 | 1 | 4 | 0.0 | 0 | 0 | 0.0 | 1 | 0/0 | 0 |

SINGLE-GAME CAREER HIGHS

| Tackles | 12 at San Francisco, 9/14/15 |
|-------------------|--|
| Solo Tackles | 10 at St. Louis, 9/7/14; at San Francisco, 9/14/15 |
| Sack | 1.07x, last at Carolina, 9/25/16 |
| QB Hurries | 4 vs. Houston, 10/9/16 |
| Tackles For Loss | 2 vs. Washington, 11/2/14; at Atlanta, 11/29/15; at Green Bay 1/3/16 |
| Pass Defensed | 1 11x, last vs. NY Giants, 10/3/16 |
| Forced Fumbles | 2 at Atlanta, 11/29/15 |
| Fumble Recoveries | 2 at Buffalo, 10/19/14 |
| Touchdown | 1 at Tampa Bay, 10/26/14 (27 FR) |

RAISING THE BARR

Despite only playing 12 games during his rookie campaign, LB Anthony Barr was 5th in franchise history among all rookies in tackles with 99. Barr notched the 1st-ever defensive TD to win a game in OT in Vikings history at Tampa Bay in 2014.

| MOST TACKLES BY A VIKINGS ROOKIE | TACKLES |
|---|---------|
| Harrison Smith, S, 2012 | |
| Rip Hawkins, LB, 1961 | 126 |
| Chris Doleman, LB, 1985 | 109 |
| Eric Kendricks, LB, 2015 | |
| Tim Newton, DT, 1985 | 102 |
| Anthony Barr, LB, 2014 | 99 |
| | |
| SACKS IN A SEASON BY VIKINGS ROOKIE LBs | SACKS |
| Dwayne Rudd, 1997 | 5.0 |
| Anthony Barr, 2014 | |
| • | |

| BARR'S INTERCEPTION | | |
|----------------------------|--------------------|-----------|
| GAME | QB | INT (Yds) |
| GAME at Denver, 10/4/15 | . Peyton Manning . | 1 (32) |
| Total | | |
| | | |

| BARR'S SACKS | | |
|-------------------------|----------------------|-------|
| GAME | QB | SACKS |
| at New Orleans, 9/21/14 | . Drew Brees | 1.0 |
| vs. Atlanta, 9/28/14 | . Matt Ryan | 1.0 |
| at Tampa Bay, 10/26/14 | . Mike Glennon | 1.0 |
| vs. Washington, 11/2/14 | . Robert Griffin III | 1.0 |
| vs. San Diego, 9/27/15 | . Philip Rivers | 1.0 |
| at Detroit, 10/25/15 | . Matthew Stafford | 0.5 |
| at Atlanta, 11/29/15 | . Matt Ryan | 1.0 |
| at Green Bay, 1/3/16 | . Aaron Rodgers | 1.0 |
| at Carolina, 9/25/16 | . Cam Newton | 1.0 |
| Total | | 8.5 |



WILLIE BEAVERS #64

POSITION: GUARD HEIGHT/WEIGHT: 6-5/322 DOB: 10-2-93 HOMETOWN: SOUTHFIELD, MI COLLEGE: WESTERN MICHIGAN ACQUIRED: D4 (#121) '16 NFL SEASON: R VIKINGS SEASON: R

| 2016 GP/GS | Career GP/GS | Playoffs GP/GS |
|------------|--------------|----------------|
| 0/0 | 0/0 | 0/0 |

• Shares Western Michigan alma mater with Vikings alums Bob Lurtsema and Greg Jennings.

• Originally committed to Illinois as a defensive lineman but eventually signed with WMU as offensive lineman.

OFF THE FIELD Majored in business...Grew up a Lions fan in Southfield, MI.

PRO The lone offensive lineman the Vikings drafted in 2016...2nd Western Michigan player the Vikings have selected in the history of the franchise, joining DE Bill Slater in the 7th round of 1972...Was 1 of 2 Western Michigan players drafted in 2016, joining WR Daniel Braverman (Chicago Bears)...Taken with 4th-round draft pick (#121 overall).

2016 Active but did not play vs. Houston (10/9)...Inactive for his 1st game on the 53-man roster vs. NV Giants (10/3)... Elevated to the Vikings active roster on 9/27...Joined the Vikings practice squad on 9/4. **COLLEGE** Full-time starter in his final 3 seasons at Western Michigan, started 40 consecutive games from the end of his redshirt freshman season through his final game...Did not miss a start once he moved into the lineup...Selected to participate in Senior Bowl...Started all 13 games as a senior at LT en route to 1st-Team All-MAC honors...Keyed Broncos to an 8-5 mark and a win over Middle Tennessee State in the Bahamas Bowl, the 1st bowl win in Western Michigan program history...Helped pave the way for rushing attack that averaged 204.6 yards per game, 2nd-best mark in the MAC in 2015...Started all 13 games in 2014 as a junior at LT and earned 2nd-Team All-MAC honors...Helped Broncos post an 8-5 mark as a junior and play in Famous Idaho Potato Bowl, falling to Boise State...WMU had the top RB in the MAC with Jarvion Franklin...As a sophomore, started all 12 games...As a redshirt freshman in 2012, played in 8 games and earned 2 starts...Made 1st career start vs. Northern Illinois in 2012...Redshirted in 2011 as a freshman.

PREP Standout at Southfield-Lathrop High School in suburban Detroit...Earned Honorable Mention All-Conference as sophomore, junior and senior...Ranked as #30 recruit in the state by Rivals.com...Consensus 3-star recruit.

VIKINGS ORIGINAL STARTING LINEUP

The Vikings have seen the NFL change dramatically over the years. The players who started the upset win over Chicago in the 1961 opener were a mix of future stars and aging veterans who were embarking on a new adventure with the NFL's fledgling franchise. The team started veteran signal-caller George Shaw instead of rookie phenom Fran Tarkenton, a footnote in history to Tarkenton's Hall of Fame career. Tarkenton came off the bench late in the 1st quarter to spearhead the Vikings to a win over the same Bears club that posted a dominating 30-7 win only two weeks prior in a preseason game played in Cedar Rapids, IA.

Tarkenton thew 4 TD passes and hit on 17-07-23 for 250 yards. The Vikings opened the scoring in the game with a Mike Mercer FG. Tarkenton connected with Bob Schnelker on the 1st TD pass of his career on a 14-yard toss. Tarkenton went on to throw TDs to Jerry Reichow from 29 yards, Hugh McElhenny from a yard out and ran for a 3-yard TD himself on a QB keeper. He rounded out the day with a 2-yard TD pass to Dave Middleton, and the upstart Vikings notched a 37-13 win.

VIKINGS STARTING LINEUP IN 1961 OPENER VS. CHICAGO

| WR Dave Middelton, 6-1, 190, 7th Year, Auburn |
|--|
| LTGrady Alderman, 6-3, 235, 2nd Year, Detroit |
| LGGerry Huth, 5-11, 228, 4th Year, Wake Forest |
| CBill Lapham, 6-3, 250, 2nd Year, Iowa |
| RG Mike Rabold, 6-2, 240, 3rd Year, Indiana |
| RT Frank Youso, 6-4, 260, 4th Year, Minnesota |
| TEBob Schnelker, 6-4, 215, 9th Year, Bowling Green |
| WR Dick Haley, 5-10, 195, 2nd Year, Pittsburgh |
| QB George Shaw, 6-0, 185, 7th Year, Oregon |
| HB Hugh McElhenny, 6-1, 190, 10th Year, Washington |
| FBMel Triplett, 6-1, 215, 7th Year, Toledo |
| |
| DE Jim Marshall, 6-3, 230, 2nd Year, Ohio State |
| DT Bill Bishop, 6-4, 250, 10th Year, North Texas State |
| DT Ed Culpepper, 6-1, 255, 4th Year, Alabama |
| DE Don Joyce, 6-3, 255, 11th Year, Tulane |
| LBDick Grecni, 6-1, 230, Rookie, Ohio |
| LBRip Hawkins, 6-3, 230, Rookie, North Carolina |
| LB Clancy Osborne, 6-3, 217, 3rd Year, Arizona State |
| CB lack Morris 6-0 190 4th Year Oregon |





JOE BERGER #61

POSITION: CENTER/GUARD HEIGHT/WEIGHT: 6-5/305 DOB: 5-25-82 HOMETOWN: NEWAYGO, MI

| 2016 GP/GS | Career GP/GS | Playoffs GP/GS |
|------------|--|----------------|
| 5/5 | 120/59 (4/0-DAL; 34/20-MIA; 82/39-MIN) | 2/1-MIN |

• Vikings senior statesman on offense line, is in his 12th NFL season and 6th with the Vikings in 2016.

• Started all 16 games and the playoff game at center in 2015, his 1st season starting every game.

OFF THE FIELD Earned mechanical engineering degree from Michigan Tech...Married to Abigail, the couple has 4 children and are active supporters of adoption and adoption family causes...Couple has 2 adopted and 2 biological children...Active with *Team Keegan*, a childhood cancer foundation that sends get-well packages to young patients across the country...Enjoys building furniture and woodworking projects along with trap shooting in his free time...Restored a 1953 Studebaker truck... Avid outdoorsman, enjoys hunting and fishing in his free time.

PRO Has appeared in 82 games, making 39 starts, over the past 6 seasons for Vikings...Has started games at RG, LG and C during his Vikings tenure...His 16 regular season starts and playoff start during the Vikings 2015 run to the NFC North title at center were a career-high...Started his 1st career playoff game in Wild Card matchup vs. Seattle (1/10/16) and both career playoffs games he has played in have been with the Vikings...Helped pave the way for Adrian Peterson to lead the NFL in rushing in 2015 with 1,485 yards...Acquired by Vikings on 9/12/11...Competed in 31 games, making 20 starts, from 2009-11 for Miami under Minnesota's current Offensive Line Coach Tony Sparano, who led the Dolphins from 2008-11 ... Signed as an unrestricted free agent on 2/27/09 by Miami from Dallas...Spent final part of 2006 season, 2007 and 2008 seasons with Dallas after being claimed off waivers by Dallas from Miami on 11/24/06...Played in Dallas when Mike Zimmer was Cowboys defensive coordinator...Saw action in final 3 games as a rookie with Miami in 2005 after spending opening 11 games of season inactive...Joined Miami after being signed off Carolina practice squad on 9/7/05...Waived by Carolina on 9/3/05 and signed to Panthers practice squad the following day before being signed by Miami to 53-man roster...Spent training camp and preseason with Carolina in 2005 after being drafted in 6th round (#183).

2016 Started at center vs. Houston (10/9)...Started at center for an O-line that helped total 104 rushing yards and did not allow a sack vs. NY Giants (10/3)...Started at center at Carolina (9/25) and vs. Green Bay (9/18)...Started at center for an O-line that did not permit a sack at Tennessee (9/11).

2015 Stepped into starting lineup at C for all 16 games and the Wild Card Playoffs...Started every game in a season for the 1st time in his career...Helped Adrian Peterson lead the NFL in rushing for the 3rd time in his career, notching 1,485 yards and powering the Vikings to the NFC North title with an 11-5 mark and earning a home Wild Card playoff game...Vikings posted the #4 rushing offense in the NFL...Part of a shuffled offensive line that was hit by preseason injuries, taking regular starters John Sullivan (C) and Phil Loadholt (RT) away for the season ... The Vikings line was the only in the NFL to start all 16 games as a unit (Kalil- LT, Fusco-LG, Berger-C, Harris-RG, Clemmings-RT)...The group helped Peterson earn 2015 FedEx Ground Player of the Year after claiming the weekly FedEx Ground award twice during the season: at Oakland (11/15) and at Atlanta (11/29)... Peterson was named NFC Offensive Player of the Month for November when he ran for 634 yards and 5 TDs, setting a club record for most yards rushing in November as the team went 4-1 in the month...Peterson rumbled for 203 yards in a win at Oakland (11/15), the 6th time in his career he broke the 200-yard plateau, tying him with O.J. Simpson for the NFL record.

COLLEGE: MICHIGAN TECH ACQUIRED: FA '11 NFL SEASON: 12 VIKINGS SEASON: 6

2014 Started the final 9 games at RG after starter Brandon Fusco was placed on IR...Team went 5-4 in his starts... Appeared in all 16 games...Finished the season having played in 61 consecutive games....Protected QB Teddy Bridgewater on his way to the most productive season by a rookie QB in team history...Blocked for RB Jerick McKinnon's 103-rushing yard effort against one of the NFL's best run defenses at Buffalo (10/19).

2013 Appeared in all 16 games, starting 2, contributing on specials teams and providing depth along the offensive line... Started at LG and RG in place of injured starters Charlie Johnson and Brandon Fusco, respectively, vs. Washington (11/7) and vs. Philadelphia (12/15)...Helped backup RB Matt Asiata tie the Vikings record with a 3-TD rushing day in upset vin over playoff-bound Eagles...Vikings won both games he started... Played integral role on kickoff return unit that helped rookie WR/KR Cordarrelle Patterson set team records for return yards, return average and return TDs...Team led the NFL in average starting field position after kickoffs (27.2).

2012 Played in all 16 games and saw his 1st career playoff action in Wild Card game at Green Bay (1/5/13)...Primarily played on special teams but saw action on offensive line vs. Tennessee (10/7) and vs. Detroit (11/11)...Regular on KO return unit that ranked among NFL leaders in KO return average and was tied for 3rd in the NFL with 6 KO returns of 40+ yards.

2011 Saw time in 13 games with 7 starts...Started at C, RG and LG during season, opening 1 game at C, 4 at RG and 2 at LG... Started his 1st game of the season at C vs. Green Bay (10/23), the 1st start of rookie QB Christian Ponder's career...Saw 1st extended action of season at Chicago (10/16), replacing injured starter John Sullivan at C in the 2nd half...Started 4-game span at RG in place of starter Anthony Herrera, the 1st of the 4 games coming at Carolina (10/30)...Started final 2 games of season at LG in place of starter Steve Hutchinson...Signed by Vikings on 9/12, a day after the season opener at San Diego...Spent training camp and preseason with Miami.

2010 Saw time in 15 games with Miami with career-high 14 starts at C...Started opening 9 games of the season...Missed lone game of season vs. Chicago (11/18) with knee injury.

2009 Started final 6 games of season at C for Miami...Earned 1st career start at Buffalo (11/29)...Played in all 16 games.

2008 Saw time on special teams for Dallas in opening 3 games of the season...Inactive for the final 11 games.

2007 Played in 1 game, the regular season finale, at Washington (12/30)...Inactive for 13 games...Dressed but did not play in 2 games...Was inactive for playoff game.

2006 Spent time with Miami and Dallas during season...Was inactive for all 16 games during season between the 2 clubs... Inactive in 11 games with Miami and 5 with Dallas after being claimed off waivers from Miami on 11/24.

2005 Saw action in 3 games as a rookie with Miami, each of the final 3 contests...Inactive in 12 games for the Dolphins... Signed off Carolina practice squad to Miami's S3-man roster in Week 1 of season on 9/7...Waived following preseason by Carolina and signed to Panthers practice squad the following day on 9/4...Originally drafted in 6th round (#183) by Carolina.

COLLEGE Was a 28-game starter at Michigan Tech at RT... Earned 1st-Team All-Great Lakes Intercollegiate Conference honors as a junior and senior...Earned Jim Langer Award as the top lineman in the Cactus Bowl, the Division II all-star game... Started 3 games as a redshirt freshman in 2001 at LT.

PREP Earned All-Conference honors and Academic All-State as a senior...Played 2 seasons of football at Newaygo High in Michigan...Served as team captain as a senior...Competed in field events on track team.

R U D-2?

The Vikings have several key contributors who have been fighting an uphill battle after playing collegiality at smaller Division II institutions. Joe Berger is the Vikings leader among the small-school players with 120 career games and 59 starts.

DIVISION II VIKINGS

| PLAYER, SCHOOL | CAREER GP/GS |
|---|----------------|
| Joe Berger, C/G, Michigan Tech | 120/59 |
| Brandon Fusco, G, Slippery Rock | |
| Adam Thielen, Minnesota State, Mankato | |
| Charles Johnson, WR, Grand Valley State | |
| Edmond Robinson, LB, Newberry | 11/2 |
| C.J. Ham, RB, Augustana | Practice Squad |

| BERGER'S CAREER GAMES/STARTS | |
|------------------------------|--------|
| Year | GP/GS |
| 2005 (Mia) | 3/0 |
| 2006 (Mia/Dal) | 0/0 |
| 2007 (Dal) | |
| 2008 (Dal) | |
| 2009 (Mia) | |
| 2010 (Mia) | 15/14 |
| 2011 (Min) | 13/7 |
| 2012 (Min) | |
| Playoffs | |
| 2013 (Min) | |
| 2014 (Min) | |
| 2015 (Min) | 16/16 |
| Playoffs | 1/1 |
| 2016 (Min) | |
| Totals | 120/59 |
| Playoffs | |
| | |



ALEX BOONE #76

POSITION: GUARD HEIGHT/WEIGHT: 6-8/310 DOB: 5-4-87 HOMETOWN: LAKEWOOD, OH COLLEGE: OHIO STATE ACQUIRED: FA '16 NFL SEASON: 7 VIKINGS SEASON: 1

| 2016 GP/GS | Career GP/GS | Playoffs GP/GS |
|------------|---------------------------|----------------|
| 5/5 | 82/64 (77/59-SF; 5/5-MIN) | 8/6-SF |

Started Super Bowl XLVII for 49ers against Baltimore.

· Entered NFL as a rookie free agent with San Francisco in 2009.

· Active supporter of veterans causes and military charities.

OFF THE FIELD Majored in history at OSU...Married to Dana, the couple has 3 children...The San Francisco Zoo named a rhinoceros Boone in his honor...Sought out mentorship from former NFL lineman and fellow Cleveland native LeCharles Bentley early in his NFL career and continues his offseason training with him in Arizona...Has a brother who served in Marine Corps and has a special affection for military charities and programs.

PRO Joined Vikings as a priority free agent acquisition in 2016...Started in Super Bowl XLVII against Baltimore...Has 82 career games under his belt with 64 starts and has started 6 of the 8 playoff games he has been in, all coming with San Francisco...Did not move into starting lineup until his 4th NFL season, beginning his career in 2009 on 49ers practice squad.

SUPER MEN

The 2016 Vikings have several players and coaches who have been on the NFL's biggest stage- the Super Bowl. Vikings free agent pickup Alex Boone helped San Francisco win the NFC title in 2012 and advance to Super Bowl XLVII, a thriller vs. Baltimore played in New Orleans. Defensive tackle Linval Joseph was a starter for the NY Giants when they won Super Bowl XLVI over New England in Indianapolis. Adam Zimmer helped New Orleans claim the Super Bowl XLVI title with a win over Indianapolis following the 2009 season. Zimmer and his father, Head Coach Mike Zimmer, are the rare family with a pair of Lombardi Trophies on the mantle. There are 4 members of the Vikings coaching staff who have played or coached in the big game and 3 who have won the game.

VIKINGS WITH SUPER BOWL EXPERIENCE

PARTICIPANT, TEAM

SUPER BOWL

Vikings offensive line coach Tony Sparano served as 49ers TEs coach in 2015...Boone was teammates with Vikings backup QB Shaun Hill with the 49ers in 2009, his rookie season...Earned San Francisco's Bobb McKittrick Award in 2013, honoring the 49ers lineman who best displays the qualities of the late offensive line coach for the club.

2016 Started at LG vs. Houston (10/9)...Started at LG for an offensive line that helped total 104 rushing yards and did not permit a sack vs. NY Giants (10/3)...Started at LG at Carolina (9/25) and vs. Green Bay (9/18)...Started at LG for an 0-line that did not permit a sack at Tennessee (9/11).

2015 Started all 13 games he played...Missed final 3 games of the season, going on injured reserve on 12/26...Season-opening game vs. Minnesota (9/14) was the 2nd game of a *Monday Night Football* double-header for opening weekend...Helped pave the way for Carlos Hyde to run for 168 yards and 2 TDs in the 20-3 upset win over Minnesota (9/14).

2014 Started 14 games and played in 15 on the season...Squad went 8-8 and fell out of the playoffs after a 3-year streak in the postseason...Helped set a franchise record with 355 yards rushing vs. San Diego (12/20), the highest mark in the NFL since 2007.

2013 Started all 16 regular season games and all 3 playoff contests...Helped 49ers go 12-4 and finish 2nd in the NFC West, and advance to NFC Championship game at Seattle, a narrow 23-17 loss to their division rivals...Team piled up 494 vards in the season opener vs. Green Bay (9/8), 404 through the air... Helped 3 San Francisco RBs into the end zone at St. Louis (9/26)...Helped carve up Falcons defense vs. Atlanta (12/23) for 199 vards rushing on 30 carries, an average of 6.6.

2012 In 1st season starting opened all 16 regular season games and all 3 in playoffs, advancing to face Baltimore in Super Bowl XLVII...Niners won the NFC West with an 11-41 mark...Topped Green Bay 45-31 in NFC Divisional Playoff (1/12/13) and won at Atlanta 28-24 in NFC Championship game (1/20/13)...Boone and the San Francisco line were honored as 2012 Madden Most Valuable Protectors of the Year...Made 1st career start in season opener at Green Bay (9/9), helping Frank Gore rush for 112 yards to become 1st Niners back to crack 100 yards in opener since Garrison Hearst...Team set club record with 621 yards of offense vs. Buffalo (10/7), 311 rushing and 310 passing, also setting an NFL mark as the 1st team with 300+ passing and rushing in the same game. QB Alex Smith threw for 300+, WR Michael Crabtree (113) and TE Vernon Davis (106) each had 100+ receiving and Gore (106) ran for 100+ while the line did not allow a sack in the game...Set an NFL playoff record vs. Green Bay (1/2/13) in Divisional Playoff with 2 players rushing for 100+ with Gore (119) and QB Colin Kaepernick (181) and had a 100+ receiver with Crabtree (119), helping set a 49ers playoff record with 579 yards of offense in the game...In an extremely close 34-31 Super Bowl loss, the 49ers offense became the 1st in Super Bowl history to have a 300+ passer. Kaepernick (302), a 100+ rusher- Gore (110) and 2 receivers break 100+ with Crabtree (109) and Davis (104).

2011 Played in all 16 regular season games and both playoff contests for the NFC West Champions, posting 13-3 mark... Team won NFC Divisional Playoff game vs. New Orleans 36-32 and advanced to NFC Championship game vs. NV Giants (1/22/12), a 20-17 OT loss to the Giants, who went on to win Super Bowl XLVI...Saw action in short-yardage packages and on special teams...Played extensively at LT when starter Joe Staley left game at Arizona (12/11) with head injury.

2010 Made NFL debut in Week 17 game vs. Arizona (1/2/11), playing at LT...Was inactive each of the opening 15 games of the season...Made 53-man roster following training camp and preseason, his 1st season on the active roster.

2009 Spent rookie campaign on practice squad for all 17 weeks of the season...Released in final roster cuts and then signed to practice squad...Went through training camp and preseason with 49ers...Originally joined San Francisco as a rookie free agent on 4/30/09.

COLLEGE Started 35 of his 46 career games played for Buckeyes...Team went 41-8 during his tenure...Earned All-America honors as a senior...Named 1st-Team All Big Ten as a senior and 2nd-Team as a junior...Regular starter on OSU teams as a sophomore and junior that advanced to the national championship games- losing to Florida as a sophomore and losing to LSU as a junior....Helped Buckeyes to 4 Big Ten titles during his career.

PREP Named All-Ohio as a junior and senior at St. Edward High in Cleveland...A 3-year starter in football...Earned Parade and USA Today All-America honors...Helped football team to state title game as a junior...Competed in track and basketball.

| BOONE'S CAREER GAMES/STARTS | |
|-----------------------------|-------|
| Year | GP/GS |
| 2009 (SF) | PS |
| 2010 (SF) | 1/0 |
| 2011 (SF) | |
| Playoffs | 2/0 |
| 2012 (SF) | 16/16 |
| Playoffs | 3/3 |
| 2013 (SF) | 16/16 |
| Playoffs | 3/3 |
| 2014 (SF) | 15/14 |
| 2015 (SF) | |
| 2016 (Min) | 5/5 |
| Totals | 82/64 |
| Playoffs | 8/6 |
| | |



MORITZ BÖHRINGER #81

POSITION: WIDE RECEIVER HEIGHT/WEIGHT: 6-4/225 DOB: 10-16-93 HOMETOWN: Aalen, Germany COLLEGE: NONE ACQUIRED: DGa (#180) '16 NFL SEASON: R VIKINGS SEASON: R

| 2016 GP/GS | Career GP/GS | Playoffs GP/GS |
|------------|--------------|----------------|
| PS | 0/0 | 0/0 |

1st-ever player drafted by an NFL team directly from Europe.

Started playing competitive American football in 2013.

OFF THE FIELD Was majoring in mechanical engineering at University Aalen with an expected graduation date of 2017 prior to being drafted...Started playing competitive American football in 2013...Inspired to pick up the game by watching highlight videos of Vikings running back Adrian Peterson...Played soccer for DJK Aalen and TSC Hofhermweiler...Father, Guenter, is an engineer and mother, Katrin Fassmeyer, is a museum worker... Has 2 brothers, Paul and Tim, and 1 sister, Ronia.

PRO 1st-ever player to be drafted by an NFL team directly from Europe...Selected in the 6th round (#180) in the 2016 NFL Draft.

2016 Joined the Vikings practice squad on 9/4.

GFL/CLUB Played for the Schwäbisch Hall Unicorns of the German Football League in 2015...Was named the GFL's Rookie of the Year after catching 70 passes for 1,461 yards and 16 TDs in 21 games played...Played for the Crailsheim Titans club team from 2013-14...In 9 games in 2014, totaled 51 receptions

DECEMBRIC

BÖHRINGER'S GFL/CLUB TOTALS

| | | RE | LEIVING | |
|-------------------|-----|-------|---------|----|
| YearGP | No. | Yds. | Avg. | TD |
| 2013 (Titans) 10 | 43 | 1,169 | 27.2 | 20 |
| 2014 (Titans)9 | 51 | 1,697 | 33.3 | 21 |
| 2015 (Unicorns)21 | 70 | 1,461 | 20.9 | 16 |
| Total40 | 164 | 4,327 | 26.4 | 57 |

for 1,697 yards and 21 TDs...Had 43 catches for 1,169 yards and 20 TDs in 2013 playing in 10 games...Also recorded 6 INTs and returned 3 for TDs during the 2013 season.

PREP Prepped at Schubart-Gymnasium Aalen, where he played soccer.





SAM BRADFORD #8

POSITION: QUARTERBACK HEIGHT/WEIGHT: 6-4/224 DOB: 11-8-87 HOMETOWN: OKLAHOMA CITY, OK COLLEGE: OKLAHOMA ACQUIRED: T (PHI) '16 NFL SEASON: 7 VIKINGS SEASON: 1

| 2016 GP/GS | Career GP/GS |
|------------|--------------|
| 4/4 | 67/67 |

Playoffs GP/GS

• Has thrown for 15,780 yards, 84 TDs, 52 INTs and an 82.5 passer rating in his 67 career games (all starts).

 Set Eagles franchise records in completions (346) and completion percentage (65.0) and finished 4th in team history with 3,725 passing yards in his lone season with the club (2015).

 Selected No. 1 overall by the St. Louis Rams in the 2010 NFL Draft and earned NFL Offensive Rookie of the Year and set the league's rookie completion record (354).

 Became just the 2nd underclassman in NCAA history to win the Heisman Trophy, leading the Sooners to a 2009 BCS National Championship Game appearance.

OFF THE FIELD Was an honor student and finance major at Oklahoma...Rang the opening bell at the New York Stock Exchange 3 days after winning the Heisman Trophy; the Dow rose 100 points that day...Father, Kent, was a 2-year (1977-78) letterman on the Oklahoma offensive line...Enjoys playing golf and was introduced to the sport by his grandfather at age 5.

HONORS Named the 2010 NFL Offensive Rookie of the Year by the Associated Press..Earned the 2008 Heisman Trophy, becoming just the 2nd underclassman in NCAA history to achieve the honor.

PRO Has registered 15,780 yards, 84 TDs, 52 INTs and an 82.5 passer rating in 67 career games (all starts) since entering the league in 2010...Totaled 346 completions for a 65.0% completion rate, both Philadelphia single-season franchise records, and finished fourth in team history with 3,725 passing yards (290), ranking 2nd in NFL history among rookies in passing yards (3,512) and earning **NFL Offensive Rookie of the Year** honors in 2010...Completed 174-consecutive passes without an interception in 2010, also an NFL rookie record...Became just the 4th rookie quarterback to play all of his team's snaps during a 16-game regular season and the only rookie quarterback to do so in 2010.

2016 Helped the Vikings become the 2nd team since 1933 (Los Angeles Rams, 1969) to start 5-0 without throwing an INT... Completed 22 of 30 passes (73.3%) for 271 yards, 2 TDs and 0 INTs for a 123.1 passer rating vs. Houston (10/9)...Recorded 262 yards and 1 TD on 26 of 36 passing for a 101.9 rating vs. NY Giants (10/3)...Notched the 3rd best completion percentage (72.2) in a Monday Night Football game in team history against the Giants...Was 18-of-28 passing (64.3%) for 171 yards, 1 TD, 0 INTs and a 93.0 passer rating at Carolina (9/25)...Completed 22 of 31 passes (71.0%) for 286 yards, 2 TDs, 0 INTs and a 121.2 passer rating in the 1st-ever regular season game at U.S. Bank Stadium vs. Green Bay (9/18)...Ranked top-5 in multiple passing yards (1st), passer rating (5th), completions (2nd)...Was active, but did not play at Tennessee (9/11).

2015 Competed in 14 games (all starts), recording Eagles franchise records in completions (346) and completion percentage (65.0%) while totaling the fourth-most passing yards (3,725) in club history...Set a single-game record with a 78.9% completion rate (30-of-38) by an Eagles quarterback with more than 30 attempts, posting 320 yards, 2 TDs and a 108.3 passer rating at NY Giants (1/3/16)...Tied an Eagles franchise record with 37 completions and threw for a careerbest 380 yards vs. Washington (12/26).

2014 Missed the 2014 campaign, his final season with the Rams, after suffering a season-ending injury (anterior cruciate ligament tear) in a preseason matchup vs. Cleveland (8/23/14).

2013 Ranked 8th in the NFL with 159 completions and tied for 5th with 14 TD passes prior to sustaining a seasonending knee injury vs. Carolina (10/23) and being placed in Injured Reserve (10/23)...Tallied a career-high 134.6 passer rating, completing 12 of 16 passes for 117 yards and 3 TDs (3rd 3-TD performance of the season), at Houston (10/13)... Registered a 105.3 passer rating on 222 yards and 3 TDs vs. Jacksonville (10/6)...Recorded 352 passing yards and 3 TDs at Atlanta (9/15)...Completed 27 of 38 passes (71.1%) for 299 yards and 2 TDs (100.7 passer rating) vs. Arizona (9/8).

2012 Threw for 3,702 yards, 21 TDs (career high) and an 82.6 passer rating in 16 games (all starts)...Connected with TE Lance Kendricks on a career-long 80-yard TD strike at Tampa Bay (2/22)...Completed a 13-yard TD pass to WR Brandon Gibson to cap a 14-play, 84-yard game-winning drive in the 4th quarter at Buffalo (12/9)...Posted 275 yards and 2 TDs on 26-of-29 passing at San Francisco (11/11)...Threw for 315 yards and notched a rushing TD at Miami (10/14)...Completed 26 of 35 passes (74.3%) for 310 yards and 3 TDs vs. Washington (9/16).

2011 Started 10 games, missing 6 due to injury, and totaled 2,164 yards and 6 TDs on 191-of-357 passing...Registered 321 yards on 28-of-44 passing at Green Bay (10/16)...Notched a then-career-high 331 passing vards at NY Giants (9/19).

2010 Received NFL Offensive Rookie of the Year accolades by the Associated Press after completing 354 passes on 590 attempts (both league rookie records) for 3,512 yards, 2nd most among rookies in NFL history behind Peyton Manning's 3,739 yards in 1988...Registered the 5th-most passing TDs (18) by a rookie in league history...Completed an NFL-rookie-record 174-consecutive passes without an interceptions...Recorded his 1st-career 300-yard passing game at Den. (11/28), throwing for 308 yards and 3 TDs (13.3 passer rating)...Tallied 253 yards and one touchdown in his first career start, completing 32 of 55 passes, vs. Arizona (9/12).

COLLEGE Became just the 2nd underclassman in NCAA history to win the Heisman Trophy after leading the country in TD passes (50) and passing efficiency (180.84) in 2008...Also won the Davey O'Brien Award, Sammy Baugh Trophy and the Chic Harley Award following the 2008 campaign...Became the program's all-time leader in 15 categories, including passing vards (8,403), passing TDs (88) and completion percentage (67.6) as a 3-year starter...Eclipsed the 8,000-yard passing mark for the first time in program history as a redshirt junior in 2009...Led the Sooners to the 2008 BCS National Championship Game and became the 1st OU quarterback to win 2 Big 12 titles...Earned Big 12 Offensive Player of the Year and 1st-team All-American honors by the Associated Press and Sporting News after setting school records for passing yards (4,720), total offense (4.767). TDs (50) and 300-vard passing games (12)... Finalist for the Manning Award (nation's top quarterback) as a redshirt freshman after setting an NCAA freshman record with 36 TD passes...Named Sporting News Freshman of the Year and garnered freshman All-American honors from several outlets... Redshirted as a true freshman in 2006.

PREP Named to the Oklahoma Coaches Association All-State Team and 2nd-team All-State squad by *The Oklahoman* after throwing for 2,422 yards and 19 TDs as a senior at Putnam City North (OK)...Also earned all-city honors as a junior...Was a standout basketball player, averaging 18.4 points and 10.5 rebounds as senior, and played on the golf team.

BRADFORD'S NFL TOTALS

| YearGP/GS | Att | Comp | Pct | Yds | TD | INT | Lg | Sk/Yds | Rtg | Rush | Yds | TD |
|------------------|-----------------|-------|-------|--------|----|-----|-------|----------|-------|------|-----|----|
| 2010 (StL) 16/16 | 590 | 354 | 60.0% | 3,512 | 18 | 15 | 49 | 34/244 | 76.5 | 27 | 63 | 1 |
| 2011 (StL)10/10 | 357 | 191 | 53.5% | 2,164 | 6 | 6 | 68 | 36/248 | 70.5 | 18 | 26 | 0 |
| 2012 (StL) 16/16 | 551 | 328 | 59.5% | 3,702 | 21 | 13 | 80t | 35/233 | 82.6 | 36 | 124 | 1 |
| 2013 (StL)7/7 | 262 | 159 | 60.7% | 1,687 | 14 | 4 | 73 | 15/97 | 90.9 | 15 | 31 | 0 |
| 2014 (StL)0/0 | INJURED RESERVE | | | | | | | | | | | |
| 2015 (Phi)14/14 | 532 | 346 | 65.0% | 3,725 | 19 | 14 | 78t | 28/200 | 86.4 | 26 | 39 | 0 |
| 2016 (Min.)4/4 | 125 | 88 | 70.4% | 990 | 6 | 0 | 46 | 8/66 | 109.8 | 9 | -1 | 0 |
| Totals 67/67 | 2,417 | 1,532 | 63.4% | 15,780 | 84 | 52 | 80t 1 | 56/1,088 | 82.5 | 131 | 282 | 2 |

Record as Starter: Record as Starter: 29-37-1; 7-9 in 2010, 1-9 in 2011, 7-8-1 in 2012, 3-4 in 2013, 7-7 in 2015, 4-0 in 2016.

SINGLE-GAME CAREER HIGHS

| Attempts | .56 vs. Washington, 12/26/15 |
|---------------------|---|
| Completions | .37 vs. Washington, 12/26/15 |
| Passing Yards | 80 vs. Washington, 12/26/15 |
| Passing TDs | 37x, last at Washington 10/4/15 |
| Interceptions | 3 vs. Arizona, 9/12/10; vs. NY Giants, 10/19/15 |
| Long Pass | 80t at Tampa Bay, 12/23/12 |
| 2-Point Conversions | 1 vs. Arizona, 9/8/13 (Run) |
| Rushes | 6 vs. San Diego, 10/17/10 |
| Rush Yards | 34 at Miami, 10/14/12 |
| Rushing TD | 1 at New Orleans, 12/12/10; at Miami, 10/14/12 |
| Rush Yards | 43 vs. Green Bay, 11/22/15 |

BRADFORD'S CAREER GAME-BY-GAME (*starts; scores for games started only; games with 100+ passer rating in bold)

| 9/12Arizona* | 2010 ST. LOUIS Att. | Comp. | Yards | Pct. | TD | INT | Lg | Sk/Yds | Rating | Rush | Yds | TD | Score |
|--|---|--|---|--|--------------------------------------|--------------------------------------|--|---|--|--------------------------------------|---|------------------|--|
| 9/26Washington* | 9/12 Arizona*55 | 32 | 253 | 58.2 | 1 | З | 39 | 2/13 | 53.1 | 0 | 0 | 0 | L 13-27 |
| 10/3Seattle* | 9/19@ Oakland*25 | 14 | 167 | 56.0 | 2 | 1 | 36 | 3/32 | 86.6 | 0 | 0 | 0 | L 14-16 |
| 10/10@ Detroit* | 9/26 Washington* | 23 | 235 | 62.2 | 1 | 1 | 30 | 1/3 | 78.1 | 1 | 2 | 0 | W 30-16 |
| 10/17San Diego*31 18 198 58.1 1 0 38t 3/15 87.8 6 8 0 W 20-17 10/24@ Tampa Bay*26 13 126 50.0 2 0 19 1/2 89.6 2 2 0 L17-18 10/31Carolina* | 10/3 Seattle*41 | 23 | 289 | 56.1 | 2 | 1 | 49 | 4/28 | 84.3 | 2 | 8 | 0 | W 30-3 |
| 10/24@ Tampa Bay*26 13 126 50.0 2 0 19 1/2 89.6 2 2 0 17.18 10/31Carolina* | 10/10@ Detroit* | 23 | 215 | 51.1 | 0 | 2 | 30 | 1/2 | 46.1 | 0 | 0 | 0 | L 6-44 |
| 10/31 | 10/17 San Diego* 31 | 18 | 198 | 58.1 | 1 | 0 | 38t | 3/15 | 87.8 | 6 | 8 | 0 | W 20-17 |
| 11/14@ San Francisco* .42 30 251 71.4 1 0 25 3/23 94.4 2 11 0 L 20-23 11/21Atlanta* | 10/24@ Tampa Bay* 26 | 13 | 126 | 50.0 | 2 | 0 | 19 | 1/2 | 89.6 | 2 | 2 | 0 | L 17-18 |
| 11/21Atlanta* | 10/31 Carolina*32 | 25 | 191 | 78.1 | 2 | 0 | 33 | 2/7 | 112.4 | 5 | 2 | 0 | W 20-10 |
| 11/28@ Penver* | 11/14@ San Francisco* . 42 | 30 | 251 | 71.4 | 1 | 0 | 25 | 3/23 | 94.4 | 2 | 11 | 0 | L 20-23 |
| 12/5@ Arizona* | 11/21 Atlanta* 42 | 27 | 233 | 64.3 | 2 | 1 | 25t | 0/0 | 84.7 | 1 | 17 | 0 | L 17-34 |
| 12/12@ New Orleans*32 18 231 56.3 0 2 32 3/40 53 2 5 1 L13-31 12/19Kansas City*43 21 181 48.8 0 2 25 3/26 40.9 2 2 0 L13-27 12/26San Francisco*37 28 292 75.7 1 0 46 1/17 107 0 0 0 V25-17 1/2/2011@Seattle* | 11/28@ Denver* | 22 | 308 | 59.5 | 3 | 0 | 45 | 2/0 | 113.3 | 1 | -1 | 0 | W 36-33 |
| 12/19Kansas City*43 21 181 48.8 0 2 25 3/26 40.9 2 2 0 L13-27 12/26San Francisco*37 28 292 75.7 1 0 46 1/17 107 0 0 0 V25-17 1/2/2011@Seattle* | 12/5 @ Arizona* 29 | 18 | 187 | 62.1 | 0 | 1 | 26 | 2/18 | 66.3 | 3 | 7 | 0 | W 19-6 |
| 12/26San Francisco* | 12/12@ New Orleans*32 | 18 | 231 | 56.3 | 0 | 2 | 32 | 3/40 | 53 | 2 | 5 | 1 | L 13-31 |
| 1/2/2011 @ Seattle* | 12/19 Kansas City* 43 | 21 | 181 | 48.8 | 0 | 2 | 25 | 3/26 | 40.9 | 2 | 2 | 0 | L 13-27 |
| Totals | 12/26 San Francisco* 37 | 28 | 292 | 75.7 | 1 | 0 | 46 | 1/17 | 107 | 0 | 0 | 0 | W 25-17 |
| 2011 ST. LOUIS. Att. Comp. Yards Pct. TD INT Lg Sk/Yds Rating Rush Yds TD Score 9/11 | 1/2/2011 @ Seattle* | 19 | 155 | 52.8 | 0 | 1 | 20 | 3/18 | 52.4 | 0 | 0 | 0 | L 6-16 |
| 9/11Philadelphia*30 17 188 56.7 0 0 31 4/22 75.4 1 -15 0 L13-31 9/19@NY Giants*46 22 331 47.8 1 0 68 2/23 79.2 3 15 0 L13-31 9/25Baltimore*32 16 166 50.0 1 1 34t 5/34 62.8 3 22 0 L7-37 10/2Washington*43 20 164 46.5 1 0 25 7/37 64.5 0 0 0 0 L10-17 10/16@ Green Bay*45 29 328 64.4 0 1 45 3/22 76.9 2 0 0 L3-34 10/23@ DallasDID NOT PLAY 11/6@ Arizona*36 23 255 63.9 0 1 26 4/22 73.3 1 2 0 L12-19 11/13@ Cleveland*25 15 155 60.0 1 1 24 1/7 74.6 4 3 0 W13-12 11/20seattle*40 20 181 50.0 1 1 30t 5/38 60.5 2 0 0 L2-24 11/27Arizona*31 17 203 54.8 1 0 35 2/17 85.8 0 0 0 L2-23 12/4@ San FranciscoDID NOT PLAY 12/12@ San tranciscoDID NOT PLAY 11/2012 San FranciscoDID NOT PLAY 11/2012 San FranciscoDID NOT PLAY | Totals 590 | 354 | 3,512 | 60.0 | 18 | 15 | 49 | 34/244 | 76.5 | 27 | 63 | 1 | |
| 9/11Philadelphia*30 17 188 56.7 0 0 31 4/22 75.4 1 -15 0 L13-31 9/19@NY Giants*46 22 331 47.8 1 0 68 2/23 79.2 3 15 0 L13-31 9/25Baltimore*32 16 166 50.0 1 1 34t 5/34 62.8 3 22 0 L7-37 10/2Washington*43 20 164 46.5 1 0 25 7/37 64.5 0 0 0 0 L10-17 10/16@ Green Bay*45 29 328 64.4 0 1 45 3/22 76.9 2 0 0 L3-34 10/23@ DallasDID NOT PLAY 11/6@ Arizona*36 23 255 63.9 0 1 26 4/22 73.3 1 2 0 L12-19 11/13@ Cleveland*25 15 155 60.0 1 1 24 1/7 74.6 4 3 0 W13-12 11/20seattle*40 20 181 50.0 1 1 30t 5/38 60.5 2 0 0 L2-24 11/27Arizona*31 17 203 54.8 1 0 35 2/17 85.8 0 0 0 L2-23 12/4@ San FranciscoDID NOT PLAY 12/12@ San tranciscoDID NOT PLAY 11/2012 San FranciscoDID NOT PLAY 11/2012 San FranciscoDID NOT PLAY | | | | | | | | | | | | | |
| 9/9@NV Giants* | 2011 CT LOUIC | C | Vende | D-4 | TD | INT | 1.4 | CL MA | Detine | Durch | W.L. | TD | C |
| 9/25Baltimore* | | | | | | | - | - | | | | | |
| 10/2 | 9/11 Philadelphia* 30 | 17 | 188 | 56.7 | 0 | 0 | 31 | 4/22 | 75.4 | 1 | -15 | 0 | L 13-31 |
| 10/16@ Green Bay*45 29 328 64.4 0 1 45 3/22 76.9 2 0 0 L 3-24 10/23@ DallasDID NOT PLAY DI NOT PLAY 10 1 26 4/22 73.3 1 2 0 L 12-19 11/16@ Arizona* | 9/11 Philadelphia* 30 9/19 @ NY Giants* 46 | 17 22 | 188 331 | 56.7 47.8 | 0 1 | 0 0 | 31 68 | 4/22 2/23 | 75.4 79.2 | 1 3 | -15 15 | 0 0 | L 13-31 L 16-28 |
| 10/23@ DallasDID NOT PLAY 10/30New OrleansDID NOT PLAY 11/6@ Arizona*36 23 255 63.9 0 1 26 4/22 73.3 1 2 0 L12-19 11/13@ Cleveland*25 15 155 60.0 1 1 24 1/7 74.6 4 3 0 V13-12 11/12Seattle*40 20 181 50.0 1 1 30t 5/38 60.5 2 0 0 L7-24 11/20Seattle* | 9/119hiladelphia*30 9/19@NY Giants*46 9/25Baltimore*32 | 17 22 16 | 188 331 166 | 56.7 47.8 50.0 | 0 1 1 | 0 0 1 | 31 68 34t | 4/22 2/23 5/34 | 75.4 79.2 62.8 | 1 3 3 | -15 15 22 | 0 0 0 | L 13-31 L 16-28 L 7-37 |
| 10/30New OrleansDID NUT PLAY 11/30@ Arizona*36 23 255 63.9 0 1 26 4/22 73.3 1 2 0 L 12-19 11/13@ Cleveland*25 15 155 60.0 1 1 24 1/7 74.6 4 3 0 W 13-12 11/20Seattle*40 20 181 50.0 1 1 30t 5/38 60.5 2 0 0 L 2-24 11/20Seattle*40 20 181 50.0 1 1 30t 5/38 60.5 2 0 0 L 2-24 11/20Seattle* | 9/11 Philadelphia* 30 9/19@ NY Giants* 46 9/25Baltimore*32 10/2Washington*43 | 17 22 16 20 | 188 331 166 164 | 56.7 47.8 50.0 46.5 | 0 1 1 1 | 0 0 1 0 | 31 68 34t 25 | 4/22 2/23 5/34 7/37 | 75.4 79.2 62.8 64.5 | 1 3 3 0 | -15 15 22 0 | 0 0 0 0 | L 13-31 L 16-28 L 7-37 L 10-17 |
| 11/6@ Arizona* | 9/11 Philadelphia* 30 9/19@ NY Giants* | 17 22 16 20 29 | 188 331 166 164 328 | 56.7 47.8 50.0 46.5 | 0 1 1 1 | 0 0 1 0 | 31 68 34t 25 | 4/22 2/23 5/34 7/37 | 75.4 79.2 62.8 64.5 | 1 3 3 0 | -15 15 22 0 | 0 0 0 0 | L 13-31 L 16-28 L 7-37 L 10-17 |
| 11/13@ Cleveland*25 15 155 60.0 1 1 24 1/7 74.6 4 3 0 W13-12 11/13@ Seattle*40 20 181 50.0 1 1 30t 5/38 60.5 2 0 0 L 7-24 11/20Seattle*40 20 181 50.0 1 1 30t 5/38 60.5 2 0 0 L 7-24 11/27@ San FranciscoDID NOT PLAY 1 0 35 2/17 85.8 0 0 0 L 20-23 12/12@ Seattle* | 9/11Philadelphia*30 9/19@NY Giants*46 9/25Baltimore*32 10/2Washington*43 10/16@Green Bay*45 10/23@DallasD | 17 22 16 20 29 ID NOT F | 188 331 166 164 328 PLAY | 56.7 47.8 50.0 46.5 | 0 1 1 1 | 0 0 1 0 | 31 68 34t 25 | 4/22 2/23 5/34 7/37 | 75.4 79.2 62.8 64.5 | 1 3 3 0 | -15 15 22 0 | 0 0 0 0 | L 13-31 L 16-28 L 7-37 L 10-17 |
| 11/20Seattle*40 20 181 50.0 1 1 30t 5/38 60.5 2 0 0 L7-24 11/27Arizona*31 17 203 54.8 1 0 35 2/17 85.8 0 0 L 20-23 12/4@ San FranciscoDID NOT PLAY 12 193 41.4 0 1 50 3/26 49.9 2 -1 0 L 13-30 12/18@ Seattle* | 9/11Philadelphia*30 9/19@NY Giants*46 9/25Baltimore*32 10/2Washington*43 10/16@Green Bay*45 10/23@DallasD 10/30New OrleansD | 17 22 16 20 29 ID NOT F | 188 331 166 164 328 2LAY | 56.7 47.8 50.0 46.5 64.4 | 0 1 1 0 | 0 0 1 0 1 | 31 68 34t 25 45 | 4/22 2/23 5/34 7/37 3/22 | 75.4 79.2 62.8 64.5 76.9 | 1 3 0 2 | -15 15 22 0 0 | 0 0 0 0 | L 13-31 L 16-28 L 7-37 L 10-17 L 3-24 |
| 11/27Arizona* | 9/11Philadelphia*30 9/19@NY Giants*46 9/25Baltimore*32 10/2Washington*43 10/16@Green Bay*45 10/23@DallasD 10/30New OrleansD 11/6@Arizona*36 | 17 22 16 20 29 ID NOT F ID NOT F 23 | 188 331 166 164 328 9LAY 255 | 56.7 47.8 50.0 46.5 64.4 | 0 1 1 0 | 0 0 1 0 1 | 31 68 34t 25 45 26 | 4/22 2/23 5/34 7/37 3/22 4/22 | 75.4 79.2 62.8 64.5 76.9 73.3 | 1 3 0 2 | -15 15 22 0 0 | 0 0 0 0 | L 13-31 L 16-28 L 7-37 L 10-17 L 3-24 L 12-19 |
| 12/4@ San Francisco DID NOT PLAY 12/12@ Seattle* | 9/11Philadelphia*30 9/19@NY Giants*46 9/25Baltimore*32 10/2Washington*43 10/16@Green Bay*45 10/23@DallasD 10/30New OrleansD 11/6@Arizona*36 11/13@Cleveland*25 | 17 22 16 20 29 ID NOT F ID NOT F 23 15 | 188 331 166 164 328 PLAY 255 155 | 56.7 47.8 50.0 46.5 64.4 63.9 60.0 | 0 1 1 0 0 | 0 0 1 0 1 1 | 31 68 34t 25 45 26 24 | 4/22 2/23 5/34 7/37 3/22 4/22 1/7 | 75.4 79.2 62.8 64.5 76.9 73.3 74.6 | 1 3 0 2 1 4 | -15 15 22 0 0 2 3 | | L 13-31 L 16-28 L 7-37 L 10-17 L 3-24 L 12-19 W 13-12 |
| 12/12@ Seattle* | 9/11Philadelphia*30 9/19@NY Giants*46 9/25Baltimore*32 10/2Washington*43 10/16@Green Bay*45 10/23@DallasD 10/30New OrleansD 11/16@Arizona*36 11/13@Cleveland*25 11/20Seattle*40 | 17 22 16 20 29 ID NOT F ID NOT F 23 15 20 | 188 331 166 164 328 PLAY 255 155 181 | 56.7 47.8 50.0 46.5 64.4 63.9 60.0 50.0 | 0 1 1 0 0 1 | 0 1 0 1 1 1 1 | 31 68 34t 25 45 26 24 30t | 4/22 2/23 5/34 7/37 3/22 4/22 1/7 5/38 | 75.4 79.2 62.8 64.5 76.9 73.3 74.6 60.5 | 1 3 0 2 1 4 2 | -15 15 22 0 0 2 3 3 | | L 13-31 L 16-28 L 7-37 L 10-17 L 3-24 L 12-19 W 13-12 L 7-24 |
| 12/18CincinnatiDID NOT PLAY 12/24@ PittsburghDID NOT PLAY 1/1/2012 San FranciscoDID NOT PLAY | 9/11Philadelphia*30 9/19@NY Giants*46 9/25Baltimore*32 10/2Washington*43 10/16@Green Bay*45 10/23@DallasD 10/30New OrleansD 11/6@Arizona*36 11/13@Cleveland*25 11/20Seattle*40 11/27Arizona*31 | 17 22 16 20 29 ID NOT F ID NOT F 23 15 20 17 | 188 331 166 164 328 PLAY 255 155 181 203 | 56.7 47.8 50.0 46.5 64.4 63.9 60.0 50.0 | 0 1 1 0 0 1 | 0 1 0 1 1 1 1 | 31 68 34t 25 45 26 24 30t | 4/22 2/23 5/34 7/37 3/22 4/22 1/7 5/38 | 75.4 79.2 62.8 64.5 76.9 73.3 74.6 60.5 | 1 3 0 2 1 4 2 | -15 15 22 0 0 2 3 3 | | L 13-31 L 16-28 L 7-37 L 10-17 L 3-24 L 12-19 W 13-12 L 7-24 |
| 12/24@ PittsburghDID NOT PLAY 1/1/2012 San FranciscoDID NOT PLAY | 9/11Philadelphia*30 9/19@NY Giants*46 9/25Baltimore*32 10/2Washington*43 10/16@Green Bay*45 10/23@DallasD 10/30New OrleansD 11/6@Arizona*36 11/13@Cleveland*25 11/20Seattle*40 11/27Arizona*31 12/4@San FranciscoD | 17 22 16 20 29 ID NOT F 10 NOT F 23 15 20 17 ID NOT F | 188 331 166 164 328 PLAY 255 155 181 203 PLAY | 56.7 47.8 50.0 46.5 64.4 63.9 60.0 50.0 54.8 | 0 1 1 0 0 1 1 1 | 0 1 0 1 1 1 1 0 | 31 68 34t 25 45 26 24 30t 35 | 4/22 2/23 5/34 7/37 3/22 4/22 1/7 5/38 2/17 | 75.4 79.2 62.8 64.5 76.9 73.3 74.6 60.5 85.8 | 1 3 0 2 1 4 2 0 | -15 15 22 0 0 2 3 0 0 | | L 13-31 L 16-28 L 7-37 L 10-17 L 3-24 L 12-19 W 13-12 L 7-24 L 20-23 |
| 1/1/2012 San Francisco DID NOT PLAY | 9/11Philadelphia*30 9/19@NY Giants*46 9/25Baltimore*32 10/2Washington*43 10/16@Green Bay*45 10/23@DallasD 10/30New OrleansD 11/6@Arizona*36 11/13@Cleveland*25 11/20Seattle*40 11/27Arizona*31 12/4@San FranciscoD 12/12@Seattle*29 | 17 22 16 20 29 ID NOT F 23 15 20 17 ID NOT F 12 | 188 331 166 164 328 PLAY 255 155 181 203 PLAY 193 | 56.7 47.8 50.0 46.5 64.4 63.9 60.0 50.0 54.8 | 0 1 1 0 0 1 1 1 | 0 1 0 1 1 1 1 0 | 31 68 34t 25 45 26 24 30t 35 | 4/22 2/23 5/34 7/37 3/22 4/22 1/7 5/38 2/17 | 75.4 79.2 62.8 64.5 76.9 73.3 74.6 60.5 85.8 | 1 3 0 2 1 4 2 0 | -15 15 22 0 0 2 3 0 0 | | L 13-31 L 16-28 L 7-37 L 10-17 L 3-24 L 12-19 W 13-12 L 7-24 L 20-23 |
| | 9/11Philadelphia*30 9/19@NY Giants*46 9/25Baltimore*32 10/2Washington*43 10/16@Green Bay*45 10/23@DallasD 10/30New OrleansD 11/6@Arizona*36 11/13@Cleveland*25 11/20Seattle*40 11/27Arizona*31 12/4@San Francisco D 12/12@Seattle*29 12/18@Seattle*29 | 17 22 16 20 29 ID NOT F 23 15 20 17 ID NOT F 12 ID NOT F 12 | 188 331 166 164 328 PLAY 255 155 181 203 PLAY 193 PLAY | 56.7 47.8 50.0 46.5 64.4 63.9 60.0 50.0 54.8 | 0 1 1 0 0 1 1 1 | 0 1 0 1 1 1 1 0 | 31 68 34t 25 45 26 24 30t 35 | 4/22 2/23 5/34 7/37 3/22 4/22 1/7 5/38 2/17 | 75.4 79.2 62.8 64.5 76.9 73.3 74.6 60.5 85.8 | 1 3 0 2 1 4 2 0 | -15 15 22 0 0 2 3 0 0 | | L 13-31 L 16-28 L 7-37 L 10-17 L 3-24 L 12-19 W 13-12 L 7-24 L 20-23 |
| | 9/11Philadelphia*30 9/19@NY Giants*46 9/25Baltimore*32 10/2Washington*43 10/16@Green Bay*45 10/23@DallasD 10/30New OrleansD 11/6@Arizona*36 11/13@Cleveland*25 11/20Seattle*40 11/27Arizona*31 12/4@San FranciscoD 12/12@Seattle*29 12/18@SanteringD 12/14@DiateringD | 17 22 16 20 29 10 NOT F 23 15 20 17 10 NOT F 12 10 NOT F 12 10 NOT F | 188 331 166 164 328 0LAY 255 181 203 0LAY 193 0LAY 20AY | 56.7 47.8 50.0 46.5 64.4 63.9 60.0 50.0 54.8 | 0 1 1 0 0 1 1 1 | 0 1 0 1 1 1 1 0 | 31 68 34t 25 45 26 24 30t 35 | 4/22 2/23 5/34 7/37 3/22 4/22 1/7 5/38 2/17 | 75.4 79.2 62.8 64.5 76.9 73.3 74.6 60.5 85.8 | 1 3 0 2 1 4 2 0 | -15 15 22 0 0 2 3 0 0 | | L 13-31 L 16-28 L 7-37 L 10-17 L 3-24 L 12-19 W 13-12 L 7-24 L 20-23 |

| 2012 ST. LOUIS Att. | Comp. | Yards | Pct. | TD | INT | Lg | Sk/Yds | Rating | Rush | Yds | TD | Score |
|-------------------------|-----------------|--------------|------|----|-----|-----|--------|--------|------|-----|----|--------------|
| 9/9@ Detroit*25 | 17 | 198 | 68.0 | 1 | 0 | 23t | 4/25 | 105.1 | 2 | 2 | 0 | L 23-27 |
| 9/16 Washington*35 | 26 | 310 | 74.3 | 3 | 1 | 56 | 2/9 | 117.6 | 3 | 10 | 0 | W 31-28 |
| 9/23@ Chicago*35 | 18 | 152 | 51.4 | 0 | 2 | 30 | 6/51 | 39.2 | 2 | 14 | 0 | L 6-23 |
| 9/30Seattle* | 16 | 221 | 53.3 | 0 | 1 | 52 | 2/12 | 63.3 | 2 | -2 | 0 | W 19-13 |
| 10/4 Arizona* 21 | 7 | 141 | 33.3 | 2 | 1 | 51t | 1/10 | 69.7 | 5 | 0 | 0 | W 17-3 |
| 10/14@ Miami* | 26 | 315 | 66.7 | 0 | 0 | 65 | 3/15 | 91.3 | 4 | 34 | 1 | L 14-17 |
| 10/21Green Bay* | 21 | 255 | 61.8 | 1 | 1 | 56 | 3/9 | 82.4 | 0 | 0 | 0 | L 20-30 |
| 10/288 New England* 30 | 22 | 205 | 73.3 | 1 | 1 | 50t | 2/25 | 88.9 | 2 | 0 | | L 7-45 |
| 11/11@ San Francisco*39 | 26 | 275 | 66.7 | 2 | 0 | 36t | 2/16 | 104.1 | 1 | 0 | | T 24-24 (OT) |
| 11/18 NY Jets* 44 | 23 | 170 | 52.3 | 2 | 1 | 36 | 1/3 | 67.4 | 1 | 7 | 0 | L 13-27 |
| 11/25@ Arizona* 17 | 8 | 205 | 47.1 | 2 | 1 | 38 | 2/11 | 106.3 | 2 | 1 | 0 | |
| 12/2 San Francisco* 39 | 26 | 221 | 66.7 | 0 | 0 | 22 | 2/13 | 81.3 | 3 | 31 | 0 | W 16-13 |
| 12/9 @ Buffalo* 39 | 19 | 209 | 48.7 | 1 | 1 | 24 | 1/2 | 62.9 | 4 | 13 | 0 | |
| 12/16 Minnesota*55 | 35 | 377 | 63.6 | 3 | 1 | 26 | 4/32 | 94.3 | 2 | 9 | | L 22-36 |
| 12/23@ Tampa Bay*27 | 13 | 196 | 48.1 | 2 | 1 | 80t | 0/0 | 81.7 | 2 | -1 | 0 | W 28-13 |
| 12/30@ Seattle* | 25 | 252 | 59.5 | 1 | 1 | 37 | 0/0 | 74.7 | 1 | 6 | 0 | L 13-20 |
| Totals | 328 | 3,702 | 59.5 | 21 | 13 | 80t | 35/233 | 82.6 | 36 | 124 | 1 | |
| 2013 ST. LOUIS Att. | Comp. | Yards | Pct. | TD | INT | Lg | Sk/Yds | Rating | Rush | Yds | TD | Score |
| 9/8 Arizona* 38 | 27 | 299 | 71.1 | 2 | 1 | 47 | 0/0 | 100.7 | 2 | 1 | 0 | W 27-24 |
| 9/15@ Atlanta*55 | 32 | 352 | 58.2 | 3 | 1 | 47 | 0/0 | 87.8 | 3 | 25 | 0 | L 24-31 |
| 9/22@ Dallas* | 29 | 240 | 60.4 | 1 | 0 | 29 | 6/43 | 80.2 | 0 | 0 | 0 | L 7-31 |
| 9/26 San Francisco* 41 | 19 | 202 | 46.3 | 1 | 1 | 27 | 5/32 | 59.2 | 3 | -4 | 0 | L 11-35 |
| 10/6 Jacksonville* 34 | 19 | 222 | 55.9 | 3 | 0 | 31t | 2/14 | 105.3 | 5 | 4 | 0 | W 34-20 |
| 10/13@ Houston*16 | 12 | 117 | 75.0 | 3 | 0 | 34 | 0/0 | 134.6 | 1 | 4 | 0 | W 38-13 |
| 10/20@ Carolina* 30 | 21 | 255 | 70.0 | 1 | 1 | 73 | 2/8 | 93.1 | 1 | 1 | 0 | L 15-30 |
| 10/28 Seattle D | | | | | | | | | | | | |
| 11/3 Tennessee D | | | | | | | | | | | | |
| 11/10@ Indianapolis D | | | | | | | | | | | | |
| 11/24 Chicago D | | | | | | | | | | | | |
| 12/1@ San Francisco D | | | | | | | | | | | | |
| 12/8 @ Arizona D | | | | | | | | | | | | |
| 12/15 New Orleans D | | | | | | | | | | | | |
| 12/22 Tampa Bay D | | | | | | | | | | | | |
| 12/29@ SeattleD | 11 NUT P 159 | LAY 1,687 | 60.7 | 14 | 4 | 73 | 15/07 | 90.9 | 15 | 31 | 0 | |
| Totals | 100 | 1,007 | 60.7 | 14 | 4 | /5 | 15/97 | 50.5 | 13 | 51 | U | |
| 2015 PHILADELPHIA Att. | Comp. | Yards | Pct. | TD | INT | Lg | Sk/Yds | Rating | Rush | Yds | TD | Score |
| 9/14@ Atlanta*52 | 36 | 336 | 69.2 | 1 | 2 | 25 | 0/0 | 77.1 | 0 | 0 | 0 | L 24-26 |
| 9/20 Dallas*37 | 23 | 224 | 62.2 | 1 | 2 | 32 | 1/5 | 65.6 | 2 | 9 | 0 | L 10-20 |
| 9/27 @ NY Jets* 28 | 14 | 118 | 50.0 | 1 | 0 | 23t | 1/10 | 73.2 | 3 | -2 | 0 | W 24-17 |
| 10/4@ Washington* 28 | 15 | 270 | 53.6 | 3 | 0 | 62t | 5/37 | 122.6 | 1 | 14 | 0 | L 20-23 |
| 10/11 New Orleans* 45 | 32 | 333 | 71.1 | 2 | 2 | 41t | 0/0 | 88.5 | 1 | 3 | 0 | W 39-17 |
| 10/19 NY Giants* 38 | 24 | 280 | 63.2 | 1 | 3 | 43 | 1/10 | 61.3 | 5 | 2 | 0 | W 27-7 |
| 10/25@ Carolina*46 | 26 | 205 | 56.5 | 0 | 1 | 24 | 5/33 | 58.7 | 3 | 6 | 0 | L 16-27 |
| 11/8 @ Dallas*36 | 25 | 295 | 69.4 | 1 | 0 | 44 | 1/8 | 103.4 | 1 | -1 | 0 | W 33-27 |
| 11/15 Miami*25 | 19 | 236 | 76.0 | 1 | 0 | 60 | 4/39 | 118.1 | 1 | 0 | 0 | L 19-20 |
| 11/22 Tampa Bay D | | | | | | | | | | | | |
| 11/26 Detroit D | | | | | | | | | | | | |
| 12/6@ New England*24 | 14 | 120 | 58.3 | 2 | 0 | 20 | 1/0 | 99.3 | 1 | -1 | 0 | W 35-28 |
| 12/13 Buffalo* | 23 | 247 | 60.5 | 1 | 1 | 53t | 1/15 | 77.4 | 3 | 3 | | W 23-20 |
| 12/20 Arizona* | 28 | 361 | 68.3 | 2 | 2 | 78t | 2/11 | 91.6 | 1 | 4 | 0 | L 17-40 |
| 12/26 Washington* 56 | 37 | 380 | 66.1 | 1 | 0 | 43 | 5/27 | 91.4 | 2 | 4 | 0 | L 24-28 |
| 1/3/16@NY Giants* 38 | 30 | 320 | 78.9 | 2 | 1 | 60 | 1/5 | 108.3 | 2 | -2 | 0 | W 35-30 |
| Totals 532 | 346 | 3,725 | 65.0 | 19 | 14 | 78t | 28/200 | 86.4 | 26 | 39 | 0 | |

BOUNCE-BACK QUARTERBACK

After missing the 2014 campaign (ACL), Bradford set Eagles single-season records in completions and completion percentage.

| SINGLE | E-SEASON COMPLETION PERCENTAGE BY AN EAGLES QB | | |
|--------|--|----|-------------------------------|
| RK | QBPCT | RK | QB COMPLETIONS |
| 1 | Sam Bradford (2015) 65.0 | 1 | Sam Bradford (2015) 346 |
| 2 | Mark Sanchez (2014)64.1 | 2 | Donovan McNabb (2008)345 |
| 3 | Nick Foles (2013)64.0 | 3 | Donovan McNabb (2000)330 |
| 4 | Donovan McNabb (2004)64.0 | 4 | Randall Cunningham (1988) 301 |
| 5 | Mike Vick (2010) | 5 | Donovan McNabb (2004) 300 |

WEEK 7 - VIKINGS AT EAGLES

| 2016 MINNESOTA Att. | Comp. | Yards | Pct. | TD | INT | Lg | Sk/Yds | Rating | Rush | Yds | TD | Score |
|------------------------|-----------|-------|-------|----|-----|-----|--------|--------|------|-----|----|---------|
| 9/11 @ Tennessee D | ID NOT PI | LAY | | | | | | | | | | |
| 9/18 vs. Green Bay* 31 | 22 | 286 | 71.0% | 2 | 0 | 46 | 4/32 | 121.2 | 1 | -3 | 0 | W 17-14 |
| 9/25@ Carolina* | 18 | 171 | 64.3% | 1 | 0 | 19 | 2/18 | 93.0 | 2 | -2 | 0 | W 22-10 |
| 10/3 vs. NY Giants*36 | 26 | 262 | 72.2% | 1 | 0 | 40 | 0/0 | 101.9 | 4 | 6 | 0 | W 24-10 |
| 10/9vs. Houston*22 | 30 | 271 | 73.3% | 2 | 0 | 36t | 2/16 | 123.1 | 2 | -2 | 0 | W 31-13 |
| 10/23@ Philadelphia | | | | | | | | | | | | |
| 10/31@ Chicago | | | | | | | | | | | | |
| 11/6 vs. Detroit | | | | | | | | | | | | |
| 11/13@ Washington | | | | | | | | | | | | |
| 11/20vs. Arizona | | | | | | | | | | | | |
| 11/24@ Detroit | | | | | | | | | | | | |
| 12/1vs. Dallas | | | | | | | | | | | | |
| 12/11@ Jacksonville | | | | | | | | | | | | |
| 12/18 vs. Indianapolis | | | | | | | | | | | | |
| 12/24@ Green Bay | | | | | | | | | | | | |
| 1/1/17 vs. Chicago | | | | | | | | | | | | |
| Totals GP/GS: 4/4 125 | 88 | 990 | 73.3% | 6 | 0 | 46 | 8/66 | 109.8 | 9 | -1 | 0 | |

SAM STEPS IN

On Tuesday, August 30, Vikings QB Teddy Bridgewater suffered a season-ending knee injury during a non-contact drill in practice. Four days later (9/3), the Vikings acquired Sam Bradford via trade with the Philadelphia Eagles.

After Shaun Hill led Minnesota to a 25-16 Week 1 victory at Tennessee (9/11), Bradford got the start in the 1st-ever regular season game played in U.S. Bank Stadium against divisionrival Green Bay (9/18).

Against the Packers, Bradford set a team record for most passing yards in the 1st game played as the Vikings QB and registered the 5th-best passer rating (121.2) in such contests.

PASSING YARDS IN 1ST GAME AS VIKINGS QB

| RK | QB (Opponent) | fards |
|----|---|--------------|
| 1 | Sam Bradford (vs. Green Bay, 9/18/2016) | 286 |

| 2 | Fran Tarkenton | (vs. Chicago, | 9/17/1961) | |
|---|----------------|---------------|------------|--|
| | | | | |

3 Tony Adams (vs. Green Bay, 10/4/1987)...... 234

PASSER RATING IN 1ST GAME AS VIKINGS QB

| RK | QB (Opponent) | Passer Rating |
|----|--|---------------|
| 1 | Gus Frerotte (vs. San Francisco, 9/28/2003 |)157.2 |
| 2 | Fran Tarkenton (vs. Chicago, 9/17/1961) | 148.6 |
| 3 | Todd Bouman (vs. Tennessee, 12/9/2001) | 131.5 |
| 4 | Matt Cassel (vs. Pittsburgh, 9/29/2013) | |
| 5 | Sam Bradford (vs. Green Bay, 9/18/2016) . | 121.2 |

ATTEMPTS IN 1ST GAME AS VIKINGS QB

| RK | QB (Opponent)A | ttempts |
|----|---|---------|
| 1 | Energen Wynn (yr. Jacksonville, 12/22/2001) | 20 |

- 1
 Spergon Wynn (vs. Jacksonville, 12/23/2001)
 39

 2
 Warren Moon (at Green Bay, 9/4/1994)
 37

COMPLETIONS IN 1ST GAME AS VIKINGS QB

| RK | QB (| Opponent) | | | Completions |
|----|------|-----------|------|------|-------------|
| | | | | | |

- 5 walleli Muuli (at uleeli Day, 5/4/1554) 2

TD PASSES IN 1ST GAME AS VIKINGS QB

- RK
 QB (Opponent)
 TD Passes

 1
 Fran Tarkenton (vs. Chicago, 9/17/1961)
 4
- 1
 Fran Tarkenton (vs. Chicago, 9/17/1961)......4

 2t
 Sam Bradford (vs. Green Bay, 9/18/2016)2
- 2t Matt Cassel (vs. Pittsburgh, 9/29/2013).....



A QB'S BEST FRIEND

Entering Week 7, the Vikings defense ranks among the NFL's best, allowing the fewest points (12.6) and 2nd-fewest yards (287.6) per game. During his 1st 6 years in the league, Bradford never benefited from a defense that finished the season ranked higher than 12th in yards or points allowed.

SAM BRADFORD'S DEFENSES BY SEASON

| Season (Team) | YPG Allowed | PPG Allowed |
|---------------|--------------|---------------|
| 2016 (Min.) | 287.6 (2nd) | 12.6 (1st) |
| 2015 (Phi.) | 401.6 (30th) | 26.9 (28th) |
| 2014 (StL) | 351.6 (17th) | 22.1 (t-16th) |
| 2013 (StL) | 345.0 (15th) | 22.8 (13th) |
| 2012 (StL) | 342.6 (14th) | 21.8 (t-14th) |
| 2011 (StL) | 358.4 (22nd) | 25.4 (26th) |
| 2010 (StL) | 336.8 (19th) | 20.5 (12th) |

BULLSEYE BRADFORD

Sam Bradford has been 1 of the NFL's most efficient QBs in 2016, ranking 1st in completion percentage (70.4) and 2nd in passer rating (109.8) while throwing 6 TDs and 0 INTs.

2016 NFL COMPLETION PERCENTAGE LEADERS

| RK | QB (Team) | Percentage |
|----|-------------------------|------------|
| 1 | Sam Bradford (Min.) | |
| 2 | Matthew Stafford (Det.) | 68.9 |
| 3 | Brian Hoyer (Chi.) | |
| 4 | Dak Prescott (Dal.) | 68.7 |
| 5 | Matt Ryan (Atl.) | 68.1 |

2016 NFL PASSER RATING LEADERS

| QB (Team) | Rating |
|-------------------------|--|
| Matt Ryan (Atl.) | |
| Sam Bradford (Min.) | |
| Matthew Stafford (Det.) | |
| Philip Rivers (SD) | |
| Dak Prescott (Dal.) | |
| | Matt Ryan (Atl.) Sam Bradford (Min.) Matthew Stafford (Det.) Philip Rivers (SD) |

TOP-RATE PASSER

Only 1 QB in team history (Daunte Culpepper, 2004) has posted a better passer rating (109.8) or completion percentage (70.4%) through Week 5 of a season than Sam Bradford has in 2016.

PASSER RATING THROUGH WEEK 5 IN VIKINGS HISTORY

| RK | QB (Season) | Rating |
|----|-------------------------|--------|
| 1 | Daunte Culpepper (2004) | |
| 2 | Sam Bradford (2016) | 109.8 |
| 3 | Brett Favre (2009) | 104.1 |
| 4 | Joe Kapp (1969) | |
| 5 | Fran Tarkenton (1964) | |
| | | |

| BRADFORD'S TOUCHDOWNS | |
|--|--|
| GAME | Play |
| | |
| | |
| | |
| | |
| | |
| | |
| | |
| | |
| | |
| | |
| | |
| | |
| vs. Baltimore, 9/25/11 | |
| vs. Washington, 10/2/11 | |
| at Cleveland, 11/13/11 | |
| | |
| | |
| | |
| | 1 pass to D. Amendola, 34 pass to B. Gibson, 1 pass to M. Mulligan |
| | |
| | |
| | |
| | |
| | |
| | 1 pass to B. Gibson, 2 pass to B. Gibson |
| | |
| | |
| | |
| | |
| | |
| | |
| | 4 pass to A. Pettis |
| | |
| | |
| | |
| | |
| at Atlanta, 9/14/15 | |
| vs. Dallas, 9/20/15 | |
| at NY Jets, 9/27/15 | |
| | 62 pass to R. Cooper,10 pass to B. Celek, 39 pass to M. Austin |
| | 41 pass to J. Huff, 13 pass to B. Celek |
| | |
| | |
| | 2 pass to J. Huff |
| | 5 pass to Z. Ertz, 10 pass to J. Mathews |
| | |
| | |
| | |
| | |
| | |
| | |
| | |
| | |
| | ······································ |
| BRADFORD'S 2-POINT CONVERSIONS Game | |
| | Play run |
| VS. Alizulia, 5/6/15 | 1 (1 rushing) |

BRADFORD'S CAREER 4TH-QUARTER/OVERTIME COMEBACK WINS

| | Final | Pre Drive | | Drive | Drive | | Start | Last | Drive | Net | Time |
|------------------------|-------|-----------|-----|----------|-------|-------------------|-------|------|-------|-----|-------|
| DateOpponent | Score | Score | QTR | Start | End | Scoring Play | LOS | LOS | Plays | Yds | Poss. |
| 11/13/2011 @ Cleveland | 13-12 | 10-12 | 4 | 0:33 (3) | 7:47 | Brown 34 FG | CB35 | CB16 | 6 | 11 | 7:18 |
| 9/16/2012 Washington | 31-28 | 23-28 | 4 | 1:51 (3) | 14:55 | Mulligan 1t catch | WR24 | WR1 | 4 | 24 | 1:56 |
| 12/2/2012San Francisco | 16-13 | 13-13 | OT | 4:11 | 0:26 | Zuerlein 54 FG | SR41 | SF37 | 7 | 22 | 3:45 |
| 12/9/2012@ Buffalo | 15-12 | 7-12 | 4 | 4:55 | 0:48 | Gibson 13t catch | SR16 | BB13 | 14 | 84 | 4:07 |
| 9/8/2013 Arizona | 27-24 | 24-24 | 4 | 1:45 | 0:40 | Zuerlein 48 FG | SR20 | AC30 | 8 | 50 | 1:05 |



TEDDY BRIDGEWATER #5

POSITION: QUARTERBACK HEIGHT/WEIGHT: 6-2/215 DOB: 11-10-92 HOMETOWN: MIAMI, FL COLLEGE: LOUISVILLE ACQUIRED: D1b (#32) '14 NFL SEASON: 3 VIKINGS SEASON: 3

| 2016 GP/GS | Career GP/GS | Playoffs GP/GS |
|------------|--------------|----------------|
| IR | 29/28 | 1/1 |

• Guided Vikings to NFC North title in 2015, going 11-5, and earned a spot in the **Pro Bowl**.

 Named Pepsi Rookie of the Year, selected as QB on PFWA's All-Rookie team and twice named Pepsi NFL Rookie of the Week for games vs. Atlanta (9/28/14) and vs. Carolina (1/30/14).

OFF THE FIELD Earned bachelor's degree in December 2013, majoring in sports administration...Mother, Rose Murphy, is a breast cancer survivor...Mother took part in Vikings tradition of sounding the Gjallarborn vs. Detroit (10/12/14) as part of Breast Cancer Awareness Month...Prior to NFL Draft, he followed through on a promise he made his mother as a youngster that he would get her a pink Escalade, presenting the gift to her with the help of Cadillac...Played on the same 7-on-7 team, South Florida Express, as college and current teammate DE B.J. DuBose...Served as Grand Marshall of the 2015 Kentucky Derby and gave the "Riders Up" command at the start of the race... Honored as a Distinguished Alumni by University of Louisville in fall 2015.

STEADY BRIDGEWATER

Teddy Bridgewater has made an impact on the Vikings record book and grown in his role as starting QB. He led the club to the NFC North title with a 11-5 mark while starting all 16 games. His 65.3 completion % in 2015 is the 3rd-best in team history, and he notched the 2nd-best passer rating in a game in 2015 win vs. Chicago.

VIKINGS PASSER RATING IN A GAME

| QB, GAME | .RATING |
|---|---------|
| Gus Frerotte, vs. San Francisco (9/28/03) | 157.2 |
| Teddy Bridgewater, vs. Chicago (12/20/15) | 154.4 |
| Warren Moon, vs. New Orleans (11/19/95) | 152.9 |
| Fran Tarkenton, vs. Houston (10/13/74) | 151.8 |

VIKINGS COMPLETION % IN A GAME

| QB, GAME | % |
|---|--------------|
| Brett Favre, vs. Seattle (11/22/09) | 88.0 (22-25) |
| Brett Favre, at Detroit (9/20/09) | 85.2 (23-27) |
| Teddy Bridgewater, vs. Chicago (12/20/15) | 85.0 (17-20) |

VIKINGS COMPLETION % IN A SEASON

| QB, SEASON | % |
|-------------------------|----------------|
| Daunte Culpepper, 2004, | |
| Brett Favre, 2009 | |
| Teddy Bridgewater, 2015 | 65.3 (292-447) |

VIKINGS CAREER 100+ PASSER RATING GAMES

| QB | 100+ GAMES |
|--------------------|------------|
| Fran Tarkenton | 40 |
| Daunte Culpepper | 30 |
| Tommy Kramer | 16 |
| Brad Johnson | 12 |
| Brett Favre | 11 |
| Wade Wilson | 10 |
| Randall Cunningham | 9 |
| Teddy Bridgewater | |
| | |

HONORS Selected to Pro Bowl following 2015 season...Named the Pepsi NFL Rookie of the Year...Named to 2014 PFWA All-Rookie tear....Selected twice as Pepsi NFL Rookie of the Week for games vs. Atlanta (9/28/14) and vs. Carolina (1/30/14)...Named Vikings Rookie of the Year and Offensive Player of the Year.

PRO Tied for 4th in the NFL from Week 13 of 2014 through the 2015 season (21 games) with 14 wins as a starter...Has a 17-11 record as a starter...Posted 11-5 mark and started all 16 games for the Vikings in 2015, winning the NFC North for the 1st time since 2009 and hosting a Wild Card Playoff game ... Tied Fran Tarkenton (vs. Chicago, 9/17/61) for Vikings record with 4 TD passes and 1 TD run in a game, posting a career-best 154.4 passer rating (2nd in club history) in 38-17 win vs. Chicago (12/20/15)...Set virtually every Vikings rookie QB record... Posted 6-6 record in his 12 starts in 2014...Ranked among the NFL's top QBs in the month of December 2014 in passer rating and completion percentage...Had 3rd-highest completion percentage by a rookie QB in NFL history and the 7th-highest passer rating by a rookie QB...Matched Vikings season record with 4 comeback wins, the most by a rookie...Drafted #32 overall in 2014 with a choice obtained from Seattle in trade... The 4th QB the Vikings have drafted in the 1st round...The 3rd QB selected in 2014 behind Blake Bortles (#3, Jacksonville) and Johnny Manziel (#22, Cleveland).

2016 Placed on Injured Reserve on 8/31.

2015 Started all 16 games and led team to NFC North title and Wild Card playoff berth...Earned **Pro Bowi** berth...Notched 11-5 mark as a starter, tied for 2nd-best mark for the team since 2000...After a 2-2 start to the season, the Vikings went 9-3 the

DO CALL IT A COMEBACK

Teddy Bridgewater has shown grace under pressure in leading the Vikings to 5 career comeback wins in the 4th quarter or overtime. His 4 comeback victories as a rookie tied the Vikings record for a season.

VIKINGS 4TH QUARTER/OT COMEBACK WINS IN A SEASON

| QB | WINS |
|--|------|
| Teddy Bridgewater, 2014, rookie | 4 |
| Daunte Culpepper, 2002, 4th year | 4 |
| Daunte Culpepper, 2000, 2nd year | 4 |
| Jeff George, 1999, 10th year | 4 |
| Brad Johnson, 1997, 6th year | 4 |
| Brad Johnson, 1996, 5th year | 4 |
| Warren Moon, 1994, 11th year | 4 |
| Tommy Kramer, 1985, 9th year | 4 |
| Tommy Kramer, 1980, 4th year | 4 |
| VIKINGS 4TH QUARTER/OT COMEBACK WINS IN A CAREER | |
| QB | WINS |
| Fran Tarkenton | 19 |
| Tommy Kramer | 10 |

| Turi Turkenton | |
|-------------------|----|
| Fommy Kramer | |
| Jaunte Culpepper | 14 |
| Brad Johnson | |
| Narren Moon | |
| Nade Wilson | |
| Feddy Bridgewater | |
| | |

Į,

rest of the year, including a 5-game win streak in games 5-9... The Vikings 5-3 mark in road games was the best for the team since the record-setting 1998 team was 7-1...The NFC North crown was 1st for Vikings since 2009, wrestling the title away from Green Bay in the regular season finale at Lambeau Field (1/3/16)...Notched 3rd-best single-season completion percentage in Vikings history at 65.3, trailing only Daunte Culpepper's 69.2 in 2004 and Brett Favre's 68.4 in 2009...Had career-best 154.4 passer rating in 38-17 win vs. Chicago (12/20), the 2ndbest mark in team history and tied a club record held since the 1st game in team history by Fran Tarkenton (vs. Chicago, 9/17/61) with 4 TD passes and 1 TD run in a game...Had 2 games on the season where he distributed passes to 11 different players, the most different receivers in a game by a lone QB in team history...Keyed comeback in the 4th quarter at Chicago (1/1).

2014 Posted best season by a Vikings rookie QB in team history on his way to being named Pepsi NFL Rookie of the Year Named to PFWA All-Rookie team...Twice named Pepsi NFL Rookie of the Week during season...Saw 1st game action at New Orleans (9/28) when he came in during the 2nd quarter for injured starter Matt Cassel and hit 12 of 20 passes for 150 yards and ran 6 times for 27 yards...Became the 3rd Vikings rookie OB to win his 1st career start with 41-28 outing vs. Atlanta (9/28), throwing for 317 yards, the most by a Vikings rookie in his 1st start, and running for 1st career TD. Led team back from 4th quarter deficit for the win and connected with TE Rhett Ellison on a 2-point conversion pass en route to Pepsi NFL Rookie of the Week honors...Started 2nd career game and suffered 1st loss vs. Detroit (10/12), throwing 1st INTs of career and was sacked 8 times...Threw 1st career TD to Cordarrelle Patterson on a 4-yard score at Buffalo (10/19)...Won 1st career road game and 2nd game overall at Tampa Bay (10/26), leading team back from 4th quarter deficit to tie game 13-13 as time expired and force OT. Game was won on FR TD by fellow rookie Anthony Barr....Won 2nd consecutive game vs. Washington (11/2), bringing team back from a 4th-quarter deficit for the 3rd time on the season...Threw season-high 2 TDs vs. Green Bay (11/23) to Chase Ford and Greg Jennings...Matched season-best 2 TDs vs. Carolina (11/30), hitting Kyle Rudolph and Jennings for scores in 31-13 win to earn 2nd Pepsi NFL Rookie of the Week honor Engineered 4th comeback win of the season vs. NY Jets (12/7) to tie team record. Hit Jarius Wright on 87-yard TD pass in OT for 2nd-longest OT game winner in NFL history and the 3rd-longest pass play in Vikings history...Set Vikings rookie record with 31 completions at Detroit (12/14).

BRIDGEWATER ANSWERS THE BELL

Teddy Bridgewater had a career game vs. Chicago (12/20/15), throwing for 4 TDs, posting one of the highest passer ratings and completion % marks in Vikings history. He earned a spot in the Vikings record book as a rookie with an 87-yard gamewinning TD in OT over the NY Jets (12/7/14). It stands as the 3rd-longest pass play in team history and is the longest OT game-winning pass play in Vikings history.

LONGEST PASS PLAYS IN VIKINGS HISTORY

| PLAY | YDS |
|--|-----|
| G. Frerotte to B. Berrian, vs. Chicago (10/30/08) | 99t |
| F. Tarkenton to C. Ferguson, at Chicago (11/11/62) | 89t |
| T. Bridgewater to J. Wright, vs. NYJ (12/7/14) | 87t |
| G. Frerotte to B. Berrian, vs. Detroit (10/12/08) | 86t |
| W. Moon to Q. Ismail, vs. Detroit (9/10/95) | 85t |
| J. Kapp to G. Washington, vs. St. Louis (10/8/67) | 85t |

LONGEST GAME-WINNING OT TD PASSES IN VIKINGS HISTORY

| PLAY YDS | |
|---|--|
| T. Bridgewater to J. Wright, vs. NYJ (12/7/14)87t | |
| W. Moon to C. Carter, vs. Chicago (12/1/94)65t | |

VIKINGS QBs WITH 4 PASSING TDs AND 1 RUSHING TD Player, game

| T. Bridgewater vs. Chicago (12/20/15) | W, 38-17 |
|---------------------------------------|----------|
| F. Tarkenton, vs. Chicago (9/17/61) | W, 37-13 |

COLLEGE Helped lead a resurgence at Louisville, winning back-to-back Big East titles (2011-2012) and making 3 bowl appearances, winning 2- the Sugar Bowl over #4-ranked Florida to cap the 2012 season and the Russell Athletic Bowl over Miami in 2013, his final collegiate game...In his final 2 seasons, guided the Cardinals to a 23-3 record...In only 3 seasons at Louisville, left the school tied for the team record with 27 wins (27-9 as a starter), matching the wins of Dave Ragone (27-10)... Set school record with a 68.4% completion percentage and threw only 24 INTs in 1,142 pass attempts...As a junior in 2013, took team to 12-1 mark and win over Miami in bowl game ... Only loss of the season came against Central Florida...Named 2nd-Team All-AAC with 1st-Team honors going to fellow 1stround QB Bortles...2012 Big East Offensive Player of the Year as team won 2nd straight Big East title...Named MVP of 2013 Sugar Bowl win over #4-ranked Florida, 33-23...Made 1st start vs. Marshall in 2011...Was 0-3 in 1st 3 starts of his career before notching 1st win over Rutgers...Went 5-2 as a starter for final 7 games of freshman campaign.

PREP 3-year starter at QB for Northwestern (Miami) program... Ranked as #2 dual-threat QB in the country by Rivals.com... Selected to US Army All-American Bowl...Guided team to Class 6A state semi as a senior...Named 2nd-Team All-State (6A) as a junior...Led team to 6A state title game as a sophomore, falling to Seminole High...Set Dade County record with 7 TD passes in

TEDDY AS SHE GOES

Since finding his groove as the Vikings starter as a rookie, Teddy Bridgewater has continued to improve statistically and win games, many in comeback fashion. His victories rank among the NFL leaders and his poise is ahead of his years.

NFL QB WINS - 2014 WEEK 13 THROUGH 2015 (21 GMS)

| QB | WINS |
|------------------------------|------|
| Cam Newton, Carolina | |
| Tom Brady, New England | 15 |
| Russell Wilson, Seattle | 15 |
| Teddy Bridgewater, Minnesota | 14 |
| Aaron Rodgers, Green Bay | 14 |

NFL COMPLETION % - 2014 WEEK 13 THROUGH 2015 (21 GMS)

| QB | .COMP % |
|--------------------------------|---------|
| Kirk Cousins, Washington | 69.8 |
| Drew Brees, New Orleans | 67.8 |
| Teddy Bridgewater, Minnesota | 67.0 |
| Ben Roethlisberger, Pittsburgh | |

TOUGH IN THE CLUTCH

The 2015 Vikings won the final 3 regular season games to finish 11-5 and claim the NFC North title with a win at Lambeau Field, snapping the Packers 4-season run as champs. It was the 1st Vikings win at Green Bay since 2009, also the last season the Vikings won the NFC North.

2015 NFL 3RD-DOWN PASSER RATING - WEEKS 14-17

| ńв | RAIING |
|-------------------|--------|
| Kirk Cousins | 140.5 |
| Teddy Bridgewater | |

2015 NFL 3RD-DOWN COMPLETION % - WEEKS 14-17

| QB | % |
|-------------------|---|
| Alex Smith | |
| Russell Wilson | |
| Teddy Bridgewater | |
| Jay Cutler | |



BRIDGEWATER'S NFL TOTALS

| YearGP/GS | Att | Comp | Pct | Yds | TD | INT | Lg | Sk/Yds | Rtg | Rush | Yds | TD |
|------------------|-----|------|------|-----------|------|-----|-----|--------|------|------|-----|----|
| 2014 (Min) 13/12 | 402 | 259 | 64.4 | 2,919 | 14 | 12 | 87t | 39/249 | 85.2 | 47 | 209 | 1 |
| 2015 (Min)16/16 | 447 | 292 | 65.3 | 3,231 | 14 | 9 | 52 | 44/307 | 88.7 | 44 | 192 | З |
| Playoffs1/1 | 24 | 17 | 70.8 | 146 | 0 | 0 | 24 | 3/21 | 86.5 | 3 | 0 | 0 |
| 2016 (Min)0/0 | | | INJ | URED RESE | ERVE | | | | | | | |
| Totals29/28 | 849 | 551 | 64.9 | 6,150 | 28 | 21 | 87t | 83/556 | 87.0 | 91 | 401 | 4 |
| Playoffs 1/1 | 24 | 17 | 70.8 | 146 | 0 | 0 | 24 | 3/21 | 86.5 | 3 | 0 | 0 |

Record as Starter (regular/playoffs): 17-11/0-1; 6-6 in 2014, 11-5/0-1 in 2015.

SINGLE-GAME CAREER HIGHS

| Attempts 42 | at Tamp | a Bay, 10 |)/26/14; | vs. W | ashing | gton, 11 | /2/14 | | | | | |
|----------------------------------|---------|-----------|----------|--------|--------|----------|------------|---------|---------|---------|-------|-------------|
| Completions | | | | | | | | | | | | |
| Passing Yards | | | | | | | | | | | | |
| Passing TDs | | | | | | | | | | | | |
| Interceptions | | | | | | | | | | | | |
| Long Pass | | | | | | | | | | | | |
| 2-Point Conversions | | | | | | | | | | | | |
| Rushes 6 | | | | | • • | | <i></i> | | , | ,, | | |
| Rush Yards 43 | | | | v5. c. | neugo | , .2,20 | ,, | | ,, | | | |
| Rushing TD1 | | | | Detroi | t 9/2 | ∩/15· v | s St Louis | 11/8/15 | vs Chir | agn 12 | /20/ | 15 |
| BRIDGEWATER'S CAREER GAME-BY-GAN | | | | | | | | | | 150, 12 | , 20, | |
| 2014 MINNESOTA | Comp. | Yards | Pct. | TD | INT | Lg | Sk/Yds | Rating | Rush | Yds | тп | Score |
| 9/7@ St. Louis | | | ru. | 10 | | -5 | JK/ TUS | Racing | Kush | 103 | 10 | Juie |
| 9/14 New England DI | | | | | | | | | | | | |
| 9/21@ New Orleans 20 | 12 | 150 | 60.0 | 0 | 0 | 41 | 2/15 | 83.3 | 6 | 27 | 0 | |
| 9/28 Atlanta* | 12 | 317 | 63.3 | 0 | 0 | 52 | 2/15 | 98.9 | 5 | 27 | | W 41-28 |
| | | 31/ | 63.3 | U | U | 52 | 0/0 | 98.9 | 5 | 27 | 1 | VV 41-28 |
| 10/2@ Green Bay IN | | 400 | 62.4 | ~ | - | 10 | 0.45 | 44.2 | 2 | | ~ | 1 2 47 |
| 10/12 Detroit* | 23 | 188 | 62.1 | 0 | 3 | 18 | 8/45 | 41.3 | 3 | 11 | | L 3-17 |
| 10/19@ Buffalo* | 15 | 157 | 57.7 | 1 | 2 | 38 | 5/39 | 56.1 | 1 | 7 | | L 16-17 |
| 10/26@ Tampa Bay* 42 | 24 | 241 | 57.1 | 1 | 0 | 28 | 1/6 | 81.5 | 1 | 3 | | W 19-13(OT) |
| 11/2 Washington* 42 | 26 | 268 | 61.9 | 1 | 0 | 22 | 2/16 | 88.2 | 3 | 20 | 0 | W 29-26 |
| 11/16@ Chicago* | 18 | 158 | 64.2 | 1 | 1 | 24 | 2/11 | 76.2 | 4 | 2 | 0 | L 13-21 |
| 11/23Green Bay*37 | 21 | 210 | 56.8 | 2 | 1 | 23 | 2/14 | 79.8 | 5 | 32 | 0 | L 21-24 |
| 11/30 Carolina* | 15 | 138 | 71.4 | 2 | 0 | 35 | 3/20 | 120.7 | 2 | 12 | 0 | W 31-13 |
| 12/7 NY Jets*27 | 19 | 309 | 70.3 | 2 | 1 | 87t | 3/12 | 117.7 | 3 | 7 | 0 | W 30-24(OT) |
| 12/14@ Detroit41 | 31 | 315 | 75.6 | 1 | 2 | 40 | 4/31 | 84.9 | 3 | 30 | 0 | L 14-16 |
| 12/21@ Miami* 26 | 19 | 259 | 73.1 | 2 | 1 | 40 | 4/12 | 114.1 | 5 | 13 | 0 | L 35-37 |
| 12/28Chicago*25 | 17 | 209 | 68.0 | 1 | 1 | 44t | 3/19 | 90.2 | 6 | 18 | 0 | W 13-9 |
| Totals402 | 259 | 2,919 | 64.4 | 14 | 12 | 87t | 39/249 | 85.2 | 47 | 209 | 1 | |

| 2015 MINNESOTA Att. | Comp. | Yards | Pct. | TD | INT | Lg | Sk/Yds | Rating | Rush | Yds | TD | Score |
|-------------------------|-------|-------|------|----|-----|-----|--------|--------|------|-----|----|------------|
| 9/14 @ San Francisco*32 | 23 | 231 | 71.9 | 0 | 1 | 27 | 5/64 | 79.0 | З | 16 | 0 | L 3-20 |
| 9/20 Detroit* | 14 | 153 | 77.8 | 1 | 0 | 49 | 1/2 | 120.6 | 6 | 21 | 1 | W 26-16 |
| 9/27 San Diego*24 | 13 | 121 | 54.4 | 0 | 1 | 19 | 0/0 | 50.9 | 1 | -1 | 0 | W 31-14 |
| 10/4@ Denver* | 27 | 269 | 65.9 | 1 | 0 | 25 | 7/57 | 92.4 | 3 | 23 | 0 | L 20-23 |
| 10/18 Kansas City* 31 | 17 | 249 | 54.8 | 1 | 2 | 52 | 2/12 | 65.1 | З | -5 | 0 | W 16-10 |
| 10/25@ Detroit*35 | 25 | 316 | 71.4 | 2 | 0 | 49 | 4/31 | 118.0 | 3 | 1 | 0 | W 28-19 |
| 11/1 @ Chicago* | 17 | 187 | 56.7 | 1 | 1 | 40t | 1/7 | 72.5 | 2 | 21 | 0 | W 23-20 |
| 11/8 St. Louis* 21 | 13 | 144 | 61.9 | 0 | 1 | 30 | 0/0 | 62.4 | 3 | 17 | 1 | W 21-18 OT |
| 11/15@ Oakland*22 | 14 | 140 | 63.6 | 1 | 0 | 37 | 4/18 | 96.8 | 2 | 13 | 0 | W 30-14 |
| 11/22 Green Bay*37 | 25 | 296 | 67.6 | 1 | 0 | 47t | 6/48 | 100.7 | 4 | 43 | 0 | L 13-30 |
| 11/29 @ Atlanta* | 20 | 174 | 71.4 | 0 | 1 | 23 | 0/0 | 72.6 | 4 | -3 | 0 | W 20-10 |
| 12/6 Seattle* | 17 | 118 | 60.7 | 0 | 1 | 25 | 4/24 | 55.4 | 1 | 2 | 0 | L 7-38 |
| 12/10@ Arizona*36 | 25 | 335 | 69.4 | 1 | 0 | 41 | 3/18 | 108.0 | 1 | 3 | 0 | L 20-23 |
| 12/20 Chicago* 20 | 17 | 231 | 85.0 | 4 | 0 | 34 | 1/10 | 154.4 | 4 | 17 | 1 | W 38-17 |
| 12/27NY Giants*25 | 15 | 168 | 60.0 | 1 | 0 | 28t | 3/18 | 93.4 | 2 | 12 | 0 | W 49-17 |
| 1/3 @ Green Bay* 19 | 10 | 99 | 52.6 | 0 | 1 | 22 | 3/8 | 45.7 | 2 | 2 | 0 | W 20-13 |
| Totals 447 | 292 | 3,231 | 65.3 | 14 | 9 | 52 | 44/307 | 88.7 | 44 | 192 | 3 | |
| PLAYOFFS | | | | | | | | | | | | |
| 1/10Seattle* (WC)24 | 17 | 146 | 70.8 | 0 | 0 | 24 | 3/21 | 86.5 | 3 | 0 | 0 | L 9-10 |

BRIDGEWATER'S CAREER 4TH-QUARTER/OVERTIME COMEBACK WINS

| | Final | Pre Drive | | Drive | Drive | | Start | Last | Drive | Net | Time |
|------------------------|-------|-----------|-----|-------|-------|------------------------|-------|------|-------|-----|-------|
| DateOpponent | Score | Score | QTR | Start | End | Scoring Play | LOS | LOS | Plays | Yds | Poss. |
| 9/28/14 vs. Atlanta | 41-28 | 27-28 | 4 | 14:41 | 10:50 | Asiata 1 run | MV22 | AF1 | 9 | 78 | 3:51 |
| 10/26/14at Tampa Bay^ | 19-13 | 10-12 | 4 | 2:02 | 0:00 | Walsh 38 FG | MV20 | TB19 | 9 | 61 | 2:02 |
| 11/2/14 vs. Washington | 29-26 | 21-26 | 4 | 9:01 | 3:27 | Asiata 1 run; 2 pt run | MV27 | WR1 | 12 | 73 | 5:34 |
| 12/7/14vs. NY Jets | 30-24 | 24-24 | OT | 12:00 | 10:21 | Wright 87t catch | MV8 | MV13 | 3 | 82 | 1:39 |
| 11/1/15 at Chicago* | 23-20 | 13-20 | 4 | 4:55 | 1:49 | Diggs 40t catch | MV16 | CB40 | 7 | 84 | 3:06 |
| | 23-20 | 20-20 | 4 | 1:00 | 0:00 | Walsh 36 FG | MV34 | CB18 | 4 | 48 | 1:00 |

^- Bridgewater led drive to tie game in 4th Qtr, which was won in OT on a Vikings defensive TD

*- Bridgewater led drives to tie game and then win game in 4th Qtr

| BRIDGEWATER'S TOUCHDOWNS | |
|---|--|
| GAME | Play |
| vs. Atlanta, 9/28/14 | 13 run |
| @ Buffalo, 10/19/14 | |
| @ Tampa Bay, 10/26/14 | 17 pass to G. Jennings |
| vs. Washington, 11/2/14 | |
| @ Chicago, 11/16/14 | |
| vs. Green Bay, 11/23/14 | |
| vs. Carolina, 11/30/14 | |
| vs. Jets, 12/7/14 | |
| @ Detroit, 12/14/14 | |
| @ Miami, 12/21/14 | |
| vs. Chicago, 12/28/14 | 44 pass to A. Thielen |
| vs. Detroit, 9/20/15 | 5 pass to K. Rudolph, 1 run |
| at Denver, 10/4/15 | 4 pass to M. Wallace |
| vs. Kansas City, 10/18/15 | 4 pass to K. Rudolph |
| at Detroit, 10/25/15 | 1 pass to K. Rudolph, 36 pass to S. Diggs |
| at Chicago, 11/1/15 | 40 pass to S. Diggs |
| vs. St. Louis, 11/8/15 | 6 run |
| at Oakland, 11/15/15 | 11 pass to R. Ellison |
| vs. Green Bay, 11/22/15 | |
| at Arizona, 12/10/15 | 7 pass to M. Wallace |
| vs. Chicago, 12/20/1515 pass to S. Diggs, 17 pass | to J. McKinnon, 33 pass to S. Diggs, 21 run, 4 pass to Z. Line |
| vs. NY Giants, 12/27/15 | |
| Total | |
| | |

BRIDGEWATER'S 2-POINT CONVERSIONS GAME

| GAME | Play |
|-------------------------|--|
| vs. Atlanta, 9/28/14 | pass to R. Ellison |
| vs. Green Bay, 11/23/14 | |
| vs. St. Louis, 11/8/15 | run (scored TD on 6-yd run and scored 2-pt conversion on same drive) |
| Total | |



KENTRELL BROTHERS #40

POSITION: LINEBACKER HEIGHT/WEIGHT: 6-1/242 DOB: 2-8-93 HOMETOWN: EDMOND, OK

| 2016 GP/GS | Career GP/GS | Playoffs GP/GS |
|------------|--------------|----------------|
| 0/0 | 0/0 | 0/0 |

Helped Guthrie High to 3 state titles, 2 in basketball and 1 in football during prep career.

• Led the NCAA with 152 tackles as a senior.

OFF THE FIELD Earned degree in arts and sciences at Missouri in December 2015...Active with Boys and Girls Club events...Aspires to a career in counseling or coaching following football...Has never been to an NFL game as a spectator...Mom is a nurse and step-dad is a health care provider.

PRO The Ione LB the Vikings drafted in 2016...Trained with fellow Vikings 2016 draftee DE Stephen Weatherly during the pre-draft process in Atlanta...Selected in the 5th round (#160 overall)...Is the 1st Missouri player drafted by the Vikings since DT C.J. Mosley in 2005.

2016 Inactive vs. Houston (10/9), vs. NY Giants (10/3), at Carolina (9/25), vs. Green Bay (9/18) and at Tennessee (9/11).

COLLEGE Ended career at Mizzou with 358 tackles, 4.5 sacks and 5 INTS...Helped Tigers win consecutive SEC East titles in 2013 and 2014...Defeated Minnesota Golden Gophers in Citrus Bowl to end 2014 season and helped defeat Oklahoma State in Cotton Bowl to end 2013...Capped productive college career with 1st-Team All-SEC honors for the Tigers after notching 2nd-Team All-SEC as a junior...Named Mizzou MVP as a senior along with LB of the Year for the squad and claimed the "Mo Award"...Led the nation in tackles with 152...Named SEC Defensive Player of the Week for game vs. Arkansas State as a senior when he had 16 tackles and 2 INTS...Posted 7 straight games with 10+ tackles during senior campaign...Had careerbest 17 stops at Georgia as a senior...Led squad in tackles as a junior with 122 ... Forced 3 fumbles to lead team ... Notched season-best 14 tackles vs. Alabama in the SEC title game...Had 11 stops and forced a fumble that sealed the win over Arkansas with 2:13 left in the game...Stepped into starting lineup as a sophomore in 2013 and started every game, the only Tigers LB to do so...Ranked 4th on team with 70 tackles and ranked 2nd on squad with 3 INTs...Had season-high 10 tackles and snared an INT late in the game during win at #7 Georgia...Saw action in 11 games as a redshirt freshman in 2012...Notched season-high 5 tackles in season finale at Texas A&M...Competed in spring practice after being sidelined with injury for all of his true freshman season in 2011...Redshirted as true freshman with leg injury suffered in preseason scrimmage.

COLLEGE: MISSOURI ACOUIRED: D5 (#160) '16

VIKINGS SEASON: R

NEL SEASON: R

PREP Standout WR and LB at Guthrie High in Guthrie, OK... Ranked #9 overall prospect in Oklahoma...Helped team to 2007 Class 5A state title in football...Played guard on basketball team that won 2 state championships...Played tennis in high school.

BROTHERS' NFL TOTALS

| | Tackl | es | | | | | | | | Special |
|---------------|-------|-------|-------|-------|------|-----|-----|-----|-------|---------|
| YearGP/GS | Solo | Asst. | Total | Sacks | INTs | PBU | TFL | QBH | FF/FR | Teams |
| 2016 (Min)0/0 | 0 | 0 | 0 | 0.0 | 0 | 0 | 0.0 | 0 | 0/0 | 0 |
| Totals 0/0 | 0 | 0 | 0 | 0.0 | 0 | 0 | 0.0 | 0 | 0/0 | 0 |



The Vikings selected 3 players from the Southeastern Conference in 2016: Laquon Treadwell, Kentrell Brothers and Stephen Weatherly. The Vikings trio marked 3 of the 51 SEC players drafted in 2016, marking the 10th consecutive season that the SEC has led all conferences in the number of draft picks. SEC power Alabama has won 4 of the past 7 college football national championships, in 2015 edging Clemson in a tight game featuring 2 Vikings draftees.

SEC SUCCESS

2016 DRAFTEES BY CONFERENCE

| SEC | 51 |
|---------|----|
| Big Ten | 47 |
| Pac-12 | 32 |
| ACC | |
| Big 12 | 26 |
| | |



KYLE CARTER #86

POSITION: TIGHT END HEIGHT/WEIGHT: 6-3, 245 DOB: 12-17-92 HOMETOWN: NEW CASTLE, DE COLLEGE: PENN STATE ACQUIRED: UDFA '16 NFL SEASON: R VIKINGS SEASON: R

| 2016 GP/GS | Career GP/GS | Playoffs GP/GS |
|------------|--------------|----------------|
| PS | 0/0 | 0/0 |

Appeared in 46 games, making 19 starts during PSU career.

 Academic All-Big Ten all 4 years and selected as the Quarterback Club Award winner for the student-athlete who deserves special recognition.

OFF THE FIELD Graduated in December 2014 with a degree in kinesiology and is interested in a career in physical therapy or as an athletic trainer after his playing career...Father was an Air Force mechanic.

PRO Signed to Minnesota's practice squad on 9/4/16 after being released by the team on 9/3/16...Originally joined the Vikings as a rookie free agent on 5/2/16.

2016 Joined the Vikings practice squad on 9/4/16.

COLLEGE Appeared in 46 games, making 19 starts during PSU career...Academic All-Big Ten all 4 years and selected as the Quarterback Club Award winner for the student-athlete who deserves special recognition...Hauled in the game-tying TD pass that set up the game-winning PAT against Boston College in the 2014 New Era Pinstripe Bowl...Named a consensus 1st-Team Freshman All-American and 1st-Team All-Big Ten Selection by the media in 2012 after recording 36 receptions for 453 yards and 2 TDs...Notched 4 catches, including his 1st career touchdown on an 8-yard connection with Matt McGloin, at Virginia (9/8/12)...Registered a career-high 6 catches for 77 yards and a TD against Ohio State (10/27/12).

PREP 3rd-team all-state selection at William Penn High School (DE) as a senior.



T.J. CLEMMINGS #68

POSITION: TACKLE HEIGHT/WEIGHT: 6-5/309 DOB: 11-18-91 HOMETOWN: TEANECK, N.J. COLLEGE: PITTSBURGH ACQUIRED: D4 (#110) '15 NFL SEASON: 2 VIKINGS SEASON: 2

| 2016 GP/GS | Career GP/GS | Playoffs GP/GS |
|------------|--------------|----------------|
| 4/3 | 20/19 | 1/1 |

 Started every game at RT as a rookie, only the 3rd Vikings rookie OT (Matt Kalil, 2012, and Todd Steussie, 1994) to start all 16 games in a season.

• Did not play offensive line until his redshirt junior season at Pittsburg, having played D-line up to that point.

 Helped Adrian Peterson lead the NFL in rushing en route to the NFC North title and a Wild Card playoff berth.

OFF THE FIELD Earned his degree in administration of justice...Has three sisters...Turned down several Division I basketball scholarships to pursue his football career at Pittsburgh.... Full name is Trevor Anthony Clemmings, Jr.

PRO Started all 16 games and Wild Card playoff contest in 2015...Helped tie a team record when 6 rookies started in a game at Arizona (12/10/15)...Helped Peterson lead NFL in rushing with 1,485 yards and posted #4-ranked rushing attack in the NFL...Selected in the 4th round (#110 overall)...Was the 1st of 3 offensive linemen selected by Minnesota in the 2015 draft... Was the 10th offensive tackle selected in the 2015 draft...Bayd alongside DT Aaron Donald, who was selected by the St. Louis Rams in the 1st round (#13 overall) in the 2014 NFL Draft.

2016 Started at LT vs. Houston (10/9)...Started at LT for an O-line that helped total 104 rushing yards and did not allow a sack vs. NY Giants (10/3)...Started at LT at Carolina (9/18)... Competed on special teams vs. Green Bay (9/18)...Was active, but did not play at Tennessee (9/11).

2015 Part of offensive line that started every game as a unit, the only group in the NFL that did so in 2015...Paved way for Peterson to lead the NFL in rushing with 1,485 yards...Helped club go 11-5 and earn 1st NFC North title since 2009...One of two (TB's Donovan Smith) rookie OTs to start all 16 regular season games in 2015...Joined fellow rookies WR Stefon Diggs, LB Edmond Robinson, LB Eric Kendricks, CB Trae Waynes and S Anthony Harris to tie a Vikings record with 6 rookies starting a game when they all opened the *Thursday Night Football* matchup at Arizona (12/10)...Cleared way for Peterson to run for 203 yards at Oakland (11/15), his 6th career 200-yard performance, tying 0.]. Simpson for the NFL record...Stepped into starting lineup at RT during preseason when veteran regular Phil Loadholt was lost to injury for the season.

COLLEGE Named 2nd-Team All-American by Football Writers of America in 2014...First-Team All-ACC by media and coaches in 2014...3-time ACC Offensive Lineman of the Week (Boston College, Virginia Tech, Duke)...Started all 13 games at RT as a junior and senior...Selected to play in the Senior Bowl... Offensive captain for the 2014 season...4-year letterman... Made the switch to offensive line as a redshirt junior in 2013... Spent the 2010-12 seasons as a DE...As a DE in 2012, played in 8 games and started 6...Recorded 20 tackles and 1 TFL on the year...Career-high 8 tackles at Buffalo in 2012...Redshirted in 2011...Lettered as a true freshman in 2010.

PREP Excelled in basketball at Paterson Catholic in Teaneck, N....Turned down basketball scholarship offers from Providence and Seton Hall to attend Pittsburgh on a football scholarship...Only played 2 seasons of football but was named the top prospect in New Jersey and the nation's 6th-ranked DE by Scout...Named SuperPrep All-American...Named All-New Jersey and North Jersey Defensive Player of the Year as a senior...Led his team to back-to-back Non-Public Group 1 State Championships...The Cougars went 11-0 his senior season.

| CLEMMINGS' CAREER GAMES/STARTS | |
|--|-------|
| Year | GP/GS |
| 2015 (Min) | |
| Playoffs | 1/1 |
| 2016 (Min) | 4/3 |
| Totals | 20/19 |
| CLEMMINGS' CAREER GAMES/STARTS Year 2015 (Min). Playoffs. 2016 (Min). Totals Playoffs. | 1/1 |



AUDIE COLE #57

POSITION: LINEBACKER HEIGHT/WEIGHT: 6-5/248 DOB: 6-1-89 HOMETOWN: MONROE, MI

| 2016 GP/GS | Career GP/GS | Playoffs GP/GS |
|------------|--------------|----------------|
| 5/0 | 46/7 | 1/0 |

 \bullet Has stepped into starting lineup 7 times in 2013-16 for the Vikings, 6 starts at MLB in 2013 and '15 and 1 at WLB in 2014.

• Involved in Golden Gloves boxing as a youth.

OFF THE FIELD Cut his trademark long hair during 2013 and 2015 offseasons and donated to charity program benefitting youth fighting cancer- Children With Hair Loss- in Michigan... Took part in 2013, 2015 and 2016 Minnesota Governor's Fishing Opener, helping youth get involved in outdoor activities and promote outdoors programs through Minnesota Department of Natural Resources...Graduated from NCSU in 2011 with a parks, recreation and tourism degree...A Golden Gloves winner in boxing...Enjoys waterfowl and deer hunting along with walleye fishing.

PRO Has played in 46 games making 7 starts...Tallied 2 tackles, 1 FR and 4 special teams stops in 2015 before being placed on injured reserve on 11/10/15...Started 1 game in 2014, contributing mostly on special teams...Has led the team in tackles twice in his 6 career starts...Started 5 games in 2013 after playing in 5 as a rookie in 2012...Was released on 11/7/13 prior to the Washington game and re-signed after clearing waivers on 11/9/13...Made his 1st career start at Green Bay (11/24/13) and had 1st sack when he led team with season-best 18 tackles, 2 TFLs and 1.0 sack... Selected in 7th round (#210) by Vikings in 2012.

2016 Tallied 1 special teams tackle vs. Houston (10/9) and vs. NV Giants (10/3)...Name special teams captain at Carolina (9/25)...Notched 1 special teams tackle vs. Green Bay (9/18)... Competed on special teams at Tennessee (9/11).

2015 Played in 7 games and started 1 before being sidelined by leg injury...Started game vs. St. Louis (11/8), replacing injured Eric Kendricks at MLB before leaving game with an injury himself...Recovered fumble on a muffed punt at San Francisco (9/14) in season opener, the 1st of his career...Had a pair of special teams tackles vs. Detroit (9/20)...Placed on injured reserve on 11/10.

2014 Saw action in all 16 games while starting 1, the season finale vs. Chicago (12/28)...Was 2nd on the team in special teams tackles with 12...Started in place of injured Chad

COLLEGE: NORTH CAROLINA STATE ACQUIRED: D7a (#210) '12 NFL SEASON: 5 VIKINGS SEASON: 5

Greenway at WLB vs. Chicago (12/28) and led the team with 14 tackles in regular season finale...Totaled 16 tackles on defense along with 1 TFL and 1 PBU...Had a career-best 2 special teams tackles on 4 occasions - vs. Atlanta (9/28), vs. Washington (11/2), at Chicago (11/16) and vs. NY Jets (12/7).

2013 Appeared in 13 games while starting 5...Was released on 11/7 prior to the Washington game and re-signed after clearing waivers on 11/9...Played mainly on special teams until his 1st career start at Green Bay (11/24) when he had a team season-best 18 tackles, 2 TFLs and 1.0 sack...Started 5 straight games at MLB...Registered 12 tackles at Chicago (12/1) and at Baltimore (12/8)...Totaled 49 tackles, 3.0 TFLs, 1.0 sack and 3 PBUs in limited time...Also added 3 special teams tackles...Was injufred at Cincinnati (12/22) and placed on IR on 12/27.

2012 Earned spot on special teams as a rockie...Saw time in 5 regular season games and in the Wild card playoff contest at Green Bay (11/5/13)...Made NFL debut vs. San Francisco (9/23)...A longshot to make the team as a 7th-round draft pick, he cracked the 53-man roster with a strong preseason performance, returning a pair of INTs for TDs against Buffalo on back-to-back defensive plays.

COLLEGE Finished his career at N.C. State ranked 12th in school history with 328 tackles...His 32.5 TFLs rank 13th and his 15 sacks rank him 10th in school history...Led the team in tackles in his final 3 seasons at State...A semi-finalist for the 2011 Butkus Award after he led the team with 132 tackles... Started every game at MLB in 2011 after moving to the position during spring drills...Recorded a career-high 16 tackles at Cincinnati and vs. Georgia Tech in 2011...Tied for the team lead in tackles with 97 in 2010 and led the defense with 809 defensive snaps...Led the team with 12 tackles and nabbed his 1st INT at Central Florida in 2010 and was named ACC Defensive Player of the Week by the league for his performance...Team's leading tackler in 2009 with 85 stops while making all 12 starts...Recipient of the team's AI Michaels Award for selfless play...Redshirted in 2007.

PREP Attended Monroe HS in Monroe, MI, where he played QB, S and LB...Threw for 3,285 yards and 23 TDs in his career... Named All-League as a senior...3-year starter at QB and played defense as a senior...Lettered in baseball and basketball, in addition to football.



COLE'S NFL TOTALS

| | | Tackles | | | | | | | | Special |
|----------------|------|---------|-------|-------|------|-----|-----|-----|-------|---------|
| YearGP/GS | Solo | Asst. | Total | Sacks | INTs | PBU | TFL | QBH | FF/FR | Teams |
| 2012 (Min)5/0 | 0 | 0 | 0 | 0.0 | 0 | 0 | 0.0 | 0 | 0/0 | 0 |
| Playoffs 1/0 | 0 | 0 | 0 | 0.0 | 0 | 0 | 0.0 | 0 | 0/0 | 0 |
| 2013 (Min)13/5 | 33 | 16 | 49 | 1.0 | 0 | 3 | 3.0 | 6 | 1/0 | 4 |
| 2014 (Min)16/1 | 13 | З | 16 | 0.0 | 0 | 1 | 1.0 | 1 | 0/0 | 12 |
| 2015 (Min)7/1 | 2 | 0 | 2 | 0.0 | 0 | 0 | 0.0 | 0 | 0/1 | 4 |
| 2016 (Min)5/0 | 0 | 0 | 0 | 0.0 | 0 | 0 | 0.0 | 0 | 0/0 | 3 |
| Totals46/7 | 48 | 19 | 67 | 1.0 | 0 | 4 | 4.0 | 7 | 1/1 | 23 |
| Playoffs1/0 | 0 | 0 | 0 | 0 | 0 | 0 | 0.0 | 0 | 0/0 | 0 |

SINGLE-GAME CAREER HIGHS

| Tackles | 18 | at Green Bay, 11/24/13 |
|-----------------------|-----|-------------------------------|
| Solos | 13 | at Green Bay, 11/24/13 |
| Pass Defensed | 2 | vs. Chicago, 12/1/13 |
| Tackle for Loss | 2 | at Green Bay, 11/24/13 |
| Sack | 1.0 | at Green Bay, 11/24/13 |
| Forced Fumbles | 1 | vs. Chicago, 12/1/13 |
| Fumble Recovery | 1 | at San Francisco, 9/14/15 |
| Special Teams Tackles | 2 | 4x, last vs. NY Jets, 12/7/14 |
| | | |

| COLE'S SACK | | |
|------------------------|---------------|------|
| GAME | QB | SACK |
| at Green Bay, 11/24/13 | Scott Tolzien | 1.0 |
| Total | | 1.0 |



SCOTT CRICHTON #95

14

POSITION: DEFENSIVE END HEIGHT/WEIGHT: 6-3/273 DOB: 10-30-91 HOMETOWN: TACOMA, WA COLLEGE: OREGON STATE ACQUIRED: D3a (#72) '14 NFL SEASON: 3 VIKINGS SEASON: 3

| 2016 GP/GS | Career GP/GS | Playoffs GP/GS |
|------------|--------------|----------------|
| IR | 21/0 | 0/0 |

• Family hails from Western Samoa. Scott and his siblings are the 1st generation of his family born in the United States.

Was the 1st Oregon State player drafted by Vlkings since WR
Bob Grim in 1967.

OFF THE FIELD Majored in human development and family sciences...Father, Lucky, and mother, Malama, are both natives of Western Samoa...Father lost his leg due to health issues but continues to work in a warehouse...The youngest of 4 children.

PRO Regular part of the Vikings defensive line rotation in his 2nd season in 2015...Played in 6 of the final 8 games of his rookie season in 2014 after being inactive for 6 of the opening 8 contests...1 of 3 of the Vikings opening 5 draft picks in 2014 coming from the Pac-12, joining LB Anthony Barr (UCLA, 1st round) and G David Yankey (Stanford, 5th round)...The 1st Oregon State player drafted by the Vikings since 1967 when WR Bob Grim was taken in the 2nd round...Was 1 of 2 OSU players drafted in 2014, joining Saints 1st-round WR Brandin Cooks...Declared early for NFL Draft...Selected in 3rd round (#72 overall).

2016 Placed on Injured Reserve on 8/31.

2015 Saw action in 12 games before being placed on injured reserve for the final 4 games of the regular season...Had season-high 2 tackles in the opening 3 games of the season each...Notched 5 special teams tackles on the season, 1 each in 5 games during the year...Suffered injury at Arizona (12/10) and was placed on injured reserve on 12/19.

2014 Contributed on special teams and saw limited time on defense as a rookie...Playing time increased later in the season, seeing time in 6 of the last 8 games, including the final 3 contests...Saw action in season opener at St. Louis (9/7), notching a tackle for loss and 2 QB hurries...Played in 2nd career game and notched a tackle at Buffalo (10/19)...Played vs. Washington (11/2) and vs. Green Bay (11/23)...Posted special teams tackle vs. Green Bay (11/23).

COLLEGE Started 38 of the 39 games he played, missing only 1 start in 2012...Declared for NFL Draft following junior season...Set school record with 10 FFs. ranks 3rd all-time at OSU with 22.5 sacks and his 51.0 TFLs are 4th in school history...While playing at OSU in 2013, his 22.5 sacks ranked 11th among all active FBS players nationwide...Helped squad to Hawaii Bowl against Boise State as a junior and Alamo Bowl as a sophomore, facing Texas...Earned 1st-Team All-Pac 12 honors as a sophomore, 2nd-Team All-Pac 12 as a junior and was an honorable mention choice as a freshman in 2011...Selected to Freshman All-America teams in 2011 by College Football News, Sporting News, among others...Named a semi-finalist in 2012 for the Ted Hendricks Award, awarded annually to the top collegiate DE...Notched career-best 9.0 sacks in 2012...As a sophomore, was 1 of 2 Pac-12 underclassmen on the 1st-Team honors unit...Led the Beavers in sacks each of his 3 seasons... Had career-high 74 tackles as a redshirt freshman in 2011 and led team with 6.0 sacks...Redshirted in 2010 and earned scout team defensive co-MVP accolades.

PREP Tabbed as Class 4A All-State as a senior at Henry Foss HS in Tacoma, WA...A 3-star recruit by Rivals.com, ranked as the 44th-best DE prospect in the country...Standout 3-year starter at LB and DE...Earned Narrows League Defensive MVP... Threw shot put and discus and played a season of volleyball.

CRICHTON'S NFL TOTALS

| | Tackl | es | | | | | | | | Special |
|----------------|-------|-------|-------|------------|------|-----|-----|-----|-------|---------|
| YearGP/GS | Solo | Asst. | Total | Sacks | INTs | PBU | TFL | QBH | FF/FR | Teams |
| 2014 (Min)8/0 | 1 | 1 | 2 | 0.0 | 0 | 0 | 1.0 | 3 | 0/0 | 2 |
| 2015 (Min)13/0 | 6 | 3 | 9 | 0.0 | 0 | 0 | 0.0 | 0 | 0/0 | 5 |
| 2016 (Min)0/0 | | | IN | JURED RESI | ERVE | | | | | |
| Total21/0 | 7 | 4 | 11 | 0.0 | 0 | 0 | 1.0 | 3 | 0/0 | 7 |

SINGLE-GAME CAREER HIGHS

| Tackles | 2 at San Francisco, 9/14/15; vs. Detroit, 9/20/15; vs. San Diego, 9/27/15 |
|-----------------|---|
| Solo Tackles | 2 vs. Detroit, 9/20/15; vs. San Diego, 9/27/15 |
| Tackle for Loss | 1 at St. Louis, 9/7/14 |
| OB Hurries | 2 at St Louis 9/7/14 |



STEFON DIGGS #14

POSITION: WIDE RECEIVER HEIGHT/WEIGHT: 6-0/191 DOB: 11-29-93 HOMETOWN: GAITHERSBURG, MD COLLEGE: MARYLAND ACQUIRED: D5b (#146) '15 NFL SEASON: 2 VIKINGS SEASON: 2

| 2016 GP/GS | Career GP/GS | Playoffs GP/GS |
|------------|--------------|----------------|
| 4/4 | 17/13 | 1/1 |

• 6th in the NFL with 93.0 receiving yards per game in 2016.

 Ranks 3rd in Vikings history for catches by a rookie (52) and 5th in receiving yards by a rookie (720) in a season.

 The 1st Vikings rookie in franchise history to lead the team in receptions.

Named to PFWA All-Rookie team in 2015.

OFF THE FIELD Younger brother, Trevon Diggs, is a freshman on the Alabama football team in 2016, joining the defending national champion Crimson Tide as a consensus 4-star recruit... Majored in American studies at Maryland...College WRs coach in 2014 was former NFL WR Keenan McCardell...Took part in several community outreach events during his rookie season, including the Vikings Winter Blast in Duluth, MN, an offseason event celebrating winter activities in conjunction with Minnesota-based Polaris...Helped dedicate field along with US Bank Places to Play program, bringing new or refurbished fields, courts and playgrounds to under-funded areas of Minnesota.

HONORS Earned NFC Offensive Player of the Week for game vs. Green Bay (9/18/16)...Named All-Rookie by PFVA in 2015... Pepsi Rookie of the Week vs. Kansas City (10/18/15)...Selected as Vikings Vikings Children's Fund Rookie of the Year.

PRO Made huge impact on Vikings passing game despite not playing in the opening 3 games of the 2015 season...Led team with 52 receptions, the 1st rookie in team history to achieve the feat...Earned All-Rookie honors from PFWA...Joined 5 other Vikings rookie classmates to tie a team record with 6 rookies starting in a game at Arizona (12/10/15)...Selected in the 5th round (#146) of the 2015 NFL Draft...The 20th WR drafted in 2015...Was the 1st Terrapin selected by the Vikings since TE Jeff Dugan (7th round, #220) in 2004...Played final college game where he began his NFL career, Levi's Stadium, where he was inactive for the 2015 season opener vs. the 49ers.

2016 Ranks 6th in the NFL with 93.0 receiving yards per game...Inactive (groin) vs. Houston (10/9)...Gained 47 yards on 5 receptions, including 3 for 1st downs, vs. NY Giants (10/3)... Netted 40 yards on 4 receptions at Carolina (9/25)...Registered an NFL-high 182 receiving yards on 9 catches (both career highs), including a career-long 46-yarder and 1TD, vs. Green Bay (9/18)...Posted game highs with 7 receptions and 103 yards, 5th most among NFC wideouts in Week 1, at Tennessee (9/11)...3rd Vikings WR with back-to-back 100-yard receiving games in Weeks 1 and 2 (1st since Cris Carter in 1997) and 2nd-most receiving yards by a Vikings WR after Weeks 1 and 2 in franchise history (Gene Washington, 324 in 1969).

2015 Became 1st Vikings rookie to lead the team in receptions en route to All-Rookie honors from the PFWA...Ranked 3rd in team history in rookie receptions with 52 and 5th in rookie receiving yards with 720...Became 1st Vikings rookie WR since Randy Moss in 1998 to post consecutive 100-yard games- 129 vs. Kansas City (10/18) and 108 at Detroit (10/25)...Caught 1st career TD pass on a diving 36-yarder from Teddy Bridgewater at Detroit (10/25), earning Pepsi Rookie of the Week honors for the game...Had season-best 2 TD catches vs. Chicago (12/20)... Had 6 catches for 87 yards in his NFL debut at eventual Super Bowl 50 champion Denver, tying a Vikings record for most catches by a player in his debut game and ranking 3rd in club history for most yards receiving in a debut...Joined fellow rookie classmates OT T.J. Clemmings, LB Edmond Robinson, LB Eric Kendricks, CB Trae Waynes and S Anthony Harris to tie a Vikings record with 6 rookies starting a game when they all opened the Thursday Night Football matchup at Arizona (12/10)...His season-long 40-yard TD catch with 1:49 left in game at Chicago (11/1) tied the game 20-20 and set the stage for K Blair Walsh to win the game with a FG as time expired... His 720 receiving yards and 13 catches of 20+ yards on the season ranked 2nd among NFL rookies behind Oakland's Amari Cooper...Caught a pass in every game he played...Helped team to NFC North title and Wild Card playoff berth.

COLLEGE Started 24 of his 28 career games at Maryland... Ended college career with 150 receptions, 2,227 yards and 14 TDs in 28 games...Had 62 receptions for 792 yards and 5 TDs as a junior, his final year at Maryland...Named 2nd-Team All-Big Ten by the league's coaches in 2014...Caught 10 passes totaling 138 yards in the Foster Farms Bowl vs. Stanford (12/30/14)...Led the team in receptions his freshman and junior seasons and had his sophomore campaign cut short due to injury...Had 1,896 allpurpose yards his freshman season, 2nd most in school history.

PREP One of the top recruits in the nation and a consensus S-star recruit at Good Counsel HS in Gaithersburg, MD...Decided to stay in his home state of Maryland after considering offers from Florida, USC and Auburn...Selected 2012 U.S. Army All-American...Named 1st-Team All-State and runner-up Gatorade Maryland Player of the Year as a junior.

DIGG THIS

Entering Week 7, Stefon Diggs ranks 6th in the NFL in receiving yards per game (93.0). The 2nd-year standout became just the 3rd wideout in franchise history to tally back-to-back 100-yard receiving games in Weeks 1 and 2 (1st since Cris Carter in 1997).

| Cris Carter, 1997 | |
|--------------------|----------|
| Stefon Diggs, 2016 | 103, 182 |

Only 1 player in team history totaled more receiving yards after the 1st 2 weeks of the season than Diggs.

RECEIVING YARDS AFTER 2 GAMES / VIKINGS

| RK | PLAYER, SEASON | | RECEIVING | YARDS |
|----|----------------|--|-----------|-------|
|----|----------------|--|-----------|-------|

- 1 Gene Washington, 1969...... 324
- 2 Stefon Diggs, 2016285
- 3 Sammy White, 1981......232

In Week 2, Diggs chased the single-game record for most receiving yards against the Packers by a Vikings WR, helping elevate Minnesota to victory in the 1st-ever game at U.S. Bank Stadium.

RECEIVING YARDS AGAINST GREEN BAY / VIKINGS

| RK | PLAYER, DATE RECEIVING YARDS | |
|----|------------------------------|--|
| 1 | Randy Moss, 10/5/1998190 | |
| 2 | Stefon Diggs, 9/18/2016 182 | |

3 Randy Moss, 11/22/1998 153

GETTIN' DIGGY WITH IT

Stefon Diggs made an impact on the Vikings passing game and became the 1st rookie in club history to lead the team in receptions, and his 52 catches are the 3rd most by a Vikings rookie in team history. He ranked 2nd in the NFL among rookie WRs with 720 yards receiving, despite only playing 13 games, and earned All-Rookie accolades.

RECEPTIONS BY VIKINGS ROOKIES

| PLAYER, SEASON | RECEPTIONS |
|--------------------|------------|
| Randy Moss, 1998 | 69 |
| Percy Harvin, 2009 | 60 |
| Stefon Diggs, 2015 | |

100+ YARD RECEIVING GAMES BY VIKINGS ROOKIES

| PLAYER, SEASON | 100+ GAMES |
|--------------------|------------|
| Randy Moss, 1998 | 4 |
| Sammy White, 1976 | З |
| Hassan Jones, 1986 | |
| Stefon Diggs, 2015 | |
| Paul Flatley, 1963 | |
| Ray Poage, 1963 | |

RECEIVING YARDS BY 2015 NFL ROOKIES

| PLAYER | GMS/YARDS/AVG/REC |
|-------------------------|-------------------|
| Amari Cooper, Oakland | 16/1,070/14.9/72 |
| Stefon Diggs, Minnesota | 13/720/13.8/52 |

RECEPTIONS OF 20+ YARDS BY 2015 NFL ROOKIES

| PLAYER | TCHES/TOTAL CATCHES |
|-------------------------|---------------------|
| Amari Cooper, Oakland | 16/72 |
| Stefon Diggs, Minnesota | 13/52 |



DIGGS' NFL TOTALS

| RECEIVING | | | | | RUSHING | | | | | |
|----------------|-----|------|------|-----|---------|-----|------|------|----|----|
| Year GP/GS | No. | Yds. | Avg. | Lg | TD | No. | Yds. | Avg. | Lg | TD |
| 2015 (Min)13/9 | 52 | 720 | 13.8 | 40t | 4 | 3 | 13 | 4.3 | 10 | 0 |
| Playoffs 1/1 | 4 | 26 | 6.5 | 9 | 0 | 1 | 6 | 6.0 | 6 | 0 |
| 2016 (Min)4/4 | 25 | 372 | 14.9 | 46 | 1 | 2 | -2 | -1.0 | -1 | 0 |
| Total17/13 | 77 | 1092 | 14.2 | 46 | 5 | 5 | 11 | 2.2 | 10 | 0 |
| Playoffs 1/1 | 4 | 26 | 6.5 | 9 | 0 | 1 | 6 | 6.0 | 6 | 0 |

SINGLE-GAME CAREER HIGHS

| Receptions | |
|------------------|----------------------------|
| Receiving Yards | 182 vs. Green Bay, 9/18/16 |
| Long reception | 46 vs. Green Bay, 9/18/16 |
| TD Receptions | 2 vs. Chicago, 12/20/15 |
| Rushing Attempts | |
| Rushing Yards | 10 at Oakland, 11/15/15 |
| Long Rush | 10 at Oakland, 11/15/15 |
| | |

DIGGS' TOUCHDOWNS

| GAME (*playoffs) | |
|------------------------|--------------------------------|
| at Detroit, 10/25/15 | 36 pass from T. Bridgewater |
| at Chicago, 11/1/15 | 40 pass from T. Bridgewater |
| vs. Chicago, 12/20/151 | 5, 33 pass from T. Bridgewater |
| vs. Green Bay, 9/18/16 | |
| Total | 5 (5 receiving) |

| | R | ECEIVING | | | | | RUSHING | | |
|------------------------|-----------|----------|------|----|------|---------|---------|------|----|
| 2015NINNESOTANo. | Yards | Avg. | Long | TD | Att. | Yards | Avg. | Long | TD |
| 9/14 @ San Francisco | IN | IACTIVE | | | | | | | |
| 9/20 Detroit | IN | IACTIVE | | | | | | | |
| 9/27 San Diego | IN | IACTIVE | | | | | | | |
| 10/4 at Denver6 | 87 | 14.5 | 25 | 0 | 0 | 0 | 0.0 | 0 | 0 |
| 10/18 Kansas City* | 129 | 18.4 | 31 | 0 | 0 | 0 | 0.0 | 0 | 0 |
| 10/25@ Detroit*6 | 108 | 18.0 | 36t | 1 | 1 | 9 | 9.0 | 9 | 0 |
| 11/1@ Chicago*6 | 95 | 15.8 | 40t | 1 | 0 | 0 | 0.0 | 0 | 0 |
| 11/8 St. Louis* | 42 | 14.0 | 30 | 0 | 0 | 0 | 0.0 | 0 | 0 |
| 11/15@ Oakland*2 | 46 | 23.0 | 37 | 0 | 1 | 10 | 10.0 | 10 | 0 |
| 11/22 Green Bay*6 | 66 | 11.0 | 17 | 0 | 0 | 0 | 0.0 | 0 | 0 |
| 11/29 @ Atlanta* 4 | 31 | 7.8 | 16 | 0 | 0 | 0 | 0.0 | 0 | 0 |
| 12/62 | 22 | 11.0 | 14 | 0 | 1 | -6 | -6.0 | -6 | 0 |
| 12/10 @ Arizona*2 | 12 | 6.0 | 7 | 0 | 0 | 0 | 0.0 | 0 | 0 |
| 12/20 Chicago | 55 | 18.3 | 33t | 2 | 0 | 0 | 0.0 | 0 | 0 |
| 12/27 NY Giants | 19 | 4.8 | 10 | 0 | 0 | 0 | 0.0 | 0 | 0 |
| 1/3/16 @ Green Bay*1 | 8 | 8.0 | 8 | 0 | 0 | 0 | 0.0 | 0 | 0 |
| Totals GP/GS: 13/9 | 720 | 13.8 | 40t | 4 | 3 | 13 | 4.3 | 10 | 0 |
| PLAYOFFS | | | | | | | | | |
| 1/10/16 Seattle* 4 | 26 | 6.5 | 9 | 0 | 1 | 6 | 6.0 | 6 | 0 |
| | PECENING | | | | | DUCUNC | | | |
| 2045 MININGSTA | RECEIVING | | | - | | RUSHING | | | - |
| 2016NinnesotaNo. | Yards | Avg. | Long | TD | Att. | Yards | Avg. | Long | TD |
| 9/11 @ Tennessee* | 103 | 14.7 | 33 | 0 | 1 | -1 | -1.0 | -1 | 0 |
| 9/189 | 182 | 20.2 | 46 | 1 | 0 | 0 | 0.0 | 0 | 0 |
| 9/25 @ Carolina* | 40 | 10.0 | 16 | 0 | 0 | 0 | 0.0 | 0 | 0 |
| 10/3 vs. NY Giants*5 | 47 | 9.4 | 21 | 0 | 1 | -1 | -1.0 | -1 | 0 |
| 10/9 vs. Houston | IN | IACTIVE | | | | | | | |
| 10/23 @ Philadelphia | | | | | | | | | |
| 10/31 @ Chicago | | | | | | | | | |
| 11/6 vs. Detroit | | | | | | | | | |
| 11/13 @ Washington | | | | | | | | | |
| 11/20 vs. Arizona | | | | | | | | | |
| 11/24 @ Detroit | | | | | | | | | |
| 12/1vs. Dallas | | | | | | | | | |
| 12/11 @ Jacksonville | | | | | | | | | |
| 12/18 vs. Indianapolis | | | | | | | | | |
| 12/24@ Green Bay | | | | | | | | | |
| 1/1/17 vs. Chicago | | | | | | | | | _ |
| Totals GP/GS: 4/4 | 372 | 14.9 | 46 | 1 | 2 | -2 | -1.0 | -1 | 0 |



B.J. DuBOSE #90

POSITION: DEFENSIVE END HEIGHT/WEIGHT: 6-4/284 DOB: 1-19-92 HOMETOWN: OAKLAND PARK, FL COLLEGE: LOUISVILLE ACQUIRED: D6b (#193) '15 NFL SEASON: 1 VIKINGS SEASON: 1

| 2016 GP/GS | Career GP/GS | Playoffs GP/GS | 2015 Sigr |
|------------|--------------|----------------|------------------|
| IR | 0/0 | 0/0 | for the W |

• Signed from Vikings practice squad to 53-man roster for Wild Card Playoff game vs. Seattle (1/10/16).

 College teammates at Louisville with Teddy Bridgewater and played youth football with him in Miami, suiting up for the South Florida Express in 7-on-7 league.

OFF THE FIELD Graduated in the fall of 2014 with a communications degree...Played TE and LB on the same 7-on-7 team, South Florida Express, as college and current teammate QB Teddy Bridgewater.

PRO Placed on injured reserve in spring 2016 after suffering injury in OTA practice...Made move to 53-man roster for week of Wild Card Playoff game vs. Seattle as a rookie...Spent entire regular season of rookie campaign on Vikings practice squad... Selected in the 6th round (#193 overall) in the 2015 NFL Draft... Was the 2nd of 2 DEs drafted by the Vikings in 2015. **2015** Signed from Vikings practice squad to the 53-man roster for the Wild Card Playoff game vs. Seattle (1/10/16) and was active for the game but did not play...Spent entire regular season on the club's practice squad...Competed in preseason and throughout training camp for a roster spot before being waived on 9/5 in final roster cuts and signed to practice squad on 9/6.

COLLEGE Appeared in 44 games at Louisville, making 20 starts...Was a member of the same recruiting class as Teddy Bridgewater and also played on the same 7-on-7 team, South Florida Express...Had a career year as a senior earning Honorable Mention All-ACC honors and starting all 13 games totaling 41 tackles, 4.0 sacks and 7.5 TFLs, all career bests.... Totaled 94 tackles, 7.5 sacks and 15.5 TFLs in his 4-year career... Started his 1st career game as a freshman at Cincinnati.

PREP Was named the Fort Lauderdale Sun-Sentinel Broward County Defensive Player of the Year in 2010 at Northeast High... As a senior, led school to its best record in nearly 30 years, finishing 9-4 and reaching the 6A Regional final.

2016 Was waived/injured on 5/31.

50 GREATEST VIKINGS HONORED DURING VIKINGS 50TH SEASON

The 50 Greatest Vikings were recognized as the pinnacle of a season-long celebration of the club's 50th season in 2010. The Vikings legends took part in a weekend of activities leading up to the regular season home finale vs. Chicago on 12/20/10.

50 GREATEST VIKINGS

| PLAYER, POSITION | SEASONS |
|-----------------------|--------------|
| Grady Alderman, T | 1961-74 |
| Jared Allen, DE | 2008-13 |
| Matt Birk, C | 1998-2008 |
| Matt Blair, LB | 1974-85 |
| Bill Brown, RB | 1962-74 |
| Joey Browner, S | |
| Bobby Bryant, CB | |
| Anthony Carter, WR | |
| Cris Carter, WR | |
| Fred Cox, K | 1963-77 |
| Daunte Culpepper, QB | |
| Chris Doleman, DE | 1985-93, '99 |
| Carl Eller, DE | |
| Chuck Foreman, RB | 1973-79 |
| John Gilliam, WR | 1972-75 |
| Bud Grant, Head Coach | 1967-83, '85 |
| Wally Hilgenberg, LB | |
| Steve Hutchinson, G | |
| Tim Irwin, T | |
| Steve Jordan, TE | 1982-94 |
| Tommy Kramer, QB | |
| Paul Krause, S | |
| Gary Larsen, DT | |
| Carl Lee, CB | 1983-93 |
| Jim Marshall, DT | 1961-79 |

| Randall McDaniel, G | |
|----------------------|-----------------|
| Keith Millard, DT | |
| Randy Moss, WR | 1998-2004, '10 |
| Dave Osborn, RB | |
| Alan Page, DT | 1967-78 |
| Adrian Peterson, RB | 2007-present |
| John Randle, DT | |
| Ahmad Rashad, WR | |
| Ed Sharockman, CB | 1962-72 |
| Jeff Siemon, LB | |
| Robert Smith, RB | 1993-2000 |
| Scott Studwell, LB | |
| Doug Sutherland, DT | 1971-81 |
| Fran Tarkenton, QB | 1961-66, '72-78 |
| Henry Thomas, DT | 1987-94 |
| Mick Tingelhoff, C | |
| Stu Voigt, TE | |
| Gene Washington, WR | 1967-72 |
| Ed White, G | |
| Sammy White, WR | 1976-86 |
| Kevin Williams, DT | 2003-13 |
| Antoine Winfield, CB | 2004-12 |
| Roy Winston, LB | |
| Ron Yary, T | 1968-81 |
| Gary Zimmerman, T | 1986-92 |





NICK EASTON #62

POSITION: CENTER HEIGHT/WEIGHT: 6-3/303 DOB: 6-16-92 HOMETOWN: LENOIR, N.C. COLLEGE: HARVARD ACQUIRED: T (SF) '15 NFL SEASON: 2 VIKINGS SEASON: 2

| 2016 GP/GS | Career GP/GS | Playoffs GP/GS |
|------------|--------------|----------------|
| 0/0 | 0/0 | 0/0 |

Joined Vikings in a trade from San Francisco in October 2015.

• Part of Harvard's undefeated season as a senior.

OFF THE FIELD Majored in economics...Joins former Vikings standout C Matt Birk as former Harvard players to suit up at center for the Vikings...Teammates in San Francisco with fellow lineman Alex Boone and played for 49ers when current Vikings offensive line coach Tony Sparano was tutoring the Niners TEs.

PRO Made his NFL debut, blocking on Matt Asiata's 1-yard TD run, vs. Houston (10/9/16)...Joined Vikings from San Francisco in trade during 2015 bye week...Inactive for each game with Vikings in 2015...Was traded 2 times during his rookie campaign, sent from Baltimore to San Francisco on 9/5/15 and from San Francisco to Minnesota on 10/6/15...Originally signed as a rookie free agent by Baltimore on 5/8/15.

2016 Competed on 13 offensive snaps in his NFL debut, including a 1-yard TD run by Matt Asiata, vs. Houston (10/9)...

Inactive vs. NY Giants (10/3), at Carolina (9/25), vs. Green Bay (9/18) and at Tennessee (9/11).

2015 Spent final 12 regular season games and the Wild Card playoff week with Vikings on the 53-man roster but was inactive for each game...Joined Vikings in trade on 10/6...Was active for 49ers for a pair of games but did not see game action... Active for 1st career game as a member of 49ers at Arizona (9/27), but did not play...Active but did not play vs. Green Bay (10/4)...Traded to San Francisco from Baltimore on 9/5...Joined Ravens as a rookie free agent following the 2015 NFL Draft where he competed in training camp and preseason.

COLLEGE Part of Ivy League championship at Harvard as a senior, posting an undfeated record...Honored as a 3rd-Team AP FCS All-American as a senior...Earned 1st-Team All-Ivy as a junior and senior...Started all 10 games as a senior in 2014.

PREP Was named All-State as a senior in football at Hibriten HS in Lenoir, NC...Team captain as a senior...Helped football squad to 1st-ever undefeated season as a senior...All-Conference and All-County as a junior and senior in football... Standout in discus, earning conference and county titles.



RHETT ELLISON #85

POSITION: TIGHT END HEIGHT/WEIGHT: 6-5/250 DOB: 10-3-88 Hometown: Portola Valley, Ca

Playoffs GP/GS

1/0

COLLEGE: SOUTHERN CALIFORNIA ACQUIRED: D4b (#128) '12 NFL SEASON: 5 VIKINGS SEASON: 5

2016 GP/GS Career GP/GS 4/2 62/37

 Father, Riki, was a 3-time Super Bowl champ and 10-year LB with San Francisco (1983-89) and the LA Raiders (1990-92).

 Spent 3 years in his father's homeland, attending school and playing rugby and cricket in Christchurch, New Zealand, and returned for a visit with his father during the 2015 offseason.

OFF THE FIELD Married to Raina in spring 2016...Earned bachelor's degree in international relations in spring 2011 and master's degree in communication management in 2013 off-season...Father, Riki, was a USC standout at LB from 1978-82, helping the Trojans to the 1978 National Championship, and played for the Trojans when Vikings offensive coordinator Norv Turner served on coaching staff...Riki went on to a 10-year NFL career with San Francisco (1983-89) and LA Raiders (1990-92)... Sister, Wesley, played water polo at Michigan and continues to work in the UM athletic department...Father was the 1st New Zealande to play in the NFL, and Rhett lived in New Zealand to play in the NFL. and Rhett lived in New Zealand the famous AII Blacks rugby team during the 2015 offseason...Has family ties to the Twin Cities and his mother grew up in Edina...Uncle, Dave Maley, played in the NHL.

PRO Recorded a career-long 41-yard reception from QB Teddy Bridgewater at Arizona (12/10/15)...Caught his 1st NFL TD on a 12-yard pass from Christian Ponder at Green Bay (11/24/13). **2016** Inactive (knee) vs. Houston (10/9)...Started and secured 1 reception for 2 yards vs. NY Giants (10/3)...Started and posted an 18-yard reception at Carolina (9/25)...Subbed and competed on offense and special teams vs. Green Bay (9/18) and in the season opener at Tennessee (9/11).

2015 Valuable part of the Vikings running game as a blocker and capable receiver...Had season cut short by knee injury suffered at Green Bay (1/3/16) in regular season finale...Helped Vikings claim NFC North title with 11-5 mark, winning division crown in final game of the regular season at Green Bay, snapping the 4-season streak the Packers had held...Placed on injured reserve on 1/6/16 and missed Wild Card playoff game... Helped Adrian Peterson lead the NFL in rushing with 1,485 yards on the ground...Caught lone TD of season at Oakland (11/15) on an 11-yarder from Teddy Bridgewater...Helped pave way for Peterson to earn 1st-Team Associated Press All-Pro honors, a Pro Bowl berth and win FedEx Ground Player of the Year...Peterson broke the 100-yard mark in 7 games and cracked the 200-yard plateau at Oakland (11/15), for the 6th time in his career, to tie the NFL record with 0.J. Simpson.

2014 Had a breakout season in 2014 in his 1st year in Offensive Coordinator Norv Turner's system, setting career highs in receptions (19), receiving yards (208), long receptions (40) and starts (13)...Doubled his career receptions, receiving yards and TDs in his 3rd NFL season...Saw more time as a pass-catching TE after spending most of his opening 2 seasons as a blocker and special teams player...Caught a career-best 4 passes from rookie QB Teddy Bridgewater in the Vikings win vs. Washington (11/2), helping the offense also rush for 3 TDs...Caught his 2nd career TD on a 7-yard pass from Bridgewater when the Vikings visited Chicago (11/16)...Hauled in a career-high 47 receiving yards, along with a career-long 40-yard catch at Miami (12/2)).

2013 Appeared in 11 games, starting 6 of them during his 2nd NFL season...Started the season opener at Detroit (9/8), serving as the lead blocker on Adrian Peterson's 78-yard TD run on the Vikings 1st play from scrimmage...Hauled in his 1st career TD on a 12-yard pass from Christian Ponder at Green Bay (11/24)...Had a season-best 2 catches at Cincinnati (12/22)...2 separate injuries held him out of 5 games throughout the course of the season...Spent time on special teams, recording 3 tackles on the season...Had 4 of his 5 receptions result in 1st downs for the Vikings.

2012 Started 7 games as a rookie, playing in all 16 regular season games and the Wild Card playoff at Green Bay...Regular on special teams units, ranked 3rd on team with 13 special teams tackles...Had season-best 2 catches with a long of 29 vs. Tennessee (10/7)...Hauled in 16-yard catch at Washington **ELLISON'S NFL TOTALS**

(10/14)...Played as an in-line TE and out of the backfield, paving the way for 2012 NFL MVP Adrian Peterson to rush for 2,097 yards, the 2nd-best season in NFL history...Started 1st career game at Detroit (9/30).

COLLEGE Started 31 career games...Versatile performer who saw time at TE and FB while excelling on special teams as well...Was a full-time starter as a sophomore and junior before moving to FB as a senior...Started all 25 games over his final 2 seasons...Served as a team captain as a senior...Carnered 1st-Team All-Pac 12 honors as a special teamer as a senior in 2011...Earned Honorable Mention All-Pac 10 as a junior... Named USC's Co-Lifter of the Year as a junior and won team's Leadership Award...Scored final collegiate TD in final game as a Trojan against UCLA in 2011...Had career-high 45 yards receiving at Minnesota as a junior in 2010...Scored career-best 3 TDs in 2010, catching TDs against Hawaii, Arizona and UCLA...Scored 1st career To against San Jose State in 2009.

PREP Standout TE and LB at St. Francis High in Mountain View, CA...Earned SuperPrep All-Far West and Prep Star All-West honors as a senior.

| RECEIVING | | | | | | | |
|------------------|-----|------|------|----|----|---------|-----|
| Year GP/GS | No. | Yds. | Avg. | Lg | TD | 2 PT | STT |
| 2012 (Min)16/7 | 7 | 65 | 9.3 | 29 | 0 | 0 | 13 |
| Playoffs1/0 | 0 | 0 | 0.0 | 0 | 0 | 0 | 0 |
| 2013 (Min) 11/6 | 5 | 61 | 12.2 | 17 | 1 | 0 | 3 |
| 2014 (Min) 16/13 | 19 | 208 | 10.9 | 40 | 1 | 1 (rec) | 7 |
| 2015 (Min)15/9 | 11 | 124 | 11.3 | 41 | 1 | 0 | 2 |
| 2016 (Min)4/2 | 2 | 20 | 10.0 | 18 | 0 | 0 | 0 |
| Total62/37 | 44 | 478 | 10.9 | 41 | 3 | 1 | 25 |
| Playoffs 1/0 | 0 | 0 | 0.0 | 0 | 0 | 0 | 0 |

SINGLE-GAME CAREER HIGHS

| Receptions 4 vs. Washington, 11/2/14 |
|--|
| Receiving Yards47 at Miami, 12/21/14 |
| Long Reception |
| Receiving Touchdowns 1 3x, last at Oakland, 11/15/15 |
| 2-Point Conversion 1 vs. Atlanta, 9/28/14 (receiving) |
| Forced Fumble1 vs. Arizona, 10/21/12 |
| Special Teams Tackles2 6x, last vs. St. Louis, 11/8/15 |

ELLISON'S TOUCHDOWNS

| Game | Play |
|-----------------------|-----------------------------|
| @ Green Bay, 11/24/13 | |
| @ Chicago, 11/16/14 | 7 pass from T. Bridgewater |
| @ Oakland, 11/15/15 | 11 pass from T. Bridgewater |
| Total | |



ANTONE EXUM, JR. #32

POSITION: SAFETY HEIGHT/WEIGHT: 6-0/219 DOB: 2-27-91 Hometown: Glen Allen, VA COLLEGE: VIRGINIA TECH ACQUIRED: D6a (#182) '14 NFL SEASON: 3 VIKINGS SEASON: 3

2016 GP/GS

Career GP/GS 27/2 Playoffs GP/GS

Active with Vikings breast cancer awareness causes.

• Started 1st career game at Atlanta (11/29/15).

OFF THE FIELD Graduated with a degree in finance and is completing coursework for a 2nd degree in marketing...Mother, a breast cancer survivor, served as the Honorary Captain for the team's game vs. Detroit (10/12/14).

PRO Earned a pair of starts in 2015, opening games at Atlanta and vs. Seattle...Played in 12 games before going on injured reserve (12/18/15)...Saw time in 15 games in 2014, the 2nd most by a Vikings rookie behind DT Shamar Stephen, who played in every game...Saw time on defense in regular season opener win at St. Louis (9/7/14)...1st S drafted by the Vikings since Harrison Smith (29th overall in 2012)...Highest selection of the 3 DBs picked in the Vikings 2014 draft class.

2016 Placed on Injured Reserve on 8/31.

2015 Started 2 of the 12 games he played...Placed on injured reserve 12/8...Made 1st career start at Atlanta (11/29) and followed it a week later vs. Seattle (12/5)...Replaced injured Harrison Smith in 1st start and injured Andrew Sendejo in the 2nd...Notched career-high 9 tackles to lead the team at Atlanta, including 6 solo stops, a tackle for loss and recovered a fumble after LB Anthony Barr made a big play down the field to strip the Falcons ballcarrier and negate a big gain...Forced and recovered the fumble on same play vs. Seattle (12/6), stripping RB Thomas Rawls on the opening drive of the game. **2014** Tied for 5th on team with 7 special teams tackles...Had 3 special teams tackles in the final 4 games of the season... Saw action in season opener at 5t. Louis (9/7)....Played in 1st home game vs. New England (9/14)...Had 1 special teams tackle vs. Detroit (10/12)...Inactive for game vs. Washington (11/2)...Notched season-high 2 special teams tackles vs. Ny Jets (12/7)...Had tackle on defense at Detroit (12/14).

COLLEGE Started the final 30 games he appeared in, totaling 35 starts in 44 games played...Versatile player who saw time at multiple positions while at Virginia Tech, playing 5 and nickel in 2010, S and rover in 2011, CB in 2012 and S in 2013...Named 2nd-Team All-ACC and SI Honorable Mention All-American in 2012 after recording a career-high 5 INTs and 48 tackles...Named 2012 Russell Athletic Bowl MVP after snaring an INT in the win over Ruteers.

PREP Was an offensive standout at Deep Run HS in Glen Allen, VA, accounting for 2,357 yards and 30 TDs during his senior year...Excelled on both sides of the ball and was ranked the No. 38 athlete prospect in the nation by Rivals...Named to PrepStar's All-Atlantic Region Team as a QB as well as a 1st-Team All-Metro selection as a defender by the Richmond Times-Dispatch.



Antone Exum, the son of a breast cancer survivor, helps raise awareness of the disease through the Crucial Catch campaign and the Vikings luncheon honoring women each October.

EXUM'S NFL TOTALS

| | Tacki | es | | | | | | | | Special |
|----------------|-------|-------|-------|------------|------|-----|-----|-----|-------|---------|
| YearGP/GS | Solo | Asst. | Total | Sacks | INTs | PBU | TFL | QBH | FF/FR | Teams |
| 2014 (Min)15/0 | 2 | 0 | 2 | 0.0 | 0 | 0 | 0.0 | 0 | 0/0 | 7 |
| 2015 (Min)12/2 | 12 | 4 | 16 | 0.0 | 0 | 0 | 1.0 | 0 | 1/2 | 6 |
| 2016 (Min)0/0 | | | IN | JURED RESI | ERVE | | | | | |
| Totals 27/2 | 14 | 4 | 18 | 00 | 0 | 0 | 1.0 | 0 | 1/2 | 13 |

SINGLE-GAME CAREER HIGHS

| Tackles | . 9 at Atlanta, 11/29/15 |
|-----------------------|--|
| Solo Tackles | . 6 at Atlanta, 11/29/15 |
| Forced Fumble | 1 vs. Seattle, 12/6/15 |
| Fumble Recovery | 1 at Atlanta, 11/29/15; vs. Seattle, 12/6/15 |
| Special Teams Tackles | 2 vs. NY Jets, 12/7/14; at Oakland, 11/15/15 |



ISAME FACIANE #69

POSITION: GUARD HEIGHT/WEIGHT: 6-4/302 DOB: 5-11-91 HOMETOWN: SLIDELL, LA COLLEGE: FLORIDA INTERNATIONAL ACQUIRED: UDFA '14 NFL SEASON: 2 VIKINGS SEASON: 2

| 2016 GP/GS | Career GP/GS | Playoffs GP/GS | 2015 Was a member of the V |
|------------|--------------|----------------|-------------------------------|
| PS | 0/0 | 0/0 | the entire 2015 seasonWent th |

 Spent the entire 2014 and 2015 seasons on the Vikings practice squad after signing as undrafted free agent after the 2014 NFL Draft.

• Transitioned to play offensive line in 2015 after playing defensive line as a rookie.

OFF THE FIELD Majored in Liberal Arts at Florida International...Enjoys cooking, which he learned from his grandmother...Raised by his grandparents...Family affected by Hurricane Katrina in August 2005...Played at Florida International under head coach Ron Turner, the brother of Vikings Offensive Coordinator Norv Turner.

PRO Spent all of 2015 on Vikings practice squad working on his new position at guard after coming to the Vikings as a rookie defensive lineman in 2014...Spent rookie season working with Vikings defensive line on practice squad...Signed with the Vikings as an undrafted free agent following the 2014 NFL Draft...Went through training camp and the preseason with the Vikings before being released during final roster cuts...Spent the entire 2014 season on the Vikings practice squad.

2016 Resigned to Minnesota's practice squad on 9/4 after being released on 9/3...Joined Vikings practice squad on 9/4.

2015 Was a member of the Vikings practice squad for the entire 2015 season...Went through training camp and preseason before being waived on 9/5 and signed to practice squad on 9/6 where he spent the rest of the season.

2014 Was a member of the Vikings practice squad for the entire season after going through training camp and preseason with the club...Released on 8/30 and signed to practice squad on 8/31...Signed as an undrafted free agent on 5/13.

COLLEGE Earned Honorable Mention All-Conference USA after a strong senior campaign...Notched a career-high 53 tackles in 12 appearances, 11 starts, in his final season...Blocked a 44-yard FG as time expired to seal a victory over Southern Mississippi...Became the 4th player in school history to block multiple kicks in a season...Started 29-of-49 games during 4-year career...Sun Belt Defensive Player of the Week as a sophomore after recovering a fumble and returning it 51 yards for a TD in a 17-10 victory over Central Florida.

PREP Standout at Salmen High in Slidell, LA...Named to 4A All-State Football Team...2009 All-District Defensive Player of the Year...All-District as a junior and senior...State runner-up in powerlifting in 2009...Competed in shot, discus and javelin.



SHARRIF FLOYD #73

POSITION: DEFENSIVE TACKLE HEIGHT/WEIGHT: 6-3/311 DOB: 5-28-91 HOMETOWN: PHILADELPHIA, PA COLLEGE: FLORIDA ACQUIRED: D1a (#23) '13 NFL SEASON: 4 VIKINGS SEASON: 4

| 2016 GP/GS | Career GP/GS | Playoffs GP/GS | straight games |
|------------|--------------|----------------|------------------|
| 1/0 | 44/24 | 1/1 | high 7 tackles i |

 The 1st of 3 players drafted in the 1st round by the Vikings in 2013, only the 2nd time the Vikings have had 3 picks in the 1st round and 1st time by an NFL team since St. Louis in 2001.

OFF THE FIELD Visited and spoke to Gainesville elementary students while at Florida...Position coach at Florida was former NFL All-Pro DT Bryant Young...Majored in social and behavioral sciences...Switched jersey to #73 for the 2014 season, going back to his high school and college number after wearing #95 for his rookie NFL campaign...Visits St. Croix with teammate Linval Joseph, a native of the island, during offseason.

PRO Regular starter at DT and teamed with NT Linval Joseph to give the Vikings a tough interior tandem...Started 12 of the 13 games he played in regular season and started Wild Card Playoff game in 2015...Took over as a starter in 2nd season in 2014, making 11 starts in 14 appearances...Appeared in all 16 games during rookie season...Made 1st career start vs. Washington (11/7/15), finishing with 3 tackles...Selected #23 overall in 2013, the 3rd DT selected overall...Shared 1st NFL sack with Jared Allen during International Series game vs. Pittsburgh in London (9/29/13)...Was the 1st DT selected by the Vikings in the 1st round since 2003 when the club drafted Kevin Williams 9th overall...The 1st of 3 players drafted by the Vikings in the 1st round of 2013, marking only the 2nd time in team history the team had 3 picks in the 1st round and the 1st time for an NFL team since St. Louis did it in 2001... Was 1 of 8 Gators selected in the 2013 NEL Draft

2016 Inactive vs. Houston (10/9), vs. NY Giants (10/3) and at Carolina (9/25) after undergoing knee surgery on 9/22...Was inactive (knee) vs. Green Bay (9/18)...Part of a deep rotation on the defensive line in the season opener at Tennessee (9/11).

2015 Helped Vikings defense climb from #25 in the NFL in rushing defense in 2014 to #17 in 2015...Part of defense that keyed Vikings 11-5 regular season mark that won the NFC North for the 1st time since 2009...Vikings ranked #13 in the NFL in total defense...Started 12 of the 13 games he played in and started Wild Card Playoff game vs. Seattle (1/10/16)....Missed 3

FIRST ROUND FOCUS

The Vikings feature 15 players who entered the NFL as a 1stround draft choices, 11 of which were selected by the Vikings.

VIKINGS 1ST-ROUND TALENTS

| PLAYER, SCHOOL, POS., TEAM | SEASON, SELECTION |
|--|-------------------|
| Terence Newman, Kansas State, CB, Dallas | |
| Chad Greenway, Iowa, LB, Minnesota | |
| Adrian Peterson, Oklahoma, RB, Minnesota | 2007, #7 |
| Jake Long, Michigan, T, Miami | |
| Andre Smith, Auburn, T, Cincinnati | |
| Sam Bradford, Oklahoma, QB, St. Louis | |
| Matt Kalil, USC, T, Minnesota | 2012, #4 |
| Harrison Smith, Notre Dame, S, Minnesota | 2012, #29 |
| Sharrif Floyd, Florida, DT, MInnesota | 2013, #23 |
| Xavier Rhodes, Florida State, CB, Minnesota | 2013, #25 |
| Cordarrelle Patterson, Tennessee, WR, Minnesot | a2013, #29 |
| Anthony Barr, UCLA, LB, Minnesota | 2014, #9 |
| Teddy Bridgewater, Louisville, QB, Minnesota | 2014, #32 |
| Trae Waynes, Michigan State, CB, MInnesota | |
| Laquon Treadwell, Mississippi, WR, Minnesota | 2016, #23 |

straight games mid-season with knee injury...Notched seasonhigh 7 tackles in 3 different games...Posted 2.5 sacks on the season...Sacked Aaron Rodgers in regular season finale at Lambeau Field (1/3/16) en route to wrestling NFC North title away from Packers after 4-season hold on the crown.

2014 Served as a regular starter during his 2nd NFL season... Part of a defense that, under 1st year Head Coach Mike Zimmer, was the most improved in the NFL in 2014, allowing 7.1 fewer points per game than in 2013...Recorded career highs in tackles (55), sacks (4.5), TFLs (11), and QB pressures (43)...Set career highs in tackles (9) and solo tackles (5) in the Vikings OT victory at Tampa Bay (10/26)...Recorded his 1st sack of the season on *Thursday Night Football* at Green Bay (10/2)...Had 3 straight games with at least 0.5 sack (at Buffalo, at Tampa Bay, vs. Washington)...Sacked Panthers QB Cam Newton on the 1st series of the Vikings 31-13 victory over Carolina, 1 of his 4.5 sacks on the season...Missed 2 games with a knee injury (vs. Green Bay, 11/23; at Detroit, 12/14).

2013 Saw action in all 16 games, including 1 start, during his rookie season...Recorded the 1st sack of his career when he and Jared Allen shared a sack on Pittsburgh's Ben Roethlisberger during the NFL International Series in London (9/29)...Notched 1st full sack vs. Carolina (10/13) when he wrapped up Panthers QB Cam Newton...Tipped a pass at the line of scrimmage vs. Cleveland (9/22) that resulted in an Erin Henderson INT, a turnover that resulted in a Viking score...Recorded a season-best 4 tackles at Baltimore (12/8)...Finished with 3 tackles in his 1st NFL start at Washington (11/7)...1 of 10 Vikings rookies to sea action during the 2013 season.

COLLEGE Played in 37 career games, making 26 starts as a Gator...Declared for the NFL Draft following his junior season... Had 115 career tackles, 26.0 TFL, 4.5 sacks, a pass breakup, 3 blocked FGs and 1 FF...His 3 career kick/punt blocks is tied for 5th in school history...Appeared in and started all 13 games during the 2012 season and was named 1st-Team Defense AP All-SEC (DT), 1st-Team Defense Coaches' All-SEC (DL), Sporting News All-American, Phil Steele Postseason All-SEC 1st-Team (DL)...1st DL at Florida since 2001 to earn All-America honors... Recorded 46 tackles on the season and led the team with 13.0 TFL, added 1 forced fumble and 2 blocked kicks during his junior season...Recorded 5 tackles, including 2.0 sacks for a loss of 12 yards and blocked a field goal against his current Vikings team.

Started the final 11 games of the season at DE after being suspended for the 1st 2 games of the season at DE after being suspended for the 1st 2 games by the NCAA in 2011...Totaled 46 tackles, 6.5 TFL, 1.5 sacks, a pass breakup and a blocked kick during his sophomore campaign...Named to the 2010 Coaches' Freshman All-SEC Tearm...Had 23 tackles, 13 assisted and 10 solo, with 6.5 for loss in 2010...Was 1 of 7 true freshmen to make a start in 2010...Earned a starting spot and contributed 2 tackles, including 1 for loss, in the Gators' win over Penn State in the Outback Bowl.

PREP Was ranked the No. 1 DT by Scout.com and selected the Maxwell Football Club's National High School Player of the Year in 2009...Attended Philadelphia's George Washington High School...Garnered Public League Player of the Year accolades and was named to the All-City squad by the Daily News his senior year...Also named to the Daily News All-Decade Team as well as naming him the Public League Player of the Decade... Graduated with a 3.0 GPA.

ELOVIN'S NEL TOTALS

Tackles

| YearGP/GS | Solo | Asst. | Total | Sacks | INTs | PBU | TFL | QBH | FF/FR |
|------------------|------|-------|-------|-------|------|-----|------|-----|-------|
| 2013 (Min)16/1 | 17 | 12 | 29 | 2.5 | 0 | 4 | 7.5 | 7 | 0/0 |
| 2014 (Min)14/11 | 27 | 28 | 55 | 4.5 | 0 | 1 | 11.0 | 43 | 0/0 |
| 2015 (Min) 13/12 | 21 | 16 | 37 | 2.5 | 0 | 1 | 7.0 | 20 | 0/0 |
| 2016 (Min) 1/0 | 0 | 0 | 0 | 0.0 | 0 | 0 | 0.0 | 0 | 0/0 |
| Totals44/24 | 65 | 56 | 121 | 9.5 | 0 | 6 | 25.5 | 70 | 0/0 |

SINGLE-GAME CAREER HIGHS

Solo Tackles......6vs. Seattle. 12/6/15

Passes Defensed 16x, vs. Chicago, 12/20/15

QB Pressures6......at Buffalo, 10/19/14; vs. Washington, 11/2/14; vs. Chicago, 12/28/14

DOUBLE TROUBLE

From 2013-15, Sharrif Floyd (9.5) and Tom Johnson (14) combined for 23.5 sacks, the 4th most by a pair of defensive tackles who entered the 2016 season the same NFC roster.

| RK | TEAM | PLAYERS | SACKS |
|----|-------------|---------------------------------|-------|
| 1 | Tampa Bay | Gerald McCoy & Clinton McDonald | 37.0 |
| 2 | Los Angeles | Aaron Donald & Michael Brockers | 30.5 |
| 3 | Carolina | Kawann Short & Dwan Edwards | 24.0 |
| 4 | Minnesota | Tom Johnson & Sharrif Floyd | 23.5 |

| FLOYD'S SACKS | |
|------------------------------|-----------------------|
| GAME QE | SACK |
| vs. Pittsburgh, 9/29/13 Be | |
| vs. Carolina, 10/13/13Ca | am Newton 1.0 |
| vs. Chicago, 12/1/13 Jo | sh McCown1.0 |
| at Green Bay, 10/2/14 Ai | aron Rodgers1.0 |
| @ Buffalo, 10/19/14Ky | /le Orton1.0 |
| @ Tampa Bay, 10/26/14 M | ike Glennon1.0 |
| vs. Washington, 11/2/14R | obert Griffin III 0.5 |
| vs. Carolina, 11/30/14Ca | am Newton1.0 |
| vs. San Diego, 9/27/15Pl | nilip Rivers 0.5 |
| vs. Kansas City, 10/18/15 Al | ex Smith 0.5 |
| vs. Chicago, 12/20/15Ja | y Cutler 0.5 |
| @ Green Bay, 1/3/16 Ai | aron Rodgers1.0 |
| Total | |



ISAAC FRUECHTE #15

POSITION: WIDE RECEIVER HEIGHT/WEIGHT: 6-3/210 DOB: 3-7-91 HOMETOWN: CALEDONIA, MN

0/0

COLLEGE: MINNESOTA ACQUIRED: UDFA '15 NFL SEASON: 1 VIKINGS SEASON: 1

2016 GP/GS Career GP/GS Playoffs GP/GS PS 0/0

· Spent the entire 2015 season on the Vikings practice squad after signing as undrafted free agent after the 2015 NFL Draft.

 Played collegiately at University of Minnesota and Rochester Community College as well as high school in-state at Caledonia in rural SE Minnesota

OFF THE FIELD Majored in recreation, parks and leisure...Has completed student-teaching duties and aspires to a career in coaching and teaching after football ... Avid outdoorsman, enjoys hunting and fishing in his free time along with golf...Father, Carl Fruechte, is state championship-winning high school coach at his alma mater, Caledonia HS...Has 2 sisters, 1 older and 1 younger, who competed collegiately in volleyball at Minnesota State, Mankato and Winona State, respectively...The Vikings honored Caledonia High in spring 2016 for their state title in 2015 and consistent success as Minnesota High School Football Program of the Year with a special 2-day Town Takeover.

PRO Spent entire rookie season, regular season and playoffs, on Vikings practice squad...Joins CB Marcus Sherels (Rochester John Marshall), WR Adam Thielen (Detroit Lakes), TE Brian Leonhardt (Spring Lake Park), WR Terrell Sinkfield (Hopkins), OT Carter Bykowski (Eden Prairie) and C.J. Ham (Duluth Denfeld) as former Minnesota high school products on the Vikings roster...Shares hometown with Tennessee Titans DT Karl Klug, who played for Fruechte's father at Caledonia HS...The Caledonia tandem faced each other in the final preseason game of 2015 with a large crowd from their hometown in Nashville.

2016 Joined the Vikings practice squad on 9/27 after brief stint on Detroit's practice squad.

2015 Spent season on Vikings practice squad...Caught 6 passes for 49 yards in preseason action for the Vikings... Competed in training camp and preseason for roster spot... Originally joined Vikings as a rookie free agent following Vikings rookie camp.

COLLEGE Played 3 seasons at Minnesota after transferring from Rochester Community College following his freshman season...Started 18 of the 38 games he played for the Gophers...Reeled in 18 passes for 292 yards and a TD as a senior...Earned UM's Wide Receiver of the Year as a senior and in 2011 as a sophomore...Had career-best 105 yards receiving at Illinois as a senior and scored his lone TD of the year...Caught 2 TD passes as a sophomore, his 1st vs. New Hampshire and 2nd at Iowa...Posted career-high 19 catches as sophomore in 2012 at Minnnesota...Had 805 yards and 9 TDs at RCC as a freshman.

PREP Standout on perennial state power Caledonia where he helped Warriors to the 2007 and 2008 state championships in Class 2A, 3 section titles, 3 titles in the 3 Rivers Conference... Named Honorable Mention Associated Press All-State as a junior and senior...Earned berth in state track and field meet 4 times during prep career.



BRANDON FUSCO #63

POSITION: GUARD HEIGHT/WEIGHT: 6-4/306 DOB: 7-26-88 HOMETOWN: CRANBERRY TOWNSHIP, PA COLLEGE: SLIPPERY ROCK ACQUIRED: D6c (#172) '11 NFL SEASON: 6 VIKINGS SEASON: 6

| 2016 GP/GS | Career GP/GS | Playoffs GP/GS |
|------------|--------------|----------------|
| 5/5 | 58/55 | 2/2 |

• The highest-drafted player from Slippery Rock in school history and 1st to be invited to Senior Bowl and Combine.

• High school teammates with Packers G/T Don Barclay at Seneca Valley High and remains close friends.

 Part of Vikings OL in 2012 that started all 16 games as a unit, paving the way for Adrian Peterson to earn NFL MVP honors and rush for 2,097 yards, the 2nd-best total in NFL history.

OFF THE FIELD Majored in safety and environmental management at SRU, earning degree in December 2010...Has a twin brother, Josh, who played rugby at Clariou University...High school honor roll student...Helped teach kids about outdoor activities and fishing at the annual Lake Minnetonka Crappie Contest in 2013, sponsored by Minnesota Bound TV...High school teammates with Packers G/T Don Barclay at Seneca Valley High and remains close friends...Had his jersey #74 retired at Slippery Rock in Spring 2016 and was inducted into SRU Athletics Hall of Fame.

PRO Moved from RG to LG for 2015 and started every game for the NFC North champions...Helped Adrian Peterson lead the NFL in rushing for the 3rd time in Peterson's career in 2015... Signed a contract extension with the Vikings prior to the 2014 opener...Started the opening 3 games of the 2014 season before being placed on injured reserve with pectoral injury suffered at New Orleans (9/21/14)...Started all 15 games he appeared in during 2013, missing only the game vs. Philadelphia (12/15/13) due to a knee injury...Helped the Vikings rush for an NFL-best 23 TDs during 2013...Started all 16 games and Wild Card playoff game in 2012 at RG...Helped Peterson lead the NFL in rushing for the 2nd time in his career, the only Vikings player who has led the League in rushing...Saw time in 3 games during rookie season...Spent 13 weeks of his rookie season as an inactive player or did not play as he learned the NFL game ... Became the 5th overall player and the highest-drafted player selected from Slippery Rock at #172 overall...Was the 1st SRU player to earn invites to the Senior Bowl and to the Scouting Combine.

2016 Started at RG and played 8 offensive snaps before leaving the game in the 1st quarter with a concussion...Started at RG for an O-line that helped total 104 rushing yards and did not allow a sack vs. NY Giants (10/3)...Started at RG at Carolina (9/26) and vs. Green Bay (9/18)...Started at RG for an offensive line that did not permit a sack at Tennessee (9/11).

2015 Moved from RG to LG and started every game, helping Adrian Peterson lead the NFL in rushing for the 3rd time in his career and for the 2nd time with Fusco in the starting lineup... The Vikings line started every game as a unit for the NFC North champions, the only line in the NFL to do so in 2015...Part of an offensive line that paved the way for the #4-ranked rushing attack...Peterson amassed 1,485 yards and 11 TDs en route to 1st-Team All-Pro honors, a Pro Bowl berth and winning the FedEx Ground Player of the Year...Peterson broke the 100-yard mark 7 times on the season and had a season-best 203 yards at 0Akland (11/15), matching the NFL record with 0.J. Simpson for most career 200-yard games.

2014 Started the 1st 3 games of the season before suffering a season-ending injury at New Orleans (9/21)...Placed on injured reserve on 9/24..Signed a contract extension just prior to the

beginning of the season...Part of an OL unit that didn't allow a sack in the 1st game of the season at St. Louis (9/7), just 1 of 5 teams to do so...Aided the Vikings rushing attack as they went for 186 rushing yards on the day...Protected rookie QB Teddy Bridgewater in his 1st appearance, at New Orleans (9/21), before suffering an injury that sidelined him for the season.

2013 Made 15 starts during his 2nd season as a full-time starter at RC...Part of an offensive line that helped the Vikings finish 8th in the NFL in total rushing yards (2,081) and 1st in rushing TDs (23)...Helped pave the way for Adrian Peterson's 79-yard TD run on the Vikings 1st offensive play of the season vs. Detroit (9/8)...Helped the team set a season-high 32 total rushing yards in a tie at Creen Bay (11/24)...Blocked for Adrian Peterson's season-best 211 rushing yards on a career-high 35 carries vs. Chicago (12/1)...In the final game of the season ad at Mall of America Field at HHH Metrodome vs. Detroit (12/29) helped Matt Asiata to rush for a career-high 155 yards.

2012 Stepped into starting lineup at RG in his 2nd season... Part of Vikings offensive line that started all 16 games and the Wild Card playoff game as a unit...Started 1st career game in season opener vs. Jacksonville (9/9)...Helped Peterson bounce back from severe knee injury to rush for 2,097 yards, the 2ndbest single-season performance in NFL history, en route to earning NFL MVP honors...Peterson matched his own team record with 10 games of 100+ yards on the season.

2011 Saw action in 3 games...Made NFL debut vs. Green Bay (10/23), getting time at RG in place of injured Anthony Herrera...Helped Adrian Peterson rush for season-high 175 yards in Packers game...Played at RG at Washington (12/24).

COLLEGE Ended collegiate career as one of the most decorated players in Slippery Rock history...Recognized by SRU in a 2016 ceremony in which his jersey number (74) was retired, just the third such honor in program history...Was 1st player in SRU history to be invited to NFL Scouting Combine and play in the Senior Bowl...Winner of the Gene Upshaw Award (top Division II offensive lineman) and the Division II Rimington Award (top centers in college football)...Earned All-America honors as senior from AFCA, Daktronics and earned a spot on Associated *Press* Little All-America team honor non-Division I players... Named All-Pennsylvania State Athletic Conference - Western Division as a sophomore, junior and senior...Started all 44 games at Slippery Rock during his career...Named Offensive MVP as a junior...Moved from OT to C during spring practice of his redshirt freshman season...Redshirted in 2006.

PREP Standout OT at Seneca Valley High in Harmony, PA... Named to All-WPIAL Class AAA-1 team as a senior and was honorable mention Quad North All-Star as a junior...High school teammate of Green Bay Packers offensive lineman Don Barclay.

| FUSCO'S CAREER GAMES/STARTS | |
|-----------------------------|-------|
| Year | GP/GS |
| 2011 (Min) | |
| 2012 (Min) | |
| Playoffs | |
| 2013 (Min) | |
| 2014 (Min) | |
| 2015 (Min) | |
| Playoffs | |
| 2016 (Min) | 5/5 |
| Totals | |
| Totals Playoffs | 2/2 |



CHAD GREENWAY #52

POSITION: LINEBACKER HEIGHT/WEIGHT: 6-3/237 DOB: 1-12-83 HOMETOWN: MT. VERNON, S.D. COLLEGE: IOWA ACQUIRED: D1 (#17) '06 NFL SEASON: 11 VIKINGS SEASON: 11

| 2016 GP/GS | Career GP/GS | Playoffs GP/GS |
|------------|--------------|----------------|
| 5/2 | 145/137 | 5/5 |

Ranks 4th in team history with 1,297 career tackles.

 Honored as 2015 Byron "Whizzer" White Award winner by NFL Players Association and named Vikings Community Man of the Year in 2011, 2014 and 2015.

• Vikings Defensive MVP in 2010, 2012 and 2013.

OFF THE FIELD Recognized as 2015 Vikings Community Man of the Year for his generosity and charity in the Twin Cities and his home state of South Dakota, his 3rd time earning the honor...Has donated several "Chad's Lockers" to hospitals throughout the Upper Midwest, giving patients and their families a resource to find games and books...Works through his Lead The Way Foundation to enhance education and health opportunities for children...Honing his business accumen by partnering with locally owned Aspire Beverage company, joining the company in winter 2016 ... Raised on a farm in South Dakota and still involved in farming today, he has been active with the ANF- America Needs Farmers- efforts that have been re-kindled with the lowa football program and lowa Farm Bureau in recent years...Named 2015 Byron "Whizzer" White Award winner from the NFLPA, the honor given by the players association, for his work in the community...Donated funds to build a new track at his alma mater, Mt. Vernon High School ... Made generous donation of \$100,000 to Sanford Hospital in Sioux Falls, SD in spring 2008 to help children's cancer patients and families...Recognized by teammates as the 2007 winner of the Ed Block Courage Award for his dedication and effort coming back from season-ending knee injury as a rookie ... Graduated with a degree in communication studies from lowa... Married in July 2006 to Jennifer Capista, a former track and field athlete at Iowa...Couple has daughters Maddyn, Beckett and Blakely...Joins his wife in hosting the annual Greenway Gridiron Gallop 5K fun run on Father's Day...Grew up on a hog and crop farm in Mount Vernon, SD, which has a population under 400... Played 9-man football in high school...Had his high school jersey, #8, retired in a winter 2009 event at Mt. Vernon High.

HONORS 2012 Associated Press 2nd Team All-Pro...Earned Pro Bowl berths in 2011 and 2012...Named by NFLPA as the 2015 recipient of the Byron "Whizer" White Award for his efforts off the field...Recognized as 2012 Korey Stringer Good Guy Award winner...Selected as 2011, 2014 and 2015 Vikings Community Man of the Year...Named Vikings Defensive MVP in 2010, 2012 and 2013 by teammates...NFC Defensive Player of the Week at Detroit (9/20/09)...Voted by Vikings teammates as the Ed Block Courage Award winner in 2007.

PRO Ranks 4th in Vikings history with 1,297 career defensive tackles (not including special teams), trailing only Scott Studwell (1,928), Matt Blair (1,404) and Jeff Siemon (1,375)... Ranks 4th in team history for starts by a LB with 137, trailing only Studwell (160), Roy Winston (160) and Siemon (149) Has 203 career yards on INT returns, 2nd-most by a Vikings LB in team history, trailing only Rip Hawkins (232)...Ranks 3rd in team history by a LB with 18.0 career sacks, trailing Blair (23) and Ed McDaniel (20.5)...Earned consecutive Pro Bowl berths in 2011 and 2012, the 1st Vikings LB to achieve the feat since Scott Studwell in 1987-88...Voted by teammates as Defensive MVP in 2010, 2012 and 2013...Led Vikings in tackles in 2008-2013 and ranked 2nd in 2007...Posted career-best 191 tackles in 2012... Tied Scott Studwell for the Vikings franchise record by leading the team in tackles for 6 straight seasons (2008-13)...Set a career high with 22 tackles vs. Oakland (11/20/11), the 2nd-most in Vikings history behind Studwell's 24 at Detroit in 1985 ... Since spending his rookie season on injured reserve with a preseason knee injury, he played in 115 consecutive games before missing his 1st action in 8 seasons vs. Atlanta (9/28/14)...Has started 136 of the 142 career games he has played and all 5 playoff contests...From 2007-13, his 11 FRs ranks tied for 2nd in the NFL...Notched 6 takeaways in each 2007 and 2009... Named NFC Defensive Player of the Week for game at Detroit (9/20/09) when he had 3 takeaways (2 INT, 1 FR) and recovered an onside kick...Tied for NFL lead with 4 FRs in 2007 and tied for 2nd in 2009 with 3...Scored 1st career TD on a 37-yard INT return at NY Giants (11/25/07), part of a record-setting day against Giants as the Vikings returned 3 INTs for TDs...Helped Vikings tie team record with 6 INT-return TDs in 2007, matching the mark of the 1992 team...Helped Vikings rank #1 in the NFL against the run in 2007 and 2008...Is the only Iowa LB ever selected in the 1st round of the NFL Draft...Selected #17 overall in the 2006 NFL Draft and was the 3rd LB taken, behind only A.J. Hawk (#5) and Ernie Sims (#9).



Chad Greenway, the Vikings Community Man of the Year 3 times during his career and the 2015 NFLPA Whizzer White Award winner, has made an impact in the community in a variety of ways. One of his favorites is his annual Greenway Gridiron 5k on Father's Day.

2016 Tallied 2 solo stops vs. Houston (10/9)...Notched 3 tackles (2 solo) at Carolina (9/25)...Recorded 3 tackles (1 solo), including 1 TFL, vs. Green Bay (9/18)...Started his 141st-career game at Tennessee (9/11).

2015 Helped Vikings rank #13 in total defense in NFL en route to winning the NFC North title for the 1st time since 2009... Started in Wild Card Playoff game vs. Seattle (1/10/16), his 5th career playoff game and start...Earned Vikings Community Man of the Year for the 2nd straight season and for the 3rd time in his career...Notched the longest INT-return TD of his career, a 91-yarder, vs. San Diego (9/27), the 5th-longest INT return in Vikings history and the 6th-longest by a LB in NFL history... Made 1st career start at MLB at Oakland (11/15), filling in for injured rookie Eric Kendricks.

2014 Helped lead the most-improved defense in the NFL as the most experienced player on the defensive side of the ball... Was 1 of 3 returning starters on the Vikings defense in 2014, joining DE Brian Robison and S Harrison Smith...Sat out his 1st game (vs. Atlanta, 9/28) since the 2007 season with a rib injury, missing 4 total on the season...Despite playing in just 12 games, finished 2nd on the team with 115 (78 solo)...Recorded lone sack of the season vs. Washington (11/2), tying him for 4th in franchise history among Vikings LBs with 15.5 sacks in his career...Forced the 10th career fumble of his career at Buffalo (10/19)...Recorded 10+ tackles 7 times during the season, including a season-high 15 at Chicago (11/16)...Missed the final game of the season with a knee injury after suffering an injury the week before at Miami (12/21).

2013 Played in all 16 games for the 6th consecutive season... Led the team in tackles (167) for the 6th straight season, tying former LB Scott Studwell's franchise record...Was voted by teammates as **Vikings Defensive MVP** for the 2nd-consecutive season and 3rd time overall...Appeared in his 100th career game when the Vikings faced the Steelers in the NFL International Series in London (9/29)...The 7th Vikings player to record 1,000 career tackles when he tallied 7 at Dallas (11/3).

2012 Named Associated Press 2nd-Team All-Pro...Earned 2nd straight Pro Bowl berth...Selected by teammates as Vikings Defensive MVP...Helped key Vikings defensive effort that jumped from #21 overall to #16 in total defense...Led team with a career-best 191 tackles...Posted 10+ tackles in 11 games in regular season...Led team with 14 tackles in Wild Card Playoff game at Green Bay (1/5/13)...Had career-high 2.0 sacks in win San Francisco (9/23). catching Alex Smith twice.

2011 Selected to **Pro Bowl** for the 1st time in his career...Led team with a then-career-best 174 tackles...Shattered his previous career-high tackles of 150 set in 2008...Set career-high and notched 2nd-best mark in team history with 22-tackle day vs. Oakland (11/20)...Notched 10+ tackles in 9 games during the season.

PICKIN' AND GRINNIN'

Chad Greenway owns 10 career INTs, tied for 7th in Vikings history by a LB and ranks 3rd among LBs with 18.0 sacks.

VIKINGS CAREER SACKS BY LINEBACKERS

| PLAYER | SACKS |
|---------------|-------|
| Matt Blair | 23.0 |
| Ed McDaniel | 20.5 |
| Chad Greenway | 18.0 |

VIKINGS CAREER INTERCEPTIONS BY LINEBACKERS

| PLAYER | INTs |
|----------------|------|
| Matt Blair | 16 |
| Lonnie Warwick | 12 |
| Roy Winston | 12 |
| Rip Hawkins | 12 |
| Scott Studwell | 11 |
| Jeff Siemon | 11 |
| Jack Del Rio | 10 |
| Chad Greenway | 10 |

2010 Recognized by teammates as **Vikings Defensive MVP**... Helped Vikings defense rank in NFL's top-10 for 3rd straight season...Led team in tackles for 3rd straight season with 149, just shy of his career-best 150...Notched 10+ tackles in 6 games during the season...Notched a sack vs. Arizona (11/7)... Recovered a Lions fumble on punt coverage vs. Detroit (9/26) that led to a Vikings TD...Posted 14 tackles vs. Detroit.

2009 Led team in tackles for 2nd straight season...Posted team-high 6 takeaways (3 INTs, 3 FRs) which was tops for NFL LBs...Only the 3rd Vikings LB to have a 3-takeaway game at Detroit (9/20) with 2 INTs and a FR, returning an INT 36 yards for his season long...Earned 1st career NFC Defensive Player of the Week honor at Detroit...Key part of the Vikings defense that finished ranked #& in the NFL for total defense for the 2nd straight year...Led team in tackles during NFC Championship game with 9...Posted 1st career playoff sack vs. Dallas in Divisional Playoff game against Tony Romo.

2008 Led the team in tackles with 150 and posted the 4thbest total by a Vikings LB in team history with 5.5 sacks...Key part of the Vikings ranking #1 in the NFL against the run for the 3rd straight season...Helped Vikings rank #6 in the NFL in total defense, the highest rank since 1994...Had sacks in 3 straight games...Had 10+ tackles in 6 games...Led team with 10 tackles in Wild Card playoff game vs. Philadelphia (1/4/09).

2007 Bounced back from knee injury that cost him his rookie year to lead the team in takeaways with 6...Led the team with 4 FFs and finished 2nd in tackles with 130...Part of record-setting defensive effort that matched the Vikings record with 6 INTreturn TDs and posted team-best 3 INT-return TDs in a game at NY Giants (11/25), joining Darren Sharper and Dwight Smith scoring on returns...The 3 INT-return TDs tied for the 2nd-most in an NFL game...Scored 1st career TD on a 37-yard INT return at NY Giants (11/25) off Eli Manning, his 2nd straight week with an INT after picking Daunte Culpepper the week before.

2006 Suffered torn ACL in left knee on kickoff coverage in the preseason opener vs. Oakland (8/14)...Placed on injured reserve on 8/17, ending his rookie season.

TOPS IN STOPS

Chad Greenway continues to make a mark on the Vikings record book with his prolific performances, ranking 4th in franchise history in career tackles.

VIKINGS CAREER TACKLES

| PLAYER, GAMES | TACKLES |
|---------------------|---------|
| Scott Studwell, 202 | 1,928 |
| Matt Blair, 160 | 1,404 |
| Jeff Siemon, 156 | 1,375 |
| Chad Greenway, 145 | 1,297 |
| Alan Page 160 | 1 118 |

TACKLES BY A VIKING IN A GAME

| PLAYER, GAME | TACKLES |
|---|---------|
| Scott Studwell, at Detroit (11/17/85) | 24 |
| Chad Greenway, vs. Oakland (11/20/11) | 22 |
| Scott Studwell, at Pittsburgh (9/24/89) | 21 |
| Ed McDaniel, at Green Bay (9/4/94) | |

CONSECUTIVE SEASONS LEADING VIKINGS IN TACKLES

| PLAYER, SEASONSCO | INSECUTIVE SEASONS |
|-------------------------|--------------------|
| Scott Studwell, 1980-85 | 6 |
| Chad Greenway, 2008-13 | 6 |

CAREER GAMES STARTED BY VIKINGS LBs

| PLAYER | STARTS |
|------------------------------|--------|
| Scott Studwell (1977-90) | 160 |
| Roy Winston (1962-76) | 160 |
| Jeff Siemon (1972-82) | 149 |
| Chad Greenway (2006-Present) | 137 |
| Matt Blair (1974-85) | 130 |

COLLEGE A 2-time All-Big Ten selection who finished his career ranked 5th in Iowa history with 416 tackles...Started 38 of the 45 games he played in and recorded 10+ tackles in a game 25 times...Iowa's Co-MVP as a senior...His 156 tackles as a senior in '05 rank 3rd in school history...Earned 2nd-Team All-Big Ten honors as a sophomore...Redshirted in 2001.

PREP A 1st-Team All-State selection as a junior and senior and 3rd-Team as a sophomore at Mount Vernon (SD) High...Played 9-man football in high school...Led team to back-to-back state titles as a QB and FS...Named Gatorade Player of the Vear for the state...Team captain in football for 3 straight years...Also lettered in basketball, baseball, and track...Won 4 events at the 2000 state track meet, including the triple jump.

GREENWAY'S NFL TOTALS

| | Tackles | | | | | | | | | Special |
|------------------|----------|-------|-------|-------|----------|-----|------|-----|-------|---------|
| YearGP/GS | Solo | Asst. | Total | Sacks | INTs | PBU | TFL | QBH | FF/FR | Teams |
| 2006 (Min)INJI | URED RES | ERVE | | | | | | | | |
| 2007 (Min) 16/16 | 83 | 47 | 130 | 0.0 | 2 (37) | 5 | 3.0 | 7 | 4/4 | 8 |
| 2008 (Min)16/15 | 103 | 47 | 150 | 5.5 | 0 | 8 | 8.0 | 11 | 3/0 | 2 |
| Playoffs1/1 | 9 | 1 | 10 | 0.0 | 0 | 1 | 1.0 | 1 | 0/0 | 1 |
| 2009 (Min)16/16 | 88 | 39 | 127 | 0.0 | 3 (49) | 7 | 4.0 | 4 | 1/3 | 1 |
| Playoffs2/2 | 12 | 5 | 17 | 1.0 | 0 | 2 | 1.0 | 1 | 0/0 | 0 |
| 2010 (Min)16/16 | 106 | 43 | 149 | 1.0 | 0 | 2 | 10.0 | 1 | 1/1 | 5 |
| 2011 (Min) 16/16 | 104 | 70 | 174 | 2.0 | 0 | 5 | 13.0 | 4 | 0/1 | 0 |
| 2012 (Min)16/16 | 121 | 70 | 191 | 3.0 | 1 (3) | 7 | 7.0 | 6 | 0/2 | 0 |
| Playoffs1/1 | 9 | 5 | 14 | 0.0 | 0 | 1 | 0.0 | 0 | 0/0 | 0 |
| 2013 (Min)16/16 | 113 | 54 | 167 | 3.0 | 3 (23) | 7 | 10.0 | 11 | 0/0 | 0 |
| 2014 (Min) 12/12 | 78 | 37 | 115 | 1.0 | 0 | 3 | 4.0 | 6 | 1/0 | 0 |
| 2015 (Min) 16/12 | 61 | 25 | 86 | 2.5 | 1 (91t) | 1 | 4.0 | 4 | 0/0 | 0 |
| Playoffs1/1 | 4 | 0 | 4 | 0.0 | 0 | 0 | 0.0 | 0 | 0/0 | 0 |
| 2016 (Min)5/2 | 5 | 3 | 8 | 0.0 | 0 | 0 | 1.0 | 0 | 0/0 | 0 |
| Total145/137 | 862 | 435 | 1,297 | 18.0 | 10 (203) | 45 | 64.0 | 54 | 10/11 | 16 |
| Playoffs | 34 | 11 | 45 | 1.0 | 0 | 4 | 2.0 | 2 | 0/0 | 1 |

SINGLE-GAME CAREER HIGHS

T 11

| Tackles | 22 vs. Oakland, 11/20/11 |
|------------------|--|
| Solo Tackles | 15 at Tampa Bay, 11/16/08 |
| Sacks | . 2.0 vs. San Francisco, 9/23/12 |
| QB Hurries | 3 at Arizona, 12/14/08; vs. Chicago, 1/1/12 |
| Passes Defensed | 3 at Arizona, 12/14/08; @ Cleveland, 9/13/09 |
| Interceptions | 2 at Detroit, 9/20/09 |
| Forced Fumbles | 2 vs. Green Bay, 9/30/07 |
| Fumble Recovery | 1 11x, last at St. Louis, 12/16/12 |
| Tackles For Loss | . 4.0 vs. Oakland, 11/20/11 |

~~

0 11 1 44 /20 /44

| GREENWAY'S INTERCEPTIONS GAME | GREENWAY'S SACKS (*Playoffs) GAME |
|--|--|
| vs. Oakland, 11/18/07 Daunte Culpepper | vs. Carolina, 9/21/08 Jake Delhomme |
| @ NY Giants, 11/25/07 Eli Manning | vs. Houston, 11/2/08 Matt Schaub |
| @ Detroit, 9/13/09 Matthew Stafford2 (49) | vs. Green Bay, 11/9/08 Aaron Rodgers |
| | |
| vs. NY Giants, 1/3/10 Eli Manning | @ Tampa Bay, 11/16/08 Jeff Garcia 1.0 |
| vs. Detroit, 11/11/12 Matthew Stafford 1 (3) | @ Arizona, 12/14/08 Kurt Warner 1.0 |
| vs. Cleveland, 9/22/13 Brian Hoyer 1 (23) | vs. NY Giants, 12/28/08 David Carr0.5 |
| vs. Pittsburgh, 9/29/13 Ben Roethlisberger 1 (0) | vs. Dallas, 1/17/10* 1.0 |
| @ Baltimore, 12/8/131 (0) | vs. Arizona, 11/7/10 Derek Anderson 1.0 |
| vs. San Diego, 9/27/15 Philip Rivers | vs. Oakland, 11/20/11 Carson Palmer 1.0 |
| Total | vs. Chicago, 1/1/12 Josh McCown 1.0 |
| | vs. San Francisco, 9/23/12 Alex Smith |
| GREENWAY'S TOUCHDOWNS | @ St. Louis, 12/16/12 Sam Bradford 1.0 |
| GAME Play | vs. Pittsburgh, 9/29/13 Ben Roethlisberger 1.0 |
| @ NY Giants, 11/25/07 | vs. Green Bay, 10/27/13 Aaron Rodgers 1.0 |
| vs. San Diego, 9/27/1591 INT return | vs. Chicago, 12/1/13 Josh McCown 1.0 |
| Total | vs. Washington, 11/2/14 Robert Griffin III 1.0 |
| · · · · · · · · · · · · · · · · · · · | @ San Francisco, 9/14/15 Colin Kaepernick |
| | @ Detroit, 10/25/15 Matthew Stafford 1.0 |
| | vs. Chicago, 12/20/15 Jay Cutler |
| | T 1 |



EVERSON GRIFFEN #97

POSITION: DEFENSIVE END HEIGHT/WEIGHT: 6-3/273 DOB: 12-22-87 HOMETOWN: AVONDALE, AZ COLLEGE: SOUTHERN CALIFORNIA ACQUIRED: D4 (#100) '10 NFL SEASON: 7 VIKINGS SEASON: 7

| 2016 GP/GS | Career GP/GS | Playoffs GP/GS |
|------------|--------------|----------------|
| 5/5 | 95/37 | 2/1 |

• Earned 1st career Pro Bowl berth in 2015.

 Scored 2nd career TD on a 43-yard blocked punt return vs. Carolina (11/30/14), a day the team set a record with 2 blocked punt return TDs.

• Ranks 5th in the NFL since 2014 with 26.5 sacks.

• Attended same high school, Agua Fria in Avondale, AZ, as Vikings Hall of Famer Randall McDaniel.

OFF THE FIELD Spearheaded the Bowl with the Vikings fundraiser for the Vikings Children's Fund during the 2015 season... Active in the Leaders of Tomorrow program that makes meals available for school-age kids in Minnesota...Married, has 2 sons, Greyson and Ellis...Takes part in the annual Vikings blood drive and community events with teammates...Has adopted a family during Holiday season to help spread some Christmas cheer...Majored in sociology at USC...Enjoys being on the water in his free time, with boating, wave runners and water skiing among his favorite activities...Enjoys fishing...Looked up to Vikings legend Randall McDaniel as a young athlete.

HONORS Named NFC Defensive Player of the Week for game at Carolina (9/25/16)...Earned Pro Bowl honors in 2015... Named NFC Defensive Player of the Week for game at Green Bay (1/3/16)...Named NFC Defensive Player of the Month in October 2014...2014 Vikings Defensive MVP.

PRO Named to 1st Pro Bowl following 2015 season...Led Vikings with 10.5 sacks in 2015...Earned NFC Defensive Player of the Week in 2015 regular season finale when team clinched NFC North title on Packers home field, taking the title away after a 4-year streak of Green Bay holding it...Has 8.0 career sacks against rival Aaron Rodgers of the Packers, including playoffs, including 3 in 2015...Has scored 2 career TDs, 1 on an INT return at St. Louis (12/16/12) and the 2nd on a blocked punt return vs. Carolina (11/30/14)...Named the Vikings 2014 Defensive MVP...Re-signed with Vikings prior to the opening of free agency in 2014 offseason...Named NFC Defensive Player of the Month in October 2014 after recording 6.0 sacks and a FF in 4 contests...Recorded 5.5 sacks in 2013, including 2.5 in the

GRIFFEN GRINDING

Everson Griffen ranks 5th in the NFL since 2014 with 26.5 sacks, trailing only JJ. Watt among DEs. Since taking over as the starter in 2014, he has notched 10+ sacks each complete season: 12.0 in 2014 and 10.5 in 2015.

2014-16 NFL SACKS

| SACKS |
|-------|
| 39.5 |
| |
| 29.5 |
| 27.5 |
| 26.5 |
| 25.5 |
| 23.0 |
| 23.0 |
| 22.5 |
| 22.5 |
| 22.5 |
| |

last 2 games of season...Had 1st FF of his career vs. Pittsburgh in the NFL International Series in London (9/29/13)...Made impact on Vikings defense in 2012, ranking 3rd on team with 8.0 sacks...Scored 1st career TD on 1st career INT at St. Louis (12/16/12), taking back a Sam Bradford pass 29 yards for a TD... Posted career-best 3.0 sacks vs. Green Bay (12/30/12) in regular season finale, a must-win game that gave the Vikings a playoff berth...Ranked 4th on team in 2011 with 4.0 sacks despite not starting a game...Notched 18 special teams tackles in 2011 to rank #2 on team...Carved out role on special teams to get playing time as a rookie, seeing action in final 11 games of season... Burst onto scene with 5 tackles in his 1st career game, at Green Bay (11/21/10)...Selected with the 2nd pick in the 4th round of the 2010 NFL Draft, the 100th player selected overall...Declared for draft as a invior.

2016 Notched 4 stops and a career-high 11 QBHs vs. Houston (10/9)...Recorded 1 solo stop vs. NY Giants (10/3)...Registered 4 tackles (3 solo), 3.0 TFL, 3.0 sacks and 9 QBHs at Carolina (9/25)...Totaled 3 tackles (2 solo), including 2 TFL and 1 sack, 5 QBHs and 1 FF vs. Green Bay (9/18)...Tallied 3 tackles (all solo) and 5 QBHs in the season opener at Tennessee (9/11).

2015 Keyed Vikings run to NFC North title and playoff berth by leading team in sacks with 10.5...Earned **Pro Bow** honors for the 1st time in his career and was tabbed **NFC Defensive Player of the Week** at Green Bay (1/3/16)...Helped Vikings defense rank #13 in total defense...Earned NFC honors for Green Bay game when he had 6 tackles, 2 sacks and forced a fumble on a sack that was returned 55 yards for a TD by Captain Munnerlyn to help win at Lambeau Field for the 1st time since 2009 and wrestle the NFC North title away from the Packers after 4 years...Started playoff game vs. Seattle (1/10/16) and notched a sack on Russell Wilson...Had 3-game streak with a sack in middle of season, at Oakland, vs. Green Bay and at Atlanta... Had season-high 6 tackles at Green Bay (1/3/16) and in Wild Card playoff game vs. Seattle (1/10/16).

2014 Had a breakout season in his 1st year as a full-time starter, helping the Vikings defense have the most improved defense in the NFL in 2014... 2014 Vikings Defensive MVP... Recorded a career-best 12.0 sacks on the season in 16 contests...Started 16 games after entering the season after posting 1 start in his opening 4 seasons...Named NFC Defensive Player of the Month in October after recording 6.0 sacks and a FF in 4 games...Returned a Jasper Brinkley blocked punt 43 yards vs. Carolina (11/30) for the longest blocked punt return TD in franchise history and the 2nd Vikings blocked punt return TD on the day, a franchise record and tying an NFL record for 2 blocked punt return TDs by the same team in 1 game...Recorded a sack in 5 consecutive games, a career-long streak...Had career day at Buffalo (10/19) when he recorded a career-high 9 tackles and tied a career-high with 3.0 sacks...Notched multiple sacks in 3 games, including the season-opening win at St. Louis.

2013 Finished with 5.5 sacks, including 2.5 in the final 2 games of the season...Recorded the game-winning strip-sack against Pittsburgh in the NFL International Series in London (9/29), the 1st FF of his career...Tipped a Jay Cutler pass at Chicago (9/15) that led to a Kevin Williams interception in the endzone for a touchback...Recorded sacks in back-to-back games twice during the season...Had a career-best 6 tackles and tied a career high with 3.0 TFLs at Clincinnati (12/22).

2012 Came on strong late in season, posting 5.0 sacks, 1 INT, 1 TD and 16 QB hurries in the final 7 games...Had a sack in his playoff debut at Green Bay (1/5/13) in NFC Wild Card game... Posted career-best 3.0 sacks vs. Green Bay (12/30) in regular season finale win over Packers that gave the Vikings a playoff berth...Started 1st career game at Houston (12/23)...Scored 1st career T0 on 1st career INT at 5t. Louis (12/16/12), taking back a Sam Bradford pass 29 yards for a TD...His 29-yard INT return TD ranks as the 4th-longest in Vikings history by a defensive lineman...Posted a 22-yard sack against Andrew Luck at Indianapolis (9/16), the 3rd-longest sack in team history.

2011 Played in all 16 games, notching 4.0 sacks (4th on team)...Ranked 2nd on team with 18 special teams tackles... Posted 1st career sack vs. Tampa Bay (9/18) when he caught Josh Freeman...Notched career-best 3 special teams tackles at Kansas City (10/2) and vs. Green Bay (10/23)...Versatile special teamer played as a gunner on punt coverage at times as well as serving as a regular on return units...Contributed to the Vikings 50.0 sacks on the season, tied for 1st in the NFL...Helped Vikings special teams unit set a then team record with 26.9 kickoff return average for the season and tied for 1st in the NFL with 4 kickoff returns of 50+ yards.

| GRIFFEN'S SACKS (*Playoffs) | |
|-----------------------------|------------------------|
| GAME | QB SACKS |
| vs. Tampa Bay, 9/18/11 | Josh Freeman 1.0 |
| @ Kansas City, 10/2/11 | Matt Cassel 1.0 |
| vs. Green Bay, 10/13/11 | Aaron Rodgers 1.0 |
| @ Atlanta, 11/27/11 | Matt Ryan 1.0 |
| @ Indianapolis, 9/16/12 | Andrew Luck 1.0 |
| @ Detroit, 9/30/12 | |
| vs. Detroit, 11/11/12 | Matthew Stafford 1.0 |
| vs. Chicago, 12/9/12 | Jay Cutler 1.0 |
| vs. Green Bay, 12/30/12 | Aaron Rodgers |
| @ Green Bay, 1/5/13* | Aaron Rodgers 1.0 |
| vs. Pittsburgh, 9/29/13 | Ben Roethlisberger 1.0 |
| @ Dallas, 11/3/13 | |
| vs. Washington, 11/7/13 | |
| @ Cincinnati, 12/22/13 | |
| vs. Detroit, 12/29/13 | |
| @ St. Louis, 9/7/14 | |
| @ Green Bay, 10/2/14 | |
| vs. Detroit, 10/12/14 | Matthew Stafford 1.0 |
| @ Buffalo, 10/19/14 | |
| @ Tampa Bay, 10/26/14 | Mike Glennon 1.0 |
| vs. Washington, 11/2/14 | Robert Griffin III 1.0 |
| vs. Carolina, 11/30/14 | Cam Newton2.0 |

2010 Played in final 11 games after being inactive for the opening 5 contests...Notched career-high 5 tackles vs. Green Bay (11/21)...Had 5 QB hurries in a 5-game span with a season-high 2 vs. Buffalo (12/5)...Posted 8 special teams tackles, notching season-high 2 at Chicago (11/14) and at Detroit (1/2/11).


COLLEGE Helped USC win or tie for PAC 10 titles in 2007 and 2008...Trojans won Rose Bowl as a freshman and sophomore, topping Illinois as a freshman and Penn State as a sophomore... USC won Emerald Bowl over Boston College as a junior...Bared 2nd-Team All-Pac 10 honors as a junior...Burst onto the scene as a true freshman, starting 2 games...Started 2007 opener vs. Idaho as a true freshman, becoming the 1st USC true freshman to start an opener since Tim Ryan in 1986...Notched career-high 3.5 sacks vs. Oregon State as a true freshman.

PREP Attended Agua Fria High in Avondale, AZ...Named Super Prep and Scout.com Player of the Year in Arizona...Consensus All-America...Catorade Circle of Champions Player of the Year for Arizona...Had 16.0 sacks on defense and ran for 1,251 yards and 20 TDs on offense as a senior...Earned 1st-Team All-Region in basketball...Competed as a shot putter...Played AAU hoops.

| vs. NY Jets, 12/7/14 Geno Smith 1.0 |
|--|
| @ San Francisco, 9/14/15 Colin Kaepernick0.5 |
| vs. Detroit, 9/20/15 Matthew Stafford 1.0 |
| vs. San Diego, 9/27/15 Philip Rivers |
| at Detroit, 10/25/151.5 |
| at Oakland, 11/15/15 Derek Carr 1.0 |
| vs. Green Bay, 11/22/15 Aaron Rodgers 1.0 |
| at Atlanta, 11/29/15 Matt Ryan 1.0 |
| at Arizona, 12/10/15 Carson Palmer 1.0 |
| at Green Bay, 1/3/162.0 |
| vs. Seattle, 1/10/16* Russell Wilson 1.0 |
| vs. Green Bay, 9/18/16 Aaron Rodgers |
| at Carolina, 9/25/16 |
| Total |
| |
| GRIFFEN'S INTERCEPTION |
| GAMEQBQB |
| @ St. Louis, 12/16/12 Sam Bradford |
| Total |
| |

GRIFFEN'S TOUCHDOWNS

| GAME | PLAY |
|------------------------|---|
| @ St. Louis, 12/16/12 | |
| vs. Carolina, 11/30/14 | |
| Total | 2 (1 interception return, 1 blocked punt) |



GRIFFEN'S NFL TOTALS

| | Tackles | | | | | | | | | Special |
|-----------------|---------|-------|-------|-------|---------|-----|------|-----|-------|---------|
| YearGP/GS | Solo | Asst. | Total | Sacks | INTs | PBU | TFL | QBH | FF/FR | Teams |
| 2010 (Min)11/0 | 5 | 2 | 7 | 0.0 | 0 | 0 | 0 | 5 | 0/0 | 8 |
| 2011 (Min) 16/0 | 12 | 3 | 15 | 4.0 | 0 | 2 | 4.0 | 8 | 0/1 | 18 |
| 2012 (Min)16/1 | 21 | 15 | 36 | 8.0 | 1 (29t) | 3 | 10.0 | 27 | 0/2 | 7 |
| Playoffs 1/0 | 3 | 1 | 4 | 1.0 | 0 | 0 | 1.0 | 1 | 0/0 | 0 |
| 2013 (Min) 16/0 | 19 | 11 | 30 | 5.5 | 0 | 1 | 9.0 | 27 | 1/0 | 2 |
| 2014 (Min)16/16 | 46 | 29 | 75 | 12.0 | 0 | 2 | 21.0 | 70 | 1/0 | 0 |
| 2015 (Min)15/15 | 27 | 22 | 49 | 10.5 | 0 | 4 | 17.0 | 76 | 1/0 | 0 |
| Playoffs1/1 | 4 | 2 | 6 | 1.0 | 0 | 0 | 2.0 | 9 | 0/0 | 0 |
| 2016 (Min)5/5 | 9 | 6 | 15 | 4.0 | 0 | 0 | 5.0 | 30 | 1/0 | 0 |
| Total95/37 | 139 | 88 | 227 | 44.0 | 1 (29t) | 12 | 66.0 | 243 | 4/3 | 35 |
| Playoffs2/1 | 7 | 3 | 10 | 2.0 | 0 | 0 | 3.0 | 10 | 0/0 | 0 |

SINGLE-GAME CAREER HIGHS

| Tackles |
|--|
| Solo Tackles7 |
| Sack |
| Interception1 |
| Long INT Return |
| Fumble Recovery1 |
| Forced Fumble1 vs. Pittsburgh, 9/29/13; at Buffalo, 10/19/14; at Green Bay, 1/3/15; vs. Green Bay, 9/18/16 |
| QB Hurries11 |
| Special Teams Tackles |



C.J. HAM #30

POSITION: RUNNING BACK HEIGHT/WEIGHT: 5-11, 235 DOB: 7-22-93 HOMETOWN: DULUTH, MN COLLEGE: AUGUSTANA (SD) ACQUIRED: UDFA '16 NFL SEASON: R VIKINGS SEASON: R

2016 GP/GS PS Career GP/GS 0/0 Playoffs GP/GS 0/0

2016 Joined the Vikings practice squad on 9/4.

 Played at Division II Augustana College in Sioux Falls, SD, helping the Vikings advance to the NCAA playoffs, and led the Northern Sun Conference in rushing yards and TDs.

 Notched career-high 1,097 rushing yards as a senior and 16 TDs, matching the school record in rushing TDs, and becoming only 4th Augustana RB to top the 1,000-yard plateau.

OFF THE FIELD Earned degree in physical education and health in spring 2016...Aspires to a career in mentoring youth and working with non-profit organizations...Grandfather was a Golden Gloves boxer and a Navy veteran.

PRO Signed to Minnesota's practice squad on 9/4/16 after being released by the team on 9/3/16...Joined Vikings on May 10, 2016, following Vikings rookie camp, signing with the team as a free agent after competing in the rookie camp on a tryout basis...Joins fellow Minnesota high school products Thielen (Detroit Lakes) and Marcus Sherels (Rochester John Marshall). **COLLEGE** Played at Division II Augustana College in Sioux Falls, SD, helping the Vikings advance to the NCAA playoffs, and led the Northern Sun Conference in rushing yards and TDs... Notched career-high 1,097 rushing yards as a senior and 15 TDs, matching the school record in rushing TDs, and becoming only 4th Augustana RB to top the 1,000-yard plateau...Started all 12 games as a senior and had career-high 160 yards on the ground against Southwest Minnesota State...Ran for 2,662 yards in his career and 29 rushing TDs along with 96 catches for 949 yards and 6 TDs in 43 career games...Played in NSIC along with fellow Vikings TE Brian Leonhardt (Bemidji State). DE Zach Moore (Concordia-St. Paul) and WR Adam Thielen (Minnesota State, Mankato).

PREP Twice named All-Conference and rushed for more than 1,800 yards combined as a junior and senior at Duluth Denfeld High School.



ANTHONY HARRIS #41

POSITION: SAFETY HEIGHT/WEIGHT: 6-1/192 DOB: 10-9-91 HOMETOWN: CHESTERFIELD, VA COLLEGE: VIRGINIA ACQUIRED: UDFA '15 NFL SEASON: 2 VIKINGS SEASON: 2

| 2016 GP/GS | Career GP/GS | Playoffs GP/GS |
|------------|--------------|----------------|
| 5/0 | 9/2 | 1/0 |

 Joined 5 other Vikings rookie classmates to set a team record with 6 rookies starting a game at Arizona (12/10/15).

Only 2015 Vikings rookie undrafted free agent to start a game.

OFF THE FIELD Earned degree in sociology in December 2014.

PRO Moved from Vikings practice squad to the 53-man roster for the game at Arizona (12/10) on *Thursday Night Football* and started the contest...Only Vikings rookie free agent in 2015 to start a game...Spent opening 12 games of the season on Vikings practice squad...Originally joined Vikings as a rookie free agent following the 2015 Draft.

2016 Competed mostly on special teams vs. Houston (10/9), vs. NY Giants (10/3), at Carolina (9/25), vs. Green Bay (9/18) and at Tennessee (9/11), notching 4 special teams stops.

2015 Started 2 games and played in the final 4 of the regular season and the playoff game vs. Seattle (1/10/16)...Moved from practice squad to 53-man roster due to injuries in defensive backfield and started the 1st game he played in, at Arizona

(12/10), matching a Vikings team record with 6 rookies starting in the game (T Clemmings, WR Diggs, CB Waynes, LB Kendricks, LB Robinson, S Harris)...Notched career-high 10 tackles in Arizona game...Started again vs. Chicago (12/20) in place of injured Harrison Smith...Joined only QB Taylor Heinicke as Vikings rookie free agents to make the 53-man roster during the season...Competed during training camp and preseason for roster spot but was released in final roster cuts on 9/5, signed to practice squad on 9/6.

COLLEGE Started 35 of his 49 career games played at Virginia... Ended career ranked 10th in school history with 11 INTs...Named 1st-Team All-ACC as a junior and earned 2nd-Team Walter Camp All-America honors when he had career-high 8 INTs...His 8 picks were most by a Cavalier since Ronde Barber in 1994...Set school record as a junior with an INT in 5 straight games...As a senior, earned 3rd-Team All-ACC when he posted career-high 108 tackles and started all 12 games...Ended college career with 289 tackles, 2.0 sacks, 11 INTs, 2 FFs.

PREP Standout at QB, WR and DB at Lloyd C. Bird High in Chesterfield, VA...Earned All-State honors as junior and senior at DB...Notched over 1,000 passing yards and 800 rushing yards as a junior QB...Starter on the basketball team.

HARRIS' NFL TOTALS

| | Tackles | Tackles | | | | | | | | Special |
|---------------|---------|---------|-------|-------|------|-----|-----|-----|-------|---------|
| YearGP/GS | Solo | Asst. | Total | Sacks | INTs | PBU | TFL | QBH | FF/FR | Teams |
| 2015 (Min)4/2 | 11 | 7 | 18 | 0.0 | 0 | 2 | 0.0 | 0 | 0/0 | 0 |
| Playoffs 1/0 | 0 | 0 | 0 | 0.0 | 0 | 0 | 0.0 | 0 | 0/0 | 0 |
| 2016 (Min)5/0 | 0 | 0 | 0 | 0.0 | 0 | 0 | 0.0 | 0 | 0/0 | 4 |
| Total9/2 | 11 | 7 | 18 | 0.0 | 0 | 2 | 0.0 | 0 | 0/0 | 4 |
| Playoffs1/0 | 0 | 0 | 0 | 0.0 | 0 | 0 | 0.0 | 0 | 0/0 | 0 |

SINGLE-GAME CAREER HIGHS

| Tackles10 at Arizona, 12/10/15 |
|---|
| Solo Tackles 6 6 at Arizona, 12/10/15 |
| Pass Defensed 1 1 at Arizona, 12/10/15; vs. Chicago, 12/20/15 |
| Special Teams Tackles 1 at Tennessee, 9/11/16; vs. Green Bay, 9/18/16; at Carolina, 9/26/16; vs. Houston, 10/9/16 |





MIKE HARRIS #79

POSITION: GUARD HEIGHT/WEIGHT: 6-5/338 DOB: 12-5-88 HOMETOWN: DUARTE, CA COLLEGE: UCLA ACQUIRED: W (SD) '14 NFL SEASON: 5 VIKINGS SEASON: 3

| 2016 GP/GS | Career GP/GS | Playoffs GP/GS |
|------------|-----------------------------|----------------|
| NFI | 48/33 (20/12-SD; 28/21-MIN) | 1/1 |

 Played rookie season under Vikings Offensive Coordinator Norv Turner in San Diego in 2012 when Turner was Chargers head coach, starting 9-of-15 games.

• Started every game, at RG in 2015 for the Vikings.

OFF THE FIELD Earned degree in history from UCLA in 2011... Spoke at the 2013 Rookie Symposium after not being invited as an undrafted free agent in 2012...Father is a career U.S. Army soldier now working in recruiting.

PRO Stepped into full-time starting job at RG in 2015 for the Vikings, opening all 16 games and playoff contest...Helped Adrian Peterson lead the NFL in rushing in 2015 with 1,485 yards, earn 1st-Team All-Pro, Pro Bowl honors and FedEx Ground Player of the Year...Started final 5 games of 2014 for the Vikings in his 1st season with the club...Started 1st career game on *Monday Night Football* at Oakland on 9/10/12...Spent final 11 games of the 2013 season on injured reserve with an ankle injury...Played for Chargers Head Coach Norv Turner as a rookie in 2012.

2016 Placed on Reserve/Non-Football Illness List on 8/30.

2015 Started every game at RG for a unit that paced the #4 rushing attack in the NFL and started every game as a unit, the only line in the NFL to achieve the feat during the season... Helped Adrian Peterson lead the NFL in rushing with 1,485 yards, his 3rd time leading the NFL in rushing in his career... Peterson went on to earn 1st-Team All-Pro, Pro Bowl and FedEx Ground Player of the Year honors.

2014 Started 5 games, appearing in 12, during his 1st season with the Vikings...Started final 5 games of season at RT, replacing regular starter Phil Loadholt after he was placed on injured reserve...Helped club go 3-2 in his 5 starts...Made his 1st career appearance at guard, filling in for an injured Vlad Ducasse, at Buffalo (10/19), when Ducasse left game with injury...Started the final 5 games of the season at RT, protecting rookle QB Teddy Bridgewater...Spent training camp and preseason with San Diego before being claimed off waivers by Vikings on 8/31.

With plenty of space inside the 1.75 million-square foot building, the Vikings turned to local artists to create a collection that will cover otherwise barren walls. Approximately 40 artists were commissioned following a selection process to create hundreds of pieces of art including 350 original pieces of work, 250 photographs and 12,000 square feet of wall graphics. Included in the stadium's art collection are three former players – Matt Blair (photography), Carl Eller (sculpture) and Jim Marshall (drawing).



2013 Appeared in the opening 2 games of the season...Started games 3-5 at both LT and RT, replacing King Dunlap and rookie D.J. Fluker...Missed final 11 games with an ankle injury.

2012 Opened 9 of 15 games as an undrafted free agent... Played rookie season under Vikings Offensive Coordinator Norv Turner, who served as San Diego's head coach...Started 1st career game in season opener on *Monday Night Football* at Oakland on 9/10/12...In 2nd career start helped San Diego rush for a season-high 148 yards and 2 TDs in a win over Tennessee.

COLLEGE Started 42 career games at RT for UCLA...Helped team to Pac-12 South title as a senior, finishing collegiate career with an appearance in the Kraft Fight Hunger Bowl...Earned Brown Memorial Award as team's most improved player in 2008...Named to Athletic Director's Honor Roll during redshirt season in 2007.

PREP CIF Southern Section Mid-Valley Team and Lineman of Year in Montview League in final season at Duarte (CA) High School...Played basketball for 4 seasons and participated in track and field in the shot put and discus.

| HARRIS' CAREER GAMES/STARTS | |
|-----------------------------|-------|
| Year | GP/GS |
| 2012 (SD) | |
| 2013 (SD) | 5/3 |
| 2014 (Min) | |
| 2015 (Min) | |
| Playoffs | 1/1 |
| 2016 (Min) | NFI |
| Totals | |
| Playoffs | 1/1 |

U.S. BANK STADIUM SIGNATURE ITEMS





TAYLOR HEINICKE #6

POSITION: QUARTERBACK HEIGHT/WEIGHT: 6-1/210 DOB: 3-15-93 HOMETOWN: SUWANEE, GA COLLEGE: OLD DOMINION ACQUIRED: UDFA '15 NFL SEASON: 2 VIKINGS SEASON: 2

| 2016 GP/GS | Career GP/GS | Playoffs GP/GS |
|------------|--------------|----------------|
| NFI | 0/0 | 0/0 |

• Joined only S Anthony Harris as Vikings 2015 rookie free agents to make the 53-man roster during their rookie season.

 Won Walter Payton Award in 2012 as the FCS Player of the Year along with AP and Walter Camp All-America honors.

OFFF THE FIELD Majored in mechanical engineering at ODU... Late father, Brett, was a collegiate golfer at Hawaii.

PRO Spent entire rookie campaign on Vikings 53-man roster but did not dress for a game...Lone Vikings rookie free agent to make 53-man roster after preseason and was joined on regular roster later in season by S Anthony Harris...Competed during training camp and preseason for roster spot...Like Vikings backup OB Shaun Hill, entered the NFL as an undrafted rookie.

2016 Placed on Reserve/Non-Football Injury List on 9/3.

2015 Did not dress for a game during regular season or playoffs, inactive for every game...Made the 53-man roster following preseason action...Had 279-yard passing performance with 2 TDs in preseason finale at Tennessee (9/3)...Spent training camp and preseason competing for roster spot...Originally joined Vikings as an undrafted rookie following the 2015 Draft. **COLLEGE** Started 44 of the 46 games he played at ODU as the school transitioned from FCS to FBS affiliation...Ended collegiate career ranked 4th in FBS history with 132 TD passes and ranked 6th with 14,959 yards passing...Ran for 22 TDs in his career...Played in East-West Shrine All-Star Game to cap his career...Earned Walter Payton Award as a sophormore as the FCS Player of the Year as well as All-America honors from *Associated Press* and Walter Camp...As a sophornore, he led the nation with 5,076 yards passing and 44 TD passes along with 11 rushing TDs...Posted 9 games with 300+ yards passing in record-setting sophomore campaign.

PREP Named Old Spice Player of the Year in Georgia as a senior, guiding Collins Hill to state semi-finals...Went on to earn MVP honors in Georgia North-South All-Star game.



SEAN HICKEY #66

POSITION: TACKLE HEIGHT/WEIGHT: 6-5/305 DOB: 9/29/91 HOMETOWN: MURRYSVILLE, PA COLLEGE: SYRACUSE ACQUIRED: FA '16 NFL SEASON: 1 VIKINGS SEASON: 1

| 2016 GP/GS | Career GP/GS | Playoffs GP/GS | 2015 Sign |
|------------|--------------|----------------|-------------|
| PS | 0/0 | 0/0 | the Spints' |

· Joined Vikings as a free agent in July 2016.

 Spent time on the Saints' and Patriots' practices squads before signing with the Jets in January 2016

Only offensive lineman to start every game for the Orange in 2014, earning Third-Team All-ACC by Coaches and *Phil Steele*

OFF THE FIELD Majored in supply chain management.

PRO Joined Vikings as a free agent entering training camp in 2016...Spent time on New Orleans' and New England's practice squads during his rookie campaign...Originally signed as a rookie free agent by New Orleans on 5/4/15.

2016 Rejoined the Vikings practice squad in 9/27 after spend-

ing training camp with Minnesota.

2015 Signed with the Jets in January after spending time on the Saints' and Patriots' practice squads during his rookie year.

COLLEGE Started all 38 games in which he played at Syracuse, earning three letters and Third-Team All-ACC by league coaches and *Phil Steele* in 2014 as a redshirt senior...Only offensive lineman to start every game (12) for the Orange in 2014...Started all 13 games at left tackle in 2013 and opened 4 games at left tackles and 9 games at right tackle in 2012...Made his college debut against Northwestern in 2012...Start de entire 2011 campaign with a lower-body injury.

PREP Tallied 20 tackles (17 solo) and 1 sack for the Western Pennsylvania Interscholastic Athletic League champions as a senior captain...2-time (2008 and 2009) all-state and All-WPIAL selection...Set school record for pancake blocks.



SHAUN HILL #13

POSITION: QUARTERBACK HEIGHT/WEIGHT: 6-3/230 DOB: 1-9-80 HOMETOWN: PARSONS, KS COLLEGE: MARYLAND ACQUIRED: FA '15 NFL SEASON: 15 VIKINGS SEASON: 6

| 2016 GP/GS | Career GP/GS | Playoffs GP/GS | 20 |
|------------|---------------------------|----------------|-----|
| 1/1 | 47/35 (5/1-MIN; 18/16-SF; | 0/0 | win |
| | 15/10-DET; 9/8-STL) | | OB |

 Started a career-high 10 games with Detroit in 2010 for an injured Matthew Stafford, finishing with 2,686 yards and 16 TDs.

• Played under Vikings Offensive Coordinator Norv Turner in San Francisco during the 2006 season.

 Originally joined Vikings as a rookie free agent from 2002-05, being allocated to Amsterdam of NFL Europa for 2003 season and returning to Minnesota in 2015.

OFF THE FIELD Earned Kinesiology degree from Maryland... Works with causes in his hometown through his Shaun Hill PASS (Parsons Area Support System) and the Parsons Community Foundation...Enjoys fishing in his free time... Married to Ashton and the couple has 2 children.

HONORS Earned NFC Offensive Player of the Week (San Francisco vs. St. Louis, 11/16/08)...2011 Detroit Lions Ed Block Courage Award winner.

PRO Returned to Minnesota in 2015, where he began his NFL career as a rookie free agent from 2002-05...Played in the final game of the Metrodome as a member of the Lions (12/29/13)...Started 14 straight games for San Francisco over 2 seasons (2008-09)...Played in NFL Europa as a member of the Amsterdam Admirals in 2003...Teammates with current Vikings Youth Football Manager E.J. Henderson at Maryland (2000-01) and with the Vikings (2003-05).

2016 Active but did not play vs. Houston (10/9), vs. NY Giants (10/3), at Carolina (9/25) and vs. Green Bay (9/18)...Claimed a win in his 1st start as a Viking, completing 18 of 33 passes for 236 yards without committing a turnover, at Tennessee (9/11)...Ran for 8 yards on 2 carries against the Titans.

2015 Returned to Vikings, where he spent the opening 4 seasons of his career, and saw action in 3 games...Most extensive action came against his former Rams teammates, vs. St. Louis (11/8), when starter Teddy Bridgewater left game with injury...Helped lead Vikings down the field on game-winning FG drive in OT to give Vikings win over St. Louis...Went 2-of-6 with 15 yards passing in his 21 offensive plays against St. Louis...Came into game. Viceor Bay (11/22) when Bridgewater left for a play due to injury and attempted 1 pass...Sealed win vs. NY Giants (12/27) in victory formation.

2014 Started 8 games, making 9 appearances in his lone season in St. Louis...Finished the season 145-of-229 passing for 1,657 yards, 8 TDs, 7 INTs and an 83.9 passer rating...Named the starting QB for the season opener vs. Minnesota (9/7) in place of injured Sam Bradford, completing 8-of-13 passes for 81 yards before injuring his quad and leaving game for the 2nd half...Started the final 7 games of the regular season, posting 4 games with a 100.0+ passer rating...In his 1st start back, led the Rams to a 22-7 victory over the eventual AFC West Champions vs. Denver (11/16).

2013 Backed up Lions QB Matthew Stafford for the entire season...Saw 2 snaps, taking kneel-downs in the final seconds, in the Lions victory vs. Green Bay (11/28)...Final game as a Lion came in the final game of the Metrodome at Minnesota (12/29). 2012 Played in 1 game for the Lions, leading a come-from-behind win after entering the game in the final 2 minutes...Became the 1st QB in NFL history to throw 2 TDs in the final 18 seconds to either take the lead or send the game to OT at Tennessee (9/23), he connected with Calvin Johnson on a 3-yard score before a 46-yard Hail Mary pass to Titus Young to extend the game...Finished the game 10-of-13 for 172 yards, 2 TDs and a 157.9 passer rating.

2011 Recognized by Lions tearmmates with Ed Block Courage Award...Saw action late in 2 victories as the Lions backup QB...A member of the Lions 1st playoff team since the 1999 season... Completed 2-of-3 attempts for 33 yards over the course of the 2 contests...Backed up starter Matthew Stafford, who threw for 5,038 yards, at the time the 5th most in NFL history.

2010 Started 10 games for Detroit, replacing injured Stafford, after being traded from San Francisco for a 7th-round pick during the offseason...Threw for a career-best 2,686 yards on 257-of-416 passing with 16 TDs and 12 INTs...Replaced Stafford in the 3rd quarter of the regular season opener at Chicago (9/12) and started the next 5 games...Involved in a controversial play in the season opener when he threw what was originally a go-ahead TD to Calvin Johnson in the final minute of the game but was later ruled an incomplete pass...Threw for a career-high 335 yards in his 1st game as a starter with the Lions, including a career-long 75-yard TD pass to RB Jahvid Best vs. Philadelphia (9/19)...Notched wins as a starter in back-to-back games to Close the regular season...Threw for 3004 yards 3 times during the season.

2009 Started the opening 6 games of the regular season in his final season in San Francisco...Completed 87-of-155 passes for 943 yards, 5 TDs and 2 INTs helping the 49ers to a 3-3 record...Posted his lone 100+ passer rating (104.9) in a win vs. St. Louis (10/4)... Rushed for a career-high 53 yards vs. Atlanta (10/11).

2008 Started the final 8 games of the season for the 49ers, leading the club to a 4-4 record...Saw 1st game action in the 2nd half vs. Seattle (10/26), interim Head Coach Mike Singletary's 1st game...Led the 49ers to a 4-1 record in their final 5 games... Named **NFC Offensive Player of the Week** after posting a careerbest 142.3 passer rating in his 1st win of the season, vs. St. Louis (11/16), becoming the 1st starting QB in 49ers history to have a perfect passer rating in a half...Recorded his 1st 3004 yard game when he finished 21-of-33 for 303 at Dallas (11/21)...Completed passes to 10 different receivers in win vs. NY Jets (12/7)...Led comefrom-behind victory vs. St. Louis (12/21) after completing 10-of-15 passes for 127 yards and 2 TDs in the 4th quarter.

2007 Saw 1st true game action of career after Trent Dilfer suffered a concussion vs. Minnesota (12/9), facing his old teammates...Started for the 1st time in his career when he led the 49ers to victories in back-to-back weeks...Made 1st career start, leading the 49ers to a 20-13 victory over Cincinnati (12/15) and scored 1st career TD when he rushed from 3 yards out for the opening score of the game...Completed 11-of-24 passes in his 2nd start vs. Tampa Bay (12/23), throwing for 123 yards, 3 TDs and 1 INT in his final action of the season.

2006 Served as the 49ers 3rd QB for the entire season...Played under Vikings Offensive Coordinator Norv Turner in his 1st year in San Francisco...Helped tutor former #1 overall pick Alex Smith in his 2nd NFL season...Did not see game action during the season in his 1st campaign in San Francisco. 2005 The Vikings 3rd QB for the entire season in his final year in Minnesota...Backed up Brad Johnson and Daunte Culpepper...Saw 1st career action when he took 2 kneel-downs in the season finale vs. Chicago (1/1/06).

2004 A member of the Vikings squad that advanced to the Divisional round of the playoffs after earning a Wild Card berth... Inactive for all 16 regular season games and both playoff contests...Backed up Culpepper during his All-Pro season.

2003 The Vikings 3rd QB for 15 games and backup for at Atlanta (10/5)...Allocated to NFL Europa where he played for the Amsterdam Admirals...Twice named NFL Europa's Offensive Player of the Week...Led NFL Europa with 2,256 passing vards.

2002 Inactive for all 16 games in his rookie season in the NFL... Joined the Vikings as an undrafted free agent and spent the entire year on the club's active roster. **COLLEGE** Helped lead a turnaround in Terrapin football fortunes... Earned 2nd-Team All-Conference while leading Maryland to its 1st Atlantic Coast Conference tile since 1985 as a senior in 2001...School finished #10 in the country and made an appearance in the Orange Bowl in his final year...Lettered in final 2 years after transferring from Hutchinson (KS) Community College...Finished 2 seasons at Maryland with 3,15B passing yards and 19 touchdowns...Earned All-Jayhawk Conference honorable mention as a sophomore at Hutchinson CC... All-Jayhawk Conference choice and an honorable mention NJCAA All-American as a freshman.

PREP A 3-year starter at QB and 2-year starter at S at Parsons (KS) HS...2-time 1st-Team All-Southeast Kansas selection...All-State honorable mention as a senior...Lettered in basketball, baseball and track...A 3-time All-State selection in baseball...State qualifier in track as a senior.

HILL'S NFL TOTALS

PASSING

| TROOME | | | | | | | | | | |
|-----------------|-------|-------|------|-------|---------|----|-----|-----|--------|--------|
| YearGP/GS | Att. | Comp. | Pct. | Yards | Yds/Att | TD | INT | LG | Sk/Yds | Rating |
| 2005 (Min)1/0 | 0 | 0 | 0.0 | 0 | 0.0 | 0 | 0 | 0 | 0/0 | 0.0 |
| 2007 (SF) 3/2 | 79 | 54 | 68.4 | 501 | 6.3 | 5 | 1 | 26 | 6/31 | 101.1 |
| 2008 (SF)9/8 | 288 | 181 | 62.8 | 2,046 | 7.1 | 13 | 8 | 48t | 23/148 | 87.5 |
| 2009 (SF)6/6 | 155 | 87 | 56.1 | 843 | 6.1 | 5 | 2 | 61 | 18/107 | 79.6 |
| 2010 (Det)11/10 | 416 | 257 | 61.8 | 2,686 | 6.5 | 16 | 12 | 75t | 17/113 | 81.3 |
| 2011 (Det)2/0 | 3 | 2 | 66.7 | 33 | 11.0 | 0 | 0 | 28 | 0/0 | 103.5 |
| 2012 (Det)1/0 | 13 | 10 | 76.9 | 172 | 13.2 | 2 | 0 | 46t | 0/0 | 157.9 |
| 2013 (Det)1/0 | 0 | 0 | 0.0 | 0 | 0.0 | 0 | 0 | 0 | 0/0 | 0.0 |
| 2014 (StL)9/8 | 229 | 145 | 63.3 | 1,657 | 7.2 | 8 | 7 | 63t | 18/116 | 83.9 |
| 2015 (Min)3/0 | 7 | 2 | 28.6 | 15 | 2.1 | 0 | 0 | 9 | 1/11 | 39.6 |
| 2016 (Min) 1/1 | 33 | 18 | 54.5 | 236 | 7.2 | 0 | 0 | 33 | 0/0 | 77.3 |
| Totals 47/35 | 1,190 | 738 | 62.0 | 8,053 | 6.8 | 49 | 30 | 75t | 83/526 | 85.2 |

Record as Starter (regular/playoffs): 16-18: 2-0 in 2007. 5-3 in 2008. 3-3 in 2009. 3-7 in 2010. 3-5 in 2014. 1-0 in 2016.

RUSHING

| YearAtt. | Yards | Avg. | LG | TD | |
|-----------------|-------|------|----|----|--|
| 2005 (Min)2 | -2 | -1.0 | -1 | 0 | |
| 2007 (SF)12 | 14 | 1.2 | 12 | 1 | |
| 2008 (SF)24 | 115 | 4.8 | 24 | 2 | |
| 2009 (SF)8 | 70 | 8.8 | 22 | 0 | |
| 2010 (Det) 22 | 123 | 5.6 | 40 | 0 | |
| 2011 (Det)1 | -1 | -1.0 | -1 | 0 | |
| 2012 (Det)1 | -1 | -1.0 | -1 | 0 | |
| 2013 (Det)2 | -2 | -1.0 | -1 | 0 | |
| 2014 (St. L) 10 | 10 | 1.0 | 9 | 1 | |
| 2015 (Min)4 | -5 | -1.3 | -1 | 0 | |
| 2016 (Min)2 | 8 | 4.0 | 9 | 0 | |
| Totals 86 | 321 | 3.7 | 40 | 4 | |

SINGLE-GAME CAREER HIGHS

| Attempts 54 at Green Bay, 10/3/10 |
|--|
| Completions |
| Passing Yards |
| Long Pass 75t vs. Philadelphia, 9/19/10 |
| Highest QB Rating 142.3 vs. St. Louis, 11/16/08 |
| Passing TDs |
| Interceptions |
| Rushing Attempts 6 vs. Tampa Bay, 12/23/07 |
| Rushing Yards53 vs. Atlanta, 10/11/09; at Green Bay, 10/3/10 |
| Long Rush 40 40 at Green Bay, 10/3/10 |
| Rushing TDs 1 1 4x, last vs. Oakland, 11/30/14 |

HILL'S CAREER GAME-BY-GAME (* starts; scores for games started only; games with 100+ passer rating in bold)

| 2005 MINNESOTA Att. | Comp. | Yards | Pct. | TD | INT | Lg | Sk/Yds | Rating | Rush | Yds | TD | Score |
|--|---|--|---|--|---|--|--|---|---|---|---|---|
| 1/2/06@ Chicago0 | 0 | 0 | 0.0 | 0 | 0 | 0 | 0/0 | 0.0 | 2 | -2 | 0 | |
| Totals0 | 0 | 0 | 0.0 | 0 | 0 | 0 | 0/0 | 0.0 | 2 | -2 | 0 | |
| 2007 SAN FRANCISCO Att. | Comp. | Yards | Pct. | TD | INT | Lg | Sk/Yds | Rating | Rush | Yds | TD | Score |
| 12/9 Minnesota27 | 22 | 181 | 81.5 | 1 | 0 | 26 | 2/8 | 106.9 | 1 | 3 | 0 | |
| 12/15 Cincinnati* 28 | 21 | 197 | 75.0 | 1 | 0 | 19 | 2/16 | 105.8 | 5 | 12 | 1 | W 20-13 |
| 12/22Tampa Bay*24 | 11 | 123 | 45.8 | 3 | 1 | 23t | 2/7 | 83.9 | 6 | -1 | 0 | W 21-19 |
| Totals | 54 | 501 | 68.4 | 5 | 1 | 26 | 6/31 | 101.3 | 12 | 14 | 1 | |
| | | | | | | | - | | | | | |
| 2008 SAN FRANCISCO Att. | Comp. | Yards | Pct. | TD | INT | Lg | Sk/Yds | Rating | Rush | Yds | TD | Score |
| 10/26Seattle23 | 15 | 173 | 65.2 | 1 | 0 | 33 | 2/11 | 102.3 | 2 | 20 | 0 | |
| 11/10@ Arizona* | 19 | 217 | 47.5 | 2 | 2 | 31t | 0/0 | 60.1 | 2 | 12 | 0 | L 24-29 |
| 11/16 St. Louis* 20 | 15 | 213 | 75.0 | 2 | 0 | 42 | 2/14 | 142.3 | 3 | 5 | 1 | W 35-16 |
| 11/23@ Dallas*33 | 21 | 303 | 63.6 | 2 | 1 | 47 | 4/25 | 100.9 | 1 | 0 | 0 | L 35-22 |
| 11/30@ Buffalo*23 | 14 | 161 | 60.9 | 1 | 0 | 20 | 3/28 | 96.5 | 4 | 0 | 0 | W 10-3 |
| 12/7 NY Jets* | 28 | 285 | 71.8 | 2 | 1 | 31 | 2/10 | 98.8 | 1 | 8 | 0 | W 24-14 |
| 12/14@ Miami* 46 | 30 | 233 | 65.2 | 0 | 0 | 20 | 5/27 | 77.5 | 3 | 17 | 0 | L 9-14 |
| 12/21@ St. Louis* 34 | 18 | 216 | 52.9 | 2 | 3 | 48t | 4/26 | 52.9 | 4 | 45 | 0 | W 17=16 |
| 12/28 Washington* 30 | 21 | 245 | 70.0 | 1 | 1 | 29 | 1/7 | 91.7 | 4 | 8 | 1 | W 27-24 |
| Totals | 181 | 2,046 | 62.8 | 13 | 8 | 48t | 23/148 | 87.5 | 24 | 115 | 2 | |
| | | | | | | | | | | | | |
| | | | | | | | | | | | | |
| 2009 SAN FRANCISCO Att. | Comp. | Yards | Pct. | TD | INT | Lg | Sk/Yds | Rating | Rush | Yds | TD | Score |
| 9/13@ Arizona* | Comp. 18 | Yards 209 | 58.1 | TD 1 | int O | Lg 50 | Sk/Yds 4/27 | 89.3 | Rush O | 0 | 0 | Score W 20-16 |
| 9/13@ Arizona* | 18 19 | | 58.1 73.1 | 1 0 | | | 4/27 4/21 | 89.3 86.1 | | | 0 0 | |
| 9/13@ Arizona*31 9/20vs. Seattle*26 9/27@ Minnesota*25 | 18 | 209 | 58.1 | 1 0 2 | 0 | 50 | 4/27 | 89.3 | 0 1 0 | 0 | 0 0 0 | W 20-16 |
| 9/13@ Arizona* | 18 19 | 209 144 | 58.1 73.1 | 1 0 | 0 0 | 50 17 | 4/27 4/21 | 89.3 86.1 | 0 1 0 2 | 0 17 | 0 0 | W 20-16 W 23-10 |
| 9/13@ Arizona*31 9/20vs. Seattle*26 9/27@ Minnesota*25 10/4vs. St. Louis*24 10/11vs. Atlanta*38 | 18 19 15 14 15 | 209 144 195 152 198 | 58.1 73.1 60.0 | 1 0 2 | 0 0 1 | 50 17 31 | 4/27 4/21 1/7 | 89.3 86.1 94.6 | 0 1 0 | 0 17 0 -2 53 | 0 0 0 0 | W 20-16 W 23-10 L 24-27 |
| 9/13@ Arizona*31 9/20vs. Seattle*26 9/27@ Minnesota*25 10/4vs. St. Louis*24 10/11vs. Atlanta*38 10/25@ Houston*11 | 18 19 15 14 | 209 144 195 152 | 58.1 73.1 60.0 58.3 | 1 0 2 2 | 0 0 1 0 | 50 17 31 24t | 4/27 4/21 1/7 4/20 | 89.3 86.1 94.6 104.9 | 0 1 0 2 | 0 17 0 -2 | 0 0 0 | W 20-16 W 23-10 L 24-27 W 35-0 |
| 9/13@ Arizona*31 9/20vs. Seattle*26 9/27@ Minnesota*25 10/4vs. St. Louis*24 10/11vs. Atlanta*38 | 18 19 15 14 15 | 209 144 195 152 198 | 58.1 73.1 60.0 58.3 39.5 | 1 0 2 2 0 | 0 0 1 0 1 | 50 17 31 24t 61 | 4/27 4/21 1/7 4/20 3/19 | 89.3 86.1 94.6 104.9 45.7 | 0 1 0 2 4 | 0 17 0 -2 53 | 0 0 0 0 | W 20-16 W 23-10 L 24-27 W 35-0 L 10-45 |
| 9/13@ Arizona* | 18 19 15 14 15 6 87 Comp. | 209 144 195 152 198 45 943 Yards | 58.1 73.1 60.0 58.3 39.5 54.5 56.1 Pct. | 1 2 2 0 0 5 TD | 0 1 0 1 0 2 INT | 50 17 31 24t 61 18 61 Lg | 4/27 4/21 1/7 4/20 3/19 2/13 18/107 Sk/Yds | 89.3 86.1 94.6 104.9 45.7 64.6 79.6 Rating | 0 1 2 4 1 8 Rush | 0 17 0 -2 53 2 70 Yds | 0 0 0 0 0 0 0 0 | W 20-16 W 23-10 L 24-27 W 35-0 L 10-45 |
| 9/13@ Arizona* | 18 19 15 14 15 6 87 Comp. 9 | 209 144 195 152 198 45 943 Yards 88 | 58.1 73.1 60.0 58.3 39.5 54.5 56.1 Pct. 47.4 | 1 2 2 0 5 TD 0 | 0 1 0 1 0 2 INT 1 | 50 17 31 24t 61 18 61 Lg 24 | 4/27 4/21 1/7 4/20 3/19 2/13 18/107 Sk/Yds 1/9 | 89.3 86.1 94.6 104.9 45.7 64.6 79.6 Rating 38.9 | 0 1 2 4 1 8 Rush 3 | 0 17 0 -2 53 2 70 Yds -4 | 0 0 0 0 0 0 TD 0 | W 20-16 W 23-10 L 24-27 W 35-0 L 10-45 L 21-24 Score |
| 9/13@ Arizona* | 18 19 15 14 15 6 87 Comp. | 209 144 195 152 198 45 943 Yards | 58.1 73.1 60.0 58.3 39.5 54.5 56.1 Pct. | 1 2 2 0 0 5 TD | 0 1 0 1 0 2 INT | 50 17 31 24t 61 18 61 Lg | 4/27 4/21 1/7 4/20 3/19 2/13 18/107 Sk/Yds | 89.3 86.1 94.6 104.9 45.7 64.6 79.6 Rating | 0 1 2 4 1 8 Rush | 0 17 0 -2 53 2 70 Yds | 0 0 0 0 0 0 0 0 | W 20-16 W 23-10 L 24-27 W 35-0 L 10-45 L 21-24 |
| 9/13@ Arizona* | 18 19 15 14 15 6 87 Comp. 9 | 209 144 195 152 198 45 943 Yards 88 | 58.1 73.1 60.0 58.3 39.5 54.5 56.1 Pct. 47.4 | 1 2 2 0 5 TD 0 | 0 1 0 1 0 2 INT 1 | 50 17 31 24t 61 18 61 Lg 24 | 4/27 4/21 1/7 4/20 3/19 2/13 18/107 Sk/Yds 1/9 | 89.3 86.1 94.6 104.9 45.7 64.6 79.6 Rating 38.9 | 0 1 2 4 1 8 Rush 3 | 0 17 0 -2 53 2 70 Yds -4 | 0 0 0 0 0 0 TD 0 | W 20-16 W 23-10 L 24-27 W 35-0 L 10-45 L 21-24 Score |
| 9/13@ Arizona* | 18 19 15 14 15 6 87 Comp. 9 25 29 34 | 209 144 195 152 198 45 943 Yards 88 335 237 331 | 58.1 73.1 60.0 58.3 39.5 54.5 56.1 Pct. 47.4 55.6 67.4 63.0 | 1 2 2 0 5 TD 2 1 2 | 0 1 0 1 0 2 INT 1 2 2 2 2 | 50 17 31 24t 61 18 61 1g 24 75t 24 25 | 4/27 4/21 1/7 4/20 3/19 2/13 18/107 5k/Yds 1/9 2/6 1/5 3/23 | 89.3 86.1 94.6 104.9 45.7 64.6 79.6 Rating 38.9 75.7 69.6 77.0 | 0 1 2 4 1 8 Rush 3 3 2 4 | 0 17 0 -2 53 2 70 Yds -4 16 4 53 | 0 0 0 0 0 0 0 0 0 0 0 0 | W 20-16 W 23-10 L 24-27 W 35-0 L 10-45 L 21-24 Score L 32-35 L 10-24 L 26-28 |
| 9/13@ Arizona*31 9/20vs. Seattle*26 9/27@ Minnesota*25 10/4vs. St. Louis*24 10/11vs. Atlanta*38 10/25@ Houston*11 Totals | 18 19 15 14 15 6 87 Comp. 9 25 29 34 21 | 209 144 195 152 198 45 943 Yards 88 335 237 331 227 | 58.1 73.1 60.0 58.3 39.5 54.5 56.1 Pct. 47.4 55.6 67.4 63.0 65.6 | 1 2 2 0 0 5 TD 0 2 1 2 3 | 0 1 0 1 0 2 INT 1 2 2 2 0 | 50 17 31 24t 61 18 61 Lg 24 75t 24 25 29 | 4/27 4/21 1/7 4/20 3/19 2/13 18/107 5k/Yds 1/9 2/6 1/5 3/23 1/5 | 89.3 86.1 94.6 104.9 45.7 64.6 79.6 Rating 38.9 75.7 69.6 77.0 117.6 | 0 1 2 4 1 8 Rush 3 3 2 4 2 4 2 | 0 17 0 -2 53 2 70 Yds -4 16 4 53 9 | 0 0 0 0 0 0 0 0 0 0 | W 20-16 W 23-10 L 24-27 W 35-0 L 10-45 L 21-24 Score L 32-35 L 10-24 L 26-28 W 44-6 |
| 9/13@ Arizona*31 9/20vs. Seattle*26 9/27@ Minnesota*25 10/4vs. St. Louis*24 10/11vs. Atlanta*38 10/25@ Houston*11 Totals | 18 19 15 14 15 6 87 Comp. 9 25 29 34 21 9 | 209 144 195 152 198 45 943 Yards 88 335 237 331 227 91 | 58.1 73.1 60.0 58.3 39.5 54.5 56.1 Pct. 47.4 55.6 67.4 63.0 65.6 60.0 | 1 2 2 0 5 TD 2 1 2 3 3 1 | 0 1 0 1 0 1 0 1 1 2 2 2 2 0 0 | 50 17 31 24t 61 18 61 18 61 24 75t 24 25 29 22 | 4/27 4/21 1/7 4/20 3/19 2/13 18/107 5k/Yds 1/9 2/6 1/5 3/23 1/5 0/0 | 89.3 86.1 94.6 104.9 45.7 64.6 79.6 Rating 38.9 75.7 69.6 77.0 117.6 99.6 | 0 1 2 4 1 8 Rush 3 3 2 4 2 4 2 0 | 0 17 0 -2 53 2 70 Yds -4 16 4 53 9 0 | 0 0 0 0 0 0 0 0 0 0 0 | W 20-16 W 23-10 L 24-27 W 35-0 L 10-45 L 21-24 Score L 32-35 L 10-24 L 26-28 W 44-6 L 20-28 |
| 9/13@ Arizona* | 18 19 15 14 15 6 87 Comp. 9 25 29 34 21 9 29 | 209 144 195 152 198 45 943 Yards 88 335 237 331 227 91 323 | 58.1 73.1 60.0 58.3 39.5 54.5 56.1 Pct. 47.4 55.6 67.4 63.0 65.6 60.0 58.0 | 1 0 2 2 0 0 5 7 0 0 2 1 2 3 1 1 | 0 0 1 0 1 0 2 1 1 2 2 2 2 0 0 | 50 17 31 24t 61 18 61 18 61 24 24 75t 24 25 29 22 29 | 4/27 4/21 1/7 4/20 3/19 2/13 18/107 Sk/Yds 1/9 2/6 1/5 3/23 1/5 0/0 1/9 | 89.3 86.1 94.6 104.9 45.7 64.6 73.6 Rating 38.9 75.7 69.6 77.0 117.6 99.6 75.7 | 0 1 2 4 1 8 Rush 3 3 2 4 2 4 2 0 1 | 0 17 0 -2 53 2 70 Yds -4 16 4 53 9 0 1 | 0 0 0 0 0 0 0 0 0 0 0 0 | W 20-16 W 23-10 L 24-27 W 35-0 L 10-45 L 21-24 Score L 32-35 L 10-24 L 26-28 W 44-6 L 20-28 L 12-14 |
| 9/13@ Arizona* | 18 19 15 14 15 6 87 Comp. 9 25 29 34 21 9 29 32 | 209 144 195 152 943 Yards 88 335 237 331 227 91 323 289 | 58.1 73.1 60.0 58.3 39.5 54.5 56.1 Pct. 47.4 55.6 67.4 63.0 65.6 60.0 58.0 68.1 | 1 0 2 2 0 0 5 5 7 0 2 1 2 3 1 1 2 2 | 0 0 1 0 2 1 1 2 2 2 2 0 0 1 1 | 50 17 31 24t 61 18 61 18 61 18 24 75t 24 25 29 22 29 58 | 4/27 4/21 1/7 4/20 3/19 2/13 18/107 5k/Yds 1/9 2/6 1/5 3/23 1/5 0/0 1/9 3/26 | 89.3 86.1 94.6 104.9 45.7 64.6 79.6 Rating 38.9 75.7 69.6 77.0 117.6 99.6 75.7 89.8 | 0 1 2 4 1 8 Rush 3 3 2 4 2 0 1 0 | 0 17 53 2 70 Yds -4 16 4 53 9 0 1 | 0 0 0 0 0 0 0 0 0 0 0 0 0 0 | W 20-16 W 23-10 L 24-27 W 35-0 L 10-45 L 21-24 Score L 32-35 L 10-24 L 26-28 W 44-6 L 20-28 L 12-14 L 19-35 |
| 9/13@ Arizona* | 18 19 15 14 15 6 87 Comp. 9 25 29 34 21 9 29 32 29 32 27 | 209 144 195 152 198 45 943 Yards 88 335 237 331 227 91 323 289 285 | 58.1 73.1 60.0 58.3 39.5 54.5 56.1 Pct. 47.4 55.6 67.4 63.0 65.6 60.0 58.0 58.0 68.1 58.7 | 1 0 2 0 0 5 5 7 0 0 2 1 2 3 1 1 2 3 1 1 2 1 | 0 0 1 0 1 0 2 1 1 2 2 2 0 0 1 1 2 2 | 50 17 31 24t 61 18 61 18 61 18 61 18 24 75t 24 25 29 22 29 58 34 | 4/27 4/21 1/7 4/20 3/19 2/13 18/107 5k/Yds 1/9 2/6 1/5 3/23 1/5 0/0 1/9 3/26 2/8 | 89.3 86.1 94.6 104.9 45.7 64.6 79.6 88.9 75.7 69.6 77.0 117.6 99.6 75.7 89.8 65.9 | 0 1 2 4 1 8 Rush 3 3 2 4 2 0 1 0 1 0 4 | 0 17 0 -2 53 2 70 Yds -4 16 4 53 9 0 1 0 23 | 0 0 0 0 0 0 0 0 0 0 0 0 0 0 0 | W 20-16 W 23-10 L 24-27 W 35-0 L 10-45 L 21-24 Score L 32-35 L 10-24 L 26-28 W 44-6 L 20-28 L 12-14 L 19-35 L 24-45 |
| 9/13@ Arizona* | 18 19 15 14 15 6 87 Comp. 9 25 29 34 21 9 29 32 29 32 27 14 | 209 144 195 152 943 Yards 88 335 237 331 227 91 323 289 285 222 | 58.1 73.1 60.0 58.3 39.5 54.5 56.1 Pct. 47.4 55.6 67.4 63.0 65.6 60.0 58.0 58.0 68.1 58.7 53.8 | 1 0 2 0 0 5 7 0 2 1 2 3 1 1 2 3 1 2 2 | 0 0 1 0 1 0 2 1 1 2 2 2 0 0 1 1 2 0 0 | 50 17 31 24t 61 18 61 18 61 18 61 18 24 75t 24 25 29 22 29 58 34 53t | 4/27 4/21 1/7 4/20 3/19 2/13 18/107 5k/Yds 1/9 2/6 1/5 3/23 1/5 0/0 1/9 3/26 2/8 2/14 | 89.3 86.1 94.6 104.9 45.7 64.6 73.6 75.7 69.6 77.0 117.6 99.6 75.7 89.8 65.9 108.2 | 0 1 2 4 1 8 Rush 3 3 2 4 2 0 1 0 1 0 4 1 | 0 17 0 -2 53 2 70 Yds -4 16 4 53 9 0 1 0 23 10 | 0 0 0 0 0 0 0 0 0 0 0 0 0 0 0 0 0 | W 20-16 W 23-10 L 24-27 W 35-0 L 10-45 L 21-24 Score L 32-35 L 10-24 L 26-28 W 44-6 L 20-28 L 12-14 L 19-35 L 24-45 W 34-27 |
| 9/13@ Arizona* | 18 19 15 14 15 6 87 Comp. 9 25 29 34 21 9 29 32 29 32 27 | 209 144 195 152 198 45 943 Yards 88 335 237 331 227 91 323 289 285 | 58.1 73.1 60.0 58.3 39.5 54.5 56.1 Pct. 47.4 55.6 67.4 63.0 65.6 60.0 58.0 58.0 68.1 58.7 | 1 0 2 0 0 5 5 7 0 0 2 1 2 3 1 1 2 3 1 1 2 1 | 0 0 1 0 1 0 2 1 1 2 2 2 0 0 1 1 2 2 | 50 17 31 24t 61 18 61 18 61 18 61 18 24 75t 24 25 29 22 29 58 34 | 4/27 4/21 1/7 4/20 3/19 2/13 18/107 5k/Yds 1/9 2/6 1/5 3/23 1/5 0/0 1/9 3/26 2/8 | 89.3 86.1 94.6 104.9 45.7 64.6 79.6 88.9 75.7 69.6 77.0 117.6 99.6 75.7 89.8 65.9 | 0 1 2 4 1 8 Rush 3 3 2 4 2 0 1 0 1 0 4 | 0 17 0 -2 53 2 70 Yds -4 16 4 53 9 0 1 0 23 | 0 0 0 0 0 0 0 0 0 0 0 0 0 0 0 | W 20-16 W 23-10 L 24-27 W 35-0 L 10-45 L 21-24 Score L 32-35 L 10-24 L 26-28 W 44-6 L 20-28 L 12-14 L 19-35 L 24-45 |

| 2011 DETROIT Att. | Comp. | Yards | Pct. | TD | INT | Lg | Sk/Yds | Rating | Rush | Yds | TD | Score |
|---|---|--------------------------|---------------------|---------|----------|-----------------|---------------|----------------|-----------|----------|----------------|------------------|
| 9/18 Kansas City1 | 1 | 28 | 100.0 | 0 | 0 | 28 | 0/0 | 118.8 | 0 | 0 | 0 | |
| 10/30@ Denver | 1 | 5 | 50.0 | 0 | 0 | 5 | 0/0 | 56.3 | 1 | -1 | 0 | |
| Totals | 2 | 33 | 66.7 | 0 | 0 | 28 | 0/0 | 103.5 | 1 | -1 | 0 | |
| | | | | | | | | | | | | |
| 2012 DETROIT Att. | Comp. | Yards | Pct. | TD | INT | Lg | Sk/Yds | Rating | Rush | Yds | TD | Score |
| 9/23@ Tennessee13 | 10 | 170 | 76.9 | 2 | 0 | 46t | 0/0 | 157.9 | 1 | -1 | 0 | |
| Totals 13 | 10 | 170 | 76.9 | 2 | 0 | 46t | 0/0 | 157.9 | 1 | -1 | 0 | |
| | | | | | | | | | | | | |
| 2013 DETROIT Att. | Comp. | Yards | Pct. | TD | INT | Lg | Sk/Yds | Rating | Rush | Yds | TD | Score |
| 11/28vs. Green Bay0 | 0 | 0 | 0.0 | 0 | 0 | 0 | 0/0 | 0.0 | 2 | -2 | 0 | |
| Totals0 | 0 | 0 | 0.0 | 0 | 0 | 0 | 0/0 | 0.0 | 2 | -2 | 0 | |
| | | | | | | | | | | | | |
| 2014 ST.LOUIS Att. | Comp. | Yards | Pct. | TD | INT | Lg | Sk/Yds | Rating | Rush | Yds | TD | Score |
| 9/7 Minnesota*13 | 8 | 81 | 61.5 | 0 | 1 | 23 | 1/6 | 47.3 | 1 | -1 | 0 | L 6-34 |
| 11/2 @ San Francisco 0 | 0 | 0 | 0.0 | 0 | 0 | 0 | 0/0 | 0.0 | 0 | 0 | 0 | |
| 11/16 vs. Denver* 29 | 20 | 220 | 69.0 | 1 | 0 | 63t | 3/14 | 102.7 | 0 | 0 | 0 | W 22-7 |
| 11/23@ San Diego*35 | 18 | 198 | 51.4 | 1 | 2 | 27 | 1/7 | 54.2 | 1 | 0 | 0 | L 24-27 |
| 11/30 vs. Oakland*22 | 13 | 183 | 59.1 | 2 | 0 | 35t | 1/7 | 116.3 | 2 | 1 | 1 | W 52-0 |
| 12/7@ Washington*22 | 16 | 213 | 72.7 | 2 | 0 | 41 | 4/15 | 133.3 | 2 | -1 | 0 | W 24-0 |
| 12/11vs. Arizona* | 20 | 229 | 51.3 | 0 | 1 | 38 | 2/18 | 58.6 | 3 | 11 | 0 | L 6-12 |
| 12/21 vs. NY Giants*32 | 24 | 290 | 75.0 | 2 | 1 | 47t | 2/9 | 110.2 | 1 | 0 | 0 | L 27-37 |
| 12/28@ Seattle*37 | 26 | 243 | 70.3 | 0 | 2 | 20 | 4/40 | 65.5 | 0 | 0 | 0 | L 6-20 |
| Totals 229 | 145 | 1,657 | 63.3 | 8 | 7 | 63t | 18/116 | 83.9 | 10 | 10 | 1 | |
| | | | | | | | | | | | | |
| 2015 MINNESOTA Att. | Comp. | Yards | Pct. | TD | INT | Lg | Sk/Yds | Rating | Rush | Yds | TD | Score |
| 11/8 vs. St. Louis 6 | 2 | 15 | 33.3 | 0 | 0 | 9 | 1/11 | 42.4 | 1 | -1 | 0 | |
| 11/22 vs. Green Bay1 | 0 | 0 | 0.0 | 0 | 0 | 0 | 0/0 | 39.6 | 0 | 0 | 0 | |
| 12/27vs. NY Giants0 | 0 | 0 | 0.0 | 0 | 0 | 0 | 0/0 | 0.0 | 3 | -4 | 0 | |
| Totals7 | 2 | 15 | 28.6 | 0 | 0 | 9 | 1/11 | 39.6 | 4 | -5 | 0 | |
| 2016 MINNESOTA Att. | | | | | | | | | | | | |
| 2010 MINNESOTA Att. | Comp. | Yards | Pct. | TD | INT | Lg | Sk/Yds | Rating | Rush | Yds | TD | Score |
| 9/11@ Tennessee*33 | Comp. 18 | Yards 236 | Pct. 54.5 | TD O | int O | Lg 33 | Sk/Yds 0/0 | Rating 77.3 | Rush 2 | Yds 8 | TD 0 | Score W 25-16 |
| | 18 | 236 | | | | - | | | | | | |
| 9/11@ Tennessee*33 | 18 IID NOT P | 236 LAY | | | | - | | | | | | |
| 9/11@ Tennessee*33 9/18vs. Green Bay | 18 NOT P NOT P | 236 LAY LAY | | | | - | | | | | | |
| 9/11@ Tennessee*33 9/18vs. Green BayD 9/25@ CarolinaD | 18 IID NOT P IID NOT P IID NOT P | 236 LAY LAY LAY | | | | - | | | | | | |
| 9/11@ Tennessee*33 9/18vs. Green Bay 9/25@ Carolina 10/3vs. NY Giants | 18 IID NOT P IID NOT P IID NOT P | 236 LAY LAY LAY | | | | - | | | | | | |
| 9/11@ Tennessee*33 9/18vs. Green Bay 9/25@ Carolina 10/3vs. NY Giants 10/9vs. Houston 10/23@ Philadelphia | 18 IID NOT P IID NOT P IID NOT P | 236 LAY LAY LAY | | | | - | | | | | | |
| 9/11@ Tennessee*33 9/18vs. Green Bay 9/25@ Carolina 10/3vs. NY Giants 10/9vs. Houston | 18 IID NOT P IID NOT P IID NOT P | 236 LAY LAY LAY | | | | - | | | | | | |
| 9/11@ Tennessee*33 9/18vs. Green Bay 9/25@ Carolina 10/3vs. NY Giants 10/9vs. Houston 10/23@ Philadelphia 10/31@ Chicago 11/6vs. Detroit | 18 IID NOT P IID NOT P IID NOT P | 236 LAY LAY LAY | | | | - | | | | | | |
| 9/11 @ Tennessee*33 9/18 vs. Green Bay D 9/25 @ Carolina D 10/3 vs. NY Giants D 10/9 vs. Houston D 10/23 @ Philadelphia 10/31 @ Chicago | 18 IID NOT P IID NOT P IID NOT P | 236 LAY LAY LAY | | | | - | | | | | | |
| 9/11@ Tennessee*33 9/18vs. Green Bay D 9/25@ Carolina D 10/3vs. NV Giants D 10/9vs. Houston D 10/23@ Philadelphia 10/31@ Chicago 11/6vs. Detroit 11/13@ Washington | 18 IID NOT P IID NOT P IID NOT P | 236 LAY LAY LAY | | | | - | | | | | | |
| 9/11@ Tennessee*33 9/18vs. Green BayD 9/25@ CarolinaD 10/3vs. NV GiantsD 10/9vs. HoustonD 10/23@ Philadelphia 10/31@ Chicago 11/16vs. Detroit 11/13@ Washington 11/20vs. Arizona | 18 IID NOT P IID NOT P IID NOT P | 236 LAY LAY LAY | | | | - | | | | | | |
| 9/11@ Tennessee*33 9/18vs. Green BayD 9/25@ CarolinaD 10/3vs. NV GiantsD 10/9vs. HoustonD 10/23@ Philadelphia 10/31@ Chicago 11/13@ Washington 11/120vs. Arizona 11/24@ Detroit 12/1vs. Dallas | 18 IID NOT P IID NOT P IID NOT P | 236 LAY LAY LAY | | | | - | | | | | | |
| 9/11@ Tennessee*33 9/18vs. Green BayD 9/25@ CarolinaD 10/3vs. NV GiantsD 10/9vs. HoustonD 10/23@ Philadelphia 10/31@ Chicago 11/16vs. Detroit 11/13@ Washington 11/120vs. Arizona 11/24@ Detroit 12/1vs. Dallas 12/11@ Jacksonville | 18 IID NOT P IID NOT P IID NOT P | 236 LAY LAY LAY | | | | - | | | | | | |
| 9/11@ Tennessee*33 9/18vs. Green Bay | 18 IID NOT P IID NOT P IID NOT P | 236 LAY LAY LAY | | | | - | | | | | | |
| 9/11@ Tennessee*33 9/18vs. Green Bay | 18 IID NOT P IID NOT P IID NOT P | 236 LAY LAY LAY | | | | - | | | | | | |
| 9/11@ Tennessee*33 9/18vs. Green Bay | 18 IID NOT P IID NOT P IID NOT P | 236 LAY LAY LAY | | | | - | | | | | | |

| HILL'S TOUCHDOWNS GAME | Plav |
|----------------------------|---|
| | |
| | |
| vs. Tampa Bay, 12/23/07 | |
| | |
| | |
| vs. St. Louis, 11/16/08 | |
| @ Dallas, 11/23/08 | |
| @ Buffalo, 11/30/08 | |
| vs. New York Jets, 12/7/08 | |
| | |
| | |
| | |
| | 5 pass to V. Davis, 20 pass to V. Davis |
| | |
| | |
| | |
| @ Green Bay, 10/3/10 | |
| | ass to C. Johnson, 3 pass to B. Pettigrew, 26 pass to N. Burleson |
| | |
| | |
| | |
| vs. New England, 11/25/10 | |
| | |
| | |
| | |
| | |
| | |
| | |
| | |
| | |
| 10(0). | |

SWEET HOME MINNESOTA

Shaun Hill, who enters his 15th NFL season, returned to Minnesota in 2015 after beginning his professional football career with the Vikings as a rookie free agent in 2002. Hill served as a backup during his first Vikings tenure (2002-05) before moving on to San Francisco, Detroit and St. Louis, where he started 34 combined games. Hill was allocated to Amsterdam of NFL Europa for the 2003 season to hone his skills and thrived when given the opportunity to start. In 2015, Hill saw action in 3 games while backing up 3rd-year QB Teddy Bridgewater, including a game-winning FG drive in OT to lift the Vikings over his former team, St. Louis. While undrafted, Hill's work ethic and ability to adjust have helped him outlast the QBs drafted in 2002.

QBs DRAFTED IN 2002





RONNIE HILLMAN #33

POSITION: RUNNING BACK HEIGHT/WEIGHT: 5-9/195 DOB: 9/14/91 HOMETOWN: LA HARBA, CA COLLEGE: SAN DIEGO STATE ACQUIRED: FA '16 NFL SEASON: 5 VIKINGS SEASON: 1

2016 GP/GS

Career GP/GS 48/14 Playoffs GP/GS 2/0

• Received AFC Offensive Player of the Week after rushing for a career-high 117 yards San Diego (1/3/16).

• Set a Broncos' postseason rookie record by carrying the ball 22 times in the AFC Divisional Playoff Game vs. Baltimore (1/12/13).

OFF THE FIELD Studied social science at San Diego State... Played on a youth football team in Los Angeles coached by rapper Snoop Dogg. **PRO** Has appeared in 48 games (14 starts), totaling 1,845 yards and 12 TDs on 453 carries (4.1 average)...Registered career highs in all rushing categories in 2015: 207 rushes for 863 yards (4.2 average) and 7 TDs, including a 72-yard career-long gain... Posted 434 yards and 3 TDs, adding 21 receptions for 139 yards, in 8 games (4 starts) in 2014...Recorded a Broncos postseason rookie-record 22 carries for 83 yards in Denver's AFC Divisional Playoff Game vs. Baltimore (1/12/13)...Selected in the 3rd round (67th overall) by Denver in the 2012 NFL Draft.

Honors Earned **AFC Offensive Player of the Week** after rushing for a career-best 117 yards San Diego (1/3/16).

2016 Was inactive vs. Houston (10/9), vs. NY Giants (10/3) and at Carolina (9/25)...Signed with Minnesota on 9/21 after being released by Denver on 9/3.

2015 Set career highs in games played (16), starts (10), carries (207), rushing yards (863), rushing average (4.2), rushing Tushing Tushing games (4) and receptions (24)...Saw action in all 3 of Denver's playoff games (2 starts), posting 32 carries for 54 yards...Named **AFC Offensive Player of the Week** after tallying his 4th 100-yard rushing output of the season – a 117-yard, 1-TD effort – vs. San Diego (1/3)...Posted 21 carries for 103 yards (4.2 avg.) at Chicago (11/22)...Scored on a pair of first half runs vs. Green Bay (11/1)...Totaled a career-high 111 yards on 20 carriers (5.6 avg.) at Cleveland (10/18)...Totaled 11 carries for 103 yards (9.4 average) with a career-long 72-yard TD – 4th longest scoring run in team history – vs. Minnesota (10/4).

2014 Rushed 106 times for 434 yards (4.1 average) with 3 TDs, adding 21 receptions for 139 yards (6.6 average) and 1 TD...Returned for Denver's final regular-season game (missed games 10-15 with a foot injury) and totaled 56 rushing yards on 15 carries (3.7 average) vs. Oakland (12/28)...Rushed for 109 yards on 20 carries (5.5 average) vs. San Diego (10/23)...Notched his first career multiple-TD game with 2 rushing scores on *Sunday Night Football* vs. San Francisco (10/19)...Became just the 4th player in team history to reach the century mark in his 1st NFL start when he rushed for a then-career-high 100 yards on 24 carries (4.2 average) at New York Jets (10/12).

2013 Totaled 55 carries for 218 yards (4.0 average)...Posted 4 catches for 42 yards at Dallas (10/6)...Averaged 7.3 yards per carry, rushing 9 times for a game-high 66 yards on *Monday Night Football* vs. Oakland (9/23).

2012 Finished 3rd on the team with 330 rushing yards and 1 TD on 85 carries...Relieved injured starter Knowshon Moreno in Denver's AFC Divisional Playoff Game vs. Baltimore (1/12) and totaled 83 yards on 22 carries (3.8 average) to mark the most attempts by a Broncos rookie in postseason history...Ran the ball a team-high 12 times for 59 yards vs. San Diego (11/18)... Scored his 1st career TD on a 5-yard run at Carolina (11/11)... Set career marks with 14 carries for 86 yards (6.1 average) and a long of 31 vs. New Orleans (10/28)...Made his NFL debut, registering two carries for seven yards and one catch for one yard vs. Houston (9/23).

COLLEGE Compiled 15 100-yard rushing games and 3 200-yard outputs, while scoring 36 rushing touchdowns...Named firstteam All-Mountain West Conference as a redshirt sophomore in 2011 after rushing for a career-high 1.711 yards and 19 TDs on 311 carries (5.5 average) and earning MWC Player of the Week honors on 3 occasions...Ranked 4th in the NCAA in rushing (131.6 ypg) and ninth in scoring (9.2 ppg) in 2011...Selected as the MWC Freshman of the Year in 2010 after totaling 262 carries for 1,532 yards (5.8 avg), with 17 TDs.

PREP Attended La Habra (CA), where he led his team to the 2008 CIF Southern Section Southwest Division title after rushing for 1,251 yards and 14 TDs on just 97 carries (12.9 average) as a senior..Accounted for 2,104 all-purpose yards and 27 total TDs to earn first-team all-county honors from the Orange County Register...Also selected as the Freeway League MVP... Earned Southeast Division Offensive Player of the Year honors following his junior season in which he amassed 1,615 yards and 20 TDs rushing.

HILLMAN'S NFL TOTALS

| | | RU | SHING | | | | | | | |
|-----------------|-----|------|-------|-----|----|----|-----|-----|----|----|
| YearGP/GS | No. | Yds. | Avg. | Lg | TD | No | Yds | Avg | Lg | TD |
| 2012 (Den) 14/0 | 85 | 330 | 3.9 | 31 | 1 | 10 | 62 | 6.2 | 29 | 0 |
| 2012 (Den)1/0 | 22 | 83 | 3.8 | 11 | 0 | 3 | 20 | 6.7 | 11 | 0 |
| 2013 (Den) 10/0 | 55 | 218 | 4 | 19 | 1 | 12 | 119 | 9.9 | 19 | 0 |
| 2014 (Den)8/4 | 106 | 434 | 4.1 | 37t | 3 | 21 | 139 | 6.6 | 16 | 1 |
| 2014 (Den)1/0 | 2 | 8 | 4 | 10 | 0 | 0 | 0 | 0 | 0 | 0 |
| 2015 (Den)10/10 | 207 | 863 | 4.2 | 72t | 7 | 24 | 111 | 4.6 | 14 | 0 |
| 2015 (Den) 3/2 | 32 | 54 | 1.7 | 9 | 0 | 1 | 7 | 7 | 7 | 0 |
| 2016 (Min)0/0 | 0 | 0 | 0.0 | 0 | 0 | 0 | 0 | 0.0 | 0 | 0 |
| Total48/14 | 453 | 1845 | 4.1 | 72t | 12 | 67 | 431 | 6.4 | 29 | 1 |
| Playoffs | 56 | 145 | 2.6 | 11 | 0 | 4 | 27 | 6.8 | 11 | 0 |

SINGLE-GAME CAREER HIGHS

| Rushing Attempts | 24 at New York Jets, 10/12/14 |
|------------------|---|
| Rushing Yards | . 117 vs. San Diego, 1/3/16 |
| Rushing TDs | 2 vs. San Francisco, 10/19/14; vs. Green Bay, 11/1/15 |
| Long Rush | 72t vs. Minnesota, 10/4/15 |
| Receptions | 7 at New England, 11/2/14; vs. Oakland, 12/13/15 |
| Receiving Yards | 47 at New England, 11/2/14 |
| Receiving TDs | 1 at New England, 11/2/14 |
| Long Reception | 29 vs. Oakland, 9/30/12 |

HILLMAN'S TOUCHDOWNS

| Incertain 5 Toochbowing | |
|-----------------------------|-------------------------------|
| GAME | PLAY |
| at Carolina, 11/11/12 | 5 run |
| vs. Oakland, 9/23/13 | 1 run |
| vs. San Francisco, 10/19/14 | |
| at New England, 11/2/14 | 1 run, 15 pass |
| at Detroit, 9/27/15 | 1 run |
| vs. Minnesota, 10/4/15 | |
| vs. Green Bay, 11/1/15 | 1 run, 15 run |
| vs. Kansas City, 11/15/15 | 1 run |
| vs. New England, 11/29/15 | 19 run |
| vs. San Diego, 1/3/16 | 23 run |
| Total | 13 (12 run, 1 pass) |
| | GAME at Carolina, 11/11/12 |

HILLMAN'S 100-YARD GAMES

| RUSHES-YDS-TDs |
|----------------|
| 24-100-0 |
| 20-109-0 |
| 11-103-1 |
| |
| 21-102-0 |
| 15-117-1 |
| |



DANIELLE HUNTER #99

POSITION: DEFENSIVE END HEIGHT/WEIGHT: 6-5/252 DOB: 10-29-94 HOMETOWN: KATY, TX COLLEGE: LSU ACQUIRED: D3 (#88) '15 NFL SEASON: 2 VIKINGS SEASON: 2

| 2016 GP/GS | Career GP/GS | Playoffs GP/GS | |
|------------|--------------|----------------|--|
| 5/0 | 19/1 | 1/0 | |

- Earned spot on PFWA All-Rookie team in 2015.
- Ranked 2nd in the NFL among 2015 rookies with 6.0 sacks.
- Born in Jamaica, moved to the United States at age 8.

OFF THE FIELD Name is pronounced Duh-neal...Parents are of Jamaican descent; the family moved to the United States when Danielle was 8 years old...Majored in sports administration at LSU...Enjoys flying his Inspire 1 drone...During 2016 NFL Draft, he announced the Vikings 4th-round pick, Willie Beavers from Western Michigan, during a community event at Mall of America...Enjoys motor sports and is a Mopar enthusiast.

HONORS Named to 2015 PFWA All-Rookie team.

PRO Scored his 1st-career TD on a 24-yard fumble recovery at Tennessee (9/11/16), pairing with LB Eric Kendricks (77-yard INT-TD) to mark the 6th time in team history TDs were scored by INT and fumble returns in a single game...Gained playing time late in his rookie campaign, posting 3.5 sacks in the final 4 regular season games...Selected to Pro Football Writers of America **All-Rookie** team in 2015...Was the youngest player in the NFL in 2015, born 10/29/94, celebrating his 21st birthday 3 days before notching his 1st career full sack at Chicago (11/1) against Jay Cutler...The 3rd of 3 defensive players drafted by the Vikings with their opening 3 picks in 2015...The last LSU player drafted by the Vikings was DT Henry Thomas in 3rd round (#72) of 1987 draft, the beginning of a standout career... Played 5 seasons of football, 2 as a prep and 3 in college, before being selected in the NFL...Drafted in 3rd round (#88) in 2015.

2016 Recorded 3 tackles (1 solo), 1 sack, 1 TFL, 1 PD and a career-high-tying 7 QBHs vs. Houston (10/5)...Tallied 2 solo stops vs. NY Giants (10/3)...Posted 5 tackles (1 solo), 1.0 TFL, 1.0 sack and 4 QBHs at Carolina (9/25)...Dropped QB Carn Newton in the Panthers end zone for the Vikings' 1st safety since 12/4/2011 (Jared Allen vs. Denver) and the 1st on the road since (0/5/03 (at Atlanta)...Became the 2nd player in team history (Jared Allen, 2009) to produce a safety (Week 3) and return a fumble for a TD (Week 1) in the same season...Recorded 4 tackles (3 solo), including 1 TFL and 1 sack, 2 QBHs and 1 FF vs. Green Bay (9/18)...Scored his 1st-career TD on a 24-yard fumble recovery at Tennessee (9/11)...Paired with LB Eric Kendricks (77-yard INT-TD) to mark the 6th time in team history TDs were scored by INT and fumble returns in a single game...Also recorded 4 tackles (3 solo), 1 sack, 1 TFL and 5 QBHs against the Titans.

2015 Continued to develop throughout his rookie season, playing his best in the final month of the season...Earned spot on PFWA All-Rookie team...Was 1 of 7 Vikings rookies to start during the season...Ranked 2nd in the NFL for sacks by a rookie with 6.0, trailing only Washington LB Preston Smith...Started 1st career game vs. Kansas City (10/18) and notched 1st shared sack of his career, teaming with Sharrif Floyd to sack Alex Smith...Had season-best 6 tackles and 1.5 sacks vs. Chicago (12/20)...Had 3-game streak late in the regular season when he had a sack in each contest- at Arizona (12/10), vs. Chicago (12/20) and vs. NY Giants (12/27)...Played in 1st career playoff game vs. Seattle (1/10/16), notching 4 tackles in Wild Card Playoff game...Was inactive for a pair of games- vs. Detroit (9/20) and vs. San Diego (9/27).

COLLEGE Full-time starter for the Tigers as a sophomore and junior...Played in 38 games with 23 starts, capping his career with 23 consecutive starts...Had 4.5 sacks and 21.0 tackles for loss in his career along with 142 tackles...Started all 13 games as a junior...Scored Ione career TD vs. Mississippi State when he picked up a QB Dak Prescott fumble and rumbled 25 yards for the score on the 1st play of the 2nd half...Led LSU with 13.0 tackles for loss and ranked 10th in the SEC...Keved Tigers defense that led the SEC with 316.8 yards allowed, 164.2 passing yards allowed and ranked #2 in the conference in points allowed at 17.5 points per game...Notched career-best 12 tackles against Auburn...Helped in upset win over #3 Ole Miss with 9 tackles and 2 tackles for loss in the 10-7 victory... Capped college career with 9 tackles against Notre Dame in Music City Bowl...Started 10 of the 13 games he played as a sophomore...Earned 1st start in 4th game of sophomore season against Auburn and never let go of the job...In 1st career start, had 8 tackles against eventual National Champion runner-up Auburn...Had 4 tackles and a sack in Outback Bowl win over lowa...Saw action in 12 games as a freshman...Played primarily on special teams as a freshman.

PREP Ranked as a 4-star recruit at Morton Ranch High in Katy, TX...Helped school earn 1st Class 5A state playoff appearance... Played DE and TE.

HUNTER'S NFL TOTALS

| | Tackles | | | | | | | | | Special |
|----------------|---------|-------|-------|-------|------|-----|------|-----|-------|---------|
| YearGP/GS | Solo | Asst. | Total | Sacks | INTs | PBU | TFL | QBH | FF/FR | Teams |
| 2015 (Min)14/1 | 24 | 10 | 34 | 6.0 | 0 | 1 | 10.0 | 25 | 1/0 | 5 |
| Playoffs 1/0 | 2 | 2 | 4 | 0.0 | 0 | 0 | 0.0 | 8 | 0/0 | 0 |
| 2016 (Min)5/0 | 10 | 8 | 18 | 4.0 | 0 | 1 | 4.0 | 18 | 1/1 | 1 |
| Total19/1 | 34 | 18 | 52 | 10.0 | 0 | 2 | 14.0 | 43 | 2/1 | 6 |
| Playoffs1/0 | 2 | 2 | 4 | 0.0 | 0 | 0 | 0.0 | 8 | 0/0 | 0 |

SINGLE-GAME CAREER HIGHS

| Tackles 6 vs. Chicago, 12/20/15 |
|---|
| Solo Tackles5 vs. Chicago, 12/20/15 |
| Sacks 1.5 vs. Chicago, 12/20/15 |
| Tackles For Loss |
| Forced Fumble1 |
| Fumble Recovery 1 at Tennessee, 9/11/16 |
| QB Hurries77vs. NY Giants, 12/27/15; vs. Houston, 10/9/16 |

| HUNTER'S SACKS | |
|--------------------------------------|------|
| GAME QB | SACK |
| vs. Kansas City, 10/18/15 Alex Smith | 0.5 |
| @ Chicago, 11/1/15 Jay Cutler | 1.0 |
| @ Oakland, 11/15/15 Derek Carr | 1.0 |
| @ Arizona, 12/10/15 Carson Palmer | 1.0 |
| vs. Chicago, 12/20/15 Jay Cutler | 1.5 |
| vs. NY Giants, 12/27/15 Eli Manning | 1.0 |
| at Tennessee, 9/11/16 Marcus Mariota | 1.0 |
| vs. Green Bay, 9/18/16 Aaron Rodgers | 1.0 |
| at Carolina, 9/25/16 Cam Newton | |
| vs. Houston, 10/9/16 Brock Osweiler | 1.0 |
| Total | 10.0 |





CHARLES JOHNSON #12

POSITION: WIDE RECEIVER HEIGHT/WEIGHT: 6-2/217 DOB: 2-27-89 HOMETOWN: ERLANGER. KY COLLEGE: GRAND VALLEY STATE ACQUIRED: PS (CLE) '14 NFL SEASON: 4 VIKINGS SEASON: 3

| 2016 GP/GS | Career GP/GS | Playoffs GP/GS |
|------------|------------------------------|----------------|
| 5/2 | 27/12 (PS-GB,CLE; 27/12-MIN) | 0/0 |

• Played part of 2013 season under Offensive Coordinator Norv Turner and Quarterbacks Coach Scott Turner in Cleveland.

• Emerged late in the season for the Vikings in 2014, leading primary receivers with 15.3 yards per catch.

• Had 1st career 100-yard game in the OT victory vs. NY Jets (12/7/14).

OFF THE FIELD Earned degree in biology in December 2012... Active with youth outreach programs...Aspires to a coaching career after his playing days are over...Brother played WR at Kentucky...Enjoys traveling in his free time and is trying to learn guitar...Helped Vikings honor the small Minnesota town of Caledonia and their CHS Warriors as the top football town in the state after another state title in 2015...Visited fans during the 2015 Minnesota State Fair.

PRO Led the Vikings WRs with a 15.3 yard-per-catch average during the 2014 season...Caught his 1st career TD pass on a 22-yard pass from rookie QB Teddy Bridgewater against the team that drafted him - vs. Green Bay (11/23/14)...Originally drafted by the Green Bay Packers in the 7th round (#216 overall) in the 2013 NFL Draft...Went through training camp and the preseason with the Packers before being signed to their practice squad on 9/2/13...Signet to Cleveland Browns active roster 10/12/13...Placed on Cleveland's reserve/ non-football injury list on 10/16/13...Spent the 2014 preseason with Cleveland before being signed to the Vikings active roster on 9/20/14.

2016 Posted a 2-yard reception and 16-yard kickoff return vs. Houston (10/9)...Totaled 70 yards on 2 receptions (35.0 average), including a 40-yard grab that set up a Jerick McKinnon 4-yard TD rush on the next play, vs. NY Giants (10/3)...Gained 15 yards on 2 catches vs. Green Bay (9/18)...Secured 1 reception for 5 yards at Tennessee (9/11).

2015 Saw action in 11 games with 4 starts...Had a long of 35 on key drive at Chicago (11/1)...Started season opener at San Francisco (9/14)...Had season-high 3 catches vs. Detroit (9/20) in Vikings 1st win of the season...Had 3-game stretch with a catch of 20+ yards at Detroit (10/25), at Chicago (11/1) and vs. St. Louis (11/8) with a 21-yarder, 35-yarder and 25-yarder, respectively...Was inactive for final 3 games of the season and Wild Card Playoff game vs. Seattle (1/10/16).

2014 Had breakout 1st season on the field after spending the entire 2013 season on practice squads (Green Bay and Cleveland) and reserve/non-football injury list (Cleveland)... Signed by the Vikings to the 53-man roster off Cleveland's practice squad on 9/20 and was inactive on game day for opening 2 contests...Appeared in 1st career NFL game against the team that drafted him at Green Bay (10/2)...Started 6 games, appearing in 11 during 1st season seeing the field...Caught 1st career TD in 1st start vs. Green Bay (11/23)...Had lone career 100-yard game in Vikings OT victory vs. NY Jets (12/7), ending day with 103 yards on 4 catches with a career-long 56-yard TD from Bridgewater.

2013 Drafted in the 7th round of the 2013 NFL Draft by the Green Bay Packers...Spent the preseason with the Packers before being signed to the practice squdad on 9/2/13...Signed to Cleveland's 53-man roster on 10/12/13 4 days before being placed on reserve/non-football injury.

COLLEGE Earned 2nd-Team All-American honors in his 2nd and final season at Grand Valley State (MI)...Caught 128 passes for 2,229 yards and 31 TDs during time at Grand Valley State... Spent 2007 season at Eastern Kentucky...Spent a season playing at Antelope Valley College (2008) before sitting out of football in 2009.

PREP Attended Lloyd Memorial High in Elsmere, KY... Standout in 3 sports- football, basketball and track...Earned All-State honors in football...Placed 3rd and 4th, respectively, at state track meet as a senior in the 200m and 100m sprints.



JOHNSON'S NFL TOTALS

| | | REC | EIVING | | |
|-----------------|-----|------|--------|-----|----|
| YearGP/GS | No. | Yds. | Avg. | Lg | TD |
| 2014 (Min) 11/6 | 31 | 475 | 15.3 | 56t | 2 |
| 2015 (Min) 11/4 | 9 | 127 | 14.1 | 35 | 0 |
| 2016 (Min)5/2 | 6 | 92 | 15.3 | 40 | 0 |
| Total | 46 | 694 | 15.1 | 56t | 2 |

SINGLE-GAME CAREER HIGHS

| Receptions 6 vs. Chicago, 11/16/14 | |
|---|------|
| Receiving Yards 103 vs. NY Jets, 12/7/14 | vs. |
| Long Reception 56t vs. NY Jets, 12/7/14 | |
| Touchdown 1 vs. Green Bay, 11/23/14; vs. NY Jets, 12, | 7/14 |

JOHNSON'S TOUCHDOWNS

| Game | Play |
|--|--------|
| vs. Green Bay, 11/23/14 22 pass from Bridgev | vater |
| vs. NY lets, 12/7/1456 pass from Bridger | vater |
| Total | iving) |
| | 5. |

JOHNSON'S 100 YARD GAME

| Game | Yds/Rec/TD |
|----------------------|------------|
| vs. NY Jets, 12/7/14 | 103/4/1 |

| JOHNSON'S CAREER GAME-BY-GAME (*-starts) | | | | | | |
|--|--------------------|----------|------|------|----|--|
| 2014 | MINNESOTA No. | Yards | Avg. | Long | TD | |
| 9/7 | @ St. Louis NO | T WITH ' | TEAM | | | |
| 9/14 | vs. New England NO | T WITH ' | TEAM | | | |
| 9/21 | @ New Orleans IN/ | ACTIVE | | | | |
| 9/28 | vs. Atlanta IN/ | ACTIVE | | | | |
| 10/2 | @ Green Bay1 | 7 | 7.0 | 7 | 0 | |
| 10/12 | vs. Detroit2 | 22 | 11.0 | 15 | 0 | |
| 10/19 | @ Buffalo IN/ | ACTIVE | | | | |
| 10/26 | @ Tampa Bay 2 | 18 | 9.0 | 12 | 0 | |
| 11/2 | vs. Washington1 | 13 | 13.0 | 13 | 0 | |
| 11/16 | @ Chicago6 | 87 | 14.5 | 24 | 0 | |
| 11/23 | vs. Green Bay* 3 | 52 | 17.3 | 22 | 1 | |
| 11/30 | vs. Carolina*2 | 41 | 20.5 | 24 | 0 | |
| 12/7 | vs. NY Jets*4 | 103 | 25.8 | 56t | 1 | |
| 12/14 | @ Detroit*5 | 72 | 14.4 | 40 | 0 | |
| 12/21 | @ Miami*3 | 38 | 12.7 | 25 | 0 | |
| 12/28 | vs. Chicago* 2 | 22 | 11.0 | 18 | 0 | |
| Totals | GP/GS: 11/631 | 475 | 15.3 | 56t | 2 | |

U.S. BANK STADIUM SIGNATURE ITEMS

Minnesota's largest public works project kept most of the work confined within the state's border. During the duration of the 31-month construction period, more than 300 Minnesota businesses contributed to U.S. Bank Stadium construction with approximately 90% of the construction dollars, or more than \$700 million going back to Minnesotans. Mortenson Construction, based out of Golden Valley, Minn., built the stadium that broke ground on December 3, 2013.



| 2015 | MINNESOTA No. | Yards | Avg. | Long | TD |
|---------|--------------------|---------|------|------|----|
| 9/14 | @ San Francisco* 2 | 27 | 13.5 | 18 | 0 |
| 9/20 | vs. Detroit*3 | 20 | 3.3 | 4 | 0 |
| 9/27 | vs. San Diego*1 | 9 | 9.0 | 9 | 0 |
| 10/4 | @ Denver I | NACTIVE | | | |
| 10/18 | vs. Kansas City I | NACTIVE | | | |
| 10/25 | @ Detroit1 | 21 | 21.0 | 21 | 0 |
| 11/1 | @ Chicago1 | 35 | 35.0 | 35 | 0 |
| 11/8 | vs. St. Louis1 | 25 | 25.0 | 25 | 0 |
| 11/15 | @ Oakland0 | 0 | 0.0 | 0 | 0 |
| 11/22 | vs. Green Bay0 | 0 | 0.0 | 0 | 0 |
| 11/29 | @ Atlanta0 | 0 | 0.0 | 0 | 0 |
| 12/6 | vs. Seattle*0 | 0 | 0.0 | 0 | 0 |
| 12/10 | @ Arizona0 | 0 | 0.0 | 0 | 0 |
| 12/20 | vs. Chicago I | NACTIVE | | | |
| 12/27 | vs. NY Giants I | NACTIVE | | | |
| 1/3/16 | @ Green Bay I | NACTIVE | | | |
| Totals | GP/GS: 11/49 | 127 | 14.1 | 35 | 0 |
| PLAYOF | FS | | | | |
| 1/10/16 | vs. Seattle I | NACTIVE | | | |
| 2016 | MINNESOTA No. | Yards | Avg. | Long | TD |

| 2016 MINNESO | TA No. | Yards | Avg. | Long | TD |
|------------------|---------|-------|------|------|----|
| 9/11@ Tenne | ssee*1 | 5 | 5.0 | 5 | 0 |
| 9/18 vs. Greer | ı Bay*2 | 15 | 7.5 | 10 | 0 |
| 9/25@ Carolir | 1a0 | 0 | 0.0 | 0 | 0 |
| 10/3vs. NY G | ants2 | 70 | 35.0 | 40 | 0 |
| 10/9 vs. Hous | ton1 | 2 | 2.0 | 2 | 0 |
| 10/23@ Philad | elphia | | | | |
| 10/31@ Chicag | 0 | | | | |
| 11/6 vs. Detro | it | | | | |
| 11/13@ Washi | ngton | | | | |
| 11/20vs. Arizo | na | | | | |
| 11/24 @ Detroi | t | | | | |
| 12/1 vs. Dalla | s | | | | |
| 12/11@ Jackso | nville | | | | |
| 12/18 vs. India | napolis | | | | |
| 12/24@ Green | Bay | | | | |
| 1/1/17vs. Chica | go | | | | |
| Totals GP/GS: 5/ | 26 | 92 | 15.3 | 40 | 0 |
| | | | | | |



TOBY IOHNSON #69

POSITION: DEFENSIVE TACKLE HEIGHT/WEIGHT: 6-4/325 DOB: 9-1-91 HOMETOWN: COLLEGE PARK, GA COLLEGE: GEORGIA ACOUIRED: PS '15 NFL SEASON: 1 VIKINGS SEASON: 1

2016 GP/GS Career GP/GS DC n/n

Playoffs GP/GS

n/n

· Spent 1st week as a Viking on the practice squad for the playoff game vs. Seattle.

 Teammates at Hutchinson Community College with Vikings WR Cordarrelle Patterson.

OFF THE FIELD Majored in sociology at Georgia and is 1 class away from his degree...Hopes to pursue a career in criminal justice following football...Born in Moorhead, MS and moved to College Park, GA as a youngster...Played drums in his church.

PRO Joined Vikings for playoff week on practice squad, signing with club on 1/6/16...Spent time on practice squad with 3 teams during his rookie season: Jacksonville, Chicago and Minnesota...Originally signed with Tennessee as a rookie free agent, spending training camp and preseason with the Titans.

2016 Joined the Vikings practice squad on 9/4.

2015 Finished season on Vikings practice squad during playoff week vs. Seattle, joining club on 1/6/16...Vikings were the 3rd team he was part of practice squad with during his rookie campaign...Spent 1 week with Chicago practice squad during Week 16 of NFL season, signing on 12/15 and released on 12/22...Signed to Jacksonville practice squad for opening week of season, added to Jaguars roster on 9/7 and released on 9/15... Originally signed by Tennessee as a rookie free agent following the 2015 Draft, going through preseason and training camp with Titans before his release on 9/1.

COLLEGE Saw action in 23 career games in his 2 seasons at UGA...Played for 2 seasons at Georgia after transferring from Hutchinson CC...Made 34 tackles and 5 TFLs at Georgia...Piled up 87 tackles, 17 TFLs, 5.0 sacks, 9 PBUs, 1 FF, 1 FR and blocked 2 kicks during his junior college career at Hutchinson.

PREP Attended Banneker High in suburban Atlanta...Earned All-State honors as a TE and All-Region recognition as a DE ... Standout in basketball and football.



TOM IOHNSON #92

POSITION: DEFENSIVE TACKLE HEIGHT/WEIGHT: 6-3/288 DOB: 8-30-84 HOMETOWN: MOSS POINT, MS

4/0-NO)

COLLEGE: SOUTHERN MISSISSIPPI ACQUIRED: FA '14 NFL SEASON: 6 VIKINGS SEASON: 3

2016 GP/GS Career GP/GS Playoffs GP/GS 5/0 77/10 (40/0-NO: 37/10-MIN) 5/0 (1/0-MIN:

 Played in NFL Europa, Arena Football League and Canadian Football League before landing a roster spot in 2011 with New Orleans. 5 seasons after his rookie season in 2006.

 Started career-high 8 games in 2015 for the Vikings, with all 10 career starts coming as a Viking in the past 2 seasons.

· Ranked 5th among NFC DTs with 6.5 sacks on the 2014 season, his career high in sacks for his career.

OFF THE FIELD Majored in coaching and sport administration...Aspires to a career in real estate when his football playing days are over...Has started a non-profit in his hometown of Moss Point, MS that promotes youth education...Has a daughter, Autumn Celeste Johnson...Father works as an electrician in the local shipyards in Mississippi.

PRO Ranked 8th in the NFL among interior linemen since 2014 with 14.0 sacks, the highest total by an undrafted DT in that span...Played in 5th career playoff game when Vikings hosted Seattle in Wild Card matchup (1/10/16)...Has found a home on the Vikings line, notching best 2 seasons (2014-15) of his career in Minnesota...Re-signed with the Vikings during the 2015 offseason...Signed with the Vikings as a free agent in 2014 and had a career year, recording 6.5 sacks after entering the season with 5.0 sacks in 40 previous career games...Career took a winding path before finally earning a roster spot with New Orleans, playing in NFL Europa, the Arena Football League and Canadian Football League from 2007-10...Notched his 1st NFL sack against the Vikings in 2011...Originally entered NFL as a rookie free agent with Indianapolis in 2006, the same year Chad Greenway was a 1st-round pick by the Vikings, but did not see action in an NFL regular season game until 2011.

2016 Tallied 2 solo tackles, 1 sack, 1 TFL and a career-hightying 10 QBHs vs. Houston (10/9)...Recorded 2 tackles, 1 TFL and 1 QBH vs. NY Giants (10/3)...Posted 3 tackles (all solo) and his 1st career INT, becoming the 11th Vikings DT to notch a pick and the 1st since Kevin Williams (9/15/13 at Chi.), at Carolina (9/25)...Compiled 5 tackles (2 solo), including 2 TFL and 1 sack, and 7 QBHs vs. Green Bay (9/18)...Registered 3 QBHs at Tennessee (9/11).

2015 Started career-high 8 games and played in all 16 along with Wild Card Playoff game...Helped Vikings claim NFC North title, winning the crown in the regular season finale at Green Bay (1/3/16), snapping the Packers' 4-year streak...Notched 5.5 sacks on the season, trailing only his career-high 6.5 set in his 2014 Vikings debut...Started 8 games at DT when Sharrif Floyd would shift to NT in place of injured Linval Joseph...Posted 1st career multi-sack game vs. NY Giants (12/27) when he caught Eli Manning twice...Had career-high 7 tackles vs. St. Louis (11/8), helping hold rookie phenom Todd Gurley in check during Vikings OT victory.

2014 Had a breakout season as a reserve with the Vikings after signing as a free agent with the club during the 2014 offseason...Had streak of 4 straight weeks with at least 0.5 sack in a game- vs. Detroit (10/12), at Buffalo (10/19), at Tampa Bay (10/26) and vs. Washington (11/2)...Ranked 5th in NFC for sacks by a DT with 6.5...Started 1st career game against his old teammates at New Orleans (9/21) and later started at Detroit (12/14)...Recorded 6.5 sacks in 16 appearances after entering the season with 5.0 sacks in 40 career games in his 1st 3 seasons...Played a key role in the Vikings defensive transformation, the most improved defense in the NFL in 2014...Started the season with a strip-sack and 2 tackles in opener at St. Louis (9/7)...Notched career-high 5 tackles vs. Carolina (11/30).

2013 Played in 12 games as Saints went 11-5 and earned Wild Card berth in the playoffs...Saw action in Wild Card Playoff win at Philadelphia (1/4/14) and Divisional Game loss to eventual Super Bowl champions Seattle (1/11/14)... Had season-high 4 tackles at Seattle (12/4)...Had a pair of games with a sack- at New England (10/13) and vs. Dallas (11/10).

2012 Had career-high 33 tackles during the season and 2.0 sacks...Had season-high 4 tackles vs. Carolina (12/30)... Notched sacks at Oakland (11/18) and at Dallas (12/23).

2011 Made debut on an NFL regular-season roster for Saints club that went 13-3 and advanced to the NFC Divisional Playoffs...Played in both New Orleans playoff games, a win over Detroit in Wild Card round and loss at San Francisco in Divisional Round...Posted 1st career sack when he caught Christian Ponder at Minnesota (12/18).

2010 Played for Calgary in CFL...Helped Stampeders go 13-5 in regular season before losing in West Final to Saskatchewan... Had 4.0 sacks and 39 tackles.

2009 Saw action in 6 games for Calgary in his CFL debut season, starting all 6 games...Notched 3.0 sacks and 13 tackles... Club advanced to West Final before losing to Saskatchewan.

2008 Played in the Arena Football League with Philadelphia Soul and Grand Rapids Rampage.

2007 Allocated by Colts to NFL Europa's Cologne Centurions... Notched 2.5 sacks...Returned to the United States to go to training camp with Colts...Released on 8/28 in roster cutdown.

2006 Joined Colts as a rookie free agent on 5/9 and waived following preseason on 9/3...Was out of football for rest of 2006 693600

COLLEGE Played final 2 seasons with 12 starts at Southern

Miss after transferring from Gulf Coast CC...Named 2nd-Team All-Conference USA as a senior at Southern Miss...Helped Golden Eagles to consecutive 7-5 seasons in 2004 and 2005, capping each season with victory in New Orleans Bowl, over North Texas and Arkansas State respectively...In 1st career game with Southern Miss, helped upset Nebraska in Lincoln 21-17 in 2004 season opener...Notched 54 tackles as a senior... Earned 2nd-Team NICAA All-America honors in 2003 at Gulf Coast CC and was team's Defensive Line MVP both seasons

PREP Helped Moss Point (MS) High to Class 5A state title in 2000...Played football as a junior and senior, earning All-State and All-Coast honors as a senior...Invited to play in Mississippi state all-star game...Did not play football until junior year.

JOHNSON'S NFL TOTALS

| | Idukies | | | | | | | | |
|----------------|---------|-------|-------|-------|------|-----|------|-----|-------|
| YearGP/GS | Solo | Asst. | Total | Sacks | INTs | PBU | TFL | QBH | FF/FR |
| 2011 (NO)13/0 | 11 | 14 | 25 | 1.0 | 0 | 1 | | | 1/0 |
| Playoffs2/0 | 0 | 1 | 1 | 0.0 | 0 | 0 | | | 0/0 |
| 2012 (NO)15/0 | 21 | 12 | 33 | 2.0 | 0 | 0 | | | 0/0 |
| 2013 (NO) 12/0 | 6 | 9 | 15 | 2.0 | 0 | 0 | | | 0/0 |
| Playoffs2/0 | 0 | 1 | 1 | 0.0 | 0 | 0 | | | 0/0 |
| 2014 (Min)16/2 | 21 | 11 | 32 | 6.5 | 0 | 0 | 8.0 | 30 | 1/0 |
| 2015 (Min)16/8 | 26 | 21 | 47 | 5.5 | 0 | 0 | 10.0 | 50 | 0/0 |
| Playoffs 1/0 | 1 | 1 | 2 | 0.0 | 0 | 0 | 0.0 | 1 | 0/0 |
| 2016 (Min)5/0 | 9 | 3 | 12 | 2.0 | 1 | 1 | 4.0 | 31 | 0/0 |
| Totals77/10 | 94 | 70 | 164 | 19.0 | 1 | 2 | | | 2/0 |
| Playoffs5/0 | 1 | 3 | 4 | 0.0 | 0 | 0 | | 4 | 0/0 |

SINGLE-GAME CAREER HIGHS

| Tackles7 |
|---|
| Solo Tackles4 vs. NY Giants, 12/27/15 |
| Sacks2.0 vs. NY Giants, 12/27/15 |
| Interception1at Carolina, 9/25/16 |
| Pass Break Up1 |
| Tackles For Loss2.0 2x, last vs. Green Bay, 9/18/16 |
| QB Hurries10 at Carolina, 9/25/16; vs. Houston, 10/9/16 |
| Forced Fumble1 |

Tarkles

SUPERIOR INTERIOR

Vikings DT Tom Johnson has enjoyed the top 3 seasons of his career since joining the Vikings and helped the club rebuild the defense in the sound, disciplined image Head Coach Mike Zimmer wants. The 2016 Vikings have allowed the fewest points per game (12.6) and 2nd-fewest yards per game (287.6) in the NFL. Johnson is tied for 8th among DTs with 14.0 sacks since 2014.

| 2014-16 NFL SACKS BY DTs | |
|----------------------------|-------|
| PLAYER, TEAM | SACKS |
| Aaron Donald, Los Angeles | 23.0 |
| Gerald McCoy, Tampa Bay | |
| Fletcher Cox, Philadelphia | |
| Ndamukong Suh, Miami | 17.0 |
| Geno Atkins, Cincinnati | |
| Kawann Short, Carolina | |
| Jurrell Casey, Tennessee | 15.0 |
| Tom Johnson, Minnesota | 14.0 |
| | |

| JOHNSON'S SACKS | |
|--------------------------|-------------------------|
| GAME | QB SACK |
| @ Minnesota, 12/18/11 | . Christian Ponder 1.0 |
| @ Oakland, 11/189/12 | . Carson Palmer 1.0 |
| @ Dallas, 12/23/12 | . Tony Romo 1.0 |
| @ New England, 10/13/13 | . Tom Brady 1.0 |
| vs. Dallas, 11/10/13 | . Tony Romo 1.0 |
| @ St. Louis, 9/7/14 | . Shaun Hill 1.0 |
| vs. New England, 9/14/14 | . Tom Brady 1.0 |
| vs. Detroit, 10/12/14 | . Matthew Stafford 1.0 |
| @ Buffalo, 10/19/14 | . Kyle Orton 1.0 |
| @ Tampa Bay, 10/26/14 | . Mike Glennon 1.0 |
| vs. Washington, 11/2/14 | . Robert Griffin III0.5 |
| @ Miami, 12/21/14 | . Ryan Tannehill 1.0 |
| vs. San Diego, 9/27/15 | . Philip Rivers 1.0 |
| @ Detroit, 10/25/15 | . Matthew Stafford 1.0 |
| vs. Chicago, 12/20/15 | . Jay Cutler 1.0 |
| vs. NY Giants, 12/27/15 | . Eli Manning2.0 |
| @ Green Bay, 1/3/16 | . Aaron Rodgers0.5 |
| vs. Green Bay, 9/18/16 | . Aaron Rodgers 1.0 |
| vs. Houston, 10/9/16 | . Brock Osweiler 1.0 |
| Total | |





LINVAL JOSEPH #98

POSITION: DEFENSIVE TACKLE HEIGHT/WEIGHT: 6-4/329 DOB: 10-10-88 HOMETOWN: GAINESVILLE, FL COLLEGE: EAST CAROLINA ACQUIRED: FA '14 NFL SEASON: 7 VIKINGS SEASON: 3

2016 GP/GS Career GP/GS 5/5 86/79 (53/46-NYG; 33/33-MIN) Playoffs GP/GS 5/5 (1/1-MIN, 4/4-NYG)

• Veteran DT earned Super Bowl XLVI title as a starter with NY Giants in win over New England to cap the 2011 season.

• Named NFC Defensive Player of the Week for game vs. St. Louis (11/8/15).

• Was born in the Virgin Islands and moved with his family to Florida when he was 10 years old.

OFF THE FIELD Born in the Virgin Islands and moved to the U.S. at age 10, settling with his family in Florida...Has a daughter, Elani...Active with Open Door Ministry in his home town of Gainesville, FL...Visited his home islands with Vikings defensive lineman Sharrif Floyd...Floyd and Joseph have become friends as Joseph grew up in Gainesville, where Floyd attended UF...Majored in communications at ECU...Has a Maltese-Yorkie cross named Lucky...Was a state-champion weightlifter as a junior in high school...Had his #76 retired at Santa Fe HS during the 2015 offseason.

PRO Named NFC Defensive Player of the Week vs. St. Louis (11/8/15), only the 3rd time in Vikings history a DT has been presented the award and the 1st time in his career earning the honor...Signed with the Vikings as an unrestricted free agent in 2014...Starter on Giants run to Super Bowl XLVI title after the 2011 season when the team went from a 9-7 regular season to the Super Bowl win, including road wins in the NFC Divisional Round (at Green Bay) and NFC Championship Game (at San Francisco)...Durable player with 62 starts in 69 career games and has missed only 1 game from 2011-14...Originally selected in 2nd round (#46) by Giants in 2010.

HONORS Selected as 2015 Vikings Defensive MVP...Named NFC Defensive Player of the Week vs. St. Louis (11/8/15).

2016 Registered 6 tackles (4 solo) and 4 QBHs vs. Houston (10/9)...Tallied 3 tackles (2 solo) and 1 QBH vs. NV Giants (10/3)...Posted 7 tackles (2 solo), 10 TFL, 10 sack and 3 QBHs at Carolina (9/25)...Recorded 8 tackles (5 solo), including 1 sack and a career-high-tying 3 TFL, and 5 QBHs vs. Green Bay (9/18)...Totaled 8 tackles (6 solo), 1 TFL, 1 sack, 2 QBHs and 1 FR (recovered by 5 Andrew Sendejo) at Tennessee (9/11).

2015 Had strong season hampered by injuries, but helped lead Vikings stifling defense that keyed run to NFC North title... Played big role in Vikings ranking #5 in the NFL in scoring defense, allowing 18.9 points per game and ranking #13 in total defense...Named NFC Defensive Player of the Week for performance vs. St. Louis (11/8), the 1st time in his career being selected for the honor...Had a pair of 9-tackle games at Oakland (11/15) and vs. Green Bay (11/22)...Missed 4 games during the regular season but returned to start Wild Card Playoff game vs. Seattle (1/10/16), his 5th career playoff start.

2014 1 of 3 new starters along the Vikings defensive line in 2014...Started all 16 games after signing with the club as an unrestricted free agent during the offseason...Finished 2nd along the defensive line with 73 tackles, trailing only Everson Griffen (75)... Made his Vikings debut, which included 6 tackles, 1 TFL, 1.0 sack and 4 QB hurries, in the season opening win at St. Louis (9/7)... Helped the Vikings defense become the NFL's most improved in 2014, allowing 7.1 less offensive points per game than in 2013...1 of 8 new defensive starters for the Vikings in 2014.

2013 Started 15 games...Part of NVG defense that ranked #12 in the NFL in total defense...Posted career-high 10 tackles at Carolina (9/22)...Notched 7 tackles and a sack against eventual Super Bowl champion vs. Seattle (12/15)...Missed 1 game with injury, inactive vs. Philadelphia (10/6)...Notched sack in a game at Philadelphia (10/27) when he caught Matt Barkley...Shared sack on Cowboys' Tony Romo at Dallas (9/8).

2012 Started all 16 games for 1st time in career...Ranked 5th on team with 72 tackles...Notched career-high 4.0 sacks... Posted career-best 2.0 sacks at Dallas (10/28)...Had FF and FR vs. Washington (10/21).

2011 Moved into full-time starter role with 15 starts and played in 16 games...Opened all 4 playoff games en route to Super Bowl XLVI title...Had career-high 9 solo tackles vs. Green Bay (12/4)...Had a tackle and tackle for loss in Super Bowl... Had 3 tackles each in opening 3 playoff games of run to the title...Notched 1st career sack on Dolphins QB Matt Moore vs. Miami (10/30/11).

2010 Saw time in 6 games as a rookie, inactive for 10...Had season-best 5 solo stops at Green Bay (12/26)...Played in 1st NFL game vs. Chicago (10/3).

COLLEGE Started 27 of his 41 career games at ECU, opening 9 at NT and 18 at RDE...Earned 1st-Team All-Conference USA as a senior in 2009...Earned Honorable Mention All-Conference USA as a junior...Scored a rushing TD in 2009 for the Pirates on a 1-yard carry.

PREP Twice named Class AAA All-State and lettered 4 times in football...Earned state title in weightlifting as a junior... Competed in shot put and discus as team advanced to state meet...Holds the school record in the shot put and discus.

LINVAL LEADS THE WAY

The Vikings defense paved the way for the club to go 11-5, win the NFC North and rank #5 in the NFL in scoring defense, largely because of the efforts up front led by Linval Joseph. In his 2nd season with the Vikings, Joseph earned his 1st career NFC Defensive Player of the Week for his breakout game vs. St. Louis in 2015 and was honored by the team as its Defensive MVP at the end of the season. Joseph became only the 3rd Vikings DT to earn the Defensive Player of the Week, joining some elite company in Hall of Farmer John Randle and Vikings legend Keith Millard. Joseph is coached by Vikings defensive line mentor Andre Patterson, who also coached Randle during some of his most productive seasons with the Vikings in 1998-99 when Randle was an All-Pro and Pro Bowler.

VIKINGS DTs NAMED NFC DEFENSIVE PLAYER OF THE WEEK

| JIAIJ |
|------------|
| les, 1 INT |
| 7 tackles |
| 2 tackles |
| 3 tackles |
| 4 tackles |
| 3 tackles |
| k, 1 FRTD |
| ck, 4 QBH |
| |

CTATC

JOSEPH'S NFL TOTALS

| Idekies | | | | | | | | |
|---------|--|--|--|--|---|---|--|---|
| Solo | Asst. | Total | Sacks | INTs | PBU | TFL | QBH | FF/FR |
| 8 | 3 | 11 | 0.0 | 0 | 0 | | | 0/0 |
| 34 | 15 | 49 | 2.0 | 0 | 3 | | | 0/0 |
| 6 | 5 | 11 | 0.0 | 0 | 0 | | | 0/0 |
| 39 | 33 | 72 | 4.0 | 0 | 0 | | | 1/2 |
| 51 | 24 | 75 | 3.0 | 0 | 0 | | | 1/1 |
| 44 | 29 | 73 | 3.0 | 0 | 1 | 7.0 | 27 | 0/0 |
| 43 | 28 | 71 | 0.5 | 0 | 2 | 8.0 | 26 | 1/0 |
| 4 | 2 | 6 | 0.0 | 0 | 0 | 0.0 | 1 | 0/0 |
| 15 | 17 | 32 | 3.0 | 0 | 0 | 5.0 | 15 | 1/0 |
| 234 | 149 | 383 | 15.5 | 0 | 6 | | | 4/3 |
| 10 | 7 | 17 | 0.0 | 0 | 0 | | | 0/0 |
| | Solo 8 34 6 39 51 44 43 4 15 234 | Solo Asst. 8 3 34 15 6 5 39 33 51 24 44 29 43 28 4 2 15 17 234 149 | Solo Asst. Total 8 3 11 34 15 49 6 5 11 39 33 72 51 24 75 44 29 73 43 28 71 4 2 6 15 17 32 234 149 383 | Solo Asst. Total Sacks 8 3 11 0.0 34 15 49 2.0 6 5 11 0.0 39 33 72 4.0 51 24 75 3.0 44 29 73 3.0 43 28 71 0.5 4 2 6 0.0 15 17 32 3.0 | Solo Asst. Total Sacks INTs 8 3 11 0.0 0 34 15 49 2.0 0 6 5 11 0.0 0 39 33 72 4.0 0 51 24 75 3.0 0 44 29 73 3.0 0 43 28 71 0.5 0 4 2 6 0.0 0 15 17 32 3.0 0 | Solo Asst. Total Sacks INTs PBU 8 3 11 0.0 0 0 34 15 49 2.0 0 3 6 5 11 0.0 0 0 39 33 72 4.0 0 0 51 24 75 3.0 0 1 43 28 71 0.5 0 2 4 2 6 0.0 0 0 143 28 71 0.5 0 2 4 2 6 0.0 0 0 15 17 32 3.0 0 0 15 17 32 3.0 0 0 | Solo Asst. Total Sacks INTs PBU TFL 8 3 11 0.0 0 0 34 15 49 2.0 0 3 6 5 11 0.0 0 0 39 33 72 4.0 0 0 51 24 75 3.0 0 0 44 29 73 3.0 0 1 7.0 43 28 71 0.5 0 2 8.0 4 2 6 0.0 0 0 0.0 15 17 32 3.0 0 0 5.0 15 17 32 3.0 0 0 5.0 234 149 383 15.5 0 6 | Solo Asst. Total Sacks INTs PBU TFL QBH 8 3 11 0.0 0 0 34 15 49 2.0 0 3 6 5 11 0.0 0 0 39 33 72 4.0 0 0 51 24 75 3.0 0 0 44 29 73 3.0 0 1 7.0 27 43 28 71 0.5 0 2 8.0 26 4 2 6 0.0 0 0.0 1 17 15 17 32 3.0 0 0 0.0 1 15 27 3.0 0 0 0.0 1 1 15 17 32 3.0 0 0 5.0 15 |

SINGLE-GAME CAREER HIGHS

| JOSEPH'S SACKS | | |
|---------------------------|------------------|------|
| GAME | QB | SACK |
| vs. Miami, 10/30/11 | Matt Moore | 1.0 |
| @ San Francisco, 11/13/11 | Alex Smith | 1.0 |
| vs. Dallas, 9/5/12 | Tony Romo | 1.0 |
| @ San Francisco, 10/14/12 | Alex Smith | 1.0 |
| @ Dallas, 10/28/12 | Tony Romo | 2.0 |
| @ Dallas, 9/8/13 | Tony Romo | 0.5 |
| @ Philadelphia, 10/27/13 | Matt Barkley | 1.0 |
| vs. Dallas, 11/24/13 | Tony Romo | 0.5 |
| vs. Seattle, 12/15/13 | Russell Wilson | 1.0 |
| @ St. Louis, 9/7/14 | Austin Davis | 1.0 |
| vs. Detroit, 10/12/14 | Matthew Stafford | 0.5 |
| @ Buffalo, 10/19/14 | Kyle Orton | 1.0 |
| vs. Chicago, 12/28/14 | Jay Cutler | 0.5 |
| vs. St. Louis, 11/8/15 | Nick Foles | 0.5 |
| at Tennessee, 9/11/16 | Marcus Mariota | 1.0 |
| vs. Green Bay, 9/18/16 | Aaron Rodgers | 1.0 |
| at Carolina, 9/25/16 | Cam Newton | 1.0 |
| Total | | 15.5 |

Tackles

LONDON CALLING

The NFL has raised the profile of the game internationally in recent years, and in 2013, the Vikings experienced the 1st regular season game on international soil in club history, a 34-27 victory over the Pittsburgh Steelers. The Vikings have a proud history of playing internationally and were among the groundbreaking teams in the NFL to play overseas- playing the 1st NFL game in London and the 1st NFL game in Sweden.



Vikings practice in the shadow of Berlin's Olympic Stadium in the 1993 preseason.

VIKINGS INTERNATIONAL GAMES (PRESEASON)

| 8/6/83 London, England Minnesota 28, St. Louis 10 |
|---|
| 8/14/88 Goteborg, Sweden Minnesota 28, Chicago 21 |
| 8/7/93 Berlin, Germany Minnesota 20, Buffalo 6 |
| 8/6/94 Tokyo, Japan Minnesota 17, Kansas City 9 |





MATT KALIL #75

POSITION: TACKLE HEIGHT/WEIGHT: 6-7/317 DOB: 7-6-89 HOMETOWN: CORONA, CA COLLEGE: SOUTHERN CALIFORNIA ACQUIRED: D1a (#4) '12 NFL SEASON: 5 VIKINGS SEASON: 5

| 2016 GP/GS | Career GP/GS | Playoffs GP/GS |
|------------|--------------|----------------|
| 2/2 | 66/66 | 2/2 |

• The 2nd-highest drafted offensive lineman in Vikings history behind Hall of Famer and fellow USC star Ron Yary, #1 in 1968.

• Brother, Ryan, is a Pro Bowl C for Carolina and father, Frank, was signed by Buffalo as a C before playing in the USFL.

• Had not missed a game in his opening 5 NFL seasons with 66 consecutive regular season starts and 2 in the playoffs prior to being played on Injured Reserve on 9/23/16.

OFF THE FIELD Strong football family includes father, Frank, who played C at Arkansas and Arizona before being signed by Buffalo (1982) and going on to play in the USFL with the Arizona Wranglers (1983) and Houston Gamblers (1984)... Brother, Ryan, is a Pro Bowl C for Carolina Panthers...Mother, Cheryl, was Miss California 1981...Sister, Danielle, has performed the National Antherm at NFL games, including Vikings-Carolina game in 2013 when her brothers were playing against each other for the 1st time in their careers...Majored in sociology...Owns several locations of Pieology Pizzeria in California and Minnesota...Married to Haley in 2016 offseason...Active in the Twin Cities through the Minnesota Coalition for Battered Women...Has worked to raise funds for the Cancer Research Center at the University of Minnesota.

HONORS Named to 2012 Pro Bowl...Earned 2012 All-Rookie honors from PFW/PFWA.

PRO Has started all 66 regular season games and 2 playoff games through his opening 5 years in the NFL before being placed on injured reserve (9/23/16)...Helped Adrian Peterson run to 2nd-best rushing season in NFL history with 2,097 yards in 2012 en route to earning MVP honors...Honored with a Pro Bowl berth and All-Rookie honors in 2012...Stepped into starting lineup at LT as a rookie in 2012, opening all 16 games and Wild Card playoff...Joined Todd Steussie in 1994 as the only OTs to start all 16 games of their rookie campaigns in team history (now includes T.I. Clemmings in 2015)...Was the #4 overall pick in 2012 Draft and the highest-selected offensive lineman... Became the 8th offensive lineman drafted by the Vikings in the 1st round in team history...The 2nd-highest drafted O-lineman in Vikings history behind Hall of Famer and fellow USC OT Ron Yary, the #1 overall pick in 1968...Becomes the 3rd USC OT the Vikings have drafted in the 1st round, joining Yary and Steve Riley, #25 in 1974...Was the highest-drafted Vikings player since Hall of Fame DE Chris Doleman was #4 pick in the 1985 Draft...Declared for the NFL Draft following his junior season.

2016 Placed on Injured Reserve (hip) on 9/23...Started at LT vs. Green Bay (9/18)...Started at LT for an offensive line that did not permit a sack at Tennessee (9/11).

2015 Cleared the way for Adrian Peterson to lead the NFL with 1,485 yards rushing, the 3rd time in his career leading the NFL in rushing...Helped Vikings to 11-5 mark and NFC North championship, the 1st time since 2009 winning the Division and earning a playoff berth for the 2nd time in his career...Provided Vikings consistency at LT as rest of the line was shuffled due to injury. Kalil was the only lineman in 2015 to return to his same position from 2014...Part of offensive line that started every game as a unit, the only 2015 NFL line to do so...Started every game for the 4th consecutive season, including playoff contest vs. Seattle (1/10/16)...Part of a disciplined line unit that committed 3D penalties as an offense, the fewest by an offense in the NFL. 2014 Started all 16 games at LT for 3rd straight season...In the Vikings opening win at St. Louis (9/7), Kalil anchored the left side of the offensive line that paved the way for Cordarrelle Patterson to run for 102 yards, the highest rushing output by a WR in team history...Started all 16 games for the 3rd consecutive season...Anchored the left side of the offensive line that saw 8 different starters and 5 different starting offensive line combinations...Paved the way for 3 different leading rushers in the 1st 4 games of the 2014 campaign...Protected QB Teddy Bridgewater on his way to being named Pepsi Rookie of the Year...Cleared the way for rookie RB Jerick McKinnon to surpass to 100-yard rushing mark twice (vs. Atlanta, 9/28 and at Buffalo, 10/19)...Was the only Vikings OL to play every offensive snap of the season.

2013 Started all 16 games for the 2nd consecutive season... Joins John Sullivan as the only 2 offensive linemen to start in every game over the past 2 seasons...Played a major role in Adrian Peterson eclipsing the 1,000 yard rushing mark with 10+ rushing TDs for the 2nd consecutive season...Paved the way for 3rd-string RB Matt Asiata to tie Vikings record with 3 rushing TDs in a game vs. Philadelphia (12/15) and 2 in the final game played at Mall of America Field...Helped the Vikings offense put up a franchise-record 48 offensive points in the Metrodome vs. Philadelphia (12/15/13)...The Vikings rushing attack ranked 8th in the NFL and led the NFL with 23 rushing TDs as a team.

2012 Part of Vikings line that started all 16 games and the Wild Card playoff game as a unit...Helped Adrian Peterson set franchise record and post the 2nd-best season in NFL history with 2,097 yards en route to earning NFL MVP honors...Tabbed as an All-Rookie choice...Named to Pro Bowl roster as a late injury replacement...Paved the way for Peterson to the his own Vikings record with 10 games over the 100-yard mark and tied his own team record with 2 games of 200+ yards during the season.

COLLEGE Consensus All-American as a junior in 2011...Joined brother, Ryan, as only the 3rd set of brothers in USC history to each earn 1st-Team All-America honors, joining Marlin and Mike McKeever and Clay and Bruce Matthews...Started his final 26 games at USC at LT along with his 1st career start coming at RT in the 2009 Emerald Bowl...Won the Morris Trophy as a junior, presented to the Pac 12's top offensive lineman, joining brother, Ryan, in winning the award in 2006, the only brother duo to earn the honor...As a junior, notched a pair of blocked PATs and FGs...Tabbed as 1st-Team All-Pac 12 as a sophomore and junior...Started 13 games as junior and 13 games as a sophomore at LT...Started 1st career game at RT in 2009 vs. Boston College in Emerald Bowl...Redshirted in 2008.

PREP Standout at Servite High in Anaheim...Earned consensus All-America honors from Parade, Super Prep and Prep Sta...Named 2nd-Team USA Today All-USA honoree...Tabbed as 1st-Team All-State player as a sophomore, junior and senior...Selected as All-Trinity League Co-Lineman of the Year as a senior...A S-star recruit by Rivals.com.

| KALIL'S CAREER GAMES/STARTS | |
|-----------------------------|-------|
| Year | GP/GS |
| 2012 (Min) | |
| Playoffs | |
| 2013 (Min) | |
| 2014 (Min) | 16/16 |
| 2015 (Min) | |
| Playoffs | 1/1 |
| 2016 (Min) | 2/2 |
| Totals | |
| Playoffs | |



JAYRON KEARSE #27

POSITION: SAFETY HEIGHT/WEIGHT: 6-4/215 DOB: 2-11-94 HOMETOWN: FORT MYERS, FL COLLEGE: CLEMSON ACQUIRED: D7b (#244) '16 NFL SEASON: R VIKINGS SEASON: R

| 2016 GP/GS | Career GP/GS | Playoffs GP/GS |
|------------|--------------|----------------|
| 5/0 | 5/0 | 0/0 |

Nephew of former NFL standout DE Jevon Kearse.

• Played on youth football teams in South Florida with future Clemson and Vikings teammate Mackensie Alexander.

OFF THE FIELD Related to former NFL players DE Jevon Kearse (uncle) and CB Phillip Buchanon (cousin), both 1st-round selections...Majored in communication studies at Clemson... Has a daughter, Ja'riah.

PRO Notched a special teams tackles in his NFL debut at Tennessee (9/11)...Selected in the 7th round (#244) of the 2016 NFL Draft after declaring after his junior year...Clemson's 9 players drafted in 2016 trailed only Ohio State's 12.

2016 Posted 1 special teams tackle vs. Houston (10/9)... Competed on special teams vs. Houston (10/9), vs. NV Giants (10/3), at Carolina (9/25) and vs. Green Bay (9/18)...Tallied 1 special teams tackle in his NFL debut at Tennessee (9/11). **COLLEGE** A 2-year starter at SS, appearing in 40 games with 29 starts at Clemson...Earned 15t-team All-American honors from the AP in 2015, totaling 87 tackles, 6.5 TFLs, 1 INT and 8 PBUs...Shared Player of the Game honors after setting a careerbest with 3 TFLs vs. Georgia Tech (10/10/15)...Had 10 tackles in the Capital One Orange Bowl vs. Oklahoma (12/31/15)... Recorded 3 tackles in the National Championship Game against Alabama (1/11/16)...Had 67 tackles, 5 TFLs, 3.0 sacks, 2 INTs and 7 PBUs in 2014...Collected 4 tackles and 11NT at #1 Florida State (9/20/14)...Had 4 tackles and 1 FR in the Russell Athletic Bowl vs. Oklahoma (12/29/14)...Totaled 55 tackles, 0.5 TFLs and a career-high 4 INTs in 2013...Had 9 tackles and a key INT vs. Ohio State (1/13/14) in the Orange Bowl.

PREP Was rated the #16 athlete in the nation by Rivals. com...Named the area Defensive Player of the Year at South Fort Myers HS...Helped his team to an 11-2 record as a senior... Scored 10 total TDs on offense as a senior...Had 1,600 rushing yards and 17 TDs as a junior...Attended the same HS as Bills WR Sammy Watkins, who also played at Clemson...Played in the Offense-Defense Bowl in Houston.

KEARSE'S NFL TOTALS

| | Tackles | | | | | | | | | |
|---------------|---------|-------|-------|-------|------|-----|-----|------------|-------|-------|
| YearGP/GS | Solo | Asst. | Total | Sacks | INTs | PBU | TFL | QBH | FF/FR | Teams |
| 2016 (Min)5/0 | 0 | 0 | 0 | 0.0 | 0 | 0 | 0 | 0 | 0/0 | 1 |
| Totals5/0 | 0 | 0 | 0 | 0.0 | 0 | 0 | 0 | 0 | 0/0 | 1 |





ERIC KENDRICKS #54

POSITION: LINEBACKER HEIGHT/WEIGHT: 6-0/232 DOB: 2-29-92 HOMETOWN: FRESNO, CA COLLEGE: UCLA ACQUIRED: D2 (#45) '15 NFL SEASON: 2 VIKINGS SEASON: 2

| 2016 GP/GS | Career GP/GS | Playoff GP/GS | | | | |
|---|--------------|---------------|--|--|--|--|
| 5/5 | 19/16 | 1/1 | | | | |
| - The 2nd Vikings realize to lead team in tasklas in team history and | | | | | | |

 The 2nd Vikings rookie to lead team in tackles in team history and the 1st since 1961 expansion season when Rip Hawkins led the club.

• UCLA's all-time leading tackler with 481 career stops. Led the nation in solo tackles (101) in 2014.

OFF THE FIELD Earned his degree in political science... Father, Horace, was a RB at UCLA and went on to play in the Canadian Football League...Brother, Mychal, attended California and was drafted by the Philadelphia Eagles in the 2nd round (#46 overall) in the 2012 NFL Draft, 1 pick lower than little brother Eric would go 3 years later...The Kendricks brothers will face each other during the 2016 regular season when the Vikings visit Philadelphia...Named to the Athletic Director's Honor Roll each year from 2011-14..."Leap Year" baby born on 2/29/92 in Clovis, CA.... 1 of 8 siblings.

HONORS Named NFC Defensive Player of the Week for game at Tennessee (9/11/16)...Named to PFWA All-Rookie Team for 2015...Earned NFC Defensive Rookie of the Month for October 2015.

PRO Scored his 1st-career TD, returning an INT 77 yards, at Tennessee (9/11/16)...Paired with DE Danielle Hunter (24-yard FR-TD) to mark the 6th time in team history TDs were scored by INT and fumble returns in a single game...Took over regular starting role for Vikings at MLB as a rookie in 2015...Became the 2nd Vikings rookie to lead team in tackles when he posted 105 in 2015 (Rip Hawkins, 1961)...Selected in the 2nd Round with the #45 overall pick in 2015 NFL Draft...College roommate and teammate of 2014 1st-round selection, Anthony Barr.

2016 Posted 5 solo stop and 2 PD vs. Houston (10/9)...Led Vikings LBs with 8 tackles (6 solo), adding 1 PD, at NY Giants (10/3)...Recorded 12 tackles (7 solo) and 1 PD at Carolina (9/25)...Posted 5 stops (3 solo), including 1 TFL, 1 FF (recovered by 5 Andrew Sendejo) and 1 PD vs. Green Bay (9/18)...Scored his 1st-career TD, returning an INT 77 yards, to give the Vikings its 1st lead of the day in the season opener at Tennessee (9/11)... Paired with DE Danielle Hunter (24-yard FR-TD) to mark the 6th time in team history TDs were scored by INT and fumble returns in a single game...Also posted 7 tackles (5 solo), including 1 TFL, against the Titans.

BIG-PLAY BACKER

Vikings LB **Eric Kendricks** scored his 1st career TD on a 77-yard INT return in Week 1 at Tennessee (9/11/16), marking the longest INT return by a LB in an NFL season opener.

| LONGEST INT RETURNS BY LBS IN SEASON OPEN | ER |
|---|----|
| DI AVED TEAM DATE | |

| PLAYER, TEAM, DATE | INT RETURN |
|---|------------|
| 77t Eric Kendricks, Minnesota, 9/11/2016 | 77t |
| 70t Derrick Johnson, Kansas City, 9/13/2009 | 70t |
| 69t Terry Wooden, Seattle, 9/4/1994 | 69t |
| 59t Gary Guyton, New England, 9/12/2010 | 59t |
| 58t Wilber Marshall, Chicago, 9/7/1986 | 58t |
| 57 Scott Brantley, Tampa Bay, 9/7/1986 | 57 |
| 56t John Johnson, San Francisco, 9/6/1992 | 56t |
| 53 Chuck Howley, Dallas, 9/19/1971 | 53 |
| 51 Michael Boley, N.Y. Giants, 9/5/2012 | 51 |
| 43t Elijah Alexander, Indianapolis, 8/31/1997 | 43t |
| | |

2015 Stepped into starting role early in rookie campaign and went on to lead team in tackles with 105, the 2nd time in team history a rookie led the team in stops...Honored in postseason with spot on the PFWA/PFW All-Rookie Team...Selected as NFC Defensive Rookie of the Month for October 2015 when he had 25 tackles and 4 sacks in a 3-game span...Ranked tied for 2nd in Vikings history with 4.0 sacks by a rookie LB and ranks tied for 4th in club history for starts by a rookie LB ... Helped Vikings to an 11-5 mark and NFC North title, winning the Division for the 1st time since 2009 and snapping a 4-year streak by Green Bay, winning the crown at Lambeau Field in the regular season finale...Part of rookie group that tied a team record by starting 6 players in a game when Kendricks joined T T.J. Clemmings, WR Stefon Diggs, LB Edmond Robinson, CB Trae Waynes and S Anthony Harris in the starting lineup at Arizona (12/10)...Notched season-best 13 tackles vs. Kansas City (10/18)...Had season-high 2.0 sacks at Detroit...Took over starting duties at MLB at eventual Super Bowl champion Denver (10/4), a narrow 23-20 loss, and notched 1st career sack when he hauled down future Hall of Famer Peyton Manning... Missed 2 games, vs. St. Louis (11/8) and at Oakland (11/15) with injury...Had 3-game streak with a sack- at Denver, vs. Kansas City and at Detroit.

COLLEGE All-time leading tackler in UCLA history with 481 tackles...Started 42 career games for the Bruins...Became UCLA's 1st Butkus Award winner in 2014...Won the Lott IMPACT Trophy, the 2nd straight season a Bruin won that award (Anthony Barr, 2013)...Earned All-American praise as a senior... Led UCLA in tackles each season from 2012-14...INT return for TD vs. Virginia, 3rd TD of his career...Co-Captain in 2014...Presented at team banquet with Best Leadership Award, Heart Award and Most Valuable Player Award...Co-Captain in 2013 earning honorable mention all-conference and all-academic team...Started all 14 games as a sophomore and earned honorable mention All-Pac-12 and academic all-conference as sophomore...Started 3 of his 14 contests as a freshman and ranked 2nd on the team in tackles (76), earning the Bruins Rookie of the Year award ... Honorable mention as freshman All-American and Pac-12 allacademic team...Took a redshirt in 2010 and was named the team's Outstanding Scout Team Player.

PREP 3-year letter winner at Herbert Hoover High School in Fresno, CA...Saw action at LB, QB, RB, K and P...Served as team captain during his junior and senior seasons...Notched 117 tackles and 2 INTs as a senior...Scored 14 TDs on offense...Named 1st-Team All-League defense by the Fresno Bee during junior and senior campaigns...Standout in basketball and baseball... Team captain and 1st-Team All-League in 2009 in basketball... First-Team All-League in 2009-10 in baseball...Named 2010 male Tri-Athlete of the Year at Herbert Hoover HS.

KENDRICKS' NFL TOTALS

| | Tackles | | | | | | | | |
|-----------------|---------|-------|-------|-------|------|-----|------|-----|-------|
| YearGP/GS | Solo | Asst. | Total | Sacks | INTs | PBU | TFL | QBH | FF/FR |
| 2015 (Min)14/11 | 80 | 25 | 105 | 4.0 | 0 | 2 | 11.0 | 9 | 0/0 |
| Playoffs1/1 | 4 | 4 | 8 | 0.0 | 0 | 2 | 0.0 | 0 | 0/0 |
| 2016 (Min)5/5 | 26 | 11 | 37 | 0.0 | 1 | 7 | 2.0 | 0 | 1/0 |
| Totals19/16 | 106 | 36 | 142 | 4.0 | 1 | 9 | 13.0 | 9 | 1/0 |
| Playoffs1/1 | 4 | 4 | 8 | 0.0 | 0 | 2 | 0.0 | 0 | 0/0 |

SINGLE-GAME CAREER HIGHS

| Tackles | 13 vs. Kansas City, 10/18/15 |
|------------------|---|
| Solo Tackles | 11 vs. Kansas City, 10/18/15 |
| Sacks | 2.0 at Detroit, 10/25/15 |
| Tackles for Loss | 3.0 2x, last at Green Bay, 1/3/16 |
| QB Hurries | 4 at Detroit, 10/25/15 |
| Interception | 1 at Tennessee, 9/11/16 |
| Long INT Return | 77t at St. Louis, 9/7/14 |
| INT Return TDs | 1 at Tennessee, 9/11/16 |
| Passes Defensed | 2 vs. Kansas City, 10/18/15; vs. Houston, 10/9/16 |

- ..

ROOKIE TOPS IN TACKLES

Vikings LB Eric Kendricks became only the 2nd rookie in team history to lead the club in tackles, a feat not accomplished since the inaugural season in 1961 when LB Rip Hawkins notched 126. Kendricks also ranked 2nd in Vikings history for sacks in a season by a rookie LB with 4.0 and tied for 4th for most starts in a season by a rookie LB with 11.

TACKLES IN A SEASON BY VIKINGS ROOKIES

| PLAYER, SEASON, TEAM RANK | TACKLES |
|------------------------------|---------|
| Harrison Smith, S, 2012, #2 | 129 |
| Rip Hawkins, LB, 1961, #1 | 126 |
| Chris Doleman, DE, 1985, #3 | 109 |
| Eric Kendricks, LB, 2015, #1 | |

ZAC KERIN #67

KENDRICKS' INTERCEPTION

KENDRICKS' TOUCHDOWN

KENINDICKS' SACKS GAME

GAME

GAME

Total....

POSITION: GUARD HEIGHT/WEIGHT: 6-5/305 DOB: 8-13-91 HOMETOWN: LEWIS CENTER, OH **COLLEGE: TOLEDO** ACOUIRED: UDFA '14 NEL SEASON: 2 VIKINGS SEASON: 2

OR

OR

@ Tennessee, 9/11/16 Marcus Mariota...... 1 (77t)

@ Tennessee, 9/11/1677 INT

@ Denver, 10/4/15 Peyton Manning 1.0 vs. Kansas City, 10/18/15..... Alex Smith

@ Detroit, 10/25/15 Matthew Stafford 2.0

INT (YDS)

PLAY

SACK

10

.4.0

| 2016 GP/GS | Career GP/GS | Playoff GP/GS |
|------------|--------------|---------------|
| 2/0 | 6/0 | 1/0 |

· Signed as an undrafted free agent following the 2014 NFL Draft.

Made NFL debut vs. St. Louis (11/8/15).

OFF THE FIELD Will receive bachelor's degree in civil engineering from Toledo upon completion of an internship...Enjoys fishing and paintball...Father is a police officer and mother is an accountant.

PRO Saw action in 4 regular season games and the Wild Card Playoff in 2015...Began 2015 on Vikings 53-man roster but did not play in a game until his debut vs. St. Louis (11/8/15)...Entered the league as an undrafted free agent following the 2014 NFL Draft... Continued to develop throughout rookie season in 2014 spending all 16 weeks on the Vikings practice squad.

2016 Subbed at RG for an injured Brandon Fusco vs. Houston (10/9)...Competed on offense and special teams vs. NY Glants (10/3)...Was active, but did not play at Carolina (9/25), vs. Green Bay (9/18) and at Tennessee (9/11).

2015 Spent season as backup and played on special teams... Made NFL game debut vs. St. Louis (11/8) when he replaced injured G Brandon Fusco for 1 play ... Played on special teams in final 3 straight regular season games and playoff game...Saw time on career-high 10 special teams snaps vs. NY Giants (12/27) on Sunday Night Football.

2014 Was 1 of 4 Vikings to earn a place on the Vikings practice squad throughout his entire rookie season...Released in roster cuts on 8/30 and signed to practice squad on 8/31 where he remained for rest of rookie campaign...Saw preseason action with Vikings at C and on special teams...Joined Vikings on 5/13 as a rookie free agent.

COLLEGE Selected to the All-MAC team 3 consecutive seasons, 2013 (2nd-Team), 2012 (1st-Team), 2011 (2nd-Team)...Appeared in 50 games, earning 38 career starts. Did not miss a game over the final 3 years of his collegiate career...Anchored an offensive line that allowed only 5 sacks during the 2013 campaign, which ranked 1st nationally.

PREP Named 1st-Team All-District and special mention All-State at Olentangy (OH) HS ... Selected to play in the North-South All-Star Game ... Played OL and DL.



EMMANUEL LAMUR #59

POSITION: LINEBACKER HEIGHT/WEIGHT: 6-4/245 DOB: 6-8-89 HOMETOWN: WEST PALM BEACH, FL VIKINGS SEASON: 1

COLLEGE: KANSAS STATE ACQUIRED: FA '16 NFL SEASON: 5

| 2016 GP/GS | Career GP/GS | Playoffs GP/GS |
|------------|----------------------------|----------------|
| 5/0 | 44/15 (29/15-CIN; 5/0-MIN) | 2/1-CIN |

 Originally joined the Bengals as a rookie free agent and went on to start 15 career games.

 Played in Cincinnati under Mike Zimmer in 2012-13 when he was the Bengals Defensive Coordinator.

OFF THE FIELD Works closely with charities in Haiti and Florida, especially with the Mission of Grace orphanage in Haiti...Returns to Haiti each offseason to do mission work ... loined on 2016 Vikings by rookie CB Mackensie Alexander. who also has Haitian roots ... Twin brother, Samuel, was his teammate at Kansas State and spent time with Tampa Bay... Majored in sociology...Name is pronounced luh-MUHR.

PRO Started career-best 13 games at SLB in 2014 with Bengals and ranked 3rd on team with 90 tackles...Has 2 career INTs, both coming off Joe Flacco in 2014, 1 each in the road game and home game against Baltimore...Originally joined Cincinnati as a rookie free agent in 2012, moving from practice squad to regular roster and played in 9 regular season games ... Was a rookie minicamp tryout player for the Bengals in 2012 and went on to start in the Wild Card Playoff game at Houston that postseason.

2016 Totaled 4 special teams tackles (1 solo) vs. Houston (10/9)...Tallied 1 solo stop, his 1st as a Vikings, at Carolina (9/25)...Notched 1 special teams tackle vs. Green Bay (9/18) and in his Vikings debut in the season opener at Tennessee (9/11).

2015 Started 2 games and played in all 16 for the AFC North champion Bengals...Suffered knee injury in regular season finale that kept him out of the playoffs...Started games vs. Kansas City (10/4) and at Buffalo (10/18)...Notched 1st sack of career when he shared a sack when he and Carlos Dunlap teamed to wrangle Russell Wilson down vs. Seattle (10/11)... Recovered a fumble vs. San Diego (9/20) when he jumped on a muffed punt to set up a Bengals TD...Notched season-high 6 tackles at Buffalo (10/18).

2014 Had best season of his career, starting 13 of his 14 games played and ranking 3rd on team with 90 tackles...Had a pair of INTs on season, the first of his career...Started 1st career game in season opener at Baltimore (9/7), posted team-high 10 tackles and snared 1st career INT when he grabbed a loe Flacco pass...Had 2nd INT of career later in season vs. Baltimore (10/26) when he picked off Flacco again...Had career-best 11 tackles vs. Cleveland (11/6)...Had 6 tackles in Wild Card Playoff at Indianapolis (1/4/15).

2013 Placed on injured reserve on 8/31 with shoulder injury suffered in preseason...Injured shoulder in preseason game vs. Indianapolis (8/29)...Played in 3 preseason games.

2012 Moved from rookie minicamp tryout player to earning spot on practice squad to moving to 53-man roster and eventually starting in playoff game at Houston (1/5/13)...Moved from practice squad to regular roster and played in 9 regular season games...Played in final 9 straight regular season games... Saw action in 1st career game vs. Denver (11/4)...Ranked 5th on team with 8 special teams tackles despite only playing in 9 games on season...Notched season-high 5 tackles vs. Baltimore (12/30).

COLLEGE Saw action in 37 games for K-State after spending 2008 at Independence Community College...Voted by teammates as a team captain in 2010 and 2011...Played safety early in college career before moving to LB as a junior...Named Honorable Mention All-Big 12 as a senior.

PREP Standout at King's Academy in West Palm Beach, FL... Selected to Honorable Mention All-State squad and All-Palm Beach County as a senior...Competed in track and field.

LAMUR'S NEL TOTALS

| | Tackles | | | | | | | | | |
|-----------------|---------|-------|-------|-------------|-------|-----|-----|-----|-------|-----|
| YearGP/GS | Solo | Asst. | Total | Sacks | INTs | PBU | TFL | QBH | FF/FR | STT |
| 2012 (Cin)9/0 | 12 | 7 | 19 | 0.0 | 0 | 2 | | | 0/0 | |
| Playoffs1/1 | 3 | 1 | 4 | 0.0 | 0 | 0 | | | 0/0 | |
| 2013 (Cin) | | | INJ | URED RESE | RVE | | | | | |
| 2014 (Cin)14/13 | 52 | 38 | 90 | 0.0 | 2 (6) | 7 | | | 0/0 | |
| Playoffs1/0 | 6 | 0 | 6 | 0.0 | 0 | 0 | | | 0/0 | |
| 2015 (Cin)16/2 | 20 | 12 | 32 | 0.5 | 0 | З | | | 1/0 | |
| Playoffs | | | INA | ACTIVE - IN | JURED | | | | | |
| 2016 (Min)5/0 | 1 | 0 | 1 | 0.0 | 0 | 0 | 0.0 | 0 | 0/0 | 6 |
| Totals 44/15 | 85 | 57 | 142 | 0.5 | 2 (6) | 12 | | | 1/0 | |
| Playoffs2/1 | 9 | 1 | 10 | 0.0 | 0 | 0 | | | 0/0 | |
| | | | | | | | | | | |

| SINGLE-GAME CAREER H | IGHS |
|----------------------|------|
|----------------------|------|

| Tackles | 11 | .vs. Cleveland, 11/6/14 |
|-----------------------|-----|------------------------------------|
| Sack | 0.5 | .vs. Seattle, 10/11/15 |
| Fumble Recovery | 1 | .vs. San Diego, 9/20/15 |
| Interception | 1 | . 2x, last vs. Baltimore, 10/26/14 |
| Special Teams Tackles | 4 | . vs. Houston, 10/9/16 |

| 0 | | | | 0/0 | | |
|----------------------|------|----|----------|--------|-----------|---|
| LAMUR'S INTERCEPTIO | NS | | | | | |
| GAME | | Q | В | | INT (YDS) | |
| @ Baltimore, 9/7/1 | 4 | Jo | e Flacc | o | 1 (1) | 1 |
| vs. Baltimore, 10/2 | 6/14 | jo | e Flacc | 0 | 1 (5) | 1 |
| Total | | | | | 2 (6) | 1 |
| | | | | | | |
| LAMUR'S SACK | | | | | | |
| GAME | | 0 | В | | SACK | (|
| vs. Seattle, 10/11/1 | 5 | R | ussell V | Vilson | 0.5 | |



BRIAN LEONHARDT #87

 POSITION:
 TIGHT END
 COLLEGE:
 BEMIDJI
 STATE

 HEIGHT/WEIGHT:
 6-5/255
 ACQUIRED:
 FA '16

 DOB:
 4-2-90
 NFL SEASON:
 3

 HOMETOWN:
 SPRING LAKE PARK, MN
 VIKINGS SEASON:
 1

| 2016 GP/GS | Career GP/GS | Playoffs GP/GS |
|------------|-------------------------|----------------|
| PS | 16/3 (12/3-0AK, 4/0-SF) | 0/0 |

• Minnesota native, attended high school and college in-state at Spring Lake Park HS and Bernidji State.

 Joins Marcus Sherels (Rochester), Adam Thielen (Detroit Lakes), Isaac Fruechte (Caledonia) and C.J. Ham (Duluth) as Minnesota high school products playing for the 2016 Vikings.

OFF THE FIELD Holds degree in business administration from Bemidji State...Married to Brittany...Enjoys fishing and hunting in his free time...Participated in 2016 Minnesota Governor's Fishing Opener events on Big Sandy Lake...Shares same alma mater, Bemidji State, as 49ers GM Trent Baalke.

PRO Joined Vikings as a free agent in 2016 after spending opening 3 seasons of his NFL career with Oakland and San Francisco...Spent time with Cleveland and San Francisco. in 2015 before moving to 49ers 53-man roster...Played for 49ers under TEs coach Tony Sparano and played under Sparano in Oakland in 2014 when he was interim head coach of the Raiders for 12 games, who takes over as the Vikings offensive line coach in 2016...Hauled in 1st career NFL TD pass for Oakland in NFL International Series game in London vs. Miami (9/29/14)... Caught 1st career pass in 2014 opener at NV Jets (9/7), a 12-yarder in his 1st career game played...Originally joined Oakland as a rookie free agent in 2013, spending entire rookie campaign on Raiders practice squad.

2016 Joined the Vikings practice squad on 10/5 after spending the offseason and training camp with the team.

2015 Played in the final 4 games of the season for San Francisco...Caught a 4-yard pass in 1st game as a 49er at Cleveland (12/13)...Joined 49ers 53-man roster on 12/12 and played in 1st game for team the next day at Cleveland (12/13)...Joined 49ers practice squad on 11/17, where he spent 3 weeks before his promotion to active roster...Waived from the Cleveland practice squad on 11/11 after being signed on 10/20... Spent training camp and preseason with San Francisco before his release on 9/5 in final roster cuts.

2014 Played in 12 games with 3 starts...Caught 1st career pass in NFL debut at NY Jets (9/7)...Hauled in 1st career TD on a 3-yard toss from Derek Carr at London's Wembley Stadium vs. Miami (9/28)...Started 1st career game at Seattle (11/2), also opening game vs. Denver (11/9) and vs. Kansas City (11/20)... Placed on injured reserve on 12/28. **2013** Spent entire rookie campaign on Raiders practice squad...Signed to practice squad on 9/2 after his release in roster cuts on 8/31...Spent training camp and preseason with Raiders...Had 2 catches for 37 yards in Raiders preseason.

COLLEGE Played in 43 career games for the Beavers... Hauled in 112 catches for 1,431 yards and 15 TDs...Selected to Daktronics All-America 2nd-Team Offense as a junior and Honorable Mention All-America by D2Football.com after leading team with 35 catches...Earned 1st-Team All-Northern Sun Intercollegiate Conference as a sophomore and junior, adding Honorable Mention All-NSIC as a freshman...Competed on Bemidji State track and field team as a thrower, earning 3rd in the NSIC indoor conference meet and 4th in outdoor.

PREP Attended Spring Lake Park High School in northern Twin Cities suburb of Blaine...Garnered All-State honors as a senior in 2007...Was an All-State honoree in track as a shot put and discus thrower...Competed in wrestling where he was a 2-time All-State honoree and 2-time team captain wrestling at 215 pounds.



Brian Leonhardt grew up fishing and hunting in Minnesota and helped pass on his passion for the outdoors to youth during the 2016 Minnesota Governor's Fishing Opener activities on Big Sandy Lake.

LEONHARDT'S NFL TOTALS

| | RECEIVING | | | | | |
|----------------|-----------|----------|-------|----|----|--|
| Year GP/GS | No. | Yds. | Avg. | Lg | TD | |
| 2014 (Oak)12/3 | 6 | 35 | 5.8 | 12 | 1 | |
| 2015 (SF)4/0 | 1 | 4 | 4.0 | 4 | 0 | |
| 2016 (Min) | PR | ACTICE S | SQUAD | | | |
| Total16/3 | 7 | 39 | 5.6 | 12 | 1 | |

SINGLE-GAME CAREER HIGHS

| Receptions | 1 | . 7x, last at Cleveland, 12/13/15 |
|-----------------|------|-----------------------------------|
| Receiving Yards | . 12 | . at NY Jets, 9/7/14 |
| Long Reception | . 12 | . at NY Jets, 9/7/14 |
| Touchdown | 1 | . vs. Miami, 9/28/14 |

| LEONHARDT'S TOUCHDOWN (*International Series - London) | | | | |
|--|---------------------|--|--|--|
| Game | Play | | | |
| vs. Miami (9/28/14)* | 3 pass from D. Carr | | | |
| Total | 1 (1 receiving) | | | |



ZACH LINE #48

POSITION: FULLBACK HEIGHT/WEIGHT: 6-1/233 DOB: 4-26-90 HOMETOWN: 0XFORD, MI COLLEGE: SMU ACQUIRED: UDFA '13 NFL SEASON: 4 VIKINGS SEASON: 4

| 2016 GP/GS | Career GP/GS | Playoffs GP/GS |
|------------|--------------|----------------|
| 5/2 | 25/8 | 1/0 |

• Tied with Eric Dickerson for rushing TDs at SMU with 47, 2nd in SMU history with 4,185 rushing yards, trailing only the Hall of Farmer.

Conference USA Offensive Player of the Year in 2012.

OFF THE FIELD Received bachelor's degree in sport management...Married to McKenzie, couple has a daughter, Blake... Prior to game at Detroit in 2013 season opener, was inducted into his high school hall of fame at nearby Oxford, Ml...Younger brother, Prescott, is a RB at SMU.

PRO Had best season as a pro in 2015, scoring 3 TDs on 12 offensive touches and helped pave the way for Adrian Peterson to lead the NFL in rushing with 1,485 yards...Played in 1st career game at Detroit (9/8/13) and scored 1st career vs. Detroit (9/20/15) against his home town team he grew up rooting for... Went from rookie free agent to making his 1st career start in his 3rd career game vs. Cleveland (9/22/13)...Made his NFL debut on 9/8/13 at Detroit, caught 1 pass for 8 yards...Signed with the Vikings as an undrafted free agent on 5/3/13...Recorded the longest offensive play in the 2013 preseason with a 61-yard TD reception against Houston (8/9/13).

2016 Gained 6 yards on 3 carries (both career highs) vs. NY Giants (10/3)...Competed from scrimmage and on special teams vs. Houston and at Carolina (9/25)...Notched 1 special teams tackle vs. Green Bay (9/18)...Helped block for an offense that did not permit a sack, at Tennessee (9/11).

2015 Scored 3 TDs, 2 by rushing and 1 receiving, on only 12 offensive touches...Key blocker for Adrian Peterson as he led the NFL with 1,485 yards rushing and ran for 11 TDs en route to All-Pro and Pro Bowl honors along with being named FedEx Ground Player of the Year honors...Played in all 16 games with 5 starts and played in Wild Card Playoff...His 3 TDs were tied for 3rd in the NFL among FBs...Started 1st career game and scored

1st career TD on a 1-yard run vs. Detoit (9/20), his hometown team he rooted for as a kid...Hauled in career-long 49-yard reception at Detroit (10/25), the 2nd-longest Vikings pass play of the season behind Jarius Wright's 52-yarder...Scored 1st career receiving TD on a 4-yard pass from Teddy Bridgewater vs. Chicago (12/20)...Caught 2 passes in Wild Card Playoffs vs. Seattle (1/10/16) for 7 yards.

2014 Played in 1 game for the Vikings during the 2014 campaign...Finished the season with 1 assisted special teams tackle in his 1st game active during the 2014 season, the season finale against Chicago (12/28)...Was inactive for 12 games, spent 2 weeks on the practice squad and 1 week not with the team... Assisted on 1 special teams tackle against Chicago (12/28), which was his 1st NFL tackle.

2013 Appeared on offense in his NFL debut at Detroit (9/8) and caught 1 pass for 8 yards...Made his 1st NFL start vs. Cleveland (9/22)...Filled in at FB while regular starter Jerome Felton was serving NFL suspension...Placed on IR with an ankle injury on 9/23...Had impressive start to his NFL career when he caught a 61-yard TD in his 1st preseason action vs. Houston (8/9).

COLLEGE Totaled 4,185 rushing yards, which is 2nd in school history behind Eric Dickerson, and added 47 rushing TDs, which is tied for the most in school history with Dickerson, in 50 career games, including 41 starts...Only player in SMU history to have 3 seasons of 1,200+ rushing yards...Had 4,784 career all-purpose yards (2nd at SMU) and 282 career points (3rd at SMU)...Named the Conference USA Offensive Player of the Year after rushing for 1,278 yards and 13 TDs in 2012...Selected 1st-Team All-C-USA 3 straight seasons (2010-12).

PREP Attended Oxford HS in Michigan where he was an All-State selection after rushing for 1,723 yards and 17 TDs...Threw for 3 TDs as a senior...Recorded 154 tackles, forced 8 fumbles and recovered 4 fumbles while playing defense...Finished 3rd at state in wrestling...Inducted into the Oxford HS Hall of Fame prior to the 2013 NFL season.

LINE'S NFL TOTALS

| | RUSHING | | | | | RECEIVING | | | | | |
|----------------|---------|------|------|----|----|-----------|------|------|----|----|-----|
| Year GP/GS | No. | Yds. | Avg. | Lg | TD | No. | Yds. | Avg. | Lg | TD | STT |
| 2013 (Min)3/1 | 0 | 0 | 0.0 | 0 | 0 | 1 | 8 | 8.0 | 8 | 0 | 0 |
| 2014 (Min)1/0 | 0 | 0 | 0.0 | 0 | 0 | 0 | 0 | 0.0 | 0 | 0 | 1 |
| 2015 (Min)16/5 | 6 | 10 | 1.7 | 3 | 2 | 6 | 95 | 15.8 | 49 | 1 | 2 |
| Playoffs1/0 | 0 | 0 | 0.0 | 0 | 0 | 2 | 7 | 3.5 | 11 | 0 | 1 |
| 2016 (Min)5/2 | 3 | 6 | 2.0 | 2 | 0 | 0 | 0 | 0.0 | 0 | 0 | 1 |
| Total25/8 | 9 | 16 | 1.8 | 3 | 2 | 7 | 103 | 14.7 | 49 | 1 | 4 |
| Playoffs 1/0 | 0 | 0 | 0.0 | 0 | 0 | 2 | 7 | 3.5 | 11 | 0 | 1 |

SINGLE-GAME CAREER HIGHS

| Receptions | 17x, last vs. Chicago, 12/20/15 | Game |
|-------------------|--------------------------------------|----------------------------|
| Receiving Yards 4 | 49 at Detroit, 10/25/15 | vs. Detroit, |
| Long Reception4 | 49 at Detroit, 10/25/15 | vs. San Die vs. Chicago |
| Receiving TD | 1 vs. Chicago, 12/20/15 | |
| Rushes | 3 vs. NY Giants, 10/3/16 | Total |
| Rushing Yards | . 6 vs. NY Giants, 10/3/16 | |
| Long Rush | 3 vs. Chicago, 12/20/15; vs. NY Gian | ts, 12/27/15 |
| Duching TD | 1 vs. Detroit 0/20/15 vs. Can Diego | 0/27/16 |

LINE'S TOUCHDOWNS

| Game | Play |
|--------------------------------|-------------------------|
| vs. Detroit, 9/20/15 | 1 run |
| vs. San Diego. 9/27/15 | 1 run |
| vs. Chicago, 12/20/154 pass fr | om T. Bridgewater |
| Total | 2 rushing, 1 receiving) |

Rushing TD 1..... vs. Detroit, 9/20/15; vs. San Diego, 9/27/15



JEFF LOCKE #18

POSITION: PUNTER HEIGHT/WEIGHT: 6-0/195 DOB: 9-27-89 HOMETOWN: GLENDALE, AZ COLLEGE: UCLA ACQUIRED: D5 (#155) '13 NFL SEASON: 4 VIKINGS SEASON: 4

| 2016 GP/GS | Career GP/GS | Playoffs GP/GS |
|------------|--------------|----------------|
| 5/0 | 53/0 | 1/0 |
| | | |

 Set a Vikings rookie record with 75 punts, ranked 2nd with 23 punts inside the 20, ranked 2nd with a 44.2 gross punting average and ranked 3rd in team history with a 39.2 net average in 2013.

 ${\scriptstyle \bullet}$ Was born in Germany while his father was stationed there with the U.S. Air Force.

OFF THE FIELD Takes an active role in helping give back to U.S. military veterans, frequently visiting the VA hospital... Along with K Blair Walsh, makes weekly visits to a local children's hospital...Took part in Longest Day of Golf through Tee It Up for the Troops to benefit the troops in 2015 and 2016, playing 70 and 85 holes respectively...Appeared on the UCLA honor roll each year from 2008-2012...Was a 3-year representative on UCLA's student-athlete advisory council...Graduated with a degree in economics...Has interest in going back to school to earn his MBA and run his own business...Earned 1st-Team All-Pac 12 academic honors in 2012, was named 2nd-Team twice... Presented with the Athletic Director's Academic Excellence Award in 2012...Selected as UCLA's 2011-12 Male Student-Athlete of the Year...Enjoys military history books...Was born in Frankfurt, Cermany, and has lived in Kansas and Arizona.

PRO Holds Vikings career record with 38.7 net punting average (min. 100 punts) and ranks 4th in team history with a 43.4 gross average (min. 100 punts)...Has only had 16 career touchbacks in 249 punts, a touchback mark of 6.4%, the 3rd-fewest in club history (min. 100 punts)...Ranked 2nd in Vikings rookie history with a 44.2 gross punting average in 2013 and ranked 3rd in team history with a 39.2 net average...Selected in 5th round (#155 overall), the highest-selected punter in Vikings... history...Joins several former UCLA teammates with Vikings... The 1st P/K selected in the 2013 NFL Draft.

2016 Tallied a 46.2 gross average, 36.8 net average and 1 punt inside the 20-yard line vs. Houston (10/9)...Registered a 44.0 gross average, 40.7 net average and 3 boots inside the 20-yard line on 6 punts vs. NV Giants (10/3)...Vielded a 48.4-yard gross average, a 45.6-yard net average, 3 boots inside the 20-yard line and a season-long 62-yarder on 7 punts at Carolina (9/25)... Matched a franchise record with 5 punts inside the 20-yard line, including a 50-yarder to the Packers' 9, vs. Green Bay (9/18)... Punted 3 times, downing a 51-yarder on the Titans' 14-yard line, while not allowed a TB...Held for K Blair Walsh, who tied his own team record with 4 FGM in a season opener.

2015 Punted 66 times on the season and handled all holding duties on FGs and PATs for the NFC North champions...Held for K Blair Walsh as he led the NFL with 34 FGs made on the season...Had season-best 44.0 net average vs. Detroit (9/20)... Season-high 47.7 gross average came at Oakland (11/15)... Booted season-long 61-yarder vs. St. Louis...Played in 1st career playoff action in Wild Card game vs. Seattle (1/10/16).

2014 Punted and handled holding duties on FGs and PATs for all 16 games...Booted a season-long 62-yard punt against Atlanta (9/28)...Recorded a 50+ yard punt in 14 of his 16 games for the 2nd-consecutive season...Kicked the exact same number of punts as his rookie campaign...Placed 21 kicks inside the 20-yard line, recorded 20 punts of 50+ yards and posted 2 boots of 60+ yards. **2013** Punted and handled holding duties on FGs and PATs for all 16 games as a rookie...Registered at least 1 50-yard punt in 14 of his 16 games and had 24 punts of 50+ for the season...Held on Blair Walsh's NFL-record 12th consecutive FG of 50+ yards at Wembley Stadium vs. Pittsburgh (9/29) during International Series game, a 54-yarder...Handled kickoff duties for Blair Walsh vs. Carolina (10/13)...Ranked 2nd in team rookie history with a 44.2 gross punting average...Finished 3rd in team rookie history with a 39.2 net average.

COLLEGE Appeared in 53 games at UCLA...Won back-to-back Pac-12 South Division Championships in 2011-12...Served as a special teams co-captain in 2012...Handled punting and kicking duties for UCLA...Ranks 2nd in UCLA history in punts (275), yardage (12,163) and punting average (44.23)...1st-Team All-Pac-12 as selected by the coaches in 2012, 2nd-Team All-Pac-12 in 2009, '10...Selected to play in the Senior Bowl...Named to The Sporting News All-Freshman team...As a senior, led Pac 12 punters with 35 punts inside the 20 (21 at or inside the opponent's 10-yard line)...Ranked 5th in the nation in gross punting average (44.3) in 2011...Earned the UCLA Tommy Prothro award in '11 for the Outstanding Special Teams Player, also shared the honor in 2009, '10...In 2010, ranked 1st in the Pac-10 and 4th in the NCAA in punting average...Recorded a career-long 81-yard punt at Arizona in 2009...Did not see action in 2008 as a redshirt.

PREP A 4-year letterman at Mountain Ridge HS in Glendale, AZ...Played WR, K and P...Was a Parade All-American, EA Sports 1st-Team All-American and ranked as the #1 kicker coming out of HS by ESPN.com...Appeared in the Under Armour All-American Game...As a senior, was selected All-Arizona and 1st-Team All-State...Team captain as a senior and named SA all-state as a K...Standout in soccer...Named All-Region in soccer in the 3 years that he participated...Selected as 2nd-Team All-State as a junior and Region Player of the Year.



LOCKE'S NFL TOTALS

| YearGP/GS | No | Yds | Gr Avg | Net Avg | Long | IN20 | 50+ | TBs |
|-----------------|-----|--------|--------|---------|------|------|-----|-----|
| 2013 (Min) 16/0 | 75 | 3,316 | 44.2 | 39.2 | 65 | 23 | 23 | З |
| 2014 (Min) 16/0 | 75 | 3,318 | 44.2 | 38.7 | 62 | 21 | 24 | 6 |
| 2015 (Min) 16/0 | 66 | 2,746 | 41.6 | 37.8 | 61 | 23 | 10 | 5 |
| Playoffs1/0 | 5 | 172 | 34.4 | 32.4 | 47 | 1 | 0 | 0 |
| 2016 (Min)5/0 | 28 | 1,220 | 43.6 | 39.9 | 62 | 13 | 12 | 2 |
| Totals53/0 | 249 | 10,772 | 43.3 | 38.6 | 65 | 81 | 69 | 16 |
| Playoffs1/0 | 5 | 172 | 34.4 | 32.4 | 47 | 1 | 0 | 0 |

SINGLE-GAME CAREER HIGHS

| Punts | |
|-------------------|---------------------------|
| Punting Yards | 397 at Baltimore, 12/8/13 |
| Punting Average | 56.7 at Chicago, 9/15/13 |
| Net Average | 50.3 at Miami, 12/21/14 |
| Long Punt | 65 at Chicago, 9/15/13 |
| Inside 20-Yd line | 5 vs. Green Bay, 9/18/16 |
| 50+ Yd Punts | 4 at Carolina, 9/25/16 |
| Kickoffs | 3 vs. Carolina, 10/13/13 |
| | |

LOCKED IN

Jeff Locke holds the franchise record for career net punting average with a 38.7-vard mark (min. 100 punts) and ranks 4th in team history with a 43.4 gross average (min. 100 punts). With 249 career punts, Locke has only yielded 16 touchbacks, a touchback mark of 6.4%, the 3rd-fewest in club history (min. 100 punts).

VIKINGS CAREER NET PUNTING AVERAGE (MIN. 100 PUNTS)

| RK | PLAYER (SEASONS) | NET AVERAGE |
|----|--------------------------|-------------|
| 1 | Jeff Locke (2013-16) | |
| 2 | Chris Kluwe (2005-12) | |
| 3 | Harry Newsome (1990-93) | |
| 4 | Mitch Berger (1996-2001) | |
| 5 | Mike Saxon (1994-95) | |

| RK | PLAYER (SEASONS) | GROSS AVERAGE |
|----|--------------------------|---------------|
| 1 | Chris Kluwe (2005-12) | |
| 2 | Harry Newsome (1990-93) | |
| 3 | Mitch Berger (1996-2001) | 43.5 |
| 4 | Jeff Locke (2013-16) | 43.4 |
| 5 | Bobby Walden (1964-67) | |

U.S. BANK STADIUM SIGNATURE ITEMS

Fans will have no shortage of entry points to Vikings home games at U.S. Bank Stadium, but without a doubt the most popular will be the Legacy Gate that is made up of the world's five largest doors on the stadium's west side. The doors are each 55 feet wide and will welcome fans in a larger-than-life way as they step inside U.S. Bank Stadium. The five glass doors stand between 75 and 95 feet tall and weigh 57,000 pounds each. Although the unique factor of the doors is the ability to pivot open. there are 10 smaller doors located within ability to pivot open, there are 10 smaller doors located within each larger door.









JAKE LONG #72

POSITION: TACKLE HEIGHT/WEIGHT: 6-7/312 DOB: 5-9-85 HOMETOWN: LAPPER, MI COLLEGE: MICHIGAN ACQUIRED: FA '16 NFL SEASON: 9 VIKINGS SEASON: 1

| 2016 GP/GS | Career GP/GS | Playoffs GP/GS |
|------------|--------------|----------------|
| 0/0 | 100/96 | 1/1 |

 \bullet Played with current teammates Sam Bradford (2013-14) and Shaun Hill (2014) in St. Louis and Joe Berger (2009-10) in Miami.

• Vikings Offensive Line Coach Tony Sparano was the Dolphins head coach for each of Long's 4 Pro Bowl seasons in Miami.

 3rd OT drafted No. 1 overall in NFL history, the 1st being 2001
 Pro Football Hall of Fame inductee, Vikings Ring of Honor member and 1968 Minnesota draft pick Ron Yary.

• 4th No. 1 overall pick since 1970 to earn **Pro Bowl** honors as a rookie and the 1st since 1981 (RB George Rogers – NO).

OFF THE FIELD Has a 2-year-old daughter with his wife Jackie...Hiked Mt. Tallac near Lake Tahoe with Jackie and her fahrer this offseason...Hosted a fundraiser for North Star Reach, which provides life-changing camp experiences to children with serious health challenges and their families free of charge, in Ann Arbor during the offseason...Younger brother, Joe, spent time with the Rams (2012), Steelers (2012-13), Bears (2013) and Lions (2014)...Older brother, John, is a teacher and football coach at Corunna (MI) High School...Majored in general studies at Michigan.

Honors Named First-Team All-Pro by the AP, The Sporting News, Sports Illustrated (Peter King) and the PFWA in 2010... Tabbed First-Team All-Pro by The Sporting News and Second-Team All-Pro by the AP in 2009...Received Pro Bowl honors in each of his 1st 4 seasons (2008-11) in the league.

PRO Has started 96 of 100 career games with the Dolphins, Rams and Falcons...Earned 4-consecutive (2008-11) Pro Bowl nods, First Team All-Pro honors (2010) and Second Team All-Pro accolades (2009)...Received the Dolphins Ed Block Courage Award in 2011.

2016 Joined the Vikings as a free agent on 10/11.

2015 Saw action in 4 games with Atlanta after signing with the team on 9/15.

2014 Appeared in 7 games (all starts) before being placed on injured reserve (10/28)...Helped produce 4 100-yard rushing games during the 7 games in which he played before suffering a season-ending knee injury at Kansas City (10/26)...Started for an offensive line that did not allow a sack and helped generate 102 rushing yards vs. Seattle (10/19)...Started for an offensive line that did not permit a sack and helped gain 448 total net yards (327 passing and 121 rushing) vs. Dallas (9/21).

2013 Started 15 games for an offensive line that surrendered the NFL's 8th-fewest sacks (36) and led the way for 9 100-yard rushing games, including 8 consecutive (Week 8-16)...Placed on injured reserve (12/25)...Started for an offensive line that helped gain 258 rushing yards vs. Chicago (11/24) and 200 rushing yards vs. Seattle (10/28).

2012 Started 12 games before being placed on injured reserve (12/4) after suffering a torn triceps vs. New England (12/2)... Started at LT and helped gain 185 rushing yards while not permitting a sack vs. NY Jets (9/23)...Started at LT on an offensive line that allowed just 1 sack and helped produce 452 total net yards (189 passing and 263 rushing) vs. Oakland (9/16).

2011 Earned his 4th-consecutive **Pro Bowl** nod after starting 14 games at LT on an offensive line that helped Reggie Bush rush for 1,086 yards...Dolphins ranked 11th in the NFL with 1,987 rushing yards for a 4.2 yards-per-carry average...Placed on injured reserve (12/28).

2010 Started all 16 games at LT for the 3rd straight season and earned **Pro Bowl** accolades for the 3rd straight year... Earned **First-Team All-Pro** by the *AP*, *The Sporting News*, *Sports Illustrated* (Peter King) and the *PFWA*...Played the last 7 games of the season with a shoulder harness after injuring his left shoulder vs. Tennessee (11/14)...Part of offnesive line that helped the team rush for 186 yards at Oakland (11/28).

2009 Started all 16 games at left tackle for the 2nd straight season...Named a starter on the AFC Pro Bowl squad...Became the 1st Dolphins offensive lineman to be selected to consecutive Pro Bowls since Richmond Webb was named to 7 straight (1990-96)...Named First-Team All-Pro by The Sporting News and Second-Team All-Pro by the AP...Anchored offensive line that paved the way for the NFL's 4th-ranked rushing attack... Played a key role as Dolphins gained 250 yards on the ground vs. Buffalo (10/4)...Member of an offensive line that did not allow a sack vs. Tampa (11/15) and at Carolina (11/19).

2008 Started all 16 games at LT and became the 4th No. 1 overall pick since 1970 to receive **Pro Bowl** recognition as a rookie and the 1st since 1981 (RB George Rogers, NO)....Joined Rogers, Houston Oilers RB Earl Campbell (1978) and Detroit Lions RB Billy Sims (1980) as top picks to earn Pro Bowl honors as rookies...Made his playoff debut in a starting role at left tackle in AFC Wild Card game vs. Baltimore (1/4/09)...Made his NFL debut in a starting role vs. NY. Jets (9/7).

COLLEGE 4-year (2004-07) letterman at Michigan, where he started 40 games, including his last 26 at LT...Was a 2-time team captain and the 1st Wolverine to receive Big Ten Offensive Lineman of the Year honors in consecutive seasons... Earned consensus first-team All-America honors...Finished second in the voting for the Lombardi Award and Outland Trophy...Was a unanimous First-Team All-Big Ten selection and named the league's Offensive Lineman of the Year for the 2nd straight season...Added Academic All-Big Ten honors... Earned first-team All-America accolades from The NFL Draft Report, American Football Coaches Association, Walter Camp Football Foundation, Football Writers Association of America, AP, Rivals.com and Sports Illustrated...Named the Big Ten's Offensive Lineman of the Year...Saw action in 12 games, starting the final 10 contests at right offensive tackle, as a redshirt freshman in 2004...Earned second-team All-Big Ten honors from the league's coaches and honorable mention from the media...Redshirted as a freshman in 2003, performing on the scout team.

PREP Attended Lapeer (Mich.) East High School, where he was a 3-year starter on the offensive line...Became the first player in school history to earn first-team all-state honors...Did not allow a quarterback sack in 3 seasons as a starter...Recorded 213 tackles, 11 sacks, 38 TFL and 9 FF...Rushed for 4 TDS...Also lettered in baseball, setting the school single-season home run and RBI records as a junior...Was also the starting center on the basketball team and broke the single-season record for shooting percentage during his junior year (62.3%).

PRIME PROTECTION

Entering Week 7, only 1 team has allowed fewer sacks than the Vikings. During the 2016 offseason, Minnesota invested in its offensive line, signing Alex Boone and Andre Smith. Jake Long became the Vikings' 3rd offensive line drafted in the 1st round (Smith and Matt Kalil) to appear on the 53-man roster in 2016.

FEWEST SACKS ALLOWED / 2016

| RK | TEAM | GAMES | SACKS | YARDS |
|----|---------------------|-------|-------|-------|
| 1. | Oakland Raiders | 6 | 7 | 25 |
| 2. | Minnesota Vikings | 5 | 8 | 66 |
| | New Orleans Saints | 5 | 8 | 57 |
| | Washington Redskins | 6 | 8 | 65 |
| 5. | Dallas Cowboys | 6 | 9 | 44 |
| | Green Bay Packers | 5 | 9 | 37 |
| | New York Jets | 5 | 9 | 30 |
| | Tennessee Titans | 6 | 9 | 55 |
| | | | | |

LONG'S CAREER GAMES/STARTS

| Long S CAREER GAMES/STARTS | |
|----------------------------|--------|
| Year | GP/GS |
| 2008 (Mia) | 16/16 |
| Playoffs | 1/1 |
| 2009 (Mia) | |
| 2010 (Mia) | |
| 2011 (Mia) | 14/14 |
| 2012 (Mia) | |
| 2013 (StL) | |
| 2014 (StL) | 7/7 |
| 2015 (Atl) | |
| 2016 (Min) | 0/0 |
| Totals | 100/96 |
| Playoffs | 1/1 |





KEVIN McDERMOTT #47

POSITION: LONG SNAPPER HEIGHT/WEIGHT: 6-5/240 DOB: 1-12-90 HOMETOWN: NASHVILLE, TN

| 2016 GP/GS | Career GP/GS | Playoffs GP/GS | 20 |
|------------|-----------------------------------|----------------|-----|
| 5/0 | 44/0 (16/0-SF; 7/0-BAL; 21/0-MIN) | 4/0 (1/0- MIN, | ACL |
| | | 2/0 CE) | , |

• Handled all snapping duties since joining the Vikings in 2015.

• Played in all 16 regular season games for the 49ers and 3 playoff games in 2013, advancing to the NFC Championship.

• College teammates with P Jeff Locke at UCLA, was primary long snapper for Locke in 2011 and 2012.

OFF THE FIELD Political science major at UCLA...Has 1 brother, Conor, a standout OT at UCLA...Enjoys fishing and watching movies in free time...Has a white lab named Cash... Was a 3-sport athlete at Ensworth HS, competing in football, basketball and lacrosse...Cot married during the 2015 offseason...Met his wife, Lauren, in college.

PRO Helped Vikings win NFC North title for first time since 2009 in his 1st season with Minnesota, taking over snapping duties for the entire regular season and Wild Card Playoff game...Joined Vikings on 4/6/15...Was teammates with 2016 Vikings free agent pickup Alex Boone in San Francisco...Played in 23 career games, including 16 as a rookie with the 49ers in 2013...Helped the 49ers advance to the NFC Championship game in 2013, while appearing in all 3 playoff contests.

2016 Handled all snapping duties thus far in 2016...Helped punt unit and Jeff Locke tie the team record for punts inside the 20 (5) vs. Green Bay (9/18)...Handled all snapping duties at Tennessee (9/11) and helped Blair Walsh connect on an NFLbest 4 FGs in Week 1.

2015 Took over long snapping duties during training camp and handled job throughout entire regular season and playoff game for the NFC North Champions...Snapped on Blair Walsh's NFL-leading 34 FGS during the season...Delivered snap on a pair of Walsh's game-winning FGS in consecutive games- a 36-yarder at Chicago (11/1) as time expired and a 40-yarder in OT vs. St. Louis (11/8)...Reunited during 2015 with college punter Jeff Locke, who serves as the Vikings holder.

COLLEGE: UCLA ACQUIRED: FA '15 NFL SEASON: 4 VIKINGS SEASON: 2

2014 Signed by Baltimore (10/20), after Morgan Cox tore his ACL...Played in 7 games for the Ravens from 10/26 to 12/14.

2013 Appeared in all 16 regular season and 3 playoff games for the 49ers during rookie campaign...Helped San Francisco advance to the NFC Championship Game at Seattle (1/19/14).

COLLEGE Appeared in 28 games as the long snapper in his final 2 seasons at UCLA...Snapped to Vikings P Jeff Locke during the 2011 and 2012 campaigns, was teammates with Locke all 5 years the duo attended UCLA...Saw action in all 14 games in 2012, working as the snapper on all kicks during the season... Received honorable mention Academic All-Pac-12 team for the 2nd-consecutive year, selected to play in the Casino del Sol Collegiate All-Star Game as a senior...Saw action in all 14 games during the 2011 campaign, working as the snapper on all kicks during the season named honorable mention Academic All-Pac-12 team...Served as a reserve long snapper/TE as a redshirt freshman and sophomore after not seeing any game arction as a true freshman in 2008.

PREP Played 4 seasons at Ensworth HS in Nashville, TN... Was team captain his senior year and a 3-time team captain for his basketball team...Was the 6th-ranked long snapper in the 2008 class by ProKicker.com...Was named to the TSSAA Basketball All-Region Tournament Team in 2008...Also played lacrosse for 3 seasons.

| McDERMOTT'S CAREER GAMES | |
|--|----|
| Year | GP |
| Year. 2013 (SF) | |
| Playoffs | З |
| Playoffs | 7 |
| 2015 (Min) | |
| Playoffs | |
| 2016 (Min) | 5 |
| Totals | |
| 2015 (wini) Playoffs 2016 (Min) Totals Playoffs Playoffs | 4 |

VIKINGS CARVE UP OPPONENTS ON THANKSGIVING

For the 4th time in team history the Vikings the team will travel to Detroit for a contest on Thanksgiving Day in 2016. The Vikings are 5-1 overall on games played on the holiday. The Vikings have not been featured on Thanksgiving Day since the 2000 season and have not been to the Motor City for Turkey Day since 1995, the only loss in the holiday series. The Vikings offense ruled the day in the 2000 game pictured at left when Randy Moss, Robert Smith, Cris Carter and Daunte Culpepper all celebrated the win with a drumstick.

VIKINGS THANKSGIVING DAY GAMES

| at Detroit, 11/27/69 | W, 27-0 |
|----------------------|--------------------|
| at Dallas, 11/26/87 | W, 44-38 (OT) |
| at Detroit, 11/24/87 | W, 23-0 |
| at Detroit, 11/23/95 | L, 38-44 |
| at Dallas, 11/26/98 | W, 46-36 |
| at Dallas, 11/23/00 | W, 27-15 |
| at Detroit, 11/24/16 | 11:30 a.m. CT, CBS |
| | |





JERICK McKINNON #21

POSITION: RUNNING BACK HEIGHT/WEIGHT: 5-9/205 DOB: 5-3-92 HOMETOWN: MARIETTA, GA

| 2016 GP/GS | Career GP/GS | Playoffs GP/GS |
|------------|--------------|----------------|
| 5/2 | 32/8 | 1/0 |

 Started 1st career game vs. Detroit (10/12/14), joining fellow rookie Teddy Bridgewater as the 1st QB/RB rookie starting tandem since 1961 for the Vikings when Fran Tarkenton and Tommy Mason (11/19/61) 1st achieved the feat.

• Notched 1st career 2-TD performance vs. NY Giants (12/27/15), scoring on runs of 7 and 68 yards.

OFF THE FIELD Majored in general studies and is a semester shy of earning his bachelor's degree...Actively involved with the Vikings Community Relations efforts...Took part in February 2016 Vikings Winterfest in Duluth, MN, visiting fans in Northern Minnesota...Led Minnesota Wild fans in the "Let's play hockey" chant on 2/7/15 vs. the Colorado Avalanche at the Xcel Energy Center...Brother, Lester Norwood, was a DB at Florida from 1998-2002...Nicknamed "Jet"...Changed jersey from #31 to #21 during 2016 offseason to honor his mom.

PRO Started 6 of the 11 games he played as rookie...Became the 7th Vikings rookie RB to run for 100+ yards twice in a season...His 135 yards rushing vs. Atlanta (9/28/14) is the 6th most by a Vikings rookie in team history...Started 1st career game vs. Detroit (10/12/14), joining fellow rookie Teddy Bridgewater as the 1st QB/RB rookie starting tandem since 1961 for the Vikings when Fran Tarkenton and Tormmy Mason opened the Detroit game on 11/19/61...Selected with the Vikings 2nd pick in the 3rd round of the 2014 Draft, the #96 overall selection... The pick was obtained as part of the Percy Harvin trade to Seattle in 2013.

2016 Career-high 20 rushing attempts for 36 yards vs. Houston (10/9)...Season-high 85 rushing yards on 18 attempts while scoring his 1st TD of the season vs. NY Giants (10/3)...Also caught 3 passes for 10 yards against the Giants...16 carries for 45 yards at Carolina (9/25) in his first significant playing time of the season on offense after Adrian Peterson was placed in IR...Carried the ball twice for 2 yards and caught 1 pass for -1 yard vs. Green Bay (9/18)...Tied for the team lead with 2 special teams tackles, caught 1 pass for 3 yards and had 1 carry for 6 yards at Tennessee (9/11).

2015 Continued role as Vikings change-of-pace RB and is a strong presence in the passing game out of the backfield... Played in all 16 games and saw action in his 1st career playoff game...Had most productive games late in the season with season-high 76 yards receiving vs. Chicago (12/20) and season-high 89 rushing yards vs. NY Giants (12/27)...Ran for career-high 2 TDs vs. NY Giants, scoring on a 7-yard rush and career-long 68-yard run...Scored 1st career TD on a 17-yard pass from Teddy Bridgewater in win over Chicago (12/20) and hauled in a career-long 30-yard pass in the game, ending the day with 4 catches for 76 yards...Averaged 5.2 yards per carry on his 52 rushing attempts for the season...In final 3 regular season games he had 24 offensive touches for 231 yards and 3 TDs, an average of 9.6 yards per touch (14-114-2 rushing, 9-117-1 receiving).

2014 Led team with a 4.8 yards-per-carry average and ranked 2nd on team in rushing yards despite only playing in 11 games with 6 starts...Had promising rookie campaign cut short by back injury, placed on injured reserve on 12/6...Ran for a pair of 100-yard games...Ranked 3rd in the NFC in rushing yards by a rookie and 8th in the NFL with 538...Posted 5th-longest COLLEGE: GEORGIA SOUTHERN ACQUIRED: D3b (#96) '14 NFL SEASON: 3 VIKINGS SEASON: 3

run by a rookie RB in the NFL in 2014, a 55-yard scamper vs. Atlanta (9/28)...Tied for 7th-most starts by rookie RB in team history...Missed game vs. Carolina (11/30) with back injury and went on injured reserve on 12/6...Played in season opener at St. Louis (9/7) and caught 1st career pass from Matt Cassel, a 1-yarder...Had 1st career game with rushing attempt and reception vs. New England (9/14)...Had most productive day of his career with 135 vards rushing on 18 carries with a long of 55 vs. Atlanta (9/28), posting the 6th-most rushing yards in a game by a Vikings rookie...His 55-yard jaunt is the 4th longest by a Vikings rookie in team history and he became the 1st Vikings rookie to break the 100-vard mark since Adrian Peterson in 2007...Started 1st career game vs. Detroit (10/12) and led team in rushing and receiving, with 40 yards on 11 carries and 42 yards on 6 receptions...Ran for 103 yards on 19 carries against Bills #1-ranked NFL rush defense at Buffalo (10/19), his 2nd game of 100+ yards in 4 weeks.

COLLEGE Dynamic player who lined up at multiple positions during his 47-game collegiate career with 31 starts...Started at QB, WR, RB and CB during his tenure at Georgia Southern ... Notched 17 career games with 100+ rushing yards...Ran for 3,899 career yards and 42 rushing TDs...Threw for 12 career TDs and caught 1 TD pass...As a sophomore, had 2 INTs at CB... Led team in rushing as a junior and senior...Named team MVP as a junior and senior...Scored winning TD as a senior as GSU won their 1st game over a BCS team at Florida, rushing for 125 yards on 9 carries against the Gators...As a junior, had 3rd-best single-season rushing mark in school history with 1,817 yards, trailing former Chicago Bear Adrian Peterson's school record by 115 yards...During sophomore season in 2011, started 7 of the 13 games he played in...Ended 2011 season with 705 all-purpose vards and 9 TDs, catching his lone career TD...Played in 10 games as a true freshman, seeing most action at QB and WR... Selected to play in 2014 Senior Bowl.

PREP Earned All-State honors at QB from Atlanta Journal-Constitution and from Georgia Sportwriters as an athlete after his senior season at Sprayberry High in Marietta, GA...Earned Region VII AAAA Player of the Year...Threw for 1,500 yards and ran for 1,300 as a senior...Standout in track, running 100m, 200m, 4X100 relay and competed in long jump.



lerick McKinnon and teammates visited fans during the 2016 Vikings Winterfest in Duluth, MN. The event gave the Vikings a chance to see fans in northerm Minnesota and celebrate the year-round activities that make living in Minnesota special.

McKINNON'S NFL TOTALS

| | RUSHING | | | |
|-----------------|---------|------|------|-----|
| Year GP/GS | No. | Yds. | Avg. | Lg |
| 2014 (Min) 11/6 | 113 | 538 | 4.8 | 55 |
| 2015 (Min) 16/0 | 52 | 271 | 5.2 | 68t |
| Playoffs 1/0 | 2 | 7 | 3.5 | 6 |
| 2016 (Min)5/2 | 57 | 174 | 3.1 | 25 |
| Total32/8 | 222 | 983 | 4.4 | 68t |
| Playoffs 1/0 | 2 | 7 | 3.5 | 6 |

SINGLE-GAME CAREER HIGHS

| Rushing Attempts | 20 vs. Houston, 10/9/16 |
|------------------|-----------------------------|
| Rushing Yards | 135 vs. Atlanta, 9/28/14 |
| Long Rush | 68t vs. NY Giants, 12/27/15 |
| Rushing TDs | 2 vs. NY Giants, 12/27/15 |
| Receptions | 6 vs. Detroit, 10/12/14 |
| Receiving Yards | 76 vs. Chicago, 12/20/15 |
| Long Catch | 30 vs. Chicago, 12/20/15 |
| Receiving TD | 1 vs. Chicago, 12/20/15 |

12/21 @Miami INJURED RESERVE

| | RECEIVING | | | | | | | | |
|----|-----------|------|------|----|----|--|--|--|--|
| TD | No. | Yds. | Avg. | Lg | TD | | | | |
| 0 | 27 | 135 | 5.0 | 17 | 0 | | | | |
| 2 | 21 | 173 | 8.2 | 30 | 1 | | | | |
| 0 | 3 | 22 | 7.3 | 9 | 0 | | | | |
| 1 | 7 | 24 | 3.4 | 10 | 0 | | | | |
| з | 55 | 332 | 6.0 | 30 | 1 | | | | |
| 0 | 3 | 22 | 7.3 | 9 | 0 | | | | |

McKINNON'S TOUCHDOWNS

| GAME | PLAY |
|-------------------------|-----------------------------|
| vs. Chicago, 12/20/15 | 17 pass from T. Bridgewater |
| vs. NY Giants, 12/27/15 | |
| vs. NY Giants, 10/3/16 | 4 run |
| Total | 4 (3 rushing, 1 receiving) |

| @ Buffalo, 10/19/1419/103/0 |
|-----------------------------|
| V3. Addited, 5/20/14 |

| | F | USHING | | | RECEIVING | | | | | |
|--------------------------------|-------|--------|------|----|-----------|-------|------|------|----|--|
| 2014Att. | Yards | Avg. | Long | TD | No. | Yards | Avg. | Long | TD | |
| 9/7 @ St. Louis | 1 | 5.2 | 1 | 0 | 0 | 0 | 0.0 | 0 | 0 | |
| 9/14 vs. New England2 | 7 | 3.5 | 4 | 0 | 2 | 5 | 2.5 | 3 | 0 | |
| 9/21 @ New Orleans | -1 | -0.5 | 1 | 0 | 2 | 9 | 4.5 | 7 | 0 | |
| 9/28 vs. Atlanta18 | 135 | 7.5 | 55 | 0 | 1 | 17 | 17.0 | 17 | 0 | |
| 10/2 @ Green Bay7 | 24 | 3.4 | 10 | 0 | 3 | 22 | 7.3 | 8 | 0 | |
| 10/12 vs. Detroit*11 | 40 | 3.6 | 9 | 0 | 6 | 42 | 7.0 | 13 | 0 | |
| 10/19 @ Buffalo*19 | 103 | 5.4 | 29 | 0 | 2 | -2 | -1.0 | 4 | 0 | |
| 10/26 @ Tampa Bay* 16 | 83 | 5.2 | 28 | 0 | 1 | -1 | -1 | -1 | 0 | |
| 11/2 vs. Washington* 14 | 54 | 3.9 | 15 | 0 | 3 | 14 | 4.7 | 15 | 0 | |
| 11/16 @ Chicago* 8 | 38 | 4.8 | 23 | 0 | 4 | 20 | 5.0 | 14 | 0 | |
| 11/23 vs. Green Bay* 15 | 54 | 3.6 | 10 | 0 | 3 | 9 | 3.0 | 8 | 0 | |
| 11/30 vs. Carolina INACTIVE | | | | | | | | | | |
| 12/7vs. NY JetsINJURED RESERVE | | | | | | | | | | |
| 12/14@ DetroitINJURED RESERVE | | | | | | | | | | |

| 12/28Vs. ChicagoINJURED RESERVE Totals GP/GS: 11/6 | | | | | | | | | |
|---|---|---|---|--|---|--|--|--|--|
| 538 | 4.8 | 55 | 0 | 27 | 135 | 5.0 | 17 | 0 | |
| 1 | RUSHING | | | | R | ECEIVING | | | |
| Yards | Avg. | Long | TD | No. | Yards | Avg. | Long | TD | |
| 20 | 6.7 | 15 | 0 | 2 | 8 | 4.0 | 10 | 0 | |
| 6 | 2.0 | 3 | 0 | 0 | 0 | 0.0 | 0 | 0 | |
| 18 | 3.0 | 9 | 0 | 0 | 0 | 0.0 | 0 | 0 | |
| 6 | 6.0 | 6 | 0 | 0 | 0 | 0.0 | 0 | 0 | |
| 2 | 2.0 | 2 | 0 | 0 | 0 | 0.0 | 0 | 0 | |
| 36 | 4.0 | 9 | 0 | 1 | 1 | 1.0 | 1 | 0 | |
| 18 | 9.0 | 16 | 0 | 0 | 0 | 0.0 | 0 | 0 | |
| 0 | 0.0 | 0 | 0 | 2 | 11 | 5.5 | 9 | 0 | |
| 0 | 0.0 | 0 | 0 | 1 | 7 | 7.0 | 7 | 0 | |
| 0 | 0.0 | 0 | 0 | 2 | 15 | 7.5 | 13 | 0 | |
| 33 | 6.6 | 10 | 0 | 0 | 0 | 0.0 | 0 | 0 | |
| 18 | 4.5 | 12 | 0 | 3 | 6 | 2.0 | 7 | 0 | |
| 0 | 0.0 | 0 | 0 | 1 | 8 | 8.0 | 8 | 0 | |
| 10 | 1.4 | 4 | 0 | 4 | 76 | 19.0 | 30 | 1 | |
| 89 | 12.7 | 68t | 2 | 2 | 8 | 4.0 | 7 | 0 | |
| 15 | 3.8 | 10 | 0 | 3 | 33 | 11.0 | 15 | 0 | |
| 271 | 5.2 | 68t | 2 | 21 | 173 | 8.2 | 30 | 1 | |
| | | | | | | | | | |
| 7 | 3.5 | 6 | 0 | 3 | 22 | 7.3 | 9 | 0 | |
| | 538 200 6 18 6 2 36 18 0 0 0 0 33 18 0 0 0 33 18 0 10 9 15 271 | 538 4.8 FUSHING 200 20 6.7 6 2.0 16 2.0 20 6.6 20 2.0 36 4.0 18 9.0 0 0.0 0 0.0 33 6.6 18 4.5 0 0.0 33 6.6 18 4.5 0 0.0 33 6.6 18 4.5 0 0.0 33 6.6 18 4.5 0 0.0 10 1.4 89 12.7 15 3.8 271 5.2 | 538 4.8 55 RUSHING Long Yards Avg. Long 20 6.7 15 6 2.0 3 6 6.0 6 2 2.0 2 36 4.0 9 18 9.0 16 0 0.0 0 0 0.0 0 3 6.6 10 18 4.5 12 0 0.0 0 13 6.6 10 14 4.4 4 89 1.2 68t 15 3.8 10 271 5.2 68t | 538 4.8 55 0 RUSHING CION TO 20 6.7 15 0 20 6.7 15 0 6 2.0 3 0 18 3.0 9 0 20 2.0 2 0 36 4.0 9 0 36 4.0 9 0 18 9.0 16 0 0 0.0 0 0 0 0.0 0 0 3 6.6 10 0 3 6.6 10 0 18 4.5 12 0 0 0.0 0 0 0 18 4.5 12 0 0 19 1.4 4 0 0 0 0 0 0 0 0 0 0 0 0 0 1 1< | 538 4.8 55 0 27 Russian Long TD No. 20 6.7 15 0 2 6 2.0 3 0 0 18 3.0 9 0 0 2 2.0 2 0 0 6 6.0 6 0 0 2 2.0 2 0 0 3 6.6 10 0 0 0 0.0 0 0 1 0 0.0 0 0 1 18 9.0 16 0 0 0 0.0 0 0 1 0 0.0 0 0 0 18 4.5 12 0 3 0 0.0 0 0 1 10 1.4 4 0 4 89 12.7 68t </td <td>538 4.8 55 0 27 135 R R R R R Yards Avg. Long T0 No. Yards 20 6.7 15 0 2 8 6 2.0 3 0 0 0 18 3.0 9 0 0 0 2 2.0 2 0 0 0 3 6.0 6 0 0 0 0 2 2.0 2 0 0 0 0 3 4.0 9 0 1 1 1 18 9.0 16 0 0 0 0 0 0.0 0 0 1 7 0 0 0.0 0 0 1 7 0 18 4.5 12 0 3 6 10</td> <td>538 4.8 55 0 27 135 5.0 RUSHING RECEIVING RECEIVING Yards Avg. Long TD No. Yards Avg. 20 6.7 15 0 2 8 4.0 6 2.0 3 0 0 0 0 18 3.0 9 0 0 0.0 0.0 6 6.0 6.0 0 0 0.0 0.0 2 2.0 2 0 0 0 0.0 36 4.0 9 0 1 1 1.0 18 9.0 16 0 0 0 0.0 18 9.0 16 0 0 0 0.0 0 0.0 0 2 15 7.5 33 6.6 10 0 0 0.0 18 4.5 12</td> <td>538 4.8 55 0 27 135 5.0 17 Yards Avg. Long TO No. Yards Avg. Long 20 6.7 15 0 2 8 4.0 10 6 2.0 3 0 0 0 0.0 0 8 3.0 9 0 0 0.0 0 0 6 6.0 6 0 0 0 0 0 2 2.0 2 0 0 0 0 0 2 2.0 2 0 0 0 0 0 3 4.0 9 0 1 1 1.0 1 18 9.0 16 0 0 0 0 0 0 0 0.0 0 1 7 7.0 7 7 0 0.0 0</td> | 538 4.8 55 0 27 135 R R R R R Yards Avg. Long T0 No. Yards 20 6.7 15 0 2 8 6 2.0 3 0 0 0 18 3.0 9 0 0 0 2 2.0 2 0 0 0 3 6.0 6 0 0 0 0 2 2.0 2 0 0 0 0 3 4.0 9 0 1 1 1 18 9.0 16 0 0 0 0 0 0.0 0 0 1 7 0 0 0.0 0 0 1 7 0 18 4.5 12 0 3 6 10 | 538 4.8 55 0 27 135 5.0 RUSHING RECEIVING RECEIVING Yards Avg. Long TD No. Yards Avg. 20 6.7 15 0 2 8 4.0 6 2.0 3 0 0 0 0 18 3.0 9 0 0 0.0 0.0 6 6.0 6.0 0 0 0.0 0.0 2 2.0 2 0 0 0 0.0 36 4.0 9 0 1 1 1.0 18 9.0 16 0 0 0 0.0 18 9.0 16 0 0 0 0.0 0 0.0 0 2 15 7.5 33 6.6 10 0 0 0.0 18 4.5 12 | 538 4.8 55 0 27 135 5.0 17 Yards Avg. Long TO No. Yards Avg. Long 20 6.7 15 0 2 8 4.0 10 6 2.0 3 0 0 0 0.0 0 8 3.0 9 0 0 0.0 0 0 6 6.0 6 0 0 0 0 0 2 2.0 2 0 0 0 0 0 2 2.0 2 0 0 0 0 0 3 4.0 9 0 1 1 1.0 1 18 9.0 16 0 0 0 0 0 0 0 0.0 0 1 7 7.0 7 7 0 0.0 0 | |

| | F | RUSHING | | RECEIVING | | | | | |
|------------------------|-------|---------|------|-----------|-----|-------|------|------|----|
| 2016Att. | Yards | Avg. | Long | TD | No. | Yards | Avg. | Long | TD |
| 9/11 @ Tennessee 1 | 6 | 6.0 | 6 | 0 | 1 | 3 | 3.0 | 3 | 0 |
| 9/18 vs. Green Bay2 | 2 | 1.0 | 2 | 0 | 1 | -1 | -1.0 | -1 | 0 |
| 9/25 @ Carolina16 | 45 | 2.8 | 14 | 0 | 1 | 2 | 2.0 | 2 | 0 |
| 10/3 vs. NY Giants* 16 | 85 | 4.7 | 25 | 1 | 3 | 10 | 3.3 | 6 | 0 |
| 10/9 vs. Houston20 | 36 | 1.8 | 8 | 0 | 1 | 10 | 10.0 | 10 | 0 |
| 10/23 @ Philadelphia | | | | | | | | | |
| 10/31 @ Chicago | | | | | | | | | |
| 11/6 vs. Detroit | | | | | | | | | |
| 11/13 @ Washington | | | | | | | | | |
| 11/20 vs. Arizona | | | | | | | | | |
| 11/24 @ Detroit | | | | | | | | | |
| 12/1 vs. Dallas | | | | | | | | | |
| 12/11 @ Jacksonville | | | | | | | | | |
| 12/18 vs. Indianapolis | | | | | | | | | |
| 12/24 @ Green Bay | | | | | | | | | |
| 1/1/17 vs. Chicago | | | | | | | | | |
| Totals GP/GS: 5/2 57 | 174 | 3.1 | 25 | 1 | 7 | 24 | 3.4 | 10 | 0 |



DAVID MORGAN #89

POSITION: TIGHT END HEIGHT/WEIGHT: 6-4/265 DOB: 5-19-93 HOMETOWN: MARBLE FALLS, TX

Playoffs GP/GS

0/0

COLLEGE: TEXAS-SAN ANTONIO ACQUIRED: DGb (#188) '16 NFL SEASON: R VIKINGS SEASON: R

| 2016 GP/GS Career G | 1/05 |
|---------------------|------|
| 3/0 3/0 | I |

• The 1st player ever drafted to the NFL in UTSA history, a football program that began in 2010.

• Garnered 2nd-Team All-America recognition as a senior, becoming the first UTSA Roadrunner to receive the honor.

OFF THE FIELD Earned business management degree and played final season of college ball as a graduate...Enjoys hunting and fishing...Father played football at Shippensburg... Aspires to a career in high school coaching...Is 2nd cousins with former PGA golfer Gil Morgan, a member of 2 Ryder Cup teams...UTSA played its home games at the Alamodome.

PRO The 1st player drafted from Texas-San Antonio in the history of the fledgling football program...Invited to 2016 Scouting Combine and to play in East-West Shrine Game but did not compete in game...Selected with Vikings 2nd choice in the 6th round (#188 overall).

2016 Inactive vs. Houston (10/9) and vs. NY Giants (10/3)... Appeared in his first NFL game at Tennessee (9/11)... Contributed on offense and special teams at Tennessee (9/11), vs Green Bay (9/18) and at Carolina (9/25).

COLLEGE Capped standout career at UTSA with best season as a senior...Hauled in 45 passes for 566 yards and 5 TDs as a senior...Bauned 2nd-Team All-America honors from USA TODAY...Named 2nd-Team All-Confrence USA as a senior and honorable mention as a junior...Set then school records with 9 receptions in a game, achieving the feat twice, at Arizona and vs. Louisiana Tech in 2015...Set school record with 2 TD receptions in a game vs. Louisiana Tech in 2015...Had career-high 109 receiving yards against Arizona...Started all 12 games he played in 2015...Opened 6 of the 9 games he played as a junior... Caught his lone TD of the season vs. Arizona and had seasonbest 5 receptions...Started 2 of the 11 games he played in 2013 after being sidelined for 2012 season by injury...Missed season opener as a sophomore in 2013 due to lingering injury...Caught 7 passes on the season...Redshirted in 2012 with seasonending injury...Saw action in all 10 games and started 2 as a true freshman...Made 1st career start at Sam Houston State... Hauled in career-long reception with 63-yard catch-and-run in season opener vs. Northeastern State...Scored 1st career TD on 10-yarder at Southern Utah.

PREP Earned 2nd-Team Class 4A All-State honors as a senior at Marble Falls (TX) High...Named 1st-Team All-CenTex and All-District 25-4A as a WR...Reeled in 14 TDs as a senior and 8 as a junior...All-District choice as a junior...Named Academic All-District 3 times and named Honoable Mention Academic All-State...Played basketball and soccer in high school.

MORGAN'S CAREER GAME-BY-GAME

| 2016No | Yards | Avg. | Lg | TD |
|------------------------|--------|------|----|----|
| 9/11 @ Tennessee 0 | 0 | 0.0 | 0 | 0 |
| 9/18 vs. Green Bay 0 | 0 | 0.0 | 0 | 0 |
| 9/25 @ Carolina 0 | 0 | 0.0 | 0 | 0 |
| 10/3 vs. NY Giants IN | ACTIVE | | | |
| 10/9 vs. Houston IN | ACTIVE | | | |
| 10/23 @ Philadelphia | | | | |
| 10/31 @ Chicago | | | | |
| 11/6 vs. Detroit | | | | |
| 11/13 @ Washington | | | | |
| 11/20 vs. Arizona | | | | |
| 11/24 @ Detroit | | | | |
| 12/1vs. Dallas | | | | |
| 12/11 @ Jacksonville | | | | |
| 12/18 vs. Indianapolis | | | | |
| 12/24 @ Green Bay | | | | |
| 1/1/17 vs. Chicago | | | | |
| Totals GP/GS: 3/0 0 | 0 | 0.0 | 0 | 0 |



CAPTAIN MUNNERLYN #24

POSITION: CORNERBACK HEIGHT/WEIGHT: 5-9/195 DOB: 4-10-88 HOMETOWN: MOBILE, AL

2016 GP/GS Career GP/GS Playoffs GP/GS 5/3 114/75 (77/50-CAR: 37/24-MIN)

2/1 (1/0-MIN. 1/1-CAR)

Has scored 6 career defensive TDs, 5 on INT returns and 1 FR.

· Holds Carolina Panthers career INT return TD record with 5 and twice tied for single-season record with 2, achieved in both 2012 and 2013.

• Broke open game at Green Bay (1/3/16) with 55-yard fumble recovery TD when Everson Griffen stripped Aaron Rodgers in the game that gave the Vikings the 2015 NFC North title.

· Has not missed a game in the past 4-plus seasons.

OFF THE FIELD Active with March of Dimes charities, a cause close to his heart as he was a premature baby himself...Majored in criminal justice at South Carolina...Was college teammates and roommates with former Viking LB Jasper Brinkley...Named after his great grandfather-Captain Moore...Married to Lakisha and has 2 sons. Captain and Champ. and daughter. Eden...Has hosted youth football camps in Mobile each season he's been in the NFL...Owns a trucking company, L4R Trucking...Is in the process of getting his real estate license.

PRO In his 1st season in purple, helped the Vikings defense improve from 31st to 7th in pass yards allowed during the 2014 campaign...Joined Minnesota as a free agent on 3/13/14... Has returned 5 of his 11 career INTs for TDs...2nd in NFL from 2010-14 with 5 INT return TDs...Scored 6th career TD, 1st by FR, in 2015 regular season finale at Green Bay (1/3/16)...Holds Panthers career INT return TD record with 5 and is tied for the club single-season record with 2, a feat he achieved in 2012 and in 2013, the only Panthers player to have multiple INT return TDs in a season twice...Helped Panthers win NFC South title in 2013 and earn #2 seed in NFC playoffs...Originally joined Panthers as a 7th-round (#216) pick in the 2009 NFL Draft.

HONORS Named 2015 Korey Stringer Good Guy Award winner by media covering the Vikings.

2016 Had 6 tackles (5 solo), 1 TFL and 1 pass defensed vs. Houston (10/9)...Started vs. NY Giants (10/3) and totaled 8 tackles... Started at nickel at Carolina (9/25), his former team. and had 6 tackles... Started at nickel and had 5 tackles, 1 TFL and 1 PD vs Green Bay (9/18)...Totaled 2 tackles at Tennessee (9/11).

2015 Settled into nickel back role, playing in all 16 games and playoff game with 5 starts...Had 2 INTs on the season and scored 1st career FR TD on a 55-yarder at Green Bay (1/3/16)... Helped Vikings rank #5 in the NFL in defensive points allowed at 18.9 ppg, a key element in the Vikings winning the NFC North title for the 1st time since 2009 and hosting a Wild Card Playoff game...Started games at Denver (10/4), at Oakland (11/15), vs. Green Bay (11/22), vs. Seattle (12/6) and vs. NY Giants (12/27)... Had season-best 7 tackles at Oakland (11/15) and at Arizona (12/20)...Snared INTs at Atlanta (11/29) and vs. NY Giants (12/27)...Posted 1st sack as a Viking vs. Green Bay (11/22) when he corralled Aaron Rodgers...Forced a fumble vs. Detroit (9/20) and had a FR vs. San Diego (9/27) and at Green Bay (1/3/16).

2014 Matched a career-high 16 starts in his 1st season as a Viking...Began his Viking career against St. Louis (9/7) in the season opener with 5 unassisted tackles in his 1st start as a Viking, helping the team to a 34-6 win...Recorded INTs in backto-back weeks against Mike Glennon (TB) and Robert Griffin III (Was.) 10/26 and 11/2, respectively...Finished the season tied for 4th on the team with 7 PDs...9th on the team with **COLLEGE: SOUTH CAROLINA** ACOUIRED: FA '14 NFL SEASON: 8 VIKINGS SEASON: 3

69 total tackles...Helped the Vikings defense improve from 31st in passing yards per game in 2013 to 7th during the 2014 campaign...Helped increase the INT total among all Viking DBs from 6 in 2013 to 12 in 2014.

2013 Started all 16 regular season games and NFC Divisional Playoff game vs. San Francisco, his 1st career playoff game ... Started all 16 games for 1st time in his career...Scored TDs on both INTs during the season, matching the team record for a single season, a mark he also tied in 2012...Helped Panthers defense rank #3 in the NFL in total defense...Ranked 3rd on team with 86 tackles and led club with 13 passes defensed... Led Panthers with 86 INT return yards...Had career-best 3.5 sacks...Scored TDs on INTs vs. St. Louis (10/20) and vs. NY lets (12/15)...Scored on INT vs. Rams on 1st play of the game, notching the 2nd-fastest score in Panthers franchise history, a mere :21 seconds into the game...Added a career-high 2.0 sacks along with the INT-return TD vs. NY Jets...Notched career-best 13 tackles at Miami (11/24)...Had 1.5 sacks on Drew Brees vs. New Orleans (12/22)...Forced a fumble on Adrian Peterson at Vikings (10/13).

2012 Started 11 of his 16 games during the season...Tied team record with 2 INT return TDs, taking back both INTs on the season for TDs...Notched 66 tackles for Panthers defense that ranked #10 in the NFL in total defense...Started 11 of the final 12 games of the season...Led team with 14 punt returns... Scored on 33-yard INT return TD vs. Seattle (10/7) and took back a Josh Freeman pass 74 yards for a score vs. Tampa Bay (11/18)...Had season-high 7 tackles vs. Denver (11/11) and at New Orleans (12/30).

2011 Started all 14 games he played...Notched 55 tackles and a pair of sacks, the first 2 sacks of his career...Missed final 2 games of season with hamstring injury, going on injured reserve on 12/23...Posted 1st career sack vs. New Orleans (10/9) when he caught Drew Brees on a blitz ... Caught Vikings QB Christian Ponder vs. Minnesota (10/30) and later in the game had a FF and FR on the same play against WR Percy Harvin.

2010 Played in all 16 and started 5 games...Led team with 10 passes defensed and tied for 2nd on club with 3 INTs... Scored 1st INT return TD at Cleveland (11/28), returning a lake Delhomme pass 30 yards for the score...Notched 1st career INT vs. Cincinnati (9/26) off Bengals QB Carson Palmer...Had 30 punt returns with a 10.9-yard average...Returned a pair of kickoffs during the season...Started 5 of the final 6 games of the season

2009 Saw action in 15 games and made 4 starts...Averaged 9.0 yards per return on 31 punt returns during the season ... Notched 1st career start vs. Buffalo (10/25)...Posted 1st career FR at New England (12/13)...Had a FF on Eli Manning at NY Giants (12/27)...Made NFL debut in season opener vs. Philadelphia (9/13)...Drafted in 7th round (#216) by Carolina.

COLLEGE Started 28 of his 36 career games at South Carolina...Declared for NFL Draft after his junior season...Had career 127 tackles, 5 INTs, 2.0 sacks and 19 PBU...Scored TD on an 81-vard blocked FG return vs. Kentucky as a junior in 2008 and also had 84-yard KOR during game...Named 1st-Team All-SEC in 2007...Started 6 games as a freshman in 2005.

PREP Standout at Murphy HS in Mobile. AL...Earned All-State as a senior and was All-Region 3 times...Helped team to a 10-2 mark as a senior and finished as regional runner-up...Won Class 6A state title in the 100m as a junior in high school.

MUNNERLYN'S NFL TOTALS

| | | Tackles | | | | | | | | Special |
|-----------------|------|---------|-------|-------|----------|-----|-----|-----|-------|---------|
| YearGP/GS | Solo | Asst. | Total | Sacks | INTs | PBU | TFL | QBH | FF/FR | Teams |
| 2009 (Car) 15/4 | 35 | 8 | 43 | 0.0 | 0 | 2 | | | 1/1 | 4 |
| 2010 (Car)16/5 | 41 | 6 | 47 | 0.0 | 3 (37) | 10 | | | 1/0 | 0 |
| 2011 (Car)14/14 | 36 | 19 | 55 | 2.0 | 0 | 7 | | | 1/1 | 6 |
| 2012 (Car)16/11 | 51 | 15 | 66 | 0.0 | 2 (107) | 6 | | | 0/0 | 2 |
| 2013 (Car)16/16 | 60 | 26 | 86 | 3.5 | 2 (86) | 13 | | 3 | 1/1 | 0 |
| Playoffs1/1 | 4 | 0 | 4 | 0.0 | 0 | 0 | | 0 | 0/0 | 0 |
| 2014 (Min)16/16 | 54 | 15 | 69 | 0.0 | 2 (1) | 7 | 1 | 0 | 0/1 | 1 |
| 2015 (Min)16/5 | 48 | 8 | 56 | 1.0 | 2 (30) | 7 | 4 | 3 | 1/2 | 0 |
| Playoffs1/0 | 2 | 0 | 2 | 0.0 | 0 | 0 | 0 | 0 | 0/0 | 0 |
| 2016 (Min)5/3 | 18 | 9 | 27 | 0.0 | 0 | 2 | 2 | 0 | 0/0 | 0 |
| Totals114/75 | 343 | 106 | 449 | 6.5 | 11 (261) | 54 | 7 | 6 | 5/6 | 13 |
| Playoffs2/1 | 6 | 0 | 6 | 0.0 | 0 | 0 | | 0 | 0/0 | 0 |

SINGLE-GAME CAREER HIGHS

| Tackles | 9 | 3x, last vs. New Orleans, 12/22/13 |
|--------------------|-------|------------------------------------|
| Solo Tackles | 8 | at Miami, 11/24/13 |
| Passes Defensed | 3 | at Seattle, 12/5/10 |
| Forced Fumble | 1 | 4x, last vs. Detroit, 9/20/15 |
| Fumble Recovery | 1 | 8x, last @ Green Bay, 1/3/16 |
| Long Fumble Return | . 55t | at Green Bay, 1/3/16 |
| Sacks | 2.0 | vs. NY Jets, 12/15/13 |
| Interception | 1 | 11x, last vs. NY Giants, 12/27/15 |
| Long INT Return | 74t | vs. Tampa Bay, 11/18/12 |

MUNNERLYN'S SACKS

| GAME | .QB | . SACK |
|---------------------------|------------------|--------|
| vs. New Orleans, 10/9/11 | Drew Brees | 1.0 |
| vs. Minnesota, 10/30/11 | Christian Ponder | 1.0 |
| vs. NY Jets, 12/15/13 | Geno Smith | 2.0 |
| vs. New Orleans, 12/22/13 | Drew Brees | 1.5 |
| vs. Green Bay, 11/22/15 | Aaron Rodgers | 1.0 |
| Total | - | 65 |

MUNNERLYN'S TOUCHDOWNS

| GAME | PLAY |
|-------------------------|------------------|
| at Cleveland, 11/28/10 | 37-yd INT return |
| vs. Seattle, 12/5/10 | 33-yd INT return |
| vs. Tampa Bay, 11/18/12 | 74-yd INT return |
| vs. St. Louis, 10/20/13 | 45-yd INT return |
| vs. NY Jets, 12/15/13 | 41-yd INT return |
| at Green Bay, 1/3/16 | 55-yd FR return |
| Total | |

| MUNNERLYN'S INTERCEPTIONS | | |
|---------------------------|----------------------|-----------|
| GAME | QB | INT (YDS) |
| vs. Cincinnati, 9/26/10 | . Carson Palmer | 1 (2) |
| at Cleveland, 11/28/10 | . Jake Delhomme | 1 (37t) |
| at Seattle, 12/5/10 | . Matt Hasselbeck. | 1 (-2) |
| vs. Seattle, 10/7/12 | . Russell Wilson | 1 (33t) |
| vs. Tampa Bay, 11/18/12 | . Josh Freeman | 1 (74t) |
| vs. St. Louis, 10/20/13 | . Sam Bradford | 1 (45t) |
| vs. NY Jets, 12/15/13 | . Geno Smith | 1 (41t) |
| at Tampa Bay, 10/26/14 | . Mike Glennon | 1 (0) |
| vs. Washington, 11/2/14 | . Robert Griffin III | |
| at Atlanta, 11/29/15 | . Matt Ryan | 1 (-2) |
| vs. NY Giants, 12/27/15 | . Eli Manning | 1 (32) |
| Total | _ | 11 (261) |



Captain Munnerlyn, who was born 3 months premature and spent the 1st full year of his life in the hospital, hosted a family impacted by premature birth at the team's facility during the 2016 offseason. Becca Hillstead introduced Munnerlyn to her twin daughters, Olivia and Layla, then 22 months old. At the time of their birth, Layla weighed 2.2 pounds and Olivia weighed just 13 ounces, about the size of a smart phone. Because of his personal experience, Munnerlyn said premature bables have a special place in his heart, which is why he's active with March of Dimes, a leading nonprofit organization for pregnancy and bably health.



TERENCE NEWMAN #23

POSITION: CORNERBACK HEIGHT/WEIGHT: 5-10/197 DOB: 9-4-78 Hometown: Salina, KS

 2016 CP/GS
 Career CP/GS
 Playoffs CP/GS

 5/5
 194/192 (133/131-DAL;41/41-CIN;
 8/7 (5/5-DAL; 2/1-CIN; 21/21-MIN)
 1/1-MIN)

• The Vikings most-senior defender, enters his 14th season.

• Played for Mike Zimmer in Dallas from 2003-06 and in Cincinnati from 2012-13 before joining the Vikings in 2015.

 2-time Pro Bowler ranks 1st among active DBs with 192 games played and 2nd among active NFL players with 41 career INTs.

OFF THE FIELD Active in community service throughout his career in both Dallas and Cincinnati, supporting many causes including Children's Cancer Fund, Leukemia and Lymphoma Society, American Diabetes Association and Salvation Army... Avid golfer...Started "Breakfast Buddies," a program similar to Big Brothers Big Sisters, in his hometown.

HONORS Pro Bowler in 2007 and 2009...Selected All-Rookie in 2003 by Pro Football Weekly...Named NFC Defensive Player of the Week after recording 3 INTs at Washington (12/14/03)... Named NFC Defensive Player of the Week after recording 2 INTs at Oakland (11/15/15).

PRO Has played in 193 games, starting 191...Twice named NFC Defensive Player of the Week in his career, once as a rookie and again in his 13th season...Drafted by Dallas in the 1st round (#5 overall) of the 2003 NFL draft ... 2-time Pro Bowl honoree (2007, 2009), has 40 career INTs...Has played more games than any other active NFL DB...Played for Vikings Head Coach Mike Zimmer in Dallas from 2003-06 and in Cincinnati from 2012-13...Played for Vikings LBs Coach Adam Zimmer when he was the Assistant DBs coach for the Bengals during the 2013 season...Helped Dallas rank in the top-10 in total defense 5 times in his 9 years as a Cowboy and aided Cincinnati to top-10 rankings 2 out of 3 years...Has been on 8 playoff teams, including 3 division-winning squads (Dallas - 2007, 2009; Minnesota 2015)...Has played in 8 career playoff games, starting 7... Appeared in 133 games with 131 starts recording 33 INTs with the Cowboys from 2003-11...Released by Dallas on 3/14/12 and signed with Cincinnati on 4/13/12...Grabbed 5 INTs and started all 41 games he appeared in with the Bengals over the 2013-14 seasons...Signed with the Vikings on 3/27/15.

2016 Posted 2 passes defensed vs. Houston (10/9), helping limit Will Fuller to 1 catch for 4 yards...Had 4 tackles (3 solo) vs. NY Giants (10/3)...Registered his 41st career INT and 5 tackles at Carolina (9/25)...Had 3 tackles and 2 PDs vs. Green Bay (9/18)...Corralled 7 tackles (6 solo) at Tennessee (9/11).

2015 Snared 3 INTs, his most since 2011 with Dallas...Started every game, including Wild Card Playoff...Opened 15 regular season games at LCB and 1 at S due to injuries in the defensive backfield, his 1st career start at S...Earned NFC Defensive Player of the Week after a 2-INT day in the win at Oakland (11/15), the 2nd time in his caerer winning the award and the 1st since 2003...Grabbed his 40th career INT at Atlanta (11/29).

PICK KINGS

Terence Newman is ranked 2nd among all active NFL players with 41 INTs, 20 of which have come with Mike Zimmer as his defensive coordinator or head coach (12 in DAL, 4 in CIN, 4 in MIN).

INTERCEPTION LEADERS AMONG ACTIVE PLAYERS

| PLAYER INTs | |
|---|--|
| 1) DeAngelo Hall, CB, Washington (IR)43 | |
| 2) Terence Newman, CB, Minnesota41 | |
| 3) Antonio Cromartie, CB, Free Agent | |

COLLEGE: KANSAS STATE ACQUIRED: FA '15 NFL SEASON: 14 VIKINGS SEASON: 2

Helped the Vikings rank #5 in the NFL in defensive points allowed at 18.9...Led Vikings with 3 INTs...His 76 tackles are his most since 2010 in Dallas when he posted 81...Had 12 tackles, matching his career high, at Chicago (11/1)...Notched 6th career multi-INT game at Oakland (11/15).

2014 Started all 13 games he appeared in...Led Cincinnati with 14 PDs...Added 71 tackles, 5th on the team...Recorded 11NT on the season, picking off Josh McCown at Tampa Bay (11/30)... Had season highs in tackles (10) and PDs (3) and recorded his Ione special teams tackle of the year vs. Atlanta (9/14)...Did not start and had 3 tackles and 1 PD in the Wild Card playoff loss at Indianapolis (1/4/15).

2013 Played in and started 13 games...Logged 51 tackles and 2 INTs...Ranked 2nd on the team with 14 PDs...Had a seasonhigh 6 tackles, 1 INT and returned a fumble 58 yards for the game winning TD vs. Green Bay (9/22)...Was inactive due to injury for the final 3 regular season games and for the Wild Card loss vs. San Diego.

2012 Started all 15 games he appeared in...Had 75 tackles, 2 INTs and a team-leading 14 PDs...Snared both INTs on the season and tied a career high with 4 PDs against Peyton Manning when hosting the Broncos (11/4)...His 2-INT output marked his 5th career multi-INT game in his career...Started in the Wild Card playoff loss at Houston (1/5/13) tallying 7 tackles and 1 PD.

2011 Missed the 1st 2 games of the season with an injury and started the remaining 14 games...Tied for the team lead with 4 INTs and 10 PDs...Corralled 57 tackles...Intercepted 2 passes vs. Buffalo (11/13), including one returned 43 yards for a TD.

2010 Started all 16 games...Totaled career highs in tackles (81) and INTs (5)...Had 2 INTs at Philadelphia (1/2/11) in the season finale, his 3rd multi-INT game of this career.

2009 Started all 16 games en route to his 2nd Pro Bowl nod... Had 68 tackles, 3 INTs and a career-high 21 PDs helping the Cowboys to an 11-5 record and the NFC East crown...Forced a career-best 3 fumbles...Returned an INT 27 yards for a TD vs. Carolina (9/28)...Started both playoff contests, a Wild Card victory vs. Philadelphia (1/9/10) and a Divisional Round loss at Minnesota (1/17/10).

2008 Appeared and started in 10 games, missing time due to groin and abdominal injuries...Had 39 tackles, 4 INTs and 13 PDs for the NFL's 5th ranked passing defense...Intercepted Eli Manning 2 times vs. the NY Giants (12/14).

2007 Earned 1st Pro Bowl selection helping Dallas secure the NFC East with a 13-3 record...Played in 13 games and started 11...Tallied 62 tackles with 4 INTS...Recorded a career high with 129 INT return yards on the season, including a 70-yard return at Buffalo (10/8) and a 50-yard TD, his 1st career INT TD, vs. NY Jets (11/22)...Had an INT in 3 consecutive games picking off passes vs. Washington (11/18), vs. NY Jets (11/22) and vs. Green Bay (11/29)...Cowboys defense finished 9th in total defense... Started Divisional Round Ioss vs. NY Giants (11/3/08).

2006 Started all 16 games for the 4th consecutive season... Had 66 tackles and 1 INT...Helped Dallas to a 9-7 record and a Wild Card berth...Had most prolific season as a punt returner averaging 10.1 yards on 20 returns, including a 56-yard TD vs. Detroit (12/31)...Started the Wild Card loss at Seattle (1/6/07) and totaled 6 tackles and 2 PDs in his 2nd playoff appearance.

2005 Started all 16 games...Recorded 70 tackles, 3 INTs, 15 PDs and 1 sack...Returned 10 punts for 55 yards...Recorded 2nd career sack bringing down Donovan McNabb vs. Philadelphia (10/9). **2004** Started all 16 games...Totaled 66 tackles and set a career high with 12 tackles vs. Pittsburgh (10/17)...Led the team with 4 INTs becoming the 1st Cowboy since Everson Walls (1981-82) to lead the team outright in consecutive seasons.

2003 Started all 16 games for the NFL's top-ranked defense, earning All-Rookie honors by *Pro Football Weekly...*Recorded 80 tackles and 4 INTs helping Dallas rank 1st in pass defense for the 3rd time in team history...Had a career day picking off Tim Hasselbeck 3 times at Washington (12/14) and was named NFC Defensive Player of the Week....Helped Dallas to 10-6 record and a playoff berth...Started 1st playoff game in the Wild Card loss at Carolina (1/3/04).

COLLEGE Played 4 seasons (1999-2002) at Kansas State... Redshirted in 1998...A consensus All-America selection and

_ ..

NEWMAN'S NFL TOTALS

the 1st Kansas State player to win the Jim Thorpe Award as nation's top DB...Named the Big 12 Defensivie Player of the Year as a senior...Holds career totals of 133 tackles, 10 INTs and 32 PDs...Was tearmates with former Vikings LB Ben Leber at Kansas State from 1999-2001...Also participated in track, setting a school record in the 100-meter dash (10.20 seconds) and winning 2 Big 12 100-meter championships.

PREP Helped Central HS in Salinas, KS capture the 1996 football State Championship vs. Liberal HS...Lettered twice in football, 3 times in track, 3 times in basketball and once in baseball for the Mustangs...State champion in the 100, 200, 400 and 2nd in the long jump...Was heavily recruited for track, receiving offers from nearly every top program.

. .

| | | Tackles | | | | | | | | Special |
|------------------|------|---------|-------|-------|------|-----|------|-----|-------|---------|
| Year GP/GS | Solo | Asst. | Total | Sacks | INTs | PBU | TFL | QBH | FF/FR | Teams |
| 2003 (Dal)16/16 | 69 | 11 | 80 | 1.0 | 4 | 14 | 2.5 | - | 0/1 | 0 |
| Playoffs1/1 | 5 | 0 | 5 | 0.0 | 0 | 0 | 0.0 | - | 0/0 | 0 |
| 2004 (Dal)16/16 | 61 | 5 | 66 | 0.0 | 4 | 13 | 1.0 | - | 2/0 | 0 |
| 2005 (Dal)16/16 | 55 | 15 | 70 | 1.0 | 3 | 15 | 1.0 | - | 1/4 | 0 |
| 2006 (Dal)16/16 | 54 | 12 | 66 | 0.0 | 1 | 12 | 1.0 | - | 0/0 | 1 |
| Playoffs1/1 | 5 | 1 | 6 | 0.0 | 0 | 1 | 0.0 | - | 0/0 | 0 |
| 2007 (Dal) 13/11 | 51 | 11 | 62 | 0.0 | 4 | 15 | 0.0 | - | 1/0 | 0 |
| Playoffs1/1 | 0 | 0 | 0 | 0.0 | 0 | 0 | 0.0 | - | 0/0 | 0 |
| 2008 (Dal)10/10 | 31 | 8 | 39 | 0.0 | 4 | 13 | 3.0 | - | 0/1 | 0 |
| 2009 (Dal)16/16 | 54 | 14 | 68 | 0.0 | 3 | 21 | 2.0 | - | 3/0 | 0 |
| Playoffs2/2 | 8 | 2 | 10 | 0.0 | 0 | 1 | 0.0 | - | 0/0 | 0 |
| 2010 (Dal)16/16 | 67 | 14 | 81 | 0.0 | 5 | 14 | 2.0 | - | 0/1 | 0 |
| 2011 (Dal)14/14 | 40 | 17 | 57 | 0.0 | 4 | 10 | 1.0 | - | 0/1 | 0 |
| 2012 (Cin) 15/15 | 49 | 26 | 75 | 0.0 | 2 | 14 | 4.0 | - | 1/2 | 2 |
| Playoffs1/1 | 7 | 0 | 7 | 0.0 | 0 | 1 | 0.0 | - | 0/0 | 0 |
| 2013 (Cin)13/13 | 44 | 7 | 51 | 0.0 | 2 | 14 | 4.0 | - | 0/1 | 0 |
| PlayoffsInactive | | | | | | | | | | |
| 2014 (Cin)13/13 | 47 | 24 | 71 | 0.0 | 1 | 14 | 0.0 | - | 0/0 | 0 |
| Playoffs1/0 | 3 | 0 | 3 | 0.0 | 0 | 1 | 0.0 | - | 0/0 | 0 |
| 2015 (Min)16/16 | 58 | 18 | 76 | 0.0 | 3 | 14 | 3.0 | - | 0/0 | 0 |
| Playoffs1/1 | 1 | 0 | 1 | 0.0 | 0 | 0 | 0.0 | - | 0/0 | 0 |
| 2016 (Min)5/5 | 15 | 4 | 19 | 0.0 | 1 | 5 | 0.0 | - | 0/0 | 0 |
| Totals 193/191 | 695 | 186 | 881 | 2.0 | 41 | 188 | 24.5 | 1.0 | 8/11 | 3 |
| Playoffs 8/7 | 29 | 3 | 32 | 0.0 | 0 | 4 | 0.0 | - | 0/0 | 0 |
| | | | | | | | | | | |

PUNT RETURNS

| Year GP/GS | No. | Yds. | Avg. | Lg | TD |
|------------------|-----|------|------|-----|----|
| 2004 (Dal) 16/16 | 2 | 13 | 6.5 | 7 | 0 |
| 2005 (Dal) 16/16 | 10 | 55 | 5.5 | 26 | 0 |
| 2006 (Dal) 16/16 | 20 | 202 | 10.1 | 56t | 1 |
| Playoffs 1/1 | 1 | 17 | 17.0 | 17 | 0 |
| 2007 (Dal)13/11 | 4 | 26 | 6.5 | 13 | 0 |
| 2009 (Dal) 16/16 | 2 | -11 | -5.5 | 0 | 0 |
| Total16/16 | 38 | 285 | 7.5 | 56t | 1 |
| Playoffs1/1 | 1 | 17 | 17.0 | 17 | 0 |
| | | | | | |

SINGLE-GAME CAREER HIGHS

| Tacklesvs. Pittsburg | h, 10/17/04 | |
|-----------------------------------|-------------------------------|---|
| Solo Tackles11vs. Pittsburg | h, 10/17/04 | |
| Passes Defensed5at Oakland, 1 | 1/15/15 | P |
| Forced Fumble 1 8x, last vs. C | leveland, 9/16/12 | 1 |
| Fumble Recovery2vs. Denver, 11 | 1/24/05 | |
| Sacks vs. Arizona, 1 | i0/5/03; vs. | |
| Philadelphia, | , 10/9/05 | |
| Interception | on, 12/14/03 | |
| Long INT Return70 at Buffalo 10 | /8/07 | |
| Punt Returns3 | IY Jets, 11/22/07 | ì |
| Punt Return Yards56vs. Detroit, 1 | 2/31/06 | |
| Long Punt Return | 2/31/06 | ļ |
| Punt Return Avg 13.3vs. Washing | ton, 9/17/06 (min. 3 returns) | i |
| Punt Return TD 1vs. Detroit, 1 | 2/31/06 | |
| | | |



| NEWMAN'S INTERCEPTIONS GAMEINT |
|---|
| at NY Giants, 9/15/03 Kerry Collins |
| at Washington, 12/14/03 Tim Hasselbeck |
| vs. Cleveland, 9/19/04 Jeff Garcia |
| vs. Chicago, 11/25/04 Jonathan Quinn |
| at Philadelphia, 12/19/04 Jonavian Guinn |
| vs. Washington, 12/26/04 Patrick Ramsey |
| vs. Washington, 9/19/05 Mark Brunell |
| at Seattle, 10/23/05 Drew Bledsoe |
| vs. Denver, 11/24/05 Jake Plummer |
| vs. NY Giants, 10/23/06 Eli Manning1 (4) |
| at Buffalo, 10/8/07 Trent Edwards |
| vs. Washington, 11/18/07 Jason Campbell |
| vs. NY Jets, 11/22/07 Kellen Clemens |
| vs. Green Bay, 11/22/07 Rett Favre |
| at Washington, 11/16/08. Jason Campbell |
| vs. Seattle, 11/27/08 Matt Hasselbeck |
| |
| vs. NY Giants, 12/14/08 Eli Manning |
| vs. Carolina, 9/28/09 Jake Delhomme |
| vs. San Diego, 12/13/09 Philip Rivers |
| at Washington, 12/27/09 Jason Campbell |
| vs. NY Giants, 10/25/10 Eli Manning1 (30) |
| vs. Detroit, 11/21/10 Shaun Hill |
| vs. Washington, 12/19/10 Rex Grossman |
| at Philadelphia, 1/2/11 Kevin Kolb |
| at New England, 10/16/11 Torn Brady 1 (1) |

| GAME | OB | INT |
|---------------------------|------------|-------------------|
| vs. Seattle, 11/6/11 | | |
| vs. Buffalo, 11/13/11 | | |
| vs. Denver, 11/4/12 | | |
| at Baltimore, 11/10/13 | Ine Flarro | 1 (9) |
| vs. Green Bay, 9/22/13 | | |
| at Tampa Bay, 11/30/14 | | |
| at Oakland, 11/15/15 | | |
| at Atlanta, 11/29/15 | | |
| at Carolina, 9/25/16 | | |
| Total | | |
| 10tal | | |
| | | |
| NEWMAN'S SACKS | 0.0 | CACHE |
| GAME | UR | SALKS |
| vs. Arizona, 10/5/03 | | |
| vs. Philadelphia, 10/9/05 | | |
| Total | | 2.0 |
| | | |
| NEWMAN'S TOUCHDOWNS | | |
| GAME | | PLAY |
| vs. Detroit, 12/31/06 | ! | 56-yd punt return |
| vs. NY Jets, 11/22/07 | | |
| vs. Carolina, 9/28/09 | | |
| vs. Buffalo, 11/13/11 | | .43-yd INT return |

vs. Green Bay, 9/22/13.....



CORDARRELLE PATTERSON #84

POSITION: WIDE RECEIVER HEIGHT/WEIGHT: 6-2/220 DOB: 3-17-91 HOMETOWN: ROCK HILL, SC

Playoffs GP/GS

1/N

COLLEGE: TENNESSEE ACQUIRED: D1c (#29) '13 NFL SEASON: 4 VIKINGS SEASON: 4

2016 GP/GS Career GP/GS 5/2

53/16

· Set Vikings record and tied NFL mark with 109-yard KO return on opening kickoff vs. Green Bay (10/27/13), setting mark for longest NFL KO return and tying the longest play in NFL history.

 Tied for Vikings team record with 2 KOR TDs in a season (2013, 2015) and is 1 shy of the Vikings career KOR TD record (5).

· Earned 2013 1st-Team AP All-Pro honors and Pro Bowl berth, only the 3rd Vikings rookie to earn 1st-Team honors from the AP.

OFF THE FIELD Majored in communications at UT and returned to campus in 2014 offseason...Has a daughter, Cienna...Threw out 1st pitch at Twins game vs. Kansas City in April 2014...Active in the local sports scene, regularly attending Wild, Timberwolves and Twins games...Responded to a 1st-grader's request for a visit to a Maple Grove, MN school in May 2014...Shares hometown of Rock Hill. SC. with fellow NFL 1st-rounders Jadeveon Clowney and Stephon Gilmore...Junior college teammate with Vikings DT Toby Johnson at Hutchinson CC where and a fellow Blue Dragon alum with Vikings QB Shaun Hill.

HONORS Named 1st-Team All-Pro by PFWA in 2015...Named 1st-Team All-Pro by Associated Press in 2013...Selected to Pro Bowl in 2013...Voted Vikings Special Teams MVP and Vikings Children's Fund Rookie of the Year by teammates in 2013...NFC Special Teams Player of the Month in September 2013...NFC Special Teams Player of the Week vs. Green Bay (10/27/13)... NFL Offensive Rookie of the Month in December 2013.

PRO Earned 1st-Team All-Pro honors from Associated Press and selected to Pro Bowl in 2013...Only the 3rd Vikings rookie to be 1st-Team AP All-Pro in team history, joining Randy Moss (1998) and Blair Walsh (2012)...Scored 9 TDs, 4th most by a rookie in Vikings history...Scored a TD in each of the final 5 games of rookie season...Scored 3 different ways during his rookie season- rushing, receiving and return- only the 6th player in team history to achieve the feat and the 1st rookie...Scored 1st career TD in his 2nd career game with a 105-yard KO return TD at Chicago (9/15/13)...Scored 2nd career TD with a 109-vard KO return vs. Green Bay (10/27/13), setting Vikings record for longest play in team history, matching team record for most KO return TDs in a season with 2 and tied an NFL record for the longest play in league history...Both kickoff return TDs as a rookie were on the opening kickoff of the game ... Set NFL record for most rushing yards in a single game by a WR with 102 at St. Louis (9/7/14)...67-yard rushing TD was a career long and the longest scoring rush by a WR in team history...1st WR in the NFL to have a 35+ yard TD rush in 3 consecutive games (35t at Cin., 12/22/13, 50t vs. Det., 12/29/13, 67t at StL, 9/7/14)...1st WR in NFL history with 50+ yard TD rushes in back-to-back games (50t vs. Det., 12/29/13, 67t at StL, 9/7/14)...Has 4 career rushing TD, which ties Percy Harvin for most rushing TDs in team history by a WR...Acquired with #29 overall pick in 2013 Draft after a trade with New England, giving the Vikings 3 picks in the 1st round for only the 2nd time in franchise history, the last coming in 1967...Was the 3rd WR drafted in 2013...Scored the final 2 TDs in the Metrodome scoring twice in the finale vs. the Lions (12/29/13), a 50-yard rush and an 8-yard reception.

2016 Started and had 4 receptions for 39 yards and 1 TD vs. Houston (10/9), his 1st receiving TD since 10/19/14 at Buffalo... Added 1 rush for 7 yards, 1 KR for 17 yards and 1 special teams tackle against the Texans...Caught 5 passes for 38 yards and had 1 rush for 2 yards vs. NY Giants (10/3)...Started his 1st game of the season at Carolina (9/25)...Had 1 catch for 8 yards and saw his 1st career action as a gunner on the punt unit, recording 1 tackle and downing a punt at the 2-yard line against the Panthers...Returned 2 kicks for 62 yards, inculding a 37-yarder, and had 1 carry for -2 yards vs. Green Bay (9/18)...Returned a kick 61 yards to open the 3rd quarter at Tennessee (9/11)... Caught 1 pass for 6 yards, had 1 carry for 8 yards and returned a punt for 9 yards after PR Marcus Sherels handed him the ball on a reverse...Touched the ball in 4 different ways (rush, reception, PR, KR) for the 1st time in NFL career.

2015 Moved his career KO return TDs total to 4, matching the Vikings club record with 2 on the season...His 2 KOR TDs on the season match his own total from 2013 and Percy Harvin in 2009...Named to **PFWA All-Pro** team after leading the NFL with a 31.8 KOR avg on the season...Led NFL with 2 KOR TDs... Is 1 career KOR TD shy of Vikings franchise record held by Percy Harvin (5)...His 31.8 KOR avg. was 2nd in team history behind his own 32.4 set in 2013...Has led the NFL in KOR avg. 2 times in his career, the only Vikings player to achieve the feat once...Had KOR TDs of 101t vs. Seattle (12/6) and 93t at Oakland (11/15).

2014 Set NFL record for most rushing yards in a single game by a WR with 102 at St. Louis (9/7)...67-yard rushing TD was a career-long and the longest scoring rush by a WR in team history...Has 4 career rushing TDs, which ties Percy Harvin for most rushing TDs in team history by a WR...Finished the season with 384 receiving yards on 33 receptions and 1 TD (at Buffalo, 10/19)...Season-high 6 receptions and 84 receiving yards at Tampa Bay (10/26)...Rushed 10 times for 117 yards with 1 TD for the season...Finished 6th in the NFL, 2nd in NFC, with a 25.5 kick returm average...Long kick return on the season was S1 yards at Detroit (12/14).

2013 Led NFL and set Vikings record with 32.4-yard average on KO returns...Set team record with 1,393 kickoff return yards in a season, a mark held by Buster Rhymes since 1985...Tied longest play in NFL history and set longest KO return with 109-yarder vs. Green Bay (10/27) and took opening kickoff at Chicago (9/15) back 105 yards for a TD in his 2nd career game...Tied Vikings record with 2 KO return TDs in a season...Scored TDs 3 different ways during season- rushing, receiving and returning- only the 6th Viking to do so and the 1st rookie in team history...The 1st

NFL player with a 100+ KO return TD, a 75+ receiving TD and a 50+ rushing TD...Scored 9 TDs on the season, the 4th-most by a rookie in team history...Notched career-high 141 receiving yards, the 2nd-most by a 2013 rookie, and hauled in 79-yard TD from Matt Cassel at Baltimore (12/8), the 3rd-longest reception by a Vikings rookie in team history...Posted longest rushing TD and 2nd-longest rush by a Vikings WR with a 50-yarder vs. Detroit (12/29) in the final game at the Metrodome and caught an 8-yard TD, scoring the final 2 TDs in Dome history...Set an NFL record since the 1970 merger and a Vikings record for most rushing TDs by a WR in a season with 3...Caught 1st career pass from Christian Ponder for 10-yard gain at Detroit (9/8) in season opener.

COLLEGE In his lone season of Division I football, earned All-SEC honors and started all 12 games for Tennessee...Tabbed as 1st-Team All-SEC by Associated Press as an All-Purpose Player...Earned 1st-Team All-SEC All-Purpose Player by conference coaches and 2nd-Team Return Specialist by the coaches... Set UT record with 1,858 all-purpose yards, breaking record set by Reggie Cobb in 1987...Became 1st player in NCAA to score a D 4 different ways in a season since 2008 (receiving, rushing, PR, KOR)...Was rated the #1 JUCO WR recruit coming out of Hutchinson CC and #4 overall JUCO prospect...Earned NJCAA All-America honors both seasons at Hutchinson CC...Ran on Hutch track team...Teammates with current Vikings DT Toby Johnson at Hutchinson CC during 2011 season.

PREP Standout WR at Northwestern High in Rock Hill, SC... Helped lead team to Class 4A Division II state title game as a senior in 2008...Named All-State as a senior...High school teammate with future UT teammate QB Justin Worley... Attended North Carolina Tech Christian Academy in 2010.

PATTERSON'S NFL TOTALS

| | RECEIVING | | | | | | |
|----------------|-----------|------|------|-----|--|--|--|
| Year GP/GS | No. | Yds. | Avg. | Lg | | | |
| 2013 (Min)16/6 | 45 | 469 | 10.4 | 79t | | | |
| 2014 (Min)16/7 | 33 | 384 | 11.6 | 28 | | | |
| 2015 (Min)16/1 | 2 | 10 | 5.0 | 9 | | | |
| Playoffs 1/0 | 0 | 0 | 0.0 | 0 | | | |
| 2016 (Min)5/2 | 11 | 91 | 8.3 | 21 | | | |
| Total53/16 | 91 | 954 | 10.5 | 79t | | | |
| Playoffs 1/0 | 0 | 0 | 0.0 | 0 | | | |

| | | KICKOFF RETURNS | | | | | | | |
|------------|-------|-----------------|-------|------|------|----|--|--|--|
| Year | GP/GS | No. | Yds. | Avg. | Lg | TD | | | |
| 2013 (Min) | 16/6 | 43 | 1,393 | 32.4 | 109t | 2 | | | |
| 2014 (Min |)16/7 | 34 | 871 | 25.6 | 51 | 0 | | | |
| 2015 (Min) |)16/1 | 32 | 1,019 | 31.8 | 101t | 2 | | | |
| Playoffs | 1/0 | 3 | 65 | 21.7 | 34 | 0 | | | |
| 2016 (Min) |)5/2 | 7 | 209 | 29.9 | 61 | 0 | | | |
| Total | | 116 | 3,492 | 30.1 | 109t | 4 | | | |
| Playoffs | 1/0 | 3 | 65 | 21.7 | 34 | 0 | | | |

SINGLE-GAME CAREER HIGHS

| Receptions8 at Green Bay, 11/24/13 Receiving Yards | vs. Seat vs. Hou Total |
|--|--|
| Receiving TD | 1/7/14 |
| Rushing Yards 102 at St. Louis, 9/7/14 Long Rush 67t at St. Louis, 9/7/14 Rushing TD 1 4x, last at St. Louis, 9/7/14 Kickoff Returns | PATTE GAME . @ Balti PATTE GAME . @ St. L |
| | |

| RUSHING | | | | | | | | | |
|---------|---|--|---|--|--|--|--|--|--|
| Yds. | Avg. | Lg | TD | | | | | | |
| 158 | 13.2 | 50t | 3 | | | | | | |
| 117 | 11.7 | 67t | 1 | | | | | | |
| 15 | 7.5 | 9 | 0 | | | | | | |
| 0 | 0.0 | 0 | 0 | | | | | | |
| 15 | 3.8 | 8 | 0 | | | | | | |
| 305 | 10.9 | 67t | 4 | | | | | | |
| 0 | 0.0 | 0 | 0 | | | | | | |
| | Yds. 158 117 15 0 15 305 | 158 13.2 117 11.7 15 7.5 0 0.0 15 3.8 305 10.9 | Yds. Avg. Lg 158 13.2 50t 117 11.7 67t 15 7.5 9 0 0.0 0 15 3.8 8 305 10.9 67t | | | | | | |

PATTERSON'S TOUCHDOWNS

| FAITERSON STOOLIDOWN | 5 |
|----------------------------|--------------------------------|
| GAME | PLAY |
| @ Chicago, 9/15/13 | 105 KO Return |
| vs. Green Bay, 10/27/13 | 109 KO Return |
| vs. Washington, 11/7/13 | 2 pass from Ponder |
| vs. Chicago, 12/1/13 | |
| @ Baltimore, 12/8/13 | 79 pass from Cassel |
| vs. Philadelphia, 12/15/13 | 5 pass from Cassel |
| @ Cincinnati, 12/22/13 | 35 run |
| vs. Detroit, 12/29/13 | 50 run, 8 pass from Cassel |
| @ St. Louis, 9/7/14 | 67 run |
| @ Buffalo, 10/19/14 | 4 pass from Bridgewater |
| @ Oakland, 11/15/15 | 93 KO Return |
| vs. Seattle, 12/6/15 | 101 KOR Return |
| vs. Houston, 10/9/16 | 9 pass from Bradford |
| Total14 (| 4 KOR, 6 receiving, 4 rushing) |

| PATTERSON'S 100-YARD GAMES - RECEIVING | | | | | | |
|--|--------------|--|--|--|--|--|
| GAME | . Rec/Yds/TD | | | | | |
| @ Baltimore, 12/8/13 | 5/141/1 | | | | | |

| PATTERSON'S 100-YARD GAMES - RUSHING | | | | | | |
|--------------------------------------|------------|--|--|--|--|--|
| GAME R | ush/Yds/TD | | | | | |
| @ St. Louis, 9/7/14 | 3/102/1 | | | | | |

PATTERSON'S CAREER GAME-BY-GAME (* Starts; 100-yard games bold)

| I | RECEIVING | | | | | RUSHING | | | |
|----------------------|-----------|------|------|----|------|---------|------|------|----|
| 2013NinnesotaNo. | Yards | Avg. | Long | TD | Att. | Yards | Avg. | Long | TD |
| 9/81 @ Detroit1 | 10 | 10 | 10 | 0 | 0 | 0 | 0 | 0 | 0 |
| 9/15 @ Chicago2 | 14 | 7 | 14 | 0 | 0 | 0 | 0 | 0 | 0 |
| 9/22 Cleveland2 | 49 | 24.5 | 37 | 0 | 1 | 0 | 0 | 0 | 0 |
| 9/29 Pittsburgh 1 | 9 | 9 | 9 | 0 | 0 | 0 | 0 | 0 | 0 |
| 10/13 Carolina2 | 3 | 1.5 | 5 | 0 | 0 | 0 | 0 | 0 | 0 |
| 10/21 @ NY Giants3 | 22 | 7.3 | 15 | 0 | 1 | 2 | 2 | 2 | 0 |
| 10/27 Green Bay2 | 26 | 13 | 17 | 0 | 0 | 0 | 0 | 0 | 0 |
| 11/3 @ Dallas | 13 | 4.3 | 5 | 0 | 0 | 0 | 0 | 0 | 0 |
| 11/7 Washington2 | 22 | 11 | 20 | 1 | 0 | 0 | 0 | 0 | 0 |
| 11/17 @ Seattle* | 28 | 9.3 | 15 | 0 | 0 | 0 | 0 | 0 | 0 |
| 11/24 @ Green Bay | 54 | 6.8 | 21 | 0 | 0 | 0 | 0 | 0 | 0 |
| 12/1 Chicago*1 | 4 | 4 | 4 | 0 | 2 | 27 | 13.5 | 33t | 1 |
| 12/8 @ Baltimore* 5 | 141 | 28.2 | 79t | 1 | 1 | 6 | 6 | 6 | 0 |
| 12/15 Philadelphia*5 | 35 | 7.9 | 11 | 1 | 2 | 15 | 7.5 | 12 | 0 |
| 12/22 @ Cincinnati* | 8 | 2.7 | 11 | 0 | 3 | 54 | 18 | 35t | 1 |
| 12/29 Detroit*2 | 31 | 15.5 | 23 | 1 | 2 | 54 | 27 | 50t | 1 |
| Totals GP/GS: 16/6 | 469 | 10.4 | 79t | 4 | 12 | 158 | 13.2 | 50t | 3 |

| | RECEIVING | | | | | RUSHING | | | |
|----------------------|-----------|------|------|----|------|---------|------|------|----|
| 2014NinnesotaNo. | Yards | Avg. | Long | TD | Att. | Yards | Avg. | Long | TD |
| 9/7@ St. Louis* | 26 | 8.7 | 13 | 0 | 3 | 102 | 34 | 67t | 1 |
| 9/14 New England* | 56 | 14 | 26 | 0 | 0 | 0 | 0 | 0 | 0 |
| 9/21 @ New Orleans 4 | 61 | 15.3 | 28 | 0 | 1 | -7 | -7 | -7 | 0 |
| 9/28 Atlanta*2 | 38 | 19 | 22 | 0 | 0 | 0 | 0 | 0 | 0 |
| 10/2 @ Green Bay*2 | 8 | 4 | 6 | 0 | 0 | 0 | 0 | 0 | 0 |
| 10/12 Detroit*2 | 15 | 7.5 | 9 | 0 | 1 | 2 | 2 | 2 | 0 |
| 10/19 @ Buffalo2 | 9 | 4.5 | 5 | 1 | 1 | 3 | 3 | 3 | 0 |
| 10/26 @ Tampa Bay*6 | 86 | 14.3 | 28 | 0 | 1 | 10 | 10 | 10 | 0 |
| 11/2 Washington*1 | 9 | 9 | 9 | 0 | 0 | 0 | 0 | 0 | 0 |
| 11/16 @ Chicago2 | 24 | 12 | 17 | 0 | 1 | 3 | 3 | 3 | 0 |
| 11/23 Green Bay2 | 18 | 9 | 10 | 0 | 0 | 0 | 0 | 0 | 0 |
| 11/30 Carolina 0 | 0 | 0 | 0 | 0 | 0 | 0 | 0 | 0 | 0 |
| 12/7 New York Jets 0 | 0 | 0 | 0 | 0 | 1 | 6 | 6 | 6 | 0 |
| 12/14 @ Detroit2 | 16 | 8 | 9 | 0 | 0 | 0 | 0 | 0 | 0 |
| 12/21 @ Miami 1 | 18 | 18 | 18 | 0 | 1 | -2 | -2 | -2 | 0 |
| 12/28 Chicago 0 | 0 | 0 | 0 | 0 | 0 | 0 | 0 | 0 | 0 |
| Totals GP/GS: 16/7 | 384 | 11.6 | 28 | 1 | 10 | 117 | 11.7 | 67t | 1 |

| | RECEIVING | | | | | RUSHING | | | |
|------------------------|-----------|------|------|----|-----|---------|------|------|----|
| 2015Att. | Yards | Avg. | Long | TD | No. | Yards | Avg. | Long | TD |
| 9/14 @ San Francisco 1 | 1 | 1.0 | 1 | 0 | 0 | 0 | 0.0 | 0 | 0 |
| 9/20 Detroit 0 | 0 | 0.0 | 0 | 0 | 0 | 0 | 0.0 | 0 | 0 |
| 9/27 San Diego 0 | 0 | 0.0 | 0 | 0 | 1 | 9 | 9.0 | 9 | 0 |
| 10/4 at Denver* 1 | 9 | 9.0 | 9 | 0 | 0 | 0 | 0.0 | 0 | 0 |
| 10/18 Kansas City 0 | 0 | 0.0 | 0 | 0 | 0 | 0 | 0.0 | 0 | 0 |
| 10/25 @ Detroit 0 | 0 | 0.0 | 0 | 0 | 0 | 0 | 0.0 | 0 | 0 |
| 11/10 @ Chicago | 0 | 0.0 | 0 | 0 | 0 | 0 | 0.0 | 0 | 0 |
| 11/8 St. Louis 0 | 0 | 0.0 | 0 | 0 | 0 | 0 | 0.0 | 0 | 0 |
| 11/15 @ Oakland 0 | 0 | 0.0 | 0 | 0 | 1 | 6 | 6.0 | 6 | 0 |
| 11/22 Green Bay 0 | 0 | 0.0 | 0 | 0 | 0 | 0 | 0.0 | 0 | 0 |
| 11/29 @ Atlanta 0 | 0 | 0.0 | 0 | 0 | 0 | 0 | 0.0 | 0 | 0 |
| 12/6 Seattle 0 | 0 | 0.0 | 0 | 0 | 0 | 0 | 0.0 | 0 | 0 |
| 12/10 @ Arizona 0 | 0 | 0.0 | 0 | 0 | 0 | 0 | 0.0 | 0 | 0 |
| 12/20 Chicago 0 | 0 | 0.0 | 0 | 0 | 0 | 0 | 0.0 | 0 | 0 |
| 12/27 NY Giants 0 | 0 | 0.0 | 0 | 0 | 0 | 0 | 0.0 | 0 | 0 |
| 1/3/16 @ Green Bay 0 | 0 | 0.0 | 0 | 0 | 0 | 0 | 0.0 | 0 | 0 |
| Totals GP/GS: 16/1 | 10 | 5.0 | 9 | 0 | 2 | 15 | 7.5 | 9 | 0 |
| PLAYOFFS | | | | | | | | | |
| 1/10/16 Seattle 0 | 0 | 0.0 | 0 | 0 | 0 | 0 | 0.0 | 0 | 0 |

| | RECE | RECEIVING | | | | RUSHING | | | | | |
|---|-----------|--------------|------------|--------|--------------|---|--------------|-------------|------------|---------|--|
| 2016MINNESOTAAt | tt. | Yards | Avg. | Long | TD | No. | Yards | Avg. | Long | TD | |
| 9/11 @ Tennessee | .1 | 6 | 6.0 | 6 | 0 | 1 | 8 | 8.0 | 8 | 0 | |
| 9/18 vs. Green Bay | 0 | 0 | 0.0 | 0 | 0 | 1 | -2 | -2.0 | 2 | 0 | |
| 9/25 @ Carolina* | .1 | 8 | 8.0 | 8 | 0 | 0 | 0 | 0.0 | 0 | 0 | |
| 10/3 vs. NY Giants | .5 | 38 | 7.6 | 21 | 0 | 1 | 2 | 2.0 | 2 | 0 | |
| 10/9 vs. Houston* | 4 | 39 | 9.8 | 15 | 1 | 1 | 7 | 7.0 | 7 | 0 | |
| 10/23 @ Philadelphia | | | | | | - | - | | | - | |
| 10/31 @ Chicago | | | | | | | | | | | |
| 11/6vs. Detroit | | | | | | | | | | | |
| 11/13 @ Washington | | | | | | | | | | | |
| 11/20 vs. Arizona | | | | | | | | | | | |
| 11/24 @ Detroit | | | | | | | | | | | |
| 12/1vs. Dallas | | | | | | | | | | | |
| 12/11 @ Jacksonville | | | | | | | | | | | |
| 12/18 vs. Indianapolis | | | | | | | | | | | |
| 12/24 @ Green Bay | | | | | | | | | | | |
| 1/1/17 vs. Chicago | | | | | | | | | | | |
| Totals GP/GS: 5/2 | | 91 | 8.3 | 21 | 1 | 4 | 15 | 3.8 | 8 | 0 | |
| | | 51 | 0.5 | | | | 15 | 5.0 | | | |
| KICKOFF RETURNS | | | | - | | THE COR | DARREI | LLE DE | AL | | |
| 2013No | Yards | Avg. | Lg | TD | Cordarrelle | Patterson has | s re-writter | n the Vikir | ngs record | book | |
| 9/8 | 54 149 | 27.0 | 30 | 0 1 | | eturn prowess | | | 2 | | |
| 9/15 @ Chicago | 149 59 | 49.7 29.5 | 105t 30 | 0 | VIKINGS CARE | ER KO RETURN T | The | | | | |
| 9/29 Pittsburgh | 144 | 29.5 | 42 | 0 | | | | | TI | Js | |
| 10/13 Carolina | 0 | 0.0 | | 0 | Percy Harvi | n | | | | 5 | |
| 10/21 @ NY Giants1 | 69 | 69.0 | 69 | 0 | | tterson d with | | | | | |
| 10/27 Green Bay | 228 | 45.6 | 109t | 1 | | | | | | . 1 | |
| 11/3 @ Dallas | 105 | 26.3 | 45 | 0 | | LE-SEASON KO RI | | | _ | | |
| 11/7 | 37 | 18.5 | 23 | 0 | PLAYER, GAM | E Atterson, 2015 (9 | 2+ 101+) | | | JS 7 | |
| 11/17 @ Seattle* 4 | 117 | 29.3 | 35 | 0 | | itterson, 2013 (1 | | | | | |
| 11/24 @ Green Bay 4 | 126 | 31.5 | 57 | 0 | Percy Harvi | n, 2009 (101t, | 88t) | | | 2 | |
| 12/1 Chicago*0 | 0 | 0.0 | 0 | 0 | LONGEST KO P | RETURNS IN VIKI | NGS HISTORY | | | | |
| 12/8 @ Baltimore* 4 | 111 | 27.8 | 42 | 0 | | E | | | YARI |)S | |
| 12/15 Philadelphia* 0 | 0 | 0.0 | 0 | 0 | | tterson, vs. Gree | | | | | |
| 12/22 @ Cincinnati* 4 | 143 | 35.8 | 48 | 0 | | itterson, at Chica n, at Detroit, 9 | | | | | |
| 12/29 Detroit* | 51 | 17.0 | 23 | 0 | | | | | 10: | JL | |
| Totals43 | 1,393 | 32.4 | 109t | 2 | | YS IN NFL HISTOF | | | VAD | | |
| | | | | | | E tterson, Minn vs | | | | | |
| 2014No | Yards | Avg. | Lg | TD | | martie, SD at N | | | | | |
| 9/7@ St. Louis* | 48 | 24.0 | 29 | 0 | 5 others tie | d at | | | 108 | Bt | |
| 9/141 | 23 | 23.0 | 23 | 0 | VIKINGS KO R | ETURN AVERAGE | IN A SEASON | | | | |
| 9/21 @ New Orleans 4 9/28 Atlanta* 2 | 120 86 | 30.0 | 43 49 | 0 0 | | ON | | | | | |
| 9/28 Atlanta" | 86 59 | 43.0 19.7 | 49 27 | 0 | | tterson, 2013 ttesron, 2015 | | | | | |
| 10/12 Detroit* | 15 | 15.0 | 15 | 0 | | lison. 2007 | | | | | |
| 10/19 @ Buffalo | 40 | 13.3 | 24 | 0 | | | | | | | |
| 10/26 @ Tampa Bay* 3 | 79 | 26.3 | 31 | 0 | | RN AVERAGE IN A | | | | IC . | |
| 11/2 Washington* | 70 | 23.3 | 32 | 0 | | , Baltimore, 19 | | | | | |
| 11/16 @ Chicago | 21 | 21.0 | 21 | 0 | Ron Brown | LA Rams, 19 | 85 | | 32. | 8 | |
| 11/23 Green Bay | 75 | 37.5 | 42 | 0 | | r, Chicago, 197 | | | | | |
| 11/30 Carolina1 | 28 | 28.0 | 28 | 0 | | tterson, 2013 | | | | .4 | |
| 12/7 New York Jets 4 | 86 | 21.5 | 29 | 0 | | ETURN AVERAGE | | | | | |
| 12/14 @ Detroit | 74 | 37.0 | 51 | 0 | | ON | | | | | |
| 12/21 @ Miami | 47 | 23.5 | 29 | 0 | | i tterson n. | | | | | |
| 12/28 Chicago 0 | 0 | 0.0 | 0 | 0 | | | | | | - | |
| Totals | 871 | 25.6 | 51 | 0 | | ER KO RETURN Y | | | v | ns | |
| | | | | | | on | | | | | |
| | | | | | | tterson | | | | | |
| | | | | | | | DETUDNE | | | | |

VIKINGS CAREER 50+ YARD KO RETURNS

| PLAYER | 0+ KORs |
|-----------------------|---------|
| Cordarrelle Patterson | |
| Percy Harvin | |

| 2015 MINNESOTA No | Yards | Avg. | Lg | TD |
|------------------------|-------|------|------|----|
| 9/14 @ San Francisco 1 | 21 | 21.0 | 21 | 0 |
| 9/20 Detroit | 62 | 31.0 | 33 | 0 |
| 9/27 San Diego 2 | 53 | 26.5 | 32 | 0 |
| 10/4 @ Denver* 2 | 34 | 17.0 | 20 | 0 |
| 10/18 Kansas City 2 | 51 | 25.5 | 33 | 0 |
| 10/25 @ Detroit 4 | 107 | 26.8 | 30 | 0 |
| 11/1 @ Chicago 2 | 43 | 21.5 | 26 | 0 |
| 11/8 St. Louis | 75 | 25.0 | 42 | 0 |
| 11/15 @ Oakland1 | 93 | 93.0 | 93t | 1 |
| 11/22 Green Bay 3 | 103 | 34.4 | 52 | 0 |
| 11/29 @ Atlanta 0 | 0 | 0.0 | 0 | 0 |
| 12/6 Seattle 5 | 198 | 39.6 | 101t | 1 |
| 12/10 @ Arizona 3 | 93 | 31.0 | 41 | 0 |
| 12/20 Chicago 0 | 0 | 0.0 | 0 | 0 |
| 12/27 NY Giants1 | 16 | 16.0 | 16 | 0 |
| 1/3/16 @ Green Bay1 | 70 | 70.0 | 70 | 0 |
| Totals | 1,019 | 31.8 | 101t | 2 |
| PLAYOFFS | | | | |
| 1/10/16 Seattle | 65 | 21.7 | 34 | 0 |
| 2016No | Yards | Avg. | Lg | TD |
| 9/11 @ Tennessee 1 | 61 | 61.0 | 61 | 0 |
| 9/18 vs. Green Bay 2 | 62 | 21.0 | 37 | 0 |
| 9/25 @ Carolina* 2 | 40 | 20.0 | 25 | 0 |
| 10/3 vs. NY Giants1 | 29 | 29.0 | 29 | 0 |
| 10/9 vs. Houston*1 | 17 | 17.0 | 17 | 0 |
| 10/23 @ Philadelphia | | | | |
| 10/31@ Chicago | | | | |
| 11/6 vs. Detroit | | | | |
| 11/13 @ Washington | | | | |
| 11/20 vs. Arizona | | | | |
| 11/24@ Detroit | | | | |
| 12/1vs. Dallas | | | | |
| 12/11 @ Jacksonville | | | | |
| 12/18 vs. Indianapolis | | | | |
| 12/24 @ Green Bay | | | | |
| 1/1/17 vs. Chicago | | | | |
| Totals7 | 209 | 30.1 | 61 | 0 |

RUNNING DOWN A DREAM

Cordarrelle Patterson proved he is a threat to score any way at any time during his first 3 years in the NFL. He set an NFL record since the 1970 merger with 3 rushing TDs by a WR in 2013 and has tied the Vikings career record for rushing TDs by a WR with 4. In 2014, his opening day 67-yard rushing TD at St. Louis (9/7/14) was the longest by a WR in franchise history. A big-play threat during his opening 3 seasons, Patterson has etched his name throughout the Vikings record book and looks to build on his resume in 2016.

| MERGER |
|--------|
| TDs |
| |
| 2 |
| 2 |
| |
| TDs |
| |
| 4 |
| |

LONGEST RUSHES BY VIKINGS WRs

| PLAYER, GAME | YDS |
|--|-----|
| Cordarrelle Patterson, @ St. Louis, 9/7/14 | |
| Bob Grim, at NY Giants , 10/31/71 | |
| Cordarrelle Patterson, vs. Detroit, 12/29/13 | 50t |
| | |


CAREER RUSHING YARDS BY VIKINGS WRs

| PLAYER, GAME | YDS |
|--------------------------------|-----|
| 1) Percy Harvin, 2009-12 | |
| 2) Cordarrelle Patterson, 2013 | |
| 3) Anthony Carter, 1985-93 | |

TRIPLE THREAT

Only 6 players in the history of the NFL, and 3 since the merger, have scored 4+ KR TDs, 4+ rushing TDs and 6+ receiving TDs, including Cordarrelle Patterson.

| PLAYER, YEARS | TDs |
|-----------------------------|---|
| | |
| Bobby Mitchell, 1958-68 | |
| Timmy Brown, 1959-68 | 54 (31 rush, 26 rec, 5 KOR, 1 PR, 1 pass) |
| Gale Sayers, 1965-71 | 57 (39 rush, 9 rec, 6 KOR, 2 PR, 1 pass) |
| Percy Harvin, 2009-15 | |
| Cordarrelle Patterson, 2013 | |





ADRIAN PETERSON #28

POSITION: RUNNING BACK HEIGHT/WEIGHT: 6-1/220 DOB: 3-21-85 HOMETOWN: PALESTINE, TX COLLEGE: OKLAHOMA ACQUIRED: D1 (#7) '07 NFL SEASON: 10 VIKINGS SEASON: 10

| 2016 GP/GS | Career GP/GS | Playoffs GP/GS |
|------------|--------------|----------------|
| 2/2 | 122/115 | 5/5 |

 In 2012 became 3rd Vikings player to earn NFL MVP honors, joining Alan Page (1971) and Fran Tarkenton (1975).

• Has led the NFL in rushing 3 times and posted the 2nd-best rushing yardage season in NFL history in 2012 at 2,097 yards.

• Set NFL single-game rushing record with 296 yards vs. San Diego in 2007, the 8th game of his career.

OFF THE FIELD Recently opened O Athletik, a 35,000-squarefoot gym, where he trains in the offseason, in Houston...Has taken mission trips to Africa in recent offseasons, working with Starkey Hearing to provide hearing aids to disadvantaged children and adults, joining other NFL stars on the trips... Addressed crowd following game vs. Detroit (12/29/13) as part of the closing ceremonies at Mall of America Field following the final game at the stadium...Works with youth through his All Day Foundation, with the motto "Giving Back Every Day, All Day"...Has hosted Special Olympics of Minnesota Punt, Pass and Kick events at Winter Park...Comes from an athletic familv as mother. Bonita lackson, was a track and field star and father, Nelson Peterson, was a collegiate basketball player at Idaho State...His uncle, Ivory Lee Brown, was an NFL player and suited up for the Vikings in 1993...Majored in sociology...Active yearly around Holiday season through "Shop With A Viking" program...Sponsors an AAU girl's basketball team in Texas-the AD Elite team...Married to wife, Ashley.

HONORS Named 2012 NFL MVP....Selected 2012 NFL Offensive Player of the Year...2008, 2009, 2012, 2015 Associated Press All-Pro 1st Team and 2nd-Team honoree in 2007 and 2013...2008 and 2012 Bert Bell Player of the Year Award winner by Maxwell Club...Named to 50 Greatest Vikings team as part of 50th season celebration in 2010...Named to Vikings All-Mall of America Field Team in 2013 in honoring the final season in the Dome...2008, 2015 FedEx Ground Player of the Year...2007, 2008, 2009, 2012, 2015 Pro Bowl starter, 2010 and 2013 Pro Bowl selection but not a starter...Pro Bowl MVP as a rookie...2007 Associated Press Offensive Rookie of the Year...2007 Diet Pepsi NFL Rookie of the Year...2007, 2008, 2010, 2012 and 2013 Vikings Offensive MVP as voted by teammates...2007 Pro Football Weekly All-Rookie Team...NFL Rookie of the Month in September 2007 and October 2007.... NFC Offensive Player of the Month in November 2015...NFC Offensive Player of the Week at Chicago (10/14/07), vs. San Diego (11/4/07), vs. Green Bay (11/9/08), vs. Detroit (9/26/09), vs. Arizona (10/9/11)...FedEx Ground Player of the Week at Chicago (10/14/07), vs. San Diego (11/4/07), vs. Arizona (10/9/11), vs. Arizona (10/21/12), vs. Pittsburgh (9/29/13), vs. Chicago (12/1/13), at Oakland (11/29/15), at Atlanta (11/29/15).

PRO Bounced back in 2015 from nearly a year hiatus to lead the NFL in rushing for the 3rd time in his career with 1,485 yards on the ground...In 9 NFL seasons, he has posted 7 of the top 10 single-season rushing yardage marks in Vikings history... Moved into 9th in NFL history with 97 career rushing TDs and moved to 16th in NFL history with 11,706 career rushing yards.... Tied NFL record held by 0.1, Simpson with 6 career games with 200+ rushing yards...Notched 2nd-best single-season rushing mark in NFL history with 2,097 yards in 2012...Set team record with 10 games of 100+ rushing in 2008 and 2012...Holds Vikings career record with 97 rushing TDs...Posted 10+ rushing TDs in 8 NFL seasons, joining only LaDainian Tomlinson as the only players who have achieved the feat in NFL history ... Holds Vikings career rushing yardage record at 11,675...Ranks 1st in team history for career 100-yard rushing games with 49, passing Robert Smith's 29...Set Vikings record with 18 rushing TDs in 2009 and ranks 2nd in team history for total TDs in a season, trailing Chuck Foreman's 22 in 1975...Holds Vikings record with 20 career runs of 50+ yards...Became the 1st Viking to lead the NFL in rushing in 2008...Tabbed by the Maxwell Club as the Bert Bell Award winner as the Player of the Year in 2008 and 2012...Rewrote the Vikings rookie record book with one of the biggest debut seasons in NFL history en route to the NFL Offensive Rookie of the Year and Diet Pepsi NFL Rookie of the Year awards...Set NFL single-game rushing mark with 296 yards vs. San Diego (11/4/07)...Came to the Vikings as the 10th RB selected by the team in the 1st round...The only Vikings RBs selected as high or higher were Tommy Mason (#1, 1961), Clinton lones (#2, 1967) and Darrin Nelson (#7, 1982).

2016 Placed on Injured Reserve on 9/23...Had 12 carries for 19 yards before leaving with a torn meniscus vs. Green Bay (9/18)... Totaled 31 yards on 19 rushing attempts at Tennessee (9/11).

2015 Led NFL in rushing for the 3rd time in his career, posting 1,485 yards on the ground...Earned consensus 1st-Team All-Pro honors and Pro Bowl berth...Named FedEx Ground Player of the Year...Ran for season-best 203 yards at Oakland (11/15), his 6th career game over the 200-yard plateau, tied with 0.J. Simpson for the most in NFL history...His 1,485 yards is the 3rd-highest mark of his career and the 4th-best single-season mark in Vikings history...Broke the 100-yard mark in 7 games, the 4th-best total in Vikings history...Tied for NFL lead with 11 rushing TDs on the season...Ranked 3rd in NFL in total yards from scrimmage with 1,707 (1,485 rushing, 222 receiving).

2014 Appeared in 1 game during the season due to being placed on the Commissioner's Exempt List along with a suspension...Started at St. Louis (9/7) and rushed for 75 yards on 21 carries and caught 2 passes for 18 yards.

2013 Earned 2nd-Team Associated Press All-Pro honors, his 5th time being 1st or 2nd-team in his 7-year career...Selected to Pro Bowl but did not play due to injury...Ran for 1,000+ yards for 6th time in his 7 seasons...Notched 7th straight season with 10+ rushing TDs...Set career high with 35 carries vs. Chicago (12/1) and season-high 211 yards rushing, his 5th career game with 200+...Surpassed 10,000 career rushing yards vs. Chicago (12/1)...Had 146 yards at Green Bay (11/24) and notched a rushing TD...Rushed for 140 yards at Dallas (11/3)...Ran for 2 TDs vs. Washington (11/7)...Notched a pair of rushing TDs and ran for 140 yards in International Series game vs. Pittsburgh (9/29) in London, scoring on runs of 60 and 7 yards...Ran for 100 yards at Chicago (9/15)...Took the 1st offensive play of the season for the Vikings for a 78-yard TD run at Detroit (9/8), matching Robert Smith's team record for longest opening-day run and setting an NFL record for the longest TD run on a player's first carry in a season since the 1970 merger...Tied career high with 3 TDs in opener at Detroit, scoring 2 rushing TDs and 1 receiving score.

2012 Earned NFL MVP, Offensive Player of the Year and 1st-Team All-Pro honors by Associated Press following offseason knee surgery...Became only the 3rd Vikings player to take home NFL MVP, joining Alan Page in 1971 and Fran Tarkenton in 1975...Ran for 2,097 yards, the 2nd-best mark in NFL history behind Fric Dickerson's 2,105...Tied his own team record with 10 games of 100- yards on the season and 2 games of 200- on the season...Matched NFL record held by Earl Campbell in 1980 with 7 games with 150+ yards...Tied NFL record with 7 runs of 50+ yards on the season, matching Barry Sanders in 1997... Broke Vikings career rushing yardage record in season opener vs. Jacksonville (9/9)...Set NFL record for rushing yards in a month when he amassed 861 yards during December...Posted career-long 82-yard TD run in a pair of games, at Green Bay (12/2) and at St. Louis (12/16).

2011 Ran for 970 yards in 12 games during the season, falling just 66 yards shy of the Vikings career rushing yards record... Broke the Vikings career rushing TDs record vs. Tampa Bay (9/18) with his 53rd career score on a 1-yard run in the 1st quarter...Missed 3 games following ankle injury suffered vs. Oakland (11/20)...Had season cut short by knee injury at Washington (12/24), going on injured reserve before the season finale...Ended season with 12 rushing TDs, giving him 64 for his career...Ranked 3rd in NFL with 12 rushing TDs...Broke the 100-yard mark 3 times during the season, moving his career total to 27...Tied Vikings record and career-best with 3 rushing TDs vs. Arizona (10/9) in the 1st win of the season...Named NFC Offensive Player of the Week and FedEx Ground Player of the Week vs. Arizona...Posted season-best 175 yards on the ground vs. Green Bay (10/23).

2010 Earned 4th trip to **Pro Bowl**...Rushed for 1,298 yards, the 6th-best total in team history...Tied for Vikings career rushing TDs record with 52, matching total of Chuck Foreman and Bill Brown...Tied for the 5th-best mark in Vikings history with 12 rushing TDs...Notched career-long rush with 80-yard TD burst vs. Detroit (9/26)...Moved into 3rd place in team history for career rushing yards with 5,782...Had 5 games with 100+ yards rushing, giving him 24 games over the 100-yard mark for his career...Notched nis 4th career 3-rushing TD game vs. Buffalo (12/5)...Had a streak of 350 offensive touches without a fumble (11/29/09-12/28/10), the 2nd-longest streak in Vikings history.

2009 Earned 1st-Team Associated Press **AII-Pro** and selected to the **Pro Bowl**...Set Vikings record with 18 rushing TDs and led all NFL non-kickers in scoring...Posted the 4th-highest single-season rushing total in team history...Teamed with Sidney Rice to form the NFC's top rushing-receiving tandem with a combined 2,695 yards (1,383 rushing/1,312 receiving)... Moved into 2nd in team history with 40 career rushing TDs...Moved into 2nd in the MFC in rushing yards...Had career-best 43 receptions for 436 yards...Ran for 3 TDs to set a team playoff record and tied a team playoff record with 3 total TDs with his performance at New Orleans (1/24/10) in NFC Championship game...His 122 rushing yards at New Orleans are the 3rd most in a playoff game in Vikings history...Set a Vikings opening-day record with 180 yards rushing at Cleveland (9/13).

2008 Led NFL in rushing and set a then-Vikings single-season record with 1,760 yards, becoming the 1st Vikings RB to lead the League in rushing yards...Recognized by Maxwell Club with the Bert Bell Player of the Year award, 1st-Team Associated Press All-Pro honoree, Pro Bowl starter and voted by teammates as Vikings Offensive MVP...Tied for 2nd in Associated Press voting for Offensive Player of the Year and finished 4th in AP polling for NFL MVP...Set Vikings record with 10 games over the 100-yard mark...Set team record for rushing attempts with 363, breaking the old record held by Chester Taylor in 2006 by 60 carries...Set then-Vikings record for yards rushing per game at 110.0...Ran for 192 yards vs. Green Bay (11/9)...Named the NFC Offensive Player of the Week for his performance vs. Green Bay (11/9) along with FedEx Ground Player of the Week ... Earned FedEx Ground Player of the Week honors for games vs. Houston (11/2) and at Arizona (12/14).

2007 Burst onto the NFL scene with a record-breaking rookie season...Earned Offensive Rookie of the Year honors from Associated Press and Diet Pepsi Rookie of the Year...Named a starter in the Pro Bowl and earned MVP of the game...Led the NFC with 1,341 rushing yards, ranked 2nd in the NFL and had the 5th-best single season in Vikings history, 2nd-best at the time...Set an NFL single-game record with 296 rushing vards vs. San Diego (11/4), breaking the old record of 295 by Jamal Lewis...Set the #1 and #2 single-game rushing totals in Vikings history with the 296 vs. San Diego and 224 at Chicago (10/14)...Teamed with Chester Taylor to set a Vikings record for combined rushing yards with 2,185...The Vikings set a team rushing record with 2,634 yards and helped team rank #1 in the NFL in rushing offense...Led the NFL in rushing yards per game with 95.8...Set then-Vikings record with an average of 5.6 yards per carry...Set then-Vikings record with 4 rushes of 50+ yards during the season and tied a Vikings record with 7 plays of 50+ yards (4 runs, 1 reception, 2 kickoff returns).

COLLEGE A 3-time All-Big 12 1st-Team honoree...2004 Heisman Trophy runner-up...2004 AP 1st-Team All-America, the 1st OU true freshman to earn the honor and the 1st true freshman on the team since 1996 (Dre Bly)...Played 31 games over 3 seasons...Set the school record with 1,925 yards as a freshman in 2004, breaking Billy Sims' record of 1,896 in 1978... Broke Ron Dayne's NCAA freshman rushing record...Ranks 3rd in OU history with 4,045 yards and 4th with 41 rushing TDs... The only OU RBs with more career yards are Billy Sims and Joe Washington...Broke the 100-yard mark 22 times in 31 games.

PREP Was the consensus National Player of the Year as a senior at Palestine (TX) High...Broke the 2,000-yard mark as a junior and senior, going for 2,051 as a junior and 2,960 as a senior with 22 TDs as a junior and 32 as a senior...Named to Army All-America Game and given Hall Trophy as Army National Player of the Year...Competed in basketball and track...Finished 2nd in 100m at state meet.



Adrian Peterson bounced back in 2015 from nearly a year hiatus to lead the NFL in rushing for the 3rd time in his career with 1,485 yards on the ground. Peterson capped off his 2015 season by helping lead the Vikings to a NFC North Title with a victory at Lambeau Field in Week 17.

PETERSON'S NFL TOTALS

| RUSHING | | | | |
|---------|---|---|---|---|
| No. | Yds. | Avg. | Lg | |
| 238 | 1,341 | 5.6 | 73t | |
| 363 | 1,760 | 4.8 | 67t | |
| 20 | 83 | 4.2 | 40t | |
| 314 | 1,383 | 4.4 | 64t | |
| 51 | 185 | 3.6 | 27 | |
| 283 | 1,298 | 4.6 | 80t | |
| 208 | 970 | 4.7 | 54 | |
| 348 | 2,097 | 6.0 | 82t | |
| 22 | 99 | 4.5 | 18 | |
| 279 | 1,266 | 4.5 | 78t | |
| 21 | 75 | 3.6 | 17 | |
| 327 | 1,485 | 4.5 | 80t | |
| 23 | 45 | 2.0 | 13 | |
| 31 | 50 | 1.6 | 9 | |
| 2,412 | 11,725 | 4.9 | 82t | |
| 116 | 412 | 3.6 | 40t | |
| | 238 363 20 314 57 283 208 348 22 279 21 327 23 31 2,412 | No. Vds. 238 1,341 363 1,760 20 83 314 1,383 57 1,853 283 1,298 208 970 348 2,097 229 97 279 1,266 21 75 327 1,485 23 45 31 50 2,412 11,725 | No. Yds. Avg. 238 1,341 5.6 363 1,760 4.8 20 83 4.2 314 1,383 4.4 57 185 3.6 283 1,298 4.6 208 970 4.7 348 2,097 6.0 22 99 4.5 279 1,266 4.5 21 75 3.6 327 1,485 4.5 23 4.5 2.6 327 1,485 4.5 327 1,485 4.5 328 4.5 2.6 327 1,485 4.5 33 50 1.6 34 50 1.6 34 50 1.6 | No. Yds. Avg. Lg 238 1,341 5.6 73t 363 1,760 4.8 67t 20 83 4.2 40t 314 1,383 4.4 64t 57 185 3.6 227 283 1,298 4.6 80t 208 970 4.7 54 348 2,097 6.0 82t 22 99 4.5 78t 219 1,266 4.5 78t 210 75 3.6 17t 327 1,485 4.5 80t 23 45 2.0 13t 31 50 1.6 9t 31 50 1.6 9t 314 50 1.6 9t |

KICKOFF RETURNS

DUSHING

| YearNo. | Yds. | Avg. | Lg | TD |
|----------------|------|------|----|----|
| 2007 (Minn) 16 | 412 | 25.8 | 53 | 0 |
| 2008 (Minn)1 | 16 | 16.0 | 16 | 0 |
| Playoffs1 | 20 | 20.0 | 20 | 0 |
| Total 17 | 428 | 25.2 | 53 | 0 |
| Playoffs1 | 20 | 20.0 | 20 | 0 |

SINGLE-GAME CAREER HIGHS

| Rushing Attempts35 vs. Chicago, 12/1/13 |
|---|
| Rushing Yards296 vs. San Diego, 11/4/07 |
| Long Rush |
| Rushing TDs335x, last vs. Arizona, 10/9/11 |
| Receptions7at Washington, 10/14/12 |
| Receiving Yards76 at Carolina, 10/30/11 |
| Receiving TD 1 5x, last at Detroit, 9/8/13 |
| Long Reception63 at Carolina, 12/20/09 |
| Kickoff Returns |
| Kickoff Return Yds 128 at Chicago, 10/14/07 |
| Long Kickoff Return53 at Chicago, 10/14/07 |

CARRYING THE LOAD

Adrian Peterson's 96.1 yards per game and his yards per carry ranks among all-time leaders with a minimum of 1,000 attempts.

| N. 100 GAMES) |
|---------------|
| YDS/GM |
| 104.3 |
| |
| |
| 90.8 |
| ATTEMPTS) |
| |

| PLAYER, ATT/YUS | AVG |
|---------------------------------------|------|
| Jamaal Charles, 1,331 att/7,260 yds | 5.45 |
| Jim Brown, 2,539 att/12,312 yds | 5.22 |
| Barry Sanders, 3,062 att/15,269 yds | 4.99 |
| Adrian Peterson, 2,412 att/11,725 vds | 4.86 |

| RECEIVING | | | | | |
|-----------|-----|-------|------|-----|----|
| TD | No. | Yds. | Avg. | Lg | TD |
| 12 | 19 | 268 | 14.1 | 60t | 1 |
| 10 | 21 | 125 | 6.0 | 16 | 0 |
| 2 | 0 | 0 | 0.0 | 0 | 0 |
| 18 | 43 | 436 | 10.1 | 63 | 0 |
| 3 | 3 | 33 | 11.0 | 19 | 0 |
| 12 | 36 | 341 | 9.5 | 34 | 1 |
| 12 | 18 | 139 | 7.7 | 22 | 1 |
| 12 | 40 | 217 | 5.4 | 20 | 1 |
| 0 | 1 | 8 | 8.0 | 8 | 0 |
| 10 | 29 | 171 | 5.9 | 22 | 1 |
| 0 | 2 | 18 | 9.0 | 9 | 0 |
| 11 | 30 | 222 | 7.4 | 49 | 0 |
| 0 | 2 | 13 | 6.5 | 8 | 0 |
| 0 | 2 | 7 | 3.5 | 7 | 0 |
| 97 | 240 | 1,944 | 8.1 | 63 | 5 |
| 5 | 6 | 54 | 9.0 | 19 | 0 |

BIG-PLAY POTENTIAL

Adrian Peterson has showcased his ability to change games by running the ball, catching passes and fielding returns.

PETERSON'S LONGEST PLAYS (& Int'l Series)

| OPPONENT | PLAY |
|---------------------------|-------------------|
| @ St. Louis, 12/16/12 | 82t rush |
| @ Green Bay, 12/2/12 | 82t rush |
| vs. Detroit, 9/26/10 | 80t rush |
| @ Oakland, 11/15/15 | 80t rush |
| @ Detroit, 9/8/13 | 78t rush |
| @ Detroit, 10/25/15 | 75 rush |
| @ Seattle, 11/4/12 | 74 rush |
| at Chicago, 10/14/07 | 73t rush |
| vs. NY Giants, 12/28/08 | 67t rush |
| at Chicago,10/14/07 | 67t rush |
| vs. Tampa Bay, 10/25/12 | 64t rush |
| at Cleveland, 9/13/09 | 64t rush |
| vs. San Diego, 11/4/07 | 64t rush |
| at Carolina, 12/20/09 | 63 reception |
| vs. Detroit, 11/11/12 | 61t rush |
| vs. Atlanta, 9/9/07 | |
| vs. Pittsburgh, 9/29/13 & | |
| vs. Chicago, 11/30/08 | 59 rush |
| vs. Baltimore, 10/18/09 | 58 rush |
| vs. Green Bay, 9/30/07 | |
| at Chicago, 10/19/08 | 54t rush |
| vs. Green Bay, 10/23/11 | |
| at Chicago, 10/14/07 | |
| @ St. Louis, 12/16/12 | 52 rush |
| @ Dallas, 11/1/13 | |
| vs. Chicago, 12/9/12 | |
| vs. Green Bay, 9/30/07 | 51 kickoff return |

A.D. FOR THE TD

Adrian Peterson cracked the NFL's top-10 all time in career rushing TDs with 97. He's poised to rush for his 100th career TD in 2016, a feat accomplished by only 8 NFL players.

NFL CAREER RUSHING TDs

| Player, Years | TDs |
|-----------------------------------|-----|
| 1) Emmitt Smith, 1990-04 | 164 |
| 2) LaDainian Tomlinson, 2001-11 | 145 |
| 3) Marcus Allen, 1982-97 | 123 |
| 4) Walter Payton, 1975-87 | 110 |
| 5) Jim Brown, 1957-65 | 106 |
| 6) John Riggins, 1971-85 | 104 |
| 7t) Shaun Alexander, 2000-08 | 100 |
| 7t) Marshall Faulk, 1994-05 | 100 |
| 9) Barry Sanders, 1989-98 | 99 |
| 10) Adrian Peterson, 2007-present | 97 |
| 11t) Jerome Bettis, 1993-05 | 91 |
| 11t) Franco Harris, 1972-84 | 91 |

RACKING UP THE RECORDS

Adrian Peterson has notched 6 games of 200+ yards, a feat only achieved once by any other Viking.

VIKINGS SINGLE-GAME RUSHING YARDS

| PLAYER, GAME | YARDS |
|--|-------|
| Adrian Peterson, vs. San Diego, 11/4/07 | 296 |
| Adrian Peterson, at Chicago, 10/14/07 | 224 |
| Adrian Peterson, at St. Louis, 12/16/12 | 212 |
| Adrian Peterson, vs. Chicago, 12/1/13 | 211 |
| Adrian Peterson, at Green Bay, 12/2/12 | |
| Adrian Peterson, at Oakland, 11/15/15 | 203 |
| Chuck Foreman, at Philadelphia, 10/24/76 | 200 |
| Adrian Peterson, vs. Green Bay, 12/30/12 | |
| | |

PETERSON'S RUSHING YARDS/NFL RANK

| SEASON | YARDS/NFL RANK |
|--------|----------------|
| 2007 | 1,342/#2 |
| 2008 | |
| 2009 | |
| 2010 | |
| 2011 | |
| 2012 | 2,097/#1 |
| 2013 | |
| 2015 | |
| | , |

| PETERSON'S 100+ RUSHING GAMES (49 Reg S GAME (+-starts; *-playoffs; &-Int'l Series) | |
|--|----------|
| | |
| vs. Atlanta, 9/9/07 | |
| @ Kansas City, 9/23/07+ | |
| vs. Green Bay, 9/30/07 | |
| @ Chicago, 10/14/07+ | |
| vs. San Diego, 11/4/07+ | |
| vs. Detroit, 12/2/07+ | |
| @ Green Bay, 9/8/08+ | |
| vs. Indianapolis, 9/14/08+ | |
| vs. Detroit, 10/12/08+ | |
| @ Chicago, 10/19/08+ | |
| vs. Houston, 11/2/08+ | |
| vs. Green Bay, 11/9/08+ | |
| vs. Chicago, 11/30/08+ | |
| @ Detroit, 12/7/08+ | |
| @ Arizona, 12/14/08+ | |
| vs. NY Giants, 12/28/08+ | |
| @ Cleveland, 9/13/09+ | |
| vs. Baltimore, 10/18/09+ | |
| vs. Detroit, 11/15/09+ | |
| @ New Orleans, 1/24/10*+ | |
| vs. Miami, 9/19/10+ | |
| vs. Detroit, 9/26/10+ | |
| @ Green Bay, 10/24/10+ | |
| vs. Buffalo, 12/5/10+ | |
| @ Philadelphia, 12/28/10+ | |
| vs. Tampa Bay, 9/18/11+ | |
| vs. Arizona, 10/9/11+ | |
| vs. Green Bay, 10/23/11+ | |
| @ Detroit, 9/30/12+ | |
| vs. Arizona, 10/21/12+ | |
| vs. Tampa Bay, 10/25/12+ | |
| @ Seattle, 11/4/12+ | |
| vs. Detroit, 11/11/12+ | |
| @ Chicago, 11/25/12+ | |
| @ Green Bay, 12/2/12+ | |
| vs. Chicago, 12/9/12+ | |
| @ St. Louis, 12/16/12+ | |
| vs. Green Bay, 12/30/12+ | |
| @ Chicago, 9/15/13+ | |
| vs. Pittsburgh, 9/29/13+ & | |
| @ Dallas, 11/3/13+ | |
| @ Green Bay, 11/24/13+ | |
| vs. Chicago, 12/1/13+ | |
| vs. Detroit, 9/20/15+ | |
| vs. San Diego, 9/27/15+ | |
| @ Chicago, 11/1/15+ | |
| vs. St. Louis, 11/8/15+ | |
| @ Oakland, 11/15/15+ | |
| @ Atlanta, 11/29/15+ | |
| vs. NY Giants, 12/27/15+ | 22-104-1 |
| | |

| PETERSON'S TOUCHDOWNS Game (*playoffs, &Internationa | Covies in London) Dive |
|---|------------------------------|
| vs. Atlanta, 9/9/07 | |
| @ Kansas City, 9/23/07 | |
| @ Chicago, 10/14/07 | |
| @ Dallas, 10/21/07 | |
| vs. San Diego, 11/4/07 | 1 run, 64 run, 46 run |
| vs. Detroit, 12/2/07 vs. Chicago, 12/17/07 | |
| @ Green Bay, 9/8/08 | |
| @ Tennessee, 9/28/08 | |
| @ Chicago, 10/19/08 | |
| vs. Houston, 11/2/08 | |
| vs. Green Bay, 11/9/08 | |
| @ Jacksonville, 11/23/08 vs. Chicago, 11/30/08 | |
| vs. NY Giants, 12/30/08 | |
| vs. Philadelphia, 1/4/09* | |
| @ Cleveland, 9/13/09 | 1 run, 1 run, 64 run |
| @ Detroit, 9/20/09 | |
| vs. Green Bay, 10/5/09 @ St. Louis, 10/11/09 | |
| @ Pittsburgh, 10/25/09 | |
| @ Green Bay, 11/1/09 | |
| vs. Detroit, 11/15/09 | 22 run, 1 run |
| vs. Chicago, 11/29/09 | |
| vs. Cincinnati, 12/13/09 | |
| @ Carolina, 12/20/09 @ Chicago, 12/28/09 | |
| vs. NY Giants, 1/3/10 | |
| @ New Orleans, 1/24/10* | 19 run, 1 run, 2 run |
| vs. Miami, 9/19/10 | |
| vs. Detroit 9/26/10 | |
| vs. Dallas, 10/17/10 @ Green Bay, 10/24/10 | |
| @ New England, 10/31/10 | |
| vs. Arizona, 11/7/101 | |
| @ Washington, 11/28/10 | |
| vs. Buffalo, 12/5/10 | 2 run, 3 run, 43 run |
| @ Philadelphia, 12/28/10 vs. Tampa Bay, 9/18/11 | |
| vs. Detroit, 9/25/11 | |
| vs. Arizona, 10/9/11 | |
| @ Chicago, 10/16/11 | |
| vs. Green Bay, 10/23/11 | |
| @ Carolina, 10/30/11 | |
| vs. Oakland, 11/20/11 | |
| @ Washington, 12/24/11 | 1 run |
| vs. Jacksonville, 9/9/12 | 3 run, 2 run |
| vs. Arizona, 10/21/12 | |
| vs. Tampa Bay, 10/25/12 @ Seattle, 11/4/12 | |
| vs. Detroit, 11/11/12 | |
| @ Green Bay, 12/2/12 | |
| vs. Chicago, 12/9/12 | |
| @ St. Louis, 12/16/12 vs. Green Bay, 12/30/12 | |
| vs. Green Bay, 12/30/12 @ Detroit, 9/8/13 | |
| vs. Cleveland, 9/22/13 | |
| vs. Pittsburgh, 9/29/13& | 60 run, 7 run |
| vs. Green Bay, 10/27/13 | |
| @ Dallas, 11/3/13 | |
| vs. Washington, 11/7/13 @ Green Bay, 11/24/13 | |
| vs. San Diego, 9/27/15 | |
| @ Denver, 10/4/15 | |
| vs. St. Louis, 11/8/15 | |
| @ Oakland, 11/15/15 | |
| vs. Green Bay, 11/22/15 @ Atlanta, 11/29/15 | |
| @ Arizona, 12/10/15 | |
| vs. NY Giants, 12/27/15 | |
| @ Green Bay, 1/3/16 | 3 run |
| Total107 (102 regular sease | on- 97 rushing, 5 receiving) |
| | |

PETERSON'S CAREER GAME-BY-GAME (* Starts)

| PETERSON'S CAREER GAME-BY-GAME (* St | arts) | RUSHING | | | | | RECE | IVING | |
|--------------------------------------|------------------|-------------------|-----------------|--------|--------|-----------------|-------------------|-----------------|----|
| 2007Att. | Yards | Avg. | Long | TD | No. | Yards | Avg. | Long | TD |
| 9/9 Atlanta19 | 103 | 5.4 | 15 | 0 | 1 | 60 | 60.0 | 60t | 1 |
| 9/16 @ Detroit* | 66 | 3.3 | 11 | 0 | 4 | 52 | 13.0 | 24 | 0 |
| 9/23 @ Kansas City* 25 | 102 | 4.1 | 16 | 1 | 3 | 48 | 16.0 | 35 | 0 |
| 9/30 Green Bay12 | 112 | 9.3 | 55 | 0 | 1 | 6 | 6.0 | 6 | 0 |
| 10/14 @ Chicago* 20 | 224 | 11.2 | 73t | 3 | 1 | 9 | 9.0 | 9 | 0 |
| 10/21 @ Dallas12 | 63 | 5.3 | 20t | 1 | 1 | 12 | 12.0 | 12 | 0 |
| 10/28 Philadelphia*20 | 70 | 3.5 | 17 | 0 | 0 | 0 | 0.0 | 0 | 0 |
| 11/4 San Diego* 30 | 296 | 9.9 | 64t | 3 | 1 | 19 | 19.0 | 19 | 0 |
| 11/11 @ Green Bay* | 45 | 4.1 | 12 | 0 | 3 | 14 | 4.7 | 11 | 0 |
| 11/18 Oakland 11/25 @ NY Giants | | | | | | | | | |
| 12/2 Detroit*15 | 116 | 7.7 | 28 | 2 | 1 | 10 | 10.0 | 10 | 0 |
| 12/9 | 3 | 0.2 | 4 | 0 | 0 | 0 | 0.0 | 0 | 0 |
| 12/17 Chicago*20 | 78 | 3.9 | 28 | 2 | 1 | 17 | 17.0 | 17 | 0 |
| 12/23 Washington*9 | 27 | 3.0 | 18 | 0 | 2 | 21 | 10.5 | 14 | 0 |
| 12/30 @ Denver | 36 | 3.3 | 8 | 0 | 0 | 0 | 0.0 | 0 | 0 |
| Totals GP/GS: 14/9 | 1,341 | 5.6 | 73t | 12 | 19 | 268 | 14.1 | 60t | 1 |
| 2008Att. | Yards | Avg. | Long | TD | No. | Yards | Avg. | Long | TD |
| 9/8@ Green Bay*19 | 103 | 5.4 | 34 | 1 | 1 | 11 | 11.0 | 11 | 0 |
| 9/14 Indianapolis* | 160 | 5.5 | 29 | 0 | 4 | 20 | 5.0 | 13 | 0 |
| 9/21 Carolina* 17 | 77 | 4.5 | 14 | 0 | 0 | 0 | 0.0 | 0 | 0 |
| 9/28 @ Tennessee* | 80 | 4.4 | 28t | 2 | 4 | 21 | 5.3 | 8 | 0 |
| 10/6 @ New Orleans* 21 | 32 | 1.5 | 7 | 0 | 1 | 9 | 9.0 | 9 | 0 |
| 10/12 Detroit* | 111 | 4.4 | 13 | 0 | 1 | -5 | -5.0 | -5 | 0 |
| 10/19 @ Chicago* 22 11/2 Houston* | 121 | 5.5 | 54t | 2 | 1 | 9 0 | 9.0 | 9 | 0 |
| 11/2 | 139 192 | 5.6 6.4 | 40 29t | 1 | 3 | 33 | 0.0 11.0 | 0 16 | 0 |
| 11/16 @ Tampa Bay* | 85 | 4.5 | 230 | 0 | 1 | 33 | 3.0 | 3 | 0 |
| 11/23 @ Jacksonville | 80 | 4.7 | 21 | 1 | 0 | 0 | 0.0 | 0 | 0 |
| 11/30 Chicago* | 131 | 4.7 | 59 | 1 | 2 | -1 | -0.5 | 1 | 0 |
| 12/7 @ Detroit* 22 | 105 | 4.8 | 25 | 0 | 1 | 15 | 15.0 | 15 | 0 |
| 12/14 @ Arizona* | 165 | 5.9 | 32 | 0 | 0 | 0 | 0.0 | 0 | 0 |
| 12/21 Atlanta*22 | 76 | 3.5 | 17 | 0 | 2 | 16 | 8.0 | 11 | 0 |
| 12/30NY Giants*12 | 103 | 4.9 | 67t | 1 | 0 | 0 | 0.0 | 0 | 0 |
| Totals GP/GS: 16/15 363 PLAYOFFS | 1,760 | 4.8 | 67t | 10 | 21 | 125 | 6.0 | 16 | 0 |
| 1/4/09 Philadelphia20 | 83 | 4.2 | 40t | 2 | 0 | 0 | 0.0 | 0 | 0 |
| 2009Ait. | Yards | Avg. | Long | TD | No. | Yards | Avg. | Long | TD |
| 9/13@ Cleveland* | 180 | 7.2 | 64t | з | 1 | 18 | 18.0 | 18 | 0 |
| 9/20 @ Detroit* 15 | 92 | 6.1 | 27t | 1 | 4 | 24 | 6.0 | 11 | 0 |
| 9/27 San Francisco* 19 | 85 | 4.5 | 35 | 0 | 2 | 14 | 7.0 | 9 | 0 |
| 10/5 Green Bay*25 | 55 | 2.2 | 12 | 1 | 1 | 0 | 0.0 | 0 | 0 |
| 10/11 @ St. Louis* 14 | 63 | 4.5 | 15 | 2 | 2 | 6 | 3.0 | 9 | 0 |
| 10/18 Baltimore* 22 | 143 | 6.5 | 58 | 0 | 4 | 23 | 5.8 | 10 | 0 |
| 10/25 @ Pittsburgh | 69 | 3.8 | 19 | 1 | 4 | 60 | 15.0 | 29 | 0 |
| 11/1@ Green Bay* | 97 | 3.9 7.4 | 33 | 1 2 | 1 2 | 44 10 | 44.0 | 44 | 0 |
| 11/22 Seattle* | 133 82 | 3.4 | 43 16 | 2 | 4 | 16 | 5.0 4.0 | 11 11 | 0 |
| 11/29 Chicago*25 | | 3.4 | 15 | 1 | 2 | 18 | 9.0 | 14 | 0 |
| 12/6@ Arizona*13 | | 1.5 | 11 | 0 | 6 | 46 | 7.7 | 21 | 0 |
| 12/13 Cincinnati* | | 3.7 | 15 | 2 | 3 | 40 | 13.3 | 28 | 0 |
| 12/20 @ Carolina* 12 | | 2.9 | 10 | 1 | 3 | 73 | 24.3 | 63 | 0 |
| 12/28@ Chicago*24 | 94 | 3.9 | 10 | 2 | 3 | 43 | 14.3 | 16 | 0 |
| 1/3/10 NY Giants*9 | 54 | 6.0 | 23 | 1 | 1 | 1 | 1.0 | 1 | 0 |
| TotalsGP/GS: 16/15314 PLAYOFFS | 1,383 | 4.4 | 64t | 18 | 43 | 436 | 10.1 | 63 | 0 |
| 1/17/10 Dallas* | 63 | 2.4 | 11 | 0 | 1 | 19 | 19.0 | 19 | 0 |
| 1/24/10@ New Orleans* 25 | | 4.9 | 27 | з | 2 | 14 | 7.0 | 11 | 0 |
| Totals GP/GS: 2/251 | 185 | 3.6 | 27 | 3 | 3 | 33 | 11.0 | 19 | 0 |

| | | RUSHING | | | | | RECE | IVING | |
|-------------------------|------------|---------|------|----|-----|-------|------|-------|----|
| 2010Att. | Yards | Avg. | Long | TD | No. | Yards | Avg. | Long | TD |
| 9/9 @ New Orleans* 19 | 87 | 4.6 | 14 | 0 | 3 | 14 | 4.7 | 11 | 0 |
| 9/19 Miami* 28 | 145 | 5.2 | 23 | 1 | 5 | 41 | 8.2 | 16 | 0 |
| 9/26 Detroit* | 160 | 7.0 | 80t | 2 | 5 | 30 | 6.0 | 17 | 0 |
| 10/11 @ NY Jets*18 | 88 | 4.9 | 30 | 0 | 1 | 20 | 20.0 | 20 | 0 |
| 10/17 Dallas*24 | 73 | 3.0 | 15 | 1 | 1 | -2 | -2.0 | -2 | 0 |
| 10/24@ Green Bay* | 131 | 4.7 | 17 | 1 | 2 | 41 | 20.5 | 26 | 0 |
| 10/31 @ New England*25 | 92 | 3.7 | 9 | 1 | 5 | 50 | 10.0 | 25 | 0 |
| 11/7 Arizona* 15 | 81 | 5.4 | 30 | 1 | 4 | 63 | 15.8 | 33 | 1 |
| 11/14 @ Chicago* 17 | 51 | 3.0 | 20 | 0 | 4 | 24 | 6.0 | 8 | 0 |
| 11/21 Green Bay*14 | 72 | 5.1 | 25 | 0 | 1 | 16 | 16.0 | 16 | 0 |
| 11/28 @ Washington*6 | 36 | 6.0 | 14 | 0 | 1 | 34 | 34.0 | 34 | 0 |
| 12/5Buffalo*16 | 107 | 6.7 | 43t | 3 | 1 | 1 | 1.0 | 1 | 0 |
| 12/13 NY Giants*14 | 26 | 1.9 | 7 | 0 | 0 | 0 | 0.0 | 0 | 0 |
| 12/20 Chicago | | | | | | | | | |
| 12/28@ Philadelphia* 22 | 118 | 5.4 | 27 | 1 | 1 | 11 | 11.0 | 11 | 0 |
| 1/2/11 @ Detroit* | 31 | 2.2 | 10 | 0 | 2 | -2 | -1.0 | 6 | 0 |
| Totals GP/GS: 15/15 283 | 1,298 | 4.6 | 80t | 12 | 36 | 341 | 9.5 | 34 | 1 |
| 2011Aitt. | Yards | Avg. | Long | TD | No. | Yards | Avg. | Long | TD |
| 9/11@ San Diego* | 98 | 6.1 | 46 | 0 | 2 | 6 | 3.0 | 4 | 0 |
| 9/18 Tampa Bay* | 120 | 4.8 | 19 | 2 | 2 | 21 | 10.5 | 10 | 0 |
| 9/25 Detroit* 17 | 78 | 5.0 | 43 | 1 | 4 | 19 | 4.8 | 7 | 0 |
| 10/2 @ Kansas City*23 | 80 | 3.5 | 14 | 0 | 1 | 3 | 3.0 | 3 | 0 |
| 10/9 Arizona* | 122 | 4.2 | 24 | 3 | 0 | 0 | 0.0 | 0 | 0 |
| 10/16 @ Chicago*12 | 39 | 3.3 | 8 | 1 | 1 | 0 | 0.0 | 0 | 0 |
| 10/23 Green Bay* | 175 | 7.3 | 54 | 1 | 1 | 0 | 0.0 | 0 | 0 |
| 10/30 @ Carolina*20 | 83 | 4.1 | 15 | 1 | 5 | 76 | 15.2 | 22 | 1 |
| 11/14 Green Bay*14 | 51 | 3.6 | 13 | 1 | 0 | 0 | 0.0 | 0 | 0 |
| 11/20 Oakland*6 | 26 | 4.3 | 12t | 1 | 0 | 0 | 0.0 | 0 | 0 |
| 11/27 @ Atlanta | INACTIVE | | | | | | | | |
| 12/4 Denver | INACTIVE | | | | | | | | |
| 12/11 @ Detroit | INACTIVE | | | | | | | | |
| 12/18 New Orleans*10 | 60 | 6.0 | 39 | 0 | 0 | 0.0 | 0 | 0 | 0 |
| 12/24 @ Washington* 12 | 38 | 3.2 | 12 | 1 | 2 | 14 | 7.0 | 9 | 0 |
| 1/1/12 Chicago | INJURED RE | SERVE | | | | | | | |
| Totals GP/GS: 12/12 208 | 970 | 4.7 | 54 | 12 | 18 | 139 | 7.7 | 22 | 1 |
| 2012MINNESOTAAtt. | Yards | Avg. | Long | TD | No. | Yards | Avg. | Long | TD |
| 9/9 | 84 | 4.9 | 20 | 2 | 1 | 3 | 3.0 | 3 | 0 |
| 9/16 @ Indianapolis* 16 | 60 | 3.8 | 6 | 0 | 3 | 20 | 6.7 | 20 | 0 |
| 9/23 | 86 | 3.4 | 20 | 0 | 2 | 21 | 10.5 | 12 | 0 |
| 9/30 @ Detroit* | | 4.9 | 18 | 0 | 4 | 20 | 5.0 | 9 | 0 |
| 10/7 | 88 | 5.2 | 34 | 0 | 3 | 15 | 5.0 | 10 | 0 |
| 10/14 @ Washington* 17 | 79 | 4.6 | 32 | 0 | 7 | 50 | 7.1 | 18 | 0 |
| 10/21 Arizona* | 153 | 6.7 | 27 | 1 | 2 | 6 | 3.0 | 4 | 0 |
| 10/25 Tampa Bay* | 123 | 8.2 | 64t | 1 | 1 | 4 | 4.0 | 4 | 0 |
| 11/4@ Seattle*17 | 182 | 10.7 | 74 | 2 | 3 | 11 | 3.7 | 5 | 0 |
| 11/11 Detroit* | 171 | 6.3 | 61t | 1 | 3 | 5 | 1.7 | 6 | 0 |
| 11/25 @ Chicago*18 | 108 | 6.0 | 23 | 0 | 6 | 30 | 5.0 | 9 | 0 |
| 12/2@ Green Bay*21 | 210 | 10.0 | 82t | 1 | 1 | 10 | 10.0 | 10 | 0 |
| 12/9 Chicago*31 | 154 | 5.0 | 51 | 2 | 2 | 16 | 8.0 | 14 | 0 |
| 12/16@ St. Louis* | 212 | 8.8 | 82t | 1 | 0 | 0 | 0.0 | 0 | 0 |
| 12/23 @ Houston*25 | 86 | 3.4 | 21 | 0 | 1 | 4 | 4.0 | 4 | 0 |
| 12/30Green Bay* | 199 | 5.9 | 28 | 1 | 1 | 2 | 2.0 | 2t | 1 |
| Totals GP/GS: 16/16 | 2,097 | 6.0 | 82t | 12 | 40 | 217 | 5.4 | 20 | 1 |
| PLAYOFFS | | | | | | | | | |
| 1/5/13@ Green Bay*22 | 99 | 4.5 | 18 | 0 | 1 | 8 | 8.0 | 8 | 0 |
| | | | | | | | | | |

| | | RUSHING | | | | | RECEIVING | | |
|---|---|---|---|--|---|--|---|--|---|
| 2013Att. | Yards | Avg. | Long | TD | No. | Yards | Avg. | Long | TD |
| 9/8 | 93 | 5.2 | 78t | 2 | 4 | 18 | 4.5 | 9 | 1 |
| 9/15@ Chicago* | 100 | 3.8 | 36 | 0 | 1 | 7 | 7.0 | 7 | 0 |
| 9/22 | 88 | 3.5 | 9 | 1 | 6 | 27 | 4.5 | 7 | 0 |
| 9/29 Pittsburgh* | 140 | 6.1 | 60t | 2 | 0 | 0 | 0.0 | 0 | 0 |
| 10/13 Carolina* | 62 | 6.2 | 31 | 0 | 3 | 21 | 7.0 | 11 | 0 |
| 10/21 @ NY Giants* | 28 | 2.2 | 8 | 0 | 2 | 28 | 14.0 | 22 | 0 |
| 10/27 Green Bay* | 60 | 4.6 | 17 | 1 | 3 | 23 | 7.7 | 13 | 0 |
| 11/3 @ Dallas* 25 | 140 | 5.6 | 52 | 1 | 3 | 37 | 12.3 | 19 | 0 |
| 11/7 | 75 | 3.8 | 18 | 2 | 2 | 2 | 1.0 | 5 | 0 |
| 11/17 @ Seattle* | 65 | 3.1 | 13 | 0 | 0 | 0 | 0.0 | 0 0 | 0 |
| 11/24 @ Green Bav* | 146 | 4.6 | 22 | 1 | 1 | 2 | 2.0 | 2 | 0 |
| 12/1 Chicago* | 211 | 6.0 | 23 | 0 | 2 | 0 | 0.0 | 2 | 0 |
| 12/8 @ Baltimore* | 13 | 1.9 | 4 | 0 | - 1 | 4 | 4.0 | 4 | 0 |
| 12/15 Philadelphia | | | | 0 | | | | • | Ū |
| 12/22 @ Cincinnati*11 | 45 | 4.1 | 11 | 0 | 1 | 2 | 2.0 | 2 | 0 |
| 12/29 Detroit | | 4.1 | | 0 | | 2 | 2.0 | 2 | 0 |
| Totals GP/GS: 14/14 | 1.266 | 4.5 | 78t | 10 | 29 | 171 | 5.9 | 22 | 1 |
| | 1,200 | 4.5 | /01 | 10 | 25 | | 5.5 | ~~~ | |
| | | | | | | | | | |
| 2014Att. | Yards | Avg. | Long | TD | No. | Yards | Avg. | Long | TD |
| 9/7 | 75 | 3.6 | 17 | 0 | 2 | 18 | 9.0 | 9 | 0 |
| 9/14 New England | | | | | | | | | |
| 9/21-12/7E | | MMISIONE | | | | | | | |
| | | | | עוטוככוו | | | | | |
| 12/14-12/28 | - | | R5 PERM | אוטוככוו | | | | | |
| 12/14-12/28S | - | | 17 | 0 | 2 | 18 | 9.0 | 9 | 0 |
| 12/14-12/28S TotalsGP/GS: 1/121 | USPENDED |) | | | 2 | 18 | 9.0 | 9 | 0 |
| | USPENDED |) | | | 2 | | 9.0 Receiving | 9 | 0 |
| | USPENDED |) 3.6 | | | 2 No. | | | 9 Long | 0 TD |
| Totals GP/GS: 1/121 | USPENDED 75 | 3.6 RUSHING | 17 | 0 | | | RECEIVING | | - |
| TotalsGP/GS: 1/121 | USPENDED 75 Yards | 3.6 RUSHING Avg. | 17 Long | 0 TD | No. | Yards | RECEIVING Avg. | Long | TD |
| Totals GP/GS: 1/121 2015 MINNESOTA 9/14 @ San Francisco* 10 | USPENDED 75 Yards 31 | 3.6 RUSHING Avg. 3.1 | 17 Long 9 | 0 TD 0 | No. 3 | Yards 21 | RECEIVING Avg. 7.0 | Long 17 | TD 0 |
| Totals GP/GS: 1/121 2015 MINNESOTA 9/14 © San Francisco* 9/20 Detroit* 29 29 | USPENDED 75 Yards 31 134 | 3.6 RUSHING Avg. 3.1 4.6 | 17 Long 9 25 | 0 TD 0 0 | No. 3 2 | Yards 21 58 | RECEIVING Avg. 7.0 29.0 | Long 17 49 | TD 0 0 |
| Totals GP/GS: 1/121 2015 MINNESOTA 9/14 @ San Francisco* 9/20 Detroit* 29 9/27 San Diego* 20 | USPENDED 75 Yards 31 134 126 | 3.6 RUSHING Avg. 3.1 4.6 6.3 | 17 Long 9 25 43t | 0 TD 0 0 2 | No. 3 2 0 | Yards 21 58 0 | RECEIVING Avg. 7.0 29.0 0.0 | Long 17 49 0 | TD 0 0 |
| Totals GP/GS: 1/121 2015 MINNESOTA Att. 9/14 @ San Francisco* 10 9/20 Detroit* 29 9/27 San Diego* 20 10/4 at Denver* 16 | USPENDED 75 Yards 31 134 126 81 | 3.6 RUSHING Avg. 3.1 4.6 6.3 5.1 | 17 Long 9 25 43t 48t | 0 TD 0 2 1 | No. 3 2 0 4 | Yards 21 58 0 13 | RECEIVING Avg. 7.0 29.0 0.0 3.3 | Long 17 49 0 9 | TD 0 0 0 |
| MINNESOTA Att. 9/14 @ San Francisco* .10 9/20 | USPENDED 75 Yards 31 134 126 81 60 | 3.6 RUSHING Avg. 3.1 4.6 6.3 5.1 2.3 | 17 Long 9 25 43t 48t 23 | 0 TD 0 0 2 1 0 | No. 3 2 0 4 1 | Yards 21 58 0 13 -3 | RECEIVING Avg. 7.0 29.0 0.0 3.3 -3.0 | Long 17 49 0 9 -3 | TD 0 0 0 0 |
| MINNESOTA Att. 9/14 @ San Francisco* 10 9/20 Detroit* 29 9/27 San Diego* 20 10/4 at Denver* 16 10/18 Kansas City* 26 10/25 @ Detroit* 19 | USPENDED 75 Yards 31 134 126 81 60 98 | 3.6 RUSHING Avg. 3.1 4.6 6.3 5.1 2.3 5.2 | Long 9 25 43t 48t 23 75 | 0 TD 0 2 1 0 0 | No. 3 2 0 4 1 3 | Yards 21 58 0 13 -3 12 | RECEIVING Avg. 7.0 29.0 0.0 3.3 -3.0 4.0 | Long 17 49 0 9 -3 11 | TD 0 0 0 0 0 |
| MINNESOTA Att. 9/14 @ San Francisco* 10 9/20 Detroit* 29 9/27 San Diego* 20 10/4 at Denver* 16 10/18 Kansas City* 26 10/25 @ Detroit* 19 11/1 @ Chicago* 20 | VSPENDED 75 Yards 31 134 126 81 60 98 103 | 3.6 RUSHING Avg. 3.1 4.6 6.3 5.1 2.3 5.2 5.2 5.2 | 17 Long 9 25 43t 48t 23 75 12 | 0 0 0 2 1 0 0 0 | No. 3 2 0 4 1 3 2 | Yards 21 58 0 13 -3 12 6 | RECEIVING Avg. 7.0 29.0 0.0 3.3 -3.0 4.0 3.0 | Long 17 49 0 9 -3 11 5 | U 0 0 0 0 0 0 0 0 |
| Totals GP/GS: 1/121 2015 MINNESOTA Att. 9/14 @ San Francisco* 10 9/20 Detroit* 29 9/27 San Diego* 20 10/4 at Denver* 16 10/18 Kansas City* 26 10/25 @ Detroit* 19 11/1 @ Chicago* 20 11/8 St. Louis* 29 | USPENDEC 75 Yards 31 134 126 81 60 98 103 125 | 3.6 RUSHING Avg. 3.1 4.6 6.3 5.1 2.3 5.2 5.2 5.2 4.3 | 17 Long 9 25 43t 48t 23 75 12 15 | 0 0 0 2 1 0 0 0 0 1 | No. 3 0 4 1 3 2 2 | Yards 21 58 0 13 -3 12 6 18 | RECEIVING Avg. 7.0 29.0 0.0 3.3 -3.0 4.0 3.0 4.0 3.0 9.0 | Long 17 49 0 -3 11 5 9 | TD 0 0 0 0 0 0 0 0 0 |
| Totals GP/GS: 1/121 2015 MINNESOTA Att. 9/14 @ San Francisco* 10 9/20 Detroit* 29 9/27 San Diego* 20 10/4 at Denver* 16 10/18 Kansas City* 26 10/25 @ Detroit* 19 11/1 @ Chicago* 20 11/8 St. Louis* 29 11/15 @ Oakland* 26 | USPENDEC 75 31 134 126 81 60 98 103 125 203 | 3.6 RUSHING Avg. 3.1 4.6 6.3 5.1 2.3 5.2 5.2 5.2 5.2 4.3 7.8 | 17 Long 9 25 43t 48t 23 75 12 15 80t | 0 0 0 2 1 0 0 0 1 1 1 | No. 3 2 0 4 1 3 2 2 2 | Yards 21 58 0 13 -3 12 6 18 13 | RECEIVING Avg. 7.0 29.0 0.0 3.3 -3.0 4.0 3.0 9.0 6.5 | Long 17 49 0 -3 11 5 9 16 | TD 0 0 0 0 0 0 0 0 0 0 0 |
| Totals GP/GS: 1/121 2015 MINNESOTA Att. 9/14 @ San Francisco* 10 9/20 Detroit* 29 9/27 San Diego* 20 10/4 at Denver* 16 10/18 Kansas City* 26 10/25 @ Detroit* 19 11/8 St. Louis* 29 11/8 St. Louis* 29 11/12 Green Bay* 13 11/29 @ Atlanta* 29 | USPENDEC 75 31 134 126 81 60 98 103 125 203 45 | 3.6 RUSHING Avg. 3.1 4.6 6.3 5.1 2.3 5.2 5.2 5.2 4.3 7.8 3.5 | 17 Long 9 25 43t 48t 23 75 12 15 80t 11 | 0 TD 0 2 1 0 0 0 1 1 1 1 | No. 3 2 0 4 1 3 2 2 2 2 2 2 2 2 | Yards 21 58 0 13 -3 12 6 18 13 16 | RECEIVING Avg, 7.0 29.0 3.3 -3.0 4.0 3.0 4.0 3.0 9.0 6.5 8.0 | Long 17 49 9 -3 11 5 9 16 10 | TD 0 0 0 0 0 0 0 0 0 0 0 |
| Totals GP/GS: 1/121 2015 MINNESOTA Att. 9/14 @ San Francisco* 10 9/20 Detroit* 29 9/27 San Diego* 20 10/4 at Denver* 16 10/18 Kansas City* 26 10/25 @ Detroit* 19 11/1 @ Chicago* 20 11/8 St. Louis* 29 11/8 Gakland* 26 11/22 Green Bay* 13 | VSPENDEC 75 31 134 126 81 60 98 103 125 203 45 158 | 3.6 RUSHING Avg. 3.1 4.6 6.3 5.1 2.3 5.2 5.2 5.2 4.3 7.8 3.5 5.4 | 17 Long 9 25 43t 48t 23 75 12 15 80t 11 35t | 0 TD 0 2 1 0 0 0 1 1 1 1 1 | No. 3 2 4 1 3 2 2 2 2 2 2 2 2 2 2 | Yards 21 58 0 13 -3 12 6 18 13 16 29 | RECEIVING Avg, 7.0 29.0 3.3 -3.0 4.0 3.0 4.0 3.0 9.0 6.5 8.0 14.5 | Long 17 49 9 -3 11 5 9 16 10 18 | TD 0 0 0 0 0 0 0 0 0 0 0 0 0 |
| Totals GP/GS: 1/1 21 2015 MINNESOTA Att. 9/14 @ San Francisco* 10 9/20 Detroit* 29 9/27 San Diego* 20 10/4 at Denver* 16 10/18 Kansas City* 26 10/25 @ Detroit* 19 11/1 @ Chicago* 20 11/8 St. Louis* 29 11/15 @ Oakland* 26 11/22 Green Bay* 13 11/29 @ Atlanta* 29 12/6 Seattle* 8 12/10 @ Arizona* 23 | VSPENDEC 75 31 134 126 81 60 98 103 125 203 45 158 18 8 8 8 | 3.6 RUSHING Avg. 3.1 4.6 6.3 5.1 2.3 5.2 5.2 4.3 7.8 5.2 5.2 5.2 5.2 5.2 5.2 5.2 5.2 | 17 Long 9 25 43t 48t 23 75 12 15 80t 11 35t 5 | 0 0 0 2 1 0 0 0 1 1 1 0 1 1 0 | No. 3 0 4 1 3 2 2 2 2 2 2 4 | Yards 21 58 0 13 -3 12 6 18 13 16 29 6 | RECEIVING Avg. 7.0 29.0 3.3 -3.0 4.0 3.0 4.0 3.0 6.5 8.0 14.5 1.5 | Long 17 49 0 9 -3 11 5 9 16 10 18 3 | TD 0 0 0 0 0 0 0 0 0 0 0 0 0 0 |
| Totals GP/GS: 1/1 21 2015 MINNESOTA Att. 9/14 @ San Francisco* 10 9/20 Detroit* 29 9/27 San Diego* 20 10/4 at Denver* 16 10/18 Kansas City* 26 10/25 @ Detroit* 19 11/1 @ Chicago* 20 11/8 St. Louis* 29 11/15 @ Oakland* 26 11/22 Green Bay* 13 11/29 @ Atlanta* 29 12/6 Seattle* 8 | USPENDEC 75 31 134 126 81 60 98 103 125 203 45 158 18 | 3.6 RUSHING Avg. 3.1 4.6 6.3 5.1 2.3 5.2 5.2 4.3 7.8 3.5 5.4 2.3 3.0 | 17 Long 9 25 43t 48t 23 75 12 15 80t 11 35t 5 21 | 0 0 0 2 1 0 0 0 1 1 1 1 1 0 | No. 3 0 4 1 3 2 2 2 2 2 2 4 1 | Yards 21 58 0 13 -3 12 6 13 16 29 6 17 | RECEIVING Avg. 7.0 29.0 0.0 3.3 -3.0 4.0 3.0 9.0 6.5 8.0 14.5 1.5 17.0 | Long 17 49 9 -3 11 5 9 16 10 18 3 17 | TD 0 0 0 0 0 0 0 0 0 0 0 0 0 0 0 0 0 0 0 |
| Totals GP/GS: 1/121 2015 MINNESOTA Att. 9/14 @ San Francisco* 10 9/20 Detroit* 29 9/27 San Diego* 20 10/4 at Denver* 16 10/18 Kansas City* 26 10/25 @ Detroit* 19 11/1 @ Chicago* 20 11/8 St. Louis* 29 11/2 Green Bay* 13 11/20 @ Atlanta* 29 12/10 @ Arizona* 23 12/20 Chicago* 18 12/20 Chicago* 18 12/20 Mizona* 23 12/20 NY Giants* 22 | VSPENDEC 75 31 134 126 81 60 98 8 103 125 203 45 128 188 18 8 69 63 | 3.6 RUSHING Avg. 3.1 4.6 6.3 5.1 2.3 5.2 4.3 7.8 3.5 5.4 2.3 3.0 3.5 | 17 Long 9 25 43t 48t 23 75 12 15 80t 11 35t 5 21 10 | 0 0 0 2 1 0 0 0 1 1 1 0 1 0 1 0 | No. 3 0 4 1 3 2 2 2 2 2 2 4 1 0 | Yards 21 58 0 13 -3 12 6 18 13 16 29 6 17 0 | RECEIVING Avg. 7.0 29.0 0.0 3.3 -3.0 4.0 3.0 9.0 6.5 8.0 14.5 1.5 17.0 0.0 | Long 17 49 9 -3 11 5 9 16 10 10 18 3 17 0 | TD 0 0 0 0 0 0 0 0 0 0 0 0 0 0 0 0 0 0 0 |
| Totals GP/GS: 1/1 | VSPENDEC 75 31 134 126 81 60 98 103 125 203 45 158 18 69 63 104 67 | 3.6 RUSHING Avg. 3.1 4.6 6.3 5.1 2.3 5.2 4.3 7.8 3.5 5.4 2.3 3.0 5.5 4.7 3.5 | 17 Long 9 25 43t 48t 23 75 15 80t 11 35t 5 10 39 10 | 0 0 0 2 1 1 0 0 0 1 1 1 1 0 1 0 1 1 | No. 3 2 4 1 3 2 2 2 2 2 2 4 1 1 0 1 | Yards 21 58 0 13 -3 12 6 18 13 16 29 6 17 0 15 | RECEIVING Avg. 7.0 29.0 3.3 -3.0 4.0 3.0 4.0 3.0 9.0 6.5 8.0 14.5 15.5 17.0 0.0 15.0 | Long 17 49 9 -3 11 5 9 16 10 18 3 17 0 15 1 | TD 0 0 0 0 0 0 0 0 0 0 0 0 0 0 0 0 0 0 0 |
| Totals GP/GS: 1/121 2015 MINNESOTA Att. 9/14 @ San Francisco* 10 9/20 Detroit* 29 9/21 San Diego* 20 10/4 at Denver* 16 10/18 Kansas City* 26 10/25 @ Detroit* 19 11/1 @ Chicago* 20 11/8 St. Louis* 29 11/12 Green Bay* 13 11/29 @ Atlanta* 29 12/6 Seattle* 8 12/10 @ Arizona* 23 12/20 Chicago* 18 12/27 NY Giants* 22 13/16 @ Green Bay* 19 12/27 NY Giants* 22 13/16 @ Green Bay* 19 | VSPENDEC 75 31 134 126 81 60 98 103 125 203 45 158 18 69 63 63 63 104 | 3.6 RUSHING Avg. 3.1 4.6 6.3 5.1 2.3 5.2 4.3 7.8 3.5 5.4 2.3 3.0 3.5 4.7 | 17 Long 9 25 43t 48t 23 75 12 15 80t 11 35t 21 10 39 | 0 0 2 1 0 0 0 1 1 1 1 0 1 0 1 | No. 3 2 4 1 3 2 2 2 2 2 2 2 2 4 1 0 1 1 | Yards 21 58 0 13 -3 12 6 13 13 -3 12 6 13 13 16 29 6 17 0 0 15 1 | RECEIVING Avg. 7.0 29.0 3.3 -3.0 4.0 3.0 4.0 3.0 6.5 8.0 14.5 17.0 1.5 17.0 0.0 0.0 15.0 1.0 | Long 17 9 -3 11 5 9 16 10 18 3 17 0 15 | 0 0 0 0 0 0 0 0 0 0 0 0 0 0 0 0 0 0 0 |
| Totals GP/GS: 1/1 | VSPENDEC 75 31 134 126 81 60 98 103 125 203 45 158 18 69 63 104 67 | 3.6 RUSHING Avg. 3.1 4.6 6.3 5.1 2.3 5.2 4.3 7.8 3.5 5.4 2.3 3.0 5.5 4.7 3.5 | 17 Long 9 25 43t 48t 23 75 15 80t 11 35t 5 10 39 10 | 0 0 0 2 1 1 0 0 0 1 1 1 1 0 1 0 1 1 | No. 3 2 4 1 3 2 2 2 2 2 2 2 2 4 1 0 1 1 | Yards 21 58 0 13 -3 12 6 13 13 -3 12 6 13 13 16 29 6 17 0 0 15 1 | RECEIVING Avg. 7.0 29.0 3.3 -3.0 4.0 3.0 4.0 3.0 6.5 8.0 14.5 17.0 1.5 17.0 0.0 0.0 15.0 1.0 | Long 17 49 9 -3 11 5 9 16 10 18 3 17 0 15 1 | 0 0 0 0 0 0 0 0 0 0 0 0 0 0 0 0 0 0 0 |

| RUSHING | | | | | | RI | ECEIVING | | |
|------------------------|----------|------|------|----|-----|-------|----------|------|----|
| 2016Att. | Yards | Avg. | Long | TD | No. | Yards | Avg. | Long | TD |
| 9/11 @ Tennessee* 19 | 31 | 1.6 | 9 | 0 | 0 | 0 | 0.0 | 0 | 0 |
| 9/18 vs. Green Bay* 12 | 19 | 1.6 | 5 | 0 | 2 | 7 | 3.5 | 7 | 0 |
| 9/25@ CarolinaINJU | JRED RES | ERVE | | | | | | | |
| 10/3 vs. NY GiantsINJU | JRED RES | ERVE | | | | | | | |
| 10/9 vs. HoustonINJI | JRED RES | ERVE | | | | | | | |
| 10/23 @ Philadelphia | | | | | | | | | |
| 10/31 @ Chicago | | | | | | | | | |
| 11/6 vs. Detroit | | | | | | | | | |
| 11/13 @ Washington | | | | | | | | | |
| 11/20 vs. Arizona | | | | | | | | | |
| 11/24 @ Detroit | | | | | | | | | |
| 12/1 vs. Dallas | | | | | | | | | |
| 12/11 @ Jacksonville | | | | | | | | | |
| 12/18 vs. Indianapolis | | | | | | | | | |
| 12/24 @ Green Bay | | | | | | | | | |
| 1/1/17 vs. Chicago | | | | | | | | | |
| Totals GP/GS: 2/231 | 50 | 1.6 | 9 | 0 | 2 | 7 | 3.5 | 7 | 0 |

PETERSON POWERS ON

Adrian Peterson continues to move up the NFL's all-time rushing yardage list and passing players he admired and watched as a youngster. Peterson currently ranks 16th alltime.

NFL ALL-TIME LEADING RUSHERS (*-active in 2016)

| RB, SEASONS | YARDS |
|--------------------------------------|--------|
| 1) Emmitt Smith, 1990-2004 (15) | |
| 2) Walter Payton, 1975-87 (13) | 16,726 |
| 3) Barry Sanders, 1989-98 (10) | 15,269 |
| 4) Curtis Martin, 1995-2005 (11) | 14,101 |
| 5) LaDainian Tomlinson, 2001-11 (11) | 13,684 |
| 6) Jerome Bettis, 1993-2005 (13) | 13,662 |
| 7) Eric Dickerson, 1983-93 (11) | 13,259 |
| 8) Tony Dorsett, 1977-88 (12) | 12,739 |
| 9) Frank Gore, 2005-2016* (12) | 12,474 |
| 10) Jim Brown, 1957-65 (9) | 12,312 |
| 11) Marshall Faulk, 1994-2005 (12) | 12,279 |
| 12) Edgerrin James, 1999-2009 (11) | |
| 13) Marcus Allen, 1982-97 (16) | 12,243 |
| 14) Franco Harris, 1972-84 (13) | 12,120 |
| 15) Thurman Thomas, 1988-2000 (13) | |
| 16) Adrian Peterson, 2007-16* (10) | 11,725 |
| 17) Fred Taylor, 1998-2010 (13) | 11,695 |
| 18) Steven Jackson, 2004-15 (12) | 11,438 |
| 19) John Riggins, 1971-85 (14) | 11,352 |
| 20) Corey Dillon, 1997-2006 (10) | 11,241 |

PLOWING UP THE RECORD BOOK

Adrian Peterson's 102 career TDs ranks 20th in NFL history and he is closing in on the Vikings franchise TD record of 110 held by Pro Football Hall of Famer Cris Carter.

NFL CAREER TDs

| Player, Years | . TDs (rush/rec/return) |
|------------------------|-------------------------|
| 1) Jerry Rice | |
| 2) Emmitt Smith | 175 (164/11/0) |
| 3) LaDainian Tomlinson | 162 (145/17/0) |
| 4) Randy Moss | |
| 5) Terrell Owens | 156 (3/153/0) |
| 6) Marcus Allen | 145 (123/21/0) |
| 7) Marshall Faulk | |
| 8) Cris Carter | |
| 9) Marvin Harrison | 128 (0/128/0) |
| 10) Jim Brown | 126 (106/20/0) |
| 11) Walter Payton | |
| 12) John Riggins | |
| 13) Lenny Moore | |
| 14) Shaun Alexander | |
| 15) Tony Gonzalez | 111 (0/111/0) |
| 16) Barry Sanders | 109 (99/10/0) |
| 17t) Tim Brown | |
| 17t) Don Hutson | 105 (3/99/3) |
| 19) Antonio Gates | |
| 20) Adrian Peterson | |



The annual Vikings Children's Fund golf outing at The Meadows at Mystic Lake in June 2016 featured a star-studded lineup. Adrian Peterson was surrounded by fellow Vikings legends (L-R) John Randle, Keith Millard, Scott Studwell, Greg Coleman, Henry Thomas, Doug Sutherland and Chris Doleman.



JABARI PRICE #25

POSITION: CORNERBACK HEIGHT/WEIGHT: 5-11/200 DOB: 8-31-92 Hometown: Pompano Beach, FL COLLEGE: NORTH CAROLINA ACQUIRED: D7c (#225) '14 NFL SEASON: 3 VIKINGS SEASON: 3

| 2016 GP/GS | Career GP/GS | Playoffs GP/GS |
|------------|--------------|----------------|
| IR | 14/0 | 0/0 |

 \bullet Did not see game action in 2015, placed on injured reserve on 10/27/15.

• High school teammate with Arizona Cardinals standout Patrick Peterson at Ely High in Pompano Beach, FL.

OFF THE FIELD Took part in "The Walk of Hearts" in June 2016, a 1,000+ mile walk from Pompano Beach, FL to Washington, DC to help end childhood obesity...Majored in exercise and sport science, earning his degree in December 2013...High school teammates with Arizona Cardinals standout Patrick Peterson...Attended same high school as former Golden Gophers and Vikings DB Tyrone Carter.

PRO Placed on Injured Rerserve on 9/3/16 after suffering an injury in the final preseason game vs. Los Angeles (8/28/16)... Placed on Vikings injured reserve on 10/27/15, ending his season...The final pick of the Vikings 2014 Draft class...Vas 1 of 3 DBs drafted by the Vikings in 2014 as the club used 7 of its 10 draft picks on the defensive side of the ball...The 1st North Carolina CB drafted since 2004...Selected with 225th overall selection, a pick obtained in trade of draft picks with Carolina.

2016 Placed on Injured Reserve on 9/3.

2015 Did not see game action during his 2nd NFL season... Spent opening 2 weeks on suspened list and the next 4 weeks inactive for game day...Suffered injury and went on injured reserve on 10/27, ending his season. 2014 Saw action in 14 games during his rookie season... Played in season opener at St. Louis (9/7) on defense and special teams and had season-high 4 tackles...Notched 2 tackles at New Orleans (9/21)...Had career-best 2 ST stops at Buffalo (10/19)...Had a special teams stop at Detroit (12/14).

COLLEGE Started final 24 games of his career at LCB for the Heels...Named Honorable Mention AlI-ACC as a senior...Started all 13 games at LCB as a senior...Ranked 4th on team in 2013 with 80 tackles...Notched career-high 10 tackles against Miami as a senior...Started all 11 games at LCB as a junior and ranked 3rd on team with 76 tackles...Had lone career sack and 8 tackles in win over East Carolina as a junior, earning ACC Defensive Back of the Week for the game...Played in all 13 games as ture freshman and started the final 4 games at RCB.

PREP Honored as 2nd-Team All-State Class 5A and earned All-Broward County honors as a senior at Ely High in Pompano Beach...Helped squad advance to the Class 5A regionals where the team nearly upset national #1 team St. Thomas Aquinas... Standout at CB and S...Ran track, excelling in 400m and 4x100 relay...Helped team win 4x100 state championship as a senior.

| | Tackl | es | | | | | | | | Special |
|----------------|-------|-----------------|--------|-------|------|-----|-----|-----|-------|---------|
| YearGP/GS | Solo | Asst. | Total | Sacks | INTs | PBU | TFL | QBH | FF/FR | Teams |
| 2014 (Min)14/0 | 6 | 0 | 6 | 0.0 | 0 | 0 | 0.0 | 0 | 0/0 | 7 |
| 2015 (Min)0/0 | IN | INJURED RESERVE | | | | | | | | |
| 2016 (Min)0/0 | IN | JURED R | ESERVE | | | | | | | |
| Total14/0 | 6 | 0 | 6 | 0.0 | 0 | 0 | 0.0 | 0 | 0/0 | 7 |

SINGLE-GAME CAREER HIGHS

PRICE'S NFL TOTALS

| Tackles | 4 | at | St. Louis, 9/7/14 |
|-----------------------|----|----|-------------------|
| Solo Tackles | 4 | at | St. Louis, 9/7/14 |
| Special Teams Tackles | .2 | at | Buffalo, 10/19/14 |



MyCOLE PRUITT #83

POSITION: TIGHT END HEIGHT/WEIGHT: 6-2/258 DOB: 3-24-92 HOMETOWN: ST. LOUIS, MO COLLEGE: SOUTHERN ILLINOIS ACQUIRED: D5a (#143) '15 NFL SEASON: 2 VIKINGS SEASON: 2

| 2016 GP/GS | Career GP/GS | Playoffs GP/GS | | | | |
|---|--------------|----------------|--|--|--|--|
| 2/0 | 18/3 | 1/1 | | | | |
| • Started 2 times and played in every game during realize | | | | | | |

• Started 3 times and played in every game during rookie season with Vikings in 2015.

• The 1st player from Southern Illinois the Vikings have drafted in franchise history.

OFF THE FIELD Earned degree in industrial technology in December 2014...Attended same high school, Kirkwood High, as NFL WR Jeremy Maclin...Was a 4-year honor roll student in high school...Shares the same college alma mater as Vikings General Manager Rick Spielman.

PRO Made 3 starts during rookie campaign with Vikings in 2015...The 1st player drafted by the Vikings from Southern Illinois...Highest-drafted SIU player since NY Giants selected Brandon Jacobs in the 4th round of the 2005 Draft...Selected by Vikings with their 1st pick in the 5th round (#143) in 2015.

2016 Left game vs. Houston (10/9) with a knee injury...Saw his 1st action of the season vs. NY Giants (10/3) and caught his 1st pass of the season for 7 yards...inactive at Tennessee (9/11), vs. Green Bay (9/18) and at Carolina (9/25)...

2015 Played in every game, including Wild Card Playoff, as a rookie for Vikings as the club won the NFC North for the 1st time since 2009...Started 1st career game at Oakland (11/15)... Caught 1st career pass at Detroit (10/25), a 13-yarder from Teddy Bridgewater...Had season-high 2 catches in 3 games on the season: at Chicago (11/1), at Oakland (11/15) and at Arizona (12/10)...Notched season-long 32-yarder.

COLLEGE Capped record-setting career at SIU as a 2-time consensus 1st-Team All-America choice and 3-time 1st-Team All-MVFC choice...Set SIU record for career receptions (221), single-season record for receptions (81) and ranks 2nd in school history in receiving yards (2,601) and receiving TDs (25)... Caught a pass in 43 of 44 career games...Set Missouri Valley Football Conference record for a TE in catches, receiving yards and TDs...Earned spot as the best TE in MVFC history as part of the 30-year conference anniversary...As a senior, set SIU school record with 81 catches...Earned 1st-Team All-America by Associated Press, AFCA and Walter Camp...Led MVFC with 81 catches and had 13 TDs en route to 2nd-straight 1st-Team All-Conference honors...Named 1st-Team All-America by Associated Press and AFCA as a junior...Missed final 2 games of junior season with broken leg...Started all 11 games as a sophomore in 2012...Named Honorable Mention All-Conference in 2011 and earned spot on MVFC All-Newcomer Team...

PREP Standout DE and TE at Kirkwood High in St. Louis... Named All-Conference 3 times at DE and as a senior at TE... Helped team advance to state playoffs as a sophomore and junior...Played on basketball and volleyball teams...Helped basketball team to 2008-09 district title.

PRUITT'S NFL TOTALS

| | | RECE | IVING | | |
|--------------------------|-----|------|-------|----|----|
| Year GP/GS | No. | Yds. | Avg. | Lg | TD |
| 2015 (Min)16/3 | 10 | 89 | 8.9 | 32 | 0 |
| Playoffs1/1 | 2 | 22 | 11.0 | 18 | 0 |
| 2016 (Min)2/0 | 1 | 7 | 7.0 | 7 | 0 |
| Totals18/3 | 11 | 96 | 8.7 | 32 | 0 |
| Playoffs1/1 | 2 | 22 | 11.0 | 18 | 0 |
| SINGLE-GAME CAREER HIGHS | | | | | |

| Receptions | 2 | . 3x, last at Arizona, 12/10/15 |
|----------------------|-----|---------------------------------|
| Receiving Yards | .36 | . at Arizona, 12/10/15 |
| Long Reception | .32 | . at Arizona, 12/10/15 |
| Special Teams Tackle | 1 | . vs. NY Giants, 12/27/15 |



MyCole Pruitt and teammates joined to pack meals for Second Harvest Heartland in a program aimed at reducing hunger among senior citizens in the Twin Cities community.

PRUITT'S CAREER GAME BY GAMES

| PROTT 5 CAREER GAME BT GAI | MED | | | | | | | |
|----------------------------|-------|------|------|----|-----------------------------|------|------|----|
| 2015 MINNESOTA No. | Yards | Avg. | Long | TD | 2016 MINNESOTA No. Yards | Avg. | Long | TD |
| 9/14 @ San Francisco 0 | 0 | 0.0 | 0 | 0 | 9/11 @ Tennessee INACTIVE | | | |
| 9/20 Detroit 0 | 0 | 0.0 | 0 | 0 | 9/18 vs. Green Bay INACTIVE | | | |
| 9/27 San Diego 0 | 0 | 0.0 | 0 | 0 | 9/25@ Carolina INACTIVE | | | |
| 10/4 at Denver 0 | 0 | 0.0 | 0 | 0 | 10/3 vs. NY Giants1 7 | 7.0 | 7 | 0 |
| 10/18 Kansas City 0 | 0 | 0.0 | 0 | 0 | 10/9 vs. Houston 0 0 | 0.0 | 0 | 0 |
| 10/25 @ Detroit1 | 13 | 13.0 | 13 | 0 | 10/23 @ Philadelphia | | | |
| 11/1 @ Chicago | 15 | 7.5 | 9 | 0 | 10/31 @ Chicago | | | |
| 11/8 St. Louis | 6 | 6.0 | 6 | 0 | 11/6 vs. Detroit | | | |
| 11/15 @ Oakland* 2 | 7 | 3.5 | 4 | 0 | 11/13 @ Washington | | | |
| 11/22 Green Bay1 | 8 | 8.0 | 8 | 0 | 11/20 vs. Arizona | | | |
| 11/29 @ Atlanta 0 | 0 | 0.0 | 0 | 0 | 11/24 @ Detroit | | | |
| 12/6 Seattle1 | 4 | 4.0 | 4 | 0 | 12/1 vs. Dallas | | | |
| 12/10@ Arizona | 36 | 18.0 | 32 | 0 | 12/11 @ Jacksonville | | | |
| 12/20 Chicago* 0 | 0 | 0.0 | 0 | 0 | 12/18 vs. Indianapolis | | | |
| 12/27 NY Giants* 0 | 0 | 0.0 | 0 | 0 | 12/24@ Green Bay | | | |
| 1/3/16 @ Green Bay* 0 | 0 | 0.0 | 0 | 0 | 1/1/17 vs. Chicago | | | |
| Totals GP/GS: 16/310 | 89 | 8.9 | 13 | 0 | Totals GP/GS: 2/01 7 | 7.0 | 7 | 0 |
| PLAYOFFS | | | | | | | | |
| 1/10/16Seattle*2 | 22 | 11.0 | 18 | 0 | | | | |
| | | | | | | | | |



XAVIER RHODES #29

POSITION: CORNERBACK HEIGHT/WEIGHT: 6-1/218 DOB: 6-19-90 HOMETOWN: MIAMI. FL

Playoffs GP/GS

1/1

COLLEGE: FLORIDA STATE ACQUIRED: D1b (#25) '13 NFL SEASON: 4 VIKINGS SEASON: 4

2016 GP/GS 3/3 **Career GP/GS** 48/41

• The 4th of 5 DBs in Vikings history to be drafted in the 1st round and the 2nd of 3 CBs drafted in 1st round in team history.

 Set Vikings rookie record with 23 passes defensed in 2013, the 2nd-most passes defensed in a season in team history.

OFF THE FIELD Majored in social science at Florida State and is 16 credits shy of graduating...Joined teammates for the Adoption Family FunFest at Winter Park during 2013 season, supporting families who adopt...Hosts annual holiday shopping sprees for UofM Masonic Children's Hospital patients to spread some cheer...Would like to run his own business after football...Has a son, Justin.

PRO Has 3 career INTs - 1 each of the last 3 seasons...Finished 4th in the NFL, 2nd in the NFC, with 18 passes defensed in 2014...Led team in PBUs during 2013-14 seasons...Started all 16 games as a 2nd-year player...1st NFL interception at Chicago (11/16/14) off Jay Cutler...Started 6 of the 13 games he played as a rookie, missing the final 3 games with ankle injury...Set Vikings rookie record with 23 passes defensed in 2013...Part of the Vikings 3-member 1st-round draft class in 2013, only the 2nd time in team history the team has had 3 picks in the 1st round, the other coming in 1967...Selected #25 overall in 2013 by the Vikings...Declared for NFL Draft after his junior season at FSU...Was the 4th DB in team history selected in the 1st round and the 2nd CB among the 4, joining 2012 pick Harrison Smith in consecutive seasons at DB in 1st round.

2016 Had 2 tackles and a pass defensed vs. Houston (10/9)... Caught 1st INT of the season and helped limit Odell Beckham Jr. to a career low 23 receiving yards on 3 catches vs. NY Giants (10/3)...Started at Carolina (9/25) and had 1 PBU in his return from a knee injury...Inactive at Tennessee (9/11) and vs. Green Bay (9/18).

2015 Started every game in regular season and Wild Card playoff game for NFC North champions...Snared INT off Aaron Rodgers in end zone of game at Lambeau (1/3/16) in regular

season finale that gave Vikings the Division title...Helped Vikings rank #5 in NFL in points allowed per game and rank #12 in NFL in passing defense...Part of Vikings defensive backfield that featured 4 players who were 1st-round draft picks- Harrison Smith, Tre Waynes, Terence Newman and Rhodes...Notched season-high 7 tackles at San Francisco (9/14) in season opener and had season-high 3 passes defensed at Arizona (12/10).

2014 Started all 16 games in a breakout season for the 2nd year CB...Worked closely with Head Coach Mike Zimmer and DB coach Jerry Gray...Finished the season with a team-high 18 passes defensed, ranked 4th in the NFL and 2nd in the NFC...A major part in the Vikings pass defense improving to 7th overall in the NFL after being ranked 31st in 2013...Recorded his 1st NFL interception off Jay Cutler at Chicago (11/16)...Tied careerhigh with 4 passes defensed vs. Atlanta (9/28)...Posted 4 games with multiple passes defensed.

2013 Set Vikings rookie record with 23 passes defensed, the 2nd most in team history...Started 6 games and saw action in 13, missing final 3 with ankle injury...Opened game at Green Bay (11/24), ended with season-high 9 tackles and 4 passes defensed...Started consecutive games at Dallas (11/3) and vs. Washington (11/7)...Started NFL debut in season opener at Detroit (9/8) when team opened in nickel defense...Notched season-high 8 tackles, a TFL and PD vs. Green Bay (10/27).

COLLEGE Appeared in 43 games at Florida State, making 38 starts...Was part of teams that went 38-16 during his FSU career...Won the ACC Atlantic Division in 2010 and 2012...Won the ACC Championship in 2012...4-0 in bowl games at FSU with wins at the Gator Bowl, Chick-Fil-A Bowl, Champs Sports Bowl and the BCS Orange Bowl...Earned 1st-Team All-ACC honors following his junior season...ACC Defensive Rookie of the Year in 2010.

PREP Attended Norland High in Miami, playing RB and WR... Led Norland in both rushing and receiving as a senior, earned Miami Herald All-Dade honors as an all-purpose back...Earned All-Dade honors on the defensive side of the ball.

RHODES' NFL TOTALS

| | Tacki | es | | | | | | | | Special |
|-----------------|-------|-------|-------|-------|--------|-----|------|-----|-------|---------|
| YearGP/GS | Solo | Asst. | Total | Sacks | INTs | PBU | TFL | QBH | FF/FR | Teams |
| 2013 (Min)13/6 | 48 | 13 | 61 | 0.0 | 0 | 23 | 2.0 | 0 | 1/0 | 1 |
| 2014 (Min)16/16 | 43 | 10 | 53 | 0.0 | 1 (0) | 18 | 3.0 | 0 | 0/0 | 0 |
| 2015 (Min)16/16 | 55 | 13 | 68 | 0.0 | 1 (0) | 13 | 6.0 | 0 | 1/0 | 0 |
| Playoffs1/1 | 3 | 0 | 3 | 0.0 | 0 | 2 | 0.0 | 0 | 0/0 | 0 |
| 2016 (Min)3/3 | 4 | 0 | 4 | 0.0 | 1 (29) | 4 | 0.0 | 0 | 0/0 | 0 |
| Totals48/41 | 150 | 36 | 186 | 0.0 | 3 (29) | 58 | 11.0 | 0 | 2/0 | 1 |
| Playoffs 1/1 | 3 | 0 | 3 | 0.0 | 0 | 2 | 0.0 | 0 | 0/0 | 0 |

SINGLE-GAME CAREER HIGHS

| Tackles | at Green Bay, 11/24 | 4/13 |
|-----------------|-----------------------|--------------|
| Solo Tackles | 3x, last vs. Chicago | u, 12/1/13 |
| Interception | 3x, last vs. NY Giar | nts, 10/3/16 |
| Passes Defensed | 4x, last vs. Atlanta | i, 9/28/14 |
| Tackle For Loss | 4x, last vs. Detroit, | , 12/14/14 |
| Forced Fumble | at Baltimore, 12/8, | /13 |
| ST Tackle | vs. Pittsburgh, 9/2 | 9/13 |
| | | |

RHODES' INTERCEPTIONS ΩD CAME

| QB | . INTs (Yds) |
|---------------|--|
| Jay Cutler | |
| Aaron Rodgers | |
| Eli Manning | 1 (29) |
| | 3 (29) |
| | Jay Cutler Aaron Rodgers Eli Manning |



Xavier Rhodes hosted a Strikes For Kids bowling event in the Twin Cites to raise money to aid education costs for under priveledged college-bound high school seniors. Several Vikings teammates joined in on the cause and for a successful night of fundraising and enjoyment.

U.S. BANK STADIUM SIGNATURE ITEMS

Vikings fans won't have to look far from the field in order to catch instant replays at U.S. Bank Stadium. The stadium boasts two of the best-positioned LED video boards in the NFL. Located in both the east and west end zones, the video boards have been strategically placed as low as possible to eye level to ensure fans can simply shift their eyes from the field to the boards without head movement.

It will be hard for Vikings fans to not notice the video boards as soon as they enter the stadium. The larger of the two boards - manufactured by Daktronics in Redwood Falls, Minn. - measures 120x68, or 8,160 square feet. Placed on the west side of the stadium just beyond the five large pivoting glass doors, the board is 13 times larger than the Metrodome video boards.



VIDEO BOARD COMPARISON





EDMOND ROBINSON #51

 POSITION:
 LINEBACKER
 COLLEGE:
 NEWBERRY

 HEIGHT/WEIGHT:
 6-3/245
 ACQUIRED:
 D7b (#232) '15

 DOB:
 2-23-92
 NFL SEASON:
 2

 HOMETOWN:
 WADMALAW ISLAND, S.C.
 VIKINGS SEASON:
 2

| 2016 GP/GS | Career GP/GS | Playoffs GP/GS | 2 |
|------------|--------------|----------------|----|
| 3/0 | 12/2 | 1/0 | at |

• The 1st player from Division II Newberry drafted since 1974.

 Joined 5 other VIkings rookies in start at Arizona (12/10/15), matching a Vikings franchise record.

OFF THE FIELD Received bachelor's degree in business administration in December 2014...Volunteers at the Emanuel African Methodist Episcopal Church in Charleston...Plays the drums at church...Volunteers with Special Olympics.

PRO Lowest-drafted rookie to start a game for the Vikings in 2015...Joined 5 other rookies starting game at Arizona (12/10/15), to tie team record with 6 rookies opening a game... The 10th of 10 players drafted by the Vikings in 2015...Drafted in the 7th round (#232 overall) of the 2015 NFL Draft...The 1st NCAA Division II player taken in the 2015 NFL Draft.

2016 Played on special teams vs. Houston (10/9) and vs. NY Giants (10/3)... Active for the first time at Carolina and secured 1 special teams tackle...Inactive at Tennessee (9/11) and vs. Green Bay (9/18).

2015 Started 2 games during rookie campaign...Opened games at Arizona (12/10) and vs. Chicago (12/27), filling in for injured Anthony Barr at SLB...Played in final 4 games of regular season, amassing all his defensive snaps on the season in those game...Part of Vikings team-record-tying 6 rookies to start in a game at Arizona (12/10), 4 of those on defense (Clemmings, OT; Diggs, WR: Kendricks, LB; Waynes, CB; Harris, 5; Robinson, LB)...Played in 1st career game vs. Kansas City (10/18) and had 2 special teams stops...Had season-high 4 tackles vs. NY Giants (12/27)...Played in 1st career playoff game vs. Seattle (1/10/16).

COLLEGE Newberry's leading tackler during the 2015 season with 68 tackles, 7.5 TFLs, 5 PBUs and 2 FRs during the 2014 campaign...A st team all-South Atlantic Conference selection and East-West Shrine Game participant following senior season...Earned 1st team All-SAC honors for 2 consecutive years and was also a Daktronics 1st team all-Super Region 2 honoree as a junior in 2013...Played in a total of 41 games.

PREP Attended St. John's HS in John's Island, SC...A 4-year starter on the varsity basketball tearm...Named All-Region VI in basketball...Received All-State honors on both the hardwood and the gridiron as a junior and a senior.

ROBINSON'S NFL TOTALS

| | Tacki | es | | | | | | | | Special |
|---------------|-------|-------|-------|-------|------|-----|-----|------------|-------|---------|
| YearGP/GS | Solo | Asst. | Total | Sacks | INTs | PBU | TFL | QBH | FF/FR | Teams |
| 2015 (Min)9/2 | 5 | 4 | 9 | 0.0 | 0 | 1 | 0.0 | 0 | 0/0 | 8 |
| Playoffs 1/0 | 0 | 0 | 0 | 0.0 | 0 | 0 | 0.0 | 0 | 0/0 | 0 |
| 2016 (Min)3/0 | 0 | 0 | 0 | 0.0 | 0 | 0 | 0.0 | 0 | 0/0 | 1 |
| Totals 12/2 | 5 | 4 | 9 | 0.0 | 0 | 1 | 0.0 | 0 | 0/0 | 9 |
| Playoffs1/0 | 0 | 0 | 0 | 0.0 | 0 | 0 | 0.0 | 0 | 0/0 | 0 |

SINGLE-GAME CAREER HIGHS

| Tackles | . 4 vs. NY Giants, 12/27/15 |
|-----------------|--|
| Solo Tackles | 3 vs. NY Giants, 12/27/15 |
| Passes Defensed | 1 vs. Chicago, 12/20/15 |
| ST Tackles | 2 vs. Kansas City, 10/18/15; at Oakland, 11/15/15; vs. NY Giants, 12/27/15 |

THE EVOLVING SYMBOL OF THE NFL

The NFL shield, one of the most recognizable symbols in the sports world, underwent a stylistic upgrade during the 2008 offseason. The new font and design changes pay homage to the history of the League and the logo while turning an eye forward on the future. As the NFL enters its 97th season in 2016 the new shield symbolizes the progress of the league over those decades and the excellence that has laid the foundation for the modern NFL.

Adjustments to the logo include 8 stars representing the 8 Divisions in the NFL and the design of the football reflects the design of the football atop the Vince Lombardi Trophy. The blue color is darker and bolder than past shields and the shape has been refined over past versions.











BRIAN ROBISON #96

POSITION: DEFENSIVE END HEIGHT/WEIGHT: 6-3/259 DOB: 4-27-83 HOMETOWN: SPLENDORA, TX COLLEGE: TEXAS ACQUIRED: D4 (#102) '07 NFL SEASON: 10 VIKINGS SEASON: 10

| 2016 GP/GS | Career GP/GS | Playoffs GP/GS |
|------------|--------------|----------------|
| 5/5 | 147/91 | 5/3 |

 Works through his Reel 'Em In Foundation, which in 2016 partnered with K9s4Cops, an organization that provides K9s to law enforcement and education.

• Goes down in history as the last Viking to sack Brett Favre in game vs. Green Bay (9/30/07).

• Exceptional UT athlete was a full-time starter his final 3 seasons in football and was NCAA runner-up in the shot put.

OFF THE FIELD Majored in liberal arts at Texas...Father played on the Ranger (TX) Junior College team that won a national title...Wife, Jayme Miller, is an accomplished rodeo barrel racer...Couple has a daughter, Madelyn, and son, Parker... Competed in shot put during 2009 offseason, re-kindling his track and field skills as an unattached thrower...Avid fisherman, especially bass, spends his free time prowling the waters in Texas and Minnesota...Has fished in pro-am tournaments throughout 2014 and 2015 offseasons and competes in the Texas Team Trail Bass Championships...Works through his Reel 'Em In Foundation, which in 2016 partnered with K9s4Cops, an oranization that provides K9s to law enforcement and education...2014 Korey Stringer Media Good Guy Award recipient.

HONORS 2014 Korey Stringer Good Guy Award winner...2013 USA Today All-Joe Team...2007 Pro Football Weekly All-Rookie Team.

PRO Has a career 52.5 sacks, 11th in team history and 0.5 behind Keith Millard (53.0) for 10th...Ranks 5th in Vikings history by a DE with 147 career games played and can climb into 3rd in team history by playing majority of games in 2016... Has only missed 2 games entering his 10th NFL season...Set career high for a season with 9.0 sacks in 2013 after posting 2.0 vs. Philadelphia (12/15/13)...Scored 1st career TD on a 61-vard return of a lav Cutler fumble forced by lared Allen on a sack at Chicago (9/15/13)...His 8 passes defensed in 2012 are tied for the 2nd-most by a Vikings defensive lineman behind Kevin Williams' 10 in 2004...Posted sacks on back-to-back plays at Dallas (11/3/13) on Tony Romo, marking the 1st time since Kevin Williams vs. San Francisco (9/28/03) had sacks on consecutive plays and 1 play shy of the team record held by Gary Larsen vs. Detroit (10/6/68)...Became only the 7th Vikings DE to appear in 100+ career games during 2013 season...Signed contract extension in-season in 2013...Notched 8.5 sacks in 2012...Had career-best 3.5 sack day vs. Arizona (10/21/12)... Helped Vikings amass 50 sacks in 2011 to tie for the NFL lead... Signed contract extension in 2011 offseason...Was the last Viking to sack Packers OB Brett Favre.

2016 Posted 3 tackles, 2.0 sacks, 3 TFLs and a FF vs. Houston (10/9)...Started vs. NY Giants (10/3)... Registered 3 tackles and 1.0 sack at Carolina, aiding the Vikings defense to 8 total sacks on the day... Corraled a momentum changing strip-sack recovered by DT Shamar Stephen in the win vs. Green Bay (9/18)... Totaled 2 tackles, 1 TFL, 1.0 sack and 1 FF in Week 2...Had 2 tackles, TFL and 1 pass defensed at Tennessee (9/11).

2015 Opened every game, including playoffs, for NFC North champions...Completed 5th season as full-time starter at LDE...Notched 4.0 sacks in the final 5 regular season games as the team went on a 3-game win streak to end 11-5 with NFC North title...Sacked both Peyton and Eli Manning during the season...Had 2.0 sacks of Russell Wilson vs. Seattle (12/6)...

His 4 passes defensed were his most since 2012 with 8... Played in 5th career playoff game with 3rd start vs. Seattle (1/10/16) in Wild Card game...Notched season-best 6 tackles vs. Detroit (9/20).

2014 Tallied 4.5 sacks, his 6th consecutive season with at least that many sacks...His 4.5 sacks came in a 8-week span... Split a sack of Matthew Stafford vs. Detroit (10/12), brought down Mike Glennon at Tampa Bay (10/26), leveled Robert Griffin III vs. Washington (11/2), chased down Aaron Rodgers vs. Green Bay (11/23) and met Geno Smith in the backfield vs. NY Jets (12/7)...Set a career-high with 45 QB pressures, 2nd on the team...Started all 16 games for the 3rd time in his career.

2013 Started all 16 games for 2nd time in his career...Earned spot on *USA Today*'s **All-Joe Team**, honoring the unsung players in the NFL...Led team with 40 QB hurries and notched career-high 14 TFLs...Had sacks in 5 consecutive games from at Seattle (11/17) to vs. Philadelphia (12/15)...Had sacks on consecutive plays at Dallas (11/3), 1 play short of the Vikings team record of 3 straight plays with a sack...Had season-high 2.0 sacks in a pair of games- at Dallas (11/3) and vs. Philadelphia (12/15)... Posted a sack against Packers QB Scott Tolzien at Green Bay (11/24)...Notched 1st sack of season vs. Cleveland (9/22)... Posted the 3rd-longest FR by a Vikings DL at Chicago (9/15) with a 61-yard score, his 1st career TD.

2012 Spent 2nd season as full-time starter at LDE...Started all 15 games he played in regular season and started Wild Card playoff game...Had 8.5 sacks and ranked 2nd on team behind Jared Allen...Posted career-high 8 passes defensed, tied for the 2nd-most in team history by a defensive lineman in a season... Ranked tied for 2nd on team with 3 FFs...Set career-best with 3.5 sacks vs. Arizona (10/21)...Notched 3 passes defensed vs. Tampa Bay (10/25)...Notched career-best 11 tackles vs. Arizona (10/21) and tied career-high with 6 QB hurries during game.

2011 Took over as full-time starter at LDE in 2011, posting then career-best 8.0 sacks, ranking 2nd on team...Helped Vikings tie for NFL lead with 50 sacks as a team, the 3rd-most in Vikings history...Part of defensive line that produced 40.5 of the 50 team sacks...Started opposite Jared Allen as he set the Vikings single-season record with 22.0 sacks and led the NFL...Ranked 2nd on team with 40 QB hurries...Started season fast with 4.5 sacks in opening 5 games.

2010 Helped Vikings defense rank #8 in the NFL, the 3rd straight season with a top-10 ranking in the League...Started a pair of games at LDE in place of Ray Edwards, vs. Buffalo (12/5) and vs. NY Giants (12/13)...Saw action in all 16 games...

LEGENDARY ENDS

Brian Robison's consistency and durability has moved him into elite company in Vikings history. Entering 2016, he ranks 5th in club history for career games played by a DE with 144 and is poised to move into 3rd if he competes in the majority of the games this season.

VIKINGS CAREER GAMES PLAYED BY DEs

| PLAYER | GAMES |
|---------------|-------|
| Jim Marshall | |
| Carl Eller | 209 |
| Chris Doleman | 154 |
| Mark Mullaney | |
| Brian Robison | |

Notched 1st sack of season when he caught Shaun Hill vs. Detroit (9/26)...Recovered a pair of fumbles vs. Buffalo (12/5)... Replaced Edwards in the 2nd half of game at Washington (11/28) where he notched a sack of Donovan McNabb.

2009 Tied a then career-best with 4.5 sacks on the season... Posted sacks in 3 of the final 4 regular season games...Played in all 16 games and both playoff contests...Ranked 4th on team with 13 QB hurries...Had 1.5 of the Vikings 8.0 sacks against Green Bay (10/5), which was 1 sack shy of the Vikings team record in a game...Posted 3 tackles at Arizona (12/6).

2008 Saw action in 15 games as Jared Allen's primary backup... Had a team-best 7 QB hurries in the Wild Card Playoffs vs. Philadelphia (1/4/09), also registering 2 solo tackles, and a tackle for a loss...Started Wild Card game in place of injured Ray Edwards, his lone start of the season...Notched his 2nd sack and 1st FF of the year when he knocked the ball free from Kurt Warner at Arizona (12/14).

2007 Earned spot on Pro Football Weekly's All-Rookie Team and started 5 games...Opened the final 4 straight games at RDE and started 1st career game at Detroit (9/16) at LDE... Ranked 3rd in the NFL for sacks among rookies with 4.5... Had 2.0 sacks in the regular season opener vs. Atlanta (9/9)... Sacked Favre (9/30) on the day he broke NFL TD passes record.

COLLEGE His 6 career blocked kicks set a UT record, and his 4 blocks in 2003 tied a single-season record...2006 NCAA runnerup in shot put as a junior and won Big 12 shot put title in 2005 and 2006...Won Big 12 shot put and discus titles in 2006... Holds the school record in the shot put at 68-4.25 and ranks 3rd in UT history with a discus mark of 195-10...Helped Longhorns win 2005 national championship with Rose Bowl win over USC.

PREP All-State in football and track at Splendora (TX) High... Won Class 3A discus title as a junior and senior and shot title as a senior...Had best throws in all Texas classes as a senior at 215-2 in the discus and 66-2 in the shot...Had #40 jersey retired at Splendora High in 2004.

ROBISON'S NFL TOTALS

| | Tacki | es | | | | | | | | Special |
|------------------|-------|-------|-------|-------|------|-----|------|-----|-------|---------|
| YearGP/GS | Solo | Asst. | Total | Sacks | INTs | PBU | TFL | QBH | FF/FR | Teams |
| 2007 (Min)16/5 | 15 | 10 | 25 | 4.5 | 0 | 0 | 6.0 | 14 | 1/0 | 2 |
| 2008 (Min) 15/0 | 12 | 8 | 20 | 2.5 | 0 | 1 | 3.0 | 19 | 1/0 | 0 |
| Playoffs1/1 | 2 | 0 | 2 | 0.0 | 0 | 0 | 1.0 | 7 | 0/0 | 0 |
| 2009 (Min)16/0 | 10 | 2 | 12 | 4.5 | 0 | 0 | 2.0 | 13 | 1/0 | 1 |
| Playoffs2/0 | 1 | 0 | 1 | 0.0 | 0 | 0 | 0.0 | 2 | 0/0 | 0 |
| 2010 (Min)16/2 | 14 | 4 | 18 | 2.0 | 0 | 1 | 2.0 | 15 | 0/2 | 0 |
| 2011 (Min) 16/16 | 33 | 21 | 54 | 8.0 | 0 | 1 | 10.0 | 40 | 3/2 | 0 |
| 2012 (Min) 15/15 | 26 | 26 | 52 | 8.5 | 0 | 8 | 8.0 | 21 | 3/1 | 0 |
| Playoffs1/1 | 0 | 0 | 0 | 0.0 | 0 | 0 | 0.0 | 0 | 0/0 | 0 |
| 2013 (Min)16/16 | 32 | 11 | 43 | 9.0 | 0 | 3 | 14.0 | 40 | 0/1 | 0 |
| 2014 (Min)16/16 | 18 | 10 | 28 | 4.5 | 0 | 3 | 7.0 | 45 | 0/0 | 0 |
| 2015 (Min)16/16 | 24 | 10 | 34 | 5.0 | 0 | 4 | 11.0 | 36 | 1/2 | 0 |
| Playoffs1/1 | 2 | 1 | 3 | 0.0 | 0 | 0 | 0.0 | 3 | 0/0 | 0 |
| 2016 (Min)5/5 | 6 | 4 | 10 | 4.0 | 0 | 1 | 6.0 | 11 | 2/0 | 0 |
| Totals147/91 | 190 | 106 | 296 | 52.5 | 0 | 22 | 69.0 | 254 | 12/8 | 3 |
| Playoffs5/3 | 5 | 1 | 6 | 0.0 | 0 | 0 | 1.0 | 12 | 0/0 | 0 |
| | | | | | | | | | | |

SINGLE-GAME CAREER HIGHS

ROBISON'S SACKS

| Tackles | 11 vs. Arizona, 10/21/12 |
|-------------------|-----------------------------------|
| Sacks | .3.5 vs. Arizona, 10/21/12 |
| Forced Fumble | 1 10x, last vs. Chicago, 12/10/15 |
| Fumble Recoveries | 2 vs. Buffalo, 12/5/10 |
| Long Fumble Ret | .61t at Chicago, 9/15/13 |
| QB Pressures | 6 4x, last at Green Bay, 11/24/13 |
| Tackles For Loss | .3.0 vs. Arizona, 10/21/12 |
| Passes Defensed | 3 vs. Tampa Bay, 10/25/12 |

ROBISON'S TOUCHDOWN

| GAME | PLAY |
|--------------------|-------------------|
| @ Chicago, 9/15/13 | 61t Fumble Return |
| Total | 1 (1 FR) |

| KODIJON J JACKJ | | | | | |
|--------------------------|----------------------|-------|----------------------------|----------------------|-------|
| GAME | QB | SACKS | GAME | QB | SACKS |
| vs. Atlanta, 9/9/07 | Joey Harrington | 2.0 | vs. Chicago, 12/9/12 | . Jay Cutler | 1.0 |
| vs. Green Bay, 9/30/07 | Brett Favre | 1.0 | @ St. Louis, 12/16/12 | . Sam Bradford | 1.0 |
| @ Dallas, 10/21/07 | Tony Romo | 0.5 | vs. Green Bay, 12/30/12 | . Aaron Rodgers | 1.0 |
| vs. Oakland, 11/18/07 | . Daunte Culpepper . | 1.0 | vs. Cleveland, 9/22/13 | . Brian Hoyer | 1.0 |
| vs. Green Bay, 11/9/08 | Aaron Rodgers | 1.0 | @ Dallas, 11/3/13 | . Tony Romo | 2.0 |
| vs. Chicago, 11/30/08 | Kyle Orton | 0.5 | @ Seattle, 11/17/13 | . Russell Wilson | 1.0 |
| @ Arizona, 12/14/08 | Kurt Warner | 1.0 | @ Green Bay, 11/24/13 | . Scott Tolzien | 1.0 |
| vs. Green Bay, 10/5/09 | Aaron Rodgers | 1.5 | vs. Chicago, 12/1/13 | . Josh McCown | 1.0 |
| vs. Cincinnati, 12/13/09 | Carson Palmer | 1.0 | @ Baltimore, 12/8/13 | . Joe Flacco | 1.0 |
| @ Chicago, 12/28/09 | Jay Cutler | 1.0 | vs. Philadelphia, 12/15/13 | . Nick Foles | 2.0 |
| vs. NY Giants, 1/3/10 | Eli Manning | 1.0 | vs. Detroit, 10/12/14 | Matthew Stafford | 0.5 |
| vs. Detroit, 9/26/10 | . Shaun Hill | 1.0 | @ Tampa Bay, 10/26/14 | . Mike Glennon | 1.0 |
| @ Washington, 11/28/10 | Donovan McNabb | 1.0 | vs. Washington, 11/2/14 | . Robert Griffin III | 1.0 |
| @ San Diego, 9/11/11 | Philip Rivers | 0.5 | vs. Green Bay, 11/23/14 | . Aaron Rodgers | 1.0 |
| vs. Detroit, 9/25/11 | . Matthew Stafford . | 2.0 | vs. NY Jets, 12/7/14 | . Geno Smith | 1.0 |
| vs. Arizona, 10/9/11 | Kevin Kolb | 2.0 | @ Denver, 10/4/15 | . Peyton Manning | 1.0 |
| vs. Oakland, 11/20/11 | Carson Palmer | 1.0 | vs. Seattle, 12/6/15 | . Russell Wilson | 2.0 |
| @ Detroit, 12/11/11 | . Matthew Stafford . | 0.5 | vs. Chicago, 12/20/15 | . Jay Cutler | 1.0 |
| @ Washington, 12/24/11 | Rex Grossman | 1.0 | vs. NY Giants, 12/27/15 | . Eli Manning | 1.0 |
| vs. Chicago, 1/1/12 | Josh McCown | 1.0 | vs Green Bay, 9/18/16 | . Aaron Rodgers | 1.0 |
| vs. Tennessee, 10/7/12 | Matt Hasselbeck | 1.0 | @ Carolina, 9/26/16 | . Cam Newton | 1.0 |
| vs. Arizona, 10/21/12 | John Skelton | 3.5 | vs. Houston, 10/9/16 | . Brock Osweiler | 2.0 |
| @ Seattle, 11/4/12 | Russel Wilson | 1.0 | Total | | 52.5 |



KYLE RUDOLPH #82

POSITION: TIGHT END HEIGHT/WEIGHT: 6-6/265 DOB: 11-9-89 HOMETOWN: CINCINNATI, OH COLLEGE: NOTRE DAME ACQUIRED: D2 (#43) '11 NFL SEASON: 6 VIKINGS SEASON: 6

| 2016 GP/GS | Career GP/GS | Playoffs GP/GS |
|------------|--------------|----------------|
| 5/5 | 69/61 | 2/2 |

 Became 5th Viking to earn Pro Bowl MVP honors and is only the 4th Vikings TE selected to play in the all-star game.

 The 1st TE selected in the 2011 NFL Draft, #43 overall selection, the 2nd-highest drafted TE in Vikings history behind Hal Bedsole (#19) in 1964.

• Highly-recruited basketball player in high school declined scholarship offers from ACC powers to pursue football.

OFF THE FIELD Married Jordan during 2016 offseason, and the couple had their 1st children, twin girls, born in early October...Working with University of Minnesota Masonic Children's Hospital to develop Kyle Rudolph's End Zone, a. play area of children receiving treatment and their families... Majored in management-consulting at Notre Dame and is 2 semesters shy of earning his degree...Member of National Honor Society at Cincinnati's Elder High...Active with the Vikings Fuel Up To Play 60 initiative with the Vikings and Midwest Dairy Association, a program that works with local schools to raise awareness about proper diet and physical fitness...Has worked closely with the Minnesota Muscular Dystrophy Association "Muscle Team."

HONORS Selected for 2012 Pro Bowl...Named 2012 Pro Bowl MVP...Earned All-Rookie honors from Pro Football Weekly and National Football Post.

PRO Selected to **2012 Pro Bowl** and named **Pro Bowl MVP**, an honor only won by 4 other Vikings- Fran Tarkenton, Ahmad Rashad, Randy Moss and Adrian Peterson...Ranks tied for 2nd for most career TDs by a TE (24) in club histoy...Has caught a TD from 4 different Viking starting QBs since 2011 (Christian Ponder, Joe Webb, Matt Cassel and Teddy Bridgewater)...In 2012, scored 9 TDs, the 2nd most in a season by a Vikings TE and tied for the 2nd-most by an NFL TE in 2012...Tied Vikings record for TDs in a game by a TE with 2 vs. San Francisco (9/23/12)...Scored all 3 of his TDs in the final 7 games of his rookie year...Was the 1st TE selected in the 2011 NFL Draft... Selected #43 overall, the 2nd-highest drafted TE in Vikings

2016 Hauled in 2 passes for 15 yards vs. Houston (10/9)... Registered his 3rd consecutive game with a TD after hauling in 5 passes for 55 yards, including a 7-yard TD vs NV Giants (10/9)...Recorded season highs in receptions (7) and yards (70) while catching his 2nd TD of the year at Carolina (9/25)...Had 3 receptions for 31 yards and his 1st TD of the season vs. Green Bay (9/18)...Caught 4 passes for 65 yards at Tennessee (9/11).

2015 Played in every game, including Wild Card Playoff, starting every contest...Helped team win NFC North title for 1st time in his career...Earned 2nd career playoff berth...Cleared way for Adrian Peterson to lead the NFL in rushing with 1.485 yards on the ground...Had career-high 495 yards receiving and had 2nd-best totals of his career in receptions (49) and TDs (5)... Set single-game career high with 106 yards receiving vs. Green Bay (11/22), including a career-long 47-yard TD...Caught seasonhigh 7 passes in win at Atlanta (11/29).

2014 Opened the season with a 7-yard TD reception from Matt Cassel in win at St. Louis (9/7)...Hampered by sports hernia and ankle injuries that would hold him out 7 weeks during the season...Had season-high 7 receptions and 69 receiving yards at Detroit (12/14)...2nd TD of the season came vs. Carolina (11/30) on the opening drive on a 4-yard TD toss from Teddy Bridgewater...Appeared in 9 games, making 8 starts.

2013 Had promising season cut short by injury after 30 catches and 3 TDs in the opening 8 games of the season...Placed on injured reserve on 12/9...Inactive for 5 games after foot injury suffered at Dallas...Caught 31-yard TD at Dallas (11/3), his longest play of the season, and injured foot on play...Hauled in 1st TD of the season on 20-yarder from Ponder at Chicago (9/15)... Started season opener at Detroit (9/8) and caught 2 passes... Hauled in career-best 9 catches for career-best 97 yards and a 23-yard TD vs. Carolina (10/13)...Led team with 4 catches for 51 yards vs. Green Bay (10/27).

2012 Tabbed as **Pro Bowl MVP** after a 5-reception, 122-yard 1-TD effort in the all-star game...Late addition to Pro Bowl roster for NFC...Had breakout season with 9 TDs, the 2nd-most by a Vikings TE in a season in team history...His 9 TD catches were tied for 2nd-most by a TE in the NFL in 2012...Had career-best 2 TD catches vs. San Francisco (9/23), matching the Vikings single-game best by a TE...Caught a TD pass and 2-point conversion pass at Washington (10/14)...Hauled in 6-yard TD pass with :31 remaining in game at Indianapolis (9/16) to tie game 20-20 after being down 20-6 entering the 4th quarter of game that Colts won on late FG 23-20...Pulled in career-high 7 catches vs. Jacksonville (3/9) in the season opener.

2011 Earned All-Rookie honors from *Pro Football Weekly* and National Football Post...Assumed larger role in offense as season progressed, catching all 3 of his TDs in the final 7 games of the season...Started 8 games and played in 15...Snared season-long 41-yard pass at Kansas City (10/2)...Had season-high 3 catches in 5 games...Scored 1st career TD on 1-yard pass from fellow rookie Christian Ponder vs. Oakland (11/20)...Hauled in TDs vs. Denver (12/4) and at Washington (12/24).

COLLEGE Ended 3-season Notre Dame career ranked among the all-time leading TEs in school history...Set ND record for receiving yards in a game by a TE vs. Michigan in 2010 with 164 yards...Ranks 2nd for receptions in a game by an Irish TE with 8 catches vs. Michigan and at Michigan State in consecutive games in 2010...Hauled in the 2nd-longest pass play in Notre Dame history with a 95-yard TD vs. Michigan in 2010...Was just shy of the school-record 96-yard pass play...Had promising junior season derailed by hamstring injury that ended his season after 6 games..Became the 1st Irish true freshman TE to start a season opener in 2008.

PREP Productive in 2 sports at Cincinnati's Elder High... Selected to play in US Army All-America game...Earned 1st Team All-America honors by USA Today as a senior TE...Named All-State by AP...Named conference basketball player of the year 3 times as a prep...Ended high school career as the 2ndleading scorer in Elder High history and the 2nd player to break the 1,000-point mark.

RUDOLPH'S NFL TOTALS

| ROBOLI II DI II LI IOTALD | | | | | | | | | | |
|---------------------------|-----|-------|-------|-----|----|--|--|--|--|--|
| | | RECE | IVING | | | | | | | |
| Year GP/GS | No. | Yds. | Avg. | Lg | TD | | | | | |
| 2011 (Min)15/8 | 26 | 249 | 9.6 | 41 | 3 | | | | | |
| 2012 (Min) 16/16 | 53 | 493 | 9.3 | 29 | 9 | | | | | |
| Playoffs1/1 | 3 | 42 | 14.0 | 23 | 0 | | | | | |
| 2013 (Min)8/8 | 30 | 313 | 10.4 | 31t | 3 | | | | | |
| 2014 (Min)9/8 | 24 | 231 | 9.6 | 23 | 2 | | | | | |
| 2015 (Min) 16/16 | 49 | 495 | 10.1 | 47t | 5 | | | | | |
| Playoffs1/1 | 1 | 24 | 24.0 | 24 | 0 | | | | | |
| 2016 (Min)5/5 | 21 | 236 | 11.2 | 21 | 3 | | | | | |
| Totals69/61 | 203 | 2,017 | 9.9 | 47t | 25 | | | | | |
| Playoffs 2/2 | 4 | 66 | 16.5 | 24 | 0 | | | | | |

SINGLE-GAME CAREER HIGHS

| Receptions | 9 | vs. Carolina, 10/13/13 |
|--------------------|-------|----------------------------|
| Receiving Yards | .106 | vs. Green Bay, 11/22/15 |
| Long Reception | . 47t | vs. Green Bay, 11/22/15 |
| Long TD Reception | . 47t | vs. Green Bay, 11/22/15 |
| TD Receptions | 2 | vs. San Francisco, 9/23/12 |
| 2-Point Conversion | 1 | at Washington, 10/14/12 |

RUDOLPH'S CAREER GAME-BY-GAME (* starts) 2011

| 1 | |
|---|---|
| | RUDOLPH'S TOUCHDOWNS |
| | GAMEPLAY |
| | vs. Oakland, 11/20/111 pass from C. Ponder |
| | vs. Denver, 12/4/1119 pass from C. Ponder |
| | @ Washington, 12/24/11 17 pass from J. Webb |
| | @ Indianapolis, 9/16/12 6 pass from C. Ponder |
| | vs. San Francisco, 9/23/121 pass, 2 pass from C. Ponder |
| | vs. Tennesssee, 10/7/1215 pass from C. Ponder |
| | @ Washington, 10/14/121 pass from C. Ponder |
| | vs. Detroit, 11/11/12 20 pass from C. Ponder |
| | @ Chicago, 11/25/122 pass from C. Ponder |
| | @ Green Bay, 12/2/127 pass from C. Ponder |
| | @ Houston, 12/23/123 pass from C. Ponder |
| | @ Chicago, 9/15/13 20 pass from C. Ponder |
| | vs. Carolina, 10/13/1323 pass from C. Ponder |
| | @ Dallas, 11/3/13 |
| | @ St. Louis, 9/7/147 pass from M. Cassel |
| | vs. Carolina, 11/30/144 pass from T. Bridgewater |
| | vs. Detroit, 9/20/155 pass from T. Bridgewater |
| | vs. Kansas City, 10/18/15 4 pass from T. Bridgewater |
| | @ Detroit, 10/25/151 pass from T. Bridgewater |
| | vs. Green Bay, 11/22/15 47 pass from T. Bridgewater |
| | vs. NY Giants, 12/27/15 28 pass from T. Bridgewater |
| | vs. Green Bay, 9/18/168 pass from S. Bradford |
| | at Carolina, 9/25/16 15 pass from S. Bradford |
| | vs. NY Giants, 10/3/167 pass from S. Bradford |
| | Total |
| | |

| RUDULPH 5 CAREER GAME-DT-GAME (| Stdrts) | | | | | | | | |
|---------------------------------|---------|------|------|----|------------------------|---------|-------|------|----|
| 2011 MINNESOTA No. | Yards | Avg. | Long | TD | 2013 MINNESOTA No. | Yards | Avg. | Long | TD |
| 9/11 @ San Diego0 | 0 | 0.0 | 0 | 0 | 9/8 @ Detroit* | 27 | 13.5 | 21 | 0 |
| 9/18 Tampa Bay1 | 15 | 15.0 | 15 | 0 | 9/15 @ Chicago* | 42 | 14.0 | 20t | 1 |
| 9/25 Detroit | 39 | 13.0 | 20 | 0 | 9/22 Cleveland*5 | 28 | 5.6 | 9 | 0 |
| 10/2 @ Kansas City 3 | 44 | 14.7 | 41 | 0 | 9/29 Pittsburgh*2 | 6 | 3.0 | 6 | 0 |
| 10/9 Arizona0 | 0 | 0.0 | 0 | 0 | 10/13 Carolina*9 | 97 | 10.8 | 23t | 1 |
| 10/16@ Chicago2 | 20 | 10.0 | 18 | 0 | 10/21 @ NY Giants* | 27 | 9.0 | 21 | 0 |
| 10/23 Green Bay0 | 0 | 0.0 | 0 | 0 | 10/27 Green Bay*4 | 51 | 12.8 | 17 | 0 |
| 10/30 @ Carolina 2 | 15 | 7.5 | 13 | 0 | 11/3 @ Dallas*2 | 35 | 17.5 | 31t | 1 |
| 11/14 Green Bay3 | 37 | 12.3 | 21 | 0 | 11/7 Washington IN | ACTIVE | | | |
| 11/20 Oakland3 | 7 | 2.3 | 4 | 1 | 11/17@ Seattle IN | ACTIVE | | | |
| 11/27 @ Atlanta I | NACTIVE | | | | 11/24@ Green Bay IN | ACTIVE | | | |
| 12/4 Denver1 | 19 | 19.0 | 19t | 1 | 12/1 Chicago IN | ACTIVE | | | |
| 12/11@ Detroit1 | 0 | 0.0 | 0 | 0 | 12/8 @ Baltimore IN | ACTIVE | | | |
| 12/18 New Orleans 2 | 15 | 7.5 | 8 | 0 | 12/15 Philadelphia INJ | URED RE | SERVE | | |
| 12/24 @ Washington 2 | 23 | 11.5 | 17t | 1 | 12/22@ CincinnatiINJ | URED RE | SERVE | | |
| 1/1/12 Chicago3 | 15 | 5.0 | 9 | 0 | 12/29 Detroit INJ | URED RE | SERVE | | |
| Totals GP/GS: 15/826 | 249 | 9.6 | 41 | 3 | Totals GP/GS: 8/8 | 313 | 10.4 | 31t | 3 |
| | | | | | | | | | |
| 2012 MINNESOTA No. | Yards | Avg. | Long | TD | 2014 MINNESOTA No. | Yards | Avg. | Long | TD |
| 9/9 Jacksonville*5 | 67 | 13.4 | 29 | 0 | 9/7 @ St. Louis* | 16 | 8.0 | 9 | 1 |
| 9/16 @ Indianapolis* 3 | 35 | 11.7 | 15 | 1 | 9/14 New England*5 | 53 | 10.6 | 17 | 0 |
| 9/23 San Francisco* 5 | 36 | 7.2 | 16 | 2 | 9/21 @ New Orleans* 3 | 27 | 9.0 | 10 | 0 |
| 9/30 @ Detroit* | 8 | 4.0 | 7 | 0 | 9/28 Atlanta IN | | | | |
| 10/7 Tennessee*4 | 23 | 5.8 | 15t | 1 | 10/2 @ Green Bay IN | ACTIVE | | | |
| 10/14 @ Washington* 6 | 56 | 9.3 | 18 | 1 | 10/12 Detroit IN | | | | |
| 10/21 Arizona*0 | 0 | 0.0 | 0 | 0 | 10/19@ Buffalo IN | | | | |
| 10/25 Tampa Bay* 2 | 17 | 8.5 | 12 | 0 | 10/26 @ Tampa Bay IN | | | | |
| 11/40 Seattle*0 | 0 | 0.0 | 0 | 0 | 11/2 Washington IN | ACTIVE | | | |
| 11/11 Detroit* 7 | 64 | 9.1 | 20t | 1 | 11/16@ Chicago0 | 0 | 0.0 | 0 | 0 |
| 11/25 @ Chicago* 5 | 55 | 11.0 | 25 | 1 | 11/23 Green Bay* 3 | 50 | 16.7 | 23 | 0 |
| 12/2 @ Green Bay*6 | 51 | 8.5 | 21 | 1 | 11/30 Carolina* 2 | 7 | 3.5 | 4t | 1 |
| 12/9 Chicago*0 | 0 | 0.0 | 0 | 0 | 12/7 NY Jets*2 | 9 | 4.5 | 6 | 0 |
| 12/16 @ St. Louis* 3 | 22 | 7.3 | 14 | 0 | 12/14 @Detroit* 7 | 69 | 9.9 | 21 | 0 |
| 12/23 @ Houston* | 39 | 13.0 | 27 | 1 | 12/21 @ Miami IN | ACTIVE | | | |
| 12/30 Green Bay* 2 | 20 | 10.0 | 10 | 0 | 12/28 Chicago*0 | 0 | 0.0 | 0 | 0 |
| Totals GP/GS: 16/16 53 | 493 | 9.3 | 29 | 9 | Totals GP/GS: 9/824 | 231 | 9.6 | 23 | 2 |
| PLAYOFFS | | | | | | | | | |
| 1/5/13 @ Green Bay3 | 42 | 14.0 | 23 | 0 | | | | | |
| | | | | | | | | | |

| 2015 MINNESOTA No. | Yards | Avg. | Long | TD | HAWAIIN DELIGHT |
|-------------------------|-------|------|------|----|--|
| 9/14 @ San Francisco* 5 | 53 | 10.6 | 19 | 0 | |
| 9/20 Detroit* 5 | 30 | 6.0 | 11 | 1 | Kyle Rudolph joined rare company when he was named the MVP of the 2012 Pro Bowl, a feat achieved for only the 5th |
| 9/27 San Diego* 2 | 14 | 7.0 | 10 | 0 | time in Vikings history. Rudolph is 1 of 4 Vikings TEs to earn |
| 10/4 at Denver* 2 | 7 | 3.5 | 6 | 0 | a Pro Bowl berth in Vikings history and earned MVP accolades |
| 10/18 Kansas City* 2 | 9 | 4.5 | 5 | 1 | in the 2012 contest after hauling in 5 catches for 122 yards and |
| 10/25 @ Detroit* 2 | 10 | 5.0 | 9 | 1 | a TD from Eli Manning in the 62-35 NFC victory. He gifted the |
| 11/1 @ Chicago* | 22 | 11.0 | 16 | 0 | complimentary car that comes with MVP to his father. |
| 11/8 St. Louis* | 30 | 15.0 | 15 | 0 | VIKINGS PRO BOWL TEs |
| 11/15 @ Oakland*1 | 7 | 7.0 | 7 | 0 | PLAYER |
| 11/22 Green Bay* 6 | 106 | 17.7 | 47t | 1 | Joe Senser |
| 11/29 @ Atlanta*7 | 53 | 7.6 | 13 | 0 | Steve Jordan 1986, '87, '88, '89, '90, '91 |
| 12/6 Seattle* | 13 | 4.3 | 6 | 0 | Byron Chamberlain2001 Kyle Rudolph |
| 12/10@ Arizona*6 | 67 | 11.2 | 17 | 0 | Kyle Rudolph |
| 12/20 Chicago* | 21 | 10.5 | 12 | 0 | VIKINGS PRO BOWL MVPs |
| 12/27 NY Giants* | 53 | 26.5 | 28t | 1 | PLAYER SEASON |
| 1/3/16 @ Green Bay* 0 | 0 | 0.0 | 0 | 0 | Fran Tarkenton |
| Totals GP/GS: 16/16 49 | 495 | 10.1 | 47t | 5 | Ahmad Rashad1978 Randy Moss |
| PLAYOFFS | | | | | Adrian Peterson |
| 1/10/16 Seattle*1 | 24 | 24.0 | 24 | 0 | Kyle Rudolph2012 |
| | | | | | |
| 2016 MINNESOTA No. | Yards | Avg. | Long | TD | RUDOLPH THE END ZONE REINDEER |
| 9/11 @ Tennessee* 4 | 65 | 16.3 | 21 | 0 | Kyle Rudolph has been a scoring threat since entering the NFL |
| 9/18 vs. Green Bay* 3 | 31 | 10.3 | 19 | 1 | in 2011, highlighted by his 9-TD season in 2012. He continues |
| 9/25@ Carolina*7 | 70 | 10.0 | 18 | 1 | to climb the Vikings record book in 2016. |
| 10/3 vs. NY Giants* 5 | 55 | 11.0 | 16 | 1 | - |
| 10/9 vs. Houston* 2 | 15 | 7.5 | 14 | 0 | VIKINGS CAREER TD RECEPTIONS BY TES |
| 10/23 @ Philadelphia | | | | | PLAYER |
| 10/31@ Chicago | | | | | Kyle Rudolph |
| 11/6 vs. Detroit | | | | | Visanthe Shiancoe |
| 11/13 @ Washington | | | | | |
| 11/20 vs. Arizona | | | | | VIKINGS SINGLE-SEASON TO RECEPTIONS BY TES |
| 11/24@ Detroit | | | | | PLAYER, YEAR |
| 12/1 vs. Dallas | | | | | Kyle Rudolph, 2012 |
| 12/11@ Jacksonville | | | | | Joe Senser, 1981 |
| 12/18 vs. Indianapolis | | | | | VIKINGS CAREER RECEPTIONS BY TES |
| 12/24 @ Green Bay | | | | | PLAYER |
| 1/1/17 vs. Chicago | | | | | Steve Jordan |
| Totals GP/GS: 5/5 | 236 | 11.2 | 21 | 3 | Visanthe Shiancoe208 |
| | | - | - | - | Kyle Rudolph203 |



ANDREW SENDE 0 #34

POSITION: SAFETY HEIGHT/WEIGHT: 6-1/210 DOB: 9-9-87 HOMETOWN: SAN ANTONIO, TX **COLLEGE: RICE** ACQUIRED: FA '11 NFL SEASON: 6 VIKINGS SEASON: 5

2016 GP/GS Career GP/GS 68/31 (2/0-DAL; 66/31-MIN) 5/5

Playoffs GP/GS 2/1 (2/1-MIN)

• Started career-high 13 games in 2015.

• Had career-best 17 tackles vs. Washington (11/7/13).

Began pro career with UFL's Sacramento Mountain Lions.

OFF THE FIELD Took part in the Over The Edge challenge to raise funds and awareness for Make-A-Wish® Central and South Texas during the 2016 offseason...Took part in Vikings annual Arctic Blast snowmobile rally during the 2014 offseason...Teammates at Rice with Corey Frazier, son of former Vikings Head Coach Leslie Frazier...Earned sports management degree from Rice...Plays guitar and piano...Has extensive background in martial arts and his father was an instructor.

HONORS Vikings Special Teams Player of the Year in 2014.

PRO Had career-best 17 tackles to lead team in win vs. Washington (11/7/13) on Thursday Night Football...Earned 1st career starts in 2013, starting 10 of the career-high 16 games he played on the season- 9 in place of Harrison Smith and 1 in place of Jamarca Sanford...Played in 13 games and the Wild Card playoff in 2012...Regular contributor on special teams...Led the team in special teams tackles in 2014 with 13...Saw action in 3 games for the Vikings in 2011...Played 2 games as a rookie in 2010 for Dallas...Began pro career with UFL's Sacramento Mountain Lions in 2010 under Dennis Green.

2016 Snagged his 1st INT of the season and had 6 tackles vs. Houston (10/9)...Had 4 tackles vs. NY Giants (10/3) and 6 tackles at Carolina (9/25)... Led the Vikings with 11 tackles and recovered a fumble for the 2nd straight game vs Green Bay (9/18)...Registered 5 tackles (3 solo) and recovered a fumble he returned 2 yards at Tennessee (9/11)...Tied for team lead with 2 special teams tackles against the Titans.

2015 Ranked 2nd on team with 100 tackles despite missing 3 games on the season...Helped Vikings rank #5 in NFL in offensive points allowed...Notched 1st career sack when he shared one with Linval Joseph vs. St. Louis (11/8) on QB Nick Foles...Started 1st career playoff game in Wild Card vs. Seattle (1/10/16)...Posted season-best 14 tackles at Green Bay (1/3/16) in game that sealed NFC North title for the Vikings and wrestled crown away from Packers after 4 year stretch of winning division...Had 10+ tackles in 5 games on season...Scooped up 1st career FR and had 28-yard return vs. Detroit (9/20), gathering a Lance Moore fumble forced by fellow DB Captain Munnerlyn.

2014 Led the team with 13 special teams tackles...Appeared in all 16 games, making 3 starts...Forced his 1st career fumble close to the goal line vs. NY Jets (12/7) that was recovered by Captain Munnerlyn and kept the Jets out of the end zone...Season-high 10 tackles at Detroit (12/14)...Had 3 games with multiple special teams tackles.

2013 Ranked 3rd on team and led Vikings DBs with 104 tackles despite not starting a game until the 4th week of the season and 3rd on team with 13 special teams stops...Led team with 12 tackles at Seattle (11/17)...Had 4 games with 10+ tackles...Snared 1st career INT at Baltimore (12/8)...Started and had career-high 17 tackles vs. Washington (11/7) on Thursday Night...Started on Sunday Night vs. Green Bay (10/27) and had 13 tackles...Started 1st NFL game vs. Pittsburgh (9/29) in International Series game at London...Started on Monday Night at NY Giants (10/21) in place of injured Smith...Replaced Sanford mid-game following injury vs. Cleveland (9/22).

2012 Ranked 4th on team with 11 special teams tackles...Played in career-best 13 games and played in 1st career playoff game in Wild Card matchup at Green Bay (1/5/13)...Missed a pair of games with ankle injury in Weeks 4-5 but bounced back to play in final 11 regular season games...Had a pair of special teams stops in Wild Card playoff game.

2011 Played in 3 games with the Vikings and was inactive for 2... Played in 1st game for Vikings in his 2nd week with the team at Detroit (12/11)...Saw time in the final 2 games of season at Washington (12/24) and vs. Chicago (1/1/12)...Signed by Vikings on 11/29...Spent preseason with Dallas, released before regular season...Joined NY Jets on 9/4 and was inactive for season opener vs. Dallas (9/11)... Released by Jets and signed to their practice squad on 9/14 before his release on 9/27.

2010 Made NFL debut as a rookie with Dallas...Moved from Dallas practice squad to 53-man roster on 11/29...Played in a pair of games, notching a special teams tackle vs. Washington (12/19)...Played in 1st career game vs. Philadelphia (12/12)...Spent time with Sacramento Mountain Lions of the UFL...Tied for 2nd in UFL in tackles.

COLLEGE Ended collegiate career as an honorable mention All-Conference USA choice as a junior and senior...Left Rice ranked tied for 2nd in career tackles and tied for 7th in career INTs...Promising senior season was cut short by injury, playing in only 7 games...Notched 318 tackles, 9 INTs, 2 sacks and 7 FFs...Started all 12 games as a true freshman en route to Freshman All-America honors.

PREP Standout in football, track and soccer at Smithson Valley High in Spring Branch, TX...Named honorable mention All-State as a junior and senior...Earned county Defensive Player of the Year as a senior.

SENDEJO'S NFL TOTALS

| | Tacki | es | | | | | | | | Special |
|------------------|-------|-------|-------|-------|--------|-----|-----|-----|-------|---------|
| YearGP/GS | Solo | Asst. | Total | Sacks | INTs | PBU | TFL | QBH | FF/FR | Teams |
| 2010 (Dal)2/0 | 0 | 0 | 0 | 0.0 | 0 | 0 | 0 | 0 | 0/0 | 1 |
| 2011 (Min)3/0 | 0 | 0 | 0 | 0.0 | 0 | 0 | 0 | 0 | 0/0 | 3 |
| 2012 (Min) 13/0 | 0 | 0 | 0 | 0.0 | 0 | 0 | 0 | 0 | 0/0 | 11 |
| Playoffs 1/0 | 0 | 0 | 0 | 0.0 | 0 | 0 | 0 | 0 | 0/0 | 2 |
| 2013 (Min)16/10 | 67 | 37 | 104 | 0.0 | 1 (1) | 4 | 4.0 | 1 | 0/0 | 13 |
| 2014 (Min)16/3 | 14 | 6 | 20 | 0.0 | 0 | 1 | 0 | 1 | 1/0 | 13 |
| 2015 (Min) 13/13 | 57 | 43 | 100 | 0.5 | 1 (9) | 6 | 0 | 1 | 0/1 | 2 |
| Playoffs1/1 | 3 | 0 | 3 | 0.0 | 0 | 2 | 0 | 0 | 0/0 | 0 |
| 2016 (Min)5/5 | 20 | 12 | 32 | 0.0 | 1 (2) | 1 | 0 | 0 | 0/2 | 2 |
| Totals68/31 | 158 | 98 | 256 | 0.5 | 3 (12) | 12 | 4.0 | 3 | 1/3 | 45 |
| Playoffs 2/1 | 3 | 0 | 3 | 0.0 | 0 | 2 | 0 | 0 | 0/0 | 2 |

SINGLE-GAME CAREER HIGHS

| Tackles 17 17 vs. Washington, 11/7/13 |
|--|
| Solo Tackles16 vs. Washington, 11/7/13 |
| Interception |
| Passes Defensed |
| Forced Fumble1 |
| Fumble Recovery1 |
| Tackles for Loss1 |
| Special Teams Tackles3 vs. Chicago, 12/9/12; vs. Green Bay, 10/27/13 |

SENDEJO'S INTERCEPTIONS

| NT (1) |
|------------------|
| |
| (9) |
| (2) (12) |
| 12) |
| |



MARCUS SHERELS #35

POSITION: CORNERBACK HEIGHT/WEIGHT: 5-10/175 DOB: 9-30-87 HOMETOWN: ROCHESTER, MN **COLLEGE: MINNESOTA** ACQUIRED: UDFA '10 NFL SEASON: 6 VIKINGS SEASON: 6

| 2016 GP/GS | Career GP/GS | Playoffs GP/GS |
|------------|--------------|----------------|
| 5/0 | 86/7 | 2/0 |

Holds Vikings career record with 5 career punt return TDs.

· Local product attended Rochester John Marshall High and University of Minnesota. His brother, Mike, is LBs coach at the University of Minnesota, and the brothers were teammates with the Golden Gonhers.

OFF THE FIELD Earned bachelor's degree in political science in spring 2010...Aspires to attend law school after his playing career...Older brother, Mike, played LB for the Gophers from 2004-07 and captained the team as a junior and senior. He was invited to Vikings rookie mini camp for a tryout in 2008... Brother, Mike, now serves on Gophers coaching staff, coaching LBs...Earned Academic All-Big Ten as a sophomore.

HONORS Named NFC Special Teams Player of the Week for game at Chicago (11/1/15).

PRO Holds Vikings record with 5 career PR TDs, passing career marks of 2 held by Mewelde Moore and David Palmer...Ranks 2st in the NFL in both punt return yards (1,411) and PR TDs (5) since 2012....Started career-high 4 games in 2013...Set Vikings single-season record with a 15.2 PR avg, breaking the previous mark of 13.2 set by David Palmer in 1995...Ranks 1st in Vikings history with a 10.6 career punt return avg. (159 for 1,688) ... Holds team record with 7 career PRs of 50+ and set team mark with 2 PRs of 50+ in a season in 2013 and 2016...Notched the 3rd-longest PR TD in club history with 86-yarder at NY Giants (10/21)...Set Vikings single-game record with 119 punt return vards on Monday Night Football at NY Giants (10/21)...Became the 10th player in Vikings history to return a punt for a TD with a 77-vard return for a score at Detroit (9/30/12), the 7th-longest punt return in team history and the 6th-longest PR TD in team history...Set Vikings preseason record with a 109-yard KOR TD vs. Tennessee in the 2013 preseason finale at MOA Field...

MANY HAPPY RETURNS

| PUNT RETURN TDs IN VIKINGS HISTORY | |
|---|-----|
| Marcus Sherels, vs. Houston (10/9/16) | 79t |
| Marcus Sherels, at Carolina (9/25/16) | 54t |
| Marcus Sherels, at Chicago (11/1/15) | |
| Marcus Sherels, at NY Giants (10/21/13) | 86t |
| Marcus Sherels, at Detroit (9/30/12) | 77t |
| Bernard Berrian, at Arizona (12/14/08) | 82t |
| Mewelde Moore, vs. New England (10/30/06) | |
| Mewelde Moore, at NY Giants (11/13/05) | 71t |
| Nate Burleson, at Indianapolis (11/8/04) | |
| Randy Moss, at Kansas City (12/12/99) | |
| David Palmer, at NY Giants (9/29/96) | |
| David Palmer, at Detroit (11/23/95) | |
| Leo Lewis, vs. Atlanta (11/22/87) | |
| Charlie West, vs. Washington (11/3/68) | |
| Billy Butler, vs. San Francisco (9/29/63) | |
| Hugh McElhenny, at Chicago (12/17/61) | 81t |

LONGEST PUNT RETURNS IN VIKINGS HISTORY

| Charlie West, vs. Washington (11/3/68) | 98t |
|--|-----|
| Nate Burleson, at Indianapolis (11/8/04) | 91t |
| Marcus Sherels, at NY Giants (10/21/13) | 86t |
| Bernard Berrian, at Arizona (12/14/08) | 82t |
| Bob Grim, vs. NY Giants (11/5/67) | |
| Hugh McElhenny, at Chicago (12/17/61) | 81t |
| Marcus Sherels, vs. Houston (10/9/16) | 79t |
| Leo Lewis, vs. Atlanta (11/22/87) | 78t |
| Marcus Sherels, at Detroit (9/30/12) | 77t |

Climbed from rookie free agent to seeing game action in 2010 regular season finale at Detroit (1/2/11)...Signed as a rookie free agent on 5/4/10 after performance in Vikings rookie camp where he participated on a tryout basis.

2016 Returned his 5th career punt for a TD on a 79-vard return vs. Houston (10/9), extending his team career record...Finished with 4 PRs for 100 yards against and 1 special teams tackle against the Texans...Recovered a muffed punt early in the game vs. NY Giants (10/3) to gain momentum...Also added 1 special teams tackle and returned 2 punts for 13 vards against the Giants... Returned a punt 54 vards for a score at Carolina (9/25), the 4th of his career...Recorded his 1st PBU and returned his 1st KO of the season 18 vards vs. the Panthers...Had 3 fair catches vs. Green Bay (9/18)...Returned 3 punts for 10 yards (3.3 avg) and had 1 special teams tackle at Tennessee (9/11).

2015 Scored his Vikings-record 3rd career punt return TD. notching a 65-vard TD return at Chicago (11/1), helping break an 8-game losing streak at Soldier Field...Set Vikings record with his 5th career punt return of 50+ yards...Earned 1st career NFC Special Teams Player of the Week honors for game at Chicago (11/1)...Jumped on a 49ers FG blocked by teammate Andrew Sendejo at San Francisco (9/14) in season opener and returned it 44 yards...Ranked 5th on team with 8 special teams tackles.

2014 Became the franchise leader in career punt return average with a 10.5 (114 for 1,196) average...11.0 punt return average on the season...Tied for 6th in the NFL, 3rd in the NFC, in punt return average...Longest punt return came at Detroit (12/14) with a 35-yard return...Returned 4 kickoffs for 110 yards a 27.5 average and a long return of 46 yards at Green Bay (10/2)...4th on the team with a career-high 11 special teams tackles while adding 1 forced fumble...Appeared in all 16 games.

2013 Set team record with a 15.2 avg on PRs for the season, breaking the previous mark by 2 yards per return (David Palmer,

ACTIONS SPEAK LOUDER THAN WORDS

Marcus Sherels has made a splash in the Vikings record book for average and TDs in his 5 seasons as the primary punt return man.

| VIKINGS SINGLE-SEASON PUNT RETURN AVERAGE | |
|---|--|
| PLAYER, SEASON, RETS/YDSAVG | |
| Marcus Sherels, 2013, 22/33515.2 | |
| David Palmer, 1995, 26/34213.2 | |
| David Palmer, 1997, 34/44413.1 | |
| | |
| VIKINGS CAREER PUNT RETURN AVERAGE | |
| PLAYER, RETS/YDSAVG | |
| Marcus Sherels (159/1,688)10.6 | |
| Mewelde Moore (74/768)10.4 | |
| David Palmer (162/1,610) | |
| Billy Butler (55/545) | |
| CAREER PUNT RETURN TDs IN VIKINGS HISTORY | |
| | |
| Marcus Sherels 5 | |
| David Palmer 2 | |
| Mewelde Moore 2 | |
| VIKINGS CAREER PUNT RETURNS OF 50+ YARDS | |
| | |
| PLAYER 50+ RETURNS | |
| Marcus Sherels | |
| David Palmer4 | |

13.2 in 1995)...Tied Vikings career record with his 2nd career PR TD, an 86-yard score at NY Giants (10/21)...Set team record for single-game PR yards with 119 at NY Giants (10/21)...Set Vikings mark with 2 PRs of 50+ yards on season and is tied for club's career record with 4 PRs of 50+ for his career...Snared 1st career INT at Baltimore (12/8)...Had a pair of 8-tackle games during season, at Dallas (11/3) and at Cincinnati (12/22)... Notched 4 tackles at Green Bay (11/24)...Started at RCB for International Series game in London vs. Pittsburgh (9/29)... Stepped in for injured Chris Cook vs. Cleveland (9/22) and tied for team-high with career-best 10 tackles, including 9 solos and led team with 4 passes defensed...Had 2 tackles and a TFL vs. Green Bay (10/27) on Monday Night Football.

2012 Handled all punt return duties and tied for team-high in kickoff returns with 16...Ranked 7th in NFC in PR average at 9.0 yards per...Scored 1st career TD on a 77-yard punt return at Detroit (9/30), helping match a Vikings record with a punt return and KO return in the same game when Percy Harvin also scored on a 105-yard KOR TD...The Vikings set an NFL record by posting their 3d all-time game with a PR TD and KO return TD in the same game in club history...His 77-yard PR TD was the 1st since 2008 for the Vikings and ranks as the 7th-longest PR in team history...Returned 16 kickoffs during the season, tied with Percy Harvin for the team-lead.

2011 Moved from special teams role to start 3 games as a CB or

nickel back as injuries took their toll on the Vikings backfield... Handled all punt return duties and tied for 2nd on team with 16 kickoff returns...Earned 1st career start vs. Arizona (10/9), the 1st win of the season...Notched the Vikings longest punt return of season with 53-yarder vs. Detroit (9/25) and the 3rd-longest kickoff return with a 78-yarder at Carolina (10/30)...Helped Vikings post a team-record 26.9-yard kickoff return average as a team...Started other 2 games of season vs. New Orleans (12/18) and at Washington (12/24)...Notched 1st career sack against Aaron Rodgers vs. Green Bay (10/23).

2010 Impressed the Vikings coaches enough to earn a spot on the 2010 practice squad...Released on 9/28/10 but was re-signed to the practice squad 10/13/10...Spent a total of 15 weeks on practice squad in 2010...Signed to the Vikings' active roster on 12/31/10 and made his NFL debut in Detroit on 1/2/11...Originally joined Vikings as a rookie free agent.

COLLEGE Worked his way from walk-on to full-time starter as a junior and senior at CB for the Gophers...Excelled on special teams during career as a return man and in coverage...Had a pair of INTs as a junior and senior...Notched an 88-yard fumble return as a senior.

PREP Earned Honorable Mention All-State as a senior RB at Rochester John Marshall...Standout in basketball.

SHERELS' NFL TOTALS

| | Tack | es | | | | | | | | Special |
|-----------------|------|-------|-------|-------|-------|-----|-----|-----|-------|---------|
| YearGP/GS | Solo | Asst. | Total | Sacks | INTs | PBU | TFL | QBH | FF/FR | Teams |
| 2010 (Min) 1/0 | 0 | 0 | 0 | 0.0 | 0 | 0 | 0 | 0 | 0/0 | 0 |
| 2011 (Min)16/3 | 20 | 4 | 24 | 1.0 | 0 | 3 | 0 | 0 | 0/0 | 6 |
| 2012 (Min)16/0 | 2 | 3 | 5 | 0.0 | 0 | 2 | 0 | 0 | 0/0 | 6 |
| Playoffs1/0 | 0 | 0 | 0 | 0.0 | 0 | 0 | 0 | 0 | 0/0 | 1 |
| 2013 (Min) 16/4 | 39 | 7 | 46 | 0.0 | 1 (0) | 14 | 2.0 | 0 | 1/0 | 7 |
| 2014 (Min) 16/0 | 0 | 0 | 0 | 0.0 | 0 | 0 | 0 | 0 | 0/0 | 11 |
| 2015 (Min)16/0 | 1 | 0 | 1 | 0.0 | 0 | 0 | 0 | 0 | 0/0 | 8 |
| Playoffs1/0 | 0 | 0 | 0 | 0.0 | 0 | 0 | 0 | 0 | 0/0 | 0 |
| 2016 (Min)5/0 | 0 | 0 | 0 | 0.0 | 0 | 1 | 0 | 0 | 0/0 | 3 |
| Totals86/7 | 62 | 14 | 76 | 1.0 | 1 (0) | 20 | 2.0 | 0 | 1/0 | 41 |
| Playoffs 2/0 | 0 | 0 | 0 | 0.0 | 0 | 0 | 0 | 0 | 0/0 | 1 |

| Punt Returns | | | | | | Ki | ckoff Ret | urns | | |
|--------------|-----|-------|------|------|----|-----|-----------|------|------|----|
| Year PR | FC | Yds | Avg | Long | TD | KOR | Yds | Avg | Long | TD |
| 2011 (Min)33 | 20 | 277 | 8.4 | 53 | 0 | 16 | 445 | 27.8 | 78 | 0 |
| 2012 (Min)32 | 27 | 287 | 9.0 | 77t | 1 | 16 | 422 | 26.4 | 41 | 0 |
| Playoffs3 | 5 | 25 | 8.3 | 17 | 0 | 2 | 60 | 30.0 | 37 | 0 |
| 2013 (Min)22 | 26 | 335 | 15.2 | 86t | 1 | 0 | 0 | 0.0 | 0 | 0 |
| 2014 (Min)27 | 26 | 297 | 11.0 | 35 | 0 | 4 | 110 | 27.5 | 46 | 0 |
| 2015 (Min)34 | 15 | 311 | 9.1 | 65t | 1 | 2 | 33 | 16.5 | 21 | 0 |
| Playoffs2 | 0 | 7 | 3.5 | 10 | 0 | 0 | 0 | 0.0 | 0 | 0 |
| 2016 (Min)11 | 7 | 181 | 16.5 | 79t | 2 | 2 | 35 | 17.5 | 18 | 0 |
| Totals159 | 122 | 1,688 | 10.6 | 86t | 5 | 40 | 1,045 | 26.1 | 78 | 0 |
| Playoffs 5 | 5 | 32 | 6.4 | 17 | 0 | 2 | 60 | 30.0 | 37 | 0 |

SINGLE-GAME CAREER HIGHS

| Punt Returns | 6 at Houston, 12/23/12 |
|-----------------------|--------------------------------------|
| Punt Return Yards | 119 at NY Giants, 10/21/13 |
| Long Punt Return | 86t at NY Giants, 10/21/13 |
| Punt Return TD | 1 5x, last vs. Houston, 10/9/16 |
| Kickoff Returns | 5 vs. Denver, 12/4/11 |
| Kickoff Return Yards. | 124 vs. Green Bay, 12/30/12 |
| Long Kickoff Return | 78 at Carolina, 10/30/11 |
| Tackles | 10 vs. Cleveland, 9/22/13 |
| Sack | 1.0 vs. Green Bay, 10/23/11 |
| Tackle For Loss | 1.0 2x, last vs. Green Bay, 10/27/13 |
| Interception | 1 at Baltimore, 12/8/13 |
| Pass Defensed | |

SHERELS' TOUCHDOWNS

| GAME | PLAY |
|-----------------------|------|
| @ Detroit, 9/30/12 | |
| @ NY Giants, 10/21/13 | |
| @ Chicago, 11/1/15 | |
| @ Carolina, 9/25/16 | |
| vs. Houston, 10/9/16 | |
| Total | |
| | |

SHERELS' SACK

| GAME | OB | SACK |
|-------------------------|----|------|
| vs. Green Bay, 10/23/11 | | |
| Total | | |

SHERELS' INTERCEPTION

| GAME | OB | .INT |
|----------------------|----|-------|
| @ Baltimore, 12/8/13 | | |
| Total | * | 1 (0) |



JEREMIAH SIRLES #78

POSITION: TACKLE HEIGHT/WEIGHT: 6-6/315 DOB: 8-8-91 HOMETOWN: LAKEWOOD, CO COLLEGE: NEBRASKA ACQUIRED: T (SD) '15 NFL SEASON: 3 VIKINGS SEASON: 2

| 2016 GP/GS | Career GP/GS | Playoffs GP/GS |
|------------|-----------------------|----------------|
| 4/1 | 6/2 (2/1-SD, 4/1-MIN) | 0/0 |
| | | |

• Went from undrafted rookie free agent in 2014 to starting by end of his rookie campaign in San Diego.

· Played his senior season at Nebraska as a grad student.

OFF THE FIELD Married to Emma during 2016 offseason... Active with charity efforts through Team Jack, Tyson's Treasure Chest and fighting pediatric brain cancer...Earned degree in management in May 2012 from Nebraska and played his senior year as a grad student...Named 2nd-Team Academic All-Big 12 in 2010...Earned 3 spots on Nebraska Scholar-Athlete Honor Roll and 2-time Big 12 Commissioners Honor Roll selection... Named to Nebraska's Brook Berringer Citizenship team in 2012 and 2013...Active in community outreach programs throughout collegiate and pro career.

PRO Started his game as a Viking vs. Houston (10/9) at RT... Acquired by Vikings via trade with San Diego on 9/6/15...Did not play in a game for Vikings in 2015, either inactive on game day or dressed but did not play...Moved from practice squad to 53-man roster in San Diego as a rookie in 2014...Played in 2 games and started 1 late in 2014 season...Signed with San Diego as a rookie free agent on 5/31/14.

2016 Started at RT, marking his 1st career start as a Viking, vs. Houston (10/9/16)...Played in the absence of injured RT Andre Smith vs. New York Giants (10/3)...Played in the absence of injured G Alex Boone at Carolina (9/25)...Active but did not play vs. Green Bay (9/18)...Saw 1st action as a Viking at Tennessee (9/11).

2015 Inactive for 14 regular season games and Wild Card playoff matchup...Dressed for the 46-man game day roster but did not play vs. San Diego (9/27) and vs. Kansas City (10/18)... Acquired in trade from San Diego in final roster moves following preseason on 9/6...Went to training camp and through preseason with Chargers.

2014 Played in 2 games and started 1 in his rookie season... Made 1st career start at Kansas City (12/28) at RG...Filled in for injured Johnnie Troutman at RG in 3rd quarter of game at San Francisco (12/20) in a 38-35 OT win for the Chargers on a Saturday night CBS national game, capping a furious 21-point comeback win, matching a team record for deficit overcome... Moved from practice squad to 53-man roster and was active but did not play for 3 weeks...Spent opening 11 weeks of season on Chargers practice squad...Released at the end of preseason and signed the following day to practice squad...Joined San Diego originally as a rookie free agent on 5/31, going through training camp and preseason.

COLLEGE Started 41 of his 53 career games played...Huskers moved to Big Ten in 2011, his sophomore season...All-Big Ten Honorable Mention as senior and 2nd-Team as a junior... Academic All-Big Ten as a senior...2013 Recipient of Nebraska's Guy Chamberlain Award, honoring the player who contributes to betterment of the University on and off the field...Started opening 8 games of senior year at LT and final 5 at RT...Started every game as a junior for Big Ten's top total offense...Did not start as sophomore after coming off spring shoulder injury... Started every game as redshirt freshman in 2010 at LT for Big 12 North champs...Redshirted in 2009.

PREP Earned All-Colorado honors as a junior and senior at Bear Creek High in the Denver suburb of Lakewood...Competed in basketball and track...Helped lead team to state basketball tournament as a senior.

| SIRLES' CAREER GAMES/STARTS | |
|-----------------------------|-------|
| Year | GP/GS |
| 2014 (SD) | |
| Vear | 0/0 |
| Playoffs | 0/0 |
| 2016 (Min) | 3/0 |
| Totals | |
| Playoffs | 0/0 |

VIKINGS RANK AMONG NFL'S ALL-TIME LEADERS

The Vikings 26 all-time playoff berths and 17 Division titles since the 1970 merger rank among the NFL's all-time leaders with only Pittsburgh and Dallas making more trips to the playoffs than the Vikings and only Pittsburgh. San Francisco and Dallas have more Division titles than the Vikings 17. The Vikings have 397 wins since the 1970 merger, good for 7th in the league in that span and trailing only Dallas (413) and San Francisco (400) in the NFC.

| Pittst | burgh | |
|--------|-----------|----|
| San F | Francisco | 19 |
| Dalla | S | 18 |
| Minn | esota | |
| New | England | 17 |
| | | |

NFL PLAYOFF BERTHS SINCE THE 1970 MERGER

| Pittsburgh | 28 |
|---------------|-----|
| Dallas | .27 |
| Minnesota | 26 |
| San Francisco | 24 |



ANDRE SMITH #71

POSITION: TACKLE HEIGHT/WEIGHT: 6-4/325 DOB: 1-25-87 HOMETOWN: BIRMINGHAM, AL

| 2016 GP/GS | Career GP/GS | Playoffs GP/GS |
|------------|----------------------------|----------------|
| 4/4 | 86/77 (82/73-CIN, 4/4-MIN) | 5/4-CIN |

 Joined Vikings as a free agent in the 2016 offseason and started the 1st 4 games before being placed on IR on 10/11/16 wtih a tricep injury.

• Spent opening 5 seasons of his NFL career with Bengals while Mike Zimmer was Defensive Coordinator for the club.

• Winner of 2008 Outland Trophy as top lineman in college football during his junior season at Alabama.

OFF THE FIELD Majored in general studies...Brother, Christian, played WR/DB at Hampton University...Enjoys fishing in his free time...A motorsports enthusiast, enjoys NASCAR and NHRA racing...Is the oldest of 4 children in his family... Family has dealt with fighting breast cancer...Active in community causes that benefit children and the homeless...Was with Bengals when the club was featured on HBO's *Hard Knacks*, a behind-the-scenes look at training camp with an NFL team, during the 2009 and 2013 seasons- both times the club won the AFC North title...Cousin of 2005 Kansas City Chiefs Sthround draft pick Alphonso Hodge, a DB who played collegiately at Ohio University

PRO Joined Vikings as a free agent in the 2016 offseason and started the 1st 4 games before being placed on IR on 10/11/16 with a triceps injury...Spent opening 7 seasons of NFL career with Cincinnati where he was the #6 overall draft pick in 2009... Tearmates in Cincinnati with Vikings CB Terence Newman and LB Emmanuel Lamur..Over the past 5 seasons (2011-15), he has started every game he has played...Part of Bengals AFC North championship teams in 2009, 2013 and 2015...Helped Cincinnati advance to playoffs in 6 of his 7 seasons... Originally joined Bengals as #6 overall pick in 2009 Draft, the 2nd OT selected in the Draft behind Jason Smith of Baylor going to St. Louis at #2.

2016 Placed on Injured Rerserve on 10/11...Started but left the game with an elbow injury vs NY Giants (10/3)...Started vs. Green Bay (9/18) and at Carolina (9/25)...Started his 1st game for the Vikings at Tennessee (9/11) and helped keep QB Shaun Hill unscathed, giving up 0 sacks as a team.

2015 Started 14 games and the Wild Card Playoff matchup against Pittsburgh...Helped Bengals to 12-4 mark, the best record posted in his 7 seasons in Cincinnati...Missed 2 games at midseason with concussion suffered at Pittsburgh (11/1), inactive for games vs. Cleveland (11/5) and vs. Houston (11/16)... Protected QB Andy Dalton as he posted 106.3 passer rating, was sacked only 20 times in 386 attempts and threw for 25 TDs and 7 INTs...Dalton ranked #2 in the NFL in passer rating behind only Russell Wilson, and his 106.3 was Dalton's career high by 18 points...Bengals running game had 2 RBs with 700+ rushing vards- Jeremy Hill with 794 and Giovanni Bernard with 730, ranking #13 and #18 in the NFL in rushing respectively ... Hill tied for the NFL lead with 11 rushing TDs...Helped Dalton throw for career-high 383 yards at Baltimore (9/27)...Team rallied in 4th quarter to score 17 points to erase a 24-7 deficit and racked up 419 total yards vs. Seattle (10/11).

2014 Started all 9 games he played...Battled injuries in preseason and again throughout the year, landing on injured reserve on 1/125...Bengals went 10-5-1 to finish as AFC North runners-up...Helped team rank #3 in NFL in sacks allowed with only 23...Squad did not allow a sack in the opening 3 games of the season...Did not play in preseason as he came back from concussion but did start season opener...Missed games 9 and NFL SEASON: 8 M, AL VIKINGS SEASON: 1 10 on the season with ankle injury, returning to play in 11th game of the year where he suffered a triceps injury...Threw key block on Bernard's 89-yard TD run vs. Carolina (10/12), the 2nd-loncest run in team history...Helped Bengals post the #6

COLLEGE: ALABAMA

ACOUIRED: FA '16

rushing offense in the NFL with an average of 134.2 yards per game...Helped Dalton earn Pro Bowl honors. **2013** Started 15 games in regular season and the Wild Card Playoff contest for the AFC North champions...Helped Dalton to his best statistical season of his career en route to setting team records in passing yards (4,293), passing TDs (33) and post 5 games of 300+ passing yards...Helped lead Cincinnati offense to rank #10 in the NFL in total offense with an average of 368.2 yards per game...Protected Dalton as he found WR A.J. Green for 98 receptions and 1,426 yards with 11 receiving TDs to

earn Pro Bowl honors for the 3rd straight season...Green posted 6 games with 100+ receiving yards to set a Bengals record... Helped WR Marvin Jones set a Bengals record with 4 receiving TDs in a game vs. NV Jets (10/27).

2012 Started all 16 games and Wild Card Playoff...Helped key a rally in the 2nd half of the season that propelled the club to a 10-6 record, bouncing back from a 3-5 start to the season to go 7-1 down the stretch, the only loss a 20-19 nail-biter vs. Dallas (12/9)...The Bengals offense featured Dalton throwing for 3,669 yards and 27 TDs, RB BenJarvus Green-Ellis rushing for 1,094 and Green hauled in 97 passes for 1,350 yards and 11 TDs...Green set a franchise record by scoring at least 1 TD in 9 straight games.

2011 In his 1st season as a full-time starter, opened all 14 games he played in and started in Wild Card Playoff game... Bengals bounced back from a 4-12 outing in 2010 to go 9-7 and earn Wild Card Playoff berth, finishing 3rd in the AFC North...Started games 1-12 and 15-16, missing 2 games with ankle injury...Team ranked #4 in the NFL for fewest sacks allowed with 25...Helped rookie QB Dalton earn Pro Bowl berth and saw the Bengals offense post a 1,000-yard RB (Cedric Benson-1,067) and 1,000-yard WR (Green-1,057)...Dalton threw for 3,398 yards and 20 TDs in his rookie campaign, despite not being able to spend time with the team during the NFL lock-out...Dalton's emergence allowed the Bengals to trade veteran QB Carson Palmer, who had been in a contract holdout...Dalton and Green became the 1st rookie WR/QB duo to each earn Pro Bowl berths in NFL history.

2010 Earned starting spot at RT in his 2nd season but was sidelined with broken bone in foot, going on injured reserve on 11/13...Team struggled to 4-12 record, including a 10-game losing streak...Benson rushed for 1,111 yards and Terrell Owens led team with 983 yards on 72 catches in Palmer's last season as starting QB for the Bengals.

2009 Saw action in final 6 games of season and earned 1 start...Earned 1st NFL start at Minnesota (12/13), opening game at RT...Due to injury and contract impasse, did not play in a game until the 11th game of his rookie season...Made NFL debut vs. Cleveland (11/29)...Bengals went 10-6 and won AFC North, advancing to Wild Card Playoffs...Missed most of preseason during contract negotiation and injured foot on 9/1 in is 1st week of practice with the team...Was on roster exemption for season opener vs. Denver (9/13)...Added to regular roster on 9/14 and was inactive for games 2-10...Played in games 11-16...Helped set Bengals playoff record when Benson ran for 169 yards in Wild Card loss to NY Jets (1/9/10).

COLLEGE Regular starter in his 3 seasons for the Tide... Started 38 career games at LT...Consensus All-America as a junior in 2008 and won the Outland Trophy...Shared the SEC's Jacobs Blocking Trophy as the best offensive lineman in the league in 2008...Named 1st-Team All-SEC as a sophomore and junior...Became only 7th Alabama true freshman to start his 1st game in the program and the 4th true freshman OL to start, opening all 13 games in his debut season in 2006...Named to Freshman All-America team...Played under Mike Shula as a freshman before Nick Saban took over program in 2007.

PREP Standout at Huffman High in Birmingham...Consensus top-ranked OL in the nation as a senior...Became 1st OL to win Alabama's Mr. Football award...Earned USA Today All-America and was selected to US Army All-America Game...Earned All-State honors as a junior and senior and Class GA Lineman of the Year in 2005

| SMITH'S CAREER GAMES/STARTS | |
|-----------------------------|-------|
| Year | GP/GS |
| 2009 (Cin) | 6/1 |
| Playoffs | |
| 2010 (Cin) | 7/4 |
| 2011 (Cin) | 14/14 |
| Playoffs | 1/1 |
| 2012 (Cin) | 16/16 |
| Playoffs | |
| 2013 (Cin) | 16/15 |
| Playoffs | 1/1 |
| 2014 (Cin) | 9/9 |
| Playoffs | IR |
| 2015 (Cin) | 14/14 |
| Playoffs | 1/1 |
| 2016 (Min) | |
| Totals | |
| Playoffs | |



HARRISON SMITH #22

POSITION: FREE SAFETY HEIGHT/WEIGHT: 6-2/214 DOB: 2-2-89 HOMETOWN: KNOXVILLE, TN COLLEGE: NOTRE DAME ACQUIRED: D1b (#29) '12 NFL SEASON: 5 VIKINGS SEASON: 5

| 2016 GP/GS | Career GP/GS | Playoffs GP/GS | Dame player and 3rd DB chosen by the Vikings in the 1st round |
|------------|--------------|----------------|---|
| 5/5 | 58/57 | 2/2 | in team history. |

• Named to Pro Bowl in 2015 for 1st time in his career.

• Earned All-Rookie honors in 2012 and tied for Vikings rookie record with a pair of INT return TDs on the season.

• Set Vikings record in 2015 with his 4th career INT return TD, returning 4 of his 12 INTs for scores in his 4 NFL seasons.

OFF THE FIELD Graduated with a managent-entrepreneurship degree in 2011 and was enrolled in graduate studies program during his senior season...His aunt, Elaine Hendrix, is an actress and has appeared in such films and shows as *Friends*, *NCIS*, and *The Parent Trap*...Active with hospital visits to the U of M Masonic Children's Hospital and assisted with the Greenway Gridiron Gallop Sk race on Father's Day... Hosts annual Kickin' It With Harrison kickball event at Vikings Winter Park headquarters that welcomes participants from Big Brothers Big Sisters of the Twin Cities, an organization he supports year round.

HONORS Named to Pro Bowl in 2015...Named All-Rookie in 2012 by Pro Football Weekly/PFWA and National Football Post...Voted by teammates as Vikings Children's Fund Rookie of the Year in 2012.

PRO Signed contract extension in 2016 offseason...Garnered 1st career Pro Bowl berth following 2015 season...Set Vikings record by returning his 4th career INT TD vs. NY Giants (12/27/15), breaking old mark of 3 shared by 8 players...Ranks tied for 4th in team history for career sacks by a DB with 6.5... Ranks 6th in Vikings history with 276 career INT return yards... Led the team in tackles and interceptions in 2014...Tied for 3rd in the NFL with 5 INTs and 2nd in INT return yards with 150 in 2014...Only player in the NFL in 2014 with at least 3 sacks and 3 INTs...Career-long INT return at St. Louis (9/7/14) when taking an Austin Davis pass 81 yards for a TD...4 career INT return TDs is Vikings franchise record...His 3 INT returns of 50+ yards is a Vikings record...5 INTs in 2014 is most by a Vikings safety since Darren Sharper snagged 9 in 2005...Earned All-Rookie honors in 2012...Tied Vikings rookie record with 2 INT return TDs on the season and was 1 shy of the team record for a season... Returned 2 of his opening 3 NFL INTs for TDs...Became 1st Vikings rookie safety to start all 16 games in a season...Selected #29 overall in 2012 by the Vikings...Became just the 3rd Notre **2016** Led the Vikings in tackles for the 2nd consecutive game, totaling 8 tackles and 1 pass defensed vs. Houston (10/9)...Led the Vikings in tackles with 9 vs. NY Giants (10/3)...Helped lead a defense that held the No. 1 scoring offense to only 10 points at Carolina (9/25)... Had 6 tackles, and the 1st sack of the season at Carolina (9/25), giving him 6.5 for his career, tied for 4th most in Vikings history among DBs with Antoine Winfield... Tallied 8 tackles vs. Green Bay (9/18)...Had 9 tackles (6 solo), 1 TFL and 1 pass defensed at Tennessee (9/11), the 1st game in his home state since high school...Had INT called back after a roughing the passer penalty against the Titans.

2015 Named to **Pro Bowl** for 1st time in his career...Key part of Vikings defense that set the tone for NFC North Champions, ranking #5 in the NFL in scoring defense and jumped to #12 in the NFL in passing defense, #13 in total defense...Set Vikings record with 4th career INT return TD on his 12th career pick... Snared INTs off both Peyton and Eli Manning during the season...Started all 13 regular season games he played and Wild Card Playoff...Missed 3 games with injury...Sacked Matthew Stafford at Detroit (10/25) and shared sack of Aaron Rodgers at Green Bay (1/3/16) with DT Tom Johnson...Notched season-high 11 tackles vs. San Diego (9/27) and at Oakland (11/15).

2014 Led the team with a career-high 5 INTs, that ranked tied for 3rd in the NFL and tied for 2nd in the NFC...His 150 INT return vards was 2nd best in the NFL...Led the team in tackles for the 1st time in his career...Career highs in tackles (120), solo tackles (82), sacks (3.0), TFLs (4.0) and INTs (5)...Was the only player in the NFL to have at least 3 INTs and 3 sacks...His 5 INTs were the most by a Vikings safety since Darren Sharper had 9 in 2005...Played a major role in improving the Vikings pass defense from 31st in 2013 to 7th in 2014...Career-long INT return for a TD Week 1 at St. Louis (9/7) when taking back an Austin Davis pass 81 vards for a TD. 9th longest INT return in team history...He is tied for the franchise record with 3 INTs returned for TD...His 3 INT returns of 50+ yards is a team record...Set a career-high in tackles vs. New England (9/14) with 13...His 2 TFLs vs. Carolina (11/30) was a career-high...3 passes defensed against Drew Brees at New Orleans (9/21) was a career-high... Started all 16 games.

2013 Averaged over 8 tackles per game, notching 66 in 8 games played...Returned to the field for the final 3 games of regular season, coming back vs. Philadelphia (12/15) in upset win over playoff-bound Eagles...Vikings went 2-1 in final 3 games of season...Missed 8 games as he recovered from injury yet finished 5th on team in tackles...Suffered injured toe vs. Carolina (10/13) and was placed on injured reserve for recall... Snagged 1st INT of season at Chicago (10/15) when he picked off Jay Cutler...Started season opener at Detroit (9/8) and led DBs with 10 tackles...Intercepted multiple passes (2) for the 2nd time in his career, finishing 2nd on the team.

2012 Impact rookie had record-setting debut...Started all 16 games and Wild Card playoff game...Tied Vikings rookie record with 2 INT-return TDs and was 1 shy of overall club record for a season...Ranked tied for 3rd in NFL with pair of INT-return scores and ranked 2nd among NFL rookies...Led all NFL safeties with 2 INTs return TDs...Ranked 2nd on team with 129 tackles and led team with 87 yards on INT returns while matching the team-high with 3 INTs...Set Vikings record with 16 starts by a rookie safety, passing previous high of 14 by Chuck Lamson in 1962...Ranks 3rd in INT return yards by a Vikings rookie...Had 10+ tackles in 5 games on the season and season-high 12 stops

at Green Bay (12/2) and at St. Louis (12/16)...Notched lone sack at Houston (12/23), catching Matt Schaub.

COLLEGE Started in 47 of his 51 collegiate contests...Is the only player in Irish history to register more than 200 tackles (309), 15 TFLs (18.5) and 15 pass breakups (28) in a career...Was the lone captain of the 2011 Fighting Irish, an honor that has only been bestowed on 4 players at Notre Dame in the past 40 years...Split time at Notre Dame at outside linebacker and safety...Made 15 starts at LB before making the full-time switch to safety 6 games into the 2009 season...Started final 38 games... Ranks 2nd in ND history with 28 career pass breakups...Is 9th all-time with 309 career tackles...Had 3 INTs vs. Miami in 2010 Sun Bowl, setting ND single-game record.

PREP Named the Gatorade Player of the Year in Tennessee in 2006...Attended Knoxville Catholic High School...Honored as 2006 American General Tennessee Mr. Football Back of the Year after rushing for 1,340 yards and 19 TDs...Named 2006 Tennessee Class 3A All-State DB...East Tennessee HS Player of the Year in 2007...Earned Tennessee Class 3A 1st-team All-State honors as a junior...Played basketball.

SMITH'S NFL TOTALS

| | Tack | es | | | | | | | | Special |
|------------------|------|-------|-------|-------|----------|-----|------|-----|-------|---------|
| YearGP/GS | Solo | Asst. | Total | Sacks | INTs | PBU | TFL | QBH | FF/FR | Teams |
| 2012 (Min)16/16 | 79 | 50 | 129 | 1.0 | 3 (87) | 13 | 2.0 | 5 | 1/1 | 9 |
| Playoffs1/1 | 7 | 1 | 8 | 0.0 | 0 | 0 | 2.0 | 0 | 0/0 | 0 |
| 2013 (Min)8/7 | 50 | 16 | 66 | 0.0 | 2 (4) | З | 2.0 | 0 | 1/1 | 5 |
| 2014 (Min)16/16 | 82 | 38 | 120 | 3.0 | 5 (150) | 9 | 4.0 | 3 | 1/0 | 1 |
| 2015 (Min) 13/13 | 56 | 31 | 87 | 1.5 | 2 (35) | 2 | 3.0 | 6 | 1/0 | 0 |
| Playoffs1/1 | 3 | 1 | 4 | 0.0 | 0 | 1 | 1.0 | 0 | 0/0 | 0 |
| 2016 (Min)5/5 | 28 | 12 | 40 | 1.0 | 0 | 2 | 2.0 | 1 | 0/1 | 0 |
| Totals 58/57 | 295 | 147 | 442 | 6.5 | 12 (276) | 29 | 13.0 | 15 | 4/3 | 15 |
| Playoffs2/2 | 10 | 2 | 12 | 0.0 | 0 | 1 | 3.0 | 0 | 0/0 | 0 |

SINGLE-GAME CAREER HIGHS

| Tackles 13vs. New England, 9/14/14 |
|--|
| Solo Tackles |
| Interception |
| Long INT Return 81tat St. Louis, 9/7/14 |
| INT Return TDs 14x, last vs. NY Giants, 12/27/15 |
| Sack |
| Tackles For Loss2.0vs. Carolina, 11/30/14 |
| QB Hurries4at Houston, 12/23/12 |
| Passes Defensed32x, last at New Orleans, 9/21/14 |
| Forced Fumble14x, last vs. Detroit, 9/20/15 |
| Fumble Recovery 13x, last at Carolina, 9/27/16 |
| |



Harrison Smith hosts an annual "Kickin' it with Harrison" kickball game at the team's Winter Park facility for the Twin Cities chapter of the Big Brothers Big Sisters program. The event brings smiles to young people and those a little older who provide mentorship and friendship for their "little" brothers and sisters.

SMITH'S TOUCHDOWNS PLAY GAME PLAY vs. Arizona, 10/21/12 .31 INT return vs. Chicago, 12/9/12 .56 INT return © St. Louis, 9/7/14 81 INT return vs. NY Giants, 12/27/15 .35 INT return Total .4 (4 INT5)

SMITH'S INTERCEPTIONS

| GAME | QB | INT (Yds) |
|-------------------------|-----------------|-----------|
| vs. Arizona, 10/21/12 | John Skelton | 1 (31t) |
| @ Green Bay, 12/2/12 | Aaron Rodgers | |
| vs. Chicago, 12/9/12 | Jay Cutler | 1 (56t) |
| @ Chicago, 9/15/13 | Jay Cutler | |
| vs. Cleveland, 9/22/13 | Brian Hoyer | 1 (4) |
| @ St. Louis, 9/7/14 | Austin Davis | 1 (81t) |
| vs. Atlanta, 9/28/14 | Matt Ryan | |
| @ Green Bay, 10/2/14 | Matt Flynn | 1 (5) |
| @ Chicago, 11/16/14 | Jay Cutler | 1 (52) |
| @ Miami, 12/21/14 | Ryan Tannehill | 1 (11) |
| @ Denver, 10/4/15 | Peyton Manning. | |
| vs. NY Giants, 12/27/15 | Eli Manning | 1 (35t) |
| Total | - | 12 (276) |

SMITH'S SACKS

| GAME | QBSACK |
|----------------------------|---------------------|
| @ Houston, 12/23/12 | Matt Schaub1.0 |
| @ St. Louis, 9/7/14 | Austin Davis1.0 |
| vs. Carolina, 11/30/14 | Cam Newton1.0 |
| vs. New York Jets, 12/7/14 | Geno Smith1.0 |
| @ Detroit, 10/25/15 | Matthew Stafford1.0 |
| @ Green Bay, 1/3/16 | Aaron Rodgers 0.5 |
| @ Carolina, 9/25/16 | Cam Newton |
| Total | |

BACKFIELD TO THE FRONT

Harrison Smith was the 3rd DB drafted in the 1st round in Vikings history and is the 2nd-highest drafted safety.

VIKINGS ALL-TIME 1ST ROUND PICK DEFENSIVE BACKS

| PLAYER, SCHOOL | YEAR, PICK |
|--|------------|
| Joey Browner, S, USC | 1983, #19 |
| Dewayne Washington, CB, North Carolina St. | 1994, #18 |
| Harrison Smith, S, Notre Dame | 2012, #29 |
| Xavier Rhodes, CB, Florida State | 2013, #25 |
| Trae Waynes, CB, Michigan State | 2015, #11 |

HARASSIN' SMITH

Safety Harrison Smith set a Vikings record with his 4th career INT return TD, snapping the mark of 3 that was shared by 8 players. Smith's nose for the end zone has made him one of the top big-play defenders in the NFL since he entered the league in 2012. Smith is part of a defensive backfield that features 4 former 1st-round draft picks in 2016, a talented group with experience playing together.

| VIKINGS CAREER INTERCEPTIONS RETURNED PLAYER | |
|---|------|
| Harrison Smith | 4/12 |
| Darren Sharper | |
| Jimmy Hitchcock | 3/9 |
| Dewayne Washington | |
| Audray McMilliam | |
| Joey Browner | |
| Bobby Bryant | |
| Ed Sharockman | |
| Rip Hawkins | |

VIKINGS SEASON INTERCEPTIONS RETURNED FOR TDs

| PLAYER, YEAR IUS | |
|----------------------------|---|
| Jimmy Hitchcock, 1998 3 | |
| Darren Sharper, 2005 2 | 2 |
| Carl Lee, 1988 2 | 2 |
| Dewayne Washington, 1994 2 | 2 |
| Anthony Parker, 1994 2 | 2 |
| Audray McMillian, 1992 2 | 2 |
| Harrison Smith, 2012 2 | 2 |

VIKINGS CAREER INT RETURNS OF 50+ YARDS

| PLAYER, YEARS | 50+ RETURNS |
|-------------------------|------------------|
| Harrison Smith, 2012-15 | 3 (56t, 81t, 52) |
| Charlie West, 1968-73 | . 3 (89, 54, 50) |

VIKINGS CAREER INT RETURN YARDS

| PLAYER | . YARDS |
|----------------|---------|
| Paul Krause | 852 |
| Ed Sharockman | 804 |
| Bobby Bryant | 749 |
| Joey Browner | 465 |
| Darren Sharper | |
| Harrison Smith | |

VIKINGS CAREER SACKS BY DEFENSIVE BACKS

| PLAYER | SACKS |
|------------------|-------|
| oey Browner | |
| Robert Griffith | 7.5 |
| Karl Kassulke | |
| Antoine Winfield | |
| Harrison Smith | |





JOEL STAVE #2

POSITION: QUARTERBACK HEIGHT/WEIGHT: 6-5/230 DOB: 5-16-92 HOMETOWN: GREENFIELD, WI

COLLEGE: WISCONSIN ACQUIRED: UDFA '16 NFL SEASON: R VIKINGS SEASON: R

| 2016 GP/GS | Career GP/GS | Playoffs GP/GS | | |
|---|--------------|----------------|--|--|
| PS | 0/0 | 0/0 | | |
| loined the Vikings practice squad on 0/4/10 after being | | | | |

 Joined the Vikings practice squad on 9/4/16 after being released during final cuts

 Finished with a 31-10 record as a starter, making him Wisconsin's all-time winningest QB, and his .756 win percentage ranks No. 3 among UW quarterbacks.

OFF THE FIELD Graduated in December 2015 with a degree in civil engineering...Academic All-Big Ten selection in all 4 years at Wisconsin...Graduated high school with only 1 scholarship offer to Western Michigan and a walk-on invitation to Wisconsin...Joins CB Trae Waynes as the only Wisconsin natives on the Vikings roster.

PRO Signed as an UDFA following the 2016 NFL Draft...Signed to the Vikings practice squad on 9/4/16.

2016 Joined the Vikings practice squad on 9/4/16 after being released during final cuts.

COLLEGE Started 41 games, 3rd most by a QB in school history...First QB in Wisconsin program history to post a 4-0 record against an opponent, doing so against Purdue, Illinois and Minnesota...Went 22-6 (.786) as a starter in Big Ten games, setting school records for wins and winning percentage in conference games...Threw for 7,635 yards and 48 touchdowns, ranking 2nd in school history in both categories. He also finished career ranked No. 2 in passing attempts (1,031) and completions (613) and No. 4 in completion percentage (59.5%) at UW...Named the 2015 Holiday Bowl Offensive MVP for leading Badgers to 23-21 win over USC on Dec. 30, completing 18 of 27 passes for 217 yards and a touchdown.

PREP Attended Whitnall High School (WI) near Milwaukee, where he threw for 5,094 yards and 41 TDs and had 12 rushing TDs...As a senior, earned 1st-team all-state honors by the WFCA and honorable mention all-state by Associated Press. Was also tabbed as unanimous conference player of the year.

DUNGY, FAVRE ENTER PRO FOOTBALL HALL OF FAME

A pair of 2016 Pro Football Hall of Fame inductees have strong Vikings ties and earn their busts in the hallowed ground of Canton, Ohio on August 6. The following night, the 2016 NFL season will kick off with the Hall of Fame game between the clubs that Dungy and Favre are most recognized with- Indianapolis and Green Bay.

Tony Dungy has a long history with Minnesota, beginning as a QB for the Golden Gophers from 1973-76 and eventually on to serving as Defensive Coordinator for the Vikings from 1992-95. The 1993 Vikings ranked #1 in total defense and the 1994 squad finished #1 in rush defense during Dungy's tenure. Dungy was tabbed by Tampa Bay to take over as head coach in 1996 after he had solidified his reputation as an innovative coach with great leadership skills during his 4 seasons with the Vikings. Dungy would go on to lead the Buccaneers out of decades of futility to make them a contender and later lead Indianapolis to the Super Bowl XLI crown. Dungy inherited a Tampa Bay club that had suffered 10+ losses in 12 of the previous 13 seasons before his arrival in 1996. In his 6 seasons with the Bucs he took the club to the playoffs 4 times. He went on to coach Indianapolis from 2002-08, winning 12+ games in each of his final 6 seasons and became the 1st African-American head coach to win a Super Bowl. His combined regular season and playoff record as a head coach was 148-79.

Brett Favre built his Hall of Fame career with the Vikings fierce Division rival Packers from 1992-2007 but played one of his finest seasons with the Vikings in 2009. The ironman of QBs, Favre played in 299 consecutive games and re-wrote the NFL record book during his career. He was a 3-time NFL MVP (1995, '96, '97), played in a pair of Super Bowls and won the title in Super Bowl XXXI to cap the 1996 campaign. An 11-time Pro Bowler, he played 20 seasons in the NFL with Atlanta, Green Bay, NY Jets and Vikings. Favre had 71,838 yards, 508 T0s, had 62 games over 300 yards and had a 186-f12 record as a starter in the regular season. Favre's 107.2 passer rating in 2009 with the Vikings was the highest of his career and he threw his 500th career TD pass with the Vikings in 2010.





2016 GP/GS

5/5

SHAMAR STEPHEN #93

POSITION: DEFENSIVE TACKLE HEIGHT/WEIGHT: 6-5/310 DOB: 2-25-91 HOMETOWN: WESTBURY, N.Y.

Playoffs GP/GS

0/0

• Has started a career-high 5 games in 2016.

 Notched 51 tackles, 2nd only to LB Anthony Barr among Vikings rookie defenders in 2014.

Career GP/GS

26/8

OFF THE FIELD Received bachelor's degrees in economics and sociology...Father served in US Air Force...Participates in many Vikings community outreach efforts...Surname pronounced STEF-an.

PRO Saw action in all 16 games and started 3 during rookie season...Drafted in the 7th round (#220 overall) in the 2014 NFL Draft...The 1st player from UConn drafted by the Vikings since RB Vince Clements (1971)...First of 3 Vikings 7th-round selections in 2014...One of the Vikings 7 defensive selections in 2014.

2016 Recorded 3 tackles vs. Houston (10/9)...Had 1 tackle vs. NY Giants (10/3)...Had 5 tackles and a career-high 5 QB hurries on a defense that held the No. 1 scoring offense to only 10 points at Carolina (9/25)...Started and had 5 tackles and a fumble recovery vs Green Bay (9/18)...Made his 4th career start at Tennessee Titans (9/11) and had 1 tackle.

2015 Saw action in 5 games before being sidelined with toe injury that placed him on injured reserve...Played in each of opening 5 games of the season...Recovered 1st career fumble vs. Detroit (9/20), scooping up a Theo Riddick fumble forced by Harrison Smith...Had season-best 2 tackles vs. San Diego (9/27) in season-high 20 defensive snaps.

2014 Only 1st-round LB Anthony Barr was more productive among Vikings rookie defenders...Played in all 16 games, the only Vikings rookie to do so, and started 3 times...Had a tackle in every game...Started 2nd career game vs. Carolina (11/30) and notched career-best 10 tackles, with 5 solo stops...Had season-high 4 QB hurries at Miami (12/21)...Played in season opener at St. Louis (9/7) and notched 2 tackles....Had 3 tackles and a QB hurry vs. New England (9/14)...Had season-high 4 COLLEGE: CONNECTICUT ACQUIRED: D7a (#220) '14 NFL SEASON: 3 VIKINGS SEASON: 3

tackles at New Orleans (9/21)...Matched season-high with 4 tackles vs. Detroit (10/12)...Made 1st career start vs. Green Bay (11/23), replacing Shariff Floyd at DT against the Packers, matching his career-best with 4 tackles in the game...Started vs. NY Jets (12/7) and had 4 tackles with a QB hurry...Posted 2 tackles at Detroit (12/14).

COLLEGE Started 30-of-46 games, including the final 22 games...Named 2nd-Team All-American Athletic Conference after recording 60 tackles, 3 sacks and 10 TFLs as a senior... Named Team MVP for 2013 season after being named Team Captain heading into the campaign...Participated in the 2014 Senior Bowl...Started final 10 games of 2012 season after missing the first 2 due to an injury...Registered 26 tackles, 4 passes defensed and 2 TFLs as a junior...Earned Honorable Mention Freshman All-American honors as a redshift freshman in 2010, recording 27 tackles, 4 TFLs and 2.0 sacks...Helped UConn to an 8-5 record and a berth in the Tostitos Fiesta Bowl in 2010... Named Defensive Scout Team Player of the Week during redshirt season in 2009...Faced Teddy Bridgewater 3 times during collegiate career, finishing with a 1-2 record.

PREP Two-sport standout at Long Island Lutheran (Brookville, NY) High School, playing football and basketball...Earned All-American Lutheran Team honors after guiding school to 7-2 record as a senior...Finished final prep year with 57 tackles, 12.0 sacks and 2 blocked kicks...Played one season of basketball with current Detroit Pistons player Tobias Harris.

STEPHEN'S NFL TOTALS

| | Tackl | es | | | | | | | | Special |
|----------------|-------|-------|-------|-------|------|-----|-----|-----|-------|---------|
| YearGP/GS | Solo | Asst. | Total | Sacks | INTs | PBU | TFL | QBH | FF/FR | Teams |
| 2014 (Min)16/3 | 28 | 23 | 51 | 0.0 | 0 | 0 | 0.0 | 7 | 0/0 | 0 |
| 2015 (Min)5/0 | 1 | 3 | 4 | 0.0 | 0 | 0 | 0.0 | 0 | 0/1 | 0 |
| 2016 (Min)5/5 | 7 | 8 | 15 | 0.0 | 0 | 0 | 0.0 | 5 | 0/1 | 0 |
| Totals26/8 | 36 | 34 | 70 | 0.0 | 0 | 0 | 0.0 | 12 | 0/2 | 0 |

SINGLE-GAME CAREER HIGHS

| Tackles | 10 vs. Carolina, 11/30/14 |
|-----------------|---------------------------|
| Solo Tackles | 5 vs. Carolina, 11/30/14 |
| QB Hurries | 5 at Carolina, 9/25/16 |
| Fumble Recovery | 1 vs. Detroit, 9/20/15 |



ADAM THIELEN #19

POSITION: WIDE RECEIVER HEIGHT/WEIGHT: 6-2/200 DOB: 8-22-90 HOMETOWN: DETROIT LAKES, MN

| 2016 GP/GS | Career GP/GS | Playoffs GP/GS |
|------------|--------------|----------------|
| 5/2 | 37/6 | 1/0 |

• Named the NFC Special Teams Player of the Week for his performance against Carolina (11/30/14).

• 1st NFL TD came by way of a blocked punt returned for a score.

• Played collegiate football at Minnesota State, the annual site of Vikings training camp.

OFF THE FIELD Majored in management and earned bachelor's degree from MSU...Married to college sweetheart Caitlin in May of 2015...Joins Carter Bykowski (Eden Prairie), Isaac Fruechte (Caledonia), C.J. Ham (Duluth), Brian Leonhardt (Spring Lake Park), Marcus Sherels (Rochester) and Terrell Sinkfield (Minnetonka) as Minnesotans on the Vikings roster in 2016...Avid golfer, spent time golfing in Arizona in the offseason...A Detroit Lakes, MN native, was a 4-sport standout athlete in HS for the Lakers (football, basketball, baseball, golf)...Helped his team to a state championship on the golf course...Active in Vikings community relations efforts including work with the Humane Society with his wife, as well as attending the annual Vikings Arctic Blast in Thief River Falls and Winterfest in Duluth...Hosts youth football camps in the Twin Cities and his hometown Detroit Lakes...Opened a gym, ETS Elite Thielen during the 2016 offseason in Lakeville, MN, just south of the Twin Cities.

HONORS 2015 Vikings Special Teams Player of the Year... NFC Special Teams Player of the Week vs. Carolina (11/30/14).

PRO Significant contributor on offense and most phases of special teams...Started and set new career highs in receptions (7) and receiving yards (127), as well as scoring his 3rd career TD vs Houston (10/9/16)...Played in all 16 games for the Vikings during the 2014 and 2015 campaigns, including starts vs. NY Giants (12/27/2015), vs. Chicago (12/20/2015), at Buffalo (10/19/14) and at New Orleans (9/21/14)...Named Vikings Vikings Special Teams Player of the Year...Earned NFC Special Teams Player of the Week honors after scoring his first NFL TD against the Carolina Panthers (11/30/14), blocking a Brad Nortman punt and returning it 30 yards for a TD ... Became the 4th player to block a punt and return it for a TD in Vikings history...Hauled in his 1st receiving TD week 17 against Chicago (12/28/14), a 44-yard pass from Teddy Bridgewater, marking the game's only TD...Continued to develop throughout 2013 season and spent all 16 weeks on Vikings practice squad... Earned invitation to continue with team following 2013 Vikings rookie camp and earned rookie free agent contract...Competed in scouting regional in Chicago and Dallas that led to his invite to the Vikings rookie camp in 2013.

2016 Significant contributor on offense and all phases of special teams...Started and set new career highs in receptions (7) and receiving yards (127), as well as scoring his 3rd career TD vs Houston (10/9)...Caught 2 passes for 21 yards, including an 18-yarder vs. NY Giants (10/3)...Caught 3 passes for 29 yards at Carolina (9/25), including a diving, 1-handed, 19-yard reception in the 4th quarter converting on a key 3rd down...Also had 1 special teams stop against the Panthers...Caught 4 passes for 41 yards vs Green Bay (9/18).....Tied for the team lead with 2 special teams tackles and caught 4 passes for 54 yards at Tennensee (9/11).

2015 Took over leadership role on special teams and played in every phase...Honored as **Vikings Special Teams Player** of **the Year**..Ranked tied for 2nd in special teams tackles with 10...Notched 1st career rushing attempts, posting best offensive day in regular season finale at Green Bay (1/3/16) when the Vikings clinched NFC North title at Lambeau Field, wrestling the crown away from the Packers after a 4-year run COLLEGE: MINNESOTA STATE ACQUIRED: UDFA '13 NFL SEASON: 3 VIKINGS SEASON: 3

as champs...Ran for 67 yards on 2 carries, with a long of 41 on a fake punt, at Green Bay and added a 16-yard catch, ranking tied for 2nd in Vikings history for rushing yards in a game by a WR with the effort...Hauled in career-high 6 passes for 70 yards at eventual Super Bowl champions Denver (10/4)...Had seasonlong 30-yard catch at Detroit (10/25)...Posted 1st career rushing attempt at Oakland (11/15) for a 14-yard gain.

2014 Earned a spot on the 53-man roster to start the 2014 campaign...Made NFL debut at St. Louis (9/7)...A special teams ace, finished tied for 2nd in special teams tackles, totaling 12 on the season...Named **NFC Special Teams Player of the Week** after blocking a punt against Carolina (11/30) and returming it 30 yards to paydirt, at the time was the longest blocked punt returned for a TD in team history, a record that was broken in the same game by DE Everson Griffen...1st NFL receiption came at Green Bay (10/2), led the team in receiving that game finishing with 4 receptions for 57 yards...Recorded 1st NFL receiving TD Week 17 vs. the Bears (12/28), a 44-yard strike from QB Teddy Bridgewater, marking the game's only TD.

2013 Earned practice squad position throughout entire season...Saw preseason action with Vikings at WR and on special teams...Was signed on 5/6 to rookie free agent contract following Vikings rookie camp when unsigned rookies are invited to practice with draft choices and rookie free agent signings to showcase their ability...Released on 8/31 and signed on 9/1 to the Vikings practice squad for the remainder of the season.

COLLEGE Started 37 of his 46 career games at Minnesota State...Ended college career ranked #2 in school history in receptions (198), 3rd in receiving yards (2.802), 3rd in receiving TDs (20), 3rd in punt return yards (582) and 3rd in punt returns (57)...Had 74 receptions for 1,176 yards and 8 TDs as a senior...Named 1st-Team AII-Northern Sun Conference South Division as a senior and 2nd-Team as a junior...Helped lead the Mavericks to a 13-1 record and a national semi-final berth as a senior...TM SU Alumni to play in the NFL, joining Bob Bruer (1979-80 with San Francisco; 1980-83 with Minnesota) and Tywan Mitchell (2000-01 with Arizona) as the only 3 former Mavericks to play in a non-lockout NFL regular season.

PREP 4-sport standout at Detroit Lakes High in northern Minnesota, competing in football, basketball, golf and baseball...Helped team to a 9-1 mark as a senior and named All-State...Member of Lakers state champs golf team...Played basketball for the Lakers and considered playing collegiality.

CAN'T FIGHT THIS THIELEN ANYMORE

Adam Thielen has shown a knack for making big plays in big situations during his Vikings career. He has excelled on special teams, receiving and rushing the ball.

ARDS

....102

67

VADDC

| LONGEST RUSHES BY VIKINGS WRs | |
|---|---|
| PLAYER, GAME | ۱ |
| Cordarrelle Patterson, at St. Louis, 9/7/14 | |
| Adam Thielen, at Green Bay, 1/3/16 | |
| Percy Hanvin at Kansas City 10/2/11 | |

LONGEST VIKINGS FAKE PUNTS

| PLAYER, GAME | YARDS |
|---|---------|
| Andrew Sendejo, at Chicago, 9/7/14 | 48 run |
| Bobby Walden, vs. San Francisco, 10/30/66 | .45 run |
| Adam Thielen, at Green Bay, 1/3/16 | 41 run |

LONGEST BLOCKED PUNT RETURN TDs BY VIKINGS PLAYER, GAME

| Everson Griffen, vs. Carolina, 11/30/14 | 43t |
|---|-----|
| Adam Thielen, vs. Carolina, 11/30/14 | 30t |
| Nate Allen, vs. NY Giants, 10/17/76 | 28t |
| | |

THIELEN'S NFL TOTALS

| | | RUS | HING | | | | REC | EIVING | | | |
|----------------|-----|------|------|----|----|-----|------|--------|-----|----|-----|
| Year GP/GS | No. | Yds. | Avg. | Lg | TD | No. | Yds. | Avg. | Lg | TD | STT |
| 2014 (Min)16/2 | 0 | 0 | 0.0 | 0 | 0 | 8 | 137 | 17.1 | 44t | 1 | 12 |
| 2015 (Min)16/2 | 4 | 89 | 22.3 | 41 | 0 | 12 | 144 | 12.0 | 30 | 0 | 10 |
| Playoffs 1/0 | 0 | 0 | 0.0 | 0 | 0 | 0 | 0 | 0.0 | 0 | 0 | 0 |
| 2016 (Min)5/2 | 0 | 0 | 0.0 | 0 | 0 | 20 | 272 | 13.6 | 36t | 1 | 3 |
| Total 37/6 | 4 | 89 | 22.3 | 41 | 0 | 40 | 553 | 13.8 | 44t | 2 | 25 |
| Playoffs 1/0 | 0 | 0 | 0.0 | 0 | 0 | 0 | 0 | 0.0 | 0 | 0 | 0 |

SINGLE-GAME CAREER HIGHS

| Receptions77vs. Houston, 10/9/16 | |
|---|---|
| Receiving Yards 127 vs. Houston, 10/9/16 | |
| Long Reception44t vs. Chicago, 12/28/14 | |
| TD Receptions1 | ston, 10/9/16 |
| Rushes | THIELEN'S TOUCHDOWNS |
| Rushing Yards67 at Green Bay, 1/3/16 | GAME PLAY |
| Long Rush | vs. Carolina, 11/30/14 30-yard blocked punt return |
| Special Teams Tackles3 at Chicago, 11/16/14 | vs. Chicago, 12/28/1444-yard catch from Bridgewater vs. Houston, 10/9/16 |
| Blocked Punt Return1 vs. Carolina, 11/30/14 | Total |
| Long Blocked Punt Return30t vs. Carolina, 11/30/14 | |
| Kickoff Return 1 1 2x, last vs. Green Bay, 11/23/14 | |
| Long Kickoff Return | |

THIELEN'S CAREER GAME-BY-GAME (*-starts) RECEIVING

| REC | EIVING | | | |
|---------------------|--------|------|------|----|
| 2014 MINNESOTANo. | Yards | Avg. | Long | TD |
| 9/7@ St. Louis0 | 0 | 0 | 0 | 0 |
| 9/14 New England0 | 0 | 0 | 0 | 0 |
| 9/21@ New Orleans*0 | 0 | 0 | 0 | 0 |
| 9/28Atlanta0 | 0 | 0 | 0 | 0 |
| 10/2@ Green Bay4 | 57 | 14.3 | 17 | 0 |
| 10/12Detroit0 | 0 | 0 | 0 | 0 |
| 10/19@ Buffalo*0 | 0 | 0 | 0 | 0 |
| 10/26 @ Tampa Bay0 | 0 | 0 | 0 | 0 |
| 11/2 Washington0 | 0 | 0 | 0 | 0 |
| 11/16@ Chicago0 | 0 | 0 | 0 | 0 |
| 11/23 Green Bay0 | 0 | 0 | 0 | 0 |
| 11/30 Carolina0 | 0 | 0 | 0 | 0 |
| 12/7 New York Jets0 | 0 | 0 | 0 | 0 |
| 12/14@ Detroit0 | 0 | 0 | 0 | 0 |
| 12/21 @ Miami1 | 12 | 12.0 | 12 | 0 |
| 12/28Chicago3 | 68 | 22.6 | 44t | 1 |
| Totals GP/GS: 16/28 | 137 | 17.1 | 44t | 1 |
| | | | | |

| RECEIVING | | | | | | |
|-----------------------|-------|------|------|----|--|--|
| 2016 MINNESOTA No. | Yards | Avg. | Long | TD | | |
| 9/11@ Tennessee4 | 54 | 13.5 | 21 | 0 | | |
| 9/18 vs. Green Bay*4 | 41 | 10.3 | 15 | 0 | | |
| 9/25@ Carolina | 29 | 9.7 | 19 | 0 | | |
| 10/3vs. NY Giants2 | 21 | 10.5 | 18 | 0 | | |
| 10/9 vs. Houston7 | 127 | 18.1 | 36t | 1 | | |
| 10/23@ Philadelphia | | | | | | |
| 10/31@ Chicago | | | | | | |
| 11/6 vs. Detroit | | | | | | |
| 11/13@ Washington | | | | | | |
| 11/20vs. Arizona | | | | | | |
| 11/24@ Detroit | | | | | | |
| 12/1vs. Dallas | | | | | | |
| 12/11@ Jacksonville | | | | | | |
| 12/18vs. Indianapolis | | | | | | |
| 12/24@ Green Bay | | | | | | |
| 1/1/17 vs. Chicago | | | | | | |
| Totals GP/GS: 5/2 | 272 | 13.6 | 36t | 1 | | |

| | R | ECEIVING | | | | | RUSHING | | |
|------------------------|-------|----------|------|----|------|-------|---------|------|----|
| 2015NinnesotaNo. | Yards | Avg. | Long | TD | Att. | Yards | Avg. | Long | TD |
| 9/14 @ San Francisco 0 | 0 | 0.0 | 0 | 0 | 0 | 0 | 0.0 | 0 | 0 |
| 9/20 Detroit 0 | 0 | 0.0 | 0 | 0 | 0 | 0 | 0.0 | 0 | 0 |
| 9/27 San Diego2 | 16 | 8.0 | 11 | 0 | 0 | 0 | 0.0 | 0 | 0 |
| 10/4 at Denver6 | 70 | 11.7 | 18 | 0 | 0 | 0 | 0.0 | 0 | 0 |
| 10/18 Kansas City 0 | 0 | 0.0 | 0 | 0 | 0 | 0 | 0.0 | 0 | 0 |
| 10/25 @ Detroit1 | 30 | 30.0 | 30 | 0 | 0 | 0 | 0.0 | 0 | 0 |
| 11/10 @ Chicago | 0 | 0.0 | 0 | 0 | 0 | 0 | 0.0 | 0 | 0 |
| 11/8 St. Louis 0 | 0 | 0.0 | 0 | 0 | 0 | 0 | 0.0 | 0 | 0 |
| 11/15 @ Oakland 0 | 0 | 0.0 | 0 | 0 | 1 | 14 | 14.0 | 14 | 0 |
| 11/22 Green Bay 0 | 0 | 0.0 | 0 | 0 | 0 | 0 | 0.0 | 0 | 0 |
| 11/29 @ Atlanta 0 | 0 | 0.0 | 0 | 0 | 0 | 0 | 0.0 | 0 | 0 |
| 12/6 Seattle 0 | 0 | 0.0 | 0 | 0 | 0 | 0 | 0.0 | 0 | 0 |
| 12/10 @ Arizona1 | 7 | 7.0 | 7 | 0 | 0 | 0 | 0.0 | 0 | 0 |
| 12/20 Chicago* 0 | 0 | 0.0 | 0 | 0 | 1 | 8 | 8.0 | 8 | 0 |
| 12/27 NY Giants*1 | 5 | 5.0 | 5 | 0 | 0 | 0 | 0.0 | 0 | 0 |
| 1/3/16 @ Green Bay1 | 16 | 16.0 | 16 | 0 | 2 | 67 | 33.5 | 41 | 0 |
| Totals GP/GS: 16/212 | 144 | 12.0 | 30 | 0 | 4 | 89 | 22.3 | 41 | 0 |
| PLAYOFFS | | | | | | | | | |
| 1/10/16 Seattle 0 | 0 | 0.0 | 0 | 0 | 0 | 0 | 0.0 | 0 | 0 |

WEEK 7 - VIKINGS AT EAGLES



2016 GP/GS

5/0

IUSTIN TRATTOU #94

POSITION: DEFENSIVE END HEIGHT/WEIGHT: 6-4/258 DOB: 8-28-88 HOMETOWN: RAMSEY. N.I.

Playoffs GP/GS

1/0

Career GP/GS 26/0 (11/0-NYG, 15/0-MIN) Tied Vikings record for a DL with 2 INTs in a season in 2015.

· Achieved the rare feat of winning a HS national title (2009 USA Today and National Prep Ranking), a collegiate national title and a Super Bowl victory.

OFF THE FIELD Earned degree in sports management at Florida...Twice named to SEC's academic honor roll at UF... Attended Don Bosco Prep with NFL QB Matt Simms, the son of former NY Giants QB Phil Simms...Was teammates with linemate Sharrif Floyd at Florida...A member of the Super Bowl XLVI champion NY Giants with fellow defensive linman, Linval Joseph...Grandfather, Frank Casella, was combat wounded WWII veteran in Europe and went on to drive a cab in NYC for decades after

PRO Played in 5 games with Vikings in 2015, his most with the club...Tied for 2nd on team with 2 INTs on 2015 season and matched a Vikings record by a defensive lineman with 2 INTs in a season...Spent the opening 13 weeks of the 2014 campaign on the Vikings practice squad before joining the active roster for the final 4 contests...Assisted in 1 tackle against NY lets (12/7/14)... Recorded 2 OBH on Matthew Stanford and the Lions (12/14/14)...Originally joined Vikings during Week 6 of 2013 as a free agent as Vikings prepared to play Carolina ... Played in opening 5 games of 2013 season with Giants...Posted 4 ST tackles and 1 defensive tackle in his 11 games with New York ... Spent 2012 on Giants injured reserve...Saw time in 6 games as a rookie free agent with the Super Bowl XLVI-champion Giants... Originally joined Giants as a rookie free agent on 7/28/11.

2016 Had 1 special teams tackle vs. Houston (10/9)...Served as the special teams captain against his former team vs. NY Giants (10/3) and had 1 special teams tackle...Appeared in each of the 1st 3 games - at Tennessee (9/11), vs. Green Bay (9/18) and at Carolina (9/25)...

2015 Saw action in 5 games, including playing in the final 3 regular season games and the Wild Card Playoff matchup vs. Seattle (1/10/16)...Tied for 2nd on team with 2 INTs, leading all Vikings linemen, snaring picks vs. Detroit (9/20) and vs. Chicago (12/20)...Returned 1st career INT off Matthew Stafford

COLLEGE: FLORIDA ACOUIRED: FA '13 NFL SEASON: 5 VIKINGS SEASON: 3

vs. Detroit (9/20) for 11 yards...Took INT off Jay Cutler vs. Chicago (12/20) back 3 yards...Tied Vikings record for a defensive lineman with 2 INTs in a season.

2014 Spent a majority of the 2014 campaign on the Vikings practice squad before being promoted to the 53-man roster on 12/6 for the final 4 games of the season...Was cut on 8/30 and added to the practice squad on 8/31...Recorded 1 assisted tackle in his season debut vs. NYJ (12/7)...Posted 1 solo tackle and 2 QBH at Detroit (12/14)...Added a special teams tackle at Miami (12/21).

2013 Saw action in 1st game with Vikings vs. Detroit (12/29) in the final game played at Mall of America Field...Saw time in the opening 5 games of the season for NY Giants...Notched 3 special teams stops vs. Denver (9/15)...Waived by Giants on 10/8 and signed by Vikings on 10/9...Inactive for a pair of games with Vikings vs. Carolina (10/13) and at NY Giants (10/21)...Spent 6 weeks on Vikings practice squad, moving to 53-man roster for game at Cincinnati (12/22) where he was inactive...Played in opening 5 games of season with Giants...Went to training camp and competed in preseason with NY Giants.

2012 Placed on injured reserve after suffering ankle injury during preseason...Waived/injured on 8/16 and placed on injured reserve on 8/31.

2011 Saw time in 6 games as a rookie...Inactive for all 4 playoff games as team ran to Super Bowl XLVI title over New England... Played in 1st NFL game in season opener at Washington (9/11) and notched a tackle...Notched special teams stop vs. Washington (12/18).

COLLEGE Started 31 of 52 career games played at UF...Served as a team captain as a senior....Helped Gators to the 2008 BCS National Championship over Oklahoma...Started all 13 games as a senior and ranked 4th on team with 57 tackles and led team with 12.0 tackles for loss...Scored on a 35-yard INT return against South Florida in 2010.

PREP Helped Don Bosco Prep to a 12-0 mark and state title as a senior...Part of team that went to state championship game as a junior...Ranked #4 prospect in New Jersey as a senior... Played in US Army All-America game.

TRATTOU'S NFL TOTALS

| YearGP/GS | Solo | Asst. | Total | Sacks | INTs | PBU | TFL | QBH | FF/FR | STT |
|---------------|----------|-------|-------|-------|--------|-----|-----|-----|-------|-----|
| 2011 (NYG)6/0 | 0 | 1 | 1 | 0.0 | 0 | 0 | 0 | 0 | 0/0 | 1 |
| 2012 (NYG)INJ | URED RES | ERVE | | | | | | | | |
| 2013 (NYG)5/0 | 0 | 0 | 0 | 0.0 | 0 | 0 | 0 | 0 | 0/0 | 3 |
| (Min)1/0 | 0 | 0 | 0 | 0.0 | 0 | 0 | 0 | 0 | 0/0 | 1 |
| 2014 (Min)4/0 | 1 | 1 | 2 | 0.0 | 0 | 0 | 0 | 2 | 0/0 | 1 |
| 2015 (Min)5/0 | 0 | 1 | 1 | 0.0 | 2 (14) | 2 | 0 | 1 | 0/0 | 2 |
| Playoffs1/0 | 0 | 0 | 0 | 0.0 | 0 | 0 | 0 | 0 | 0/0 | 0 |
| 2016 (Min)5/0 | 0 | 0 | 0 | 0.0 | 0 | 0 | 0 | 1 | 0/0 | 2 |
| Totals26/0 | 1 | 3 | 4 | 0.0 | 2 (14) | 2 | 0 | 4 | 0/0 | 10 |
| Playoffs1/0 | 0 | 0 | 0 | 0.0 | 0 | 0 | 0 | 0 | 0/0 | |

SINGLE-GAME CAREER HIGHS

| Tackles | . 1 4 | x, last vs. Detroit, 9/20/15 |
|-----------------------|-------|-------------------------------|
| Interception | . 1 2 | x, last vs. Chicago, 12/20/15 |
| QB Hurries | | - |
| Special Teams Tackles | .3 v | rs. Denver, 9/15/13 |

TRATTOU'S INTERCEPTIONS

| GAME | QB | .INT (Yds) |
|-----------------------|------------|------------|
| vs. Detroit, 9/20/15 | | |
| vs. Chicago, 12/20/15 | Jay Cutler | 1 (3) |
| Total | | 2 (14) |



LAQUON TREADWELL #11

POSITION: WIDE RECEIVER HEIGHT/WEIGHT: 6-2/215 DOB: 6-14-95 HOMETOWN: CRETE, IL COLLEGE: MISSISSIPPI ACQUIRED: D1 (#23) '16 NFL SEASON: R VIKINGS SEASON: R

| 2016 GP/GS | Career GP/GS | Playoffs GP/GS |
|------------|--------------|----------------|
| 3/0 | 3/0 | 0/0 |

 Holds 12 University of Mississippi records, including singleseason receptions (82), single-season receiving yards (1,153), single-season receiving TDs (11) and career catches (202).

 The 1st Ole Miss WR drafted in the 1st round in school history and the 2nd Mississippi player drafted in 1st round by Vikings.

• Led the SEC with 11 receiving TDs and 1,153 yards in 2015.

OFF THE FIELD Hosted his 1st football camp before the 2016 NFL Draft in Oxford, MS, with the proceeds providing scholarships to low-income and underprivileged players...Stayed up until 2 a.m. following his Sugar Bowl victory, his final collegiate game, to sign autographs for every kid and fan at team hotel...Spoke at 3 Chicago-area schools: Crete-Monee, Balmoral Elementary and Cottage Grove Upper Grade Center prior to the NFL Draft to encourage and thank the students...Close with his mother, Tami, who raised him along with 3 brothers and 2 sisters...Has a daughter, Madison, who attended the NFL Draft in his hometown of Chicago and went on stage with him when selected...Enjoys fishing and cooking and would like to start his own business.

PRO Selected with the 23rd pick in the 2016 NFL draft... Declared for the NFL draft as a junior...Was the 2nd of 3 Ole Miss players to be selected in the 1st round of 2016...4th WR chosen in the 1st round of 2016... 1st Mississippi WR drafted in the 1st round in school history...Formed a bond with Vikings 2nd-year WR Stefon Diggs, who offered guidance and support leading up to the NFL Draft.

2016 Played in 8 snaps on offense and 6 on special teams vs. Houston (10/9)...Appeared in 2 snaps on offense and 3 on special teams vs. NY Giants (10/3)...Was inactive at Carolina (9/25)...Played 2 snaps on offense vs. Green Bay (9/18)...Was active but did not play at Tennessee (9/11).

COLLEGE Appeared in 35 games, making 31 starts during his Mississippi career...Caught at least 2 passes in all 35 games... Had career highs in receptions (82), receiving yards (1,153) and TDs (11) as a junior...Biletnikoff Award finalist for best WR in the nation...All-American honors from multiple national outlets...All-SEC 1st-Team as voted on by the coaches...Midseason Comeback Player of the Year award from ESPN.com...Led SEC with 1,153 receiving yards and 2nd with 82 receptions...6 games with 100+ yards and 6-consecutive games with 1+ TD, both are single-season school records...Caught 5 passes for 80 yards and 1 TD while winning at #2 Alabama (9/19)...Career highs in receptions (14) and receiving yards (144) at #22 Memphis (10/17) and threw a 68-yard TD pass...Shined in the Sugar Bowl victory over Oklahoma State with 6 catches for 71 yards and a careerhigh 3 TDs...All-SEC 2nd-Team as a sophomore after having his season cut short due to a severe leg/ankle injury...Played in 9 games with 8 starts while totaling 48 receptions, 632 receiving yards and 5 TDs...Appeared in 13 games, making 12 starts at slot receiver as a true freshman...Named SEC Freshman of the Year by league coaches... 1st player in school history to win the award...1st-Team freshman All-American by 3 national outlets....Established freshman records at Ole Miss in receptions (72), receiving yards (608) and TDs (5). The 72 catches were 2nd most in team history at the time

PREP Led Crete-Monee to its 1st-ever Illinois Class 6A state title...All-American selection by numerous national outlets...#1 WR prospect by various recruiting websites...Named Illinois Male Athlete of the Year by the NWI Times along with Chicago Player of the Year...1st-Team All-State as a junior and senior... As a senior, produced 81 catches for 1,424 yards and 16 TDs while rushing for 257 yards and 7 TDs while adding 56 tackles and 6 INTs on defense...Played DE and complied 45 tackles, 10 TFLs and 8.0 sacks as a junior...Recorded 75 catches for 1,391 yards and 18 TDs...Also played basketball at Crete-Monee.

TREADWELL'S CAREER GAME-BY-GAME (*-starts)

| RE | EIVING | | | |
|-----------------------|--------|------|------|----|
| 2016 MINNESOTANo. | Yards | Avg. | Long | TD |
| 9/11@ TennesseeDID | NOT P | LAY | | |
| 9/18 vs. Green Bay0 | 0 | 0.0 | 0 | 0 |
| 9/25@ CarolinaINA | CTIVE | | | |
| 10/3vs. NY Giants0 | 0 | 0.0 | 0 | 0 |
| 10/9 vs. Houston0 | 0 | 0.0 | 0 | 0 |
| 10/23 @ Philadelphia | | | | |
| 10/31@ Chicago | | | | |
| 11/6 vs. Detroit | | | | |
| 11/13@ Washington | | | | |
| 11/20vs. Arizona | | | | |
| 11/24@ Detroit | | | | |
| 12/1vs. Dallas | | | | |
| 12/11@ Jacksonville | | | | |
| 12/18vs. Indianapolis | | | | |
| 12/24@ Green Bay | | | | |
| 1/1/17 vs. Chicago | | | | |
| Totals (GP/GS: 3/0)0 | 0 | 0.0 | 0 | 0 |



BLAIR WALSH #3

POSITION: KICKER HEIGHT/WEIGHT: 5-10/170 DOB: 1-80-90 HOMETOWN: BOCA RATON, FL

| 2016 GP/GS | Career GP/GS | Playoffs GP/GS |
|------------|--------------|----------------|
| 5/0 | 69/0 | 2/0 |

 Had best debut season by a kicker in NFL history, setting League record with 10 FGs of 50+ in a season and 3 of 50+ in a game, matching Vikings record for longest FG with a 56-yarder and setting team record with 53 touchbacks on kickoffs.

- Led NFL with 34 FGs made in 2015.
- · Earned 1st-Team AP All-Pro and Pro Bowl honors as a rookie.

 Has connected on 24 FGs of 50+ yards, the most in Vikings history, setting an NFL record by starting his career 12-of-12 from 50+.

OFF THE FIELD Majored in speech communication...Avid golfer...Sister is currently a golfer at University of Miami... Brother played soccer at Harvard...Started a teen volunteer program with his brother called "Hospice and Home Care"...Enjoys surfing...Joins P Jeff Locke in weekly visits to the Children's Hospital...Was the Vikings hunger relief spokesman in 2013 and joined UnitedHealthcare Volunteers at the annual Food Packing Party at Second Harvest Heartland...Partnered with the Midwest Dairy Council's Fuel Up To Play 60 campaign by helping at the "It Starts with Breakfast" at John Clenn Middle School in Maplewood...Traveled to Sioux Falls, SD during the 2014 and 2015 offseasons to help promote Fuel Up To Play 60.

HONORS 2012 Pro Bowl honoree...Named 2012 1st-Team All-Pro by Associated Press, Pro Football Weekly/PFWA... Named NFC Special Teams Player of the Week vs. Jacksonville (9/9/12), vs. St. Louis (12/16/12), vs. Green Bay (12/30/12) and vs. NY Giants (12/27/15)...NFC Special Teams Player of the Month in December 2012.

PRO Prolific kicker in his opening 4 seasons has made his mark on NFL and team record books...Set NFL single-season record

BLAIR ON A TEAR

Blair Walsh has connected on 5 game-winning kicks in his 4-year Vikings career, 3 of those in OT. Walsh's name is climbing throughout the Vikings record book.

VIKINGS CAREER GAME WINNING FGs IN OT

| TRINGS CAREER GAME WIRKING LOS IN OT | |
|--------------------------------------|--------------|
| PLAYER | OT WINNERS |
| Blair Walsh | |
| Ryan Longwell | 2 |
| Fuad Reveiz | 2 |
| Benny Ricardo | 2 |
| VIKINGS FGs IN A SEASON | |
| PLAYER, SEASON | FGs |
| Blair Walsh, 2012 | |
| Gary Anderson, 1998 | |
| Blair Walsh, 2015 | |
| Fuad Reveiz, 1994 | |
| | |
| VIKINGS CAREER FGs MADE | |
| PLAYER | FGs |
| Fred Cox | |
| Ryan Longwell | 135 |
| Fuad Reveiz | |
| Blair Walsh | |
| | |
| VIKINGS CAREER FG PERCENTAGE | |
| PLAYER | FG% (FG/FGA) |
| Ryan Longwell | |
| Blair Walsh | |
| | |

with 10 FGs of 50+, breaking old record of 8 in a season held by Jason Hanson (2008) and Morten Andersen (1995) ... Tied NFL record with 3 FGs of 50+ in a game at St. Louis (12/16/12)...Tied Vikings career-long with a 56-yd FG at Houston (12/23/12)...Has connected on 24 career 50+ yard FGs, the most in Vikings history, setting an NFL record by starting his career 12-of-12 from 50+...Has 197 career touchbacks, the most in Vikings history ... Led NFL in 2015 with 34 FGs made...Set Vikings single-season touchbacks record with 53 as a rookie in 2012, FGs by a rookie with 35, rookie scoring with 141 points, tied FGs in a season with 35 and is 2nd in team history for season scoring with 141 points...Set NFL record for rookie FG percentage at 92.1 (35/38)...Finished season 2nd in NFL history for rookie scoring with 141 points, trailing Kevin Butler's 144 in 1985...Selected in 6th Round (#175 overall) in 2012...The 6th kicker ever drafted by the Vikings and the 1st since 1978...The 3rd kicker selected in the 2012 NFL Draft.

COLLEGE: GEORGIA

VIKINGS SEASON: 5

ACQUIRED: D6 (#175) '12 NFL SEASON: 5

2016 Made a 19-yard FG and was 4-for-4 on PATs vs. Houston (10/9)...Went 1-for-2 on FGs and 3-for-3 on PATs vs. NY Giants (10/3)...Was 2-for-2 (28,31) at Carolina (9/25)...Connected on his lone FG attempt from 46 yards vs Green Bay (9/18)...Went 4-for-6 on FGs at Tennessee (9/11), including his 24th career 50+ yard FG.

2015 Led NFL with 34 FGs made on the season...Notched 135 points, the 3rd-highest point total in Vikings history, trailing Gary Anderson's team-record 165 in 1998 and his own 141 points as a rookie in 2012...Hit 6-of-8 FGs of 50+ yards on the season... Tied career-high with 5 FGs in a game at Detroit (10/25) and vs. NY Giants (12/27)...Had a pair of games with 2 FGs of 50+ yards, at Detroit (10/25) hitting from 53 and 51 and vs. NY Giants (12/27), making kicks of 52 and 53...Set career-high with 18 points vs. NY Giants (12/27), making 12/27), making 5 FGs and 3 PATs...Made season-long 54 yard FG at Arizona (12/15)...Kicked season-high 5 PATs vs. Chicago (12/20).

2014 Finished 10th in the NFC in scoring with 107 points... Moved into 5th place in team history for points by a kicker with 369, surpassing Rick Danmeier's 364...Made 26-of-35 FG attempts (74.3%)...Booted a season-best 6 touchbacks at New Orleans (9/21) and vs. Atlanta (9/28)...Finished 6th in the NFL in touchback percentage (64.0%), tallying 48 TBs on 75 KOs... Connected on 29-of-29 PATs...Made multiple FGs in 9 games, including a season-high 4 FGs against Atlanta (9/28)...Sent the game to 0T against TB in an eventual Vikings win as time expired with a 38-yard FG...Established the team's all-time record for most touchbacks booting his 134th against Carolina (11/30) surpassing Fred Cox's 133...Attempted the longest FG in Vikings history, a 68-yarder to win the game at Detroit (12/14), the kick fell short.

2013 Tied career-best with 7 touchbacks vs. Philadelphia (12/15)...Missed 1 FG from under 50 yards on the season, a 44-yarder at Wembley Stadium vs. Pittsburgh (9/29)...In consecutive games at Green Bay (11/24) and vs. Chicago (12/1), played a key role in a pair of overtime games...Kicked 3rd career game-winner vs. Chicago (12/1), winning the game with a 34-yarder in the 23-20 win after knotting the game at 20-20 with a 30-yard FG with :20 left in the game...Went season-high 6-of-6 on PATs in 48-30 win over playoff-bound Philadelphia (12/15), setting the franchise record for most offensive points scored in the Metrodome...Hit 4-of-4 FGs, including a 35-yarder in OT to tie game at Green Bay (11/24) that ended in a 26-26 deadlock for the Vikings 1st tie since 1978...Notched seasonbest 14 points in game at Green Bay (11/24)...Connected on 50th career FG at Seattle (11/17), booting a 45-yarder to reach the milestone...Scored 10 points in Vikings win vs. Washington (11/7) on Thursday Night Football...Missed 1st PAT of career at Dallas (11/3)...Set NFL record with 12th consecutive 50+ FG and set Vikings record when he connected on a 54-yarder at Wembley Stadium during International Series game vs. Pittsburgh (9/29)...Tied Vikings record with 11th career 50+ FG in season opener at Detroit (9/8) when he connected on a 52-yard FG and notched 5 touchbacks...Had season-high 3-of-3 FG day at Chicago (9/15).

2012 Posted best rookie kicking debut in NFL history and re-wrote Vikings record book...Earned 1st-Team AP All-Pro and Pro Bowl honors...Tabbed as NFC Special Teams Player of the Week 3 times during season...In 1st career game, kicked 55-yard FG to tie opener vs. Jacksonville (9/9) and send game to OT, then kicking game-winner in OT from 38 yards out...Set Vikings and NFL record with 10 FGs of 50+ vards on the season...Set team record with 53 touchbacks on kickoffs...Set club rookie record with 141 points and ranked 2nd in team singleseason scoring...Tied Vikings record and led NFL in 2012 with 35 FGs made...Tied team record for longest FG with 56-yarder at Houston (12/23)...Tied for 3rd in Vikings history with 5 FGs made at St. Louis (12/16).

COLLEGE Named to Georgia's Team of the Decade...Set NCAA record with at least 1 FG in 45 games...His 412 points is a Georgia and SEC record and is also ranked 2nd in NCAA history...Holds Georgia record with 184 career PATs...Set school record for consecutive PATS made when he made the opening 119 of his career...Against Coastal Carolina in 2011, made a career-long 56-yard FG...Appeared in the 2011 East-West Shrine Game...Semifinalist for the Lou Groza Award in 2010...Named All-SEC 1st Team by conference's coaches in 2010.

PREP Attended Cardinals Gibbons High School in Boca Raton, FL...USA Today All-USA 1st-Team Offense...Named Class AAA 2007 All-State 2nd-Team offense...Appeared in 2008 U.S. Army All-American Bowl...Made 14-of-20 FGs, including 2 from 59 yards and 30-of-31 PATs as a senior.

WALSH'S NEL TOTALS cconing

| SCORING | | | | | | | | | | |
|---------------|--------|-------|-------|-------|-------|-------|-------|-------|-------|-----|
| Year GP | FG | FGA | Pct | Lg | Bik | XP | XPA | Pct | Blk | Pts |
| 2012 (Min)16 | 35 | 38 | 92.1 | 56 | 0 | 36 | 36 | 100.0 | 1 | 141 |
| Playoffs1 | 1 | 1 | 100.0 | 33 | 0 | 1 | 1 | 100.0 | 0 | 4 |
| 2013 (Min)16 | 26 | 30 | 86.7 | 54 | 0 | 43 | 44 | 97.7 | 0 | 121 |
| 2014 (Min)16 | 26 | 35 | 74.3 | 55 | 2 | 29 | 29 | 100.0 | 0 | 107 |
| 2015 (Min)16 | 34 | 39 | 87.2 | 54 | 1 | 32 | 36 | 88.8 | 0 | 135 |
| Playoffs1 | 3 | 4 | 75.0 | 47 | 0 | 0 | 0 | 0.0 | 0 | 9 |
| 2016 (Min) 5 | 9 | 12 | 75.0 | 50 | 0 | 10 | 12 | 83.3 | 0 | 37 |
| Totals69 | 130 | 154 | 84.4 | 56 | 3 | 151 | 158 | 95.6 | 1 | 541 |
| Playoffs2 | 4 | 5 | 80.0 | 47 | 0 | 1 | 1 | 100.0 | 0 | 13 |
| FIELD GOALS | | | | | | | | | | |
| Year 1-19 | Pct | 20-29 | Pct | 30-39 | Pct | 40-49 | Pct | 50+ | Pct | |
| 2012 (Min)0/0 | 0.0 | 10/10 | 100.0 | 8/9 | 88.8 | 7/9 | 77.7 | 10/10 | 100.0 | |
| Playoffs0/0 | 0.0 | 0/0 | 0.0 | 1/1 | 100.0 | 0/0 | 0.0 | 0/0 | 0.0 | |
| 2013 (Min)0/0 | 0.0 | 7/7 | 100.0 | 12/12 | 100.0 | 5/6 | 83.3 | 2/5 | 40.0 | |
| 2014 (Min)2/2 | 100.0 | 4/5 | 80.0 | 8/10 | 80.0 | 7/9 | 77.7 | 5/9 | 55.6 | |
| 2015 (Min)0/0 | 0.0 | 9/9 | 100.0 | 13/15 | 86.6 | 6/7 | 85.7 | 6/8 | 75.0 | |
| Playoffs0/0 | 0.0 | 1/2 | 50.0 | 0/0 | 0.0 | 2/2 | 100.0 | 0/0 | 0.00 | |
| 2016 (Min)1/1 | 100.0 | 1/1 | 100.0 | 3/4 | 75.0 | 3/4 | 75.0 | 1/2 | 50.0 | |
| Totals | 100.00 | 31/32 | 96.9 | 44/50 | 88.0 | 28/35 | 80.0 | 24/34 | 70.6 | |
| Playoffs0/0 | 0.00 | 1/2 | 50.0 | 1/1 | 1.00 | 2/2 | 100.0 | 0/0 | 0.0 | |

SINGLE-GAME CAREER HIGHS

| FG Attempts 6 | at Tennessee, 9/11/16 |
|---------------------|---|
| FG Made5 | at St. Louis, 12/16/12; at Detroit, 10/25/15; vs. NY Giants, 12/27/15 |
| Long FG56 | at Houston, 12/23/12 |
| PAT Attempts 6 | vs. Philadelphia, 12/15/13 |
| PAT Made 6 | vs. Philadelphia, 12/15/13 |
| Kickoff Touchbacks7 | at Washington, 10/14/12; vs. Philadelphia, 12/15/13 |
| Points18 | at St. Louis, 12/16/12; vs. NY Giants, 12/27/15 |
| | |

| SINGLE-SEASON SCORING IN VIKINGS HISTORY | |
|--|--------|
| PLAYER, SEASON (*rookie) | POINTS |
| Gary Anderson, 1998 | 164 |
| Blair Walsh*, 2012 | 141 |
| Blair Walsh, 2015 | 135 |
| Ryan Longwell, 2009 | 132 |
| Fuad Reveiz, 1994 | 132 |
| Chuck Foreman (RB), 1975 | 132 |
| Ryan Longwell, 2008 | 127 |

| VIKINGS ALL-TIME SCORING BY KICH PLAYER | TD 2 | - 5 - 2 - 1! - 2 | 28 13 99 13 15 10 | 5 TOTAL 82 1,365 35 633 33 598 39 542 30 541 |
|---|--|---|--|--|
| SINCLE-GAME SCORING IN VIKINGS I PLAYER, GAME Chuck Foreman, at Buffalo, 12/2 Ahmad Rashad, vs. San Francisc Rich Karlis, vs. LA Rams, 11/5/8 Randy Moss, at Dallas, 11/26/98 Matt Asiata, vs. Washington, 11 Gary Anderson, at Baltimore, 12, Rich Karlis, vs. Atlanta, 12/10/88 | 20/75 20, 9/2/7 9 2/14 /2/14 /13/98 | 9 | 20 (3 T 20 (6 F | D) |
| WALSH'S GAME WINNERS (S) DATE | 38 29 34 36 | 11:00 0 1:43 | 5 OT D:00 3 OT D:00 | 26-23 37-34 23-20 23-20 |
| WALSH'S CAREER GAME-BY-GAME 2012 | FG 4-4 2-2 1-1 2-3 3-3 4-4 0-0 1-1 2-2 4-4 1-2 0-1 0-0 5-5 3-3 3-3 3-3 3-3 3-3 3-3 3-3 8 1-1 FG 1-1 | PTS 14 8 6 8 12 12 3 5 8 14 4 2 3 18 11 13 14 14 14 9 75 6 | 51, 29 52 49, 27 42, 36 20, 27 51 36, 55 48, 23 40, (3 (42) | 2, 55, 38 7, (46) 5, 26 7, 27, 37 5, 3, 23, 33 0B 3, 42, 53, 51 1, 39 4, 42, 53, 51 |
| 9/15 © Chicago | 2-2 2-3 1-1 1-1 1-1 2-2 2-2 4-4 3-4 2-2 2-3 0-0 0-0 26-30 | 12 9 10 4 1 7 5 10 8 14 11 8 12 2 2 121 | 28, 28 43, 30 54, 37 22 (54) 36 23 39, 40 32, 49 36, 47 |) 7, (44) 5 7, 29, 35 0, (57), 34 |
| 2014 MINNESOTA | FG 2-2 0-1 3-3 4-5 1-1 3-3 2-3 2-3 2-2 1-1 1-3 0-3 2-2 2-2 2-2 2-2 2-3 | PTS 10 1 9 15 4 3 10 7 3 7 7 7 6 2 9 7 107 | 26 40 33, 40 38, 40 26, 50 39, 51 39 20, (3 | 5 , 40 ,41, 55 (48) 5 (56) 0 (38) 9), (56) (53), (68) |

| WALSH'S 50-YARDERS (24) | | |
|---------------------------|------------|---------|
| DATE | FG | FINAL |
| 9/9/12vs. Jacksonville | 55 | W 26-23 |
| 9/16/12@ Indianapolis | 51 | L 20-23 |
| 9/23/12vs. San Francisco. | 52 | W 24-13 |
| 10/25/12vs. Tampa Bay | 51 | L 17-36 |
| 11/4/12@ Seattle | 55 | L 20-30 |
| 12/16/12@ St. Louis | 50, 53, 51 | W 36-22 |
| 12/23/12@ Houston | 56 | W 23-6 |
| 12/30/12vs. Green Bay | 54 | W 37-34 |
| 9/8/13@ Detroit | 52 | L 24-34 |
| 9/29/13vs. Pittsburgh | 54 | W 34-27 |
| 9/7/14@ St. Louis | 52 | W 34-6 |
| 9/28/14vs. Atlanta | 55 | W 41-28 |
| 10/19/14@ Buffalo | 55 | L 16-17 |
| 11/16/14@ Chicago | 50 | L 13-21 |
| 11/23/14vs. Green Bay | 51 | L 21-24 |
| 10/25/15@ Detroit | 53, 51 | W 28-19 |
| 12/10/15@ Arizona | 54 | L 20-23 |
| 12/20/15vs. Chicago | 53 | W 38-17 |
| 12/27/15vs. NY Giants | 52, 53 | W 49-17 |
| 9/11/16at Tennessee | | W 25-16 |

| 2015 MINNESOTA | FG 1-2 2-2 1-1 2-3 3-3 5-5 3-3 2-2 3-5 | PTS 3 8 7 8 10 16 11 7 12 | FGs (missed) (44), 37 28, 23 24 (38), 38, 33 24, 45, 45 37, 53, 51, 35, 22 43, 48, 36 34, 40 20, 38, (53), (39), |
|--|---|---|--|
| 1/22 . Green Bay | 0-0 2-3 0-0 2-2 1-1 5-5 2-2 34/39 | 1 8 8 18 8 18 8 135 | (51), 29, 39 44, 54 53 32, 52, 22, 53, 27 39, 32 |
| 1/10/16 Seattle0-0 2016 MINNESOTA PAT | 3-4 | 9 PTS | 22, 43, 47, (27) FGs (missed) |
| 9/11@ Tennessee 1-2 | 4-6 | 13 | (37), (56), 50, 33, 45, 30 |
| 9/18 vs. Green Bay | 1-1 2-2 1-2 1-1 | 5 6 7 | 33, 45, 30 46 28, 31 (46), 44 19 |
| TOTALS10/12 | 9/12 | 37 | |



2016 GP/GS

TRAE WAYNES #26

POSITION: CORNERBACK HEIGHT/WEIGHT: 6-0/190 DOB: 7-25-92 HOMETOWN: KENOSHA, WI

Playoffs GP/GS

COLLEGE: MICHIGAN STATE ACQUIRED: D1 (#11) '15 NFL SEASON: 2 VIKINGS SEASON: 2

5/2 20/3 1/0 • Is the highest-drafted DB in Vikings history and the 5th DB selected in the 1st round

Career GP/GS

 Has been friends since boyhood with Chargers RB Melvin Gordon, a fellow 1st-round pick in 2015, going 4 choices later at #15 overall. The high school friends met on the field in Week 3 of their rookie campaigns when San Diego visited the Vikings and the duo will face each other again in the opening game at U.S. Bank Stadium on 8/28/16, the first-ever NFL game at the new Vikings home and the 3rd game of the 2016 preseason.

OFF THE FIELD Majored in psychology at Michigan State... Brother, Mason, runs track at Eastern Michigan...Son of Ron and Erin Waynes, who both work as guidance counselors... Both parents were track and field student-athletes at Kansas State University...Celebrated 23rd birthday the day the Vikings reported for 2015 Training Camp in Mankato, MN, as a rookie.

PRO Started 1 of the 15 games he played in as a rookie in 2015 for the NFC North champions...Crabbed 1st career INT in Wild Card Playoff vs. Seattle (1/10/16)...Selected with the 11th pick in the 2015 NFL draft, passing Dewayne Washington (#18 in 1994) as the highest drafted DB in Vikings history...Declared for the NFL draft as a redshirt junior...Joined CB Terence Newman, S Harrison Smith and CB Xavier Rhodes as former 1st-round picks in the Vikings 2015 secondary...Became the 3rd DB selected by Vikings in the 1st round from 2012-15 and 5th overall DB drafted by the team in the 1st round.

2016 Played on defense and special teams and posted 1 special teams tackle vs. Houston (10/9)...Had 1 PBU vs. NY Giants (10/3)... Caught his 2nd INT in as many weeks when he picked off Cam Newton and totaled 6 tackles at Carolina (9/25) Snagged his 1st career regular season INT vs. Green Bay (9/18) to help seal the victory...Also had 5 tackles and 2 PBUs against the Packers in Week 2...Started his 2nd career game at Tennessee (9/11)... and led the Vikings with 12 tackles (11 solo)... Added 2 PBUs and 1TFL at Tennessee (9/11)...

2015 Saw time in 15 games during rookie campaign and Wild Card Playoff vs. Seattle (1/10/16)...Led Vikings with 14 special teams tackles...Started 1st career game at Arizona (12/10), a game when 6 rookies started the contest, matching a Vikings team record, joining T Clemmings, WR Diggs, LB Robinson, LB Kendricks and S Harris...Started game at Arizona (12/10) at LCB, taking over for regular starter Terence Newman, who moved to S for the game with the Vikings defensive backs decimated by injuries...Snared 1st career INT in Wild Card Playoff vs. Seattle (1/10/16), picking off Russell Wilson...Notched season-high 4 tackles in a pair of games, vs. San Diego (9/27) and at Arizona (12/10)...Posted a pair of passes defensed vs. San Diego (9/27) and at Arizona (12/10)...Had season-best 4 special teams tackles vs. NY Giants (12/27).

COLLEGE Appeared in 36 games at Michigan State, making 27 starts...Was a major part of a stingy Spartan defense that

ranked in the top 10 in total defense the past two seasons while serving as a full-time starter...Recorded a career 101 tackles, 6 INTs-3 each in 2013 and 2014- and 13 pass break ups...Snagged 1st career INTs vs. Minnesota (11/30/13), collecting 2 in the contest...Won the Big Ten Championship in 2013, defeating Ohio State, and went on to beat Stanford in the 2014 Rose Bowl that same season...Helped team win 2015 Cotton Bowl taking down Baylor...Spartans were 4-0 in bowl games during tenure winning the 2012 Outback Bowl, 2012 Buffalo Wild Wings Bowl, 2014 Rose Bowl and 2015 Cotton Bowl...Earned 2nd-Team All-American and 1st-Team All-Big Ten as a junior in 2014...Was a 2014 Thorpe Award finalist...Recipient of the MSU's Tommy Love Award (unsung hero: defense) in 2013 and the Jim Adams Award (unsung hero: defense) in 2014...Redshirted his 1st year at Michigan State in 2011.

PREP Attended Mary D. Bradford HS in Kenosha, WI... Tearmates with Chargers RB Melvin Cordon in HS...Excelled in baseball and track in addition to football for the Red Devils...1st-Tearn All-state and All-Region as a senior by the Wisconsin Football Coaches Association despite missing 3 games due to injury...Earned 1st-Tearn All-County honors in baseball 2010 as an outfielder, leading his tearn in home runs (3) and finishing 2nd in batting average (452, 28-of-62)...Finished 3rd in the 100 (10.7) at the 2011 Division I state track and field championships.



Friends since childhood, Chargers RB Melvin Gordon and Waynes pose for a picture after playing against each other in Week 3 of the 2015 season.

WAYNES' NFL TOTALS

| | Tackl | es | | | | | | | | Special |
|----------------|-------|-------|-------|-------|--------|-----|-----|-----|-------|---------|
| YearGP/GS | Solo | Asst. | Total | Sacks | INTs | PBU | TFL | QBH | FF/FR | Teams |
| 2015 (Min)15/1 | 14 | 5 | 19 | 0.0 | 0 | 5 | 0 | 0 | 0/0 | 14 |
| Playoffs 1/0 | 1 | 0 | 1 | 0.0 | 1 (24) | 3 | 0 | 0 | 0/0 | 2 |
| 2016 (Min)5/2 | 20 | З | 23 | 0.0 | 2 (4) | 6 | 1 | 0 | 0/0 | 1 |
| Totals20/3 | 34 | 8 | 42 | 0.0 | 2 (4) | 11 | 1 | 0 | 0/0 | 15 |
| Playoffs1/0 | 1 | 0 | 1 | 0.0 | 1 (24) | 3 | 0 | 0 | 0/0 | 2 |

SINGLE-GAME CAREER HIGHS (* playoffs)

| Tackles | 12 at Tennessee, 9/11/16 |
|-----------------------|---------------------------------------|
| Solo Tackles | 11 at Tennessee, 9/11/16 |
| Passes Defensed | 2 4 times, last vs Green Bay, 9/18/16 |
| Interception | 1 3 times, last at Carolina, 9/25/16 |
| Special Teams Tackles | 4 vs. NY Giants, 12/27/15 |

| 2 (4) | 6 | 1 | 0 | 0/0 | 1 |
|------------|-------------|----------|------------|--------|---------|
| 2 (4) | 11 | 1 | 0 | 0/0 | 15 |
| 1 (24) | 3 | 0 | 0 | 0/0 | 2 |
| r | | | | | |
| WAYNES | ' INTERCE | PTION (* | f playoff: | s) | |
| GAME | | | ЭВ | IN1 | 「(Yds) |
| vs. Seatt | le, 1/10/16 | * F | Russell W | /ilson | .1 (24) |
| vs. Green | Bay, 9/18 | /16/ | Aaron Ro | dgers | 1(4) |
| at Carolir | na, 9/25/16 | 50 | am New | ton | 1(0) |
| Total | | | | | 2 (28) |
| | | | | | |



WR Stefon Diggs, QB Sam Bradford and CB Trae Waynes pictured with Michele Tafoya of NBC's Sunday Night Football following the Vikings 17-14 win over the Green Bay Packers in the inaugural game at U.S. Bank Stadium. Diggs set career highs in receptions (9) and receiving yards (182), while Bradford posted a 121.2 passer rating (3rd best of his career) and Waynes secured a game-sealing interception, the first regular season pick of his career.



2016 GP/GS

ΡS

STEPHEN WEATHERIV #91

POSITION: DEFENSIVE END HEIGHT/WEIGHT: 6-5/265 DOB: 3-19-94 HOMETOWN: SNELLVILLE, GA

Playoffs GP/GS

COLLEGE: VANDERBILT ACQUIRED: D7a (#227) '16 NFL SEASON: R VIKINGS SEASON: R

2016 Joined the Vikings practice squad on 9/4/16 after being 0/0 released during final cuts.

0/0 Only 2nd Vanderbilt player drafted by the Vikings.

Career GP/GS

· Middle name, Dian, is a tribute to his grandmother, a Harvard and MIT graduate.

OFF THE FIELD Majored in sociology at Vanderbilt...Active with the One Love Foundation, dedicated to eliminating relationship violence through education and empowerment on college campuses and worked closely with Vanderbilt's Project Safe Center while in school...Traveled through Germany as a teen with the Fulton County Youth Commission...Part of his high school's robotics team...Has a musical side, having learned to play 9 instruments: flute, clarinet, trumpet, trombone, baritone, tuba, tenor sax, steel drums and piano...Aspires to a career in high school coaching following his playing days ... Played in 2014 and 2015 at Vanderbilt under former Vikings assistant defensive backs coach Derek Mason, who took over Vandy head coaching job in 2014.

PRO The 2nd Vanderbilt player ever drafted by the Vikings, joining DT James Manley in 1996 (2nd round, #45)...The lone defensive lineman selected by Vikings in 2016...The 3rd of 3 SEC players drafted by the Vikings, joining WR Laquon Treadwell (1st round) and LB Kentrell Brothers (5th round)...Selected with 1st of 2 picks by Vikings in the 7th round (#227 overall)... Signed as an UDFA following the 2016 NFL Draft...Signed to the Vikings practice squad on 9/4/16.

COLLEGE Started 21 of the 36 career games he played at Vanderbilt...Started all 12 games as a junior in 2015 at OLB... Ended collegiate career with streak of 17 straight starts... Notched season-high 8 tackles against Georgia...Vandy capped 2016 season with a 4-8 mark...Had career-best 4.5 sacks and 12.5 tackles for loss in 2014...Started 9 games at OLB as team moved to 3-4 defensive scheme...Started final 5 games of the season...Set school record with 5 tackles for loss vs. Tennessee...Set career-high at Missouri with 2.0 sacks... Notched career-best with 12 tackles vs. Mississippi State... Started 1st career game vs. Temple...Saw action in 12 of possible 13 games as a redshirt freshman in 2013...Helped squad post 9-4 mark and advance to the Compass Bowl where the Commodores topped Houston 41-24...The bowl win was the 1st for Vandy since the 1982 Hall of Fame Bowl...Had 3 tackles and 1.5 sacks in win over rival Tennessee to cap the regular season... Podchirtod in 2012

PREP As a senior, attended Shiloh High after spending freshman-junior seasons at North Atlanta...Earned All-Area honors as a senior...Competed in Gwinnett County All-Star Game following senior season.

U.S. BANK STADIUM SIGNATURE ITEMS

U.S.Bank Stadium will cut an impressive figure against the downtown Minneapolis skyline and serve as the state-of-theart home of the Minnesota Vikings beginning in summer 2016.

The most unique design feature of U.S. Bank Stadium will have fans thinking they are sitting outdoors, even on a cold Minnesota afternoon. The 248.000-sqaure foot ethylenetetra-fluoro-ethylene (ETFE) roof provides a compromise of an open-air stadium. The transparent material that makes up 60% of the stadium's roof is designed to let light in but is lighter and more economical than glass. The material will allow fans to experience an outdoor view in a climatecontrolled environment.

The design of the roof is built to withstand even the worst winters Minnesota has to offer. The downward slopes that go east and west and north to south allows the stadium's roof to shed snow in a timely fashion. The material combined with the natural heat rise from the inside of the building helps the snow melt and shed off the roof into diverters along the edges of the roof.







IARIUS WRIGHT #17

POSITION: WIDE RECEIVER HEIGHT/WEIGHT: 5-10/191 DOB: 11-25-89 HOMETOWN: WARREN, AR

2016 GP/GS Career GP/GS Playoffs GP/GS 2/0 57/14 2/0

 Had career-bests in starts (7), receptions (42), receiving yards (588), rushing yards (71) and all-purpose yards (659) in 2014.

· Had the 2nd-longest reception of the 2014 NFL season, an 87-yard game-winning TD in OT vs. NY Jets (12/7/14).

· Caught 2 longest passes by a Viking in 2012 as a rookie.

OFF THE FIELD Studied sociology at Arkansas and was named to the Razorbacks Honor Roll in the fall of 2011 based on his performance in the classroom...Sponsors an AAU basketball team in his hometown...Avid outdoorsman, enjoys fishing, hiking and boating...Father is a retired Arkansas state trooper and Army reservist.

PRO Signed contract extension in-season in 2015...Recorded longest game-winning TD in Vikings history against the NY Jets (12/7/14), an 87-yard TD from Teddy Bridgewater in OT ... Started a career-best 7 games during the 2014 campaign...Had 2 longest catches by Vikings during his rookie season in 2012 with 65- and 54-yarders...Helped set Vikings record (since broken) when 5 rookies started game vs. Chicago (12/9/12), Wright joined T Matt Kalil, TE Rhett Ellison, CB Josh Robinson and S Harrison Smith...Selected in 4th round (#134 overall) in 2012... Joined former college and high school teammate Greg Childs in the Vikings 2012 draft class...Was the 1st of 3 Vikings picks in the 4th Round of the 2012 NFL Draft.

2016 Saw his 1st playing time of the season vs. Houston (10/9) and caught 4 passes for 32, including 2 for 1st downs... Inactive vs. NY Giants (10/3)...Saw his 1st action of the season at Carolina (9/25)...Inactive at Tennessee Titans (9/11) and vs. Green Bay (9/18).

2015 Played in all 16 games and Wild Card Playoff with 3 starts during season...Caught a pass in all but 1 game...Hauled in season-long 52-yarder vs. Kansas City (10/18)...Started games at San Francisco (9/14), vs. Kansas City (10/18) and at Detroit (10/25)...Posted career-long rush vs. Detroit (9/20) with a 29-yarder...Had season-best 5 receptions in Thursday Night game at Arizona (12/10)...Topped 50 yards receiving in a game 4 times on the season...Had 3 catches for 57 yards vs. NY Giants (12/27)

2014 Played in all 16 games, starting 7...Posted a career-best 588 receiving yards and 71 rushing yards, amassing 659 allpurpose yards and 2 receiving TDs...Became the 1st Viking to record multiple 100-yard receiving games in a single season since Percy Harvin in 2012...524 of Wright's 588 yards and both TDs came from Bridgewater...Scored the game-winning TD in OT against NY Jets (12/7), when he took a screen pass from Bridgewater 87 yards to paydirt, giving the Vikings the 30-24 win...Finished with 123 yards and 1 TD against NY lets (12/7), paired with Charles Johnson's 103 yards and 1 TD, becoming the 1st Vikings WR duo to both amass 100 vards in the same game since Nate Burleson (134) and Randy Moss (102) at Detroit (12/19/04).

2013 Scored career-high 3 TDs in his 2nd season...Hauled in season-best 95 receiving yards vs. Philadelphia (12/15) in upset win over the playoff-bound Eagles...Lone catch at Cincinnati (12/22) was a 36-yard TD from Matt Cassel...Started season finale game vs. Detroit (12/29), the final game at Mall of America Field...Reeled in a career-best pair of TD catches at Seattle (11/17), a 38-yarder from Christian Ponder and a 21-yarder from Matt Cassel, also started game in place of injured Greg Jennings...Caught 28-yard pass vs. Washington (11/7)...Had season-high 3 catches vs. Cleveland (9/22)...Hauled in 21-yard pass at Chicago (9/15), his 1st catch of the season... Saw action in season opener at Detroit (9/8).

ACOUIRED: D4a (#118) '12

COLLEGE: ARKANSAS

NEL SEASON: 5

VIKINGS SEASON: 5

2012 Hauled in 2 TDs on the season to lead Vikings rookies... Played in final 7 regular season games and the Wild Card playoff at Green Bay with 1 start in regular season vs. Chicago (12/9)...Reeled in the 2 longest passes on the Vikings season with 65-yarder vs. Green Bay (12/30) and 54-yarder vs. Detroit (11/11)...His 1st NFL reception in his 1st game, a 54-yard strike from Christian Ponder vs. Detroit (11/11)...Had career-high 7 catches in his 2nd career game at Chicago (11/25)...Scored 1st career TD on 3-yarder from Ponder vs. Detroit (11/11)...Hauled in 8-yard score vs. Green Bay (12/30) in season finale.

COLLEGE Appeared in 50 games during his Arkansas career, making 44 starts...Missed only 1 game during his career, in 2011 vs. Troy...Left Arkansas ranked 1st in program history in receptions (168) and receiving yards (2,934)...Ranks 5th alltime in SEC history in receiving yards...His 24 career receiving TDs rank 2nd in school history and tied for 15th in SEC history... Wright had 9 100+ yard games, which is tied for 2nd in program history...Set single-season records for Arkansas in 2011 with 66 receptions, 1,117 yards and 12 TDs despite missing 1 game...SEC Co-Offensive Player of the Week after torching Texas A&M in 2011 with 13 receptions for 281 yards and 2 TDs, the 281 yards was 2nd in SEC history and an Arkansas single-game record.

PREP Named to the 2007 All-State team at Warren High School in Warren, AR and the 2007 All-Arkansas team by the Arkansas Democrat-Gazette...Earned a spot on the AP Super Team...Racked up 58 receptions for 1,350 yards and 15 TDs as a senior...Had 3 returns (1 KR, 2 PR) for TDs during the '07 season...All-State choice during his junior season when he finished with 51 receptions, 1,086 yards and 15 TDs to go with 5 return TDs (3 KR, 2 PR).

IARIUS GOES AGAIN

Jarius Wright has shown the uncanny ability to get get deep in his 4 seasons with the Vikings and has made his mark on the team record book in doing so. Wright has the 3rd-longest TD catch in team history, longest OT game-winner by a Viking and the 2nd-longest in NFL history.

LONGEST TO PASSES IN VIKINGS HISTORY PI A

| YER | | | |
|-----|--|--|--|

Bernard Berrian from Gus Frerotte, vs. Chicago, 10/30/08......99t Charley Ferguson from Fran Tarkenton, at Chicago, 11/11/62 89t Jarius Wright from Teddy Bridgewater, vs. NYJets, 12/7/14.... ...87t

PI AY

| LONGEST GAME-WINNING PASSES IN VIKINGS HISTORY | |
|---|------|
| PLAYERS, GAME (*-Overtime Game Winner) | PLAY |
| Jarius Wright from Teddy Bridgewater, vs. NYJets, 12/7/14 | 87t* |
| Sammy White from Tommy Kramer, vs. San Francisco, 12/4/77 | 69t |
| John Gilliam from Fran Tarkenton, at LA Rams, 11/19/72 | 66t |
| Cris Carter from Warren Moon, vs. Chicago, 12/1/94 | 65t* |
| I ONCEST OT CAME-WINNING PASSES IN NEL HISTORY | |

PLAYERS, GAME PI AY Mike Quick from Ron Jaworski, Phil. vs. Atl., 11/10/8599t Jarius Wright from Teddy Bridgewater, vs. NYJets, 12/7/14.... 87t

WRIGHT'S NFL TOTALS

| WRIGHT SHIE TOTALS | | | | | |
|--------------------|-----|-------|------|-----|--|
| | | RECE | VING | | |
| Year GP/GS | No. | Yds. | Avg. | Lg | |
| 2012 (Min)7/1 | 22 | 310 | 14.1 | 65 | |
| Playoffs 1/0 | 2 | 13 | 6.5 | 8 | |
| 2013 (Min)16/3 | 26 | 434 | 16.7 | 38t | |
| 2014 (Min)16/7 | 42 | 588 | 14.0 | 87t | |
| 2015 (Min)16/3 | 34 | 442 | 13.0 | 52 | |
| Playoffs 1/0 | 1 | 9 | 9.0 | 9 | |
| 2016 (Min)2/0 | 4 | 32 | 8.0 | 11 | |
| Total57/14 | 128 | 1,806 | 14.1 | 87t | |
| Playoffs2/0 | 3 | 22 | 7.3 | 9 | |

SINGLE-GAME CAREER HIGHS

| Receptions | 8 vs. Atlanta, 9/28/14 |
|------------------|--------------------------------|
| Receiving Yards | 132 vs. Atlanta, 9/28/14 |
| Long Reception | 87t vs. New York Jets, 12/7/14 |
| Receiving TD | 2 at Seattle, 11/7/13 |
| Rushing Attempts | |
| Rushing Yards | 29 vs. Detroit, 9/20/15 |
| Long Rush | 27 vs. Miami, 12/21/14 |

| | | RUSHING | | | | | | | |
|----|-----|---------|------|----|----|--|--|--|--|
| TD | No. | Yds. | Avg. | Lg | TD | | | | |
| 2 | 2 | 11 | 5.5 | 8 | 0 | | | | |
| 0 | 0 | 0 | 0.0 | 0 | 0 | | | | |
| 3 | 0 | 0 | 0.0 | 0 | 0 | | | | |
| 2 | 5 | 71 | 14.2 | 27 | 0 | | | | |
| 0 | 1 | 29 | 29.0 | 29 | 0 | | | | |
| 0 | 0 | 0 | 0.0 | 0 | 0 | | | | |
| 0 | 0 | 0 | 0.0 | 0 | 0 | | | | |
| 7 | 8 | 111 | 13.9 | 29 | 0 | | | | |
| 0 | 0 | 0 | 0.0 | 0 | 0 | | | | |

| WRIGHT'S 100-YARD GAMES | |
|--|------------|
| Game | Yds/Rec/TD |
| 9/28/14 vs. Atlanta | 132/8/0 |
| 9/28/14 vs. Atlanta 12/7/14 vs. NY Jets | 123/4/1 |

| WRIGHT'S TOUCHDOWNS (* denotes game-winning touchdown) |
|---|
| GamePlay |
| vs. Detroit, 11/11/12 |
| vs. Green Bay, 12/30/128 pass from Ponder |
| @ Seattle, 11/17/1338 pass from Ponder, 21 pass from Cassel |
| @ Cincinnati, 12/22/13 |
| vs. New York Jets, 12/7/14 |
| @ Miami, 12/21/14 8 pass from Bridgewater |
| Total |

| WRIGHT'S 50+YARD RECEPTIONS | |
|-----------------------------|------------|
| Game | Play |
| 9/28/14 vs. Atlanta | 52 yards |
| 10/18/15 vs. Kansas City | 52 yards |
| 11/11/12 vs. Detroit | 54 yards |
| 12/30/12 vs. Green Bay | 65 yards |
| 12/7/14 vs. NY Jets | 87-yard TD |
| Total | 5 |

WRIGHT'S GAME-BY-GAME (* start)

| | R | ECEIVING | | | | | RUSHING | | |
|----------------------|-------|----------|------|----|------|-------|---------|------|----|
| 2012No | Yards | Avg. | Long | TD | Att | Yards | Avg. | Long | TD |
| 11/11 Detroit | 65 | 21.7 | 54 | 1 | 1 | 3 | 3.0 | 3 | 0 |
| 11/25 @ Chicago7 | 49 | 7.0 | 12 | 0 | 0 | 0 | 0.0 | 0 | 0 |
| 12/2 @ Green Bay 1 | 13 | 13.0 | 13 | 0 | 0 | 0 | 0.0 | 0 | 0 |
| 12/9 Chicago*2 | 29 | 14.5 | 16 | 0 | 0 | 0 | 0.0 | 0 | 0 |
| 12/16 @ St. Louis 1 | 11 | 11.0 | 11 | 0 | 0 | 0 | 0.0 | 0 | 0 |
| 12/23 @ Houston5 | 53 | 10.6 | 21 | 0 | 1 | 8 | 8.0 | 8 | 0 |
| 12/30 Green Bay | 90 | 30.0 | 65 | 1 | 0 | 0 | 0.0 | 0 | 0 |
| Totals GP/GS: 7/1 | 310 | 14.1 | 65 | 2 | 2 | 11 | 5.5 | 8 | 0 |
| PLAYOFFS | | | | | | | | | |
| 1/5/13@ Green Bay2 | 13 | 6.5 | 8 | 0 | 0 | 0 | 0.0 | 0 | 0 |
| | | | | | | | | | |
| 2013 MINNESOTA No | Yards | Avg. | Long | TD | Att. | Yards | Avg. | Long | TD |
| 9/8 @ Detroit 0 | 0 | 0.0 | 0 | 0 | 0 | 0 | 0.0 | 0 | 0 |
| 9/15 @ Chicago*1 | 21 | 21.0 | 21 | 0 | 0 | 0 | 0.0 | 0 | 0 |
| 9/22 Cleveland | 35 | 11.7 | 20 | 0 | 0 | 0 | 0.0 | 0 | 0 |
| 9/29 Pittsburgh1 | 6 | 6.0 | 6 | 0 | 0 | 0 | 0.0 | 0 | 0 |
| 10/13 Carolina2 | 10 | 5.0 | 8 | 0 | 0 | 0 | 0.0 | 0 | 0 |
| 10/21 @ NY Giants1 | 13 | 13.0 | 13 | 0 | 0 | 0 | 0.0 | 0 | 0 |
| 10/27 Green Bay 0 | 0 | 0.0 | 0 | 0 | 0 | 0 | 0.0 | 0 | 0 |
| 11/3 @ Dallas3 | 31 | 10.3 | 13 | 0 | 0 | 0 | 0.0 | 0 | 0 |
| 11/7 Washington2 | 34 | 17.0 | 28 | 0 | 0 | 0 | 0.0 | 0 | 0 |
| 11/17@ Seattle*3 | 69 | 23.0 | 38t | 2 | 0 | 0 | 0.0 | 0 | 0 |
| 11/24 @ Green Bay 0 | 0 | 0.0 | 0 | 0 | 0 | 0 | 0.0 | 0 | 0 |
| 12/1 Chicago | 53 | 17.7 | 24 | 0 | 0 | 0 | 0.0 | 0 | 0 |
| 12/8 @ Baltimore 0 | 0 | 0.0 | 0 | 0 | 0 | 0 | 0.0 | 0 | 0 |
| 12/15 Philadelphia 4 | 95 | 23.8 | 42 | 0 | 0 | 0 | 0.0 | 0 | 0 |
| 12/22 @ Cincinnati1 | 36 | 36.0 | 36t | 1 | 0 | 0 | 0.0 | 0 | 0 |
| 12/29 Detroit*2 | 31 | 15.5 | 19 | 0 | 0 | 0 | 0.0 | 0 | 0 |
| Totals GP/GS: 16/3 | 434 | 16.7 | 38t | 3 | 0 | 0 | 0.0 | 0 | 0 |

| 2011 MINUFCOTA | | | | | | | | | |
|-------------------------|-------|------|------|----|------|-------|------|------|----|
| 2014No | Yards | Avg. | Long | TD | Att. | Yards | Avg. | Long | TD |
| 9/7 | 25 | 12.5 | 15 | 0 | 0 | 0 | 0.0 | 0 | 0 |
| 9/141 | 12 | 12.0 | 12 | 0 | 1 | -5 | -5.0 | -5 | 0 |
| 9/21 @ New Orleans*0 | 0 | 0.0 | 0 | 0 | 0 | 0 | 0.0 | 0 | 0 |
| 9/288 | 132 | 16.5 | 52 | 0 | 0 | 0 | 0.0 | 0 | 0 |
| 10/2 @ Green Bay 3 | 27 | 9.0 | 18 | 0 | 0 | 0 | 0.0 | 0 | 0 |
| 10/12 Detroit4 | 17 | 4.3 | 6 | 0 | 1 | 21 | 21.0 | 21 | 0 |
| 10/19 @ Buffalo*4 | 60 | 15.0 | 28 | 0 | 0 | 0 | 0.0 | 0 | 0 |
| 10/26 @ Tampa Bay2 | 13 | 6.5 | 17 | 0 | 0 | 0 | 0.0 | 0 | 0 |
| 11/2 Washington2 | 29 | 14.5 | 21 | 0 | 0 | 0 | 0.0 | 0 | 0 |
| 11/16 @ Chicago0 | 0 | 0.0 | 0 | 0 | 0 | 0 | 0.0 | 0 | 0 |
| 11/23 Green Bay0 | 0 | 0.0 | 0 | 0 | 0 | 0 | 0.0 | 0 | 0 |
| 11/30 Carolina2 | 40 | 20.0 | 35 | 0 | 1 | 5 | 5.0 | 5 | 0 |
| 12/7 New York Jets4 | 123 | 30.8 | 87t | 1 | 1 | 23 | 23.0 | 23 | 0 |
| 12/14 @ Detroit4 | 49 | 12.3 | 16 | 0 | 0 | 0 | 0.0 | 0 | 0 |
| 12/21 @ Miami3 | 38 | 12.7 | 20 | 1 | 1 | 27 | 27.0 | 0 | 0 |
| 12/28 Chicago3 | 23 | 7.7 | 11 | 0 | 0 | 0 | 0.0 | 0 | 0 |
| Totals GP/GS: 16/7 | 2 588 | 14.0 | 87t | 2 | 5 | 71 | 8.0 | 27 | 0 |
| | | | | | | | | | |
| 2015 MINNESOTA No. | Yards | Avg. | Long | TD | Att. | Yards | Avg. | Long | TD |
| 9/14 @ San Francisco* 1 | 27 | 27.0 | 27 | 0 | 0 | 0 | 0.0 | 0 | 0 |
| 9/20 Detroit 1 | 17 | 17.0 | 17 | 0 | 1 | 29 | 29.0 | 29 | 0 |
| 9/27 San Diego3 | 28 | 9.3 | 17 | 0 | 0 | 0 | 0.0 | 0 | 0 |
| 10/4 at Denver 0 | 0 | 0.0 | 0 | 0 | 0 | 0 | 0.0 | 0 | 0 |
| 10/18 Kansas City*2 | 69 | 34.5 | 52 | 0 | 0 | 0 | 0.0 | 0 | 0 |
| 10/25 @ Detroit*3 | 31 | 10.3 | 16 | 0 | 0 | 0 | 0.0 | 0 | 0 |
| 11/1 @ Chicago 1 | 8 | 8.0 | 8 | 0 | 0 | 0 | 0.0 | 0 | 0 |
| 11/8 St. Louis1 | 12 | 12.0 | 12 | 0 | 0 | 0 | 0.0 | 0 | 0 |
| 11/15 @ Oakland 1 | 2 | 2.0 | 2 | 0 | 0 | 0 | 0.0 | 0 | 0 |
| 11/22 Green Bay 4 | 50 | 12.5 | 18 | 0 | 0 | 0 | 0.0 | 0 | 0 |
| 11/29 @ Atlanta2 | 13 | 6.5 | 8 | 0 | 0 | 0.0 | 0 | 0 | |
| 12/62 | 24 | 12.0 | 17 | 0 | 0 | 0 | 0.0 | 0 | 0 |
| 12/10 @ Arizona5 | 51 | 10.2 | 22 | 0 | 0 | 0 | 0.0 | 0 | 0 |
| 12/20 Chicago*3 | 32 | 10.7 | 15 | 0 | 0 | 0 | 0.0 | 0 | 0 |
| 12/27 NY Giants*3 | 57 | 19.0 | 2 | 0 | 0 | 0 | 0.0 | 0 | 0 |
| 1/3/16 @ Green Bay3 | 21 | 10.5 | 11 | 0 | 0 | 0 | 0.0 | 0 | 0 |
| Totals GP/GS: 16/3 | 442 | 13.0 | 52 | 0 | 1 | 29 | 29.0 | 29 | 0 |
| PLAYOFFS | | | | | 2 | | | | ~ |
| 1/10/16 Seattle1 | 9 | 9.0 | 9 | 0 | 0 | 0 | 0.0 | 0 | 0 |
| 2016Ninnesota | Yards | A | Long | TD | Att. | Yards | Avg. | Long | TD |
| 9/11@ Tennessee | | Avg. | LUNG | 10 | ALL. | Tarus | Avg. | LUNG | 10 |
| 9/18 vs. Green Bay | | | | | | | | | |
| 9/25 @ Carolina 0 | 0 | 0.0 | 0 | 0 | 0 | 0 | 0.0 | 0 | 0 |
| 10/3 vs. NY Giants | | 0.0 | 0 | 0 | 0 | 0 | 0.0 | 0 | U |
| 10/9 vs. Houston | 32 | 8.0 | 11 | 0 | 0 | 0 | 0.0 | 0 | 0 |
| 10/23 @ Philadelphia | 52 | 0.0 | | 0 | 0 | 0 | 0.0 | 0 | 0 |
| 10/31 @ Chicago | | | | | | | | | |
| 11/6 vs. Detroit | | | | | | | | | |
| 11/13 @ Washington | | | | | | | | | |
| 11/20 vs. Arizona | | | | | | | | | |
| 11/24 @ Detroit | | | | | | | | | |
| 12/1 vs. Dallas | | | | | | | | | |
| 12/11@ Jacksonville | | | | | | | | | |
| 12/18 vs. Indianapolis | | | | | | | | | |
| 12/24 @ Green Bay | | | | | | | | | |
| 1/1/17 vs. Chicago | | | | | | | | | |
| Totals GP/GS: 2/04 | 32 | 8.0 | 11 | 0 | 0 | 0 | 0.0 | 0 | 0 |
| | | | | | | | | | |



u.s. bank stadium INAUGURAL SEASON

LAST WEEK'S PLAY-BY-PLAY

National Football League Game Summary

NFL Copyright © 2016 by The National Football League. All rights reserved. This summary and play-by-play is for the express purpose of assisting media in their coverage of the game; any other use of this material is prohibited without the written permission of the National Football League. Updated: 10/10/2016

| C | | | | | at U.S. Bank Stadiu | | | | | | | | |
|---------------------------|--------------------------------------|---|-------------------------------------|------------------------|--|---|-------------------------|---|-----------------------------------|---|-------------------------|---|----------------------|
| Game wea | ther: Inde | | | | Game Day | Weather — | | | | | | | |
| Played Indo | oor on Tu | rf: Field Tu | urf | | | | | | | | | | |
| | | | | | Offic | cials ——— | | | | | | | |
| Line | Judge: 1 | Friplette, Je Fhomas, Sa | arah (53) | | Umpire: Smith Side Judge: Priole | au, Dyrol (109 | | H | | sman: Berg udge: Edwa | | | |
| Back | Judge: F | Freeman, S | Steve (133) | | Replay Official: Hynes | s, AI () | | | | | | | |
| | | | | | Line | eups ——— | | | | | | | |
| | | | Houston Texans | | | | | | nnesota | Vikings | | | |
| | Offe | | | | Defense | 1 | | Offense | | | | Defense | |
| | 10 D.Hoj | | | | J.Clowney | | | J.Wright | | | | B.Robison | |
| | 76 D.Bro | | | | V.Wilfork | LT | | T.Clemmings | | | | S.Stephen | |
| | 71 X.Su'a | | | | C.Covington | LG | | A.Boone | | | | L.Joseph | |
| | 65 G.Ma | | | | W.Mercilus | C | | J.Berger | | | | E.Griffen | |
| | 79 J.Alle | | | | B.Cushing | RG | | B.Fusco | | | | E.Kendricks | |
| | 72 D.Nev | | | | B.McKinney | RT | | J.Sirles | | | | C.Greenway | |
| | 87 C.Fie | | | | K.Johnson | | | K.Rudolph | | | | A.Barr | |
| | 15 W.Fu | | | | J.Joseph | | | A.Thielen | | | | T.Newman | |
| - | 17 B.Osv | | | | Q.Demps | QB | | S.Bradford | | | | X.Rhodes | |
| | 84 R.Grif | | | | A.Hal | WR | | C.Patterson | | | | A.Sendejo | |
| RB | 26 L.Mille | er | СВ | 21 | A.Bouye | RB | 21 | J.McKinnon | | FS | 22 | H.Smith | |
| | | | – Substitutions — | | | | | | Substit | utions — | | | |
| RB 45 J.Pro LB 53 M.Bu | osch, LS 4 Illough, O 93 J.Hea | l6 J.Weeks JLB 57 B.So ath, DE 94 | , LB 50 A.Dent, LB | 51 J. n, G Reade | .Dillon, S 43 C.Moore, Simon, LB 52 B.Peters, 68 T.Bergstrom, T 74 er | M.Sherels, S 51 E.Robins 83 M.Pruitt, | 5 41 / on, L DT 9 | 24 C.Munnerly A.Harris, RB 44 B 57 A.Cole, LE 92 Tom.Johnson | M.Asiata 3 59 E.La 1, DE 94 | a, LS 47 K.M mur, C 62 M J.Trattou, E | 1cDer N.Eas DE 99 | rmott, FB 48 Z ston, G 67 Z.Ko D.Hunter | Line, Ll erin, TE |
| QB 3 T.Sav | vage | | - | | | | | 4 W.Beavers | | | | | |
| | | | – Not Active — | | | | | | Not A | ctive — | | | |
| | | | nphery, CB 25 K.Jac DT 92 B.Dunn | ksor | , RB 41 J.Grimes, T 78 | | | RB 33 R.Hillmar .Ellison, TE 89 | | | T 71 | A.Smith, DT | 73 |
| | | | | | Field Goals (ma | de () & miss | ed). | | | | | | |
| N.Novak | | | 51WR (3 | 38) (3 | 30) | B.Walsh | | | | (19) | | | |
| | | | | | | 1 | | 2 | 3 | 4 | | ОТ | Total |
| VISITOR: | | Houston Te | | | | 0 | | 6 | 0 | 7 | | 0 | 13 |
| HOME: | ſ | Minnesota | Vikings | | Gaaala | 14 | | 10 | 0 | 7 | | 0 | 31 |
| eam | Qtr | Timo | Play Description | n (F) | ctra Point) (Drive Info | g Plays —— | | | | | | Visitor | Home |
| 'ikings | Q U 1 | | | - | from S.Bradford (B.Walsh | | 8.37) | | | | | VISICOI 0 | |
| ikings | 1 | | , , | | Walsh kick) (8-55, 3:52) | $(0^{-}0^{-})$ |) | | | | | 0 | 14 |
| ikings | 2 | | B.Walsh 19 yd. Fi | | | | | | | | | 0 | 17 |
| | 2 | | | | return (B.Walsh kick) | | | | | | | 0 | |
| ikings | | | N.Novak 38 yd. Fi | | | | | | | | | 0 3 | 24 24 |
| exans | 2 | | | | | | | | | | | 3 6 | 24 24 |
| exans (ikings | 2 | | N.Novak 30 yd. Fi | | | h kick) (0 CF | 1.17 |) | | | | | 24 |
| ikings | 4 | | | | from S.Bradford (B.Wals rom B.Osweiler (N.Novak | | | | | | | 6 13 | 31 |
| exans | 4 | | олюркніз туч. р | ass I | | (12^{-7}) | т.25 | ') | | | | | 31 2011 2:01 |
| aid Attenda | ance: 00,0 | 000 | | | | | | | | | | 110 | ne: 3:0 |

Final Individual Statistics

| | Но | uston | Теха | ns | | | | | | | Min | neso | ta Vik | ings | | | |
|------------------------|--------|-------|------|-------|------|------|--------|--------|-------|--------|-----|------|--------|-------|------|-------------|-------|
| RUSHING | | | ATT | YDS | AVG | LG | TD | RUSH | ING | | | | ATT | YDS | AVG | LG | TD |
| A.Blue | | | 6 | 39 | 6.5 | 13 | 0 | M.Asia | ita | | | | 14 | 55 | 3.9 | 8 | 1 |
| L.Miller | | | 8 | 20 | 2.5 | 4 | 0 | J.McKi | nnon | | | | 20 | 36 | 1.8 | 8 | 0 |
| | | | | | | | | C.Patt | erson | | | | 1 | 7 | 7.0 | 7 | 0 |
| | | | | | | | | S.Brac | lford | | | | 2 | -2 | -1.0 | -1 | 0 |
| Total | | | 14 | 59 | 4.2 | 13 | 0 | Total | | | | | 37 | 96 | 2.6 | 8 | 1 |
| PASSING | ATT | СМР | YDS | SK/YD | TD L | G IN | RT | PASS | ING | | ATT | СМР | YDS | SK/YD | TD L | G IN | RT |
| B.Osweiler | 42 | 19 | 184 | 4/29 | 1 2 | 51 | 56.1 | S.Brac | lford | | 30 | 22 | 271 | 2/16 | 2 3 | 36 0 | 123.1 |
| Total | 42 | 19 | 184 | 4/29 | 1 2 | 51 | 56.1 | Total | | | 30 | 22 | 271 | 2/16 | 2 3 | 36 0 | 123.1 |
| PASS RECEIVING | | TAR | REC | YDS | AVG | LG | TD | PASS | RECE | IVING | | TAR | REC | YDS | AVG | LG | TD |
| D.Hopkins | | 9 | 5 | 56 | 11.2 | 25 | 1 | A.Thie | len | | | 8 | 7 | 127 | 18.1 | 36 | 1 |
| J.Strong | | 9 | 5 | 39 | 7.8 | 16 | 0 | C.Patt | erson | | | 6 | 4 | 39 | 9.8 | 15 | 1 |
| C.Fiedorowicz | | 8 | 4 | 61 | 15.3 | 22 | 0 | J.Wrig | ht | | | 4 | 4 | 32 | 8.0 | 11 | 0 |
| R.Griffin | | 6 | 2 | 8 | 4.0 | 5 | 0 | M.Asia | ita | | | 3 | 3 | 46 | 15.3 | 23 | 0 |
| B.Miller | | 1 | 1 | 12 | 12.0 | 12 | 0 | K.Rud | olph | | | 4 | 2 | 15 | 7.5 | 14 | 0 |
| W.Fuller | | 6 | 1 | 4 | 4.0 | 4 | 0 | J.McKi | nnon | | | 3 | 1 | 10 | 10.0 | 10 | 0 |
| L.Miller | | 3 | 1 | 4 | 4.0 | 4 | 0 | C.Johr | nson | | | 1 | 1 | 2 | 2.0 | 2 | 0 |
| | | | | | | | | Z.Line | | | | 1 | 0 | 0 | 0.0 | 0 | 0 |
| Total | | 42 | 19 | 184 | 9.7 | 25 | 1 | Total | | | | 30 | 22 | 271 | 12.3 | 36 | 2 |
| INTERCEPTIONS | | | NO | YDS | AVG | LG | TD | INTE | RCEPT | TIONS | | | NO | YDS | AVG | LG | TD |
| | | | | | | | | A.Sen | lejo | | | | 1 | 2 | 2.0 | 2 | 0 |
| Total | | | 0 | 0 | 0 | 0 | 0 | Total | | | | | 1 | 2 | 2.0 | 2 | 0 |
| PUNTING | NO | YDS | AVG | NET | ТВ | IN20 | LG | PUNT | ING | | NO | YDS | AVG | NET | ТВ | IN20 | LG |
| S.Lechler | 5 | 257 | 51.4 | 31.4 | 0 | 2 | 57 | J.Lock | e | | 5 | 231 | 46.2 | 36.8 | 0 | 1 | 55 |
| Total | 5 | 257 | 51.4 | 31.4 | 0 | 2 | 57 | Total | | | 5 | 231 | 46.2 | 36.8 | 0 | 1 | 55 |
| PUNT RETURNS | | NO | YDS | AVG | FC | LG | TD | PUNT | RETL | JRNS | | NO | YDS | AVG | FC | LG | TD |
| T.Ervin | | 2 | 33 | 16.5 | 1 | 18 | 0 | M.She | rels | | | 4 | 100 | 25.0 | 1 | 79 | 1 |
| W.Fuller | | 1 | 14 | 14.0 | 0 | 14 | 0 | | | | | | | | | | |
| [DOWNED] | | 1 | 0 | 0.0 | 0 | 0 | 0 | | | | | | | | | | |
| Total | | 3 | 47 | 15.7 | 1 | 18 | 0 | Total | | | | 4 | 100 | 25.0 | 1 | 79 | 1 |
| KICKOFF RETURNS | | NO | YDS | AVG | FC | LG | TD | KICK | OFF R | ETURNS | | NO | YDS | AVG | FC | LG | TD |
| T.Ervin | | 2 | 53 | 26.5 | 0 | 33 | 0 | C.Patt | erson | | | 1 | 17 | 17.0 | 0 | 17 | 0 |
| B.Miller | | 1 | 15 | 15.0 | 0 | 15 | 0 | M.She | rels | | | 1 | 17 | 17.0 | 0 | 17 | 0 |
| [TOUCHBACK] | | 3 | 0 | 0.0 | 0 | 0 | 0 | C.Johr | ison | | | 1 | 16 | 16.0 | 0 | 16 | 0 |
| Total | | 3 | 68 | 22.7 | 0 | 33 | 0 | Total | | | | 3 | 50 | 16.7 | 0 | 17 | 0 |
| Houston Tex | ans | | | | 1007 | | | VDC | TD | FORCER | 000 | DEC | VDC | TD | | PDC | |
| FUMBLES | | | | FUM | | | NN-REC | | TD | FORCED | OPP | -REC | YDS | TD | OUT- | | |
| B.Osweiler | | | | 1 | | | 0 | | 0 | 0 | | 0 | 0 | 0 | | 0 | |
| L.Miller | | | | 0 | | | 1 | | 0 | 0 | | 0 | 0 | 0 | | 0 | |
| Total | | | | 1 | 0 | | 1 | 0 | 0 | 0 | | 0 | 0 | 0 | | 0 | |
| Minnesota V FUMBLES | ikings | | | FUM | LOST | 0 | WN-REC | YDS | TD | FORCED | OPP | -REC | YDS | TD | OUT- | BDS | |
| B.Robison | | | | 0 | | | 0 | | 0 | 1 | 5.1 | 0 | 0 | 0 | | 0 | |
| | | | | | | | | | | | | | | | | | |
| Total | | | | 0 | 0 | | 0 | 0 | 0 | 1 | | 0 | 0 | 0 | | 0 | |

Final Team Statistics

| | Visitor Texans | Home Vikings |
|---|-------------------|-----------------|
| TOTAL FIRST DOWNS | 16 | 22 |
| By Rushing | 4 | 8 |
| By Passing | 8 | 13 |
| By Penalty | 4 | 1 |
| THIRD DOWN EFFICIENCY | 1-13-8% | 7-14-50% |
| FOURTH DOWN EFFICIENCY | 0-1-0% | 0-0-0% |
| TOTAL NET YARDS | 214 | 351 |
| Total Offensive Plays (inc. times thrown passing) | 60 | 69 |
| Average gain per offensive play | 3.6 | 5.1 |
| NET YARDS RUSHING | 59 | 96 |
| Total Rushing Plays | 14 | 37 |
| Average gain per rushing play | 4.2 | 2.6 |
| Tackles for a loss-number and yards | 0-0 | 6-14 |
| NET YARDS PASSING | 155 | 255 |
| Times thrown - yards lost attempting to pass | 4-29 | 2-16 |
| Gross yards passing | 184 | 271 |
| PASS ATTEMPTS-COMPLETIONS-HAD INTERCEPTED | 42-19-1 | 30-22-0 |
| Avg gain per pass play (inc.# thrown passing) | 3.4 | 8.0 |
| KICKOFFS Number-In End Zone-Touchbacks | 4-1-0 | 6-4-3 |
| PUNTS Number and Average | 5-51.4 | 5-46.2 |
| Had Blocked | 0 | C |
| FGs - PATs Had Blocked | 0-0 | 0-0 |
| Net Punting Average | 31.4 | 36.8 |
| TOTAL RETURN YARDAGE (Not Including Kickoffs) | 47 | 102 |
| No. and Yards Punt Returns | 3-47 | 4-100 |
| No. and Yards Kickoff Returns | 3-68 | 3-50 |
| No. and Yards Interception Returns | 0-0 | 1-2 |
| PENALTIES Number and Yards | 4-15 | 9-97 |
| FUMBLES Number and Lost | 1-0 | 0-0 |
| TOUCHDOWNS | 1 | 4 |
| Rushing | 0 | 1 |
| Passing | 1 | 2 |
| Punt Returns | 0 | 1 |
| EXTRA POINTS Made-Attempts | 1-1 | 4-4 |
| Kicking Made-Attempts | 1-1 | 4-4 |
| FIELD GOALS Made-Attempts | 2-3 | 1-1 |
| RED ZONE EFFICIENCY | 1-2-50% | 2-3-67% |
| GOAL TO GO EFFICIENCY | 1-1-100% | 2-3-67% |
| SAFETIES | 0 | C |
| FINAL SCORE | 13 | 31 |
| TIME OF POSSESSION | 22:32 | 37:28 |

Ball Possession And Drive Chart

| Но | ouston T | exans | | | | | | | | | | |
|----|--------------|--------------|------|----------------------|----------------|-----------|-------------|------------|------------|-------------|--------------|-----------------|
| # | Time Recd | Time Lost | | How Ball Obtained | Drive Began | # Play | Yds Gain | Yds Pen | Net Yds | 1st Down | Last Scrm | How Given Up |
| 1 | 11:23 | 10:20 | 1:03 | Kickoff | HST 17 | 3 | 3 | 0 | 3 | 0 | HST 20 | Punt |
| 2 | 6:28 | 5:01 | 1:27 | Kickoff | HST 25 | 3 | 5 | 0 | 5 | 0 | HST 30 | Punt |
| 3 | 2:42 | 1:17 | | Punt | MIN 38 | 4 | 5 | 0 | 5 | 0 | MIN 33 | Missed FG |
| 4 | 9:58 | 8:46 | | Kickoff | HST 21 | 3 | 1 | 0 | 1 | 0 | HST 22 | Punt |
| 5 | 8:46 | 5:42 | 3:04 | Kickoff | HST 25 | 8 | 16 | 39 | 55 | 2 | MIN 20 | Field Goal |
| 6 | 3:41 | 1:37 | 2:04 | Punt | HST 46 | 10 | 37 | 5 | 42 | 3 | * MIN 12 | Field Goal |
| 7 | 15:00 | 13:45 | 1:15 | Kickoff | HST 31 | 3 | 4 | 0 | 4 | 0 | HST 35 | Punt |
| 8 | 10:35 | 9:45 | 0:50 | Punt | HST 25 | 3 | 1 | 0 | 1 | 0 | HST 26 | Interception |
| 9 | 7:21 | 3:51 | | Punt | HST 9 | 9 | 56 | 0 | 56 | 3 | MIN 39 | Downs |
| 10 | 14:09 | 11:56 | | Kickoff | HST 25 | 5 | 11 | 5 | 16 | 2 | HST 41 | Punt |
| 11 | 8:15 | 3:46 | 4:29 | Punt | HST 25 | 12 | 75 | 0 | 75 | 6 | * MIN 1 | Touchdown |

(311) Average HST 28

| М | innesota | Vikings | 5 | | | | | | | | | |
|----|--------------|--------------|------|----------------------|----------------|-----------|-------------|------------|------------|-------------|--------------|-----------------|
| # | Time Recd | Time Lost | | How Ball Obtained | Drive Began | # Play | Yds Gain | Yds Pen | Net Yds | 1st Down | Last Scrm | How Given Up |
| 1 | 15:00 | 11:23 | 3:37 | Kickoff | MIN 16 | 8 | 79 | 5 | 84 | 4 | HST 36 | Touchdown |
| 2 | 10:20 | 6:28 | 3:52 | Punt | MIN 45 | 8 | 50 | 5 | 55 | 5 | * HST 1 | Touchdown |
| 3 | 5:01 | 2:42 | | Punt | MIN 8 | 3 | -2 | -5 | -7 | 0 | MIN 1 | Punt |
| 4 | 1:17 | 9:58 | | Missed FG | MIN 41 | 15 | 58 | 0 | 58 | 4 | * HST 1 | Field Goal |
| 5 | 5:42 | 3:41 | 2:01 | Kickoff | MIN 24 | 3 | -6 | 0 | -6 | 0 | MIN 18 | Punt |
| 6 | 1:37 | 0:00 | 1:37 | Kickoff | MIN 22 | 2 | 8 | 0 | 8 | 0 | MIN 24 | End of Half |
| 7 | 13:45 | 10:35 | 3:10 | Punt | MIN 21 | 4 | 37 | -20 | 17 | 1 | MIN 38 | Punt |
| 8 | 9:45 | 7:21 | 2:24 | Interception | MIN 36 | 5 | 13 | 5 | 18 | 1 | HST 46 | Punt |
| 9 | 3:51 | 14:09 | 4:42 | Downs | MIN 35 | 9 | 65 | 0 | 65 | 4 | * HST 9 | Touchdown |
| 10 | 11:56 | 8:15 | 3:41 | Punt | MIN 13 | 6 | 25 | 0 | 25 | 1 | MIN 38 | Punt |
| 11 | 3:46 | 0:00 | 3:46 | Kickoff | HST 46 | 7 | 24 | 0 | 24 | 2 | HST 21 | End of Game |

(315) Average MIN 29

* inside opponent's 20

| Time of | Possession by Quarter | 1st | 2nd | 3rd | 4th | от | Total |
|---------|-----------------------|-------------|--------|------|--------------|--------|-------|
| Visitor | Houston Texans | 3:55 | 6:20 | 5:35 | 6:42 | | 22:32 |
| Home | Minnesota Vikings | 11:05 | 8:40 | 9:25 | 8:18 | | 37:28 |
| Kickoff | Drive NoStart Average | Texans: 6 - | HST 24 | ١ | /ikings: 3 - | MIN 21 | |

Final Defensive Statistics

| Houston Texans | | | R | egular | Defensi | ive Pl | ays | | | | | S | pecial [·] | Team | S | | | Misc | | |
|----------------|-----|-----|------|--------|---------|--------|-----|----|----|----|----|-----|---------------------|------|----|----|-----|------|----|----|
| | TKL | AST | СОМВ | SK | / YDS | TFL | Q | IN | PD | FF | FR | TKL | AST | FF | FR | BL | TKL | AST | FF | FR |
| B.McKinney | 5 | 5 | 10 | 0 | 0 | 0 | 0 | 0 | 0 | 0 | 0 | 0 | 0 | 0 | 0 | 0 | 0 | 0 | 0 | 0 |
| J.Clowney | 7 | 1 | 8 | 0 | 0 | 4 | 0 | 0 | 0 | 0 | 0 | 0 | 0 | 0 | 0 | 0 | 0 | 0 | 0 | 0 |
| C.James | 6 | 1 | 7 | 0 | 0 | 0 | 0 | 0 | 0 | 0 | 0 | 0 | 0 | 0 | 0 | 0 | 0 | 0 | 0 | 0 |
| J.Simon | 3 | 3 | 6 | 0 | 0 | 1 | 0 | 0 | 1 | 0 | 0 | 0 | 0 | 0 | 0 | 0 | 0 | 0 | 0 | 0 |
| K.Johnson | 4 | 1 | 5 | 0 | 0 | 0 | 0 | 0 | 1 | 0 | 0 | 0 | 0 | 0 | 0 | 0 | 0 | 0 | 0 | 0 |
| C.Covington | 3 | 2 | 5 | 0 | 0 | 1 | 0 | 0 | 0 | 0 | 0 | 0 | 0 | 0 | 0 | 0 | 0 | 0 | 0 | 0 |
| J.Joseph | 3 | 1 | 4 | 0 | 0 | 0 | 0 | 0 | 0 | 0 | 0 | 0 | 0 | 0 | 0 | 0 | 0 | 0 | 0 | 0 |
| B.Cushing | 2 | 2 | 4 | 0 | 0 | 0 | 0 | 0 | 0 | 0 | 0 | 0 | 0 | 0 | 0 | 0 | 0 | 0 | 0 | 0 |
| W.Mercilus | 2 | 1 | 3 | 1.5 | 12.5 | 1 | 5 | 0 | 0 | 0 | 0 | 0 | 0 | 0 | 0 | 0 | 0 | 0 | 0 | 0 |
| A.Bouye | 2 | 0 | 2 | 0 | 0 | 0 | 0 | 0 | 0 | 0 | 0 | 0 | 0 | 0 | 0 | 0 | 0 | 0 | 0 | 0 |
| V.Wilfork | 1 | 1 | 2 | 0 | 0 | 0 | 1 | 0 | 0 | 0 | 0 | 0 | 0 | 0 | 0 | 0 | 0 | 0 | 0 | 0 |
| K.Dillon | 1 | 1 | 2 | 0 | 0 | 0 | 0 | 0 | 0 | 0 | 0 | 2 | 0 | 0 | 0 | 0 | 0 | 0 | 0 | 0 |
| C.Moore | 1 | 1 | 2 | 0 | 0 | 0 | 0 | 0 | 0 | 0 | 0 | 0 | 0 | 0 | 0 | 0 | 0 | 0 | 0 | 0 |
| A.Smith | 0 | 2 | 2 | 0.5 | 3.5 | 0 | 2 | 0 | 0 | 0 | 0 | 0 | 0 | 0 | 0 | 0 | 0 | 0 | 0 | 0 |
| Q.Demps | 0 | 2 | 2 | 0 | 0 | 0 | 0 | 0 | 0 | 0 | 0 | 0 | 0 | 0 | 0 | 0 | 0 | 0 | 0 | 0 |
| A.Dent | 1 | 0 | 1 | 0 | 0 | 0 | 0 | 0 | 0 | 0 | 0 | 0 | 0 | 0 | 0 | 0 | 0 | 0 | 0 | 0 |
| J.Heath | 1 | 0 | 1 | 0 | 0 | 0 | 0 | 0 | 0 | 0 | 0 | 0 | 0 | 0 | 0 | 0 | 0 | 0 | 0 | 0 |
| B.Scarlett | 0 | 1 | 1 | 0 | 0 | 0 | 0 | 0 | 0 | 0 | 0 | 2 | 0 | 0 | 0 | 0 | 0 | 0 | 0 | 0 |
| D.Reader | 0 | 1 | 1 | 0 | 0 | 0 | 0 | 0 | 0 | 0 | 0 | 0 | 0 | 0 | 0 | 0 | 0 | 0 | 0 | 0 |
| E.Pleasant | 0 | 0 | 0 | 0 | 0 | 0 | 0 | 0 | 2 | 0 | 0 | 0 | 0 | 0 | 0 | 0 | 0 | 0 | 0 | 0 |
| M.Bullough | 0 | 0 | 0 | 0 | 0 | 0 | 0 | 0 | 0 | 0 | 0 | 1 | 0 | 0 | 0 | 0 | 0 | 0 | 0 | 0 |
| T.Ervin | 0 | 0 | 0 | 0 | 0 | 0 | 0 | 0 | 0 | 0 | 0 | 1 | 0 | 0 | 0 | 0 | 0 | 0 | 0 | 0 |
| R.Griffin | 0 | 0 | 0 | 0 | 0 | 0 | 0 | 0 | 0 | 0 | 0 | 0 | 0 | 0 | 0 | 0 | 1 | 0 | 0 | 0 |
| L.Miller | 0 | 0 | 0 | 0 | 0 | 0 | 0 | 0 | 0 | 0 | 0 | 0 | 0 | 0 | 0 | 0 | 0 | 0 | 0 | 1 |
| Total | 42 | 26 | 68 | 2 | 16 | 7 | 8 | 0 | 4 | 0 | 0 | 6 | 0 | 0 | 0 | 0 | 1 | 0 | 0 | 1 |

TKL = Tackle AST = Assist COMB = Combined QH=QB Hit IN = Interception PD = Pass Defense FF = Forced Fumble FR = Fumble Recovery

| Minnesota Vikings | | | R | egular | Defens | ive Pla | ays | | | | | S | pecial [·] | Team | s | | | Misc | | |
|-------------------|-----|-----|------|--------|--------|---------|-----|----|----|----|----|-----|---------------------|------|----|----|-----|------|----|----|
| | TKL | AST | СОМВ | SK | / YDS | TFL | QН | IN | PD | FF | FR | TKL | AST | FF | FR | BL | TKL | AST | FF | FR |
| C.Munnerlyn | 5 | 1 | 6 | 0 | 0 | 1 | 0 | 0 | 1 | 0 | 0 | 0 | 0 | 0 | 0 | 0 | 0 | 0 | 0 | 0 |
| H.Smith | 4 | 2 | 6 | 0 | 0 | 0 | 0 | 0 | 1 | 0 | 0 | 0 | 0 | 0 | 0 | 0 | 0 | 0 | 0 | 0 |
| E.Kendricks | 4 | 1 | 5 | 0 | 0 | 0 | 0 | 0 | 2 | 0 | 0 | 0 | 0 | 0 | 0 | 0 | 0 | 0 | 0 | 0 |
| A.Sendejo | 3 | 1 | 4 | 0 | 0 | 0 | 0 | 1 | 1 | 0 | 0 | 2 | 0 | 0 | 0 | 0 | 0 | 0 | 0 | 0 |
| L.Joseph | 0 | 4 | 4 | 0 | 0 | 0 | 1 | 0 | 0 | 0 | 0 | 0 | 0 | 0 | 0 | 0 | 0 | 0 | 0 | 0 |
| D.Hunter | 1 | 2 | 3 | 1 | 12 | 1 | 1 | 0 | 1 | 0 | 0 | 0 | 0 | 0 | 0 | 0 | 0 | 0 | 0 | 0 |
| B.Robison | 2 | 0 | 2 | 2 | 8 | 1 | 2 | 0 | 0 | 1 | 0 | 0 | 0 | 0 | 0 | 0 | 0 | 0 | 0 | 0 |
| Tom.Johnson | 2 | 0 | 2 | 1 | 9 | 1 | 6 | 0 | 0 | 0 | 0 | 0 | 0 | 0 | 0 | 0 | 0 | 0 | 0 | 0 |
| C.Greenway | 2 | 0 | 2 | 0 | 0 | 0 | 0 | 0 | 0 | 0 | 0 | 0 | 0 | 0 | 0 | 0 | 0 | 0 | 0 | 0 |
| S.Stephen | 2 | 0 | 2 | 0 | 0 | 0 | 0 | 0 | 0 | 0 | 0 | 0 | 0 | 0 | 0 | 0 | 0 | 0 | 0 | 0 |
| X.Rhodes | 2 | 0 | 2 | 0 | 0 | 0 | 0 | 0 | 0 | 0 | 0 | 0 | 0 | 0 | 0 | 0 | 0 | 0 | 0 | 0 |
| A.Barr | 1 | 1 | 2 | 0 | 0 | 0 | 2 | 0 | 0 | 0 | 0 | 0 | 0 | 0 | 0 | 0 | 0 | 0 | 0 | 0 |
| E.Griffen | 0 | 2 | 2 | 0 | 0 | 0 | 1 | 0 | 0 | 0 | 0 | 0 | 0 | 0 | 0 | 0 | 0 | 0 | 0 | 0 |
| T.Newman | 0 | 0 | 0 | 0 | 0 | 0 | 0 | 0 | 2 | 0 | 0 | 0 | 0 | 0 | 0 | 0 | 0 | 0 | 0 | 0 |
| E.Lamur | 0 | 0 | 0 | 0 | 0 | 0 | 0 | 0 | 0 | 0 | 0 | 1 | 1 | 0 | 0 | 0 | 0 | 0 | 0 | 0 |
| C.Patterson | 0 | 0 | 0 | 0 | 0 | 0 | 0 | 0 | 0 | 0 | 0 | 1 | 0 | 0 | 0 | 0 | 0 | 0 | 0 | 0 |
| A.Cole | 0 | 0 | 0 | 0 | 0 | 0 | 0 | 0 | 0 | 0 | 0 | 1 | 0 | 0 | 0 | 0 | 0 | 0 | 0 | 0 |
| T.Waynes | 0 | 0 | 0 | 0 | 0 | 0 | 0 | 0 | 0 | 0 | 0 | 0 | 1 | 0 | 0 | 0 | 0 | 0 | 0 | 0 |
| Total | 28 | 14 | 42 | 4 | 29 | 4 | 13 | 1 | 8 | 1 | 0 | 5 | 2 | 0 | 0 | 0 | 0 | 0 | 0 | 0 |

First Half Summary

| | | | | | a y | | |
|-------------|-------------|------------|------------------------------|--|--------------------|-------------|---------|
| | | Р | ERIOD SCORES | | TIME OF POSSESSION | | |
| Texans | | | 0 6 = 6 | Texans | 10:15 | | |
| Vikings | | | 14 10 = 24 | Vikings | 19:45 | | |
| | | | | —————————————————————————————————————— | | | |
| Team | Qtr | Time | Play Description (Extra P | oint) (Drive Info) | | Visitor | Home |
| Vikings | 1 | 11:23 | A.Thielen 36 yd. pass from S | S.Bradford (B.Walsh kick) (8-84, | 3:37) | 0 | 7 |
| Vikings | 1 | 6:28 | M.Asiata 1 yd. run (B.Walsh | kick) (8-55, 3:52) | | 0 | 14 |
| Vikings | 2 | 9:58 | B.Walsh 19 yd. Field Goal (1 | 5-58, 6:19) | | 0 | 17 |
| Vikings | 2 | 8:46 | M.Sherels 79 yd. punt returr | n (B.Walsh kick) | | 0 | 24 |
| Texans | 2 | 5:42 | N.Novak 38 yd. Field Goal (8 | 3-55, 3:04) | | 3 | 24 |
| Texans | 2 | 1:37 | N.Novak 30 yd. Field Goal (1 | 10-42, 2:04) | | 6 | 24 |
| | | | | | Houston Texans | Minnesota V | 'ikings |
| TOTAL FIR | ST DOWNS | 5 | | | 5 | | 13 |
| First D | owns Rush | ning-Pass | sing-by Penalty | | 1 - 1 - 3 | 5 | - 7 - 1 |
| THIRD DOV | VN EFFICIE | ENCY | | | 0-8-0% | 4-7 | 7-57% |
| TOTAL NET | T YARDS | | | | 67 | | 187 |
| Total (| Offensive P | lays | | | 28 | | 38 |
| NET YARD | S RUSHING | G | | | 19 | | 46 |
| NET YARD | S PASSING | 3 | | | 48 | | 141 |
| Gross | Yards Pase | sing | | | 54 | | 157 |
| Times | thrown-yar | ds lost at | ttempting to pass | | 1-6 | | 2-16 |
| Pass Attem | pts-Comp | letions-H | lad Intercepted | | 20 - 7 - 0 | 18 - | 13 - 0 |
| Punts-Num | ber and Av | verage | | | 3 - 52.7 | 2 | - 45.5 |
| Penalties-N | lumber and | d Yards | | | 3 - 10 | | 5 - 57 |
| Fumbles-N | umber and | Lost | | | 0 - 0 | | 0 - 0 |
| | | | | | | | |

0-1-0%

HST 33

1-2-50%

MIN 26

LG

8

6

7

8

0 117.1

LG

36

15

11

23

10

2

1

0

36

TD

0

1

0

1

RT

TD

1

0

0

0

0

0

0

0

1

0 117.1

Red Zone Efficiency Average Drive Start

Houston Texans Minnesota Vikings RUSHING YDS RUSHING ATT YDS AVG LG TD ATT AVG 7 2.7 4 J.McKinnon 2.4 L.Miller 19 0 12 29 5 M.Asiata 10 2.0 C.Patterson 1 7 7.0 7 2.7 Total 19 4 0 Total 18 46 2.6 PASSING ATT CMP YDS SK/YD TD LG IN RT PASSING ATT СМР YDS SK/YD TD LG IN 20 7 54 1/6 0 15 0 43.8 13 2/16 1 36 **B.Osweiler** S.Bradford 18 157 Total 20 7 54 1/6 0 15 0 43.8 Total 18 13 157 2/16 1 36 PASS RECEIVING TAR REC YDS AVG LG TD PASS RECEIVING TAR REC YDS AVG 4 C.Fiedorowicz 3 2 24 12.0 15 0 A.Thielen 3 66 22.0 2 4 R.Griffin 6 8 4.0 5 0 C.Patterson 3 30 10.0 **B.Miller** 1 1 12 12.0 12 0 J.Wright 3 3 25 8.3 J.Strong 3 1 6 6.0 6 0 M.Asiata 1 1 23 23.0 3 4 2 10.0 L.Miller 1 4.0 4 0 J.McKinnon 1 10 **D.Hopkins** 3 0 0 0.0 0 0 C.Johnson 1 1 2 2.0 2 0 W.Fuller 1 0 0.0 0 0 K.Rudolph 1 1 1.0 Z.Line 1 0 0 0.0 7 Total 20 54 7.7 15 0 Total 18 13 157 12.1

| Houston Texans | | | Re | egular | Defens | ive Pla | ays | | | | | Spe | ecial Te | ams | | | | Misc | | |
|----------------|-----|-----|------|--------|--------|---------|-----|----|----|----|----|-----|----------|-----|----|----|-----|------|----|----|
| | TKL | AST | СОМВ | SK | / YDS | TFL | Q | IN | PD | FF | FR | TKL | AST | FF | FR | BL | TKL | AST | FF | FR |
| B.McKinney | 3 | 2 | 5 | 0 | 0 | 0 | 0 | 0 | 0 | 0 | 0 | 0 | 0 | 0 | 0 | 0 | 0 | 0 | 0 | 0 |
| J.Simon | 3 | 2 | 5 | 0 | 0 | 1 | 0 | 0 | 0 | 0 | 0 | 0 | 0 | 0 | 0 | 0 | 0 | 0 | 0 | 0 |
| C.James | 3 | 1 | 4 | 0 | 0 | 0 | 0 | 0 | 0 | 0 | 0 | 0 | 0 | 0 | 0 | 0 | 0 | 0 | 0 | 0 |
| J.Joseph | 3 | 1 | 4 | 0 | 0 | 0 | 0 | 0 | 0 | 0 | 0 | 0 | 0 | 0 | 0 | 0 | 0 | 0 | 0 | 0 |
| Total | 12 | 6 | 18 | 0 | 0 | 1 | 0 | 0 | 0 | 0 | 0 | 0 | 0 | 0 | 0 | 0 | 0 | 0 | 0 | 0 |
| | | | | | | | | | | | | | | | | | | | | |

First Half Summary

| Minnesota Vikings | | | R | egular | Defens | ive Pl | ays | | | | | S | Special [•] | Team | ıs | | | Misc | | |
|-------------------|-----|-----|------|--------|--------|--------|-----|----|----|----|----|-----|----------------------|------|----|----|-----|------|----|----|
| | TKL | AST | СОМВ | SK | / YDS | TFL | QH | IN | PD | FF | FR | TKL | AST | FF | FR | BL | TKL | AST | FF | FR |
| E.Kendricks | 2 | 1 | 3 | 0 | 0 | 0 | 0 | 0 | 2 | 0 | 0 | 0 | 0 | 0 | 0 | 0 | 0 | 0 | 0 | 0 |
| L.Joseph | 0 | 3 | 3 | 0 | 0 | 0 | 1 | 0 | 0 | 0 | 0 | 0 | 0 | 0 | 0 | 0 | 0 | 0 | 0 | 0 |
| C.Greenway | 2 | 0 | 2 | 0 | 0 | 0 | 0 | 0 | 0 | 0 | 0 | 0 | 0 | 0 | 0 | 0 | 0 | 0 | 0 | 0 |
| A.Barr | 1 | 1 | 2 | 0 | 0 | 0 | 2 | 0 | 0 | 0 | 0 | 0 | 0 | 0 | 0 | 0 | 0 | 0 | 0 | 0 |
| Total | 5 | 5 | 10 | 0 | 0 | 0 | 3 | 0 | 2 | 0 | 0 | 0 | 0 | 0 | 0 | 0 | 0 | 0 | 0 | 0 |

| | Houston Texans vs Minnesota Vikings at U.S. Bank Stadium | |
|-----------------------|---|-----------|
| Play By Play | First Quarter | 10/9/2016 |
| | ss and elects to defer. MIN elects to Receive, and HST elects to defend the west goal. | |
| B.Peters kicks 66 yar | ds from HST 35 to MIN -1. C.Patterson to MIN 16 for 17 yards (K.Dillon). | |
| Minnesota Vikings a | at 15:00, (1st play from scrimmage 14:55) | |
| 1-10-MIN 16 | (14:55) (Shotgun) S.Bradford pass incomplete short right to J.McKinnon. | |
| 2-10-MIN 16 | (14:53) (Shotgun) J.McKinnon left guard to MIN 15 for -1 yards (C.Covington). | |
| | PENALTY on HST-J.Clowney, Defensive Offside, 5 yards, enforced at MIN 16 - No Play. | |
| 2-5-MIN 21 | (14:36) (Shotgun) S.Bradford pass short right to C.Patterson to MIN 28 for 7 yards (J.Joseph). | P1 |
| <u>1-10-MIN 28</u> | (13:57) (Shotgun) J.McKinnon right tackle to MIN 36 for 8 yards (B.Cushing). | |
| 2-2-MIN 36 | (13:22) J.McKinnon right tackle to MIN 44 for 8 yards (J.Joseph). | R2 |
| <u>1-10-MIN 44</u> | (12:57) J.McKinnon left end to MIN 42 for -2 yards (J.Simon). | |
| 2-12-MIN 42 | (12:19) (Shotgun) S.Bradford pass deep right to A.Thielen pushed ob at HST 35 for 23 yards (J.Joseph) [W.Mercilus]. | Р3 |
| <u>1-10-HST 35</u> | (11:43) M.Asiata left guard to HST 36 for -1 yards (J.Clowney). MIN-B.Fusco was injured during the play. | |
| 2-11-HST 36 | (11:29) (Shotgun) S.Bradford pass deep right to A.Thielen for 36 yards, TOUCHDOWN. | P4 |
| | (Kick formation) B.Walsh extra point is GOOD, Center-K.McDermott, Holder-J.Locke. | |
| | HST 0 MIN 7, 8 plays, 84 yards, 1 penalty, 3:37 drive, 3:37 elapsed | |
| B.Walsh kicks 63 yar | ds from MIN 35 to HST 2. B.Miller to HST 17 for 15 yards (A.Sendejo). | |
| Houston Texans at 1 | 1:23, (1st play from scrimmage 11:17) | |
| 1-10-HST 17 | (11:17) B.Osweiler pass short right to R.Griffin to HST 20 for 3 yards (C.Greenway). | |
| 2-7-HST 20 | (10:41) B.Osweiler pass incomplete short right to D.Hopkins. | |
| 3-7-HST 20 | (10:34) (Shotgun) B.Osweiler pass incomplete short left to J.Strong. | |
| 4-7-HST 20 | (10:30) (Punt formation) S.Lechler punts 47 yards to MIN 33, Center-J.Weeks. M.Sherels to MIN 45 for 12 yards (M.Bullough). | |
| Minnesota Vikings a | at 10:20 | |
| 1-10-MIN 45 | (10:20) S.Bradford pass short right to C.Patterson to HST 47 for 8 yards (J.Simon). | |
| 2-2-HST 47 | (9:43) (Shotgun) J.McKinnon left guard to HST 42 for 5 yards (B.McKinney). | R5 |
| <u>1-10-HST 42</u> | (9:14) (Shotgun) S.Bradford pass incomplete deep left to A.Thielen. | |
| 2-10-HST 42 | (9:08) (Shotgun) J.McKinnon left guard to HST 38 for 4 yards (C.Covington; Q.Demps). | |
| 3-6-HST 38 | (8:28) (Shotgun) S.Bradford pass short left to M.Asiata pushed ob at HST 15 for 23 yards (J.Simon) [A.Smith]. | P6 |
| <u>1-10-HST 15</u> | (8:05) S.Bradford pass short left to A.Thielen to HST 13 for 2 yards (A.Bouye). | |
| | PENALTY on HST, Defensive 12 On-field, 5 yards, enforced at HST 15 - No Play. | |
| 1-5-HST 10 | (8:02) (Shotgun) J.McKinnon left end to HST 2 for 8 yards (B.McKinney). | R7 |
| <u>1-2-HST 2</u> | (7:34) J.McKinnon up the middle to HST 1 for 1 yard (Q.Demps; J.Simon). | |
| 2-1-HST 1 | (6:53) (Run formation) N.Easton reported in as eligible. M.Asiata up the middle to HST 1 for no gain (J.Heath). | |
| | PENALTY on HST-J.Clowney, Face Mask (15 Yards), 0 yards, enforced at HST 1 - No Play. | X8 |
| <u>1-1-HST 1</u> | (6:33) (Run formation) N.Easton reported in as eligible. M.Asiata up the middle for 1 yard, TOUCHDOWN. | R9 |
| | (Kick formation) B.Walsh extra point is GOOD, Center-K.McDermott, Holder-J.Locke. | |
| | HST 0 MIN 14, 8 plays, 55 yards, 2 penalties, 3:52 drive, 8:32 elapsed | |

Houston Texans at 6:28

| 1-10-HST 25 | (6:28) (Shotgun) L.Miller left end to HST 26 for 1 yard (E.Kendricks; C.Munnerlyn). |
|-------------|--|
| 2-9-HST 26 | (5:52) (Shotgun) L.Miller left end to HST 30 for 4 yards (L.Joseph; A.Barr). |
| | Timeout #1 by HST at 05:16. |
| 3-5-HST 30 | (5:16) (Shotgun) K.Lamm reported in as eligible. B.Osweiler pass incomplete short right to L.Miller (E.Kendricks). |
| 4-5-HST 30 | (5:13) (Punt formation) S.Lechler punts 54 yards to MIN 16, Center-J.Weeks. M.Sherels pushed ob at MIN 30 for 14 yards (B.Scarlett). |
| | PENALTY on MIN-J.Trattou, Offensive Holding, 8 yards, enforced at MIN 16. |

Minnesota Vikings at 5:01

| 1-10-MIN 8 | (5:01) (Shotgun) J.McKinnon right guard to MIN 9 for 1 yard (J.Simon; B.Cushing). |
|------------|---|
| 2-9-MIN 9 | (4:23) (Shotgun) S.Bradford pass short left to J.Wright to MIN 13 for 4 yards (A.Bouye). |
| 3-5-MIN 13 | (4:23) (Shotgun) PENALTY on MIN-J.Sirles, False Start, 5 yards, enforced at MIN 13 - No Play. |
| 3-10-MIN 8 | (3:34) (Shotgun) S.Bradford sacked at MIN 1 for -7 yards (sack split by A.Smith and W.Mercilus). |
| 4-17-MIN 1 | (2:52) (Punt formation) J.Locke punts 55 yards to HST 44, Center-K.McDermott. T.Ervin to MIN 38 for 18 yards (C.Patterson). |

P10

Houston Texans at 2:42

1-10-MIN 38 (2:42) (Shotgun) B.Osweiler pass short left to L.Miller to MIN 34 for 4 yards (E.Kendricks).

2-6-MIN 34 (2:09) (Shotgun) L.Miller right tackle to MIN 33 for 1 yard (D.Hunter; L.Joseph).

3-5-MIN 33 (1:27) (Shotgun) B.Osweiler pass incomplete short left to R.Griffin.

4-5-MIN 33 (1:21) (Field Goal formation) N.Novak 51 yard field goal is No Good, Wide Right, Center-J.Weeks, Holder-S.Lechler.

Minnesota Vikings at 1:17

| END OF QUARTER | Time First Downs Efficiencies | | | | | | |
|----------------|--|--|--|--|--|--|--|
| 3-6-MIN 45 | (09) (Shotgun) S.Bradford pass short middle to J.Wright to HST 45 for 10 yards (C.James) [W.Mercilus]. | | | | | | |
| 2-3-MIN 48 | (:47) (Shotgun) J.McKinnon left tackle to MIN 45 for -3 yards (C.Covington). | | | | | | |
| 1-10-MIN 41 | (1:17) C.Patterson right end to MIN 48 for 7 yards (J.Joseph; K.Johnson). | | | | | | |

| | Score | Poss | R | Р | Х | Т | 3 Down | 4 Down |
|-------------------|-------|-------|---|---|---|----|--------|--------|
| Houston Texans | 0 | 3:55 | 0 | 0 | 0 | 0 | 0/3 | 0/0 |
| Minnesota Vikings | 14 | 11:05 | 4 | 5 | 1 | 10 | 2/3 | 0/0 |

| Play By Play | Second Quarter | 10/9/2016 |
|--------------------|--|-----------|
| Minnesota Vikings | - | |
| <u>1-10-HST 45</u> | (15:00) (Shotgun) M.Asiata left tackle to HST 43 for 2 yards (J.Clowney). | |
| 2-8-HST 43 | (14:19) (Shotgun) S.Bradford pass short right to A.Thielen to HST 36 for 7 yards (K.Johnson). | |
| 3-1-HST 36 | (13:46) M.Asiata up the middle to HST 34 for 2 yards (V.Wilfork; B.McKinney). | R11 |
| <u>1-10-HST 34</u> | (13:22) (No Huddle, Shotgun) S.Bradford pass incomplete short right to C.Patterson. | |
| | Timeout #1 by MIN at 13:17. | |
| 2-10-HST 34 | (13:17) (Shotgun) S.Bradford pass short right to J.McKinnon ran ob at HST 24 for 10 yards. | P12 |
| <u>1-10-HST 24</u> | (12:44) (Shotgun) S.Bradford pass incomplete deep right to K.Rudolph [V.Wilfork]. | |
| 2-10-HST 24 | (12:42) J.McKinnon up the middle to HST 21 for 3 yards (C.James; B.McKinney). | |
| 3-7-HST 21 | (12:02) (Shotgun) S.Bradford pass short left to J.Wright to HST 10 for 11 yards (C.James). | P13 |
| <u>1-10-HST 10</u> | (11:25) N.Easton reported in as eligible. J.McKinnon left tackle to HST 16 for -6 yards (J.Clowney). | |
| 2-16-HST 16 | (10:51) (Shotgun) S.Bradford pass short right to C.Patterson to HST 1 for 15 yards (B.McKinney). | |
| 3-1-HST 1 | (10:05) S.Bradford pass incomplete short right to Z.Line (E.Pleasant). | |
| 4-1-HST 1 | (10:01) (Field Goal formation) B.Walsh 19 yard field goal is GOOD, Center-K.McDermott, Holder-J.Locke. | |
| | HST 0 MIN 17, 15 plays, 58 yards, 6:19 drive, 5:02 elapsed | |
| B.Walsh kicks 64 y | ards from MIN 35 to HST 1. T.Ervin to HST 21 for 20 yards (E.Lamur). | |
| Houston Texans at | 9:58, (1st play from scrimmage 9:54) | |
| 1-10-HST 21 | (9:54) (Shotgun) B.Osweiler pass incomplete short right to L.Miller (H.Smith). | |
| 2-10-HST 21 | (9:51) (No Huddle, Shotgun) L.Miller up the middle to HST 22 for 1 yard (Tom.Johnson). | |
| 3-9-HST 22 | (9:09) (Shotgun) B.Osweiler pass incomplete short left to J.Strong (C.Munnerlyn) [Tom.Johnson]. | |
| 4-9-HST 22 | (9:05) (Punt formation) S.Lechler punts 57 yards to MIN 21, Center-J.Weeks. M.Sherels for 79 yards, TOUCHDOWN. | |
| Minnesota Vikings | s at 8:46 | |
| | (Kick formation) B.Walsh extra point is GOOD, Center-K.McDermott, Holder-J.Locke. | |
| | HST 0 MIN 24, 0 plays, 79 yards, 0:00 drive, 6:14 elapsed | |
| | ards from MIN 35 to end zone, Touchback. | |
| Houston Texans at | | |
| 1-10-HST 25 | (8:46) (Shotgun) B.Osweiler pass short left to J.Strong to HST 31 for 6 yards (C.Munnerlyn). | |
| 2-4-HST 31 | (8:13) (Shotgun) B.Osweiler pass incomplete deep left to D.Hopkins. | |
| | PENALTY on MIN-X.Rhodes, Defensive Pass Interference, 34 yards, enforced at HST 31 - No Play. | X1 |
| <u>1-10-MIN 35</u> | (8:07) K.Lamm reported in as eligible. B.Osweiler sacked at MIN 41 for -6 yards (B.Robison). | |
| 2-16-MIN 41 | (7:23) (Shotgun) B.Osweiler pass incomplete short left to R.Griffin [A.Barr]. | |
| 3-16-MIN 41 | (7:19) (Shotgun) B.Osweiler pass short right to B.Miller to MIN 29 for 12 yards (E.Kendricks). | |
| | Timeout #2 by HST at 06:40. | |
| 4-4-MIN 29 | (6:40) (Shotgun) K.Lamm reported in as eligible. B.Osweiler sacked at MIN 34 for -5 yards (E.Griffen). | |
| | PENALTY on MIN-X.Rhodes, Defensive Holding, 5 yards, enforced at MIN 29 - No Play. | X2 |
| <u>1-10-MIN 24</u> | (6:35) L.Miller left guard to MIN 20 for 4 yards (S.Stephen). | |
| 2-6-MIN 20 | (5:57) (Shotgun) B.Osweiler pass incomplete deep right to R.Griffin. | |
| 3-6-MIN 20 | (5:52) (Shotgun) B.Osweiler pass incomplete deep left to D.Hopkins. | |
| 4-6-MIN 20 | (5:46) (Field Goal formation) N.Novak 38 yard field goal is GOOD, Center-J.Weeks, Holder-S.Lechler. | |
| | HST 3 MIN 24, 8 plays, 55 yards, 2 penalties, 3:04 drive, 9:18 elapsed | |
| • | ards from HST 35 to MIN 8. C.Johnson to MIN 24 for 16 yards (T.Ervin). | |
| - | s at 5:42, (1st play from scrimmage 5:38) | |
| 1-10-MIN 24 | (5:38) J.McKinnon left end to MIN 26 for 2 yards (B.Cushing). | |
| 2-8-MIN 26 | (5:10) (Shotgun) S.Bradford pass short right to K.Rudolph to MIN 27 for 1 yard (K.Johnson). | |
| 3-7-MIN 27 | (4:31) (Shotgun) S.Bradford sacked at MIN 18 for -9 yards (W.Mercilus). | |
| 4-16-MIN 18 | (3:51) (Punt formation) J.Locke punts 36 yards to HST 46, Center-K.McDermott, downed by MIN-A.Cole. | |
| Houston Texans at | | |
| 1-10-HST 46 | (3:41) (Shotgun) B.Osweiler pass short right to R.Griffin to MIN 49 for 5 yards (A.Barr). | |
| 2-5-MIN 49 | (3:15) (Shotgun) L.Miller up the middle to MIN 45 for 4 yards (H.Smith). | |
| 3-1-MIN 45 | (2:42) (Shotgun) B.Osweiler pass incomplete short left to D.Hopkins (E.Kendricks) [L.Joseph]. | |

| | Houston Texans vs Minnesota Vikings at U.S. Bank Stadium | |
|--------------------|--|----|
| 4-1-MIN 45 | (2:38) (Shotgun) B.Osweiler sacked at HST 48 for -7 yards (E.Griffen). FUMBLES (E.Griffen), RECOVERED by MIN-S.Stephen at HST 47. S.Stephen to HST 47 for no gain (J.Allen). | |
| | PENALTY on MIN-E.Griffen, Defensive Offside, 5 yards, enforced at MIN 45 - No Play. | X3 |
| <u>1-10-MIN 40</u> | (2:35) B.Osweiler pass short left to C.Fiedorowicz to MIN 31 for 9 yards (C.Greenway). | |
| 2-1-MIN 31 | (2:03) (Shotgun) L.Miller left guard to MIN 27 for 4 yards (E.Griffen; L.Joseph). | R4 |
| Two-Minute Warnin | g | |
| <u>1-10-MIN 27</u> | (1:59) (Shotgun) B.Osweiler pass short right to C.Fiedorowicz ran ob at MIN 12 for 15 yards. | P5 |
| <u>1-10-MIN 12</u> | (1:53) (Shotgun) B.Osweiler pass incomplete short right to C.Fiedorowicz. | |
| 2-10-MIN 12 | (1:51) (Shotgun) B.Osweiler pass incomplete short right to R.Griffin [A.Barr]. | |
| | Timeout #3 by HST at 01:46. | |
| 3-10-MIN 12 | (1:46) (Shotgun) B.Osweiler pass incomplete short right to W.Fuller [Tom.Johnson]. | |
| 4-10-MIN 12 | (1:41) (Field Goal formation) N.Novak 30 yard field goal is GOOD, Center-J.Weeks, Holder-S.Lechler. | |
| | HST 6 MIN 24, 10 plays, 42 yards, 1 penalty, 2:04 drive, 13:23 elapsed | 7 |
| N Novak kicks 60 v | rds from HST 35 to MIN 5. M Sherels to MIN 22 for 17 vards (B Scarlett) | |

N.Novak kicks 60 yards from HST 35 to MIN 5. M.Sherels to MIN 22 for 17 yards (B.Scarlett).

Minnesota Vikings at 1:37, (1st play from scrimmage 1:30)

| 1-10-MIN 22 | (1:30) (Shotgun) S.Brad | ford p | ass short l | eft to C | .John | son to | MIN 2 | 4 for 2 yards (| C.James). |
|-------------------|-------------------------|---------|-------------|----------|---------|---------|----------|-----------------|-----------|
| 2-8-MIN 24 | (:47) (Shotgun) M.Asiat | a up tl | he middle | to MIN | 1 30 fo | or 6 ya | rds (C.0 | Covington). | |
| END OF QUARTER | Ł | | Time | Fi | irst D | owns | | Effici | encies |
| | Sc | ore | Poss | R | Р | Х | Т | 3 Down | 4 Down |
| Houston Texans | | 6 | 6:20 | 1 | 1 | 3 | 5 | 0/5 | 0/0 |
| Minnesota Vikings | | 24 | 8:40 | 1 | 2 | 0 | 3 | 2/4 | 0/0 |

Third Quarter

HST elects to Receive, and MIN elects to defend the goal.

Play By Play

B.Walsh kicks 67 yards from MIN 35 to HST -2. T.Ervin to HST 31 for 33 yards (A.Sendejo).

(R.Griffin). HST-R.Griffin was injured during the play.

PENALTY on MIN-A.Barr, Unsportsmanlike Conduct, 15 yards, enforced at HST 49.

H

| Houston Texans at | 15:00, (1st play from scrimmage 14:54) |
|--------------------|---|
| 1-10-HST 31 | (14:54) (Shotgun) B.Osweiler pass incomplete deep right to W.Fuller. |
| 2-10-HST 31 | (14:48) K.Lamm reported in as eligible. B.Osweiler sacked at HST 23 for -8 yards (B.Robison). FUMBLES (B.Robison), recovered by HST-L.Miller at HST 29. L.Miller to HST 29 for no gain (C.Munnerlyn). |
| 3-12-HST 29 | (14:26) (Shotgun) B.Osweiler pass short right to J.Strong to HST 35 for 6 yards (A.Sendejo). |
| 4-6-HST 35 | (13:54) S.Lechler punts 53 yards to MIN 12, Center-J.Weeks. M.Sherels to MIN 21 for 9 yards (K.Dillon). |
| Minnesota Vikings | at 13:45 |
| 1-10-MIN 21 | (13:45) (Shotgun) S.Bradford pass deep left to A.Thielen to HST 48 for 31 yards (A.Bouye). |
| <u>1-10-HST 48</u> | (13:08) (Shotgun) J.McKinnon up the middle to HST 49 for -1 yards (J.Clowney). |
| 2-11-HST 49 | (12:28) (Shotgun) PENALTY on MIN-J.Sirles, False Start, 5 yards, enforced at HST 49 - No Play. |
| 2-16-MIN 46 | (12:12) (Shotgun) J.McKinnon up the middle to MIN 47 for 1 yard (J.Clowney). |
| 3-15-MIN 47 | (11:33) (Shotgun) S.Bradford pass short left to J.Wright to HST 42 for 11 yards (J.Simon). |
| | PENALTY on MIN-T.Clemmings, Face Mask (15 Yards), 15 yards, enforced at MIN 47 - No Play. |
| 3-30-MIN 32 | (11:19) (Shotgun) M.Asiata up the middle to MIN 38 for 6 yards (A.Smith; J.Simon). |
| 4-24-MIN 38 | (10:43) (Punt formation) J.Locke punts 52 yards to HST 10, Center-K.McDermott. T.Ervin to HST 25 for 15 yards (A.Cole). |
| Houston Texans at | 10:35 |
| 1-10-HST 25 | (10:35) (Shotgun) L.Miller left guard to HST 26 for 1 yard (S.Stephen). HST-J.Allen was injured during the play. |
| 2-9-HST 26 | (10:01) (Shotgun) B.Osweiler pass incomplete deep right to W.Fuller. |
| 3-9-HST 26 | (9:55) (Shotgun) B.Osweiler pass deep middle intended for J.Strong INTERCEPTED by A.Sendejo at MIN 49. A.Sendejo to HST 49 for 2 yards |

Minnesota Vikings at 9:45

| 9 | | |
|--------------------|--|-----|
| 1-10-MIN 36 | (9:45) J.McKinnon right end to MIN 36 for no gain (J.Simon). | |
| | PENALTY on HST-C.Covington, Defensive Offside, 5 yards, enforced at MIN 36 - No Play. | |
| 1-5-MIN 41 | (9:24) J.McKinnon right end to MIN 42 for 1 yard (J.Clowney; B.McKinney). MIN-M.Pruitt was injured during the play. | |
| 2-4-MIN 42 | (8:57) (Shotgun) S.Bradford pass short right to A.Thielen to HST 48 for 10 yards (K.Johnson). | P15 |
| <u>1-10-HST 48</u> | (8:16) J.McKinnon right tackle to HST 46 for 2 yards (V.Wilfork). | |
| 2-8-HST 46 | (7:35) (Shotgun) S.Bradford pass incomplete short right to J.McKinnon (J.Simon). | |
| 3-8-HST 46 | (7:31) (Shotgun) S.Bradford pass incomplete short right to K.Rudolph (E.Pleasant). | |
| 4-8-HST 46 | (7:27) (Punt formation) J.Locke punts 37 yards to HST 9, Center-K.McDermott, fair catch by T.Ervin. | |
| Houston Texans at | 7:21 | |
| 1-10-HST 9 | (7:21) (Shotgun) B.Osweiler pass short left to D.Hopkins to HST 15 for 6 yards (X.Rhodes). | |
| 2-4-HST 15 | (6:54) (No Huddle, Shotgun) B.Osweiler pass short middle to J.Strong to HST 31 for 16 yards (C.Munnerlyn). | P6 |
| <u>1-10-HST 31</u> | (6:25) (No Huddle, Shotgun) B.Osweiler pass incomplete deep right to W.Fuller (T.Newman) [E.Griffen]. | |
| 2-10-HST 31 | (6:20) (No Huddle, Shotgun) B.Osweiler pass short left to D.Hopkins to HST 42 for 11 yards (X.Rhodes) [Tom.Johnson]. | P7 |
| <u>1-10-HST 42</u> | (5:49) (Shotgun) B.Osweiler pass short left to D.Hopkins to MIN 33 for 25 yards (H.Smith). | P8 |
| | Penalty on MIN-X.Rhodes, Defensive Holding, declined. | |
| <u>1-10-MIN 33</u> | (5:22) (Shotgun) B.Osweiler pass short right to J.Strong to MIN 30 for 3 yards (C.Munnerlyn). | |
| 2-7-MIN 30 | (4:45) (No Huddle, Shotgun) B.Osweiler pass incomplete short middle to C.Fiedorowicz. | |
| 3-7-MIN 30 | (4:42) (Shotgun) B.Osweiler sacked at MIN 39 for -9 yards (Tom.Johnson). | |
| 4-16-MIN 39 | (3:57) (Shotgun) B.Osweiler pass short left to W.Fuller to MIN 35 for 4 yards (D.Hunter; E.Griffen). | |
| Minnesota Vikings | at 3:51 | |
| 1-10-MIN 35 | (3:51) J.McKinnon up the middle to MIN 37 for 2 yards (C.James). | |
| 2-8-MIN 37 | (3:06) (Shotgun) S.Bradford pass short right to J.Wright to MIN 44 for 7 yards (K.Johnson). | |
| 3-1-MIN 44 | (2:31) M.Asiata left guard to MIN 49 for 5 yards (W.Mercilus). | R16 |
| <u>1-10-MIN 49</u> | (1:54) (Shotgun) S.Bradford pass short middle to K.Rudolph to HST 37 for 14 yards (B.McKinney; B.Cushing). | P17 |
| <u>1-10-HST 37</u> | (1:12) (Shotgun) S.Bradford pass short left to M.Asiata to HST 34 for 3 yards (B.McKinney). | |
| 2-7-HST 34 | (:48) S.Bradford pass short left to A.Thielen to HST 28 for 6 yards (C.James). | |
| 3-1-HST 28 | (:03) S.Bradford pass short right to M.Asiata pushed ob at HST 8 for 20 yards (C.Moore). | P18 |
| | | |

P14

| | Houston Texans vs Minnesota Vikings at U.S. Bank Stadium | | | | | | | |
|-------------------|--|------|---|--------|------|---|--------|--------|
| END OF QUARTER | | Time | F | irst D | owns | | Effici | encies |
| | Score | Poss | R | Р | Х | Т | 3 Down | 4 Down |
| Houston Texans | 6 | 5:35 | 0 | 3 | 0 | 3 | 0/3 | 0/1 |
| Minnesota Vikings | 24 | 9:25 | 1 | 4 | 0 | 5 | 2/4 | 0/0 |

| Play By Play Minnesota Vikings c | Fourth Quarter | 10/9/20 |
|--|--|---------|
| <u>1-8-HST 8</u> | (15:00) N.Easton reported in as eligible. J.McKinnon left guard to HST 9 for -1 yards (J.Clowney). | |
| 2-9-HST 9 | (14:14) (Shotgun) S.Bradford pass short right to C.Patterson for 9 yards, TOUCHDOWN. | P1 |
| | (Kick formation) B.Walsh extra point is GOOD, Center-K.McDermott, Holder-J.Locke. | |
| | HST 6 MIN 31, 9 plays, 65 yards, 4:42 drive, 0:51 elapsed | |
| 3.Walsh kicks 65 ya | rds from MIN 35 to end zone, Touchback. | |
| Houston Texans at | 14:09 | |
| 1-10-HST 25 | (14:09) (Shotgun) B.Osweiler pass short middle to C.Fiedorowicz to HST 40 for 15 yards (A.Sendejo) [B.Robison]. | F |
| <u>1-10-HST 40</u> | (13:35) (No Huddle, Shotgun) B.Osweiler pass incomplete short right to D.Hopkins (T.Newman). | |
| 2-10-HST 40 | (13:32) (Shotgun) B.Osweiler pass incomplete short left to J.Strong. | |
| | PENALTY on MIN-C.Munnerlyn, Defensive Holding, 5 yards, enforced at HST 40 - No Play. | X |
| <u>1-10-HST 45</u> | (13:28) (Shotgun) B.Osweiler pass incomplete short right to J.Strong [Tom.Johnson]. | |
| 2-10-HST 45 | (13:21) (Shotgun) B.Osweiler pass short left to J.Strong pushed ob at MIN 47 for 8 yards (C.Munnerlyn). | |
| 3-2-MIN 47 | (12:43) (Shotgun) B.Osweiler sacked at HST 41 for -12 yards (D.Hunter). | |
| 4-14-HST 41 | (12:04) (Punt formation) S.Lechler punts 46 yards to MIN 13, Center-J.Weeks, fair catch by M.Sherels. | |
| /innesota Vikings | at 11:56 | |
| 1-10-MIN 13 | (11:56) (Shotgun) J.McKinnon left guard to MIN 16 for 3 yards (B.McKinney; D.Reader). | |
| 2-7-MIN 16 | (11:11) (Shotgun) S.Bradford pass incomplete short right to C.Patterson (K.Johnson). | |
| 3-7-MIN 16 | (11:07) (Shotgun) S.Bradford pass short right to A.Thielen to MIN 30 for 14 yards (C.James) [W.Mercilus]. | P2 |
| <u>1-10-MIN 30</u> | (10:28) (Shotgun) M.Asiata right guard to MIN 32 for 2 yards (C.Covington). | |
| 2-8-MIN 32 | (9:47) M.Asiata left guard to MIN 38 for 6 yards (J.Clowney). | |
| 3-2-MIN 38 | (9:07) (Shotgun) J.McKinnon left end to MIN 38 for no gain (B.McKinney). | |
| 4-2-MIN 38 | (8:27) (Punt formation) J.Locke punts 51 yards to HST 11, Center-K.McDermott. W.Fuller to HST 25 for 14 yards (E.Lamur; T.Waynes). | |
| louston Texans at | 8:15 | |
| 1-10-HST 25 | (8:15) (Shotgun) B.Osweiler pass incomplete short right to C.Fiedorowicz. | |
| 2-10-HST 25 | (8:12) (Shotgun) A.Blue right guard to HST 37 for 12 yards (A.Sendejo). | R |
| <u>1-10-HST 37</u> | (7:45) (Shotgun) A.Blue up the middle to HST 45 for 8 yards (E.Kendricks). | |
| 2-2-HST 45 | (7:08) (Shotgun) A.Blue right guard to HST 49 for 4 yards (H.Smith). | R |
| <u>1-10-HST 49</u> | (6:35) B.Osweiler pass incomplete short right to W.Fuller (D.Hunter). | |
| 2-10-HST 49 | (6:32) (Shotgun) A.Blue up the middle to MIN 38 for 13 yards (H.Smith; L.Joseph). | R |
| <u>1-10-MIN 38</u> | (6:01) (Shotgun) B.Osweiler pass incomplete short right to C.Fiedorowicz. | |
| 2-10-MIN 38 | (5:58) (Shotgun) A.Blue up the middle to MIN 36 for 2 yards (E.Kendricks). | |
| 3-8-MIN 36 | (5:25) (Shotgun) B.Osweiler pass short left to D.Hopkins ran ob at MIN 23 for 13 yards. | Р |
| <u>1-10-MIN 23</u> | (4:45) (Shotgun) A.Blue up the middle to MIN 23 for no gain (H.Smith). | |
| 2-10-MIN 23 | (4:27) (Shotgun) B.Osweiler pass short middle to C.Fiedorowicz to MIN 1 for 22 yards (A.Sendejo; H.Smith) [Tom.Johnson]. | Р |
| <u>1-1-MIN 1</u> | (3:48) (Shotgun) B.Osweiler pass short left to D.Hopkins for 1 yard, TOUCHDOWN. | Р |
| | (Kick formation) N.Novak extra point is GOOD, Center-J.Weeks, Holder-S.Lechler. | |
| | HST 13 MIN 31, 12 plays, 75 yards, 4:29 drive, 11:14 elapsed | |
| Onside Kick format | ion) N.Novak kicks onside 11 yards from HST 35 to HST 46. L.Treadwell (didn't try to advance) to HST 46 for no gain. | I |
| /innesota Vikings | at 3:46, (1st play from scrimmage 3:44) | |
| 1-10-HST 46 | (3:44) N.Easton reported in as eligible. M.Asiata right guard to HST 42 for 4 yards (K.Dillon). | |
| | Timeout #1 by HST at 03:32. | |
| 2-6-HST 42 | (3:32) M.Asiata up the middle to HST 35 for 7 yards (C.Moore; C.Covington). | R |
| <u>1-10-HST 35</u> | (2:47) M.Asiata up the middle to HST 31 for 4 yards (K.Dillon; B.Scarlett). | |
| | Timeout #2 by HST at 02:41. | |
| 2-6-HST 31 | (2:41) M.Asiata left guard to HST 23 for 8 yards (A.Dent). | R |
| wo-Minute Warnin | | |
| <u>1-10-HST 23</u> | (2:00) N.Easton reported in as eligible. M.Asiata left guard to HST 20 for 3 yards (J.Heath). | |
| 2-7-HST 20 | (1:16) (Run formation) S.Bradford kneels to HST 21 for -1 yards. | |
| | · · · · · · · · · · · · · · · · · · · | |

| | Houston Texans vs Minnesota Vikings at U.S. Bank Stadiun | | | | | | | | | | |
|-------------------|--|------|---|--------|------|---|--------------|--------|--|--|--|
| END OF QUARTER | | Time | F | irst D | owns | | Efficiencies | | | | |
| | Score | Poss | R | Р | Х | Т | 3 Down | 4 Down | | | |
| Houston Texans | 13 | 6:42 | 3 | 4 | 1 | 8 | 1/2 | 0/0 | | | |
| Minnesota Vikings | 31 | 8:18 | 2 | 2 | 0 | 4 | 1/3 | 0/0 | | | |

Miscellaneous Statistics Report

Houston Texans vs Minnesota Vikings

10/9/2016 at U.S. Bank Stadium

Ten Longest Plays for Houston Texans

| Yards | Qtr | Play Start | Play Description | | | | | | | |
|---------------|---|-------------|---|--|--|--|--|--|--|--|
| 25 | 3 | 1-10-HST 42 | (5:49) (Shotgun) B.Osweiler pass short left to D.Hopkins to MIN 33 for 25 yards (H.Smith). Penalty on MIN-X.Rhodes, Defensive Holding, declined. | | | | | | | |
| 22 | 4 | 2-10-MIN 23 | (4:27) (Shotgun) B.Osweiler pass short middle to C.Fiedorowicz to MIN 1 for 22 yards (A.Sendejo; H.Smith) [Tom.Johnson]. | | | | | | | |
| 16 | 3 | 2-4-HST 15 | (6:54) (No Huddle, Shotgun) B.Osweiler pass short middle to J.Strong to HST 31 for 16 yards (C.Munnerlyn). | | | | | | | |
| 15 | 2 | 1-10-MIN 27 | (1:59) (Shotgun) B.Osweiler pass short right to C.Fiedorowicz ran ob at MIN 12 for 15 yards. | | | | | | | |
| 15 | 4 | 1-10-HST 25 | (14:09) (Shotgun) B.Osweiler pass short middle to C.Fiedorowicz to HST 40 for 15 yards (A.Sendejo) [B.Robison]. | | | | | | | |
| 13 | 4 | 2-10-HST 49 | (6:32) (Shotgun) A.Blue up the middle to MIN 38 for 13 yards (H.Smith; L.Joseph). | | | | | | | |
| 13 | 4 | 3-8-MIN 36 | (5:25) (Shotgun) B.Osweiler pass short left to D.Hopkins ran ob at MIN 23 for 13 yards. | | | | | | | |
| 12 | 2 | 3-16-MIN 41 | (7:19) (Shotgun) B.Osweiler pass short right to B.Miller to MIN 29 for 12 yards (E.Kendricks). | | | | | | | |
| 12 | 4 | 2-10-HST 25 | (8:12) (Shotgun) A.Blue right guard to HST 37 for 12 yards (A.Sendejo). | | | | | | | |
| 11 | 3 | 2-10-HST 31 | (6:20) (No Huddle, Shotgun) B.Osweiler pass short left to D.Hopkins to HST 42 for 11 yards (X.Rhodes) [Tom.Johnson]. | | | | | | | |
| <u>Ten Lo</u> | Ten Longest Plays for Minnesota Vikings | | | | | | | | | |
| Yards | Qtr | Play Start | Play Description | | | | | | | |
| 36 | 1 | 2-11-HST 36 | (11:29) (Shotgun) S.Bradford pass deep right to A.Thielen for 36 yards, TOUCHDOWN. | | | | | | | |

| 36 | 1 | 2-11-HST 36 | (11:29) (Shotgun) S.Bradford pass deep right to A. Thielen for 36 yards, TOUCHDOWN. |
|----|---|-------------|---|
| 31 | 3 | 1-10-MIN 21 | (13:45) (Shotgun) S.Bradford pass deep left to A.Thielen to HST 48 for 31 yards (A.Bouye). |
| 23 | 1 | 2-12-MIN 42 | (12:19) (Shotgun) S.Bradford pass deep right to A.Thielen pushed ob at HST 35 for 23 yards (J.Joseph) [W.Mercilus]. |
| 23 | 1 | 3-6-HST 38 | (8:28) (Shotgun) S.Bradford pass short left to M.Asiata pushed ob at HST 15 for 23 yards (J.Simon) [A.Smith]. |
| 20 | 3 | 3-1-HST 28 | (:03) S.Bradford pass short right to M.Asiata pushed ob at HST 8 for 20 yards (C.Moore). |
| 15 | 2 | 2-16-HST 16 | (10:51) (Shotgun) S.Bradford pass short right to C.Patterson to HST 1 for 15 yards (B.McKinney). |
| 14 | 3 | 1-10-MIN 49 | (1:54) (Shotgun) S.Bradford pass short middle to K.Rudolph to HST 37 for 14 yards (B.McKinney; B.Cushing). |
| 14 | 4 | 3-7-MIN 16 | (11:07) (Shotgun) S.Bradford pass short right to A.Thielen to MIN 30 for 14 yards (C.James) [W.Mercilus]. |
| 11 | 2 | 3-7-HST 21 | (12:02) (Shotgun) S.Bradford pass short left to J.Wright to HST 10 for 11 yards (C.James). |
| 10 | 1 | 3-6-MIN 45 | (:09) (Shotgun) S.Bradford pass short middle to J.Wright to HST 45 for 10 yards (C.James) [W.Mercilus]. |
| | | | |

| Touchdown Sc | oring Information | | C |)ffense | Defense | Special | Teams | | | | |
|----------------------------|-------------------|----|------------|-----------------|------------------|--------------|------------|----|----|-------------|--|
| VISITOR | Houston Texans | | | | 1 | 0 | | 0 | | | |
| HOME | Minnesota Vikings | | | | 3 | 0 | | 1 | | | |
| Player Scoring Information | | | | | | | | | | | |
| Club Player | | TD | Rush TD | Rec KO TD TD | Punt Int 1 TD | FD Fum TD | Misc TD | FG | ХР | 2Pt Rush | |

| | | | TD | TD | | TD | | TD | TD | | F | Rush | Rec | - | |
|-----|-------------|---|----|----|---|----|---|----|----|---|---|------|-----|---|---|
| HST | N.Novak | 0 | 0 | 0 | 0 | 0 | 0 | 0 | 0 | 2 | 1 | 0 | 0 | 0 | 7 |
| HST | D.Hopkins | 0 | 0 | 1 | 0 | 0 | 0 | 0 | 0 | 0 | 0 | 0 | 0 | 0 | 6 |
| MIN | B.Walsh | 0 | 0 | 0 | 0 | 0 | 0 | 0 | 0 | 1 | 4 | 0 | 0 | 0 | 7 |
| MIN | M.Asiata | 0 | 1 | 0 | 0 | 0 | 0 | 0 | 0 | 0 | 0 | 0 | 0 | 0 | 6 |
| MIN | A.Thielen | 0 | 0 | 1 | 0 | 0 | 0 | 0 | 0 | 0 | 0 | 0 | 0 | 0 | 6 |
| MIN | C.Patterson | 0 | 0 | 1 | 0 | 0 | 0 | 0 | 0 | 0 | 0 | 0 | 0 | 0 | 6 |
| MIN | M.Sherels | 0 | 0 | 0 | 0 | 1 | 0 | 0 | 0 | 0 | 0 | 0 | 0 | 0 | 6 |

2Pt Sfty Points

| Possession Detail | First Ha | alf | Second I | Half | Game | | |
|-----------------------------|----------|-------|----------|-------|---------|-------|--|
| | Visitor | Home | Visitor | Home | Visitor | Home | |
| Largest Lead | 0 | 24 | 0 | 25 | 0 | 25 | |
| Drives Leading | 0 | 5 | 0 | 5 | 0 | 10 | |
| Time of Possession Leading | 0:00 | 16:08 | 0:00 | 17:43 | 0:00 | 33:51 | |
| Largest Deficit | -24 | 0 | -25 | 0 | -25 | 0 | |
| Drives Trailing | 6 | 0 | 5 | 0 | 11 | 0 | |
| Time of Possession Trailing | 10:15 | 0:00 | 12:17 | 0:00 | 22:32 | 0:00 | |
| Times Score Tied Up | | 0 | | 0 | | 0 | |
| Lead Changes | | 1 | | 0 | | 1 | |

Playtime Percentage Percent of playtime per player on offense, defense and special teams

| | Н | Pero Duston Texa | | olaytii | ne per pla | yer on | offense, defense and | d special teams Minnesota Vikings | | | | | | |
|---------------|---------|---------------------|----|---------|------------|--------|-----------------------|--------------------------------------|---------|-------------------|----------|-------|--|--|
| | Offense | | | | | | | | Offense | Defense | Special | Teams | | |
| D Newton | т | 64 100% | | | - 4 | 14% | J Berger | С | 74 100% | | - 5 | 17% | | |
| W Fuller | WR | 64 100% | | | 3 | | A Boone | G | 74 100% | | 5 | 17% | | |
| G Mancz | С | 64 100% | | | | | J Sirles | Т | 74 100% | | 5 | 17% | | |
| X Su'a-Filo | G | 64 100% | | | | | T Clemmings | т | 74 100% | | 5 | 17% | | |
| D Hopkins | WR | 64 100% | | | | | S Bradford | QB | 74 100% | | | | | |
| B Osweiler | QB | 64 100% | | | | | K Rudolph | TE | 68 92% | | 5 | 17% | | |
| J Strong | WR | 46 72% | | | | | A Thielen | WR | 68 92% | | 3 | 10% | | |
| C Clark | т | 42 66% | | | 2 | 7% | | G | 66 89% | | 5 | 17% | | |
| L Miller | RB | 42 66% | | | | | C Patterson | WR | 45 61% | | 2 | 7% | | |
| C Fiedorowicz | TE | 42 66% | | | | | J Wright | WR | 44 59% | | | | | |
| D Brown | т | 39 61% | | | 2 | 7% | J McKinnon | RB | 41 55% | | | | | |
| J Allen | G | 35 55% | | | 3 | 10% | M Asiata | RB | 34 46% | | 9 | 31% | | |
| A Blue | RB | 21 33% | | | 15 | 52% | Z Line | FB | 27 36% | | 9 | 31% | | |
| R Griffin | TE | 20 31% | | | 3 | 10% | N Easton | C | 13 18% | | 2 | 01/0 | | |
| K Lamm | Т | 17 27% | | | 4 | 14% | C Johnson | WR | 12 16% | | 3 | 10% | | |
| B Miller | WR | 14 22% | | | 6 | 21% | M Pruitt | TE | 10 14% | | 5 | 1070 | | |
| J Prosch | FB | 2 3% | | | 20 | 69% | L Treadwell | WR | 8 11% | | 6 | 21% | | |
| K Johnson | CB | | 61 | 82% | 12 | 41% | B Fusco | G | 8 11% | | Ũ | 2170 | | |
| B Cushing | LB | | 61 | 82% | | | A Sendejo | SS | 0 11/0 | 64 100% | 14 | 48% | | |
| C Covington | DE | | 60 | 81% | 6 | 21% | E Kendricks | LB | | 64 100% | 5 | 17% | | |
| B McKinney | LB | | 59 | 80% | 6 | 21% | A Barr | LB | | 64 100% | 5 | 17% | | |
| A Bouye | CB | | 57 | 77% | 9 | 31% | H Smith | FS | | 64 100% | 4 | 14% | | |
| W Mercilus | LB | | 57 | 77% | 9 | 31% | E Griffen | DE | | 62 97% | 5 | 17% | | |
| C Moore | FS | | 54 | 73% | 25 | 86% | T Newman | CB | | 56 88% | 1 | 3% | | |
| A Hal | FS | | 52 | 70% | 10 | 34% | B Robison | DE | | 55 86% | 5 | 17% | | |
| J Clowney | LB | | 52 | 70% | 8 | 28% | X Rhodes | CB | | 55 86% | 5 | 17 /0 | | |
| V Wilfork | NT | | 51 | 69% | 5 | 17% | C Munnerlyn | СВ | | 48 75% | | | | |
| J Simon | LB | | 46 | 62% | 9 | 31% | T Johnson | DT | | 40 75 % 39 61% | 4 | 14% | | |
| C James | CB | | 38 | 51% | 11 | 38% | L Joseph | NT | | 38 59% | 4 | 14% | | |
| D Reader | NT | | 32 | 43% | 4 | 14% | D Hunter | DE | | 38 59% | 1 | 3% | | |
| J Joseph | CB | | 23 | 31% | | | S Stephen | NT | | 22 34% | 6 | 21% | | |
| Q Demps | SS | | 22 | 30% | | | T Waynes | CB | | 16 25% | 19 | 66% | | |
| B Scarlett | LB | | 20 | 27% | 16 | 55% | M Alexander | СВ | | 10 23% 12 19% | 19 | 34% | | |
| J Heath | DE | | 17 | 23% | 1 | 3% | | LB | | 12 19% 7 11% | 6 | 21% | | |
| K Dillon | SS | | 16 | 22% | 12 | 41% | C Greenway | | | / 1170 | | | | |
| M Bullough | LB | | 10 | 14% | 25 | 86% | J Trattou | DE | | | 24 22 | 83% | | |
| E Pleasant | SS | | | 14% | 13 | 45% | M Sherels | CB | | | 23 | 79% | | |
| A Smith | DE | | | 12% | | | A Cole | LB | | | 19 10 | 66% | | |
| A Dent | LB | | 7 | 9% | 19 | 66% | E Lamur E Pobinson | LB | | | 19 10 | 66% | | |
| T Ervin | RB | | | | 18 | 62% | E Robinson | LB | | | 19 18 | 66% | | |
| B Peters | LB | | | | 10 | 34% | | FS | | | 18 | 62% | | |
| S Lechler | Р | | | | 9 | 31% | | SS | | | 14 | 48% | | |
| J Weeks | LS | | | | 9 | 31% | B Walsh | K | | | 11 | 38% | | |
| N Novak | K | | | | 6 | | J Locke | P | | | 10 | 34% | | |
| T Bergstrom | С | | | | 4 | 14% | K McDermott | LS | | | 10 | 34% | | |