



WEEK 5



TITANS AT DOLPHINS OCTOBER 9, 2016 SAINT THOMAS SPORTS PARK | 460 Great Circle Road | Nashville, TN 37228 | 615-565-4100 | TitansOnline.com | @Titans

ROBBIE BOHREN Senior Director of Media Relations | DWIGHT SPRADLIN Assistant Director of Media Relations

JARED PUFFER Media Relations Manager | AMBER HARDING Social Media Coordinator

FOR IMMEDIATE RELEASE

**OCTOBER 3, 2016** 



# TITANS TRAVEL TO MIAMI TO FACE THE DOLPHINS



**Tennessee Titans (1-3) at Miami Dolphins (1-3)** 

Sunday, Oct. 9, 2016 • 1 p.m. EDT/Noon CDT • Hard Rock Stadium • Miami Gardens, Florida • TV: CBS

### **2016 TITANS SCHEDULE**

#### **REGULAR SEASON**

		Kickoff/	TV/
Date	Opponent	Result	Score
Sept. 11	MINNESOTA	L	16-25
Sept. 18	at Detroit	W	16-15
Sept. 25	OAKLAND	L	10-17
Oct. 2	at Houston	L	20-27
Oct. 9	at Miami	Noon	CBS
Oct. 16	CLEVELAND	Noon	CBS
Oct. 23	INDIANAPOLIS	Noon*	CBS
Oct. 27	JACKSONVILLE	7:25 p.m.	NFLN
Nov. 6	at San Diego	3:25 p.m.*	CBS
Nov. 13	GREEN BAY	Noon*	FOX
Nov. 20	at Indianapolis	Noon*	CBS
Nov. 27	at Chicago	Noon*	CBS
Dec. 4	Bye		
Dec. 11	DENVER	Noon*	CBS
Dec. 18	at Kansas City	Noon*	CBS
Dec. 24	at Jacksonville	Noon	CBS
Jan. 1	HOUSTON	Noon*	CBS
	Sept. 11 Sept. 18 Sept. 25 Oct. 2 Oct. 9 Oct. 16 Oct. 23 Oct. 27 Nov. 6 Nov. 13 Nov. 20 Nov. 27 Dec. 4 Dec. 11 Dec. 18	Sept. 11 MINNESOTA Sept. 18 at Detroit Sept. 25 OAKLAND Oct. 2 at Houston Oct. 9 at Miami Oct. 16 CLEVELAND Oct. 23 INDIANAPOLIS Oct. 27 JACKSONVILLE Nov. 6 at San Diego Nov. 13 GREEN BAY Nov. 20 at Indianapolis Nov. 27 at Chicago Dec. 4 Bye Dec. 11 DENVER Dec. 18 at Kansas City Dec. 24 at Jacksonville	Date         Opponent         Result           Sept. 11         MINNESOTA         L           Sept. 18         at Detroit         W           Sept. 25         OAKLAND         L           Oct. 2         at Houston         L           Oct. 9         at Miami         Noon           Oct. 23         INDIANAPOLIS         Noon*           Oct. 27         JACKSONVILLE         7:25 p.m.           Nov. 6         at San Diego         3:25 p.m.*           Nov. 13         GREEN BAY         Noon*           Nov. 20         at Indianapolis         Noon*           Nov. 27         at Chicago         Noon*           Dec. 4         Bye           Dec. 11         DENVER         Noon*           Dec. 18         at Kansas City         Noon*           Dec. 24         at Jacksonville         Noon*

All kickoff times Central \* Tim

\* Time subject to change

### **AFC SOUTH STANDINGS**

Team	W	L	Т	Pct
Houston Texans	3	1	0	.750
Jacksonville Jaguars	1	3	0	.250
Tennessee Titans	1	3	0	.250
Indianapolis Colts	1	3	0	.250

<u>LAST WEEK:</u> Ten 20 at Hou 27, Ind 27 at Jax 30 (in London)

THIS WEEK (central time): Ten at Mia (Sun 12:00), Chi at Ind (Sun 12:00), Hou at Min (Sun 12:00), Jax (bye)

NEXT WEEK (central time): Cle at Ten (Sun 12:00), Jax at Chi (Sun 12:00), Ind at Hou (Sun 7:30)

NASHVILLE — The Tennessee Titans (1-3) travel to South Florida this week to face the Miami Dolphins (1-3). Kickoff at Hard Rock Stadium (capacity 65,326) is scheduled for 1 p.m. EDT/noon CDT on Sunday, Oct. 9.

#### THE BROADCAST

This week's game will be televised regionally on CBS, including Nashville affiliate WTVF NewsChannel 5. Play-by-play announcer **Andrew Catalon** will call the action alongside analysts **Steve Tasker** and **Steve Beuerlein. Chris Fischer** will report from the sidelines.

The Titans Radio Network, including Nashville flagship 104.5 The Zone, will carry the game across the Mid-South with the "Voice of the Titans" **Mike Keith**, analyst **Frank Wycheck**, gameday host **Rhett Bryan** and sideline reporter **Jonathan Hutton**.

### TITANS LOOK TO REBOUND FROM ANOTHER ONE-SCORE LOSS

This is the second consecutive road game for the Titans and the third road trip in the first five weeks of the season. Last week they were in Houston, where they dropped a 27-20 decision to the Texans.

In the loss to the Texans, the Titans found themselves for the third straight week driving inside the final two minutes for the game-tying or go-ahead score. They were successful in Week 2 at Detroit, but in the last two weeks they turned the ball over on downs to spoil their chances.

In the loss to the Texans, the Titans came back from a 14-0 deficit to tie the score at 20-20 in the third quarter. However, Houston's **Will Fuller V** provided the game-winning score with a 67-yard punt return for a touchdown.

Running back **DeMarco Murray** accounted for both of Tennessee's touchdowns. Murray scored on a two-yard run and then a one-yard plunge into the end zone in the second quarter and now has five total touchdowns (three rushing, two receiving) in 2016, which puts him in a tie for second place in the NFL. He is the only NFL player this season with multiple rushing touchdowns and multiple receiving touchdowns.

Murray has 496 scrimmage yards through four weeks, which ranks second in the NFL behind only Arizona's **David Johnson** (510). In franchise history, Murray's total through the team's first four games of the season ranks fifth, trailing only **Chris Johnson** (551 in 2009), **Charlie Hennigan** (543 in 1963), **Sid Blanks** (509 in 1964) and **Earl Campbell** (499 in 1979).

Last week's game marked the 16th start of **Marcus Mariota's** career. In the contest, he passed for 202 yards, pushing his career total to 3,743 yards. In doing so, he broke **George Blanda's** franchise record for the most passing yards in a player's first 16 games with the team. Blanda compiled 3,732 passing yards in his first 16 starts with the Oilers from 1960–1961.

After they return from Miami, the Titans will play three straight home games in an 11-day period. The Cleveland Browns visit Nissan Stadium on Oct. 16, followed by the Indianapolis Colts on Oct. 23 and the Jacksonville Jaguars on Thursday, Oct. 27.

#### THE DOLPHINS

The Dolphins are the Titans' second consecutive opponent with 10 days to prepare for the contest. They were in Cincinnati last week for a Thursday night battle with the Bengals and fell by a final score of 22-7.

Miami began the season with one-score losses at Seattle (12-10) and New England (31-24). In Week 3, the Dolphins hosted Cleveland and won 30-24 in overtime.

Against Cincinnati, quarterback Ryan Tannehill completed 15 of 25 passes for 189 yards, including a 74-yard touchdown pass to wide receiver Kenny Stills.

Miami is in its first season with **Adam Gase** as head coach. He was hired after serving as the offensive coordinator for the Chicago Bears in 2015 and the previous six years with the Denver Broncos. Gase's staff includes three former Titans assistant coaches: linebackers coach **Matt Burke**, wide receivers coach **Shawn Jefferson** and senior defensive assistant/pass rush specialist **Jim Washburn**.

### a 2016 Regular Season Week 5

### FINGERTIP INFORMATION

 Date of Game
 Oct. 9, 2016

 Kickoff Time
 1 p.m. EDT/Noon CDT

 Venue
 Hard Rock Stadium

 Tickets
 (888) 346-7849

 Location
 Miami Gardens, Fla.

 Opened in
 1987

 Capacity
 65,326

 Surface
 Natural Grass

### Visiting Team.....Tennessee Titans (1-3)

Division. . . . . . . . . . . . . AFC South

Website..... www.TitansOnline.com

Media Guide . . . . . . . . . . www.TitansOnline.com/mediaguide

Facebook . . . . . . . . . facebook.com/Titans

Instagram@ TitansSnapchatnfltitans

Tennessee Oilers)

Ownership . . . . . . . . . Amy Adams Strunk (Controlling Owner

and Co-Chairman, Board of Directors); Susie Adams Smith (Co-Chairman, Board of Directors); Kenneth S. Adams, IV (Board of Directors); Barclay Adams;

Susan Lewis
President/CEO Steve Underwood
General Manager Jon Robinson
Head Coach Mike Mularkey
Asst. Head Coach/Def. Coord. Dick LeBeau
Offensive Coordinator Terry Robiskie
Special Teams Coordinator Bobby April

**2016 NFL Offensive Rank**..... 18 (Total), 4 (Rush), 26 (Pass) **2016 NFL Defensive Rank**..... 14 (Total), 20T (Rush), 12 (Pass)

### Home Team ..... Miami Dolphins (1-3)

Division. . . . . . . . . . . . AFC East

Website..... www.miamidolphins.com

Franchise since . . . . . . . . . . . . 1966

Chariman of the Board .... Stephen M. Ross
President/CEO .... Tom Garfinkel
Exec. VP/Football Operations . Mike Tannenbaum
General Manager .... Chris Grier
Head Coach .... Adam Gase
Offensive Coordinator ... Clyde Christensen
Defensive Coordinator ... Vance Joseph

**2016 NFL Offensive Rank** . . . . . 26 (Total), 29 (Rush), 16T (Pass) **2016 NFL Defensive Rank** . . . . 28 (Total), 29 (Rush), 22 (Pass)

### Television......CBS

Nashville Affiliate..... WTVF NewsChannel 5

**DirecTV Sunday Ticket** . . . . . . Ch. 706 **Play-by-Play Announcer** . . . . Andrew Catalon

Analysts . . . . . Steve Tasker and Steve Beuerlein

Sideline Reporter..... Chris Fischer

### Radio . . . . . . . . . . . . . Titans Radio Network

Flagship ...... WGFX 104.5 FM-The Zone Satellite Radio ...... Sirius 126, XM Internet 830

 Play-by-Play
 Mike Keith

 Analyst
 Frank Wycheck

 Gameday Host
 Rhett Bryan

 Sideline Reporter
 Jonathan Hutton

### Referee.....Craig Wrolstad

UmpireBarry AndersonHead LinesmanMark HittnerLine JudgeJulian MappField JudgeSteve ZimmerSide JudgeJeff LamberthBack JudgeLee DyerReplay OfficialLarry Nemmers





Page 2 of 94

### TITANS-DOLPHINS SERIES AT A GLANCE

- > Overall series (regular & postseason): Dolphins lead 19-16
- > Regular season series: Dolphins lead 19-15
- > Postseason series: Titans lead 1-0
- > Total points: Titans 652, Dolphins 659
- > Current streak: One win by Dolphins
- > Titans at home vs. Dolphins: 8-8
- ➤ Titans on road vs. Dolphins: 8-11 (including 1-0 in playoffs)
- ➤ Longest winning streak by Titans: 3 (1967-68, 1978-79)
- > Longest losing streak by Titans: 5 (1992-2001)
- > Titans vs. Dolphins at Nissan Stadium: 2-2
- Last time at Nissan Stadium: DOLPHINS 38 at Titans 10 (10-18-15)
- > Titans vs. Dolphins at Hard Rock Stadium: 3-6
- Last time at Hard Rock Stadium: TITANS 37 at Dolphins 3 (11-11-12)
- First time: DOLPHINS 20 at Oilers 13 (10-23-66)
- Mike Mularkey's record vs. Dolphins: 3-2
- Adam Gase's record vs. Titans: 0-0
- ➤ Mike Mularkey's record vs. Adam Gase: 0-0

### A TITANS VICTORY WOULD ...

- ➤ Give the Titans a 17-19 all-time record against the Dolphins.
- > Give the Titans a 2-1 road record in 2016.
- > Improve QB Marcus Mariota's starting record to 5-12.
- > Improve Mike Mularkey's career record as a head coach to 20-42.



WR Harry Douglas (298 career receptions) needs two receptions to reach 300 for his career.

WHAT TO LOOK FOR THIS WEEK

- KR Marc Mariani (2,514 kickoff return yards with the Titans) needs 79 kickoff return yards to pass Mel Gray (2,592) for the fifth-highest total in franchise history.
- QB Marcus Mariota can record his third career 300-yard passing game.
- QB Marcus Mariota (3,743 career passing yards) needs 257 passing yards to reach 4,000 for his career.
- RB DeMarco Murray can record his 23rd career 100-yard rushing game (including one playoff game) and his second with the Titans.
- RB DeMarco Murray (five total touchdowns in 2016) needs two touchdowns to become the third player in franchise history to record seven touchdowns in the team's first five games of a season, joining Earl Campbell (1979) and Charley Frazier (1966).
- OLB Brian Orakpo can record his third consecutive game with at least one sack.
- K Ryan Succop enters the game with a streak of 22 successful field goals from inside 50 yards, dating back to 2014. Two more would tie Al Del Greco's franchise record of 24, set in 1995–1996.
- TE Delanie Walker (17 touchdown receptions with the Titans) needs one touchdown catch to pass Dave Casper (17) for fourth all-time in franchise history among tight ends.
- ➤ LB Avery Williamson (293 career tackles) needs seven tackles to reach 300 for his career.
- WR Kendall Wright (253 career receptions) needs seven receptions to pass Eddie George (259) for 12th place on the franchise's all-time receptions list.

### **MOST RECENT MATCHUPS**

### 2010 Week 10 • Nov. 14, 2010 • Titans 17 at DOLPHINS 29

Despite a tied game at the half, the Dolphins edge past the Titans after both teams' starting quarterbacks fall to injuries ... An injured Vince Young—back on the field after his replacement Kerry Collins (calf) left the game in the first half—finds Nate Washington for a 14-yard score to pull within three with 1:13 remaining in the third quarter ... Dan Carpenter connects on a 42-yard field goal and Anthony Fasano secures a nine-yard touchdown pass from Tyler Thigpen on ensuing drives to close the game for Miami.

#### 2012 Week 10 • Nov. 11, 2012 • TITANS 37 at Dolphins 3

The Titans scored the game's first 21 points, including a nine-yard touchdown pass from Jake Locker to Kendall Wright and a 17-yard touchdown run by Chris Johnson ... Locker, in his first start in six weeks due to a shoulder injury, added a 26-yard touchdown pass to Jared Cook in the third quarter ... Johnson totaled 126 yards on 23 carries ... The Titans forced four turnovers and intercepted Dolphins rookie Ryan Tannehill three times, including an interception by Colin McCarthy that he returned 49 yards for a touchdown.

#### 2015 Week 6 • Oct. 18, 2015 • DOLPHINS 38 at Titans 10

The Dolphins force four turnovers and record six sacks ... Miami defensive end Cameron Wake records four sacks and two forced fumbles in the first half ... The Dolphins rush for 180 yards, including 113 yards and a touchdown by Lamar Miller ... Dolphins safety Reshad Jones returns an interception 30 yards for a touchdown ... Quarterback Marcus Mariota passes for 219 yards and a touchdown but fumbles twice and throws two interceptions ... Dolphins quarterback Ryan Tannehill passes for 266 yards and two scores.

### **TITANS-DOLPHINS SERIES HISTORY**

This week the Titans and Dolphins will renew a rivalry that began in 1966, when the Dolphins entered the American Football League. The Titans are 16-19 all-time against Miami, including a playoff victory in 1978.

Five of the last seven regular season meetings have been played at Hard Rock Stadium. The clubs met there in the 2004 season opener (Sept. 11), a 17-9 Titans victory that was played on a Saturday rather than Sunday due to the impending landfall of Hurricane Ivan. In 2005, the Dolphins won by a final score of 24-10 on Christmas Eve, followed by a 13-10 Dolphins home victory in 2006 (Sept. 24) and a 29-17 Dolphins victory in 2010 (Nov. 14). Most recently, the two teams squared off on Nov. 11, 2012. In that game, the Titans forced four turnovers en route to a 37-3 victory, which tied for the 12th largest margin of victory in Titans/Oilers history.

The last meeting at Nissan Stadium occurred on Oct. 18, 2015, when the Dolphins defeated the Titans 38-10. The Dolphins forced four turnovers and produced six sacks on defense in the contest, while on the other side of the ball they generated 434 total yards, including 180 rushing yards.

The Dolphins began play in 1966 as the American Football League's first expansion franchise. Playing the Dolphins twice a year from 1966-69, the Oilers won five of eight games before 1970, when the Oilers moved to the newly-formed AFC Central Division and the Dolphins began play in the AFC East.

The teams have met in the postseason just once. In 1978, the Oilers defeated the Dolphins 17-9 at the Orange Bowl for Houston's first playoff win since 1961. The Oilers continued their postseason play on the road, winning at New England before falling to Pittsburgh in the AFC Championship Game. Earlier in the 1978 season, the Oilers and the Dolphins were featured in a memorable Monday Night game, a 35-30 Oilers win that included four rushing touchdowns by **Earl Campbell**.

### ALL-TIME SERIES RESULTS

# TITANS vs. DOLPHINS Dolphins lead 19-16, including playoffs

Date	Site	W/L	Score	Date	Site	W/L	Score
10-23-66	Hou	L	13-20	9-8-85	Hou	W	26-23
12-18-66	Mia	L	28-29	11-2-86	Mia	L	7-28
12-3-67	Hou	W	17-14	10-1-89	Hou	W	39-7
12-23-67	Mia	W	41-10	10-20-91	Mia	W	17-13
9-14-68	Mia	W	24-10	11-22-92	Mia	L	16-19
10-6-68	Hou	L	7-24	11-17-96	Hou	L	20-23
9-28-69	Hou	W	22-10	9-7-97	Mia	L	13-16 OT
11-23-69	Mia	W	32-7	11-7-99	Mia	L	0-17
9-27-70	Hou	L	10-20	9-9-01	Ten	L	23-31
9-24-72	Mia	L	13-34	11-9-03	Ten	W	31-7
11-16-75	Hou	W	20-19	9-11-04	Mia	W	17-7
10-2-77	Mia	L	7-27	12-24-05	Mia	L	10-24
11-20-78	Hou	W	35-30	9-24-06	Mia	L	10-13
12-24-78	Mia	W 1	7-9 (WC)	12-20-09	Ten	W	27-24 OT
11-5-79	Mia	W	9-6	11-14-10	Mia	L	17-29
9-20-81	Hou	L	10-16	11-11-12	Mia	W	37-3
12-4-83	Hou	L	17-24	10-18-15	Ten	L	10-38
10-14-84	Mia	L	10-28				





### TITANS-DOLPLHINS: THE LAST MEETING

Tennessee Titans at Miami Dolphins

### MIAMI DOLPHINS 38 at Tennessee Titans 10

Sunday, Oct. 18, 2015 Nissan Stadium, Nashville, Tenn.

### CLICK FOR: VIDEO | PLAY-BY-PLAY | QUOTES

In their first game under interim head coach Dan Campbell, the Miami Dolphins built a commanding lead in the first half and never looked back, ultimately prevailing by a final score of 38-10.

The Dolphins defense rarely allowed the Titans and rookie quarterback Marcus Mariota to get comfortable. They forced a total of four turnovers - two fumbles and two interceptions - and sacked Titans quarterbacks six times, including five sacks in the first half. Left defensive end Cameron Wake was the primary antagonist, recording four sacks in the first half and forcing two fumbles, both of which were recovered by the Dolphins.

The Titans were outgained in total yardage 434 to 299 and lost the time of possession battle for the first time in 2015 (31:53 to 28:07). On third down, the Miami defense limited them to two conversions on 10 attempts.

The Dolphins rushing offense also keyed their efforts in taking control from the beginning. Miami ball carriers combined for 180 yards on the ground, including 113 rushing yards on 19 carries by tailback Lamar Miller. Miller's first half alone consisted of 13 attempts for 99 yards and a touchdown.

Dolphins quarterback Ryan Tannehill engineered five scoring drives, including a 97-yard touchdown march in the fourth quarter that helped finally put the game out of reach. He was 22-of-29 passing for 266 yards and two touchdowns, although the Titans were able to victimize him for two interceptions to help stay within striking distance for through three quarters. But in the end, the Dolphins' attack proved too much on both sides of the

Each team scored on its first possession of the game, beginning with Miami's seven-play, 80-yard series, which featured a 22-yard pass from Tannehill to wide receiver Rishard Matthews and a 22-yard touchdown run on an end-around by wide receiver Jarvis Landry.

The Titans followed with a 10-play, 61-yard series. Running back Dexter McCluster gained 22 yards on a run before the drive stalled, and the Titans settled for a 37-yard field goal by Ryan Succop. They would not score again until the end of the third guarter.

Following a 30-yard field goal by Dolphins kicker Andrew Franks, the two teams combined for three straight turnovers in the second quarter. The Titans drove into Miami territory, but a strip-sack by Wake led to a Dolphins recovery. Three plays later, Tannehill was intercepted by Titans safety Michael Griffin, only to have Wake's second forced fumble come moments later to return possession to Miami. Miller's subsequent sevenvard touchdown run made the score 17-3.

The Dolphins were positioned to add to the lead late in the first half, but nickel cornerback Coty Sensabaugh ended the threat with an interception at the Tennessee 26-yard line.

In the second half, the Miami defense provided yet another big play. Dolphins safety **Reshad Jones** stepped in front of a pass from Mariota to tight end Delanie Walker and raced 30 yards to the end zone.

Late in the third quarter, the Titans took advantage of good field



Brian Orakpo recorded a sack against the Dolphins in 2015.

position to finally get back on the scoreboard. Scrimmaging from their own 48-yard line, Mariota found wide receiver Dorial Green-Beckham for a 32yard pass, leading to a three-yard touchdown toss from Mariota to running back Dexter McCluster.

With momentum on their side and trailing by 14 points, the Titans once again found themselves in Miami territory early in the fourth stanza. However, when Mariota tried to connect with tight end Anthony Fasano down the field, Dolphins cornerback Brent Grimes made a leaping interception at the three-yard line.

As a result, Tannehill directed a nine-play, 97-yard drive, culminating with a two-yard touchdown pass to tight end Dion Sims. On their next series, the visitors tacked on a final 12-yard touchdown from Tannehill to tight end Jordan Cameron to provide the final score of the afternoon.

### SCORING AND STATISTICS

Miami	10	7	7	14	38
Tennessee	. 3	0	7	0	10

TEAM	SCORING PLAY	
Dolphins	J. Landry 22 yd. run (A. Franks kick)	1-10:39
Titans	R. Succop 37 yd. Field Goal	1-5:28
Dolphins	A. Franks 30 yd. Field Goal	1-0:06
Dolphins	L. Miller 7 yd. run (A. Franks kick)	2-5:07
Dolphins	R. Jones 30 yd. interception return (A. Franks kick)	3-5:40
Titans	D. McCluster 3 yd. pass from M. Mariota (R. Succop kick)	3-0:00
Dolphins	D. Sims 2 yd. pass from R. Tannehill (A. Franks kick)	4-7:38
Dolphins	J. Cameron 12 yd. pass from R. Tannehill (A. Franks kick)	4-1:54

Missed FG: None Attendance: 62,342 Time of Game: 3:06 Weather: Sunny, 56° F, wind from S 8 mph

	Dolphins	Titans
First downs	26	22
3rd-down conversion-att	5-9	2-10
4th-down conversion-att	0-0	1-2
Total yards	434	299
Rushing yards	180	63
Passing yards	254	236
Passes-compInt.	29-22-2	41-26-2
Sacked-yards	2/12	6/46
Punts-avg.	3-43.7	3-41.7
Punt return yards	1-6	1-14
Kickoff return yards	2-45	3-79
Fumbles-lost	0-0	2-2
Penalties-yards	9-97	7-50
Field goals made-att	1-1	1-1
Time of possession	31:53	28:07

RUSHING											
DOLPHINS	Att	Yds	Lg	TD	TITANS	Att	Yds	Lg	TD		
L.Miller	19	113	22	1	A.Andrews	9	23	8	0		
J.Gray	7	24	7	0	D.McCluster	5	23	16	0		
J.Landry	2	24	22	1	B.Sankey	3	13	9	0		
R.Tannehill	2	14	10	0	Z.Mettenberger	1	4	4	0		
D.Williams	2	5	4	0	_						
TOTALS	32	180	22	2	TOTALS	18	63	16	0		

**PASSING** 

Yd TD-I

**TITANS** 

Att ComYd

TD-I

**DOLPHINS** 

Att Com

R. Tannehill	29	22	266	2-2	M. Mariota	33	21	219	1-2
					Z. Mettenberger	8	5	63	0-0
TOTALS	29	22	266	2-2	TOTALS	41	26	282	1-2
				DECE	IVING				
DOLPHINS	Rec	Yds	Lg	TD	TITANS	Rec	Yds	Lg	TD
R.Matthews	6	85	24	0	D.Walker	8	97	25	0
D.Sims	4	33	16	1	K.Wright	4	34	16	0
J.Landry	3	42	19	0	D.Green-Beckhar	n 3	57	32	0
J.Cameron	3	30	13	1	J.Hunter	3	54	23	0
K.Stills	2	46	38	0	D.McCluster	3	19	14	1
L.Miller	2	5	4	0	A.Fasano	2	1	10	0
G.Jennings	1	13	13	0	H.Douglas	1	11	11	0
J.Gray	1	12	12	0	B.Sankey	1	7	7	0
					A.Andrews	1	2	2	0
TOTALS	22	266	38	2	TOTALS	26	282	32	1

### **INDIVIDUAL DEFENSE**

(Titans - Coaching Stats; Opponents - Press Box Stats)

TITANS - Leading Tacklers: Z. Brown 14, W. Woodyard 11, D. Searcy 8. Sacks: W. Woodyard 1, B. Orakpo 1. Int: M. Griffin 1, C. Sensabaugh 1, FF: None, FR: None,

DOLPHINS- Leading Tacklers: K. Misi 8-6-2, R. Jones 8-5-3, J. Jenkins 7-4-3. Sacks: C. Wake 4, O. Vernon 1, J. Kovacs 1. Int: R. Jones 1, B. Grimes 1. FF: C. Wake 2. FR: J. Jenkins 1, J. Taylor 1.

Miami

1-3

65

14

46

5

NFL/Avg

78.3

21.9

49.0

7.4

 Ack/ Lost
 Rtg

 7/
 41
 73.9

 11/
 73
 87.3

### 2016 TALE OF THE TAPE

Tenn.

1-3

76

27

43

6

3016 Regular Season Week 5

**OFFENSE** 

GAMES (Won-Lost) FIRST DOWNS

Rushing

Passing

Penalty

YDS GAINED (tot)   1392		6	5	7.4
RUSHING (net) 508 311 399.3 Avg per Game 127.0 77.8 103.1 Rushes 107 74 99.8 Yards per Rush 4.7 4.2 4.0 PASSING (net) 884 1008 971.7 Avg per Game 221.0 252.0 250.8 Passes Att. 136 138 140.5 Completed 80 88 89.1 Pct Completed 58.8 63.8 63.4 Yards Gained 925 1081 1025.8 Sacked 7 11 8.6 Yards Copp Ret 95 1081 1025.8 Sacked 7 11 8.6 Yards Copp Ret 95 48 36.8 Opp TDs on Int 1 1 0.3 PUNTS 19 24 17.6 Avg Yards Copp Ret 95 48 36.8 Opp TDs on Int 1 1 0.3 PUNTS 19 24 17.6 Avg Yards 49.5 48.5 46.1 PUNT RETURNS 7 8 7.3 Avg Return 8.6 7.3 10.6 Returned for TD 0 0 0.1 KICKOFF RETURNS 12 8 7.6 Avg Return 22.3 22.0 21.5 Returned for TD 0 0 0.0 PENALTIES 33 24 27.4 Yards Penalized 256 224 240.0 FUMBLES BY 5 7 4.8 Fumbles Lost 0 3 2.3 POSS. TIME (avg) 30:59 24:19 30:00 TOUCHDOWNS 7 9 9.9 Rushing 3 3 3.3 Passing 4 6 5.9 Returns 0 0 0.7 EXTRA-PT KICKS 5/5 8/8 95% 2-PT CONVERSIONS 7/2 9 7.4 9 PASSING 49 PASSING 49 POP FURST DOWNS 7 9 9.9 Rushing 19 27 21.9 Passing 49 54 49.0 PP FIRST DOWNS 7 9 9.9 Rushing 19 27 21.9 Passing 49 54 49.0 PP PASSING(net) 440 519 39.8 Rushing 19 27 21.9 Passing 49 54 49.0 PP PASSING(net) 440 519 39.8 Rushing 19 27 21.9 Passing 49 54 49.0 PP PASSING(net) 440 519 39.8 PASSES Att. 145 147 140.5 Completed 86 97 Resturned for TD 0 0 0.3 Copp Passing 49 54 49.0 PP PASSING(net) 440 519 39.8 Rushing 19 27 21.9 Passing 49 54 49.0 PP PASSING(net) 440 519 39.8 Rushing 19 27 21.9 Passing 49 54 49.0 PP PASSING(net) 440 519 39.8 Rushing 19 27 21.9 Passing 49 54 49.0 PP PASSING(net) 440 519 39.9 Rushing 19 27 21.9 PASSING(net) 440 519 39.9 Rushing 19 27 21.9 Passing 49 54 49.0 PP PASSING(net) 440 519 39.9 Rushing 19 27 21.9 Passing 49 54 49.0 PP PASSING(net) 440 519 39.9 Rushing 19 27 21.9 PASSING(net) 440 519 39.9 Rushing 19 27 21.9 PASSING(net) 440 519 39.9 Rushing 19 27 21.9 PASSING(net) 440 519 39.3 Rushing 19 27 21.9 PASSING(net) 440 519 39.9 Rushing 19 27 21.9 PASSING(net) 440 519 39.9 Rushing 19 27 21.9 PASSING(net) 440 519 39.3 Rushing 19 27 21.9 PASSING(net) 440 519 39.3 Rushing 19 27 21.5 PASSING(net) 440 51		1392	1319	1371.0
Avg per Game 127.0 77.8 103.1 Rushes 107 74 99.8 Yards per Rush 4.7 4.2 4.0 PASSING (net) 884 1008 971.7 Avg per Game 221.0 252.0 250.8 Passes Att. 136 138 140.5 Completed 80 88 89.1 Pct Completed 58.8 63.8 63.4 Yards Gained 925 1081 1025.8 Sacked 7 11 8.6 Yards Lost 41 73 54.2 Had intercepted 5 5 5 3.4 Had intercepted 5 5 5 3.4 Had intercepted 5 5 5 3.4 Pards Opp Tbs on Int 1 1 0.3 PUNTS 19 24 17.6 Avg Yards Avg Yards 49.5 48.5 46.1 PUNT RETURNS 7 8 7.3 10.6 Returned for TD 0 0 0.1 KICKOFF RETURNS 12 8 7.6 Avg Return 22.3 22.0 21.5 Returned for TD 0 0 0.0 PENALTIES 33 24 27.4 Yards Penalized 256 224 240.0 PUMBLES BY 5 7 4.8 Fumbles Lost 0 3 2.3 POSS. TIME (avg) 30:59 24:19 30:00 TOUCHDOWNS 7 9 9.9 Rushing 3 3.3 Avg Passing 4 6 5.9 Returns 0 0 0.7 EXTRA-PT KICKS 5/5 8/8 95% 2-PT CONVERSIONS 7/5 90 78.3 Rushing 19 27 21.9 Passing 49 54 49.0 PP FIRST DOWNS 7/5 90 78.3 Rushing 19 27 21.9 Passing 49 54 49.0 PP RUSHING(net) 440 519 39.8 Passing 49 54 49.0 PP RUSHING(net) 440 519 39.8 Passing 49 54 49.0 PP RUSHING(net) 440 519 39.8 Passing 49 54 49.0 PP FIRST DOWNS 7/5 90 78.3 Rushing 19 27 21.9 Passing 49 54 49.0 PP PASD GAINED 1403 1607 1371.0 Avg per Game 110.0 129.8 103.1 Rushes 100 139 99.8 Yards per Game 240.8 272.0 250.8 Passes Att. 145 147 140.5 COPP FURST DOWNS 7/5 90 78.3 Rushing 19 27 21.9 Passing 49 54 49.0 PP PASDING(net) 440 519 39.9 SAING PASSING(net) 963 1088 971.7 Avg per Game 240.8 272.0 250.8 Passes Att. 145 147 140.5 COPP FURST DOWNS 7/5 90 78.3 Rushing 19 27 21.9 Passing 49 54 49.0 PP PASSING(net) 963 1088 971.7 Avg per Game 240.8 272.0 250.8 Passes Att. 145 147 140.5 COPP FURST DOWNS 7/5 90 78.3 Rushing 19 27 21.9 Passing 49 54 49.0 PP PASSING(net) 963 1088 971.7 Avg per Game 240.8 272.0 250.8 Passes Att. 145 147 140.5 COPP FURST DOWNS 7/5 90 78.3 Rushing 19 27 21.9 Passing 49 54 49.0 PP PASSING(net) 963 1088 971.7 Avg per Game 240.8 272.0 250.8 Passes Att. 145 147 140.5 COPP FURST DOWNS 7/5 90 36.8 Rushing 10 99.8 34.9 35.8 Passing 4 5 5.9 36.0 0.3 3.9 Passing 4 5 5.5 5.5 5.5 6.0 0.0 0.3 3.0 0.				
Rushes 107 74 99.8 Yards per Rush 4.7 4.2 4.0 PASSING (net) 884 1008 971.7 Avg per Game 221.0 252.0 250.8 Passes Att. 136 138 140.5 Completed 80 88 89.1 Pct Completed 58.8 63.8 63.4 Yards Gained 925 1081 1025.8 Sacked 7 11 8.6 Yards Lost 41 73 54.2 Had intercepted 5 5 5 3.4 Yards Opp Ret 95 48 36.8 Opp TDs on Int 1 1 0.3 PUNTS 19 24 17.6 Avg Yards 49.5 48.5 46.1 PUNT RETURNS 7 8 7.3 Avg Return 8.6 7.3 10.6 Returned for TD 0 0 0.1 KICKOFF RETURNS 12 8 7.6 Avg Return 22.3 22.0 21.5 Returned for TD 0 0 0.0 PENALTIES 33 24 27.4 Yards Penalized 256 224 240.0 FUMBLES BY 5 7 4.8 Fumbles Lost 3 4 2.3 Opp Fumbles 0 9 4.8 Opp Fum Lost 0 9 4.8 Opp Fum Lost 0 9 9.9 Rushing 3 3.3 Passing 4 6 5.9 Returns 0 0 0.7 EXTRA-PT KICKS 5/5 8/8 95% 2-PT CONVERSIONS 7/6 3/4 6/8 POPP FIRST DOWNS 75 90 78.3 Rushing 19 27 21.9 Passing 49 54 8.9 OPP PARDS GAINED 1403 1607 1371.0 Avg per Game 110.0 129.8 103.1 Rushes 10 139 99.8 Yards per Game 110.0 129.8 103.1 Rushes 10 139 99.8 Yards per Game 110.0 129.8 103.1 Rushes 10 139 99.8 Yards per Game 110.0 129.8 103.1 Rushes 10 139 99.8 Yards per Game 110.0 129.8 103.1 Rushes 10 139 99.8 Yards per Game 110.0 129.8 103.1 Rushes 10 139 99.8 Yards per Game 110.0 129.8 103.1 Rushes 10 139 99.8 Yards per Game 240.8 272.0 250.8 Passes Att. 145 147 40.5 OPP PUSHING(net) 440 519 399.3 Avg per Game 110.0 129.8 103.1 Rushes 10 139 99.8 Yards per Rush 4 4 3.7 4.0 OPP PASSING(net) 963 1088 971.7 Avg per Game 240.8 272.0 250.8 Passes Att. 145 147 140.5 Completed 86 97 89.1 Passing 4 1 3.4 Yards Returned 9 9 36.8 Rushing 19 27 21.9 Passes Att. 145 147 140.5 Completed 86 97 89.1 Passing 4 1 3.4 Yards Returned 9 9 36.8 Rushing 19 27 21.9 Passes Att. 145 147 140.5 Completed 86 97 89.1 Passing 4 1.9 9.6 10.6 OPP KICKOFF RET 5 5 7.6 Avg return 14.9 9.6 10.6 OPP FINST DOWN 8 8 8 9.9 PRUSHING 14 9 9.6 10.6 OPP FINST DOWN 8 8 8 9.9 PRUSHING 14 9 9.6 10.6 OPP FINST DOWN 8 8 8 9.9 PRUSHING 14 9 9.6 10.6 OPP FINST DOWN 8 8 8 9.9 PRUSHING 14 9 9.6 10.6 OPP FINST DOWN 8 8 8 9.9 PRUSHING 14 9 9.6 10.6 OPP FINST DOWN 8 8 8	` '		311	
Yards per Rush         4.7         4.2         4.0           PASSING (net)         884         1008         971.7           Avg per Game         221.0         252.0         250.8           Passes Att.         136         138         140.5           Completed         80         88         89.1           Pct Completed         58.8         63.8         63.4           Yards Cained         925         1081         1025.8           Sacked         7         11         8.6           Yards Lost         41         73         54.2           Had intercepted         5         5         3.4           Yards Lost         41         73         54.2           Had intercepted         5         5         3.4           Yards Opp Ret         95         48         36.8           Opp TDs on Int         1         1         0.3           PUNTS         9         24         17.6           Avg Yards         49.5         48.5         46.1           PUNTS         19         24         17.6           Avg Return         22.3         22.0         21.5           Returned for TD	Avg per Game	127.0	77.8	103.1
PASSING (net) 884 1008 971.7 Avg per Game 221.0 252.0 250.8 Passes Att. 136 138 140.5 Completed 80 88 89.1 PCt Completed 58.8 63.8 63.4 Yards Gained 925 1081 1025.8 Sacked 7 11 8.6 Yards Lost 41 73 54.2 Had intercepted 5 5 5 3.4 Yards Opp Ret 95 48 36.8 Opp TDs on Int 1 1 0.3 PUNTS 19 24 17.6 Avg Yards 49.5 48.5 46.1 PUNT RETURNS 7 8 7.3 Avg Return 8.6 7.3 10.6 Returned for TD 0 0.1 KICKOFF RETURNS 12 8 7.6 Avg Return 22.3 22.0 21.5 Returned for TD 0 0.0 PENALTIES 33 24 27.4 Yards Penalized 256 224 240.0 FUMBLES BY 5 7 4.8 Fumbles Lost 3 4 2.3 Opp Fum Lost 0 9 4.8 Opp Fum Lost 0 9 4.8 Opp Fum Lost 0 9 9.9 Rushing 3 3 3.3 Passing 4 6 5.9 Returns 0 0 0.7 EXTRA-PT KICKS 5/5 8/8 95% 2-PT CONVERSIONS 0/2 0/0 629% FIELD GOALS/FGA 5/6 3/4 49.0 PENALT DOWNS 7 9 9.9 Passing 49 54 49.0 PENALT ON Avg Per Game 110.0 129.8 Rushing 19 27 21.9 Passing 49 54 49.0 Penalty 7 9 7.4 OPP YARDS GAINED 1403 1607 1371.0 Avg per Game 110.0 129.8 103.1 Rushes 100 139 99.8 OPP RUSHING(net) 440 519 399.3 Avg per Game 350.8 401.8 353.8 OPP RUSHING(net) 440 519 399.3 Avg per Game 110.0 129.8 103.1 Rushes 100 139 99.8 Vards per Rush 4, 4, 3, 7, 4.0 OPP PASSING(net) 963 1088 971.7 Avg per Game 240.8 272.0 250.8 Passes Att. 145 147 140.5 Completed 86 97 89.1 Pats Market 149 9.6 OPP FUNT RETURNS 11 10 7.3 Avg return 14.9 9.6 OPP FUNT RETURNS 11 10 7.3 Avg return 14.9 9.6 OPP FUNT RETURNS 11 10 7.3 Avg return 14.9 9.6 OPP FUNT RETURNS 11 10 7.3 Avg return 14.9 9.6 OPP FUNT RETURNS 11 10 7.3 Avg return 14.9 9.6 OPP FUNT RETURNS 11 10 7.3 Avg return 14.9 9.6 OPP FUNT RETURNS 11 10 7.3 Avg return 14.9 9.6 OPP FUNT RETURNS 11 10 7.3 Avg return 14.9 9.6 OPP FUNT RETURNS 11 10 7.3 Avg return 14.9 9.6 OPP FUNT RETURNS 11 10 7.3 Avg return 14.9 9.6 OPP FUNT RETURNS 11 10 7.3 Avg return 14.9 9.6 OPP FUNT RETURNS 11 10 7.3 Avg return 14.9 9.6 OPP FUNT RETURNS 11 10 7.3 Avg return 14.9 9.6 OPP FUNT RETURNS 11 10 7.3 Avg return 14.9 9.6 OPP FUNT RETURNS 11 10 7.3 Avg return 14.9 9.6 OPP FUNT RETURNS 11 10 7.3 Avg return 14.9 9.6 OPP FUNT RETURNS 11 2 3.3 OP	Rushes	107	74	99.8
Avg per Game	Yards per Rush	4.7	4.2	4.0
Passes Att.         136         138         140.5           Completed         80         88         89.1           Pct Completed         58.8         63.8         63.4           Yards Gained         925         1081         1025.8           Sacked         7         11         8.6           Yards Lost         41         73         54.2           Had intercepted         5         5         3.4           Yards Opp Ret         95         48         36.8           Opp TDs on Int         1         1         0.3           PUNTS         19         24         17.6           Avy Yards         49.5         48.5         46.1           PUNT RETURNS         7         8         7.3           Avg Return         8.6         7.3         10.6           Returned for TD         0         0         0.1           KICKOFF RETURNS         12         8         7.6           Avg Return         22.3         22.0         21.5           Returned for TD         0         0         0.0           PENALTIES         33         24         27.4           Yards Penalized         25	PASSING (net)	884	1008	971.7
Passes Att.   136   138   140.5		221.0	252.0	250.8
Completed         80         88         89.1           Pct Completed         58.8         63.8         63.4           Yards Gained         925         1081         1025.8           Sacked         7         11         8.6           Yards Lost         41         73         54.2           Had intercepted         5         5         3.4           Yards Opp Ret         95         48         36.8           Opp TDs on Int         1         1         0.3           PUNTS         19         24         17.6           Avg Yards         49.5         48.5         46.1           PUNT RETURNS         7         8         7.3           Avg Return         8.6         7.3         10.6           Returned for TD         0         0         0.1           KICKOFF RETURNS         12         8         7.6           Avg Return         22.3         22.0         21.5           Returned for TD         0         0         0.0           PENALTIES         33         24         27.4           Yards Penalized         256         224         240.0           FUMBLES BY         5 </th <th>o.</th> <th>136</th> <th>138</th> <th>140.5</th>	o.	136	138	140.5
Pct Completed         58.8         63.8         63.4           Yards Gained         925         1081         1025.8           Sacked         7         11         8.6           Yards Lost         41         73         54.2           Had intercepted         5         5         3.4           Yards Opp Ret         95         48         36.8           Opp TDs on Int         1         1         0.3           PUNTS         19         24         17.6           Avg Yards         49.5         48.5         46.1           PUNT RETURNS         7         8         7.3           Avg Return         8.6         7.3         10.6           Returned for TD         0         0         0.1           KICKOFF RETURNS         12         8         7.6           Avg Return         22.3         22.0         22.15           Returned for TD         0         0         0.0           PENALTIES         33         24         27.4           Yards Penalized         256         224         240.0           FUMBLES BY         5         7         4.8           Fumbles Lost         3<		80	88	
Yards Gained         925         1081         1025.8           Sacked         7         11         8.6           Yards Lost         41         73         54.2           Had intercepted         5         5         3.4           Yards Opp Ret         95         48         36.8           Opp TDs on Int         1         1         0.3           PUNTS         19         24         17.6           Avg Yards         49.5         48.5         46.1           PUNT RETURNS         7         8         7.3           Avg Return         8.6         7.3         10.6           Returned for TD         0         0         0.1           KICKOFF RETURNS         12         8         7.6           Avg Return         22.3         22.0         21.5           Returned for TD         0         0         0.0           PENALTIES         33         24         27.4           Yards Penalized         256         224         240.0           FUMBLES BY         5         7         4.8           Fumbles Lost         3         4         2.3           Opp Fum Lost         0				
Sacked         7         11         8.6           Yards Lost         41         73         54.2           Had intercepted         5         5         3.4           Yards Opp Ret         95         48         36.8           Opp TDs on Int         1         1         0.3           PUNTS         19         24         17.6           Avg Yards         49.5         48.5         46.1           PUNT RETURNS         7         8         7.3           Avg Return         8.6         7.3         10.6           Returned for TD         0         0         0.1           KICKOFF RETURNS         12         8         7.6           Avg Return         22.3         22.0         21.5           Returned for TD         0         0         0.0           PENALTIES         33         24         27.4           Yards Penalized         256         224         240.0           FUMBLES BY         5         7         4.8           Fumbles Lost         3         4         2.3           Opp Fum Lost         0         3         2.3           POSS. TIME (avg)         30:59	·			
Yards Lost         41         73         54.2           Had intercepted         5         5         3.4           Yards Opp Ret         95         48         36.8           Opp TDs on Int         1         1         0.3           PUNTS         19         24         17.6           Avg Yards         49.5         48.5         46.1           PUNT RETURNS         7         8         7.3           Avg Return         8.6         7.3         10.6           Returned for TD         0         0         0.1           KICKOFF RETURNS         12         8         7.6           Avg Return         22.3         22.0         21.5           Returned for TD         0         0         0.0           PENALTIES         33         24         27.4           Yards Penalized         256         224         240.0           FUMBLES BY         5         7         4.8           Fumbles Lost         3         4         2.3           Opp Fum Lost         0         9         4.8           Opp Fum Lost         0         3         2.3           OPS. TIME (avg)         30:59				
Had intercepted				
Yards Opp Ret Opp TDs on Int Opp TDs on Int         1         1         0.3           PUNTS         19         24         17.6           Avg Yards         49.5         48.5         46.1           PUNT RETURNS         7         8         7.3           Avg Return         8.6         7.3         10.6           Returned for TD         0         0         0.1           KICKOFF RETURNS         12         8         7.6           Avg Return         22.3         22.0         21.5           Returned for TD         0         0         0.0           PENALTIES         33         24         27.4           Avg Return         22.3         22.0         21.5           Returned for TD         0         0         0.0           PENALTIES         33         24         27.4           Yards Penalized         256         224         240.0           FUMBLES BY         5         7         4.8           Fumbles Lost         3         4         2.3           Opp Fum Lost         0         3         2.3           POSS. TilME (avg)         30:59         24:19         30:00				
Opp TDs on Int PUNTS         19         24         17.6           Avg Yards         49.5         48.5         46.1           PUNT RETURNS         7         8         7.3           Avg Return         8.6         7.3         10.6           Returned for TD         0         0         0.1           KICKOFF RETURNS         12         8         7.6           Avg Return         22.3         22.0         21.5           Returned for TD         0         0         0.0           PENALTIES         33         24         27.4           Yards Penalized         256         224         240.0           FUMBLES BY         5         7         4.8           Fumbles Lost         3         4         2.3           Opp Fumbles         0         9         4.8           Opp Fum Lost         0         3         2.3           POSS. TIME (avg)         30:59         24:19         30:00           TOUCHDOWNS         7         9         9.9           Rushing         3         3         3.3           Passing         4         6         5.9           Returns         0	•			
PUNTS				
Avg Yards			-	
PUNT RETURNS 7 8 7.3 Avg Return 8.6 7.3 10.6 Returned for TD 0 0 0.1 KICKOFF RETURNS 12 8 7.6 Avg Return 22.3 22.0 21.5 Returned for TD 0 0 0.0 PENALTIES 33 24 27.4 Yards Penalized 256 224 240.0 FUMBLES BY 5 7 4.8 Fumbles Lost 3 4 2.3 Opp Fumbles 0 9 4.8 Opp Fum Lost 0 3 2.3 POSS. TIME (avg) 30:59 24:19 30:00 TOUCHDOWNS 7 9 9.9 Rushing 3 3 3.3 Passing 4 6 5.9 Returns 0 0 0.7 EXTRA-PT KICKS 5/5 8/8 95% 2-PT CONVERSIONS 0/2 0/0 62% FIELD GOALS/FGA 5/6 3/4 6/8 POINTS SCORED 62 71 88.6  DEFENSE Tenn. Miami NFL/Avg POINTS ALLOWED 84 89 88.6 OPP FIRST DOWNS 75 90 78.3 Rushing 19 27 21.9 Passing 49 54 49.0 Penalty 7 9 7.4 OPP YARDS GAINED 1403 1607 1371.0 Avg per Game 350.8 401.8 353.8 OPP RUSHING(net) 440 519 399.3 Avg per Game 110.0 129.8 103.1 Rushes 100 139 99.8 Yards per Rush 4.4 3.7 4.0 OPP PASSING(net) 963 1088 971.7 Avg per Game 240.8 272.0 250.8 Passes Att. 145 147 140.5 Completed 86 97 89.1 Passes Att. 145 147 140.5 Completed 86 97 89.1 Passes Att. 145 147 140.5 Completed 86 97 89.1 Passes Att. 145 147 140.5 Completed 86 97 89.1 Passes Att. 145 147 140.5 Completed 86 97 89.1 Passes Att. 145 147 140.5 Completed 86 97 89.1 Passes Att. 145 147 140.5 Completed 86 97 89.1 Passes Att. 145 147 140.5 Completed 99 9 36.8 Returned for TD 0 0 0.3 OPP PUNT RETURNS 11 10 7.3 Avg return 14.9 9.6 10.6 OPP KICKOFF RET 5 5 7.6 Avg return 28.0 18.0 21.5 OPP TOUCHDOWNS 8 8 9.9 Rushing 1 2 3.3 Passing 4 5 5.9				
Avg Return Returned for TD         8.6         7.3         10.6           Returned for TD         0         0         0.1           KICKOFF RETURNS         12         8         7.6           Avg Return         22.3         22.0         21.5           Returned for TD         0         0         0.0           PENALTIES         33         24         27.4           Yards Penalized         256         224         240.0           FUMBLES BY         5         7         4.8           Fumbles Lost         3         4         2.3           Opp Fumbles         0         9         4.8           Opp Fum Lost         0         3         2.3           POSS. TIME (avg)         30:59         24:19         30:00           TOUCHDOWNS         7         9         9.9           Rushing         3         3         3.3           Passing         4         6         5.9           Returns         0         0         0.7           EXTRA-PT KICKS         5/5         8/8         95%           2-PT CONVERSIONS         0/2         0/0         62%           FIELD GOALS/FGA				
Returned for TD         0         0         0.1           KICKOFF RETURNS         12         8         7.6           Avg Return         22.3         22.0         21.5           Returned for TD         0         0         0.0           PENALTIES         33         24         27.4           Yards Penalized         256         224         240.0           FUMBLES BY         5         7         4.8           Fumbles Lost         3         4         2.3           Opp Fumbles         0         9         4.8           Opp Fum Lost         0         3         2.3           Poss         4         6         5.9           Rushing         3         3         3         3.3           Returns         0         0				
KICKOFF RETURNS         12         8         7.6           Avg Return         22.3         22.0         21.5           Returned for TD         0         0         0.0           PENALTIES         33         24         27.4           Yards Penalized         256         224         240.0           FUMBLES BY         5         7         4.8           Fumbles Lost         3         4         2.3           Opp Fum Lost         0         9         4.8           Opp Fum Lost         0         9         4.8           Opp Fum Lost         0         3         2.3           POSS. TIME (avg)         30:59         24:19         30:00           TOUCHDOWNS         7         9         9.9           Rushing         3         3         3.3           Passing         4         6         5.9           Returns         0         0         0.7           EXTRA-PT KICKS         5/5         8/8         95%           2-PT CONVERSIONS         0/2         0/0         62%           FIELD GOALS/FGA         5/6         3/4         6/8           POINTS ALLOWED         84	<u> </u>			
Avg Return Returned for TD         0         0         0.0           PENALTIES         33         24         27.4           Yards Penalized         256         224         240.0           FUMBLES BY         5         7         4.8           Fumbles Lost         3         4         2.3           Opp Fumbles         0         9         4.8           Opp Fum Lost         0         3         2.3           POSS. TIME (avg)         30:59         24:19         30:00           TOUCHDOWNS         7         9         9.9           Rushing         3         3         3.3         3.3           Passing         4         6         5.9         8           Returns         0         0         0.7         EXTRA-PT KICKS         5/5         8/8         95%           2-PT CONVERSIONS         0/2         0/0         62%         62         71         88.6           POINTS SCORED         62         71         88.6         6         7         88.6           OPP FIRST DOWNS         75         90         78.3         7         88.6         6         9         7         4.4         0				
Returned for TD         0         0         0.0           PENALTIES         33         24         27.4           Yards Penalized         256         224         240.0           FUMBLES BY         5         7         4.8           Fumbles Lost         3         4         2.3           Opp Fumbles         0         9         4.8           Opp Fumbles         0         3         2.3           POSS. TiME (avg)         30:59         24:19         30:00           TOUCHDOWNS         7         9         9.9           Rushing         3         3         3.3           Passing         4         6         5.9           Returns         0         0         0.7           EXTRA-PT KICKS         5/5         8/8         95%           2-PT CONVERSIONS         0/2         0/0         <	KICKOFF RETURNS	12	8	7.6
PENALTIES         33         24         27.4           Yards Penalized         256         224         240.0           FUMBLES BY         5         7         4.8           Fumbles Lost         3         4         2.3           Opp Fumbles         0         9         4.8           Opp Fum Lost         0         3         2.3           POSS. TIME (avg)         30:59         24:19         30:00           TOUCHDOWNS         7         9         9.9           Rushing         3         3         3.3         3.3           Passing         4         6         5.9         8           Returns         0         0         0.7         62           EXTRA-PT KICKS         5/5         8/8         95%           2-PT CONVERSIONS         0/2         0/0         62%           FIELD GOALS/FGA         5/6         3/4         6/8           POINTS SCORED         62         71         88.6           OPP FIRST DOWNS         75         90         78.3           Rushing         19         27         21.9           Passing         49         54         49.0		22.3	22.0	21.5
Yards Penalized         256         224         240.0           FUMBLES BY         5         7         4.8           Fumbles Lost         3         4         2.3           Opp Fumbles         0         9         4.8           Opp Fum Lost         0         3         2.3           Opp Fum Lost         0         3         2.3           POSS. TIME (avg)         30:59         24:19         30:00           TOUCHDOWNS         7         9         9.9           Rushing         3         3         3.3         3.3           Passing         4         6         5.9         8           Returns         0         0         0.7         EXTRA-PT KICKS         5/5         8/8         95%           2-PT CONVERSIONS         0/2         0/0         62%         62         71         88.6           POINTS SCORED         62         71         88.6         6         68         70         68         68           DEFENSE         Tenn.         Miami         NFL/Avg         NFL/Avg         9         78.3         88.6         0PP FIRST DOWNS         75         90         78.3         78.3         88.6 <th>Returned for TD</th> <th>0</th> <th>0</th> <th>0.0</th>	Returned for TD	0	0	0.0
FUMBLES BY 5 7 4.8 Fumbles Lost 3 4 2.3 Opp Fumbles 0 9 4.8 Opp Fum Lost 0 3 2.3 POSS. TIME (avg) 30:59 24:19 30:00 TOUCHDOWNS 7 9 9.9 Rushing 3 3 3.3 Passing 4 6 5.9 Returns 0 0 0.7 EXTRA-PT KICKS 5/5 8/8 95% 2-PT CONVERSIONS 0/2 0/0 62% FIELD GOALS/FGA 5/6 3/4 6/8 POINTS SCORED 62 71 88.6  DEFENSE Tenn. Miami NFL/Avg POINTS ALLOWED 84 89 88.6 OPP FIRST DOWNS 75 90 78.3 Rushing 19 27 21.9 Passing 49 54 49.0 Penalty 7 9 7.4 OPP YARDS GAINED 1403 1607 1371.0 Avg per Game 350.8 401.8 353.8 OPP RUSHING(net) 440 519 399.3 Avg per Game 110.0 129.8 103.1 Rushes 100 139 99.8 Yards per Rush 4.4 3.7 4.0 OPP PASSING(net) 963 1088 971.7 Avg per Game 240.8 272.0 250.8 Passes Att. 145 147 140.5 Completed 86 97 89.1 Pct Completed 59.3 66.0 63.4 Sacked 6 10 8.6 Yards Lost 36 69 54.2 INTERCEPTED BY 4 1 3.4 Yards Returned 9 9 36.8 Returned for TD 0 0 0.3 OPP PUNT RETURNS 11 10 7.3 Avg return 14.9 9.6 10.6 OPP KICKOFF RET 5 7.6 Avg return 28.0 18.0 21.5 OPP TOUCHDOWNS 8 8 8 9.9 Rushing 1 2 3.3 Passing 1 2 3.3 Passing 1 2 3.3	PENALTIES	33	24	27.4
Fumbles Lost 3 4 2.3 Opp Fumbles 0 9 4.8 Opp Fum Lost 0 3 2.3 POSS. TIME (avg) 30:59 24:19 30:00 TOUCHDOWNS 7 9 9.9 Rushing 3 3 3.3 Passing 4 6 5.9 Returns 0 0 0.7 EXTRA-PT KICKS 5/5 8/8 95% 2-PT CONVERSIONS 0/2 0/0 62% FIELD GOALS/FGA 5/6 3/4 6/8 POINTS SCORED 62 71 88.6  DEFENSE Tenn. Miami NFL/Avg POINTS ALLOWED 84 89 88.6 OPP FIRST DOWNS 75 90 78.3 Rushing 19 27 21.9 Passing 49 54 49.0 Penalty 7 9 7.4 OPP YARDS GAINED 1403 1607 1371.0 Avg per Game 350.8 401.8 353.8 OPP RUSHING(net) 440 519 399.3 Avg per Game 110.0 129.8 103.1 Rushes 100 139 99.8 Yards per Rush 4.4 3.7 4.0 OPP PASSING(net) 963 1088 971.7 Avg per Game 240.8 272.0 250.8 Passes Att. 145 147 140.5 Completed 86 97 89.1 Pct Completed 59.3 66.0 63.4 Sacked 6 10 8.6 Yards Lost 36 69 54.2 INTERCEPTED BY 4 1 3.4 Yards Returned 9 9 36.8 Returned for TD 0 0 0.3 OPP PUNT RETURNS 11 10 7.3 Avg return 14.9 9.6 10.6 OPP KICKOFF RET 5 5 7.6 Avg return 28.0 18.0 21.5 OPP TOUCHDOWNS 8 8 9.9 Rushing 1 2 3.3 Passing 1 2 3.3	Yards Penalized	256	224	240.0
Opp Fumbles         0         9         4.8           Opp Fum Lost         0         3         2.3           POSS. TIME (avg)         30:59         24:19         30:00           TOUCHDOWNS         7         9         9.9           Rushing         3         3         3.3           Passing         4         6         5.9           Returns         0         0         0.7           EXTRA-PT KICKS         5/5         8/8         95%           2-PT CONVERSIONS         0/2         0/0         62%           FIELD GOALS/FGA         5/6         3/4         6/8           POINTS SCORED         62         71         88.6           DEFENSE         Tenn.         Miami         NFL/Avg           POINTS ALLOWED         84         89         88.6           OPP FIRST DOWNS         75         90         78.3           Rushing         19         27         21.9           Passing         49         54         49.0           Penalty         7         9         7.4           OPP YARDS GAINED         1403         1607         1371.0           Avg per Game         350.8<	FUMBLES BY	5	7	4.8
Opp Fumbles         0         9         4.8           Opp Fum Lost         0         3         2.3           POSS. TIME (avg)         30:59         24:19         30:00           TOUCHDOWNS         7         9         9.9           Rushing         3         3         3.3           Passing         4         6         5.9           Returns         0         0         0.7           EXTRA-PT KICKS         5/5         8/8         95%           2-PT CONVERSIONS         0/2         0/0         62%           FIELD GOALS/FGA         5/6         3/4         6/8           POINTS SCORED         62         71         88.6           DEFENSE         Tenn.         Miami         NFL/Avg           POINTS ALLOWED         84         89         88.6           OPP FIRST DOWNS         75         90         78.3           Rushing         19         27         21.9           Passing         49         54         49.0           Penalty         7         9         7.4           OPP YARDS GAINED         1403         1607         1371.0           Avg per Game         350.8<	Fumbles Lost	3	4	2.3
Opp Fum Lost         0         3         2.3           POSS. TIME (avg)         30:59         24:19         30:00           TOUCHDOWNS         7         9         9.9           Rushing         3         3         3.3           Passing         4         6         5.9           Returns         0         0         0.7           EXTRA-PT KICKS         5/5         8/8         95%           2-PT CONVERSIONS         0/2         0/0         62%           FIELD GOALS/FGA         5/6         3/4         6/8           POINTS SCORED         62         71         88.6           DEFENSE         Tenn.         Miami         NFL/Avg           POINTS ALLOWED         84         89         88.6           OPP FIRST DOWNS         75         90         78.3           Rushing         19         27         21.9           Passing         49         54         49.0           Penalty         7         9         7.4           OPP YARDS GAINED         1403         1607         1371.0           Avg per Game         350.8         401.8         353.8           OPP RUSHING(net)			9	
POSS. TIME (avg)         30:59         24:19         30:00           TOUCHDOWNS         7         9         9.9           Rushing         3         3         3.3           Passing         4         6         5.9           Returns         0         0         0.7           EXTRA-PT KICKS         5/5         8/8         95%           2-PT CONVERSIONS         0/2         0/0         62%           FIELD GOALS/FGA         5/6         3/4         6/8           POINTS SCORED         62         71         88.6           DEFENSE         Tenn.         Miami         NFL/Avg           POINTS ALLOWED         84         89         88.6           OPP FIRST DOWNS         75         90         78.3           Rushing         19         27         21.9           Passing         49         54         49.0           Penalty         7         9         7.4           OPP YARDS GAINED         1403         1607         1371.0           Avg per Game         350.8         401.8         353.8           OPP RUSHING(net)         440         519         399.3           Avg per Game <th></th> <th></th> <th></th> <th></th>				
TOUCHDOWNS         7         9         9.9           Rushing         3         3         3.3           Passing         4         6         5.9           Returns         0         0         0.7           EXTRA-PT KICKS         5/5         8/8         95%           2-PT CONVERSIONS         0/2         0/0         62%           FIELD GOALS/FGA         5/6         3/4         6/8           POINTS SCORED         62         71         88.6           DEFENSE         Tenn.         Miami         NFL/Avg           POINTS ALLOWED         84         89         88.6           OPP FIRST DOWNS         75         90         78.3           Rushing         19         27         21.9           Passing         49         54         49.0           Penalty         7         9         7.4           OPP YARDS GAINED         1403         1607         1371.0           Avg per Game         350.8         401.8         353.8           OPP RUSHING(net)         440         519         399.3           Avg per Game         110.0         129.8         103.1           Rushes				
Rushing         3         3         3.3           Passing         4         6         5.9           Returns         0         0         0.7           EXTRA-PT KICKS         5/5         8/8         95%           2-PT CONVERSIONS         0/2         0/0         62%           FIELD GOALS/FGA         5/6         3/4         6/8           POINTS SCORED         62         71         88.6           DEFENSE         Tenn.         Miami         NFL/Avg           POINTS ALLOWED         84         89         88.6           OPP FIRST DOWNS         75         90         78.3           Rushing         19         27         21.9           Passing         49         54         49.0           Penalty         7         9         7.4           OPP YARDS GAINED         1403         1607         1371.0           Avg per Game         350.8         401.8         353.8           OPP RUSHING(net)         440         519         399.3           Avg per Game         110.0         129.8         103.1           Rushes         100         139         99.8           Yards per Rush <th></th> <th></th> <th></th> <th></th>				
Passing         4         6         5.9           Returns         0         0         0.7           EXTRA-PT KICKS         5/5         8/8         95%           2-PT CONVERSIONS         0/2         0/0         62%           FIELD GOALS/FGA         5/6         3/4         6/8           POINTS SCORED         62         71         88.6           DEFENSE         Tenn.         Miami         NFL/Avg           POINTS ALLOWED         84         89         88.6           OPP FIRST DOWNS         75         90         78.3           Rushing         19         27         21.9           Passing         49         54         49.0           Penalty         7         9         7.4           OPP YARDS GAINED         1403         1607         1371.0           Avg per Game         350.8         401.8         353.8           OPP RUSHING(net)         440         519         399.3           Avg per Game         110.0         129.8         103.1           Rushes         100         139         99.8           Yards per Rush         4.4         3.7         4.0           OPP PAS				
Returns         0         0         0.7           EXTRA-PT KICKS         5/5         8/8         95%           2-PT CONVERSIONS         0/2         0/0         62%           FIELD GOALS/FGA         5/6         3/4         6/8           POINTS SCORED         62         71         88.6           DEFENSE         Tenn.         Miami         NFL/Avg           POINTS ALLOWED         84         89         88.6           OPP FIRST DOWNS         75         90         78.3           Rushing         19         27         21.9           Passing         49         54         49.0           Penalty         7         9         7.4           OPP YARDS GAINED         1403         1607         1371.0           Avg per Game         350.8         401.8         353.8           OPP RUSHING(net)         440         519         399.3           Avg per Game         110.0         129.8         103.1           Rushes         100         139         99.8           Yards per Rush         4.4         3.7         4.0           OPP PASSING(net)         963         1088         971.7				
EXTRA-PT KICKS 5/5 8/8 95% 2-PT CONVERSIONS 0/2 0/0 62% FIELD GOALS/FGA 5/6 3/4 6/8 POINTS SCORED 62 71 88.6     DEFENSE Tenn. Miami NFL/Avg POINTS ALLOWED 84 89 88.6   OPP FIRST DOWNS 75 90 78.3	<u> </u>	•		
2-PT CONVERSIONS         0/2 bits         0/2 bits         0/0 bits         62% bits           FIELD GOALS/FGA FIELD GOALS/FGA FOINTS SCORED         5/6 bits         3/4 bits         6/8 bits           POINTS SCORED         62 bits         71 bits         88.6           DEFENSE Tenn.         Miami Miami Miami Michael         NFL/Avg           POINTS ALLOWED Allows         84 bits         89 bits         88.6           OPP FIRST DOWNS 75 bits         90 bits         78.3         78.3         78.3         78.3         78.3         78.3         78.3         78.3         78.3         78.3         78.3         78.3         78.3         78.3         78.3         78.3         78.3         78.3         78.3         78.3         78.3         78.3         78.3         78.3         78.3         78.3         78.3         78.3         78.3         78.3         78.3         78.3         78.3         78.3         78.3         78.3         78.3         78.3         78.3         78.1         78.9         78.4         79.0         78.3         78.3         78.9         78.4         99.8         78.3         78.9         78.9         78.9         78.4         99.8         78.9         78.1         78.0         78.1				
FIELD GOALS/FGA         5/6         3/4         6/8           POINTS SCORED         62         71         88.6           DEFENSE         Tenn.         Miami         NFL/Avg           POINTS ALLOWED         84         89         88.6           OPP FIRST DOWNS         75         90         78.3           Rushing         19         27         21.9           Passing         49         54         49.0           Penalty         7         9         7.4           OPP YARDS GAINED         1403         1607         1371.0           Avg per Game         350.8         401.8         353.8           OPP RUSHING(net)         440         519         399.3           Avg per Game         110.0         129.8         103.1           Rushes         100         139         99.8           Yards per Rush         4.4         3.7         4.0           OPP PASSING(net)         963         1088         971.7           Avg per Game         240.8         272.0         250.8           Passes Att.         145         147         140.5           Completed         86         97         89.1 <t< th=""><th></th><th></th><th></th><th></th></t<>				
DEFENSE         Tenn.         Miami         NFL/Avg           POINTS ALLOWED         84         89         88.6           OPP FIRST DOWNS         75         90         78.3           Rushing         19         27         21.9           Passing         49         54         49.0           Penalty         7         9         7.4           OPP YARDS GAINED         1403         1607         1371.0           Avg per Game         350.8         401.8         353.8           OPP RUSHING(net)         440         519         399.3           Avg per Game         110.0         129.8         103.1           Rushes         100         139         99.8           Yards per Rush         4.4         3.7         4.0           OPP PASSING(net)         963         1088         971.7           Avg per Game         240.8         272.0         250.8           Passes Att.         145         147         140.5           Completed         86         97         89.1           Pct Completed         59.3         66.0         63.4           Sacked         6         10         8.6				
DEFENSE         Tenn.         Miami         NFL/Avg           POINTS ALLOWED         84         89         88.6           OPP FIRST DOWNS         75         90         78.3           Rushing         19         27         21.9           Passing         49         54         49.0           Penalty         7         9         7.4           OPP YARDS GAINED         1403         1607         1371.0           Avg per Game         350.8         401.8         353.8           OPP RUSHING(net)         440         519         399.3           Avg per Game         110.0         129.8         103.1           Rushes         100         139         99.8           Yards per Rush         4.4         3.7         4.0           OPP PASSING(net)         963         1088         971.7           Avg per Game         240.8         272.0         250.8           Passes Att.         145         147         140.5           Completed         86         97         89.1           Pct Completed         59.3         66.0         63.4           Sacked         6         10         8.6			3/4	6/8
POINTS ALLOWED         84         89         88.6           OPP FIRST DOWNS         75         90         78.3           Rushing         19         27         21.9           Passing         49         54         49.0           Penalty         7         9         7.4           OPP YARDS GAINED         1403         1607         1371.0           Avg per Game         350.8         401.8         353.8           OPP RUSHING(net)         440         519         399.3           Avg per Game         110.0         129.8         103.1           Rushes         100         139         99.8           Yards per Rush         4.4         3.7         4.0           OPP PASSING(net)         963         1088         971.7           Avg per Game         240.8         272.0         250.8           Passes Att.         145         147         140.5           Completed         86         97         89.1           Pct Completed         59.3         66.0         63.4           Sacked         6         10         8.6           Yards Lost         36         69         54.2 <td< th=""><th></th><th></th><th></th><th></th></td<>				
POINTS ALLOWED         84         89         88.6           OPP FIRST DOWNS         75         90         78.3           Rushing         19         27         21.9           Passing         49         54         49.0           Penalty         7         9         7.4           OPP YARDS GAINED         1403         1607         1371.0           Avg per Game         350.8         401.8         353.8           OPP RUSHING(net)         440         519         399.3           Avg per Game         110.0         129.8         103.1           Rushes         100         139         99.8           Yards per Rush         4.4         3.7         4.0           OPP PASSING(net)         963         1088         971.7           Avg per Game         240.8         272.0         250.8           Passes Att.         145         147         140.5           Completed         86         97         89.1           Pct Completed         59.3         66.0         63.4           Sacked         6         10         8.6           Yards Lost         36         69         54.2 <td< th=""><th>POINTS SCORED</th><th>62</th><th>71</th><th>88.6</th></td<>	POINTS SCORED	62	71	88.6
OPP FIRST DOWNS         75         90         78.3           Rushing         19         27         21.9           Passing         49         54         49.0           Penalty         7         9         7.4           OPP YARDS GAINED         1403         1607         1371.0           Avg per Game         350.8         401.8         353.8           OPP RUSHING(net)         440         519         399.3           Avg per Game         110.0         129.8         103.1           Rushes         100         139         99.8           Yards per Rush         4.4         3.7         4.0           OPP PASSING(net)         963         1088         971.7           Avg per Game         240.8         272.0         250.8           Passes Att.         145         147         140.5           Completed         86         97         89.1           Pct Completed         59.3         66.0         63.4           Sacked         6         10         8.6           Yards Lost         36         69         54.2           INTERCEPTED BY         4         1         3.4           Ya				
Rushing         19         27         21.9           Passing         49         54         49.0           Penalty         7         9         7.4           OPP YARDS GAINED         1403         1607         1371.0           Avg per Game         350.8         401.8         353.8           OPP RUSHING(net)         440         519         399.3           Avg per Game         110.0         129.8         103.1           Rushes         100         139         99.8           Yards per Rush         4.4         3.7         4.0           OPP PASSING(net)         963         1088         971.7           Avg per Game         240.8         272.0         250.8           Passes Att.         145         147         140.5           Completed         86         97         89.1           Pct Completed         59.3         66.0         63.4           Sacked         6         10         8.6           Yards Lost         36         69         54.2           INTERCEPTED BY         4         1         3.4           Yards Returned         9         9         36.8           Retur	DEFENSE	Tenn.	Miami	NFL/Avg
Passing         49         54         49.0           Penalty         7         9         7.4           OPP YARDS GAINED         1403         1607         1371.0           Avg per Game         350.8         401.8         353.8           OPP RUSHING(net)         440         519         399.3           Avg per Game         110.0         129.8         103.1           Rushes         100         139         99.8           Yards per Rush         4.4         3.7         4.0           OPP PASSING(net)         963         1088         971.7           Avg per Game         240.8         272.0         250.8           Passes Att.         145         147         140.5           Completed         86         97         89.1           Pct Completed         59.3         66.0         63.4           Sacked         6         10         8.6           Yards Lost         36         69         54.2           INTERCEPTED BY         4         1         3.4           Yards Returned         9         9         36.8           Returned for TD         0         0         0.3	DEFENSE POINTS ALLOWED	Tenn. 84	Miami 89	NFL/Avg 88.6
Penalty         7         9         7.4           OPP YARDS GAINED         1403         1607         1371.0           Avg per Game         350.8         401.8         353.8           OPP RUSHING(net)         440         519         399.3           Avg per Game         110.0         129.8         103.1           Rushes         100         139         99.8           Yards per Rush         4.4         3.7         4.0           OPP PASSING(net)         963         1088         971.7           Avg per Game         240.8         272.0         250.8           Passes Att.         145         147         140.5           Completed         86         97         89.1           Pct Completed         59.3         66.0         63.4           Sacked         6         10         8.6           Yards Lost         36         69         54.2           INTERCEPTED BY         4         1         3.4           Yards Returned         9         9         36.8           Returned for TD         0         0         0.3           OPP PUNT RETURNS         11         10         7.3	DEFENSE POINTS ALLOWED OPP FIRST DOWNS	<b>Tenn.</b> 84 75	<b>Miami</b> 89 90	NFL/Avg 88.6 78.3
OPP YARDS GAINED         1403         1607         1371.0           Avg per Game         350.8         401.8         353.8           OPP RUSHING(net)         440         519         399.3           Avg per Game         110.0         129.8         103.1           Rushes         100         139         99.8           Yards per Rush         4.4         3.7         4.0           OPP PASSING(net)         963         1088         971.7           Avg per Game         240.8         272.0         250.8           Passes Att.         145         147         140.5           Completed         86         97         89.1           Pct Completed         59.3         66.0         63.4           Sacked         6         10         8.6           Yards Lost         36         69         54.2           INTERCEPTED BY         4         1         3.4           Yards Returned         9         9         36.8           Returned for TD         0         0         0.3           OPP PUNT RETURNS         11         10         7.3           Avg return         14.9         9.6         10.6	DEFENSE POINTS ALLOWED OPP FIRST DOWNS Rushing	<b>Tenn.</b> 84 75 19	Miami 89 90 27	NFL/Avg 88.6 78.3 21.9
OPP YARDS GAINED         1403         1607         1371.0           Avg per Game         350.8         401.8         353.8           OPP RUSHING(net)         440         519         399.3           Avg per Game         110.0         129.8         103.1           Rushes         100         139         99.8           Yards per Rush         4.4         3.7         4.0           OPP PASSING(net)         963         1088         971.7           Avg per Game         240.8         272.0         250.8           Passes Att.         145         147         140.5           Completed         86         97         89.1           Pct Completed         59.3         66.0         63.4           Sacked         6         10         8.6           Yards Lost         36         69         54.2           INTERCEPTED BY         4         1         3.4           Yards Returned         9         9         36.8           Returned for TD         0         0         0.3           OPP PUNT RETURNS         11         10         7.3           Avg return         14.9         9.6         10.6	DEFENSE POINTS ALLOWED OPP FIRST DOWNS Rushing Passing	<b>Tenn.</b> 84 75 19	Miami 89 90 27	NFL/Avg 88.6 78.3 21.9
Avg per Game         350.8         401.8         353.8           OPP RUSHING(net)         440         519         399.3           Avg per Game         110.0         129.8         103.1           Rushes         100         139         99.8           Yards per Rush         4.4         3.7         4.0           OPP PASSING(net)         963         1088         971.7           Avg per Game         240.8         272.0         250.8           Passes Att.         145         147         140.5           Completed         86         97         89.1           Pct Completed         59.3         66.0         63.4           Sacked         6         10         8.6           Yards Lost         36         69         54.2           INTERCEPTED BY         4         1         3.4           Yards Returned         9         9         36.8           Returned for TD         0         0.3           OPP PUNT RETURNS         11         10         7.3           Avg return         14.9         9.6         10.6           OPP KICKOFF RET         5         5         7.6           Avg return </th <th>DEFENSE POINTS ALLOWED OPP FIRST DOWNS Rushing Passing Penalty</th> <th><b>Tenn.</b> 84 75 19 49</th> <th>Miami 89 90 27 54</th> <th>88.6 78.3 21.9 49.0</th>	DEFENSE POINTS ALLOWED OPP FIRST DOWNS Rushing Passing Penalty	<b>Tenn.</b> 84 75 19 49	Miami 89 90 27 54	88.6 78.3 21.9 49.0
OPP RUSHING(net)         440         519         399.3           Avg per Game         110.0         129.8         103.1           Rushes         100         139         99.8           Yards per Rush         4.4         3.7         4.0           OPP PASSING(net)         963         1088         971.7           Avg per Game         240.8         272.0         250.8           Passes Att.         145         147         140.5           Completed         86         97         89.1           Pct Completed         59.3         66.0         63.4           Sacked         6         10         8.6           Yards Lost         36         69         54.2           INTERCEPTED BY         4         1         3.4           Yards Returned         9         9         36.8           Returned for TD         0         0         0.3           OPP PUNT RETURNS         11         10         7.3           Avg return         14.9         9.6         10.6           OPP KICKOFF RET         5         5         7.6           Avg return         28.0         18.0         21.5 <t< th=""><th>DEFENSE POINTS ALLOWED OPP FIRST DOWNS Rushing Passing Penalty</th><th><b>Tenn.</b> 84 75 19 49 7</th><th>Miami 89 90 27 54 9</th><th>NFL/Avg 88.6 78.3 21.9 49.0 7.4</th></t<>	DEFENSE POINTS ALLOWED OPP FIRST DOWNS Rushing Passing Penalty	<b>Tenn.</b> 84 75 19 49 7	Miami 89 90 27 54 9	NFL/Avg 88.6 78.3 21.9 49.0 7.4
Avg per Game         110.0         129.8         103.1           Rushes         100         139         99.8           Yards per Rush         4.4         3.7         4.0           OPP PASSING(net)         963         1088         971.7           Avg per Game         240.8         272.0         250.8           Passes Att.         145         147         140.5           Completed         86         97         89.1           Pct Completed         59.3         66.0         63.4           Sacked         6         10         8.6           Yards Lost         36         69         54.2           INTERCEPTED BY         4         1         3.4           Yards Returned         9         9         36.8           Returned for TD         0         0         0.3           OPP PUNT RETURNS         11         10         7.3           Avg return         14.9         9.6         10.6           OPP KICKOFF RET         5         5         7.6           Avg return         28.0         18.0         21.5           OPP TOUCHDOWNS         8         8         9.9           Rushin	DEFENSE POINTS ALLOWED OPP FIRST DOWNS Rushing Passing Penalty OPP YARDS GAINED	Tenn.  84  75  19  49  7  1403	Miami 89 90 27 54 9 1607	NFL/Avg 88.6 78.3 21.9 49.0 7.4 1371.0
Rushes         100         139         99.8           Yards per Rush         4.4         3.7         4.0           OPP PASSING(net)         963         1088         971.7           Avg per Game         240.8         272.0         250.8           Passes Att.         145         147         140.5           Completed         86         97         89.1           Pct Completed         59.3         66.0         63.4           Sacked         6         10         8.6           Yards Lost         36         69         54.2           INTERCEPTED BY         4         1         3.4           Yards Returned         9         9         36.8           Returned for TD         0         0         0.3           OPP PUNT RETURNS         11         10         7.3           Avg return         14.9         9.6         10.6           OPP KICKOFF RET         5         5         7.6           Avg return         28.0         18.0         21.5           OPP TOUCHDOWNS         8         8         9.9           Rushing         1         2         3.3           Passing	DEFENSE POINTS ALLOWED OPP FIRST DOWNS Rushing Passing Penalty OPP YARDS GAINED Avg per Game	Tenn.  84  75  19  49  7  1403 350.8	89 90 27 54 9 1607 401.8	88.6 78.3 21.9 49.0 7.4 1371.0 353.8
Yards per Rush         4.4         3.7         4.0           OPP PASSING(net)         963         1088         971.7           Avg per Game         240.8         272.0         250.8           Passes Att.         145         147         140.5           Completed         86         97         89.1           Pct Completed         59.3         66.0         63.4           Sacked         6         10         8.6           Yards Lost         36         69         54.2           INTERCEPTED BY         4         1         3.4           Yards Returned         9         9         36.8           Returned for TD         0         0         0.3           OPP PUNT RETURNS         11         10         7.3           Avg return         14.9         9.6         10.6           OPP KICKOFF RET         5         5         7.6           Avg return         28.0         18.0         21.5           OPP TOUCHDOWNS         8         8         9.9           Rushing         1         2         3.3           Passing         4         5         5.9	DEFENSE POINTS ALLOWED OPP FIRST DOWNS Rushing Passing Penalty OPP YARDS GAINED Avg per Game OPP RUSHING(net)	Tenn.  84  75  19  49  7  1403  350.8  440	89 90 27 54 9 1607 401.8 519	88.6 78.3 21.9 49.0 7.4 1371.0 353.8 399.3
OPP PASSING(net)         963         1088         971.7           Avg per Game         240.8         272.0         250.8           Passes Att.         145         147         140.5           Completed         86         97         89.1           Pct Completed         59.3         66.0         63.4           Sacked         6         10         8.6           Yards Lost         36         69         54.2           INTERCEPTED BY         4         1         3.4           Yards Returned         9         9         36.8           Returned for TD         0         0         0.3           OPP PUNT RETURNS         11         10         7.3           Avg return         14.9         9.6         10.6           OPP KICKOFF RET         5         5         7.6           Avg return         28.0         18.0         21.5           OPP TOUCHDOWNS         8         8         9.9           Rushing         1         2         3.3           Passing         4         5         5.9	DEFENSE POINTS ALLOWED OPP FIRST DOWNS Rushing Passing Penalty OPP YARDS GAINED Avg per Game OPP RUSHING(net) Avg per Game	Tenn.  84  75  19  49  7  1403 350.8  440 110.0	89 90 27 54 9 1607 401.8 519 129.8	NFL/Avg 88.6 78.3 21.9 49.0 7.4 1371.0 353.8 399.3 103.1
Avg per Game 240.8 272.0 250.8 Passes Att. 145 147 140.5 Completed 86 97 89.1 Pct Completed 59.3 66.0 63.4 Sacked 6 10 8.6 Yards Lost 36 69 54.2 INTERCEPTED BY 4 1 3.4 Yards Returned 9 9 36.8 Returned for TD 0 0 0.3 OPP PUNT RETURNS 11 10 7.3 Avg return 14.9 9.6 10.6 OPP KICKOFF RET 5 5 7.6 Avg return 28.0 18.0 21.5 OPP TOUCHDOWNS 8 8 9.9 Rushing 1 2 3.3 Passing 4 5 5.9	DEFENSE POINTS ALLOWED OPP FIRST DOWNS Rushing Passing Penalty OPP YARDS GAINED Avg per Game OPP RUSHING(net) Avg per Game Rushes	Tenn.  84  75  19  49  7  1403  350.8  440  110.0  100	89 90 27 54 9 1607 401.8 519 129.8 139	NFL/Avg 88.6 78.3 21.9 49.0 7.4 1371.0 353.8 399.3 103.1 99.8
Passes Att.       145       147       140.5         Completed       86       97       89.1         Pct Completed       59.3       66.0       63.4         Sacked       6       10       8.6         Yards Lost       36       69       54.2         INTERCEPTED BY       4       1       3.4         Yards Returned       9       9       36.8         Returned for TD       0       0       0.3         OPP PUNT RETURNS       11       10       7.3         Avg return       14.9       9.6       10.6         OPP KICKOFF RET       5       7.6         Avg return       28.0       18.0       21.5         OPP TOUCHDOWNS       8       8       9.9         Rushing       1       2       3.3         Passing       4       5       5.9	DEFENSE POINTS ALLOWED OPP FIRST DOWNS Rushing Passing Penalty OPP YARDS GAINED Avg per Game OPP RUSHING(net) Avg per Game Rushes Yards per Rush	Tenn.  84  75  19  49  7  1403  350.8  440  110.0  100  4.4	Miami 89 90 27 54 9 1607 401.8 519 129.8 139 3.7	88.6 78.3 21.9 49.0 7.4 1371.0 353.8 399.3 103.1 99.8 4.0
Completed         86         97         89.1           Pct Completed         59.3         66.0         63.4           Sacked         6         10         8.6           Yards Lost         36         69         54.2           INTERCEPTED BY         4         1         3.4           Yards Returned         9         9         36.8           Returned for TD         0         0.3           OPP PUNT RETURNS         11         10         7.3           Avg return         14.9         9.6         10.6           OPP KICKOFF RET         5         5         7.6           Avg return         28.0         18.0         21.5           OPP TOUCHDOWNS         8         8         9.9           Rushing         1         2         3.3           Passing         4         5         5.9	DEFENSE POINTS ALLOWED OPP FIRST DOWNS Rushing Passing Penalty OPP YARDS GAINED Avg per Game OPP RUSHING(net) Avg per Game Rushes Yards per Rush OPP PASSING(net)	Tenn.  84 75 19 49 7 1403 350.8 440 110.0 100 4.4 963	89 90 27 54 9 1607 401.8 519 129.8 139 3.7 1088	88.6 78.3 21.9 49.0 7.4 1371.0 353.8 399.3 103.1 99.8 4.0 971.7
Pct Completed         59.3         66.0         63.4           Sacked         6         10         8.6           Yards Lost         36         69         54.2           INTERCEPTED BY         4         1         3.4           Yards Returned         9         9         36.8           Returned for TD         0         0         0.3           OPP PUNT RETURNS         11         10         7.3           Avg return         14.9         9.6         10.6           OPP KICKOFF RET         5         5         7.6           Avg return         28.0         18.0         21.5           OPP TOUCHDOWNS         8         8         9.9           Rushing         1         2         3.3           Passing         4         5         5.9	DEFENSE POINTS ALLOWED OPP FIRST DOWNS Rushing Passing Penalty OPP YARDS GAINED Avg per Game OPP RUSHING(net) Avg per Game Rushes Yards per Rush OPP PASSING(net) Avg per Game	Tenn.  84 75 19 49 7 1403 350.8 440 110.0 100 4.4 963 240.8	89 90 27 54 9 1607 401.8 519 129.8 139 3.7 1088 272.0	NFL/Avg 88.6 78.3 21.9 49.0 7.4 1371.0 353.8 399.3 103.1 99.8 4.0 971.7 250.8
Sacked     6     10     8.6       Yards Lost     36     69     54.2       INTERCEPTED BY     4     1     3.4       Yards Returned     9     9     36.8       Returned for TD     0     0     0.3       OPP PUNT RETURNS     11     10     7.3       Avg return     14.9     9.6     10.6       OPP KICKOFF RET     5     5     7.6       Avg return     28.0     18.0     21.5       OPP TOUCHDOWNS     8     8     9.9       Rushing     1     2     3.3       Passing     4     5     5.9	DEFENSE POINTS ALLOWED OPP FIRST DOWNS Rushing Passing Penalty OPP YARDS GAINED Avg per Game OPP RUSHING(net) Avg per Game Rushes Yards per Rush OPP PASSING(net) Avg per Game Passes Att.	Tenn.  84 75 19 49 7 1403 350.8 440 110.0 100 4.4 963 240.8 145	Miami 89 90 27 54 9 1607 401.8 519 129.8 139 3.7 1088 272.0 147	NFL/Avg 88.6 78.3 21.9 49.0 7.4 1371.0 353.8 399.3 103.1 99.8 4.0 971.7 250.8 140.5
Yards Lost         36         69         54.2           INTERCEPTED BY         4         1         3.4           Yards Returned         9         9         36.8           Returned for TD         0         0         0.3           OPP PUNT RETURNS         11         10         7.3           Avg return         14.9         9.6         10.6           OPP KICKOFF RET         5         5         7.6           Avg return         28.0         18.0         21.5           OPP TOUCHDOWNS         8         8         9.9           Rushing         1         2         3.3           Passing         4         5         5.9	DEFENSE POINTS ALLOWED OPP FIRST DOWNS Rushing Passing Penalty OPP YARDS GAINED Avg per Game OPP RUSHING(net) Avg per Game Rushes Yards per Rush OPP PASSING(net) Avg per Game Passes Att. Completed	Tenn.  84 75 19 49 7 1403 350.8 440 110.0 100 4.4 963 240.8 145 86	Miami 89 90 27 54 9 1607 401.8 519 129.8 139 3.7 1088 272.0 147 97	NFL/Avg 88.6 78.3 21.9 49.0 7.4 1371.0 353.8 399.3 103.1 99.8 4.0 971.7 250.8 140.5 89.1
INTERCEPTED BY	DEFENSE POINTS ALLOWED OPP FIRST DOWNS Rushing Passing Penalty OPP YARDS GAINED Avg per Game OPP RUSHING(net) Avg per Game Rushes Yards per Rush OPP PASSING(net) Avg per Game Passes Att. Completed Pct Completed	Tenn.  84 75 19 49 7 1403 350.8 440 110.0 100 4.4 963 240.8 145 86 59.3	Miami 89 90 27 54 9 1607 401.8 519 129.8 139 3.7 1088 272.0 147 97 66.0	NFL/Avg 88.6 78.3 21.9 49.0 7.4 1371.0 353.8 399.3 103.1 99.8 4.0 971.7 250.8 140.5 89.1 63.4
Yards Returned     9     9     36.8       Returned for TD     0     0.3       OPP PUNT RETURNS     11     10     7.3       Avg return     14.9     9.6     10.6       OPP KICKOFF RET     5     7.6       Avg return     28.0     18.0     21.5       OPP TOUCHDOWNS     8     8     9.9       Rushing     1     2     3.3       Passing     4     5     5.9	DEFENSE POINTS ALLOWED OPP FIRST DOWNS Rushing Passing Penalty OPP YARDS GAINED Avg per Game OPP RUSHING(net) Avg per Game Rushes Yards per Rush OPP PASSING(net) Avg per Game Passes Att. Completed Pct Completed Sacked	Tenn.  84 75 19 49 7 1403 350.8 440 110.0 100 4.4 963 240.8 145 86 59.3 6	Miami 89 90 27 54 9 1607 401.8 519 129.8 139 3.7 1088 272.0 147 97 66.0 10	NFL/Avg 88.6 78.3 21.9 49.0 7.4 1371.0 353.8 399.3 103.1 99.8 4.0 971.7 250.8 140.5 89.1 63.4 8.6
Returned for TD       0       0       0.3         OPP PUNT RETURNS       11       10       7.3         Avg return       14.9       9.6       10.6         OPP KICKOFF RET       5       5       7.6         Avg return       28.0       18.0       21.5         OPP TOUCHDOWNS       8       8       9.9         Rushing       1       2       3.3         Passing       4       5       5.9	DEFENSE POINTS ALLOWED OPP FIRST DOWNS Rushing Passing Penalty OPP YARDS GAINED Avg per Game OPP RUSHING(net) Avg per Game Rushes Yards per Rush OPP PASSING(net) Avg per Game Passes Att. Completed Pct Completed Sacked Yards Lost	Tenn.  84 75 19 49 7 1403 350.8 440 110.0 100 4.4 963 240.8 145 86 59.3 6 36	89 90 27 54 9 1607 401.8 519 129.8 139 3.7 1088 272.0 147 97 66.0 10 69	NFL/Avg 88.6 78.3 21.9 49.0 7.4 1371.0 353.8 399.3 103.1 99.8 4.0 971.7 250.8 140.5 89.1 63.4 8.6 54.2
OPP PUNT RETURNS       11       10       7.3         Avg return       14.9       9.6       10.6         OPP KICKOFF RET       5       5       7.6         Avg return       28.0       18.0       21.5         OPP TOUCHDOWNS       8       8       9.9         Rushing       1       2       3.3         Passing       4       5       5.9	DEFENSE POINTS ALLOWED OPP FIRST DOWNS Rushing Passing Penalty OPP YARDS GAINED Avg per Game OPP RUSHING(net) Avg per Game Rushes Yards per Rush OPP PASSING(net) Avg per Game Passes Att. Completed Pct Completed Sacked Yards Lost INTERCEPTED BY	Tenn.  84 75 19 49 7 1403 350.8 440 110.0 100 4.4 963 240.8 145 86 59.3 6 36 4	89 90 27 54 9 1607 401.8 519 129.8 139 3.7 1088 272.0 147 97 66.0 10 69	88.6 78.3 21.9 49.0 7.4 1371.0 353.8 399.3 103.1 99.8 4.0 971.7 250.8 140.5 89.1 63.4 8.6 54.2 3.4
Avg return     14.9     9.6     10.6       OPP KICKOFF RET     5     5     7.6       Avg return     28.0     18.0     21.5       OPP TOUCHDOWNS     8     8     9.9       Rushing     1     2     3.3       Passing     4     5     5.9	DEFENSE POINTS ALLOWED OPP FIRST DOWNS Rushing Passing Penalty OPP YARDS GAINED Avg per Game OPP RUSHING(net) Avg per Game Rushes Yards per Rush OPP PASSING(net) Avg per Game Passes Att. Completed Pct Completed Sacked Yards Lost INTERCEPTED BY Yards Returned	Tenn.  84 75 19 49 7 1403 350.8 440 110.0 100 4.4 963 240.8 145 86 59.3 6 36 4 9	89 90 27 54 9 1607 401.8 519 129.8 139 3.7 1088 272.0 147 97 66.0 10 69 1	88.6 78.3 21.9 49.0 7.4 1371.0 353.8 399.3 103.1 99.8 4.0 971.7 250.8 140.5 89.1 63.4 8.6 54.2 3.4
OPP KICKOFF RET         5         7.6           Avg return         28.0         18.0         21.5           OPP TOUCHDOWNS         8         8         9.9           Rushing         1         2         3.3           Passing         4         5         5.9	DEFENSE POINTS ALLOWED OPP FIRST DOWNS Rushing Passing Penalty OPP YARDS GAINED Avg per Game OPP RUSHING(net) Avg per Game Rushes Yards per Rush OPP PASSING(net) Avg per Game Passes Att. Completed Pct Completed Sacked Yards Lost INTERCEPTED BY Yards Returned Returned for TD	Tenn.  84 75 19 49 7 1403 350.8 440 110.0 100 4.4 963 240.8 145 86 59.3 6 36 4 9 0	89 90 27 54 9 1607 401.8 519 129.8 139 3.7 1088 272.0 147 97 66.0 10 69 1	NFL/Avg 88.6 78.3 21.9 49.0 7.4 1371.0 353.8 399.3 103.1 99.8 4.0 971.7 250.8 140.5 89.1 63.4 8.6 54.2 3.4 36.8 0.3
Avg return       28.0       18.0       21.5         OPP TOUCHDOWNS       8       8       9.9         Rushing       1       2       3.3         Passing       4       5       5.9	DEFENSE POINTS ALLOWED OPP FIRST DOWNS Rushing Passing Penalty OPP YARDS GAINED Avg per Game OPP RUSHING(net) Avg per Game Rushes Yards per Rush OPP PASSING(net) Avg per Game Passes Att. Completed Pct Completed Sacked Yards Lost INTERCEPTED BY Yards Returned Returned for TD	Tenn.  84 75 19 49 7 1403 350.8 440 110.0 100 4.4 963 240.8 145 86 59.3 6 36 4 9 0	89 90 27 54 9 1607 401.8 519 129.8 139 3.7 1088 272.0 147 97 66.0 10 69 1	NFL/Avg 88.6 78.3 21.9 49.0 7.4 1371.0 353.8 399.3 103.1 99.8 4.0 971.7 250.8 140.5 89.1 63.4 8.6 54.2 3.4 36.8 0.3
Avg return       28.0       18.0       21.5         OPP TOUCHDOWNS       8       8       9.9         Rushing       1       2       3.3         Passing       4       5       5.9	DEFENSE POINTS ALLOWED OPP FIRST DOWNS Rushing Passing Penalty OPP YARDS GAINED Avg per Game OPP RUSHING(net) Avg per Game Rushes Yards per Rush OPP PASSING(net) Avg per Game Passes Att. Completed Pct Completed Sacked Yards Lost INTERCEPTED BY Yards Returned Returned for TD OPP PUNT RETURNS	Tenn.  84 75 19 49 7 1403 350.8 440 110.0 100 4.4 963 240.8 145 86 59.3 6 36 4 9 0 11	89 90 27 54 9 1607 401.8 519 129.8 139 3.7 1088 272.0 147 97 66.0 10 69 1 9 0 10	NFL/Avg 88.6 78.3 21.9 49.0 7.4 1371.0 353.8 399.3 103.1 99.8 4.0 971.7 250.8 140.5 89.1 63.4 8.6 54.2 3.4 36.8 0.3 7.3
OPP TOUCHDOWNS         8         8         9.9           Rushing         1         2         3.3           Passing         4         5         5.9	DEFENSE POINTS ALLOWED OPP FIRST DOWNS Rushing Passing Penalty OPP YARDS GAINED Avg per Game OPP RUSHING(net) Avg per Game Rushes Yards per Rush OPP PASSING(net) Avg per Game Passes Att. Completed Pct Completed Pct Completed Sacked Yards Lost INTERCEPTED BY Yards Returned Returned for TD OPP PUNT RETURNS Avg return OPP KICKOFF RET	Tenn.  84 75 19 49 7 1403 350.8 440 110.0 100 4.4 963 240.8 145 86 59.3 6 36 4 9 0 11 14.9	Miami 89 90 27 54 9 1607 401.8 519 129.8 139 3.7 1088 272.0 147 97 66.0 10 69 1 9 0 10 9.6	NFL/Avg  88.6 78.3 21.9 49.0 7.4 1371.0 353.8 399.3 103.1 99.8 4.0 971.7 250.8 140.5 89.1 63.4 8.6 54.2 3.4 36.8 0.3 7.3 10.6
Rushing 1 2 3.3 Passing 4 5 5.9	DEFENSE POINTS ALLOWED OPP FIRST DOWNS Rushing Passing Penalty OPP YARDS GAINED Avg per Game OPP RUSHING(net) Avg per Game Rushes Yards per Rush OPP PASSING(net) Avg per Game Passes Att. Completed Pct Completed Pct Completed Sacked Yards Lost INTERCEPTED BY Yards Returned Returned for TD OPP PUNT RETURNS Avg return OPP KICKOFF RET	Tenn.  84 75 19 49 7 1403 350.8 440 110.0 100 4.4 963 240.8 145 86 59.3 6 36 4 9 0 11 14.9 5	Miami 89 90 27 54 9 1607 401.8 519 129.8 139 3.7 1088 272.0 147 97 66.0 10 69 1 9 0 10 9.6 5	NFL/Avg  88.6 78.3 21.9 49.0 7.4 1371.0 353.8 399.3 103.1 99.8 4.0 971.7 250.8 140.5 89.1 63.4 8.6 54.2 3.4 36.8 0.3 7.3 10.6 7.6
Passing 4 5 5.9	DEFENSE POINTS ALLOWED OPP FIRST DOWNS Rushing Passing Penalty OPP YARDS GAINED Avg per Game OPP RUSHING(net) Avg per Game Rushes Yards per Rush OPP PASSING(net) Avg per Game Passes Att. Completed Pct Completed Pct Completed Sacked Yards Lost INTERCEPTED BY Yards Returned Returned for TD OPP PUNT RETURNS Avg return OPP KICKOFF RET Avg return	Tenn.  84 75 19 49 7 1403 350.8 440 110.0 100 4.4 963 240.8 145 86 59.3 6 36 4 9 0 11 14.9 5 28.0	89 90 27 54 9 1607 401.8 519 129.8 139 3.7 1088 272.0 147 97 66.0 10 69 1 9 0 10 9.6 5 18.0	NFL/Avg  88.6 78.3 21.9 49.0 7.4 1371.0 353.8 399.3 103.1 99.8 4.0 971.7 250.8 140.5 89.1 63.4 8.6 54.2 3.4 36.8 0.3 7.3 10.6 7.6 21.5
3	DEFENSE POINTS ALLOWED OPP FIRST DOWNS Rushing Passing Penalty OPP YARDS GAINED Avg per Game OPP RUSHING(net) Avg per Game Rushes Yards per Rush OPP PASSING(net) Avg per Game Passes Att. Completed Pct Completed Sacked Yards Lost INTERCEPTED BY Yards Returned Returned for TD OPP PUNT RETURNS Avg return OPP KICKOFF RET Avg return OPP TOUCHDOWNS	Tenn.  84 75 19 49 7 1403 350.8 440 110.0 100 4.4 963 240.8 145 86 59.3 6 36 4 9 0 11 14.9 5 28.0 8	89 90 27 54 9 1607 401.8 519 129.8 139 3.7 1088 272.0 147 97 66.0 10 69 1 9 0 10 9.6 5 18.0 8	NFL/Avg  88.6 78.3 21.9 49.0 7.4 1371.0 353.8 399.3 103.1 99.8 4.0 971.7 250.8 140.5 89.1 63.4 8.6 54.2 3.4 36.8 0.3 7.3 10.6 7.6 21.5 9.9
	DEFENSE POINTS ALLOWED OPP FIRST DOWNS Rushing Passing Penalty OPP YARDS GAINED Avg per Game OPP RUSHING(net) Avg per Game Rushes Yards per Rush OPP PASSING(net) Avg per Game Passes Att. Completed Pct Completed Sacked Yards Lost INTERCEPTED BY Yards Returned Returned for TD OPP PUNT RETURNS Avg return OPP KICKOFF RET Avg return OPP TOUCHDOWNS Rushing	Tenn.  84 75 19 49 7 1403 350.8 440 110.0 100 4.4 963 240.8 145 86 59.3 6 36 4 9 0 11 14.9 5 28.0 8 1	89 90 27 54 9 1607 401.8 519 129.8 139 3.7 1088 272.0 147 97 66.0 10 69 1 9 0 10 9.6 5 18.0 8 2	88.6 78.3 21.9 49.0 7.4 1371.0 353.8 399.3 103.1 99.8 4.0 971.7 250.8 140.5 89.1 63.4 8.6 54.2 3.4 36.8 0.3 7.3 10.6 7.6 21.5 9.9 3.3
	DEFENSE POINTS ALLOWED OPP FIRST DOWNS Rushing Passing Penalty OPP YARDS GAINED Avg per Game OPP RUSHING(net) Avg per Game Rushes Yards per Rush OPP PASSING(net) Avg per Game Passes Att. Completed Pct Completed Sacked Yards Lost INTERCEPTED BY Yards Returned Returned for TD OPP PUNT RETURNS Avg return OPP KICKOFF RET Avg return OPP TOUCHDOWNS Rushing Passing	Tenn.  84 75 19 49 7 1403 350.8 440 110.0 100 4.4 963 240.8 145 86 59.3 6 36 4 9 0 11 14.9 5 28.0 8 1 4	89 90 27 54 9 1607 401.8 519 129.8 139 3.7 1088 272.0 147 97 66.0 10 69 1 9 0 10 9.6 5 18.0 8 2 5	NFL/Avg  88.6 78.3 21.9 49.0 7.4 1371.0 353.8 399.3 103.1 99.8 4.0 971.7 250.8 140.5 89.1 63.4 8.6 54.2 3.4 36.8 0.3 7.3 10.6 7.6 21.5 9.9 3.3 5.9
	DEFENSE POINTS ALLOWED OPP FIRST DOWNS Rushing Passing Penalty OPP YARDS GAINED Avg per Game OPP RUSHING(net) Avg per Game Rushes Yards per Rush OPP PASSING(net) Avg per Game Passes Att. Completed Pct Completed Sacked Yards Lost INTERCEPTED BY Yards Returned Returned for TD OPP PUNT RETURNS Avg return OPP KICKOFF RET Avg return OPP TOUCHDOWNS Rushing Passing	Tenn.  84 75 19 49 7 1403 350.8 440 110.0 100 4.4 963 240.8 145 86 59.3 6 36 4 9 0 11 14.9 5 28.0 8 1 4	89 90 27 54 9 1607 401.8 519 129.8 139 3.7 1088 272.0 147 97 66.0 10 69 1 9 0 10 9.6 5 18.0 8 2 5	NFL/Avg  88.6 78.3 21.9 49.0 7.4 1371.0 353.8 399.3 103.1 99.8 4.0 971.7 250.8 140.5 89.1 63.4 8.6 54.2 3.4 36.8 0.3 7.3 10.6 7.6 21.5 9.9 3.3 5.9
	DEFENSE POINTS ALLOWED OPP FIRST DOWNS Rushing Passing Penalty OPP YARDS GAINED Avg per Game OPP RUSHING(net) Avg per Game Rushes Yards per Rush OPP PASSING(net) Avg per Game Passes Att. Completed Pct Completed Sacked Yards Lost INTERCEPTED BY Yards Returned Returned for TD OPP PUNT RETURNS Avg return OPP KICKOFF RET Avg return OPP TOUCHDOWNS Rushing Passing	Tenn.  84 75 19 49 7 1403 350.8 440 110.0 100 4.4 963 240.8 145 86 59.3 6 36 4 9 0 11 14.9 5 28.0 8 1 4	89 90 27 54 9 1607 401.8 519 129.8 139 3.7 1088 272.0 147 97 66.0 10 69 1 9 0 10 9.6 5 18.0 8 2 5	NFL/Avg  88.6 78.3 21.9 49.0 7.4 1371.0 353.8 399.3 103.1 99.8 4.0 971.7 250.8 140.5 89.1 63.4 8.6 54.2 3.4 36.8 0.3 7.3 10.6 7.6 21.5 9.9 3.3 5.9

## 2016 SCHEDULES



#### **REGULAR SEASON**

Date	Opponent	W/L	Score
09/11	Minnesota	L	16-25
09/18	at Detroit	W	16-15
09/25	Oakland	L	10-17
10/02	at Houston	L	20-27
10/09	at Miami		
10/16	Cleveland		
10/23	Indianapolis		
10/27	Jacksonville		
11/06	at San Diego		
11/13	Green Bay		
11/20	at Indianapolis		
11/27	at Chicago		
12/11	Denver		
12/18	at Kansas City		
12/24	at Jacksonville		
01/01	Houston		



#### **REGULAR SEASON**

		_,,,,,,,,,,,,,,,,,,,,,,,,,,,,,,,,,,,,,,	
Date	Opponent	W/L	Score
09/11	at Seattle	L	10-12
09/18	at New England	L	24-31
09/25	Cleveland	W (OT)	30-24
09/29	at Cincinnati	L	7-22
10/09	Tennessee		
10/16	Pittsburgh		
10/23	Buffalo		
11/06	New York Jets		
11/13	at San Diego		
11/20	at Los Angeles		
11/27	San Francisco		
12/04	at Baltimore		
12/11	Arizona		
12/17	at New York Jets		
12/24	at Buffalo		
01/01	New England		

### **DERS**

20	16 REGUL	_AR	SE	ASO	N IN	DIVI	DUA	\L L	ΕA	DERS
Passing		Att	Cmp	Yds	Pct	Y/Att	TD	Int	Lq	Sack/ Lost
Titans	M. Mariota	136	80	925	58.8	6.8	4	5	60	7/ 41
Dolphins	R. Tannehill	138	88	1,081	63.8	7.8	6	5	74t	11/ 73
-										
Rushing	5.11	No.	Yds	Avg	Long	TD				
Titans	D. Murray	66	340	5.2	67	3				
B.1.1.	D. Henry	27	97	3.6	13	0				
Dolphins	J. Ajayi	18	75 04	4.2	11t	1 1				
	K. Drake	13	64	4.9	12	1				
Receiving		No.	Yds	Avg	Long	TD				
Titans	D. Murray	19	156	8.2	22	2				
	T. Sharpe	16	172	10.8	23	0				
	R. Matthews	12	180	15.0	60	0				
	D. Walker	11	159	14.5	32	1				
Dolphins	J. Landry	31	375	12.1	42t	1				
	D. Parker	13	177	13.6	28	1				
	K. Stills	9	205	22.8	74t	2				
Interceptio		No.	Yds	Avg	Long	TD				
Titans	P. Cox	2	3	1.5	3	0				
Dolphins	I. Abdul-Quddus	1	9	9.0	9	0				
Punting		No.	Yds	Avg	Net	ТВ	In	Lg	В	
Titans	B. Kern	19	941	49.5	38.8	2	6	71	0	
Dolphins	M. Darr	24	1,163	48.5	42.8	2	10	66	0	
Punt Retur		No.	<u>FC</u>	Yds	Avg	Lg	<u>TD</u>			
Titans	M. Mariani	7	5	60	8.6	17	0			
Dolphins	J. Grant	6	0	29	4.8	11	0			
Kickoff Ret	urns	No.	Yds	Avq	Lq	TD				
Titans	M. Mariani	10	236	23.6	33	0				
Dolphins	J. Grant	4	112	28.0	45	0				
•										
Scoring/Ki		PAT	FG	Pts						
Titans	R. Succop	5/5	5/6	20						
Dolphins	A. Franks	8/8	3/4	17						
Sacks		Tot								
Titans	B. Orakpo	4.0								
Dolphins	N. Suh	2.5								
•										
Tackles *		Tot	Solo	Asst						
Titans	A. Williamson	49	23	26						
Dolphins	R. Jones	40	24	16						
* Titans tack	de statistics from o	coache	s' tally;	oppone	nts' tack	les from	press	box ta	ally	



### INDIVIDUAL NFL RANKINGS

(qualifiers only)

Category	Team	Player	Stat	NFL Rank
Passer Rating	Titans	Marcus Mariota	73.9	29
	Dolphins	Ryan Tannehill	87.3	21
Passing Yards	Titans	Marcus Mariota	925	21t
	Dolphins	Ryan Tannehill	1,081	11
Passing TDs	Titans	Marcus Mariota	4	20t
	Dolphins	Ryan Tannehill	6	11t
Rushing Yards	Titans	DeMarco Murray	340	5
	Dolphins	Jay Ajayi	75	55
Rushing Average	Titans	DeMarco Murray	5.2	5t
	Dolphins	(no qualifiers)		
Rushing TDs	Titans	DeMarco Murray	3	5t
	Dolphins	(three tied)	1	28t
Receptions	Titans	DeMarco Murray	19	28t
	Dolphins	Jarvis Landry	31	2
Receiving Yards	Titans	Rishard Matthews	180	63
	Dolphins	Jarvis Landry	375	4
Receiving TDs	Titans	DeMarco Murray	2	14t
	Dolphins	Kenny Stills	2	14t
Sacks	Titans	Brian Orakpo	4.0	3t
	Dolphins	Ndamukong Suh	2.5	30t
Interceptions	Titans	Perrish Cox	2	4t
	Dolphins	Isa Abdul-Quddus	1	18t

### LAST WEEK'S STARTERS

Titans at Texans | Dolphins at Bengals

	TITANS OFFENSE		DOLPHINS DEFENSE
WR	13 Kendall Wright	DE	98 Jason Jones
TE	82 Delanie Walker	DT	93 Ndamukong Suh
LT	77 Taylor Lewan	DT	97 Jordan Phillips
LG	67 Quinton Spain	DE	94 Mario Williams
С	60 Ben Jones	LB	46 Neville Hewitt
RG	64 Josh Kline	LB	47 Kiko Alonso
RT	78 Jack Conklin	LB	56 Donald Butler
WR	19 Tajae Sharpe	СВ	36 Tony Lippett
QB	8 Marcus Mariota	СВ	25 Xavien Howard
WR	81 Andre Johnson	S	24 Isa Abdul-Quddus
RB	29 DeMarco Murray	S	20 Reshad Jones
	TITANS DEFENSE		DOLPHINS OFFENSE
DE	TITANS DEFENSE  90 DaQuan Jones	WR	DOLPHINS OFFENSE  10 Kenny Stills
DE NT		WR LT	
	90 DaQuan Jones		10 Kenny Stills
NT	90 DaQuan Jones 96 Al Woods	LT	10 Kenny Stills 67 Laremy Tunsil
NT DT	90 DaQuan Jones 96 Al Woods 99 Jurrell Casey	LT LG	10 Kenny Stills 67 Laremy Tunsil 77 Billy Turner
NT DT OLB	90 DaQuan Jones 96 Al Woods 99 Jurrell Casey 91 Derrick Morgan	LT LG C	<ul><li>10 Kenny Stills</li><li>67 Laremy Tunsil</li><li>77 Billy Turner</li><li>60 Kraig Urbik</li></ul>
NT DT OLB ILB	90 DaQuan Jones 96 Al Woods 99 Jurrell Casey 91 Derrick Morgan 59 Wesley Woodyard	LT LG C RG	<ul><li>10 Kenny Stills</li><li>67 Laremy Tunsil</li><li>77 Billy Turner</li><li>60 Kraig Urbik</li><li>74 Jermon Bushrod</li></ul>
NT DT OLB ILB	90 DaQuan Jones 96 Al Woods 99 Jurrell Casey 91 Derrick Morgan 59 Wesley Woodyard 54 Avery Williamson	LT LG C RG	10 Kenny Stills 67 Laremy Tunsil 77 Billy Turner 60 Kraig Urbik 74 Jermon Bushrod 70 Ja'Wuan James
NT DT OLB ILB ILB	90 DaQuan Jones 96 Al Woods 99 Jurrell Casey 91 Derrick Morgan 59 Wesley Woodyard 54 Avery Williamson 98 Brian Orakpo	LT LG C RG RT TE	10 Kenny Stills 67 Laremy Tunsil 77 Billy Turner 60 Kraig Urbik 74 Jermon Bushrod 70 Ja'Wuan James 80 Dion Sims
NT DT OLB ILB ILB OLB	90 DaQuan Jones 96 Al Woods 99 Jurrell Casey 91 Derrick Morgan 59 Wesley Woodyard 54 Avery Williamson 98 Brian Orakpo 20 Perrish Cox	LT LG C RG RT TE QB	10 Kenny Stills 67 Laremy Tunsil 77 Billy Turner 60 Kraig Urbik 74 Jermon Bushrod 70 Ja'Wuan James 80 Dion Sims 17 Ryan Tannehill
NT DT OLB ILB ILB CB SS	90 DaQuan Jones 96 Al Woods 99 Jurrell Casey 91 Derrick Morgan 59 Wesley Woodyard 54 Avery Williamson 98 Brian Orakpo 20 Perrish Cox 24 Daimion Stafford	LT LG C RG RT TE QB	10 Kenny Stills 67 Laremy Tunsil 77 Billy Turner 60 Kraig Urbik 74 Jermon Bushrod 70 Ja'Wuan James 80 Dion Sims 17 Ryan Tannehill 88 Leonte Carroo

### **KEY NUMBERS**

### 3,743

Passing yards by **Marcus Mariota** in his first 16 career starts, which broke George Blanda's record (3,732 from 1960–1961) for the most in franchise history in a player's first 16 starts with the club.

### 3

Career game-winning drives in the fourth quarter or overtime in 16 career starts by Titans quarterback **Marcus Mariota**.

### 496

Scrimmage yards in 2016 by running back **DeMarco Murray** (340 rushing, 156 receiving), which ranks fifth in franchise history by a player in the team's first four games of a season.

### 5

Total touchdowns by **DeMarco Murray** through four games, including three rushing touchdowns and two receiving touchdowns. Murray is tied for second in the NFL in touchdowns.

### 25

First downs in 2016 by **DeMarco Murray**. He ranks second in the NFL behind Dallas running back **Ezekiel Elliott**.

### 4

Receiving yards by Texans Pro Bowl wide receiver **DeAndre Hop-kins** last week against the Titans defense. The total was the lowest of Hopkins' career.

### 12

Newcomers to the Titans in 2016 who recorded a start in at least one of the first four games: center **Ben Jones**; right tackle **Jack Conklin**; guard **Josh Kline**; wide receivers **Tajae Sharpe**, **Rishard Matthews** and **Andre Johnson**; running backs **DeMarco Murray** and **Derrick Henry**; safety **Rashad Johnson**; outside linebacker **Kevin Dodd**; nickel linebacker **Sean Spence**; and nickel defensive back **Brice McCain**.

### 4.7

Rushing average by the Titans in 2016, which ranks third in the NFL.

### 22

Consecutive field goals made by **Ryan Succop** from inside 50 yards entering this week's game.

### 51

Career sacks by outside linebacker **Brian Orakpo**, including four in the last three weeks.

### 28.5

Sacks by Titans defensive tackle **Jurrell Casey** since he entered the NFL in 2011, which leads the team in that time period.

### 19

Receptions of 25 yards or longer by **Delanie Walker** since the start of the 2014 season, which ranks second among all NFL tight ends behind only **Rob Gronkowski** (26).

### 44 4

Titans opponents' touchdown percentage in the red zone this season. The Titans are tied for seventh in the NFL in the category.

### **WHERE THEY RANK IN 2016**

2016 OFFENSIVE STATISTICS AND NFL RANKING											
	TIT	DOLI	PHINS								
OFFENSIVE STATS	STAT	RANK	STAT	RANK							
Yards / Game	. 348.0	18	329.8	26							
Yards / Play	5.6	14	5.9	6							
Rushing Yards / Game	. 127.0	4	77.8	29							
Rushing Yards / Play	4.8	3	4.2	11							
Passing Yards / Game	. 221.0	26	252.0	16t							
Passing Yards / Play	6.5	20	7.3	11							
Interception Rate	. 3.68%	26	3.62%	25							
Sacks / Pass Attempt	. 5.15%	10	7.97%	27							
First Downs / Game	19.0	22t	16.3	30							
Punt Return Avg	8.6	18	7.3	26							
Kickoff Return Avg	22.3	11	22.0	12							
Field Goals Made	83.33%	15t	75.00%	24t							
3rd Down Pct	41.51%	15	26.67%	32							
4th Down Pct	33.33%	22t	0.00%	29t							
Red Zone Pct	60.00%	13t	55.56%	17							
Goal to Go%	83.33%	12	33.33%	30							
Avg Time of Possession .	. 30:59	9	24:18	32							
Points / Game	15.5	31t	17.8	28							
Turnover Ratio	4	28	-5	29							

2016 <u>DEFENSIV</u>	<u>e</u> stati	STICS AND	NFL RANKII	NG	
	TIT	ANS	DOLI	PHINS	
DEFENSIVE STATS	STAT	RANK	STAT	RANK	
Yards / Game	350.8	14	401.8	28	
Yards / Play	. 5.6	19	5.4	14	
Rushing Yards / Game	110.0	20t	129.8	29	
Rushing Yards / Play	. 4.4	24	3.7	12	
Passing Yards / Game	240.8	12	272.0	22	
Passing Yards / Play	. 6.6	13	7.4	23	
Interception Rate	2.76%	14t	0.68%	30	
Sacks / Pass Attempt	4.14%	24	6.80%	15	
First Downs / Game	.18.8	8t	22.5	24	
Punt Return Avg	.14.9	27	9.6	18	
Kickoff Return Avg	.28.0	31	18	6	
3rd Down Pct 4	1.82%	17	31.67%	2	
4th Down Pct	0.00%	1t	75.00%	25t	
Red Zone Pct 4	4.44%	7t	50.00%	10t	
Goal to Go% 3	3.33%	2t	80.00%	19t	
Points / Game	.21.0	15	22.3	16	
Point Differential / Game	5.5	27	-4.5	26	
Yard Differential / Game	2.8	15	-72.0	30	

## **DOLPHINS HEAD COACH ADAM GASE**

### **ADAM GASE AT A GLANCE**

• Regular season record: 1-3 Postseason record: 0-0

Overall record: 1-3 vs. Titans: 0-0

on the road vs. Titans: 0-0 at home vs. Titans: 0-0 vs. Mike Mularkey: 0-0

Year as Dolphins head coach: 1

Year as NFL head coach: 1



### Adam Gase's Assistant Coaching Staff:

Asst. Head Coach/Special Teams Coordinator Darren Rizzi

Clyde Christensen Offensive Coordinator **Defensive Coordinator** Vance Joseph Lou Anarumo **Defensive Backs** 

Jim Arthur Assistant Strength and Conditioning

**Danny Barrett** Running Backs Charlie Bullen Assistant Linebackers

Matt Burke Linebackers Shane Day Tight Ends Chris Foerster Offensive Line Bo Hardegree Quarterbacks Shawn Jefferson Wide Receivers Assistant Wide Receivers Ben Johnson

**Daronte Jones** Assistant Defensive Backs Chris Kuper Offensive Quality Control **Assistant Special Teams** Marwan Maalouf Rusty McKinney **Defensive Quality Control** Dave Puloka Head Strength And Conditioning Ted Rath Assistant Strength And Conditioning

Jeremiah Washburn Assistant Offensive Line

Jim Washburn Sr. Defensive Assistant/Pass Rush Specialist

Terrell Williams Defensive Line

Adam Gase enters his first season with the Miami Dolphins after being hired as the club's 12th head coach on Jan. 9, 2016. He spent the last three seasons as the offensive coordinator for the Chicago Bears (2015) and Denver Broncos (2013-14).

Previously, Gase also served as an offensive assistant for the San Francisco 49ers and guarterbacks coach (2007), offensive assistant (2005-06), and scouting assistant (2003-04) for the Detroit Lions.

During Gase's tenure at Chicago, Bears quarterback Jay Cutler finished the 2015 season with the highest passer rating (92.3) of his career, and threw seven fewer interceptions than his previous season. In addition, Cutler's yards per attempt increased by 0.8, the second-largest one-year increase in his career.

Prior to joining the Bears, Gase spent six seasons (2009-14) with the Broncos, during which time the team compiled a 58-38 (.604) regular-season record, won four AFC West titles, three playoff games and an AFC Championship, including a trip to Super Bowl XLVIII.

In 2014, the Broncos finished 12-4, winning the AFC West. Gase helped Denver finish second in scoring, averaging 30.1 points per contest. Broncos quarterback Peyton Manning completed 66.2 percent of his passes and passed for 4,727 yards and 39 touchdowns. He set the NFL's career passing touchdown record on Oct. 19, 2014 against San Francisco.

In 2013, Gase coached Manning to the most prolific season of any quarterback in NFL history with 5,477 passing yards and 55 passing touchdowns, both records of which still stand today.

During his two seasons as coordinator for the Broncos, seven players from the Denver offense were named to the Pro Bowl, and in 2013, Gase's first as offensive coordinator, the Broncos set NFL records in both points (606) and touchdowns (76) and Denver's scoring output increased by 7.8

In addition to Gase's NFL experience, he served as a graduate assistant and recruiting assistant at Louisiana State during the 2000-2003

Gase earned his bachelor's degree from Michigan State, where he was a student assistant. He began his NFL career as a scouting assistant for the Detroit Lions in 2003.

Gase is currently the youngest head coach in the NFL.

### **TITANS-DOLPHINS CONNECTIONS**

#### FORMER TITANS

📆 2016 Regular Season Week 5

- Dolphins DE Jason Jones was selected by the Titans in the second round (54th overall) of the 2008 NFL Draft and spent four years with the team.
- Dolphins linebackers coach Matt Burke broke into the NFL coaching ranks with the Titans. He served as an administrative assistant in coaching (2004-05) and defensive assistant/quality control coach (2006-08).
- Dolphins wide receivers coach Shawn Jefferson spent the 2013-15 seasons as the Titans wide receiver coach.
- Dolphins senior defensive assistant/pass rush specialist Jim Washburn spent 12 years as the Titans defensive line coach (1999-2010). During his time at Tennessee, the Titans had six playoff berths and ranked seventh in the NFL in sacks (39.5 sacks per season).

#### **FORMER DOLPHINS**

- Titans head coach Mike Mularkey spent two seasons with the Dolphins as the offensive coordinator in 2006 and tight ends coach in 2007.
- Titans special teams coach Steve Hoffman served in the same role for the Dolphins from 2007-08.
- Titans offensive coordinator Terry Robiskie played two seasons as a running back for the Miami Dolphins from 1980-81. He also served on the coaching staff in 2007 as the wide receivers coach.
- > Titans TE Anthony Fasano spent five years with the Dolphins (see right).
- ➤ Titans WR Rishard Matthews was drafted by the Dolphins in the seventh round of the 2012 NFL Draft. He spent four seasons (2012-15) with the team and totaled a career-high 43 receptions for 663 yards (15.4 avg.) in 2015.
- ➤ Titans CB Brice McCain played for Miami in 2015. He appeared in 14 games with 11 starts for the Dolphins.

#### **DOLPHINS WITH TENNESSEE AREA CONNECTIONS**

- Dolphins T Ja'Wuan James, a first-round selection (19th overall) in the 2014 NFL Draft, attended the University of Tennessee. He started all 49 games in his career at right tackle, the most in school history by an offensive lineman.
- Dolphins G Dallas Thomas was a three-year starter at the University of Tennessee who appeared in 50 career games (37 starts) for the Volunteers.
- Dolphins P Matt Darr attended the University of Tennessee, where he was named to the 2014 SEC Academic Honor Roll.
- Dolphins RB Arian Foster attended the University of Tennessee, where he finished his college career as the team's second all-time leading rusher with 2,964 yards.
- Dolphins offensive coordinator Clyde Christensen coached at East Tennessee State from 1980-82.
- Dolphins tight ends coach Shane Day played wide receiver at Rhode College in Memphis, Tenn.
- Dolphins quarterbacks coach Bo Hardegree attended the University of Tennessee, where he played both football and tennis for the Volunteers.

### **TITANS WITH FLORIDA CONNECTIONS**

- ➤ Titans head coach **Mike Mularkey** has strong ties to South Florida. The Ft. Lauderdale, Fla. native attended Northeast High School, where he played quarterback. He went on to play at the University of Florida from 1979-82. During his time in the NFL, he has coached for all three Florida teams—Miami, Tampa Bay and Jacksonville.
- Titans RB Derrick Henry attended Yulee (Fla.) High School, where he was a five-star recruit, and was listed as the nations No. 1 athlete. In 2012, Henry broke Ken Hall's 51-year-old national high school rushing record with 12,124 yards after rushing for 4,261 yards his senior year.
- > Titans WR Andre Johnson grew up in Miami, Fla., and attended the University of Miami (Fla.). He ranked fifth on the school's all-time receiving yards list with 92 receptions for 1,831 yards (19.9 avg.) and helped the Hurricanes win their first national title in 10 years as a sophomore.
- Titans LB Sean Spence attended Northwestern (Miami, Fla.) High School, and went on to play at the University of Miami (Fla.).
- ➤ Titans wide receivers coach **Bob Bratkowski**, special teams coach **Steve Hoffman** and assistant offensive line coach **Mike Sullivan** all have ties to the University of Miami (Fla.). Bratkowski (1989-91) and Hoffman (1985-88) served as offensive coordinator and kicking coach, respectively, for the Hurricanes. Sullivan was a four-year starting

#### **TE ANTHONY FASANO**

Titans TE Anthony Fasano spent five years (2008–2012) with the Dolphins, ranking third among tight ends in team history in receptions (177) and receiving yards (2,104), and tied for second in touchdown receptions (23). During his time with the club, he started all but four games. In 2008, his first season in Miami, he set a career high with seven touchdown receptions, and in 2012, he set



touchdown receptions, and in 2012, he set a career high with 41

- offensive lineman (1987-90), winning two national championships during that time, and also spent one season as a graduate assistant.
- ➤ Titans CB **Cody Riggs** is a native of Pembroke Pines, Fla. and attended St. Thomas Aquinas (Ft. Lauderdale, Fla.) High School, where he was also standout track and field athlete. He went on to attend the University of Florida for three years before transferring to Notre Dame.
- Titans DB Curtis Riley attended University (Orlando, Fla.) High School, where he played both quarterback and safety.
- > Titans CB Valentino Blake was born in Jacksonville, Fla.

### **COACHING CONNECTIONS**

Titans head coach Mike Mularkey, assistant head coach/defensive coordinator Dick LeBeau and assistant secondary coach Steve Jackson with Dolphins assistant strength and conditioning coach Jim Arthur at Buffalo ... Titans assistant defensive line coach Keith Willis with Dolphins linebackers coach Matt Burke at Boston College ... Steve Jackson with Matt Burke at Detroit ... Titans quarterbacks coach Jason Michael with Dolphins defensive coordinator Vance Joseph, tight ends coach Shane Day and offensive line coach Chris Foerster at San Francisco ... Steve Jackson and Titans linebackers coach Lou Spanos with Chris Foerster at Washington ... Titans offensive coordinator Terry Robiskie and assistant offensive line coach Mike Sullivan with assistant special teams coach Marwan Maalouf at Cleveland ... Steve Jackson with Dolphins assistant strength and conditioning coach Ted Rath, assistant offensive line coach Jeremiah Washburn, and senior defensive assistant/pass rush specialist Jim Washburn at Detroit ... Titans special teams coach Steve Hoffman with Dolphins defensive line coach Terrell Williams at Oakland.

### COACH-PLAYER CONNECTIONS

- Titans WR Marc Mariani played for the Bears when Dolphins head coach Adam Gase was the offensive coordinator. Dolphins assistant strength and conditioning coach Jim Arthur and quarterbacks coach Bo Hardegree were also on the staff with the Bears.
- > Titans CB Jason McCourty played for Rutgers when Dolphins special teams coordinator Darren Rizzi worked for the team.
- > Titans OLB **David Bass** played at Chicago when Dolphins assistant strength and conditioning coach **Jim Arthur** coached for the Bears.
- > Titans WR Andre Johnson played at Indianapolis when Dolphins offensive coordinator Clyde Christensen coached for the Colts.
- > Titans TE **Delanie Walker** played for the 49ers when Dolphins tight ends coach **Shane Day** coached at San Francisco.
- > Titans CB Brice McCain played for the Texans when Dolphins defensive coordinator Vance Joseph was the defensive backs coach at Houston.
- Titans head coach Mike Mularkey and defensive assistant Brandon Blaney coached at Jacksonville when Dolphins DE Andre Branch played for the Jaguars.

### NOTABLE PRO TEAMMATES

Titans S Da'Norris Searcy with Dolphins LB Kiko Alonso at Buffalo ... Titans RB DeMarco Murray with Dolphins LB Kiko Alonso and CB Byron Maxwell at Philadelphia ... Titans DE Valentino Blake with Dolphins DE Andre Branch at Jacksonville ... Titans OLB David Bass and WR Marc Mariani with Dolphins G/T Jermon Bushrod at Chicago ... Titans WR Andre Johnson, C Ben Jones, CB Brice McCain and TE Phillip Supernaw with Dolphins RB Arian Foster and DT Earl Mitchell (IR) at Houston... Titans QB Matt Cassel and S Da'Norris Searcy with

### 🕡 2016 Regular Season Week 5

### TITANS-DOLPHINS CONNECTIONS

Dolphins C/G Kraig Urbik and DE Mario Williams at Buffalo ... Titans WR Andre Johnson and CB Brice McCain with Dolphins DE Mario Williams at Houston ... Titans CB Perrish Cox and TE Delanie Walker with Dolphins S Michael Thomas at San Francisco ... Titans S Rashad Johnson with Dolphins OG Anthony Steen at Arizona ... Titans QB Matt Cassel, TE Anthony Fasano and K Ryan Succop with Miami T Branden Albert at Kansas City ... Titans G Josh Kline with Dolphins DT Chris Jones at New England.

### **NOTABLE COLLEGE TEAMMATES**

Titans RB DeMarco Murray with Dolphins WR Kenny Stills at Oklahoma ... Titans QB Marcus Mariota with Dolphins LB Kiko Alonso and CB Ifo Ekpre-Olomu (IR) at Oregon ... Titans FB Jalston Fowler, RB Derrick Henry and G Chance Warmack (IR) with Dolphins RB Kenyan Drake and G Anthony Steen at Alabama ... Titans DT Jurrell Casey with Dolphins TE Jordan Cameron at USC ... Titans DL Austin Johnson and DL DaQuan Jones with Dolphins CB Jordan Lucas and LB Mike Hull at Penn State ... Titans C Ben Jones with Dolphins S Reshad Jones at Georgia ... Titans CB Brice McCain with Dolphins LB Koa Misi at Utah ... Titans T Jack Conklin with Dolphins TE Dion Sims and CB Tony Lippett at Michigan State ... Titans TE Jace Amaro with Dolphins WR Jakeem Grant at Texas Tech ... Titans CB Cody Riggs with Dolphins LB Jelani Jenkins at Florida.

### SELECT TITANS' CAREER STATS VS. THE DOLPHINS: OFFENSE

### **QUARTERBACKS**

Matt Cassel																
Date	Opp	W-L	G/S	Att	Cmp	Pct	Yds	Yd/A	TD	TD%	Int	Int%	Lg	Sk	Lst	Rate
1/1/2006	Mia	L	1/0	20	11	55.0	168	8.40	2	10.0	0	0.0	36	1	1	116.3
12/10/2006	@Mia	L	1/0	3	2	66.7	12	4.00	0	0.0	0	0.0	8	1	4	74.3
10/21/2007	@Mia	W	1/0	2	0	0.0	0	0.00	0	0.0	1	50.0	-	0	0	0.0
9/21/2008	Mia	L	1/1	31	19	61.3	131	4.23	1	3.2	1	3.2	21	4	17	68.1
11/23/2008	@Mia	W	1/1	43	30	69.8	415	9.65	3	7.0	1	2.3	64	2	7	114.0
11/6/2011	Mia	L	1/1	39	20	51.3	253	6.49	0	0.0	0	0.0	37	5	26	71.8
Totals		2-4	6/3	138	82	59.4	979	7.09	6	4.3	3	2.2	64	13	55	86.6
Marcus Mario	ta															
Date	Opp	W-L	G/S	Att	Cmp	Pct	Yds	Yd/A	TD	TD%	Int	Int%	Lg	Sk	Lst	Rate
10/18/2015	Mia	L	1/1	33	21	63.6	219	6.64	1	3.0	2	6.1	32	5	37	67.6
Totals		0-1	1/1	33	21	63.6	219	6.64	1	3.0	2	6.1	32	5	37	67.6

#### **RUNNING BACKS/FULLBACKS**

Antonio And	rews (R	B)			R	ushing				R	eceiving	g	
Date	Opp	W-L	G/S	Att	Yds	Avg	Lg	TD	Rec	Yds	Avg	Lg	TD
10/18/2015	Mia	L	1/1	9	23	2.6	8	0	1	2	2.0	2	0
Totals		0-1	1/1	9	23	2.6	8	0	1	2	2.0	2	0
Jalston Fowl	er (FB)				R	ushing				R	eceiving	g	
Date	Орр	W-L	G/S	Att	Yds	Avg	Lg	TD	Rec	Yds	Avg	Lg	TD
10/18/2015	Mia	L	1/0	0	0	-	-	0	0	0	-	-	0
Totals		0-1	1/0	0	0	-	-	0	0	0	-	-	0
Derrick Henr	y (RB)				R	ushing				R	eceiving	g	
Date	Орр	W-L	G/S	Att	Yds	Avg	Lg	TD	Rec	Yds	Avg	Lg	TD
None													
Totals		0-0	0/0	0	0	-	-	0	0	0	-	-	0
DeMarco Mu	rray (RE	3)			R	ushing				R	eceiving	g	
Date	Орр	W-L	G/S	Att	Yds	Avg	Lg	TD	Rec	Yds	Avg	Lg	TD
11/24/2011	Mia	W	1/1	22	87	4.0	18	0	4	41	10.3	18	0
11/15/2015	Mia	L	1/1	22	61	2.8	13	0	6	58	9.7	20	0
Totals		1-1	2/2	44	148	3.4	18	0	10	99	9.9	20	0

#### **WIDE RECEIVERS**

Harry Dougla	IS							
Date	Орр	W-L	G/S	Rec	Yds	Avg	Lg	TD
09/22/2013	@Mia	L	1/0	1	9	9.0	9	0
10/18/2015	Mia	L	1/1	1	11	11.0	11	0
Totals		0-2	2/1	2	20	10.0	11	0

### **Andre Johnson**

Date	Opp	W-L	G/S	Rec	Yds	Avg	Lg	TD
09/07/2003	@Mia	W	1/1	6	76	12.7	28	0
10/01/2006	Mia	W	1/1	9	101	11.2	30	1
10/12/2008	Mia	W	1/1	10	178	17.8	61	1
12/27/2009	@Mia	W	1/1	5	71	14.2	25	1
09/18/2011	@Mia	W	1/1	7	93	13.3	43	1
09/09/2012	Mia	W	1/1	8	119	14.9	29	1
12/27/2015	@Mia	W	1/1	3	39	13.0	16	0
Totals		7-0	7/7	48	677	14.1	61	5

## 3016 Regular Season Week 5

## SELECT TITANS' CAREER STATS VS. THE DOLPHINS: OFFENSE

Opp	W-L	G/S	Rec	Yds	Avg	Lg	TD
@Mia	L	1/0	0	0	-	-	0
	0-1	1/0	0	0	-	-	0
ews							
Орр	W-L	G/S	Rec	Yds	Avg	Lg	TD
	0-0	0/0	0	0	-	-	0
	@Mia	@Mia L 0-1 ews Opp W-L	@Mia L 1/0 0-1 1/0 ews Opp W-L G/S	@Mia L 1/0 0 0-1 1/0 0 ews Opp W-L G/S Rec	@Mia L 1/0 0 0 0-1 1/0 0 0 ews Opp W-L G/S Rec Yds	@Mia L 1/0 0 0 - 0-1 1/0 0 0 - ews Opp W-L G/S Rec Yds Avg	@Mia L 1/0 0 0 0-1 1/0 0 0 ews Opp W-L G/S Rec Yds Avg Lg

Tajae Sharpe	•							
Date	Opp	W-L	G/S	Rec	Yds	Avg	Lg	TD
None								
Totals		0-0	0/0	0	0	-	-	0
Kendall Wrig	jht							
Date	Opp	W-L	G/S	Rec	Yds	Avg	Lg	TD
11/11/2012	@Mia	W	1/0	1	9	9.0	9t	1
10/18/2015	Mia	L	1/1	4	34	8.5	16	0
Totals		1-1	2/1	5	43	8.6	16	1

Page 10 of 94

### **TIGHT ENDS**

Jace Amaro								
Date	Opp	W-L	G/S	Rec	Yds	Avg	Lg	TD
12/28/2014	@Mia	W	1/0	3	34	11.3	17	0
Totals		1-0	1/0	3	34	11.3	17	0
Anthony Fasa	ano							
Allulolly Fasa	alio							
Date	Орр	W-L	G/S	Rec	Yds	Avg	Lg	TD
_		W-L	<b>G/S</b> 1/0	Rec 1	<b>Yds</b> 12	<b>Avg</b> 12.0	<b>Lg</b> 12	<b>TD</b> 0
Date	Орр							
Date 09/16/2007	Opp @Mia	W	1/0	1	12	12.0	12	0

Phillip Superi	naw							
Date	Орр	W-L	G/S	Rec	Yds	Avg	Lg	TD
12/07/2014	@Mia	W	1/0	1	29	29.0	29	0
10/18/2015	Mia	L	1/0	0	0	-	-	0
Totals		1-1	2/0	1	29	29.0	29	0
Delanie Walke	er							
Date	Орр	W-L	G/S	Rec	Yds	Avg	Lg	TD
12/14/2008	@Mia	L	1/0	1	10	10.0	10	0
12/09/2012	Mia	W	1/1	1	20	20.0	20	0
10/18/2015	Mia	L	1/0	8	97	12.1	25	0
Totals		1-2	3/2	10	127	12.7	25	0

## SELECT TITANS' CAREER STATS VS. THE DOLPHINS: SPECIALISTS

### **PUNTERS**

Brett Kern										
Date	Opp	W-L	Num	Blk	Yds	Avg	Lg	TB	In20 N	<u>letAvg</u>
11/02/2008	Mia	L	4	0	185	46.3	61	0	3	45.0
12/20/2009	Mia	W	5	0	244	48.8	59	1	2	44.0
11/14/2010	@Mia	L	5	0	209	41.8	52	1	2	37.8
11/11/2012	@Mia	W	4	0	208	52.0	71	0	3	48.0
10/18/2015	Mia	L	3	0	125	41.7	61	0	2	39.7
Totals		2-3	21	0	971	46.2	71	2	12	42.9

### **RETURNERS**

Marc Marian	i												
Date	Opp	W-L	PR	FC	Yds	Avg	Lg	TD	KR	Yds	Avg	Lg	TD
11/14/2010	@Mia	L	3	0	61	20.3	30	0	4	92	23.0	27	0
Totals		0-1	3	0	61	20.3	30	0	4	92	23.0	27	0

#### **KICKERS**

Ryan Succop	)														
Date	Opp	W-L I	FGM	FGA	Pct	XPM	XPA	1-19	20-29	30-39	40-49	50+	Lg	KO	TB
11/06/2011	Mia	L	1	1	100.0	0	0	0-0	0-0	0-0	1-1	0-0	43	2	2
10/18/2015	Mia	L	1	1	100.0	1	1	0-0	0-0	1-1	0-0	0-0	37	3	1
Totals		0-2	2	2	100.0	1	1	0-0	0-0	1-1	1-1	0-0	43	5	3

## SELECT TITANS' CAREER STATS VS. THE DOLPHINS: DEFENSE

Date	Opp	W-L	G/S	Tackle	Sack	Int	FF	FR
10/18/2015	Mia	L	1/0	1	0	0	0	0
Totals		0-1	1/0	1	0	0	0	0
Angelo Blac	kson (DI	=)						
Angelo Blac Date	kson (DI Opp	≣) W-L	G/S	Tackle	Sack	Int	FF	FR
		,	<b>G/S</b> 1/0	Tackle	Sack 0	<b>Int</b> 0	<b>FF</b> 0	<b>FR</b> 0

Valentino Bla	ake (CB)							
Date	Орр	W-L	G/S	Tackle	Sack	Int	FF	<u>FR</u>
12/16/2012	@Mia	L	1/0	0	0	0	0	0
12/08/2013	Mia	L	1/0	0	0	0	0	0
Totals		0-2	2/0	0	0	0	0	0
Kevin Byard	(S)							

Kevin Byard (	(S)							
Date	Opp	W-L	G/S	Tackle	Sack	Int	FF	FR
None								
Totals		0-0	0/0	0	0	0	0	0

#### 2016 Regular Season Week 5 SELECT TITANS' CAREER STATS VS. THE DOLPHINS: DEFENSE Jurrell Casey (DT) W-L G/S Sack <u>Date</u> Opp <u>Tackle</u> Int <u>FF</u> <u>FR</u> 11/11/2012 W 0 0 0 0 @Mia 1/1 4 10/18/2015 Mia L 1/1 6 0 0 0 0 **Totals** 1-1 2/2 10 0 0 0 0 Perrish Cox (CB) Date Opp W-L G/S Tackle Sack Int FF FR 12/09/2012 W 0 Mia 1/0 1 0 0 0 10/18/2015 Mia L 1/1 0 0 0 0 0 **Totals** 2/1 1 0 0 0 0 Kevin Dodd (OLB) FF FR Date W-L G/S Tackle Sack Int None **Totals** 0-0 0/0 0 n 0 O 0 Austin Johnson (DL) FF FR Date Opp W-L G/S Tackle Sack Int None **Totals** 0/0 0 0 0 0-0 0 0 Rashad Johnson (S) Date Opp W-L G/S Tackle Sack Int FF FR 09/30/2012 W 1/0 0 0 0 0 0 **Totals** 1-0 1/0 0 0 0 0 0 DaQuan Jones (DL) FF FR Date Opp W-L G/S Tackle Sack Int 10/18/2015 Mia L 1/1 6 0 0 0 0 0 **Totals** 0-1 1/1 6 0 0 0 Karl Klug (DL) FR Opp W-L G/S **Tackle** Sack Int FF Date W 0 11/11/2012 @Mia 1/0 1 0 0 0 0 10/18/2015 L 1/0 0 0 0 0 Mia **Totals** 1-1 2/0 1 0 0 0 0 Brice McCain (CB) W-L Sack FR Date Opp G/S Tackle Int FF 12/27/2009 @Mia W 1/0 0 0 0 0 0 09/18/2011 W 1/0 0 0 0 0 0 @Mia 09/09/2012 Mia W 1/0 4 0 0 0 0 **Totals** 3-0 3/0 4 0 0 0 0 Jason McCourty (CB) Date Opp W-L G/S Tackle Sack Int FR 12/20/2009 W Mia 1/0 0 0 0 0 0 2 0 0 0 11/14/2010 @Mia L 1/0 0 11/11/2012 @Mia W 1/1 8 0 0 1 1 10/18/2015 L 2 0 0 Mia 1/1 0 0 2-2 4/2 12 **Totals** n O 1 1 **Derrick Morgan (OLB)** Opp W-L FR Date G/S Tackle Sack Int FF 11/11/2012 W 1/1 3 0 0 0 0 @Mia 10/18/2015 L 1/1 5 0 0 0 0 Mia **Totals** 2/2 8 0 0 0 0 Brian Orakpo (OLB) Opp W-L G/S Tackle Sack Int FF FR Date 11/13/2011 @Mia L 1/1 2 0 0 0 0

5

7

1

1

0

0

0

0

0

0

10/18/2015

**Totals** 

Mia

L

0-2

1/1

2/2

Date	Орр	W-L	G/S	Tackle	Sack	Int	FF	FR
None							_	_
Totals		0-0	0/0	0	0	0	0	0
Cody Riggs								
Date	Opp	W-L		Tackle		Int	FF	FR
10/18/2015	Mia	L	1/0	0	0	0	0	0
Totals		0-1	1/0	0	0	0	0	C
Curtis Riley			- 10					
Date	Орр	W-L	G/S	Tackle	Sack	Int	FF	FR
None Totals		0-0	0/0	0	0	0	0	C
Da'Norris Se	arcy (S)							
Da Norris Se Date	Opp	W-L	G/S	Tackle	Sack	Int	FF	FR
11/20/2011	@Mia	L	1/1	11	0	0	0	(
12/18/2011	Mia	L	1/0	0	0	0	0	C
11/15/2012	Mia	W	1/0	4	0	0	0	C
12/23/2012	@Mia	L	1/0	0	0	0	0	C
10/20/2013	@Mia	W	1/1	2	0	0	0	(
	_							
12/22/2013	Mia	W	1/0	1	1	0	0	C
09/14/2014	Mia	W	1/1	5	0	0	0	C
11/13/2014	@Mia	L	1/1	5	0	0	1	C
10/18/2015	Mia	L	1/1	8	0	0	0	C
Totals		4-5	9/5	36	1	0	1	C
LeShaun Sin								
Date	Орр	W-L	G/S	Tackle	Sack	Int	FF	FR
None								
Totals		0-0	0/0	0	0	0	0	C
Sean Spence	(LB)							
Date	Орр	W-L	G/S	Tackle	Sack	Int	FF	FR
None								
Totals		0-0	0/0	0	0	0	0	0
Daimion Staf	ford (S)							
Date	Орр	W-L	G/S	Tackle	Sack	Int	FF	FR
10/18/2015	Mia	L	1/0	0	0	0	0	C
Totals		0-1	1/0	0	0	0	0	C
Aaron Wallad	ce (OLB)							
Date	Opp	W-L	G/S	Tackle	Sack	Int	FF	FR
None								
Totals		0-0	0/0	0	0	0	0	C
Avery Willian	nson (LE	3)						
Date	Орр	W-L	G/S	Tackle	Sack	Int	FF	FR
None								
Totals		0-0	0/0	0	0	0	0	C
Al Woods (N	T)							
Date	Орр	W-L	G/S	Tackle	Sack	Int	FF	FR
12/08/2013	Mia	L	1/0	0	0	0	0	C
10/18/2015	Mia	L	1/0	5	0	0	0	C
Totals		0-2	2/0	5	0	0	0	C
Wesley Woo	dyard (Ll	В)						
Date	Орр	w-L	G/S	Tackle	Sack	Int	FF	FR
11/02/2008	Mia	L	1/0	0	0	0	0	C
10/23/2011	@Mia	W	1/1	4	0	0	0	C
10/18/2015	Mia	L	1/1	11	1	0	0	C
Totals		1-2	3/2	15	1	0	0	0
· Juis		1-72	312	13	'	U	U	

### PROJECTED TITANS LINEUP

### **OFFENSIVE STARTERS**

WR 18-Rishard Matthews (6-0, 217, 5th year, Nevada) - The unrestricted free agent signee played the previous four years in Miami, where he totaled 107 catches, 1,396 yards and eight touchdowns. He started 11 games and set career highs with 43 catches, 662 yards and four scores.

2016 Receiving: 12 Rec, 180 Yds Career: 119 Rec, 1,576 Yds, 8 TD

2016 Regular Season Week 5

82-Delanie Walker (6-2, 248, 11th Year, Central Missouri) - The 2013 free agent acquisition played seven years with the 49ers before arriving in Tennessee. In 2015, he recorded 94 catches for 1,088 yards, setting single-season records in both categories for franchise tight ends. The first-time Pro Bowl selection also led all NFL tight ends in receptions.

2016 Receiving: 11 Rec, 159 Yds, 1 TD Career: 351 Rec, 4,173 Yds, 25 TD

77-Taylor Lewan (6-7, 309, 3rd Year, Michigan) - The team's first-LT round pick in 2014 (11th overall) started 21 total games at left tackle in his first two seasons, including 15 starts in 2015.

2016 GP/GS: 4/4, Career GP/GS: 30/25

67-Quinton Spain (6-4, 330, 2nd Year, West Virginia) - Spain joined the Titans as a rookie free agent after playing in 50 career games at West Virginia. He started the final six games of 2015 at left guard. 2016 GP/GS: 4/4, Career GP/GS: 11/10

60-Ben Jones (6-3, 308, 5th Year, Georgia) Added as an unrestricted free agent in 2016, the former fourth-round pick played in 64 games in four previous seasons with the Houston Texans.

2016 GP/GS: 4/4, Career GP/GS: 68/47

64-Josh Kline (6-3, 300, 4th Year, Kent State) - Kline entered the starting lineup in Week 3 after Chance Warmack was placed on IR. He was claimed off waivers from New England on Sept. 8, 2016. He spent his first three NFL seasons with the Patriots, seeing time at both guard spots and totaling 18 starts.

2016 GP/GS: 2/2, Career GP/GS: 35/20

78-Jack Conklin (6-6, 308, Rookie, Michigan State) - Conklin was the eighth-overall draft pick in 2016. He started 38 games in three years at Michigan State, primarily as a left tackle.

2016/Career GP/GS: 4/4

WR 19-Tajae Sharpe (6-2, 194, Rookie, Massachusetts) - The fifthround pick and two-time All-MAC selection finished his college career as the school's all-time leader in receptions (277) and receiving yards (3,486).

2016/Career Receiving: 16 Rec, 172 Yds

8-Marcus Mariota (6-4, 222, 2nd Year, Oregon) - The second-overall draft pick in 2015 started 12 games as a rookie, missing four total contests due to injuries. He set virtually every franchise rookie passing record, including a 91.5 passer rating that ranks third in franchise history among all players. His 62.2 completion percentage was the fifth-highest percentage by a rookie in NFL history.

2016 Passing: 136 Att, 80 Cmp, 58.8 Pct, 925 Yds, 4 TD, 5 INT, 73.9

2016 Rushing: 13 Rush, 72 Yds

Career Passing: 506 Att, 310 Cmp, 61.3 Pct., 3,743 Yds, 23 TD, 15

INT, 86.8 Rtg

Career Rushing: 47 Rush, 324 Yds, 2 TD

45-Jalston Fowler (5-11, 254, 2nd Year, Alabama) - The fourthround pick played in all 16 games as a rookie. He rushed seven times for 13 yards and a touchdown and added five receptions for 44 yards and a score.

2016 Stats: 0 Rushes; 1 Rec, 14 Yds

Career Stats: 7 Rush, 13 Yds, 1 TD; 6 Rec for 58 Yds, 1 TD

29-DeMarco Murray (6-1, 220, 6th Year, Oklahoma) - The Titans acquired Murray in a trade with Philadelphia early in the 2016 offseason. In five previous NFL campaigns (Dallas 2011-14, Philadelphia 2015), he rushed for 5,228 yards and 34 touchdowns. In 2014, he was the NFL Offensive Player of the Year (1,845 rushing yards).

2016 Stats: 66 Rush, 340 Yds, 3 TD; 19 Rec, 156 Yds, 2 TD

Career: 1,193 Rush, 5,568 Yds, 37 TD; 234 Rec for 1,678 Yds, 4 TD

### **KEY OFFENSIVE RESERVES**

16-Matt Cassel (6-4, 228, 12th Year, Southern California) - The free-agent signee started 79 total games in 11 previous seasons with New England, Kansas City, Minnesota, Buffalo and Dallas.

2016 Passing: 0 Att

Career: 2,573 Att, 1,516 Cmp, 17,003 Yds, 101 TD, 77 INT, 79.3 Rtg

83-Harry Douglas (6-0, 183, 9th year, Louisville) - Signed as an unrestricted free agent in 2015, he had 36 receptions for 411 yards and two touchdowns in his first season in Tennessee. In seven previous campaigns with the Falcons (91 games), he caught 258 passes.

2016 Receiving: 4 Rec, 41 Yds Career: 298 Rec, 3,582 Yds, 10 TD

80-Anthony Fasano (6-4, 255, 11th Year, Notre Dame) - The 2015 free agent signee played nine previous seasons with the Cowboys, Dolphins and Chiefs. In his first season in Tennessee, he caught 26 passes for 289 yards and two touchdowns in 16 games (11 starts).

2016 Receiving: 1 Rec. 1 Yd Career: 280 Rec. 3.089 Yds. 33 TD

22-Derrick Henry (6-3, 247, Rookie, Alabama) - The Heisman Trophy winner was drafted in the second round (45th overall). He rushed for a school-record 3,591 yards and 42 touchdowns at Alabama, including an SEC-record 2,219 rushing yards in 2015.

2016/Career Stats: 27 Rush, 97 Yds; 3 Rec, 50 Yds

G/T 71-Dennis Kelly (6-8, 321, 5th Year, Purdue) - The Titans acquired Kelly in a trade with the Eagles in exchange for Dorial Green-Beckham. He played in 30 games with 15 career starts in Philadelphia.

2016 GP/GS: 4/0, Career GP/GS: 34/15

WR 81-Andre Johnson (6-3, 229, 14th Year, Miami) - Signed as a free agent at the start of training camp, the seven-time Pro Bowler totaled 1,053 receptions, 14,100 receiving yards and 68 touchdown catches in 13 previous campaigns in Houston (2003-2014) and Indianapolis (2015).

2016 Receiving: 7 Rec, 72 Yds, 1 TD Career: 1,060 Rec, 14,172 Yds, 69 TD

62-Brian Schwenke (6-3, 318, 4th Year, California) - In his first three NFL seasons, the fourth-round pick totaled 25 starts at center, including five starts in 2015.

2016 GP/GS: 4/0, Career GP/GS: 29/25

89-Phillip Supernaw (6-5, 248, 3rd Year, Ouachita Baptist) - Supernaw joined the Titans in 2015 after previous stints with the Texans, Ravens and Chiefs. He caught three passes for 32 yards and two touchdowns and added 14 special teams tackles in 2015.

2016 Receiving: 1 Rec, 7 Yds Career: 7 Rec, 69 Yds

13-Kendall Wright (5-10, 191, 5th Year, Baylor) - The team's 2012 first-round pick totaled 251 catches from 2012-2015, which ranks first in franchise history for a player's first four seasons. In 2015, he totaled 36 receptions for 408 yards and three touchdowns.

2016 Receiving: 2 Rec, 14 Yds Career: 253 Rec, 2,842 Yds, 15 TD

### **SPECIALISTS**

87-Marc Mariani (6-1, 187, 7th Year, Montana) - The former seventh-round pick rejoined the team after the 2016 preseason. He spent the previous two seasons in Chicago after his first stint in Tennessee from 2010-13, which included a Pro Bowl as a rookie.

2016 Receiving: 0 Rec

Career Receiving: 27 Rec, 324 Yds, 0 TD

2016 Returns: 7 PR, 8.6 Avg, 0 TD; 10 KR, 23.6 Avg, 0 TD Career Returns: 116 PR, 9.5 Avg, 2 TD; 138 KR, 24.9 Avg, 1 TD

4-Ryan Succop (6-2, 218, 7th Year, South Carolina) - The former Κ seventh-round pick was signed in 2014 after five seasons in Kansas City. His 87.5 percent success rate on field goals in 2015 set a career

### 2016 Regular Season Week 5

### PROJECTED TITANS LINEUP

high and ranked sixth in franchise history. **2016 Kicking:** 5/6 FGs, 5/5 PATs, 20 Points **Career:** 157/191 FGs, 221/223 PATs, 692 Points

P 6-Brett Kern (6-2, 214, 9th Year, Toledo) - Claimed off waivers from the Broncos during the 2009 season, Kern is the Titans' career leader in both gross punting and net punting average. His 47.4-yard average in 2015 was second in team history to his 47.6 average in 2014.

**2016 Punting:** 19 Punts, 49.5 Avg, 2 TB, 6 In20, 38.8 Net **Career:** 627 Punts, 45.6 Avg, 42 TB, 225 In20, 39.6 Net

### **DEFENSIVE STARTERS**

**DE** 90-<u>DaQuan Jones</u> (6-4, 322, 3rd Year, Penn State) - The fourthround pick in 2014 played in seven games as a rookie, and in his second year, he started all 16 contests.

2016 Stats: 6 Tackles, 1 QBP

Career: 86 Tackles, 1 Sack, 4 TFL, 19 QBP, 1 FF, 1 FR

NT 95-Angelo Blackson (6-4, 318, 2nd Year, Auburn) - In his rookie season, the fourth-round pick played in all 16 games, totaling 19 tackles and 2.5 sacks

2016 Stats: 6 Tackles, 2 TFL

Career Stats: 25 Tackles, 2.5 Sacks, 2 TFL, 2 QBP, 1 FF

DT 99-Jurrell Casey (6-1, 305, 6th Year, USC) - The third-round draft pick only missed three total starts in his first five seasons. In 2013, he was named second-team AP All-Pro, and in 2015, he earned his first Pro Bowl appearance after totaling seven sacks and a career-high 28 quarterback pressures.

2016 Stats: 14 Tackles, 2 TFL, 9 QBP, 1 PD

Career: 430 Tackles, 28 Sacks, 40 TFL, 86 QBP, 11 PD, 4 FF, 2 FR

OLB 91-<u>Derrick Morgan</u> (6-4, 261, 7th Year, Georgia Tech) - The former first-round pick's 19 sacks from 2012–2014 led the Titans. In 2015, he had 4.5 sacks in the first four games but later suffered a shoulder injury. limiting him to nine starts.

2016 Stats: 6 Tackles, 3 QBP

Career: 299 Tackles, 27.5 Sacks, 30 TFL, 89 QBP, 20 PD, 5 FF, 2 FR

ILB 54-Avery Williamson (6-1, 246, 3rd Year, Kentucky) - The Milan, Tenn., native was a fifth-round pick in 2014. As a rookie, he recorded more tackles (107) than any other Titans rookie in the "Titans era" (since 1999). He followed with a team-high 137 tackles in 2015.

2016 Stats: 49 Tackles, 2 TFL, 2 QBP, 1 Int, 1 PD

Career: 293 Tackles, 6.5 Sacks, 19 TFL, 23 QBP, 2 Int, 6 PD, 2 FR

ILB 59-Wesley Woodyard (6-0, 233, 9th Year, Kentucky) - The 2014 unrestricted free agent signee from the Broncos led the Titans defense with 134 tackles in his first season with the team. He followed that with 110 tackles in 2015, which ranked second.

2016 Stats: 21 Tackles, 3 TFL, 4 QBP, 1 PD

Career: 661 Tackles, 15.5 Sacks, 7 Int, 21 PD, 7 FF, 2 FR

**OLB 98-Brian Orakpo (6-4, 257, 8th Year, Texas)** - The former first-round pick arrived in Tennessee as an unrestricted free agent after six seasons with the Redskins (2009-14). In his first season with the team, he started all 16 games and tied for the team lead with seven sacks.

**2016 Stats:** 11 Tackles, 4 Sacks, 2 TFL, 11 QBP, 1 PD **Career:** 386 Tackles, 51 Sacks, 60 TFL, 204 QBP, 1 Int, 23 PD, 7 FF,

3 FR

CB 20-Perrish Cox (6-0, 190, 6th Year, Oklahoma State) - Signed as an unrestricted free agent during the 2015 offseason, the former fifthround pick joined the Titans after four previous seasons with the Broncos, Seahawks and 49ers. He started 13 games and recorded one interception in his first season in Tennessee.

2016 Stats: 12 Tackles, 2 Int, 4 PD

Career: 178 Tackles, 9 Int, 45 PD, 2 FF, 2 FR

SS 21-<u>Da'Norris Searcy</u> (5-11, 207, 6th Year, North Carolina) - A fourth-round selection by the Bills in 2011, he played in 62 games with 23 starts in his four seasons in Buffalo. In 2015, he tied a career high with 13 starts and notched one intercepion.

2016 Stats: 16 Tackles, 2 TFL, 2 PD

Career: 261 Tackles, 4.5 Sacks, 12 TFL, 6 QBP, 6 Int, 20 PD, 3 FF, 2 FR

**25-Rashad Johnson (5-11, 204, 8th Year, Alabama)** - Signed as an unrestricted free agent, the former third-round pick spent his first seven NFL seasons with the Arizona Cardinals. He was one of only seven NFL players to collect 12 interceptions from 2013-15.

**2016 Stats:** 18 Tackles, 1 TFL, 1 PD

Career: 352 Tackles, 1 Sack, 15 Int, 27 PD, 1 FF, 4 FR

30-Jason McCourty (6-0, 193, 8th Year, Rutgers) - The 2009 sixth-round pick started every game from 2012–2014. In 2015, he was affected by a groin injury as early as training camp and was limited to four starts.

**2016 Stats:** 19 Tackles, 1 Int, 7 PD

Career: 472 Tackles, 1.0 Sack, 9 TFL, 12 Int, 80 PD, 6 FF, 4 FR

### **KEY DEFENSIVE RESERVES**

OLB 51-<u>David Bass</u> (6-4, 256, 4th Year, Missouri Western St.) - The former seventh-round pick was claimed off waivers in 2015 from Chicago, where he appeared in 20 games from 2013-14. He played in all 16 games and recorded seven starts during his first season in 2015.

2016 Stats: 4 Tackles, 1 QBP

Career: 78 Tackles, 5.5 Sacks, 8 TFL, 2 Int, 7 PD, 1 FF, 2 FR

S 31-Kevin Byard (5-11, 212, Rookie, Middle Tennessee State) - The first pick of the third round in 2016, he started 46 games in college and totaled a school-record 19 career interceptions.

2016/Career Stats: 10 Tackles, 1 TFL, 4 SpT

OLB 93-Kevin Dodd (6-5, 277, Rookie, Clemson) - The 33rd-overall draft pick played three years at Clemson and registered a 12-sack, 86-tackle season in 2015. His 23.5 tackles for loss ranked second nationally.

2016 Stats: 6 Tackles, 1 Sack, 1 TFL, 4 QBP

DE 97-Karl Klug (6-3, 278, 6th Year, lowa) - The former fifth-round pick played in all 80 games in his first five NFL seasons. In 2015, his four sacks ranked second in his career, and he set a career high with 19 quarterback pressures.

2016 Stats: 12 Tackles, 1 Sack, 4 QBP

Career: 139 Tackles, 19.5 Sacks, 47 QBP, 8 TFL, 8 PD, 5 FF, 1 FR

CB 23-Brice McCain (5-9, 190, 8th Year, Utah) - The 2016 free agent pickup was a sixth-round pick in 2009. He spent the previous seven years in Houston (2009–2013), Pittsburgh (2014) and Miami (2015). 2016 Stats: 9 Tackles, 2 PD

Career: 177 Tackles, 9 Int, 51 PD, 1 FR

LB 50-Nate Palmer (6-2, 248, 4th Year, Illinois State) - Palmer was claimed off waivers from Green Bay during the 2016 offseason. The former sixth-round pick appeared in 24 games (12 starts) over three seasons with the Packers, notching 98 tackles and a sack.

2016 Stats: 0 Tackles, 3 SpT

Career: 98 Tackles, 1 Sack, 3 PD, 8 SpT

LB 55-Sean Spence (5-11, 231, 5th Year, Miami) - Signed as an unrestricted free agent during the 2016 offseason, he spent his first four seasons in Pittsburgh, where he totaled 86 tackles in 31 career games.

2016 Stats: 21 Tackles, 3 QBP, 1 PD, 5 SpT

Career: 107 Tackles, 2.0 Sacks, 2 PD, 1 FR, 11 SpT

S 24-<u>Daimion Stafford</u> (6-1, 218, 4th Year, Nebraska) - The former seventh-round pick led the team with 13 special teams tackles in 2014 and ranked fourth with nine special teams tackles in 2015. He also started twice at safety in 2015.

2016 Stats: 17 Tackles, 1 TFL, 1 PD

Career: 71 Tackles, 2 Sacks, 4TFL, 3 QBP, 1 Int, 9 PD, 34 SpT

NT 96-Al Woods (6-4, 307, 7th Year, Louisiana State) - After four previous combined seasons with the Buccaneers, Seahawks and Steelers, he joined the Titans in 2014. In 2015, he set a career high with nine starts at nose tackle and recorded 31 tackles.

2016 Stats: 6 Tackles, 1 TFL

Career: 109 Tackles, 3.5 Sacks, 1 PD

### LAST WEEK vs. HOUSTON TEXANS

Tennessee Titans at Miami Dolphins

### Tennessee Titans 20 at HOUSTON TEXANS 27

Sunday, Oct. 2, 2016 NRG Stadium, Houston, Texas

Final 0 Tennessee Titans 3 14 3 20 **Houston Texans** 27

### CLICK FOR: VIDEO | PLAY-BY-PLAY | QUOTES

The Texans used two touchdown passes from quarterback Brock Osweiler and two total touchdowns by Will Fuller to defeat the Titans 27-20 at NRG Stadium.

Fuller's 67-yard punt return touchdown with 56 seconds remaining in the third quarter proved to be the game-winning score. He recorded a touchdown reception earlier in the contest and finished with a game-high seven catches for 81 yards.

The Texans would have to fend off a late drive by the Titans, which began with 4:34 remaining in the fourth quarter. The series began at the Tennessee 42-yard line after the Texans went for a fourth-and-one and were denied by the Titans run defense. Titans quarterback Marcus Mariota completed consecutive passes to receivers Tajae Sharpe (10 yards) and Kendall Wright (11 yards), but three consecutive missed passes from the Houston 28-yard line, including a fourth-down incompletion, doomed the team's chances.

The Texans defense limited Mariota to 13-of-29 passing for 202 yards with an interception. Osweiler was 25-of-37 for 254 yards with two touchdowns and a pair of interceptions.

The Texans raced out to a big early lead. Upon receiving the opening kickoff, they went 75 yards on nine plays and scored on a 14-yard touchdown pass from Osweiler to tight end C.J. Fiedorowicz.

Following a Titans three-and-out on their first series, Osweiler struck again. He found another tight end, Ryan Griffin, for a 45-yard pickup. That led to Osweiler's second touchdown pass of the day, this time from five yards to Fuller.

The Titans got on the scoreboard on their second possession. Mariota found tight end **Delanie Walker** for a 24-yard gain, but then the drive stalled. They settled for a 48-yard field goal by Ryan Succop.

The Texans recorded their third score in their first three drives with Nick Novak's 53-yard field goal less than two minutes into the second quarter, but the Titans responded with their first touchdown of the day. Wide receiver Rishard Matthews caught a pass from Mariota for 60 yards, and running back **DeMarco Murray** capped the drive with a two-yard touchdown run to cut the Texans' lead to 17-10.



DeMarco Murray rushed for 95 yards and two touchdowns at Houston.

Novak missed a 48-yard field goal attempt, which was followed by consecutive turnovers. Mariota threw an interception to Texans safety Quintin Demps, but on the next play, Osweiler was intercepted by Titans cornerback Jason McCourty.

McCourty's interception put the Titans at Houston's 39-yard line, and the offense capitalized. They converted three first downs, the last of which was a third-and-goal at the one-yard line. Murray took the handoff and crossed the goal line to help tie the score at 17-17.

Near the end of the first half, a Titans penalty allowed the Texans an opportunity to retake the lead. With 15 seconds on the clock and the Texans facing a fourth-and-six at the Tennessee 40-yard line, defensive pass interference was called on a throw intended for DeAndre Hopkins. Novak emerged to boot a 45-yard field goal.

In the third quarter, the Titans opened with a 13-play, 59-yard drive that took nearly eight minutes. A 20-yard reception by wide receiver Andre **Johnson** put the Titans at Houston's 10-yard line, but they were unable to reach the end zone. Succop's 26-yard field goal tied the score once again.

Titans cornerback **Perrish Cox** notched the team's second interception of the day on the subsequent Texans drive. However, the Titans went threeand-out, and that is when Fuller and Houston's special teams provided the game-changing momentum shift. Kern punted 45 yards from his own 22yard line. Fuller caught the ball and raced untouched toward the sideline and past the would-be tacklers for the score.

### **NOTES FROM LAST WEEK'S GAME**

MURRAY RECORDS 496 SCRIMMAGE YARDS THROUGH FOUR WEEKS: Starting running back DeMarco Murray led the team with 95 rushing yards on 24 carries, including a pair of touchdown runs. He added two receptions for 24 yards, giving him 119 scrimmage yards in the game. It was his third consecutive game with at least 100 scrimmage yards. Additionally, his 496 scrimmage yards ranks fifth in franchise history by a player in the team's first four games of a season, trailing only Chris Johnson (551 in 2009), Charlie Hennigan (543 in 1963), Sid Blanks (509 in 1964) and Earl Campbell (499 in 1979).

MURRAY SCORES TWICE: In the second quarter, running back DeMarco Murray scored two rushing touchdowns, becoming the first Titans player to rush for two touchdowns in a game since Shonn Greene in 2013 (Dec. 8 at Denver). It marked the fourth time in Murray's career he posted two or more rushing touchdowns and the seventh time in his career with two or more total touchdowns in a game (rushing and receiving). At Houston, Murray reached the end zone on a two-yard run and on a one-yard run, giving him 37 career rushing touchdowns (41 total touchdowns).

MARIOTA TO MATTHEWS FOR 60: In the second quarter, Marcus Mariota connected with wide receiver Rishard Matthews on a 60-yard pass. It marked the longest reception of Matthews' career, topping a 53yard touchdown reception as a member of the Miami Dolphins against Houston on Oct. 25, 2015. The pass was the second-longest of Mariota's career.

MOST PASSING YARDS IN TEAM HISTORY IN A PLAYER'S FIRST 16 STARTS: Second-year quarterback Marcus Mariota recorded the 16th start of his NFL career, completing 13 of 29 passes for 202 yards with an interception against the Texans. Mariota's 16-game career total of 3,743 passing yards ranks first in franchise history in a player's first 16 starts with the team, eclipsing the previous record holder, George Blanda, who compiled 3,732 passing yards in his first 16 starts with the club from 1960-1961.

WALKER REACHES 350: With a 24-yard reception in the first quarter, **Delanie Walker** recorded the 350th reception of his 11-year NFL career. He became the 10th active NFL tight end to reach the mark.

WRIGHT RETURNS: For the first time in the 2016 season, wide receiver Kendall Wright was on the field for the Titans. He missed all of the preseason and the first three weeks of the regular season with a hamstring injury, which he suffered early in training camp. Wright caught two passes for 14 yards in his return at Houston.

WRIGHT PASSES SCAIFE: With a three-yard catch in the second quarter, wide receiver **Kendall Wright** recorded his 252<sup>nd</sup> career reception. In doing so, he passed former tight end Bo Scaife (251) for 13th place on the team's all-time receptions list.

TITANS WIN TIME OF POSSESSION FOR FOURTH TIME: The Titans possessed the ball for 31 minutes and 42 seconds at Houston, winning



Perrish Cox recorded his second interception of the season at Houston.

time of possession for the fourth consecutive game to begin the season. In their first three contests against Minnesota, at Detroit and against Oakland, respectively, they recorded a time of possession of 30:25, 30:51 and 30:57.

**<u>DEFENSE LIMITS HOPKINS:</u>** The Titans defense limited Texans Pro Bowl wide receiver **DeAndre Hopkins** to four yards on one reception. The yardage total was the lowest of Hopkins' four-year career, and the game marked only the fifth time he was limited to one catch.

MCCOURTY NOTCHES 12TH CAREER INTERCEPTION: One play after the Titans committed a turnover in the second quarter, they got the ball back in Texans territory, courtesy of an interception by cornerback Jason McCourty. McCourty fought off intended receiver DeAndre Hopkins to pick off a pass by Brock Osweiler. It was McCourty's 12th career interception and his first since Nov. 17, 2014 against the Pittsburgh Steelers. The Titans scored a touchdown on the subsequent drive.

NINTH CAREER INTERCEPTION FOR COX: In the third quarter, cornerback Perrish Cox intercepted a Brock Osweiler pass that was intended for wide receiver DeAndre Hopkins. Cox recorded his second

interception of the season and the ninth interception of his career.

<u>ORAKPO'S FOURTH SACK:</u> Late in the first quarter, outside linebacker Brian Orakpo recorded his fourth sack of the season (51st of his career), dropping Brock Osweiler for a 10-yard loss. It marked the first occasion in his eight-year career to reach four sacks in the first four games of a season.

<u>SUCCOP'S STREAK:</u> With two field goals in the game, **Ryan Succop** extended his streak to 22 successful field goals from inside 50 yards, dating back to 2014. He made a 48-yard field goal in the first quarter and a 26-yarder in the third quarter. His current streak is the best of his career, beating a run of 20 consecutive made attempts from inside 50 as a member of the Kansas City Chiefs in 2013. **Al Del Greco's** franchise record is 24, set from 1995-1996.

MARIANI RECORDS 100<sup>™</sup> KICKOFF RETURN WITH TEAM: On his second of four kickoff returns at Houston, Marc Mariani became the sixth player in franchise history to record 100 career kickoff returns.

<u>KERN BOOMS 71-YARD PUNT:</u> In the first quarter, **Brett Kern** booted a 71-yard punt, marking his fourth career punt of at least 70 yards. It was his longest punt since a career-long 79-yarder against Indianapolis on Dec. 28, 2014.

<u>JOHNSON, JONES SERVE AS CAPTAINS:</u> Head coach **Mike Mularkey** made a pair of former Texans captains for the game: center **Ben Jones** and wide receiver **Andre Johnson**. Jones played in Houston from 2012-2015, while Johnson became the club's all-time leading receiver from 2003-2014. Johnson led the Titans against the Texans with three receptions for 33 yards.

<u>SIMS ACTIVE FOR FIRST TIME:</u> Rookie cornerback **LeShaun Sims** was active for the first time in his rookie campaign. The fifth-round pick debuted on special teams.

INACTIVES: The seven inactive Titans were cornerback Cody Riggs, linebacker Nate Palmer, guard Sebastian Tretola, wide receiver Harry Douglas, defensive lineman Austin Johnson, and safeties Da'Norris Searcy and Curtis Riley. Searcy (ankle), Riggs (hamstring) and Palmer (knee) were listed on the injury report leading up to the game.

### **SELECT TITANS POSTGAME QUOTES**

### HEAD COACH MIKE MULARKEY

### Opening statement

I'll open up with the injuries and then you guys can fire away. Al Woods pulled his calf muscle. He will be out probably four weeks at least. Jack Conklin had a little bit of a stinger. He returned. Other than that, I think we came out of it pretty healthy.

### How frustrating was it to lose after coming back from behind?

They executed very well. Other than him throwing away one pass, I don't think he threw an incompletion. I think they only had one third down in the first drive. They were making first and second downs. They were pretty effective in getting the ball out and guys making plays for them. I thought we settled down and took care of... I thought we did a good job against (DeAndre) Hopkins. It all came down to trying to take their best player out of the game. I thought we did that. We did. We had to settle down after getting down 14-0 and I thought we did that. I saw nobody on that sideline get down on the team at all. We've been in a lot of these games and we have to find a way to win these games. We have to find a way to quit making some of these mistakes we are making.

### What's happening with the change on special teams?

We had a couple of good returns today. I thought Marc (Mariani) did a good job making decisions. We had some special teams players that were inactive. We had to do some things because of injuries. We had guys that were out there for the first time doing some of the covering and some of the teams work. Once again, it's not an excuse. If they are called up, they have to do their job, but there were some fresh faces out there. One of your best players, (Daimion) Stafford, is not on special teams, because now he is playing a lot on defense.

### Do you see QB Marcus Mariota growing and learning?

I'm not going to say he is trying to do too much, because he did a lot of things out of the pocket. He made some plays and he made some throws out of the pocket with guys late. I am not going to take that away from him. That is what's special about the guy. I don't know what happened on the interception. I think he thought Delanie (Walker) was going to continue with him. He was just trying to make a play and keep the drive going. Obviously, you can say bad decision now after the fact, but I am not going to hand tie him. He has too much threat with his ability to run, throw the ball and move.

### What is the message to your team as you get set to moving on?

The good news is we are capable of winning these games, but we are finding ways to lose them with just a handful of plays. I am talking a handful of games, like three to four plays. Without that, we would be in a different spot than we are. I like a lot of things that our team did, like coming back in this environment against a team that is the division winner. Everybody, including in this room, picked us to lose. They never doubted they had a chance to win. There is a lot to be said about this football team. They have a lot of heart. I don't think anybody really knows who this team is. This is a good football team.

# What was the plan against WR DeAndre Hopkins today and how did your corners do?

I thought pretty well. He is a game wrecker. The guy can change the game in a matter of plays and I thought Coach (Dick) LeBeau and the defense did a good job trying to take him away. (Will) Fuller made plays. He is a good addition to that team. That is hard. You can take one away, but you can't take two away.

### WR ANDRE JOHNSON

### What was it like playing in Houston against the Texans?

It was cool, it was fun. Like I said earlier this week, it was fun to come back and play in front of the fans, play against the guys. I've got a relationship with a lot of

the guys on the team, so it was fun just to get out there and play. It just wasn't the outcome we wanted.

#### Is that the story of this team so far, in a lot of close games but not making enough plays?

We just have to be more consistent. I think at times we show that we can be, and then we get consistent for a little bit. Then we go back to having penalties and things like that, so we just have to eliminate those.

#### T TAYLOR LEWAN

### Do you feel like this game is progress?

Losing is losing. Of course, there's horseshoes and hand grenades, and that's it. But we need to do the little things. As a team, as a whole, we are better. Our record does not show that. We need to do the little things consistently.

#### What's been the difference in morale on this team compared to years past?

If you play this game, and you go down 1-3 at the beginning of the season, and your morale is down, you should quit football: you should stop playing football. This game is a game everyone grew up either watching or playing. At the end of the day, you get down to the smallest thing, we're kids playing a dream sport. I said this before, I'm never going to stop playing hard, regardless of what the score is or what our record is. This offensive line is never going to stop playing hard. We just have to shore up the little things. I can't get penalties. It's been a consistent theme: can't get penalties. We can't give up 10 points on special teams. Offense has to convert third downs. We have to get points in the red zone: we can't get threes, we have to get sixes. It's frustrating, there's no question about it, and I know the fans are frustrated, the coaches are frustrated and the team is frustrated, but no one's ever going to quit, and if you do, don't play here. Don't play on any team. That's not what this sport's about. This sport brings out the best in everybody.

#### **QB MARCUS MARIOTA**

### Does it feel that with every step forward, this team takes two steps back?

You know, we're close. We've got to continue to believe that it's a process, continue to believe in each other, stay together, and just go back to work.

#### Thoughts on the protection today from the offensive line.

I thought they did a great job. All day they did a great job of holding their own. Pushing the line of scrimmage. I thought we ran the ball well. Again sometimes it's efficiency, and unfortunately we put ourselves behind a little bit and weren't able to move the chains.

### What happened on the interception?

It was a miscommunication on my part. Delanie (Walker) did a great job of just kind of sitting in the hole. You know, just a bad throw. I should have just put it on him a little more. But the defense was able to make a big play and give us the ball back. I'm glad we were able to go down and score.

### What is the mindset of the team at 1-3 and how do you think the team responds?

Mindset does not change. We'll continue to work, go back tomorrow, correct our mistakes and get ready for Miami.

### How much could this team benefit from starting up 14-0 rather than coming back from 14-0?

Yeah absolutely. I think it's easier at any point in time in this league if you're up 14 points. But you know we're going to continue to grind it out. We'll learn. Eventually we'll be able to be one of those team where we are up. But right now, we're going to continue to stick to our process, continue to learn from our mistakes, and get ready for next week.

#### After coming back from the deficit, did you think it was a new ball game or did you just expend too much energy to come back?

Not at all. There was a point in time in the game where we thought we could go ahead and take it and win. We fought our way back. We were able to give us an opportunity to go up. Just sometimes we weren't able to execute and just fell on the short side today.

#### How was it having WR Kendall Wright back?

It was big. He had a couple big plays. You know the third down on that last drive that continued to keep the chains moving. Again, he's a playmaker for us. The more I give him the ball, the better he gets.

#### **CB JASON MCCOURTY**

#### Can you talk about the defense against Texans WR DeAndre Hopkins?

We were able to make a few plays on the ball, and I think our front seven did a great job of really not allowing the guarterback enough time to get him the ball. There were times he was probably open, but the quarterback had to get the ball out. He's a hell of a player, so I think for me and Perrish (Cox), we just went out there and wanted to compete against him, attack the ball when it was in the air and try to make our plays when we had opportunities.

#### How tough is the loss today when you had a chance to make some plays and don't?

Every loss is tough. A division opponent makes it a little bit tougher. An opportunity at hand, but we just weren't able to do enough today to get the win. It sucks - there's no other way to explain it. Having to get on this plane and fly home with a sick feeling in your stomach, and the only thing you can with that feeling is put it to work. We'll come in tomorrow, we'll watch the film, we'll be hard on ourselves - critical - and when we get back on the practice field Wednesday, you have to be ready to go.

#### Head Coach Mike Mularkey said this is progress. Do you feel like it's progress?

We want to win. Obviously, we're getting better as a team. I think everybody can tell we're not the same team that's won - whatever it is - five games over the past two years. We're definitely improving. I think that we have an identity now. We know who and what we want to be, we just have to find a way to win these tough games.

### 2016 GAME-BY-GAME HIGHLIGHTS

Highlights from the Titans' regular season schedule:

### Week 1 • Sept. 11, 2016 • VIKINGS 25 at TITANS 16 • 0-1

The Titans take a 10-0 halftime lead, but the Vikings score 25 unanswered points in the second half ... Marcus Mariota completes two touchdown passes to DeMarco Murray ... The Vikings score both of their touchdowns on defense, the first a 77-yard interception return by linebacker Eric Kendricks and the second a 24-yard fumble return by defensive end Danielle Hunter ... The Titans defense limits Minnesota's offensive scoring to four made field goals in six attempts ... Adrian Peterson is held to 31 yards on 19 carries.

### Week 2 • Sept. 28, 2016 • TITANS 16 at Lions 15 • 1-1

Marcus Mariota leads a game-winning, 13-play, 83-yard drive, culminating with a nine-yard touchdown pass to Andre Johnson on fourth down with less than two minutes remaining ... The Titans overcome a 15-3 deficit in the second half ... The two teams combine for 29 penalties, including 17 by the Lions ... Perrish Cox seals the victory by intercepting a Matthew Stafford pass with less than 30 seconds remaining.

### Week 3 • Sept. 25, 2016 • RAIDERS 17 at Titans 10 • 1-2

A late rally by the Titans comes up short, as a fourth-down pass by Marcus Mariota to Harry Douglas sails incomplete into the end zone with 12 seconds remaining ... The Titans rush for 181 yards, including 114 from DeMarco Murray, but commit three turnovers and eight penalties ... Two of their penalties come in the final minute inside the 20-yard line, including a touchdown-negating pass interference penalty ... The Raiders score touchdowns on a 22yard run by Latavius Murray and a 19-yard reception by Seth Roberts.

### Week 4 • Oct. 2, 2016 • Titans 20 at TEXANS 27 • 1-3

A 67-yard punt return by Houston's Will Fuller late in the third quarter provides the winning margin ... Fuller scores twice, and Brock Osweiler passes for two scores for the Texans ... The Texans build a 14-0 lead in the first quarter, but the Titans come back with two rushing touchdowns by DeMarco Murray and two field goals by Ryan Succop ... Jason McCourty and Perrish Cox record interceptions for the Titans, while Marcus Mariota is intercepted once.

### **GENERAL MANAGER JON ROBINSON**

**Jon Robinson** was hired as Titans general manager on Jan. 14, 2016 after spending two years as director of player personnel for the Tampa Bay Buccaneers.

"As we visited with Jon and researched his career, his proven track record for scouting talent, leadership skills, and ability to build relationships make him an ideal candidate to lead our football operation," said **Amy Adams Strunk**, Titans controlling owner and co-chairman of the board of directors. "Jon is a proud Tennessean who is excited



to be coming home, and we look forward to the future of our football team under his leadership."

Within his first four months on the job, Robinson made several key personnel decisions. On March 9, Robinson made his first major acquisition, trading for Philadelphia Eagles running back **DeMarco Murray**. A two-time Pro Bowl selection, Murray was the NFL Offensive Player of the Year with the Dallas Cowboys in 2014, when he rushed for more than 1,800 yards. Around the same time, Robinson began to work the free agent market. Cornerbacks **Brice McCain** and **Valentino Blake**, center **Ben Jones**, quarterback **Matt Cassel**, wide receiver **Rishard Matthews**, linebacker **Sean Spence** and safety **Rashad Johnson** were part of the haul.

On April 14, two weeks before the NFL Draft, Robinson and the Titans dealt the first overall pick to the Los Angeles Rams in one of the biggest trades in recent NFL history. The Titans gave up the No. 1 pick and a fourth-rounder in order to receive the 15th overall pick, two second-rounders and a third-rounder in 2016, plus the Rams' first- and third-round picks in 2017. From 1990–2015, there were seven trades involving the No. 1 overall pick, but this was the first since 2004, when the San Diego Chargers selected **Eli Manning** with the first pick and dealt his rights to the New York Giants.

The Titans had their hands at one point or another on 17 selections in the 2016 draft due to five different trades (including one trade in 2015), and in the end, they ended up with a class of 10 players, including four of the top 45 picks. Robinson swung a draft-day trade with the Cleveland Browns to move back up to the eighth slot to choose Michigan State tackle **Jack Conklin**. The second round yielded Clemson outside linebacker **Kevin Dodd** (33rd overall), Penn State defensive lineman **Austin Johnson** (43rd) and Alabama running back **Derrick Henry** (45th).

Robinson arrived in Tennessee with a wide range of experience from working his way up on the personnel side of the NFL. From 2014–2015, he served as director of player personnel for the Buccaneers and oversaw both college and pro departments as the team rebuilt its roster. The 2015 Buccaneers draft class made a significant impact, including four rookie starters: quarterback Jameis Winston, tackle Donovan Smith, guard Ali Marpet and linebacker Kwon Alexander.

"Our goal here is to win, bottom line," Robinson said upon accepting the new job. "That is a measuring stick that all franchises are measured by. Mike (Mularkey) and I have an aligned vision of what we want this team to look like. We want tough players, we want coachable players, we want smart players and most importantly we want players with a team-first attitude. My role here is to insure we find those players. I will coach the personnel staff on the type of players that we want and identify the guys that are true fits of what we are looking for in a Titan."

Prior to joining Tampa Bay, Robinson spent 12 years with the New England Patriots, including his last five years (2009-13) as the director of college scouting. In the five years heading up their college scouting, the Patriots added a number of key components to their roster that won the Super Bowl in 2014, including wide receiver **Julian Edelman**, defensive back **Devin McCourty**, tight end **Rob Gronkowski**, tackle **Nate Solder** and defensive end **Chandler Jones**. He joined the Patriots as an area scout in 2002, a role he served for four seasons. Robinson then spent two years (2006-07) as a regional scout, before being promoted to assistant director of college scouting in 2008 and then director of college scouting in 2009. In his time scouting for the Patriots the team won 10 division titles, four conference titles and two Super Bowls (2003, 2004).

"I was really most specifically on the college side as the college director (in New England). So my duties there were to organize all of the scouting of the college players in preparation for the draft and rookie free agency. When I got to Tampa, I was really exposed to everything as it relates to the day-to-day operations of running the football team, to the Monday meetings with the trainer and (general manager) Jason (Licht), working through the emergency list, the practice squad list, preparing for free agency, along with overseeing the college draft. It really opened my eyes to everything that goes on on a day-to-day basis, on a weekly basis, on a monthly basis that an NFL team has to prep for."

Robinson played three years at Southeast Missouri State as a defensive lineman after starting his college career at the Air Force Academy. Following his college career as a player, he spent one season (1998) coaching at his alma mater and three years (1999-2001) coaching at Nicholls State.

A native of Union City, Tenn., Robinson and his wife, Jaimie, have two daughters, Taylor and Bailey.

### Jon Robinson's Background:

**2016:** Tennessee Titans - General Manager

2014-15: Tampa Bay Buccaneers - Director of Player Personnel 2009-13: New England Patriots - Director of College Scouting

2006-07: New England Patriots - Regional Scout2002-05: New England Patriots - Area Scout1999-01: Nicholls State - Assistant Coach

1998: Southeast Missouri State - Assistant Coach





Since being hired as Titans general manager in January 2016, Jon Robinson has engineered five different trades:

Trade Date/Teams	Compensation		Overall	Player Selected	Note
1. March 9, 2016 — The					
Tennessee Receives:	Player:	RB DeMarco Mu	,		
	Draft Choice:	Round 4, 2016	#113	LB Nick Kwiatkoski	Pick traded from Tennessee to Los Angeles to Chicago
Philadelphia Receives:	Draft Choice:	Round 4, 2016	#100	QB Connor Cook	Pick traded from Philadelphia to Cleveland to Oakland
2. April 14, 2016 — Titan	s Trade First Over	all Pick			
Tennessee Receives:	Draft Choice:	Round 1, 2016	#15	WR Corey Coleman	Pick traded from Tennessee to Cleveland
	Draft Choice:	Round 2, 2016	#43	DL Austin Johnson	Pick originally from Philadelphia
	Draft Choice:	Round 2, 2016	#45	RB Derrick Henry	
	Draft Choice:	Round 3, 2016	#76	T Shon Coleman	Pick traded from Tennessee to Cleveland
	Draft Choice:	Round 1, 2017			
	Draft Choice:	Round 3, 2017	11.4	00 1 10 "	
Los Angeles Receives:	Draft Choice:	Round 1, 2016	#1	QB Jared Goff	Diele edele elle franc Dhile dele hier hande d'franc l'es
	Draft Choice:	Round 4, 2016	#113	LB Nick Kwiatkoski	Pick originally from Philadelphia; traded from Los Angeles to Chicago
	Draft Choice:	Round 6, 2016	#177	TE Temarrick Hemingway	
3. April 28, 2016 (Draft D	ay Trade) — The M	love Up to Get Co	nklin		
Tennessee Receives:	Draft Choice:	Round 1, 2016	#8	T Jack Conklin	Pick originally from Miami through Philadelphia
	Draft Choice:	Round 6, 2016	#176	RB Andy Janovich	Pick traded from Tennessee to Denver
Cleveland Receives:	Draft Choice:	Round 1, 2016	#15	WR Corey Coleman	Pick originally from Los Angeles
	Draft Choice:	Round 3, 2016	#76	T Shon Coleman	Pick originally from Los Angeles
	Draft Choice:	Round 2, 2017			
4. April 30, 2016 (Draft D	ay Trade) — Titans	Get Pair of Corne	ers on Da	ay 3	
Tennessee Receives:	Draft Choice:	Round 5, 2016	#157	CB LeShaun Sims	Pick originally from N.Y. Jets
	Draft Choice:	Round 7, 2016	#253	CB Kalan Reed	
Denver Receives:	Draft Choice: Draft Choice:	Round 6, 2016 Round 6, 2017	#176	RB Andy Janovich	Pick originally from Cleveland

#### 5. Aug. 16, 2016 - Green-Beckham for Kelly

G/T Dennis Kelly Tennessee Receives: Player:

WR Dorial Green-Beckham Philadelphia Receives: Player:

### WHAT THEY'RE SAYING ABOUT ROBINSON

Steve Underwood, Titans president/CEO (press conference Jan. 18, 2016): "Jon Robinson is the product of the most extensive search for a general manager in our club's history. We are so impressed with Jon's experience, his vision and his focus on restoring our franchise to greatness. We are persuaded fully that he will work with our staff and our coaches to restore our franchise on and off the field and Amy (Adams Strunk) believes that his talents and attitude are just what we need at this moment in time."

Mike Mularkey, Titans head coach (press conference Jan. 18, 2016): "We have had really good discussions for the vision we have for this football team. For our fans, we believe we can bring a championship to this city with the same vision. We have talked about it from day one of what it is going to take and it is very similar to what Jon just said. You heard me say that the first time I got in front of you when the coaching change took place. We want smart, tough, physical players, coachable and accountable, and that is what Jon and I will do. We will work together to find those players."

Floyd Reese, former Titans general manager and former New England Patriots executive (to TitansOnline.com Jan. 14, 2016): "You hear coaches talk all the time about when you get down to the fourth down play, there are certain guys that want the ball and other guys who might prefer it go to someone else. Jon wanted the ball, and I always thought that was something special about him.

"One of the biggest concerns I always had coming out of New England, because Bill (Belichick) runs everything, is there's not a lot of guys that have a chance to make decisions, and when you get thrown into a GM situation like this, making a decision is the hardest thing to do. ... If you've never done it, it is tough.

"One of the things I always liked about Jon is he was one of those guys that

#### TITANS PERSONNEL/SCOUTING STAFF

Jon Robinson ..... General Manager

Vin Marino ..... Vice President/Football Administration

Ryan Cowden . . . . Director of Player Personnel Blake Beddingfield . Director of College Scouting

Brian Gardner . . . . Director of Pro Scouting

Kevin Turks . . . . . Pro Scout Phil Neri ..... College Scout Tim Ruskell . . . . . College Scout Jon Salge ..... College Scout Richard Shelton ... College Scout Wes Slay . . . . . College Scout Brandon Taylor . . . College Scout Dale Thompson ... College Scout

wanted to tell you, he wanted to give you his opinion. He had an opinion, and had reason and logic and something behind it. And I'm telling you, the guy is smart.

"I think Amy (Adams Strunk) and Kenneth (Adams IV) and Steve (Underwood), and the people involved, they hit a home run with this one. Jon is prepared, and is in the right spot. If you look at the things that are really important for success, then you would say this is a great match.

"He's an outstanding guy. When he got the job, the first thing he said was 'I'm coming home.' He is a Tennessee boy. He loves Tennessee. And anybody that gets a chance to go back home and work a job of this caliber back home, it's a daily incentive. Every morning you're thinking my mom and dad are go🗑 2016 Regular Season Week 5

ing to see what I am doing or my friends are going to see what I am doing ...

"Jon will be outgoing. Coming back here and getting back in this environment, he'll be more accessible and visible. And I think the people here are going to love him."

Shelton Quarles, Tampa Bay Buccaneers director of football operations (to TitansOnline.com Jan. 14, 2016): "I think he has an overall great grasp of the league itself, from the guys coming in from college, to the guys that are already here on the pro side. And he has a great understanding of what it takes to set up a good roster and have a good team. He has a great ability to prioritize and make sure everyone is on task to get things done in a timely fashion. He works great with all the guys here, I've never heard any complaints. He is very organized and detail-oriented. He has been around some great coaches in (Bill) Belichick and was with Lovie (Smith). He's done a great job over the last few drafts here, with Jameis (Winston) and all our young guys from the draft who've kind of helped put us on the right track. I am pretty sure he'll be able to do the same thing with the Titans."

Jerry Reese, New York Giants general manager (statement Jan. 14, 2016): "I'm proud of Jon and happy for him. He's worked hard to earn his stripes in this business. I wish him good luck!"

Jason Licht, Tampa Bay Buccaneers general manager (to TitansOnline.com Jan. 14, 2016): "I first met Jon while I was a scout with the New England Patriots and he was a young position coach at Nicholls State University. After spending a day with him, I knew that he had a bright future in this business because he possessed the type of personnel and talent evaluation skills that NFL teams highly covet. A couple of seasons later, he was working with us at the Patriots and it became very clear that he would one day rise up the ranks to run his own team. During our 14 years together, Jon has been a valued co-worker and trusted advisor, but more importantly, a great friend. He was the first person I attempted to hire when I was named general manager of the Buccaneers and I was fortunate to have him by my side these past two years. Based on all that I know about Jon, I am certain he will enjoy great success with the Tennessee Titans. They could not have hired a better person to lead their football operations."

Daniel Jeremiah, former NFL scout and current NFL Network analyst (to TitansOnline.com Jan. 15, 2016): "Sometimes you see guys get these jobs and they are people you have been on the road with, and you've see them cut corners and you've seen them not deal well with people, and you are almost disappointed when some of these guys get hired. And then there's guys like J-Rob and you've been with them on the road and you know how hard they've worked, and you know they are come early, stay late guys. You know that they know how to cultivate sources at schools and develop relationships, and he's always been one of those guys. He is some-



body who has a lot of respect in the scouting community. He is a scout's scout, and someone who is highly regarded in that community. He's a good guy. I am happy for him and I know a lot of people are, too."

Bill Belichick, New England Patriots head coach (to TitansOnline.com Feb. 22, 2016): "Jon is smart, works hard, and is team oriented. He showed a strong commitment to finding the players and specific types of players we needed, digging out information on their individual personal characteristics, and understanding the projection of how each player would contribute and fit into our program. He did many 'extras' that went beyond the normal duties in his job. Jon patiently worked his way up through the Patriots organization and was unselfish in his team-first attitude to do whatever he could to help us win ... Jon educated me on the changes in the landscape of scouting and we made adjustments in our process as a result of his perceptive comments."

### **NEW FACES**

Additions to the Titans roster, coaching staff and football administration/player personnel leadership roles since the conclusion of the 2015 season:

#### Players—Free Agents

CB Brice McCain (FA)

Ben Jones (UFA-HOU)

Matt Cassel (UFA-DAL) QB

WR Rishard Matthews (UFA-MIA)

LB Sean Spence (UFA-PIT)

Valentino Blake (UFA-PIT) CB

S Rashad Johnson (UFA-ARI)

CB Bennett Okotcha (FA) - IR WR Andre Johnson (FA)

Marc Mariani (FA)

### Players—Draft Picks

Jack Conklin (1)

OLB Kevin Dodd (2a) DL Austin Johnson (2b)

RB Derrick Henry (2c)

S Kevin Byard (3)

WR Tajae Sharpe (5a)

CB

LeShaun Sims (5b)

Sebastian Tretola (6) G

OLB Aaron Wallace (7a)

### Players—Trades and Waivers

DeMarco Murray (T-PHI)

LB Nate Palmer (W-GB)

G/T Dennis Kelly (T-PHI)

Jace Amaro (W-NYJ) TE

G Josh Kline (W-NE)

### Coaching Staff\*

Terry Robiskie (offensive coordinator)

Brandon Blaney (defensive assistant)

Russ Grimm (offensive line)

Steve Jackson (assistant secondary)

Deshea Townsend (secondary)

Keith Willis (assistant defensive line)

\* Does not include five coaching staff members who switched

### Football Administration/Player Personnel

Jon Robinson (general manager)

Ryan Cowden (director of player personnel)

As of Oct. 3, 2016

## 2016 Regular Season Week 5

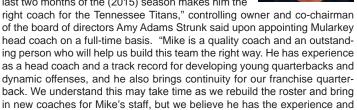
### **HEAD COACH MIKE MULARKEY**

#### Click For Complete Online Bio

Mike Mularkey was named head coach of the Titans on Jan. 16, 2016. He served as the interim head coach for the final nine games of the 2015 sea-

"The vision Mike presented for our football team during this search as well as the character, integrity, and leadership skills he displayed during the last two months of the (2015) season makes him the

expertise to build a consistent winner."




Mularkey has 21 years of NFL coaching experience, including three seasons as a head coach and eight as an offensive coordinator, with coaching stops in Jacksonville, Atlanta, Miami, Buffalo, Pittsburgh and Tampa Bay. In five of the eight seasons he was a coordinator Mularkey's team went to the playoffs. He joined the Titans in 2014 as tight ends coach and was elevated to assistant head coach prior to the start of the 2015 season.

As a former NFL tight end, Mularkey played a total of 114 games in nine seasons with the Minnesota Vikings and Pittsburgh Steelers. His experience as a player has molded his style as a position coach. Including his rookie preseason with the 49ers, Mularkey spent his career playing for three of the NFL's legendary coaches in Bill Walsh, Bud Grant and Chuck Noll. As an assistant coach Mularkey has served on the staffs of Sam Wyche, Bill Cowher, Nick Saban, Cam Cameron, Mike Smith and Ken Whisen-

Mularkey joined the Titans after one season (2012) with the Jacksonville Jaguars as the franchise's fourth head coach, and four seasons (2008-11) with the Atlanta Falcons as offensive coordinator. Over the four-year time span with the Falcons, the team advanced to the postseason three times, ranked ninth in the NFL in total yards (354.8 per game), seventh in points (24.5), eighth in rushing yards (125.7), third in fewest turnovers (84), fourth in fewest sacks allowed (93), and sixth in third down conversions (44.2)

In three of the four years with the Falcons, Mularkey's offense produced a 3,000-yard passer, a 1,000-yard receiver and a 1,000-yard rusher in the same season. His guidance saw the rise of QB Matt Ryan, WR Roddy White, RB Michael Turner; and the continued growth of TE Tony Gonzalez, who totaled 233 receptions and 19 touchdowns in their three years together. In 2010, Sporting News named Mularkey "Coordinator of the Year."



over the last decade. Eight seasons (1996-2003) with the Pittsburgh Steelers preceded Mularkey's time with the Bills. Mularkey served as the tight ends coach in his first five seasons. He molded Mark Bruener into an outstanding run-blocking tight end, while Jerome Bettis eclipsed the 1,000-yard

### **TENNESSEE TITANS** 2016 COACHING STAFF

Mike Mularkey Dick LeBeau

Terry Robiskie **Brandon Blaney** Bob Bratkowski Sylvester Croom Nick Eason Russ Grimm Steve Hoffman Steve Jackson Jason Michael **Arthur Smith** Lou Spanos Luke Steckel Mike Sullivan **Deshea Townsend** Secondary Jason Tucker

Steve Watterson **Keith Willis** 

**Head Coach** Asst. Head Coach/ Defensive Coordinator Offensive Coordinator Defensive Asst. Wide Receivers Running Backs Defensive Line Offensive Line Special Teams Asst. Secondary Quarterbacks Tight Ends Linebackers Offensive Asst. Asst. Offensive Line

Asst. Wide Receivers Asst Head Coach/ Strength & Conditioning Asst. Defensive Line

rushing mark for five straight years. His final three seasons were spent as offensive coordinator, during which time he directed two top five offenses (3rd, 2001 and 5th, 2002) and earned Assistant Coach of the Year in 2001 from the Pro Football Writers of America.

Mularkey entered the coaching ranks in 1993, overseeing the offensive line at Concordia College. He transitioned into the NFL in 1994, where he began as a quality control coach for the Tampa Bay Buccaneers before being promoted to tight ends coach the following season (1995).

Selected in the ninth round by the San Francisco 49ers in 1983, Mularkey was waived following his first training camp. He was signed by the Vikings, where he played for six seasons, before finishing his career with three years at Pittsburgh. He totaled 102 receptions and 1,222 career vards.

A graduate of Northeast High School in Ft. Lauderdale, Fla., Mularkey played guarterback and earned a scholarship to the University of Florida. He was a three-year letterman at tight end for the Gators from 1979-82. He and his wife, Betsy, have two sons -- Patrick and Shane.



### 2016 Regular Season Week 5

### MIKE MULARKEY AT A GLANCE

• Regular season record: 19-42 (.311)

Postseason record: 0-0
Overall record: 19-42 (.311)
Regular season home record: 11-19
Regular season road record: 8-23

• vs. Dolphins: 3-2

At home vs. Dolphins: 2-0
On the road vs. Dolphins: 1-2
vs. Adam Gase: 0-0

Year as Titans head coach: 1
Year as NFL head coach: 4

### Mike Mularkey's Career Coaching Ledger:

Years	Team	Position
2016	Tennessee Titans	Head Coach
2015	Tennessee Titans	Interim Head Coach
2015	Tennessee Titans	Asst. Head Coach/Tight Ends
2014	Tennessee Titans	Tight Ends
2012	Jacksonville Jaguars	Head Coach
2008-2011	Atlanta Falcons	Offensive Coordinator
2007	Miami Dolphins	Tight Ends
2006	Miami Dolphins	Offensive Coordinator
2004-2005	Buffalo Bills	Head Coach
2001-2003	Pittsburgh Steelers	Offensive Coordinator
1996-2000	Pittsburgh Steelers	Tight Ends
1995	Tampa Bay Buccaneers	Tight Ends
1994	Tampa Bay Buccaneers	Quality Control
1993	Concordia College	Offensive Line

### Mike Mularkey's Career Playing Ledger:

Years	Team	Position
1989-1991	Pittsburgh Steelers	Tight End
1983-1988	Minnesota Vikings	Tight End
1979-1982	University of Florida	Tight End

### TITANS/OILERS HEAD COACH HISTORY

COACH	YEARS	WON	LOST	TIED	PCT.
Lou Rymkus	1960-61	12	7	1	.625
Wally Lemm	1961, 1966-70	38	40	4	.487
Frank "Pop" Ivy	1962-63	17	12	0	.586
Sammy Baugh	1964	4	10	0	.285
Hugh "Bones" Taylor	1965	4	10	0	.285
Ed Hughes	1971	4	9	1	.321
Bill Peterson	1972-73	1	18	0	.052
Sid Gillman	1973-74	8	15	0	.347
O.A. "Bum" Phillips	1975-80	59	38	0	.608
Ed Biles	1981-83	8	23	0	.258
Chuck Studley	1983	2	8	0	.200
Hugh Campbell	1984-85	8	22	0	.266
Jerry Glanville	1985-89	35	35	0	.500
Jack Pardee	1990-94	44	35	0	.556
Jeff Fisher	1994-2010	147	126	0	.538
Mike Munchak	2011-13	22	26	0	.458
Ken Whisenhunt	2014-15	3	20	0	.130
Mike Mularkey	2015-16	3	10	0	.231

Records include postseason



### **MULARKEY OFF THE FIELD**

FAVORITE HOBBY: Traveling

LAST BOOK READ (& AUTHOR): "Unbroken" by Laura Hillenbrand

FAVORITE MOVIE: Field of Dreams
FAVORITE FOOD: Any food grilled

FAVORITE VACATION SPOT: Turks & Caicos

BEST FOOTBALL NICKNAME: Mean Joe Greene

FAVORITE COLLEGE TOWN: Gainesville, Fla. (Florida)

WHICH NFL TEAM DID YOU FOLLOW AS A CHILD: Pittsburgh Steelers

FAVORITE ATHLETE AS A CHILD: Jack Lambert

FAVORITE STADIUM OTHER THAN YOUR OWN, AND WHY: Lambeau Field, because of the tradition

FAVORITE SPORTS UNIFORM OTHER THAN YOUR OWN: San Diego Chargers

FAVORITE OTHER SPORT: Hockey

PERSON YOU'D MOST LIKE TO MEET: Robert De Niro
PERSON WHO INFLUENCED YOU THE MOST: My family

**BEST ADVICE EVER RECEIVED:** "It's the things you do when nobody is watching that will make you successful"

PLAYER (FORMER OR CURRENT) WHO'D MAKE A GREAT HEAD COACH: Peyton Manning

GREATEST OVERACHIEVER YOU'VE EVER COACHED: Delanie Walker

BEST PURE ATHLETE YOU'VE COACHED: Kordell Stewart

TOUGHEST PLAYER YOU'VE EVER COACHED: Craig Stevens

MOST INSPIRATIONAL PLAYER YOU'VE EVER COACHED: Matt Ryan

**FUNNIEST PLAYER YOU'VE EVER COACHED, AND WHY:** Hines Ward, because he's the most physical blocker as a wide receiver and always had a smile on his face

**TOUGHEST COACH YOU'VE EVER FACED, AND WHY:** Bill Belichick, because he always has a team that is well-prepared and very disciplined

GREATEST TEAM YOU'VE EVER COMPETED AGAINST: 1985 Chicago

TOUGHEST GAME YOU'VE EVER COMPETED IN, AS A COACH OR PLAYER: Against the 1985 Chicago Bears as a player

LOUDEST CROWD OF YOUR FOOTBALL CAREER, HOME OR AWAY: Seattle

**MOST UNDERRATED ASPECT OF FOOTBALL:** The importance of how special teams affect the outcome of games every week

WHO HAS THE HARDEST JOB IN FOOTBALL: Officials

**ANY TRENDS YOU SEE DEVELOPING IN THE NFL IN 2016:** More quarterback designed runs

IF YOU WEREN'T COACHING, WHAT WOULD YOU BE DOING: Teaching



# 📆 2016 Regular Season Week 5 **DICK LEBEAU**

# TITANS ASSISTANT COACHES

### ASSISTANT HEAD COACH/DEFENSIVE COORDINATOR

#### Click For Complete Online Bio

- LeBeau joined the Titans in 2015 with 56 previous vears of NFL experience as a player and coach. He was given the title assistant head coach/defensive coordinator for the 2016 season.
- In 2015, his first year with the Titans, the defense improved in nearly every defensive category, including total defense (12th from 27th), rush defense (18th from 31st) and pass defense (7th from 15th).
- He was inducted into the Pro Football Hall of Fame in 2010 for his 14-year playing career as a cornerback for the Detroit Lions.
- He joined the Titans after 11 years as the defensive coordinator for the Pittsburgh Steelers. It was his second stint with Pittsburgh, after spending time there as an assistant coach from 1992-96, including defensive coordinator from 1995-96. In his 13 seasons as the Steelers defensive coordinator, the team finished among the top-five in total defense 10 times and was number one overall five times. Also in those 13 seasons, Pittsburgh won four AFC Championships, two Super Bowls and advanced to the playoffs on nine occasions.
- LeBeau is considered the architect of the "zone blitz" scheme.
- LeBeau spent 18 total seasons with the Cincinnati Bengals (1980-91 and 1997-2002). He initially joined the Bengals as a defensive backs coach and then defensive coordinator. He rejoined the team in 1997 as assistant head coach/defensive coordinator and was elevated to head coach for three seasons (2000-02).
- He also spent one season as the assistant head coach for the Buffalo Bills in 2003, and the Bills defense ranked second in the NFL for total
- LeBeau started his coaching career as the special teams coach for the Philadelphia Eagles from 1973-75. He went on to Green Bay, where he was the defensive backs coach for four years (1976-79).

### **TERRY ROBISKIE** OFFENSIVE COORDINATOR

### Click For Complete Online Bio

- Robiskie was hired as offensive coordinator in January 2016 after gaining 34 previous years of coaching experience in the NFL, including six seasons as an offensive coordinator.
- He joined the Titans after spending eight seasons as wide receivers coach with the Falcons.
- Under Robiskie's guidance in 2015, Falcons receiver Julio Jones set a franchise record for receiving yards in a season (1,871). Robiskie also helped develop receiver Roddy White, who became Atlanta's franchise leader in receptions, receiving yards and touch-
- He served as the receivers coach with the Miami Dolphins prior to joining the Falcons. Mike Mularkey was on the same 2007 Dolphins staff as tight
- From 2001-06, he was with the Cleveland Browns as receivers coach (2001-03, 2005-06), offensive coordinator (2004) and interim head coach (five games in 2004).
- Robiskie previously served as the receivers coach and passing game coordinator for the Redskins, and he also spent time as Washington's interim head coach for the final three games in 2000.
- ➤ He coached 12 seasons with the Oakland Raiders in a variety of roles.
- A native of Edgard, La., Robiskie lettered four years as a running back at LSU. He went on to play three seasons with the Oakland Raiders (1977-79) before spending the next two seasons with the Dolphins.



### **BRANDON BLANEY DEFENSIVE ASSISTANT**

#### Click For Complete Online Bio

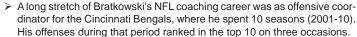
- Blaney was hired by the Titans early in the 2016 offseason after spending the last two years as the offensive line coach at Iowa State and two seasons (2011-12) as a defensive assistant with the Jacksonville Jaguars.
- In total, he gained 17 years of college coaching experience and two years of NFL experience before he arrived in Tennessee.
- > Blaney had stops at Kansas (2002-09), Ohio State (2001), Oklahoma (1999-2000) and Youngstown State (1995-98). He was a part of two national title winning staffs at Youngstown State (1997) and Oklahoma (2000)
- Blaney is a graduate of Youngstown State.

### **BOB BRATKOWSKI WIDE RECEIVERS**

#### Click For Complete Online Bio

- > Bratkowski joined the Titans in January 2016. He arrived with 21 years of NFL coaching experience, including 15 as an offensive coordinator and additional 14 years coaching in the college ranks.
- Bratkowski and Mike Mularkey worked together at three different NFL stops - Jacksonville (2012), Atlanta (2011) and Pittsburgh (1999-00).





- He entered the NFL coaching ranks as a wide receivers coach for the Seattle Seahawks (1992-94). He was promoted to offensive coordinator for the Seahawks in 1995 and stayed in that role for four years. He then spent two years (1999-00) with the Steelers coaching wide receivers on Bill Cowher's staff.
- In the college ranks, Bratkowski earned two national title wins (1989, 1991) as the offensive coordinator for the University of Miami (Fla.) and also spent time as the offensive coordinator at Washington State, Wyoming and Weber State.
- A native of San Angelo, Texas, Bratkowski was a three-year letterman as a wide receiver at Washington State.

### SYLVESTER CROOM **RUNNING BACKS**

#### Click For Complete Online Bio

- Croom was hired by the Titans as running backs coach in 2013 after spending the 2012 season with the Jacksonville Jaguars. The 2016 season will be the 24th season of his NFL coaching career.
- > Prior to his time in Jacksonville, he spent three seasons (2009-11) with the St. Louis Rams and guided Steven Jackson to 3,802 rushing yards and two Pro Bowl selections during their three years together.
- Croom was the head coach at Mississippi State from 2004-2008 becoming the first African-American head football coach in SEC history. The high point of his tenure with the Bulldogs was the 2007 season, as the Bulldogs posted an 8-5 record and a Liberty Bowl victory.
- He was the offensive coordinator for the Detroit Lions from 1997-2000. While guiding the Lions offense, Barry Sanders posted 2,053 rushing yards in 1997.
- He also had stints as the running back coach at Green Bay (2001-03), San Diego (1992-96), Indianapolis (1991) and Tampa Bay (1987-90).
- A native of Tuscaloosa, Ala., Croom was an offensive lineman at the University of Alabama and played one season for the New Orleans Saints.







### TITANS ASSISTANT COACHES

### **NICK EASON DEFENSIVE LINE**

#### Click For Complete Online Bio

🕡 2016 Regular Season Week 5

- Eason enters his third season with the Titans in 2016 and his first as defensive line coach. He was promoted after spending the 2014 and 2015 campaigns as the assistant defensive line coach.
- In 2013, he was an intern coach and assisted the defensive staff for the Cleveland Browns.
- Eason had a 10-year NFL career as a defensive lineman for the Browns, Pittsburgh Steelers and Arizona Cardinals. He played in 117 games during his career and registered seven sacks.
- He finished his NFL career playing two seasons (2011-12) for the Cardinals. He appeared in 32 games for the Cardinals and registered two sacks. He also played four seasons (2007-10) with the Pittsburgh Steelers and played in 55 games, including two Super Bowls - winning Super Bowl XLIII and losing Super Bowl XLV.
- Eason originally was a fourth-round selection by the Denver Broncos in the 2003 NFL Draft. He played college football at Clemson and appeared in 47 games with 35 starts for the Tigers, recording 15 sacks and 30 tackles for loss.

### **RUSS GRIMM OFFENSIVE LINE**

#### Click For Complete Online Bio

- > Grimm was hired by the Titans as offensive line coach in January 2016. He arrived with 21 years of experience as an NFL coach and is a member of the Pro Football Hall of Fame for his 11-year playing career as a guard for the Washington
- ➤ He previously spent six seasons (2007-12) as the assistant head coach/offensive line coach for the Arizona Cardinals./
- As a player and a coach, Grimm earned trips to six Super Bowls, including four wins.
- > Prior to his time in Arizona, Grimm spent seven years with the Steelers as the offensive line coach, including three seasons when Mike Mularkey was the team's offensive coordinator. He added the title of assistant head coach in his final three years there, becoming the first and only coach to hold that title on a Bill Cowher staff.
- > Grimm started his coaching career with the Redskins as the tight ends coach in 1992. He spent five seasons in that role before moving to offensive line coach for four seasons (1997-2000).
- Grimm was an 11-year starter at guard for the Redskins and earned four trips to the Super Bowl, four Pro Bowl selections (1983-86) and was selected to the NFL's All-Decade team. In 2010, he was inducted into the Pro Football Hall of Fame.
- The Scottdale, Pa., native was an All-American center at Pitt.

### **STEVE HOFFMAN SPECIAL TEAMS**

### **Click For Complete Online Bio**

Hoffman was hired by the Titans as assistant special teams coach in 2013 and promoted to special teams coach four weeks into the 2016 campaign. He has 26 years of NFL coaching experience, including stops at Oakland (2012), Kansas City (2009-2011), Miami (2007-08), Atlanta (2006) and Dallas (1989-04).



- In 2012, with Hoffman serving as the special teams coach for the Oakland Raiders, kicker Sebastian Janikowski posted the best field goal percentage of his career (91.2%, 31/34) and was a perfect 25/25 for kicks inside of 50 yards.
- The three previous years (2009-11), Hoffman was the special teams coach for the Kansas City Chiefs.
- Hoffman entered the NFL as a kicking coach for the Dallas Cowboys in 1989, a position he would hold for 16 seasons while contributing to three Super Bowl titles. He also doubled as a quality control assistant for the offensive and defensive staffs during his tenure with the Cowboys.
- He spent two seasons as an assistant special teams coach for the Miami Dolphins and a season in the same role for the Atlanta Falcons.
- Hoffman started in the coaching ranks with the University of Miami as the Kicking Coach from 1985-88.
- He played quarterback, running back, wide receiver and handled kicking and punting duties during his collegiate career at Dickinson College.

### STEVE JACKSON ASSISTANT SECONDARY

#### Click For Complete Online Bio

- Jackson was hired by the Titans as assistant secondary coach during the 2016 offseason after obtaining 13 previous years of NFL coaching experience.
- In joining the Titans coaching staff, Jackson returns to the organization that drafted him out of Purdue in the third round of the 1991 NFL Draft.
- The Houston native went on to play his entire nine-year career (127 games) for the team. During his time as a player with the Titans/Oilers, Jackson tallied 14 interceptions and nine sacks.
- Jackson's most recent job in the NFL was an assistant secondary coach with the Detroit Lions in 2013.
- Jackson spent nine seasons (2004-11) coaching for the Washington Redskins. For five of those seasons (2004-09), he was the passing game coordinator/safeties coach, and in his time there, he guided safety Sean Taylor to two Pro Bowls before his death. He spent his final two years in Washington (2010-11) as the safeties coach.
- > He entered the NFL coaching ranks with the Buffalo Bills as the safeties/ third down coach for three seasons (2001-03).

#### JASON MICHAEL **QUARTERBACKS**

#### Click For Complete Online Bio

- Michael has 12 years of coaching experience, including nine seasons in the NFL. He joined the Titans after spending three seasons (2011-13) as the tight ends coach for the San Diego Chargers. He was the offensive coordinator from 2014-15.
- While working with the tight ends in San Diego, he guided Antonio Gates to the fourth most receptions (190) among NFL tight ends over that time period, and second-year
- tight end Ladarius Green posted 22.1-yards per catch.
- Prior to joining the Chargers, he spent two seasons (2009-10) with the San Francisco 49ers as an offensive assistant and then quarterbacks coach.
- Michael entered the NFL ranks in 2005 as a quality control coach for the Oakland Raiders. In 2006, he became an offensive quality control coach for the New York Jets and was promoted to tight ends coach for the Jets
- Michael began his coaching career in 2003, as a graduate assistant for the University of Tennessee, where he assisted with the secondary and special teams for two seasons. He later returned in Knoxville to coach the tight ends in 2008, in Phillip Fulmer's final season.
- > As a senior, Michael guarterbacked Western Kentucky to the 2002 NCAA I-AA championship with a 34-14 win over McNeese State and was named the school's Male Athlete of the Year in 2003.

### **ARTHUR SMITH** TIGHT ENDS

### Click For Complete Online Bio

Smith enters his sixth season on the Titans staff in 2016. He was hired in 2011 as a defensive assistant/quality control coach, and from 2012-2013 he served as the offensive assistant/quality control coach. He was promoted from offensive assistant/ tight ends to tight ends coach seven games into the 2015 campaign.



- In 2010, he worked at Ole Miss as an administrative assistant/defensive intern and worked primarily with the linebackers.
- He spent two years (2007-08) working for the Washington Redskins. He worked two years as defensive quality control coach after joining the organization as a college scouting assistant.
- The Memphis, Tenn., native graduated from North Carolina and played offensive line before joining the coaching staff for one season (2006) as a graduate assistant.



## TITANS ASSISTANT COACHES

### **LOU SPANOS LINEBACKERS**

#### Click For Complete Online Bio

2016 Regular Season Week 5

- Spanos enters his third season with the Titans in 2016. He has 21 previous years of coaching experience, including 19 years in the NFL.
- From 2012-13, he was the defensive coordinator for UCLA.
- > Prior to his time with the Bruins, he spent two seasons as the linebackers coach for the Washington
- Spanos entered the NFL coaching ranks in 1995 with the Pittsburgh Steelers as a defensive assistant. He stayed in that role for 15 seasons, earned two World Championships in Super Bowls XL and XLIII, and coached in a third Super Bowl (XXX). During his time on the Steelers staff as a defensive assistant, he assisted with the linebackers and secondary.
- A native of Pittsburgh, Pa., Spanos was a four-year (1989-92) starter at center for Tulsa and spent one additional season as a student assistant working with the linebackers. The following season he joined the Steelers in the scouting department before being promoted to a defensive assistant after one season.



### Click For Complete Online Bio

- Steckel enters his fourth season with the Titans and his third campaign as an offensive assistant in 2016
- He joined the Titans in 2013 after spending four seasons with the Cleveland Browns as the assistant to the head coach.
- > He was a three-year letterman as a linebacker at Princeton (2004-06), where he helped lead the Tigers to an Ivy League Championship.
- He is the son of former Titans offensive coordinator Les Steckel and attended Brentwood (Tenn.) High School.

### **MIKE SULLIVAN ASSISTANT OFFENSIVE LINE**

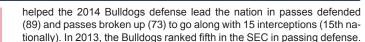
### Click For Complete Online Bio

- Sullivan has 13 seasons of NFL coaching experience, including seven as offensive line coach. He enters his third campaign with the Titans in 2016.
- ➤ He joined the Titans in 2014 after one season as offensive line coach for the Cleveland Browns in
- Sullivan spent four seasons (2009-12) as the offensive line coach for the San Diego Chargers. He had two other stints with the Browns: 2007-08 as offensive line coach and 2001-04 as assistant offensive line coach.
- > He has three seasons of college experience, as offensive line coach for Western Michigan from 2005-06 and as a graduate assistant for the University of Miami (Fla.) in 2000. Sullivan began his coaching career in 1997, spending five seasons coaching in Europe.
- A sixth-round selection of the Cowboys in 1991, he went on to play a total of 48 NFL games, all for the Tampa Bay Buccaneers from 1992-95.
- At the University of Miami (Fla.) from 1987-90, he was a member of two National Title teams for the Hurricanes and was later inducted into the University of Miami Sports Hall of Fame.

### **DESHEA TOWNSEND SECONDARY**

### Click For Complete Online Bio

- Townsend was hired by the Titans as secondary coach during the 2016 offseason after obtaining five previous years of NFL coaching experience and 13 years of NFL playing experience.
- > He joined the Titans after three seasons as the cornerbacks coach for Mississippi State.
- He played the majority of his NFL career for the Pittsburgh Steelers, including six seasons (2004-09) with Dick LeBeau as the defensive coordinator. Townsend won two Super Bowls (XL and XLIII) as a player with the Steelers.
- As the cornerbacks coach at Mississippi State (2013-15), Townsend



- > Townsend entered the coaching ranks in 2011 as the assistant defensive backs coach for the Arizona Cardinals.
- As a player in the NFL (Pittsburgh 1998-09; Indianapolis 2010), he played in 191 games (80 starts) and tallied 21 interceptions, 428 tackles, 15.5 sacks, three touchdowns, five fumble recoveries and four forced fumbles.
- The Batesville, Miss., native was a four-year starter at the University of Alabama and was a fourth-round selection by the Steelers in 1998.

### **JASON TUCKER ASSISTANT WIDE RECEIVERS**

#### Click For Complete Online Bio

- > Tucker joined the Titans in 2015 after spending six seasons coaching wide receivers in the Canadian Football League, including the last four with Saskatchewan.
- > As a player, Tucker spent two years (1999-2000) with the Dallas Cowboys. He enjoyed his greatest success as a player in the CFL, where he totaled
  - 7,046 receiving yards during his seven-year career with Edmonton. He earned CFL All-Star honors four times and won two Grey Cups (2003, 2005) as a player.
- Tucker played his college football at TCU and was a sixth-round selection by the Cincinnati Bengals in the 1998 NFL Draft.

### STEVE WATTERSON ASST. HEAD COACH/ STRENGTH & CONDITIONING

Click For Complete Online Bio

- Watterson, who joined the organization in 1986, enters his 31st season with the Titans in 2016. He has been instrumental in helping to develop and implement various strength and conditioning pro-
- grams with the Titans and directs the club's successful offseason conditioning program. > He is the longest tenured active coach with one team currently in the NFL.
- In 2010, he became the first NFL head strength and conditioning coach to earn his 'Art of Strength' Kettlebell Instructor Certification during the 'A.O.S' seminar held at Punch Gym in Franklin, Tenn. He and his assis-
- tant, Jason Novak, became the first tandem of 'A.O.S' certified instructors in professional sports.
- In 2008, he was elected to the Alliance for Natural Health's Scientific Advisory Board.
- In 2002, Watterson was awarded the President's Award from the Professional Football Strength and Coaches Society for his contributions to the field of strength and conditioning.
- In 1992, he was named Professional Strength and Conditioning Coach of the Year.
- > The Newport, R.I., native began his NFL career with the Philadelphia Eagles (1984-85).

### **KEITH WILLIS ASSISTANT DEFENSIVE LINE**

### Click For Complete Online Bio

- > Willis was hired by the Titans as assistant defensive line coach early in the 2016 offseason. He arrived with 21 years of coaching experience.
- He spent the previous three years (2013-15) as the defensive line coach for the Montreal Alouettes in the Canadian Football League. In 2015, he guided John Bowman to a league-leading 19
- sacks, and Montreal finished second in the league in total sacks with 55. Willis played 11 years as a defensive end in the NFL, spending time with the Pittsburgh Steelers (1982-91), Buffalo Bills (1992) and Washington Redskins (1993).
- The Northeastern University alumnus began his coaching career as defensive line coach at Slippery Rock College in 1995.





### 2016 TITANS DRAFT REVIEW

Tennessee Titans at Miami Dolphins

2016 Titans Draft Pick Capsules (Height, Weight, College, Draft Round, Overall Pick):

> T JACK CONKLIN (6-6, 308, Michigan State, 1st round, 8th overall)

College: Conklin became the first Michigan State offensive lineman to be selected in the first round since 1989 (Tony Mandarich, No. 2 overall by Green Bay) and also the highest drafted Spartan since wide receiver Charles Rogers (No. 2) in

2003. He was a three-year starter at left tackle for the Spartans, starting 38 of his 39 career games (35 at left tackle, three at right tackle). In his final season, he was named second-team All-American by The Associated Press and was on numerous All-Big Ten teams.

- > OLB KEVIN DODD (6-5, 277, Clemson, 2nd round, 33rd overall) College: As a defensive end at Clemson, he played parts of four seasons and notched 107 tackles, 26.5 tackles for loss and 12 sacks over 39 career games. In his final collegiate campaign, he started all 15 games and tallied 12 sacks and 23.5 stops for loss. In the National Championship Game against Alabama he produced a career-high five tackles for loss and three sacks, both of which set Clemson single-game postseason records.
- ➤ **DL AUSTIN JOHNSON** (6-4, 314, Penn State, 2nd round, 43rd overall) College: At Penn State, Johnson appeared in 38 games with 28 starts over three seasons, including starts in every game during his final two campaigns. He totaled 154 tackles, 8.5 sacks, 24 tackles for loss, eight passes defensed, one forced fumble and four fumble recoveries, including a fumble recovery for a touchdown. His 78 tackles as a junior in 2015 ranked second among defensive linemen in FBS and were the most by a Penn State defensive lineman since Jimmy Kennedy (87) in 2002, earning Johnson Associated Press first-team All-Big Ten honors.
- > RB DERRICK HENRY (6-3, 237, Alabama, 2nd round, 45th overall) College: In three seasons at Alabama, Henry set numerous school and SEC records while leading his team to a National Championship in 2015. He played in 39 career games and totaled 602 carries for a school-record 3,591 yards and 42 rushing touchdowns and added 285 yards on 17 career receptions with three receiving scores. As a junior, he rushed for an SEC record with 2,219 yards and won the Heisman Trophy, among many other honors, as college football's best player.



The 2016 Titans draft class (L to R): (front row) Tajae Sharpe, Kevin Byard, Kalan Reed, Derrick Henry, LeShaun Sims; (back row) Sebastian Tretola, Aaron Wallace, Jack Conklin, Austin Johnson, Kevin Dodd

### 2016 TITANS DRAFT PICKS

Rd.	Pick	Player	Pos.	College
1	8	Jack Conklin	Т	Michigan State
2a	33	Kevin Dodd	OLB	Clemson
2b	43	Austin Johnson	DL	Penn State
2c	45	Derrick Henry	RB	Alabama
3	64	Kevin Byard	S	Middle Tennessee St.
5a	140	Tajae Sharpe	WR	Massachusetts
5b	157	LeShaun Sims	CB	Southern Utah
6	193	Sebastian Tretola	G	Arkansas
7a	222	Aaron Wallace	OLB	UCLA
7b	253	Kalan Reed	CB	Southern Mississippi

> S KEVIN BYARD (5-11, 212, Middle Tennessee State, 3rd round, 64th overall)

College: In four seasons at Middle Tennessee State, Byard set the school's all-time career interceptions record with a total of 19 and ranked sixth in school history with 312 tackles. He started 46 of his 49 career games with the Blue Raiders. In 2015, he appeared in 12 games and posted 66 tackles and a team-high four interceptions. He was named first-team All-Conference USA for the second consecutive season.

- > WR TAJAE SHARPE (6-2, 194, Massachusetts, 5th round, 140th overall) College: In four seasons at Massachusetts (2012-15), Sharpe appeared in 47 games with 43 starts and finished his career as the school's alltime leader with 277 receptions and 3,486 receiving yards. The two-time All-MAC first team performer ended his collegiate career ranked third in Minuteman history with 16 touchdowns and sixth with 3,497 all-purpose yards. Sharpe led the nation with 111 receptions as a senior and finished his career as the University of Massachusetts all-time leader in receptions, receiving yards and catches in a single game.
- > CB LeSHAUN SIMS (6-0, 203, Southern Utah, 5th round, 157th overall) College: In four seasons at Southern Utah, Sims appeared in 47 total games with 46 starts, including starts in every game during his final three seasons. His career totals included 220 tackles, eight interceptions, 27 passes defensed, one forced fumble, five fumble recoveries and four tackles for loss. In 2015, Sims was a first-team All-Big Sky performer, finishing the campaign with a pair of interceptions and 54 tackles. He helped the Thunderbirds win the conference title.
- G SEBASTIAN TRETOLA (6-4, 314, Arkansas, 6th round, 193rd overall) College: Tretola played both guard positions in college and started the final 24 games in his Razorbacks career. During his two-year stay at Arkansas, Tretola started 24 straight contests, allowing one sack during that time. As a senior, he started all 13 game at left guard. Spent his first two collegiate campaigns at the University of Nevada before attending Iowa Western Community College in 2013.
- > OLB AARON WALLACE (6-2, 242, UCLA, 7th round, 222nd overall) College: During a four-year career at UCLA, Wallace played in 49 games and recorded 12 starts. His career totals included 92 tackles, seven sacks, 12.5 tackles for loss and one pass defensed. As a senior, his seven sacks and 12.5 tackles for loss led the squad. He played in all 13 games (eight starts), earning All-Conference honorable mention from the league's coaches.
- CB KALAN REED (5-11, 192, Southern Miss, 7th round, 253rd overall) College: In four seasons at Southern Mississippi, Reed played in 48 games with 39 starts. He registered 152 career tackles, eight interceptions, 35 passes defensed and 8.5 tackles for loss. He returned three of his eight interceptions for touchdowns. In 2015, he was named firstteam All-Conference USA after notching a school record 19 passes defensed, including a career-high four interceptions, two which he returned for touchdowns.

### **RECENT FREE AGENT HISTORY**

#### 2016

#### Players Signed (7)

CB Brice McCain (Miami) C Ben Jones (Houston) QB Matt Cassel (Dallas) WR Rishard Matthews (Miami) LB Sean Spence (Pittsburgh) CB Valentino Blake (Pittsburgh) S Rashad Johnson (Arizona)

#### Players Lost (4)

LB Zach Brown (Buffalo)
FB Steven Johnson (Pittsburgh)
OL Joe Looney (Dallas)
CB Coty Sensabaugh (Los Angeles)

#### 2015

#### Players Signed (7)

T Byron Bell (Carolina)
CB Perrish Cox (San Francisco)
WR Harry Douglas (Atlanta)
TE Anthony Fasano (Kansas City)
WR Hakeem Nicks (Indianapolis)
OLB Brian Orakpo (Washington)
S Da'Norris Searcy (Buffalo)

#### Players Lost (3)

CB Brandon Ghee (Cincinnati) FB Collin Mooney (Atlanta) WR Nate Washington (Houston)

### 2014

### Players Signed (7)

RB Dexter McCluster (Kansas City) DL Al Woods (Pittsburgh) QB Charlie Whitehurst (San Diego) LB Wesley Woodyard (Denver) T Michael Oher (Baltimore) LB Shaun Phillips (Denver) G/C Eric Olsen (Pittsburgh)

### Players Lost (4)

CB Alterraun Verner (Tampa Bay) WR Kenny Britt (St. Louis) QB Rusty Smith (N.Y. Giants) WR Damian Williams (Miami)

### 2013

### Players Signed (17)

S George Wilson (Buffalo) G Andy Levitre (Buffalo) RB Shonn Greene (New York Jets) TE Delanie Walker (San Francisco) LB Moise Fokou (Indianapolis) DT Sammie Hill (Detroit) C/G Rob Turner (St. Louis) S Bernard Pollard (Baltimore) DE Ropati Pitoitua (Kansas City) QB Ryan Fitzpatrick (Buffalo) WR Kevin Walter (Houston) C/G Chris Spencer (Chicago) RB Jalen Parmele (Jacksonville) DT Antonio Johnson (Indianapolis) RB Alvester Alexander (Indianapolis) LB Greg Jones (Jacksonville) T Barry Richardson (St. Louis)

#### Players Lost (6)

TE Jared Cook (St. Louis) LB Zac Diles (Kansas City) G/C Leroy Harris (Detroit) DT Sen'Derrick Marks (Jacksonville) LB Will Witherspoon (St. Louis) DE Jarius Wynn (San Diego)

#### 2012

### Players Signed (7)

G Steve Hutchinson (Minnesota)
DE Kamerion Wimbley (Oakland)
DE Leger Douzable (Jacksonville)
LB Zac Diles (Indianapolis)
G Kyle DeVan (Philadelphia)
C Jon Cooper (Minnesota)
S Aaron Francisco (Detroit)

#### Players Lost (6)

WR Donnie Avery (Indianapolis)
CB Cortland Finnegan (St. Louis)
S Chris Hope (Atlanta)
DE William Hayes (St. Louis)
DE Jason Jones (Seattle)
LB Barrett Ruud (Seattle)

#### 2011

### Players Signed (11)

QB Matt Hasselbeck (Seattle)
DT Shaun Smith (Kansas City)
TE Daniel Graham (Denver)
LB Barrett Ruud (Tampa Bay)
CB Frank Walker (Minnesota)
S Jordan Babineaux (Seattle)
T Pat McQuistan (Miami)
S Anthony Smith (Green Bay)
T Adam Terry (Jacksonville)
RB Kestahn Moore (Washington)
WR Kevin Curtis (Kansas City)

### Players Lost (4)

DE Jason Babin (Philadelphia) QB Kerry Collins (Indianapolis) LB Stephen Tulloch (Detroit) TE Bo Scaife (Cincinnati)

### 2010

### Players Signed (6)

LB Will Witherspoon (Philadelphia) P/K Ricky Schmitt (San Francisco) DE Jason Babin (Philadelphia) CB Tye Hill (Atlanta) QB Chris Simms (Denver) TE Sean Ryan (Washington)

### Players Lost (2)

DE Kyle Vanden Bosch (Detroit) TE Alge Crumpler (New England)

#### 2009

### Players Signed (5)

CB DeMarcus Faggins (Houston) DT Jovan Haye (Tampa Bay) WR Mark Jones (Carolina) QB Patrick Ramsey (Denver) WR Nate Washington (Pittsburgh)

### Players Lost (6)

CB Chris Carr (Baltimore)
DT Albert Haynesworth (Washington)
WR Brandon Jones (San Francisco)
CB Eric King (Detroit)
T Daniel Loper (Detroit)
QB Chris Simms (Denver)

### 2016 VETERAN ROSTER ADDITIONS

#### 88 JACE AMARO - TIGHT END

Previous Team: New York Jets

Tennessee Titans at Miami Dolphins

6-5 • 265 • Texas Tech • 2 Previous NFL Seasons

Jace Amaro was claimed off waivers from the New York Jets on Sept. 4, 2016. He spent his first two NFL seasons with the New York Jets, playing in 14 games with four starts.

Amaro was the second-leading receiver on the Jets as a rookie in 2014, with 38 receptions for 345 yards and two touchdowns. His 35 receptions and 345 yards led all NFL rookie tight ends. He also became just one of four franchise tight ends to record 10 receptions in a game, as he notched 10 grabs against Denver on Oct. 12, 2014.

In 2015, he was placed on injured reserve with a shoulder injury during the preseason.

The Plano, Texas, native was a second-round selection (49th overall) by the Jets in the 2014 NFL Draft from Texas Tech. For the Red Raiders, he played in 32 games and totaled 136 receptions for 1,818 yards and 13 touchdowns. In his final season, as a junior, he earned All-America honors after setting an NCAA record for receptions in a season by a tight end with 106.

#### 47 VALENTINO BLAKE - CORNERBACK

Previous Team: Pittsburgh Steelers

5-9 • 198 • Texas El-Paso • 4 Previous NFL Seasons

Valentino Blake was signed by the Titans following four total seasons and 62 games with the Jaguars (2012) and Steelers (2013-15). His career totals include 17 starts, 109 tackles, three interceptions, 18 passes defensed, one sack, two forced fumbles, one fumble recovery and 34 special teams tackles.

In 2015, Blake was a full-time starter for the first time in his career. In addition to notching 16 starts, he set personal bests with 74 tackles, two interceptions and 11 passes defensed in the regular season. He also started both of Pittsburgh's postseason games, registering two tackles and an interception.

A native of Houston, Texas, Blake played four seasons and was a twoyear starter at cornerback at the University of Texas at El Paso. He then entered the NFL as an undrafted free agent with the Jaguars in 2012.

#### 16 MATT CASSEL - QUARTERBACK

Previous Team: Dallas Cowboys

6-4 • 228 • Southern California • 11 Previous NFL Seasons

Matt Cassel was signed by the Titans after 11 previous seasons with the New England Patriots, Kansas City Chiefs, Minnesota Vikings, Buffalo Bills and Dallas Cowboys. His career totals prior to arriving in Tennessee included 17,003 passing yards, 101 touchdown passes, 77 interceptions and a passer rating of 79.3.

In 2015, Cassell played for the Bills and the Cowboys. With the Cowboys, he started seven games and completed 19 of 204 passes for 1,276 yards, five touchdowns and seven interceptions.

A native of Northridge, Calif., Cassel attended the University of Southern California and then entered the NFL as a seventh-round pick of the Patriots in 2005.

### 81 ANDRE JOHNSON - WIDE RECEIVER

Previous Team: Indianapolis Colts

6-3 • 229 • Miami (Fla.) • 13 Previous NFL Seasons

Andre Johnson joined the Titans on July 29. During his 13-year NFL career, Johnson (6-3, 229) has appeared in 185 regular season games and accumulated career totals of 1,053 receptions, 14,100 receiving yards and 68 touchdown catches. A seven-time Pro Bowl selection, Johnson ranks eighth in NFL history in receptions and ninth in league annals in receiving yards. He is first among active players in both categories. Additionally, his 51 career 100-yard receiving games are fifth in league history.

In 2015, Johnson appeared in all 16 games with 14 starts for the Indianapolis Colts. He totaled 41 catches for 503 yards and four touchdowns.

In 12 seasons with the Houston Texans (2003-2014), Johnson became the team's all-time leading receiver with 1,012 receptions for 13,597 yards and 64 touchdowns. He led the NFL in receiving yards in 2008 (1,575) and 2009 (1,569).

A native of Miami, Fla., Johnson became the fifth-leading receiver in University of Miami (Fla.) history before the Texans selected him with the third-overall pick in the 2003 NFL Draft.

### 2016 Regular Season Week 5

### **2016 VETERAN ROSTER ADDITIONS**

#### 25 RASHAD JOHNSON - SAFETY

Previous Team: Arizona Cardinals

5-11 • 204 • Alabama • 7 Previous NFL Seasons

Prior to joining the Titans, Rashad Johnson spent his first seven NFL seasons with the Arizona Cardinals. In 100 career games (51 starts) with the Cardinals, he collected 330 tackles and 15 interceptions, three of which he returned for touchdowns. From 2012-15, he tied for sixth in the NFL with 14 interceptions.

In 2015, Johnson played in 14 games (all starts) and tied for the team lead with a career-high five interceptions, a total that also tied for sixth place in the NFL. He added 59 tackles, eight passes defensed, two tackles for loss, one fumble recovery and five special teams stops. In the playoffs, he started both of the team's games and recorded eight tackles and his first career postseason interception.

Johnson was selected in the third round of the 2009 NFL Draft following a career at the University of Alabama. The Sulligent, Ala., native was a walk-on running back with the Tide who went on to become a two-time team captain as a free safety.

#### 60 BEN JONES - CENTER

Previous Team: Houston Texans

6-3 • 308 • Georgia • 4 Previous NFL Seasons

Ben Jones was signed by the Titans after four seasons and 64 games (43 starts) with the Houston Texans. During his time in Houston, he registered 16 starts at center, 16 starts at left guard and 11 starts at right guard. From 2014-15, Houston ranked seventh in sacks allowed (62) and ninth in rushing yards (3,892).

In 2015, Jones started all 16 games at center for the Texans. In 2014, he started 16 games at left guard.

Jones became the first center selected in the 2012 NFL Draft, as the Texans drafted him in the fourth round. A native of Centreville, Ala., he was a four-year starter at center at the University of Georgia and a two-time All-SEC selection.

#### 71 DENNIS KELLY - GUARD/TACKLE

Previous Team: Philadelphia Eagles

6-8 • 321 • Purdue • 4 Previous NFL Seasons

Dennis Kelly was acquired in a trade with the Philadelphia Eagles on Aug. 16, 2016. The Titans dealt wide receiver Dorial Green-Beckham to the Eagles in exchange for the versatile offensive lineman.

Kelly (6-8, 321) arrived with four years of previous NFL experience, including 15 starts and 30 games played. During his time with the Eagles, he played at right tackle (nine starts) right guard (four starts) and left guard (two starts).

The Chicago Heights, III., native entered the NFL as a fifth-round selection by the Eagles in the 2012 NFL Draft. At Purdue, he was a team captain and a two-time offensive MVP, while starting his final three seasons at left tackle.

### 64 JOSH KLINE - GUARD

Previous Team: New England

6-3 • 300 • Kent State • 3 Previous NFL Seasons

Josh Kline was acquired off waivers from the New England Patriots on on Sept. 8, 2016. He spent the first three seasons of his NFL career in New England and won a Super Bowl as a member of their 2014 team.

With the Patriots, Kline recorded 18 regular season starts and three postseason starts. He started games at both right (10) and left guard (11).

In 2015, he set career highs by playing in 14 games and recording 13 starts (seven at right guard and two at left guard). He also started twice at left guard in the 2015 playoffs.

Kline entered the NFL as an undrafted college free agent in 2013 following a four-year playing career at Kent State. He played right guard and right tackle during his stay there.

#### 87 MARC MARIANI - KICK RETURNER/WIDE RECEIVER

Previous Team: Chicago Bears

6-1 • 190 • Montana • 6 Previous NFL Seasons

Marc Mariani rejoined the Titans as a free agent on Sept. 5, 2016, returning to the team that drafted him in 2010. He spent the previous two campaigns with the Chicago Bears.

As a rookie, Mariani earned a Pro Bowl selection and All-Rookie honors as kick returner with an average of 12.2 yards per punt return and 25.5

yards per kickoff return.

Through the 2015 campaign, Mariani totaled three career return touchdowns (two punt returns and one kickoff return), while averaging 9.5 yards on punt returns and 25.0 yards on kickoffs.

As a receiver, Mariani produced 27 receptions for 324 yards during his first six years in the NFL, with 22 of the grabs coming last year as a member of the Chicago Bears.

During his first four seasons with the Titans, two of the years were spent on injured reserve with two different injuries. The Titans originally selected him in the seventh round of the 2010 NFL Draft from Montana.

#### 18 RISHARD MATTHEWS – WIDE RECEIVER

Previous Team: Miami Dolphins

6-0 • 217 • Nevada • 4 Previous NFL Seasons

Rishard Matthews joined the Titans after spending his first four NFL seasons with the Miami Dolphins. His career totals in Miami included 107 catches for 1,396 yards and eight touchdowns in 49 games (17 starts).

In 2015, his first year as a full-time starter, Matthews had a career-high 43 catches for 662 yards and four touchdowns in 10 games, before suffering a season-ending rib injury in the 11th game.

A native of Santa Ana, Calif., Matthews was a seventh-round pick in 2012 out of Nevada. In his final season with the Wolf Pack, he led the team with a career-high 91 receptions, and his 1,364 receiving yards made up the sixth-best season total in school history.

#### 23 BRICE McCAIN - CORNERBACK

Previous Team: Miami Dolphins

5-9 • 190 • Utah • 7 Previous NFL Seasons

Brice McCain signed with the Titans as an unrestricted free agent following seven total seasons and 100 games with Houston (2009-13), Pittsburgh (2014) and Miami (2015).

In 2015, McCain played in 14 games with 11 starts for the Dolphins. He totaled 39 tackles, eight passes defensed and one interception. During the prior season, he played in coordinator Dick LeBeau's defense at Pittsburgh, producing three interceptions and 25 tackles.

A native of Terrell, Texas, McCain was drafted by the Texans in the sixth round of the 2009 NFL Draft. He was a three-year starter at the University of Utah.

### 29 DeMARCO MURRAY - RUNNING BACK

Previous Team: Philadelphia Eagles

6-0 • 217 • Oklahoma • 5 Previous NFL Seasons

A veteran of five previous NFL seasons and two Pro Bowl campaigns (2013 & 14), DeMarco Murray arrived in Tennessee with 5,228 career rushing yards in 68 games. From 2011 through 2015, he ranked among the top rushers in the NFL – sixth in rushing yards, fifth in avg./rush (4.6), sixth in scrimmage yards (6,750) and seventh in rushing touchdowns (34). As a pass receiver, he registered 215 receptions and 1,522 yards during that time period.

In 2015, Murray played in 15 games and totaled 702 rushing yards and six touchdowns during his only season in Philadelphia. He signed there on the heels of winning the NFL rushing title and the NFL Offensive Player of the Year Award with the Cowboys in 2014, when he rushed for 1,845 yards.

A native of Las Vegas, Nev., Murray was drafted by Dallas in the third round of the 2011 NFL Draft. He completed his four years at Oklahoma as the school's all-time leader in all-purpose yardage (6,718) and career touchdowns (65).

### 50 NATE PALMER - LINEBACKER

Previous Team: Green Bay

6-2 • 248 • Illinois State • 3 Previous NFL Seasons

Nate Palmer was claimed off waivers on April 11, 2016. He spent his first three NFL seasons with the Green Bay Packers, playing in 24 games (12 starts) at both inside and outside linebacker. He missed the entirety of his second season with an injury. Palmer has played both inside and outside linebacker during his NFL career and brings great flexibility to the linebacker corps.

In 2015, he played in a career-best 16 games with 10 starts and collected career-highs with 80 tackles, a sack, two quarterback pressures and three passes defensed.

The Chicago, Ill., native was originally selected by the Packers in the sixth round (193rd overall) of the 2013 NFL Draft.

# 2016 Regular Season Week 5

### **2016 VETERAN ROSTER ADDITIONS**

Palmer spent two seasons at Illinois State (2011-12), where he started 24 games after playing his first two collegiate seasons at the University of Illinois (2009-10). He earned second-team All-Missouri Valley Football Conference honors at defensive end following his junior and senior seasons.

#### 55 SEAN SPENCE - LINEBACKER

Previous Team: Pittsburgh Steelers

5-11 • 231 • Miami (Fla.) • 4 Previous NFL Seasons

Sean Spence arrived in Tennessee with 31 games of NFL experience, including 13 starts with the Steelers. His career totals included 86 tackles, two sacks and a fumble recovery.

In 2015, Spence totaled 34 tackles, one sack and two special teams stops in 15 games.

As a rookie in 2012, he suffered a devastating knee injury, which caused him to miss his first two seasons. He bounced back in 2014 to win the team's Ed Block Courage Award.

Spence was a third-round pick by the Steelers in the 2012 NFL Draft from the University of Miami. With the Hurricanes, he was a four-year starter and tallied 318 career tackles and 10.5 sacks.

### WHAT TO LOOK FOR IN 2016

- DT Jurrell Casey (28 career sacks entering 2016) and OLB Derrick Morgan (27.5 career sacks entering 2016) are within range of the franchise's all-time top 10 in sacks. Curley Culp currently ranks 10th in team annals with 31 career sacks, preceded by Kyle Vanden Bosch in ninth place with 38.5 sacks.
- TE Anthony Fasano (279 career receptions entering 2016) needs 21 receptions in 2016 to reach 300 for his career.
- WR Andre Johnson (1,053 receptions entering 2016) needs 47 catches in 2016 to become the fifth player in NFL history to reach 1,100 career receptions. He would join Jerry Rice (1,549), Tony Gonzalez (1,325), Marvin Harrison (1,102) and Cris Carter (1,101).
- WR Andre Johnson (14,100 receiving yards entering 2016) needs 900 receiving yards in 2016 to become the sixth player in NFL history to reach 15,000 career receiving yards. He would join Jerry Rice (22,895), Terrell Owens (15,934), Randy Moss (15,292), Isaac Bruce (15,208) and Tony Gonzalez (15,127).
- S Rashad Johnson needs five interceptions in 2016 to reach 20 for his career. Only 17 active players had 20 career interceptions prior to the start of the 2016 season.
- QB Marcus Mariota can become the first quarterback in franchise history to post back-to-back seasons with a passer rating of 90 or better. As a rookie in 2015, Mariota's passer rating was 91.5.
- RB DeMarco Murray (5,228 rushing yards entering 2016) needs 772 rushing yards in 2016 to reach 6,000 for his career.
- OLB Brian Orakpo (47 sacks entering 2016) reached 50 sacks for his career with his third sack of the season on Sept. 25.
- OLB Brian Orakpo (seven sacks in 2015) can become the first Titans player since Jevon Kearse (1999–2001) to record at least seven sacks in consecutive seasons.
- TE Delanie Walker (1,088 receiving yards in 2015) can become the first tight end in franchise history to record consecutive 1,000-yard receiving seasons.
- TE Delanie Walker (217 receptions with the Titans entering 2016) will pass Bo Scaife (251) for second place on the team's all-time tight end receptions list with 35 receptions in 2016.
- ILB Avery Williamson (107 tackles in 2014 and 137 tackles in 2015) can become the first Titans defender in the "Titans era" (1999–present) to begin his career with three consecutive 100-tackle seasons.
- WR Kendall Wright (251 receptions entering 2016) needs 49 receptions in 2016 to become the 10th player in franchise history to record 300 receptions with the club. TE Delanie Walker (217 receptions with the Titans entering 2016) could also reach 300 receptions in a Titans uniform with 83 catches in 2016.
- WR Kendall Wright (2,828 receiving yards entering 2016) and TE Delanie Walker (2,549 receiving yards with the Titans entering 2016) can become the 14th and 15th players in team history to reach 3,000 receiving yards with the club.
- WR Kendall Wright and TE Delanie Walker can become the seventh and eighth players in franchise history to record four seasons with at least 50 receptions.

### THIS WEEK'S NFL SCHEDULE

#### All Times Local

Thursday, Oct. 6		
Arizona	at San Francisco	(CBS/NFLN/Twitter) 5:25
Sunday, Oct. 9		
Washington	at Baltimore	(FOX) 1:00
New England	at Cleveland	(CBS) 1:00
Philadelphia	at Detroit	(FOX) 1:00
Chicago	at Indianapolis	(FOX) 1:00
Tennessee	at Miami	(CBS) 1:00
Houston	at Minnesota	(CBS) 12:00
New York Jets	at Pittsburgh	(CBS) 1:00
Atlanta	at Denver	(FOX) 2:05
Cincinnati	at Dallas	(CBS) 3:25
Buffalo	at Los Angeles	(CBS) 1:25
San Diego	at Oakland	(CBS) 1:25
New York Giants	at Green Bay	(NBC) 7:30
Monday, Oct. 10		
Tampa Bay	at Carolina	(ESPN) 8:30
Open Date: Jacks	onville, Kansas City,	New Orleans, Seattle

### **TITANS/OILERS ALL-TIME RECORD**

	W	L	T	
Regular Season:	405	445	6	
Home	232	194	2	
Road	173	251	4	
As Titans (1999-present)	138	138	0	
As Oilers (1960-1998)	267	307	6	
Postseason:	14	19	0	
Home	6	5	0	
Road	8	13	0	
Super Bowl (XXXIV)	0	1	0	

**All-time playoff appearances by the Oilers/Titans:** 1960, 1961, 1962, 1967, 1969, 1978, 1979, 1980, 1987, 1988, 1989, 1990, 1991, 1992, 1993, 1999, 2000, 2002, 2003, 2007, 2008

**All-time division titles by the Oilers/Titans:** 1960, 1961, 1962, 1967, 1991, 1993, 2000, 2002, 2008

### TICKET INFORMATION

Titans season tickets and individual game tickets for the 2016 season at Nissan Stadium are now on sale.

Benefits to becoming a Titans season ticket member include access to exclusive events year-round, presales to Nissan Stadium events and concerts, complimentary NFL RedZone and NFL Rewind access, playoff ticket priority, a unique season ticket member gift each season, monthly payment plans, opportunities to win special gameday experiences and more.

For more information, fans can visit **TitansOnline.com/tickets**, email **ticketsales@titans.nfl.com** or call **(615) 565-4200**.

### **NISSAN STADIUM**

In 2015, the Titans and Nissan North America announced the formation of a 20-year, exclusive naming-rights partnership that rebranded Nashville's downtown stadium as Nissan Stadium.

Nissan Stadium hosts all Titans home football games, Tennessee State University football games, the Music City Bowl, the CMA Music Festival and numerous other events.

The procurement of naming rights to Nissan Stadium fit the automotive company's 'Fewer, Bigger, Better' marketing strategy, which has included ongoing sponsorships of NBC's 'The Voice,' the Heisman House college football program and a major advertising presence in this year's Super Bowl. Nissan is also now the official automotive partner of the Tennessee

Nissan's ever-growing footprint in Tennessee includes vehicle and powertrain manufacturing facilities in Smyrna and Decherd respectively, along with its North American headquarters in Franklin.


The Nissan Smyrna Plant began operations in 1983 and employs more than 8,400 people. In 2014, the Smyrna plant assembled more than 648,000 vehicles, making it the highest volume automotive assembly plant in North America. Nissan also has a major manufacturing presence in Canton, Mississippi, along with research and development groups in California, Arizona and Michigan. In total, the company employs more than 22,000 employees in the U.S.

One component of the Titans-Nissan partnership is assisting charitable organizations throughout Middle Tennessee in an array of community outreach programs. A centerpiece of this is the annual "Taste of Titans" charitable event, for which Nissan serves as presenting sponsor. During the course of a 20-year relationship, a total of more than \$1 million resulting from these annual events is anticipated to be distributed to local non-profit organizations.

Nissan Stadium is a city-owned venue that has housed the Titans since 1999. The naming rights agreement includes the opportunity for Nissan branding on the exterior of the stadium, as well as stadium signage and other unique displays inside the stadium. LP Building Products has held the naming rights to the stadium since 2006 and that exclusivity now shifts to Nissan.

### Titans/Oilers all-time regular-season record by home venue:

Stadium	Seasons	W-L-T	Pct.
Jeppesen Stadium	1960-1964	25-11-0	.694
Rice Stadium	1965-1967	11-10-0	.524
Astrodome	1968-1996	113-103-2	.523
Liberty Bowl	1997	6-2-0	.750
Dudley Field (Vanderbilt Stadium)	1998	3-5-0	.375
Nissan Stadium	1999-2016	74-64-0	.536



### **NISSAN STADIUM RECORD WHEN ...**

The Titans at Nissan Stadium (1999-present):

	Games	Record	Pct.	
Regular Season	138	74-64	.536	
Postseason	4	2-2	.500	
Combined	142	76-66	.535	

Record When	Reg. Season	Playoffs
September	16-13	-
October	16-17	
November	16-16	
December	25-17	
January	1-1	2-2
Thursday	2-2	
Friday	0-1	
Saturday	1-1	2-1
Sunday	66-57	0-1
Monday	5-3	
Against own division	31-26	0-1
Against AFC	53-50	2-2
Against NFC	21-14	
Overtime games	5-6	1-0
In primetime	8-9	
Temperature 80+	4-5	
Temperature <40	7-9	1-0
Titans score 20 points	59-26	2-0
Titans score 30 points	25-5	1-0
Titans allow <20 points	54-11	1-1
Titans allow <10 points	12-0	
Titans net 300 yards	57-39	1-2
Opponents net <300 yard	ds 41-9	1-2
Titans 0 turnovers	22-5	
Force 2 turnovers	55-19	

### NISSAN STADIUM BAG POLICY

To provide a safer environment for the public and significantly expedite fan entry into Nissan Stadium, the Tennessee Titans enacted a league-wide NFL policy that limits the size and type of bags that may be brought into the stadium, regardless of the type of event.

This policy includes all Titans games, college football games, concerts and additional sporting events at Nissan Stadium.

The team strongly encourages fans to not bring any type of bags, but outlined what is permissible. Fans will be able to carry the following style and size bag, package, or container at stadium plaza areas, stadium gates, or when approaching queue lines of fans awaiting entry into the stadium:

- Bags that are clear plastic, vinyl or PVC and do not exceed 12" x 6" x 12." (Official Titans logo clear plastic tote bags are available online at www.TitansLockerRoom.com or at Titans Locker Room locations at Nissan Stadium.)
- One-gallon clear plastic freezer bag (Ziploc bag or similar)
- · Small clutch bags, approximately the size of a hand, with or without a handle or strap, may be carried into the stadium along with one of the clear bag options
- An exception will be made for medically necessary items after proper inspection. Guests with medical items must enter through designated entry points at Gate 1, Gate 5 or Gate 7.

Prohibited items include, but are not limited to: purses larger than a clutch bag, coolers, briefcases, backpacks, fanny packs, cinch bags, luggage of any kind, seat cushions, computer bags and camera bags or any bag larger than the permissible size.

For additional information, including visuals of allowed and prohibited items, visit www.NFL.com/allclear.



### ROSTER TURNOVER

From their 2015 season finale on Dec. 28 to the start of the regular season on Sept. 11, the Titans added 23 new players to the 53-man roster, including nine draft picks, nine free agents, three waiver claims and two players acquired via trade.

The list of 2016 additions to the Titans include the following players (roster as of Sept. 11):

Free agents (9): CB Brice McCain, C Ben Jones, QB Matt Cassel, WR Rishard Matthews, LB Sean Spence, CB Valentino Blake, S Rashad Johnson, WR Andre Johnson, WR Marc Mariani

**Draft picks (9):** T Jack Conklin, OLB Kevin Dodd, DL Austin Johnson, RB Derrick Henry, S Kevin Byard, WR Tajae Sharpe, CB Le-Shaun Sims, G Sebastian Tretola, OLB Aaron Wallace

Waiver acquisitions (3): LB Nate Palmer, TE Jace Amaro, G Josh Kline

Acquired via trade (2): RB DeMarco Murray, G/T Dennis Kelly

In Week 1, the Titans had 23 new players on the roster from 2015. The 43.4 percent roster turnover from the 2015 to the 2016 ranks first in the franchise's "Titans era" (1999–present). Previously, the 2013 squad had the most turnover by adding 20 new players during the offseason (37.7 percent).

Number of new players\* in Week 1 on the Titans' 53-man roster:

	New Players on 53-Man
Season	Roster in Week 1
2016	23
2015	19
2014	18
2013	20
2012	14
2011	15
2010	9
2009	12
2008	16
2007	13
2006	18
2005	16
2004	15
2003	13
2002	17
2001	12
2000	18
1999	15

<sup>\*</sup> Includes players on the 53-man roster who were drafted, signed as free agents, acquired in a trade, or awarded via waivers since the previous season, as of Sept. 11, 2016. The 2016 list does not include players on reserve lists or the practice squad.



Center Ben Jones was signed as an unrestricted free agent from Houston.

### **ROSTER BREAKDOWN**

On the current 53-man roster, there are 24 offensive players, 26 defensive players and three specialists. Thirty-seven of the 53 Titans have been added to the roster in 2015 or 2016.

The following is a closer breakdown of the 53-man roster (<u>as of Oct.</u> 2 unless noted; does not include players on the practice squad or reserve lists):

By Draft Round:		By Age (age as of original roster			
First Round	7	in Week 1):			
Second Round	5	21-24	17		
Third Round	6	25-28	21		
Fourth Round	7	29-32	13		
Fifth Round	6	33+	2		
Sixth Round	5				
Seventh Round	7	By Position:			
Undrafted	10	OL	8		
		DL	6		
Years in NFL (incuding 20	016):	LB	9		
14th	1	RB/FB	4		
13th	0	TE	4		
12th	1	СВ	6		
11th	2	WR	6		
10th	0	S	5		
9th	3	QB	2		
8th	5	Specialists	3		
7th	3				
6th	5				
5th	7				
4th	5				
3rd	6				
2nd	6				
1st	0				
Rookie	9				

### Pro Bowls (Seasons):

Di Jurrell Casey	2015
QB Matt Cassel	2010
WR Andre Johnson	2004, 2006, 2008, 2009, 2010, 2012, 2013
KR Marc Mariani	2010
RB DeMarco Murray	2013, 2014
OLB Brian Orakpo	2009, 2010, 2013
TE Delanie Walker	2015

### First-Round Draft Picks:

T Jack Conklin (2016)
QB Marcus Mariota (2015)
T Taylor Lewan (2014)
WR Kendall Wright (2012)
OLB Derrick Morgan (2010)
OLB Rian Orakno (2009 by V

OLB Brian Orakpo (2009 by Washington) WR Andre Johnson (2003 by Houston)

Drafted by the Titans: 22 New players in 2016: 23

Oldest player: WR Andre Johnson (7/11/1981) Youngest player: WR Tajae Sharpe (12/23/1994)

Tallest player: OL Dennis Kelly (6-8)

Shortest player: CB Brice McCain, CB Valentino Blake (5-9)

Most seasons with the Titans (including 2016): CB Jason McCourty and

P Brett Kern (8)

Most NFL seasons (including 2016): WR Andre Johnson (14)

### States that produced the most current Titans (high school location):

California - 8 (Jurrell Casey, Matt Cassel, Rishard Matthews, Brian Schwenke, Daimion Stafford, Sebastian Tretola, Delanie Walker, Aaron Wallace); Texas - 7 (Jace Amaro, Valentino Blake, Perrish Cox, Brice McCain, Brian Orakpo, Phillip Supernaw, Kendall Wright)

**University that produced the most current Titans:** Alabama - 3 (Jalston Fowler, Derrick Henry, Rashad Johnson)

No.	Name	Ht	Wt	Exp	College
16	Cassel, Matt	6-4	228	12	Southern California
8	Mariota, Marcus	6-4	222	2	Oregon

### **#8 • QB MARCUS MARIOTA**

#### **CLICK FOR COMPLETE BIO (PDF)**

The Titans selected quarterback Marcus Mariota (6-4, 222) with the second overall selection in the 2015 NFL Draft.

During his rookie season, Mariota played and started in 12 games, missing four total contests due to injuries. He completed 230 of his 370 passes for 2,818 yards, 19 touchdowns-all franchise rookie records—while throwing only 10 interceptions. His



91.5 passer rating ranks third in franchise history behind only Steve Mc-Nair's 2003 MVP season (100.4) and Pro Football Hall of Famer Warren Moon's 1990 campaign (96.8).

Mariota also set a franchise rookie record by completing 62.2 percent of his passes. That is the fifth-highest percentage by a rookie quarterback in NFL history and the eighth-highest completion percentage in a season by any quarterback in Titans/Oilers history.

On the ground, Mariota accounted for 252 yards and a pair of touchdowns on 34 carries. He finished second in franchise history in rushing yards by a rookie quarterback, trailing only Vince Young's 2006 total of 552 rushing yards. Mariota's total included an 87-yard touchdown run against Jacksonville (Dec. 6), which was the fifth-longest rushing play in franchise history.

Mariota joined Peyton Manning (1998) as the only rookie guarterbacks in NFL history to complete three touchdown passes in four different games, and he became the lone NFL rookie to ever record two games with four touchdown passes and no interceptions (Sept. 13 at Tampa Bay and Nov. 8 at New Orleans).

The rookie signal caller entered the NFL following a historic career at the University of Oregon. He concluded his three seasons as the school's starting quarterback by winning the Heisman Trophy and leading his team to the College Football Playoff Championship Game.

Mariota broke nearly every major passing record at Oregon, totaling 10,796 career passing yards and 105 touchdown passes. The three-time All-Pac-12 selection started every game over his three seasons, earning a 36-5 record, and he completed at least one touchdown pass in every contest. He is one of four players in FBS history to pass for 10,000 yards and rush for 2,000 yards (2,237) in a career, joining Dan LeFevour, Robert Griffin III and Colin Kaepernick.

During his Heisman season in 2014, Mariota directed the Ducks to a Rose Bowl victory over Florida State. His totals for the year included 4,454 passing yards, 42 touchdown passes and only four interceptions. He also rushed for 770 yards and 15 touchdowns and even caught a touchdown pass. His 58 total touchdowns in a season (passing, rushing and receiving) shattered Matt Barkley's (2011) previous Pac-12 record of 41 touchdowns.

The 6-foot-4-inch, 222-pound signal caller became the fifth Heisman Trophy winner to be drafted by the Oilers/Titans, joining Billy Cannon, Earl Campbell, Mike Rozier and Eddie George.

At the 2015 NFL Scouting Combine, he finished among the top three quarterbacks in the 40-yard dash, vertical jump, broad jump, three-cone drill and 20-yard shuttle. His 4.52-second 40-yard dash gave him the fastest quarterback time at the Combine since Robert Griffin III's 4.41 in 2012.

Mariota is a native of Honolulu, Hawaii.

#### 2016 Highlights:

- Against Minnesota (9/11), completed 25 of his 41 attempts with two touchdown passes and one interception (86.5 passer rating). He became the 17th player in franchise history to reach 3,000 career passing yards. Mariota completed a six-yard touchdown pass in the second quarter to De-Marco Murray to reach 20 touchdown passes for his career. He added a second touchdown pass to Murray (four yards) in the fourth quarter.
- > At Detroit (9/18), completed 25 of 33 passes for 238 yards with one interception and two fourth-quarter touchdown passes. He threw a 30-yard touchdown pass to Delanie Walker on the first play of the fourth quarter. With less than two minutes remaining in regulation, he completed a nine-

#### Mariota's 2016 Game-by-Game Statistics: **Passing** Rushing Date/Opp W/L G/S Att Pct Yds Yd/Att TD TD% Int% Lost Rate Yds Avg 9/11 vs. Min QB 41 61.0 6.61 2 4.9 2.4 29 2 19 86.5 19 4.8 0 25 271 4 10 L 1 9/18 at Det W QB 33 25 75.8 238 7.21 2 6.1 1 3.0 32 3 14 102.8 2 11 5.5 6 0 33 51.5 6.48 0 26 2 46.8 3 22 7.3 9 9/25 vs. Ind - 1 QB 17 214 0.0 2 6.1 1 0 10/2 at Hou QB 29 44.8 202 6.97 0 0.0 60 54.1 20 9 13 3.4 6 5.0 0 10/9 at Mia 10/16 vs. Cle 10/23 vs. Ind 10/27 vs. Jax 11/6 at SD 11/13 vs. GB 11/20 at Ind 11/27 at Chi 12/11 vs. Den 12/18 at KC 12/24 at Jax 1/1 vs. Hou

### Mariota's Career Statistics:

					F	assing											R	ushing	J	
Year	G	S	Att	Cmp	Pct	Yds	Yd/Att	TD	TD%	Int	Int%	Lg	Sack	Lost	Rate	Att	Yds	Avg	Lg	TD
2015	12	12	370	230	62.2	2,818	7.6	19	5.1	10	2.7	61t	38	258	91.5	34	252	7.4	87t	2
2016	4	4	136	80	58.8	925	6.8	4	2.9	5	3.7	60	7	41	73.9	13	72	5.5	10	0
Totals	16	16	506	310	61.3	3743	7.4	23	4.5	15	3.0	61t	45	299	86.8	47	324	6.9	87t	2

#### Mariota's Single-Game Highs:

Attempts - 44 vs. Indianapolis (9/27/15) Completions - 28 at New Orleans (11/8/15) Passing Yards - 371 at New Orleans (11/8/15)

Touchdown Passes - 4 (Twice, last at New Orleans 11/8/15)

**Long Completion -** 61t at New Orleans (11/8/15)

Rushes - 9 vs. Jacksonville (12/6/15) Rushing Yards - 112 vs. Jacksonville (12/6/15)

Long Rush - 87t vs. Jacksonville (12/6/15)

Rushing Touchdowns - 1 (Twice, last vs. Jacksonville 12/6/15)

Clutch Performer of the Week.

yard touchdown pass to Andre Johnson on fourth-and-four. His passer rating for the game was 102.8, marking the fourth time in his career with a passer rating of 100 or above. In the fourth quarter, he was 11-of-13 for 107 yards, two touchdowns and a 140.5 passer rating, including the game-winning drive, during which he completed all nine of his attempts for 74 yards and a touchdown. The win marked the third time in 14 career starts in which he led a game-winning drive in the fourth quarter or overtime. His 75.8 percent completion rate was the second-highest of his career and his highest since an 86.7-percent performance (13 of 15) at Tampa Bay on Sept. 13, 2015. For his performance at Detroit, Mariota was named Castrol EDGE

- > Against Oakland (9/25), completed 17 of 33 passes for 214 yards with two interceptions. He added three rushing attempts for 22 yards.
- ➤ At Houston (10/2), completed 13 of 29 passes for 202 yards with one interception. He added four rushing attempts for 20 yards. In the second quarter, he connected on the second-longest pass of his career, a 60-yard strike to Rishard Matthews. In his 16th career start, moved his career total to 3,743 passing yards to rank first in franchise history in a player's first 16 starts with the team. To achieve the record, he passed George Blanda, who compiled 3,732 passing yards in his first 16 starts with the club from 1960-1961.

### **MARIOTA ON THE ROAD**

Marcus Mariota's 98.5 passer rating on the road since the beginning of the 2015 campaign ranks near the top of the NFL.

Highest passer rating in road games from 2015-16 (minimum 100 attempts):

Play	yer	Games	Att	Cmp	Yds	TD	Int	Rate	
1.	Josh McCown	4	132	99	1,132	4	0	110.4	
2.	Russell Wilson	10	302	211	2,441	20	6	107.8	
3.	Andy Dalton	8	279	180	2,393	15	4	103.5	
4.	Tom Brady	8	289	186	2,258	16	3	102.4	
5.	Derek Carr	11	372	228	2,695	23	4	99.5	
6.	Marcus Mariota	8	233	146	1,814	12	3	98.5	
7.	Jay Cutler	8	274	179	2,011	13	4	96.8	
8.	Tyrod Taylor	9	271	166	1,928	12	1	96.0	
9.	Philip Rivers	10	408	269	2,928	16	4	95.9	
10	Carson Palmer	9	330	205	2 692	18	9	94 7	

# MARCUS MARIOTA'S STARTING RECORD WHEN ...

Record When Mariota	2015	2016	Career
Starts at quarterback	3-9	1-3	4-12
Starts vs. division opponents	1-2	0-1	1-3
Passes for 300 or more yards	1-1	0-0	1-1
Completes 1 or more TD passes	3-4	1-1	4-5
Completes 2 or more TD passes	3-3	1-1	4-4
Completes 3 or more TD passes	3-1	0-0	3-1
Starts and passes for no INTs	2-3	0-0	2-3
Completes 70.0% of his passes	2-0	1-0	3-0
Has a passer rating of 80.0+	3-3	1-1	4-4
Has a passer rating of 90.0+	3-1	1-0	4-1
Has a passer rating of 100.0+	3-0	1-0	4-0
Sacked 0 times	1-0	0-0	1-0
Rushes for 1 or more TDs	1-1	0-0	1-1
Rushes for 2 or more TDs	0-0	0-0	0-0
Rushes and Passes for 1 TD	1-0	0-0	1-0



### 2015 PASSING AVERAGE LEADERS

**Marcus Mariota's** 7.62 average yards per passing attempt in 2015 ranked 10th in the NFL among all NFL quarterbacks.

NFL leaders in yards per passing attempt in 2015:

Play	ver .	Team	Att	Yds	Yds/Att
1.	Carson Palmer	Ari	537	4,671	8.70
2.	Andy Dalton	Cin	386	3,250	8.42
3.	Ben Roethlisberger	Pit	469	3,938	8.40
4.	Russell Wilson	Sea	483	4,024	8.33
5.	Tyrod Taylor	Buf	380	3,035	7.99
6.	Drew Brees	NO	627	4,870	7.77
7.	Cam Newton	Car	495	3,837	7.75
8.	Kirk Cousins	Was	543	4,166	7.67
9.	Tom Brady	NE	624	4,770	7.64
10.	Marcus Mariota	Ten	370	2,818	7.62

### **ROOKIE ACCURACY**

In 2015, Titans quarterback **Marcus Mariota** posted one of the highest completion percentages in NFL history among rookie quarterbacks. His completion percentage of 62.2 was the fifth best all-time among rookies.

Mariota's completion percentage would shattered the franchise's rookie record. Until Mariota, **Vince Young's** completion percentage of 51.5 in 2006 was the best among rookie qualifiers in team annals.

Highest <u>completion percentage</u> among rookie quarterbacks in NFL history (through 2015; minimum 14 passes per team game, or 224 attempts per 16 games):

Quarterback		Year	Team	Comp	Att	Pct
1.	Ben Roethlisberger	2004	Pittsburgh	196	295	66.4
2.	Robert Griffin III	2012	Washington	258	393	65.7
3.	Teddy Bridgewater	2014	Minnesota	259	402	64.4
4.	Russell Wilson	2012	Seattle	252	393	64.1
5.	Marcus Mariota	2015	Tennessee	227	364	62.2
6.	Matt Ryan	2008	Atlanta	265	434	61.1
7.	Carson Palmer	2004	Cincinnati	263	432	60.9
8.	Nick Foles	2012	Philadelphia	161	265	60.8
9.	Joe Flacco	2008	Baltimore	257	428	60.1
10	.Sam Bradford	2010	St. Louis	354	590	60.0

### SINGLE-SEASON ROOKIE RECORDS

In 2015, **Marcus Mariota** broke virtually every rookie passing record for the franchise, completing 230 of 370 passes for 2,818 yards, 19 touchdowns and 10 interceptions.

Most <u>passing attempts</u> in a season by a rookie, franchise history:

Roc	okie QB	Season	Pass Attempts	
1.	Marcus Mariota	2015	370	
2.	Vince Young	2006	357	
3.	Dan Pastorini	1971	270	
4.	Zach Mettenberger	2014	179	
5.	Brent Pease*	1987	113	
6.	Steve McNair	1995	80	
7.	Jacky Lee	1960	77	

Most completions in a season by a rookie, franchise history:

Roc	kie QB	Season	Completions	
1.	Marcus Mariota	2015	230	
2.	Vince Young	2006	184	
3.	Dan Pastorini	1971	127	
4.	Zach Mettenberger	2014	107	
5.	Brent Pease*	1987	56	
6.	Jacky Lee	1960	41	
	Steve McNair	1995	41	

Most passing yards in a season by a rookie, franchise history:

Roc	okie QB	Season	Passing Yards	
1.	Marcus Mariota	2015	2,818	
2.	Vince Young	2006	2,199	
3.	Dan Pastorini	1971	1,702	
4.	Zach Mettenberger	2014	1,412	
5.	Jacky Lee	1960	842	
6.	Brent Pease*	1987	728	
7.	Steve McNair	1995	569	

Most <u>passing touchdowns</u> in a season by a rookie, franchise history:

Roc	okie QB	Season	Passing TDs	
1.	Marcus Mariota	2015	19	
2.	Vince Young	2006	12	
3.	Zach Mettenberger	2014	8	
4.	Dan Pastorini	1971	7	
5.	Jacky Lee	1960	5	
6.	Steve McNair	1995	3	
	Brent Pease*	1987	3	

Highest <u>passer rating</u> in a season by a rookie, franchise history (minimum 100 attempts):

Rookie QB		Season	Passer Rating	
1.	Marcus Mariota	2015	91.5	
2.	Zach Mettenberger	2014	83.4	
3.	Vince Young	2006	66.7	
4.	Brent Pease*	1987	60.6	
5.	Dan Pastorini	1971	43.8	

Highest completion percentage in a season by a rookie, franchise history (minimum 100 attempts):

Rookie QB		Season	Passer Rating	_
1.	Marcus Mariota	2015	62.2	
2.	Zach Mettenberger	2014	59.8	
3.	Vince Young	2006	51.5	
4.	Brent Pease*	1987	49.6	
5.	Dan Pastorini	1971	47.0	

<sup>\*</sup> Replacement player during strike

### SINGLE-GAME ROOKIE PASSING YARDS

On Nov. 8, 2015, **Marcus Mariota** broke his own franchise rookie record with 371 passing yards at the New Orleans Saints.

Mariota initially set the record on Sept. 27 against Indianapolis with 367 passing yards. He broke **Zach Mettenberger's** record of 345 passing yards at the Philadelphia Eagles on Nov. 23, 2014.

As a rookie in 2014, Mettenberger broke **Jacky Lee's** longstanding record of 331 yards at the Boston Patriots on Nov. 25, 1960.

Most single-game passing yards by a rookie, franchise history:

Pla	ayer	Date/Opponent	Passing Yards
1.	Marcus Mariota	11/8/15 at New Orleans	371
2.	Marcus Mariota	9/27/15 vs. Indianapolis	367
3.	Zach Mettenberger	11/23/14 at Philadelphia	345
4.	Jacky Lee	11/25/60 at Boston	331
5.	Zach Mettenberger	10/26/14 vs. Houston	299
6	Jake Locker	12/11/11 vs. New Orleans	3 282
7	Jacky Lee	11/20/60 vs. Denver	281
8.	Marcus Mariota	12/13/15 at N.Y. Jets	274
9.	Marcus Mariota	12/6/15 vs. Jacksonville	268
10	. Brent Pease	10/4/87 at Denver	260
	Dan Pastorini	11/7/71 at New England	260

### 2015 ROAD PASSING LEADERS

Marcus Mariota's 105.3 passer rating on the road in 2015 ranked fourth in the NFL behind **Josh McCown's** 110.4, **Russell Wilson's** 107.7 and **Andy Dalton's** 107.2.

Highest passer rating in road games in 2015 (minimum 100 attempts):

Play	ver	Team	Att	Cmp	Yds	TD	Int	Rate
1.	Josh McCown	Cle	132	99	1132	4	0	110.4
2.	Russell Wilson	Sea	235	166	1878	17	6	107.7
3.	Andy Dalton	Cin	195	126	1661	13	3	107.2
4.	Marcus Mariota	Ten	171	108	1374	10	1	105.3
5.	Carson Palmer	Ari	280	179	2405	18	5	105.1
6.	Tom Brady	NE	289	186	2258	16	3	102.4
7.	Alex Smith	KC	258	173	1991	9	1	100.1
8.	Jay Cutler	Chi	245	163	1795	12	3	99.3
9.	Derek Carr	Oak	264	158	1928	17	3	99.1
10.	Tyrod Taylor	Buf	210	124	1571	11	1	97.9

Mariota's 105.3 passer rating on the road in 2015 was the best in franchise annals. Previously, **Chris Chandler** posted the top passer rating on the road with a 102.2 rating in 1995.

Highest passer rating in road games in franchise history (minimum 100 attempts):

Play	/er	Year	Att	Cmp	Yds	TD	Int	Rate
1.	Marcus Mariota	2015	171	108	1374	10	1	105.3
2.	Chris Chandler	1995	177	119	1314	12	4	102.2
3.	Warren Moon	1992	167	114	1245	10	4	100.0
4.	Chris Chandler	1996	130	78	945	10	4	95.2
5.	Steve McNair	2003	216	133	1671	12	5	94.5
6.	Steve McNair	2004	109	69	717	7	3	92.2
7.	Don Trull	1966	103	52	727	8	2	91.4
8.	Warren Moon	1990	352	208	2748	17	11	86.9
9.	Warren Moon	1988	152	83	1164	7	3	86.6
10.	Billy Volek	2004	189	117	1230	9	6	83.4

### 2016 Regular Season Week 5

### **RUSH TO THE RECORD BOOKS**

On Dec. 6 against Jacksonville, **Marcus Mariota** rushed for an 87-yard touchdown against Jacksonville and finished the game with 112 rushing yards on nine attempts.

The 87-yard run was the longest run in franchise history by a quarterback and the fifth-longest run overall for the team, behind three rushes by running back **Chris Johnson** (94, 91 and 89 yards) and one rush by running back **Sid Blanks** (91).

**Steve McNair** previously recorded the longest run in franchise history by a quarterback with a 71-yard attempt in 1998 (Nov. 8 at Tampa Bay).

#### Longest rushing attempts in franchise history:

Play	yer	Date	Орр	Rush
1.	Chris Johnson	12/17/12	New York Jets	94t
2.	Chris Johnson	9/20/09	Houston	91t
	Sid Blanks	12/13/64	New York Jets	91t
4.	Chris Johnson	11/1/09	Jacksonville	89t
5.	Marcus Mariota (QB)	12/6/15	Jacksonville	87t
5.	Chris Johnson	11/29/09	Arizona	85t
6.	Chris Johnson	10/21/12	at Buffalo	83t
7.	Earl Campbell	11/20/78	Miami	81t
8.	Chris Johnson	11/4/12	Chicago	80t
	LenDale White	10/19/08	at Kansas City	80t
	Larry Moriarty	9/11/83	at L.A. Raiders	80

Since 1960, only two quarterbacks have recorded a run longer than Mariota's 87-yarder. Oakland's **Terrelle Pryor** set the NFL quarterback record with 93-yard touchdown run for the Oakland Raiders in 2013 (Oct. 27 against Pittsburgh), and most recently San Francisco's **Colin Kaepernick** had a 90-yard touchdown run in 2014 at the San Diego Chargers (Dec. 20).

Longest rushing attempts since 1960 history among NFL quarterbacks:

Player		Date	Date/Opp	Rush	
1.	Terrelle Pryor	Oak	10/27/13 vs. Pit	93	
2.	Colin Kaepernick	SF	12/20/14 at SD	90	
3.	Marcus Mariota	Ten	11/6/15 vs .lav	87	

Mariota's 112 rushing yards against the Jaguars set a new single-game record among Titans/Oilers quarterbacks, topping the record of 95 yards held by **Steve McNair** (Nov. 8, 1998 at Tampa Bay).

#### Most single-game rushing yards by a quarterback in franchise history:

Player		Date	Орр	Rush Yds
1.	Marcus Mariota	12/6/15	Jacksonville	112
2.	Steve McNair	11/8/98	at Tampa Bay	95
3.	Steve McNair	12/21/97	Pittsburgh	90
4.	Vince Young	12/10/06	at Houston	86
5.	Steve McNair	12/13/98	at Jacksonville	81

### **TITANS TIDBITS: MARCUS MARIOTA**

- ➤ Mariota's touchdown "celebrations" are usually limited to a simple series of gestures: three taps on his chest and pointing to the sky as a way to show appreciation for his mother, father and younger brother.
- > He is the oldest son of Toa and Alana Mariota. His younger brother, Matthew, is a sophomore linebacker at Oregon.
- > Mariota credits much of his athletic success to playing soccer in his youth. By the time he was eight years old, he was wearing a soccer jersey with the number 8, and he has kept the jersey number ever since then.
- ➤ During his time in Eugene, Ore., Mariota became a fixture at the Boys and Girls Club of Emerald Valley, spending time on a weekly basis with kids at the center. For his efforts in the community, he was awarded with the inaugural Play It Forward Award at the 63rd Annual Oregon Sports Awards in June 2015.
- > Mariota recently launched his Motiv8 foundation, which will serve the communities of Middle Tennessee, Eugene and Honolulu.

### **ROOKIE QBs WITH 3 TD PASSES 4 TIMES**

Marcus Mariota completed three or more touchdown passes on four different occasions during his rookie season. He joined **Peyton Manning** (four in 1998) as the only rookies to accomplish the feat.

Most games as a rookie with three or more touchdown passes, NFL history:

Player	Season	Games with 3+ TD Passes
Marcus Mariota	2015	4
Peyton Manning	1998	4

### Marcus Mariota's three-touchdown games:

Date	Opponent	TD Passes
Sept. 13, 2015	at Tampa Bay	4
Nov. 8, 2015	at New Orleans	4
Nov. 29, 2015	Oakland	3
Dec. 6, 2015	Jacksonville	3



### 2015 RED ZONE PASSING LEADERS

Marcus Mariota's 116.1 passer rating in the red zone in 2015 ranked third in the NFL behind Blaine Gabbert's 120.5 and Matthew Stafford's 118.0.

Since at least 1991 (statistic not tracked prior to then), Mariota finished with the highest single-season passer rating by a Titans quarterback, topping the previous benchmark of 110.5 by **Ryan Fitzpatrick** in 2013 (25-41, 177 yards, eight touchdowns, zero interceptions). Over the same time period, the NFL's top single-season passer rating in the red zone was 122.4 by Philadelphia's **Nick Foles** in 2013 (26-37, 197 yards, 16 touchdowns, zero interceptions).

Highest red zone passer rating in 2015 (from the opponents' 1-19 yard lines):

Play	/er	Team	Att	Cmp	Yds	TD	Int	Rate
1.	Blaine Gabbert	SF	28	19	150	8	0	120.5
2.	Matthew Stafford	Det	70	48	323	26	0	118.0
3.	Marcus Mariota	Ten	40	26	195	15	0	116.1
4.	Kirk Cousins	Was	78	50	345	22	0	113.5
5.	Cam Newton	Car	70	43	333	24	0	112.7
6.	Brian Hoyer	Hou	43	24	184	14	0	106.0
7.	Ben Roethlisberger	Pit	64	36	220	15	0	102.9
8.	Brock Osweiler	Den	35	18	144	7	0	101.7
9.	Andrew Luck	Ind	36	23	154	11	1	101.2
10.	Philip Rivers	SD	71	43	352	22	2	101.1

### 2015 FIRST-DOWN PERCENTAGE LEADERS

Marcus Mariota attempted 370 passes as a rookie in 2015, and 142 of his attempts resulted in Titans first downs. His first-down rate of 38.4 percent ranked fourth in the NFL behind only Carson Palmer (43.0), Cam Newton (39.4) and Russell Wilson (38.7).

Highest percentage of passes resulting in first downs in 2015 (minimum 224 attempts):

Play	/er	Team	Att	Cmp	1st	1st%	
1.	Carson Palmer	Ari	537	342	231	43.0	
2.	Cam Newton	Car	495	296	195	39.4	
3.	Russell Wilson	Sea	483	329	187	38.7	
4.	Marcus Mariota	Ten	370	230	142	38.4	
5.	Andy Dalton	Cin	386	255	147	38.1	
6.	Matthew Stafford	Det	592	398	223	37.7	
7.	Jameis Winston	TB	535	312	201	37.6	
8.	Kirk Cousins	Was	543	379	204	37.6	
9.	Matt Ryan	Atl	614	407	229	37.3	
10.	Ben Roethlisberge	er Pit	469	319	174	37.1	

Since 1991, the highest percentage of passes for first downs recorded by a Titans quarterback is 41.0, set by **Steve McNair** in his 2003 MVP season. Mariota's 38.4 first-down percentage ranks second for the franchise in that time period.

Highest percentage of passes resulting in first downs for the Titans/ Oilers, 1991–2015 (minimum 224 attempts):

Play	/er	Team	Att	Cmp	1st	1st%	
1.	Steve McNair	2003	400	250	164	41.0	
2.	Marcus Mariota	2015	370	230	142	38.4	
3.	Warren Moon	1992	346	224	132	38.2	
4.	Cody Carlson	1992	227	149	85	37.4	
5.	Vince Young	2007	382	238	141	36.9	
6.	Steve McNair	2001	431	264	159	36.9	
7.	Steve McNair	2002	492	301	178	36.2	
8.	Steve McNair	2000	396	248	141	35.6	
9.	Warren Moon	1991	655	404	231	35.3	
10.	Vince Young	2009	259	152	91	35.1	

### #16 • QB MATT CASSEL

### **CLICK FOR COMPLETE BIO (PDF)**

Quarterback **Matt Cassel** (6-4, 228) was signed during the 2016 offseason, giving the team an experienced, veteran leader to back up starting quarterback Marcus Mariota.

Cassel spent 11 previous seasons with the New England Patriots, Kansas City Chiefs, Minnesota Vikings, Buffalo Bills and Dallas Cowboys. His career totals prior to arriving in Tennessee included

career totals prior to arriving in Tennessee included 17,003 passing yards, 101 touchdown passes, 77 interceptions and a passer rating of 79.3.

In 2015, Cassell played for the Buffalo Bills and the Dallas Cowboys. With the Cowboys, he started seven games and completed 119 of 204 passes for 1,276 yards, five touchdowns and seven interceptions.

Cassel began his NFL career in 2005 as a seventh-round draft pick of the Patriots. He spent four seasons there, including 2008, when he went 10-5 as a starter after Tom Brady suffered a season-ending knee injury in the opener. He passed for 3,693 yards and 21 touchdowns.

In 2009, he was traded to Kansas City, where he would spent the next four seasons. In 2010, he was named to the Pro Bowl after setting career highs with 27 touchdown passes and a 93.0 passer rating as the starting quarterback for the Chiefs. He helped guide the Chiefs to the AFC West title.

Cassel went to Minnesota in 2013 and started a total of nine contests with the Vikings over two years. The Vikings traded him to Buffalo in March 2015, and then the Bills dealt him to the Cowboys in September.

A native of Northridge, Calif., Cassel played in 25 career games at Southern Cal as a backup to Heisman Trophy winners Carson Palmer and Matt Leinart. While he was there, the Trojans won back-to-back national titles in 2003 and 2004.

### 2016 Highlights:

> At Detroit (9/18), took the final kneel-down in his 100th career game.

### Cassel's Career Regular Season Passing Statistics:

Year Tear	n G/S	Att	Cmp	Pct	Yds	TD	Int	Lg	Sack	Rate
2005 NE	2/0	24	13	54.2	183	2	1	36	1	89.4
2006 NE	6/0	8	5	62.5	32	0	0	10	3	70.8
2007 NE	6/0	7	4	57.1	38	0	1	21	0	32.7
2008 NE	16/15	516	327	63.4	3,693	21	11	76t	47	89.4
2009 KC	15/15	493	271	55.0	2,924	16	16	61	42	69.9
2010 KC	15/15	450	262	58.2	3,116	27	7	75t	26	93.0
2011 KC	9/9	269	160	59.5	1,713	10	9	52t	22	76.6
2012 KC	9/8	277	161	58.1	1,796	6	12	46	19	66.7
2013 Min	9/6	254	153	60.2	1,807	11	9	79t	16	81.6
2014 Min	3/3	71	41	57.7	425	3	4	28	6	65.8
2015 Buf/[	Dal 9/8	204	119	58.3	1,276	5	7	51	14	70.6
2016 Ten	1/0	0	0	-	0	0	0	-	0	
Totals	100/79	2,573	1,516	58.9	17,003	101	77	79t	196	79.3

#### Cassel's Regular Season Single-Game Highs:

Attempts - 53 at Denver (11/14/10)
Completions - 33 at Denver (11/14/10)
Passing Yards - 469 at Denver (11/14/10)

Touchdown Passes - 4 (Four times, last at Indianapolis 10/9/11)

Long Completion - 79t at Baltimore (12/8/13)

Passer Rating - 144.0 vs. Jacksonville (10/24/10)



# RUNNING BACKS & FULLBACKS

No.	Name	Ht	Wt	Exp	College
26	Andrews, Antonio	5-10	225	3	Western Kentucky
45	Fowler, Jalston (FB)	5-11	254	2	Alabama
22	Henry, Derrick	6-3	247	R	Alabama
29	Murray, DeMarco	6-1	220	6	Oklahoma

# #26 • RB ANTONIO ANDREWS

### **CLICK FOR COMPLETE BIO (PDF)**

Running back **Antonio Andrews** (5-10, 225) is in his third NFL season. He was signed by the Titans as an undrafted free agent in 2014.

In 2015, Andrews appeared in 14 games and started 10 times at running back. He was the team's leading rusher with 143 carries for 520 yards and three touchdowns. Adding 21 receptions for 174 yards, he ranked second on the team with 694 scrimmage yards, trailing only **Delanie Walker** (1,124).



In his rookie campaign, Andrews spent the first seven weeks on the team's practice squad before being elevated to the 53-man roster on Oct. 21, 2014. In four appearances as a reserve running back and kickoff returner, he caught two passes for 11 yards and returned five kickoffs for 110 yards.

During his four-year career at Western Kentucky, Andrews appeared in 42 games, including 24 consecutive starts to end his career. He notched 3,674 yards with 29 touchdowns on 618 carries (5.9 avg.), and he scored 198 points on 33 total touchdowns. His 6,799 all-purpose yards gave him an average of 161.9 yards per game.

As a senior (2013), Andrews rushed for 1,730 yards to break his own school record by two yards. He rushed for a career-high 16 touchdowns on 267 carries and was named Sun Belt Conference Most Valuable Player and Offensive Player of the Year by The NFL Draft Report.

Andrews attended Fort Campbell (Ky.) High School, which is approximately 60 miles northwest of Nashville. As a high school senior, he was named the state of Kentucky's "Mr. Football" as a dual-threat quarterback.



### 2016 Highlights:

Tennessee Titans at Miami Dolphins

- > At Detroit (9/18), returned a kickoff 15 yards.
- > At Houston (10/2), returned a kickoff 17 yards.

### Andrews' Career Regular Season Statistics:

Year	GP	GS	Att	Yds	Avg	Lg	TD	Rec	Yds	Avg	Lg	<u>TD</u>
2014	4	0	0	0	-	-	0	2	11	5.5	6	0
2015	14	10	143	520	3.6	38	3	21	174	8.3	23	0
2016	4	0	0	0	-	-	0	0	0	-	-	0
Totals	22	10	143	520	3.6	38	3	23	185	8.0	23	0

### Andrews' Single-Game Highs:

Rushing Attempts - 19 at New Orleans (11/8/15)

Rushing Yards - 88 at New Orleans (11/8/15)

Long Rush - 38 at New Orleans (11/8/15)

Rushing Touchdown - 1 (Three times, last vs. Jacksonville 12/6/15)

Receptions - 5 at New England (12/20/15)

Receiving Yards - 45 vs. Buffalo (10/11/15)

Long Reception - 23 (Twice, last at New Orleans 11/8/15)

# #45 • FB JALSTON FOWLER

### **CLICK FOR COMPLETE BIO (PDF)**

Fullback **Jalston "Nudie" Fowler** is in his second NFL season. He was selected by the Titans in the fourth round of the 2015 NFL Draft.

As a rookie, Fowler played in all 16 games. He rushed seven times for 13 yards and a touchdown and added five receptions for 44 yards and a score. He also played an integral role on special teams, contributing five tackles and a forced fumble.



The  $\bar{5}$ -foot-11-inch, 254-pound rookie served as a fullback, running back, H-back, tight end and on special teams during his time with the Crimson Tide. He played in 53 career games from 2010–2014 and was a member of national championship teams in 2011 and 2012.

Fowler's career totals at Alabama included 113 carries for 738 yards and five touchdowns. He also caught 19 passes for 150 yards with seven touchdown receptions.

In 2014, he played in 14 games and set a career high with five starts. He rushed for 69 yards on 12 attempts and caught 11 passes for 119 yards and a pair of scores.

A native of Mobile, Ala., Fowler is called "Nudie" by family, friends and teammates. His father gave the nickname to him as a baby.

### 2016 Highlights:

- > Against Minnesota (9/11), registered his first career start.
- ➤ Against Oakland (9/25), caught a pass from Marcus Mariota and gained 14 yards to set up DeMarco Murray's touchdown run on the next play. As a blocker, played a key role in Murray's 114 rushing yards and the team's 181 rushing yards.

### **Fowler's Career Statistics:**

Year	GP	GS	Att	Yds	Avg	Lg	TD	Rec	Yds	Avg	Lg	TD
2015	16	0	7	13	1.9	3	1	5	44	8.8	19	1
2016	4	4	0	0	0	0	0	1	14	14.0	14	0
Totals	20	4	7	13	1.9	3	1	6	58	9.7	19	1

### Fowler's Single-Game Highs:

Rushing Attempts - 4 vs. Indianapolis (9/27/15)

Rushing Yards - 9 vs. Indianapolis (9/27/15)

Long Rush - 3 (Twice, last vs. Indianapolis 9/27/15)

Rushing Touchdown - 1 vs. Indianapolis (9/27/15)

Receptions - 1 (Six times, last vs. Oakland 9/25/16)

Receiving Yards - 19 at Cleveland (9/20/15)

Long Reception - 19 at Cleveland (9/20/15)

Receiving Touchdown - 1 vs. Oakland (11/29/15)


# #22 • RB DERRICK HENRY

### **CLICK FOR COMPLETE BIO (PDF)**

3 2016 Regular Season Week 5

The Titans selected running back **Derrick Hen- ry** with the 45th overall pick in the second round of the 2016 NFL Draft.

The 6-foot-3-inch, 247-pound Heisman Trophy winner played three seasons (2013–2015) at the University of Alabama, where he set numerous school and SEC records while leading his team to a National Championship in 2015.



Henry played in 39 games and totaled 602 carries for 3,591 yards and 42 rushing touchdowns and added 285 yards on 17 career receptions with three receiving scores. During Alabama's victory over Clemson in the 2016 College Football Playoff National Championship, he broke **Shaun Alexander's** record for most career rushing yards in Alabama history.

In his final collegiate season, Henry rushed for an Alabama and Southeastern Conference record 2,219 yards, which led the nation and ranked fifth in FBS history. He recorded 100-yard rushing games 10 times and had four 200-yard games during the season. His 28 rushing touchdowns were a national best and an SEC record, snapping **Tim Tebow** and **Tre Mason's** old mark of 23. In addition to the Heisman, he also won the Doak Walker Award, Walter Camp Award and Maxwell Award, among a multitude of other honors.

Henry is a native of Yulee, Fla.

### 2016 Highlights:

- Against Minnesota (9/11), in his first regular season game, notched two receptions for 41 yards, including a 29-yard catch in the first quarter to help set up a field goal. He totaled three yards on five rushing attempts as well.
- ➤ At Detroit (9/18), carried nine times for 40 yards and added one reception for nine yards.
- > Against Oakland (9/25), rushed for 45 yards on 10 carries.
- > At Houston (10/2), rushed for nine yards on three carries.

### Henry's 2016/Career Statistics:

Year	GP	GS	Att	Yds	Avg	Lg	TD	Rec	Yds	Avg	Lg	TD
2016												

### Henry's College Statistics (University of Alabama):

Year	GP	GS	Att	Yds	Avg	Ĺg	TD	Rec	Yds	Avg	Lg	TD
2013	12	0	35	382	10.9	80t	3	1	61	61.0	61t	1
2014	14	2	172	990	5.8	49	11	5	133	26.6	52	2
2015	15	15	395	2,219	5.6	74t	28	11	91	8.3	28	0
Totals	41	17	602	3,591	6.0	80t	42	17	285	16.8	61t	3

### Henry's Regular Season Single-Game Highs:

Rushing Attempts - 10 vs. Oakland (9/25/16)

Rushing Yards - 45 vs. Oakland (9/25/16)

Long Rush - 13 vs. Oakland (9/25/16)

Rushing Touchdowns - None

Receptions - 2 vs. Minnesota (9/11/16)

Receiving Yards - 41 vs. Minnesota (9/11/16)

Long Reception - 29 vs. Minnesota (9/11/16)

Receiving Touchdowns - None



# #29 • RB DeMARCO MURRAY

### **CLICK FOR COMPLETE BIO (PDF)**

Running back **DeMarco Murray** (6-1, 220) is in his sixth NFL season and his first campaign with the Titans. He was acquired in a trade with the Philadelphia Eagles on March 9, 2016.

A former third-round draft choice of Dallas in 2011, Murray spent his first four seasons with the Cowboys before joining the Philadelphia Eagles for the 2015 campaign. He totaled 5,228 rushing yards



in 68 career games prior to his arrival in Tennessee. From entering the league in 2011 through the 2015 campaign, he ranked among the top rushers in the NFL: sixth in rushing yards, fifth in rushing average (4.6), sixth in scrimmage yards (6,750) and seventh in rushing touchdowns (34).

In his only season with the Eagles, Murray played in 15 games and totaled 702 rushing yards and six touchdowns.

During his four years in Dallas, he rushed for 4,526 yards in 53 games in the regular season. He was named to the Pro Bowl following the 2013 and 2014 campaigns.

In 2014, Murray earned NFL Offensive Player of the Year honors after leading the league and setting Cowboys franchise records with 1,845 rushing yards and 2,261 scrimmage yards. His 1,845 yards were 484 more than the next closest rusher, Pittsburgh's **Le'Veon Bell**.

Additionally, he set several other franchise records, besting marks set by Emmitt Smith or Tony Dorsett, including highest rushing total in a game (253 vs. St. Louis in 2011), most 100-yard games in a season (12 in 2014) and most consecutive 100-yard games (8 in 2014).

A native of Las Vegas, Nev., Murray finished his University of Oklahoma career as the school's career all-purpose yardage leader (6,718) and also set the Sooners records for career touchdowns (65) and career receiving yards by a running back (1,571).

### 2016 Highlights:

- ➤ Against Minnesota (9/11), in his first regular season game with the Titans, rushed for a team-high 42 yards on 13 carries. He added five receptions for 35 yards, including two touchdown receptions to set a new career high. In the final minute of the first half, he dove across the goal line on a six-yard touchdown reception to mark his first touchdown as a member of the Titans. He added a four-yard touchdown reception late in the fourth quarter to double his previous six-year career total of two touchdown receptions.
- ➤ At Detroit (9/18), led the Titans with 89 rushing yards on 12 attempts (7.4 avg.). He added a team-high seven receptions for 56 yards, including a critical 22-yard catch during the game-winning drive in the fourth quarter. His 145 scrimmage yards were the most by a Titans running back since Chris Johnson totaled 170 scrimmage yards (150 rushing, 20 receiving) at St. Louis on Nov. 3, 2013. In the second quarter, he recorded the second-longest run of his career, taking a handoff and racing 67 yards. It was his longest run since a 91-yarder against the Rams on Oct. 23, 1011. The run was the Titans' second-longest run since the beginning of the 2013 season, trailing only Marcus Mariota's 87-yard touchdown run last year (vs. Jacksonville on Dec. 6, 2015).
- > Against Oakland (9/25), recorded his 22nd career 100-yard rushing game (including playoffs) and his first with the Titans. He totaled 114 yards on 16 carries for an average of 7.1 yards per attempt. In the third quarter, he scored his first rushing touchdown of the season on a five-yard run. With 41 additional yards on a team-high five receptions, he topped 100 scrimmage yards for the second consecutive week, recording a team-high 155 yards. In the third quarter, he gained 36 yards on a run.
- At Houston (10/2), led the team with 95 rushing yards on 24 carries, including a pair of touchdown runs. He added two receptions for 24 yards, giving him 119 scrimmage yards in the game and three consecutive games with at least 100 scrimmage yards. He scored twice in the second quarter (two-yard and one-yard runs), becoming the first Titans player to rush for two touchdowns in a game since Shonn Greene at Denver on Dec. 8, 2013. It marked the fourth time in Murray's career he posted two or more rushing touchdowns and the seventh time in his career with two or more total touchdowns in a game (rushing and receiving).

Murray's Career Regular Season Rushing and Receiving Statistics (2011-14 with Dallas; 2015 with Philadelphia):

Year	GP	GS	Att	Yds	Avg	Lg	TD	Rec	Yds	Avg	Lg	TD
2011	13	7	164	897	5.5	91t	2	26	183	7.0	18	0
2012	10	10	161	663	4.1	48	4	35	251	7.2	22	0
2013	14	14	217	1,121	5.2	43	9	53	350	6.6	22	1
2014	16	16	392	1,845	4.7	51	13	57	416	7.3	34	0
2015	15	8	193	702	3.6	54t	6	44	322	7.3	44	1
2016	4	4	66	340	5.2	67	3	19	156	8.2	22	2
<b>Totals</b>	72	59	1,193	5,568	4.7	91t	37	234	1,678	7.2	44	4

Murray's Regular Season Single-Game Highs:

Rushing Attempts - 32 at Chicago (12/4/14) Rushing Yards - 253 vs. St. Louis (10/23/11)

Long Rush - 91t vs. St. Louis (10/23/11)

Rushing Touchdowns - 3 vs. Oakland (11/28/13)

Receptions - 9 at Chicago (12/4/14)

Receiving Yards - 80 vs. Washington (10/27/14)

Long Reception - 44 at Dallas (11/8/15)

Receiving Touchdowns - 2 vs. Minnesota (9/11/16)

# **2016 RUSHING LEADERS**

DeMarco Murray ranks fourth in the AFC and fifth in the NFL in rushing yards in 2016.

### Most rushing yards in 2016:

Play	/er	Team	Att	Yds	Avg	Lg	TD
1.	Ezekiel Elliott	Dal	94	412	4.38	26	3
2.	Isaiah Crowell	Cle	60	386	6.43	85t	3
3.	LeGarrette Blount	NE	88	352	4.00	41t	4
4.	Lamar Miller	Hou	93	351	3.77	15	0
5.	DeMarco Murray	Ten	66	340	5.15	67	3
6.	Devonta Freeman	Atl	55	322	5.85	48	1
7.	David Johnson	Ari	64	300	4.69	45	3
8.	Carlos Hyde	SF	73	299	4.10	34	5
9.	LeSean McCoy	Buf	67	297	4.43	24t	3
10.	Christine Michael	Sea	63	290	4.60	41t	2

# **2016 SCRIMMAGE YARDS LEADERS**

**DeMarco Murray** leads the AFC and ranks second in the NFL in scrimmage yards in 2016.

# Most scrimmage yards in 2016:

			Rusn	Rec	Scrimmage
Play	yer	Team	Yards	Yards	Yards
1.	David Johnson	Ari	300	210	510
2.	DeMarco Murray	Ten	340	156	496
3.	Julio Jones	Atl	0	488	488
4.	Spencer Ware	KC	284	199	483
5.	Marvin Jones Jr.	Det	0	482	482
6.	A.J. Green	Cin	0	468	468
7.	Ezekiel Elliott	Dal	412	44	456
8.	Isaiah Crowell	Cle	386	53	439
9.	Lamar Miller	Hou	351	78	429
10.	Devonta Freeman	Atl	322	82	404



# 2011-2016 AVERAGE LEADERS, 1,000 CARRIES

Since **DeMarco Murray** was drafted in 2011, only **Adrian Peterson** ranks ahead of Murray in rushing average among players with at least 1,000 rushing attempts.

Highest rushing average from 2011–2016 by players with 1,000 or more carries:

Pla	yer	Rush Attempts	Yards	Average
1.	Adrian Peterson	1,214	5,943	4.90
2.	DeMarco Murray	1,193	5,568	4.67
3.	LeSean McCoy	1,369	6,267	4.58
4.	Marshawn Lynch	1,292	5,774	4.47
5.	Alfred Morris	1,102	4,808	4.36
6.	Matt Forte	1,305	5,654	4.33
7.	Arian Foster	1,089	4,646	4.27
8.	Frank Gore	1,395	5,879	4.21
9.	Chris Johnson	1,193	4,939	4.14

# **2014 NFL LEADERS**

As a member of the Dallas Cowboys in 2014, **DeMarco Murray** finished first in the NFL in rushing yards (1,845), scrimmage yards (2,261) and rushing touchdowns (13, tied).

### Most rushing yards, 2014:

Play	/er	Team	Rushing Yards
1.	DeMarco Murray	Dallas	1,845
2.	Le'Veon Bell	Pittsburgh	1,361
3.	LeSean McCoy	Philadelphia	1,319
4.	Marshawn Lynch	Seattle	1,306
5.	Justin Forsett	Baltimore	1,266

### Most scrimmage yards, 2014:

Player	Team	Scrimmage Yards
1. DeMarco Murray	Dallas	2,261
2. Le'Veon Bell	Pittsburgh	2,215
3. Matt Forte	Chicago	1,846
4. Antonio Brown	Pittsburgh	1,711
5. Marshawn Lynch	Seattle	1.673

### Most rushing touchdowns, 2014:

Pla	ıyer	Team	Rushing Touchdowns
1.	DeMarco Murray	Dallas	13
	Marshawn Lynch	Seattle	13

# **MOST 100-YARD RUSHING GAMES IN A SEASON**

In 2014, **DeMarco Murray** totaled 12 games with at least 100 rushing yards, becoming only the seventh player since 1960 to accomplish the feat. It included an NFL record of eight consecutive 100-yard rushing games to begin the season, which broke **Jim Brown's** previous record (six).

### Most 100-yard rushing games in a season, 1960-2015:

Player		Team	Season	Games
1.	Barry Sanders	Detroit	1997	14
2.	DeMarco Murray	Dallas	2014	12
	Chris Johnson	Tennessee	2009	12
	Jamal Lewis	Baltimore	2003	12
	Jamal Anderson	Atlanta	1998	12
	Barry Foster	Pittsburgh	1992	12
	Eric Dickerson	LA Rams	1984	12

### **MURRAY'S CAREER 100-YARD RUSHING GAMES**

### DeMarco Murray's career 100-yard rushing games:

Date	Opp	W/L	Att	Yds	Avg	Lg	TD
10/23/2011	St. Louis	W	25	253	10.1	91t	1
12/4/2014	at Chicago	W	32	179	5.6	40	1
9/22/2013	St. Louis	W	26	175	6.7	41	1
9/14/2014	at Tennessee	W	29	167	5.8	22	1
9/28/2014	New Orleans	W	24	149	6.2	28t	2
12/9/2013	at Chicago	L	18	146	8.1	21	0
10/27/2014	Washington	L	19	141	7.4	51	0
11/6/2011	Seattle	W	22	139	6.3	32	0
10/5/2014	Houston	W	31	136	4.4	17	0
11/13/2011	Buffalo	W	20	135	6.8	25	1
12/15/2013	Green Bay	L	18	134	7.4	41	1
9/5/2012	at New York Giants	s W	20	131	6.6	48	0
10/19/2014	New York Giants	W	28	128	4.6	21	1
1/11/2015 *	at Green Bay	L	25	123	4.9	30	1
11/23/2014	at New York Giants	s W	24	121	5.0	18	0
9/7/2014	San Francisco	L	22	118	5.4	15	1
10/12/2014	at Seattle	W	28	115	4.1	25	1
9/25/2016	Oakland	L	16	114	7.1	36	1
10/19/2015	New York Giants	W	21	112	5.3	21	1
9/21/2014	at St. Louis	W	24	100	4.2	44	1
11/9/2014	at Jacksonville	W	19	100	5.3	23	0
12/28/2014	at Washington	W	20	100	5.0	32	1

<sup>\*</sup> Playoff game





Tennessee Titans at Miami Dolphins

# TITANS TIGHT ENDS

No.	Name	Ht	Wt	Exp	College
88	Amaro, Jace	6-5	265	3	Texas Tech
80	Fasano, Anthony	6-4	255	11	Notre Dame
89	Supernaw, Phillip	6-5	248	3	Ouachita Baptist
82	Walker, Delanie	6-2	248	11	Central Missouri

# #88 • TE JACE AMARO

### **CLICK FOR COMPLETE BIO (PDF)**

Tight end **Jace Amaro** (6-5, 265) is in his third NFL season and his first campaign with the Titans. He was claimed by the Titans off waivers from the New York Jets on Sept. 4, 2016.

Amaro spent his first two NFL seasons with the Jets. He played in 14 games with four starts as a rookie but spent his entire second season on injured reserve with a shoulder injury.



As a rookie in 2014, he was the second-leading receiver on the Jets with 38 receptions for 345 yards and two touchdowns. His 38 receptions and 345 yards led all NFL rookie tight ends. He also became just one of four franchise tight ends to record 10 receptions in a game, notching 10 grabs against Denver on Oct. 12, 2014.

The Plano, Texas, native was a second-round selection (49th overall) by the Jets in the 2014 NFL Draft from Texas Tech. For the Red Raiders, he played in 32 games and totaled 136 receptions for 1,818 yards and 13 touchdowns. In his final season, as a junior, he earned All-America honors after setting an NCAA record for receptions in a season by a tight end with 106.

# 2016 Highlights:

> Against Oakland (9/25), made his debut with the Titans and totaled three receptions for a team-high 59 yards. His receiving yardage total ranked second in his career (68 vs. Denver on Oct. 12, 2014). He keyed a third-quarter touchdown drive by converting a third-and-three with a 26-yard catch, tallying the second-longest reception of his career (43 vs. Chicago on Sept. 22, 2014).

### Amaro's Career Regular Season Statistics:

Year	Team	GP	GS	Rec	Yds	Avg	Lg	<u>TD</u>
2014	NYJ	14	4	38	345	9.1	43	2
2015	NYJ	0	0	Injured Reserve				
2016	Ten	2	0	3	59	19.7	26	0
Totals		16	4	41	404	9.9	43	2

Amaro's Regular Season Single-Game Highs: Receptions - 10 vs. Denver (10/12/14) Receiving Yards - 68 vs. Denver (10/12/14) Longest Reception - 43 vs. Chicago (9/22/14) Touchdowns - 1 (Twice, last vs. Pittsburgh, 11/9/14)



# #80 • TE ANTHONY FASANO

### **CLICK FOR COMPLETE BIO (PDF)**

Tight end **Anthony Fasano** (6-4, 255) is in his 11th NFL season and his second campaign with the Titans. He was signed by the Titans as an unrestricted free agent on March 24, 2015.

Fasano played in all 16 games in 2015 and started 11 times. He caught 26 passes for 289 yards and a pair of touchdowns.

In 2014, Fasano appeared in 15 games (13 starts) for the Kansas City Chiefs. He tallied 25 receptions for 226 yards and four touchdowns.

Originally a second-round draft choice by the Dallas Cowboys in 2006, Fasano spent two seasons in Dallas before he was traded to the Miami Dolphins. In 2013, he left the Dolphins to join the Chiefs.

The veteran tight end has long been considered one of the NFL's top blockers at his position. But he also poses a threat to defenses as a receiver, as evidenced by his 253 career catches for 2,799 yards in his first nine seasons in the league, including 31 touchdown grabs.

Fasano has helped block for four different 1,000-yard rushers during his career: **Julius Jones** (Dallas, 2006), **Ricky Williams** (Miami, 2009), **Reggie Bush** (Miami, 2011) and **Jamaal Charles** (Kansas City, 2013-14).

After a five-year career with the Dolphins, Fasano ranked third among tight ends in team history in receptions (177) and receiving yards (2,104). He tied for second in franchise annals in touchdown receptions by a tight end (23).

Fasano played three seasons (2003–2005) at Notre Dame, where he registered 34 games played and 24 starts. He posted 92 career receptions for 1,112 yards (12.9 avg.) and eight touchdowns, and at the time of his departure, he ranked second among tight ends on the school's all-time list for both receptions and receiving yards.

A native of Verona, N.J., Fasano speaks Italian and Spanish fluently.

### 2016 Highlights:

> At Detroit (9/18), started and caught one pass for one yard in his 150th career game.

### Fasano's Career Regular Season Statistics:

Year	Team	GP	GS	Rec	Yds	Avg	Lg	TD
2006	Dal	16	5	14	126	9.0	22	0
2007	Dal	16	6	14	143	10.2	26t	1
2008	Mia	16	16	34	454	13.4	24	7
2009	Mia	14	14	31	339	10.9	27	2
2010	Mia	15	15	39	528	13.5	31	4
2011	Mia	15	15	32	451	14.1	35t	5
2012	Mia	16	16	41	332	8.1	22	5
2013	KC	9	9	23	200	8.7	20	3
2014	KC	15	13	25	226	9.0	22	4
2015	Ten	16	11	26	289	11.1	33	2
2016	Ten	4	1	1	1	1.0	1	0
Totals		152	121	280	3089	11.0	35t	33

### Fasano's Regular Season Single-Game Highs:

**Receptions -** 8 vs. N.Y. Jets (9/7/08)

Receiving Yards - 107 vs. Tennessee (11/14/10) Longest Reception - 35t at Kansas City (11/6/11)

Touchdowns - 2 (Twice, last at Kansas City, 11/6/11)



# **TD CATCHES BY TIGHT ENDS SINCE 2006**

Since entering the NFL in 2006, **Anthony Fasano** has been among the league-leading tight ends in touchdown receptions.

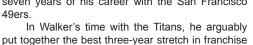
### Most touchdown reception by tight ends, 2006-present:

Play	/er	TD Receptions
1.	Antonio Gates	80
2.	Rob Gronkowski	65
3.	Vernon Davis	55
4.	Tony Gonzalez	55
5.	Jimmy Graham	54
6.	Greg Olsen	51
7.	Jason Witten	47
8.	Dallas Clark	43
9.	Heath Miller	39
10.	Owen Daniels	36
11.	Benjamin Watson	34
12.	<b>Anthony Fasano</b>	33

# #82 • TE DELANIE WALKER

### **CLICK FOR COMPLETE BIO (PDF)**

Tight end **Delanie Walker** (6-0, 248) is in his 11th NFL season and his fourth campaign with the Titans in 2015. He was signed as an unrestricted free agent on March 14, 2013 after spending the first seven years of his career with the San Francisco 49ers.



history by a tight end. From 2013–2015, he totaled 217 receptions for 2,549 yards and 16 touchdowns. His reception and yardage totals are a franchise high for a tight end in any consecutive three-year period.

In 2015, Walker set new team records among tight ends with 94 receptions and 1,088 receiving yards, and he caught six touchdown passes for the second time in three years (2013). He broke his own receiving yardage record (890 in 2014) and **Frank Wycheck's** reception record (70 in 1998 and 2000) for franchise tight ends. On the team's all-time single-season receptions list, regardless of position, Walker tied wide receiver **Kendall Wright** (94 receptions in 2013) for the fifth-highest total. Walker's 94 receptions tied **Jason Witten** (94 catches in 2009 and 2010) for the 10th-highest total in NFL history by a tight end.

In 2014, Walker's team-leading 890 receiving yards set a then-career high and set a new standard among Titans/Oilers tight ends, eclipsing Wycheck's 768 receiving yards in 1998. Walker's 63 receptions in 2014 at the time also led the team, set a career high, and tied for fourth in team annals.

Appearing in 15 games with 11 starts in 2013, he totaled 60 receptions for 571 yards and six touchdowns. He set then-career highs in all three categories. Also, he became the only tight end in franchise history other than Wycheck to reach 60 receptions in a single season. Wycheck accomplished the feat five times from 1997 through 2001, including 70 receptions in both 1998 and 2000 to establish the record for Titans/Oilers tight ends. Walker's six touchdown receptions tied for fourth place in franchise history among tight ends and were the most since Wycheck's six in 1996.

Prior to his arrival in Tennessee, the former sixth-round pick appeared in 99 career regular-season games with the 49ers (40 starts) and totaled 123 receptions for 1,465 yards (11.9 avg.) and eight touchdowns. A regular contributor on special teams, Walker posted 61 special teams tackles as well as 31 kickoff returns for 528 yards during his time in San Francisco.

In 2012, Walker played an integral role in the 49ers' second consecutive playoff season, as he teamed with Vernon Davis to form one of the NFL's top tight-end duos. He saw action in all 16 regular-season games (four starts) and set a career high with 344 yards and three touchdowns (matched career high) on 21 receptions. His average of 16.4 yards per catch was the highest among all NFL tight ends with 20 or more catches.

During the 2012 playoffs, he appeared in all three games and started in Super Bowl XLVII. In the Super Bowl, he recorded three receptions for 48 yards.

Walker was a sixth-round pick in the 2006 NFL Draft. As a rookie, he appeared in only seven games with one start. Then, in 2007, he played in all 16 contests and set a career high with 10 starts. It began a string of six seasons (2007-12) during which he missed a total of four games. In 2010, he set his career high with 29 receptions.

A native of Pamona, Calif., Walker spent two seasons (2002-03) at Mt. San Antonio (Calif.) Community College before joining the University of Central Missouri Mules for his final two collegiate campaigns (2004-05). As a wide receiver at Central Missouri, he caught 113 passes for 1,347 yards in 20 games. The 49ers selected him with the 175th overall pick in the 2006 NFL Draft.

### 2016 Highlights:

- Against Minnesota (9/11), caught three passes for 42 yards, including a 26-yard catch.
- > At Detroit (9/18), on the first play of the fourth quarter, reached the end zone on a 30-yard pass from Marcus Mariota. It was Walker's 25th career touchdown reception (first of 2016) and his 17th as a member of the Titans. He tied Dave Casper for fourth place on franchise's touchdown receptions list among tight ends.
- > Against Oakland (9/25), he was inactive with a hamstring injury.
- > At Houston (10/2), posted two receptions for 34 yards. With a 24-yard reception in the first guarter, he recorded the 350th reception of his career. He became the 10th active NFL tight end to reach the mark.

### Walker's Career Regular Season Statistics:

Year	Team	GP	GS	Rec	Yds	Avg	Lg	TD
2006	SF	7	1	2	30	15.0	29	0
2007	SF	16	10	21	174	8.3	26	1
2008	SF	15	2	10	155	15.5	53	1
2009	SF	16	8	21	233	11.1	39	0
2010	SF	14	8	29	331	11.4	38	0
2011	SF	15	7	19	198	10.4	29t	3
2012	SF	16	4	21	344	16.4	45	3
2013	Ten	15	11	60	571	9.5	33	6
2014	Ten	15	14	63	890	14.1	68	4
2015	Ten	15	10	94	1,088	11.6	61t	6
2016	Ten	3	2	11	159	14.5	32	1
Totals		147	77	351	4,173	11.9	68	25

### Walker's Regular Season Single-Game Highs:

Receptions - 10 (Twice, last vs. Dallas 9/14/14)

Receiving Yards - 155 at Philadelphia (11/23/14)

Long Reception - 68 at Philadelphia (11/23/14)

Touchdowns - 2 (Twice, last at New England 12/20/15)

# CAREER RECEPTIONS BY FRANCHISE TES

In 2015, Delanie Walker vaulted into third-place on the team's all-time receptions list among tight ends.

Walker, who was signed as an unrestricted free agent in 2013, trails only former tight ends Frank Wycheck (482) and Bo Scaife (251) on the club's tight ends list.

### Most career receptions by a tight end in franchise history:

Play	er	Seasons	Rec	Yds	Avg	Lg	TD
1.	Frank Wycheck	1995-2003	482	4,958	10.3	42	27
2.	Bo Scaife	2005-2010	251	2,383	9.5	44	12
3.	Delanie Walker	2013-2016	228	2,708	11.9	68	17
4.	Alvin Reed	1967-1972	199	2,818	14.2	60	11
5.	Erron Kinney	2000-2005	178	1,750	9.8	31	10
6.	Willard Dewveall	1961-1964	141	2,080	14.8	98t	19
7.	Mike Barber	1976-1981	140	1,886	13.5	79t	13
8.	Jared Cook	2009-2012	131	1,717	13.1	80t	8
9.	Bob McLeod	1961-1966	126	1,926	15.3	55	19
10.	Jamie Williams	1984-1988	121	1,420	11.7	33	8



# **SEASON REC YARDS BY FRANCHISE TES**

With 1,088 receiving yards in 2015, Delanie Walker broke his own single-season franchise record for receiving yards by a tight end, topping his 2014 total of 890 yards. Prior to 2014, Frank Wycheck held the mark with 768 receiving yards in 1998.

### Most single-season receiving yards by Titans/Oilers tight ends:

Play	/er	Season	Rec	Yards	Avg	Lg	TD
1.	Delanie Walker	2015	94	1,088	11.6	61t	6
2.	Delanie Walker	2014	63	890	14.1	68	4
3.	Frank Wycheck	1998	70	768	11.0	38	2
4.	Jared Cook	2011	49	759	15.5	80t	3
5.	Willard Dewveall	1963	58	752	13.0	35	7
6.	Frank Wycheck	1997	63	748	11.9	42	4
7.	Alvin Reed	1968	46	747	16.2	60	5
8.	Mike Barber	1980	59	712	12.1	79t	5
9.	Frank Wycheck	2001	60	672	11.2	30	4
10.	Alvin Reed	1969	51	664	13.0	43t	2

# SEASON RECEPTIONS BY FRANCHISE TES

At the New York Jets on Dec. 13, 2015, Delanie Walker set a new standard for franchise tight ends. On his 71st reception of the season, he broke Frank Wycheck's franchise record for the most receptions in a season by a tight end. Walker eventually finished the season with 94 recep-

Walker owns three of the top eight seasons in team annals in terms of receptions by a tight end.

### Most single-season receptions by Titans/Oilers tight ends:

Play	er	Season	Rec	Yards	Avg	Lg	TD
1.	Delanie Walker	2015	94	1,088	11.6	61t	6
2.	Frank Wycheck	1998	70	768	11.0	38	2
	Frank Wycheck	2000	70	636	9.1	26	4
4.	Frank Wycheck	1999	69	641	9.3	35	2
5.	Delanie Walker	2014	63	890	14.1	68	4
	Frank Wycheck	1997	63	748	11.9	42	4
7.	Frank Wycheck	2001	60	672	11.2	30	4
	Delanie Walker	2013	60	571	9.5	33	6
9.	Mike Barber	1980	59	712	12.1	79t	5
10.	Willard Dewveall	1963	58	752	13.0	35	7
	Bo Scaife	2008	58	561	9.7	44	2

# RECEPTIONS IN A SEASON, TEAM HISTORY

Delanie Walker's 94 receptions in 2015 tied wide receiver Kendall Wright (94 receptions in 2013) for the fifth-highest total in franchise history. The only players with more were Charlie Hennigan (101 in 1964), Haywood Jeffires (100 in 1991) and Derrick Mason (96 in 2004 and 95 in 2003).

### Most single-season receptions by a Titans/Oilers player:

Play	er	Season	Rec	Yards	Avg	Lg	TD
1.	Charlie Hennigan	1964	101	1,546	15.3	53	8
2.	Haywood Jeffires	1991	100	1,181	11.8	44	7
3.	Derrick Mason	2004	96	1,168	12.2	37t	7
4.	Derrick Mason	2003	95	1,303	13.7	50t	8
5.	Delanie Walker	2015	94	1,088	11.6	61t	6
	Kendall Wright	2013	94	1,079	11.5	45	2
7.	Drew Hill	1991	90	1,109	12.3	61t	4
	Haywood Jeffires	1992	90	913	10.1	47	9
9.	Tim Smith	1983	83	1,176	14.2	47t	6
10.	Curtis Duncan	1992	82	954	11.6	72	1
	Charley Hennigan	1961	82	1,746	21.3	80	12

# 뉷 2016 Regular Season Week 5

# **TIGHT END RECEIVING YARDS, 2014-16**

**Delanie Walker** ranks among the NFL's top receiving tight ends since the beginning of the 2014 season. In that time period, **Rob Gronkowski** and **Greg Olsen** are the only tight ends with more receiving yards than Walker.

Most receiving yards among tight ends, 2014-2016:

Tigl	nt End	Receptions	Rec Yards
1.	Greg Olsen	185	2,447
2.	Rob Gronkowski	155	2,311
3.	Delanie Walker	168	2,137
4.	Travis Kelce	161	1,957
5.	Jimmy Graham	149	1,760
6.	Jordan Reed	162	1,680
7.	Zach Ertz	139	1,613
8.	Jason Witten	162	1,605
9.	Martellus Bennett	158	1,602
10.	Antonio Gates	131	1,486

### **RECEPTIONS OF 25+ YARDS**

Since the start of the 2014 campaign, **Delanie Walker** ranks second in the NFL among tight ends in receptions of 25 yards or longer. Only New England's **Rob Gronkowski** has more.

Tight ends with the most receptions of 25 yards or longer, 2014-2016:

Tial	-	Total	Receptions of
rigi	nt End	Receptions	25+ Yards
1.	Rob Gronkowski	155	26
2.	Delanie Walker	168	19
3.	Greg Olsen	185	16
4.	Travis Kelce	161	15
5.	Coby Fleener	118	12
	Jordan Reed	162	12
7.	Gary Barnidge	108	11
	Jimmy Graham	149	11
9.	(three tied)		10

## SINGLE-SEASON RECEPTIONS BY NFL TES

In 2015, Titans tight end **Delanie Walker** set a new standard for franchise tight ends, accumulating 94 receptions.

Additionally, Walker became the ninth tight end in NFL history to reach 90 catches in a season. Previously, eight tight ends in history produced 16 total 90-catch seasons. Tony Gonzalez (five), Jason Witten (four) and Todd Christensen (two) all have multiple 90-reception campaigns. Dallas Clark, Jimmy Graham, Ben Coates, Martellus Bennett and Rob Gronkowski are the others to reach the mark.

Walker's 94 catches in a season put him in a tie for the 10th-most in NFL history, equaling Witten's 2009 and 2010 numbers.

Most single-season receptions by a tight end in NFL history:

Play	er	Year/Team	Rec	Yds	Avg	Lg	TD
1.	Jason Witten	2012 Dal	110	1,039	9.4	36	3
2.	Tony Gonzalez	2004 KC	102	1,258	12.3	32	7
3.	Dallas Clark	2009 Ind	100	1,106	11.1	80t	10
4.	Tony Gonzalez	2007 KC	99	1,172	11.8	31	5
	Jimmy Graham	2011 NO	99	1,310	13.2	59	11
6.	Ben Coates	1994 NE	96	1,174	12.2	62t	7
	Tony Gonzalez	2008 KC	96	1,058	11.0	35	10
	Jason Witten	2007 Dal	96	1,145	11.9	53	7
9.	Todd Christensen	1986 LA Raiders	95	1,153	12.1	35	8
10.	Delanie Walker	2015 Ten	94	1,088	11.6	61t	6
	Jason Witten	2009 Dal	94	1,030	11.0	69	2
	Jason Witten	2010 Dal	94	1,002	10.7	33	9
13.	Tony Gonzalez	2000 KC	93	1,203	12.9	39	9
	Tony Gonzalez	2012 Atl	93	930	10.0	25	8
15.	Todd Christensen	1983 LA Raiders	92	1,247	13.6	45	12
16.	Martellus Bennett	2014 Chi	90	916	10.2	37	6
	Rob Gronkowski	2011 NE	90	1,327	14.7	52t	17

# **RECEPTIONS BY NFL TIGHT ENDS IN 2015**

In 2015, **Delanie Walker** ranks first in receptions among all NFL tight ends.

Most receptions among NFL tight ends in 2015:

Tennessee Titans at Miami Dolphins

Tigl	nt End	Team	Receptions
1.	Delanie Walker	Ten	94
2.	Jordan Reed	Was	87
3.	Gary Barnidge	Cle	79
4.	Greg Olsen	Car	77
	Jason Witten	Dal	77
6.	Zach Ertz	Phi	75
7.	Benjamin Watson	NO	74
8.	Rob Gronkowski	NE	72
	Travis Kelce	KC	72
10.	Heath Miller	Pit	60

# TD RECEPTIONS BY FRANCHISE TIGHT ENDS

In 2015, **Delanie Walker** matched his career high for receiving touchdowns in a season, equaling the six touchdown receptions he had in 2013.

Walker's six touchdown receptions in 2013 were the most by a Titans tight end since **Frank Wycheck's** career-high six touchdown catches in 1996 and put him in a tie for fourth in franchise history for tight ends in a single season.

Most single-season touchdown receptions by a tight end in franchise history (1960–present):

			Touchdown	
Tig	ht End	Year	Receptions	
1.	Dave Casper	1981	8	
	Willie Frazier	1965	8	
3.	Willard Dewveall	1963	7	
4.	Delanie Walker	2015	6	
	Delanie Walker	2013	6	
	Frank Wycheck	1996	6	
	Dave Casper	1982	6	
	Bob McLeod	1962	6	
9.	Mike Barber	1980	5	
	Rich Caster	1978	5	
	Alvin Reed	1968	5	
	Bob McLeod	1963	5	
	Willard Dewveall	1962	5	

# TWO-YEAR YARDAGE TOTALS BY TEAM TES

**Delanie Walker's** receiving yardage total from 2014–2015 was the highest two-year total in franchise history by a tight end. Walker topped **Frank Wycheck's** stretch from 1997–1998, when he accumulated 1,516 receiving yards.

Walker's total of 1,461 yards from 2013–2014 ranks as the third-best two-year total in team annals at his position.

Most receiving yards in a two-year span by Titans/Oilers tight ends:

			Two-Year Rec
Tigh	nt End	Seasons	Yards Total
1.	Delanie Walker	2014-15	1,978
2.	Frank Wycheck	1997-98	1,516
3.	Delanie Walker	2013-14	1,461
4.	Alvin Reed	1968-69	1,411
5.	Frank Wycheck	1998-99	1,409
6.	Willard Dewveall	1962-63	1,328
7.	Frank Wycheck	2000-01	1,308
8.	Willard Dewveall	1963-64	1,304
9.	Jared Cook	2011-12	1,282
10.	Frank Wycheck	1999-00	1,277

# BIG-PLAY TIGHT ENDS, 2013-2015

No tight end in the NFL has as many receptions of 50-plus yards as **Delanie Walker** over the last three seasons. His four 50-yard catches are more than **Rob Gronkowski**, **Vernon Davis** and **Jordan Cameron**, who each have three in that timespan.

In 2015, Walker posted a 57-yard touchdown reception at New England (Dec. 20) and a 61-yard touchdown at New Orleans (Nov. 8). His other 50-yard receptions in the last three seasons include a 61-yard touchdown against Dallas on Sept. 14, 2014 and a 68-yard reception at Philadelphia on Nov. 23, 2014.

Tight ends with the most 50-yard receptions from 2013–2015:

		Receptions of
nt End	Team(s)	50 Yards or More
Delanie Walker	Tennessee	4
Rob Gronkowski	New England	3
Vernon Davis	San Francisco/Denve	er 3
Jordan Cameron	Cleveland/Miami	3
Jimmy Graham	New Orleans/Seattle	2
Coby Fleener	Indianapolis Colts	2
	Rob Gronkowski Vernon Davis Jordan Cameron Jimmy Graham	Delanie Walker Rob Gronkowski Vernon Davis Jordan Cameron Jimmy Graham  Tennessee New England San Francisco/Denve

# SINGLE-GAME RECEIVING YARDS BY TES

At Philadelphia on Nov. 23, 2014, **Delanie Walker** caught five passes for 155 yards. His yardage total set a new single-game career high, and the total also qualified as the second-highest in franchise history by a tight end. The only tight end with more receiving yards in a game for the franchise was **Jared Cook**, who had 169 yards against Jacksonville on Dec. 24, 2011.

Earlier in the 2014 season, Walker posted 142 receiving yards against the Dallas Cowboys (Sept. 14), a total that ranks fourth in team annals.

Most receiving yards in a game by a tight end, franchise history:

Play	/er	Date	Орр	Rec	Yds	Avg	TD
1.	Jared Cook	12/24/11	Jax	8	169	21.1	1
2.	Delanie Walker	11/23/14	Phi	5	155	31.0	0
3.	Dave Casper	11/30/80	Cle	7	150	21.4	1
4.	Delanie Walker	09/14/14	Dal	10	142	14.2	1
5.	Dave Casper	12/20/81	Pit	6	139	23.2	3
6.	Willard Dewveall	11/25/62	SD	3	139	46.3	2
7.	Willard Dewveall	12/22/63	Oak	7	137	19.6	2
8.	Alvin Reed	10/27/68	Buf	4	132	33.0	2
9.	Alvin Reed	09/29/68	Oak	8	122	15.3	0
10.	Dave Casper	12/21/80	Min	7	120	17.1	1

# **RECEIVING YARDS BY TIGHT ENDS IN 2014**

Titans tight end **Delanie Walker** ranked fourth among all NFL tight ends in 2014 in receiving yards. His receiving average (14.1) was the second-highest among all qualifying tight ends, trailing only **Coby Fleener** (15.2).

Most receiving yards among NFL tight ends in 2014:

Play	/er	Team	Rec	Yards	Avg	Lg	TD
1.	Rob Gronkowski	NE	82	1,124	13.7	46t	12
2.	Greg Olsen	Car	84	1,008	12.0	38	6
3.	Martellus Bennett	Chi	90	916	10.2	37	6
4.	Delanie Walker	Ten	63	890	14.1	68	4
5.	Jimmy Graham	NO	85	889	10.5	29	10
6.	Travis Kelce	KC	67	862	12.9	34	5
7.	Antonio Gates	SD	69	821	11.9	34	12
8.	Coby Fleener	Ind	51	774	15.2	73t	8
9.	Heath Miller	Pit	66	761	11.5	49	3
10.	Jason Witten	Dal	64	703	11.0	34	5

# **RECEPTIONS BY TIGHT ENDS IN 2013**

Titans tight end **Delanie Walker** ranked fifth in the AFC and 10th in the NFL among tight ends with 60 receptions in 2013.

Most receptions by NFL tight ends in 2013:

Tight End		Team	Receptions	
1.	Jimmy Graham	New Orleans	86	
2.	Tony Gonzalez	Atlanta	83	
3.	Jordan Cameron	Cleveland	80	
4.	Antonio Gates	San Diego	77	
5.	Greg Olsen	Carolina	73	
	Jason Witten	Dallas	73	
7.	Charles Clay	Miami	69	
8.	Martellus Bennett	Chicago	65	
	Julius Thomas	Denver	65	
10.	Delanie Walker	Tennessee	60	

### WALKER'S CAREER 100-YARD RECEIVING GAMES

### Delanie Walker's career 100-yard games:

Date	Орр	No.	Yds.	Avg.	Lg	TD
11/23/14	at Philadelphia	5	155	31.0	68	0
9/14/14	Dallas	10	142	14.2	61t	1
11/19/15	at Jacksonville	8	109	13.6	29	0



# **MORE TITANS TIGHT ENDS**

### 89 - TE PHILLIP SUPERNAW

2016 Regular Season Week 5

- > Phillip Supernaw (6-5, 248), was signed by the Titans as a free agent on June 2, 2015.
- ➤ In 2015, his first season with the Titans, he played in 16 games for the first time in his career. In addition to three receptions for 32 yards, he also became one of the team's core special teams performers. He ranked second on the squad with 14 special teams tackles.
- ➤ Supernaw was originally signed as a rookie free agent by the Houston Texans following the 2012 NFL Draft. He spent parts of his first two seasons with the Texans before splitting time with the Baltimore Ravens and Kansas City Chiefs during the 2014 campaign. He totaled three receptions for 30 yards in 2014.
- > Born in Nashville and raised in Katy, Texas, his father is country music singer Doug Supernaw.
- > Supernaw was a four-year starter at Ouachita Baptist and saw action in 40 career games with 36 starts. He tallied 64 career receptions for 710 yards and 10 touchdowns for the Tigers.

### 2016 Highlights:

- > At Detroit (9/18), caught a seven-yard pass during the game-winning drive in the fourth quarter.
- > Against Oakland (9/25), recorded his third career start.



# TITANS WIDE RECEIVERS

No.	Name	Ht	Wt	Exp	College
83	Douglas, Harry	6-0	183	9	Louisville
81	Johnson, Andre	6-3	229	14	Miami (Fla.)
87	Mariani, Marc	6-1	190	7	Montana
18	Matthews, Rishard	v6-0	217	5	Nevada
19	Sharpe, Tajae	6-2	194	R	Massachusetts
13	Wright, Kendall	5-10	191	5	Baylor
		5 10		•	20,.0.

# #83 • WR HARRY DOUGLAS

### **CLICK FOR COMPLETE BIO (PDF)**

Harry Douglas (6-0, 183) is in his ninth NFL season and his second campaign with the Titans in 2016. The veteran wide receiver was signed as an unrestricted free agent on March 12, 2015.

Douglas appeared in 14 games with 12 starts in his first season in Tennessee. He tied for second on the team with 36 receptions and ranked third on the squad with 411 receiving yards. He posted two touchdown receptions for the third consecutive year.



Douglas spent the first seven seasons (2008–2014) of his career as a member of the Atlanta Falcons after being selected in the third round of the 2008 NFL Draft. During his time in Atlanta, he amassed 258 receptions for 3,130 yards with eight touchdowns as a key member of a passing attack that also featured wide receivers **Julio Jones** and **Roddy White**.

In 2014, Douglas appeared in 12 games (six starts) and notched 51 catches for 556 yards and a pair of touchdowns.

Douglas enjoyed his greatest statistical success in 2013 while starting in place of an injured Jones. In 16 games, he posted career highs with 85 receptions for 1,067 yards and two touchdowns.

A native of Jonesboro, Ga., Douglas graduated from the University of Louisville. At the time of his departure, he ranked second in team annals with 2,924 receiving yards, while his 173 receptions ranked fifth on the school's all-time record list.

### 2016 Highlights:

- > Against Minnesota (9/11), recorded two catches for 21 yards.
- Against Oakland (9/25), recorded two catches for 20 yards.



### **Douglas' Career Regular Season Statistics:**

z angina ani ani ragunar adadan ani ani ani								
Year	Team	GP	vGS	Rec	Yds	Avg	Lg	TD
2008	Atl	16	0	23	320	13.9	69	1
2009	Atl	0	0	Ir	njured Re	eserve		
2010	Atl	16	4	22	294	13.4	46	1
2011	Atl	16	4	39	498	12.8	49	1
2012	Atl	15	1	38	395	10.4	37	1
2013	Atl	16	11	85	1,067	12.6	80t	2
2014	Atl	12	6	51	556	10.9	41	2
2015	Ten	14	12	36	411	11.4	51	2
2016	Ten	3	0	4	41	10.3	25	0
Totals		108	38	298	3,582	12.0	80t	10

Douglas' Regular Season Single-Game Highs:

Receptions - 12 at Arizona (10/27/13)

Receiving Yards - 149 vs. Tampa Bay (10/20/13)

Long Reception - 80t at Tampa Bay (11/17/13)

Receiving Touchdowns - 1 (10 times, last vs. Oakland, 11/29/15)

# #81 • WR ANDRE JOHNSON

### **CLICK FOR COMPLETE BIO (PDF)**

Wide receiver **Andre Johnson** (6-3, 229) is in his 14th NFL season and his first campaign with the Titans. He was signed by the Titans as a free agent on July 30, 2016.

During his 13 years prior to joining Tennessee, Johnson appeared in 185 career regular season games and accumulated 1,053 receptions, 14,100 receiving yards and 68 touchdown catches.



A seven-time Pro Bowl selection, Johnson finished the 2015 campaign ranked eighth in NFL history in receptions and ninth in league annals in receiving yards. Additionally, his 51 career 100-yard receiving games ranked fifth in league history.

In 2015, Johnson appeared in all 16 games with 14 starts for the Indianapolis Colts. He totaled 41 catches for 503 yards and four touchdowns.

In 12 seasons with the Houston Texans (2003-2014), Johnson became the team's all-time leading receiver with 1,012 receptions for 13,597 yards and 64 touchdowns. He led the NFL in receiving yards in 2008 (1,575) and 2009 (1,569).

A native of Miami, Fla., Johnson became the fifth-leading receiver in University of Miami (Fla.) history before the Texans selected him with the third-overall pick in the 2003 NFL Draft.

### 2016 Highlights:

- > Against Minnesota (9/11), posted three receptions for 30 yards. On his first reception as a member of the Titans, he caught a pass from Marcus Mariota for 16 yards. With 83 catches in 14 career Week 1 games, he surpassed Marvin Harrison (81), Reggie Wayne (81) and Andre Reed (82) for second place all-time, trailing only Jerry Rice (92).
- > At Detroit (9/18), recorded his first touchdown as a member of the Titans. On fourth-and-four with less than two minutes remaining in the fourth quarter, he caught the game-winning, nine-yard touchdown pass from Marcus Mariota on fourth-and-four. It marked the third time in Johnson's career to catch the game-winning touchdown pass in the final two minutes of the

Page 45 of 94

# 2016 Regular Season Week 5

### ANDRE JOHNSON'S CAREER 100-YARD RECEIVING GAMES

### Andre Johnson's career 100-yard receiving games:

W/L  W  W  W  W  W  L  W  W  L  W  W  L  W  W	14 9 11 9 10 12 12 12 13 11 11 10 6 10 9 12 11 7 11 12 9 8 8 10 9 7	7ds 273 229 207 196 193 188 170 159 158 154 152 151 149 148 146 143 142 141 141 140 138 135 134	Avg 19.5 25.4 18.8 21.8 17.5 20.9 17.8 14.2 13.3 13.2 11.8 13.7 14.9 24.8 16.2 12.2 13.0 20.3 12.8 11.8 15.6 17.3 16.9 13.4 14.6	48t 62t 65 49 64t 43 61 36 33 34t 27 53 52 72t 42 43t 60 27 77t 18 39 46t 44 59 29 39	1 3 1 0 2 0 1 2 1 1 0 0 0 1 1 0 0 0 2 1 1 0 0 1 1 1 1
L W W W L L W W L L W W W L L L W W L L L W W W L L L W W W W L L L W W W W M M M M	11 9 11 9 10 12 12 12 13 11 11 10 6 10 9 12 11 7 11 12 9 8 8 10 9	229 207 196 193 188 178 170 159 158 154 152 151 149 148 146 143 141 141 140 138 135 134	25.4 18.8 21.8 17.5 20.9 17.8 14.2 13.3 13.2 11.8 13.7 14.9 24.8 14.8 16.2 12.2 13.0 20.3 12.8 11.8 15.6 17.3 16.9 13.4	62t 65 49 64t 43 61 36 33 34t 27 53 52 72t 42 43t 60 27 77t 18 39 46t 44 59 29	1 0 2 0 1 2 1 1 0 0 0 2 1 1 0 0 0 2 1 0 1 1 0 1 1 0 1 1 0 1 1 1 1
W W W L L W W L L W W W L L L W W L L L W W W L L L W W W W L L L W W W W M M M M	11 9 11 9 10 12 12 12 13 11 11 10 6 10 9 12 11 7 11 12 9 8 8 10 9	207 196 193 188 178 170 159 158 154 152 151 149 148 146 143 141 141 140 138 135 134	18.8 21.8 17.5 20.9 17.8 14.2 13.3 13.2 11.8 13.7 14.9 24.8 14.8 16.2 12.2 13.0 20.3 12.8 11.8 15.6 17.3 16.9 13.4	65 49 64t 43 61 36 33 34t 27 53 52 72t 42 43t 60 27 77t 18 39 46t 44 59 29	1 0 2 0 1 2 1 1 0 0 0 2 1 1 0 0 0 2 1 0 1 1 0 1 1 0 1 1 0 1 1 1 1
W W W L L W W W L L W W W L L L W W W L L L W W W W L L L W W W W W W W W W W W W W W W W W W W W	9 11 9 10 12 12 13 11 11 10 6 10 9 12 11 7 11 12 9 8 8 10 9	196 193 188 178 170 159 158 154 152 151 149 148 146 143 142 141 141 140 138 135 134	21.8 17.5 20.9 17.8 14.2 13.3 13.2 11.8 13.8 13.7 14.9 24.8 14.8 16.2 12.2 13.0 20.3 12.8 11.8 15.6 17.3 16.9 13.4	49 64t 43 61 36 33 34t 27 53 52 72t 42 43t 60 27 77t 18 39 46t 44 59 29	0 2 0 1 1 2 1 1 0 0 0 1 1 0 0 0 2 1 1 0 0 1 1
W W L L W W L L W W W L L L W W L L L W W W L L L W W W W L L L W W W W M M M M	11 9 10 12 12 12 13 11 11 10 6 10 9 12 11 7 11 12 9 8 8 10 9	193 188 178 170 159 158 154 152 151 149 148 146 146 143 141 141 140 138 135 134	17.5 20.9 17.8 14.2 13.3 13.2 11.8 13.7 14.9 24.8 16.2 12.2 13.0 20.3 12.8 11.8 15.6 17.3 16.9 13.4	64t 43 61 36 33 34t 27 53 52 72t 42 43t 60 27 77t 18 39 46t 44 59 29	2 0 1 2 1 1 0 0 0 2 1 0 0 0 0 0 1 0 0 0 1 0 0 0 1 0 0 0 0
W W L L W W W L L W W W L L L W W W L L L W W W W M M M M	9 10 12 12 13 11 11 10 6 10 9 12 11 7 11 12 9 8 8 10 9	188 178 170 159 158 154 152 151 149 148 146 146 143 141 141 140 138 135 134	20.9 17.8 14.2 13.3 13.2 11.8 13.8 13.7 14.9 24.8 16.2 12.2 13.0 20.3 12.8 11.8 15.6 17.3 16.9 13.4	43 61 36 33 34t 27 53 52 72t 42 43t 60 27 77t 18 39 46t 44 59 29	0 1 2 1 1 0 0 1 2 0 0 2 1 0 0 0 1 0 0 1 0 0 1 0 0 1 0 0 1 0 0 0 1 0 0 1 0 0 1 0 0 1 0 1 0 0 1 0 0 1 0 0 1 0 0 1 0 0 1 0 1 0 1 0 1 0 1 0 1 0 1 0 1 0 1 0 1 0 1 1 0 1 1 0 1 1 0 1 1 0 1 1 0 1 0 1 1 0 1 0 1 1 0 1 1 0 1 0 1 1 0 1 0 1 1 0 1 0 1 1 0 1 0 1 1 0 1 0 1 1 0 1 1 0 1 1 0 1 0 1 1 0 1 0 1 1 0 1 0 1 1 0 1 0 1 0 1 0 1 0 1 0 1 0 1 0 1 0 1 0 1 0 1 0 1 1 0 1 0 1 0 1 0 1 0 1 1 0 0 1 0 1 0 1 1 0 1 1 0 1 1 0 1 1 0 1 0 1 1 0 1 1 0 1 0 1 0 1 1 0 1 0 1 1 0 1 0 1 1 0 1 0 1 1 0 1 0 1 1 0 1 0 1 1 0 1 1 0 1 0 1 0 1 1 0 1 0 1 1 0 1 0 1 1 0 1 0 1 0 1 1 0 1 0 1 1 0 1 0 1 1 0 1 1 0 1 0 1 1 0 1 1 0 1 1 0 1 1 0 1 1 0 1 0 1 1 0 1 1 0 1 0 1 1 0 1 0 1 0 1 1 0 1 1 0 1 1 0 1 1 0 1 1 0 1 1 0 1 1 0 1 1 1 0 1 1 1 0 1 1 1 1 0 1 1 0 1 1 1 1 0 1 1 1 1 1 1 1 1 1 1 1 1 1 1 1 1 1 1 1 1
W L L W W L L W W W L L L W W W L L L	10 12 12 12 13 11 11 10 6 10 9 12 11 7 11 12 9 8 8 10 9	178 170 159 158 154 152 151 149 148 146 143 142 141 141 140 138 135 134	17.8 14.2 13.3 13.2 11.8 13.8 13.7 14.9 24.8 16.2 12.2 13.0 20.3 12.8 11.8 15.6 17.3 16.9 13.4	61 36 33 34t 27 53 52 72t 42 43t 60 27 77t 18 39 46t 44 59 29	1 2 1 1 0 0 0 1 1 0 0 0 2 1 1 0 0 1 1
	12 12 12 13 11 11 10 6 10 9 12 11 7 11 12 9 8 8 10 9	170 159 158 154 152 151 149 148 146 146 143 142 141 141 140 138 135 134	14.2 13.3 13.2 11.8 13.8 13.7 14.9 24.8 14.8 16.2 12.2 13.0 20.3 12.8 11.8 15.6 17.3 16.9 13.4	36 33 34t 27 53 52 72t 42 43t 60 27 77t 18 39 46t 44 59 29	2 1 1 0 0 1 2 0 2 1 0 0 1 0 0 1 0 0 1 0 0 1 0 0 1 0 0 1 0 0 1 0 1 0 1 0 1 0 1 0 1 0 1 0 1 0 1 0 1 0 1 0 1 0 1 0 1 0 1 1 0 1 1 0 1 1 0 1 1 0 1 1 0 1 1 0 1 1 1 1 1 0 1 1 1 1 1 1 1 1 1 1 1 1 1 1 1 1 1 1 1 1
L W L W W L W W W W W W L L W W L L	12 12 13 11 11 10 6 10 9 12 11 7 11 12 9 8 8 10 9	159 158 154 152 151 149 148 146 146 143 142 141 140 138 135 134	13.3 13.2 11.8 13.8 13.7 14.9 24.8 14.8 16.2 12.2 13.0 20.3 12.8 11.8 15.6 17.3 16.9 13.4	33 34t 27 53 52 72t 42 43t 60 27 77t 18 39 46t 44 59 29	1 1 0 0 1 2 0 2 1 0 0 0 1 0 0 1 0 0 1 0 0 1 0 0 1 0 0 1 0 0 1 0 1 0 0 1 0 1 0 0 1 0 1 0 1 0 1 0 1 0 1 0 1 0 1 0 1 0 1 1 0 1 1 0 1 1 0 1 1 1 1 0 1 1 1 0 1 1 1 1 1 1 1 1 1 1 1 1 1 1 1 1 1 1 1 1
L W W L W W W L L W W L L	13 11 11 10 6 10 9 12 11 7 11 12 9 8 8	158 154 152 151 149 148 146 146 143 142 141 140 138 135 134	13.2 11.8 13.8 13.7 14.9 24.8 14.8 16.2 12.2 13.0 20.3 12.8 11.8 15.6 17.3 16.9 13.4	34t 27 53 52 72t 42 43t 60 27 77t 18 39 46t 44 59 29	0 0 1 2 0 2 1 0 0 1 0 0 2 1 0 0 1 1 0 0 1 0 1
L W L W W W W W W L L W W L L	11 11 10 6 10 9 12 11 7 11 12 9 8 8 10 9	154 152 151 149 148 146 146 143 142 141 141 140 138 135 134	11.8 13.8 13.7 14.9 24.8 14.8 16.2 12.2 13.0 20.3 12.8 11.8 15.6 17.3 16.9 13.4	27 53 52 72t 42 43t 60 27 27 77t 18 39 46t 44 59 29	0 1 2 0 2 1 0 0 0 1 0 0 2 1 0 0
W W L W W W W L L L L	11 10 6 10 9 12 11 7 11 12 9 8 8 10	152 151 149 148 146 146 143 142 141 140 138 135 134	13.8 13.7 14.9 24.8 14.8 16.2 12.2 13.0 20.3 12.8 15.6 17.3 16.9 13.4	53 52 72t 42 43t 60 27 27 77t 18 39 46t 44 59 29	1 2 0 2 1 0 0 0 1 0 0 1 0 1 0 1 0 1 1 0 0 1 1 0 1 1 1 1 1 1 1 1 1 1 1 1 1 1 1 1 1 1 1 1
W L W W W L L W W L L L	10 6 10 9 12 11 7 11 12 9 8 8 10	149 148 146 146 143 142 141 140 138 135 134	13.7 14.9 24.8 14.8 16.2 12.2 13.0 20.3 12.8 11.8 15.6 17.3 16.9 13.4	52 72t 42 43t 60 27 27 77t 18 39 46t 44 59 29	1 2 0 2 1 0 0 0 1 0 0 1 0 1 0 1 0 1 1 0 0 1 1 0 1 1 1 1 1 1 1 1 1 1 1 1 1 1 1 1 1 1 1 1
L W W W W L L W W L	6 10 9 12 11 7 11 12 9 8 8 10	149 148 146 146 143 142 141 140 138 135 134	14.9 24.8 14.8 16.2 12.2 13.0 20.3 12.8 11.8 15.6 17.3 16.9 13.4	72t 42 43t 60 27 27 77t 18 39 46t 44 59 29	0 2 1 0 0 1 0 0 2 1 0
L W W W W L L W W L	6 10 9 12 11 7 11 12 9 8 8 10	149 148 146 146 143 142 141 141 140 138 135 134	24.8 14.8 16.2 12.2 13.0 20.3 12.8 11.8 15.6 17.3 16.9 13.4	42 43t 60 27 27 77t 18 39 46t 44 59 29	0 2 1 0 0 1 0 0 2 1 0
W L W W W W W L L L	10 9 12 11 7 11 12 9 8 8 10	148 146 146 143 142 141 141 140 138 135 134	14.8 16.2 12.2 13.0 20.3 12.8 11.8 15.6 17.3 16.9 13.4	43t 60 27 27 77t 18 39 46t 44 59 29	2 1 0 0 1 0 2 1 0 1
W W W L L W W L	9 12 11 7 11 12 9 8 8 10	146 143 142 141 141 140 138 135 134 131	16.2 12.2 13.0 20.3 12.8 11.8 15.6 17.3 16.9 13.4	60 27 27 77t 18 39 46t 44 59 29	0 0 1 0 0 2 1 0
W W L L W W L	11 7 11 12 9 8 8 10 9	143 142 141 141 140 138 135 134 131	13.0 20.3 12.8 11.8 15.6 17.3 16.9 13.4	27 77t 18 39 46t 44 59 29	0 1 0 0 2 1 0
W U L W W L L L L L L L L L L L L L L L	7 11 12 9 8 8 10	142 141 141 140 138 135 134 131	20.3 12.8 11.8 15.6 17.3 16.9 13.4	77t 18 39 46t 44 59 29	1 0 0 2 1 0
W L L W W L L	11 12 9 8 8 10 9	141 141 140 138 135 134 131	12.8 11.8 15.6 17.3 16.9 13.4	18 39 46t 44 59 29	0 0 2 1 0
L W W W L L	12 9 8 8 10 9	141 140 138 135 134 131	11.8 15.6 17.3 16.9 13.4	39 46t 44 59 29	0 2 1 0 1
L W W L L	9 8 8 10 9	140 138 135 134 131	15.6 17.3 16.9 13.4	46t 44 59 29	2 1 0 1
W W W L	8 8 10 9	138 135 134 131	17.3 16.9 13.4	44 59 29	1 0 1
W W L L	8 10 9	135 134 131	16.9 13.4	59 29	0 1
W L L	10 9	134 131	13.4	29	1
L L	9	131			
L			14.6	39	1
	7				
		128	18.3	48	0
L	7	125	17.9	37	0
W	4	122	30.5	46t	1
L	8	121	15.1	29	0
W	7	120	17.1	33	2
W	6	120	20.0	73t	1
L	7	119	17.0	53t	1
W	8	119	14.9	29	1
W	8	118	14.8	34	0
L	9	116	12.9	28t	1
W	10	116	11.6	22	0
L	10	116	11.6	34	0
W	6	115	19.2	33	1
L	10	112	11.2	24	0
L	9	110		17	0
L	5	108	21.6	42	0
L	6				0
					1
					1
L		103		24	0
	7	102	14.6	43t	2
L	6	101	16.8	44	0
L		404	11.2		1
L W	9			24	2
	L W L L W L L	L 10 W 6 L 10 L 9 L 5 L 6 W 8 L 7 L 10 L 7 L 6	L 10 116 W 6 115 L 10 112 L 9 110 L 5 108 L 6 107 W 8 106 L 7 106 L 10 103 L 7 102 L 6 101	L 10 116 11.6 W 6 115 19.2 L 10 112 11.2 L 9 110 12.2 L 5 108 21.6 L 6 107 17.8 W 8 106 13.3 L 7 106 15.1 L 10 103 10.3 L 7 102 14.6 L 6 101 16.8	L 10 116 11.6 34 W 6 115 19.2 33 L 10 112 11.2 24 L 9 110 12.2 17 L 5 108 21.6 42 L 6 107 17.8 49 W 8 106 13.3 35t L 7 106 15.1 28t L 10 103 10.3 24 L 7 102 14.6 43t L 6 101 16.8 44 W 9 101 11.2 30

fourth quarter or in overtime (Oct. 17, 2010 vs. Kansas City and Nov. 18, 2012 against Jacksonville).

> At Houston (10/2), led the team with three receptions for 33 yards.

### Johnson's Career Regular Season Statistics:

Year	Team	GP	GS	Rec	Yds	Avg	Lg	TD
2003	Hou	16	16	66	976	14.8	46t	4
2004	Hou	16	16	79	1,142	14.5	54t	6
2005	Hou	13	13	63	688	10.9	53t	2
2006	Hou	16	16	103	1,147	11.1	53	5
2007	Hou	9	9	60	851	14.2	77t	8
2008	Hou	16	16	115	1,575	13.7	65	8
2009	Hou	16	16	101	1,569	15.5	72t	9
2010	Hou	13	13	86	1,216	14.1	60	8
2011	Hou	7	7	33	492	14.9	50	2
2012	Hou	16	16	112	1,598	14.3	60t	4
2013	Hou	16	16	109	1,407	12.9	62t	5
2014	Hou	15	15	85	936	11.0	35	3
2015	Ind	16	14	41	503	12.3	35	4
2016	Ten	4	1	7	72	10.3	20	1
Totals		189	184	1,060	14,172	13.4	77t	69

### Johnson's Regular Season Single-Game Highs:

Receptions - 14 vs. Jacksonville (11/18/12)

Receiving Yards - 273 vs. Jacksonville (11/18/12)

Long Reception - 77t vs. Kansas City (9/9/07)

Receiving Touchdowns - 3 vs. Indianapolis (11/3/13)

# **ANDRE JOHNSON'S CAREER HONORS**

### **2013 SEASON**

2013 Pro Bowl

## **2012 SEASON**

2012 Pro Bowl

Associated Press Second-Team NFL All-Pro

### **2010 SEASON**

2010 Pro Bowl

### 2009 SEASON

2009 Pro Bowl

Associated Press First-Team NFL All-Pro

### 2008 SEASON

2008 Pro Bowl

Associated Press First-Team NFL All-Pro

# **2006 SEASON**

2006 Pro Bowl

Associated Press Second-Team NFL All-Pro

### **2004 SEASON**

2004 Pro Bowl

### **TOTALS**

Pro Bowls - 7

Associated Press First-Team NFL All-Pro - 2 Associated Press Second-Team NFL All-Pro - 2



# 🐞 2016 Regular Season Week 5

# **JOHNSON AMONG ALL-TIME LEADERS**

Wide receiver **Andre Johnson** ranks among the all-time NFL leaders in career receptions and career receiving yards.

### Most receptions, NFL history:

Pla	yer	Career Receptions
1.	Jerry Rice	1,549
2.	Tony Gonzalez	1,325
3.	Marvin Harrison	1,102
4.	Cris Carter	1,101
5.	Tim Brown	1,094
6.	Terrell Owens	1,078
7.	Reggie Wayne	1,070
8.	Andre Johnson	1,060
9.	Larry Fitzgerald	1,043
	Jason Witten	1,041

### Most receiving yards, NFL history:

Play	/er	Career Receiving Yards
1.	Jerry Rice	22,895
2.	Terrell Owens	15,934
3.	Randy Moss	15,292
4.	Isaac Bruce	15,208
5.	Tony Gonzalez	15,127
6.	Tim Brown	14,934
7.	Marvin Harrison	14,580
8.	Reggie Wayne	14,345
9.	Steve Smith Sr.	14,213
10.	Andre Johnson	14,172

# **#18 • WR RISHARD MATTHEWS**

### **CLICK FOR COMPLETE BIO (PDF)**

Wide receiver **Rishard Matthews** (6-0, 217) is in his fifth NFL season and his first campaign with the Titans. He was signed by the Titans as an unrestricted free agent on March 11, 2016.

Matthews spent his first four NFL campaigns with the Miami Dolphins after being drafted by the team in the seventh round of the 2012 NFL Draft. With the Dolphins, he totaled 107 receptions for

1,396 yards and eight touchdowns in 49 games (17 starts).

In 2015, Matthews established career highs with 43 catches, 662 receiving yards and four touchdown receptions despite playing in just 11 games. His career-best campaign was cut short due to a rib injury. Through the first 11 weeks of the NFL season, his 15.4-yard receiving average ranked seventh in the league.

A native of Santa Ana, Calif., Matthews was a two-year starter at the University of Nevada, where he totaled 147 receptions for 2,243 yards and 13 touchdowns. He also returned 48 punts for 551 yards and two scores.

### 2016 Highlights:

- > Against Minnesota (9/11), in his regular season Titans debut, posted three receptions for 26 yards.
- > At Detroit (9/18), posted four receptions for 40 yards, including a 20-yard catch.
- Against Oakland (9/25), caught three passes for 32 yards.
- ➤ At Houston (10/2), led the team with 82 receiving yards on two receptions. In the second quarter, he recorded a 60-yard reception on a pass from Marcus Mariota, marking the longest catch of his career (53 vs. Houston on Oct. 25, 2015).

### Matthews' Career Regular Season Statistics:

Year	Team	GP	GS	Rec	Yds	Avg	Lg	TD
2012	Mia	8	1	11	151	13.7	30	0
2013	Mia	16	5	41	448	10.9	29	2
2014	Mia	14	0	12	135	11.3	23	2
2015	Mia	11	11	43	662	15.4	53t	4
2016	Ten	4	2	12	180	15.0	60	0
Career		53	19	119	1,576	13.2	60	8

Matthews' Regular Season Single-Game Highs:

Receptions - 11 at Tampa Bay (11/11/13)

Tennessee Titans at Miami Dolphins

Receiving Yards - 120 at Tampa Bay (11/11/13)

Long Reception - 60 at Houston (10/2/16)

Touchdowns - 2 (Twice, last vs. Buffalo, 9/27/15)

# #19 • WR TAJAE SHARPE

### **CLICK FOR COMPLETE BIO (PDF)**

Wide receiver **Tajae Sharpe** (6-2, 194) is in his rookie season after being selected by the Titans in the fifth round (140th overall) of the 2016 NFL Draft.

In four seasons at the Universitiy of Massachusetts (2012-15), Sharpe appeared in 47 career games with 43 starts and finished as the school's all-time leader with 277 receptions and 3,486 receiving yards. He caught at least one pass in every game



he played. The two-time All-MAC first-team performer ended his collegiate career ranked third in Minuteman history with 16 touchdowns and sixth with 3,497 all-purpose yards.

As a senior in 2015, Sharpe's 111 catches led the nation. He recorded 1,319 receiving yards and five touchdown catches and was a Walter Camp All-American. During a game against Florida International (Oct. 3), he set a school record with 15 receptions.

Sharpe is a native of Piscataway, N.J.

### 2016 Highlights:

- ➤ Against Minnesota (9/11), totaled seven receptions for 76 yards in his regular season debut. In franchise history, only one rookie—Sid Blanks in 1964—had more receptions in a season opener. On Sept. 12, 1964, Blanks totaled 13 receptions for 131 yards in the season opener at San Diego. Sharpe's 76 receiving yards rank fifth among all franchise rookies in Week 1 debuts, trailing only Blanks, Bill Groman (115 in 1960), Kenny Britt (85 in 2009) and Charlie Hennigan (85 in 1960).
- At Detroit (9/18), caught four passes for 33 yards.
- > Against Oakland (9/25), caught three passes for 48 yards.
- > At Houston (10/2), posted two receptions for 15 yards.

### Sharpe's 2016/Career Statistics:

2016 4 4 16 172 10.8 23 0	Year	GP	GS	Rec	Yds	Avg	Lg	TD
	2016	4	4	16	172	10.8	23	0

### Sharpe's College Statistics:

Year	Team	GP	GS	Rec	Yds	Avg	Lg	TD
2012	UMass	11	8	20	206	10.3	35	0
2013	<b>UMass</b>	12	11	61	680	11.1	38	4
2014	<b>UMass</b>	12	12	85	1,281	15.1	77t	7
2015	UMass	12	12	111	1,319	11.9	49	<u>5</u>
Career		47	43	277	3,486	12.6	77t	16

### Sharpe's Regular Season Single-Game Highs:

Receptions - 7 vs. Minnesota (9/11/16)

Receiving Yards - 76 vs. Minnesota (9/11/16)

Long Reception - 23 vs. Oakland (9/25/16)

Touchdowns - None



2016 Regular Season Week 5

# **SHARPE'S WEEK 1 DEBUT**

Titans rookie wide receiver Tajae Sharpe debuted in Week 1 and became the first rookie for the franchise since the 1970 AFL-NFL merger to post seven or more receptions in a Week 1 game. Sharpe, a fifth-round draft pick (140th overall) out of the University of Massachusetts, totaled seven catches for 76 yards against the Vikings.

Among all players selected in the fourth round or later since the 1970 merger, including undrafted players, Sharpe is only the 11th NFL rookie to have five or more receptions in Week 1 of his rookie season. Of the 11 players, the only one with more catches than Sharpe was Bobby Johnson, an undrafted wide receiver with the New York Giants who had eight receptions in the 1984 season opener.

Additionally, Sharpe's 76 receiving yards last week rank 10th since 1970 for fourth-round-or-later rookies in Week 1.

### Most receptions in Week 1 by NFL rookies selected in the fourth round or later, 1970-2016:

				Draft	٧١	reek	1		
Ro	okie	Team	Year	Round	Date/Opp	Rec	Yds	Avg	TD
1.	Bobby Johnson	NYG	1984	None	9/2 vs. Phi	8	137	17.1	2
2.	Tajae Sharpe	Ten	2016	5th	9/11 vs. Min	7	76*	10.9	0
	Rashad Greene	Jax	2015	5th	9/13 vs. Car	7	28	4.0	1
	Rodney Culver (RB)	Ind	1992	4th	9/6 vs. Cle	7	78	11.1	0
4.	Shaun McDonald	StL	2003	4th	9/7 at NYG	6	46	7.7	0
	Stanley Pritchett (RB)	Mia	1996	4th	9/1 vs. NE	6	77	12.8	0
	Johnny Johnson (RB)	Phx	1990	7th	9/9 at Was	6	99	16.5	0
	Ken Johnson (RB)	NYG	1979	11th	9/2 at Phi	6	43	7.2	0
8.	Mike Williams	TB	2010	4th	9/12 vs. Cle	5	30	6.0	1
	Terry LeCount	SF	1978	4th	9/3 at Cle	5	63	12.6	0
	Steve Largent	Sea	1976	4th	9/12 vs. StL	5	86	17.2	0

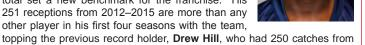
<sup>\*</sup> Sharpe's 76 receiving yards rank 10th

# **#13 • WR KENDALL WRIGHT**

### **CLICK FOR COMPLETE BIO (PDF)**

Wide receiver Kendall Wright (5-10, 191) is in his fifth NFL season. He was selected by the Titans with the 20th overall pick in the first round of the 2012 NFL Draft.

For his first four seasons, Wright's reception total set a new benchmark for the franchise. His 251 receptions from 2012-2015 are more than any other player in his first four seasons with the team,



Injuries limited Wright to 10 games and nine starts in 2015. He was inactive for six out of the last nine contests, dealing with knee and rib injuries. His statistics for the season included 36 receptions for 408 yards and three

Wright's 57 receptions and 715 receiving yards ranked second on the team in 2014, and his six touchdown catches led the squad and set a new career high.

In 2013, Wright had 94 catches and 1,079 receiving yards and scored a pair of touchdowns. He ranked fifth in the AFC and seventh in the NFL in receptions, and he became the first player in franchise history to lead the team in receptions in each of his first two NFL campaigns.

His 2013 reception total also ranked fifth in franchise history for a single season, behind only Charlie Hennigan's 101 receptions in 1964, Haywood Jeffires' 100 receptions in 1991, Derrick Mason's 96 receptions in 2004 and Mason's 95 catches in 2003. Wright's 1,079 receiving yards were the most by a Titans player since 2004, when **Drew Bennett** (1,247) and Mason (1,168) each finished with more than 1,100

In his first NFL season, he saw action in 15 games (five starts) and made a significant impact. His 64 receptions led the Titans and tied Jacksonville receiver Justin Blackmon's total for the high among NFL rookies. Wright's 626 receiving yards ranked second on the team and fifth among all rookies, and his four receiving touchdowns tied for first on the team. He posted at least one reception in every game he played and recorded two or

more receptions 13 times.

Wright became the first Titans/Oilers rookie to lead the team in receptions since Bill Groman during the franchise's inaugural season of 1960. Only Groman, who posted 72 receptions in his first pro season, has recorded more receptions as a rookie in club annals.

Wright concluded his career at Baylor University as the most decorated and accomplished receiver in school history. He owns virtually every significant receiving record for the program, totaling 302 receptions for 4,004 yards and 30 touchdowns. He never missed a game in his four years with the Bears and recorded at least one reception in every contest.

As a senior in 2011, Wright set Baylor single-season records in receptions (108), receiving yards (1,663), receiving touchdowns (14), 100-yard games (nine), all-purpose yards (1,772) and consecutive games with a reception (tied own record with 13). He landed on numerous All-American lists and was a Biletnikoff Award semi-finalist. Additionally, he was the primary target for Robert Griffin III, who won the Heisman Trophy.

Wright is a native of Mount Pleasant, Texas.

### 2016 Highlights:

Against Minnesota (9/11), at Detroit (9/18) and against Oakland (9/25), did not play due to a hamstring injury he suffered during training

> At Houston (10/2), returned from a hamstring injury to play for the first time in 2016. He caught two passes for 14 yards in his return at Houston, and with a three-yard catch in the second quarter, he passed former tight end Bo Scaife (251 career receptions) for 13th place on the team's all-time receptions list.

### Wright's Career Regular Season Statistics:

Year	GP	GS	Rec	Yds	Avg	Lg	<u>TD</u>
2012	15	5	64	626	9.8	38	4
2013	16	12	94	1,079	11.5	45	2
2014	14	11	57	715	12.5	48	6
2015	10	9	36	408	11.3	52t	3
2016	1	1	2	14	7.0	11	0
Totals	56	38	253	2,842	11.2	52t	15

### Wright's Regular Season Single-Game Highs:

Receptions - 12 vs. Arizona (12/15/13)

Receiving Yards - 150 vs. Arizona (12/15/13)

Long Reception - 52t at Tampa Bay (9/13/15)

Touchdowns - 2 vs. Cleveland (10/5/14)



# 2016 Regular Season Week 5

# **RECEPTIONS IN FIRST FOUR SEASONS**

Kendall Wright's total of 251 receptions from 2012–2015 ranks first in franchise history for a player's first four seasons with the team. Wright beat the previous record of 250 receptions in Drew Hill's first four years with the Oilers from 1985-1988.

Most receptions in a player's first four seasons with the Titans/Oilers:

Player		Seasons	Receptions	
1.	Kendall Wright	2012-2015	251	
2.	Drew Hill	1985-1988	250	
3.	Charlie Hennigan	1960-1963	241	
4.	Ernest Givins	1986–1988	229	
5.	Frank Wycheck	1995–1998	226	

Prior to 2015, Wright posted the highest reception total in franchise history for a player's first three seasons with the team. The next closest total was Webster Slaughter's 184 catches from 1992 through 1994.

Most receptions in a player's first three seasons with the Titans/Oilers:

Pla	yer	Seasons	Receptions
1.	Kendall Wright	2012-2014	215
2.	Webster Slaughter	1992-1994	184
3.	Charlie Hennigan	1960-1962	180
4.	Drew Hill	1985-1987	178
5.	Ernest Givins	1986–1988	174

# **FASTEST TO 200 RECEPTIONS**

Kendall Wright reached the 200-reception mark for his career against the Pittsburgh Steelers on Nov. 17, 2014, his 41st career game.

In doing so, he broke Charlie Hennigan's franchise mark for the fewest games needed to 200 receptions. Hennigan accomplished the feat in his 42nd game in 1962.

Fewest games needed to reach 200 receptions, franchise history:

Rec	eiver	Seasons	Games	
1.	Kendall Wright	2012-2014	41	
2.	Charlie Hennigan	1960–1962	42	

# 2013 NFL RECEIVING LEADERS

Kendall Wright ranked fifth in the AFC and seventh in the NFL with 94 receptions in 2013.

### NFL receptions leaders in 2013:

/er	Team	Rec	Yds	Avg	Lg	TD
Pierre Garcon	Was	113	1,346	11.9	53t	5
Antonio Brown	Pit	110	1,499	13.6	56	8
Andre Johnson	Hou	109	1,407	12.9	62t	5
Julian Edelman	NE	105	1,056	10.1	44	6
Brandon Marshall	Chi	100	1,295	13.0	44	12
A.J. Green	Cin	98	1,426	14.6	82t	11
Kendall Wright	Ten	94	1,079	11.5	45	2
Dez Bryant	Dal	93	1,233	13.3	79	13
Demaryius Thomas	Den	92	1,430	15.5	78t	14
Alshon Jeffery	Chi	89	1,421	16.0	80t	7
	Pierre Garcon Antonio Brown Andre Johnson Julian Edelman Brandon Marshall A.J. Green Kendall Wright Dez Bryant Demaryius Thomas	Pierre Garcon Was Antonio Brown Pit Andre Johnson Hou Julian Edelman NE Brandon Marshall Chi A.J. Green Cin Kendall Wright Ten Dez Bryant Dal Demaryius Thomas Den	Pierre Garcon         Was         113           Antonio Brown         Pit         110           Andre Johnson         Hou         109           Julian Edelman         NE         105           Brandon Marshall         Chi         100           A.J. Green         Cin         98           Kendall Wright         Ten         94           Dez Bryant         Dal         93           Demaryius Thomas         Den         92	Pierre Garcon         Was         113         1,346           Antonio Brown         Pit         110         1,499           Andre Johnson         Hou         109         1,407           Julian Edelman         NE         105         1,056           Brandon Marshall         Chi         100         1,295           A.J. Green         Cin         98         1,426           Kendall Wright         Ten         94         1,079           Dez Bryant         Dal         93         1,233           Demaryius Thomas         Den         92         1,430	Pierre Garcon         Was         113         1,346         11.9           Antonio Brown         Pit         110         1,499         13.6           Andre Johnson         Hou         109         1,407         12.9           Julian Edelman         NE         105         1,056         10.1           Brandon Marshall         Chi         100         1,295         13.0           A.J. Green         Cin         98         1,426         14.6           Kendall Wright         Ten         94         1,079         11.5           Dez Bryant         Dal         93         1,233         13.3           Demaryius Thomas         Den         92         1,430         15.5	Pierre Garcon         Was         113         1,346         11.9         53t           Antonio Brown         Pit         110         1,499         13.6         56           Andre Johnson         Hou         109         1,407         12.9         62t           Julian Edelman         NE         105         1,056         10.1         44           Brandon Marshall         Chi         100         1,295         13.0         44           A.J. Green         Cin         98         1,426         14.6         82t           Kendall Wright         Ten         94         1,079         11.5         45           Dez Bryant         Dal         93         1,233         13.3         79           Demaryius Thomas         Den         92         1,430         15.5         78t

# **RECEPTIONS IN FIRST TWO SEASONS**

Kendall Wright totaled 158 receptions from 2012 through 2013, his first two seasons in the NFL. In Titans/Oilers history, no player has ever produced more receptions than Wright in the first two seasons of his career.

Most receptions in a players first two seasons with the Titans/Oilers:

Pla	yer	Receptions
1.	Kendall Wright	158
2.	Charlie Hennigan	126
3.	Bill Groman	122
4.	Ernest Givins	114

Tennessee Titans at Miami Dolphins

Furthermore, only four players in NFL history-and only three wide receivers—have produced more catches than Wright in their initial two NFL seasons. Marques Colston holds the record with 168 receptions from 2006-07, followed by A.J. Green (162 from 2011-12), running back Reggie Bush (161 from 2006-07) and Larry Fitzgerald (161 from 2004-05).

Most receptions through first two NFL seasons, NFL history (through

				Rec as	Rec 2nd	
Pla	yer	Team	Seasons	Rookie	Year	Total
1.	Marques Colston	NO	2006-07	70	98	168
2.	A.J. Green	Cin	2011-12	65	97	162
3.	Reggie Bush (RB)	NO	2006-07	88	73	161
4.	Larry Fitzgerald	Ari	2004-05	58	103	161
5.	Kendall Wright	Ten	2012-13	64	94	158

# **TEAM'S YOUNGEST 1,000-YARD RECEIVERS**

On Dec. 15, 2013, Kendall Wright went over the 1,000-yard receiving mark for the season. Wright's first career 1,000-yard campaign is the 24th in the 54-year history of the franchise.

Wright is the second-youngest player in team annals to hit the 1,000yard receiving mark in a season. His age was 24 years, one month and three days on Dec. 15. The only player to accomplish the feat at a younger age was Ernest Givins, who did so at the age of 22 years, three months and 11 days.

Youngest players in franchise history with a 1,000-yard receiving sea-

				Age wnen
Play	er	Season	Yards	Reaching 1,000 Yards
1.	Ernest Givins	1986	1,062	22 years, 3 months, 11 days
2.	Kendall Wright	2013	1,029	24 years, 1 month, 3 days
3.	Bill Groman	1960	1,473	24 years, 4 months, 8 days
4.	Bill Groman	1961	1,175	25 years, 4 months, 23 days
5.	Haywood Jeffire	s 1990	1,048	26 years, 0 months, 18 days

# FRANCHISE SINGLE-SEASON RECEPTIONS

Kendall Wright's 94 receptions in 2013 ranked fifth in franchise history for a single season.

Most receptions in a single season, franchise history (1960-present):

Pla	yer	Year	Rec	Yds	Avg	Lg	TD
1.	Charlie Hennigan	1964	101	1,546	15.3	53	8
2.	Haywood Jeffires	1991	100	1,181	11.8	44	7
3.	Derrick Mason	2004	96	1,168	12.2	37t	7
4.	Derrick Mason	2003	95	1,303	13.7	50t	8
5.	Kendall Wright	2013	94	1,079	11.5	45	2
	Delanie Walker	2015	94	1,088	11.6	61t	6
7.	Drew Hill	1991	90	1,109	12.3	61t	4
	Haywood Jeffires	1992	90	913	10.1	47	9
9.	Tim Smith	1983	83	1,176	14.2	47t	6
10.	Curtis Duncan	1992	82	954	11.6	72	1
	Charlie Hennigan	1961	82	1,746	21.3	80	12

# YARDS AFTER CATCH

According to STATS, Kendall Wright ranked eighth in the NFL in 2013 with a total of 596 yards after the catch. It also was the second-highest total by a Titans or Oilers player since 1992.

Most yards after catch by Titans/Oilers players since 1992:

					Yards After
<u>Pla</u>	yer	Year	Rec	Yards	Catch
1.	Lorenzo White	1992	57	641	749
2.	Kendall Wright	2013	94	1,079	596
3.	Chris Johnson	2009	50	503	570
4.	Eddie George	1999	47	458	485
5.	Frank Wycheck	1998	70	768	455

# THIRD-DOWN RECEIVING IN 2013

Kendall Wright tied for fifth place in the NFL in 2013 with 30 catches on third down.

Most receptions on third down in 2013:

			Third-Down
Play	yer	Team	Receptions
1.	Anquan Boldin	SF	33
2.	Antonio Brown	Pit	32
	Pierre Garcon	Was	32
4.	Andre Johnson	Hou	31
5.	Kendall Wright	Ten	30
	Julian Edelman	NE	30
7.	Jordy Nelson	GB	29
8.	Vincent Jackson	TB	28
9.	Keenan Allen	SD	27
10.	Josh Gordon	Cle	26

# 2012 ROOKIE RECEIVING LEADERS

Kendall Wright, the 20th overall selection in the 2012 NFL Draft, tied for first among NFL rookies with 64 receptions and ranked fifth among rookies with 626 receiving yards.

Most receptions in 2012 among all rookies:

Pla	yer, Team	Rec	Yds	Avg	Lg	TD
1.	Justin Blackmon, Jax.	64	865	13.5	81t	5
	Kendall Wright, Ten.	64	626	9.8	38	4
3.	Trent Richardson, Cle. (RB)	51	367	7.2	27	1
4.	T.Y. Hilton, Ind	50	861	17.2	70t	7
	Josh Gordon, Cle.	50	805	16.1	71t	5
6.	Doug Martin, T.B. (RB)	49	472	9.6	64t	1
7.	Malcom Floyd, Ari.	45	562	12.5	53	2
	Dwayne Allen, Ind. (TE)	45	521	11.6	40	3

### Most receiving yards in 2012 among all rookies:

Pla	yer, Team	Yards	Rec	Avg	Lg	TD
1.	Justin Blackmon, Jax.	865	64	13.5	81t	5
2.	T.Y. Hilton, Ind	861	50	17.2	70t	7
3.	Josh Gordon, Cle.	805	50	16.1	71t	5
4.	Chris Givens, StL.	698	42	16.6	65	3
5.	Kendall Wright, Ten.	626	64	9.8	38	4
6.	Rod Streater, Oak.	584	39	15.0	64t	3
7.	Malcom Floyd, Ari.	562	45	12.5	53	2
8.	Dwayne Allen, Ind. (TE)	521	45	11.6	40	3



### WRIGHT'S CAREER 100-YARD RECEIVING GAMES

### Kendall Wright's career 100-yard games:

Date	Орр	No.	Yds.	Avg.	Lg	TD
12/15/13	Arizona	12	150	12.5	26	0
11/30/14	at Houston	7	132	18.9	36t	1
11/24/13	at Oakland	6	103	17.2	31	1
09/13/15	at Tampa Bay	4	101	25.3	52t	1

# FRANCHISE ROOKIE RECEIVING LEADERS

Kendall Wright finished his rookie season with 64 receptions. In franchise history, only Bill Groman (72 in 1960) has had more receptions as a

Most receptions by a rookie in franchise history:

Play	er (Pos)	Year	Receptions
1.	Bill Groman (WR)	1960	72
2.	Kendall Wright (WR)	2012	64
3.	Ernest Givins (WR)	1986	61
4.	Sid Blanks (RB)	1964	56
5.	Charlie Hennigan (WR)	1960	44
6.	Chris Johnson (RB)	2008	43
7.	Kenny Britt (WR)	2009	42
	Jerry LeVias (WR)	1969	42

# MORE TITANS WIDE RECEIVERS

## 87 - WR/KR/PR MARC MARIANI

- ➤ Wide receiver Marc Mariani (6-1, 190) rejoined the Titans as a free agent on Sept. 5, 2016, returning to the team that drafted him in 2010. He spent the previous two campaigns with the Chicago Bears.
- > As a rookie in 2010, Mariani earned a Pro Bowl selection and All-Rookie honors as kick returner with an average of 12.2 yards per punt return and 25.5 yards per kickoff return.
- > Through the 2015 campaign, Mariani totaled three career return touchdowns (two punt returns and one kickoff return), while averaging 9.5 yards on punt returns and 25.0 yards on kickoffs.
- As a receiver, Mariani produced 27 receptions for 324 yards during his first six years in the NFL, with 22 of the grabs coming last year as a member of the Chicago Bears.
- > During his first four seasons with the Titans, two of the years were spent on injured reserve with two different injuries. The Titans originally selected hiim in the seventh round of the 2010 NFL Draft from Montana.
- Read more on Mariani later in this release among the team's specialists.



2016 Regular Season Week 5

# OFFENSIVE LINEMEN

R

Arkansas

Alabama

314

323

TACKLES
---------

No.	Name	Ht	Wt	Ехр	College
76	Bell, Byron (IR)	6-5	340	6	New Mexico
78	Conklin, Jack	6-6	308	R	Michigan State
71	Kelly, Dennis	6-8	321	5	Purdue
77	Lewan, Taylor	6-7	309	3	Michigan
GU/	ARDS				
No.	Name	Ht	Wt	Exp	College
66	Matias, Josue (IR)	6-5	309	1	Florida State
64	Kline, Josh	6-3	300	4	Kent State
67	Spain, Quinton	6-4	330	2	West Virginia

### **CENTERS**

No.	Name	Ht	Wt	Exp	College
60	Jones, Ben	6-3	308	5	Georgia
62	Schwenke, Brian	6-3	318	4	California

6-4

# #76 • T/G BYRON BELL

### **CLICK FOR COMPLETE BIO (PDF)**

Tretola, Sebastian

Warmack, Chance (IR) 6-2

Tackle **Byron Bell** (6-5, 340) is in his sixth NFL season and his second campaign with the Titans. He was signed as an unrestricted free agent on April 22, 2015.

Bell will miss the 2016 season due to injury. He suffered an ankle injury during OTAs on May 24 and was subsequently placed on injured reserve.

In his first season in Tennessee, Bell started all

16 games for the first time in his career. He was one of four Titans players to accomplish the feat in 2015. The team took advantage of his versatility, starting him eight times at right tackle, seven times at left guard and once at left tackle.

Bell joined the Titans after spending his first four NFL seasons with the Carolina Panthers, who originally signed him as an undrafted free agent in 2011.

During his Carolina career, he missed only two games—one in 2012 and one in 2014—and totaled 56 starts. He spent most of his time as the starter at right tackle from 2011 through 2013 and then moved to the left side in 2014.

He started at left tackle for 15 games during the 2014 regular season and both contests during the playoffs.

The Greneville, Texas, native attended the University of New Mexico, where he played in 37 career games and notched 36 starts. He started 24 games at left tackle over his final two seasons after making 12 starts at right tackle as a sophomore. As a senior in 2010, he earned honorable mention All-Mountain West Conference honors.

### Bell's Career Games Played/Games Started:

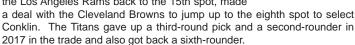
Year	Team	GP	GS	Starts by Pos
2011	Car	16	12	RT-12
2012	Car	15	15	RT-14, RG-1
2013	Car	16	14	RT-14
2014	Car	15	15	LT-15
2015	Ten	16	16	RT-8, LG-7, LT-1
2016	Ten	Injured	Reserve	
NFL Totals		78	72	RT-48, LT-16, LG-7, RG-1

# **#78 • T JACK CONKLIN**

### CLICK FOR COMPLETE BIO (PDF)

**Jack Conklin** is in his rookie NFL season. The 6-foot-6, 308-pound tackle was selected by the Titans with the eighth pick in the first round of the NFL Draft.

Conklin became the first draft pick by new general manager **Jon Robinson**. The Titans, who initially had the first pick in the draft but traded with the Los Angeles Rams back to the 15th spot, made



The Michigan State product was a walk-on for the Spartans but went on to become the first Michigan State offensive lineman to be selected in the first round since 1989 (**Tony Mandarich**) and also the highest drafted Spartan since wide receiver **Charles Rogers** (No. 2) in 2003.

A native of Plainwell, Mich., Conklin was a three-year starter at left tackle for the Spartans. He started 38 of his 39 career games (35 at left tackle, three at right tackle) and recorded more than 235 career knockdowns. Three of his career starts at left tackle came in bowl games (2014 Rose, 2015 Cotton, 2016 College Football Playoff Semifinal at Cotton Bowl).

In his final season on campus, Conklin was named second-team All-American by The Associated Press and was on numerous All-Big Ten teams.

### Conklin's 2016 and Career Games Played/Games Started:

Year	GP	GS	Starts	by Pos
2016	4	4	RT-4	

### Conklin's College Games Played/Games Started:

Year	Team	GP	GS	Starts by Pos
2013	Michigan State	14	13	LT-10, RT-3
2014	Michigan State	13	13	LT-13
2015	Michigan State	12	12	LT-12
NFL Tot	als	39	38	LT-35. RT-3

# #60 • C BEN JONES

### CLICK FOR COMPLETE BIO (PDF)

Center **Ben Jones** (6-3, 308) is in his fifth NFL season and his first campaign with the Titans. He was signed as an unrestricted free agent on March 10, 2016.

Jones was originally selected by the Houston Texans in the fourth round (99th overall) of the 2012 NFL Draft. Over the following four seasons, he started contests at center and both guard spots. He was a starter on two playoff teams in Houston (2012 and 2015).

In 2015, Jones started every game at center, extending his streak of consecutive regular season games played to 64, which was the second-lon-

gest active streak among NFL centers at the conclusion of the season.

A native of Centreville, Ala., Jones attended the University of Georgia, where his 49 total starts ranked third in school annals. He was a two-time All-SEC selection by the league's coaches and was named to Georgia's Team of the Decade. As a senior (2011), the team captain earned All-SEC first-team honors.

### Jones' Career Games Played/Games Started:

Year	Team	GP	GŚ	Starts by Pos
2012	Hou	16	10	RG-10
2013	Hou	16	1	RG-1
2014	Hou	16	16	LG-16
2015	Hou	16	16	C-16
2016	Ten	4	4	C-4
NFL Totals		68	47	C-20, LG-16, RG-11



# 🐞 2016 Regular Season Week 5

# #64 • G JOSH KLINE

### **CLICK FOR COMPLETE BIO (PDF)**

Guard **Josh Kline** (6-3, 300) is in his fourth NFL season and his first campaign with the Titans. He was acquired off waivers from the New England Patriots on on Sept. 8, 2016.

Kline moved into Tennessee's starting lineup in Week 3 after **Chance Warmack** was placed on injured reserve with a finger injury.

Kline spent the first three seasons of his NFL

career in New England and won a Super Bowl as a member of their 2014 club. With the Patriots, he recorded 18 regular season starts and three postseason starts. He started games at both right (10) and left guard (11).

In 2015, he set career highs by playing in 14 games and recording 13 starts (seven at right guard and two at left guard). He also started twice at left guard in the 2015 playoffs.

Kline entered the NFL as an undrafted college free agent in 2013 following a four-year playing career at Kent State. He played right guard and right tackle during his stay there.

Kline's Career Games Played/Games Started:

Year	Team	GP	GS	Starts by Pos	
2013	NE	7	1	LG-1	
2014	NE	12	4	LG-2, RG-2	
2015	NE	14	13	LG-6, RG-7	
2016 Ten		2	2	RG-2	
NFL Totals		35	20	LG-9, RG-11	

# #77 • T TAYLOR LEWAN

### **CLICK FOR COMPLETE BIO (PDF)**

Tackle **Taylor Lewan** (6-7, 309) is in his third NFL season. He was selected by the Titans with the 11th overall pick of the 2014 NFL Draft.

In 2015, Lewan started the first 15 games of the season at left tackle before missing the finale with a concussion.

As a rookie in 2014, Lewan played in 11 games with six starts before suffering an ankle injury. He

played as a reserve for the first five games and then started in six consective contests before the injury caused him to be inactive the final five weeks. For his efforts, Lewan was named to the Pro Football Writers of America All-Rookie Team.

In four seasons at Michigan, Lewan appeared in 50 games with 48 starts at left tackle. He started the final 41 games of his career and was named the Big Ten Conference Offensive Lineman of the Year in 2012 and 2013. As a senior in 2013, he started all 13 games at left tackle for the third consecutive season and was named second-team *Associated Press* All-American.

At the 2014 NFL Scouting Combine, he ran the 40-yard dash in 4.87 seconds, beating all other offensive linemen in his class and clocking the fourth-fastest time among offensive linemen in the last five years (2010-14). He also ranked among the top offensive linemen at the 2014 combine in the broad jump (first at nine feet, nine inches), vertical jump (tied for third at 30.5 inches) and three-cone drill (fourth at 7.39 seconds).

A native of Cave Creek, Ariz., Lewan became the first offensive tackle selected by the Titans/Oilers in the first round since tackle Brad Hopkins (13th overall) in 1993.

Lewan's Career Games Played/Games Started:

Year	Team	GP	GS	Starts by Pos
2014	Ten	11	6	LT-6
2015	Ten	15	15	LT-15
2016	Ten	4	4	LT-4
NFI Totals		30	25	I T-25



### CLICK FOR COMPLETE BIO (PDF)

Guard **Quinton Spain** (6-4, 330) is in his second NFL season. He was signed by the Titans as an undrafted free agent on May 11, 2015.

After winning a roster spot as a rookie, Spain appeared in seven games, including starts in each of the final six games at left guard.

Spain played in 50 career games with 38 starts at West Virginia and was a two-time All-Big 12 team

honoree. As a senior (2014), he started 12 games at left guard and was named All-Big 12 first team by ESPN.com, All-Big 12 second team by Associated Press and All-Big 12 honorable mention by the coaches.

Spain is a native of Petersburg, Va.

Spain's Career Games Played/Games Started:

Year	Team	GP	GS	Starts by Pos	
2015	Ten	7	6	LG-6	
2016	Ten	4	4	LG-4	
NFL To	tals	11	10	LG-10	

# **#70 • G CHANCE WARMACK**

### **CLICK FOR COMPLETE BIO (PDF)**

Right guard **Chance Warmack** (6-2, 323) is in his fourth NFL season. He was selected with the 10th overall selection in the 2013 NFL Draft from the University of Alabama.

Warmack was placed on injured reserve on Sept. 22 after injuring a finger in the second game of the 2016 season. He started each of the first two games at right guard, bringing his four-year totals to 48 starts.



Warmack, who started every game in his first two seasons at right guard, became the fourth rookie in the "Titans era" (1999–present) to start all 32 games for the team in his first two NFL seasons, joining **Jevon Kearse** (1999–00), **Tank Williams** (2002–03) and **Michael Roos** (2005–06).

With starts in all 16 games at right guard in 2013, he became the first Titans rookie since Roos in 2005 to start every game as a rookie offensive lineman.

Warmack was the first offensive lineman selected by the Titans/Oilers in the first round since tackle **Brad Hopkins** (13th overall) in 1993 and the first guard selected by the club in the first round since **Bruce Matthews** (ninth overall) in 1983.

During Warmack's four-year career at Alabama, the Crimson Tide won three BCS National Championships, taking the title during his freshman (2009), junior (2011) and senior (2012) seasons. He started the final 40 games of his college career at left guard, including all 14 contests as a senior in 2012. That season, he was a unanimous first-team All-American selection.

Warmack is a native of Atlanta, Ga.

Warmack's Career Games Played/Games Started:

Year	Team	GP	GS	Starts by Pos
2013	Ten	16	16	RG-16
2014	Ten	16	16	RG-16
2015	Ten	14	14	RG-14
2016	Ten	2	2	RG-2
Totals		48	48	RG-48

# WARMACK, KEARSE, WILLIAMS & ROOS

Titans guard Chance Warmack started all 32 games during the first two seasons of his career. In doing so, he joined three other former and current Titans in a rare feat.

Since the team became the Titans in 1999, Warmack is the fourth player to start all 32 games from the time they were drafted through their second seasons. The first three were defensive end Jevon Kearse (1999–2000), safety Tank Williams (2002-2003) and offensive tackle Michael Roos (2005-2006).

Players who have started all 32 games in their first two NFL seasons during the "Titans era" (1999-present):

Player	Position	Seasons
Jevon Kearse	Defensive End	1999–2000
Tank Williams	Safety	2002-2003
Michael Roos	Right Tackle/Left Tackle	2005-2006
Chance Warmack	Right Guard	2013-2014

# MORE TITANS OFFENSIVE LINEMEN

### 71 - G/T DENNIS KELLY

- ▶ Dennis Kelly (6-8, 321) was acquired by the Titans in a trade with the Philadelphia Eagles on Aug. 16, 2016. In exchange for Kelly, the Titans dealt wide receiver Dorial Green-Beckham to the Eagles.
- Kelly entered the NFL as a fifth-round selection by the Eagles in the 2012 NFL Draft. In four seasons with the Eagles, he recorded 15 starts and 30 games played. He recorded nine starts with the Eagles at right tackle, four starts at right guard and two starts at left guard.
- At Purdue, he was a team captain and a two-time offensive MVP. He started his final three seasons at left tackle.
- Kelly is a native of Chicago Heights, III.

### **62 - C BRIAN SCHWENKE**

- ➤ Brian Schwenke (6-3, 318) is in his fourth NFL season. He was drafted by the Titans in the fourth round (107th overall) of the 2013 NFL Draft.
- Schwenke's 2015 season came to a premature end following a leg injury against the Miami Dolphins on Oct. 18. He was placed on injured reserve on Oct. 20 after starting the first five games at center.
- Schwenke started the first 11 games of the 2014 campaign until his season was cut short due to injury. After spraining a knee in a game at Philadelphia on Nov. 23, he was placed on injured reserve on Nov. 25.
- ➤ As a rookie in 2013, Schwenke started nine of the team's final 10 games
- In four seasons with the California Golden Bears (2009-12), the Oceanside, Calif., native played in 48 of 50 possible games and started games at three different positions—16 starts at left guard, 12 at center and eight at right guard. As a senior, he played center for the first time and was named first-team All-Pac-12 by the league's coaches.
- Schwenke is a native of Oceanside, Calif.

### 79 - G SEBASTIAN TRETOLA

- > Sebastian Tretola (6-4, 314) was selected by the Titans in the sixth round (193rd overall) of the 2016 NFL Draft.
- During his two-year stay at Arkansas, Tretola started 24 straight contests at left guard to close his career. He allowed just one sack in two seasons and paved the way for three combined 1,000-yard rushers.
- As a senior in 2015, he started all 13 games at left guard and allowed one sack on the season to help Arkansas lead the SEC in fewest sacks allowed. He committed only one penalty in 901 plays.
- Tretola spent his first two collegiate campaigns at the University of Nevada before attending Iowa Western Community College in 2013.
- ➤ He played both guard positions in college and started the final 24 games in his Razorbacks career.
- Tretola is a native of San Bernardino, Calif.



Tennessee Titans at Miami Dolphins

# **DEFENSIVE** LINEMEN

No.	Name	Ht	Wt	Ехр	College
95	Blackson, Angelo	6-4	318	2	Auburn
99	Casey, Jurrell	6-1	305	6	Southern California
94	Johnson, Austin	6-4	314	R	Penn State
90	Jones, DaQuan	6-4	322	3	Penn State
97	Klug, Karl	6-3	278	6	Iowa
96	Woods, Al	6-4	307	7	Louisiana State

# #95 • DE ANGELO BLACKSON

### **CLICK FOR COMPLETE BIO (PDF)**

Defensive end Angelo Blackson (6-4, 318) is in his second NFL season. He was selected by the Titans in the fourth round (100th overall) of the 2015 NFI Draft.

As a rookie in 2015, Blackson played in all 16 games as a reserve on the defensive line. He totaled 19 tackles, 2.5 sacks, two quarterback pressures and a forced fumble.



Blackson was a four-year letterman at Auburn. He played in 52 career games with 18 starts and totaled 65 tackles, 4.5 sacks, 17 tackles for loss, 13 quarterback hurries, three forced fumbles, a fumble recovery and two passes defensed. Blackson also excelled on special teams during his time at Auburn and posted four blocked kicks.

As a senior at Auburn, he played in 13 games with four starts and recorded 17 tackles, three sacks, 5.5 tackles for loss and four quarterback hurries.

Blackson is a native of Wilmington, Del.

### 2016 Highlights:

- > Against Minnesota (9/11), recorded two tackles, including a tackle for loss.
- > At Detroit (9/18), posted two tackles, including a tackle for loss.
- > At Houston (10/2), registered two tackles.

# Blackson's Career Regular Season Statistics:

Year	GP	GS	Tackle	Sack	TFL	QBP	Int	PD	FF	FR
			19							
2016	4	0	6	0.0	2	0	0	0	0	0
Totals	20	0	25	2.5	2	2	0	0	1	0

### Blackson's Regular Season Single-Game Highs:

Tackles - 3 (Twice, last at New Orleans, 11/8/15) Sacks - 1 (Twice, last at New Orleans, 11/8/15)

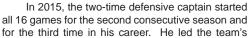


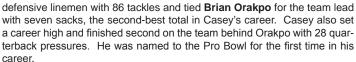
# **#99 • DT JURRELL CASEY**

### **CLICK FOR COMPLETE BIO (PDF)**

2016 Regular Season Week 5

Defensive lineman Jurrell Casey (6-1, 305) completed is in his sixth NFL season. He was selected by the Titans in the third round (77th overall) of the 2011 NFL Draft, and in 2014, he was rewarded for his play with a multi-year contract extension.





Casey was named one of five permanent team captains by his teammates in 2014 for the first time in his career. While remaining a key cog in the defense's switch from a 4-3 to a 3-4 scheme, he started all 16 games and led the team's defensive linemen (fourth on the team) with 86 tackles. His 27 quarterback pressures and 13 tackles for loss tied for the team lead and set new career highs. With five sacks, he ranked second on the squad.

In 2013, Casey was named Associated Press second-team All-Pro after putting together one of the best seasons by a defensive tackle in franchise history. His 10.5 sacks set a career high and made up the second-highest total by a franchise defensive tackle since sacks became an official statistic in 1982, finishing behind only Ray Childress' 13 sacks in 1992. In 2013, only Jason Hatcher of the Dallas Cowboys (11) finished with more sacks than Casey among defensive tackles.

Casey's 2013 season totals also included a career-high 90 tackles, a career- and team-high 10 quarterback pressures, three tackles for loss, three passes defensed, one forced fumble and one fumble recovery. He played in 15 games with 14 starts, missing only the season finale due to a

Casey started 31 out of 32 games in his first two seasons, and in each campaign he led the team's defensive linemen in tackles. As a rookie, he notched 74 tackles and 2.5 sacks, and he followed with 80 tackles and three sacks in 2012.

A native of Long Beach, Calif., Casey played in 38 games (26 starts) on the defensive line (24 at right defensive tackle and two at nose tackle) at the University of Southern California. He recorded 138 tackles, nine sacks, 22 tackles for loss, three quarterback pressures, four fumble recoveries, three forced fumbles, an interception and three passes defensed.

In his final season with the Trojans (2010), he started all 13 games for the second consecutive season and had 67 tackles, a team-best 11 tackles for loss, a team-leading 4.5 sacks, one interception, one fumble recovery and two passes defensed. He was named first-team All-Pac 10.

### 2016 Highlights:

- > Against Minnesota (9/11), led the team and tied his career high with four quarterback pressures. He added six tackles, including two tackles for loss, helping the defense limit Adrian Peterson to 31 yards on 19 carries.
- At Detroit (9/18), posted two tackles and two quarterback pressures.
- > Against Oakland (9/25), totaled three tackles and a quarterback pressure.
- > At Houston (10/2), posted three tackles, two quarterback pressures and one pass defensed.

### Casev's Career Regular Season Statistics:

caccy c can con regular coucers classes.											
Year	GP	GS	Tackle	Sack	TFL	QBP	Int	PD	FF	FR	
2011	16	15	74	2.5	5	9	0	1	1	1	
2012	16	16	80	3.0	6	3	0	0	2	0	
2013	15	14	90	10.5	3	10	0	3	1	1	
2014	16	16	86	5.0	13	27	0	1	0	0	
2015	16	16	86	7.0	11	28	0	5	0	0	
2016	4	4	14	0.0	2	9	0	1	0	0	
Totals	83	81	430	28.0	40	86	0	11	4	2	

### Casey's Regular Season Single-Game Highs:

Tackles - 10 (Twice, last vs. Arizona, 12/15/13)

Sacks - 2 (Five times, last vs. Jacksonville, 10/12/14)

Tackles for Loss - 3 (Twice, last at Tampa Bay, 9/13/15)

Forced Fumble - 1 (Four times, last at St. Louis, 11/3/13)

Fumble Recovery - 1 (Twice, last at Oakland, 11/24/13)

Quarterback Pressures - 4 (Five times, last vs. Minnesota, 9/11/16)

Passes Defensed - 3 vs. Atlanta (10/25/15)

# 2013 SACKS BY DEFENSIVE TACKLES

Titans defensive tackle Jurrell Casey recorded a career-high 10.5 sacks in 2013. The third-year defensive tackle tied for second in the NFL in sacks among defensive tackles behind only Jason Hatcher of the Dallas Cowboys, who had 11 sacks.

### Most sacks among defensive tackles in 2013:

er	Team	Sacks	
Jason Hatcher	Dal	11.0	
Jurrell Casey	Ten	10.5	
Kyle Williams	Buf	10.5	
Gerald McCoy	TB	9.0	
Marcell Dareus	Buf	7.5	
Geno Atkins	Cin	6.0	
Nick Fairley	Det	6.0	
Chris Jones	NE	6.0	
Michael Brockers	StL	5.5	
Clinton McDonald	Sea	5.5	
Ndamukong Suh	Det	5.5	
	Jason Hatcher Jurrell Casey Kyle Williams Gerald McCoy Marcell Dareus Geno Atkins Nick Fairley Chris Jones Michael Brockers Clinton McDonald	Jason Hatcher Dal Jurrell Casey Ten Kyle Williams Buf Gerald McCoy TB Marcell Dareus Buf Geno Atkins Cin Nick Fairley Det Chris Jones NE Michael Brockers StL Clinton McDonald Sea	Jason Hatcher         Dal         11.0           Jurrell Casey         Ten         10.5           Kyle Williams         Buf         10.5           Gerald McCoy         TB         9.0           Marcell Dareus         Buf         7.5           Geno Atkins         Cin         6.0           Nick Fairley         Det         6.0           Chris Jones         NE         6.0           Michael Brockers         StL         5.5           Clinton McDonald         Sea         5.5

# SACKS BY TITANS/OILERS DTs

Since individual sacks became an official NFL statistic in 1982, Jurrell Casey and Ray Childress are the only Titans/Oilers defensive tackles to produce double-digit sacks in a single season.

Most sacks in a season by Oilers/Titans defensive tackles, 1982-pres-

Def	ensive Tackle	Season	Sacks	
1.	Ray Childress	1992	13.0	
2.	Jurrell Casey	2013	10.5	
3.	Ray Childress	1993	9.0	
4.	Albert Haynesworth	2008	8.5	
	Ray Childress	1989	8.5	
	Ray Childress	1988	8.5	
	Ray Childress	1990	8.0	
8.	Jurrell Casey	2015	7.0	
	Karl Klug	2011	7.0	
	Gary Walker	1997	7.0	
	Ray Childress	1991	7.0	

Note: In 1992, Lee Williams recorded 11 total sacks while playing both defensive end and defensive tackle for the Oilers. He is excluded from this list.



# **#94 • DL AUSTIN JOHNSON**

### **CLICK FOR COMPLETE BIO (PDF)**

a 2016 Regular Season Week 5

Defensive lineman Austin Johnson (6-4, 314) is in his rookie season. He was selected by the Titans with the 43rd overall pick in the second round of the 2016 NFL Draft.

In three seasons at Penn State, Johnson appeared in 38 games and recorded 28 starts, including starts in all 26 games as a sophomore and junior. He totaled 154 tackles, 8.5 sacks, 24 tackles for loss,

eight passes defensed, one forced fumble and four fumble recoveries, including a 71-yard fumble return for a touchdown.

As a junior in 2015, Johnson started all 13 games and was named Associated Press first-team All-Big Ten honors. He ranked second on the team with 15 tackles for loss and 6.5 sacks. His 78 tackles ranked second among FBS defensive linemen and third on the team. It was the highest tackle total by a Penn State defensive lineman since Jimmy Kennedy's 87 in 2002.

Johnson is a native of Galloway, N.J.

### 2016 Highlights:

Against Minnesota (9/11), made his regular season debut and posted one tackle.

### Johnson's 2016/Career Statistics:

Year	GP	GS	Tackle	Sack	TFL	Int	PD	FF	FR
2016	1	0	1	0.0	0	0	0	0	0

### Johnson's College Statistics (Penn State University):

Year	GP	GS	Tackle	Sack	TFL	Int	PD	FF	<u>FR</u>
2013	12	2	27	1.0	3	0	0	0	1
2014	13	13	49	1.0	6	0	3	0	2
2015	13	13	78	6.5	15	0	5	1	1
Totals	38	28	154	8.5	24	0	8	1	4

# #90 • DL DaQUAN JONES

# CLICK FOR COMPLETE BIO (PDF)

Defensive lineman DaQuan Jones (6-4, 322) is in his third NFL season. He was selected by the Titans in the fourth round (112th overall) of the 2014 NFL Draft.

Jones was one of four members of the team to start all 16 games in 2015, holding down a spot at defensive end for the duration of the campaign. He totaled 67 tackles, 15 quarterback pressures, two tackles for loss and a fumble recovery.



As a rookie, Jones appeared in seven games with one start. He registered 13 tackles, a sack, three quarterback pressures, two tackles for loss and a forced fumble.

A leader at Penn State during a time of turmoil, Jones started 23 of 46 college games, with all of his starting assignments coming during the last two seasons. Jones finished his career with 92 tackles, adding 4.5 sacks for minus 28 yards, 15.5 stops for losses totaling 55 yards, two fumble recoveries and a pass deflection.

As a senior in 2013, he started all 12 games at defensive tackle, finishing fifth on the team with a career-high 56 tackles (33 solos). His tackle total was the most for any interior defensive lineman in the Big Ten during the 2013 campaign. Jones was named first-team All-Big Ten by the league's coaches and second-team All-Conference by the media. He was named Penn State's Outstanding Senior Player and the recipient of the team's Reid-Robinson Award.

Jones is a native of Johnson City, N.Y.

### 2016 Highlights:

- > Against Minnesota (9/11), registered one tackle and one quarterback pressure. He was part of a defense that limited Adrian Peterson to 31 yards on 19 carries.
- At Houston (10/2), recorded three tackles.



### Jones' Career Statistics:

Year	Team	GP	GS 7	<u>Tackle</u>	Sack	TFL	QBP	Int	PD	FF	<u>FR</u>
2014	Ten	7	1	13	1.0	2	3	0	0	1	0
2015	Ten	16	16	67	0.0	2	15	0	0	0	1
2016	Ten	4	4	6	0.0	0	1	0	0	0	0
Totals		27	21	86	1.0	4	19	0	0	1	1

### Jones' Regular Season Single-Game Highs:

**Tackles -** 7 at Tampa Bay (9/13/15)

Sacks - 1 vs. Indianapolis (12/28/14)

Quarterback Pressures - 2 (Five times, last at N.Y. Jets, 12/13/15)

Forced Fumble - 1 vs. Indianapolis (12/28/14) Fumble Recovery - 1 vs. Oakland (11/29/15)

# #97 • DL KARL KLUG

### **CLICK FOR COMPLETE BIO (PDF)**

Karl Klug (6-3, 278) completed is in his sixth NFL season. He was selected by the Titans in the fifth round (142nd overall) of the 2011 NFL Draft and was re-signed as an unrestricted free agent in March 2015.

Through his first five seasons, Klug (pronounced KLOOG) never missed a game. In 2015, he set a career high with 19 quarterback pressures

and recorded four sacks, which was the second-highest total of his career. He added 26 tackles, one pass defensed and one forced fumble.

In 2014, Klug appeared in all 16 contests and posted 31 tackles, two sacks, five quarterback pressures and five tackles for loss.

Prior to 2014, Klug saw time at defensive end and defensive tackle in the defense's previous 4-3 scheme.

As a rookie in 2011, Klug emerged as one of the top young pass-rushing defensive tackles in the NFL, compiling a team-high seven sacks. The total tied for sixth place in sacks among all NFL rookies, tied for fourth among all NFL defensive tackles, and led all rookie defensive tackles. Playing in all 16 games (one start), Klug also totaled 32 tackles, 10 quarterback pressures, two tackles for loss, four passes defensed and two forced fum-

During a four-year career at lowa, Klug appeared in 40 games with 26 consecutive starts to end his career. He tallied 140 tackles, 31 tackles for loss, 9.5 sacks, eight quarterback pressures, eight passes defensed, four forced fumbles and a fumble recovery.

As a senior in 2010, the Caledonia, Minn., native led the Hawkeyes with 13 tackles for loss and 5.5 sacks. He totaled 57 tackles en route to earning second-team All-Big Ten honors from the league's coaches and media. His honors also included the Roy J. Carver Most Valuable Player Award on defense, the Iron Hawk Award and the Hayden Fry "Extra Heartbeat" Award.

### 2016 Highlights:

> At Detroit (9/18), recorded four tackles, one sack and two quarterback

pressures. In the fourth quarter, he sacked Matthew Stafford for a six-yard loss.

- Against Oakland (9/25), registered a tackle and two quarterback pressures.
- > At Houston (10/2), matched his career high with five tackles.

### Klug's Career Regular Season Statistics:

_		_								
Year	GP	GS	Tackle	Sack	TFL	QBP	Int	PD	FF	FR
2011	16	1	32	7.0	2	10	0	4	2	0
2012	16	1	12	3.5	1	5	0	1	0	0
2013	16	3	26	2.0	0	4	0	2	2	1
2014	16	0	31	2.0	5	5	0	0	0	0
2015	16	0	26	4.0	0	19	0	1	1	0
2016	4	0	12	1.0	0	4	0	0	0	0
Totals	84	5	139	19.5	8	47	0	8	5	1

### Klug's Regular Season Single-Game Highs:

Tackles - 5 (Twice, last at Houston, 10/2/16)

Sacks - 2 (Twice, last at Indianapolis 12/9/12)

Tackles For Loss - 2 at Washington (10/19/14)

Forced Fumbles - 2 vs. Baltimore (9/18/11)

Fumble Recovery - 1 vs. N.Y. Jets (9/29/13)

# #96 • DL AL WOODS

### **CLICK FOR COMPLETE BIO (PDF)**

Defensive lineman **Al Woods** (6-4, 307) is in his seventh NFL season and his third campaign with the Titans. He was signed as an unrestricted free agent on March 13, 2014.

Woods appeared in 14 games with nine starts in 2015. He tied his career high with 31 tackles and added three quarterback pressures and three tackles for loss.



Woods' 2014 totals included 31 tackles, a sack, two tackles for loss and a quarterback pressure in 16 games (one start).

The veteran lineman arrived in Tennessee after spending two-plus seasons with the Pittsburgh Steelers. His career totals prior to landing in Tennessee included 39 games, two starts at nose tackle and 2.5 career sacks.

In 2013, his final year with the Steelers, Woods saw action in all 16 games for the first time in his career and notched 20 tackles, two sacks and a pass defensed.

Woods entered the NFL as a fourth-round selection by the New Orleans Saints in 2010. He played nine games in his rookie campaign with Tampa Bay and two games for Seattle in his second season. He was claimed off waivers by the Steelers in November of 2011.

A native of Jennings, La., Woods played in 41 games in four seasons at Louisiana State University.

# 2016 Highlights:

- > Against Minnesota (9/11), posted two tackles, including a tackle for loss. He was part of a defense that limited Adrian Peterson to 31 yards on 19 carries.
- Against Oakland (9/25), posted a tackle.
- > At Houston (10/2), collected two tackles before leaving the contest in the second quarter with a calf injury.

### Woods' Career Regular Season Statistics:

Year	Team	GP	GS	Tackle	Sack	TFL	QBP	Int	PD	FF	FR
2010	TB	9	0	17	0.5	NA	NA	0	0	0	0
2011	Sea/Pit	2	0	2	0.0	NA	NA	0	0	0	0
2012	Pit	12	0	2	0.0	NA	NA	0	0	0	0
2013	Pit	16	2	20	2.0	NA	NA	0	1	0	0
2014	Ten	16	1	31	1.0	2	1	0	0	0	0
2015	Ten	14	9	31	0.0	3	3	0	0	0	0
2016	Ten	4	2	5	0.0	1	0	0	0	0	0
Totals		73	14	108	3.5	-	-	0	1	0	0

Woods' Regular Season Single-Game Highs:

Tackles - 5 (Four times, last vs. Carolina, 11/15/15)

**Sacks -** 2 at Cleveland (11/24/13)

Passes Defensed - 1 vs. Cleveland (12/29/13)



# TITANS LINEBACKERS

No.	Name	Ht	Wt	Exp	College
51	Bass, David	6-4	256	4	Missouri Western St.
93	Dodd, Kevin	6-5	277	R	Clemson
91	Morgan, Derrick	6-4	261	7	Georgia Tech
98	Orakpo, Brian	6-4	257	8	Texas
50	Palmer, Nate	6-2	248	4	Illinois State
55	Spence, Sean	5-11	231	5	Miami (Fla.)
52	Wallace, Aaron	6-2	242	R	UCLA
54	Williamson, Avery	6-1	246	3	Kentucky
59	Woodyard, Wesley	6-0	233	9	Kentucky

# #93 • OLB KEVIN DODD

### CLICK FOR COMPLETE BIO (PDF)

**Kevin Dodd** is in his rookie season. He was selected by the Titans with the 33rd overall draft choice in the second round of the 2016 NFL Draft.

The 6-foot-5-inch, 277-pounder is transitioning to a 3-4 outside linebacker with the Titans after playing defensive end at Clemson.


With the Tigers, Dodd served as a reserve in his first three seasons before bursting on the scene

as one of the country's top pass rushers during his redshirt junior campaign. His career totals included 107 tackles, 26.5 tackles for loss and 12 sacks over 39 career games.

In his final collegiate campaign, the Greenville, S.C., native started all 15 games and tallied 12 sacks, 23.5 stops for loss, 86 total tackles and 13 quarterback pressures. He ranked in the national top 10 in sacks, and only teammate Shaq Lawson ranked ahead of him nationally in tackles for loss. He was named honorable mention All-ACC by the media after starting all 15 games and registering 86 tackles, 23.5 for loss and 12 sacks.

In the National Championship Game against Alabama, he produced a career-high five tackles for loss and three sacks, both of which set Clemson single-game postseason records.

He is a native of Greenville, S.C.



### 2016 Highlights:

- > Against Minnesota (9/11), made his NFL regular season debut.
- > At Detroit (9/18), recorded his first NFL start and tallied six tackles, one sack, one tackle for loss and four quarterback pressures. On the final play of the first half, he tallied his first career sack, taking down Matthew Stafford for a six-yard loss.

### Dodd's 2016/Career Statistics:

2016 Regular Season Week 5

Year	GP	GS	Tackle	Sack	TFL	QBP	Int	PD	FF	<u>FR</u>
2016	4	1	6	1.0	1	4	0	0	0	0

### Dodd's Regular Season Single-Game Highs:

Tackles - 6 at Detroit (9/18/16)

**Sacks -** 1 at Detroit (9/18/16)

Quarterback Pressures - 4 at Detroit (9/18/16)

### **Dodd's College Statistics (Clemson University):**

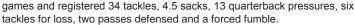
Year	GP	GS	Tackle	Sack	TFL	Int	PD	FF	<u>FR</u>
2012	8	0	6	0.0	0.0	0	0	0	0
2013	4	0	7	0.0	0.5	0	0	0	0
2014	12	0	8	0.0	2.5	0	0	0	0
2015	15	15	86	12.0	23.5	0	1	1	1
Totals	39	15	107	12.0	26.5	0	1	1	1

# #91 • OLB DERRICK MORGAN

### **CLICK FOR COMPLETE BIO (PDF)**

**Derrick Morgan** (6-3, 261) is in his seventh NFL season. He was selected by the Titans with the 16th overall draft choice in the 2010 NFL Draft, and in March 2015, he was re-signed as an unrestricted free agent.

Morgan's 2015 campaign came to an end when he was placed on injured reserve on Dec. 17 with a shoulder injury. Prior to the injury, he appeared in 10



In 2014, Morgan produced the biggest numbers of his career after switching from a 4-3 defensive end to a 3-4 outside linebacker. He started all 16 games for the second time in his career and led the squad with 6.5 sacks. His 27 quarterback pressures and 13 tackles for loss tied for the team lead and set career highs. Also, his nine passes defensed and two forced fumbles set career highs.

In 2013, Morgan played in 15 games with 14 starts at defensive end and ranked second on the team with six sacks, eight quarterback pressures and three tackles for loss (tied). His totals also included 54 tackles, one pass defensed, one forced fumble and one fumble recovery.

In 2012, Morgan started all 16 games for the first time in his career and led the Titans with 6.5 sacks and 19 quarterback pressures. He also set a career high with 68 tackles and added five tackles for loss, five passes defensed, a forced fumble and a fumble recovery.

Morgan played in 15 games in 2011 and led the Titans with 20 quarterback pressures. He added 47 tackles, 2.5 sacks, three tackles for loss and two passes defensed.

As a rookie, an ACL tear ended his rookie campaign after only four games.

In three seasons at Georgia Tech, the Coatesville, Pa., native totaled 115 tackles, 19.5 sacks, 29.5 tackles for loss, five passes defensed, six fumble recoveries and two forced fumbles in 39 games. He started the final 27 consecutive games of his college career at left defensive end. Prior to entering the NFL after his junior season, he was named the ACC Defensive Player of the Year with an ACC-high 12.5 sacks.

### 2016 Highlights:

- > Against Minnesota (9/11), recorded four tackles before leaving the contest in the third quarter with a left hamstring injury. He helped limit Adrian Peterson to 31 yards on 19 carries.
- > At Detroit (9/18), he was inactive with a hamstring injury.
- Against Oakland (9/25), registered two tackles.
- At Houston (10/2), recorded three quarterback pressures.



### Morgan's Career Regular Season Statistics:

Year	GP	GS	Tackle	Sack	TFL	QBP	Int	PD	FF	FR
2010	4	0	10	1.5	0	1	0	1	0	0
2011	15	10	47	2.5	3	20	0	2	0	0
2012	16	16	68	6.5	5	19	0	5	1	1
2013	15	14	54	6.0	3	8	0	1	1	1
2014	16	16	82	6.5	13	27	0	9	2	0
2015	10	10	34	4.5	6	13	0	2	1	0
2016	3	3	6	0.0	0	3	0	0	0	0
Totals	79	69	299	27.5	30	91	0	20	5	2

### Morgan's Regular Season Single-Game Highs:

Tackles - 13 at Philadelphia (11/23/14)

Sacks - 2 (Three times, last at Tampa Bay, 9/13/15)

Quarterback Pressures - 4 (Three times, last vs. Jacksonville, 10/12/14)

Fumble Recovery - 1 at Buffalo (10/21/12)

Forced Fumble - 1 (Four times, last at Jacksonville, 12/18/14)

Tackles For Loss - 3 (Twice, last vs. Indianapolis, 12/28/14)

# SACKS IN FIRST FOUR GAMES

In 2015, **Derrick Morgan** got off to the best start of his career with 4.5 sacks through the season's first four games.

Since sacks became an official individual statistic in 1982, only three members of the Titans/Oilers have recorded more than 4.5 sacks in a season's first four games. Each of those three had five sacks in that time period: defensive tackle **Albert Haynesworth** (2008), defensive end **Kyle Vanden Bosch** (2005) and defensive end **Jesse Baker** (1982). Morgan tied three others for fourth place on the list.

# Most sacks by a Titans/Oilers player in the team's first four games of a season (1982–present):

			Sacks Through
Pla	yer	Season	4 Games
1.	Albert Haynesworth	2008	5.0
	Kyle Vanden Bosch	2005	5.0
	Jesse Baker	1982	5.0
4.	Derrick Morgan	2015	4.5
	Dave Ball	2010	4.5
	Sean Jones	1988	4.5
	Jesse Baker	1984	4.5
8.	Brian Orakpo	2016	4.0
	Carlos Hall	2002	4.0
	Ray Childress	1992	4.0
	Ray Childress	1992	4.0
	William Fuller	1988	4.0
	Rod Kush	1985	4.0
	Robert Brazile	1982	4.0

# SACKS BY TITANS/OILERS LINEBACKERS

Prior to the 2014 season, **Derrick Morgan** switched from a 4-3 defensive end to a 3-4 outside linebacker.

In his first season in his new position, Morgan led the team with 6.5 sacks, becoming the 11th Titans/Oilers linebacker to record five or more sacks from the time individual sacks became an official statistic in 1982 through 2014. Morgan's 6.5 sacks are tied for third among franchise linebackers in that interval.

Franchise linebackers with 5.0 sacks in a season since 1982:

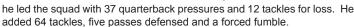
Lin	ebacker	Season	Sacks
1.	Lamar Lathon	1994	8.5
2.	Johnny Meads	1988	8.0
3.	Brian Orakpo	2015	7.0
4.	Derrick Morgan	2014	6.5
	Robert Brazile	1982	6.5
6.	Akeem Ayers	2012	6.0
	Mike Barrow	1996	6.0
	Eddie Robinson	1999	6.0
9.	Zach Brown	2012	5.5
	Greg Favors	2000	5.5

# #98 • OLB BRIAN ORAKPO

### **CLICK FOR COMPLETE BIO (PDF)**

Outside linebacker **Brian Orakpo** (6-4, 257) is in his eighth NFL season and his second campaign with the Titans. He was signed as an unrestricted free agent on March 13, 2015.

In 2015, Orakpo was voted by his teammates as a defensive captain. He started all 16 games for the third time in his career and for the first time since 2011. His seven sacks tied for the team lead, and



Orakpo spent the previous six years as a member of the Washington Redskins, who selected him in the first round (13th overall) of the 2009 NFL Draft. During his time in Washington, Orakpo was named to the Pro Bowl three times (2009, 2010 and 2013). His career totals in Washington included 40 sacks, 255 tackles, one interception, 17 passes defensed, six forced fumbles and three fumble recoveries in 71 starts. He recorded eight multi-sack games.

As a rookie in 2009, he earned Pro Bowl honors and set a Redskins rookie record with 11 sacks, which also led all NFL rookies.

For each of his first three seasons in Washington, Orakpo led or tied for the team lead in sacks, but he missed most of the 2012 and 2014 seasons with pectoral injuries.

In 2013, he earned his third Pro Bowl selection, as he registered 10 sacks, 60 tackles, one interception return for touchdown, 18 quarterback hits, 16 tackles for loss and two fumble recoveries.

A native of Houston, Texas, Orakpo was drafted by the Redskins out of the University of Texas, where he finished his college career with 22 sacks. He was as a multiple award winner in college, including the Nagurski (nation's top defensive player), Lombardi (nation's top lineman) and the Hendricks (nation's top defensive end). He was a part of the Texas team that won the National Title at the conclusion of the 2005 season.

### 2016 Highlights:

- > Against Minnesota (9/11), he was part of a defense that held Adrian Peterson to 31 yards on 19 carries.
- > At Detroit (9/18), led the defense with two sacks and two tackles for loss, tied for the team lead with four quarterback pressures and totaled five tackles. In the third quarter, he took Matthew Stafford down for a one-yard loss, and late in the fourth quarter, he added a nine-yard sack. It was his 10th career game with two or more sacks.
- ➤ Against Oakland (9/25), totaled two tackles, a team-high three quarterback pressures and a sack. He ended an Oakland drive in the third quarter by dropping Derek Carr for a four-yard loss on third down. The sack was the 50th of his career.
- > At Houston (10/2), posted four tackles, a sack, a team-high four quarterback pressures and one pass defensed. Late in the first quarter, he recorded his fourth sack of the season (51st of his career), dropping Brock Osweiler for a 10-yard loss. It marked the first occasion in his eight-year



career to reach four sacks in the first four games of a season.

# Orakpo's Career Regular Season Statistics:

Year	Team	GP	GS	Tackle	Sack	TFL	QBP	Int	PD	FF	FR
2009	Was	16	16	61	11.0	13	20	0	1	1	0
2010	Was	15	15	78	8.5	9	47	0	2	1	0
2011	Was	16	16	66	9.0	7	35	0	5	3	1
2012	Was	2	2	8	1.0	1	3	0	3	1	0
2013	Was	15	15	70	10.0	15	42	1	5	0	2
2014	Was	7	7	28	0.5	1	9	0	1	0	0
2015	Ten	16	16	64	7.0	12	37	0	5	1	0
2016	Ten	4	4	11	4.0	2	11	0	1	0	0
<b>Totals</b>		91	91	386	51.0	60	204	1	23	7	3

### Orakpo's Regular Season Single-Game Highs:

Tackles - 8 (Three times, last vs. Seattle, 10/06/14)

Sacks - 4 at Oakland (12/13/09)

Interceptions - 1 vs. Chicago (10/20/13)

Forced Fumble - 1 (Seven times, last at Jacksonville, 11/19/15)

Fumble Recovery - 1 (Three times, last at Atlanta, 12/15/13)

Passes Defensed - 3 at New Orleans (9/9/12)

### SACK STREAK

At Jacksonville on Nov. 19, 2015, **Brian Orakpo** tied a career high with his fourth consecutive game with at least one sack.

Orakpo became the Titans' only player other than **Jevon Kearse** since the beginning of the 1999 season to record a four-game sack streak. Kearse had three such runs, including an eight-game stretch as a rookie in 1999 with at least one sack, which tied **Curley Culp's** franchise record (1974–1975).

Most <u>consecutive games with one or more sacks</u> in the "Titans era" (1999–present):

Pla	aver	Season(s)	Consec. Games With One or More Sacks
	Jevon Kearse	1999	8
2.	Jevon Kearse	2003	6
3.	Brian Orakpo	2015	4
	Jevon Kearse	2000	4
5.	Brian Orakpo	2016	3
	Jurrell Casey	2013	3
	Ropati Pitoitua	2013	3
	Will Witherspoon	2010	3
	Dave Ball	2010	3
	Jacob Ford	2008	3
	Dave Ball	2008	3
	Kyle Vanden Bosch	2007	3
	Jevon Kearse	2001	3

# **SACKS BY AFC LINEBACKERS IN 2015**

Titans outside linebacker **Brian Orakpo** tied for sixth in the AFC among linebackers with seven sacks in 2015.

### Sack leaders in 2015 among AFC linebackers:

Pla	yer	Team	Sacks
1.	Whitney Mercilus	Hou	12.0
2.	Von Miller	Den	11.0
3.	Melvin Ingram	SD	10.5
4.	Justin Houston	KC	7.5
	DeMarcus Ware	Den	7.5
6.	Brian Orakpo	Ten	7.0
	Robert Mathis	Ind	7.0
8.	Tamba Hali	KC	6.5
9.	Jerry Attaochu	SD	6.0
	Elvis Dumervil	Bal	6.0

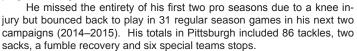
# #55 • ILB SEAN SPENCE

### CLICK FOR COMPLETE BIO (PDF)

Linebacker **Sean Spence** (5-11, 231) is in his fifth NFL season and his first campaign with the Titans. He was signed by the Titans as an unrestricted free agent on March 16, 2016.

Spence was originally selected by the Pittsburgh Steelers in the third round (86th overall) of the 2012 NFL Draft. He spent his first four NFL seasons with the Steelers, including his initial three cam-

paigns working with current Titans defensive coordinator Dick LeBeau.



In 2015, Spence appeared in 15 games with four starts and posted 34 tackles, a sack and three special teams stops.

Spence was the recipient of the Steelers' Ed Block Courage Award in 2014, due to his efforts to come back from the knee injury he endured during his rookie preseason.

The Miami, Fla., native started 40 of his 47 games at the University of Miami (Fla.). He finished his career with the Hurricanes ranked 11th in school history with 318 tackles that included 10.5 sacks and 47 stops for losses. He became the first Hurricane to record 100 tackles in consecutive seasons since **Jonathan Vilma** in 2003.

### 2016 Highlights:

- > Against Minnesota (9/11), posted four tackles, one quarterback pressure and one pass defensed.
- > At Detroit (9/18), started in the nickel defense and tied his career high with eight tackles.
- > Against Oakland (9/25), started in the nickel defense and registered five tackles on defense and a team-high four stops on special teams.
- > At Houston (10/2), collected four tackles and added two quarterback pressures.



### Spence's Career Regular Season Statistics:

Year	Team	GP	GS	<u>Tackle</u>	Sack	TFL	QBP	Int	PD	FF	FR
2012	Pit	0	0	Injured Reserve							
2013	Pit	0	0	0 Physically Unable to Perform							
2014	Pit	16	9	52	1.0	NA	NA	0	1	0	1
2015	Pit	15	4	34	1.0	NA	NA	0	0	0	0
2016	Ten	4	2	21	0.0	0	3	0	1	0	0
Totals		35	15	107	2.0	NA	NA	0	2	0	1

### Spence's Regular Season Single-Game Highs:

Tackles - 8 (Twice, last at Detroit, 9/18/16)

Sacks - 1 (Twice, last vs. Baltimore, 10/1/15)

Passes Defensed - 1 (Three times, last at Detroit, 9/18/16)

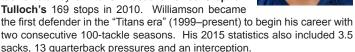
Fumble Recovery - 1 vs. Houston (10/20/14)

# **#54 • ILB AVERY WILLIAMSON**

### **CLICK FOR COMPLETE BIO (PDF)**

Linebacker **Avery Williamson** (6-1, 246) is in his third NFL season. He was selected by the Titans in the fifth round (151st overall) of the 2014 NFL Draft.

Williamson started 15 games in 2015 and led the team with 137 tackles, recording the highest tackle total by a Titans linebacker since **Stephen Tulloch's** 169 stops in 2010. Williamson became



In 2014, Williamson had one of the most productive seasons of any Titans defensive rookie in recent memory. Even though he did not record his first start until Week 5, he produced 107 tackles to rank third on the team in 2014 and record the highest tackle total by a rookie in the "Titans era" (1999–present). He added three sacks, eight quarterback pressures, eight tackles for loss, four passes defensed, two fumble recoveries and seven stops on special teams.

During a four-year career at Kentucky, Williamson played in 49 games with 21 starts. He finished his career with 296 total tackles, including double-digit tackles in 12 career contests. After primarily serving on special teams in his first two years, he went over the 100-tackle mark as a junior and senior.

As a senior in 2013, he was a team captain and led the squad in tackles for the second consecutive season. His 102 tackles tied for fourth place in the SEC, and he was named All-SEC second team by Associated Press.

The Milan, Tenn., native grew up as a Titans fan.

### 2016 Highlights:

- ➤ Against Minnesota (9/11), led the team with 10 tackles, including a tackle for loss, and added a quarterback pressure. He was a member of a defense that limited Adrian Peterson to 31 yards on 19 carries.
- > At Detroit (9/18), led the Titans with 11 tackles.
- > Against Oakland (9/25), led the team with 13 tackles and added a quarterback pressure and his second career interception. In the fourth quarter, he picked off a pass from Derek Carr after it was initially tipped by cornerback Jason McCourty.
- > At Houston (10/2), led the team with 15 tackles, including a tackle for loss. It was his third career game with at least 15 tackles.

## Williamson's Career Regular Season Statistics:

Year	Team	GP	GS	Tackle	Sack	TFL	QBP	Int	PD	FF	FR
2014	Ten	16	12	107	3.0	8	8	0	4	0	2
2015	Ten	15	15	137	3.5	9	13	1	1	0	0
2016	Ten	4	4	49	0.0	2	2	1	1	0	0
Totals		35	31	293	6.5	19	23	2	6	0	2

### Williamson's Regular Season Single-Game Highs:

Tackles - 16 vs. Carolina (11/15/15)

Sacks - 2 vs. Pittsburgh (11/17/14)

Tackle For Loss - 3 (Twice, last at Jacksonville, 11/19/15)

Quarterback Pressures - 3 vs. Pittsburgh (11/17/14)

Interceptions - 1 (Twice, last vs. Oakland, 9/25/16)
Fumble Recovery - 1 (Twice, last at Washington, 10/19/14)

Passes Defensed - 2 vs. Cleveland (10/5/14)



# 2015 TITANS TACKLE LEADERS

Linebacker Avery Williamson finished first among Titans defenders with 137 tackles in 2015. He became the first defender in the "Titans era" (1999-present) to begin his career with two consecutive 100-tackle seasons.

### Titans tackle leaders in 2015 (by total tackles):

Play	yer	Pos	Total	Solo	Assist	
1.	Avery Williamson	ILB	137	79	58	
2.	Wesley Woodyard	ILB	110	70	40	
3.	Michael Griffin	S	101	67	34	
4.	Zach Brown	ILB	98	65	33	
5.	Jurell Casey	DT	86	48	38	
6.	DaQuan Jones	DE	67	45	22	
7.	Brian Orakpo	OLB	64	44	20	
8.	Coty Sensabaugh	CB	58	42	16	
9.	Da'Norris Searcy	S	54	41	13	
10.	David Bass	OLB	42	23	19	

# **16 TACKLES IN A GAME**

Against the Carolina Panthers on Nov. 15, 2015, Avery Williamson was credited with 16 tackles, as determined by the defensive coaching staff's film review\*. He had nine solo stops and seven assists.

In the "Titans era" (since 1999), Williamson is only the ninth player to record 16 tackles in a game, and he was the first to accomplish the feat since Michael Griffin had 18 total stops at San Diego on Sept. 16, 2012.

### Most total tackles in a game by a Titans defender, 1999-present (all totals from coaches' film review):

			Total
Player	Date	Opponent	Tackles*
Brad Kassell	Jan. 2, 2005	Detroit	19
Keith Bulluck	Sept. 28, 2003	at Pittsburgh	19
<ol><li>Michael Griffin</li></ol>	Sept. 16, 2012	at San Diego	18
Jordan Babineaux	Oct. 23, 2011	Houston	18
<ol><li>Stephen Tulloch</li></ol>	Dec. 5, 2010	Jacksonville	17
Peter Sirmon	Dec. 7, 2003	Indianapolis	17
7. Avery Williamson	Nov. 15, 2015	Carolina	16
Keith Bulluck	Oct. 5, 2003	at New England	16
Keith Bulluck	Oct. 27, 2002	at Cincinnati	16

<sup>\*</sup> Tackle statistics compiled by coaches often differ from press box tallies from the same game.

# **WILLIAMSON AND THE 2014 ROOKIE CLASS**

Avery Williamson played in all 16 games as a rookie, including starts in each of the final 12 games of the season. His statistics included 107 tackles, three sacks and two fumble recoveries.

Among rookies, Williamson's tackle tally ranked fourth in the NFL, according to tackle statistics published by NFL teams, which sometimes differ from "press box statistics." Williamson ranked behind only Baltimore's C.J. Mosley (129 tackles), San Francisco's Chris Borland (128) and Buffalo's Preston Brown (108).

Among rookie inside linebackers, Williamson and Mosley tied for the sack lead, and Williamson led the group in defensive fumble recoveries.

### Most tackles among ALL ROOKIES in 2014 (using team-published tackle statistics):

			iotai	
/er	Team	Position	Tackles	_
C.J. Mosley	Baltimore	ILB	129	
Chris Borland	San Francisco	ILB	128	
Preston Brown	Buffalo	OLB	108	
Avery Williamson	Tennessee	ILB	107	
E.J. Gaines	St. Louis	CB	105	
Anthony Hitchens	Dallas	OLB	100	
Telvin Smith	Jacksonville	OLB	99	
Christian Jones	Chicago	ILB	98	
Ha Ha Clinton-Dix	Green Bay	FS	95	
Khalil Mack	Oakland	OLB	84	
	C.J. Mosley Chris Borland Preston Brown Avery Williamson E.J. Gaines Anthony Hitchens Telvin Smith Christian Jones Ha Ha Clinton-Dix	C.J. Mosley Chris Borland Preston Brown Avery Williamson E.J. Gaines Anthony Hitchens Telvin Smith Christian Jones Ha Ha Clinton-Dix  Baltimore San Francisco Buffalo Tennessee St. Louis Dallas Talvin Smith Chicago Green Bay	C.J. Mosley Chris Borland Preston Brown Avery Williamson E.J. Gaines Anthony Hitchens Telvin Smith Christian Jones Ha Ha Clinton-Dix Christian Grand San Francisco ILB Buffalo OLB Tennessee ILB Tennessee ILB Challes Chous CB Chuston Chicago ILB Green Bay FS	ver         Team         Position         Tackles           C.J. Mosley         Baltimore         ILB         129           Chris Borland         San Francisco         ILB         128           Preston Brown         Buffalo         OLB         108           Avery Williamson         Tennessee         ILB         107           E.J. Gaines         St. Louis         CB         105           Anthony Hitchens         Dallas         OLB         100           Telvin Smith         Jacksonville         OLB         99           Christian Jones         Chicago         ILB         98           Ha Ha Clinton-Dix         Green Bay         FS         95

### Most sacks by rookie INSIDE LINEBACKERS in 2014:

Pla	yer	Team	Sacks		
1.	C.J. Mosley	Baltimore	3		
2.	Avery Williamson	Tennessee	3		
3.	Christian Jones	Chicago	2		
4.	Chris Kirksey	Cleveland	2		

Most defensive fumble recoveries by rookie INSIDE LINEBACKERS in

Pla	yer	Team	Fumble Recoveries			
1.	Avery Williamson	Tennessee	2			
2.	Chris Borland	San Francisco	o 1			
	Christian Jones	Chicago	1			
	C.J. Mosley	Baltimore	1			

# **TACKLES BY TITANS ROOKIES SINCE 1999**

Titans rookie inside linebacker Avery Williamson began the 2014 season as a reserve. In Week 5 against Cleveland, he recorded his first career start and started every contest for the rest of the year.

Williamson finished the 2014 campaign with 107 tackles-more than any other rookie for the team since 1999. In the franchise's 16 years as the Titans, the previous defensive rookie with the most tackles was cornerback Alterraun Verner with 103 stops in 2010.

### Most tackles by a Titans rookie, 1999-2014:

Play	/er	Position	Season	Total	Solo	Assist
1.	Avery Williamson	LB	2014	107	55	52
2.	Alterraun Verner	CB	2010	103	76	27
3.	Zach Brown	LB	2012	93	70	23
4.	Akeem Ayers	LB	2011	88	66	22
5.	Jevon Kearse	DE	1999	85	59	26
6.	Colin McCarthy	LB	2011	76	61	15
7.	Jurrell Casey	DT	2011	74	41	33
8.	Carlos Hall	DE	2002	70	43	27
9.	Tank Williams	S	2002	69	55	14
10.	Andre Dyson	CB	2001	58	52	6

Note: Tackle statistics for the Titans are compiled from coaches' film study after each game. They sometimes differ from the "press box statistics" tallied at each game.



# #59 • ILB WESLEY WOODYARD

### **CLICK FOR COMPLETE BIO (PDF)**

Linebacker **Wesley Woodyard** (6-0, 233) is in his ninth NFL season and his third campaign with the Titans. He was signed as an unrestricted free agent on March 14, 2014.

Woodyard was named a team captains by his teammates in 2015 for the second time as a member of the Titans and for the eighth time (every season) in his career.



Tennessee Titans at Miami Dolphins

Woodyard played in all 32 games during his first two seasons with the club. In 2015, he recorded 12 starts, finished second on the team with 110 tackles and ranked third on the squad with five sacks. He added nine quarterback pressures, seven tackles for loss, three passes defensed, a forced fumble, a fumble recovery and six special teams tackles.

In 2014, Woodyard's totals in his first season with the Titans included 16 starts and a career-high 134 tackles, which led the team. He added 2.5 sacks, nine quarterback pressures, eight tackles for loss, two interceptions and four passes defensed.

Woodyard joined the Titans after spending the first six years of his career with the Denver Broncos. He appeared in 87 regular-season games with 40 starts. For his Broncos career, he totaled 396 tackles, eight sacks, five interceptions, six forced fumbles and one fumble recovery.

As the middle linebacker from 2012-13, Woodyard started 24 total games and registered 197 tackles, seven sacks, four interceptions and three forced fumbles.

In 2012, Woodyard led the Broncos with a career-high 114 tackles. He ranked second on the squad in both 2013 (83) and 2011 (87).

Also in 2012, he was the only NFL player to record at least 100 tackles, five sacks and three interceptions. He was only the 12th NFL player to accomplish the feat over a 30-year span.

The LaGrange, Ga., native entered the NFL as an undrafted free agent out of the University of Kentucky. He earned first-team All-SEC honors during each of his final two seasons with the Wildcats.

### 2016 Highlights:

- ➤ Against Minnesota (9/11), tallied six tackles, two quarterback pressures, a pass defensed and a special teams stop. He was a member of a defense that limited Adrian Peterson to 31 yards on 19 carries.
- > At Detroit (9/18), recorded eight tackles.
- Against Oakland (9/25), posted two tackles, including a tackle for loss.
- ➤ At Houston (10/2), collected five tackles, including a team-high two tackles for loss, and added a pair of quarterback pressures.

### Woodyard's Career Regular Season Statistics:

Year	Team	GP	GS	Tackle	Sack	TFL	QBP	Int	PD	FF	FR
2008	Den	16	6	54	0.0	NA	NA	0	1	1	0
2009	Den	16	0	35	0.0	NA	NA	1	2	1	0
2010	Den	11	3	23	1.0	NA	NA	0	0	0	0
2011	Den	15	7	87	0.0	NA	NA	0	2	2	0
2012	Den	15	14	114	5.5	NA	NA	3	6	1	1
2013	Den	14	10	83	1.5	NA	NA	1	4	1	0
2014	Ten	16	16	134	2.5	8	9	2	4	0	0
2015	Ten	16	12	110	5.0	7	9	0	3	1	1\
2016	Ten	4	2	21	0.0	3	4	0	1	0	0
<b>Totals</b>		123	70	661	15.5	NA	NA	7	23	7	2



Woodyard's Regular Season Single-Game Highs:

Tackles - 15 at New England (11/24/13)

**Sacks -** 1.5 vs. Cleveland (12/23/12)

Interceptions - 1 (Seven times, last at Washington, 10/19/14)

Forced Fumble - 1 (Seven times, last at Cleveland, 9/20/15)

Fumble Recovery - 1 vs. San Diego (11/18/12)

Passes Defensed - 2 (Three times, last at Indianapolis, 1/3/15)

# **2014 TITANS TACKLE LEADERS**

Linebacker **Wesley Woodyard** finished first among Titans defenders with a career-high 134 tackles in 2014.

### Titans tackle leaders in 2014 (by total tackles):

Play	/er	Pos	Total	Solo	Assist
1.	Wesley Woodyard	ILB	134	66	68
2.	Michael Griffin	S	115	83	32
3.	Avery Williamson	ILB	107	55	52
4.	Jurrell Casey	DT	86	58	28
5.	Jason McCourty	CB	85	77	8
6.	Derrick Morgan	OLB	82	52	30
7.	George Wilson	S	65	49	16
8.	Blidi Wreh-Wilson	S	57	47	10
9.	Sammie Hill	NT	47	30	17
10.	Ropati Pitoitua	DE	45	21	24

# **MORE TITANS LINEBACKERS**

### 51 - OLB DAVID BASS

- > David Bass (6-4, 256) was claimed off waivers from the Chicago Bears on Sept. 6, 2015.
- ➤ In 2015, he began the season as a reserve and stepped into the starting lineup after Derrick Morgan suffered a shoulder injury. He played in all 16 games with starts in each of the final seven contests. His statistics included 42 tackles, 1.5 sacks, nine quarterback pressures, five tackles for loss, one interception, five passes defensed, two fumble recoveries and eight special teams tackles.
- ➤ Bass joined the Titans after two seasons with the Bears. While with the Bears, he totaled 20 games played (two starts), 29 tackles, four sacks, one forced fumble and an interception return for touchdown.
- > He was a seventh-round selection by the Oakland Raiders in the 2013 NFL Draft. He was waived by the Raiders following training camp that year and claimed by the Bears.
- ➤ A native of St. Louis, Mo., Bass played four years of college football for Missouri Western State, where he tallied a school-record 40.5 sacks and earned Division II All-America honors.

### 2016 Highlights:

> At Detroit (9/18), recorded a tackle and a quarterback pressure.

### 50 - ILB/OLB NATE PALMER

- ➤ Nate Palmer (6-2, 248) was claimed off waivers by the Titans from the Green Bay Packers on April 11, 2016.
- ➤ Palmer spent his first three NFL seasons with the Green Bay Packers. He appeared in 24 games with 12 starts from 2013-15, while missing the entirety of his second season with an injury. He played both inside and outside linebacker during his time with the Packers.
- ➤ In 2015, he played in a career-best 16 games with 10 starts for Green Bay and registered career highs with 80 tackles, a sack, two quarterback pressures and three passes defensed.
- > The Chicago, Ill., native was originally selected by the Green Bay Packers in the sixth round (193rd overall) of the 2013 NFL Draft.

### 2016 Highlights:

- > At Detroit (9/18), tied for the team lead with two special teams tackles.
- > At Houston (10/2), he was inactive with a knee injury.

## 52 - OLB AARON WALLACE

- > Aaron Wallace (6-2, 242) was selected by the Titans in the seventh round (222nd overall) of the 2016 NFL Draft.
- ➤ During Wallace's career at UCLA, he waited for an opportunity to play regularly during his first three seasons and then became a mainstay for the Bruins as a senior. He played in 49 career games and recorded 12 starts. His career totals included 92 tackles, seven sacks, 12.5 tackles for loss and one pass defensed.
- > In 2015, his seven sacks and 12.5 tackles for loss led UCLA as a senior. He played in all 13 games and recorded eight starts.
- He is a native of San Diego, Calif.

# 2016 Highlights:

> At Detroit (9/18), made his regular season debut and registered three tackles.



# **TITANS** CORNERBACKS


l	No.	Name	Ht	Wt	Exp	College
	47	Blake, Valentino	5-9	198	5	Texas El Paso
	20	Cox, Perrish	6-0	190	6	Oklahoma State
	23	McCain, Brice	5-9	190	8	Utah
	30	McCourty, Jason	6-0	193	8	Rutgers
	23	Okotcha, Bennett (IR)	6-0	195	R	Texas San Antonio
	28	Riggs, Cody	5-9	187	2	Notre Dame
	36	Sims, LeShaun	6-0	203	R	Southern Utah

# #47 • CB VALENTINO BLAKE

### **CLICK FOR COMPLETE BIO (PDF)**

Cornerback Valentino Blake (5-9, 198) is in his fifth NFL season and his first campaign with the Titans. He was signed by the Titans as an unrestricted free agent on March 18, 2016.

Blake was originally signed by the Jacksonville Jaguars as a rookie free agent in 2012 but spent the previous three seasons (2013-15) with the Pittsburgh Steelers. He appeared in 62 games with 17



starts during his first four seasons, totaling 110 tackles, three interceptions, 18 passes defensed, two forced fumbles, one fumble recovery, a sack and 34 special teams tackles.

In 2015. Blake started all 16 games for the Steelers and set career-highs with 74 tackles, two interceptions and 11 passes defensed. He also started both of Pittsburgh's postseason games and recorded an interception in a Wild Card game at Cincinnati.

In four years at the University of Texas at El Paso, The Missouri City, Texas, native saw action in 42 games with 25 starts. He recorded 137 tackles and 22 pass breakups.

### 2016 Highlights:

- > Against Oakland (9/25), registered two tackles on defense and one stop on special teams.
- At Houston (10/2), recorded a tackle on special teams.

### Blake's Career Regular Season Statistics:

Diane	Diake 5 Our cer regular ocason otationos.												
Year	Team	GP	GS	Tackle	Sack	TFL	QBP	Int	PD	FF	FR		
2012	Jax	16	0	0	0.0	NA	NA	0	0	0	0		
2013	Pit	14	0	0	0.0	NA	NA	0	0	0	0		
2014	Pit	16	1	36	0.0	NA	NA	1	7	1	1		
2015	Pit	16	16	74	1.0	NA	NA	2	11	1	0		
2016	Ten	4	0	2	0.0	0	0	0	0	0	0		
<b>Totals</b>		66	17	112	1.0	NA	NA	3	18	2	1		

# Blake's Regular Season Single-Game Highs:

**Tackles -** 12 vs. Arizona (10/18/15)

Interceptions - 1 (Three times, last vs. Cincinnati, 11/1/15)

Interception Long - 70t at San Diego (10/12/15)

Sacks - 1 at Cleveland (1/3/16)

Passes Defensed - 2 (Five times, last at Cleveland (1/3/16)

Forced Fumble - 1 (Twice, last vs. Oakland 11/8/15) Fumble Recovery - 1 vs. Cincinnati (12/28/14) Special Teams Tackles - 3 at New England (11/3/13)

# #20 • CB PERRISH COX

### **CLICK FOR COMPLETE BIO (PDF)**

Cornerback Perrish Cox (6-0, 190) is in his sixth NFL season and his second campaign with the Titans. He was signed by the Titans as an unrestricted free agent on March 18, 2015.

Cox started 13 games in 2015, missing three contests due to injury. He totaled 31 tackles, one interception and seven passes defensed.

Before arriving in Tennessee, Cox gained four years of NFL experience with the Denver Broncos, San Francisco 49ers and Seattle Seahawks. During that time he amassed 135 tackles, six interceptions, 34 passes defensed, two forced fumbles and two fumble recoveries in 57 career regular season games.

The top statistical season of his career came in 2014, when he played in 15 games for the 49ers and posted career highs in several categories, including starts (14), tackles (59), interceptions (5) and passes defensed

A native of Waco, Texas, Cox was originally selected by the Broncos in the fifth round (137th overall) of the 2010 NFL Draft from Oklahoma State University, where he recorded 36 starts in four years and earned first-team All-Big 12 Conference honors. He also garnered All-America recognition as a returner, capping a career in which he scored six touchdowns (four kickoff returns, two punt returns).

### 2016 Highlights:

- > At Detroit (9/18), registered two tackles and an interception. With the Lions driving to try and win the game in the final minute of the fourth quarter, he sealed the Titans victory by picking off a pass by Matthew Stafford. The interception was the eighth of Cox's career and his second as a member of the Titans.
- > Against Oakland (9/25), recorded six tackles and one pass defensed.
- At Houston (10/2), posted four tackles, two passes defensed and an interception. In the third quarter, he intercepted a Brock Osweiler pass that was intended for wide receiver DeAndre Hopkins. Cox was part of a unit that helped limit Hopkins to one reception for four yards.

### Cox's Career Regular Season Statistics:

Year	Team	GP	GS 1	<b>Tackle</b>	Sack	TFL	QBP	Int	PD	FF	FR
2010	Den	15	9	55	0.0	NA	NA	1	14	2	0
2012	SF	16	0	14	0.0	NA	NA	0	2	0	0
2013	SF/Sea	a 11	0	7	0.0	NA	NA	0	0	0	0
2014	SF	15	14	59	0.0	NA	NA	5	18	0	2
2015	Ten	13	13	31	0.0	0	0	1	7	0	0
2016	Ten	4	4	12	0.0	0	0	2	4	0	0
Totals		74	40	178	0.0	-	-	9	45	2	2





ROSTERS

### Cox's Regular Season Single-Game Highs:

Tackles - 8 at Kansas City (12/5/10)

Interceptions - 1 (Nine times, last at Houston, 10/2/16)

Pass Defensed - 4 (Twice, last vs. Philadelphia, 9/28/14)

Forced Fumbles - 1 (Twice, last vs. San Diego 1/2/11)

Forced Recoveries - 1 at Arizona (9/21/14)

# #23 • CB BRICE McCAIN

### CLICK FOR COMPLETE BIO (PDF)

Cornerback **Brice McCain** (5-9, 190) is in his eighth NFL season and his first campaign with the Titans. He was signed by the Titans as an unrestricted free agent on March 2, 2016.

McCain, who has experience playing outside at cornerback and as a nickel corner, was originally selected by the Houston Texans in the sixth round (188th overall) of the 2009 NFL Draft. He spent his



first five NFL campaigns as a member of the Houston Texans and then played with the Pittsburgh Steelers in 2014 and Miami Dolphins in 2015. His career totals in his first seven seasons included 168 tackles, nine interceptions, 49 passes defensed, a fumble recovery and 19 special teams stops in 100 games (30 starts).

McCain has been a part of three division-winning teams in his career. His Texans teams won the AFC South in 2011 and 2012, and he helped the Steelers win the AFC North in 2014.

In 2015, McCain saw action in 14 games in his only season in Miami and set a career high with 11 starts. He tallied 39 tackles, one interception and 10 passes defensed.

In 2014, playing under current Titans defensive coordinator Dick LeBeau, McCain played in 14 games for the Steelers and registered a career-best three interceptions.

A native of Terrell, Texas, McCain played four seasons at the University of Utah, registering 49 games played and 39 starts. He earned All-Mountain West Conference honors as a defensive back in 2007 and 2008 and as a kick returner in 2006.

### 2016 Highlights:

- > Against Minnesota (9/11), made his regular season Titans debut and notched four tackles and one pass defensed.
- > At Detroit (9/18), started in the nickel defense and tallied one tackle.
- > Against Oakland (9/25), posted two tackles and a pass defensed.
- > At Houston (10/2), registered two tackles.

### McCain's Career Regular Season Statistics:

Team	GP	GS	Tackle	Sack	TFL	QBP	Int	PD	FF	<u>FR</u>
Hou	16	1	11	0.0	NA	NA	1	3	0	0
Hou	12	3	22	0.0	NA	NA	0	2	0	0
Hou	16	0	25	0.0	NA	NA	2	13	0	0
Hou	12	2	19	0.5	NA	NA	1	8	0	0
Hou	16	4	28	0.0	NA	NA	1	7	0	0
Pit	14	9	24	0.0	NA	NA	3	6	0	1
Mia	14	11	39	0.0	NA	NA	1	10	0	0
Ten	4	1	9	0.0	0	0	0	2	0	0
	104	31	177	0.5	NA	NA	9	51	0	1
	Hou Hou Hou Hou Hou Pit Mia Ten	Hou 16 Hou 12 Hou 16 Hou 12 Hou 16 Pit 14 Mia 14 Ten 4	Hou 16 1 Hou 12 3 Hou 16 0 Hou 12 2 Hou 16 4 Pit 14 9 Mia 14 11 Ten 4 1	Hou 16 1 11 Hou 12 3 22 Hou 16 0 25 Hou 12 2 19 Hou 16 4 28 Pit 14 9 24 Mia 14 11 39 Ten 4 1 9	Hou         16         1         11         0.0           Hou         12         3         22         0.0           Hou         16         0         25         0.0           Hou         12         2         19         0.5           Hou         16         4         28         0.0           Pit         14         9         24         0.0           Mia         14         11         39         0.0           Ten         4         1         9         0.0	Hou         16         1         11         0.0         NA           Hou         12         3         22         0.0         NA           Hou         16         0         25         0.0         NA           Hou         12         2         19         0.5         NA           Hou         16         4         28         0.0         NA           Pit         14         9         24         0.0         NA           Mia         14         11         39         0.0         NA           Ten         4         1         9         0.0         0	Hou         16         1         11         0.0         NA         NA           Hou         12         3         22         0.0         NA         NA           Hou         16         0         25         0.0         NA         NA           Hou         12         2         19         0.5         NA         NA           Hou         16         4         28         0.0         NA         NA           Pit         14         9         24         0.0         NA         NA           Mia         14         11         39         0.0         NA         NA           Ten         4         1         9         0.0         0         0	Hou         16         1         11         0.0         NA         NA         1           Hou         12         3         22         0.0         NA         NA         0           Hou         16         0         25         0.0         NA         NA         2           Hou         12         2         19         0.5         NA         NA         1           Hou         16         4         28         0.0         NA         NA         1           Pit         14         9         24         0.0         NA         NA         3           Mia         14         11         39         0.0         NA         NA         1           Ten         4         1         9         0.0         0         0         0	Hou         16         1         11         0.0         NA         NA         1         3           Hou         12         3         22         0.0         NA         NA         0         2           Hou         16         0         25         0.0         NA         NA         2         13           Hou         12         2         19         0.5         NA         NA         1         8           Hou         16         4         28         0.0         NA         NA         1         7           Pit         14         9         24         0.0         NA         NA         3         6           Mia         14         11         39         0.0         NA         NA         1         10           Ten         4         1         9         0.0         0         0         0         0         2	Hou         16         1         11         0.0         NA         NA         1         3         0           Hou         12         3         22         0.0         NA         NA         0         2         0           Hou         16         0         25         0.0         NA         NA         2         13         0           Hou         12         2         19         0.5         NA         NA         1         8         0           Hou         16         4         28         0.0         NA         NA         1         7         0           Pit         14         9         24         0.0         NA         NA         3         6         0           Mia         14         11         39         0.0         NA         NA         1         10         0           Ten         4         1         9         0.0         0         0         0         0         2         0

# McCain's Regular Season Single-Game Highs:

Tackles - 8 at Kansas City (12/5/10)

Interceptions - 1 (Seven times, last vs. Indianapolis, 9/27/15)

Pass Defensed - 4 (Twice, last vs. Philadelphia, 9/28/14)

Forced Fumbles - 1 (Twice, last vs. San Diego 1/2/11)

Forced Recoveries - 1 at Arizona (9/21/14)

# #30 • CB JASON McCOURTY

# **CLICK FOR COMPLETE BIO (PDF)**

Cornerback **Jason McCourty** (6-0, 193) completed his seventh NFL season in 2015. He was selected by the Titans in the sixth round (203rd overall) of the 2009 NFL Draft, and in 2012, he was rewarded for his play with a multi-year contract extension that keeps him under contract through 2017.

McCourty's 2015 season came to an end when he was placed on injured reserve on Nov. 17 due to

a groin injury, which affected him as early as training camp. He was limited to four games, in which he totaled 16 tackles and a pass defensed.

In 2014, McCourty marked his third consecutive season to start all 16 games. He led the team with three interceptions and 13 passes defensed and added 85 tackles, a tackle for loss, two forced fumbles and a fumble recovery for a touchdown.

From the time he became a full-time starter in 2011 through 2014, McCourty led the Titans in passes defensed (59) and tied for first in interceptions (nine).

In 2012, the cornerback was named by his peers as a team captain for the first time. He responded by starting all 16 games for the first time in his career and tying for the team lead with four interceptions. He also led the squad and set a career high with 17 passes defensed. His 93 tackles finished tied for third on the defense, and he added four tackles for loss, a forced fumble and a fumble recovery.

In 2011, McCourty recorded 15 starts and a career-high 107 tackles. His tackle total ranked second on the team. He also led the squad with 13 passes defensed and tied for the lead with two interceptions. He also recovered a blocked punt for a touchdown.

In 2010, he grabbed a starting spot out of training camp before suffering an injury early in the season and missing four games. McCourty returned to the lineup and started three of the team's final four games and finished his second pro campaign with two interceptions and 13 passes defensed.

As a rookie in 2009, McCourty gained three games of starting experience in the first half of the season due to multiple injuries in the secondary. He also finished third on the team with 12 special teams tackles during his rookie campaign.

In a four-year career at Rutgers, McCourty totaled 150 tackles, 7.5 tackles for loss, two interceptions, 20 passes defensed and two fumble recoveries in 47 games. He also had a 25.8-yard average on 17 kickoff returns.

The Nyack, N.Y., native has an identical twin brother, Devin, who plays cornerback for the New England Patriots.

### 2016 Highlights:

- > Against Minnesota (9/11), posted three tackles and added a team-high two passes defensed.
- At Detroit (9/18), registered five tackles and a pass defensed.



- > Against Oakland (9/25), registered seven tackles and a team-high three passes defensed. In the fourth quarter, he defended a Derek Carr pass that was intended for Michael Crabtree. After the ball was tipped, linebacker Avery Williamson caught it to record an interception.
- > At Houston (10/2), recorded four tackles and an interception. In the second quarter, he fought off intended receiver DeAndre Hopkins to pick off a pass by Brock Osweiler. It was McCourty's 12th career interception and his first since Nov. 17, 2014 against the Pittsburgh Steelers. The Titans scored a touchdown on the subsequent drive. He was part of a unit that helped limit Hopkins to one reception for four yards.

# McCourty's Career Regular Season Statistics:

Year	GP	GS	Tackle	Sack	TFL	QBP	Int	PD	FF	FR
2009	15	3	30	0.0	1	0	0	0	1	0
2010	12	6	45	0.0	1	0	2	13	0	0
2011	15	15	107	1.0	0	0	2	13	1	1
2012	16	16	93	0.0	4	0	4	17	1	1
2013	16	16	77	0.0	2	0	0	16	1	1
2014	16	16	85	0.0	1	0	3	13	2	1
2015	4	4	16	0.0	0	0	0	1	0	0
2016	4	4	19	0.0	0	0	1	7	0	0
Totals	98	80	472	1.0	9	0	12	80	6	4

### McCourty's Regular Season Single-Game Highs:

Tackles - 13 vs. Houston (10/23/11)

Interceptions - 2 (Twice, last at Kansas City, 9/7/14)

Sacks - 1 at Jacksonville (9/11/11)

Passes Defensed - 4 vs. Jacksonville (12/30/12)

Forced Fumble - 1 (Six times, last at Houston, 11/30/14) Fumble Recovery - 1 (Four times, last at Houston, 11/30/14)

# **MORE TITANS CORNERBACKS**

### 36 - CB LeSHAUN SIMS

- LeShaun Sims (6-0, 203) was selected by the Titans in the fifth round (157th overall) of the 2016 NFL Draft.
- The Titans traded up in the fifth round of the draft to secure Sims, dealing sixth-round choices in 2016 and 2017 to the Denver Broncos and getting a fifth-rounder (Reed) and a seventh-round pick in return.
- In four seasons at Southern Utah, he appeared in 47 total games with 46 starts, including starts in every game during his final three seasons. His career totals included 220 tackles, eight interceptions, 27 passes defensed, one forced fumble, five fumble recoveries and four tackles for loss.
- In 2015, Sims was a first-team All-Big Sky performer, finishing the campaign with a pair of interceptions and 54 tackles. He helped the Thunderbirds win the conference title.
- He is a native of Las Vegas, Nev.

### 2016 Highlights:

> At Houston (10/2), made his NFL regular season debut and recorded a tackle on special teams.

### 28 - CB CODY RIGGS

- ➤ Cody Riggs (5-9, 187) was signed by the Titans as an undrafted free agent on May 11, 2015. He became the first undrafted cornerback in the "Titans era" (1999–present) to make the team's initial 53-man roster.
- As a rookie in 2015, he appeared in 11 games and totaled six tackles, one tackle for loss, two passes defensed and six special teams tackles.
- > Riggs played his final collegiate season at Notre Dame and totaled 36 tackles and four passes defensed in 11 starts at cornerback.
- > He spent his first four college seasons at the University of Florida, playing in 41 games with 26 starts. With the Gators, he amassed 107 tackles, nine passes defensed and nine tackles for loss.
- In 2013, he returned from injury to start all 12 games at safety at Florida after converting from cornerback. He finished fourth on the team with 51 tackles and added 10 tackles for loss and a sack.
- ➤ He earned a bachelor's degree at Florida and a Master's at Notre Dame.
- Riggs is a native of Fort Lauderdale, Fla.

## 2016 Highlights:

> At Detroit (9/18), as a gunner, caught Brett Kern's 37-yard punt to pin the Lions at their own one-yard line.



# **TITANS SAFETIES**

No.	Name	Ht	Wt	Exp	College
31	Byard, Kevin	5-11	212	R	Middle Tennessee St.
25	Johnson, Rashad	5-11	204	8	Alabama
35	Riley, Curtis	6-0	190	2	Fresno State
21	Searcy, Da'Norris	5-11	207	6	North Carolina
24	Stafford, Daimion	6-1	218	4	Nebraska

# #31 • S KEVIN BYARD

### CLICK FOR COMPLETE BIO (PDF)

Safety Kevin Byard (5-11, 212) is in his rookie season. He was selected by the Titans with the first pick of the third round (64th overall) in the 2016 NFL

During a four-year career at Middle Tennessee State University, he appeared in 49 games and notched 46 starts at safety while becoming one of the most prolific defenders in school history. He set



school records with 19 career interceptions, 377 interception return yards and four interception returns for touchdowns, and he finished sixth in MTSU history with 312 career tackles. In total, he had a hand in 25 turnovers (19 interceptions, five forced fumbles and one fumble recovery) during his career and added 17 career passes defensed and five tackles for loss. He was twice named first-team All-Conference USA.

As a senior in 2015, Byard appeared in 12 games with nine starts as a permanent team captain and was named first-team All-Conference USA for the second consecutive year. He ranked fourth on the team with 66 tackles and led the squad with four interceptions and six additional pass breakups.

The Lithonia, Ga., native set a career high in college with six interceptions as a junior and forced to fumbles the same season.

### 2016 Highlights:

- > Against Minnesota (9/11), made his regular season debut and posted three tackles, including a tackle for loss. He added a stop on special teams.
- > At Detroit (9/18), registered two tackles at safety and tied for the team lead with two stops on special teams.
- Against Oakland (9/25), tallied three tackles on defense and added one stop on special teams.
- > At Houston (10/2), posted a tackle.

### Byard's 2016/Career Statistics:

Year	GP	GS	Tackle	Sack	TFL	QBP	Int	PD	FF	FR
2016	4	0	9	0.0	1	0	0	0	0	0

### Byard's Regular Season Single-Game Highs:

Tackles - 3 (Twice, last vs. Oakland, 9/25/16)



Byard's College Statistics (Middle Tennessee State University):

Dyaru S	COILE	ge o	เสเเรเเตร	(whate	remi	:5566	State	UIIIV	rersity
Year	GP	GS	Tackle	Sack	TFL	Int	PD	FF	FR
2012	12	12	74	0.0	0	4	2	2	0
2013	13	13	106	0.0	1	5	5	1	1
2014	12	12	66	0.0	3	6	4	2	0
2015	12	9	66	0.0	1	4	6	0	0
Totals	49	46	312	0.0	5	19	17	5	1

# #25 • S RASHAD JOHNSON

### CLICK FOR COMPLETE BIO (PDF)

Safety **Rashad Johnson** (5-11, 204) is in his eighth NFL season and his first campaign with the Titans. He was signed by the Titans as an unrestricted free agent on March 30, 2016.

Johnson spent his first seven NFL seasons with the Arizona Cardinals after being selected in the third round of the 2009 NFL Draft. He saw action at both free and strong safety during his time with the



Tennessee Titans at Miami Dolphins

Cardinals. In 100 career games (51 starts), he collected 330 tackles, 15 interceptions, 26 passes defensed, one sack, four fumble recoveries, one forced fumble and 49 special teams tackles. He returned three interceptions for touchdowns.

In 2015, Johnson played in 14 games (all starts) and tied for the team lead with a career-high five interceptions, a total that also tied for sixth place in the NFL. He added 59 tackles, eight passes defensed, two tackles for loss, one fumble recovery and five special teams stops. In the playoffs, he started both of the team's games and recorded eight tackles and his first career postseason interception.

Johnson famously lost the tip of his left middle finger in a game against the New Orleans Saints on Sept. 22, 2013. He returned to action three weeks later, and from that time through the end of the 2015 season, his 12 interceptions tied for second in the NFL among all players, trailing only **Reggie Nelson's** 13 thefts.

A native of Sulligent, Ala., Johnson was a walk-on running back at the University of Alabama who went on to become a two-time team captain as a free safety. Only seven previous Crimson Tide players were elected captain for two seasons. He was a unanimous All-SEC first-team selection as a senior in 2008.

### 2016 Highlights:

- > Against Minnesota (9/11), posted four tackles in his regular season Titans debut.
- > At Detroit (9/18), notched a pair of tackles, including a tackle for loss.
- > Against Oakland (9/25), registered five tackles.
- At Houston (10/2), recorded seven tackles and a pass defensed.

### Johnson's Career Regular Season Statistics:

Year	Team	GP	GS	<u>Tackle</u>	Sack	TFL	QBP	Int	PD	FF	<u>FR</u>
2009	Ari	10	1	19	0.0	NA	NA	0	1	0	0
2010	Ari	16	1	43	0.0	NA	NA	1	5	1	0
2011	Ari	16	9	49	0.0	NA	NA	0	1	0	1
2012	Ari	15	3	15	0.0	NA	NA	2	0	0	1
2013	Ari	13	7	53	0.0	NA	NA	3	5	0	0
2014	Ari	16	16	92	1.0	NA	NA	4	6	0	1
2015	Ari	14	14	59	0.0	NA	NA	5	8	0	1
2016	Ten	4	4	18	0.0	1	0	0	1	0	0
<b>Totals</b>		104	55	348	1.0	NA	NA	15	27	1	4

### Johnson's Regular Season Single-Game Highs:

Tackles - 10 (Twice, last vs. Philadelphia, 10/26/14)

**Sacks -** 1 at N.Y. Giants (9/14/14)

Interceptions - 2 (Three times, last at Detroit, 10/11/15)

Interception Long - 88t at Atlanta (11/30/14)

Passes Defensed - 4 vs. Philadelphia (10/26/14)

Forced Fumble - 1 vs. Denver (12/12/10)

Fumble Recovery - 1 (Four times, last at Detroit 10/11/15)

# #21 • S DA'NORRIS SEARCY

### **CLICK FOR COMPLETE BIO (PDF)**

Safety **Da'Norris Searcy** (5-11, 207) completed his fifth NFL season and his first season with the Titans in 2015. He was signed as an unrestricted free agent on March 12, 2015.

During his first season in Tennessee, he appeared in 15 games with 13 starts. He totaled 54 tackles, a half sack, one quarterback pressure, one interception and four passes defensed.



Searcy arrived in Tennessee after spending four years with the Buffalo Bills, who selected him in the fourth round (100th overall) of the 2011 NFL Draft. His career totals in Buffalo included 23 starts and 62 total games played, and he amassed 195 tackles, four sacks, five interceptions, two touchdowns (one interception return/one fumble return), 13 passes defensed, 10 tackles for loss, three forced fumbles, three fumble recoveries and 18 special teams stops.

He became a full-time starter in his final two seasons in Buffalo, totaling 3.5 sacks and 69 tackles in 2013 and a career-high three interceptions and 58 stops the following year.

At the University of North Carolina, the Decatur, Ga., native notched 23 starts in 48 games as a two-year starter at strong safety and the team's leading return man. He finished his Tar Heel career with 106 tackles, two sacks and five interceptions, and he returned 35 punts for 440 yards and 20 kickoffs for 484 yards.

### 2016 Highlights:

- > Against Minnesota (9/11), registered six tackles, including a pair of tackles for loss, in his regular season Titans debut. He added a pass defensed.
- > At Detroit (9/18), recorded five tackles and a pass defensed.
- Against Oakland (9/25), notched five tackles.
- > At Houston (10/2), he was inactive with an ankle injury.

### Searcy's Career Regular Season Statistics:

Year	Team	GP	GS	Tackle	Sack	TFL	QBP	Int	PD	FF	FR
2011	Buf	16	3	29	0.0	0	0	1	1	0	0
2012	Buf	15	0	35	0.0	4	0	0	1	2	0
2013	Buf	16	7	69	3.5	5	3	1	7	0	1
2014	Buf	15	13	58	0.5	1	2	3	5	1	1
2015	Ten	15	13	54	0.5	0	1	1	4	0	0
2016	Ten	3	3	16	0.0	2	0	0	2	0	0
Totals		80	39	261	4.5	12	6	6	20	3	2

### Searcy's Regular Season Single-Game Highs:

Tackles - 16 vs. Cincinnati (10/13/13)

Interceptions - 2 vs. Cleveland (11/30/14)

Sacks - 1 (Three times, last vs. Miami, 12/22/13)

Forced Fumble - 1 (Three times, last at Miami, 11/13/14)

Fumble Recovery - 1 (Twice, last at Houston, 9/28/14)

Passes Defensed - 4 vs. Baltimore (9/29/13)



# #24 • S DAIMION STAFFORD

### **CLICK FOR COMPLETE BIO (PDF)**

Safety **Daimion Stafford** (6-1, 218) is in his fourth NFL season. He was selected by the Titans in the seventh round (248th overall) of the 2013 NFL Draft.

During his first three seasons (2013–2015), Stafford appeared in all but one game as a key member of the special teams corps and as a reserve safety. His 34 special teams tackles during that time led the Titans.



In 2015, he played in all 16 games with two starts. He totaled 20 tackles, one sack, one quarterback pressure, one tackle for loss and five passes defensed. He also ranked fourth on the team with nine special teams tackles.

In 2014, he played in 15 games and led the team with 13 special teams tackles. He also tallied 33 tackles, a sack, two quarterback pressures, two tackles for loss, three passes defensed and an interception as a reserve on defense.

As a rookie in 2013, Stafford played in all 16 games, primarily in a special teams role. He finished fourth on the team with 12 special teams tackles and added a forced fumble on special teams and a tackle on defense.

The Riverside, Calif., native played two seasons at Nebraska (2011-12) after spending a pair of seasons (2009-10) at Chaffey College in Rancho Cucamonga, Calif. At Nebraska, he started 26 of 27 games and totaled 176 tackles, 1.5 sacks, a quarterback pressure, seven tackles for loss, four interceptions, 17 passes defensed, three forced fumbles and two fumble recoveries. As a senior, he earned first-team All-Big Ten honors after leading the team with four interceptions and ranking second on the squad with 96 tackles.

### 2016 Highlights:

- > Against Minnesota (9/11), registered three tackles.
- ➤ At Detroit (9/18), recorded four tackles, one tackle for loss and one pass defensed.
- > Against Oakland (9/25), tallied three tackles.
- > At Houston (10/2), started at safety and set a career high with seven tackles.

### Stafford's Career Regular Season Statistics:

Year	GP	GS	Tackle	Sack	TFL	QBP	Int	PD	FF	FR	
2013	16	0	1	0.0	0	0	0	0	0	0	
2014	15	0	33	1.0	2	2	1	3	0	0	
2015	16	2	20	1.0	1	1	0	5	0	0	
2016	4	1	17	0.0	1	0	0	1	0	0	
Totals	51	3	71	2.0	4	3	1	9	0	0	

### Stafford's Regular Season Single-Game Highs:

Tackles - 7 at Houston (10/2/16)

Interceptions - 1 at Philadelphia (11/23/14) Sacks - 1 (Twice, last vs. Carolina, 11/15/15)

Special Teams Tackles - 3 at Kansas City (9/7/14)

# **MORE TITANS SAFETIES**

# 35 - DB CURTIS RILEY

- > Curtis Riley (6-0, 190) was originally signed by the Titans as an undrafted free agent on May 11, 2015.
- > He was promoted from the practice squad to the 53-man roster on Sept. 22 2016
- > An ankle injury he suffered during his rookie training camp caused him to spent the entire 2015 season on injured reserve.
- ➤ In two seasons at Fresno State, Riley played in 26 games with 19 starts, totaling 106 tackles, 10 tackles for loss, one interception, 16 passes defensed, two forced fumbles, one fumble recovery, two quarterback hurries and one sack.
- ➤ As a senior in 2014, he played in 13 games with eight starts. His 53 tackles ranked ninth on the team, and he had 4.5 tackles for a loss on the season, the second most from any defensive back on the team. He also had a team-high eight pass breakups.
- > Prior to his time at Fresno State, Riley spent time at Mars Hill College (2010) and Fullerton College (2012).
- > Riley is a native of Orlando, Fla.



# #6 • P BRETT KERN

### **CLICK FOR COMPLETE BIO (PDF)**

Punter **Brett Kern** (6-2, 214) is in his ninth NFL season and his seventh full campaign with the Titans. He was claimed off waivers by the Titans in 2009.

During his time in Tennessee, Kern has placed his name at the top of most of the franchise's leaderboards at his position. At the end of the 2015 campaign, he ranked as the team's all-time career



leader in both gross punting average (45.3 yards) and net punting average (40.1). He punted 535 times in a Titans uniform from 2009–2015, second all-time for the franchise behind **Craig Hentrich's** 861 punts.

In 2015, Kern continued his assault on the team's all-time punting records and accomplished a first-of-its-kind NFL feat, becoming the first punter in league history to record 80 or more punts, a net average of 40 yards, and one or zero touchbacks in a single season. His season totals included 88 punts (tied for fifth place in franchise history), a 47.4-yard gross average (second in franchise history), a 40.3 net average (third in franchise history), a career-high 34 punts inside the 20 (third in franchise history) and only one touchback (career low).

In 2014, Kern launched a career-high 88 total punts for a gross average of 46.8 yards and a net average of 40.8 yards, which broke his own single-season team record (40.4-yard net average in 2012). He owns the top five net punting seasons in franchise history and six of the team's top eight net punting seasons.

Kern produced one of the best punting seasons in team history in 2012. He set franchise records with a gross punting average of 47.6 yards and a net punting average of 40.4 yards (he broke the mark in 2014). Thirty of his 81 punts were placed inside the opponent's 20-yard line (37.0 percent).

Kern's 2011 statistics included 86 punts for a gross average of 43.6 yards. His net average of 39.4 yards set a then-career high and then-franchise record, narrowly beating out **Craig Hentrich's** previous franchise record of 39.2 net yards per punt in 1998.

Kern was claimed by the Titans off waivers from the Denver Broncos on Oct. 27, 2009. He spent the entire 2008 season and the first six games of 2009 campaign in Denver, totaling 73 punts and a 46.5-yard average in 22 games with the Broncos.

In 2008, Kern ranked fifth in the league with a 46.7-yard punting average that marked the third-best season total by a Bronco in club history. At the time, his punting average was the best in NFL history by a rookie. He was named to the All-Rookie team by Pro Football Weekly/PFWA and The Sporting News.

The Grand Island, N.Y., native was originally signed by the Broncos as

Tennessee Titans at Miami Dolphins



a rookie free agent on April 28, 2008, following four seasons at the University of Toledo.

### 2016 Highlights:

- ➤ Against Minnesota (9/11), averaged 46.2 yards on five punts (38.4 net) with one touchback and one punt placed inside the 20. He booted a 64-yard punt in the fourth quarter, his longest since Dec. 28, 2014.
- ➤ At Detroit (9/18), averaged 47.3 yards on three punts (39.7 net) with one punt placed inside the 20. In the second quarter, he pinned the Lions deep in their own territory when Cody Riggs caught his 37-yard punt at the one-yard line.
- > Against Oakland (9/25), averaged 51.8 gross yards and 45.5 net yards on six punts with three punts inside the 20. In the third quarter, he pinned the Raiders at their own 10-yard line with a 62-yard punt that went out of bounds.
- ➤ At Houston (10/2), averaged 51.4 gross yards and 30.6 net yards on five punts with one punt inside the 20. In the first quarter, he booted a 71-yard punt, marking his fourth career punt of at least 70 yards. It was his longest punt since a career-long 79-yarder against Indianapolis on Dec. 28, 2014.

### Kern's Career Regular Season Statistics:

Team	GP	No	Yds	Avg	Lg	TB	In20	Net
Den	16	46	2,150	46.7	64	4	13	37.8
Den/Ten	16	64	2,910	45.5	67	10	27	38.5
Ten	16	77	3,302	42.9	68	4	24	39.1
Ten	16	86	3,747	43.6	64	7	31	39.4
Ten	16	81	3,855	47.6	71	5	30	40.4
Ten	16	78	3,386	43.4	63	2	32	39.7
Ten	16	88	4,118	46.8	79	7	28	40.8
Ten	16	88	4,175	47.4	61	1	34	40.3
Ten	4	19	941	49.5	71	2	6	38.8
	132	627	28,584	45.6	79	42	225	39.6
	Den Den/Ten Ten Ten Ten Ten Ten Ten	Den     16       Den/Ten     16       Ten     4	Den     16     46       Den/Ten     16     64       Ten     16     86       Ten     16     81       Ten     16     78       Ten     16     88       Ten     16     88       Ten     4     19	Den         16         46         2,150           Den/Ten         16         64         2,910           Ten         16         77         3,302           Ten         16         86         3,747           Ten         16         81         3,855           Ten         16         78         3,386           Ten         16         88         4,118           Ten         16         88         4,175	Den         16         46         2,150         46.7           Den/Ten         16         64         2,910         45.5           Ten         16         77         3,302         42.9           Ten         16         86         3,747         43.6           Ten         16         81         3,855         47.6           Ten         16         78         3,386         43.4           Ten         16         88         4,118         46.8           Ten         16         88         4,175         47.4           Ten         4         19         941         49.5	Den         16         46         2,150         46.7         64           Den/Ten         16         64         2,910         45.5         67           Ten         16         77         3,302         42.9         68           Ten         16         86         3,747         43.6         64           Ten         16         81         3,855         47.6         71           Ten         16         78         3,386         43.4         63           Ten         16         88         4,118         46.8         79           Ten         16         88         4,175         47.4         61           Ten         4         19         941         49.5         71	Den         16         46         2,150         46.7         64         4           Den/Ten         16         64         2,910         45.5         67         10           Ten         16         77         3,302         42.9         68         4           Ten         16         86         3,747         43.6         64         7           Ten         16         81         3,855         47.6         71         5           Ten         16         78         3,386         43.4         63         2           Ten         16         88         4,118         46.8         79         7           Ten         16         88         4,175         47.4         61         1           Ten         4         19         941         49.5         71         2	Den         16         46         2,150         46.7         64         4         13           Den/Ten         16         64         2,910         45.5         67         10         27           Ten         16         77         3,302         42.9         68         4         24           Ten         16         86         3,747         43.6         64         7         31           Ten         16         81         3,855         47.6         71         5         30           Ten         16         78         3,386         43.4         63         2         32           Ten         16         88         4,118         46.8         79         7         28           Ten         16         88         4,175         47.4         61         1         34           Ten         4         19         941         49.5         71         2         6

### Kern's Regular Season Single-Game Highs:

Punts - 10 vs. N.Y. Jets (12/17/12)

Yards - 427 vs. Houston (12/27/15)

Gross Avg. - 56.0 vs. Oakland (11/23/08)

Net Avg. - 49.0 at Jacksonville (11/25/12)

Long Punt - 79 vs. Indianapolis (12/28/14)

In20 - 7 vs. Houston (12/27/15)

### FRANCHISE CAREER PUNTING LEADERS

**Brett Kern** is the all-time career leader in Titans/Oilers history in both gross punting average and net punting average. He ranks second in team annals in career punts, behind only **Craig Hentrich** (861).

# Highest career gross punting average, franchise history (minimum 250 punts):

Pla	yer	Years	Gross Avg.		
1.	Brett Kern	2009-2016	45.5		
2.	<b>Greg Montgomery</b>	1988-1993	43.6		
3.	Craig Hentrich	1998-2009	42.9		
4.	Jim Norton	1960-1968	42.1		
5.	Cliff Parsley	1977-1982	39.8		
6.	Dan Pastorini	1971-1979	39.7		

Highest career <u>net</u> punting average, franchise history (since 1976, minimum 250 punts):

Pla	yer	Years	Net Avg.		
1.	Brett Kern	2009-2016	40.0		
2.	Craig Hentrich	1998-2009	37.2		
3.	Greg Montgomery	1988-1993	36.6		
4.	Cliff Parsley	1977-1982	32.3		

### Most career punts, franchise history:

Pla	yer	Years	Punts		
1.	Craig Hentrich	1998-2009	861		
2.	Brett Kern	2009-2016	554		
3.	Jim Norton	1960-1968	522		

# **NET AVERAGE IN A SEASON, TEAM HISTORY**

Titans punter **Brett Kern** owns the top five net punting seasons in franchise history and six of the team's top eight net punting seasons.

In 2014, he broke the franchise record for net punting average for the third time, posting a mark of 40.76 yards. He originally set the club mark in 2011 with a 39.37-yard net average, eclipsing **Craig Hentrich's** 1998 net average of 39.22 yards. Then, in 2012, he produced a 40.36-yard net average, and in 2015, he averaged 40.34 net yards per attempt.

### Highest single-season net punting average, franchise history:


Play	yer	Year	Net Average
1.	Brett Kern	2014	40.76
2.	Brett Kern	2012	40.36
3.	Brett Kern	2015	40.34
4.	Brett Kern	2013	39.70
5.	Brett Kern	2011	39.37
6.	Craig Hentrich	1998	39.22
7.	Greg Montgomery	1993	39.13
8.	Brett Kern	2010	39.06
9.	Craig Hentrich	1999	38.10
10.	Craig Hentrich	2004	37.99

# SINGLE-SEASON GROSS AVG., TEAM HISTORY

In 2012, **Brett Kern** set a new franchise record with a gross punting average of 47.59 yards. He topped **Craig Hentrich's** previous record of 47.22 yards, set in 1998.

### Highest single-season gross punting average, franchise history:

Pla	yer	Year	Gross Average
1.	Brett Kern	2012	47.59
2.	Brett Kern	2015	47.44
2.	Craig Hentrich	1998	47.22
3.	Greg Montgomery	1992	46.92
4.	Brett Kern	2014	46.80
5.	Greg Montgomery	1993	45.59
6.	Reggie Roby	1996	44.37



**GAME PREVIEW** 

# SINGLE-GAME NET AVERAGE, TEAM HISTORY

Brett Kern owns 14 of the franchise's top 18 net punting performances (since 1976).

Highest single-game net punting average, since 1976 (min. 4 punts):

					Gross			Net
Play	ver	Date	Opp	Punt	Avg	TB	In20	Avg
1.	Greg Montgomery	09/19/93	SD	5	57.6	1	0	49.8
2.	<b>Greg Montgomery</b>	12/27/92	Buf	5	59.2	1	2	49.4
3.	Brett Kern	11/25/12	Jax	4	50.3	0	1	49.0
4.	Brett Kern	11/09/14	Bal	8	51.8	0	0	48.8
5.	Brett Kern	10/26/14	Hou	6	51.7	0	2	48.7
6.	Brett Kern	09/16/12	SD	7	51.6	1	3	48.6
7.	Craig Hentrich	11/04/01	Jac	4	57.5	0	2	48.5
8.	Brett Kern	11/11/12	Mia	4	52.0	0	3	48.0
9.	Brett Kern	12/20/15	NE	5	54.4	0	1	47.2
10.	Brett Kern	01/03/16	Ind	6	50.0	0	2	47.0
11.	Brett Kern	09/15/13	Hou	8	47.8	0	1	46.6
12.	Brett Kern	01/03/10	Sea	4	53.5	1	1	46.5
13.	Brett Kern	11/08/15	NO	5	50.6	0	2	46.4
14.	Craig Hentrich	09/20/09	Hou	4	49.8	0	1	46.3
15.	Brett Kern	12/28/14	Ind	7	54.7	1	3	46.1
16.	Brett Kern	11/01/15	Hou	7	49.9	0	3	45.9
17.	Brett Kern	01/01/12	Hou	6	47.7	0	4	45.8
	Brett Kern	12/04/11	Buf	5	47.8	0	4	45.8

# #87 • WR/KR/PR MARC MARIANI

Wide receiver/returner Marc Mariani (6-1, 190) is in his seventh NFL season and his fifth campaign with the Titans. He rejoined the team as a free agent on Sept. 5, 2016, returning to where he spent his first four seasons.

During his first six NFL seasons, two of which were spent on injured reserve, Mariani averaged 9.5 yards per punt return and 25.0 yards per kickoff return. He recorded three career return touchdownstwo on punt returns and one on a kickoff return.



Mariani spent the previous two campaigns with the Chicago Bears. He played in 22 total games with the Bears, including five starts at wide receiver. His totals with the Bears included 22 receptions for 300 yards (all in 2015), 36 punt returns for 221 yards (6.1 avg.) and 36 kickoff returns for 928 yards (25.8 avg.).

During his first two NFL seasons, Mariani emerged as one of the NFL's top return men and one of the best at his job in franchise history.

In 2011, Mariani returned 46 punts (third in franchise history) for an average of 10.7 yards per return, which ranked sixth in the AFC and eighth in Titans/Oilers history. He also averaged 23.4 yards on 32 kickoff returns.

After winning a roster spot as a rookie in 2010, Mariani embarked on arguably one of the best seasons by a returner in franchise history and earned a Pro Bowl berth at the conclusion of his rookie year. He ranked fourth in the NFL and first among all rookies with a 12.2-yard punt return average, which also ranked sixth in franchise history. On kickoff returns, he was ninth in the NFL and second among rookies with a 25.5-yard average.

With a league-leading combined total of 1,859 yards on kickoff and punt returns in 2010, Mariani broke Derrick Mason's single-season franchise record, set in 2000, of 1,794 yards on returns. Mariani also broke a 47-year old franchise record by surpassing Bobby Jancik's 1963 total of 1,317 kickoff return yards.

Mariani was selected by the Titans in the seventh round of the 2010 NFL Draft as the 222nd overall player chosen in the draft.

A native of Havre, Mont., Mariani became the most prolific wide receiver in Montana Grizzlies history, setting records for career receiving yards (3,018), receiving touchdowns (29) and career all-purpose yards (5,441). He also averaged 15.1 yards per career punt return and 27.6 yards per kickoff return. En route to being named an Associated Press All-American as a senior, he set a school record with 1,479 yards on 80 receptions. He scored 15 total touchdowns in his final season, scoring 13 times on receptions and twice on returns.

### 2016 Highlights:

- Against Minnesota (9/11), totaled five kickoff returns for 118 yards (23.6) avg.) and added a 14-yard punt return. It marked his first time to return five kickoffs in a single game since he was a member of the Chicago Bears against the New Orleans Saints on Dec. 15, 2014.
- > At Detroit (9/18), returned one kickoff 19 yards and totaled nine yards on two punt returns.
- > Against Oakland (9/25), returned a punt 10 yards.
- > At Houston (10/2), totaled 27 yards on three punt returns (long of 17) and 99 yards on four kickoff returns (long of 33). On his second kickoff return, he became the sixth player in franchise history to reach 100 career kickoff returns.

### Mariani's Career Regular Season Receiving Statistics:

Year	GP	GS	Rec	Yds	Avg	Lg	TD			
2010	16	0	0	0	-	-	0			
2011	16	0	5	24	4.8	6	0			
2012	Injured Reserve									
2013			Injured	d Rese	rve					
2014	6	0	0	0	-	-	0			
2015	16	5	22	300	13.6	26	0			
2016	4	0	0	0	-	-	0			
<b>Totals</b>	58	5	27	324	12.0	26	0			

#### Mariani's Career Regular Season Return Statistics:

Year	PR	FC	Yds	Avg	Lg	TD	KR	Yds	Avg	Lg	TD
2010	27	17	329	12.2	87t	1	60	1,530	25.5	98t	1
2011	46	18	490	10.7	79t	1	32	748	23.4	49	0
2012				Ir	njured	Rese	rve				
2013				Ir	njured	Rese	rve				
2014	7	5	29	4.1	16	0	20	510	25.5	67	0
2015	29	22	192	6.6	20	0	16	418	26.1	47	0
2016	7	5	60	8.6	17	0	10	236	23.6	33	0
Totals	116	67	1 100	9.5	87t	2	138	3 442	24 9	981	1

### Mariani's Regular Season Single-Game Highs:

Receptions - 6 vs. Detroit (1/3/16)

Receiving Yards - 80 vs. Detroit (1/3/16)

Long Reception - 26 vs. San Francisco (12/6/15)

Punt Returns - 6 (Twice, last vs. Jacksonville, 12/24/11)

Punt Return Yards - 103 at Carolina (11/13/11)

Punt Return Long - 87t vs. Washington (11/21/10)

Punt Return Touchdown - 1 (Twice, last at Carolina, 11/13/11)

Kickoff Returns - 7 (Twice, last vs. Indianapolis, 12/9/10)

Kickoff Return Yards - 187 vs. Denver (10/3/10) Kickoff Return Long - 98t vs. Denver (10/3/10)

# MARIANI AMONG FRANCHISE LEADERS

Marc Mariani is in the top two in franchise history in both punt return average and kickoff return average.

Highest punt return average, franchise history (minimum 75 returns):

Play	er	Seasons	PR	FC	Yds	Avg	Lg	TD
1.	Billy Johnson	1974-1980			2,040	13.2	87t	5
2.	Marc Mariani	2010-11, 201	6 80	40	879	11.0	87t	2
3.	Derrick Mason	1997-2004	182	94	1,590	8.7	69t	2
4.	Willie Drewrey	1985-1993	104	45	771	7.4	25	0
5.	Carl Roaches	1980–1984	151	31	1,095	7.3	68	0

Highest kickoff return average, franchise history (minimum 75 returns):

Player		Seasons	KR	Yds	Avg	Lg	TD
1.	Bobby Jancik	1962-1967	158	4,185	26.5	61	0
2.	Marc Mariani	2010-11, 2016	102	2,514	24.6	98t	1
3.	Billy Johnson	1974-1980	121	2,902	24.0	81t	2
4.	Mel Gray	1995-1997	111	2,592	23.4	88	0
5.	Derrick Mason	1997-2004	156	3,496	22.4	101t	1
6.	Carl Roaches	1980-1984	150	3,276	21.8	97t	2
7.	Willie Drewrey	1985-1993	75	1,581	21.1	50	0
8.	Allen Pinkett	1986-1991	80	1,577	19.7	48	0

# 뉷 2016 Regular Season Week 5

# **MOST YARDS ON KICKOFF & PUNT RETURNS**

In 2010, **Marc Mariani** accumulated the most total return yards for a single season in franchise history.

Most total punt and kickoff return yards in a season, franchise history:

			Punt Ret	Kickoff Ret	Total Ret
Play	yer	Season	Yards	Yards	Yards
1.	Marc Mariani	2010	329	1,530	1,859
2.	Derrick Mason	2000	662	1,132	1,794
3.	Darius Reynaud	2012	410	1,240	1,650
4.	Mel Gray	1995	303	1,183	1,486
5.	Bobby Jancik	1963	145	1,317	1,462
6.	Mel Gray	1996	205	1,224	1,429
7.	Billy Johnson	1975	612	798	1,410
8.	Adam Jones	2005	272	1,127	1,399
9.	Chris Carr	2008	323	984	1,307
10.	Marc Mariani	2011	490	748	1,238

# **SEASON KOR YARDS, FRANCHISE HISTORY**

In 2010, **Marc Mariani** set a franchise record with 1,530 kickoff return yards.

Most kickoff return yards in a season, franchise history:

Pla	yer	Season	KR	Yds	Avg	Lg	TD
1.	Marc Mariani	2010	60	1,530	25.5	98t	1
2.	Bobby Jancik	1963	45	1,317	29.3	53	0
3.	Darius Reynaud	2012	53	1,240	23.4	105t	1
4.	Mel Gray	1996	50	1,224	24.5	88	0
5.	Bobby Wade	2006	50	1,194	23.9	48	0

# SEASON PR AVERAGE, FRANCHISE HISTORY

**Marc Mariani** owns two of the franchise's top 10 single-season punt return averages. His 2010 average of 12.2 yards ranks seventh, and his 2011 average of 10.7 yards ranks ninth.

Highest punt return average in a season, franchise history:

Pla	yer	Season	PR	FC	Yds	Avg	Lg	TD
1.	Billy Johnson	1977	35	8	539	15.4	87t	2
2.	Billy Johnson	1975	40	1	612	15.3	83t	3
3.	Billy Johnson	1974	30	3	409	13.6	49	0
4.	Darius Reynaud	2012	31	17	410	13.2	81t	2
5.	Derrick Mason	2000	51	17	662	13.0	69t	1
6.	Adam Jones	2006	34	3	440	12.9	90t	3
7.	Marc Mariani	2010	27	17	329	12.2	87t	1
8.	Justin McCareins	2003	29	17	330	11.4	58t	1
9.	Marc Mariani	2011	46	18	490	10.7	79t	1

# **#4 • K RYAN SUCCOP**

### **CLICK FOR COMPLETE BIO (PDF)**

Kicker **Ryan Succop** (6-2, 218) is in his eighth NFL season and his third campaign with the Titans. He was signed by the Titans as a free agent on Sept. 1, 2014.

During his second season in Tennessee, Succop connected on 14 of his 16 field goal attempts and 29 of his 31 extra point attempts to total 71 points. His 87.5 percent success rate on field goals set a

personal best and ranked as the sixth-highest figure in franchise history.

In 2014, he set a then-career high by making 86.4 percent of his field goal attempts. He was 19-of-22 and also connected on all 27 of his extra point attempts.

Succop's previous five seasons were spent with the Kansas City Chiefs, who chose him with the last pick of the 2009 NFL Draft (256th overall).

In his career with the Chiefs, he posted four 100-point seasons and made 81.0 percent (119-147) of his field goal attempts. Over his final three years there (2011-13), 52 percent of his kickoffs resulted in touchbacks, a number that ranked 11th in the NFL during that span.

In 2013, he tallied career highs for points (118) and touchbacks (47). He also posted the second-best percentage of his career for field goals made inside of 50 yards, connecting on 87.5 percent (21-24) of those attempts. During his Chiefs career, he produced five game-winning kicks.

A native of Hickory, N.C., Succop played in 50 games for the University of South Carolina Gamecocks, hitting 49 of 69 field goals (71.0%) and converting 104 of 106 PATs. His 251 points made up the second-highest total in school history.

### 2016 Highlights:

- > Against Minnesota (9/11), made his only field goal attempt from 28 yards as well as his only extra point attempt.
- > At Detroit (9/18), made a 46-yard field goal and missed a 51-yarder.
- > Against Oakland (9/25), made a 34-yard field goal and an extra point. He extended his streak to 20 consecutive successful field goals from inside 50 yards. Succop became the second player in Titans/Oilers history to accomplish the feat, joining Al Del Greco, who made 24 consecutive field goals from inside 50 yards from 1995–1996 and added a 20-kick streak from 1998–1999.
- > At Houston (10/2), made both of his field goal attempts (48 and 26 yards) and both of his extra point attempts. He extended his career-best streak to 22 successful field goals from inside 50 yards, dating back to 2014. His previous such career-best streak was 20 consecutive made attempts from inside 50 as a member of the Kansas City Chiefs in 2013.

### Succop's Career Regular Season Statistics:

Year	Team	GP	FGM	FGA	Pct	Lg	XPM	XPA	Pts
2009	KC	16	25	29	86.2	53	29	29	104
2010	KC	16	20	26	76.9	53	42	42	102
2011	KC	16	24	30	80.0	54	20	20	92
2012	KC	16	28	34	82.4	52	17	17	101
2013	KC	16	22	28	78.6	51	52	52	118
2014	Ten	16	19	22	86.4	51	27	27	84
2015	Ten	16	14	16	87.5	51	29	31	71
2016	Ten	4	5	6	83.3	48	5	5	20
Totals	5	116	157	191	82.2	54	221	223	692

Succop's Regular Season Single-Game Highs:

Field Goals Made - 6 at New Orleans (9/23/12)

Field Goal Attempts - 6 at New Orleans (9/23/12)

Longest Field Goal - 54 vs. Minnesota (10/2/11)

PATs Made - 6 (Four times, last vs. Jacksonville, 12/6/15)

PATs Attempted - 6 (Four times, last vs. Jacksonville, 12/6/15)

Points - 19 at New Orleans (9/23/12)

**Consecutive Field Goals Made - 22** (10/2/11–12/24/11)

# SINGLE-SEASON FIELD GOAL PERCENT

Ryan Succop owns two of the top single-season field goal percentages in franchise history. In 2015, he made 87.5 percent of his attempts, which ranks sixth in team annals, and his 86.4 percent success rate in 2014 ranks ninth.

# Highest field goal percentage in a season, franchise history:

Play	yer	Season	Made	Att	Pct
1.	Rob Bironas	2010	24	26	92.3
	Al Del Greco	1998	36	39	92.3
3.	Rob Bironas	2011	29	32	90.6
4.	Rob Bironas	2007	35	39	89.7
5.	Rob Bironas	2008	29	33	87.9
6.	Ryan Succop	2015	14	16	87.5
7.	Gary Anderson	2003	27	31	87.1
	Al Del Greco	1995	27	31	87.1
9.	Ryan Succop	2014	19	22	86.4
10.	Rob Bironas	2013	25	29	86.2

# **CONSECUTIVE FIELD GOALS**

From the final three games of the 2014 campaign through the first eight games of 2015, **Ryan Succop** made 15 consecutive field goals. His streak ranks seventh in franchise history.

Longest streaks of field goal attempts without a miss, franchise history:

			Consecutive	
Kick	cer	Season(s)	Field Goals	
1.	Rob Bironas	2011-2012	20	
	Rob Bironas	2010	20	
	Rob Bironas	2007-2008	20	
	Al Del Greco	1998–1999	20	
5.	Rob Bironas	2007	19	
6.	Al Del Greco	1995–1996	18	
7.	Ryan Succop	2014-2015	15	
8.	Rob Bironas	2011	14	
	Al Del Greco	1999–2000	14	
10.	Al Del Greco	1994–1995	13	

### RYAN SUCCOP'S CAREER GAME-WINNING FIELD GOALS

A game-winning field goal is defined as one that was the final score of the game and gave the kicker's team the lead at any time in the fourth quarter or overtime.

Date	Team	Opponent	Distance	Quarter
9/23/12	Kansas City	at New Orleans	31 yards	Overtime
10/31/11	Kansas City	vs. San Diego	30 yards	Overtime
9/19/10	Kansas City	at Cleveland	23 yards	4th Quarter
10/31/10	Kansas City	vs. Buffalo	35 yards	Overtime
11/22/09	Kansas City	vs. Pittsburgh	22 yards	Overtime

# **MORE TITANS SPECIALISTS**

### 48 - LS BEAU BRINKLEY

- > Long snapper **Beau Brinkley** (6-4, 248) is in his fifth NFL season in 2016. He was signed as an undrafted free agent in 2012 and re-signed to a multi-year contract in 2015.
- ➤ In 2015, he played in all 16 games for the fourth consecutive season. He helped Brett Kern become the first punter in league history to record 80 or more punts, a net average of 40 yards, and one or zero touchbacks in a single season. He also served as the long snapper for kicker Ryan Succop, who went 14-of-16 and whose 87.5 percent success rate on field goals was the sixth-best in franchise history.
- > In 2014, he played in all 16 games for the third consecutive year and tied for third on the team with a career-high 10 special teams tackles. He helped Brett Kern set a new team record for single-season net punting average.
- > In 2013, Brinkley saw action in all 16 games and posted six special teams stops.
- > In 2012, his consistency helped Brett Kern set the franchise records for both gross and net punting average in 2012.
- > The Kearney, Mo., native spent four seasons as Missouri's long snapper after joining the team as a preferred walk-on. Appeared in 50 career games during his time at Missouri.

# TITANS TIDBITS: OFF-THE-FIELD HIGHLIGHTS

### **TE JACE AMARO**

> Amaro was a standout track & field athlete at Douglas MacArthur High School in San Antonio. He broke a 23-year-old District 26-5A shot put record with a throw of 18.88 meters (61 feet, 10 inches).

### RB ANTONIO ANDREWS

- > Andrews attended Fort Campbell (Ky.) High School, which is approximately 60 miles northwest of Nashville. As a high school senior, he was named the state of Kentucky's "Mr. Football" as a dual-threat quarterback.
- > Antonio's father, Olan Andrews II, serves in the U.S. Army and was invited by the team to present the 12th Titan Sword of Honor prior to a Titans home game in 2015 (Nov. 15 vs. Carolina) as part of a Salute to Service celebration.

### LB DAVID BASS

- > Bass became only the fifth player from Missouri Western State to reach the NFL.
- > He and his wife, Jahnene, were high school sweethearts. They were married during the 2016 offseason.

#### T BYRON BELI

- > During the 2016 offseason, Bell volunteered as a teacher in numerous Middle Tennessee schools to prepare himself for a potential career in education following his football days.
- ➤ Bell is proud to be a native of Greenville, Texas, and the city reciprocates the feelings. The town of 25,557 named the street he grew up on "Byron Bell Street" and the mayor gave him a key to the city as a rookie.

### **DE ANGELO BLACKSON**

- ➤ Blackson's legal guardian as a youth was his sister, Dalila Newman. She raised Angelo since he was six years old and he says he learned everything from her.
- > Blackson was on the field for the famous "Kick 6" play during the Auburn and Alabama game in 2013. Blackson lined up on the defensive front to attempt to block the field goal and served as a blocker on the game-winning missed field goal return for a touchdown.

### CB VALENTINO BLAKE

- > Blake has stated that the adversity of losing his grandmother at a young age has made him a better person and a better player. He knows his beginnings and wants to honor his grandmother while making her proud in the process.
- > Blake's college recruiting experience was an unusual one. His journey was quite simple; he went to one football camp at UTEP. They offered him a scholarship, and that is where he decided to go.

### LS BEAU BRINKLEY

- > Brinkley's father, Mike, was an All-American defensive end and long snapper at Missouri Valley College. Beau learned to long snap when he was just seven years old.
- > Brinkley raced four-wheelers in the Extreme Dirt Track Racing Series while growing up in Missouri. He traveled the country competing in both motor cross and flat track competitions and won a flat track regional title in 2005.
- > In June 2015, Brinkley participated in the Nashville Sports Council Golf Tournament at Gaylord Springs Golf Course. On the par-3 eighth hole, he sunk a hole-inone to win a barrel of Jack Daniel's whiskey.

### **S KEVIN BYARD**

- > He has aspirations to travel the world, and his bucket list includes setting foot on every continent.
- > Byard credits his mother, Artina Stanley, for much of his success. Following a divorce when Byard was in ninth grade, his mother moved with the children from Philadelphia to Atlanta. Although it was a financial struggle, Stanley worked long hours to make sure her children received what they needed. Byard claims he and his older brother "had to grow up really fast" as they helped their mother with taking care of the younger kids in the family.
- > The Titans had an inside track in their scouting of Byard. Titans general manager Jon Robinson received glowing reports on Byard from his friend and MTSU defensive coordinator Steve Ellis. When Robinson was a linebackers coach at Nicholls State, Ellis was one of his pupils, and the two remained close through the years. Additionally, Patrick Callaway, a newly-hired scouting assistant for the Titans, was Byard's high school teammate.

### **DT JURRELL CASEY**

- > Casey and his wife, Ryann, set up the Casey Fund to help people in need, including people who have been incarcerated.
- > Casey has a strong partnership with Project Return Tennessee.
- > Family members, friends and teammates call him "Tut-Tut," a nickname he earned from his aunt as a small child because she said he walked like a turtle.
- He has nine brothers and sisters.
- > When he was in high school, his older brother, Jurray, was convicted of first-degree murder. Despite the turmoil it caused, Jurrell credits his brother for helping him re-focus on becoming a better football player and student.
- > Casey calls his mother, Collette Burns, a cafeteria worker in the Long Beach

# 2016 Regular Season Week 5

# TITANS TIDBITS: THE BEST OF TITANS OFF-THE-FIELD HIGHLIGHTS

Unified School District, "the inspiration in my life" for how hard she worked to provide for Jurrell and his siblings.

### **QB MATT CASSEL**

- > Cassel's mother, Barbara, is an Emmy-winning set decorator in Hollywood. His late father, Greg, was a script writer.
- > His wife, Lauren, was a captain of the Southern Cal volleyball team that won the 2002 national title.
- > He played in the 1994 Little League World Series on the Northridge, Calif., team. He went on to play a season of baseball at Southern Cal and was selected in the 36th round of the 2004 Major League Baseball Draft by the Oakland Athletics.
- > Cassel's older brother, Jack, pitched for the Houston Astros, Cleveland Indians and San Diego Padres. His younger brother, Justin, was a pitcher in the Chicago White Sox organization.

### **T JACK CONKLIN**

- > After not receiving a single Division I scholarship offer, Conklin began his time at Michigan State as a preferred walk-on in 2012. He impressed enough in his redshirt season to earn a scholarship in the spring of 2013.
- > At Plainwell (Mich.) High School, Conklin's head coach was his father, Darren Conklin, who once was a walk-on at Michigan under Wolverines head coach Bo Schembechler.
- > His mother, Jennifer Jackson, was an All-American swimmer at the University of Michigan.
- > Conklin's grandfather, Ron Jackson, was a professional baseball player. He played first base for the Chicago White Sox and Boston Red Sox.
- > He hopes to one day own his own farm.

### **CB PERRISH COX**

- > Cox began playing football in large part to his father Perrish Cox, Sr. His dad, who played baseball at Southern University, was his coach and mentor growing up and taught him the importance of hard work and setting goals.
- > Cox enjoys bowling as a hobby. He has rolled a high score of 276 and as a member of the Denver Broncos, he competed in a bowling league during his free time.

### **OLB KEVIN DODD**

> Dodd says that his grandmother Mamae Charles served as an inspiration in his life and her guidance in the early years helped him reach his football dreams. She passed away when he was in sixth grade and to this day he plays to honor her life.

### WR HARRY DOUGLAS

- > Douglas' brother, Toney, is a seven-year NBA veteran who currently plays for the New Orleans Pelicans. Toney was originally drafted by the L.A. Lakers as the 29th overall pick in the 2009 NBA Draft and has played for New York, Houston, Miami, Golden State, Sacramento and New Orleans. Harry tries to attend as many of Toney's games as possible.
- > In his spare time, he enjoys date nights with his wife, Kierra; bowling; traveling; discovering new restaurants; watching movies; playing cards; and keeping his niece, nephew and godchildren.

### **TE ANTHONY FASANO**

- > Fasano is the founder of Next Chapter Addiction Treatment, which exists to "provide state of the art clinical and 12-step immersion services for patients so they rediscover themselves, learn to build healthy relationships, embrace recovery and live a life free from addiction." Fasano's family was impacted by addiction, and watching the recovery process inspired Fasano to launch the venture. The facility in Delray Beach, Fla., which opened in December 2015, currently can treat up to 35 total inpatients and outpatients at a time. More information is available at nextchapteraddiction.com.
- > He established the Anthony Fasano Foundation in 2008 to serve underprivileged youth and military families in New Jersey.
- Fasano speaks Italian and Spanish fluently.

### **FB JALSTON FOWLER**

- > Fowler lists his mother, Dana, as the person that inspires him the most. When his brother, Joe, was accidentally shot and killed at a friend's house in 2007, she stayed strong and kept the family together.
- > Fowler's nickname is "Nudie." His father gave it to him as a baby becuase he was always running around the house naked. Fowler has nicknamed his son, Jalston Jr., "Toodie."

### **RB DERRICK HENRY**

- ➤ In high school, Henry broke the 51-year-old national high school rushing record with 12,124 yards after compiling 4,261 rushing yards as a senior.
- > Henry says his grandmother Gladys Henry has served as a key inspirational piece during his career. He has a portrait tattoo of her on his chest.
- > Henry has been growing out his hair since he was in elementary school.

# WR ANDRE JOHNSON

> In 2003, he founded the Andre Johnson Foundation for children and teens growing up in single-parent homes.

### **DL AUSTIN JOHNSON**

- > When Johnson was drafted by the Titans, he became a teammate once again of DaQuan Jones, a former Penn State defensive lineman who was drafted by the Titans in 2014. The two remained close, and Jones was among Johnson's family and friends surrounding him on draft night.
- > Johnson was a broadcast journalism major at Penn State.
- > The son of Austin and Tammy Johnson, he has two older sisters, Brandi and Erika, and one younger sister, Kennedy. Kennedy is a forward on the Michigan State women's basketball team.

### **S RASHAD JOHNSON**

- > Johnson attended the 2016 NFL Broadcast Bootcamp during the offseason and would like to get into sports media following his playing career.
- > After redshirting in his first season at Alabama, Johnson made the switch to defense in 2005 and went on to become just the eighth player in Alabama's storied history to serve as team captain twice (as a junior and senior).
- > Johnson lost the end of his left middle finger while he attempted a tackle on special teams in the second quarter of the Cardinals Week 3 matchup in New Orleans in 2013. He returned to action three games later.
- > Johnson's foundation is called The Walk-on to Champions Foundation. During the 2016 offseason, he held the sixth annual Walk-on to Champions weekend at Sulligent High School in support of his Walk-on to Champions Foundation. During the weekend, Rashad hosted a high intensity high school skills camp, his annual Celebrity Basketball game featuring his NFL colleagues and former Alabama players and his annual Youth Football Skills camp for kids in first through eighth grade.

#### **C BEN JONES**

- > Jones switched from jersey #61 to #60 prior to his senior season at Georgia, to honor his father, Steve, a former collegiate star, who was killed in a helicopter crash when he was 10 years old.
- > Jones' pregame ritual consists of walking barefoot on the field "to get a feel for the turf." The routine began before one game with his brother in high school and after enjoying success that night, it has continued ever since.

### **DL DaQUAN JONES**

- > Jones majored in Criminology at Penn State and spent a portion of his 2013 summer as an intern observing the Spring Township Police Department near State College.
- > Jones entered the Penn State program after being rated the second-best offensive lineman in the nation.
- > He lists his father, Steve, as the most inspirational person in his life. Steve raised DaQuan as a single father and one of his father's greatest traits is that he works extremely hard in everything he does. Steve works as an executive chef at Cornell University.

### **G/T DENNIS KELLY**

- > Kelly's brother, Tim, played football at Eastern Illinois and is currently an offensive quality control coach for the Houston Texans.
- Kelly's favorite football player growing up was former Titans great Jevon Kearse.
- > He is an avid professional wrestling fan that does not let the opportunity pass him by whenever a live WWE show is in town. He lists the Undertaker as the one person in the world he would like to have dinner with.

### P BRETT KERN

- > Kern's father, Cal, is a former professional soccer goalie.
- ➤ Kern is an avid golfer that sports a +1 handicap. He picked the game up late in his high school years and caddied for three summers at Inverness Golf Club while in college. The course is located in Toledo, Ohio, and has hosted PGA and NCAA Championships. In 2011, Kern competed in The Vinny, a local golf fundraising tournament hosted by singers Vince Gill and Amy Grant, and finished fourth in the event.

### **G JOSH KLINE**

 $\succ$  Kline was a standout wrestler in high school, winning the state title as a senior and finishing with a 45-1 record that year.

# DL KARL KLUG

- > Klug has an identical twin brother, Kevin, who played linebacker at Minnesota State University, Mankato. As high school teammates, Kevin played fullback, opening holes for Karl, the team's running back. Kevin now owns and operates Klug Fitness, a mobile fitness business in Nashville. He also has toured with with Lady Antebellum and Sam Hunt as a personal trainer. Karl and Kevin have an older sister, Kelsey.
- > Klug's small hometown of Caledonia calls itself the "Wild Turkey Capital of Minnesota" and "The Heart of Quilt Country."
- Klug arrived on lowa's campus as an undersized defender who weighed only

# TITANS TIDBITS: THE BEST OF TITANS OFF-THE-FIELD HIGHLIGHTS

207 pounds at the time.

#### T TAYLOR LEWAN

- > Lewan chose to wear jersey number 77 at Michigan and then at the pro level because of the legacy of Wolverine tackles who have donned the number, including Jake Long and Jon Jansen.
- ➢ His father, Dave, was a defensive lineman at the University of Minnesota.
- > Lewan has a mustache tattooed on his right index finger and a stick figure tattooed on the outside edge of his right hand that he calls his "right-hand man."
- > One of Lewan's close friends is Carolina Panthers defensive end Craig Roh. The two played together as high school seniors and then went to Michigan at the same time.

### WR/KR MARC MARIANI

- > Mariani overcame a great deal of adversity to make it to the NFL. He was a non-preferred walk-on at Division I-AA Montana before working his way up the Grizzlies' depth chart and finally earning a scholarship as a junior.
- > Mariani thought he was the victim of a practical joke when the Titans called to inform him that he was drafted. The former Montana teammate of then-Titans Coach Jeff Fisher's son, Brandon, had been on the phone back and forth with his buddy all day. Just before the Titans were scheduled to pick in the seventh round, Mariani got another call from Brandon, who informed him that he was now a Titan.

### **QB MARCUS MARIOTA**

- > Mariota's touchdown "celebrations" are usually limited to a simple series of gestures: three taps on his chest and pointing to the sky as a way to show appreciation for his mother, father and younger brother.
- > He is the oldest son of Toa and Alana Mariota. His younger brother, Matthew, is a sophomore linebacker at Oregon.
- Mariota credits much of his athletic success to playing soccer in his youth. By the time he was eight years old, he was wearing a soccer jersey with the number 8, and he has kept the jersey number ever since then.
- > During his time in Eugene, Ore., Mariota became a fixture at the Boys and Girls Club of Emerald Valley, spending time on a weekly basis with kids at the center. For his efforts in the community, he was awarded with the inaugural Play It Forward Award at the 63rd Annual Oregon Sports Awards in June 2015.
- > Mariota's "bucket list" includes boogie boarding in Bali and traveling to Europe and South America.
- > Mariota is working on the launch of his Motiv8 foundation, which will serve the communities of Middle Tennessee, Eugene and Honolulu.

### **G/C JOSUE MATIAS**

- > Matias was born in the Dominican Republic and moved to Union City, N.J., with his family when he was six. He is the first ever NFL player born in the Dominican Republic.
- > Matias won the 2014 BCS National Championship after starting all 14 games with the Florida State Seminoles during his junior season.

### WR RISHARD MATTHEWS

- Matthews' father, Andre, is a retired U.S. Marine Corps master sergeant.
- ➤ In October 2015, Matthews' half-brother Christopher Ruiz was killed while serving as a retired Marine working as a private defense contractor in Afghanistan. Ruiz served in the Marines for 10 years, and served overseas in Operation Iraqi Freedom. He was in Afghanistan training locals to fight for their country, when he was killed. Ruiz was one of six U.S. Airmen and five other civilian contractors killed in the crash of an Air Force C-130 as it tried to put down at the Jalalabad Airfield on Oct. 2.
- > Matthews wears a bracelet with the words "Forever by my side." It has his fallen brother's name on it, along with the Marines logo. He wears the bracelet every day.

### **CB BRICE McCAIN**

> In 2014, McCain played with the Pittsburgh Steelers and worked with current Titans defensive coordinator Dick LeBeau. McCain kept his notes from playing in LeBeau's defense and referenced them when making the transition to Tennessee.

# CB JASON McCOURTY

- ➤ McCourty played his last three seasons at Rutgers with his identical twin brother, Devin. The duo held down the starting cornerback spots for Scarlet Knights together for two years. Devin, who redshirted his first season at Rutgers, was a first-round draft pick by the New England Patriots in 2010. They also have an older brother, Larry.
- ➤ During the 2013 offseason, Jason and Devin spearheaded "Tackle Sickle Cell," a campaign that aimed to educate the public, increase blood donations, and raise money and awareness for the fight against sickle cell disease. The duo partners with the Embrace Kids Foundation to host three major events: McCourty Twins 5K Run/Walk, Tackle SC Casino Night and Tackle Sickle Cell Blood Drive. More information is available online at www.tacklesicklecell.org.
- > In 2014, Jason and Devin McCourty won their respective team's Walter Payton Man of the Year Award. Then, in 2015, each of the twins were nominated for the Byron "Whizzer" White Award for their commitment to their respective NFL cities. During the 2016 offseason, Rutgers University welcomed Jason and Devin Mc-

Courty into their Hall of Distinguished Alumni.

McCourty excelled off the field at Rutgers, as he was a semifinalist for the prestigious Vincent dePaul Draddy Trophy given to the college football player with the best combination of academics, community service and on-field performance. He was also named an ESPN The Magazine Academic All-District first-team member.

### OLB DERRICK MORGAN

- Morgan is a 2016 graduate of the University of Miami's Executive MBA for Artists and Athletes program.
- Morgan helped deliver his daughter at home in April 2015.
- > Morgan credits his mother, Pamela Sweigart, as his primary role model in life. He also says that she should be credited with his football success, since, even as a single parent, she managed to take him to every practice and every game during his youth.

### **RB DeMARCO MURRAY**

- > Murray led his high school basketball team to a 2005 state title. He was considered a top-30 basketball recruit in the state as well.
- ➤ He started the DeMarco Murray Foundation with the mission to provide families with seriously and chronically ill children with daily encouragement and life changing experiences. More information is available at DeMarcoMurray.com.
- Murray hosted his first youth football camp in Middle Tennessee in June 2016, welcoming 150 players to the two-day event at D1 Sports Training in Franklin.

# OLB BRIAN ORAKPO

- > Orakpo annually hosts The Brian Orakpo Leukemia Golf Classic to raise money for the National Capital Area Chapter of the Leukemia and Lymphoma Society.
- > Orakpo is a good friend with former Titans safety Michael Griffin. The two played together for three seasons at the University of Texas and Griffin was an integral part in helping recruit Orakpo to Nashville.

### LB NATE PALMER

- > Palmer was the high school basketball teammate of current N.Y. Knicks point guard Derrick Rose for two seasons.
- ➤ Palmer names his father, Nathan Sr., as the biggest influence on him as he never made excuses and successfully started his own trucking business in Chicago.
- > During college, Palmer held summer jobs at the Boys and Girls Club in Champaign and later as a busboy and food expediter at the Bloomington (III.) Country Club

### **CB CODY RIGGS**

> Cody's father, Gerald Riggs, was a three-time Pro Bowl running back during his 10-year NFL career with the Atlanta Falcons and Washington Redskins. His older brother, Gerald Riggs, Jr., was a running back at the University of Tennessee, who played briefly with the Miami Dolphins and Chicago Bears.

### DB CURTIS RILEY

> While out of college in 2011, Riley worked at Family Dollar in Orlando to help his mother pay the bills.

### C BRIAN SCHWENKE

- > Schwenke was an avid surfer during the time he spent living in Hawaii as a result of his father's job in the Navy.
- ➤ His father, Brian Sr., was a SERE (Survival, Evasion, Resistance and Escape) trainer in the Navy from 1990–2002.
- > Schwenke enjoyed swimming with whale sharks on his honeymoon in Cabo in 2014. He also has enjoyed traveling to Europe, including visits to Ireland, Amsterdam, Brussels, Prague, Vienna and Budapest.
- > He owns three dogs: an English bulldog named Vinny, a Dogo Argentino named Nala, and a golden doodle named Calli.

### S DA'NORRIS SEARCY

- ➤ Searcy wore No. 21 at North Carolina because his grandmother was born in 1921.
- > Searcy has tattoos of a cross and angel wings to represent his grandmother and great grandmother.

### **WR TAJAE SHARPE**

- > Sharpe's grandmother, Cozy Little, is a breast cancer survivor having beat the disease in 2013.
- > Sharpe was so excited to get into football mode that he brought his own football to the first day of the Titans rookie minicamp. He says he usually goes to sleep with it and carries one around as much as he can, just because.
- Sharpe's family members nicknamed him "Show," which is short for "Showtime."

# CB LeSHAUN SIMS

- > He was commonly referred to as "Swis" in college because for his first college game the name on the back of his jersey was upside down. The nickname stuck.
- > Prior to Sims, no prior student-athlete from Andre Agassi Prep in Las Vegas, Nev., had ever earned an athletic scholarship. When he was a high school freshman, the Stars played eight-man football in the public charter school's first year

# 🐞 2016 Regular Season Week 5

### TITANS TIDBITS: THE BEST OF TITANS OFF-THE-FIELD HIGHLIGHTS

with a football team. They moved to 11-man football during his sophomore year, and by his senior season, the team won a league title.

Sims is a movie buff who lists "Training Day" among his all-time favorites.

### **G/T QUINTON SPAIN**

> Spain hosted his first NFL Skills Camp in Nashville in June 2016.

### **LB SEAN SPENCE**

> Spence was the recipient of the Pittsburgh Steelers' Ed Block Courage Award in 2014 for his efforts in overcoming a serious knee injury.

### **S DAIMION STAFFORD**

- > At Norco (Calif.) High School, his coach was Todd Gerhart, the father of NFL running back Toby Gerhart.
- > Navigating through his youth was not always an easy process for Stafford and his two sisters. But thanks to the efforts of many, he persevered. Those that inspired and helped him included his mother, LaTanya Henderson; Norco High School guidance counselor Kristine McCollough; Norco football coach Todd Gerhart; and Daniel Kelley, the head of his "second family." Stafford spent time living with the Gerhart and Kelley families during high school.

### K RYAN SUCCOP

- Succop was given the title "Mr. Irrelevant" after being selected with the final pick (256th overall) of the 2009 NFL Draft.
- > At Hickory (N.C.) High School, he was a three-time All-State selection in soccer with 104 career goals.
- > Succop caddied for his friend, Wesley Bryan, at the 2016 Nashville Golf Open, a Web.com event at Nashville Golf & Athletic Club. Succop and Bryan went to school together at the University of South Carolina,

### **TE PHILLIP SUPERNAW**

- Supernaw's father is country music singer Doug Supernaw.
- > Supernaw was actually born in Nashville, but moved to the Houston area at an early age and attended high school in Katy, Texas.
- > A member at Vanderbilt Legends Club in Franklin, Tenn., the golf enthusiast plays whenever he can during the offseason and is a 4.5 handicap.

### **QB ALEX TANNEY**

- > Tanney started at shooting guard as a freshman and sophomore at Monmouth. He stopped playing the sport collegiately to concentrate more on his football career.
- > Tanney was a long distance runner at high school and ran a 4:20 mile.
- > Tanney posted a Trick Shot Quarterback video on YouTube that went viral in 2011 when he was at Monmouth. The video has been viewed more than four million times and features Tanney making incredible throws in a variety of off-the-field situations.
- ➤ Tanney's two older brothers are in the sports industry. Matt is the Athletics Director at Western Illinois University and Mitch is the Director of Analytics for the Denver Broncos.

### **G SEBASIAN TRETOLA**

- ➤ In 2014, Tretola and the University of Arkansas launched his own Heisman Trophy campaign after he threw a touchdown pass to his long snapper on a fake field goal. The Razorbacks athletic department produced a video highlighting the guard's offensive prowess that got more than 82,000 views on YouTube.
- > Tretola states the reason he loves football is because it literally saved his life. Without the game, he says he would have gone down a "real, real, real bad path." He says he is going to pay the sport back by giving it everything he's got.
- > Tretola is a self-proclaimed world-renowned beatboxer.

### TE DELANIE WALKER

- ➤ Walker was named the Tennessee Titans Community Man of the Year in 2013 and 2015, due in large part to his tireless work with Mothers Against Drunk Driving. He teamed with MADD to help raise awareness of the dangers of drinking and driving after losing his aunt and uncle in a horrific accident near New Orleans after Super Bowl XLVII. The morning after San Francisco's loss to Baltimore at the Superdome, an alleged drunk driver killed Alice and Bryan Young only hours after Walker hugged Alice and Bryan at the team's postgame party. In addition to his work with MADD, Walker is an ambassador with the Tennessee Governor's Highway Safety Office's "Booze It and Lose It" campaign.
- > During the 2016 offseason, Walker spearheaded a benefit dinner and auction for his foundation called "Carving It Up with Delanie Walker." He also launched "Delanie Walker's Imagination Station" at Fall-Hamilton Elementary School in collaboration with Scholastic Book Fairs to provide a new fully-furnished reading room for students.
- > During the 2015 and 2016 offseasons, the Delanie Walker Gives Back Foundation (delaniewalker.org) hosted a Celebrity Go-Karting Challenge, raising more than \$75,000 to benefit the foundation. Walker's offseason also includes hosting a youth football camp.
- > Over the years, Walker has owned quite a selection of cars, ranging from classics to newer models. His collection has included a 1964 Chevy Impala, 1972

- Buick Skylark, 1989 Camaro IROC-Z28, 2008 Mercedes-Benz CL63 AMG and 2010 F250 truck. Walker's passion for cars can be traced back to his childhood, where he would spend countless hours refurbishing old autos with the help of his friend's father, who was a mechanic.
- ➤ His speed on the field can be linked to his success on the track as a high school senior. Despite lettering only one year, he won the Division III 100m (10.6) and long jump (21-5) titles, while also serving as a member of the winning 4x100m relay team at the 2002 Miramonte League Meet. Delanie's younger brother, Anthony, competed in the 400m and 4x400m at the collegiate level, and has his hopes set on making the Olympic team one day.
- > On Feb. 14, 2015, Walker was inducted into the Central Missouri Athletic Hall of Fame.

### **OLB AARON WALLACE**

- > Wallace is one-quarter Chinese on his mother's side of the family. One of his "bucket list" items is to walk on the Great Wall of China.
- ➤ His father, Aaron Wallace Sr., was a three-time All-Southwest Conference selection at linebacker for Texas A&M (1986-89) and was selected in the second round of the 1990 NFL Draft by the Oakland Raiders. Aaron Sr. went on to play eight seasons in the NFL, collecting 21 sacks in 102 career games.
- ➤ His mother, Sandra Broussard, is on the board of a foundation in San Diego called the Berry Good Food Foundation, which promotes nutritional education and organic food.
- He aspires to be a strength and conditioning coach following his playing career.

### **G CHANCE WARMACK**

- > At Alabama, Warmack developed the custom of rolling up his jersey to just under the numbers as a way to stay cooler. Soon, the fad became known as "Warmacking," and fans began posting photos on social media of their exposed bellies. He highlights the best fan photos on social media with what he calls "Warmackin Wednesdays."
- > Warmack attended Westlake High School in Atlanta, Ga., where he was a teammate during his freshman and sophomore years with current Carolina Panthers quarterback Cam Newton.
- ➤ His brother, Dallas, is a sophomore offensive line prospect that is following in Chance's footsteps at the University of Alabama.

### **ILB AVERY WILLIAMSON**

- > Williamson grew up in the West Tennessee town of Milan, which is approximately a two-hour drive from Nashville. He lists Eddie George, Steve McNair and Jevon Kearse as his favorite Titans as a child.
- > One of Williamson's "bucket list" items is to see the pyramids in Egypt.
- > In 2013, he was chosen to represent the Kentucky football program on a one-week educational/service trip in Ethiopia.

### DL AL WOODS

> Woods likes to fish and hunt deer and owns a farm with about 300 head of cattle and 90 horses in Elton, La.

### **ILB WESLEY WOODYARD**

- > Woodyard has been a captain in his first two seasons with the Titans. He joined Hall of Fame running back Floyd Little as the only players in Broncos franchise history to serve as a captain in each of their first five years with the club. In 2004, Woodyard also became the first-ever Kentucky freshman to serve as a team captain
- > Woodyard is the co-founder of The 16Ways Foundation which recognizes an emotional need for at-risk youth. The Foundation works on a national level to develop and implement workshops, seminars, camps, and other activities. These events are designed to build self-esteem, promote responsibility for one's own actions and overcoming obstacles, and demonstrate the importance of academics, knowledge of career options, professional development, community involvement, and mental and physical fitness among youth of all socio-economic backgrounds. The Foundation's primary focus is to work with at-risk youth between the ages of 8 and 18 and a secondary focus on adults in employment transition.
- > Woodyard was a three-time nominee for the Walter Payton NFL Man of the Year while with the Broncos in 2010-11 and 2013.

### WR KENDALL WRIGHT

- > During the 2013 offseason, Wright went back to Baylor to train for his second NFL campaign. He worked out with Dallas Cowboys receiver Terrance Williams and lost close to 15 pounds.
- ➤ As a freshman at Baylor, Wright played on the basketball team. He appeared in 13 games as a reserve guard and scored 10 points.
- > Wright was a three-sport star at Pittsburg (Texas) High School, where he earned All-State honors in football, basketball and track. He captured the state 3A titles in the long jump (24-0 3/4) and triple jump (48-5 1/4).

# THIS WEEK'S MEDIA CALENDAR

4 Tuesday	5 Wednesday	6 Thursday	<b>7</b> Friday	8 Saturday	9 Sunday	10 Monday
No Media Access Players' day off	Practice 1:25-3:25 p.m.  Mike Mularkey and Marcus Mariota available; locker room open following practice  Conference Calls 2:05 p.m. CT - Adam Gase with Tennessee media  TBA - Dolphins player with Tennessee media	Practice 11:45 a.m1:30 p.m.  Mike Mularkey and coordinators available; locker room open following practice	Practice 10:45 a.mNoon  Mike Mularkey available; locker room open following practice	No Media Access  Travel Day	Titans at Dolphins  Noon CT  Hard Rock Stadium	Mike Mularkey Press Conference Time TBA at Saint Thomas Sports Park

### **TITANS MEDIA GUIDE**

The 2016 Tennessee Titans Media Guide is now available online at:

### www.TitansOnline.com/mediaguide

The media guide includes executive bios, coaches bios, player bios, a review of 2015, Titans records, history and playoff history.

The online media guide allows the team to update information during the season and makes archived documents easily accessible. A PDF version of the entire preseason media guide is now available for download at the site.

Traditional, printed versions of the Titans media guide are available in limited supply by request only.



### **MEDIA CONTACT INFORMATION**

### Titans Practice Facility/Training Camp Site:

Saint Thomas Sports Park 460 Great Circle Road Nashville, TN 37228

### Nissan Stadium:

One Titans Way Nashville, TN 37213

### Media-Only Website/Credential Application:

http://media.titansonline.com (username and password available through Titans media relations)

### Phone:

(615) 565-4000 (main)

(615) 565-4100 (media relations)

(615) 565-4450 (Nissan Stadium press box - home PR)

(615) 565-4190 (fan training camp hotline)

(615) 565-4140 (community relations hotline)

(615) 565-4105 (media relations fax)

(615) 565-4200 (ticket office)

### Media Relations Staff:

Senior Director of Media Relations -Robbie Bohren, (615) 565-4101

rbohren@titans.nfl.com

Assistant Director of Media Relations -

Dwight Spradlin, (615) 565-4102

dspradlin@titans.nfl.com

Media Relations Manager -

Jared Puffer, (615) 565-4107

jpuffer@titans.nfl.com

Social Media Coordinator -

Amber Harding, (615) 565-4106

aharding@titans.nfl.com

Media Relations Seasonal Employee -

Anne Noland, (615) 565-4103

anoland@titans.nfl.com

### GAMEDAY MEDIA INFORMATION

Tennessee Titans at Miami Dolphins

### MEDIA RELATIONS CONTACTS

Titans Media Relations (Press Box Seats 1-7): (615) 565-4450

Jimmy Stanton, Vice President of Communications

Robbie Bohren, Senior Director of Media Relations

Dwight Spradlin, Assistant Director of Media Relations

Jared Puffer, Media Relations Manager (Field Contact)

Anne Noland, Media Relations Seasonal Assistant (Media Will Call)

Amber Harding, Social Media Coordinator

Visiting Team Media Relations (Press Box Seats 29-32): (615) 565-4452

### **DIRECTIONS TO NISSAN STADIUM**

FROM AIRPORT TO NISSAN STADIUM (APPROXIMATELY 15 MINUTES): Take I-40 West toward Nashville/Memphis to I-24 West (before downtown). Exit at James Robertson Parkway (Exit 48). Turn left at first light (Interstate Drive). Turn right on Woodland Street. Nissan Stadium will be on the left. Follow signs to parking lot ("M" lot on northwest corner/river side of stadium).

### NISSAN STADIUM MEDIA WILL CALL/MEDIA ENTRANCE

The media will call window and media entrance are located in the northwest corner of Nissan Stadium near Gate 6. The media will call window opens three hours prior to kickoff.

### **FIELD MEDIA VESTS**

All members of the media with field access during the game must wear a media vest. Still and video photographers will be issued tan vests, while team-affiliated video photographers (coaches' shows, etc.) will be issued green vests. All vests must be obtained prior to each game at the vest check-in table in the field level concourse. All vests must be returned at the conclusion of the game to Titans personnel or a designated vest receptacle.

### **NISSAN STADIUM PRESS BOX INTERNET ACCESS**

Wireless internet access is available free of charge in the Nissan Stadium press box. The login information will be available upon arrival in the press box. A limited number of ethernet lines and pool phone lines also are available. Accessing the wireless network works the same in the Nissan Stadium press box as it does in most areas with free connectivity. Titans staff may be able to assist in a limited manner, but you should first contact your company's I.T. department with any questions.

### FROM NISSAN STADIUM PRESS BOX TO LOCKER ROOMS

Take the press box elevator (Level 3) to field level (Level 1). The Titans interview room is immediately on the right, and the Titans locker room (blue line) is straight ahead. Turn left and continue straight along the concourse to reach the visiting team's locker room and interview room (white line).

### **POSTGAME POLICIES**

Reporters with press box credentials will be allowed on the field during pre-game activities but not during the game itself. Press box credentials do NOT provide access to the field at the two-minute warning in the fourth quarter. Media will be allowed to gather in the Titans interview room to watch the end of the game or remain in the press box to make the short walk down to the field level at the conclusion of the game. All media members will have field access once all of the players and coaches have exited the field. Interviews with Titans players are not permitted on the field following the game. Ken Whisenhunt's press conference will begin approximately 10 minutes following the conclusion of the game and will be held in the interview room across from the Titans locker room. Key players also will be brought to the interview room. The press conference audio will be played live over the press box speakers.

### **POSTGAME QUOTES**

Quotes from each team's head coach and key players will be transcribed and distributed throughout the Nissan Stadium press box following the game. The quotes also will be available at www.TitansOnline.com.

### POOL REPORTS

Pool reporters are assigned by the Pro Footbal Writers of America. They are the only reporters allowed in the officials' locker room. Requests for pool reports must be made in advance. Pool reports will be recorded, transcribed and then distributed in the press box.

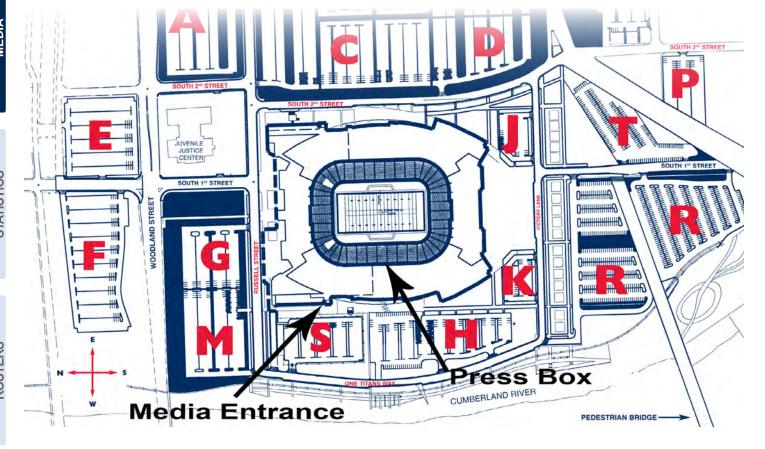
### EXITING NISSAN STADIUM

FROM NISSAN STADIUM PRESS BOX TO STADIUM EXIT: Cross the press box catwalk to the third floor lobby. Take the stairs or elevator one floor down to Level 2. Exit through the doors and walk right to get to the "M" lot.

FROM NISSAN STADIUM TO AIRPORT (APPROXIMATELY 15 MINUTES): Take I-24 East toward Chattanooga to I-40 East toward Knoxville. The airport is at Exit 216A.

### NISSAN STADIUM PARKING AND MEDIA ENTRANCE

The media will call window and media entrance are located in the northwest corner of Nissan Stadium near Gate 6. The media will call window opens three hours prior to kickoff.



## **TITANS ON SOCIAL MEDIA**

### Follow individual Titans players at their personal accounts:

PLAYER	twitter	<b>I</b> nstagram
DE Mehdi Abdesmad	@Sultan45BC	
TE Jace Amaro	@J ACER22	@j_acer22
RB Antonio Andrews	@Salute2Dat5ive	@aandrews26
OLB David Bass	@dbass91	@dbass91
OL Byron Bell	C 424666 .	@bigbell076
CB Valentino Blake	@zillamane41	@zillamane41
LS Beau Brinkley	@Brinkley86	@brinkley486
S Kevin Byard	@KB20_Era	@kevinbyard20
DT Jurrell Casey	@Jurrellc	@tattedmonster99
T Jack Conklin	@jack conklin74	@jack conklin78
CB Perrish Cox	@pcox16	@perrishcox
OLB Kevin Dodd	@kdodd98	@kdodd_98
WR Harry Douglas	@HDouglas83	@hdouglas83
TE Anthony Fasano	@Anthony_Fasano	@fasanation
RB David Fluellen	@DavidFluellenJr	@davidfluellenjr
FB Jalston Fowler	@jalstonfowler	(C) CONTROL CO
RB Derrick Henry	@KingHenry_2	@last_king_2
WR Andre Johnson	@johnson80	@ajohnson1500
DL Austin Johnson	@AJohn15	@ajohn99
S Rashad Johnson	@49foyamind49	@rashadjohnson26
DL DaQuan Jones	@RiDQulous 98	@dqi_90
T/G Dennis Kelly	@denniskelly67	@denniskelly67
P Brett Kern	@brettkern6	@brettkern6
OL Josh Kline	@joshkline67	@jkline67
T Taylor Lewan	@TaylorLewan77	@taylorlewan
WR/KR Marc Mariani	@marcmariani80	@marcmariani80
T Tyler Marz	@TylerMarz61	@tylermarz
WR Rishard Matthews	@ RMatthews	@rishardmatthews
WR Tre McBride	@Uno_Dos_Tre3	@uno_dos_tre3
CB Brice McCain	@McCain21	@kain21
CB Jason McCourty	@McCourtyTwins	@mccourtytwins
OLB Derrick Morgan	@dmorg91	@dmorg91
RB DeMarco Murray	@DeMarcoMurray	@demarcomurray
CB Bennett Okotcha	@BennettOkotcha	@okotcha 21
OLB Brian Orakpo	@rak98	Onotoria_E1
LB Nate Palmer	@natep4	@natep4
CB Kalan Reed	@kalan_reed11	@kalan_uno_uno
CB Cody Riggs	Onaidin_rood i i	@codyriggs2
DB Curtis Riley	@curtis35riley	@curtis35riley
C Brian Schwenke	@BrianSchwenke	@bschwenke62
S Da'Norris Searcy	@DSearcy_21	@dsearcy_21
WR Tajae Sharpe	@Showt1meSharpe	@showt1mesharpe
LB Tim Shaw	@TShawsTruth	@tshawstruth
CB LeShaun Sims	@LeShaunSims	Storiawotratii
G Quinton Spain	@quinton_spain	@mr.undrafted
LB Sean Spence	@3Spence1	emi.unararca
S Daimion Stafford	@Daymo03	@hybrid_39
LB Justin Staples	@J_Staples57	@j_staples
K Ryan Succop	@ryansuccop	@ryansuccop06
TE Phillip Supernaw	@PSupernaw11	@phillipsupernaw
TE FIIIIIP Supernaw	⊚r Supemaw m	@prillipsuperiaw

### **TITANS ON SOCIAL MEDIA**

PLAYER	twitter	Instagram	
TE Delanie Walker	@delaniewalker82	@delaniewalker82	
OLB Aaron Wallace		@wallace51	
G Chance Warmack	@chancewarmack	@warmackin	
LB Avery Williamson	@AWilliamson54	@awilliamson54	
DL Al Woods		@hulk337	
NT Antwaun Woods	@AntwaunWoods_	@antwaunwoods	
LB Wesley Woodyard	@WoodDro52	@wooddro52	
WR Kendall Wright	@1kendallwright	@k_dub01	

### **TITANS ON THE AIR**

Programs listed for the Nashville market. Outside of Nashville, check local listings for Titans Radio and "Titans All Access" stations and times.

MONDAYS
MONDAIO

"Titans on 2 with Mike Mularkey" | 6:30-7 p.m. | WKRN News 2

### Oibs 5

"Monday Night Titans" | 6-7 p.m. | 104.5 The Zone

### TUESDAYS

### Radio

"The Mike Mularkey Show" | 6-7 p.m. | Titans Radio/104.5 The Zone

### WEDNESDAYS

T۷

"Titans Blitz" with Eddie George | 6:30-7 p.m. | WSMV Channel 4

### THURSDAYS

### Radio

"Titans Tonight with Keith Bulluck" | 6-7 p.m. | Titans Radio/104.5 The Zone

### **FRIDAYS**

### TV

"Titans All Access" | 9-9:30 p.m. | CW 58

### SATURDAYS

### TV

"Titans All Access" | 11:30 a.m.-12 p.m. | WZTV Fox 17

"Titans All Access" | 2:30-3 p.m. | MyTV 30

"Titans on 2 Final Countdown" | 6:30-7 p.m. | WKRN News 2

### SUNDAYS

### Radio (Noon Kickoff)

"Countdown to Kickoff" | 10-11 a.m. | 104.5 The Zone

"Titans Countdown" | 11 a.m.-12 p.m. | Titans Radio/104.5 The Zone

"Titans Postgame Show" | 3-5 p.m. | 104.5 The Zone

### v

"Titans All Access" | 10:30-11 a.m. | WZTV Fox 17



**Huntsville** WHNT CBS 19 WHNT2

# **TITANS TV RATINGS**

2016 Regular Season Week 5

2016 regular season Titans television ratings in the Nashville market:

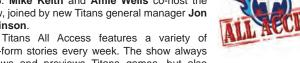
Date/Opponent	Day/Time	Network	Rating/Share	Rank
9/11 vs Min	Sun. noon	FOX	22.2/39	2
9/18 at Det	Sun. noon	CBS	22.0/38	1
9/25 vs Oak	Sun. noon	CBS	20.0/37	1
10/2 at Hou	Sun. noon	CBS	20.1/34	2
10/9 at Mia	Sun. noon	CBS	-	-
10/16 vs Cle	Sun. noon	CBS	-	-
10/23 vs Ind	Sun. noon	CBS	-	-
10/27 vs Jax	Thu. 7:25 p.m.	NFLN	-	-
11/6 at SD	Sun. 3:25 p.m.	CBS	-	-
11/13 vs GB	Sun. noon	FOX	-	-
11/20 at Ind	Sun. noon	CBS	-	-
11/27 at Chi	Sun. noon	CBS	-	-
12/11 vs Den	Sun. noon	CBS	-	-
12/18 at KC	Sun. noon	CBS	-	-
12/24 at Jax	Sat. noon	CBS	-	-
1/1 vs Hou	Sun. noon	CBS	-	-

2016 Season Average 21.1/37

Season	Rating/Share
2015 Regular Season Average	21.3/37
2014 Regular Season Average	20.7/36
2013 Regular Season Average	25.0/41
2012 Regular Season Average	23.5/39
2011 Regular Season Average	27.7/46
2010 Regular Season Average	30.2/50
2009 Regular Season Average	30.9/50
2008 Regular Season Average	32.4/55
2007 Regular Season Average	28.6/49
2006 Regular Season Average	23.0/42
2005 Regular Season Average	21.8/42
2004 Regular Season Average	26.5/48
2003 Regular Season Average	33.4/57
2002 Regular Season Average	26.8/49
2001 Regular Season Average	24.5/42
2000 Regular Season Average	29.1/50
1999 Regular Season Average	19.8/35

### **TITANS ALL ACCESS**

The Titans' 30-minute, official magazine-style TV show returns for its 14th season in 2016. Mike Keith and Amie Wells co-host the show, joined by new Titans general manager Jon Robinson.



long-form stories every week. The show always reviews and previews Titans games, but also

shares on- and off-field stories about the players, coaches and their families. Other Titans All Access staples include one-on-one chats with players and exclusive insight from Robinson, plus Titans news from www.titansonline. com senior writer/editor Jim Wyatt.

Titans All Access is shown locally on Nashville's FOX 17 Saturdays at 11:30 a.m. and Sundays at 10:30 a.m. It also airs in Nashville on CW 58 Fridays at 9 p.m. and on MyTV 30 Saturdays right after SEC Football (approximately 2:30 p.m. CT).

Titans All Access has also been picked up again by affiliates in Memphis, Knoxville, Chattanooga, Jackson, Tri-Cities, Huntsville, Ala., and Paducah, Ky. Check local listings for dates and times.

### Titans All Access Affiliates:

Titulio Ali Access A	illiates.	
<u>Nashville</u>	Jackson, Tenn.	Paducah/
WZTV Fox 17	E+ TV6	Cape Girardeau
MyTV 30		KBSI FOX 23
CW 58	<u>Knoxville</u>	
	WVLT CBS 8	Tri-Cities
<u>Chattanooga</u> WDEF CBS 12	MyVLT 2	Fox 39

**Memphis** WREG CBS 3

### TITANS RADIO AFFILIATES

Titans Radio brings football to fans across the Mid-South in one of the NFL's largest radio networks, including Nashville flagship 104.5 The Zone.

Play-by-play announcer Mike Keith connection with pro football across the Mid-South dates back to 1996, a year before the Oilers arrived in Tennessee, and he became the "Voice of the Titans" in 1999. Additionally, former three-time Pro Bowl tight end Frank Wycheck begins his 12th season as the Titans Radio's color analyst, while Titans Radio gameday host Rhett Bryan's involvement with the broadcast dates back to 1997. Jonathan Hutton has served as Titans Radio sideline reporter since 2014.

### **TITANS RADIO AFFILIATES:**

Flagship			
Nashville	WGFX	FM	104.5
Tennessee			
Camden	WRJB	FM	95.9
Camden	WFWL	AM	1220
Centerville	WNKX	FM	96.7
Chattanooga	WGOW	FM	102.3
		AM	1150
Clarksville	WKFN	AM	540
		FM	104.1
Cleveland	WCLE	FM	104.1
Columbia	WMCP	AM	1280
Cookeville	WKXD	FM	106.9
Fayetteville	WYTM	FM	105.5
Jackson	WZDQ	FM	102.3
Knoxville	WOKI	FM	98.7
Lebanon	WANT	FM	98.9

Lebanon	WCOR	AM	1490
Lewisburg	WJJM	FM	94.3
Manchester	WMSR	FM	107.9
		AM	1230
Memphis	WMFS	FM	92.9
		AM	680
Memphis	WMC	AM	790
Morristown	WCRK	FM	105.7
Nashville	WGFX	FM	104.5
Pulaski	WKSR	AM	1420
Tri-Cities	WXSM	AM	640
Union City	WQAK	FM	105.7
Waverly	WQMV	FM	93.5
		AM	1060
Winchester	WCDT	AM	1340
Alabama			
Birmingham	WJQX	FM	100.5
Florence	WQLT	FM	107.3
Huntsville	WUMP	AM	730
		FM	103.9
Huntsville	WVNN	AM	770
		FM	92.5
Scottsboro	WWIC	AM	1050
Kentucky	MOTO		405.0
Bowling Green		FM	105.3
Cadiz	WKDZ	FM	106.5
Elizabethtown	VVIEL	FM	106.1
I I a a da a a a a	MOON	AM	1400
Henderson	WSON	AM	860
NA - d'a a a d'a	1404027	FM	96.5
Madisonville	WWKY	FM	97.7
Owensboro	WVJS	FM	92.9
De de certe	MOAD	AM	1420
Paducah	WPAD	FM	99.5
		AM	1560
Howeii			
Hawaii Honolulu	KIKI	AM	990
i iorioiulu	MIN	Aivi	990

### TITANS ONLINE COVERAGE

Titans Online offers comprehensive written and video content on the Titans. Senior writer and editor Jim Wyatt enters his second season covering the Titans for the team's website. The Nashville native began covering the Titans as a writer for The Tennessean in 1999 and became the full-time beat writer in 2001. He has been named Tennessee Sportswriter of the Year six times by the National Sportscasters and Sportswriters Association and twice has been named as one of the top beat writers in the country by the Associated Press Sports Editors.

Additionally, Titans Online and its accompanying mobile app deliver daily videos to keep fans up to date on the team. Wyatt, the "Voice of the Titans" Mike Keith and broadcast coordinator Amie Wells provide daily coverage from Saint Thomas Sports Park and Nissan Stadium.

Fans can follow the Titans throughout the season on the club's social media platforms, including Facebook (facebook.com/titans), Twitter (@Titans), Instagram (@Titans) and Snapchat (nfltitans).



			2016 N	FL DIVIS
AFC East Team	W	L	Т	Pct
New England Patriots	3	1	0	.750
Buffalo Bills	2	2	0	.500
New York Jets	1	3	0	.250
Miami Dolphins	1	3	0	.250
AFC North Team	W	L	Т	Pct
Baltimore Ravens	3	1	0	.750
Pittsburgh Steelers	3	1	0	.750
Cincinnati Bengals	2	2	0	.500
Cleveland Browns	0	4	0	.000
AFC South Team	W	L	Т	Pct
Houston Texans	3	1	0	.750
Jacksonville Jaguars	1	3	0	.250
Indianapolis Colts	1	3	0	.250
Tennessee Titans	1	3	0	.250
AFC West Team	W	L	Т	Pct
Denver Broncos	4	0	0	1.000
Oakland Raiders	3	1	0	.750
Kansas City Chiefs	2	2	0	.500
San Diego Chargers	1	3	0	.250

SIO	SIONAL STANDINGS						
	NFC East Team	W	L	Т	Pct		
	Philadelphia Eagles	3	0	0	1.000		
	Dallas Cowboys	3	1	0	.750		
	New York Giants	2	1	0	.667		
	Washington Redskins	2	2	0	.500		
	NFC North Team	W	L	т	Pct		
	Minnesota Vikings	3	0	0	1.000		
	Green Bay Packers	2	1	0	.667		
	Chicago Bears	1	3	0	.250		
	Detroit Lions	1	3	0	.250		
	NFC South Team	W	L	т	Pct		
	Atlanta Falcons	3	1	0	.750		
	New Orleans Saints	1	3	0	.250		
	Tampa Bay Buccaneers	1	3	0	.250		
	Carolina Panthers	1	3	0	.250		
	NFC West Team	W	L	т	Pct		
	Los Angeles Rams	3	1	0	.750		
	Seattle Seahawks	3	1	0	.750		
	San Francisco 49ers	1	3	0	.250		
	Arizona Cardinals	1	3	0	.250		

### TITANS OFFENSIVE AND DEFENSIVE RANKINGS BY THE WEEK AND BY THE SEASON

Offensive rankings in 2015 by the week based on yardage, followed by yearly rankings since 1999:

2016 Season NFL Offense AFC Offense Week Opp. Tot Rush **Pass** Tot Rush Pass 19T 24T 10 12T 12T Min 7 2 at Det 22 13T 23 13 9 11 24 9 3 Oak 20 7 5 12 4 at Hou 18 26 8 3 14 5 at Mia 6 Cle 7 Ind 8 Jax 9 at SD 10 GB 11 at Ind

12	at Chi						
13	Bye						
14	Den						
15	at KC						
16	at Jax						
17	Hou						
Final re	gular s	eason team	n rankir	ngs:			
Titans ii	n 2015	30	25	25T	16	10	14
Titans ii	n 2014	29	26	22	14	14	11
Titans ii	n 2013	22	14	21	11	7	11
Titans ii	n 2012	26	21	22	12	10	11
Titans ii	n 2011	17	31	12	8	16	5
Titans ii	n 2010	27	17	25	15	10	13
Titans ii	n 2009	12	2	23	6	2	10
Titans ii	า 2008	21	7	27	10	3	12
Titans ii	า 2007	21	5	27	10	3	14
Titans ii	n 2006	27	5	30	12	3	15
Titans ii	n 2005	17	23	9	10	12	5
Titans ii	า 2004	11	14	10	6	10	5
Titans ii	า 2003	8	26	5	4	14	3
Titans ii	n 2002	17	11	20	9	7	11
Titans ii	ո 2001	8	12	8T	5	8	4
Titans ii	า 2000	14	7	16	8	6	8
Titans i	า 1999	13	13	13T	6	9	5T

Defensive rankings in 2015 by the week based on yardage, followed by yearly rankings since 1999:

2016 S	eason	NF	L Defens	<u>se</u>	AFC <u>Defense</u>				
Week	Орр.	Tot	Rush	Pass	Tot	Rush	Pass		
1	Min	6	6T	14	4	2T	8		
2	at Det	13	13	13T	5	6	6		
3	Oak	11T	17	12	5T	8	6		
4	at Hou	14	20T	12	6	10	7		
5	at Mia								
6	Cle								
7	Ind								
8	Jax								
9	at SD								
10	GB								
11	at Ind								
12	at Chi								
13	Bye								
14	Den								
15	at KC								
16	at Jax								
_17	Hou								
		eason tear							
	in 2015	12	18	7	8	12	3		
	in 2014	27	31	15	16	15	9		
Titans i	in 2013	14	20	11	8	8	6		
Titans i	in 2012	27	24	26	15	11	14		
Titans i		18T	24	14	11	11	10		
	in 2010	26	20	29	13	10	14		
Titans i	in 2009	28	11T	31	14	5T	16		
	in 2008	7	6	9	3	3	4		
Titans i	in 2007	5	5	10	4	3	9		
Titans i	in 2006	32	30	27	16	15	15		
Titans i	in 2005	19	22	17	10	11	7		
	in 2004	27	18	26	13	11	12		
	in 2003	12	1	30	9	1	15		
Titans i	in 2002	10	2	25	5	2	13		
Titans i		25	5	31	15	3	16		
Titans i	in 2000	1	3	1	1	2	1		
Titans i	in 1999	17	10	25	12	6	15		
					I				

# **2016 TENNESSEE TITANS REGULAR SEASON STATISTICS**

Won 1, L	ost 3			
Date	W-L	Score OT	Opponent	Attendance
09/11	L	16-25	Minnesota	63,816
09/18	W	16-15	at Detroit	58,466
09/25	L	10-17	Oakland	62,370
10/02	L	20-27	at Houston	71,815
10/09			at Miami	
10/16			Cleveland	
10/23			Indianapolis	
10/27			Jacksonville	
11/06			at San Diego	
11/13			Green Bay	
11/20			at Indianapolis	
11/27			at Chicago	
12/11			Denver	
12/18			at Kansas City	
12/24			at Jacksonville	
01/01			Houston	

🐞 2016 Regular Season Week 5

Statistic	Tenn.	Opp.
Total First Downs	76	75
Rushing	27	19
Passing	43	49
Penalty	6	7
3rd Down: Made/Att	22/53	23/55
3rd Down Pct.	41.5	41.8
4th Down: Made/Att	1/3	0/1
4th Down Pct.	33.3	0.0
Possession Avg.	30:59	29:01
Total Net Yards	1392	1403
Avg. Per Game	348.0	350.8
Total Plays	250	251
Avg. Per Play	5.6	5.6
Net Yards Rushing	508	440
Avg. Per Game	127.0	110.0
Total Rushes	107	100
Net Yards Passing	884	963
Avg. Per Game	221.0	240.8
Sacked/Yards Lost	7/41	6/36
Gross Yards	925	999
Att./Completions	136/80	145/86
Completion Pct.	58.8	59.3
Had Intercepted	5	4
Punts/Average	19/49.5	18/44.8
Net Punting Avg.	19/38.8	18/39.2
Penalties/Yards	33/256	34/294
Fumbles/Ball Lost	5/3	0/0
Touchdowns	7	8
Rushing	3	1
Passing	4	4
Returns	0	3

Score By Periods	Q1	Q2	Q3	Q4	ОТ	PTS
Team	9	24	10	19	0	62
Opponents	30	19	22	13	0	84

Scoring	TD	Rush	Rec	Ret	K-PAT	FG	s	PTS	
Murray	5	3	2	0			0	30	
Succop	0	0	0	0	5/5	5/6	0	20	
An. Johnson	1	0	1	0			0	6	
Walker	1	0	1	0			0	6	
Team	7	3	4	0	5/5	5/6	0	62	
Opponents	8	1	4	3	7/8	9/12	1	84	
2-Pt Conv: TM 0-2, OPP 0-0									

Sacks: Orakpo 4, Dodd 1, Klug 1, TM 6, OPP 7 FUM/Lost: Mariota 3/2, Mariani 1/0, Murray 1/1

	Rushing	No.	Yds	Avg	Long	TD			
ı	Murray	66	340	5.2	67	3			
ı	Henry	27	97	3.6	13	0			
ı	Mariota	13	72	5.5	10	0			
ı	Cassel	1	-1	-1.0	-1	0			
ı	Team	107	508	4.7	67	3			
ı	Opponents	100	440	4.4	30	1			
ı	••								
ı	Receiving	No.	Yds	Avq	Long	TD			
ı	Murray	19	156	8.2	22	2			
ı	Sharpe	16	172	10.8	23	0			
ı	Matthews	12	180	15.0	60	0			
ı	Walker	11	159	14.5	32	1			
ı	An. Johnson	7	72	10.3	20	1			
ı	Douglas	4	41	10.3	25	0			
ı	Amaro	3	59	19.7	26	0			
ı	Henry	3	50	16.7	29	0			
ı	Wright	2	14	7.0	11	0			
ı	Fowler	1	14	14.0	14	0			
ı	Supernaw	1	7	7.0	7	0			
ı	Fasano	1	1	1.0	1	0			
ı	Team	80	925	11.6	60	4			
ı	Opponents	86	999	11.6	47	4			
ı	орронена	00	555	11.0	71	•			
ı	Interceptions	No.	Yds	Avg	Long	TD			
ı	Cox	2	3	1.5	3	0			
ı	McCourty	1	6	6.0	6	0			
ı	Williamson	1	0	0.0	0	0			
ı	Team	4	9	2.3	6	0			
ı	Opponents	5	95	19.0	77t	1			
ı									
ı	Punting	No.	Yds	Avq	Net	ТВ	In	Lg	В
ı	Kern	19	941	49.5	38.8	2	6	71	0
ı	Team	19	941	49.5	38.8	2	6	71	0
ı	Opponents	18	806	44.8	39.2	2	10	72	0
ı	••								
ı	Punt Returns	Ret	FC	Yds	Avg	Long	TD		
ı	Mariani	7	5	60	8.6	17	0		
ı	Team	7	5	60	8.6	17	0		
ı	Opponents	11	4	164	14.9	67t	1		
ı									
ı	Kickoff Returns	No.	Yds	Avg	Long	TD			
ı	Mariani	10	236	23.6	33	0			
	Andrews	2	32	16.0	17	0			
	Team	12	268	22.3	33	0			
	Opponents	5	140	28.0	61	0			
	Field Goals	1-19	20-29	30-39	40-49	<del>50+</del>			
	Succop	0/0	2/2	1/1	2/2	0/1			
1	Team	0/0	2/2	1/1	2/2	0/1			

Page 78 of 94

0/0

Opponents

Succop: (28G)(51N,46G)(34G)(48G,26G) OPP: (37N,56N,50G,33G,45G,30G)(42G,27G)(52G)(53G,48N,45G)

2/3

3/4

3/4

1/1

Passing	Att	Cmp	Yds	Cmp%	Yds/Att	TD	TD%	Int	Int%	Long	Sack/Lost	Rating
Mariota	136	80	925	58.8	6.80	4	2.9	5	3.7	60	7/41	73.9
Team	136	80	925	58.8	6.80	4	2.9	5	3.7	60	7/41	73.9
Opponents	145	86	999	59.3	6.89	4	2.8	4	2.8	47	6/36	77.9

# 2016 TENNESSEE TITANS REGULAR SEASON DEFENSIVE STATISTICS

		TACKLE	S	SA	CKS	1		INTE	RCEPTION	ONS			FUM	BLES	
PLAYER	Tot	Solo	Asst	Sk	Yds	QBP	TFL	No	Yds	Lq	TD	PD	FF	FR	Yds
Williamson, Avery	49	23	26	0	0	2	2	1	0	0	0	1	0	0	0
Woodyard, Wesley	21	13	8	0	0	4	3	0	0	0	0	1	0	0	0
Spence, Sean	21	8	13	0	0	3	0	0	0	0	0	1	0	0	0
McCourty, Jason	19	14	5	0	0	0	0	1	6	6	0	7	0	0	0
Johnson, Rashad	18	16	2	0	0	0	1	0	0	0	0	1	0	0	0
Stafford, Daimion	17	13	4	0	0	0	1	0	0	0	0	1	0	0	0
Searcy, Da'Norris	16	16	0	0	0	0	2	0	0	0	0	2	0	0	0
Casey, Jurrell	14	9	5	0	0	9	2	0	0	0	0	1	0	0	0
Cox, Perrish	12	10	2	0	0	0	0	2	3	3	0	4	0	0	0
Klug, Karl	12	7	5	1	6	4	0	0	0	0	0	0	0	0	0
Orakpo, Brian	11	7	4	4	24	11	2	0	0	0	0	1	0	0	0
Byard, Kevin	10	9	1	0	0	0	1	0	0	0	0	0	0	0	0
McCain, Brice	9	6	3	0	0	0	0	0	0	0	0	2	0	0	0
Woods, Al	6	5	1	0	0	0	1	0	0	0	0	0	0	0	0
Morgan, Derrick	6	4	2	0	0	3	0	0	0	0	0	0	0	0	0
Blackson, Angelo	6	3	3	0	0	0	2	0	0	0	0	0	0	0	0
Dodd, Kevin	6	3	3	1	6	4	1	0	0	0	0	0	0	0	0
Jones, DaQuan	6	3	3	0	0	1	0	0	0	0	0	0	0	0	0
Bass, David	4	2	2	0	0	1	0	0	0	0	0	0	0	0	0
Wallace, Aaron	3	2	1	0	0	0	0	0	0	0	0	0	0	0	0
Blake, Valentino	2	1	1	0	0	0	0	0	0	0	0	0	0	0	0
Johnson, Austin	1	1	0	0	0	0	0	0	0	0	0	0	0	0	0
TEAM TOTALS:	269	175	94	6	36	42	18	4	9	3	0	22	0	0	0

### **TITANS SPECIAL TEAMS STATISTICS**

		TACKLES		FUM	BLES	В	;	
PLAYER	Tot	Solo	Asst	FF	FR	PAT	FG	PUNT
Spence, Sean	5	4	1	0	0	0	0	0
Blake, Valentino	4	3	1	0	0	0	0	0
Byard, Kevin	4	3	1	0	0	0	0	0
Palmer, Nate	3	3	0	0	0	0	0	0
Woodyard, Wesley	3	3	0	0	0	0	0	0
McCourty, Jason	2	2	0	0	0	0	0	0
Andrews, Antonio	2	1	1	0	0	0	0	0
Riggs, Cody	2	1	1	0	0	0	0	0
Bass, David	1	1	0	0	0	0	0	0
Brinkley, Beau	1	1	0	0	0	0	0	0
McCain, Brice	1	1	0	0	0	0	0	0
Sims, LeShaun	1	1	0	0	0	0	0	0
Wallace, Aaron	1	1	0	0	0	0	0	0
Supernaw, Phillip	1	0	1	0	0	0	0	0
TEAM TOTALS:	31	25	6	0	0	0	0	0

### **MISCELLANEOUS STATISTICS**

		TACKLI	ES	FUM	BLES
PLAYER	Tot	Solo	Asst	FF	FR
Lewan, Taylor	2	2	0	0	0
Supernaw, Phillip	1	1	0	0	0
Walker, Delanie	1	1	0	0	0
Douglas, Harry	0	0	0	0	1
TEAM TOTALS:	4	4	0	0	1

Tot . . . . . Total Tackles Solo.... Unassisted Tackles Asst. . . . . Assisted Tackles Sk . . . . . Quarterback Sacks

Yds . . . . . Yards Lost on Sack QBP..... Quarterback Pressure TFL . . . . Tackle for Loss Int ..... Interceptions

Yds . . . . . Interception Return Yards Interceptions Return Touchdowns

Passes Defensed FF . . . . . Forced Fumble FR . . . . . Fumble Recoveries Yds . . . . Yards on Fumble Returns 📆 2016 Regular Season Week 5

# KOS EKS

# 2016 MIAMI DOLPHINS REGULAR SEASON STATISTICS

WON 1, LOST 3		*
09/11 L 10-12	at Seattle 69,012	Ā
09/11 L 10-12 09/18 L 24-31	at New England 66,829	D
09/25 W 30-24 OT		T
09/29 L 7-22	at Cincinnati 60,834	F
10/09	Tennessee	D
10/16	Pittsburgh	P
10/23	Buffalo	L
11/06	New York Jets	Т
11/13	at San Diego	0
11/20	at Los Angeles	*
11/27	San Francisco	L
12/04	at Baltimore	Р
12/11	Arizona	S
12/17	at New York Jets	С
12/24	at Buffalo	S
01/01	New England	А
	Miami Opp.	D
TOTAL FIRST DOWNS	•	D
Rushing	14 27	F
Passing	46 54	C
Penalty	5 9	P
3rd Down: Made	Att 12/45 19/60	Т
3rd Down Pct.	26.7 31.7	0
4th Down: Made		*
4th Down Pct.	0.0 75.0	A
POSSESSION AVG.	24:19 35:41	Т
TOTAL NET YARDS	1319 1607	0
Avg. Per Game	329.8 401.8	*
Total Plays	223 296	D
Avg. Per Play	5.9 5.4	T
NET YARDS RUSHING		O *
Avg. Per Game	77.8 129.8 74 139	G
Total Rushes NET YARDS PASSING		
	3 1008 1088 252.0 272.0	L T
Avg. Per Game Sacked/Yards Lo		0
Gross Yards	1081 1157	*
Att./Completion		G
Completion Pct		D
Had Intercepted		D
PUNTS/AVERAGE	24/48.5 19/41.5	Т
NET PUNTING AVG.	24/42.8 19/38.4	0
PENALTIES/YARDS	24/224 34/265	*
FUMBLES/BALL LOST	7/4 9/3	F
TOUCHDOWNS	9 8	Т
Rushing	3 2	0
Passing	6 5	F
Returns	0 1	0
* SCORE BY PERIOR	OS Q1 Q2 Q3 Q4 OT PTS	(
TEAM	14 9 14 28 6 71	
OPPONENTS	27 32 10 20 0 89	
	D-Ru-Pa-Rt K-PAT FG S PTS	
	0 0 0 8/8 3/4 0 17	
	2 0 2 0 0 12	
Ajayi		
Cameron 1 Drake 1	L 0 1 0 0 6	
Parker 1		
	1 0 1 0 0 6	
	9 3 6 0 8/8 3/4 0 71	
	3 2 5 1 6/7 11/15 0 89	
2-Pt Conv: TM 0-0		
	J. Jones 1.5, Branch 1,	

RUSHING No. Yds Avg Long TD 18 75 11t 1 Ajayi 4.2 Drake 13 4.9 12 64 1 17 [annehill 12 54 4.5 1 oster 16 47 2.9 9 0 D. Williams 5 33 6.6 15 0 8 22 2.8 4 0 Pead Landry 2 16 8.0 13 0 74 TEAM 311 4.2 17 3 OPPONENTS 139 519 3.7 Yds RECEIVING No. Avg Long TD Landry 31 375 12.1 1 Parker 13 177 13.6 28 Stills 9 205 22.8 74t 2 Cameron 8 60 7.5 13 6 76 12.7 21 0 Sims Ajayi 6 44 7.3 11 0 9.0 45 D. Williams 5 29 Orake 17 4.3 50 oster 3 62 20.7 0 Carroo 2 14 12 7.0 Pead 1 6 6.0 6 0 88 1081 CEAM 12.3 6 OPPONENTS 97 1157 11.9 51 5 INTERCEPTIONS Yds Long TD No. Avg Abdul-Quddus 1 9 9.0 9 0 9.0 0 1 **OPPONENTS** 5 48 9.6 27t 1 PUNTING No. Yds Net TB In Lg B Avg arr 24 1163 48.5 42.8 2 10 66 0 24 1163 48.5 42.8 2 10 66 0 TEAM OPPONENTS 788 41.5 38.4 0 7 50 0 PUNT RETURNS Ret FC Yds Avg Long TD 29 4.8 Grant 6 Landry 2 5 29 14.5 16 0 7.3 CEAM 8 58 0 OPPONENTS 10 10 96 9.6 22 0 KICKOFF RETURNS Yds Avg Long TD No. Frant 4 112 28.0 0 2 16.0 17 Drake 32 0 O. Williams 2 32 16.0 8 TEAM 176 22.0 45 0 OPPONENTS 90 18.0 21 1-19 20-29 30-39 40-49 FIELD GOALS ranks 0/0 1/ 2 1/ 1 1/ 1 0/0 CEAM 0/ 0 1/ 2 1/ 1 1/ 1 0/0 OPPONENTS 0/0 2/ 2 4/5 5/80/0 Franks: (41G,27B)(27G)(37G)() OPP: (39G,38G)(34G,39N)(41N,46G,48G,42N,38G,46N) 42G, 22G, 43G, 22G, 47G)

Page 80 of 94

<u>SACKS:</u> Suh 2.5, J. Jones 1.5, Branch 1, McCain 1, M. Thomas 1, Wake 1, M. Williams 1, R. Jones 0.5, Phillips 0.5, TM 10, OPP 11

**FUM/LOST:** Tannehill 4/2, Ajayi 1/1,

Foster 1/0, Landry 1/1

* PASSING	Att Cr	mp Yds	Cmp% Y	ds/Att	TD	TD%	Int	Int%	Long	Sack/	Lost	Rating
Tannehill	138	88 1081	63.8	7.83	6	4.3	5	3.6	74t	11/	73	87.3
TEAM	138	88 1081	63.8	7.83	6	4.3	5	3.6	74t	11/	73	87.3
OPPONENTS	147	97 1157	66 0	7 87	5	3 4	1	0.7	51	10/	69	98 4

**GAME PREVIEW** 

### THE LAST TIME THE TENNESSEE TITANS ...

### **TEAM TOTALS**

### **SCORED 50 POINTS**

### Regular Season:

By Titans—Houston 58, vs. Cleveland 14, 12/9/90 (W)

By Opponents—at Denver 51, Tennessee 28, 12/8/13 (L)

### Playoffs:

By Titans—Never Happened

a 2016 Regular Season Week 5

By Opponents—at Oakland 56, Houston 7, 12/21/69 (L)

### **SCORED 40 POINTS**

### Regular Season:

By Titans—Tennessee 42, vs. Jacksonville 39, 12/6/15 (W)

By Opponents—at Houston 45, Tennessee 24, 11/30/14 (L)

### Playoffs:

By Titans—Never Happened

By Opponents—at Oakland 41, Tennessee 24, 1/19/03 (L)

# WON BY SCORING IN THE LAST TWO MINUTES OF REGULATION

### Regular Season:

By Titans—Andre Johnson 9-yard pass from Marcus Mariota with 1:13 remaining, at Detroit, 9/18/16 (W)

By Opponents—Seth Roberts 12-yard pass from Derek Carr with 1:21 remaining, vs. Oakland, 11/29/15 (L)

### Playoffs:

By Titans—Gary Anderson 46-yard field goal with 0:29 remaining, at Baltimore, 1/3/04 (W)

By Opponents—Matt Stover 43-yard field goal with 0:53 remaining, vs. Baltimore, 1/10/09 (L)

### **WON OVERTIME GAME**

### Regular Season:

By Titans—Tennessee 34, at New Orleans 28, 11/8/15 (W)

By Opponents—vs. Arizona 37, Tennessee 34, 12/15/13 (L)

### Plavoffs:

By Titans—Tennessee 34, vs. Pittsburgh 31, 1/11/03 (W)

By Opponents—at Buffalo 41, Houston 38, 1/3/93 (L)

### **WON BY 20 OR MORE POINTS**

### Regular Season:

By Titans—Tennessee 42, at Tampa Bay 14, 9/13/15 (W)

By Opponents—vs. Houston 34, Tennessee 6, 12/27/15 (L)

### Playoffs:

By Titans—Never Happened

By Opponents—at Cincinnati 41, Houston 14, 1/6/91 (L)

### **SCORED 20 POINTS IN A QUARTER**

### Regular Season:

By Titans—21 points in fourth quarter, vs. Jacksonville, 12/6/15 (W)

By Opponents—20 points in fourth quarter, vs. Jacksonville, 12/6/15 (W)

### Playoffs:

By Titans—21 points in second quarter, at Buffalo, 1/3/93 (L)

By Opponents—21 points in fourth quarter, vs. Kansas City, 1/16/94 (L)

### SCORED 30 POINTS IN A HALF

### Regular Season:

By Titans—35 points in first half, at Tampa Bay, 9/13/15 (W)

By Opponents—31 points in second half, at Denver, 12/8/13 (L)

### Playoffs:

By Titans—Never Happened

By Opponents—35 points in second half, at Buffalo, 1/3/93 (L)

# SCORED TOUCHDOWNS ON OFFENSE, DEFENSE AND SPECIAL TEAMS

### Regular Season:

By Titans—One rushing, two interception returns, two punt returns, vs. Jacksonville, 12/30/12 (W)

By Opponents—Four passing, one interception return, two punt returns, at Oakland, 9/29/02 (L)

### Playoffs:

By Titans—Never Happened

By Opponents—Never Happened

# SCORED A TOUCHDOWN ON FIRST OFFENSIVE POSSESSION

### Regular Season:

By Titans—Kendall Wright 52-yard pass from Marcus Mariota, at Tampa Bay, 9/13/15 (W)

By Opponents—C.J. Fiedorowicz 14-yard pass from Brock Osweiler, at Houston, 10/2/16 (L)

### Playoffs:

By Titans—Chris Brown 6-yard run, at Baltimore, 1/3/04 (W)

By Opponents—Bethel Johnson 41-yard pass from Tom Brady, at New England, 1/10/04 (L)

### SHUTOUT

### Regular Season:

By Titans—Tennessee 31, vs. Dallas 0, 12/25/00 (W)

By Opponents—at Houston 20, Tennessee 0, 11/28/10 (L)

### Playoffs:

By Titans—Never Happened

By Opponents—Never Happened

### 500 TOTAL NET YARDS

### Regular Season:

By Titans—vs. Arizona (532 yards), 11/29/09 (W) By Opponents—at Denver (551 yards), 12/8/13 (L)

### Plavoffs:

By Titans—Never Happened

By Opponents—Never Happened

### **400 TOTAL NET YARDS**

### Regular Season:

By Titans—vs. Jacksonville (467 yards), 12/6/15 (W)

By Opponents—at N.Y. Jets (439 yards), 12/13/15 (L)

### Playoffs:

By Titans—vs. Pittsburgh (430 yards), 1/11/03 (W)

By Opponents—vs. St. Louis (436 yards), 1/30/00 (L)

# **TEAM DEFENSE**

# HELD OPPONENT WITHOUT A TOUCHDOWN Regular Season:

By Titans—Tennessee 37, at Miami 3, 11/11/12 (W)

By Opponents—at Houston 34, Tennessee 6, 11/1/15 (L)

### Playoffs:

By Titans—Tennessee 10, at San Diego 3, 12/24/61 (W)

By Opponents—at San Diego 17, Tennessee 6, 1/6/08 (L)

# HELD OPPONENT TO 200 OR FEWER NET YARDS OF OFFENSE

Regular Season:

By Titans—at Pittsburgh (194 net yards), 9/8/13 (W)

By Opponents—vs. Indianapolis (192 net yards), 12/28/14 (L)

### Playoffs:

By Titans—vs. Baltimore (134 net yards), 1/7/01 (L)

By Opponents—vs. Buffalo (194 net yards), 1/8/00. (W)

# HELD OPPONENT TO 50 OR FEWER YARDS RUSHING

### Regular Season:

By Titans—at Pittsburgh (31 yards), 9/8/13 (W) By Opponents—vs. Houston (30 yards), 12/27/15 (L)

### Playoffs:

By Titans—vs. Baltimore (50 yards), 1/10/09 (L) By Opponents—vs. Kansas City (39 yards), 1/16/94 (L)

# HELD OPPONENT TO 100 OR FEWER NET YARDS PASSING

### Regular Season:

By Titans—vs. Buffalo (82 net yards), 10/11/15 (L)

By Opponents—at Indianapolis (94 net yards), 1/3/16 (L)

### Playoffs

By Titans—vs. Buffalo (97 net yards), 1/8/00 (W) By Opponents—vs. Buffalo (55 net yards), 1/8/00 (W)

### **SEVEN OR MORE SACKS BY TEAM**

### Regular Season:

By Titans—vs. Jacksonville (7 sacks), 12/30/12 (W)

By Opponents—at Houston (7 sacks), 11/1/15 (L)

### Playoffs:

By Titans—Never Happened

By Opponents—vs. Kansas City (9 sacks), 1/16/94 (L)

# **INDIVIDUAL OFFENSE**

# INDIVIDUAL WITH 200 SCRIMMAGE YARDS Regular Season:

By Titans—Kenny Britt (225 yards) vs. Philadelphia, 10/24/10 (W)

By Opponents—DeAndre Hopkins (238 yards) at Houston, 11/30/14 (L)

### Playoffs:

By Titans—Never Happened

By Opponents—Never Happened

# 100-YARD RUSHER AND 100-YARD RECEIVER Regular Season:

By Titans—Marcus Mariota (112 ru.) and Dorial Green-Beckham (119 rec.) vs. Jacksonville,

# THE LAST TIME THE TENNESSEE TITANS ...

12/6/15 (W)

By Opponents-Chris Ivory (101 ru.) and Brandon Marshall (125 rec.) at New York Jets, 12/13/15 (L)

### Playoffs:

By Titans—Never Happened

2016 Regular Season Week 5

By Opponents—Never Happened

### 100-YARD RUSHER, 100-YARD RECEIVER AND **300-YARD PASSER IN A GAME**

### Regular Season:

By Titans-Chris Johnson (154 ru.), Kenny Britt (128 rec.) and Vince Young (387 pass.) vs. Arizona, 11/29/09 (W)

By Opponents—Michael Turner (100 ru.), Roddy White (147 rec.) and Matt Ryan (315 pass.) at Atlanta, 11/20/11 (L)

### Playoffs:

By Titans—Never Happened

By Opponents—Never Happened

### 300-YARD PASSER AND 100-YARD RECEIVER IN A GAME

### Regular Season:

By Titans—Zach Mettenberger (345 pass.) and Delanie Walker (155 rec.) at Philadelphia, 11/23/14 (L)

By Opponents-Blake Bortles (322 pass.) and Allen Robinson (153 rec.) vs. Jacksonville, 12/6/15 (W)

By Titans—Steve McNair (338 pass.) and Frank Wycheck (123 rec.) vs. Pittsburgh, 1/11/03 (W) By Opponents—Never Happened

### 100-YARD RUSHER AND 300-YARD PASSER IN **A GAME**

### Regular Season:

By Titans-Vince Young (387 pass.) and Chris Johnson (154 ru.) vs. Arizona, 11/29/09 (W) By Opponents-LeSean McCoy (130 ru.) and

Mark Sanchez (307 pass.) at Philadelphia, 11/23/14 (L)

### Playoffs:

By Titans—Never Happened

By Opponents—Never Happened

### RUSHING TOUCHDOWN AND RECEIVING **TOUCHDOWN**

### Regular Season:

By Titans-Bishop Sankey at Tampa Bay, 9/13/15 (W)

By Opponents-Arian Foster vs. Houston, 10/26/14 (L)

### Playoffs:

By Titans—Allen Pinkett at Cleveland, 12/24/88

By Opponents-Abner Haynes vs. Dallas Texans, 12/23/62 (L)

# RUSHING TOUCHDOWN AND PASSING TOUCH-

### Regular Season:

By Titans-Marcus Mariota vs. Jacksonville, 12/6/15 (W)

By Opponents-Brandon Weeden vs. Houston, 12/27/15 (L)

### Playoffs:

By Titans—Steve McNair at Oakland, 1/19/03 (L) By Opponents-Rich Gannon at Oakland, 1/19/03 (L)

### **SPECIAL TEAMS**

### **KICKOFF RETURNED FOR TOUCHDOWN**

### Regular Season:

By Titans-Darius Reynaud (105 yards) vs. Detroit, 9/23/12 (W)

By Opponents-Josh Huff (107 yards) at Philadelphia, 11/23/14 (L)

By Titans-Derrick Mason (80 yards) at Jacksonville, 1/23/00 (W)

By Opponents—Never Happened

# RETURNED OPENING KICKOFF FOR TOUCH-

### Regular Season:

By Titans—Derrick Mason (101 yards) at Cincinnati, 11/18/01 (W)

By Opponents-Josh Huff (107 yards) at Philadelphia, 11/23/14 (L)

### Playoffs:

By Titans—Never Happened

By Opponents—Never Happened

### **PUNT RETURNED FOR TOUCHDOWN**

### Regular Season:

By Titans-Darius Reynaud (twice-69 yards and 81 yards) vs. Jacksonville, 12/30/12 (W)

By Opponents-Will Fuller (67 yards) at Houston, 10/2/16 (L)

### Playoffs:

By Titans—Never Happened

By Opponents—Never Happened

### FIELD GOAL BLOCKED

### Regular Season:

By Titans-Brian Orakpo at New Orleans (Kai Forbath), 11/8/15 (W)

By Opponents-Muhammad Wilkerson vs. N.Y. Jets (Rob Bironas), 12/17/12 (W)

### Plavoffs:

By Titans—Never Happened

By Opponents-Richard Seymour at New England (Gary Anderson), 1/10/04 (L)

# FIELD GOAL BLOCKED, RETURNED FOR TD

### Regular Season:

By Titans—Donald Mitchell (69 yards) at Detroit (Jason Hanson's FG blocked by Henry Ford),

By Opponents-Rob Morris (68 yards) at Indianapolis (Gary Anderson's FG blocked by Montae Reagor), 12/5/04 (L)

### Playoffs:

By Titans—Never Happened

By Opponents-Anthony Mitchell (90 yards) vs. Baltimore (Al Del Greco's FG blocked by Keith Washington), 1/7/01 (L)

### **PUNT BLOCKED**

### Regular Season:

By Titans—Tim Shaw vs. Pittsburgh (Drew Butler), 10/11/12 (W)

By Opponents-Tank Carder vs. Cleveland (Brett Kern), 10/5/14 (L)

### Playoffs:

By Titans-Chris Coleman vs. Baltimore (Kyle Richardson, twice), 1/7/01 (L)

By Opponents-Jerry Olsavsky vs. Pittsburgh (Greg Montgomery), 12/31/89 (L)

### PUNT BLOCKED AND RETURNED FOR TD Regular Season:

By Titans—Jason McCourty vs. Indianapolis (Pat McAfee's punt blocked by Patrick Bailey and recovered in end zone by McCourty), 10/30/11 (W) By Opponents-Mike Harris (19 yards) vs. Jacksonville (Brett Kern's punt blocked by Mike Harris), 12/30/12 (W)

### Playoffs:

By Titans—Never Happened

By Opponents—Never Happened

### MISSED PAT

### Regular Season:

By Titans-Ryan Succop at New England, 12/20/15 (L)

By Opponents-Blair Walsh vs. Minnesota, 9/11/16 (L)

### Playoffs:

By Titans—Never Happened

By Opponents—David Treadwell (Wide Left) at Denver, 1/4/92 (L)

### **FIVE FIELD GOALS**

### Regular Season:

By Titans—Rob Bironas (8) at Houston, 10/21/07

By Opponents-Josh Brown (5) vs. New York Giants, 12/7/14 (L)

### Playoffs:

By Titans—Never Happened

By Opponents—Never Happened

### **FOUR FIELD GOALS**

### Regular Season:

By Titans—Ryan Succop at Kansas City, 9/7/14 (W)

By Opponents-Blair Walsh vs. Minnesota, 9/11/16 (L)

### Playoffs:

By Titans—Al Del Greco at Indianapolis, 1/16/00 (W)

By Opponents-Gary Anderson (OT) vs. Pittsburgh, 12/31/89 (L)

### THREE FIELD GOALS

### Regular Season:

By Titans—Ryan Succop vs. N.Y. Jets, 12/14/14

By Opponents-Blair Walsh (4) vs. Minnesota, 9/11/16 (L)

### Playoffs:

By Titans-Al Del Greco (4) at Indianapolis, 1/16/00 (W)

By Opponents-Jeff Reed vs. Pittsburgh, 1/11/03 (W)

### SUCCESSFUL ONSIDE KICK

### Regular Season:

By Titans-Rob Bironas kicks and Daimion Stafford recovers, vs. Arizona, 12/15/13 (L)

By Opponents—Josh Scobee kicks and LaRoy Reynolds recovers, vs. Jacksonville, 10/12/14 (W)

# TWO-POINT CONVERSIONS

### **TWO-POINT CONVERSION MADE**

### Regular Season:

By Titans—Dexter McCluster (pass from Marcus Mariota) at N.Y. Jets, 12/13/15 (L)

By Opponents-Arian Foster run at Houston, 9/15/13 (L)

### Playoffs:

## THE LAST TIME THE TENNESSEE TITANS ...

By Titans—Never Happened

🕡 2016 Regular Season Week 5

By Opponents—Plaxico Burress (pass from Hines Ward) vs. Pittsburgh, 1/11/03 (W)

### **TWO-POINT CONVERSION FAILED**

### Regular Season:

By Titans—at Detroit (pass failed), 9/18/16 (W) By Opponents-vs. Jacksonville (pass incomplete), 12/6/15 (W)

### Playoffs:

By Titans-vs. St. Louis (pass incomplete), 1/30/00 (L)

By Opponents-vs. Buffalo (pass incomplete), 1/8/00 (W)

### **INDIVIDUAL RUSHING**

### **200 YARDS RUSHING**

### Regular Season:

By Titans-Chris Johnson (228 yards) vs. Jacksonville, 11/1/09 (W)

By Opponents-Le'Veon Bell (204 yards) vs. Pittsburgh, 11/17/14 (L)

### Playoffs:

By Titans—Never Happened

By Opponents—Never Happened

### 150 YARDS RUSHING

### Regular Season:

By Titans-Chris Johnson (150 yards) at St. Louis, 11/3/13 (W)

By Opponents-Le'Veon Bell (204 yards) vs. Pittsburgh, 11/17/14 (L)

### Playoffs:

By Titans-Eddie George (162 yards) at Indianapolis, 1/16/00 (W)

By Opponents-Paul Lowe (165 yards) vs. Los Angeles Chargers, 1/1/61 (W)

### **100 YARDS RUSHING**

### Regular Season:

By Titans-DeMarco Murray (114 yards) vs. Oakland, 9/25/16 (L)

By Opponents-Chris Ivory (101 yards) at N.Y. Jets, 12/13/15 (L)

By Titans-Eddie George (162 yards) at Indianapolis, 1/16/00 (W)

By Opponents—Fred Taylor (110 yards) at Jacksonville, 1/23/00 (W)

### **TWO 100-YARD RUSHERS IN A GAME**

### Regular Season:

By Titans-Chris Johnson (125 yards) and Len-Dale White (106 yards) at Detroit, 11/27/08 (W)

By Opponents-Arian Foster (115 yards) and Ben Tate (104 yards) vs. Houston, 10/23/11 (L)

### Playoffs:

By Titans—Never Happened

By Opponents-Hewritt Dixon (144 yards) and Pete Banaszak (116 yards) at Oakland, 12/31/67

### **CONSECUTIVE 100-YARD RUSHING GAMES**

### Regular Season:

By Titans- Chris Johnson vs. Chicago (141 yards), 11/4/12 (L), at Miami (126 yards), 11/11/12 (W)

### Playoffs:

By Titans-Eddie George vs. Buffalo (106 yards), 1/8/00 (W), at Indianapolis (162 yards), 1/16/00 (W)

### 30 OR MORE CARRIES

### Regular Season:

By Titans-Chris Johnson (32 att) at New York Giants, 9/26/10 (W)

By Opponents-Le'Veon Bell (33 att) at Pittsburgh, 11/17/14 (L)

### Playoffs:

By Titans—Never Happened

By Opponents—Never Happened

### **RUSHING PLAY OF 80 OR MORE YARDS**

### Regular Season:

By Titans-Marcus Mariota (87 yards) vs. Jacksonville, 12/6/15 (W)

By Opponents-Donald Brown, (80 yards) at Indianapolis, 12/18/11 (L)

By Titans—Never Happened

By Opponents—Never Happened

### **RUSHING PLAY OF 50 OR MORE YARDS**

### Regular Season:

By Titans-DeMarco Murray (67 yards) at Detroit, 9/18/16 (W)

By Opponents-Jordan Todman (62 yards) at Jacksonville, 12/18/14 (L)

### Playoffs:

By Titans—Steve McNair (51 yards) at Jacksonville, 1/23/00 (W)

By Opponents-Never Happened

### THREE TOUCHDOWNS RUSHING

### Regular Season:

By Titans-LenDale White at Kansas City, 10/19/08 (W)

By Opponents-Corey Dillon (4) at Cincinnati, 12/4/97 (L)

### Playoffs:

By Titans—Never Happened

By Opponents—Never Happened

### **TWO TOUCHDOWNS RUSHING**

### Regular Season:

By Titans—DeMarco Murray at Houston, 10/2/16

By Opponents-Frank Gore vs. Indianapolis, 9/27/15 (L)

### Playoffs:

By Titans—Steve McNair at Oakland, 1/19/03 (L) By Opponents-Antwoin Smith vs. Buffalo, 1/8/00 (W)

# INDIVIDUAL PASSING

### **400 YARDS PASSING**

### Regular Season:

By Titans-Ryan Fitzpatrick (402 yards) vs. Arizona, 12/15/13 (L)

By Opponents-Tony Romo (406 yards) at Dallas, 10/10/10 (W)

### Playoffs:

By Titans—Never Happened

By Opponents-Kurt Warner (414 yards) vs. St. Louis, 1/30/00 (L)

### **300 YARDS PASSING**

### Regular Season:

By Titans-Marcus Mariota (371 yards) at New Orleans, 11/8/15 (W)

By Opponents-Blake Bortles (322 yards) vs.

Jacksonville, 12/6/15 (W)

### Playoffs:

By Titans-Steve McNair (338 yards) vs. Pittsburah, 1/11/03 (W)

By Opponents-Kurt Warner (414 yards) vs. St. Louis, 1/30/00 (L)

### **CONSECUTIVE 300-YARD PASSING GAMES**

### Regular Season:

By Titans-Matt Hasselbeck vs. Baltimore (358 yards), 9/18/11 (W), vs. Denver (311 yards), 9/25/11 (W)

### Playoffs:

By Titans—Never Happened

### **FIVE TOUCHDOWN PASSES**

### Regular Season:

By Titans-Steve McNair vs. Jacksonville, 12/26/99 (W)

By Opponents-Blake Bortles vs. Jacksonville, 12/6/15 (W)

### Playoffs:

By Titans—Never Happened

By Opponents-Daryle Lamonica (6) at Oakland, 12/21/69 (L)

### **FOUR TOUCHDOWN PASSES**

### Regular Season:

By Titans-Marcus Mariota at New Orleans, 11/8/15 (W)

By Opponents-Blake Bortles (5) vs. Jacksonville, 12/6/15 (W)

### Playoffs:

By Titans—Warren Moon at Buffalo, 1/3/93 (L) By Opponents-Frank Reich at Buffalo, 1/3/93

### 50 OR MORE PASS ATTEMPTS

### Regular Season:

By Titans—Zach Mettenberger (51 att) vs. Houston, 12/27/15 (L)

By Opponents—Peyton Manning (59 att) at Denver, 12/8/13 (L)

### Plavoffs:

By Titans-Warren Moon (50 att) at Buffalo, 1/3/93 (L)

By Opponents—Never Happened

### 40 OR MORE PASS ATTEMPTS

### Regular Season:

By Titans—Marcus Mariota (41 att) vs. Minnesota, 9/11/16 (L)

By Opponents-Matthew Stafford (40 att) at Detroit, 9/18/16 (W)

By Titans-Kerry Collins (42 att) vs. Baltimore,

By Opponents-Tom Brady (41 att) at New England, 1/10/04 (L)

### 30 OR MORE COMPLETIONS

### Regular Season:

By Titans—Ryan Fitzpatrick (36 comp) vs. Arizona, 12/15/13 (L)

By Opponents-Mark Sanchez (30 comp) at Philadelphia, 11/23/14 (L)

### Playoffs:

By Titans— Warren Moon (32 comp) vs. Kansas City, 1/16/94 (L)

### NO SACKS ALLOWED

### Regular Season:

By Titans—at New Orleans, 11/8/15 (W)

By Opponents-vs. Minnesota, 9/11/16 (L)

# 3016 Regular Season Week 5

### THE LAST TIME THE TENNESSEE TITANS ...

### Playoffs:

By Titans—at Baltimore, 1/3/04 (W)

By Opponents-vs. Baltimore, 1/10/09 (L)

### **COMPLETION OF 80 OR MORE YARDS**

### Regular Season:

By Titans—Zach Mettenberger (80 yards) vs. Pittsburgh, 11/17/14, (L)

By Opponents—Andrew Luck (80 yards), vs. Indianapolis, 12/28/14 (L)

### Playoffs:

By Titans—Never Happened

By Opponents—Never Happened

### **COMPLETION OF 50 OR MORE YARDS**

### Regular Season:

By Titans—Marcus Mariota (60 yards) at Houston, 10/2/16 (L)

By Opponents—Josh Freeman (57 yards) at Indianapolis, 1/3/16 (L)

### Playoffs:

By Titans—Never Happened

By Opponents—Trent Dilfer (56 yards) vs. Baltimore, 1/7/01 (L)

### INDIVIDUAL RECEIVING

### **200 YARDS RECEIVING**

### Regular Season:

By Titans—Kenny Britt (225 yards) vs. Philadelphia, 10/24/10 (W)

By Opponents—DeAndre Hopkins (238 yards) at Houston, 11/30/14 (L)

### Playoffs:

By Titans-Never Happened

By Opponents—Never Happened

### **150 YARDS RECEIVING**

### Regular Season:

By Titans—Delanie Walker (155 yards) at Philadelphia, 11/23/14 (L)

By Opponents—Allen Robinson (153 yards) vs. Jacksonville, 12/6/15 (W)

### Playoffs:

By Titans—Never Happened

By Opponents—Isaac Bruce (162 yards) vs. St. Louis, 1/30/00 (L)

### **100 YARDS RECEIVING**

### Regular Season:

By Titans—Dorial Green-Beckham (113 yards) at New England, 12/20/15 (L)

By Opponents—Michael Crabtree (102 yards) vs. Oakland, 9/25/16 (L)

### Playoffs:

By Titans—Justin Gage (135 yards) vs. Baltimore, 1/10/09 (L)

By Opponents—Chris Chambers (121 yards) and Vincent Jackson (114) at San Diego, 1/6/08 (L)

### **TWO 100-YARD RECEIVERS IN A GAME**

### Regular Season:

By Titans—Justin Hunter (109 yards) and Kendall Wright (103 yards) at Oakland, 11/24/13 (W) By Opponents—Amari Cooper (115 yards) and Seth Roberts (113 yards) vs. Oakland, 11/29/15 (L)

### Playoffs:

By Titans—Mike Barber (112 yards) and Ken Burrough (103 yards) at Miami, 12/24/78 (W)

By Opponents—Chris Chambers (121 yards)

and Vincent Jackson (114 yards) at San Diego, 1/6/08 (L)

### CONSECUTIVE 100-YARD RECEIVING GAMES

### Regular Season:

By Titans—Nate Washington vs. San Diego (131 yards), 9/22/13 (W), vs. New York Jets (105 yards), 9/29/13 (W)

### Playoffs:

By Titans—Ernest Givins at Denver (111 yards), 1/4/92 (L), at Buffalo (117 yards), 1/3/93 (L)

### **10 OR MORE RECEPTIONS**

### Regular Season:

By Titans—Delanie Walker (14 rec.) vs. Dallas, 9/14/14 (L)

By Opponents—Allen Robinson (10 rec.) vs. Jacksonville, 12/6/15 (W)

### Playoffs

By Titans—Justin Gage (11 rec.) vs. Baltimore, 1/10/09 (L)

By Opponents—Never Happened

### RECEPTION OF 80 OR MORE YARDS

### Regular Season:

By Titans—Nate Washington (80 yards) vs. Pittsburgh, 11/17/14, (L)

By Opponents—Reggie Wayne (80 yards), vs. Indianapolis, 12/28/14 (L)

### Playoffs:

By Titans—Never Happened

By Opponents—Never Happened

### **RECEPTION OF 50 OR MORE YARDS**

### Regular Season:

By Titans—Rishard Matthews (60 yards) at Houston, 10/2/16 (L)

By Opponents—Coby Fleener (57 yards) at Indianapolis, 1/3/16 (L)

### Playoffs:

By Titans—Never Happened

By Opponents—Shannon Sharpe (56 yards) vs. Baltimore, 1/7/01 (L)

### THREE TOUCHDOWN RECEPTIONS

### Regular Season:

By Titans—Kenny Britt vs. Philadelphia, 10/24/10

By Opponents—Allen Robinson vs. Jackson-ville, 12/6/15 (W)

### Plavoffs:

By Titans—Never Happened

By Opponents—Andre Reed at Buffalo, 1/3/93

### **TWO TOUCHDOWN RECEPTIONS**

### Regular Season:

By Titans—DeMarco Murray vs. Minnesota, 9/11/16 (L)

By Opponents—Allen Robinson (3) vs. Jackson-ville, 12/6/15 (W)

### Playoffs:

By Titans—Haywood Jeffires at Buffalo, 1/3/93 (L)

By Opponents—Hines Ward vs. Pittsburgh, 1/11/03 (W)

# **INDIVIDUAL DEFENSE**

# INTERCEPTION RETURNED FOR TOUCHDOWN Regular Season:

By Titans—Coty Sensabaugh (26 yards) at Tam-

pa Bay, 9/13/15 (W)

By Opponents—Eric Kendricks (77 yards) vs. Minnesota, 9/11/16 (L)

### Playoffs:

By Titans—Bubba McDowell (58 yards) at Buffalo, 1/3/93 (L)

By Opponents—Will Demps (56 yards) at Baltimore, 1/3/04 (W)

### **FUMBLE RETURNED FOR TOUCHDOWN**

### Regular Season:

By Titans—Wesley Woodyard (3 yards) vs. Jacksonville, 12/6/15 (W)

By Opponents—Danielle Hunter (24 yards) vs. Minnesota, 9/11/16 (L)

### Playoffs:

By Titans—Never Happened

By Opponents—Never Happened

### **SAFETY SCORED**

### Regular Season:

By Titans—Jets quarterback Geno Smith penalized for intentional grounding in the end zone, vs. N.Y. Jets, 12/14/14 (L)

By Opponents—DeMarco Murray tackled in end zone at Detroit, 9/18/16 (W)

### Playoffs:

By Titans—Josh Evans and Jason Fisk (sacked Mark Brunell), at Jacksonville, 1/23/00 (W)

By Opponents— Dan Pastorini ran out of the End Zone, at Miami, 12/24/78 (W)

### THREE INTERCEPTIONS

### Regular Season:

By Titans—Keith Bulluck (3) at New Orleans, 9/24/07 (W)

By Opponents—Glover Quin (3) at Houston, 11/28/10 (L)

### Plavoffs:

By Titans—Vernon Perry (4\*) at San Diego, 12/29/79 (W)

By Opponents—Never Happened

### TWO INTERCEPTIONS

### Regular Season:

By Titans—Jason McCourty at Kansas City, 9/7/14 (W)

By Opponents—Dwight Lowery vs. Indianapolis, 9/27/15 (L)

### Playoffs:

By Titans—Bubba McDowell vs. N.Y. Jets, 12/29/91 (W)

By Opponents—Johnny Robinson vs. Dallas Texans, 12/23/62 (L)

### THREE SACKS

### Regular Season:

By Titans—Jason Jones (3.5) vs. Pittsburgh, 12/21/08 (W)

By Opponents—Muhammad Wilkerson at N.Y. Jets, 12/13/15 (L)

# Playoffs:

By Titans—Andy Dorris vs. Denver, 12/23/79

By Opponents—Willie McGinest at New England, 1/10/04 (L)

# LAST TIME IN A SEASON THE TITANS ...

### **TEAM OFFENSE**

Ranked 1st in Overall Offense — 1990

2016 Regular Season Week 5

Ranked 1st in Rushing Offense — 1967 (AFL)

 ${\bf Ranked~1st~in~Passing~Offense} - 1992$ 

### **TEAM DEFENSE**

Ranked 1st in Overall Defense — 2000

Ranked 1st in Rushing Defense — 2003

Ranked 1st in Passing Defense — 2000

### **GAMES WON**

**10 Wins** — 2008 (13-3)

**11 Wins** — 2008 (13-3)

**12 Wins** — 2008 (13-3) **13 Wins** — 2008 (13-3)

### **ADVANCED IN PLAYOFFS**

Wild Card Round — 2008 (Divisional Round)

Divisional Round — 2008

Conference Championship — 2002

Super Bowl — 1999

### **RUSHING**

**1,000 Yards** — Chris Johnson (1,077), 2013

**1,500 Yards** — Chris Johnson (2,006), 2009 **2,000 Yards** — Chris Johnson (2,006), 2009

300 Attempts — Chris Johnson (316), 2010

400 Attempts — Eddie George (403), 2000

10 Touchdowns — Chris Johnson (11), 2010

15 Touchdowns — Lendale White (15), 2008

### **PASSING**

3,000 Yards — Matt Hasselbeck (3,571), 2011

**3,500 Yards** — Matt Hasselbeck (3,571), 2011

4,000 Yards — Warren Moon (4,690), 1991

400 Attempts — Matt Hasselbeck (518), 2011

500 Attempts — Matt Hasselbeck (518), 2011

600 Attempts — Warren Moon (655), 1991

20 Touchdowns — Steve McNair (24), 2003

30 Touchdowns — Warren Moon (33), 1990

90.0 Passer Rating — Marcus Mariota (91.5), 2015

**100.0 Passer Rating** — Steve McNair (100.4), 2003

### **RECEIVING**

80 Receptions — Delanie Walker (94), 2015

90 Receptions — Delanie Walker (94), 2015

100 Receptions — Haywood Jeffires (100), 1991

**1,000 Yards** — **Delanie Walker** (1,088), 2015

1,500 Yards — Charlie Hennigan (1,546), 1964

10 Touchdowns — Drew Bennett (11), 2004

15 Touchdowns — Bill Groman (17), 1961

### **SCORING**

100 Points — Rob Bironas (116), 2013

110 Points — Rob Bironas (116), 2013

120 Points — Rob Bironas (121), 2011

130 Points — Rob Bironas (133), 2007

30 Field Goals - Rob Bironas (35), 2007

35 Field Goals — Rob Bironas (35), 2007

10 Touchdowns — Chris Johnson (10), 2013

15 Touchdowns — Chris Johnson (16), 2009

### **DEFENSE**

7 Interceptions — Michael Griffin (7), 2008

8 Interceptions — Richard Johnson (8), 1990

9 Interceptions — Mike Reinfeldt (12), 1979

10 Interceptions — Mike Reinfeldt (12), 1979

**10 Sacks** — Jurrell Casey (10.5), 2013

**12 Sacks** — Jason Babin (12.5), 2010 **14 Sacks** — Jevon Kearse (14.5), 1999

150 Tackles — Stephen Tulloch (169) & Michael Griffin (153), 2010

175 Tackles — Keith Bulluck (180), 2002

200 Tackles — Gregg Bingham (212), 1980

### TITANS RECORDS AT A GLANCE

Team record holders in major statistical categories

### **SCORING**

Points (Game) — 30 by Billy Cannon (5 TDs) at N.Y. Titans, 12/10/61

Points (Season) — 136 by Al Del Greco, 1998

**Points (Career)** — 1,060 by Al Del Greco, 1991-00

Touchdowns (Game) — 5 by Billy Cannon at N.Y. Titans, 12/10/61

Touchdowns (Season) — 19 by Earl Campbell, 1979

Touchdowns (Career) — 74 by Eddie George, 1996-03

Field Goals (Game) — 8 by Rob Bironas at Hou., 10/21/07

Field Goals (Season) — 36 by Al Del Greco, 1998

Field Goals (Career) — 246 by Al Del Greco, 1991-00

### **RUSHING**

Rushing Yards (Game) — 228 by Chris Johnson vs. Jax, 11/1/09

Rushing Yards (Season) — 2,006 by Chris Johnson, 2009

Rushing Yards (Career) — 10,009 by Eddie George, 1996-03

Rushing Touchdowns (Game) — 4 by Earl Campbell vs. Mia., 11/20/78; Lorenzo White vs. Cle., 12/9/90

Rushing Touchdowns (Season) — 19 by Earl Campbell, 1979

Rushing Touchdowns (Career) — 73 by Earl Campbell, 1978-84

### **PASSING**

Passing Yards (Game) — 527 by Warren Moon at K.C., 12/16/90

Passing Yards (Season) — 4,690 by Warren Moon, 1991

Passing Yards (Career) — 33,685 by Warren Moon, 1984-93

Passing Touchdowns (Game) — 7 by George Blanda vs. N.Y. Titans,

11/19/61 Passing Touchdowns (Season) — 36 by George Blanda, 1961

Passing Touchdowns (Career) — 196 by Warren Moon, 1984-93

Passer Rating (Game) — 158.3 by Chris Chandler at Cin., 9/24/95

Passer Rating (Season) — 100.4 by Steve McNair, 2003 Passer Rating (Career) — 83.3 by Steve McNair, 1995-05

### **RECEIVING**

Receptions (Game) — 13 (three times, last by Drew Bennett at Oak., (12/19/04)

Receptions (Season) — 101 by Charlie Hennigan, 1964

Receptions (Career) — 542 by Ernest Givins, 1986-94

Receiving Yards (Game) — 272 by Charlie Hennigan at Bos., 10/13/61

Receiving Yards (Season) — 1,746 by Charlie Hennigan, 1961

Receiving Yards (Career) — 7,935 by Ernest Givins, 1986-94

Receiving Touchdowns (Game) — 3 (17 times, last by Kenny Britt vs.

Phi 10/24/10)

Receiving Touchdowns (Season) — 17 by Bill Groman, 1961 Receiving Touchdowns (Career) — 51 by Charlie Hennigan, 1960-66

### **PUNTING**

Punts (Game) — 11 (twice by Rich Camarillo, last at Pit., 12/3/95)

Punts (Season) — 96 by Rich Camarillo, 1994

Punts (Career) — 861 by Craig Hentrich, 1998-09

### **PUNT RETURNS**

Punt Return Yards (Game) — 160 by Darius Reynaud vs. Jax., 12/30/12 Punt Return Average (Season) — 15.4 by Billy Johnson, 1977

Punt Return Average (Career) — 13.2 by Billy Johnson, 1974-80

### **KICKOFF RETURNS**

Kickoff Return Yards (Game) — 240 by Bobby Jancik at Oak.,

Kickoff Return Average (Season) — 31.3 by Ken Hull, 1960 Kickoff Return Average (Career) — 26.5 by Bobby Jancik, 1962-67

### INTERCEPTIONS

Interceptions (Game) — 3 (eight times, last by Keith Bulluck at N.O.,

Interceptions (Season) — 12 by Freddy Glick, 1963; by Mike Reinfeldt, 1979

Interceptions (Career) — 45 by Jim Norton, 1960-68

### **SACKS**

Sacks (Game) — 4 (five times, last by William Fuller vs. Pit., 11/28/93)

Sacks (Season) — 17 by Elvin Bethea, 1973

Sacks (Career) - 105 by Elvin Bethea, 1968-83

Page 86 of 94

		T	ENN	ESS	EE 1	ΠΤΑΙ	NS 2	016	PAR	TICI	PATI	ON	СНА	RT					
9/11	9/18	9/25	10/2	10/9	10/16	10/23	10/27	11/6	11/13	11/20	11/27	12/11	12/18		1/1	;	Season	Totals	
Player Min	@ Det	Oak	@Hou	@Mia	Cle	Ind	Jax	@SD	GB	@Ind	@Chi	Den	@KC	@Jax	Hou	GP	GS	DNP	IA
Abdesmad, Mehdi PS	PS	PS	PS													0	0	0	0
Amaro, Jace IA Andrews, Antonio P	IA P	P P	P P													2 4	0	0 0	2
Barton, Karim X	X	PS	PS													0	0	0	0
Bass, David P	P	Р	P													4	0	0	0
Bell, Byron IR	IR	IR	IR													0	0	0	0
Blackson, Angelo P	Р	Р	Р													4	0	0	0
Blake, Valentino P	Р	Р	Р													4	0	0	0
Brinkley, Beau P	Р	Р	Р													4	0	0	0
Byard, KevinP Casey, JurrellDT	P DT	P DT	P DT													4	0 4	0	0
Cassel, Matt DNP	P	DNP	DNP													1 1	0	3	0
Conklin, Jack RT	RT	RT	RT													4	4	0	0
Cox, Perrish CB	СВ	СВ	СВ													4	4	0	0
Cunningham, Jerome PS	PS	PS	PS													0	0	0	0
Dodd, Kevin P	OLB	Р	Р													4	1	0	0
Douglas, Harry P	Р	P	IA													3	0	0	1
Fasano, Anthony P	TE	P	P													4	1	0	0
Fluellen, David PS Fowler, Jalston FB	PS FB	PS FB	PS P													0 4	0 3	0	0
Gallik, Andy IR	IR	IR	IR													0	0	0	0
Henry, Derrick RB	P	Р	Р													4	1	0	0
Johnson, Andre P	P	Р	WR													4	1	0	0
Johnson, Austin P	IA	IA	IA													1	0	0	3
Johnson, Rashad FS	FS	FS	FS													4	4	0	0
Jones, Ben C	С	С	С													4	4	0	0
Jones, DaQuan DE	DE	DE	DE													4	4	0	0
Kelly, DennisP Kern, BrettP	P P	P P	P P													4 4	0 0	0 0	0
Kline, Josh IA	IA	RG	RG													2	2	0	2
Klug, Karl P	P	P	P													4	0	0	0
Lewan, Taylor LT	LT	LT	LT													4	4	0	0
Leslie, Jordan X	X	Χ	PS													0	0	0	0
Mariani, Marc P	Р	Р	Р													4	0	0	0
Mariota, Marcus QB	QB	QB	QB													4	4	0	0
Marz, Tyler PS	PS	PS	PS													0	0	0	0
Matias, Josue IR Matthews, Rishard P	IR WR	IR WR	IR P													0 4	0 2	0	0
McBride, Tre PS	PS	PS	PS													0	0	0	0
McCain, BriceP	CB	СВ	P													4	2	0	0
McCourty, Jason CB	СВ	СВ	СВ													4	4	0	0
Morgan, Derrick OLB	IA	OLB	OLB													3	3	0	1
Murray, DeMarco RB	RB	RB	RB													4	4	0	0
Okotcha, Bennett IR	IR	IR	IR													0	0	0	0
Orakpo, Brian OLB Palmer, Nate P	OLB P	OLB P	OLB IA													3	0	0	1
Patrick, Ronald PS	X	X	X													0	0	0	0
Reed, Kalan PS	PS	PS	PS													l ő	0	0	0
Riggs, Cody X	Р	Р	IA													2	0	0	1
Riley, Curtis PS	PS	IA	IA													0	0	0	2
Schwenke, Brian P	Р	Р	Р													4	0	0	0
Searcy, Da'Norris SS	SS	SS	IA													3	3	0	1
Sharpe, Tajae WR Sims, LeShaun IA	WR IA	WR IA	WR P													4	4 0	0 0	0 3
Spain, Quinton LG	LG	LG	LG													4	4	0	0
Spence, SeanP	LB	ILB	P													4	2	0	0
Stafford, Daimion P	Р	Р	SS													4	1	0	0
Staples, Justin PS	PS	PS	PS													0	0	0	0
Succop, Ryan P	Р	Р	Р													4	0	0	0
Supernaw, Phillip P	P	TE	P													4	1	0	0
Tanney, Alex IA	PS	PS	PS													0	0	0	1
Tretola, Sebastian IA Walker, Delanie TE	IA P	IA IA	IA TE													0 3	0 2	0 0	4 1
Wallace, Aaron IA	Р	IA	Р													2	0	0	2
Warmack, Chance RG	RG	IR	IR													2	2	0	0
Williamson, Avery ILB	ILB	ILB	ILB													4	4	0	0
Woods, Al NT	Р	Р	NT													4	2	0	0
Woods, Antwaun PS	PS	PS	Χ													0	0	0	0
Woodyard, Wesley ILB	Р	Р	ILB													4	2	0	0
Wright, Kendall IA	IA	IA	WR					I								1	1	0	3

🐞 2016 Regular Season Week 5

# **TENNESSEE TITANS 2016 TRANSACTIONS**

	TENNESSEE ITTANS	ZUIU IIKAI	TOACTIONS
January 4	Relieved general manager RUSTON WEBSTER of his duties; signed RB DAVID FLUELLEN, TE KEVIN GREENE, WR NICK HARWELL, G JOSUE MATIAS and T WILL POEHLS		IOSIA IOSIA and QB ZACH METTENBERGER; signed free agents FB SAM BERGEN, CB BENNETT OKOTCHA, WR BEN ROBERTS and DE MIKE SMITH
	to future contracts	May 17	Placed CB MORGAN BURNS on reserve/retired list
January 11	Signed CB STEVEN CLARKE to a future contract	May 24	Signed first-round choice T JACK CONKLIN
January 14	Hired JON ROBINSON as general manager	May 25	Claimed TE JEROME CUNNINGHAM off waivers from the
January 16	Named MIKE MULARKEY the 18th head coach in franchise		New York Jets
lonuoni 20	history	May 31	Signed second-round choice OLB KEVIN DODD
January 20	Hired BOBBY APRIL as special teams coordinator and TERRY ROBISKIE as offensive coordinator; elevated DICK	June 3	Placed T BYRON BELL on injured reserve; signed free agent WR REECE HORN
	LeBEAU to assistant head coach/defensive coordinator	June 6	Waived OLB YANNIK CUDJOE-VIRGIL failed physical;
January 25	Hired RUSS GRIMM as offensive line coach, STEVE		waived WR NICK HARWELL
	JACKSON as assistant secondary coach and DESHEA	July 18	Signed third-round choice S KEVIN BYARD
January 26	TOWNSEND as secondary coach	July 26	Signed free agent G/T WILLIAM CAMPBELL
January 26 February 1	Hired BOB BRATKOWSKI as wide receivers coach Hired BRANDON BLANEY as defensive assistant and KEITH	July 28 July 29	Waived T SAM CARLSON Signed free agent G/C RONALD PATRICK
r cordary r	WILLIS as assistant defensive line coach	July 30	Signed free agent WR ANDRE JOHNSON; placed OLB
February 9	Terminated vested veteran S MICHAEL GRIFFIN	,	KEVIN DODD on reserve/physically unable to perform; placed
March 1	Agreed to terms with <b>RB ANTONIO ANDREWS</b> to an exclusive		DE TERRELL LATHAN on reserve/did not report
Manala O	rights contract	August 1	Claimed CB TYLER PATMON off waivers from the Miami
March 2 March 9	Signed free agent <b>CB BRICE McCAIN</b> Traded a 2016 fourth-round selection (100th overall) to the	August 2	Dolphins Waived injured CB BENNETT OKOTCHA
Maich 9	Philadelphia Eagles for RB DeMARCO MURRAY and their	August 3	Signed free agent LB TIM SHAW
	2016 fourth-round selection (113th overall)	August 4	Placed <b>LB TIM SHAW</b> on the reserve/retired list
March 10	Signed unrestricted free agent C BEN JONES	August 10	Placed S JOSH AUBREY on the reserve/retired list
March 11	Signed unrestricted free agents QB MATT CASSEL and WR	August 12	Claimed LB AMARLO HERRERA off waivers from the
March 14	RISHARD MATTHEWS Signed unrestricted free agent NT AL WOODS	August 16	Indianapolis Colts Traded WR DORIAL GREEN-BECKHAM to the Philadelphia
March 16	Signed unrestricted free agent LB SEAN SPENCE	August 10	Eagles for G/T DENNIS KELLY; waived DE TERRELL
March 18	Signed unrestricted free agents T BYRON BELL and CB		LATHAN from reserve/did not report
	ANTWON BLAKE	August 17	Waived injured G/T JOSUE MATIAS; Moved OLB KEVIN
March 30	Signed unrestricted free agent S RASHAD JOHNSON		DODD from physically unable to perform to the active roster;
April 1 April 11	Signed free agent LB CURTIS GRANT Claimed LB NATE PALMER off waivers from the Green Bay		signed free agents WR DONTE FOSTER and WR JARROD WEST
April 11	Packers	August 25	Placed TE CRAIG STEVENS on the reserve/retired list
April 14	Traded a 2016 first-round selection (1st overall), a 2016	August 29	Terminated vested veteran DE ROPATI PITOITUA; waived
	fourth-round selection (113th overall) and a 2016 sixth-round		S LAMARCUS BRUTUS, G/T WILLIAM CAMPBELL, WR
	selection (177th overall) to Los Angeles Rams for the Rams'		DONTE FOSTER, LB AMARLO HERRERA, WR REECE
	2016 first-round selection (15th overall), two Rams' 2016 second-round selections (43rd overall and 45th overall), a		HORN, OLB DEIONTREZ MOUNT, CB TYLER PATMON, G NICK RITCHER, DE MIKE SMITH and CB BLIDI WREH-
	Rams' 2016 third-round selection (76th overall), a Rams' 2017		WILSON; waived injured C ANDY GALLIK
	first-round selection and a Rams' 2017 third-round selection	August 30	Waived RB DAVID COBB and WR JARROD WEST
April 28	Traded a 2016 first-round selection (15th overall), a 2016	September 2	
	third-round selection (76th overall) and a 2017 second-round selection to the Cleveland Browns for the Browns' 2016 first-	September 3	Waived FB SAM BERGEN, TE JEROME CUNNINGHAM, TE ALEX ELLIS, RB DAVID FLUELLEN, LB CURTIS GRANT,
	round selection (8th overall) and the Browns' 2016 sixth-round		DB MARQUESTON HUFF, WR JUSTIN HUNTER, T TYLER
	selection (176th overall); drafted T JACK CONKLIN (first		MARZ, G/C RONALD PATRICK, T WILL POEHLS, T
	round, eighth overall)		JEREMIAH POUTASI, CB KALAN REED, S CURTIS RILEY,
April 29	Drafted OLB KEVIN DODD (second round, 33rd overall),		WR BEN ROBERTS, K ALDRICK ROSAS, RB BISHOP SANKEY, LB JUSTIN STAPLES, LB J.R. TAVAI, WR
	DL AUSTIN JOHNSON (second round, 43rd overall), RB DERRICK HENRY (second round, 45th overall) and S KEVIN		ANDREW TURZILLI, CB B.W. WEBB and NT ANTWUAN
	BYARD (third round, 64th overall)		WOODS
April 30	Drafted WR TAJAE SHARPE (fifth round, 140th overall);	September 4	Waived <b>DE MEHDI ABDESMAD</b> ; claimed <b>TE JACE AMARO</b>
	traded a 2016 sixth-round selection (176th overall) and a 2017		off waivers from the New York Jets;; signed TE JEROME
	sixth-round selection to the Denver Broncos for the Broncos' 2016 fifth-round selection (157th overall) and the Broncos'		CUNNINGHAM, RB DAVID FLUELLEN, T TYLER MARZ, G/C RONALD PATRICK, CB KALAN REED, S CURTIS
	2016 seventh-round selection (253rd overall); drafted <b>CB</b>		RILEY, WR BEN ROBERTS, LB JUSTIN STAPLES and NT
	LeSHAUN SIMS (fifth round, 157th overall), G SEBASTIAN		ANTWAUN WOODS to the practice squad
	TRETOLA (sixth round, 193rd overall), OLB AARON	September 5	
	WALLACE (seventh round, 222nd overall) and CB KALAN	0	MARIANI
May 9	REED (seventh round, 253rd overall) Waived CB STEVEN CLARKE; terminated vested veteran	September 6	Signed <b>DE MEHDI ABDESMAD</b> to the practice squad; released <b>WR BEN ROBERTS</b> from the practice squad
iliay 3	WR DAMARIS JOHNSON; signed the following undrafted	September 7	·
	free agents: DE MEHDI ABDESMAD, S LAMARCUS	September 8	
	BRUTUS, T SAM CARLSON, WR RASHON CEASER, TE		Patriots; waived CB CODY RIGGS
	ALEX ELLIS, DE IOSIA IOSIA, DE TERRELL LATHAN, T		Waived QB ALEX TANNEY
	TYLER MARZ, G NICK RITCHER, K ALDRICK ROSAS and NT ANTWAUN WOODS; signed second-round choice DL	September 13	Signed free agent CB CODY RIGGS; released G/C RONALD PATRICK from the practice squad
	AUSTIN JOHNSON, second-round choice RB DERRICK	September 14	Signed QB ALEX TANNEY to the practice squad
	HENRY, fifth-round choice WR TAJAE SHARPE, fifth-round		Placed G CHANCE WARMACK on injured reserve; signed
	choice CB LeSHAUN SIMS, seventh-round choice OLB		DB CURTIS RILEY to the active roster from the practice
	AARON WALLACE and seventh-round choice CB KALAN	Santal 07	squad; signed <b>G KARIM BARTON</b> to the practice squad
May 11	REED Signed sixth-round choice G SEBASTIAN TRETOLA	September 27	Released NT ANTWAUN WOODS from the practice squad; signed WR JORDAN LESLIE to the practice squad
May 13	Signed undrafted free agent CB MORGAN BURNS	October 3	Released WR JORDAN LESLIE from the practice squad;
May 16	Waived WR RASHON CEASER, TE KEVIN GREENE, DE		signed NT ANTWAUN WOODS to the practice squad
			·

# **TENNESSEE TITANS UNOFFICIAL DEPTH CHART**

# **OFFENSE**

Page 88 of 94

WR TE	18 82	Rishard Matthews Delanie Walker	81 80	Andre Johnson Anthony Fasano	83 89 88	Harry Douglas Phillip Supernaw Jace Amaro
LT LG C RG RT WR QB	77 67 60 64 <u>78</u> <u>19</u> 8	Taylor Lewan Quinton Spain Ben Jones Josh Kline Jack Conklin Tajae Sharpe Marcus Mariota	71 <u>79</u> 62 <u>79</u> 71 13	Dennis Kelly Sebastian Tretola Brian Schwenke Sebastian Tretola Dennis Kelly Kendall Wright Matt Cassel	87	Marc Mariani
FB RB	45 29	Jalston Fowler DeMarco Murray	<u>22</u>	Derrick Henry	26	Antonio Andrews
				DEFENSE		
DE NT DT OLB ILB ILB CB SS FS CB	90 95 99 91 59 54 98 20 21 25 30	DaQuan Jones Angelo Blackson Jurrell Casey Derrick Morgan Wesley Woodyard Avery Williamson Brian Orakpo Perrish Cox Da'Norris Searcy Rashad Johnson Jason McCourty	94 97 93 55 50 51 23 24 31 47	Austin Johnson Karl Klug Kevin Dodd Sean Spence Nate Palmer David Bass Brice McCain Daimion Stafford Kevin Byard Valentino Blake	(96) 52 28 35 36	Al Woods)  Aaron Wallace  Cody Riggs  Curtis Riley  LeShaun Sims
			<u> </u>	SPECIAL TEAMS		
K KO P H PR KOR	4 4 6 6 87 87	Ryan Succop Ryan Succop Brett Kern Brett Kern Marc Mariani Marc Mariani	6 6 4 16 <u>31</u> 26	Brett Kern Brett Kern Ryan Succop Matt Cassel Kevin Byard Antonio Andrews	83	Harry Douglas

Rookie and first-year players are underlined As of Oct. 3, 2016

48

Beau Brinkley

LS

### **TITANS PRONUNCIATION GUIDE**

Phillip Supernaw

Ben Jones

DAQUAN Jones (Day-QUAN); Karl KLUG (KLOOG); Taylor LEWAN (leh-WAHN); Marc MARIANI (MARY-annie); Marcus MARIOTA (MAR-ee-OH-tah); TAJAE Sharpe (TAH-zhay); Ryan SUCCOP (SUCK-up); Sebastian TRETOLA (truh-TOH-la)

# **TENNESSEE TITANS ROSTER BY EXPERIENCE**

14TH YEAR		6TH YEAR		3RD YEAR			
Andre Johnson	WR	Byron Bell (IR)	Т	Jace Amaro	TE		
		Jurrell Casey	DT	Antonio Andrews	RB		
<u>12TH YEAR</u>		Perrish Cox	CB	DaQuan Jones	DL		
Matt Cassel	QB	Karl Klug	DL	Taylor Lewan	Т		
		DeMarco Murray	RB	Phillip Supernaw	TE		
<u>11TH YEAR</u>		Da'Norris Searcy	S	Avery Williamson	LB		
Anthony Fasano	TE						
Delanie Walker TE		<u>5TH YEAR</u>		2ND YEAR			
		Valentino Blake	CB	Angelo Blackson	DE		
<u>9TH YEAR</u>		Beau Brinkley	LS	Jalston Fowler	FB		
Harry Douglas	WR	Ben Jones	С	Marcus Mariota	QB		
Brett Kern	Р	Dennis Kelly	G/T	Cody Riggs	CB		
Wesley Woodyard	LB	Rishard Matthews	WR	Curtis Riley	DB		
		Sean Spence	LB	Quinton Spain	G		
8TH YEAR		Kendall Wright	WR				
Rashad Johnson	S			<u>1ST YEAR</u>			
Brice McCain	CB	4TH YEAR		Josue Matias (IR)	G		
Jason McCourty	CB	David Bass	OLB				
Brian Orakpo	OLB	Josh Kline	G				

Nate Palmer

Brian Schwenke

Daimion Stafford

Chance Warmack (IR)

**ROUND 4** 

Angelo Blackson

Jalston Fowler

Player

Κ

WR/KR

OLB

DL

Pos.

QB

Year

2016

2015

**7TH YEAR** 

<b>ROOKIE DRAFT I</b>	PICKS
Kevin Byard	S
Jack Conklin	Т
Kevin Dodd	OLB
Derrick Henry	RB
Austin Johnson	DL
Tajae Sharpe	WR
LeShaun Sims	CB
Sebastian Tretola	G
Aaron Wallace	OLB

### **ROOKIE FREE AGENTS** Bennett Okotcha (IR)

As of Oct. 3, 2016

**ROUND 7** 

# **TENNESSEE TITANS ROSTER BY DRAFT ROUND**

Pos.

DE

FΒ

Year

2015

2015

LB

С S

G

Taylor Lewan Chance Warmack (IR) Kendall Wright Derrick Morgan Brian Orakpo Andre Johnson	T G WR OLB OLB WR	2014 2013 2012 2010 2009 (Was) 2003 (Hou)
ROUND 2	_	
Player	Pos.	Year
Kevin Dodd	OLB	2016
Derrick Henry	RB	2016
Austin Johnson	DL	2016
Jace Amaro	TE	2014 (NYJ)
Anthony Fasano	TE	2006 (Dal)
ROUND 3		
Player	Pos.	Year
Kevin Byard	S	2016
Sean Spence	LB	2012 (Pit)
Jurrell Casey	DT	2011
DeMarco Murray	RB	2011 (Dal)
Rashad Johnson	S	2009 (Ari)
Harry Douglas	WR	2008 (Atl)

a 2016 Regular Season Week 5

Ryan Succop

Marc Mariani

Al Woods

**ROUND 1** 

Jack Conklin

Marcus Mariota

**Player** 

Derrick Morgan

DaQuan Jones Brian Schwenke Ben Jones Da'Norris Searcy Al Woods	DL C C S DL	2014 2013 2012 (Hou) 2011 (Buf) 2010 (NO)	
ROUND 5	_	.,	
Player	Pos.	Year	
Tajae Sharpe	WR	2016	
LeShaun Sims	CB	2016	
Avery Williamson	LB	2014	
Dennis Kelly	G/T	2012 (Phi)	
Karl Klug	DE	2011 ` ´	
Perrish Cox	СВ	2010 (Den)	
ROUND 6			
Player	Pos.	Year	
Sebastian Tretola	G	2016	•
Nate Palmer	LB	2013 (GB)	
Brice McCain	СВ	2009 (Hou)	
Jason McCourty	CB	2009	
Delanie Walker	TE	2006 (SF)	
Dolariic Walker	1 -	2000 (01 )	

KOOND 1		
Player	Pos.	Year
Aaron Wallace	OLB	2016
David Bass	OLB	2013 (Oak)
Daimion Stafford	S	2013
Rishard Matthews	WR	2012 (Mia)
Marc Mariani	WR/KR	2010
Ryan Succop	K	2009 (KC)
Matt Cassel	QB	2005 (NE)
UNDRAFTED		
Player	Pos.	Year
Bennett Okotcha (IR)	CB	2016
Josue Matias (IR)	G	2015
Cody Riggs	CB	2015
Curtis Riley	DB	2015
Quinton Spain	G	2015
Antonio Andrews	RB	2014
Josh Kline	G	2013 (NE)
Valentino Blake	CB	2012 (Jax)
Beau Brinkley	LS	2012
Phillip Supernaw	TE	2012 (Hou)
Byron Bell (IR)	Τ	2011 (Car)
Brett Kern	Р	2008 (Den)
Wesley Woodyard	LB	2008 (Den)
As of Oct. 3, 2016		

Page 90 of 94

3016 Regular Season Week 5

HOW THE TENNESSEE TITANS WERE BUILT													
YEAR	DR	AFTEES (22)	FRI	EE AGENTS (24)	TR	ADES/WAIVERS (7)							
2016	T OLB DL RB S WR CB G OLB	Jack Conklin (1) Kevin Dodd (2a) Austin Johnson (2b) Derrick Henry (2c) Kevin Byard (3) Tajae Sharpe (5a) LeShaun Sims (5b) Sebastian Tretola (6) Aaron Wallace (7a)	CB C QB WR LB CB S WR	Brice McCain (FA) Ben Jones (UFA-HOU) Matt Cassel (UFA-DAL) Rishard Matthews (UFA-MIA) Sean Spence (UFA-PIT) Valentino Blake (UFA-PIT) Rashad Johnson (UFA-ARI) Andre Johnson (FA) Marc Mariani (FA) Cody Riggs (FA)	RB LB G/T TE G	DeMarco Murray (T-PHI)  Nate Palmer (W-GB)  Dennis Kelly (T-PHI)  Jace Amaro (W-NYJ)  Josh Kline (W-NE)							
2015	QB DE FB	Marcus Mariota (1) Angelo Blackson (4a) Jalston Fowler (4b)	DB WR S OLB TE CB G	Curtis Riley (FA)  Harry Douglas (FA)  Da'Norris Searcy (UFA-BUF)  Brian Orakpo (UFA-WAS)  Anthony Fasano (FA)  Perrish Cox (UFA-SF)  Quinton Spain (FA)  Phillip Supernaw (FA)	OLB	David Bass (W-CHI)							
2014	T DL LB	Taylor Lewan (1) DaQuan Jones (4a) Avery Williamson (5)	DL LB RB K	Al Woods (UFA-PIT) Wesley Woodyard (UFA-DEN) Antonio Andrews (FA) Ryan Succop (FA)									
2013	C S	Brian Schwenke (4) Daimion Stafford (7)	TE	Delanie Walker (UFA-SF)									
2012	WR	Kendall Wright (1)	LS	Beau Brinkley (FA)									
2011	DT DL	Jurrell Casey (3) Karl Klug (5)											
2010	OLB	Derrick Morgan (1)											

Р

Brett Kern (W-DEN)

As of Oct. 3, 2016

СВ

2009

Jason McCourty (6a)

		TEN	NESS	EE TI	TANS PO	SITI	ONAL ROSTER	- OFFENSE	
OLIA	DTERRACKS (2)								
16	RTERBACKS (2) Cassel, Matt	QB	6-4	228	5/17/82	12	Southern California	Northridge, Calif.	HEA (DAL) '16
8	Mariota, Marcus	QB QB	6-4	222	10/30/93	2	Oregon	Honolulu, Hawaii	UFA (DAL)-'16 D1-'15
O	Mariota, Marcus	QD	0-4	222	10/30/93	2	Oregon	Honolulu, Hawaii	D1- 13
RUN	NING BACKS/FULLBA	CKS (4)							
26	Andrews, Antonio	RB	5-10	225	8/17/92	3	Western Kentucky	Fort Campbell, Ky.	FA-'14
45	Fowler, Jalston	FB	5-11	254	7/26/90	2	Alabama	Mobile, Ala.	D4b-'15
22	Henry, Derrick	RB	6-3	247	1/4/94	R	Alabama	Yulee, Fla.	D2c-'16
29	Murray, DeMarco	RB	6-1	220	2/12/88	6	Oklahoma	Las Vegas, Nev.	T (PHI)-'16
WIDE	RECEIVERS (6)								
83	Douglas, Harry	WR	6-0	183	9/16/84	9	Louisville	Jonesboro, Ga.	FA-'15
81	Johnson, Andre	WR	6-3	229	7/11/81	14	Miami (Fla.)	Miami, Fla.	FA-'16
87	Mariani, Marc	WR	6-1	190	5/2/87	7	Montana	Havre, Mont.	FA-'16
18	Matthews, Rishard	WR	6-0	217	10/12/89	5	Nevada	Santa Ana, Calif.	UFA (MIA)-'16
19	Sharpe, Tajae	WR	6-2	194	12/23/94	R	Massachusetts	Piscataway, N.J.	D5a-'16
13	Wright, Kendall	WR	5-10	191	11/12/89	5	Baylor	Pittsburg, Texas	D1-'12
		****	0 .0				24,.0.	. mosaig, ionas	- · ·-
	T ENDS (4)								
88	Amaro, Jace	TE	6-5	265	6/26/92	3	Texas Tech	Plano, Texas	W (NYJ)-'16
80	Fasano, Anthony	TE	6-4	255	4/20/84	11	Notre Dame	Verona N.J.	FA-'15
89	Supernaw, Phillip	TE	6-5	248	1/30/90	3	Ouachita Baptist	Katy, Texas	FA-'15
82	Walker, Delanie	TE	6-2	248	8/12/84	11	Central Missouri	Pomona, Calif.	UFA (SF)-'13
CEN <sup>-</sup>	TERS (2)								
60	Jones, Ben	С	6-3	308	7/2/89	5	Georgia	Brent, Ala.	UFA (HOU)-'16
62	Schwenke, Brian	C	6-3	318	3/22/91	4	California	Oceanside, Calif.	D4-'13
	,								
	RDS (3)	0	0.0	000	40/00/00		14 1011		M (NE) 140
64	Kline, Josh	G	6-3	300	12/29/89	4	Kent State	Mason, Ohio	W (NE)-'16
67	Spain, Quinton	G	6-4	330	8/7/91	2	West Virginia	Petersburg, Va.	FA-'15
79	Tretola, Sebastian	G	6-4	314	5/1/92	R	Arkansas	San Bernardino, Calif.	D6-'16
TAC	(LES (3)								
78	Conklin, Jack	T	6-6	308	8/17/94	R	Michigan State	Plainwell, Mich.	D1-'16
71o	Kelly, Dennis	G/T	6-8	321	1/16/90	5	Purdue	Chicago Heights, III.	T (PHI)-'16
77	Lewan, Taylor	Т	6-7	309	7/22/91	3	Michigan	Cave Creek, Ariz.	D1-'14
							3	,	
LON	G SNAPPER (1)								
48	Brinkley, Beau	LS	6-4	260	1/25/90	5	Missouri	Kearney, Mo.	FA-'12
DI A	DEMOKEDO (4)								
	CEKICKERS (1)	17	0.0	040	0/40/00	0	0	History N.O.	EA 14.4
4	Succop, Ryan	K	6-2	218	9/19/86	8	South Carolina	Hickory, N.C.	FA-'14

As of Oct. 3, 2016

2016 Regular Season Week 5

Page 92 of 94

2016 Regular Season Week 5

**TENNESSEE TITANS POSITIONAL ROSTER - DEFENSE DEFENSIVE LINEMEN (6)** D4a-'15 Blackson, Angelo DE 6-4 318 11/14/92 2 Auburn Wilmington, Del. Southern California D3-'11 99 Casey, Jurrell DT 6-1 305 12/5/89 6 Long Beach, Calif. 94 Penn State D2b-'16 Johnson, Austin DL 6-4 314 5/8/94 R Galloway, N.J. 90 Jones, DaQuan DL 6-4 322 12/27/91 3 Penn State Johnson City, N.Y. D4a-'14 Klug, Karl DL 6-3 278 3/31/88 6 Iowa Caledonia, Minn. D5-'11 Woods, Al 7 Louisiana State UFA (PIT)-'14 NT 6-4 307 3/25/87 Elton, La. LINEBACKERS (9) 6-4 OLB 256 9/11/90 4 Missouri Western State 51 Bass, David St. Louis, Mo. W (CHI)-'15 OLB 6-5 7/14/92 R Clemson Greenville, S.C. D2a-'16 93 Dodd. Kevin 277 6-4 91 Morgan, Derrick OLB 261 1/6/89 7 Georgia Tech Coatesville, Pa. D1-'10 98 Orakpo, Brian OLB 6-4 257 7/31/86 Texas Houston, Texas UFA (WAS)-'15 8 50 Palmer, Nate LB 6-2 9/23/89 4 Illinois State Chicago, III. W (GB)-'16 248 55 Spence, Sean LB 5-11 231 6/7/90 5 Miami (Fla.) Miami, Fla. UFA (PIT)-'16 52 Wallace, Aaron OLB 6-2 242 7/8/93 R **UCLA** San Diego, Calif. D7a-'16 54 Williamson, Avery LB 6-1 246 3/9/92 3 Kentucky Milan, Tenn. D5-'14 59 Woodyard, Wesley LB 6-0 233 7/21/86 9 Kentucky LaGrange, Ga. UFA (DEN)-'14 **CORNERBACKS (6)** CB 5-9 Texas El-Paso 47 Blake, Valentino 198 8/9/90 5 Missouri City, Texas UFA (PIT)-'15 Cox, Perrish Oklahoma State Waco, Texas UFA (SF)-'15 20 CB 6-0 190 1/7/87 6 23 McCain, Brice CB 5-9 190 12/10/86 8 Utah Terrell. Texas FA-'16 30 СВ Rutgers Nyack, N.Y. D6a-'09 McCourty, Jason 6-0 193 8/13/87 8 28 СВ 5-9 12/30/91 Notre Dame Pembroke Pines, Fla. FA-'15 Riggs, Cody 187 2 36 Sims, LeShaun СВ 9/18/93 R Southern Utah Las Vegas, Nev. D5b-'16 6-0 203 **SAFETIES (5)** 31 S 5-11 212 8/17/93 R Middle Tennessee State Lithonia, Ga. D3-'16 Byard, Kevin 25 Johnson, Rashad S 5-11 204 1/2/86 8 Alabama Sulligent, Ala. UFA (ARI)-'16 35 DB 2 Fresno State Orlando, Fla. Riley, Curtis 6-0 190 7/18/92 FA-'15 21 5-11 6 North Carolina Decatur, Ga. UFA (BUF)-'15 Searcy, Da'Norris S 207 11/16/88 24 Stafford, Daimion 2/18/91 4 Riverside, Calif. D7-'13 S 6-1 218 Nebraska **PUNTERS (1)** 

As of Oct. 3, 2016

Kern, Brett

Ρ

6-2

214

2/17/86

9

Toledo

Grand Island, N.Y.

W (DEN)-'09

V	2010 Regular Season Week 3 Termessee Trains at Milann Dolphins										
			TEN	INESS	EE TITAN	IS AL	PHABETICAL	ROSTER			
NO.	NAME	POS.	HT.	WT.	BIRTHDATE	EXP.	COLLEGE	HOMETOWN	ACQUIRED		
88	Amaro, Jace	TE	6-5	265	6/26/92	3	Texas Tech	San Antonio, Texas	W (NYJ)-'16		
26	Andrews, Antonio	RB	5-10	225	8/17/92	3	Western Kentucky	Fort Campbell, Ky.	FA-'14		
51	Bass, David	OLB	6-4	256	9/11/90	4	Missouri Western State	St. Louis, Mo.	W (CHI)-'15		
95	Blackson, Angelo	DE	6-4	318	11/14/92	2	Auburn	Wilmington, Del.	D4a-'15		
47	Blake, Valentino	CB	5-9	198	8/9/90	5	Texas El-Paso	Missouri City, Texas	UFA (PIT)-'16		
48	Brinkley, Beau	LS S	6-4 5-11	260 212	1/25/90 8/17/93	5 R	Missouri	Kearney, Mo.	FA-'12 D3-'16		
31 99	Byard, Kevin Casey, Jurrell	DT	6-1	305	12/5/89	6	Middle Tennessee State Southern California	Limonia, Ga. Long Beach, Calif.	D3-16 D3-'11		
16	Cassel, Matt	QB	6-4	228	5/17/82	12	Southern California	Northridge, Calif.	UFA (DAL)-'16		
78	Conklin, Jack	T	6-6	308	8/17/94	R	Michigan State	Plainwell, Mich.	D1-'16		
20	Cox, Perrish	СВ	6-0	190	1/7/87	6	Oklahoma State	Waco, Texas	UFA (SF)-'15		
93	Dodd, Kevin	OLB	6-5	277	7/14/92	R	Clemson	Greenville, S.C.	D2a- <sup>'</sup> 16		
83	Douglas, Harry	WR	6-0	183	9/16/84	9	Louisville	Jonesboro, Ga.	FA-'15		
80	Fasano, Anthony	TE	6-4	255	4/20/84	11	Notre Dame	Verona, N.J.	FA-'15		
45	Fowler, Jalston	FB	5-11	254	7/26/90	2	Alabama	Mobile, Ala.	D4b-'15		
22	Henry, Derrick	RB	6-3	247	1/4/94	R	Alabama	Yulee, Fla.	D2c-'16		
81	Johnson, Andre	WR	6-3	229	7/11/81	14	Miami (Fla.)	Miami, Fla.	FA-'16 D2b-'16		
94 25	Johnson, Austin Johnson, Rashad	DL S	6-4 5-11	314 204	5/8/94 1/2/86	R 8	Penn State Alabama	Galloway, N.J. Sulligent, Ala.	UFA (ARI)-'16		
60	Jones, Ben	C	6-3	308	7/2/89	5	Georgia	Brent, Ala.	UFA (HOU)-'16		
90	Jones, DaQuan	DL	6-4	322	12/27/91	3	Penn State	Johnson City, N.Y.	D4a-'14		
71	Kelly, Dennis	G/T	6-8	321	1/16/90	5	Purdue	Chicago Heights, III.	T (PHI)-'16		
6	Kern, Brett	P	6-2	214	2/17/86	9	Toledo	Grand Island, N.Y.	W (DEN)-'09		
64	Kline, Josh	G	6-3	300	12/29/89	4	Kent State	Mason, Ohio	W (NE)-'16		
97	Klug, Karl	DL	6-3	278	3/31/88	6	lowa	Caledonia, Minn.	D5-'11		
77	Lewan, Taylor	T	6-7	309	7/22/91	3	Michigan	Cave Creek, Ariz.	D1-'14		
87	Mariani, Marc	WR	6-1	190	5/2/87	7	Montana	Harve, Mont.	FA-'16		
8	Mariota, Marcus	QB	6-4	222	10/30/93	2	Oregon	Honolulu, Hawaii	D1-'15		
18	Matthews, Rishard	WR	6-0	217	10/12/89	5	Nevada	Santa Ana, Calif.	UFA (MIA)-'16		
23 30	McCain, Brice	CB CB	5-9 6-0	190	12/10/86	8	Utah	Terrell, Texas	FA-'16 D6a-'09		
91	McCourty, Jason Morgan, Derrick	OLB	6-4	193 261	8/13/87 1/6/89	o 7	Rutgers Georgia Tech	Nyack, N.Y. Coatesville, Pa.	D6a- 09 D1-'10		
29	Murray, DeMarco	RB	6-1	220	2/12/88	6	Oklahoma	Las Vegas, Nev.	T (PHI)-'16		
98	Orakpo, Brian	OLB	6-4	257	7/31/86	8	Texas	Houston, Texas	UFA (WAS)-'15		
50	Palmer, Nate	LB	6-2	248	9/23/89	4	Illinois State	Chicago, III.	W (GB)-'16		
28	Riggs, Cody	CB	5-9	187	12/30/91	2	Notre Dame	Pembroke Pines, Fla.	FA-'15		
35	Riley, Curtis	DB	6-0	190	7/18/92	2	Fresno State	Orlando, Fla.	FA-'15		
62	Schwenke, Brian	С	6-3	318	3/22/91	4	California	Oceanside, Calif.	D4-'13		
21	Searcy, Da'Norris	S	5-11	207	11/16/88	6	North Carolina	Decatur, Ga.	UFA (BUF)-'15		
19	Sharpe, Tajae	WR	6-2	194	12/23/94	R	Massachusetts	Piscataway, N.J.	D5a-'16		
36 67	Sims, LeShaun Spain, Quinton	CB G	6-0 6-4	203 330	9/18/93 8/7/91	R 2	Southern Utah West Virginia	Las Vegas, Nev. Petersburg, Va.	D5b-'16 FA-'15		
55	Spence, Sean	LB	5-11	231	6/7/90	5	Miami (Fla.)	Miami, Fla.	UFA (PIT)-'16		
24	Stafford, Daimion	S	6-1	218	2/18/91	4	Nebraska	Riverside, Calif.	D7-'13		
4	Succop, Ryan	K	6-2	218	9/19/86	8	South Carolina	Hickory, N.C.	FA-'14		
89	Supernaw, Phillip	TE	6-5	248	1/30/90	3	Ouachita Baptist	Katy, Texas	FA-'15		
79	Tretola, Sebastian	G	6-4	314	5/1/92	R	Arkansas	San Bernardino, Calif.	D6-'16		
82	Walker, Delanie	TE	6-2	248	8/12/84	11	Central Missouri	Pomona, Calif.	UFA (SF)-'13		
52	Wallace, Aaron	OLB	6-2	242	7/8/93	R	UCLA	San Diego, Calif.	D7a-'16		
54	Williamson, Avery	LB	6-1	246	3/9/92	3	Kentucky	Milan, Tenn.	D5-'14		
96	Woods, Al	DL	6-4	307	3/25/87	7	Louisiana State	Elton, La.	UFA (PIT)-'14		
59	Woodyard, Wesley	LB WR	6-0	233	7/21/86	9 5	Kentucky	LaGrange, Ga.	UFA (DEN)-'14 D1-'12		
13	Wright, Kendall	VVK	5-10	191	11/12/89	5	Baylor	Pittsburg, Texas	D1-12		
PR A	CTICE SQUAD (10):										
92	Abdesmad, Mehdi	DE	6-6	284	9/28/91	R	Boston College	Montreal, Quebec	FA-'16		
61	Barton, Karim	G	6-3	313	12/13/91	1	Morgan State	Los Angeles, Calif.	FA-'16		
84	Cunningham, Jerome	TE	6-3	250	5/25/91	2	Southern Connecticut St		W (NYJ)-'16		
32	Fluellen, David	RB	5-11	224	1/29/92	1	Toledo	Lockport, N.Y.	FA-'15		
68	Marz, Tyler	Т	6-7	316	9/9/92	R	Wisconsin	Springfield, Minn.	FA-'16		
10	McBride, Tre	WR	6-0	210	12/1/92	2	William & Mary	McDonough, Ga.	D7-'15		
37	Reed, Kalan	CB	5-11	192	12/29/93	R	Southern Mississippi	Birmingham, Ala.	D7b-'16		
57	Staples, Justin	LB	6-4	245	12/10/89	3	Illinois	Cleveland, Ohio	FA-'14		
11 75	Tanney, Alex	QB NT	6-4 6-1	220 318	11/11/87	2 P	Monmouth (III.)	Lexington, III.	FA-'15 FA-'16		
	Woods, Antwaun	INI	0-1	318	1/3/93	R	Southern California	Los Angeles, Calif.	rA- 10		
	SERVE/INJURED (5):	T/0	c =	0.45	4/47/00	0	Maria Maria	O	LIEA (0.45)		
76	Bell, Byron	T/G	6-5	340	1/17/89	6	New Mexico	Greenville, Texas	UFA (CAR)-'15		
69 66	Gallik, Andy	C/G	6-2	306	9/24/91	2	Boston College	Evergreen Park, III.	D6b-'15		
66 23	Matias, Josue Okotcha, Bennett	G/T CB	6-5 6-0	309 195	1/6/93 2/7/93	1 R	Florida State Texas-San Antonio	Union City, N.J. Coppell, Texas	FA-'15 FA-'16		
23 70	Warmack, Chance	G G	6-0 6-2	323	9/14/91	4	Alabama	Atlanta, Ga.	D1-'13		
		_	J 2	320	0, 17,01		, napama	, Ou.	2. 10		

Active Roster Count: 53 As of Oct. 3, 2016

### **HEAD COACH:** MIKE MULARKEY

a 2016 Regular Season Week 5

ASSISTANT COACHES: DICK LeBEAU (assistant head coach/defensive coordinator), TERRY ROBISKIE (offensive coordinator), BRANDON BLANEY (defensive asst.), BOB BRATKOWSKI (wide receivers), SYLVESTER CROOM (running backs), NICK EASON (defensive line), RUSS GRIMM (offensive line), STEVE HOFFMAN (special teams asst.), STEVE JACKSON (asst. secondary), JASON MICHAEL (quarterbacks), ARTHUR SMITH (tight ends), LOU SPANOS (linebackers), LUKE STECKEL (offensive asst.), MIKE SULLIVAN (asst. offensive line), DESHEA TOWNSEND (secondary), JASON TUCKER (asst. wide receivers), STEVE WATTERSON (assistant head coach/strength and conditioning), KEITH WILLIS (asst. defensive line)

	TENNESSEE TITANS NUMERICAL ROSTER											
NO.	NAME	POS.	HT.	WT.	AGE	EXP.	COLLEGE	HOMETOWN	ACQUIRED			
4	Ryan Succop	K	6-2	218	30	8	South Carolina	Hickory, N.C.	FA-'14			
6	Brett Kern	Р	6-2	214	30	9	Toledo	Grand Island, N.Y.	W (DEN)-'09			
8	Marcus Mariota	QB	6-4	222	22	2	Oregon	Honolulu, Hawaii	D1-'15			
13	Kendall Wright	WR	5-10	191	26	5	Baylor	Pittsburg, Texas	D1-'12			
16	Matt Cassel	QB	6-4	228	34	12	Southern California	Northridge, Calif.	UFA (DAL)-'16			
18	Rishard Matthews	WR	6-0	217	26	5	Nevada	Santa Ana, Calif.	UFA (MIA)-'16			
19	Tajae Sharpe	WR	6-2	194	21	R	Massachusetts	Piscataway, N.J.	D5a-'16			
20	Perrish Cox	CB	6-0	190	29	6	Oklahoma State	Waco, Texas	UFA (SF)-'15			
21 22	Da'Norris Searcy Derrick Henry	S RB	5-11 6-3	207 247	27 22	6 R	North Carolina Alabama	Decatur, Ga. Yulee, Fla.	UFA (BUF)-'15 D2c-'16			
23	Brice McCain	CB	5-9	190	29	8	Utah	Terrell, Texas	FA-'16			
24	Daimion Stafford	S	6-1	218	25	4	Nebraska	Riverside, Calif.	D7-'13			
25	Rashad Johnson	S	5-11	204	30	8	Alabama	Sulligent, Ala.	UFA (ARI)-'16			
26	Antonio Andrews	RB	5-10	225	24	3	Western Kentucky	Fort Campbell, Ky.	FA-'14			
28	Cody Riggs	CB	5-9	187	24	2	Notre Dame	Pembroke Pines, Fla.	FA-'15			
29	DeMarco Murray	RB	6-1	220	28	6	Oklahoma	Las Vegas, Nev.	T (PHI)-'16			
30	Jason McCourty	CB	6-0	193	29	8	Rutgers	Nyack, N.Y.	D6a-'09			
31	Kevin Byard	S	5-11	212	23	R	Middle Tennessee State	Lithonia, Ga.	D3-'16			
35	Curtis Riley	DB	6-0	190	24	2	Fresno State	Orlando, Fla.	FA-'15			
36	LeShaun Sims	CB	6-0	203	23	R	Southern Utah	Las Vegas, Nev.	D5b-'16			
45	Jalston Fowler	FB	5-11	254	26	2	Alabama	Mobile, Ala.	D4b-'15			
47	Valentino Blake	СВ	5-9	198	26	5	Texas El-Paso	Missouri City, Texas	UFA (PIT)-'16			
48	Beau Brinkley	LS	6-4	260	26	5	Missouri	Kearney, Mo.	FA-'12			
50	Nate Palmer	LB	6-2	248	27	4	Illinois State	Chicago, III.	W (GB)-'16			
51	David Bass	OLB	6-4	256	26	4	Missouri Western State	St. Louis, Mo.	W (CHÍ)-'15			
52	Aaron Wallace	OLB	6-2	242	23	R	UCLA	San Diego, Calif.	D7a-'16			
54	Avery Williamson	LB	6-1	246	24	3	Kentucky	Milan, Tenn.	D5-'14			
55	Sean Spence	LB	5-11	231	26	5	Miami (Fla.)	Miami, Fla.	UFA (PIT)-'16			
59	Wesley Woodyard	LB	6-0	233	30	9	Kentucky	LaGrange, Ga.	UFA (DEN)-'14			
60	Ben Jones	С	6-3	308	27	5	Georgia	Brent, Ala.	UFA (HOU)-'16			
62	Brian Schwenke	С	6-3	318	25	4	California	Oceanside, Calif.	D4-'13			
64	Josh Kline	G	6-3	300	26	4	Kent State	Mason, Ohio	W (NE)-'16			
67	Quinton Spain	G	6-4	330	25	2	West Virginia	Petersburg, Va.	FA-'15			
71	Dennis Kelly	G/T	6-8	321	26	5	Purdue	Chicago Heights, III.	T (PHI)-'16			
77	Taylor Lewan	T	6-7	309	25	3	Michigan	Cave Creek, Ariz.	D1-'14			
78	Jack Conklin	Т	6-6	308	22	R	Michigan State	Plainwell, Mich.	D1-'16			
79	Sebastian Tretola	G	6-4	314	24	R	Arkansas	San Bernardino, Calif.				
80	Anthony Fasano	TE	6-4	255	32	11	Notre Dame	Verona, N.J.	FA-'15			
81	Andre Johnson	WR	6-3	229	35	14	Miami (Fla.)	Miami, Fla.	FA-'16			
82	Delanie Walker	TE	6-2	248	32	11	Central Missouri	Pomona, Calif.	UFA (SF)-'13			
83	Harry Douglas	WR	6-0	183	32	9	Louisville	Jonesboro, Ga.	FA-'15			
87	Marc Mariani	WR	6-1	190	29	7	Montana	Havre, Mont.	FA-'16			
88	Jace Amaro	TE	6-5	265	24	3	Texas Tech	San Antonio, Texas	W (NYJ)-'16			
89	Phillip Supernaw	TE	6-5	248	26	3	Ouachita Baptist	Katy, Texas	FA-'15 D4a-'14			
90	DaQuan Jones	DL	6-4	322	24	3	Penn State	Johnson City, N.Y.				
91	Derrick Morgan	OLB OLB	6-4 6-5	261 277	27	7 R	Georgia Tech Clemson	Cranville, Pa.	D1-'10 D2a-'16			
93	Kevin Dodd	DL	6-3 6-4	314	24 22	R	Penn State	Greenville, S.C.	D2a- 16 D2b-'16			
94	Austin Johnson Angelo Blackson	DE	6-4 6-4	314	23	2		Galloway, N.J.				
95 96	Al Woods	DL	6-4 6-4	307	23 29	7	Auburn Louisiana State	Wilmington, Del. Elton, La.	D4a-'15 UFA (PIT)-'14			
97	Karl Klug	DL	6-3	278	28	6	lowa	Caledonia, Minn.	D5-'11			
98	Brian Orakpo	OLB	6-4	257	30	8	Texas	Houston, Texas	UFA (WAS)-'15			
99	Jurrell Casey	DT	6-1	305	26	6	Southern California	Long Beach, Calif.	D3-'11			
55	Janon Jasoy	<i>-</i> 1	5 1	500	_0	5	Janion Janionila	Long Dodon, Odin.	20 11			
PRA	CTICE SQUAD (10):											
10	Tre McBride	WR	6-0	210	23	2	William & Mary	McDonough, Ga.	D7-'15			
11	Alex Tanney	QB	6-4	220	28	2	Monmouth (III.)	Lexington, III.	FA-'15			
32	David Fluellen	RB	5-11	224	24	1	Toledo	Lockport, N.Y.	FA-'15			
37	Kalan Reed	CB	5-11	192	22	R	Southern Mississippi	Birmingham, Ala.	D7b-'16			
57	Justin Staples	LB	6-4	245	26	3	Illinois	Cleveland, Ohio	FA-'14			
61	Karim Barton	G	6-3	313	24	1	Morgan State	Los Angeles, Calif.	FA-'16			
68	Tyler Marz	T	6-7	316	24	R	Wisconsin	Springfield, Minn.	FA-'16			
75	Antwaun Woods	NT	6-1	318	23	R	Southern California	Los Angeles, Calif.	FA-'16			
84	Jerome Cunningham	TE	6-3	250	25	2	Southern Connecticut State	Waterbury, Conn.	W (NYJ)-'16			
92	Mehdi Abdesmad	DE	6-6	284	25	R	Boston College	Montreal, Quebec	FA-'16			
							-	•				
RES	ERVE/INJURED (5):											
23	Bennett Okotcha	CB	6-0	195	23	R	Texas-San Antonio	Coppell, Texas	FA-'16			
66	Josue Matias	G/T	6-5	309	23	1	Florida State	Union City, N.J.	FA-'15			
69	Andy Gallik	C/G	6-2	306	25	2	Boston College	Evergreen Park, III.	D6b-'15			
70	Chance Warmack	G	6-2	323	25	4	Alabama	Atlanta, Ga.	D1-'13			
76	Byron Bell	T/G	6-5	340	27	6	New Mexico	Greenville, Texas	UFA (CAR)-'15			

Active Roster Count: 53 As of Oct. 3, 2016

### **HEAD COACH:** MIKE MULARKEY

ASSISTANT COACHES: DICK LeBEAU (assistant head coach/defensive coordinator), TERRY ROBISKIE (offensive coordinator), BRANDON BLANEY (defensive asst.), BOB BRATKOWSKI (wide receivers), SYLVESTER CROOM (running backs), NICK EASON (defensive line), RUSS GRIMM (offensive line), STEVE HOFFMAN (special teams asst.), STEVE JACKSON (asst. secondary), JASON MICHAEL (quarterbacks), ARTHUR SMITH (tight ends), LOU SPANOS (linebackers), LUKE STECKEL (offensive asst.), MIKE SULLIVAN (asst. offensive line), DESHEA TOWNSEND (secondary), JASON TUCKER (asst. wide receivers), STEVE WATTERSON (assistant head coach/strength and conditioning), KEITH WILLIS (asst. defensive line)



# MIKE MULARKEY TRANSCRIPT

# TITANS HEAD COACH MIKE MULARKEY PRESS CONFERENCE TRANSCRIPT

Oct. 3, 2016

### (opening statement)

We'll start with an injury update and then talk about a little bit of what went on this morning. Like last night, Al Woods pulled a calf muscle. He should be out three to four weeks. Nate Palmer—hoping to get him back this week. He ran a little bit today. He looked much better than he has over the weekend. He should be ready for Sunday. And then (Cody) Riggs and (Da'Norris) Searcy we'll monitor, probably hold them out Wednesday and see where they are by Thursday. They are progressing very well. Searcy, especially, is doing pretty well for the injury. And then, as you all know, this morning I made a change in our special teams with Bobby April. I let Bobby go and Steve Hoffman will take his role and some of the assistants will lend their hand in that position.

### (on what prompted the decision to let Bobby April go)

Again, it wasn't about a play. It wasn't even about the game. That game certainly didn't help matters, but I just felt like we have struggled here for two years special teams wise. That phase is an important phase to me. They all are, but I probably pay more attention to that phase than most head coaches do. I just felt like from early on, even in the preseason games, I did not see the progress of really anything better than what we had done the previous two years, I mean all the way up to yesterday. Really, nothing has gotten better from what we needed to improve on from '14 and '15. Yesterday certainly didn't help matters with the penalty, with the 12 men on the field. Again, and I said this to the team, I'm not going to put all the blame on Bobby April. Bobby—he's a very good coach, he's a great friend, but we all have to play better in that phase to get it going. We all have to coach better. Again, I stressed we, including me. We have got to get that unit better. If this is going to do it, we're going to try to do some things a little differently to make sure we've got the right numbers on the field, make sure we're where we're supposed to be in coverage—a lot of things. We're going to try to change up our scheme a little bit and see if we can improve. Maybe we have to take a step back to simplify it so we can get better in that phase, but we've definitely got to get better in that phase.

### (on if he detected a change in Bobby April's performance this season)

I've known Bobby (April) a long time. Bobby and I were together in Buffalo in 2004 and 2005. We were No. 1 both years in the league in special teams. Again, that was 10 years ago. I didn't see some of the things that I had seen back from that time. I mean one of them was improvement with our guys.

### (on if there is a particular area of special teams that is more lacking than others)

No, I don't. The toughest area is the punt return. Especially in the range where the incident that took place yesterday—that hasn't been the first time we've had some of those problems occur, even in previous games of getting the right people out there. You know, we've worked on it. Again, it's something we've addressed. Obviously, at the time, the communication was not good, but there's no one particular unit. We need to get better really in all.

### (on if the decision to relieve Bobby April of his responsibilities was his sole decision)

It was my decision, yes. My decision.

### (on what Steve Hoffman brings)

Steve's (Hoffman) been in the league a long time—20-plus years. He's been a coordinator in the league. I've known Steve—actually, Steve was introduced to me by Bobby (April) when I was in Buffalo. We brought him in as a consultant for our kicking game for our

kicker, punter. So I've known Steve for a while, worked together with him in Miami, so I've been with him here for, obviously, going on our third year.

### (on if the transition is easier with a coach that has been with the team for a few years)

I think our intention is to change a few things to get the improvement. I think our players realize it's not just a change of coaching that needs to improve. I think it's a change of a lot of things—attitude in that phase of the game. It's very similar to my situation last year coming in the middle of it. You can't do a complete overhaul of the special teams because we've got a lot of young guys. We've got a lot of rookies playing on the special teams. I'll give you an example: Kevin Byard is a personal protector. He is very good at putting us in the right place on that unit, and you don't want to do a complete overhaul and start all over. It's really impossible to do, but we will do some things that will clean it up, especially our substitutions. It should clean it up.

### (on why special teams struggles warrant an immediate change but struggles in other areas do not)

I think, again, like you just mentioned, the wide receiver play has been up and down, especially during the regular season—better early on, not very good the last two games. People look at Marcus (Mariota) when it comes to really the last two games. Our passing game has not been efficient, and we really haven't been efficient outside. We haven't been very precise. We haven't been very detailed. That starts with those guys outside. They need to carry over what they're being taught in the classroom and what they're doing on the practice field needs to carry over into games, and it will function better.

### (on if they have examined Marcus Mariota's throwing mechanics)

Nothing has been changed. He's an accurate quarterback. It's not going to be always perfect, especially when you've got guys in your face or you have to move in the pocket. It's not going to be always perfect, and that's when those not-so-perfect throws have to be caught when they're catchable.

### (on if there is still an adjustment process going on with the wide receivers)

No, there's nothing—I mean really you want a lot of time together. You want a lot of throws. We're going to do some things, again, in practice. We're going to create some periods again to get us better in the passing game, to create the timing, to give them more and more than we've had, just to see if we can—obviously, we've got to make it better. So we will do some things in practice to help us out. But yeah, they haven't been together for years. That was his 16th start. It's his fourth start with some of these guys. Really, they're brand new—four starts in regular season games. You're hoping you're seeing—and I think it will based on what we're going to do and based on our time today watching that film—I think it will improve. I'm almost ensuring that it will improve.

### (on if he thinks his job security is in question with his "win now" attitude)

No, look, I still think, again, we're very close. I know people are tired of hearing that. I'm tired of saying it, but it's a fact. There's a few plays—four or five plays a game—that have made a difference in the outcomes of these games. I know in the last two years, if we'd have been down 14 points in Houston, that would not have been a pretty outcome. This team is competing with every team that we've played and had a chance to win every game we've played. We've got to find a way to win them. We've got to find a way to win the close ones. We've got a young team. When we learn to do that, I think it will be a great lesson for us. We can be able to carry those over. It's focusing on the next one.

### (on if he understands why people on the outside would look at the special teams coaching change as a panic move)

No, I thought based on where we were going, if I didn't make a change and if I didn't do something, then it was endorsing that it was OK. It wasn't OK. We weren't getting better. We had 10 points yesterday based on special teams. You can't continue on the same path in that

area. I really haven't seen it throughout. I'm including the preseason games because they count when it comes to evaluating. I didn't see it getting better, and I needed to make a change.

### (on what it says about the players not responding to Bobby April's coaching)

It wasn't about them not responding. It wasn't about that. They responded. They've responded to everything we've asked them to do. It was about lack of execution through eight weeks of games—with all the preparation that we put into it, to not have a better outcome, to not see improvement.

### (on if this coaching change puts other people on the staff on notice)

No, it is what it is. Again, it's consistency. I've been talking about consistency since day one. If we cannot create something positive and keep it consistent—that's typically not my M.O. to do something like that in the middle of the season, but that's where I felt like we were at this time in the season. Something had to change. Something had to change, and it's got to change for the better. It was a tough decision to make, a very tough decision, but it's a decision I have to make for the best of this football team.

### (on how he hopes players respond to this change)

I want them to see that we're trying to do something to get better, to get over the hump, to win these close ones. We're trying to do whatever we can to win these games. We're right there all the way to the end to win these games, and something—a penalty or a punt return or substitution or something—deters that. They've got to see a change. Hopefully, that's the result. I'm pretty sure it will be.

### (on if Marcus Mariota's off-target throws have mostly been catchable passes)

I'd say on a couple of those, yeah, he needs to put the ball on them better. I'd also say if we run precious routes where we're supposed to be, it will certainly make it a lot easier.

### (on if there will be changes in personnel on special teams coverage)

No, I think I said it after the game, we're kind of down on our special teams side with the number of inactives we had. We had three (injured) guys that are special teams players. What Jon (Robinson) and I are trying to do is if you're not a starter on this football team, eventually if you're not a starter, you have to play special teams. The roster that we have right now, that's not the case. We're looking at a tight end group—that's the older statesmen of this team. We need more production from our wide receivers on our special teams. We need to build that unit. And again, can we do it in one year or in one offseason? That's not feasible. We're trying to do that to where we have a core of special teams guys that can go out there and dominate on Sundays. We're using the personnel as best we can right now. Again, we were a little short-handed because of injuries last week.

### (on if there was a player on outside coverage of the punt return that lost containment)

No, we had containment. It was Antonio (Andrews). It was a wide contain. We wish he would have squeezed it even closer. Again, I'll say this and Brett (Kern) will say it, a punt with that timing is not going to give your group a chance to get down there and cover well enough. But we had a contain player out there. He just was real wide. Antonio was out there. He was actually outside the returner, but we could do a better job of recognizing, also, where the return is coming from. But at the time, it was a quick kick. It all kind of just played off of each other not to give our guys a chance to cover it.

### (on if he is disappointed the success in the run game hasn't opened up the passing game more)

Yeah, I would. Typically that's the case, especially your play-action game. We've had more success throwing the deeper ball from drop-back than we have from play-action. You wish that was the case, and again, I'll go back and say there's some routes that we had

chances to hit deep that we did not. We did not run the route we're looking for. We've got to just be more precise outside, and I think you'll see a better production in the passing game.

### (on why penalties have increased in recent games)

Well, I was disappointed in the pre-snap penalties yesterday. They had a good little scheme. We had issues hearing the snap. We had a silent snap count going on, so Ben (Jones) with our snap count, puts his head down to simulate what the snaps going to be, and every time he did that, their nose jumped to the other side. So our line watched two quick flashes of bodies moving. It was well-schemed against us. We know it will probably happen again now that they've seen that we'll jump on things like that. It's the pre-snap penalties that are frustrating.

### (on if he has spoken to Amy Adams Strunk since the game)

Yeah, I spoke to her last night.

### (on Amy Adams Strunk's thoughts on the first four games of the season)

She knows where we're at. She knows exactly where we're at. She feels the same way we do. She knows it's one quarter of the season, and thank God they don't worry about the first quarter. We've got a lot of football still to play. She sees a team competing on Sundays.

### (on who will step up in Al Woods' absence)

(Angelo) Blackson should move over there, and we're going to need to get Austin Johnson up and crank him up and he needs to play at a high level.

### (on Austin Johnson's development)

I'd like just a little more nastiness in his play, a little more violence in his play, and I think he'll be fine.

### (on if Austin Johnson needs a mindset change to play more aggressive)

Oh, we're going to be around. We're going to be right there with him.

### (on if they had DeMarco Murray play the majority of snaps because they felt he was running well)

Yeah, that was the case. We just felt like he was running, making some runs. There were some things there—really holes that weren't there, he made plays off of them. A couple carries that Derrick (Henry) got, really there was space to make some more yards. (We) just felt like with DeMarco (Murray), the more he's gotten, the better he's gotten. It's hard to take out a guy that's as much of a threat as he is in the game when he's rolling.

### (on if the defense's focus on opposing team's No. 1 offensive weapon has left them vulnerable to other players)

Well, the tight ends yesterday are a good example. You can take away something, but you can't take it all away. That's true in a lot of things. Protection wise, you can take one guy away. It's hard to take both ends away. You can take a receiver out. Unless you've got two shut-down corners, it's pretty hard to take them all out, but the tight ends had production yesterday because of that.

### (on if the receiver issues are due to inexperienced players or veteran players that have not been precise)

I think it's probably both. Tajae (Sharpe) is seeing a lot for a rookie. He's playing a lot of snaps for a rookie. He was on a roll there. He was on pace, but again, he's taken a little bit of a step back. It's not that he does anything different in practice or his study habits, he's just rushing a lot of things. But we're going to clean that up, there's no doubt. We're going to clean that up.

### (on Rishard Matthews' play)

Again, he made some plays for us yesterday, but again, there was enough in there that he could have had more chances for more plays if he was more precise. I think they understand that. The key is—and a lot of it is with the timing of Marcus (Mariota), because Marcus is a guy that will unload it with their backs still turned to him—if he understands and trusts that they're going to be where they're supposed to be, that ball will come out quicker and there won't be the hesitation that you're seeing. They need to be where they're supposed to be.

### (on if Marcus Mariota's numbers have been down because the connection with the wide receivers is lacking)

I think that's a little bit of it—the timing with them. But I think, again, I think it's just being better out there, playing better outside.

### (on if Kendall Wright provided something new with his return)

Kendall (Wright) did a couple things good, but there's some things Kendall looked like he hadn't been on the field for nine months. I mean there's things—really his depth on his routes was very short, very quick, hurried up a lot of things. Again, it all goes with timing. It all goes with the quarterback's drop. It all goes with the routes that are complementing those. It all plays in hand together. He was part of that.

### (on Kendall Wright's fitness level)

Better than—now he hasn't been in a two-minute drill where he's had to go 10 plays, 12 plays. I think it's better than I thought it was. I didn't see anything yesterday that concerned me.

### (on if he anticipates that Kendall Wright and Delanie Walker's snap count will increase)

I would anticipate, yeah, getting them on the field more. But again, a lot of it is based on the number of third downs, number of personnel groupings that we'll have with those two in it.

### (on how Delanie Walker came out of the game)

He came out good. I was pleased to see him back.

### (on if the pass to Andre Johnson on fourth down, if complete, would have been a first down)

I would think you're hoping it's going to get a first down with his momentum going.

### (on if the throw was behind Andre Johnson)

Actually, it kind of sailed right over. It's hard to say in the position he was when he went down. It's hard to say exactly where the throw would have been.

### (on if Andre Johnson tripped on that play)

Yeah.

### (on if he feels strongly that the team is improving, despite a 1-3 start)

I would say if you don't see it, then you really don't have any idea about football, about the NFL. I think it's different.

### (on the biggest challenges going into Miami)

Well, they're similar to our situation. Obviously, they're 1-3 and they've won the one game at home. They've had some injuries. Again, this is another game where they get the longer week of preparation, and really I think the biggest key they get is time to recover. Their offensive line has had some injuries, and they should be getting some of those guys back. The tight end's been out this last game, so

they should get back their main arsenal of players. You know, they've got a four-game home stretch with a bye somewhere in between there. They need this game. They think this is a good chance now for them to get out of the hole, and we feel the same way.

### (on if he feels the Titans were shortchanged facing two teams coming off Thursday night games)

It's interesting how it worked out, but that's the NFL. There's nothing you can do about it.

### (on if the defense needs to get more sacks)

We do.

### (on if more depth at linebacker should increase sack totals)

Yeah, I think we all thought that. I think it's certainly not for a lack of effort. They're giving it all. I know you've seen this, but they've got linemen in there now, even on third down, blocking extra, trying to keep the protection. They're trying to keep us away from them, so there are things that offenses are doing to control our rush. I know they're concerned about our rush the way they're protecting.



# GAME-BY-GAME STATISTICS

			20	16 TEN	NESSE	E TITA	NS GA	ME-BY	-GAMI	E OFFE	ENSE						
		<b>—</b>		Ď	4						Ω	Ī		O	×		<u>s</u>
	z	DET	OAK	НОП	MIA	10/16 CLE	9	10/27 JAX	at SD	g	11/20 at IND	at CHI	DEN	2/18 at KC	at JAX	_	2016 Totals
	Z	ਬ	Ò	at	at	0 9	0/23 IND	J 7:	ä	3	0.0	.7 a	1	æ	4. e	오	Ĕ
	9/11	9/18	9/25	10/2	6/01	0/	10/2	0/2	11/6	11/13 GB	1/2	11/27	12/11	2/1	12/24	1/1 HOU	9
Points	16	16	10	20		_											62
1st Qtr	3	0	3	3													9
2nd Qtr	7	3	0	14													24
3rd Qtr	0	0	7	3													10
4th Qtr	6	13	0	0													19
Overtime	0	0	0	0													0
TDs (Ru-P-Ret)	0-2-0	0-2-0	1-0-0	2-0-0													3-4-0
PATs (M/A)	1-1	1-1	1-1	2-2													5-5
2PT Convs (M/A)	0-1	0-1	0-0	0-0													0-2
FGs (M/A)	1-1	1-2	1-1	2-2													5-6
Safeties	0	0	0	0													0
First Downs	19	22	19	16													76
Rushing	2	7	10	8													27
Passing	16	11	9	7													43
Penalty	1	4	0	1 - 4-													6
3rd Down Conv (M/A)	8-14	5-12	2-12	7-15													22-53
3rd Down Conv Pct	57.14%	41.67%	16.67%	46.67%													41.51%
4th Down Conv (M/A)	0-0	1-1	0-1	0-1													1-3
4th Down Conv Pct	0.00%	100.00%	0.00%	0.00%													33.33%
Red Zone Conv (M/A)	<b>2-3</b> 66.67%	1-1	<b>1-3</b> 33.33%	2-3													<b>6-10</b> 60.00%
Red Zone Conv Pct Goal to Go Conv (M/A)	2-2	100.00% <b>0-0</b>	1-1	66.67% <b>2-3</b>													5-6
Goal to Go Conv Pct	100.00%	0.00%	100.00%	66.67%													83.33%
Total Net Yards	316	363	393	320													1392
Total Off. Plays	65	60	63	62													250
Avg. Gain Per Play	4.9	6.1	6.2	5.2													5.6
Net Yards Rushing	64	139	181	124													508
Total Rushing Plays	22	24	29	32													107
Avg. Gain Per Rush	2.9	5.8	6.2	3.9													4.7
Net Yards Passing	252	224	212	196													884
Times Sacked	2	3	1	1													7
Yards Lost on Sacks	19	14	2	6													41
Gross Yards Passing	271	238	214	202													925
Pass Attempts	41	33	33	29													136
Pass Completions	25	25	17	13													80
Completion Pct	60.98%	75.76%	51.52%	44.83%													58.82%
Avg. Gain Per Pass	5.9	6.2	6.2	6.5													6.2
Interceptions	1	1	2	1													5
Fumbles / Fum. Lost	2-2	1-0	2-1	0-0													5-3
Penalties	2	12	8	11													33
PenaltyYards	10	83	70	93													256
Punts	<b>5</b> 46.2	3 47.3	6	<b>5</b> 51.4													19
Gross Punting Average		<b>47.3</b> 0	51.8														49.5
Touchbacks Inside20	1 1	1	0 3	1													2 6
Punts Blocked	0	0	0	0													0
Net Punting Average	38.4	39.7	45.5	30.6													38.8
Punt Returns	1	2	1	3													7
Punt Return Yards	14	9	10	27													60
Punt Return Avg.	14.0	4.5	10.0	9.0													8.6
Fair Catches	2	2	1	0													5
Kickoff Returns	5	2	0	5													12
Kickoff Return Yards	118	34	0	116													268
Kickoff Return Avg.	23.6	17.0	0.0	23.2										<u></u>			22.3
Time of Possession	30:25	30:51	30:57	31:42													30:59
Turnover Ratio	-3	0	-2	+1													-4

				2016 TE	NNES <u>S</u>	EE TIT	ANS G	AME-E	Y-GAN	ME DEF	ENSE						
		F										₹		C	×		v
	7	at DET	Ř	at HOU	at MIA	CLE	9	¥	SD	GB	at IND	at CHI	DEN	at KC	at JAX	_	2016 Totals
	₹	at	OAK	at l	at l	S	<u>∠</u>	J /	at	9	) ai	7 ai	0	a a	<u>4</u>	호	Ĕ
	9/11 MIN	9/18	9/25	10/2	10/9	10/16	10/23 IND	10/27 JAX	11/6 at	11/13	11/20	11/27	12/11	12/18	12/24	1/1 HOU	916
Points	<u>ත</u> 25	<u>ත</u> 15	<u>ත</u> 17	27		_		-	_								84
1st Qtr	0	9	7	14													30
2nd Qtr	0	3	10	6													19
3rd Qtr	12	3	0	7													22
4th Qtr	13	0	0	0													13
Overtime	0	0	0	0													0
TDs (Ru-P-Ret)	0-0-2	0-1-0	1-1-0	0-2-1													1-4-3
PATs (M/A)	1-2	1-1	2-2	3-3													7-8
2PT Convs (M/A)	0-0	0-0	0-0	0-0													0-0
FGs (M/A)	4-6	2-2	1-1	2-3													9-12
Safeties	0	1	0	0													1
First Downs	15	22	17	21													75
Rushing	3	6	4	6													19
Passing	12	11	13	13													49
Penalty	0	5	0	2													7
3rd Down Conv (M/A)	6-14	7-16	5-13	5-12													23-55
3rd Down Conv Pct	42.86%	43.75%	38.46%	41.67%													41.82%
4th Down Conv (M/A)	0-0	0-0	0-0	0-1													0-1
4th Down Conv Pct	0.00%	0.00%	0.00%	0.00%													0.00%
Red Zone Conv (M/A)	0-3	1-3	1-1	2-2													4-9
Red Zone Conv Pct	0.00%	33.33%	100.00%	100.00%													44.44%
Goal to Go Conv (M/A)	0-0	0-2	0-0	1-1													1-3
Goal to Go Conv Pct	0.00%	0.00%	0.00%	100.00%				_									33.33%
Total Net Yards	301	375	368	359													1403
Total Off. Plays	61 4.9	67 5.6	61 6.0	62 5.8													251 5.6
Avg. Gain Per Play  Net Yards Rushing	4.9 <b>65</b>	137	123	115													440
Total Rushing Plays	28	23	25	24													100
Avg. Gain Per Rush	2.3	6.0	4.9	4.8													4.4
Net Yards Passing	236	238	245	244													963
Times Sacked	0	4	1	1													6
Yards Lost on Sacks	0	22	4	10													36
Gross Yards Passing	236	260	249	254													999
Pass Attempts	33	40	35	37													145
Pass Completions	18	22	21	25													86
Completion Pct	54.55%	55.00%	60.00%	67.57%													59.31%
Avg. Gain Per Pass	7.2	5.4	6.8	6.4													6.4
Interceptions	0	1	1	2													4
Fumbles / Fum. Lost	0-0	0-0	0-0	0-0													0-0
Penalties	3	17	8	6													34
PenaltyYards	39	138	58	59													294
Punts	3	5	7	3													18
Gross Punting Average	37.7	43.4	46.6	50.0													44.8
Touchbacks	0	0	2	0													2
Inside20	1	5	3	1													10
Punts Blocked	0	0	0	0													0
Net Punting Average	33.0	41.6 <b>2</b>	39.4	41.0				_									39.2
Punt Returns	3		3	3													11
Punt Return Yards Punt Return Avg.	19 6.3	23 11.5	38 12.7	84 28.0													164 14.9
Fair Catches	6.3 1	0	12.7	28.0													14.9
Kickoff Returns	1	2	1	1													5
Kickoff Return Yards	61	35	16	28													140
Kickoff Return Avg.	61.0	17.5	16.0	28.0													28.0
	01.0	17.5	10.0	20.0													20.0

OFFENSE OFFENSE													
Date		Орр	WR	LT	LG	С	RG	RT	TE	RB/WR	QB	FB/WR	RB
9/11/16		Min	T.Sharpe	T.Lewan	Q.Spain	B.Jones	C.Warmack	J.Conklin	D.Walker	D.Henry (RB)	M.Mariota	J.Fowler (FB)	D.Murray
9/18/16	@	Det	T.Sharpe	T.Lewan	Q.Spain	B.Jones	C.Warmack	J.Conklin	A.Fasano	R.Matthews (WR)	M.Mariota	J.Fowler (FB)	D.Murray
9/25/16		Oak	T.Sharpe	T.Lewan	Q.Spain	B.Jones	J.Kline	J.Conklin	P.Supernaw	R.Matthews (WR)	M.Mariota	J.Fowler (FB)	D.Murray
0/02/16	@	Hou	T.Sharpe	T.Lewan	Q.Spain	B.Jones	J.Kline	J.Conklin	D.Walker	K.Wright (WR)	M.Mariota	A.Johnson (WR)	D.Murray
0/09/16	@	Mia											
0/16/16		Cle											
0/23/16		Ind											
0/27/16		Jax											
1/06/16	@	SD											
1/13/16		GB											
1/20/16	@	Ind											
1/27/16	@	Chi											
2/11/16		Den											
2/18/16	@	KC											
2/24/16	@	Jax											
01/01/17		Hou											
B <b>OLD</b> de	note	s rookie		NT/OD		01.5	DEF		01.5	00	25		
BOLD de Date	note	s rookie <b>Opp</b>	DE	NT/CB	DT	OLB	ILB	ILB	OLB	СВ	СВ	SS	FS
BOLD de Date 9/11/16		s rookie <b>Opp</b> Min	D.Jones	A.Woods (NT)	J.Casey	D.Morgan	ILB W.Woodyard	ILB A.Williamson	B.Orakpo	P.Cox	J.McCourty	D.Searcy	R.Johnson
BOLD de Date 9/11/16 9/18/16	note:	s rookie Opp Min Det	D.Jones D.Jones	A.Woods (NT) B.McCain (CB)	J.Casey J.Casey	D.Morgan <b>K.Dodd</b>	ILB W.Woodyard S.Spence	ILB A.Williamson A.Williamson	B.Orakpo B.Orakpo	P.Cox P.Cox	J.McCourty J.McCourty	D.Searcy D.Searcy	R.Johnson R.Johnson
9/11/16 9/25/16	@	S rookie Opp Min Det Oak	D.Jones D.Jones D.Jones	A.Woods (NT) B.McCain (CB) B.McCain (CB)	J.Casey J.Casey J.Casey	D.Morgan  K.Dodd  D.Morgan	ILB W.Woodyard S.Spence S.Spence	A.Williamson A.Williamson A.Williamson	B.Orakpo B.Orakpo B.Orakpo	P.Cox P.Cox P.Cox	J.McCourty J.McCourty J.McCourty	D.Searcy D.Searcy D.Searcy	R.Johnson R.Johnson R.Johnson
PATE 9/11/16 9/18/16 9/25/16 0/02/16	@	s rookie Opp Min Det Oak Hou	D.Jones D.Jones	A.Woods (NT) B.McCain (CB)	J.Casey J.Casey	D.Morgan <b>K.Dodd</b>	ILB W.Woodyard S.Spence	ILB A.Williamson A.Williamson	B.Orakpo B.Orakpo	P.Cox P.Cox	J.McCourty J.McCourty	D.Searcy D.Searcy	R.Johnson
9/11/16 9/18/16 9/25/16 0/02/16 0/09/16	@	s rookie Opp Min Det Oak Hou Mia	D.Jones D.Jones D.Jones	A.Woods (NT) B.McCain (CB) B.McCain (CB)	J.Casey J.Casey J.Casey	D.Morgan  K.Dodd  D.Morgan	ILB W.Woodyard S.Spence S.Spence	A.Williamson A.Williamson A.Williamson	B.Orakpo B.Orakpo B.Orakpo	P.Cox P.Cox P.Cox	J.McCourty J.McCourty J.McCourty	D.Searcy D.Searcy D.Searcy	R.Johnson R.Johnson R.Johnson
9/11/16 9/18/16 9/25/16 0/02/16 0/09/16 0/16/16	@	s rookie Opp Min Det Oak Hou Mia Cle	D.Jones D.Jones D.Jones	A.Woods (NT) B.McCain (CB) B.McCain (CB)	J.Casey J.Casey J.Casey	D.Morgan  K.Dodd  D.Morgan	ILB W.Woodyard S.Spence S.Spence	A.Williamson A.Williamson A.Williamson	B.Orakpo B.Orakpo B.Orakpo	P.Cox P.Cox P.Cox	J.McCourty J.McCourty J.McCourty	D.Searcy D.Searcy D.Searcy	R.Johnson R.Johnson R.Johnson
9/11/16 9/18/16 9/25/16 0/02/16 0/09/16 0/16/16	@	s rookie Opp Min Det Oak Hou Mia Cle Ind	D.Jones D.Jones D.Jones	A.Woods (NT) B.McCain (CB) B.McCain (CB)	J.Casey J.Casey J.Casey	D.Morgan  K.Dodd  D.Morgan	ILB W.Woodyard S.Spence S.Spence	A.Williamson A.Williamson A.Williamson	B.Orakpo B.Orakpo B.Orakpo	P.Cox P.Cox P.Cox	J.McCourty J.McCourty J.McCourty	D.Searcy D.Searcy D.Searcy	R.Johnson R.Johnson R.Johnson
BOLD de Date 9/11/16 9/18/16 9/25/16 0/02/16 0/09/16 0/16/16 0/23/16 0/27/16	@ @ @	s rookie Opp Min Det Oak Hou Mia Cle Ind Jax	D.Jones D.Jones D.Jones	A.Woods (NT) B.McCain (CB) B.McCain (CB)	J.Casey J.Casey J.Casey	D.Morgan  K.Dodd  D.Morgan	ILB W.Woodyard S.Spence S.Spence	A.Williamson A.Williamson A.Williamson	B.Orakpo B.Orakpo B.Orakpo	P.Cox P.Cox P.Cox	J.McCourty J.McCourty J.McCourty	D.Searcy D.Searcy D.Searcy	R.Johnsor R.Johnsor R.Johnsor
9/11/16 9/18/16 9/25/16 0/02/16 0/09/16 0/16/16 0/23/16 1/06/16	@ @ @	s rookie Opp Min Det Oak Hou Mia Cle Ind Jax SD	D.Jones D.Jones D.Jones	A.Woods (NT) B.McCain (CB) B.McCain (CB)	J.Casey J.Casey J.Casey	D.Morgan  K.Dodd  D.Morgan	ILB W.Woodyard S.Spence S.Spence	A.Williamson A.Williamson A.Williamson	B.Orakpo B.Orakpo B.Orakpo	P.Cox P.Cox P.Cox	J.McCourty J.McCourty J.McCourty	D.Searcy D.Searcy D.Searcy	R.Johnsor R.Johnsor R.Johnsor
6OLD de late 9/11/16 9/18/16 9/25/16 0/02/16 0/09/16 0/23/16 0/23/16 1/06/16 1/13/16	@ @ @	s rookie Opp Min Det Oak Hou Mia Cle Ind Jax SD GB	D.Jones D.Jones D.Jones	A.Woods (NT) B.McCain (CB) B.McCain (CB)	J.Casey J.Casey J.Casey	D.Morgan  K.Dodd  D.Morgan	ILB W.Woodyard S.Spence S.Spence	A.Williamson A.Williamson A.Williamson	B.Orakpo B.Orakpo B.Orakpo	P.Cox P.Cox P.Cox	J.McCourty J.McCourty J.McCourty	D.Searcy D.Searcy D.Searcy	R.Johnsor R.Johnsor R.Johnsor
9/11/16 9/18/16 9/25/16 0/02/16 0/09/16 0/16/16 0/23/16 0/27/16 1/06/16 1/13/16	0 0 0 0	s rookie Opp Min Det Oak Hou Mia Cle Ind Jax SD GB	D.Jones D.Jones D.Jones	A.Woods (NT) B.McCain (CB) B.McCain (CB)	J.Casey J.Casey J.Casey	D.Morgan  K.Dodd  D.Morgan	ILB W.Woodyard S.Spence S.Spence	A.Williamson A.Williamson A.Williamson	B.Orakpo B.Orakpo B.Orakpo	P.Cox P.Cox P.Cox	J.McCourty J.McCourty J.McCourty	D.Searcy D.Searcy D.Searcy	R.Johnsor R.Johnsor R.Johnsor
9/11/16 9/18/16 9/25/16 0/02/16 0/09/16 0/16/16	0 0 0 0	s rookie Opp Min Det Oak Hou Mia Cle Ind Jax SD GB	D.Jones D.Jones D.Jones	A.Woods (NT) B.McCain (CB) B.McCain (CB)	J.Casey J.Casey J.Casey	D.Morgan  K.Dodd  D.Morgan	ILB W.Woodyard S.Spence S.Spence	A.Williamson A.Williamson A.Williamson	B.Orakpo B.Orakpo B.Orakpo	P.Cox P.Cox P.Cox	J.McCourty J.McCourty J.McCourty	D.Searcy D.Searcy D.Searcy	R.Johnsor R.Johnsor R.Johnsor
9/11/16 9/18/16 9/25/16 0/02/16 0/09/16 0/16/16 0/23/16 0/27/16 1/06/16 1/13/16	@ @ @	s rookie Opp Min Det Oak Hou Mia Cle Ind Jax SD GB Ind Chi Den	D.Jones D.Jones D.Jones	A.Woods (NT) B.McCain (CB) B.McCain (CB)	J.Casey J.Casey J.Casey	D.Morgan  K.Dodd  D.Morgan	ILB W.Woodyard S.Spence S.Spence	A.Williamson A.Williamson A.Williamson	B.Orakpo B.Orakpo B.Orakpo	P.Cox P.Cox P.Cox	J.McCourty J.McCourty J.McCourty	D.Searcy D.Searcy D.Searcy	R.Johnsor R.Johnsor R.Johnsor
9/11/16 9/18/16 9/18/16 9/25/16 0/02/16 0/09/16 0/23/16 0/27/16 1/13/16 1/20/16 1/27/16 2/11/16	@ @ @	s rookie Opp Min Det Oak Hou Mia Cle Ind Jax SD GB Ind Chi	D.Jones D.Jones D.Jones	A.Woods (NT) B.McCain (CB) B.McCain (CB)	J.Casey J.Casey J.Casey	D.Morgan  K.Dodd  D.Morgan	ILB W.Woodyard S.Spence S.Spence	A.Williamson A.Williamson A.Williamson	B.Orakpo B.Orakpo B.Orakpo	P.Cox P.Cox P.Cox	J.McCourty J.McCourty J.McCourty	D.Searcy D.Searcy D.Searcy	R.Johnson R.Johnson R.Johnson
9/11/16 9/18/16 9/18/16 9/25/16 0/02/16 0/09/16 0/16/16 0/23/16 0/27/16 1/06/16 1/13/16 1/20/16	@ @ @	s rookie Opp Min Det Oak Hou Mia Cle Ind Jax SD GB Ind Chi Den	D.Jones D.Jones D.Jones	A.Woods (NT) B.McCain (CB) B.McCain (CB)	J.Casey J.Casey J.Casey	D.Morgan  K.Dodd  D.Morgan	ILB W.Woodyard S.Spence S.Spence	A.Williamson A.Williamson A.Williamson	B.Orakpo B.Orakpo B.Orakpo	P.Cox P.Cox P.Cox	J.McCourty J.McCourty J.McCourty	D.Searcy D.Searcy D.Searcy	R.Johnson R.Johnson

			2016	TENNESSEE TIT	ANS GAME-BY-G	AME INDIVIDUAL	LEADERS		
Date	Орр	PASSING YDS.	RUSHING YDS.	RUSHING ATT.	RECEPTIONS	RECEIVING YDS.	TACKLES *	SACKS	INTERCEPTIONS
09/11/16	Min	M.Mariota (279)	D.Murray (42)	D.Murray (13)	T.Sharpe (7)	T.Sharpe (76)	A.Williamson (10)	None	None
09/18/16 @	Det	M.Mariota (238)	D.Murray (89)	D.Murray (12)	D.Murray (7)	D.Walker (83)	A.Williamson (11)	B.Orakpo (2)	P.Cox (1)
09/25/16	Oak	M.Mariota (214)	D.Murray (114)	D.Murray (16)	D.Murray (5)	J.Amaro (59)	A.Williamson (13)	B. Orakpo (1)	A.Williamson (1)
10/02/16 @	) Hou	M.Mariota (202)	D.Murray (95)	D.Murray (25)	A.Johnson (3)	R.Matthews (82)	A.Williamson (15)	B.Orakpo (1)	J.McCourty & P.Cox (1)
10/09/16 @	Mia Mia								
10/16/16	Cle								
10/23/16	Ind								
10/27/16	Jax								
11/06/16 @	) SD								
11/13/16	GB								
11/20/16 @	lnd								
11/27/16 @	© Chi								
12/11/16	Den								
12/18/16 @	) KC								
12/24/16 @	2 Jax								
01/01/17	Hou								

<sup>\*</sup> Titans tackles from coaches' tally

				2016 OPPONENTS	GAME-BY-GAM	E INDIVIDUAL LEA	DERS		
Date	Орр	PASSING YDS.	RUSHING YDS.	RUSHING ATT.	RECEPTIONS	RECEIVING YDS.	TACKLES *	SACKS	INTERCEPTIONS
09/11/16	Min	S.Hill (236)	A.Peterson (31)	A.Peterson (19)	S.Diggs (7)	S.Diggs (103)	T.Waynes (10)	L.Joseph & D.Hunter (1)	E.Kendricks (1)
09/18/16 @	Det	M.Stafford (260)	A.Abdullah (38)	T.Riddick (11)	M.Jones (8)	M.Jones (118)	T.Whitehead (10)	D.Taylor (1.5)	G.Quin (1)
09/25/16	Oak	D.Carr (249)	D.Washington (57)	L.Murray (10)	M.Crabtree (8)	M.Crabtree (102)	K.Joseph (10)	D.Autry (1)	R.Nelson & S.Smith (1)
10/02/16 @	) Hou	B.Osweiler (254)	L.Miller (82)	L.Miller (19)	W.Fuller (7)	W.Fuller (81)	B.McKinney (9)	J.Clowney (1)	Q.Demps (1)
10/09/16 @	) Mia								
10/16/16	Cle								
10/23/16	Ind								
10/27/16	Jax								
11/06/16 @	) SD								
11/13/16	GB								
11/20/16 @	2 Ind								
11/27/16 @	Chi								
12/11/16	Den								
12/18/16 @	) KC								
12/24/16 @	) Jax								
01/01/17	Hou								

<sup>\*</sup> Opponents tackles from press box stats

## 2016 TENNESSEE TITANS INDIVIDUAL GAME-BY-GAME PASSING STATISTICS

								MATT	CASSEL								
											PASSING	;					
Date		Орр	W-L	GP / GS	Att	Cmp	Pct	Yds	Yd/Att	TD	TD%	Int	Int%	Lg	Sk	Yds	Rat
09/11/16		Min	L	DNP	0	0	-	0	-	0	-	0	-	0	0	0	-
09/18/16	@	Det	W	р	0	0	-	0	-	0	-	0	-	0	0	0	-
09/25/16		Oak	L	DNP	0	0	-	0	-	0	-	0	-	0	0	0	-
10/02/16	@	Hou	L	DNP	0	0	-	0	-	0	-	0	-	0	0	0	-
Totals			1-3	1 / 0	0	0	-	-	-	0	-	0	-	0	0	0	-

							M	ARCUS	MARIO	TA								
											PASSING	;						
Date		Орр	W-L	GP / GS	Att													
09/11/16		Min	L	S	41	25	61.0	271	6.6	2	4.9	1	2.4	29	2	19	86.5	
09/18/16	@	Det	W	S	33	25	75.8	238	7.2	2	6.1	1	3.0	32	3	14	102.8	
09/25/16		Oak	L	S	33	17	51.5	214	6.5	0	0.0	2	6.1	26	1	2	46.8	
10/02/16	@	Hou	L	S	29	13	44.8	202	7.0	0	0.0	1	3.4	60	1	6	54.1	
Totals			1-3	4 / 4	136	80	58.8	925	6.8	4	2.9	5	3.7	60	7	41	73.9	

							ALEX	TANNEY								
										PASSING	;					
Date	Орр	W-L	GP / GS	Att	Cmp	Pct	Yds	Yd/Att	TD	TD%	Int	Int%	Lg	Sk	Yds	Rat
09/11/16	Min	L	IA	0	0	-	0	-	0	-	0	-	0	0	0	-
Totals		0-1	0 / 0	0	0	-	0	-	0	-	0	-	0	0	0	-

Other passers: (none)

## 2016 TENNESSEE TITANS INDIVIDUAL GAME-BY-GAME RUSHING STATISTICS

			ANTONIO	ANDR	EWS (R	В)						JALSTO	N FOW	LER (FI	3)		
					F	RUSHING	;							F	RUSHING	;	
Date		Орр	GP/GS	Att	Yds	Avg	Lg	TD	Date		Орр	GP/GS	Att	Yds	Avg	Lg	TD
09/11/16	9/11/16 Min p				0	-	0	0	09/11/16		Min	S	0	0	-	0	0
09/18/16					0	-	0	0	09/18/16	@	Det	S	0	0	-	0	0
09/25/16		Oak	р	0	0	-	0	0	09/25/16		Oak	S	0	0	-	0	0
10/02/16					0	-	0	0	10/02/16	@	Hou	р	0	0	-	0	0
2016 Total	016 Totals: 4 / 0				0	-	0	0	2016 Totals	s:		4 / 3	0	0	-	0	0

		DERRIC	K HEN	IRY (RB	3)						MARCUS	MARI	OTA (Q	В)		
				F	RUSHING	}							F	RUSHING	}	
Date	Opp	GP/GS	Att	Yds	Avg	Lg	TD	Date		Opp	GP/GS	Att	Yds	Avg	Lg	TD
09/11/16	Min	S	5	3	0.6	5	0	09/11/16		Min	S	4	19	4.8	10	0
09/18/16 @	Det	р	9	40	4.4	9	0	09/18/16	@	Det	S	2	11	5.5	6	0
09/25/16	Oak	p	10	45	4.5	13	0	09/25/16		Oak	S	3	22	7.3	9	0
10/02/16 @	Hou	p	3	9	3.0	6	0	10/02/16	@	Hou	S	4	20	5.0	9	0
2016 Totals:		4 / 1	27	97	3.6	13	0	2016 Tota	ıls:		4 / 4	13	72	5.5	10	0

			DEMARC	O MUR	RAY (R	B)									
					F	RUSHING	}								
Date	ти ти ти ти														
09/11/16		Min	S	13	42	3.2	12	0							
09/18/16	@	Det	S	12	89	7.4	67	0							
09/25/16		Oak	S	16	114	7.1	36	1							
10/02/16	@	Hou	S	25	95	3.8	14	2							
2016 Tota	ıls:		4 / 4	66	340	5.2	67	3							

Other rushers: (none)

			JACE A	MARO	(TE)							ANTONIO	ANDRE	EWS (RI	В)		
					R	ECEIVIN	G							R	ECEIVIN	G	
Date		Орр	GP/GS	No	Yds	Avg	Lg	TD	Date		Орр	GP/GS	No	Yds	Avg	Lg	TD
09/11/16		Min	IA	0	0	-	0	0	09/11/16		Min	р	0	0	-	0	0
09/18/16	@	Det	IA	0	0	-	0	0	09/18/16	@	Det	p	0	0	-	0	0
09/25/16		Oak	р	3	59	19.7	26	0	09/25/16		Oak	р	0	0	-	0	0
10/02/16										@	Hou	р	0	0	-	0	0
2016 Totals	s:		2 / 0	3	59	19.7	26	0	2016 Tota	ls:		4 / 0	0	0	-	0	0

			HARRY D	OUGLA	S (WR)	)						ANTHON	Y FASA	NO (TE	<b>E)</b>		
					R	ECEIVIN	G							R	ECEIVIN	G	
Date		Opp	GP/GS	No	Yds	Avg	Lg	TD	Date		Opp	GP / GS	No	Yds	Avg	Lg	TD
09/11/16		Min	р	2	21	10.5	16	0	09/11/16		Min	р	0	0	-	0	0
09/18/16	@	Det	р	0	0	-	0	0	09/18/16	@	Det	S	1	1	1.0	1	0
09/25/16		Oak	p	2	20	10.0	25	0	09/25/16		Oak	р	0	0	-	0	0
10/02/16											Hou	p	0	0	-	0	0
2016 Totals	s:		3 / 0	4	41	10.3	25	0	2016 Tota	ls:		4 / 1	1	1	1.0	1	0

			JA	LS	TON	FOWL	ER (FB)	)						DERRIC	K HEN	RY (RB)	)		
							R	<b>ECEIVIN</b>	G							R	ECEIVIN	G	
Date	ate Opp GP/GS No Yds Avg Lg T										Date		Opp	GP / GS	No	Yds	Avg	Lg	TD
09/11/16		Min		S		0	0	-	0	0	09/11/16		Min	S	2	41	20.5	29	0
09/18/16	@	Det		S		0	0	-	0	0	09/18/16	@	Det	р	1	9	9.0	9	0
09/25/16		Oak		S		1	14	14.0	14	0	09/25/16		Oak	p	0	0	-	0	0
10/02/16 @ Hou p 0 0 -							-	0	0	10/02/16	@	Hou	p	0	0	-	0	0	
2016 Totals	:		4	1	3	1	14	14.0	14	0	2016 Tota	ls:		4 / 1	3	50	16.7	29	0

			ANDRE JO	DHNSO	N (WR)	)						MARC	MARIA	NI (WR)			
					R	<b>ECEIVIN</b>	G							R	ECEIVIN	G	
Date		Орр	GP/GS	No	Yds	Avg	Lg	TD	Date		Орр	GP/GS	No	Yds	Avg	Lg	TD
09/11/16		Min	р	3	30	10.0	16	0	09/11/16		Min	р	0	0	-	0	0
09/18/16	@	Det	р	1	9	9.0	9t	1	09/18/16	@	Det	р	0	0	-	0	0
09/25/16		Oak	р	0	0	-	0	0	09/25/16		Oak	р	0	0	-	0	0
10/02/16	@	Hou	S	3	33	11.0	20	0	10/02/16	@	Hou	р	0	0	-	0	0
2016 Totals	;:		4 / 1	7	72	10.3	20	1	2016 Tota	ls:		4 / 0	0	0	-	0	0

		R	ISHARD N	IATTHE	WS (W	R)						DEMARC	O MUR	RAY (RI	В)		
					R	ECEIVIN	G							R	ECEIVIN	G	
Date		Opp	GP/GS	No	Yds	Avg	Lg	TD	Date		Opp	GP/GS	No	Yds	Avg	Lg	TD
09/11/16		Min	р	3	26	8.7	11	0	09/11/16		Min	S	5	35	7.0	14	2
09/18/16	The state of the s				40	10.0	20	0	09/18/16	@	Det	S	7	56	8.0	22	0
09/25/16		Oak	S	3	32	10.7	14	0	09/25/16		Oak	S	5	41	8.2	16	0
10/02/16				2	82	41.0	60	0	10/02/16	@	Hou	S	2	24	12.0	14	0
2016 Totals	:		4 / 2	12	180	15.0	60	0	2016 Tota	ls:		4 / 4	19	156	8.2	22	2

			TAJAE S	HARPE	(WR)							PHILLIP S	UPERI	T) WA	E)		
					R	<b>ECEIVIN</b>	G							R	ECEIVIN	G	
Date		Opp	GP/GS	No	Yds	Avg	Lg	TD	Date		Opp	GP / GS	No	Yds	Avg	Lg	TD
09/11/16		Min	S	7	76	10.9	17	0	09/11/16		Min	р	0	0	-	0	0
09/18/16					33	8.3	12	0	09/18/16	@	Det	р	1	7	7.0	7	0
09/25/16		Oak	S	3	48	16.0	23	0	09/25/16		Oak	S	0	0	-	0	0
10/02/16					15	7.5	10	0	10/02/16	@	Hou	р	0	0	-	0	0
2016 Totals	:	·	4 / 4	16	172	10.75	23	0	2016 Tota	ls:	·	4 / 1	1	7	7.0	7	0

			DELANIE	WALK	ER (TE)							KENDALL	_ WRIG	HT (WF	₹)		
					R	ECEIVIN	G							R	ECEIVIN	G	
Date		Орр	GP/GS	No	Yds	Avg	Lg	TD	Date		Opp	GP/GS	No	Yds	Avg	Lg	TD
09/11/16	· J										Min	IA	0	0	-	0	0
09/18/16	@	Det	р	6	83	13.8	32	1	09/18/16	@	Det	IA	0	0	-	0	0
09/25/16		Oak	IA	0	0	-	0	0	09/25/16		Oak	IA	0	0	-	0	0
10/02/16	@	Hou	S	2	34	17.0	24	0	10/02/16	@	Hou	S	2	14	7.0	11	0
2016 Totals										ls:		1 / 1	2	14	7.0	11	0

Other receivers: (none)

## 2016 TENNESSEE TITANS INDIVIDUAL GAME-BY-GAME PUNTING

						BR	ETT KE	ERN							
									PUNTING						
Date	Opp GP/GS No. Yds Avg Ret Yds R Avg TB In Lg Blk Net														
09/11/16		Min p 5 231 46.2 3 19 6.3 1 1 64 0 3													
09/18/16	@	Det	р	3	142	47.3	2	23	11.5	0	1	54	0	39.7	
09/25/16		Oak	р	6	311	51.8	3	38	12.7	0	3	62	0	45.5	
10/02/16	@	Hou	р	5	257	51.4	3	84	28.0	1	1	71	0	30.6	
2016 Tota	ls:		4 / 0	19	941	49.5	11	164	14.9	2	6	71	0	38.8	

Other punters: (none)

## 2016 INDIVIDUAL GAME-BY-GAME PUNT AND KICKOFF RETURNS

						MAR	C MAR	IANI						
						PUNT R	ETURNS				KICK	OFF RET	URNS	
Date		Opp	GP / GS	No	FC	TD	No	Yds	Avg	Lg	TD			
09/11/16		Min	р	1	2	14	14.0	14	0	5	118	23.6	31	0
09/18/16	@	Det	р	2	2	9	4.5	7	0	1	19	19.0	19	0
09/25/16		Oak	р	1	1	10	10.0	10	0	0	0	-	0	0
10/02/16	@	Hou	p	3	0	27	9.0	17	0	4	99	24.8	33	0
2016 Tota	ls:		4 / 0	7	5	60	8.6	17	0	10	236	23.6	33	0

Other Punt Returners: (none)

Other Kickoff Returners: Antonio Andrews (1 for 15 yards at DET, 9/18, 1 for 17 yards at HOU, 10/2)

								DA۱	/ID B	ASS (C	DLB)									
					TA	CKLES						INT	ERCEP	TIONS			FUN	<b>IBLES</b>	·	
Date		Орр	GP/	Sk	Yds	QBP	TFL	No	Yds	Lg	TD	PD	FF	FR	Yds	SpT				
09/11/16		Min	р	)	0	0	0	0.0	0.0	0	0	0	0	0	0	0	0	0	0	0
09/18/16	@	Det	р	)	1	1	0	0.0	0.0	1	0	0	0	0	0	0	0	0	0	0
09/25/16		Oak	р	)	1	0	1	0.0	0.0	0	0	0	0	0	0	0	0	0	0	1
10/02/16						1	1	0.0	0.0	0	0	0	0	0	0	0	0	0	0	0
2016 Totals	s:		4 /	0	4	2	2	0.0	0.0	1	0	0	0	0	0	0	0	0	0	1

						ΙA	NGEL	O BL	ACKS	ON (D	E)								
				TA	CKLES						INT	ERCEP	TIONS			FUN	/IBLES		
Date		Opp	GP/GS	Tot	Solo	Asst	Sk	QBP	TFL	No	Yds	Lg	TD	PD	FF	FR	Yds	SpT	
09/11/16		Min	р	2	1	1	0.0	0.0	0	1	0	0	0	0	0	0	0	0	0
09/18/16	@	Det	р	2	2	0	0.0	0.0	0	1	0	0	0	0	0	0	0	0	0
09/25/16		Oak	р	0	0	0	0.0	0.0	0	0	0	0	0	0	0	0	0	0	0
10/02/16	@	Hou	р	2	0	2	0.0	0.0	0	0	0	0	0	0	0	0	0	0	0
2016 Totals	<b>:</b> :		4 / 0	6	3	3	0.0	0.0	0	2	0	0	0	0	0	0	0	0	0

						٧	ALEN	ONITI	BLA	(E (CE	3)								
				TA	CKLES						INT	ERCEP	TIONS			FUN	/IBLES	<b></b>	
Date		Орр	GP/GS	Tot	Solo	Asst	Sk	Yds	QBP	TFL	No	Yds	Lg	TD	PD	FF	FR	Yds	SpT
09/11/16		Min	р	0	0	0	0.0	0.0	0	0	0	0	0	0	0	0	0	0	1
09/18/16	@	Det	р	0	0	0	0.0	0.0	0	0	0	0	0	0	0	0	0	0	1
09/25/16		Oak	р	2	1	1	0.0	0.0	0	0	0	0	0	0	0	0	0	0	1
10/02/16	@	Hou	р	0	0	0	0.0	0.0	0	0	0	0	0	0	0	0	0	0	1
2016 Totals	s:		4 / 0	2	1	1	0.0	0.0	0	0	0	0	0	0	0	0	0	0	4

							KE	VIN B	YARD	(S)									
				TAC	CKLES						INT	ERCEP	TIONS			FUN	<b>IBLES</b>		
Date		Орр	GP/GS	Tot	Solo	Asst	Sk	Yds	QBP	TFL	No	Yds	Lg	TD	PD	FF	FR	Yds	SpT
09/11/16		Min	р	4	3	1	0.0	0.0	0	1	0	0	0	0	0	0	0	0	1
09/18/16	@	Det	р	2	2	0	0.0	0.0	0	0	0	0	0	0	0	0	0	0	2
09/25/16		Oak	р	3	3	0	0.0	0.0	0	0	0	0	0	0	0	0	0	0	1
10/02/16	@	Hou	р	1	1	0	0.0	0.0	0	0	0	0	0	0	0	0	0	0	0
2016 Totals	:		4 / 0	10	9	1	0.0	0.0	0	1	0	0	0	0	0	0	0	0	4

							JURF	RELL	CASE'	Y (DT)	)								
				TA	CKLES						INT	ERCEP	TIONS			FUN	<b>IBLES</b>		
Date		Орр	GP/GS	Tot	Solo	Asst	Sk	Yds	QBP	TFL	No	Yds	Lg	TD	PD	FF	FR	Yds	SpT
09/11/16		Min	S	6	3	3	0.0	0.0	4	2	0	0	0	0	0	0	0	0	0
09/18/16	6 Min S			2	1	1	0.0	0.0	2	0	0	0	0	0	0	0	0	0	0
09/25/16		Oak	S	3	3	0	0.0	0.0	1	0	0	0	0	0	0	0	0	0	0
10/02/16	@	Hou	S	3	2	1	0.0	0.0	2	0	0	0	0	0	1	0	0	0	0
2016 Totals	s:		4 / 4	14	9	5	0.0	0.0	9	2	0	0	0	0	1	0	0	0	0

							PEF	RRISH	COX	(CB)									
				TA	CKLES						INT	ERCEP	TIONS	·		FUN	/IBLES	i	
Date		Орр	GP/GS	Tot	Solo	Asst	Sk	Yds	QBP	TFL	No	Yds	Lg	TD	PD	FF	FR	Yds	SpT
09/11/16		Min	S	0	0	0	0.0	0.0	0	0	0	0	0	0	0	0	0	0	0
09/18/16	@	Det	S	2	2	0	0.0	0.0	0	0	1	3	3	0	1	0	0	0	0
09/25/16		Oak	S	6	6	0	0.0	0.0	0	0	0	0	0	0	1	0	0	0	0
10/02/16					2	2	0.0	0.0	0	0	1	0	0	0	2	0	0	0	0
2016 Totals			4 / 4	12	10	2	0.0	0.0	0	0	2	3	3	0	4	0	0	0	0

							KΕ\	/IN DO	ODD (	DLB)									
				TAG	CKLES						INT	ERCEP	TIONS	·		FUN	/IBLES	·	
Date		Орр	GP/GS	Tot	Solo	Asst	Sk	Yds	QBP	TFL	No	Yds	Lg	TD	PD	FF	FR	Yds	SpT
09/11/16		Min	р	0	0	0	0.0	0.0	0	0	0	0	0	0	0	0	0	0	0
09/18/16	@	Det	S	6	3	3	1.0	6.0	4	1	0	0	0	0	0	0	0	0	0
09/25/16		Oak	р	0	0	0	0.0	0.0	0	0	0	0	0	0	0	0	0	0	0
10/02/16	@	Hou	р	0	0	0	0.0	0.0	0	0	0	0	0	0	0	0	0	0	0
2016 Totals	s:		4 / 1	6	3	3	1.0	6.0	4	1	0	0	0	0	0	0	0	0	0

								ı	AUST	IN JO	HNSO	N (DL	.)								
						TAC	CKLES						INT	ERCEP	TIONS			FUN	<b>IBLES</b>		
Date		Opp	(	3P/	GS	Tot	Solo	Asst	Sk	Yds	QBP	TFL	No	Yds	Lg	TD	PD	FF	FR	Yds	SpT
09/11/16	- 111					1	1	0	0.0	0.0	0	0	0	0	0	0	0	0	0	0	0
09/18/16	@	Det		ΙA		0	0	0	0.0	0.0	0	0	0	0	0	0	0	0	0	0	0
09/25/16		Oak		IA		0	0	0	0.0	0.0	0	0	0	0	0	0	0	0	0	0	0
10/02/16	@	Hou		IA		0	0	0	0.0	0.0	0	0	0	0	0	0	0	0	0	0	0
2016 Totals	:		1	7	0	1	1	0	0.0	0.0	0	0	0	0	0	0	0	0	0	0	0

								RASH	IAD J	OHNS	ON (S	)								
					TAC	CKLES						INT	ERCEP	TIONS	3		FUN	<b>IBLES</b>		
Date		Орр	GP/0	S	Tot	Solo	Asst	Sk	Yds	QBP	TFL	No	Yds	Lg	TD	PD	FF	FR	Yds	SpT
09/11/16	16 Min S				4	3	1	0.0	0.0	0	0	0	0	0	0	0	0	0	0	0
09/18/16	6 Min S				2	2	0	0.0	0.0	0	1	0	0	0	0	0	0	0	0	0
09/25/16		Oak	S		5	5	0	0.0	0.0	0	0	0	0	0	0	0	0	0	0	0
10/02/16					7	6	1	0.0	0.0	0	0	0	0	0	0	1	0	0	0	0
2016 Totals	:		4 /	4	18	16	2	0.0	0.0	0	1	0	0	0	0	1	0	0	0	0

							DAQ	UAN .	JONES	(DL)									
				TA	CKLES						INTI	ERCEP	TIONS			FUN	/IBLES		i
Date											No	Yds	Lg	TD	PD	FF	FR	Yds	SpT
09/11/16		Min	S	1	0	1	0.0	0.0	1	0	0	0	0	0	0	0	0	0	0
09/18/16	@	Det	S	1	0	1	0.0	0.0	0	0	0	0	0	0	0	0	0	0	0
09/25/16	· · · · · · · · · · · · · · · · · · ·				0	1	0.0	0.0	0	0	0	0	0	0	0	0	0	0	0
10/02/16	@	Hou	S	3	3	0	0.0	0.0	0	0	0	0	0	0	0	0	0	0	0
2016 Totals	S:		4 / 4	6	3	3	0.0	0.0	1	0	0	0	0	0	0	0	0	0	0

	KARL KLUG (DL)  TACKLES  INTERCEPTIONS  FUMBLES																			
					TAG	CKLES						INTI	ERCEP	TIONS			FUN	/IBLES		
Date											TFL	No	Yds	Lg	TD	PD	FF	FR	Yds	SpT
09/11/16		Min		р	2	2	0	0.0	0.0	0	0	0	0	0	0	0	0	0	0	0
09/18/16	· · ·					3	1	1.0	6.0	2	0	0	0	0	0	0	0	0	0	0
09/25/16					1	0	1	0.0	0.0	2	0	0	0	0	0	0	0	0	0	0
10/02/16	0/02/16 @ Hou p					2	3	0.0	0.0	0	0	0	0	0	0	0	0	0	0	0
2016 Totals	s:		4	/ 0	12	7	5	1.0	6.0	4	0	0	0	0	0	0	0	0	0	0

							BRIG	CE MO	CAIN	(CB)									
				TA	CKLES						INT	ERCEP	TIONS			FUN	<b>IBLES</b>	·	
Date		Орр	GP/GS	Tot	Solo	Asst	Sk	Yds	QBP	TFL	No	Yds	Lg	TD	PD	FF	FR	Yds	SpT
09/11/16		Min	р	4	4	0	0.0	0.0	0	0	0	0	0	0	1	0	0	0	1
09/18/16	@	Det	S	1	0	1	0.0	0.0	0	0	0	0	0	0	0	0	0	0	0
09/25/16		Oak	S	2	1	1	0.0	0.0	0	0	0	0	0	0	1	0	0	0	0
10/02/16	@	Hou	р	2	1	1	0.0	0.0	0	0	0	0	0	0	0	0	0	0	0
2016 Totals	:		4 / 2	9	6	3	0.0	0.0	0	0	0	0	0	0	2	0	0	0	1

								J	ASO	A WCC	COUR	ry (Ci	3)								
						TAC	CKLES						INT	ERCEP	TIONS	3		FUN	<b>IBLES</b>	·	
Date		Орр	G	P/G	3	Tot	Solo	Asst	Sk	Yds	QBP	TFL	No	Yds	Lg	TD	PD	FF	FR	Yds	SpT
09/11/16						3	3	0	0.0	0.0	0	0	0	0	0	0	2	0	0	0	0
09/18/16	@	Det		S		5	5	0	0.0	0.0	0	0	0	0	0	0	1	0	0	0	1
09/25/16		Oak		S		7	3	4	0.0	0.0	0	0	0	0	0	0	3	0	0	0	1
10/02/16						4	3	1	0.0	0.0	0	0	1	6	6	0	1	0	0	0	0
2016 Totals						19	14	5	0.0	0.0	0	0	1	6	6	0	7	0	0	0	2

						DI	ERRI	CK M	ORGA	N (OL	B)								
				TA	CKLES						INT	ERCEP	TIONS	·		FUN	/IBLES	·	
Date		Орр	GP/GS	Tot	Solo	Asst	Sk	Yds	QBP	TFL	No	Yds	Lg	TD	PD	FF	FR	Yds	SpT
09/11/16		Min	S	4	2	2	0.0	0.0	0	0	0	0	0	0	0	0	0	0	0
09/18/16	@	Det	IA	0	0	0	0.0	0.0	0	0	0	0	0	0	0	0	0	0	0
09/25/16		Oak	S	2	2	0	0.0	0.0	0	0	0	0	0	0	0	0	0	0	0
10/02/16	@	Hou	S	0	0	0	0.0	0.0	3	0	0	0	0	0	0	0	0	0	0
2016 Totals	:		3 / 3	6	4	2	0.0	0.0	3	0	0	0	0	0	0	0	0	0	0

							BRIA	N OR	AKPO	(OLB	)								
				TA	CKLES						INT	ERCEP	TIONS			FUN	/IBLES	·	
Date	THE TABLE TO SEE THE TA											Yds	Lg	TD	PD	FF	FR	Yds	SpT
09/11/16		Min	S	0	0	0	0.0	0.0	0	0	0	0	0	0	0	0	0	0	0
09/18/16	@	Det	S	5	4	1	2.0	10.0	4	2	0	0	0	0	0	0	0	0	0
09/25/16		Oak	S	2	2	0	1.0	4.0	3	0	0	0	0	0	0	0	0	0	0
10/02/16	@	Hou	S	4	1	3	1.0	10.0	4	0	0	0	0	0	1	0	0	0	0
2016 Totals	s:		4 / 4	11	7	4	4.0	24.0	11	2	0	0	0	0	1	0	0	0	0

							NAT	E PA	LMER	(LB)									
				TA	CKLES						INTI	ERCEP	TIONS			FUN	/IBLES		
Date		Орр	GP/GS	Sk	Yds	QBP	TFL	No	Yds	Lg	TD	PD	FF	FR	Yds	SpT			
09/11/16		Min	р	0	0	0	0.0	0.0	0	0	0	0	0	0	0	0	0	0	0
09/18/16	@	Det	р	0	0	0	0.0	0.0	0	0	0	0	0	0	0	0	0	0	2
09/25/16		Oak	р	0	0	0	0.0	0.0	0	0	0	0	0	0	0	0	0	0	1
10/02/16	@	Hou	IA	0	0	0	0.0	0.0	0	0	0	0	0	0	0	0	0	0	0
2016 Totals	s:		3 / 0	0	0	0	0.0	0.0	0	0	0	0	0	0	0	0	0	0	3

							CO	DY RI	GGS (	(CB)									
				TA	CKLES						INT	ERCEP	TIONS			FUN	<b>IBLES</b>	·	
Date											No	Yds	Lg	TD	PD	FF	FR	Yds	SpT
09/11/16																			
09/18/16	@	Det	р	0	0	0	0.0	0.0	0	0	0	0	0	0	0	0	0	0	1
09/25/16		Oak	р	0	0	0	0.0	0.0	0	0	0	0	0	0	0	0	0	0	1
10/02/16	@	Hou	IA	0	0	0	0.0	0.0	0	0	0	0	0	0	0	0	0	0	0
2016 Totals	s:		2 / 0	0	0	0	0.0	0.0	0	0	0	0	0	0	0	0	0	0	2

				RILEY	(DB)														
				TA	CKLES						INT	ERCEP	TIONS			FUN	/IBLES	·	
Date	te Opp GP/GS Tot Solo Asst Sk Yds										No	Yds	Lg	TD	PD	FF	FR	Yds	SpT
09/11/16		Min				Prac	tice S	quad											
09/18/16	@	Det				Prac	tice S	quad											
09/25/16		Oak	IA	0	0	0	0.0	0.0	0	0	0	0	0	0	0	0	0	0	0
10/02/16	@	Hou	IA	0	0	0	0.0	0.0	0	0	0	0	0	0	0	0	0	0	0
2016 Totals	<b>:</b> :		0 / 0	0	0	0	0.0	0.0	0	0	0	0	0	0	0	0	0	0	0

						C	A'NC	RRIS	SEAF	RCY (S	S)								
				TA	CKLES						INT	ERCEP	TIONS			FUN	<b>IBLES</b>		
Date		Орр	GP/GS	Tot	Solo	Asst	Sk	Yds	QBP	TFL	No	Yds	Lg	TD	PD	FF	FR	Yds	SpT
09/11/16		Min	S	6	6	0	0.0	0.0	0	2	0	0	0	0	1	0	0	0	0
09/18/16	@	Det	S	5	5	0	0.0	0.0	0	0	0	0	0	0	1	0	0	0	0
09/25/16		Oak	S	5	5	0	0.0	0.0	0	0	0	0	0	0	0	0	0	0	0
10/02/16	@	Hou	IA	0	0	0	0.0	0.0	0	0	0	0	0	0	0	0	0	0	0
2016 Totals	<b>:</b> :		3 / 3	16	16	0	0.0	0.0	0	2	0	0	0	0	2	0	0	0	0

							LES	HAUN	SIMS	(CB)									
				TA	CKLES			•	•	Ī	INT	ERCEP	TIONS	·	·	FUN	/IBLES		
Date		Орр	GP/GS	Tot	Solo	Asst	Sk	Yds	QBP	TFL	No	Yds	Lg	TD	PD	FF	FR	Yds	SpT
09/11/16		Min	IA	0	0	0	0.0	0.0	0	0	0	0	0	0	0	0	0	0	0
09/18/16	@	Det	IA	0	0	0	0.0	0.0	0	0	0	0	0	0	0	0	0	0	0
09/25/16		Oak	IA	0	0	0	0.0	0.0	0	0	0	0	0	0	0	0	0	0	0
10/02/16	@	Hou	р	0	0	0	0.0	0.0	0	0	0	0	0	0	0	0	0	0	1
2016 Totals	;:		1 / 0	0	0	0	0.0	0.0	0	0	0	0	0	0	0	0	0	0	1

									SEA	N SP	ENCE	(LB)									
						TAC	CKLES						INT	ERCEP	TIONS	3		FUN	/IBLES		
Date		Opp	G	P/	GS	Tot	Solo	Asst	Sk	Yds	QBP	TFL	No	Yds	Lg	TD	PD	FF	FR	Yds	SpT
09/11/16		Min		р		4	1	3	0.0	0.0	1	0	0	0	0	0	1	0	0	0	0
09/18/16	@	Det		S		8	2	6	0.0	0.0	0	0	0	0	0	0	0	0	0	0	1
09/25/16		Oak		S		5	3	2	0.0	0.0	0	0	0	0	0	0	0	0	0	0	4
10/02/16						4	2	2	0.0	0.0	2	0	0	0	0	0	0	0	0	0	0
2016 Totals						21	8	13	0.0	0.0	3	0	0	0	0	0	1	0	0	0	5

						D	MIA	ON S	TAFFO	RD (S	S)								
				TAG	CKLES						INT	ERCEP	TIONS	3		FUN	<b>IBLES</b>		
Date		Орр	GP/GS	Tot	Solo	Asst	Sk	Yds	QBP	TFL	No	Yds	Lg	TD	PD	FF	FR	Yds	SpT
09/11/16		Min	р	3	3	0	0.0	0.0	0	0	0	0	0	0	0	0	0	0	0
09/18/16	@	Det	р	4	1	3	0.0	0.0	0	1	0	0	0	0	1	0	0	0	0
09/25/16		Oak	р	3	3	0	0.0	0.0	0	0	0	0	0	0	0	0	0	0	0
10/02/16	@	Hou	S	7	6	1	0.0	0.0	0	0	0	0	0	0	0	0	0	0	0
2016 Totals	:		4 / 1	17	13	4	0.0	0.0	0	1	0	0	0	0	1	0	0	0	0

						Α	ARO	N WA	LLACE	(OLE	3)								
				TA	CKLES						INTI	ERCEP	TIONS			FUN	IBLES		
Date		Орр	GP/GS	Tot	Solo	Asst	Sk	Yds	QBP	TFL	No	Yds	Lg	TD	PD	FF	FR	Yds	SpT
09/11/16		Min	IA	0	0	0	0.0	0.0	0	0	0	0	0	0	0	0	0	0	0
09/18/16	@	Det	р	3	2	1	0.0	0.0	0	0	0	0	0	0	0	0	0	0	0
09/25/16		Oak	IA	0	0	0	0.0	0.0	0	0	0	0	0	0	0	0	0	0	0
10/02/16	@	Hou	р	0	0	0	0.0	0.0	0	0	0	0	0	0	0	0	0	0	1
2016 Totals	s:		2 / 0	3	2	1	0.0	0.0	0	0	0	0	0	0	0	0	0	0	1

						A۱	<b>VERY</b>	WILL	LIAMS	ON (L	В)								
				TA	CKLES						INT	ERCEP	TIONS	·		FUI	MBLES	3	
Date		Орр	GP / GS	Tot	Solo	Asst	Sk	Yds	QBP	TFL	No	Yds	Lg	TD	PD	FF	FR	Yds	SpT
09/11/16		Min	S	10	4	6	0.0	0.0	1	1	0	0	0	0	0	0	0	0	0
09/18/16	@	Det	S	11	6	5	0.0	0.0	0	0	0	0	0	0	0	0	0	0	0
09/25/16		Oak	S	13	4	9	0.0	0.0	1	0	1	0	0	0	1	0	0	0	0
10/02/16	@	Hou	S	15	9	6	0.0	0.0	0	1	0	0	0	0	0	0	0	0	0
2016 Totals	S:		4 / 4	49	23	26	0.0	0.0	2	2	1	0	0	0	1	0	0	0	0

								Αl	_ WO	DDS (E	DL)									
					TAG	CKLES						INT	ERCEP	TIONS			FUN	/IBLES		
Date		Орр	GP/	GS	Tot	Solo	Asst	Sk	Yds	QBP	TFL	No	Yds	Lg	TD	PD	FF	FR	Yds	SpT
09/11/16		Min	S		2	2	0	0.0	0.0	0	1	0	0	0	0	0	0	0	0	0
09/18/16	@	Det	р		1	0	1	0.0	0.0	0	0	0	0	0	0	0	0	0	0	0
09/25/16		Oak	р		1	1	0	0.0	0.0	0	0	0	0	0	0	0	0	0	0	0
10/02/16	@	Hou	S		2	2	0	0.0	0.0	0	0	0	0	0	0	0	0	0	0	0
2016 Totals	:		4 /	2	6	5	1	0.0	0.0	0	1	0	0	0	0	0	0	0	0	0

								W	ESLE	Y WO	ODYA	RD (L	.B)								
						TAC	CKLES						INT	ERCEP	TIONS			FUN	/IBLES		
Date		Орр	(	SP/0	3S	Tot	Solo	Asst	Sk	Yds	QBP	TFL	No	Yds	Lg	TD	PD	FF	FR	Yds	SpT
09/11/16		Min		S		6	3	3	0.0	0.0	2	0	0	0	0	0	1	0	0	0	1
09/18/16	@	Det		р		8	5	3	0.0	0.0	0	0	0	0	0	0	0	0	0	0	0
09/25/16		Oak		р		2	1	1	0.0	0.0	0	1	0	0	0	0	0	0	0	0	2
10/02/16	@	Hou		S		5	4	1	0.0	0.0	2	2	0	0	0	0	0	0	0	0	0
2016 Totals	:		4	1 /	2	21	13	8	0.0	0.0	4	3	0	0	0	0	1	0	0	0	3

## 2016 TENNESSEE TITANS GAME-BY-GAME FIELD GOALS AND SCORING BY QUARTER

							TITA	NS						OPPO	DNENTS
Date	Орр	1ST	2ND	3RD	4TH	ОТ	TOTAL	TITANS FIELD GOALS	1ST	2ND	3RD	4TH	ОТ	TOTAL	OPPONENTS FG
09/11/16	Min	3	7	0	6	0	16	R.Succop (28)	0	0	12	13	0	25	B.Walsh 37WL 56WL (50) (33) (45) (30)
09/18/16	@ Det	0	3	0	13	0	16	R.Succop 51WL (46)	9	3	3	0	0	15	M.Prater (42) (27)
09/25/16	Oak	3	0	7	0	0	10	R.Succop (34)	7	10	0	0	0	17	S.Janikowski (52)
10/02/16	@ Hou	3	14	3	0	0	20	R.Succop (48) (26)	14	6	7	0	0	27	N.Novak (53) 48WR (45)
2016 Tota	ıls:	9	24	10	19	0	62		30	19	22	13	0	84	

## 2016 TENNESSEE TITANS GAME-BY-GAME SCORING

Game 1: Tita	ans v	s. Vikin	gs, Sept. 11, 2016		
Team			Play Description (Drive Plays-Yards, Time)	Vikings	Titans
Titans	1	4:45	R.Succop 28 yd. Field Goal (8-53, 4:24)	0	3
Titans	2	0:41	D.Murray 6 yd. pass from M.Mariota (R.Succop kick) (13-73, 4:14)	0	10
Vikings	3	13:56	B.Walsh 50 yd. Field Goal (4-2, 1:04)	3	10
Vikings	3	5:59	B.Walsh 33 yd. Field Goal (11-58, 5:31)	6	10
Vikings	3	1:24	E.Kendricks 77 yd. interception return (kick failed, wr)	12	10
Vikings	4	11:17	B.Walsh 45 yd. Field Goal (10-42, 4:05)	15	10
Vikings	4	11:03	D.Hunter 24 yd. fumble return (B.Walsh kick)	22	10
Vikings	4	2:36	B.Walsh 30 yd. Field Goal (7-45, 4:33)	25	10
Titans	4	0:28	D.Murray 4 yd. pass from M.Mariota (pass failed) (9-74, 2:08)	25	16
Game 2: Tita	ans at	Lions.	Sept. 18, 2016		
Team			Play Description (Drive Plays-Yards, Time)	Titans	Lions
Lions	1	7:16	D.Murray tackled in end zone by D.Taylor for a Safety	0	
Lions	1	4:15	A.Boldin 24 yd. pass from M.Stafford (M.Prater kick) (8-79, 3:01)	0	9
Titans	2	12:03	R.Succop 46 yd. Field Goal (14-47, 7:12)	3	
Lions	2	1:04	M.Prater 42 yd. Field Goal (13-75, 3:58)	3	12
Lions	3	1:40	M.Prater 27 yd. Field Goal (14-63, 7:10)	3	15
Titans	4	14:54	D.Walker 30 yd. pass from M.Mariota (R.Succop kick) (5-75, 1:46)	10	15
Titans	4	1:13	A.Johnson 9 yd. pass from M.Mariota (pass failed) (13-83, 5:51)	16	15
Game 3: Tita	ans v	s. Raide	ers, Sept. 25, 2016		
Team			Play Description (Drive Plays-Yards, Time)	Raiders	Titans
Titans	1	9:50	R.Succop 34 yd. Field Goal (10-59, 5:10)	0	
Raiders	1	8:19	L.Murray 22 yd. run (S.Janikowski kick) (5-60, 1:31)	7	
Raiders	2	8:13	S.Janikowski 52 yd. Field Goal (49 1:07)	10	
Raiders	2	0:33	S.Roberts 19 yd. pass from D.Carr (S.Janikowski kick) (8-91,3:44)	17	
Titans	3	5:51	D.Murray 5 yd. run (R.Succop kick) (7-93, 3:54)	17	10
Game 4: Tit:	ane a	Tovan	s, Oct. 2, 2016		
Team			Play Description (Drive Plays-Yards, Time)	Titans	Texans
Texans	1	10:31		0	
Texans	1	5:34	W.Fuller 5 yd. pass from B.Osweiler (N.Novak kick) (6-80, 2:47)	0	
Titans	1	2:36	R.Succop 48 yd. Field Goal (7-42, 2:58)	3	
Texans	2		N.Novak 53 yd. Field Goal (9-40, 3:54)	3	
Titans	2	11:21	* * * *	10	
Titans	2	2:28	D.Murray 1 yd. run (R.Succop kick) (9-39, 4:16)	17	
Texans	2	0:07	N.Novak 45 yd. Field Goal (4-17, 0:39)	17	
Titans	3	7:04	R.Succop 26 yd. Field Goal (13-59, 7:56)	20	
Texans	3	0:56	W.Fuller 67 yd. punt return (N.Novak kick)	20	
· SAGITO	•	3.00	The sales of year paint form (through non)	20	21



## Titans 16, Vikings 25 Week 1 • Sunday, Sept. 11, 2016 • 12:00 CDT • Nissan Stadium



In what became a tale of two halves, the Tennessee Titans dropped a 25-16 decision to the Minnesota Vikings in the season opener at Nissan Stadium. Despite holding a 10-0 halftime lead, three second-half turnovers by the Titans, two of which were returned for scores, allowed the Vikings to take control late in the game.

Tennessee took an early lead in the first quarter on a 28-yard Ryan Succop field goal and then constructed a 13-play, 73-yard drive late in the second quarter, capped by a six-yard touchdown pass from quarterback Marcus Mariota to running back De-Marco Murray

However, Minnesota began to shift momentum in the second half, opening with a 61-yard kickoff return which led to a 50-yard Blair Walsh field goal. Walsh added two more field goals in the second half, but it was Tennessee's miscues—an interception by Mariota, returned 77 yards by Eric Kendricks, a 24-yard scoop-and-score by Danielle Hunter on a fumbled handoff between Mariota and Murray and another fumble by Murray—which ultimately sealed the Titans' fate. Mariota led a touchdown drive in the final three minutes of the game, finding Murray again in the end zone, but a failed twopoint conversion attempt ended Tennessee's comeback.

The Titans defense remained stout throughout the game, never allowing an offensive touchdown and holding Vikings All-Pro running back Adrian Peterson to 31 yards and an average of 1.6 yards per carry. The Titans offense also showed promise as rookie wide receiver Tajae Sharpe paced the team with seven catches for 76 yards and became the first rookie in the Titans era to start a season opener at his position.

SCORING							
	1	2	3	4	OT	Final	
Minnesota	0	0	12	13	0	25	
Tennessee	3	7	0	6	0	16	

IEAW	SCORING PLAY	IIIVIE	
Titans	R.Succop 28 yd. Field Goal	1-4:45	
Titans	D.Murray 6 yd. pass from M.Mariota (R.Succop kick)	2-0:41	
Vikings	B.Walsh 50 yd. Field Goal	3-13:56	
Vikings	B.Walsh 33 yd. Field Goal	3-5:59	
Vikings	E.Kendricks 77 yd. interception return (kick failed, wr)	3-1:24	
Vikings	B.Walsh 45 yd. Field Goal	4-11:17	
Vikings	D.Hunter 24 yd. fumble return (B.Walsh kick)	4-11:03	
Vikings	B.Walsh 30 yd. Field Goal	4-2:26	
Titans	D.Murray 4 yd. pass from M.Mariota (pass failed)	4-0:28	

Missed FGs: B.Walsh (37WL) (56WL)

Attendance: 63,816 Time of Game: 2:57

Weather: Sunny, 76° F, wind from E 5 mph

Referee: Walt Coleman



#### TEAM STATISTICS

	Vikings	Titans
TOTAL FIRST DOWNS	15	19
THIRD DOWN EFFICIENCY	6-14-43%	8-14-57%
FOURTH DOWN EFFICIENCY	0-0-0%	0-0-0%
TOTAL NET YARDS	301	316
Plays - Avg.	61-4.9	65-4.9
NET YARDS RUSHING	65	64
Rushes - Avg.	28-2.3	22-2.9
NET YARDS PASSING	236	252
Sacked - Yards Lost	0-0	2-19
PASS ATT-COMP-INT	33-18-0	41-25-1
PUNTS - Avg.	3-37.7	5-46.2
PUNT RETURNS - Yards	3-19	1-14
KICKOFF RETURNS - Yards	1-61	5-118
INTERCEPTIONS - Yards	1-77	0-0
PENALTIES - Yards	3-39	2-10
FUMBLES - Lost	0-0	2-2
TOUCHDOWNS	2	2
EXTRA POINTS Made-Attempts	1-2	1-2
FIELD GOALS Made-Attempts	4-6	1-1
RED ZONE EFFICIENCY	0-3-0%	2-3-67%
GOAL TO GO EFFICIENCY	0-0-0%	2-2-100%
SAFETIES	0	0
GIVEAWAYS	0	3
TAKEAWAYS	3	0
TIME OF POSSESSION	29:35	30:25

VIKING OFFEN	S STARTERS SE	DEFE	NSE			ANS ENS	STARTERS SE	DEFE	NSE	
WR 12	C.Johnson	LE	96	B.Robison	RB	22	D.Henry	DE	90	D.Jones
LT 75	M.Kalil	DT	93	S.Stephen	TE	82	D.Walker	NT	96	A.Woods
LG 76	A.Boone	NT	98	L.Joseph	LT	77	T.Lewan	DT	99	J.Casey
C 61	J.Berger	RE	97	E.Griffen	LG	67	Q.Spain	OLB	91	D.Morgan
RG 63	B.Fusco	WLB	2	C.Greenway	С	60	B.Jones	ILB	59	W.Woodyard
RT 71	A.Smith	MLB	54	E.Kendricks	RG	70	C.Warmack	ILB	54	A.Williamson
TE 82	K.Rudolph	SLB	55	A.Barr	RT	78	J.Conklin	OLB	98	B.Orakpo
WR 14	S.Diggs	LCB	23	T.Newman	WR	19	T.Sharpe	CB	20	P.Cox
QB 13	S.Hill	RCB	26	T.Waynes	QB	8	M.Mariota	SS	21	D.Searcy
FB 48	Z.Line	SS	34	A.Sendejo	FB	45	J.Fowler	FS	25	R.Johnson
HB 28	A.Peterson	FS	22	H.Smith	RB	29	D.Murray	СВ	30	J.McCourty

0

VIKING	S INDIVI	DUAL	SIAIISI	ICS	
Rushing	Att	Yds	Avs	Lg	TD
A.Peterson	19	31	1.6	9	0
M.Asiata	4	13	3.3	6	0
S.Hill	2	8	4.0	9	0
C.Patterson	1	8	8.0	8	0

J.McKinnon

Interceptions

E.Kendricks

Total

S.Diggs

iotai		20	65	2.3	•	9	,
Passing	Att	Cmp	Yds	TD	Lg	IN	R
S.Hill	33	18	236	0	33	0	77.3
Total	33	18	236	0	33	0	77.3

6.0

Receiving	Att	Yds	Avg	Lg	TD
S.Diggs	7	103	14.7	33	0
K.Rudolph	4	65	16.3	21	0
A.Thielen	4	54	13.5	21	0
C.Patterson	1	6	6.0	6	0
C.Johnson	1	5	5.0	5	0
J.McKinnon	1	3	3.0	3	0
Total	18	236	13.1	33	0

#### Leading Tacklers (Press Box Totals)

T.Waynes 10-10-0, H.Smith 8-6-2, T.Newman 7-6-

Yds

77 77.0

Ava

77.0

Sacks: L.Joseph 1. D.Hunter 1. FF: L.Joseph 1. FR: A.Sendejo 1, D.Hunter

## TITANS INDIVIDUAL STATISTICS

Rushing		Att	Yds	Avg		Lg	TD
D.Murray		13	42	3.2		12	0
M.Mariota		4	19	4.8		10	0
D.Henry		5	3	0.6		5	0
Total		22	64	2.9		12	0
Passing	Att	Cmp	Yds	TD	Lg	IN	RT
M.Mariota	41	25	271	2	29	1	86.5
Total	41	25	271	2	29	1	86.5
Receiving		Att	Yds	Avg		Lg	TD
TSharpe		7	76	10.9		17	0

Receiving	Att	Yds	Avg	Lg	TD
T.Sharpe	7	76	10.9	17	0
D.Murray	5	35	7.0	14	2
D.Walker	3	42	14.0	26	0
A.Johnson	3	30	10.0	16	0
R.Matthews	3	26	8.7	11	0
D.Henry	2	41	20.5	29	0
H.Douglas	2	21	10.5	16	0
Total	25	271	10.8	29	2
Interceptions	No	Yds	Avg	Lg	TD

#### None Total 0.0

0

Leading Tacklers (Coaching Totals) A.Williamson 10-4-6, D.Searcy 6-6-0, J.Casey 6-3-3, W.Woodyard 6-3-3.

Sacks: None FF: None. FR: None.



## Titans 16, Lions 15 Week 2 • Sunday, Sept. 18, 2016 • 12:00 CDT • Ford Field



#### GAME RECAP

Behind the arm of quarterback Marcus Mariota, the Tennessee Titans overcame a double-digit deficit in the fourth quarter for just the fourth time in the Titans era—and first time since 2006—to defeat the Detroit Lions 16-15 at Ford Field and move to 1-1 on the season

The Detroit defense controlled the game from early in the first quarter, when Lions defensive end Devin Taylor tackled running back DeMarco Murray in the end zone for a safety. Mariota was also intercepted by Lions safety Glover Quin on a long pass in the third quarter to thwart another scoring attempt by the Titans. In the first three stanzas, Tennessee's lone points came on a 46-yard field goal by Ryan Succop.

Both sides were heavily penalized—29 flags between the teams—and the Lions offense saw three of its touchdowns nullified by offensive infractions. Despite those setbacks, Lions quarterback Matthew Stafford directed his team down the field for points four times, including a 24-yard touchdown to wide receiver Anquan Boldin in the first quarter.

However, Detroit began to see its lead slip when Mariota found tight end Delanie Walker for a 30-yard strike on the first play of the fourth quarter. After forcing the Lions to punt on back-to-back drives, the Titans regained posession trailing 15-10 with 7:04 to play. Mariota then orchestrated a 13-play, 83-yard drive, targeting wide receiver Andre Johnson in the end zone on fourth-and-four for the nine-yard, game-winning score.

With 1:13 remaining, the Lions were not finished yet. As Stafford set out to negate the Titans' comeback drive, cornerback Perrish Cox jumped the route of a Lions receiver, intercepting the ball and sealing the first Titans win of the 2016 season.

SCORING							
	1	2	3	4	ОТ	Final	
Tennessee	0	3	0	13	0	16	
Detroit	9	3	3	0	0	15	

IEAW	SCORING PLAY	IIIVIE	
Lions	D.Murray tackled in end zone by D.Taylor for a Safety	1-7:16	
Lions	A.Boldin 24 yd. pass from M.Stafford (M.Prater kick)	1-4:15	
Titans	R.Succop 46 yd. Field Goal	2-12:03	
Lions	M.Prater 42 yd. Field Goal	2-1:04	
Lions	M.Prater 27 yd. Field Goal	3-1:40	
Titans	D.Walker 30 yd. pass from M.Mariota (R.Succop kick)	4-14:54	
Titans	A.Johnson 9 yd. pass from M.Mariota (pass failed)	4-1:13	

Missed FGs: R.Succop (51WL)

Attendance: 58,466 Time of Game: 3:12 Weather: Indoors Referee: Brad Allen



#### **TEAM STATISTICS**

	Titans	Lions
TOTAL FIRST DOWNS	22	22
THIRD DOWN EFFICIENCY	5-12-42%	7-16-44%
FOURTH DOWN EFFICIENCY	1-1-100%	0-0-0%
TOTAL NET YARDS	363	375
Plays - Avg.	60-6.1	67-5.6
NET YARDS RUSHING	139	137
Rushes - Avg.	24-5.8	23-6.0
NET YARDS PASSING	224	238
Sacked - Yards Lost	3-14	4-22
PASS ATT-COMP-INT	33-25-1	40-22-1
PUNTS - Avg.	3-47.3	5-43.4
PUNT RETURNS - Yards	2-9	2-23
KICKOFF RETURNS - Yards	2-34	2-35
INTERCEPTIONS - Yards	1-3	1-0
PENALTIES - Yards	12-83	17-138
FUMBLES - Lost	1-0	0-0
TOUCHDOWNS	2	1
EXTRA POINTS Made-Attempts	1-2	1-1
FIELD GOALS Made-Attempts	1-2	2-2
RED ZONE EFFICIENCY	1-1-100%	1-3-33%
GOAL TO GO EFFICIENCY	0-0-0%	0-2-0%
SAFETIES	0	1
GIVEAWAYS	1	1
TAKEAWAYS	1	1
TIME OF POSSESSION	30:51	29:09

ns
ead
оу
-
n
ylor alker gata sah Ilian niteh n No ay wso lson uin

0

TITANS INDIVIDUAL STATISTICS									
Rushing		Att	Yds	Avs	Lg	TD			
D.Murray		12	89	7.4	67	0			
D.Henry		9	40	4.4	9	0			
M.Mariota		2	11	5.5	6	0			
M.Cassel		1	-1	-1.0	-1	0			
Total		24	139	5.8	67	0			
Passing	Att	Cmp	Yds	TD Lg	IN	Rt			
M.Mariota	33	25	238	2 32	1 1 1	02.8			
Total	33	25	238	2 32	11	02.8			
Receiving		Att	Yds	Avg	Lg	TD			
D.Murray		7	56	8.0	22	0			
D.Walker		6	83	13.8	32	1			
R.Matthews		4	40	10.0	20	0			
T.Sharpe		4	33	8.3	12	0			
A.Johnson		1	9	9.0	9t	1			
D.Henry		1	9	9.0	9	0			
P.Supernaw		1	7	7.0	7	0			

P.Cox	1	3	3.0	3	0
Interceptions	No	Yds	Avg	Lg	TD
Total	25	238	9.5	32	2
A.Fasano	1	1	1.0	1	0
P.Supernaw	1	7	7.0	7	0
D.Henry	1	9	9.0	9	0
A.Johnson	1	9	9.0	9t	1
T.Sharpe	4	33	8.3	12	0
R.Matthews	4	40	10.0	20	0
D.Walker	6	83	13.8	32	1

## Leading Tacklers (Coaching Totals)

A.Williamson 11-6-5, W.Woodyard 8-5-3, S.Spence 8-2-6, K.Dodd 6-3-3.

Sacks: B.Orakpo 2, K.Dodd 1, K.Klug 1. FF: None. FR: None.

## LIONS INDIVIDUAL STATISTICS

Rushing	Att	Yds	Avg	Lg	TD
A.Abdullah	6	38	6.3	24	0
T.Riddick	11	37	3.4	10	0
D.Washington	4	31	7.8	28	0
M.Stafford	2	31	15.5	24	0
Total	23	137	6.0	28	0

Passing	Att	Cmp	Yds	Iυ	Lg	IN	RI
M.Stafford	40	22	260	1	47	1	72.9
Total	40	22	260	1	47	1	72.9

Receiving	Att	Yds	Avg	Lg	TD
M.Jones	8	118	14.8	47	0
E.Ebron	4	53	13.3	29	0
A.Boldin	4	48	12.0	24t	1
T.Riddick	4	28	7.0	12	0
G.Tate	2	13	6.5	8	0

# Total 22 260 11.8 47 1 Interceptions No Yds Avg Lg TD G.Quin 1 0 0.0 - 0

#### **Leading Tacklers (Press Box Totals)**

T.Whitehead 10-7-3, T.Wilson 7-7-0, D.Taylor 7-4-3

**Sacks:** D.Taylor 1.5, K.Hyder 1, H.Ngata 0.5. **FF:** None. **FR:** None.



## Titans 10, Raiders 17 Week 3 • Sunday, Sept. 25, 2016 • 12:00 CDT • Nissan Stadium



Despite efforts for a second-consecutive, fourth-quarter comeback win in the final two minutes of the game, the Tennessee Titans fell short to the Oakland Raiders in a 17-10 loss at Nissan Stadium.

The Titans struggled offensively most of the afternoon, punting away six of their 11 drives and losing three others on turnovers. However, the defense contained the highpowered Raiders' offense to a season-low 17 points, including a second-half shutout, giving the offense a chance at a late comeback.

In the third quarter, the Titans constructed their lone touchdown drive of the day on big plays from running back DeMarco Murray—a 36-yard sprint up the left side—and tight end Jace Amaro in his Titans debut—a 26-yard catch from quarterback Marcus Mariota. Murray capped the drive with a five-yard scoring run, marking the first Tennessee rushing touchdown of the season.

At the start of the fourth quarter, Mariota was intercepted by Raiders cornerback Sean Smith at midfield, but linebacker Avery Williamson intercepted Raiders quarterback Derek Carr three plays later to keep Tennessee within one score.

With 1:51 remaining, the Titans' offense returned to the field at their own 20-yardline and drove down to the Raiders' three-yard-line on clutch receptions by receivers Rishard Matthews, Harry Douglas and Tajae Sharpe. However, an unessary roughness penalty on tackle Taylor Lewan pushed the Titans back to the 18-yard-line and an offensive pass interference call negated a touchdown pass to receiver Andre Johnson.

Murray paced the offense in the loss with his team-best 155 yards from scrimmage, including 114 rushing yards, as he recorded his 22nd career 100-yard rushing game.

1	2	3	4	ОТ	Final
7	10	0	0	0	17
3	0	7	0	0	10
	7 3				7 10 0 0 0

NI	I IIVIL	
d. Field Goal	1-9:50	
. run (S.Janikowski kick)	1-8:19	
2 yd. Field Goal	2-8:13	
d. pass from D.Carr (S.Janikowski kick)	2-0:33	
run (R.Succop kick)	3-5:51	
֡	d. Field Goal l. run (S.Janikowski kick) 2 yd. Field Goal d. pass from D.Carr (S.Janikowski kick) run (R.Succop kick)	d. Field Goal       1-9:50         l. run (S.Janikowski kick)       1-8:19         2 yd. Field Goal       2-8:13         d. pass from D.Carr (S.Janikowski kick)       2-0:33

Missed FGs: None. Attendance: 62,370 Time of Game: 3:03

Weather: Sunny, 89° F, wind from NNE 2 mph

Referee: Tony Corrente



#### TEAM STATISTICS

	Raiders	Titans
TOTAL FIRST DOWNS	17	19
THIRD DOWN EFFICIENCY	5-13-38%	2-12-17%
FOURTH DOWN EFFICIENCY	0-0-0%	0-1-0%
TOTAL NET YARDS	368	393
Plays - Avg.	61-6.0	63-6.2
NET YARDS RUSHING	123	181
Rushes - Avg.	25-4.9	29-6.2
NET YARDS PASSING	245	212
Sacked - Yards Lost	1-4	1-2
PASS ATT-COMP-INT	35-21-1	33-17-2
PUNTS - Avg.	7-46.6	6-51.8
PUNT RETURNS - Yards	3-38	1-10
KICKOFF RETURNS - Yards	1-16	0-0
INTERCEPTIONS - Yards	2-12	1-0
PENALTIES - Yards	8-58	8-70
FUMBLES - Lost	0-0	2-1
TOUCHDOWNS	2	1
EXTRA POINTS Made-Attempts	2-2	1-1
FIELD GOALS Made-Attempts	1-1	1-1
RED ZONE EFFICIENCY	1-1-100%	1-3-33%
GOAL TO GO EFFICIENCY	0-0-0%	1-1-100%
SAFETIES	0	0
GIVEAWAYS	1	3
TAKEAWAYS	3	1
TIME OF POSSESSION	29:03	30:57

RAIDERS STARTERS							TITANS STARTERS				
OFFENS	Ε	DEFE	NSE		OFF	ENS	E	DEFE	NSE		
WR 15	M.Crabtree	DE	95	J.Ward	WR	18	R.Matthews	DE	90	D.Jones	
LT 72	D.Penn	DT	92	S.McGee	TE	89	P.Supernaw	DT	99	J.Casey	
LG 70	K.Osemele	NT	78	J.Ellis	LT	77	T.Lewan	OLB	91	D.Morgan	
C 61	R.Hudson	DE	52	K.Mack	LG	67	Q.Spain	ILB	55	S.Spence	
RG 66	G.Jackson	SLB	51	B.Irvin	С	60	B.Jones	ILB	54	A.Williamson	
RT 71	M.Watson	MLB	57	C.James	RG	64	J.Kline	OLB	98	B.Orakpo	
TE 86	L.Smith	WLB	53	M.Smith	RT	78	J.Conklin	CB	20	P.Cox	
WR 89	A.Cooper	LCB	29	D.Amerson	WR	19	T.Sharpe	SS	21	D.Searcy	
QB 4	D.Carr	SS	42	K.Joseph	QB	8	M.Mariota	FS	25	R.Johnson	
RB 28	L.Murray	FS	27	R.Nelson	FB	45	J.Fowler	CB	30	J.McCourty	
WR 10	S.Roberts	RCB	21	S.Smith	RB	29	D.Murray	СВ	23	B.McCain	

RAIDE	ICS					
Rushing		Att	Yds	Avs	Lg	TD
D.Washington	า	6	57	9.5	30	0
L.Murray		10	37	3.7	22	1
J.Richard		6	28	4.7	10	0
J.Holton		1	2	2.0	2	0
J.Olawale		1	0	0.0	0	0
D.Carr		1	-1	-1.0	-1	0
Total		25	123	4.9	30	1
Passing	Att	Cmp	Yds	TD Lg	IN	Rt
D.Carr	35	21	249	1 31	1	79.3
Total	35	21	249	1 31	1	79.3
Receiving		Att	Yds	Avg	Lg	TD
M.Crabtree		8	102	12.8	31	0
W. Orablice		U	102	12.0	31	U
A.Cooper		4	62	15.5	25	0
		4				
A.Cooper		4 2 2	62	15.5	25	0
A.Cooper S.Roberts		4 2 2 1	62 27	15.5 13.5	25 19	0
A.Cooper S.Roberts C.Walford J.Richard A.Holmes		4 2 2 1	62 27 27 13 8	15.5 13.5 13.5 13.0 8.0	25 19 21 13 8	0 1 0 0 0
A.Cooper S.Roberts C.Walford J.Richard A.Holmes D.Washington	า	4 2 2 1 1	62 27 27 13	15.5 13.5 13.5 13.0 8.0 5.0	25 19 21 13	0 1 0 0 0
A.Cooper S.Roberts C.Walford J.Richard A.Holmes D.Washingtor L.Smith	n	4 2 2 1 1 1	62 27 27 13 8 5	15.5 13.5 13.5 13.0 8.0 5.0 4.0	25 19 21 13 8 5 4	0 1 0 0 0 0
A.Cooper S.Roberts C.Walford J.Richard A.Holmes D.Washingtor L.Smith L.Murray	า	4 2 2 1 1 1 1	62 27 27 13 8 5 4	15.5 13.5 13.5 13.0 8.0 5.0 4.0	25 19 21 13 8 5 4	0 1 0 0 0 0
A.Cooper S.Roberts C.Walford J.Richard A.Holmes D.Washingtor L.Smith	n	4 2 2 1 1 1	62 27 27 13 8 5	15.5 13.5 13.5 13.0 8.0 5.0 4.0	25 19 21 13 8 5 4	0 1 0 0 0 0
A.Cooper S.Roberts C.Walford J.Richard A.Holmes D.Washingtor L.Smith L.Murray		4 2 2 1 1 1 1	62 27 27 13 8 5 4	15.5 13.5 13.5 13.0 8.0 5.0 4.0	25 19 21 13 8 5 4	0 1 0 0 0 0
A.Cooper S.Roberts C.Walford J.Richard A.Holmes D.Washingtor L.Smith L.Murray		4 2 2 1 1 1 1 1 21	62 27 27 13 8 5 4 1 <b>249</b>	15.5 13.5 13.5 13.0 8.0 5.0 4.0 1.0	25 19 21 13 8 5 4 1	0 1 0 0 0 0 0 0 0

Lea K.J

Sacks: D.Autry 1. FF: B.Irvin 1. FR: R.Nelson 1.

To

Smith	1	U	0.0	Ü	0	
tal	2	12	6.0	12	0	Total
ading Tack	lers (Pres	s Box	Totals)			Leading Tackle
Joseph 10-6	-4, C.Jam	es 6-6-	0, R.Nel	lson 6-4	l <b>-</b> 2.	A.Williamson 13
						0.
oko. D Autr	1					Saakar P Oraki

TITANI	2 111211	DIIAI O	TATIO	TIOO	
IIIAN	SINDIV	DUAL S	IAIIS	TICS	
Rushing	Att	Yds	Avg	Lg	TD
D.Murray	16	114	7.1	36	1
D.Henry	10	45	4.5	13	0
M.Mariota	3	22	7.3	9	0
Total	29	181	6.2	36	1
Passing	Att Cn	np Yds	TD	Lg IN	RT
M.Mariota	33	17 214	0	26 2	46.8
Total	33	17 214	0	26 2	46.8
Receiving	Att	Yds	Avg	Lg	TD
D.Murray	5	41	8.2	16	0
J.Amaro	3	59	19.7	26	0
T.Sharpe	3	48	16.0	23	0
R.Matthews	3	32	10.7	14	0
H.Douglas	2	20	10.0	25	0
J.Fowler	1	14	14.0	14	0
Total	17	214	12.6	26	0
Interceptions	No	Yds	Avg	Lg	TD
A.Williamson	1	0	0.0	0	0
Total	1	0	0.0	0	0

lers (Coaching Totals) 3-4-9, J.McCourty 7-3-4, P.Cox 6-6-

Sacks: B.Orakpo 1. FF: None. FR: None.



## Titans 20, Texans 27 Week 4 • Sunday, Oct. 2, 2016 • 12:00 CDT • NRG Stadium



#### GAME RECAP

In their first AFC South division matchup of 2016, the Titans rallied from a double-digit deficit to draw even with the Texans in the third quarter but were unable to finish the comeback, taking a 27-20 loss to Houston at NRG Stadium.

Running back DeMarco Murray led the offense once again, recording 119 all-purpose yards and two rushing scores—Tennessee's only touchdowns of the day—to mark his third-consecutive game with over 100 yards from scrimmage. However, after Texans receiver Will Fuller returned a punt 67 yards for a touchdown in the third quarter, the Titans' offense could not find an answer in the final stanza of the game.

The Texans jumped ahead fast, scoring on their first three possessions to take a 17-3 lead early in the second quarter. The Titans began to click offensively when quarterback Marcus Mariota found receiver Rishard Matthews for a 60-yard gain, and Murray capped the drive with a two-yard push into the endzone.

On Tennessee's next drive, Mariota was intercepted by Texans safety Quintin Demps at the Houston 35-yard-line, but on the very next play, cornerback Jason McCourty snagged a pass away from Texans receiver DeAndre Hopkins. The Titans turned the takeaway into points on a one-yard leap over the goal-line pile by Murray.

After a Houston field goal in the closing seconds of the first half, kicker Ryan Succop tied the game on a 26-yard field goal in the third quarter. Those would prove to be the Titans' final points of the day. They punted their next drive, which Fuller returned for the game-winning score, and could not find the end zone again, despite keeping the Houston offense scoreless in the second half.

Former Texan Andre Johnson had a team-best three receptions for 33 yards.

SCORING						
	1	2	3	4	OT	Final
Tennessee	3	14	3	0	0	20
Houston	14	6	7	0	0	27

TEAM	SCORING PLAY	TIME
Texans	C.Fiedorowicz 14 yd. pass from B.Osweiler (N.Novak kick)	1-10:31
Texans	W.Fuller 5 yd. pass from B.Osweiler (N.Novak kick)	1-5:34
Titans	R.Succop 48 yd. Field Goal	1-2:36
Texans	N.Novak 53 yd. Field Goal	2-13:42
Titans	D.Murray 2 yd. run (R.Succop kick)	2-11:21
Titans	D.Murray 1 yd. run (R.Succop kick)	2-2:28
Texans	N.Novak 45 yd. Field Goal	2-0:07
Titans	R.Succop 26 yd. Field Goal	3-7:04
Texans	W.Fuller 67 yd. punt return (N.Novak kick)	3-0:56

Missed FGs: N. Novak (48WR)

Attendance: 71,815 Time of Game: 3:08 Weather: Indoors Referee: Clete Blakeman



#### **TEAM STATISTICS**

	Titans	Texans
TOTAL FIRST DOWNS	16	21
THIRD DOWN EFFICIENCY	7-15-47%	5-12-42%
FOURTH DOWN EFFICIENCY	0-1-0%	0-1-0%
TOTAL NET YARDS	320	359
Plays - Avg.	62-5.2	62-5.8
NET YARDS RUSHING	124	115
Rushes - Avg.	32-3.9	24-4.8
NET YARDS PASSING	196	244
Sacked - Yards Lost	1-6	1-10
PASS ATT-COMP-INT	29-13-1	37-25-2
PUNTS - Avg	5-51.4	3-50.0
PUNT RETURNS - Yards	3-27	3-84
KICKOFF RETURNS - Yards	5-116	1-28
INTERCEPTIONS - Yards	2-6	1-6
PENALTIES - Yards	11-93	6-59
FUMBLES - Lost	0-0	0-0
TOUCHDOWNS	2	3
EXTRA POINTS Made-Attempts	2-2	3-3
FIELD GOALS Made-Attempts	2-2	2-3
RED ZONE EFFICIENCY	2-3-67%	2-2-100%
GOAL TO GO EFFICIENCY	2-3-67%	1-1-100%
SAFETIES	0	0
GIVEAWAYS	1	2
TAKEAWAYS	2	1
TIME OF POSSESSION	31:42	28:18

TITANS	STARTERS	DEFE	NSF		TEX OFF	_	STARTERS	DEFE	NSE	
WR 13	K.Wright	DE	90	D.Jones	WR		D.Hopkins	RDE		J.Clowney
	•									
TE 82	D.Walker	NT	96	A.Woods	LT	74	C.Clark	NT	75	V.Wilfork
LT 77	T.Lewan	DT	99	J.Casey	LG	71	X.Su'a-Filo	LDE	95	C.Covington
LG 67	Q.Spain	OLB	91	D.Morgan	С	65	G.Mancz	SAM	59	W.Mercilus
C 60	B.Jones	ILB	59	W.Woodyard	RG	79	J.Allen	MIKE	56	B.Cushing
RG 64	J.Kline	ILB	54	A.Williamson	RT	72	D.Newton	WILL	55	B.McKinney
RT 78	J.Conklin	OLB	98	B.Orakpo	TE	87	C.Fiedorowicz	CB	30	K.Johnson
WR 19	T.Sharpe	CB	20	P.Cox	WR	15	W.Fuller	RCB	25	K.Jackson
QB 8	M.Mariota	SS	24	D.Stafford	QB	17	B.Osweiler	LCB	24	J.Joseph
WR 81	A.Johnson	FS	25	R.Johnson	Т	63	K.Lamm	SS	27	Q.Demps
RB 29	D.Murray	СВ	30	J.McCourty	RB	26	L.Miller	FS	29	A.Hal

TITA	NS IN	NDIVID	UAL S	TATIS	STIC	S	
Rushing		Att	Yds	Avs		Lg	TD
D.Murray		25	95	3.8		14	2
M.Mariota		4	20	5.0		9	0
D.Henry		3	9	3.0		6	0
Total		32	124	3.9		14	2
Passing	Att	Cmp	Yds	TD	Lg	IN	Rt
M.Mariota	29	13	202	0	60	1	54.1
Total	29	13	202	0	60	1	54.1
Receiving		Att	Yds	Avg		Lg	TD
A.Johnson		3	33	11.0		20	0
R.Matthews		2	82	41.0		60	0
D.Walker		2	34	17.0		24	0
D.Murray		2	24	12.0		14	0
T.Sharpe		2	15	7.5		10	0
K.Wright		2	14	7.0		11	0
Total		13	202	15.5		60	0
Interception	s	No	Yds	Ava		Lg	TD
J.McCourty		1	6	6.0		6	0

### Leading Tacklers (Coaching Totals)

A.Williamson 15-9-6, R.Johnson 7-6-1, D.Stafford 7-6-1.

Sacks: B.Orakpo 1. FF: None. FR: None.

Total

TEXAN	S IN	DIVID	UAL S	TATIS	STIC	cs	
Rushing	- 1	Att	Yds	Avg		Lg	TD
L.Miller		19	82	4.3		14	0
A.Blue		3	19	6.3		17	0
B.Osweiler		1	14	14.0		14	0
J.Prosch		1	0	0.0		0	0
Total		24	115	4.8		17	0
Passing	Att	Cmp	Yds	TD	Lg	IN	RT
B.Osweiler	37	25	254	2	45	2	82.5
Total	37	25	254	2	45	2	82.5
Receiving		Att	Yds	Ava		Lq	TD
W.Fuller		7	81	11.6		28	1
J.Strong		5	31	6.2		9	0
C.Fiedorowicz		4	48	12.0		18	1
R.Griffin		3	54	18.0		45	0
L.Miller		3	26	8.7		11	0
J.Prosch		1	6	6.0		6	0
D.Hopkins		1	4	4.0		4	0
A.Blue		1	4	4.0		4	0
Total		25	254	10.2		45	2
Interceptions	ı	No	Yds	Avg		Lq	TD
Q.Demps		1	6	6.0		6	0
Total		1	6	6.0		6	0

#### Leading Tacklers (Press Box Totals)

B.McKinney 9-6-3, W.Mercilus 7-5-2, J.Joseph 5-5-0, Q.Demps 5-4-1.

Sacks: J.Clowney 1. FF: None. FR: None.



# MISCELLANEOUS STATISTICS

#### TENNESSEE TITANS RECORD WHEN ... 10-YR. TOTAL W w w W w w w w w w W L L L L L L L L L L Pct. **Overall Record** 0.439 0.459 Home Awav 0.419 By Month September 0.500 0.412 October November 0.432 0.410 December January 0.500 0.400 vs. AFC q 0.364 South East 0.444 West 0.421 North 0.444 vs. NFC 0.553 South 0.583 0.375 East North 0.600 0.625 West **Playing Conditions** On grass 0.452 0.394 On synthetic grass Outdoors 0.444 Indoors 0.409 0.439 Day Night 0.438 Temp. 85 or higher 0.333 Temp. 32 or lower 0.429 In white jerseys 0.367 In navy jerseys 0.350 In light blue jerseys 0.592 0.483 Following a win 0.385 Following a loss Win coin toss 0.460 Lose coin toss 0.410 0.592 Titans score on 1st drive 0.328 Opp. scores on 1st drive 0.576 Titans score first Opponent scores first 0.329 Lead after 1 quarter 0.667 0.519 Tied after 1 quarter Trail after 1 quarter 0.243 0.700 Lead at half Tied at half 0.526

 0.188

Trail at half

	20	016	20	15	20	14	20	13	20	12	20	11	20	10	20	09	20	80	20	07	10	·YR.	TOTAL
	W	L	w	L	W	L	W	L	W	L	W	L	W	L	w	L	w	L	W	L	W	L	Pct.
Lead after 3 quarters	0	0	2	3	2	3	4	0	5	1	7	2	5	1	4	0	11	0	9	1	49	11	0.817
Tied after 3 quarters	0	0	0	0	0	0	1	1	0	0	0	0	0	2	4	2	1	0	1	0	7	5	0.583
Trail after 3 quarters	1	3	1	10	0	11	2	8	1	9	2	5	1	7	0	6	1	3	0	5	9	67	0.118
Outcome 7 points or less	1	2	2	6	1	4	6	5	4	3	5	4	1	4	5	3	4	1	6	3	35	35	0.500
Outcome 3 points or less	1	0	1	4	1	3	1	5 3	4 3	0	5 2	1	0	3	5 4	3 2	2	1	2	2	17	19	0.472
																			•				
In Overtime	0	0	1	0	0	0	0	2	1	1	0	0	0	1	1	1	1	0	0	1	4	6	0.400
Score 20 or more points	0	1	3	3	1	4	5	5	5	2	8	0	<b>l</b> 6	4	7	1	10	0	6	2	51	22	0.699
Allow 20 or fewer points	1	1	1	4	2	2	5 6	1	5 3	2 1	8 8	1	6 5	4 4	6	1	12	1	9	1	53	17	0.757
, , , , , , , , , , , , , , , , , , ,						ı				ı							•						
Outgain opponent	0	2	3	4	1	3	5	4	3	4	5	2	4	1	5	3	8	0	8	3	42	26	0.618
Even yardage	0	0	0	0	0	0	1	0	0	0	0	0	0	0	0	0	0	0	0	0	1	0	0.000
Out-rush opponent	1	2	3	4	1	2	6	2	4	2	5	0	5	4	7	6	8	0	9	2	49	24	0.671
Out-pass opponent	0	1	2	5	1	6	3	5	1	4	5	3	1	4	5	1	7	1	3	2	28	32	0.467
+ Turnover Margin	0	1	2	1	2	1	5	1	4	1	5	0	5	1	5	1	8	1	5	1	41	9	0.820
Even turnover margin	1	0	0	5	0	3	2	1	1	3	3	4	1	2	0	1	4	1	1	0	13	20	0.394
- Turnover margin	0	2	1	7	0	10	0	7	1	6	1	3	0	7	3	6	1	1	4	5	11	54	0.169
T''		•	۱ ۵	•	1 .	_	ا م	_	ء ا	_					١.		١.	•	1 -			40	0.540
Titans 300+ yards Titans –300 yards	1	3 0	3 0	3 10	1	9 5	6 1	5 4	3	6 4	9	4 3	5 1	4 6	8 0	4 4	9 4	0 3	5 5	4 2	50 15	42 41	0.543 0.268
Titalis –300 yarus	U	U	U	10	, ,	5	ı	4	3	4	U	3	' '	O	U	4	4	3	3	2	13	41	0.200
Titans 30+ rushes	0	1	2	1	1	1	5	2	3	0	4	0	4	0	7	3	11	0	9	3	46	11	0.807
Titans –30 rushes	1	2	1	12	1	13	5 2	2 7	3	10	4 5	7	4 2	10	1	5	2	3	1	3	19	72	0.209
		_	1 _			. 1			1 _				١.				۱.	_					
Time of poss. 30:00 +	1	3	3	6 7	1	4 10	6 1	4 5	2 4	2 8	6 3	1	2	1	5 3	1 7	8 5	0 3	7	4	41	26	0.612
Time of poss. – 30:00	0	0	0	/	1	10	1	5	4	8	3	6	4	9	3	/	5	3	3	2	24	57	0.296
Have 100-yard rusher	0	1	1	0	0	0	2	0	3	2	4	0	5	3	8	4	4	0	5	1	32	11	0.744
(C. Brown)	-	-	-	-	-	-	-	-	-	-	-	-	-	-	-	-	-	-	1	0	1	0	1.000
(C. Johnson)	-	-	-	-	-	-	2	0	3	2	4	0	5	3	8	4	4	0	-	-	26	9	0.743
(M. Mariota)	0	0	1	0	-	-	-	-	-	-	-	-	-	-	-	-	-	-	-	-	1	0	1.000
(D. Murray	0	1	-	-	-	-	-	-	-	-	-	-	-	-	-	-	-	-	-	-	0	1	0.000
(L. White) Have 100-yard receiver	0	0	2	- 2	0	- 4	- 4	2	1	- 1	3	- 4	2	- 2	0 2	0 1	2	0	4 2	1 0	6 19	1 16	0.857 0.543
(K. Britt)	-	-	_	_	-	-	0	0	0	1	1	1	2	0	1	1	_	-	_	-	4	3	0.571
(J. Cook)	_	_	_	_	_	-	-	-	0	0	1	1	0	0	0	0	-	_	_	_	1	1	0.500
(J. Gage)	_	-	_	-	-	-	-	-	_	-	-	-	0	0	0	0	2	0	1	0	3	0	1.000
(D. Green-Beckham)	-	-	1	1	-	-	-	-	-	-	-	-	-	-	-	-	-	-	-	-	1	1	0.500
(J. Hunter)	-	-	0	0	0	0	1	1	-	-	-	-	-	-	-	-	-	-	-	-	1	1	0.500
(C. Johnson)	-	-	-	-	-	-	0	0	0	0	0	0	0	0	1	0	0	0	-	-	1	0	1.000
(B. Scaife)	-	-	-	-	-	-	-	-	-	-	-	-	0	0	0	0	1	0	0	0	1	0	1.000
(D. Walker) (N. Washington)	0	0	0	1	0	2 1	0 3	0 0	1	- 0	0	- 2	0	- 2	0	0	-	-	-	-	0	3 5	0.000 0.444
(D. Williams)	-	-	] -	-	-	-	0	0	0	0	1	0	0	0	-	-	_	-	-	-	1	0	1.000
(R. Williams)	-	-	_	-	-	-	-	-	-	-	-	-	-	-	-	-	-	-	1	0	1	Ō	1.000
(K. Wright)	0	0	1	0	0	1	1	1	0	0	-	-	-	-	-	-	-	-	-	-	2	2	0.500
Have 300-yard passer	0	0	1	1	0	1	1	2	1	1	3	0	0	1	1	0	0	0	0	1	7	7	0.500
(K. Collins)	-	-	-	-	-	-	-	-	-	-	-	-	0	1	0	0	0	0	0	0	0	1	0.000
(R. Fitzpatrick)	-	-	-	-	-	-	1	1	-	-	-	-	-	-	-	-	-	-	-	-	1	1	0.500
(M. Hasselbeck) (J. Locker)	-	-	] -	-	0	0	0	0 1	0	0 1	3 0	0	] [	-	-	-	_	-	l -	-	3	0 2	1.000 0.333
(M. Mariota)	0	0	1	1	-	-	-	-	<u>'</u>	-	-	-	] -	-	_	-	] -	-	] -	-	1	1	0.500
(Z. Mettenberger)	-	-	Ö	0	0	1	-	-	_	-	-	-	-	-	-	-	-	-	-	-	o	1	0.000
(V. Young)	-	-	-	-	-	-	-	-	-	-	-	-	0	0	1	0	0	0	0	1	1	1	0.500
Oppon. 100-yard rusher	0	0	0	3	0	7	1	1	1	2	2	4	1	2	1	1	1	1	0	2	7	23	0.233
Oppon. 100-yard receiver	1	2	2	5	1	6	0	3	3	5	0	3	2	6	1	5	2	1	2	1	14	37	0.275
Oppon. 300-yard passer	0	0	2	1	1	3	0	1	1	1	1	2	3	5	2	5	2	0	0	1	12	19	0.387

## 2016 TENNESSEE TITANS SUPERLATIVES

#### **TITANS**

LONGEST RUN FROM SCRIMMAGE:	67 I	by DeMarco Murray at Detroit, 9/18
-----------------------------	------	------------------------------------

LONGEST PASS COMPLETION: 60 by Marcus Mariota to Rishard Matthews at Houston, 10/2

LONGEST PUNT RETURN: 17 by Marc Mariani at Houston, 10/2 LONGEST KICKOFF RETURN: 33 by Marc Mariani at Houston, 10/2

LONGEST NICKOFF RETORN. 33 by Marc Marian at Houston, 10/2 LONGEST INTERCEPTION RETURN: 6 by Jason McCourty at Houston, 10/2

LONGEST INTERCEPTION RETURN: 6 by Jason McCourty at Houston, 10/2 LONGEST PUNT: 71 by Brett Kern at Houston, 10/2

LONGEST FONT:

71 by Breit Remar Houston, 10/2

LONGEST FIELD GOAL:

48 by Ryan Succept at Houston, 10/2

MOST RUSHING ATTEMPTS: 25 by DeMarco Murray at Houston, 10/2

MOST YARDS RUSHING:
MOST PASSES ATTEMPTED:
MOST YARDS PASSING:

114 by DeMarco Murray vs. Oakland, 9/25
41 by Marcus Mariota vs. Minnesota, 9/11
by Marcus Mariota vs. Minnesota, 9/11

MOST PASSES CAUGHT: 7 Twice, last by DeMarco Murray at Detroit, 9/18

MOST YARDS ON RECEPTIONS: 83 by Delanie Walker at Detroit, 9/18

MOST TOUCHDOWN PASSES: 2 Twice, last by Marcus Mariota at Detroit, 9/18

MOST INTERCEPTIONS THROWN: 2 by Marcus Mariota vs. Oakland, 9/25 MOST RUSHING TOUCHDOWNS: 2 by DeMarco Murray at Houston, 10/2 MOST TOUCHDOWN RECEPTIONS: 2 by DeMarco Murray vs. Minnesota, 9/11

#### **OPPONENTS**

LONGEST RUN FROM SCRIMMAGE: 30 by DeAndre Washington vs. Oakland, 9/25

LONGEST PASS COMPLETION: 47 by Matthew Stafford to Marvin Jones at Detroit, 9/18

LONGEST PUNT RETURN: 67t by Will Fuller at Houston, 10/2

LONGEST KICKOFF RETURN: 61 by Cordarrelle Patterson vs. Minnesota, 9/11

LONGEST INTERCEPTION RETURN: 77t by Eric Kendricks vs. Minnesota, 9/11 LONGEST PUNT: 72 by Marquette King vs. Oakland, 9/25 LONGEST FIELD GOAL: 53 by Nick Novak at Houston, 10/2

MOST RUSHING ATTEMPTS: 19 Twice, last by Lamar Miller at Houston, 10/2

MOST YARDS RUSHING:
MOST PASSES ATTEMPTED:
MOST YARDS PASSING:

82 by Lamar Miller at Houston, 10/2
by Matthew Stafford at Detroit, 9/18
by Matthew Stafford at Detroit, 9/18

MOST PASSES CAUGHT: 8 Twice, last by Michael Crabtree vs. Oakland, 9/25

MOST YARDS ON RECEPTIONS:

MOST TOUCHDOWN PASSES:

MOST INTERCEPTIONS THROWN:

MOST RUSHING TOUCHDOWNS:

118 by Marvin Jones at Detroit, 9/18

2 by Brock Osweiler at Houston, 10/2

by Latavius Murray vs. Oakland, 9/25

MOST TOUCHDOWN RECEPTIONS: 1 Four times, last by Will Fuller at Houston, 10/2

#### TITANS HIGHS AND LOWS

	пібп		LOW	
POINTS:	20	at Houston, 10/2	10	vs. Oakland, 9/25
FIRST DOWNS:	22	at Detroit, 9/18	16	at Houston, 10/2
NET RUSHING YARDS:	181	vs. Oakland, 9/25	64	vs. Minnesota, 9/11
NET PASSING YARDS:	252	vs. Minnesota, 9/11	196	at Houston, 10/2
TOTAL OFFENSE:	393	vs. Oakland, 9/25	316	vs. Minnesota, 9/11
TOTAL PLAYS:	65	vs. Minnesota, 9/11	60	at Detroit, 9/18
RUSHING ATTEMPTS:	32	at Houston, 10/2	22	vs. Minnesota, 9/11
PASSING ATTEMPTS:	41	vs. Minnesota, 9/11	29	at Houston, 10/2
PASSES COMPLETED:	25	Twice, last at Detroit, 9/18	13	at Houston, 10/2
PASSES HAD INT.:	2	vs. Oakland, 9/25	1	Three times, last at Houston, 10/2
FUMBLES LOST:	2	vs. Minnesota, 9/11	0	Twice, last at Houston, 10/2
NUMBER OF PENALTIES:	12	at Detroit, 9/18	2	vs. Minnesota, 9/11
YARDS PENALIZED:	93	at Houston, 10/2	10	vs. Minnesota, 9/11
TIME OF POSSESSION:	31:42	at Houston, 10/2	30:25	vs. Minnesota, 9/11

#### **OPPONENT HIGHS AND LOWS**

	<u>HIGH</u>		<b>LOW</b>	
POINTS:	27	at Houston, 10/2	15	at Detroit, 9/18
FIRST DOWNS:	22	at Detroit, 9/18	15	vs. Minnesota, 9/11
NET RUSHING YARDS:	137	at Detroit, 9/18	65	vs. Minnesota, 9/11
NET PASSING YARDS:	245	vs. Oakland, 9/25	236	vs. Minnesota, 9/11
TOTAL OFFENSE:	375	at Detroit, 9/18	301	vs. Minnesota, 9/11
TOTAL PLAYS:	67	at Detroit, 9/18	61	Twice, last vs. Oakland, 9/25
RUSHING ATTEMPTS:	28	vs. Minnesota, 9/11	23	at Detroit, 9/18
PASSING ATTEMPTS:	40	at Detroit, 9/18	33	vs. Minnesota, 9/11
PASSES COMPLETED:	25	at Houston, 10/2	18	vs. Minnesota, 9/11
PASSES HAD INT.:	2	at Houston, 10/2	0	vs. Minnesota, 9/11
FUMBLES LOST:	0	Four times, last at Houston, 10/2	0	Four times, last at Houston, 10/2
NUMBER OF PENALTIES:	17	at Detroit, 9/18	3	vs. Minnesota, 9/11
YARDS PENALIZED:	138	at Detroit, 9/18	39	vs. Minnesota, 9/11
TIME OF POSSESSION:	29:35	vs. Minnesota, 9/11	28:18	at Houston, 10/2

## **BIG PLAYS (30 OR MORE YARDS FROM SCRIMMAGE)**

#### **TITANS BIG PLAYS**

- 1. 32 -yard pass from Marcus Mariota to Delanie Walker at Detroit, 9/18
- 2. 67 -yard run by DeMarco Murray at Detroit, 9/18
- 3. 30 -yard touchdown pass from Marcus Mariota to Delanie Walker at Detroit, 9/18
- 4. 36 -yard run by DeMarco Murray vs. Oakland, 9/25
- 5. 60 -yard pass from Marcus Mariota to Rishard Matthews at Houston, 10/2

#### **OPPONENTS BIG PLAYS**

- 1. 33 -yard pass from Shaun Hill to Stefon Diggs vs. Minnesota, 9/11
- 2. 30 -yard pass from Matthew Stafford to Marvin Jones at Detroit, 9/18
- 3. 47 -yard pass from Matthew Stafford to Marvin Jones at Detroit, 9/18
- 4. 30 -yard run by DeAndre Washington vs. Oakland, 9/25
- 5. 31 -yard pass from Derek Carr to Michael Crabtree vs. Oakland, 9/25
- 6. 45 -yard pass from Brock Osweiler to Ryan Griffin at Houston, 10/2

#### **LONGEST 2016 SCORING DRIVES**

Most Plays:	Titans Opponent	14 14	at Detroit, 9/18, 47 yards, 7:12, FG at Detroit, 9/18, 63 yards, 7:10, FG
Most Yards:	Titans Opponent	93 91	vs. Oakland, 9/25, 7 plays, 3:54, TD vs. Oakland, 9/25, 8 plays, 3:44, TD
Most Time:	Titans Opponent	7:56 7:10	at Houston, 10/2, 13 plays, 59 yards, FG at Detroit, 9/18, 14 plays, 63 yards, FG

## TURNOVER ANALYSIS

## **PLUS-MINUS TURNOVER RATIO**

	Takeaways	Turnovers	Ratio
1 <sup>st</sup> Half	1	3	-2
1st quarter	0	0	0
2 <sup>nd</sup> quarter	1	3	-2
2 <sup>nd</sup> Half	3	5	-2
3 <sup>rd</sup> quarter	1	2	-1
4 <sup>th</sup> quarter	2	3	-1
Overtime	0	0	0
Totals	4	8	-4

## **GAME-BY-GAME TURNOVER RATIO**

Date	Opponent	Takeaways	Turnovers	Ratio	Result
9/11	vs. Minnesota	0	3	-3	L
9/18	at Detroit	1	1	0	W
9/25	vs. Oakland	1	3	-2	L
10/2	at Houston	2	1	+1	L

## **FUMBLES**

Player	Fumbles	Lost
Marcus Mariota	3	2
DeMarco Murray	1	1
Marc Mariani	1	0
TOTALS	5	3
OPPONENTS	0	0

## **INACTIVE PLAYERS**

Date	Opponent	Inactive Players
9/11	vs. Minnesota	Amaro, Kline, Sims, Tanney, Tretola, Wallace, Wright
9/18	at Detroit	Amaro, Au. Johnson, Kline, Morgan, Sims, Tretola, Wright
9/25	vs. Oakland	Au. Johnson, Riley, Sims, Tretola, Walker, Wallace, Wright
10/2	at Houston	Douglas, Au. Johnson, Palmer, Riggs, Riley, Searcy, Tretola

## DRIVE ENGINEERING TITANS

		Drives				rives	Ended	By.				Points	Points/	Drive
QB	Game	Started	TD	FG	FGA	PNT	DWN	TŔN	SAF	GM	HLF	Yield	Drive	Eff.
Mariota	9/11 MIN	11	2	1	1	5	0	3	0	0	0	16	1.5	27.3%
	9/18 at DET	10	2	1	2	3	0	1	1	1	0	16	1.6	30.0%
	9/25 OAK	12	1	1	1	6	1	3	0	0	0	10	0.8	16.7%
	10/2 at HOU	13	2	2	2	5	1	1	0	1	1	20	1.5	30.8%
	10/9 at MIA												-	-
	10/16 CLE												-	-
	10/23 IND												-	-
	10/27 JAX												-	-
	11/6 at SD												-	-
	11/13 GB												-	-
	11/20 at IND												-	-
	11/27 at CHI												-	-
	12/11 DEN												-	-
	12/18 at KC												-	-
	12/24 at JAX												-	-
	1/1 HOU												-	-
	MARIOTA TOTALS	46	7	5	6	19	2	8	1	2	1	62	1.3	26.1%
	TEAM TOTALS	46	7	5	6	19	2	8	1	2	1	62	1.3	26.1%

## **OPPONENTS**

		Drives	Drives Ended By									Points	Points/	Drive
QB	Game	Started	TD	FG	FGA	PNT	DWN	TRN	SAF	GM	HLF	Yield	Drive	Eff.
Hill	9/11 MIN	10	0	4	6	3	0	0	0	1	0	12	1.2	40.0%
Stafford	9/18 at DET	10	1	2	2	5	0	1	0	0	1	13	1.3	30.0%
Carr	9/25 OAK	12	2	1	1	7	0	1	0	1	0	17	1.4	25.0%
Osweiler	10/2 at HOU	11	2	2	3	3	1	2	0	0	0	20	1.8	36.4%
	10/9 at MIA												-	-
	10/16 CLE												-	-
	10/23 IND												-	-
	10/27 JAX												-	-
	11/6 at SD												-	-
	11/13 GB												-	-
	11/20 at IND												-	-
	11/27 at CHI												-	-
	12/11 DEN												-	-
	12/18 at KC												-	-
	12/24 at JAX												-	-
	1/1 HOU												-	-
OPF	ONENTS TOTALS	43	5	9	12	18	1	4	0	2	1	62	1.4	32.6%

## THIRD DOWN EFFICIENCY

## **TITANS**

	THIRD DOWN AND																							
			1	2		3		4		5		6		7		8		9		10-	+	TOT	AL	
Game	- 1	Made	Att.	PCT.																				
9/11 N	MIN	2	4	2	2	0	0	1	1	0	0	0	1	0	0	1	1	0	0	2	5	8	14	57.1
9/18 at [	DET	2	2	0	0	0	1	0	1	2	2	1	1	0	2	0	0	0	0	0	3	5	12	41.7
9/25	DAK	0	0	0	1	1	1	0	0	0	2	1	1	0	1	0	0	0	1	0	5	2	12	16.7
10/2 at H	UOH	3	3	0	0	0	2	1	1	1	2	1	2	0	1	0	1	1	1	0	2	7	15	46.7
10/9 at N	ΜIA																							
10/16	CLE																							
10/23 I	ND																							
10/27	JAX																							
11/6 at S	SD																							
11/13	GΒ																							
11/20 at I	ND																							
11/27 at (	CHI																							
12/11	DEN																							
12/18 at h	(C																							
12/24 at J	JAX																							
1/1 H	UOH																							
TOTA	ALS	7	9	2	3	1	4	2	3	3	6	3	5	0	4	1	2	1	2	2	15	22	53	41.5

	Made	Att.	Pct
Titans third down and 1 - 4:	12	19	63.2
Titans third down and 5 - 9:	8	19	42.1
Titans third down and 10+:	2	15	13.3

## **OPPONENTS**

THIRD DOWN AND																							
		1	2		3		4		5		6		7		8		9		10-	+	TOT	AL	
Game	Made	Att.	PCT.																				
9/13 at TB	2	2	2	2	0	0	0	1	0	2	0	1	0	0	0	1	0	0	2	5	6	14	42.9
9/20 at CLE	1	1	0	1	1	1	0	1	1	1	1	1	0	0	0	1	1	3	2	6	7	16	43.8
9/27 IND	0	0	0	1	0	0	0	0	1	3	2	2	0	0	0	1	1	2	1	4	5	13	38.5
10/11 BUF	0	0	1	1	0	0	1	4	1	1	0	2	0	1	0	0	0	0	2	3	5	12	41.7
10/18 MIA																							
10/25 ATL																							
11/1 at HOI	J																						
11/8 at NO																							
11/15 CAF	₹																						
11/19 at JAX																							
11/29 OAŁ	<																						
12/6 JAX																							
12/13 at NYJ																							
12/20 at NE																							
12/27 HOI	J																						
1/3 at v																							
TOTAL	LS 3	3	3	5	1	1	1	6	3	7	3	6	0	1	0	3	2	5	7	18	23	55	41.8

	Made	Att.	Pct.
Opponents third down and 1 - 4:	8	15	53.3
Opponents third down and 5 - 9:	8	22	36.4
Opponents third down and 10+:	7	18	38.9

		INSIDE THE	20 E		CIE	/C	1							
Game	Results	Total Succ. / Att.	TD	FG	FGA	Int	Fum	Dwn	Gm	HIf	Punt	Total Points	Scoring Eff.	TD Eff.
9/11 MIN Titans: 3 7 Opponents: M 3	7	3 / 3 2 / 3	2	1 2	1 3	0	0	0	0	0	0	17 6	100.0% 66.7%	66.7% 0.0%
9/18 at DET Titans: 7 Opponents: 7 3	3	1 / 1 3 / 3	1	0 2	0 2	0	0	0	0	0	0	7 13	100.0% 100.0%	100.0
9/25 OAK	Dwn	2 / 3	1	1 0	1 0	0	0	1 0	0	0	0	10	66.7% 100.0%	33.39
<b>10/2 at HOU</b> Titans: 7 7	3	3 / 3	2 2	1	1 0	0	0	0	0	0	0	17	100.0%	66.79
10/9 at MIA Titans:		2 / 2 0 / 0	0	0	0	0	0	0	0	0	0	14 0	100.0%	100.0
Opponents:  10/16 CLE  Titans:		0 / 0	0	0	0	0	0	0	0	0	0	0	<u>-</u>	<del>-</del>
Opponents:  10/23 IND  Titans:		0 / 0	0	0	0	0	0	0	0	0	0	0	-	
Opponents: 10/27 JAX		0 / 0	0	0	0	0	0	0	0	0	0	0	-	
Titans: Opponents:  11/6 at SD		0 / 0 0 / 0	0	0	0	0	0	0	0	0	0	0	-	
Titans: Opponents:		0 / 0 0 / 0	0 0	-	-									
11/13 GB Titans: Opponents:		0 / 0 0 / 0	0	0	0	0	0	0 0	0	0	0	0	-	-
11/20 at IND Titans: Opponents:		0 / 0 0 / 0	0	0	0	0	0	0	0	0	0	0	-	-
11/27 at CHI Titans: Opponents:		0 / 0	0	0	0	0	0	0	0	0	0	0	-	-
12/11 DEN Titans: Opponents:		0 / 0	0	0	0	0	0	0	0	0	0	0	-	
12/18 at KC Titans: Opponents:		0 / 0	0	0	0	0	0	0	0	0	0	0	-	-
12/24 at JAX Titans: Opponents:		0 / 0	0	0	0	0	0	0	0	0	0	0	-	
1/1 HOU  Titans: Opponents:		0 / 0	0	0	0	0	0	0	0	0	0	0	-	
TOTALS Titans: Opponents:		9 / 10	6 4	3 4	3 5	0	0	1 0	0	0	0	51 40	90.0% 88.9%	60.0 44.4

		GOAL-TO-G	o s	IJŪ	AH	JNS								
Game	Results	Total Succ. / Att.	TD	FG	FGA	Int	Fum	Dwn	Gm	HIf	Punt	Total Points	Scoring Eff.	TD Eff.
9/11 MIN Titans: 7 7		2 / 2 0 / 0	2	0	0	0	0	0	0	0	0	14 0	100.0%	100.0
Opponents: 9/18 at DET		0 / 0	- 0	U	U	U	U	U	U	U	U	U	-	
Titans: Opponents: 3 3		0 / 0 2 / 2	0	0 2	0 2	0	0 0	0 0	0 0	0	0	0 6	- 100.0%	0.0%
9/25 OAK Titans: 7		1 / 1	1	0	0	0	0	0	0	0	0	7	100.0%	100.0
Opponents: 10/2 at HOU		0 / 0	0	0	0	0	0	0	0	0	0	0	-	
Titans: 7 7 Opponents: 7	3	3 / 3 1 / 1	2 1	1 0	1 0	0 0	0 0	0 0	0 0	0 0	0	17 7	100.0% 100.0%	66.7 100.0
10/9 at MIA Titans: Opponents:		0 / 0	0	0	0	0	0	0	0	0	0	0	-	-
10/16 CLE		0 / 0	- 0	U	U	U	U	U	U	U	U	U	-	
Titans: Opponents:		0 / 0 0 / 0	0	0 0	0 0	0	0 0	0 0	0 0	0 0	0 0	0 0	-	-
10/23 IND Titans: Opponents:		0 / 0	0	0	0	0	0	0	0	0	0	0	-	-
10/27 JAX Titans:		0 / 0	0	0	0	0	0	0	0	0	0	0	_	
Opponents:		0 / 0	0	0	0	0	0	0	0	0	0	0	-	
11/6 at SD  Titans: Opponents:		0 / 0	0	0	0	0	0	0	0	0	0	0	- -	-
11/13 GB Titans:		0 / 0	0	0	0	0	0	0	0	0	0	0	-	_
Opponents: 11/20 at IND		0 / 0	0	0	0	0	0	0	0	0	0	0	-	-
Titans: Opponents:		0 / 0	0	0	0	0	0	0	0	0	0	0	-	-
11/27 at CHI														
Titans: Opponents: 12/11 DEN		0 / 0 0 / 0	0	0	0 0	0	0 0	0 0	0 0	0	0 0	0 0	-	
Titans: Opponents:		0 / 0 0 / 0	0	0	0	0	0	0 0	0	0	0	0 0	-	-
12/18 at KC Titans:		0 / 0	0	0	0	0	0	0	0	0	0	0	-	-
Opponents: 12/24 at JAX		0 / 0	0	0	0	0	0	0	0	0	0	0	-	-
Titans: Opponents:		0 / 0 0 / 0	0	0	0	0	0 0	0 0	0 0	0	0	0 0	-	-
1/1 HOU Titans:		0 / 0	0	0	0	0	0	0	0	0	0	0	-	-
Opponents: TOTALS		0 / 0	U	U	U	U	U	U	U	U	U	0	-	
Titans: Opponents:		6 / 6 3 / 3	5 1	1 2	1 2	0	0	0	0	0	0	38 13	100.0% 100.0%	83.3 33.3

					TAKE	AWAYS &	CIVE	WAVS				
						TANS TAK						
Game	Qtr	Scrim.	Player	Tur	nover	Caused by		Гаkeaway	at	Ret. Yds.	Results	Pts.
9/18 at DET	4	DET 45	M. Stafford	Inte	rception	•	F	P. Cox	50	3	Game	0
9/25 vs. OAK	4	<b>TEN 39</b>	D. Carr	Inte	rception	J. McCourty	-	A. Williamson	TEN 26	0	Punt	0
10/2 at HOU	2	HOU 41	B. Osweiler	Inte	rception	-		J. McCourty	HOU 45	6	Touchdown	7
10/2 at HOU	3	TEN 44	B. Osweiler	Inte	rception		F	P. Cox	TEN 22	0	Punt	0
Takeaway Season Totals:												
-					Tal	keaways result	ed in					
N	).	TD	FG	FG Att.	Punt	Downs	Int.	Fum.	Saf.	Game	Half	Pts.
4		1	0	0	2	0	0	0	0	1	0	7
					TI	TANS GIVE	EAWA	YS				
Game	Qtr	Scrim.	Player	Tur	TI <sup>n</sup>	TANS GIVE Caused by		YS Fakeaway	at	Ret. Yds.	Results	Pts.
Game 9/11 vs. MIN	Qtr 3	Scrim. MIN 24	Player M. Mariota				1		at MIN 23	Ret. Yds.	Results Touchdown	<b>Pts.</b> 7
					nover rception		1 E	Гакеаway				
9/11 vs. MIN	3	MIN 24	M. Mariota	Inte	nover rception able		1 E	Takeaway  E. Kendricks	MIN 23	77	Touchdown	7
9/11 vs. MIN 9/11 vs. MIN	3	MIN 24 TEN 25	M. Mariota M. Mariota	Inte Fun Fun	nover rception able	Caused by	1 E C	Takeaway  E. Kendricks  D. Hunter	MIN 23 TEN 24	77 24	Touchdown Touchdown	7
9/11 vs. MIN 9/11 vs. MIN 9/11 vs. MIN	3 4 4	MIN 24 TEN 25 TEN 42	M. Mariota M. Mariota D. Murray	Inte Fun Fun	rception hble hble rception	Caused by	E [ ,,	Takeaway E. Kendricks D. Hunter A. Sendejo	MIN 23 TEN 24 TEN 48	77 24 2	Touchdown Touchdown Punt	7 7 0
9/11 vs. MIN 9/11 vs. MIN 9/11 vs. MIN 9/18 at DET	3 4 4 3	MIN 24 TEN 25 TEN 42 TEN 42 TEN 13	M. Mariota M. Mariota D. Murray M. Mariota	Inte Fun Fun Inte Fun	rception hble hble rception	Caused by  L. Joseph	7 E [ // (	Takeaway  E. Kendricks  D. Hunter  A. Sendejo  G. Quin	MIN 23 TEN 24 TEN 48 DET 28	77 24 2 0	Touchdown Touchdown Punt Field Goal	7 7 0 3
9/11 vs. MIN 9/11 vs. MIN 9/11 vs. MIN 9/18 at DET 9/25 vs. OAK	3 4 4 3 2 2	MIN 24 TEN 25 TEN 42 TEN 42 TEN 13	M. Mariota M. Mariota D. Murray M. Mariota M. Mariota	Inte Fun Fun Inte Fun Inte	nover rception able able rception able	L. Joseph B. Irvin	7 E C A C F	Fakeaway  E. Kendricks  D. Hunter  A. Sendejo  G. Quin  R. Nelson	MIN 23 TEN 24 TEN 48 DET 28 TEN 24	77 24 2 0 0	Touchdown Touchdown Punt Field Goal Field Goal	7 7 0 3 3
9/11 vs. MIN 9/11 vs. MIN 9/11 vs. MIN 9/18 at DET 9/25 vs. OAK 9/25 vs. OAK	3 4 4 3 2 2 4	MIN 24 TEN 25 TEN 42 TEN 42 TEN 13 TEN 33	M. Mariota M. Mariota D. Murray M. Mariota M. Mariota M. Mariota M. Mariota	Inte Fun Fun Inte Fun Inte Inte	rception hble hble rception hble rception	L. Joseph B. Irvin	7 E C A C F F	Fakeaway  E. Kendricks  D. Hunter  A. Sendejo  G. Quin  R. Nelson  R. Nelson	MIN 23 TEN 24 TEN 48 DET 28 TEN 24 TEN 46	77 24 2 0 0	Touchdown Touchdown Punt Field Goal Field Goal Half	7 7 0 3 3 0
9/11 vs. MIN 9/11 vs. MIN 9/11 vs. MIN 9/11 vs. MIN 9/18 at DET 9/25 vs. OAK 9/25 vs. OAK 9/25 vs. OAK	3 4 4 3 2 2 4 2	MIN 24 TEN 25 TEN 42 TEN 42 TEN 13 TEN 33 TEN 38 TEN 49	M. Mariota M. Mariota D. Murray M. Mariota M. Mariota M. Mariota M. Mariota M. Mariota	Inte Fun Fun Inte Fun Inte Inte	rception hble hble rception hble rception rception	L. Joseph B. Irvin	7 E C A C F F	Takeaway  E. Kendricks  D. Hunter  A. Sendejo  G. Quin  R. Nelson  R. Nelson  S. Smith	MIN 23 TEN 24 TEN 48 DET 28 TEN 24 TEN 46 OAK 48	77 24 2 0 0 12	Touchdown Touchdown Punt Field Goal Field Goal Half Interception	7 7 0 3 3 0 0
9/11 vs. MIN 9/11 vs. MIN 9/11 vs. MIN 9/11 vs. MIN 9/18 at DET 9/25 vs. OAK 9/25 vs. OAK 9/25 vs. OAK 10/2 at HOU	3 4 4 3 2 2 4 2	MIN 24 TEN 25 TEN 42 TEN 42 TEN 13 TEN 33 TEN 38 TEN 49	M. Mariota M. Mariota D. Murray M. Mariota M. Mariota M. Mariota M. Mariota M. Mariota M. Mariota	Inte Fun Fun Inte Fun Inte Inte	nover rception hble hble rception hble rception rception rception	L. Joseph B. Irvin D. Amerson	7 E 6 6 6 7	Fakeaway  E. Kendricks  D. Hunter  A. Sendejo  G. Quin  R. Nelson  R. Nelson  S. Smith  D. Demps	MIN 23 TEN 24 TEN 48 DET 28 TEN 24 TEN 46 OAK 48 HOU 41	77 24 2 0 0 12	Touchdown Touchdown Punt Field Goal Field Goal Half Interception Interception	7 7 0 3 3 0 0
9/11 vs. MIN 9/11 vs. MIN 9/11 vs. MIN 9/11 vs. MIN 9/18 at DET 9/25 vs. OAK 9/25 vs. OAK 9/25 vs. OAK 10/2 at HOU	3 4 4 3 2 2 4 2 on To	MIN 24 TEN 25 TEN 42 TEN 42 TEN 13 TEN 33 TEN 38 TEN 49	M. Mariota M. Mariota D. Murray M. Mariota M. Mariota M. Mariota M. Mariota M. Mariota	Inte Fun Fun Inte Fun Inte Inte	nover rception hble hble rception hble rception rception rception	L. Joseph B. Irvin D. Amerson	7 E 6 6 6 7	Takeaway  E. Kendricks  D. Hunter  A. Sendejo  G. Quin  R. Nelson  R. Nelson  S. Smith	MIN 23 TEN 24 TEN 48 DET 28 TEN 24 TEN 46 OAK 48	77 24 2 0 0 12	Touchdown Touchdown Punt Field Goal Field Goal Half Interception	7 7 0 3 3 0 0

## FIRST DOWNS EARNED

Total first downs earned (parentheses indicates number earned on third or fourth down)

NAME	RUSHING	PASSING	RECEIVING	PENALTY	TOTAL
Marcus Mariota	3 (3)	43 (17)			46 (20)
DeMarco Murray	16 (2)		9 (4)		25 (6)
Tajae Sharpe			10 (2)		10 (2)
Derrick Henry	8 (1)		2 (1)		10 (2)
Rishard Matthews			7 (1)		7 (1)
PENALTY				6 (2)	6 (2)
Delanie Walker			5 (1)		5 (1)
Harry Douglas			3 (2)		3 (2)
Andre Johnson			3 (3)		3 (3)
Jace Amaro			2 (2)		2 (2)
Kendall Wright			1 (1)		1 (1)
Jalston Fowler			1		1
TITANS TOTALS	27 (6)	43 (17)	43 (17)	6 (2)	119 (42)

Note: One first down awarded to both passer and receiver on passes resulting in first down.

## **KICKOFF ANALYSIS**

## **TITANS**

SUCCOP		No.		Opp.	Ret.	Ret.			Out of	Onside
	No.	In EZ	TB	Ret.	Yds.	Avg.	FC	Squib	<b>Bounds</b>	Rec. / Att.
9/11 MIN	4	2	2	1	61	61.0	0	0	0	0 / 1
9/18 at DET	5	4	3	2	35	17.5	0	0	0	0 / 0
9/25 OAK	3	1	1	1	16	16.0	0	0	1	0 / 0
10/2 at HOU	5	4	4	1	28	28.0	0	0	0	0 / 0
10/9 at MIA						-				
10/16 CLE						-				
10/23 IND						-				
10/27 JAX						-				
11/6 at SD						-				
11/13 GB						-				
11/20 at IND						-				
11/27 at CHI						-				
12/11 DEN						-				
12/18 at KC						-				
12/24 at JAX						-				
1/1 HOU						-				
SUCCOP TOTALS	17	11	10	5	140	28.0	0	0	1	0 / 1

## **OPPONENTS**

					<b>O</b>	<b>U.1</b>					
			No.		Titans	Ret.	Ret.			Out of	Onside
		No.	In EZ	TB	Ret.	Yds.	Avg.	FC	Squib	Bounds	Rec. / Att.
9/11 MI	N	7	3	2	5	118	23.6	0	0	0	0 / 0
9/18 at DE	ĒΤ	4	3	2	2	34	17.0	0	0	0	0 / 0
9/25 O/	٩K	4	4	4	0	0	-	0	0	0	0 / 0
10/2 at H0	DU	6	1	0	5	116	23.2	0	0	1	0 / 0
10/9 at MI	Α						-	_	_		
10/16 CL	.E						-				
10/23 IN	D						-				
10/27 JA	ιX						-				
11/6 at SE	)						-				
11/13 GE	3						-				
11/20 at IN	D						-				
11/27 at Ch	11						-				
12/11 DE	EN						-	•	•		
12/18 at K0							-				
12/24 at JA	X						-				
1/1 HC	DU						-				
TO	TALS	21	11	8	12	268	22.3	0	0	1	0 / 0

## **INSTANT REPLAY ANALYSIS**

### **CHALLENGES BY TITANS**

Game	Qtr	Time	Dwn	Dist	Play	Review Result	Explanation
9/11 vs. MIN					(none)		_
9/18 at DET					(none)		
9/25 vs. OAK					(none)		
10/2 at HOU	4	15:00	3	3	M. Mariota 2-yard run to TEN 32	Upheld	M. Mariota down short of 1st down

Total challenges by Titans: 1 Calls reversed: 0

#### CHALLENGES BY OPPONENTS

Game	Qtr	Time	Dwn	Dist	Play	Review Result	Explanation
9/11 vs. MIN					(none)		
9/18 at DET					(none)		
9/25 vs. OAK					(none)		
10/2 at HOU					(none)		

Total challenges by Opponents: 0 Calls reversed: 0

#### CHALLENGES BY REVIEW ASSISTANT

Game	Qtr	Time	Dwn	Dist	Play	Review Result	Explanation
9/11 vs. MIN					(none)		
9/18 at DET					(none)		
9/25 vs. OAK					(none)		
10/2 at HOU					(none)		

Total reviews by Assistant: 0 Calls reversed: 0



# UPDATED PLAYER BIOS





PRO: The Titans claimed Jace Amaro off waivers from the N.Y. Jets at the end of the 2016 preseason to add competition and depth to the tight end position. The 6-foot-5-inch, 265-pounder was originally selected by the Jets in the second round of the 2014 NFL Draft. The Texas Tech product enjoyed a strong rookie campaign in 2014 before missing the entirety of his sophomore season with a shoulder injury.

#### **CAREER HIGHLIGHTS:**

• In 2014, Amaro led all rookie tight ends with 35 receptions and 345 receiving yards, as well as tying for the rookie lead with two touchdowns.

#### TITANS TIDBITS:

 Amaro was a standout track & field athlete at Douglas MacArthur High School in San Antonio. He broke a 23-year-old District 26-5A shot put record with a throw of 18.88 meters (61 feet, 10 inches).

#### **CAREER TRANSACTIONS:**

- The Plano, Texas, native was originally selected by the N.Y. Jets in the second round (49th overall) of the 2014 NFL Draft.
- Released by the Jets on Sept. 3, 2016.
- Claimed off waivers by the Titans from the Jets on Sept. 4, 2016.

#### **SEASON RECAPS:**

**2016 (2/0 - Tennessee):** Has led the team in receiving yards once in 2016 (vs. OAK).

- Against Minnesota (9/11), was inactive.
- At Detroit (9/18), was inactive.
- Against Oakland (9/25), made his Titans debut as a reserve at tight end and led the team with 59 receiving yards on three catches. Kept the Titans' first scoring drive alive with a 17-yard catch on third-and-six in the first quarter. Extended the Titans' touchdown drive with a 26-yard reception on third-and-three in the third quarter.
- At Houston (10/2), saw limited action as a reserve at tight end.

**2015** (0/0 - N.Y. Jets): Missed the entire season after being placed on injured reserve with a shoulder injury on Sept. 1, 2015.

**2014 (14/4 - N.Y. Jets):** Appeared in 14 games with four starts at tight end and finished his rookie season tied for second on the team with 38 receptions for 345 yards and two touchdowns. His 38 catches were the most by a Jets rookie since 2008 when Dustin Keller finished with 48 catches. Was inactive for two games.

- Against Chicago (9/22), established his career long with a 43-yard reception.
- Against Denver (10/12), set career highs with 10 receptions and 68 receiving yards. Caught his first-career touchdown on a two-yard pass from Geno Smith.
- Against Pittsburgh (11/9), caught his second career touchdown on a five yard pass from Michael Vick.

#### **COLLEGE:**

- Played in 32 games with 15 starts in his three-year career at Texas Tech, totaling 136 receptions for 1,818 yards and 13 touchdowns. Named first-team All-American by the Associated Press and unanimous All-Big 12 Conference. Became the first player ever to be named a semi-finalist for both the Biletnikoff Award and John Mackey Award.
- During his record-breaking junior season (2013), played in all 13 games with 10 starts and set the NCAA season record for tight ends and led the Big 12 with 106 receptions. Totaled a Big-12 leading 1,352 receiving yards

and seven touchdowns. Recorded six 100-yard receiving games on the year, the most by a tight end in the nation.

- As a sophomore (2012), played in seven games with five starts and hauled in 25 catches for 409 yards and four touchdowns. Earned All-Big 12 first-team honors from ESPN and was a second-team pick by the Big 12 coaches. Earned honorable mention from the Dallas Morning News and was named a midseason All-American choice by College Football News.
- Played in 12 games his freshman season (2011) as a reserve slot receiver, totalling 57 yards on seven catches and two touchdowns.


#### **PERSONAL:**

- Rated the third-best tight end in the country and the sixth-best overall prospect in the state by Rivals.com coming out of Douglas MacArthur (Texas) High School.
- As a senior, he hauled in 56 passes for 887 yards and 11 touchdowns and earned USA Today, Super Prep and Prep Star first-team All-American honors. Added Super Prep Texas 120, All-State, All-Area and All-District 26-5A first-team accolades during his final prep season.
- Helped his high school basketball team to a state quarterfinals appearance, in addition to being a standout track and field athlete.
- Amaro is an avid San Antonio Spurs fan.
- Follow Amaro on Twitter: @J\_ACER22
- Follow Amaro on Instagram: @j\_acer22
- Born Jace Jordan Amaro on June 26, 1992 in Plano, Texas.

						JA	CE A	MAF	<b>RO'S</b>	GAMI	E-E	BY-G	AM	E					
2014 N.Y	2014 N.Y. Jets RECEIVING 2													RECEIVING					
Date		Орр.	W/L	P/S	No	Yds	Avg	Lg	TD	Date		Орр.	W/L	P/S	No	Yds	Avg	Lg	TD
Sept 7		Oak	W	S	2	7	3.5	4	0	Sept 11		Min	L	IA			_	_	
Sept 14	@	GB	L	р	1	6	6.0	6	0	Sept 18	@	Det	W	IA					
Sept 22		Chi	L	р	3	54	18.0	43	0	Sept 25		Oak	L	р	3	59	19.7	26	0
Sept 28		Det	L	р	5	58	11.6	21	0	Oct 2	@	Hou	L	р	0	0	0.0	-	0
Oct 5	@	SD	L	S	3	19	6.3	9	0	Oct 9	@	Mia							
Oct 12		Den	L	р	10	68	6.8	15	1	Oct 16		Cle							
Oct 16	@	NE	L	р	3	22	7.3	12	0	Oct 23		Ind							
Oct 26		Buf	L	S	5	51	10.2	20	0	Oct 27		Jax							
Nov 2	@	KC	L	р	0	0	0.0	-	0	Nov 6	@	SD							
Nov 9		Pit	W	р	2	6	3.0	5t	1	Nov 13		GB							
Nov 24	@	Buf	L	S	0	0	0.0	-	0	Nov 20	@	Ind							
Dec 1		Mia	L	IA						Nov 27	@	Chi							
Dec 7	@	Min	L	IA						Dec 11		Den							
Dec 14	@	Ten	W	р	1	20	20.0	20	0	Dec 18	@	KC							
Dec 21		NE	L	р	0	0	-	0	0	Dec 24	@	Jax							
Dec 28	@	Mia	W	р	3	34	11.3	17	0	Jan 1		Hou							
Totals			4-12	14/4	38	345	9.1	43	2	Totals			1-3	2/0	3	59	19.7	26	0
2015 N.Y	. Jets				RE	CEIVING													
Date		Орр.	W/L	P/S	No	Yds	Avg	Lg	TD										
			Pla	aced on inj	ured reserve	on Sept. 1, 2	015												
Totals			0-0	0/0	0	0	0.0	0	0										

	JACE AMARO'S NFL STATISTICS														
REGU	LAR SEASON				RECI	EIVING			RUSH						
Year	Team	GP	GS	No	Yds	Avg	Lg	TD	Att	Yds	Avg	Lg	TD		
2014	N.Y. Jets	14	4	38	345	9.1	43	2	0	0	-	0	0		
2015	N.Y. Jets	0	0		PI	aced on i	njured re	eserve							
2016 Tennessee		2	0	3	59	19.7	26	0	0	0	-	0	0		
NFL T	otals	16	4	41	404	9.9	43	2	0	0	-	0	0		

Single-Game Highs
Receptions - 10 vs. Denver (10/12/14)
Receiving Yards - 68 vs. Denver (10/12/14) Long Reception - 43 vs. Chicago (9/22/14) Touchdowns - 1 (Twice, last vs. Pittsburgh 11/9/14)



# 26 ANDREWS

RUNNING BACK • 5'10" • 225 LBS • COLLEGE: WESTERN KENTUCKY ACQUIRED: FREE AGENT - 2014 • NFL EXPERIENCE (NFL/TITANS): 3/3

HOMETOWN: FORT CAMPBELL, KY.

GAMES PLAYED/GAMES STARTED: 22/10 (PLAYOFFS: 0/0)



PRO: The Titans originally signed Antonio Andrews as a rookie free agent following the 2014 NFL Draft. The 5-foot-10-inch, 225-pounder spent the first seven weeks of his rookie season on the team's practice squad before being elevated to the 53-man roster on Oct. 21, 2014. In 2015, he led the Titans with 520 rushing yards. Andrews displays good vision and low center of gravity as a runner and provides depth in the Tennessee backfield.

#### **CAREER HIGHLIGHTS:**

- In 2015, Andrews led the Titans with 520 rushing yards on 143 carries (three touchdowns).
- He scored his first NFL touchdown on an eight-yard run against Indianapolis on Sept. 27, 2015.
- The former high school quarterback completed his first NFL touchdown pass at the New York Jets on Dec. 13, 2015, taking a direct snap and lofting a 41-yard touchdown pass to quarterback Marcus Mariota.

#### TITANS TIDBITS:

- Andrews was a highly touted dual-threat quarterback coming out of Fort Campbell (Ky.) High School.
- Antonio's father, Olan Andrews II, serves in the U.S. Army and was invited by the team to present the 12th Titan Sword of Honor prior to a Titans home game in 2015 (Nov. 15 vs. Carolina) as part of a Salute to Service celebration.
- Andrews is a golf enthusiast who plays whenever his schedule allows him time in the offseason.

#### **CAREER TRANSACTIONS:**

- The Enterprise, Ala., native was signed by the Titans as an undrafted free agent on May 12, 2014.
- Waived by the Titans on Aug. 30, 2014 and signed to the team's practice squad a day later.
- Signed by the Titans to the active roster from the practice squad on Oct. 21, 2014.

#### **SEASON RECAPS:**

#### 2016 (4/0):

- Against Minnesota (9/11), played as a reserve on special teams.
- At Detroit (9/18), saw action as a reserve on special teams and returned one kickoff for 15 yards.
- Against Oakland (9/25), played as a reserve on special teams and notched two special teams tackles on coverage units.
- At Houston (10/2), saw action as a reserve on special teams.

2015 (14/10): Appeared in 14 games with 10 starts at running back and led the team with 520 rushing yards. Was inactive for the first two contests. Registered a career-high 88 rushing yards on a career-best 19 carries at New Orleans (11/8/15). Scored his first career touchdown on an eight-yard run against Indianapolis (9/27/15). Made his first career NFL start at running back against Miami (10/18/15). Led or tied for the team lead in rushing yards eight times (vs. IND, vs. MIA, vs. ATL, at HOU, at NO, at JAX, vs. OAK, at NE). Led the team in receiving yards once (vs. BUF).

- Against Indianapolis (9/27), saw his first action of the season as a reserve at running back and led the team with 49 rushing yards on 12 carries with his first career touchdown. Caught one pass for 12 yards. Gave the Titans a 17-14 lead with an eight-yard touchdown run off left end with 9:51 left to play in the third quarter.
- Against Buffalo (10/11), played as a reserve at running back and carried the ball seven times for nine yards with a touchdown. Caught a career-

high three passes for a team-high 45 yards with a career-long of 23 yards. Hauled in a 23-yard reception on a screen pass in the second quarter. Gave the Titans a 10-0 lead with a one-yard touchdown plunge with 6:51 left to play in the third quarter.

- Against Miami (10/18), made his first career NFL start at running back and carried the ball nine times for 23 yards.
- Against Atlanta (10/25), played as a reserve at running back and led the team with 57 rushing yards on 10 carries.
- At Houston (11/1), started at running back and led the team with a then career-high 64 rushing yards on 16 carries. Set up the Titans' second field goal with a 28-yard jaunt off right end in the third quarter.
- At New Orleans (11/8), started and led the team with a career-high 88 rushing yards on 19 carries. Tied a career-long with a 23-yard reception.
   Kickstarted the Titans' second touchdown drive with two big plays: a 23-yard reception and a 38-yard run down to the Saints' 16-yard line in the second quarter.
- At Jacksonville (11/19), started at running back and led the team with 78 rushing yards on 15 carries. Hauled in two receptions for 16 yards.
- Against Oakland (11/29), started at running back and led the team with 32 rushing yards on 11 carries. Kept the Titans' fourth quarter touchdown drive alive with a 14-yard catch and run on third-and-11 in the fourth quarter.
- Against Jacksonville (12/6), started and rushed 13 times for 58 yards. Snared one reception for 10 yards. Kickstarted the Titans' second touchdown drive with a 22-yard run off right guard on the opening play of the series. Gave the Titans a 21-12 halftime advantage with a one-yard touchdown plunge with two seconds left in the second quarter.
- At N.Y. Jets (12/13), started at running back and rushed four times for eight yards. Completed his first career pass for a 41-yard touchdown. Took the direct snap and connected with a wide open Marcus Mariota for a 41-yard touchdown pass down the right sideline with 4:09 left to play in the third quarter.
- At New England (12/20), led the team with 45 rushing yards on 14 carries. Posted a career-high five catches for 25 yards.

**2014** (4/0): Played in four games as a reserve running back and kickoff returner during his rookie campaign. Caught two passes for 11 yards and returned five kickoffs for 110 yards. Was inactive for four games and did not play in another contest. Spent the first seven weeks of the season on the Titans' practice squad. Made his NFL debut at Philadelphia (11/23/14).

- Against Houston (10/26), was inactive.
- At Baltimore (11/9), was inactive.
- Against Pittsburgh (11/17), was inactive.
- At Philadelphia (11/23), made his NFL debut as a kickoff returner and brought back two kickoffs for 47 yards.
- At Houston (11/30), was inactive.
- Against N.Y. Giants (12/7), played as a reserve as the kick returner and returned three kickoffs for 63 yards.
- Against N.Y. Jets (12/14), did not play.
- At Jacksonville (12/18), saw action as a reserve on special teams.
- Against Indianapolis (12/28), played as a reserve at running back and caught two passes for 11 yards.

#### **COLLEGE:**

• During his four-year career at Western Kentucky, appeared in 42 games, starting 25 contests, including starts in his last 24 appearances. Notched 3,674 yards with 29 touchdowns on 618 carries (5.9 avg.). Scored 198 points on 33 total touchdowns and amassed 6,799 all-purpose yards, an average of 161.9 yards per game.

- As a senior (2013), started all 12 contests and rushed for 1,730 yards to break his own school record by two yards. Rushed for a career-high 16 touchdowns on 267 carries. Was named Sun Belt Conference Most Valuable Player and Offensive Player of the Year by The NFL Draft Report. Was a finalist for the Paul Hornung Award and Lee Roy Selmon Spirit Award and a semi-finalist for the Doak Walker Award.
- As a junior (2012), posted 1,728 yards on 304 carries, ranking third in the nation for rushing. Added 37 catches for 432 yards, 234 yards on 19 punt returns and 767 yards on 28 kickoff returns. Led the nation with 3,161 allpurpose yards, the second-highest total in a season by an NCAA Football Bowl Subdivision player.
- As a sophomore (2011), appeared in eight games as a reserve tailback, seeing most of his action on special teams. Used as a quarterback in the "wildcat" formation, but did not attempt any passes. Amassed 590 all-purpose yards consisting of 42 yards on 15 carries, 16 yards on two catches, 27 yards on four punt returns and 505 yards on 18 kickoff returns (28.0 avg.).
- As a freshman (2010), played in eight contests and gained 174 rushing yards and 37 receiving yards. Spent the bulk of his freshman season on special teams, averaging 21.6 yards as a kickoff returner and 4.8 yards on punt returns.
- · Majored in exercise science at Western Kentucky.

#### PERSONAL:

• Splits time between Nashville and Fort Campbell, Ky., and has two sons,

Tayte and Jaxon.

- Attended Fort Campbell (Ky.) High School and was a two-time All-District and All-Class 2A selection.
- Named the state of Kentucky's "Mr. Football" as a dual-threat quarterback during his senior season.
- Was also chosen as the Kentucky Gatorade Player of the Year after he led his team to their second consecutive state title in 2009. Compiled a 29-0 record as a starter during his last two prep seasons (team's only loss in 2008 came with Andrews sidelined).
- The two-time All-State and three-time Academic All-State selection was named MVP in both the 2008 and 2009 state championship games.
- Registered 1,597 yards rushing and threw for 1,667 yards during his final campaign.
- Lettered four times each in football, basketball and baseball, adding two more letters in track.
- On Twitter: @Salute2Dat5ive
- On Instagram: @aandrews26
- Born Antonio Tramaine Andrews on Aug. 17, 1992 in Enterprise, Ala.

2014 Ter	nes	see Tit	ans			RUS	HING				R	ECEIVI	NG		Dec 13	@	NYJ	L	S	4	8	2.0	4	0	I 1	6	6.0	6	0
Date		qqO	W/L	P/S	Att	Yds	Ava	La	TD	No	Yds	Avq	La	TD	Dec 20	@	NE	L	S	14	45	3.2	8	0	5	25	5.0	9	0
Oct 26		Hou	L	IA			J	-							Dec 27	_	Hou	L	S	2	1	0.5	1	0	0	0	-	0	0
Nov 9	@	Bal	L	IA											Jan 3	@	Ind	L	р	0	0	-	0	0	2	3	1.5	6	0
Nov 17		Pit	L	IA											Totals			3-13	14/10	143	520	3.6	38	3	21	174	8.3	23	0
Nov 23	@	Phi	L	р	0	0	-	0	0	0	0	-	0	0															
Nov 30	@	Hou	L	ΙÀ											2016 Ter	nes	see Tit	ans			RUS	SHING				RI	ECEIVII	NG	
Dec 7		NYG	L	р	0	0	-	0	0	0	0	-	0	0	Date		Opp	W/L	P/S	Att	Yds	Avg	Lg	TD	No	Yds	Avg	Lg	TD
Dec 14		NYJ	LD	NP											Sept 11		Min	L	р	0	0	-	0	0	0	0	-	0	0
Dec 18	@	Jax	L	р	0	0	-	0	0	0	0	-	0	0	Sept 18	@	Det	W	p p	0	0	-	0	0	0	0	-	0	0
Dec 28		Ind	L	p	0	0	-	0	0	2	11	5.5	6	0	Sept 25		Oak	L	p	0	0	-	0	0	0	0	-	0	0
Totals			0-9	4/0	0	0		0	0	2	11	5.5	6	0	Oct 2	@	Hou	L	p	0	0	-	0	0	0	0	-	0	0
															Oct 9	@	Mia												
2015 Ter	nes	see Tit	ans			RUS	HING				R	ECEIVI	NG		Oct 16		Cle												
Date		Opp	W/L	P/S	Att	Yds	Avg	Lg	TD	No	Yds	Avg	Lg	TD	Oct 23		Ind												
Sept 13	@	TB	W	IA			_					_	-		Oct 27		Jax												
Sept 20	@	Cle	L	IA											Nov 6	@	SD												
Sept 27		Ind	L	p	12	49	4.1	13	1	1	12	12.0	12	0	Nov 13		GB												
Oct 11		Buf	L	p	7	9	1.3	5	1	3	45	15.0	23	0	Nov 20	@	Ind												
Oct 18		Mia	L	S	9	23	2.6	8	0	1	2	2.0	2	0	Nov 27	@	Chi												
Oct 25		Atl	L	p	10	57	5.7	17	0	0	0	-	0	0	Dec 11		Den												
Nov 1	@	Hou	L	S	16	64	4.0	28	0	3	18	6.0	10	0	Dec 18	@	KC												
Nov 8	@	NO	W	S	19	88	4.6	38	0	1	23	23.0	23	0	Dec 24	@	Jax												
Nov 15		Car	L	S	11	8	0.7	6	0	0	0	-	0	0	Jan 1		Hou												
Nov 19	@	Jax	L	S	15	78	5.2	26	0	2	16	8.0	13	0	Totals			1-3	4/0	0	0		0	0	0	0	-	0	0
Nov 29		Oak	L	S	11	32	2.9	11	0	1	14	14.0	14	0															
			W	S	13	58	4.5	22		1	10	10.0																	

REGU	LAR SEASON				RUSI	HING			RECEIVING								
Year	Team	GP	GS	No Yds Avg Lg TD				TD	Att	Yds	Avg	Lg	TD				
2014	Tennessee	4	0	0	0	-	0	0	2	11	5.5	6	0				
2015	Tennessee	14	10	143	520	3.6	38	3	21	174	8.3	23	0				
2016	Tennessee	4	0	0	0	-	0	0	0	0	-	0	0				

38

3.6

ANTONIO ANDREWS' NFL STATISTICS

#### **Single-Game Highs**

**NFL Totals** 

Rushing Attempts - 19 at New Orleans (11/8/15)

22

10 143

520

Rushing Yards - 88 at New Orleans (11/8/15)

Long Rush - 38 at New Orleans (11/8/15)

Rushing Touchdown - 1 (Three times, last vs. Jacksonville 12/6/15)

Receptions - 5 at New England (12/20/15)

Receiving Yards - 45 vs. Buffalo (10/11/15)

Long Reception - 23 (Twice, last at New Orleans 11/8/15)

## 3 **Additional Statistics**

Kickoff Returns - 2 returns for 47 yards (at Philadelphia, 11/23/14); 3 returns for 63 yards (vs. N.Y. Giants, 12/7/14); 1 return for 15 yards (at Detroit, 9/18/16)

185

13.8

23


0

Tackles - 1 (2014), 1 (2015)

Passing - 1 for 1 for 41 yards and a touchdown (at N.Y. Jets, 12/13/15)

Special Teams Tackles - 2 (2016)

23





PRO: The Titans claimed outside linebacker David Bass off waivers prior to the start of the 2015 regular season. In his first season with the club, he set career highs by playing in 16 games and recording seven starts. The 6-foot-4-inch, 256-pounder adds size and speed to the Titans outside linebacker unit. The Missouri Western State product was originally a seventh-round pick of the Oakland Raiders in 2013 and spent his previous two seasons as a member of the Chicago Bears.

#### **CAREER HIGHLIGHTS:**

- As a rookie in 2013, Bass saw action in 12 games and recorded 23 tackles, a sack and an interception.
- In 2014, Bass played in eight games and tallied nine tackles, three sacks and a forced fumble.
- In 2015, Bass played in all 16 games for the first time in his career and recorded career highs with seven starts and 42 tackles.

#### TITANS TIDBITS:

- Bass became only the fifth player from Missouri Western State to reach the NFL.
- He is interested in a career as a detective once his playing days are over.
- Bass took a memorable week-long trip to Costa Rica in 2015. During the 2016 offseason, he traveled to the Pro Athletes Outreach (PAO) conference in Colorado.
- He and his wife, Jahnene, were high school sweethearts. They were married during the 2016 offseason.

#### **CAREER TRANSACTIONS:**

- The St. Louis, Mo., native was originally selected by the Oakland Raiders in the seventh round (233rd overall) of the 2013 NFL Draft.
- Released by the Raiders on Aug. 31, 2013.
- Claimed by the Chicago Bears off waivers from the Raiders on Sept. 1, 2013.
- Released by the Bears on Oct. 7, 2014 and signed to the team's practice squad a day later.
- Signed by the Bears to their active roster from their practice squad on Nov. 3, 2014.
- Released by the Bears on Sept. 5, 2015.
- Claimed by the Titans off waivers from the Bears on Sept. 6, 2015.

#### **SEASON RECAPS:**

#### 2016 (4/0 - Tennessee):

- Against Minnesota (9/11), played as a reserve outside linebacker and on special teams.
- At Detroit (9/18), saw significant action as a reserve at outside linebacker and posted a tackle and a quarterback pressure.
- Against Oakland (9/25), played as a reserve at outside linebacker and tallied a tackle. Notched a special teams tackle on coverage units.
- At Houston (10/2), saw action as a reserve at outside linebacker and recorded two tackles. Ended a Texans' drive and gave the Titans' offense the ball back by stuffing Jay Prosch for no gain on a fourth-and-one rush up the middle in the fourth quarter.

**2015 (16/7 - Tennessee):** Appeared in all 16 games for the first time in his career with seven starts at outside linebacker. Registered a career-best 42 tackles, 1.5 sacks, an interception, nine quarterback pressures, five tackles for loss, five passes defensed and two fumble recoveries. Finished fifth on the team with eight special teams tackles. Collected a career-high seven tackles at Indianapolis (1/3/15). Tied for the team lead in tackles once in 2015 (at JAX). Tied for the team lead in quarterback pressures once (vs.

OAK). Led the team in sacks once (at IND). Led or tied for the team lead in tackles for loss three times (at NE, vs. HOU, at IND). Tied for the team lead in passes defensed twice (vs. JAX, at NYJ). Tied for the team lead in special teams tackles twice (vs. BUF, vs. CAR).

- Against Atlanta (10/25), played as a reserve at outside linebacker and recorded his second career interception. Set up the Titans' touchdown by deflecting a Matt Ryan pass into the air and then intercepting it and returning the ball to the Falcons' 19-yard line in the second quarter.
- Against Carolina (11/15), saw action as a reserve at outside linebacker and tallied two tackles, including a half sack, a stop for loss and a quarterback pressure. Posted a special teams tackle on coverage units. Combined with Avery Williamson to drop Cam Newton for a nine-yard sack late in the third quarter. Stuffed Jonathan Stewart for a one-yard loss on a rush off right guard in the fourth quarter.
- At Jacksonville (11/19), started at outside linebacker and tied for the team lead with a career-high six tackles with a fumble recovery and a quarterback pressure. Recovered a Blake Bortles fumble on a third-andone rush that was forced by Brian Orakpo at the Titans' 45-yard line in the second stanza.
- At N.Y. Jets (12/13), started at outside linebacker and amassed six tackles, a quarterback pressure and a pass defensed. Batted down a pass intended for Brandon Marshall in the second quarter.
- At New England (12/20), started at outside linebacker and tallied five tackles, including two stops for loss and a quarterback pressure. Stuffed Brandon Bolden for a one-yard loss on a rush off right end. Stopped James White for a two-yard loss on a short pass in the second quarter.
- Against Houston (12/27), started at outside linebacker and notched six tackles, including a stop for loss and a fumble recovery. Recovered a fumble that was forced by J.R. Tavai on a five-yard sack in the second quarter.
- At Indianapolis (1/3), started at outside linebacker and recorded a career-high seven tackles, including a sack, a stop for loss and two quarterback pressures. Combined with Angelo Blackson to stuff Frank Gore for no gain on a rush up the middle in the opening stanza. Halted a Colts' drive by sacking Josh Freeman for a seven-yard loss on third-and-one on the first play of the fourth quarter.

2014 (8/1 - Chicago): Appeared in eight contests with one start for the Bears and recorded nine tackles, including three sacks, a stop for loss, a forced fumble and three quarterback pressures. His three sacks ranked third amongst Bears defensive ends. Had a sack in each of the Bears last two regular season contests as his role expanded due to injuries at defensive end. Was inactive for three games and did not play in two contests. Was not on active roster for three games after being waived Oct. 7 and added to practice squad on Oct. 8. Was elevated back to active roster Nov. 3 where he spent the remainder of the season.

- Against Tampa Bay (11/23), notched a sack and a forced fumble.
- Against Detroit (12/21), posted two solo tackles, including a sack.
- At Minnesota (12/28), started and collected four tackles and a sack.

**2013 (12/1 - Chicago):** Appeared in 12 games with one start for the Bears and collected 23 tackles, including a sack, 2.5 tackles for loss, an interception and two passes defensed. Was inactive for the first four contests of the season.

- Against New Orleans (10/6), made his NFL debut and notched a tackle.
- Against Detroit (11/10), made his first career start and posted three stops, including a tackle for loss.
- Against Baltimore (11/17), registered a career-high five tackles and returned an interception 24 yards for first NFL touchdown.

• At St. Louis (11/24), notched his first career sack.

### COLLEGE:

- Played four years at Missouri Western State and collected a schoolrecord 40.5 sacks during collegiate career. Started 50 consecutive games to set a school record and earned All-American honors following both junior and senior seasons.
- As a senior, was one of eight finalists for the Gene Upshaw Award, presented to the top lineman in Division II. Was named first-team All-MIAA, earned second-team AP Little-American, second-team Daktronics All-American and third-team Beyond Sports College Network All-American honors. Played in East-West Shrine Game.
- As a junior, garnered various honors, including first-team All-American (Don Hansen), first-team Daktronics All-American, AP Little-American and first-team All-MIAA.
- Named the 2009 Mineral Water Bowl Defensive MVP after recording seven tackles, 2.5 tackles for loss, 1.5 sacks, a fumble recovery and an interception
- Majored in criminal justice at Missouri Western State.

- Married to Jahnene, the couple splits time between Nashville and St. Louis. Mo.
- Attended University City (St. Louis, Mo.) High School and was a threesport athlete, participating in football, basketball and track and field.

- Was a second-team all-conference selection as a tight end and defensive end and earned the Fab-25 Demetrius Johnson football award for defensive line in Missouri and Illinois.
- Captained both his high school football and basketball teams as a junior and senior. Was also an all-metro selection in football and basketball.
- On Twitter and Instagram: @dbass91
- Born David Bass on Sept. 11, 1990 in St. Louis, Mo.

											D	A	V	D	) <u>[</u>	BA	S	<b>5' (</b>	MA	<b>E-B</b>	<b>Y-</b> (	GA	M	Ξ													
2013 Ch	cago Be	ars																	2015 Te	nessee .	Titans																
Date	Орр			Tot S	olo A	Asst	Sk	- Yds	QBP	TFL	Int-	· Yds	-TD	) PD	FF	FR-	Yds	SpT	Date	Орр	W/L	P/S	Tot S	olo A	sst	Sk	- Yds	QBP	TFL	Int-	Yds -	TD	PD	FF	FR-	Yds	SpT
Sept 8	Cin	W																	Sept 13	@ TB	W	р	0	0	0	0.0	0.0	0	0	0	0	0	0	0	0	0	1
Sept 15	Min	W	IA																Sept 20	@ Cle	L	p	0	0	0	0.0	0.0	0	0	0	0	0	0	0	0	0	0
Sept 22	@ Pit	W	IA																Sept 27	Ind	L	p	0	0	0	0.0	0.0	0	0	0	0	0	0	0	0	0	0
Sept 29	@ Det	L	IA																Oct 11	Buf	L	p	0	0	0	0.0	0.0	0	0	0	0	0	0	0	0	0	1
Oct 6	NO	L	р	1	1	0	0.0	0.0	0	0	0	0	(	) (	0	0	0	0	Oct 18	Mia	L	p	1	1	0	0.0	0.0	0	0	0	0	0	0	0	0	0	0
Oct 10	NYG	W	р	2	2	0	0.0	0.0	0	0	0	0	(	) (	0	0	0	0	Oct 25	Atl	L	p	0	0	0	0.0	0.0	0	0	1	8	0	1	0	0	0	0
Oct 20	@ Was	L	р	1	0	1	0.0	0.0	0	1	0	0	0	) (	0	0	0	0	Nov 1	@ Hou	L	p .	0	0	0	0.0	0.0	0	0	0	0	0	0	0	0	0	1
Nov 4	@ GB	W	р	2	1	1	0.0	0.0	0	0	0	0	(	) (	0	0	0	0	Nov 8	@ NO	W	p	2	1	1	0.0	0.0	0	0	0	0	0	0	0	0	0	2
Nov 10	Det	L	S	3	0	3	0.0	0.0	0	1	0	0	0	) (	0	0	0	0	Nov 15	Car	L	р	2	1	1	0.5	4.5	1	1	0	0	0	0	0	0	0	1
Nov 17	Bal	W	р	5	2	3	0.0	0.0	0	0	1	24	1	1	0	0	0	0	Nov 19	@ Jax	L	Ś	6	4	2	0.0	0.0	1	0	0	0	0	0	0	1	0	0
Nov 24	@ StL	L	p	1	0	1	1.0	9.0	0	0	0	0	0	) (	0	0	0	0	Nov 29	Oak	L	S	4	2	2	0.0	0.0	2	0	0	0	0	1	0	0	0	2
Dec 1	@ Min	L	p	2	0	2	0.0	0.0	0	0.5	0	0	0	) (	0	0	0	0	Dec 6	Jax	W	S	3	2	1	0.0	0.0	1	0	0	0	0	2	0	0	0	0
Dec 9	Dal	W	p	1	1	0	0.0	0.0	0	0	0	0	(	) (	0	0	0	0	Dec 13	@ NYJ	L	S	6	0	6	0.0	0.0	1	0	0	0	0	1	0	0	0	0
Dec 15	@ Cle	W	p	1	0	1	0.0	0.0	0	0	0	0	(	) (	0	0	0	0	Dec 20	@ NE	L	S	5	4	1	0.0	0.0	1	2	0	0	0	0	0	0	0	0
Dec 22	@ Phi	L	p	2	2	0	0.0	0.0	0	0	0	0	(	) (	0	0	0	0	Dec 27	Hou	L	S	6	5	1	0.0	0.0	0	1	0	0	0	0	0	1	0	0
Dec 29	GB	L	p	2	0	2	0.0	0.0	0	0	0	0	(	) 1	0	0	0	0	1 0	@ Ind	1	S	7	3	4	1.0	7.0	2	1	0	٥	0	0	0	0	0	
																	U	U	Jan 3														U				0
Totals		8-8	12/1	23	9	14	1.0	9.0	0	2.5	1	24	- 1		_	0	0	0	Jan 3 Totals	e iliu	3-13		42		19	1.5	11.5	9	5	1	8	0	5	0	2	0	<b>8</b>
2014 Ch Date Sept 7	<b>Opp</b> Buf	ars W/L L	P/S						0 QBP		·			2	0	0 FR	0	0	Totals  2016 Tell Date Sept 11	nessee ' Opp Min	Fitans W/L	<b>P/S</b>		23	19 sst	1.5 Sk 0.0	11.5 - Yds 0.0	9	·	1 Int-	·	0	5	<b>0 FF</b> 0	<b>2 FR</b> - 0	<b>0 Yds</b> 0	8 <b>SpT</b> 0
2014 Ch Date Sept 7 Sept 14	Opp Buf @ SF	ars W/L L W	P/S IA IA								·			2	0	0 FR	0	0	2016 Tel Date Sept 11 Sept 18	onnessee Opp Min @ Det	Γitans W/L	<b>P/S</b> p p	Tot S	23 Solo A	19 sst	1.5 Sk 0.0 0.0	11.5 - Yds 0.0 0.0	9 QBP 0 1	·	1 Int-	·	0	5	<b>FF</b> 0 0	<b>FR</b> -0000	0 Yds 0 0	8 SpT 0 0
2014 Ch Date Sept 7 Sept 14 Sept 22	Opp Buf @ SF @ NYJ	ars W/L L W	P/S IA IA ONP	Tot S	olo /	Asst	Sk	- Yds	QBP	TFL	Int-	- Yds	-TD	PD	FF		0 · Yds	0 SpT	2016 Tel Date Sept 11 Sept 18 Sept 25	Opp Min @ Det Oak	Fitans W/L L W L	<b>P/S</b> P P P	Tot 5	23 Solo A	19 sst 0 0 1	1.5 Sk 0.0 0.0 0.0	11.5 - Yds 0.0 0.0 0.0	9 QBP 0 1 0	·	1 Int- 0 0	Yds -	0 TD 0 0	5 PD 0 0	<b>FF</b> 0 0 0	<b>FR</b> -000000000000000000000000000000000000	<b>Yds</b> 0 0 0 0	<b>SpT</b> 0 0 1
2014 Ch Date Sept 7 Sept 14 Sept 22 Sept 28	Opp Buf @ SF @ NYJ GB	ars W/L L W WD	P/S IA IA ONP p								·		-TD	PD	FF	0 FR-	0	0	2016 Tel Date Sept 11 Sept 18 Sept 25 Oct 2	Opp Min @ Det Oak @ Hou	Fitans W/L	<b>P/S</b> p p	Tot S	23 Solo A	19 sst	1.5 Sk 0.0 0.0	11.5 - Yds 0.0 0.0	9 QBP 0 1	·	1 Int- 0 0 0	·	0	5	<b>FF</b> 0 0	<b>FR</b> -0000	0 Yds 0 0	<b>SpT</b> 0 0
2014 Ch Date Sept 7 Sept 14 Sept 22 Sept 28 Oct 5	Opp Buf @ SF @ NYJ GB @ Car	W/L W WD L L	P/S IA IA ONP p	Tot S	olo /	Asst	Sk	- Yds	<b>QBP</b>	TFL 0	Int-	- Yds	-TD	PD	FF		0 · Yds	0 SpT	2016 Tel Date Sept 11 Sept 18 Sept 25 Oct 2 Oct 9	Opp Min @ Det Oak @ Hou @ Mia	Fitans W/L L W L	<b>P/S</b> P P P	Tot 5	23 Solo A	19 sst 0 0 1	1.5 Sk 0.0 0.0 0.0	11.5 - Yds 0.0 0.0 0.0	9 QBP 0 1 0	·	1 Int- 0 0 0	Yds -	0 TD 0 0	5 PD 0 0	<b>FF</b> 0 0 0	<b>FR</b> -000000000000000000000000000000000000	<b>Yds</b> 0 0 0 0	<b>SpT</b> 0 0 1
2014 Ch Date Sept 7 Sept 14 Sept 22 Sept 28 Oct 5 Oct 12	Opp Buf @ SF @ NYJ GB @ Car @ Atl	W/L W WC L L U	P/S IA IA ONP p	Tot S	olo /	Asst	Sk	- Yds	QBP	TFL 0	Int-	- Yds	-TD	PD	FF		0 · Yds	0 SpT	Z016 Tel Date Sept 11 Sept 18 Sept 25 Oct 2 Oct 9 Oct 16	onessee Opp Min @ Det Oak @ Hou @ Mia Cle	Fitans W/L L W L	<b>P/S</b> P P P	Tot 5	23 Solo A	19 sst 0 0 1	1.5 Sk 0.0 0.0 0.0	11.5 - Yds 0.0 0.0 0.0	9 QBP 0 1 0	·	1 Int- 0 0 0	Yds -	0 TD 0 0	5 PD 0 0	<b>FF</b> 0 0 0	<b>FR</b> -000000000000000000000000000000000000	<b>Yds</b> 0 0 0 0	<b>SpT</b> 0 0 1
2014 Ch Date Sept 7 Sept 14 Sept 22 Sept 28 Oct 5 Oct 12 Oct 19	Opp Buf @ SF @ NYJ GB @ Car @ Atl Mia	W/L W WC L L W	P/S IA IA ONP p	Tot S	olo <i>i</i>	Asst 0	<b>Sk</b>	- Yds 0.0	QBP 0 Release	TFL 0	0 7, 20	0 0	- <b>TD</b>	) PC	<b>FF</b>		0 · Yds	0 SpT	Z016 Tel Date Sept 11 Sept 18 Sept 25 Oct 2 Oct 9 Oct 16 Oct 23	onessee Opp Min @ Det Oak @ Hou @ Mia Cle	Fitans W/L L W L	<b>P/S</b> P P P	Tot 5	23 Solo A	19 sst 0 0 1	1.5 Sk 0.0 0.0 0.0	11.5 - Yds 0.0 0.0 0.0	9 QBP 0 1 0	·	1 Int- 0 0 0	Yds -	0 TD 0 0	5 PD 0 0	<b>FF</b> 0 0 0	<b>FR</b> -000000000000000000000000000000000000	<b>Yds</b> 0 0 0 0	<b>SpT</b> 0 0 1
2014 Ch Date Sept 7 Sept 14 Sept 22 Sept 28 Oct 5 Oct 12 Oct 19 Oct 26	Opp Buf @ SF @ NYJ GB @ Car @ Atl Mia @ NE	W/L W WD L L D W	P/S IA IA DNP p DNP	Tot S	olo <i>i</i>	Asst 0	<b>Sk</b>	- Yds 0.0	<b>QBP</b>	TFL 0	0 7, 20	0 0	- <b>TD</b>	) PC	<b>FF</b>		0 · Yds	0 SpT	Z016 Tel Date Sept 11 Sept 18 Sept 25 Oct 2 Oct 9 Oct 16 Oct 23 Oct 27	Min @ Det Oak @ Hou @ Mia Cle Ind	Fitans W/L L W L	<b>P/S</b> P P P	Tot 5	23 Solo A	19 sst 0 0 1	1.5 Sk 0.0 0.0 0.0	11.5 - Yds 0.0 0.0 0.0	9 QBP 0 1 0	·	1 Int- 0 0 0	Yds -	0 TD 0 0	5 PD 0 0	<b>FF</b> 0 0 0	<b>FR</b> -000000000000000000000000000000000000	<b>Yds</b> 0 0 0 0	<b>SpT</b> 0 0 1
2014 Ch Date Sept 7 Sept 14 Sept 22 Sept 28 Oct 5 Oct 12 Oct 19 Oct 26 Nov 9	Opp Buf @ SF @ NYJ GB @ Car @ Atl Mia @ NE @ GB	W/L W WC L L C W L	P/S IA IA ONP p ONP	Tot S	0	Asst 0	Sk 0.0	0.0 F	QBP 0 Release	TFL 0 ed Oct. active	0 7, 20	0 0	- <b>TD</b>	) PC	<b>FF</b> 0	0	• Yds	0 <b>SpT</b> 0	Z016 Terms 2016 Terms 2016 Terms 2016 Terms 2017 11 Sept 18 Sept 25 Oct 2 Oct 9 Oct 16 Oct 23 Oct 27 Nov 6	Min @ Det Oak @ Hou @ Mia Cle Ind Jax @ SD	Fitans W/L L W L	<b>P/S</b> P P P	Tot 5	23 Solo A	19 sst 0 0 1	1.5 Sk 0.0 0.0 0.0	11.5 - Yds 0.0 0.0 0.0	9 QBP 0 1 0	·	1 Int-	Yds -	0 TD 0 0	5 PD 0 0	<b>FF</b> 0 0 0	<b>FR</b> -000000000000000000000000000000000000	<b>Yds</b> 0 0 0 0	<b>SpT</b> 0 0 1
2014 Ch Date Sept 7 Sept 14 Sept 22 Sept 28 Oct 5 Oct 12 Oct 19 Oct 26 Nov 9 Nov 16	Opp Buf @ SF @ NYJ GB @ Car @ Atl Mia @ NE @ GB Min	ars W/L W WC L L C W L L U W	P/S IA IA ONP p ONP	Tot S	olo <i>i</i>	0 0	0.0 from 0.0	- Yds  0.0  For the practical content of the p	QBP 0 Release	TFL 0	0 7, 20	0 0	- <b>TD</b>	) PC	<b>FF</b>		0 · Yds	0 SpT 0	Z016 Tel Date Sept 11 Sept 18 Sept 25 Oct 2 Oct 2 Oct 16 Oct 23 Oct 27 Nov 6 Nov 13	Min @ Det Oak @ Hou @ Mia Cle Ind Jax @ SD GB	Fitans W/L L W L	<b>P/S</b> P P P	Tot 5	23 Solo A	19 sst 0 0 1	1.5 Sk 0.0 0.0 0.0	11.5 - Yds 0.0 0.0 0.0	9 QBP 0 1 0	·	1 Int- 0 0 0	Yds -	0 TD 0 0	5 PD 0 0	<b>FF</b> 0 0 0	<b>FR</b> -000000000000000000000000000000000000	<b>Yds</b> 0 0 0 0	<b>SpT</b> 0 0 1
2014 Ch Date Sept 7 Sept 14 Sept 22 Sept 28 Oct 5 Oct 12 Oct 19 Oct 26 Nov 9 Nov 16 Nov 23	Opp Buf @ SF @ NYJ GB @ Car @ Atl Mia @ NE @ GB Min TB	ars W/L W WC L L C W L L U W W W W W W W W W W W W W W W W	P/S IA IA DNP p DNP	Tot S	0 S 0 1	0 0 1 1 0	0.0 from 0.0 1.0	0.0 Fthe practice 0.0 22.0	QBP 0 Release	0 dd Oct.	0 7, 20	0 0	- <b>TD</b>	) PC	<b>FF</b> 0	0	0 · Yds	0 SpT 0	Z016 Tel Date Sept 11 Sept 18 Sept 25 Oct 2 Oct 9 Oct 16 Oct 23 Oct 27 Nov 6 Nov 13 Nov 20	Min @ Det Oak @ Hou @ Mia Cle Ind Jax @ SD GB @ Ind	Fitans W/L L W L	<b>P/S</b> P P P	Tot 5	23 Solo A	19 sst 0 0 1	1.5 Sk 0.0 0.0 0.0	11.5 - Yds 0.0 0.0 0.0	9 QBP 0 1 0	·	1 Int- 0 0 0 0	Yds -	0 TD 0 0	5 PD 0 0	<b>FF</b> 0 0 0	<b>FR</b> -000000000000000000000000000000000000	<b>Yds</b> 0 0 0 0	<b>SpT</b> 0 0 1
2014 Ch Date Sept 7 Sept 14 Sept 22 Sept 28 Oct 5 Oct 12 Oct 19 Oct 26 Nov 9 Nov 16 Nov 23 Nov 27	Opp Buf @ SF @ NYJ GB @ Car @ Atl Mia @ NE @ GB Min TB @ Det	ars W/L L W U L L U W L L L W W L L L	P/S IA IA DNP p DNP	Tot S	0 0 0 1 0	0 0	0.0 from 0.0 1.0 0.0	0.0 F the prac 0.0 22.0 0.0	QBP  0 Release ctice to 0 0 0	0 dd Oct.	0 7, 20	0 0	- <b>TD</b>	) PC	0 FFF 0 0 0 15 0 0 0 1 1 0 0 0 0 0 0 0 0 0 0	0	0 0 0 0 0	0 SpT 0	2016 Tel Date Sept 11 Sept 18 Sept 25 Oct 2 Oct 9 Oct 16 Oct 23 Oct 27 Nov 6 Nov 13 Nov 20 Nov 27	Min @ Det Oak @ Hou @ Mia Cle Ind Jax @ SD GB @ Ind @ Chi	Fitans W/L L W L	<b>P/S</b> P P P	Tot 5	23 Solo A	19 sst 0 0 1	1.5 Sk 0.0 0.0 0.0	11.5 - Yds 0.0 0.0 0.0	9 QBP 0 1 0	·	1 Int- 0 0 0	Yds -	0 TD 0 0	5 PD 0 0	<b>FF</b> 0 0 0	<b>FR</b> -000000000000000000000000000000000000	<b>Yds</b> 0 0 0 0	<b>SpT</b> 0 0 1
2014 Ch Date Sept 7 Sept 14 Sept 22 Sept 28 Oct 5 Oct 12 Oct 19 Oct 26 Nov 9 Nov 16 Nov 23 Nov 27 Dec 4	Opp Buf @ SF @ NYJ GB @ Car @ Atl Mia @ NE @ GB Min TB @ Det Dal	W/L W WC L L W W L L L U W L L L U W L L L W W L L L W W U L L W W W L L L W W W L L L W W W L L L W W W L L L W W W L L L W W W L L L W W W L L L W W W L L L W W W L L L W W W L L L W W W L L L W W W L L L W W W L L L W W W L L L W W W L L L W W W L L L W W W L L L W W W L L L W W W L L L W W W L L L W W W L L L W W W L L L W W W L L L W W W L L L W W W L L L W W W L L L W W W W L L L W W W W L L L W W W W L L L W W W W L L L W W W W L L L W W W W L L L W W W W L L L W W W W L L L W W W W W W W W W W W W W W W W W W W W	P/S IA IA IA DNP P DNP IA P P P P	0 0 1 1 1 0 1 1	0 0 0 1 0 0	0 0 1 0 0	0.0 from 0.0 1.0 0.0 0.0	- Yds  0.0  Fthe practical control of the prac	QBP  0 Release ctice to 0 0 0 0	0 dd Oct.	0 7, 20	0 0	- <b>TD</b>	) PC	<b>FF</b> 0	0	0 0 0 0 0 0 0	0 SpT 0	2016 Tel Date Sept 11 Sept 18 Sept 25 Oct 2 Oct 9 Oct 16 Oct 23 Oct 27 Nov 6 Nov 13 Nov 20 Nov 27 Dec 11	Min @ Det Oak @ Hou @ Mia Cle Ind Jax @ SD GB @ Ind @ Chi Den	Fitans W/L L W L	<b>P/S</b> P P P	Tot 5	23 Solo A	19 sst 0 0 1	1.5 Sk 0.0 0.0 0.0	11.5 - Yds 0.0 0.0 0.0	9 QBP 0 1 0	·	1 Int- 0 0 0 0	Yds -	0 TD 0 0	5 PD 0 0	<b>FF</b> 0 0 0	<b>FR</b> -000000000000000000000000000000000000	<b>Yds</b> 0 0 0 0	<b>SpT</b> 0 0 1
2014 Ch Date Sept 7 Sept 14 Sept 22 Sept 28 Oct 5 Oct 12 Oct 19 Oct 26 Nov 9 Nov 16 Nov 23 Nov 27 Dec 4 Dec 15	Opp Buf @ SF @ NYJ GB @ Car @ Atl Mia @ NE @ GB Min TB @ Det Dal NO	W/L  W W U L L W W L L L U W L L L L U W L L L L	P/S IA IA DNP P DNP  IA P P P P P	Tot S	0 0 0 1 0 0	0  dignec	0.0 0.0 1 from 0.0 0.0 0.0 0.0 0.0	0.0 F the practice of the prac	QBP  0 Release	0 dd Oct active	0 7, 20	0 0	Nov.	. 3, 2	0015 FFF 0 0 0 0 1 0 0 0 0 0 0 0 0 0 0 0 0 0	0 0 0 0 0 0 0	0 • Yds 0	0 SpT 0	2016 Tet Date Sept 11 Sept 18 Sept 25 Oct 2 Oct 9 Oct 16 Oct 23 Oct 27 Nov 6 Nov 13 Nov 20 Nov 27 Dec 11 Dec 18	Min @ Det Oak @ Hou @ Mia Cle Ind Jax @ SD GB @ Ind @ Chi Den @ KC	Fitans W/L L W L	<b>P/S</b> P P P	Tot 5	23 Solo A	19 sst 0 0 1	1.5 Sk 0.0 0.0 0.0	11.5 - Yds 0.0 0.0 0.0	9 QBP 0 1 0	·	1 Int- 0 0 0 0	Yds -	0 TD 0 0	5 PD 0 0	<b>FF</b> 0 0 0	<b>FR</b> -000000000000000000000000000000000000	<b>Yds</b> 0 0 0 0	<b>SpT</b> 0 0 1
2014 Ch Date Sept 7 Sept 14 Sept 22 Sept 28 Oct 5 Oct 12 Oct 19 Oct 26 Nov 9 Nov 16 Nov 23 Nov 27 Dec 4 Dec 15 Dec 21	Opp Buf @ SF @ NYJ GB @ Car @ Atl Mia @ NE @ GB Min TB @ Det Dal NO Det	W/L L L W W L L L L L L L L L L L L L L	P/S IA IA IA NP P P P P P P P P	Tot S	0 0 S 0 1 0 0 0 0 2	0 0 1 0 0 0 0 0 0 0 0 0 0 0 0 0 0 0 0 0	0.0 1 from 0.0 1.0 0.0 0.0 1.0 1.0 1.0	0.0 F the practice of the prac	QBP  0 Release 0 0 0 0 0 0 0 0	0 dd Oct activee 0 0 0 0.5 0 0 0	0 7, 200 roste	0 0 015 er on 0 0 0 0	Nov.	. 3, 2	015 FFF 0 0 0 0 0 0 0 0 0 0 0 0 0 0 0 0 0	0	0 0 0 0 0 0 0 0 0 0	0 SpT 0	Totals  2016 Ter Date Sept 11 Sept 18 Sept 25 Oct 2 Oct 9 Oct 16 Oct 23 Oct 27 Nov 6 Nov 13 Nov 20 Nov 27 Dec 11 Dec 18 Dec 24	mnessee Opp Min @ Det Oak @ Hou @ Mia Cle Ind Jax @ SD GB @ Ind @ Chi Den @ KC @ Jax	Fitans W/L L W L	<b>P/S</b> P P P	Tot 5	23 Solo A	19 sst 0 0 1	1.5 Sk 0.0 0.0 0.0	11.5 - Yds 0.0 0.0 0.0	9 QBP 0 1 0	·	1 Int- 0 0 0 0	Yds -	0 TD 0 0	5 PD 0 0	<b>FF</b> 0 0 0	<b>FR</b> -000000000000000000000000000000000000	<b>Yds</b> 0 0 0 0	<b>SpT</b> 0 0 1
2014 Ch Date Sept 7 Sept 14 Sept 22 Sept 28 Oct 5 Oct 12 Oct 19 Oct 26 Nov 9 Nov 16 Nov 23 Nov 27	Opp Buf @ SF @ NYJ GB @ Car @ Atl Mia @ NE @ GB Min TB @ Det Dal NO	ars W/L W WC L L C W L L L L L L L L L L L L L	P/S IA IA DNP P DNP  IA P P P P P	Tot S	0 0 0 1 0 0	0  dignec	0.0 0.0 1 from 0.0 0.0 0.0 0.0 0.0	0.0 F the practice of the prac	QBP  0 Release	0 dd Oct active	0 7, 20	0 0	Nov.	. 3, 2 ) PC	0 FFF 0 0 0 0 15 0 0 0 0 0 0 0 0 0 0 0 0 0 0	0 0 0 0 0 0 0	0 • Yds 0	0 SpT 0	2016 Tet Date Sept 11 Sept 18 Sept 25 Oct 2 Oct 9 Oct 16 Oct 23 Oct 27 Nov 6 Nov 13 Nov 20 Nov 27 Dec 11 Dec 18	Min @ Det Oak @ Hou @ Mia Cle Ind Jax @ SD GB @ Ind @ Chi Den @ KC	Fitans W/L L W L	<b>P/S</b> P P P	Tot 5	23 Solo A	19 sst 0 0 1	1.5 Sk 0.0 0.0 0.0	11.5 - Yds 0.0 0.0 0.0	9 QBP 0 1 0	·	1 Int- 0 0 0 0	Yds -	0 TD 0 0	5 PD 0 0	<b>FF</b> 0 0 0	<b>FR</b> -000000000000000000000000000000000000	<b>Yds</b> 0 0 0 0	<b>SpT</b> 0 0 1

					U	AVIL	ЛБА	22	NFL	SIA	1115									
REGU	LAR SEASON	ı		TAC	KLES						INT	ERCE	PTIO	NS		FUN	MBLE:	S		
Year	Team	GP	GS	Tot	Solo	Asst	Sk	Yds	QBP	TFL	No	Yds	Lg	TD	PD	FF	FR	Yds	SpT	
2013	Chicago	12	1	23	9	14	1.0	9.0	NA	2.5	1	24	24t	1	2	0	0	0	0	
2014	Chicago	8	1	9	5	4	3.0	34.0	NA	0.5	0	0	-	0	0	1	0	0	0	
2015	Tennessee	16	7	42	23	19	1.5	11.5	9	5.0	1	8	8	0	5	0	2	0	8	
2016	Tennessee	4	0	4	2	2	0.0	0.0	1	0	0	0	0	0	0	0	0	0	1	
NFL To	otals	40	9	78	39	39	5.5	54.5	10	8.0	2	32	24t	1	7	1	2	0	9	

<u>Single-Game Highs</u> Tackles - 7 at Indianapolis (1/3/15)


Sacks - 1 (Five times, last at Indianapolis 1/3/15)

Interceptions - 1 (Twice, last vs. Atlanta 10/25/15)

Fumble Recovery - 1 (Twice, last vs. Houston 12/27/15)

Special Teams Tackles - 2 (Twice, last vs. Oakland (11/29/15)

<u>Additional Career Statistics</u>
Touchdowns - 1 - 24-yard interception return vs. Baltimore (11/17/143)





PRO: The Titans selected Angelo Blackson in the fourth round of the 2015 NFL Draft. The 6-foot-4-inch, 318-pounder is a good athlete that displays the power and quickness to get upfield and disrupt the passer. The Auburn product also plays with strength at the point of attack and is able to withstand and occupy double teams against the run. Blackson competes for playing time on the defensive front with the Titans.

### **CAREER HIGHLIGHTS:**

- As a rookie in 2015, Blackson played in all 16 games and registered 2.5 sacks.
- Blackson notched 4.5 sacks, 17 tackles for loss and 13 quarterback hurries during his four-year career at Auburn. He also excelled on special teams and posted four blocked kicks during his career with the Tigers.

### **TITANS TIDBITS:**

- Blackson's legal guardian is his sister, Dalila Newman. She raised Angelo since he was six years old and he says he learned everything from her.
- Blackson was on the field for the famous "Kick 6" play during the Auburn and Alabama game in 2013. Blackson lined up on the defensive front to attempt to block the field goal and served as a blocker on the game-winning missed field goal return for a touchdown.

### **CAREER TRANSACTIONS:**

• The Wilmington, Del., native was selected by the Titans in the fourth round (100th overall) the 2015 NFL Draft.

### **SEASON RECAPS:**

### 2016 (4/0):

- Against Minnesota (9/11), saw action as a reserve on the defensive front and collected two tackles, including a stop for loss. Stuffed Adrian Peterson for a one-yard loss on a rush up the middle in the third quarter.
- At Detroit (9/18), played as a reserve at defensive end and posted two tackles, including a stop for loss. Teamed with Wesley Woodyard to stuff Theo Riddick for a one-yard loss on a rush off left tackle in the second quarter.
- Against Oakland (9/25), saw action as a reserve on the defensive line.
- At Houston (10/2), played as a reserve at nose tackle and recorded two tackles.

**2015** (16/0): Appeared in all 16 games as a rookie and registered 19 tackles, 2.5 sacks, two quarterback pressures and a forced fumble. Played in his first career NFL game and collected his first career sack at Tampa Bay (9/13/15).

- At Tampa Bay (9/13), saw action as a reserve defensive end in his NFL debut and collected three tackles, a sack and a forced fumble. Sacked Jameis Winston for a five-yard loss while forcing a fumble that was then recovered by the quarterback in the fourth quarter.
- At New Orleans (11/8), played as a reserve at defensive end and totaled three tackles, including a sack. Combined with DaQuan Jones to stuff Mark Ingram for no gain on a goalline rush early in the second quarter. Teamed with Avery Williamson to stuff Ingram for a one-yard loss on a rush off right tackle in the final stanza. Dropped Drew Brees for a nine-yard sack in the fourth quarter.
- At New England (12/20), played as a reserve on the defensive front and tallied a tackle and a half sack. Teamed with Karl Klug to drop Tom Brady for a seven-yard sack in the fourth quarter.
- At Indianapolis (1/3), saw action as a reserve at defensive end and

recorded a tackle and a quarterback pressure. Combined with David Bass to stuff Frank Gore for no gain on a rush up the middle in the opening stanza.

### **COLLEGE:**

GAMES PLAYED/GAMES STARTED: 20/0 (PLAYOFFS: 0/0)


- Was a four-year letterman at Auburn. Played in 52 career games with 18 starts and totaled 65 tackles, 4.5 sacks, 17 tackles for loss, 13 quarterback hurries, three forced fumbles, a fumble recovery and two passes defensed.
- As a senior (2014), played in 13 games with four starts and recorded 17 tackles, three sacks, 5.5 tackles for loss and four quarterback hurries.
- As a junior (2013), appeared in 14 games with four starts and amassed 16 tackles, a half sack, three tackles for loss, six quarterback hurries and a forced fumble.
- As a sophomore (2012), saw action in 12 games with 10 starts and notched 26 tackles, a sack, seven tackles for loss, two forced fumbles, a fumble recovery and two passes defensed.
- As a freshman (2011), recorded six tackles, including 1.5 for loss while playing in all 13 games as a true freshman along the defensive line.
- Graduated with a sociology degree from Auburn in December 2014.

- Single and splits time between Nashville and Wilmington, Del.
- Attended Red Lion Christian Academy (Bear, Del.) where he played defensive line, linebacker and offensive line.
- Was listed as the nation's No. 14 defensive tackle by ESPN.com/Scouts Inc. Rated as the No. 24 defensive tackle in the nation and the No. 2 recruit in Delaware.
- Was a PrepStar All-East Region team and selected to play in the National Underclassmen Combine All-World Gridiron Classic following his senior season.
- During his senior campaign, had 40 tackles including three sacks, three forced fumbles, two pass deflections and a fumble recovery in just seven games.
- As a junior, collected 56 tackles, including 11 tackles for loss and seven sacks. Also served as the team's punter, booming 40 punts for a 36.1-yard average with a long of 52 yards.
- Also played on the Red Lion basketball team.
- List of favorites: (TV show) "Martin" and "Will and Grace"; (movie) "I Am Legend"; (childhood sports hero) LeBron James; (childhood sports teams) Baltimore Ravens, Cleveland Cavaliers and Miami Heat; (video game) "NBA2K," "Madden" and "Mortal Kombat"; (guilty pleasure) pumpkin cheesecake ice cream; and (food) pancakes, eggs and bacon, ribs and steak.
- Born Angelo Sierre Blackson, Jr. on Nov. 14, 1992 in Wilmington, Del.

									A	NG	E	LO	<b>E</b>	BL	A	CK	S	01	N'S	GAN	ΛE	-B	<b>Y-</b> (	G/	N.	ΙE											
2015 Ter	nessee	Titans	6																2016 Te	nnessee '	Titans	5															
Date	Opp	W/L	P/S	Tot S	Solo A	Asst	Sk	- Yds	QBP	TFL	Int - '	Yds -	TD P	DΕ	F F	R - Yd	s Sp	Γ	Date	Opp	W/L	P/S	Tot S	Solo	Asst	Sk	- Yds	QBP	TFL	Int-	Yds ·	-TD	PD	FF F	R - Y	ds S	pΤ
Sept 13	@ TB	W	р	3	3	0	1.0	5.0	1	0	0	0	0	0	1	0	0	0	Sept 11	Min	L	р	2	1	1	0.0	0.0	0	1	0	0	0	0	0	0	0	0
Sept 20	@ Cle	L	р	0	0	0	0.0	0.0	0	0	0	0	0	0	0	0	0	0	Sept 18	@ Det	W	p	2	2	0	0.0	0.0	0	1	0	0	0	0	0	0	0	0
Sept 27	Ind	L	р	0	0	0	0.0	0.0	0	0	0	0	0	0	0	0	0	0	Sept 25	Oak	L	p	0	0	0	0.0	0.0	0	0	0	0	0	0	0	0	0	0
Oct 11	Buf	L	р	1	0	1	0.0	0.0	0	0	0	0	0	0	0	0	0	0	Oct 2	@ Hou	L	p	2	0	2	0.0	0.0	0	0	0	0	0	0	0	0	0	0
Oct 18	Mia	L	р	1	0	1	0.0	0.0	0	0	0	0	0	0	0	0	0	0	Oct 9	@ Mia																	
Oct 25	Atl	L	p	0	0	0	0.0	0.0	0	0	0	0	0	0	0	0	0	0	Oct 16	Cle																	
Nov 1	@ Hou	L	p	1	0	1	0.0	0.0	0	0	0	0	0	0	0	0	0	0	Oct 23	Ind																	
Nov 8	@ NO	W	р	3	1	2	1.0	9.0	0	0	0	0	0	0	0	0	0	0	Oct 27	Jax																	
Nov 15	Car	L	p	1	0	1	0.0	0.0	0	0	0	0	0	0	0	0	0	0	Nov 6	@ SD																	
Nov 19	@ Jax	L	р	1	1	0	0.0	0.0	0	0	0	0	0	0	0	0	0	0	Nov 13	GB																	
Nov 29	Oak	L	p	1	1	0	0.0	0.0	0	0	0	0	0	0	0	0	0	0	Nov 20	@ Ind																	
Dec 6	Jax	W	p	1	0	1	0.0	0.0	0	0	0	0	0	0	0	0	0	0	Nov 27	@ Chi																	
Dec 13	@ NYJ	L	p	2	1	1	0.0	0.0	0	0	0	0	0	0	0	0	0	0	Dec 11	Den																	
Dec 20	@ NE	L	p	1	0	1	0.5	3.5	0	0	0	0	0	0	0	0	0	0	Dec 18	@ KC																	
Dec 27	Hou	L	p	2	2	0	0.0	0.0	0	0	0	0	0	0	0	0	0	0	Dec 24	@ Jax																	
Jan 3	@ Ind	L	p	1	1	0	0.0	0.0	1	0	0	0	0	0	0	0	0	0	Jan 1	Hou																	
Totals		3-13	16/0	19	10	9	2.5	17.5	2	0	0	0	0	0	1	0	0	0	Totals		1-3	4/0	6	3	3	0.0	0.0	0	2	0	0	0	0	0	0	0	0

				Al	NGE	LO B	LAC	KSC	N'S	NFL	. ST	ATIS	TIC	S					
REGU	LAR SEASON			TAC	KLES						INT	ERCE	PTIOI	NS		FUN	/IBLES	S	
Year	Team	GP	GS	Tot	Solo	Asst	Sk	Yds	QBP	TFL	No	Yds	Lg	TD	PD	FF	FR	Yds	SpT
2015	Tennessee	16	0	19	10	9	2.5	17.5	2	0	0	0	0	0	0	1	0	0	0
2016	Tennessee	4	0	6	3	3	0.0	0.0	0	2	0	0	0	0	0	0	0	0	0
NFL T	otals	20	0	25	13	12	2.5	17.5	2	2	0	0	0	0	0	1	0	0	0

Single-Game Highs
Tackles - 3 (Twice, last at New Orleans 11/8/15)
Sacks - 1 (Twice, last at New Orleans 11/8/15)
Forced Fumble - 1 at Tampa Bay (9/13/15)





PRO: The Titans signed Valentino Blake as an unresticted free agent during the 2016 offseason to add competition and experience to the cornerback position. The 5-foot-9-inch, 198-pounder is a veteran defensive back that has also excelled on special teams coverage units during his four NFL seasons. Prior to arriving in Tennessee, the Texas El Paso product was orginally signed by the Jacksonville Jaguars as a rookie free agent in 2012 and spent the previous three seasons (2013-15) with the Pittsburgh Steelers.

### **CAREER HIGHLIGHTS:**

 In 2015, Blake started all 16 games for the Steelers and set career-highs with 74 tackles, three interceptions (one in postseason) and 11 passes defensed.

### **TITANS TIDBITS:**

- Blake has stated that the adversity of losing his grandmother at a young age has made him a better person and a better player. He knows his beginnings and wants to honor his grandmother while making her proud in the process.
- Blake's recruiting experience was a very unusual one. When it came to the whole process, he really didn't know how to handle things. His journey was quite simple; he went to one football camp which was at UTEP. They offered him a scholarship, and that is where he decided to go.

### **CAREER TRANSACTIONS:**

- The Jacksonville, Fla., native was originally signed by the Jacksonville Jaguars as an undrafted rookie free agent on April 30, 2012.
- Released by the Jaguars on Sept. 1, 2013.
- Claimed by the Pittsburgh Steelers off waivers from the Jaguars on Sept. 2, 2013.
- Signed by the Titans as an unrestricted free agent on March 18, 2016.

### **SEASON RECAPS:**

**2016 (4/0 - Tennessee):** Tied for second on the team with four special teams tackles. Has tied for the team lead in special teams tackles twice in 2016 (vs. MIN, at HOU).

- Against Minnesota (9/11), made his Titans debut as a reserve on special teams and collected a tackle on coverage units.
- At Detroit (9/18), played as a reserve on special teams and posted a tackle on coverage units.
- Against Oakland (9/25), saw action as a reserve on special teams and notched a tackle on coverage units.
- At Houston (10/2), recorded a special teams tackle on coverage units.

**2015** (16/16, 2/2 - Pittsburgh): Started all 16 regular season contests for the first time of his career. Set single-season career-highs with 74 tackles, two interceptions, 11 pass breakups, a sack and a forced fumble. Recorded three special teams tackles. Made his first career two postseason starts and collected two tackles and an interception.

- At New England (9/10), started his first career season opener at cornerback and registered three tackles.
- At San Diego (10/12), picked off Philip Rivers and returned it 70 yards for a touchdown, his first career score.
- Against Arizona (10/18), led the team with a career-high 12 tackles.
- Against Cincinnati (11/1), picked off Andy Dalton for his second interception of the season, and returned it 42 yards.
- At Cleveland (1/3), registered his first career sack, taking down Austin Davis for a 10-yard loss.
- At Cincinnati (1/9), recorded his first career postseason interception and

returned it 35 yards in the AFC Wild Card Game.

**2014** (16/1, 1/0 - Pittsburgh): Saw action in all 16 regular season games with one start. Posted 36 tackles, an interception, seven passes defensed, a forced fumble and a fumble recovery. Recorded seven special teams tackles. Also saw action in the lone postseason game.

- Against Cleveland (9/7), caught a 25-yard pass on a fake punt from teammate Robert Golden. The catch marked his first career reception.
- At Carolina (9/21), saw action in the secondary after lke Taylor suffered a right forearm injury. Recorded his first career tackle and first career pass breakup on defense.
- Against Indianapolis (10/26), saw action as a reserve and recorded his first career interception late in the fourth quarter off Andrew Luck.
- At N.Y. Jets (11/9), made his first career start.
- Against Cincinnati (12/28), tied his then career-high with seven tackles.
   Forced a fumble on A.J. Green late in the fourth quarter and recovered the loose football. Marked his first forced fumble and first fumble recovery of his career.

**2013 (14/0 - Pittsburgh):** Saw action on special teams in 14 games in his first season with the Steelers. Registered 11 special teams tackles. Was inactive for two games.

 At New England (11/3), posted three special teams tackles on coverage units.

**2012 (16/0 - Jacksonville):** Was one of four Jaguars rookies to play in all 16 games. Saw action mainly on special teams, where he led the team with 13 special teams stops, including five in his first three games.

 At Buffalo (12/2), recorded his first career special teams fumble recovery on a muffed punt.

### **COLLEGE:**

- Was a four-year letterman and two year starter at cornerback at the University of Texas at El-Paso. Saw action in 42 career games with 25 starts and recorded 137 tackles and 22 pass breakups.
- In 2011, started all 12 games and recorded 46 tackles, seven pass breakups and two blocked kicks.
- In 2010, started all 12 games and finished with a career-high 60 tackles, two forced fumbles, two tackles for loss and a team-high 11 pass breakups.
- In 2009, played in eight games with one start, missing four due to an ankle injury. Recorded 20 tackles, one sack and one pass breakup.
- In 2008, saw action in 10 games and recorded 11 tackles and three pass breakups.
- Majored in multidisciplinary studies at Texas El Paso.

- Attended Thurgood Marshall (Missouri City, Texas) High School and totaled 53 tackles, four interceptions and two fumble recoveries as a senior.
- Was a three-year letterman in track and field and competed in the 100, 200 and 400-meter races and was a member of the 4x100 relay team.
- Has two children, daughter Aeryn and son Astin.
- Follow Blake on Twitter at @ZILLAMANE41.
- Born Antwon Valentino Blake on Aug. 9, 1990 in Jacksonville, Fla.

2012   Jackson-Wills   Jaguars   Jackson-Wills   Jaguars   Jackson-Wills   Jaguars   Jackson-Wills   Jaguars   Jag										V	A	LE	N	Ш	10	В	LA	K	E'S G	AV	Ε	·B)	<b>/-</b> C	A	M	Ε										
Date   Object   Obj	2012 Jack	sonville	.lanıı	ars															Nov 30	NO	1	n	1	1	0	0.0	0.0	NA	NA	0	0	0	0	0 0	0	1
Sept 13 Find V L P 0 0 0 0 0 0 0 NA NA 0 0 0 0 0 0 0 NA NA 0 0 0 0					Tot S	olo As	sst	Sk	- Yds	QBP	TFL	Int - \	Yds -	TD P	D FF	FR-	Yds S	рТ					4	4	-					•	•				•	
Sept 23   Chi   M   P   0   0   0   0   0   0   0   0   0	Sept 9	@ Min	L	р	0	0	0	0.0	0.0	NA	NA	0	0	0	0 0	0	0	2	Dec 14	@Atl	W	p	7	7	0	0.0	0.0	NA	NA	0	0	0	0	0 0	0	1
Sept 20   Circle				p	-	-							-	-		-	-					p	7		1	0.0	0.0		NA	0	0	0	1	0 0		
Cit   Cit   L   D   O   O   O   O   O   O   O   O   O				p	0	•						-	•	-	0 0	0	•	•		Cin		_	7	_							_		_	1 1		
Carl			_	r	•	-						-	•	•		0	•	-			11-5	16/1	36	31	5	0.0	0.0	NA	NA	1	0	0	7	1 1	0	7
Cat 28   G. G. B. L. P. 0			_	r	•	-	-					•	•	•		0	•	-		D-I		_	0	0	^	0.0	0.0	NIA	NIA	^		^			0	٥
Nov 8   Ind L				r	•	-						•	•	•		•	•	•		Bai	L	_								_						
Nov 8   Bird   L   P				r	-	-						-	•	-	0 0	0	-		Totals			170	U	U	v	0.0	0.0	IIA	IVA	U	U	U	U	0 0	U	U
Nov 18   Hou   L   P   0   0   0   0   0   0   0   0   0			_	r	•	-						•	•	•	0 0	0	•		2015 Pit	sburah (	Steele	rs														
Bec   Buf   L   p   0   0   0   0   0   0   NA   NA   0   0   0   0   0   0   0   0   0		@ Hou		p	0	0	0		0.0	NA	NA	0	0	0	0 0	0	0	1		-			Tot S	Solo A	sst	Sk	- Yds	QBP	TFL	Int-	Yds -	-TD F	PD F	F FR	- Yds	SpT
Dec   1	Nov 25	Ten	W	p	0	0	0	0.0	0.0	NA	NA	0	0	0	0 0	0	0	1	Sept 10		_		3	2	1	0.0	0.0	NA	NA	0	0	0	0	0 0	0	1
Dec     Dec		_	_	p	0	•	-					•	•	•	0 0	•	•	•						10	0	0.0				0	0	0	1	0 0	-	
Dec   Dec				r	•	-						•	-	-		-	•	-												•	•	•				•
Dec 30					-	-						-	-	-		•	-				_	-			-					0	-	0	-		-	
Cotable   Cota			-	r	-	-						-	-	-		-	-					•								1		1			•	•
Date   Opp   WIL   PIS   Tot Solo Ass   Sk - Yds   Opp   FIL   Int - Yds - TD   PD   FF   FR - Yds   Spt				-		_						_	_	_		_														•	•	-	1		-	-
March   Marc	Iotais		4-14	10/0	U	U	U	0.0	0.0	U	U	U	U	U	0 0	U	U	13				-		-	•					1	•	•	1		•	·
Date   Opp   WIL   PS   Tot Solo   Asst   Sk   Vis   Oal   PT   Int   Vis   Tot Pol   FT   RL   Vis   SpT   Nov 29   @ Sea   L   S   3   2   1   0   0   0   0   NA   NA   0   0   0   0   0   0   0   0   0	2013 Pitts	burah S	teeler	s																		-	-	-	-					0		-	•		-	
Sept 16					Tot S	olo As	sst	Sk	- Yds	QBP	TFL	Int - \	Yds -	TD P	) FF	FR-	Yds S	рТ						1	0					0	0	0		0 0	0	0
Sept 22   Chi	Sept 8	Ten	L	IA	0	0	0	0.0	0.0	NA	NA	0	0	0	0 0	0	0	0	Nov 29	@ Sea	L	S	3	2	1	0.0	0.0	NA	NA	0	0	0	0	0 0	0	0
Sept 23   @ Min   L   IA   O   O   O   O   O   O   O   O   O				p	0	-							-	-	0 0	-	-		Dec 6			-		-	1	0.0	0.0	NA		0	0	0	0	0 0	0	
Oct 13					•	-	-					-	•	•		•	-	-						-	-					۰	•	•	•		•	•
Cot 20   Bal   W   P   O   O   O   O   O   O   O   O   O		-			-	-						•	0	-	0 0	•	•					-	-							-	-					
Oct 27				r	•	•	-					•	0	•	0 0	•	•	-												•	•				•	
Nov 10   Buf   W   P   0   0   0   0   0   0   0   0   0				۲	•	•	-					•	•	•		•	-	-		@ CIE			_							_		_			_	
Nov10 Buf W p 0 0 0 0 0.0 NA NA 0 0 0 0 0 0 0 0 0 0 0 0 0 0 0 0				r	-	-						•	0	-		-	-				10-0	10/10	17	02	12	1.0	10.0	IIA	IVA	-	112	'		1 0	U	J
Nov 24		-		p	0	0					NA	0	0	0	0 0	0	0			@ Cin	W	S	1	1	0	0.0	0.0	NA	NA	1	35	0	1	0 0	0	0
Nov 28	Nov 17	Det	W	p .	0	0	0	0.0	0.0	NA	NA	0	0	0	0 0	0	0	2	Jan 17	@ Den	L	S	1	1	0	0.0	0.0	NA	NA	0	0	0	0	0 0	0	0
Dec 8   Mia			W	p	0	-					NA	0	0	0	0 0	0	•		Totals		1-1	2/2	2	2	0	0.0	0.0	NA	NA	1	35	0	1	0 0	0	0
Dec 15		_		r	•	-						-	•	•		•	•																			
Dec 22			_		•	-						•	•	•		•	•	-					T			01	V I.		T-1	1.7	V I.	<b>TD</b> 1			V I.	O. T
Dec 29   Cle   W   P   O   O   O   O   O   O   O   O   O					-	-						•	•	•	0 0	•	•																			
Totals   Set   14/0   O   O   O   O   O   O   O   O   O					-								-	-		-						F	•	•	-					۰	•				-	
Cot 2   Cot 9   Cot 9   Cot 9   Cot 2   Cot 9   Cot 9   Cot		J10		_		-								_		_									-			-	•	-						
Date   Opp   W/L   P/S   Tot Solo Asst   Sk - Yds   QBP   TFL   Int- Yds - TD   PD   FF   FR - Yds   SpT																					L		0	0	0			0	0	0	0					1
Sept 7         Cle         W         p         0         0         0.0         0.0         NA         NA         0         0         0         0         0         0         0         0         0         0         0         0         0         0         0         0         0         0         0         0         0         0         0         0         0         0         0         0         0         0         0         0         0         0         0         0         0         0         0         0         0         0         0         0         0         0         0         0         0         0         0         0         0         0         0         0         0         0         0         0         0         0         0         0         0         0         0         0         0         0         0         0         0         0         0         0         0         0         0         0         0         0         0         0         0         0         0         0         0         0         0         0         0         0         0         0																			Oct 9	@ Mia		•														
Sept 11       @ Bal       L       p       0       0       0       0       0       0       0       0       0       0       0       0       0       0       0       0       0       0       0       0       0       0       0       0       0       0       0       0       0       0       0       0       0       0       0       0       0       0       0       0       0       0       0       0       0       0       0       0       0       0       0       0       0       0       0       0       0       0       0       0       0       0       0       0       0       0       0       0       0       0       0       0       0       0       0       0       0       0       0       0       0       0       0       0       0       0       0       0       0       0       0       0       0       0       0       0       0       0       0       0       0       0       0       0       0       0       0       0       0       0       0       0       0       0 <td< td=""><td></td><td></td><td>_</td><td></td><td></td><td></td><td></td><td>_</td><td></td><td></td><td></td><td></td><td></td><td></td><td></td><td></td><td></td><td></td><td></td><td></td><td></td><td></td><td></td><td></td><td></td><td></td><td></td><td></td><td></td><td></td><td></td><td></td><td></td><td></td><td></td><td></td></td<>			_					_																												
Sept 21         @Car         W         P         1         1         0         0.0         0.0         NA         NA         0         0         0         0         0         0         0         0         0         0         0         0         0         0         0         0         0         0         0         0         0         0         0         0         0         0         0         0         0         0         0         0         0         0         0         0         0         0         0         0         0         0         0         0         0         0         0         0         0         0         0         0         0         0         0         0         0         0         0         0         0         0         0         0         0         0         0         0         0         0         0         0         0         0         0         0         0         0         0         0         0         0         0         0         0         0         0         0         0         0         0         0         0         0         0					•	•							•	•		•	•																			
Sept 28       TB       L       p       0       0       0.0       0.0       NA       NA       0       0       0       0       0       0       0       0       0       0       0       0       0       0       0       0       0       0       0       0       0       0       0       0       0       0       0       0       0       0       0       0       0       0       0       0       0       0       0       0       0       0       0       0       0       0       0       0       0       0       0       0       0       0       0       0       0       0       0       0       0       0       0       0       0       0       0       0       0       0       0       0       0       0       0       0       0       0       0       0       0       0       0       0       0       0       0       0       0       0       0       0       0       0       0       0       0       0       0       0       0       0       0       0       0       0       0       0					0								-	-		-	-																			
Oct 5 @ Jax W p 0 0 0 0.0 0.0 NA NA 0 0 0 0 0 0 0 0 0 0 0 Nov 27 @ Chi Oct 20 Hou W p 0 0 0 0.0 0.0 NA NA 0 0 0 0 0 0 0 0 0 0 0 0 0 0 0 0				r	1							•	•	-		-	-																			
Oct 12 @Cle L p 0 0 0 0.0 0.0 NA NA 0 0 0 0 0 0 0 0 0 0 0 Nov 27 @Chi Oct 20 Hou W p 0 0 0 0.0 0.0 NA NA 0 0 0 0 0 0 0 2 Oct 26 Ind W p 2 0 2 0.0 0.0 NA NA 1 0 0 1 0 0 0 1 Nov 2 Bal W p 4 4 0 0.0 0.0 NA NA 0 0 0 0 2 0 0 0 0 Nov 2 Bal W p 4 4 0 0.0 0.0 NA NA 0 0 0 0 2 0 0 0 0 Nov 9 @NYJ L S 2 2 0 0.0 0.0 NA NA 0 0 0 0 0 0 0 1 Jan 1 Hou				r	•	-						•	•	•		•	•																			
Oct 20 Hou W p 0 0 0 0.0 0.0 NA NA 0 0 0 0 0 0 0 2 Dec 11 Den Oct 26 Ind W p 2 0 2 0.0 0.0 NA NA 1 0 0 1 0 0 0 1 Nov 2 Bal W p 4 4 0 0.0 0.0 NA NA 0 0 0 2 0 0 0 0 Nov 9 @NYJ L S 2 2 0 0.0 0.0 NA NA 0 0 0 0 0 0 0 1 Jan 1 Hou					•	•						•	•	•		•	•																			
Oct 26 Ind W p 2 0 2 0.0 0.0 NA NA 1 0 0 1 0 0 0 1 Dec 18 @ KC Nov 2 Bal W p 4 4 0 0.0 0.0 NA NA 0 0 0 2 0 0 0 0 Dec 24 @ Jax Nov 9 @NYJ L S 2 2 0 0.0 0.0 NA NA 0 0 0 0 0 0 0 1 Jan 1 Hou				r	•	-						•	•	•		•	•																			
Nov 9 @NYJ L S 2 2 0 0.0 0.0 NA NA 0 0 0 0 0 0 1 <u>Jan 1 Hou</u>					2	0						1	0	0	1 0	0	0																			
				p					0.0		NA	0	0	0	2 0	•	0	0	Dec 24	@ Jax																
Nov 17 @Ten W p 1 0 1 0.0 0.0 NA NA 0 0 0 0 0 0 0 0 0 1 Totals 1-3 4/0 2 1 1 0.0 0.0 0 0 0 0 0 0 0 0 0 4		-			_	_						-	-	-		-	-	•		Hou																
	Nov 17	@Ten	W	p	1	0	1	0.0	0.0	NA	NA	0	0	0	0 0	0	0	0	Totals		1-3	4/0	2	1	1	0.0	0.0	0	0	0	0	0	0	0 0	0	4

				V	ALE	NTIN	0 B	LAK	E'S I	NFL	STA	TIST	ics						
REGU	LAR SEASON			TAC	KLES						INT	ERCE	PTIOI	NS		FUN	BLE:	3	
Year	Team	GP	GS	Tot	Solo	Asst	Sk	Yds	QBP	TFL	No	Yds	Lg	TD	PD	FF	FR	Yds	SpT
2012	Jacksonville	16	0	0	0	0	0.0	0.0	NA	NA	0	0	0	0	0	0	0	0	13
2013	Pittsburgh	14	0	0	0	0	0.0	0.0	NA	NA	0	0	0	0	0	0	0	0	11
2014	Pittsburgh	16	1	36	31	5	0.0	0.0	NA	NA	1	0	0	0	7	1	1	0	7
2015	Pittsburgh	16	16	74	62	12	1.0	10.0	NA	NA	2	112	70t	1	11	1	0	0	3
2016	Tennessee	4	0	2	1	1	0.0	0.0	0	0	0	0	0	0	0	0	0	0	4
NFL T	otals	66	17	112	94	18	1.0	10.0	0	0	3	112	70t	1	18	2	1	0	38

PLAY	OFFS			TAC	KLES						INT	ERCE	PTIO	NS		FUN	/IBLE	S	
Year	Team	GP	GS	Tot	Solo	Asst	Sk	Yds	QBP	TFL	No	Yds	Lg	TD	PD	FF	FR	Yds	SpT
2014	Pittsburgh	1	0	0	0	0	0.0	0.0	NA	NA	0	0	0	0	0	0	0	0	0
2015	Pittsburgh	2	2	2	2	0	0.0	0.0	NA	NA	1	35	35	0	1	0	0	0	0
Playof	f Totals	3	2	2	2	0	0.0	0.0	NA	NA	1	35	35	0	1	0	0	0	0

### **Single-Game Highs**

Tackles - 12 vs. Arizona (10/18/15)

Interceptions - 1 (Three times, last vs. Cincinnati 11/1/15)

Interception Long - 70t at San Diego (10/12/15)

Sacks - 1 at Cleveland (1/3/16)

Passes Defensed - 2 (Five times, last at Cleveland (1/3/16)

Forced Fumble - 1 (Twice, last vs. Oakland 11/8/15)

Fumble Recovery - 1 vs. Cincinnati (12/28/14)

Special Teams Tackles - 3 at New England (11/3/13)

### **Playoff Single-Game Highs**

Tackles - 1 (Twice, last at Denver 1/17/16) Interceptions - 1 at Cincinnati (1/9/16)

### **Additional Statistics**

Touchdowns - 1, 70-yard interception return at San Diego (10/12/15) Receptions - 1 for 25 yards (fake punt) vs. Cleveland (9/7/14) Special Teams Fumble Recovery - at Buffalo (12/2/12)



# 48 BRINKLEY

LONG SNAPPER • 6'4" • 248 LBS • COLLEGE: MISSOURI

ACQUIRED: FREE AGENT - 2012 • NFL EXPERIENCE (NFL/TITANS): 5/5

HOMETOWN: KEARNEY, MO.

GAMES PLAYED/GAMES STARTED: 68/0 (PLAYOFFS: 0/0)



PRO: Beau Brinkley was signed by the Titans as an undrafted free agent following the 2012 NFL Draft and has handled all of the team's long snapping duties in every game since then. His consistency helped Brett Kern set the franchise records for both gross and net punting average and helped Titans kickers Rob Bironas (2012-13) and Ryan Succop (2014-15) combine to make 84.7 percent of their field goals in Brinkley's first four campaigns.

### **CAREER HIGHLIGHTS:**

- In 2015, Brinkley was the team's long snapper for every punt, field goal and extra point attempt for his fourth consecutive season.
- In 2014, he set a career high and tied for third on the squad with 10 special teams stops.
- As a rookie in 2012, Brinkley played in every game and contributed six special teams tackles.

### **TITANS TIDBITS:**

- Brinkley's father, Mike, was an All-American defensive end and long snapper at Missouri Valley College. He taught Beau the skill of long snapping when he was just seven years old. Beau's football idol growing up was Kansas City Chiefs long snapper Kendall Gammon.
- Brinkley raced four-wheelers in the Extreme Dirt Track Racing Series while growing up in Missouri. He traveled the country competing in both motor cross and flat track competitions and won a flat track regional title in 2005.
- In June 2015, Brinkley participated in the Nashville Sports Council Golf Tournament at Gaylord Springs Golf Course. On the par-3 eighth hole, he sunk a hole-in-one to win a barrel of Jack Daniel's whiskey.

### **CAREER TRANSACTIONS:**

• The Kearney, Mo., native was signed by the Titans as an undrafted free agent on May 4, 2012.

### **SEASON RECAPS:**

### 2016 (4/0):

- Against Minnesota (9/11), served as the team's long snapper.
- At Detroit (9/18), saw action at long snapper and collected a special teams tackle.
- Against Oakland (9/25), played as the team's long snapper.
- At Houston (10/2), served as the team's long snapper.

**2015 (16/0):** Played in all 16 games as the long snapper for the fourth consecutive campaign and registered seven special teams tackles. Tied for the team lead in special teams tackles three times in 2015 (at CLE, vs. BUF, vs. CAR).

- At Cleveland (9/20), collected a special teams stop.
- Against Buffalo (10/11), collected a special teams stop.
- At Houston (11/1), posted a special teams stop.
- Against Carolina (11/15), posted a special teams tackle on coverage units.
- Against Oakland (11/29), recorded a special teams tackle.
- Against Jacksonville (12/6), collected a special teams stop.
- At Indianapolis (1/3), recorded a special teams tackle.

**2014 (16/0):** Played in all 16 games for the third consecutive season. Tied for third on the team with a career-high 10 special teams tackles.

- At Kansas City (9/7), collected two solo special teams tackles.
- At Philadelphia (11/23), collected two special teams tackles as the long snapper.

• At Jacksonville (12/18), notched a special teams stop.

**2013 (16/0):** Played in all 16 games as a reserve long snapper and collected six special teams tackles. Tied for the team lead in special teams tackles twice in 2013 (vs. SD, vs. KC).

- Against San Diego (9/22), notched a special teams tackle.
- Against N.Y. Jets (9/29), posted a special teams tackle on coverage units
- Against Kansas City (10/6), tied for the team lead with two special teams tackles.
- Against San Francisco (10/20), posted a special teams tackle on coverage units.
- At St. Louis (11/3), collected a solo tackle on coverage units.

**2012 (16/0):** Appeared in all 16 games as a rookie long snapper and posted six special teams tackles. Helped Brett Kern set franchise records in both gross (47.6 yards) and net (40.4) punting average. Led or tied for the team lead in special teams tackles twice (vs. PIT, at IND). Played in his first career NFL game against New England (9/9/12).

- Against New England (9/9), made his NFL debut as a reserve long snapper.
- Against Detroit (9/23), snapped for Rob Bironas' game-winning field goal in overtime.
- Against Pittsburgh (10/11), led the team with three special teams tackles and snapped for Rob Bironas' game-winning field goal.
- At Miami (11/11), snapped for Brett Kern's career-long 71-yard punt.
- Against Houston (12/2), posted a special teams tackle.
- At Indianapolis (12/9), tied for the team lead with a special teams tackle.
- Against Jacksonville (12/30), posted a solo special teams tackle.

### **COLLEGE:**

- Spent four seasons as Missouri's long snapper after joining the team as a preferred walk-on. Appeared in 50 career games during his time at Missouri and helped field goal kickers make a combined 79-of-98 field goal attempts (80.6 pct.) and 210-of-212 on extra point attempts (99.1 pct.).
- As a senior (2011), played in all 13 games as the team's long snapper and also registered five tackles on special teams. Named the Tigers' 2011 Co-Special Teams Player of the Year. Helped Tigers kickers make a combined 16-of-25 field goal attempts and 53-of-53 PATs.
- As a junior (2010), played in 11 games as the long snapper and helped the Tigers rank 14th in the NCAA in net punting. Snapped for placekicker Grant Ressel, who was 17-of-19 on field goal attempts and 45-of-47 on PATs. Posted one special teams stop.
- As a sophomore (2009), played in all 13 games as the team's long snapper and was named the Tigers' Special Teams Player of the Year. Helped Ressel set an NCAA single-season kicking accuracy record for combined kicks (26-of-27 on field goals and 39-of-39 extra points). Also helped MU rank fourth in the NCAA in team net punting (40.48 avg.).
- As a freshman (2008), joined the team as a walk-on and won the long-snapping job for placekicks and punts. Appeared in all 13 games and was named the Tigers' Walk-On Player of the Year. Helped Jeff Wolfert to a perfect 73-for-73 mark on extra point attempts and a 20-for-27 mark on field goals. Posted three tackles as part of the punt coverage team.
- Graduated in May 2012 with a major in general studies at Missouri.

- · Married to Whitney and lives in Nashville.
- · Attended Kearney (Mo.) High School.
- Follow Brinkley on Twitter: @Brinkley86

- List of favorites: (movie) "Tommy Boy"; (TV show) "The Walking Dead"; (actor) Chris Farley; (music artist) Garth Brooks; (school subject) history; (car) Ford F-350; (video game) "Call of Duty"; (food) sushi; and (book) "Lone Survivor" by Marcus Luttrell.

  On Twitter: @Brinkley86
- On Instagram: @brinkley486
- Born Beau Michael Brinkley on Jan. 25, 1990 in Kansas City, Mo.

# **BEAU BRINKLEY'S NFL STATISTICS**

### **REGULAR SEASON SpT** Year Team GP GS **Tackles** 2012 Tennessee 16 0 6 2013 Tennessee 16 0 6 2014 Tennessee 16 0 10 2015 Tennessee 16 0 7 2016 Tennessee 4 0 1 **NFL Totals** 68 0 30





ACQUIRED: 3RD ROUND - 2016 • NFL EXPERIENCE (NFL/TITANS): ROOKIE

HOMETOWN: LITHONIA, GA.

GAMES PLAYED/GAMES STARTED: 4/0 (PLAYOFFS: 0/0)

PRO: The Titans selected Kevin Byard with the first pick of the third round in the 2016 NFL Draft. The 5-foot-11-inch, 212-pound defender earned a reputation in college as a sideline-to-sideline, ball-hawking safety who plays with tremendous intelligence and effort. In four seasons at Middle Tennessee State, he set the school's all-time career interceptions record with a total of 19. He started 46 of his 49 career games with the Blue Raiders.

### **CAREER HIGHLIGHTS:**

- In 2015, Byard appeared in 12 games (limited to nine starts due to injuries) and posted 66 tackles and a team-high four interceptions. He was named first-team All-Conference USA for the second consecutive season.
- Against North Texas on Nov. 21, 2015, he set the Middle Tennessee State record with his 18th career interception. He picked off another pass the following week to finish his career with 19 interceptions.
- Against Troy on Nov. 24, 2012, he forced three total turnovers (two interceptions and a forced fumble), including a 77-yard, game-winning interception return for a touchdown late in the fourth quarter.

### **TITANS TIDBITS:**

- Byard says his football role models are Ed Reed, Brian Dawkins and Troy Polamalu.
- He has aspirations to travel the world, and his bucket list includes setting foot on every continent.
- He has three brothers and three sisters and is the second oldest of the group.
- Byard credits his mother, Artina Stanley, for much of his success. Following a divorce when Byard was in ninth grade, his mother moved with the children from Philadelphia to Atlanta. Although it was a financial struggle, Stanley worked long hours to make sure her children received what they needed. Byard claims he and his older brother "had to grow up really fast" as they helped their mother with taking care of the younger kids in the family.
- The Titans had an inside track in their scouting of Byard. Titans general
  manager Jon Robinson received glowing reports on Byard from his friend
  and MTSU defensive coordinator Steve Ellis. When Robinson was a
  linebackers coach at Nicholls State, Ellis was one of his pupils, and the two
  remained close through the years. Additionally, Patrick Callaway, a newlyhired scouting assistant for the Titans, was Byard's high school teammate.

### **CAREER TRANSACTIONS:**

• The Lithonia, Ga., native was selected by the Titans in the third round (64th overall) of the 2016 NFL Draft.

### **SEASON RECAPS:**

**2016** (4/0): Tied for second on the team with four special teams tackles. Has tied for the team lead in special teams tackles once in 2016 (at DET). Appeared in his first career NFL game against Minnesota (9/11/16). Has tied for the team lead in special teams tackles once in 2016 (vs. MIN).

- Against Minnesota (9/11), made his NFL debut as a reserve safety and collected four tackles, including a stop for loss. Notched a special teams tackle on coverage units. Burst through the line and stuffed Adrian Peterson for a five-yard loss on a rush off right tackle at the end of the third quarter.
- At Detroit (9/18), saw action as a reserve at safety and posted two tackles. Tied for the team lead with two special teams stops.
- Against Oakland (9/25), played as a reserve at safety and tallied three tackles. Notched a special teams tackle on coverage units.

• At Houston (10/2), saw action as a reserve at safety and recorded a tackle.

### **COLLEGE:**

- During a four-year career at Middle Tennessee State, he appeared in 49 games and notched 46 starts at safety. He set school records with 19 career interceptions, 377 interception return yards and four interception returns for touchdowns. He finished sixth in MTSU history with 312 career tackles. In 49 career games, he had a hand in 25 turnovers (19 interceptions, five forced fumbles and one fumble recovery). Had 17 additional career passes defensed and five tackles for loss. He was twice named first-team All-Conference USA.
- AS A SENIOR (2015), appeared in 12 games with nine starts as a permanent team captain. Ranked fourth on the team with 66 tackles and led the squad with four interceptions and six additional pass breakups. Ranked second among safeties with 718 snaps played. Named first-team All-Conference USA for the second consecutive season.
- At Alabama (9/12), shared team lead with eight tackles and added a tackle for loss and an interception against No. 2 Crimson Tide.
- Against Vanderbilt (10/3), tied the MTSU record with his 17th career interception.
- Against Florida International (10/17), led squad with 10 tackles and a pass breakup.
- Against North Texas (11/21), became the school's all-time leader with his 18th career interception.
- At University of Texas at San Antonio (11/28), led team with eight tackles and added his 19th career interception.
- **AS A JUNIOR (2014),** played and started all 12 games and led the team with six interceptions. Ranked fourth on the team with 66 tackles, including three tackles for loss, and added four pass breakups, two forced fumbles and a blocked kick. Ranked seventh nationally and first in Conference USA in interceptions. Played a team-high 980 snaps. Named first-team All-Conference USA.
- Against Savannah State (8/30), collected an interception.
- At Minnesota (9/6), had seven stops and an interception.
- At Old Dominion (9/26), posted five tackles, a tackle for loss, an interception and a forced fumble at ODU to go with a 76-yard punt return for a touchdown (first-ever punt return). Voted the Conference USA Special Teams Player of the Week and the TSWA Defensive Player of the Week.
- Against Southern Miss (10/4), credited with five tackles, an interception, a pass breakup and his first career blocked kick on an extra point.
- Against UAB (10/18), had seven tackles and an interception.
- At Florida International (11/15), led the team with eight tackles and added a forced fumble.
- Against Florida Atlantic (11/22), set a career high with his sixth interception of the season.
- **AS A SOPHOMORE (2013),** played and started all 13 games. Registered a career-best 106 tackles to finish second on the team. Led the team with five interceptions. Also finished with an additional five pass breakups, a forced fumble and a fumble recovery. Equaled his own school mark with two interceptions returned for touchdowns. Led the team with 996 snaps played. Voted honorable mention All-Conference USA.
- At Florida Atlantic (9/21), made the game-saving interception in back of end zone to preserve an overtime victory.
- At BYU (9/27), had six tackles and an interception,

- Against East Carolina (10/5), registered 15 tackles and a fumble recovery.
- At North Texas (10/12), turned in a career-best 17 stops, including two tackles for loss. Named the TSWA Defensive Player of the Week.
- Against Marshall (10/24), had eight tackles and an interception he returned 47 yards. Named the TSWA Defensive Player of the Week.
- Against Florida International (11/9), had a 51-yard interception return for a touchdown to go with a forced fumble and pass breakup.
- At Southern Miss (11/23), led team with eight tackles to go with an interception he returned 51 yards for a touchdown. His return yards gave him 326 for his career, which set a new school record.
- Against Navy (12/30), led team with 14 stops in the Armed Forces Bowl.

AS A REDSHIRT FRESHMAN (2012), started all 12 games and led the team with four interceptions. Tied for third on the team with 74 tackles and added two pass breakups, two forced fumbles and a hurry. Equaled the school record with two interception returns for touchdowns and set the single-season record for interception return yards with 167. Led the entire team with 925 total snaps played and had 80 or more snaps four times. Named FWAA Freshman All-American, second-team All-SBC.

- Against McNeese State (8/30), turned in 11 tackles in first career game.
- Against Florida Atlantic (9/8), had a forced fumble.
- At Memphis (9/15), recorded his first career interception and returned it 68 yards for a touchdown.
- Against North Texas (10/27), registered an interception and three tackles.
- Against Troy (11/24), forced three turnovers in win with two interceptions and a forced fumble to go with a pass breakup and six tackles. Second pick went for 77 yards and game-winning score late in fourth quarter. Named

the SBC Defensive Player of the Week and the College Performance Awards National Defensive Back of the Week.

### AS A FRESHMAN (2011), redshirted.

• Graduated in May 2015 with a degree in liberal studies.

### PERSONAL:

- Single, splits time between Nashville and Lithonia, Ga.
- Attended M.L. King (Lithonia, Ga.), where as a senior he totaled 94 tackles, two interceptions, two blocked punts, and two fumble recoveries on defense. On offense, he recorded 35 receptions for 723 yards and six touchdowns, as well as 245 rushing yards and two rushing touchdowns. Also returned 12 kickoffs for 350 yards and a touchdown.
- Voted Class AAAAA first-team all-state by the Atlanta Journal Constitution and the Associated Press. Earned all-region honors on offense and defense, while also garnering all-area and all-county accolades.
- Also lettered in track as a high school athlete.
- On Twitter: @KB20\_Era
- On Instagram: @kevinbyard20
- List of favorites: (TV show) "Martin"; (movie) "Wolf of Wall Street" and "Paid in Full"; (musician or band) Future; (food) Philadelphia cheesesteaks and hot wings; (childhood sports teams) Philadelphia 76ers; (athlete as a child) Allen Iverson; and (guilty pleasure) late-night snacks.
- Born Kevin Leon Byard Jr. on Aug. 17, 1993 in Philadelphia, Pa.

				K	EVIN	I BY	ARD	'S C	OLLI	EGE	STA	\TIS	TICS	5				
REGU	LAR SEASO	N		TAC	KLES					II	NTERC	EPTI	SNC		F	UMBI	LES	
Year	Team	GP	GS	Tot	Solo	Asst	Sk	Yds	TFL	No	Yds	Lg	TD	PD	FF	FR	Yds	
2012	MTSU	12	12	74	48	26	0	0	0	4	167	77	2	2	2	0	0	
2013	MTSU	13	13	106	61	45	0	0	1	5	159	51	2	5	1	1	0	
2014	MTSU	12	12	66	43	23	0	0	3	6	1	1	0	4	2	0	0	
2015	MTSU	12	9	66	43	23	0	0	1	4	50	27	0	6	0	0	0	
Colleg	e Totals	49	46	312	195	117	0	0	5	19	377	77	4	17	5	1	0	

### **Single-Game Highs**

Tackles - 17 at North Texas (10/24/13) Interceptions - 2 vs. Troy (11/24/12)

### **Additional Statistics**

Kickoff Returns - 3 for 17 yards (career)

Punt Returns - 1 for 76 yards, 1 touchdown (9/26/14)


										K	(E	VI	N	B	Y	A	RL	)'S	GAI	ИE-	B	Y-C	A	M	Ξ												
2016 Ter	nessee '	Titans																	Nov 6	@ SD																	
Date	Орр	W/L	P/S	Tot S	Solo A	Sst	Sk	- Yds	QBP	TFL	Int-	Yds -	TD	PD	FF	FR-	Yds	SpT	Nov 13	GB																	
Sept 11	Min	L	р	4	3	1	0.0	0.0	0	1	0	0	0	0	0	0	0	1	Nov 20	@ Ind																	
Sept 18	@ Det	W	p	2	2	0	0.0	0.0	0	0	0	0	0	0	0	0	0	2	Nov 27	@ Chi																	
Sept 25	Oak	L	p	3	3	0	0.0	0.0	0	0	0	0	0	0	0	0	0	1	Dec 11	Den																	
Oct 2	@ Hou	L	p	1	1	0	0.0	0.0	0	0	0	0	0	0	0	0	0	0	Dec 18	@ KC																	
Oct 9	@ Mia																		Dec 24	@ Jax																	
Oct 16	Cle																		Jan 1	Hou																	
Oct 23	Ind																		Totals		1-3	3 4/0	10	9	1	0.0	0.0	0	1	0	0	0	0	0	0	0	4
Oct 27	Jax																																				
																			<u> </u>																		

### **KEVIN BYARD'S NFL STATISTICS REGULAR SEASON TACKLES INTERCEPTIONS FUMBLES** GP No Yds Lg PD Year Team GS Tot Solo Asst Sk Yds QBP TFL TD FF FR Yds SpT 2016 Tennessee 0.0 0.0 0 10 9 **NFL Totals** 0.0 Single-Game Highs

Tackles - 4 vs. Minnesota (9/11/16)

Tackles for Loss - 1 vs. Minnesota (9/11/16)

Special Teams Tackles - 2 at Detroit (9/18/16)





ACQUIRED: 3RD ROUND - 2011 • NFL EXPERIENCE (NFL/TITANS): 6/6 HOMETOWN: LONG BEACH, CALIF.

GAMES PLAYED/GAMES STARTED: 83/81 (PLAYOFFS: 0/0)



Captain: 2014, 2015, 2016



**Pro Bowl: 2015** 

PRO: The Titans used their third-round pick in the 2011 NFL Draft on University of Southern California defensive tackle Jurrell Casey. In his first five pro seasons, Casey quickly developed as one of the top interior defensive linemen in the NFL, a force against both the run and pass. During that timespan, he played in all but one game and ranked fifth among all defensive tackles with 28 total sacks (Geno Atkins, Marcell Dareus, Ndamukong Suh and Gerald McCoy). In 2013, he tied for second among NFL defensive tackles with a career-high 10.5 sacks and set a career high with 90 tackles.

### **CAREER HIGHLIGHTS:**

- In 2015, Casey was named to the Pro Bowl after tying for the team lead with seven sacks. He finished second on the team with 11 tackles for loss and a career-high 28 quarterback pressures.
- Following the 2014 season, Casey was voted the 96th-best player in the NFL by his peers on the NFL Network's "Top 100 Players of 2015."
- In 2013, Casey was named Associated Press second-team All-Pro after putting together one of the best seasons by a defensive tackle in franchise history. His 10.5 sacks set a career high and made up the second-highest total by a franchise defensive tackle since sacks became an official statistic in 1982, finishing behind only Ray Childress' 13 sacks in 1992. Only Jason Hatcher of the Dallas Cowboys (11) finished with more sacks than Casey among defensive tackles in 2013. Casey's season totals also included a career-high 90 tackles and a career- and team-high 10 quarterback pressures.
- In 2012, he notched 80 tackles to lead the defensive line and added three sacks.
- As a rookie in 2011, Casey recorded 74 tackles, which led the team's defensive linemen, and tied for second on the defense with five tackles for loss.
- Casey totaled nine sacks and 22 tackles for loss during his three seasons at Southern California. In 2010, Casey's junior year, he was named firstteam All-Pac-10.

### **TITANS TIDBITS:**

- Casey and his wife Ryann set up the Casey Fund to help people in need, including people who have been incarcerated.
- Casey has a strong partnership with Project Return Tennessee.
- Family members, friends and teammates call him "Tut-Tut," a nickname he earned from his aunt as a small child because she said he walked like a turtle.
- · Casey has nine brothers and sisters.
- When he was in high school, his older brother, Jurray, was convicted of first-degree murder. Despite the turmoil it caused, Jurrell credits his brother for helping him re-focus on becoming a better football player and student.
- Casey calls his mother, Collette Burns, a cafeteria worker in the Long Beach Unified School District, "the inspiration in my life" for how hard she worked to provide for Jurrell and his siblings.

### **CAREER TRANSACTIONS:**

 The Long Beach, Calif., native was selected by the Titans in the third round (77th overall) of the 2011 NFL Draft.

### **SEASON RECAPS:**

**2016** (4/4): Ranks second on the team with nine quarterback pressures. Has led the team in quarterback pressures once in 2016 (vs. MIN). Has tied for the team lead in tackles for loss once in 2016 (vs. MIN).

 Against Minnesota (9/11), started at defensive tackle and collected six tackles, including two stops for loss and tied a career-high with four

quarterback pressures. Stonewalled Adrian Peterson for a two-yard loss on a rush off right guard in the second quarter.

- At Detroit (9/18), started at defensive tackle and posted two tackles and two quarterback pressures.
- Against Oakland (9/25), started at defensive tackle and tallied three tackles and a quarterback pressure. Halted a Raiders' drive by stonewalling Jamize Olawale for no gain on a third-and-two rush up the middle in the third quarter.
- At Houston (10/2), started at defensive tackle and recorded three tackles, two quarterback pressures and a pass defensed. Knocked down a pass intended for DeAndre Hopkins in the fourth quarter.

2015 (16/16): Named to the Pro Bowl after starting all 16 games at defensive tackle and tying for the team lead with seven sacks. Ranked second on the team with 11 tackles for loss and a career-high 28 quarterback pressures. Registered a career-best five passes defensed. Tied for the team lead in tackles once in 2015 (at NYJ). Led or tied for the team lead in sacks five times in 2015 (vs. IND, vs. BUF, at JAX, vs. JAX, at NE). Led or tied for the team lead in quarterback pressures seven times in 2015 (vs. IND, vs. MIA, vs. ATL, vs. HOU, vs. JAX, at NYJ, vs. HOU). Led or tied for the team lead in tackles for loss four times in 2015 (at TB, vs. IND, at NYJ, vs. HOU). Led or tied for the team lead in passes defensed twice in 2015 (vs. ATL, at NO).

- At Tampa Bay (9/13), started at defensive tackle and collected six tackles, including a sack, three tackles for loss and two quarterback pressures. Burst through the line and stopped Doug Martin for a two-yard loss on a rush off right guard in the first quarter. Dropped Jameis Winston for an eight-yard sack in the third quarter.
- Against Indianapolis (9/27), started at defensive tackle and totaled three tackles, including a sack, a team-best four quarterback pressures and a tackle for loss. Dropped Frank Gore for a one-yard loss on a rush up the middle in the first quarter. Sacked Andrew Luck for a five-yard sack in the fourth quarter.
- Against Buffalo (10/11), started at defensive tackle and posted eight tackles, including 1.5 sacks, a tackle for loss and a quarterback pressure. Ended a Bills' drive by sacking Tyrod Taylor for a three-yard sack on thirdand-five in the second quarter. Halted a Bills' drive by teamming with Derrick Morgan to drop Tyrod Taylor for a five-yard sack on third-and-10 in the second quarter. Stuffed Boom Herron for no gain on a rush up the middle in the second quarter.
- At Houston (11/1), started at defensive tackle and registered six tackles, including a half sack and three quarterback pressures. Combined with Zach Brown to sack Brian Hoyer for a six-yard loss in the fourth quarter.
- At Jacksonville (11/19), started at defensive tackle and collected five tackles, a sack, two quarterback pressures and a stop for loss. Dropped Blake Bortles for a four-yard sack early in the fourth quarter.
- Against Jacksonville (12/6), started at defensive tackle and posted four tackles, a sack and two quarterback pressures. Halted a Jaguars' drive by sacking Blake Bortles for a nine-yard loss on third-and-six in the second quarter.
- At N.Y. Jets (12/13), started at defensive tackle and tied for the team lead with eight tackles, two quarterback pressures and a stop for loss. Stuffed Stevan Ridley for a one-yard loss on a rush off left tackle in the second quarter.
- At New England (12/20), started at defensive tackle and tallied four tackles, including a sack and a stop for loss. Ended a Patriots' drive by dropping Tom Brady for a seven-yard sack on third-and-15 late in the first quarter. Stonewalled Joey losefa for a one-yard loss on a rush off right quard in the second quarter.

2014 (16/16): Started all 16 games at defensive tackle and tied for the team lead with a career-high 27 quarterback pressures and a career-best 13 tackles for loss. Led all Titans defensive linemen and ranked fourth on the team with 86 tackles. Finished second on the team with five sacks. Tied for the team lead in tackles once in 2014 (vs. PIT). Led or tied for the team lead in sacks three times in 2014 (vs. DAL, vs. JAX, at PHI). Led or tied for the team lead in quarterback pressures seven times in 2014 (at KC, at CIN, at IND, vs. HOU, vs. NYG, at JAX, vs. IND). Tied for the team lead in passes defensed once in 2014 (vs. NYJ). Named AFC Defensive Player of the Week after totaling eight tackles, two sacks, two stops for loss and a quarterback pressure against Jacksonville (10/12/14). Was voted a team captain for the 2014 season by his teammates.

- At Kansas City (9/7), started at defensive tackle and collected four tackles, including a stop for loss and tied for the team lead with a careerhigh four quarterback pressures. Stonewalled Jamaal Charles for no gain on a rush off left end in the third quarter.
- Against Dallas (9/14), started at defensive tackle and notched three tackles, including two sacks. Halted a Cowboys' drive by sacking Tony Romo for a 12-yard loss on third-and-15 in the first quarter. Dropped Romo for an eight-yard sack later in the opening stanza.
- Against Jacksonville (10/12), started at defensive tackle and was named AFC Defensive Player of the Week after totaling eight tackles, two sacks, two stops for loss and a quarterback pressure. Ended a Jaguars' drive by sacking Blake Bortles for a four-yard loss on third-and-seven in the second quarter. Dropped Bortles for a nine-yard sack late in the second quarter. Stuffed Denard Robinson for a three-yard loss on a short pass early in the fourth quarter.
- Against Houston (10/26), started at defensive tackle and posted seven tackles and a team-high four quarterback pressures.
- Against Pittsburgh (11/17), started at defensive tackle and tied for the team lead with nine tackles, including a stop for loss and a quarterback pressure. Stuffed Le'Veon Bell for no gain on a rush off right tackle in the first stanza. Tackled Bell for a one-yard loss on a carry off right guard in the first quarter. Stonewalled Bell for no gain on a rush off right guard in the opening quarter.
- At Philadelphia (11/23), started at defensive tackle and amassed six tackles, including a sack, two stops for loss and a quarterback pressure.
   Dropped Mark Sanchez for a seven-yard sack in the first quarter.
   Stonewalled LeSean McCoy for a two-yard loss on a rush off right end in the first quarter.
- At Houston (11/30), started at defensive tackle and notched seven tackles, including a team-best three stops for loss. Teamed with Coty Sensabaugh to stop Alfred Blue for no gain on a rush up the middle in the first quarter. Stuffed Arian Foster for a one-yard loss on a rush off left tackle in the third quarter. Halted a Texans' drive by stopping Foster for no gain on a third-and-five rush in the third quarter. Stonewalled Blue for a one-yard loss on a rush off left guard in the final stanza.
- Against N.Y. Giants (12/7), started at defensive tackle and totaled four tackles, including a team-high four quarterback pressures and a stop for loss. Teamed with Avery Williamson to stonewall Andre Williams for a three-yard loss on a rush off left tackle in the second quarter.
- Against N.Y. Jets (12/14), started at defensive tackle and collected five tackles, including a team-high two stops for loss, two quarterback pressures and a pass defensed. Stuffed Chris Johnson for a three-yard loss on a rush off left end on the Titans' first defensive snap. Pressured Geno Smith in the end zone in the second quarter, forcing an intentional grounding which resulted in a safety and a 5-0 Titans lead. Batted down a pass intended for Eric Decker in the third quarter. Stuffed John Conner for no gain on a rush up the middle in the fourth quarter.

2013 (15/14): Played in 15 games with 14 starts at defensive tackle. Named second-team Associated Press All-Pro and selected to the PFWA All-AFC team. Led the team and finished tied for second among all NFL defensive tackles with a career-best 10.5 sacks. Became only the seventh NFL 4-3 defensive tackle or 3-4 nose tackle in the past 10 seasons (2004-present) to tally 10 sacks in a season. Led the squad with 10 quarterback pressures. Posted a career-high 90 tackles, three stops for loss, three passes defensed, a forced fumble and a fumble recovery. Was inactive for the regular season finale, the first game he missed in his first three NFL seasons. Registered a career-high two sacks at Pittsburgh (9/8/13), at St. Louis (11/3/13) and at Indianapolis (12/1/13). Tied for the team lead in tackles twice in 2013 (at IND, vs. ARI). Led or tied for the team lead in sacks six times in 2013 (at PIT, vs. SF, at STL, vs. JAX, at IND, vs. ARI).

- At Pittsburgh (9/8), tallied four tackles, including a career-best two sacks. Dropped Ben Roethlisberger for a six-yard sack in the first quarter. Ended a Steelers' drive by sacking Roethlisberger for an eight-yard loss late in the fourth quarter.
- Against N.Y. Jets (9/29), posted five tackles, including a sack and a quarterback pressure. Dropped Geno Smith for a one-yard sack in the second quarter.
- Against San Francisco (10/20), notched four tackles and led the team with two quarterback pressures and a sack. Sacked Colin Kaepernick for a two-yard loss early in the fourth quarter.
- At St. Louis (11/3), set a career-high with 10 tackles and tied a career-high with two sacks and a forced fumble. Dropped Kellen Clemens for a two-yard sack in the first quarter. Strip-sacked Clemens on third-and-seven and the loose ball was recovered by Derrick Morgan at the Rams' 19-yard line in the fourth quarter.
- Against Jacksonville (11/10), notched eight tackles, a sack and a stop for loss. Stonewalled Maurice Jones-Drew for no gain on a rush up the middle in the first stanza. On back-to-back plays in the second quarter stuffed Jones-Drew for a five-yard loss on a rush off left tackle and sacked Chad Henne for an eight-yard loss on third-and-eight.
- At Oakland (11/24), sealed the victory by recovering a Rod Streater fumble that was forced by Blidi Wreh-Wilson on the final lateral play.
- At Indianapolis (12/1), tied for the team lead with nine tackles, including two sacks, and added a tackle for loss and two quarterback pressures.
   Sacked Andrew Luck for a six-yard loss in the second quarter. Dropped Luck for a 10-yard sack on a rush up the middle in the third quarter. Sniffed out a reverse and nailed Darrius Heyward-Bey for an 11-yard loss late in the third quarter.
- Against Arizona (12/15), tied for the team lead with 10 tackles, including
   1.5 sacks, and added a tackle for loss and a quarterback pressure.
   Dropped Carson Palmer for a seven-yard sack with a rush up the middle in the second quarter. Teamed with Bernard Pollard to sack Palmer for a nine-yard sack on the final play of the first half. Stuffed Rashard Mendenhall for a two-yard loss on a rush off right guard in overtime.
- Against Houston (12/29), was inactive for the first time in his career with an injury.

**2012** (16/16): Started all 16 games at defensive tackle and led all Titans defensive linemen with a career-best 80 tackles. Also posted a career-high three sacks, six tackles for loss, three quarterback pressures and two forced fumbles. Led the team in tackles once (vs. HST). Tied for the team lead in sacks once (vs. CHI). Tied for the team lead in quarterback pressures once (vs. JAX).

- Against Detroit (9/23), posted a career-high nine tackles, including a stop for loss. Ended the game and secured the win by stuffing Shaun Hill for a one-yard loss on a fourth-and-one rush at the Titans' seven-yard line in overtime.
- At Houston (9/30), recorded six tackles, including a career-best two stops for loss. Teamed with Derrick Morgan to stop Arian Foster for a one-yard loss on a third-and-one rush off right guard in the first quarter. Combined with Akeem Ayers to stonewall Foster for no gain on a third-and-one rush off left tackle in the opening stanza. Tracked down Ben Tate for a six-yard loss on a screen pass in the second quarter. Stuffed Foster for a three-yard loss on a rush up the middle in the second quarter.
- At Minnesota (10/7), totaled four tackles, including a stop for loss. Combined with Colin McCarthy to stop Adrian Peterson for no gain on a rush off left tackle in the third quarter.
- Against Pittsburgh (10/11), posted three tackles, including a stop for loss before leaving the game in the second quarter with an injury. Stuffed Rashard Mendenhall for a four-yard loss on a rush up the middle in the first quarter.
- At Chicago (11/4), notched five tackles, including a sack and a forced fumble. Strip-sacked Jay Cutler and the fumble was recovered by Zach Brown in the second quarter.
- At Jacksonville (11/25), collected seven tackles, including a sack. Ended a Jaguars' drive by dropping Chad Henne for a 10-yard sack on a thirdand-17 in the first quarter. Stuffed Rashad Jennings for no gain on a rush up the middle in the fourth quarter.
- Against Houston (12/2), led the team with eight tackles and forced a fumble
- Against Jacksonville (12/30), recorded five tackles, including a sack, a stop for loss and two quarterback pressures. Teamed with Zach Brown to stuff Keith Toston for no gain on a rush off left guard in the first quarter. Stonewalled Toston for a two-yard loss on a third-and-one rush early in the third quarter. Sacked Chad Henne for a six-yard loss in the fourth quarter.

2011 (16/15): As a rookie, played in all 16 games with 15 starts at defensive tackle and led all defensive linemen on the team with 74 tackles. Tied for second on the squad with five tackles for loss. Added 2.5 sacks, nine quarterback pressures, one pass defensed, one forced fumble and a fumble recovery. Led the team in sacks twice in 2011 (at PIT, at HST). Tied for the team lead in quarterback pressures twice in 2011 (at CLE, at HST).

- At Jacksonville (9/11), made his first career NFL start at defensive tackle and posted six tackles.
- At Cleveland (10/2), collected seven tackles and tied a team-high two quarterback pressures.
- At Pittsburgh (10/9), registered six tackles, including his first career sack.
   Sacked Ben Roethlisberger for a four-yard loss in the third stanza.
- At Carolina (11/13), tallied five tackles, a stop for loss and a quarterback pressure. Stuffed Jonathan Stewart for a five-yard loss on a rush off left end in the second quarter.
- Against Tampa Bay (11/27), posted four tackles, a forced fumble and fumble recovery. Stripped LeGarrette Blount of the ball and recovered it at the Buccaneers' 29-yard line in the third quarter.
- Against New Orleans (12/11), recorded five tackles, a pass defensed and quarterback pressure. Ended a Saints' drive and got the Titans' offense the ball back for the final drive by breaking up a pass in the flat that was intended for Chris Ivory on third-and-seven late in the fourth quarter.
- At Indianapolis (12/18), tallied six tackles, including a stop for loss.
   Stuffed Donald Brown for a four-yard loss on a rush up the middle in the fourth quarter.
- Against Jacksonville (12/24), totaled three tackles, including a stop for loss. Stopped Maurice Jones-Drew for a one-yard loss on a rush off right tackle in the third quarter.
- At Houston (1/1), collected five tackles, a team-best one-and-a-half sacks, a stop for loss and three quarterback pressures. Teamed with Derrick Morgan to drop T.J. Yates for a five-yard sack on the Texans' first play from scrimmage. Stuffed Ben Tate for a two-yard loss on a rush up the middle in the second quarter. Combined with William Hayes to stonewall Tate for a one-yard loss on a rush off right tackle in the fourth quarter.

### **COLLEGE:**

- In three seasons at the University of Southern California, Casey started 26 of 38 games on the defensive line (24 at right defensive tackle and two at nose tackle). He recorded 138 tackles, nine sacks, 22 tackles for loss, three quarterback pressures, four fumble recoveries, three forced fumbles, an interception and three passes defensed.
- As a junior (2010), started all 13 games for the second consecutive season and had 67 tackles, a team-best 11 tackles for loss, a team-leading 4.5 sacks, one interception, one fumble recovery and two passes defensed. Named 2010 SI.com All-American honorable mention, All-Pac-10 first team, ESPN.com All-Pac-10 first team, Scout.com All-Pac-10 first team and Phil Steele All-Pac-10 first team. Also was named USC's team MVP and USC's Defensive Lineman of the Year.
- As a sophomore (2009), started all 13 games (two games at nose tackle and 11 games at defensive tackle) and registered 59 tackles, nine tackles for loss, 4.5 sacks, a team-best three fumble recoveries, two forced fumbles

and a pass deflection. Honors included second-team CollegeFootballNews. com Sophomore All-American, All-Pac-10 honorable mention, Phil Steele's All-Pac-10 first team and USC Co-Defensive Lineman of the Year Award.

- As a freshman (2008), played in 12 games and registered 12 tackles, two tackles for loss and one forced fumble. Named USC's Service Team Defensive Player of the Year.
- · Majored in sociology.

- · Married to Ryann Gray, and the couple resides in Long Beach, Calif.
- As a senior defensive tackle at Long Beach (Calif.) Polytechnic High School, tallied 134 tackles, seven sacks and two fumble recoveries, helping Jackrabbits win the CIF Pac-5 Division title. Also played offensive guard. Honors included All-Moore League Defensive MVP, All-CIF Pac-5 Division Co-Defensive MVP, Long Beach Press-Telegram Dream Team MVP and second-team EA Sports All-American.
- As a junior, registered 104 tackles,10 sacks and six fumble recoveries, earning first-team All-CIF Pac-5 Division honors.
- List of favorites: (movie) "The Wood"; (TV show) "The Simpsons"; (actor) Denzel Washington; (music artist) Lil Twist; (school subject) math; (car) Cadillac Escalade; (video game) NBA 2K; (food) pizza; (restaurant) Red Lobster; and (sports team as a child) Philadelphia Eagles.
- · Follow Casey on Twitter at @jurrellc.
- Follow Casey on Instagram at @tattedmonster99.
- Born Jurrell Jule Casey on Dec. 5, 1989 in Long Beach, Calif.

JURRELL CASEY	'S GAME-BY-GAME
2011 Tennessee Titans	2014 Tennessee Titans
Date Opp W/L P/S Tot Solo Asst Sk - Yds QBP TFL Int- Yds -TD PD FF FR - Yds SpT	Date Opp W/L P/S Tot Solo Asst Sk - Yds QBP TFL Int- Yds -TD PD FF FR- Yds SpT
Sept 11 @ Jax L S 6 3 3 0.0 0.0 0 0 0 0 0 0 0 0 0	Sept 7 @ KC W S 4 2 2 0.0 0.0 4 1 0 0 0 0 0 0 0
Sept 18 Bal W S 3 1 2 0.0 0.0 1 0 0 0 0 0 0 0 0 0	Sept 14 Dal L S 3 2 1 2.0 20.0 0 0 0 0 0 0 0 0 0 0
Sept 25 Den W S 3 2 1 0.0 0.0 0 0 0 0 0 0 0 0 0 0 0 0 0 0 0	Sept 21 @ Cin L S 7 4 3 0.0 0.0 1 0 0 0 0 0 0 0 0 0 0 Sept 28 @ Ind L S 4 3 1 0.0 0.0 3 0 0 0 0 0 0 0 0 0
Oct 9 @ Pit L S 6 3 3 1.0 4.0 0 0 0 0 0 0 0 0 0 0	Oct 5 Cle L S 2 1 1 0.0 0.0 1 0 0 0 0 0 0 0 0
Oct 23 Hou L S 5 3 2 0.0 0.0 0 1 0 0 0 0 0 0 0	Oct 12 Jax W S 8 6 2 2.0 13.0 1 2 0 0 0 0 0 0 0
Oct 30 Ind W S 5 4 1 0.0 0.0 1 0 0 0 0 0 0 0 0	Oct 19 @ Was L S 7 4 3 0.0 0.0 1 0 0 0 0 0 0 0 0
Nov 6 Cin L S 3 1 2 0.0 0.0 0 0 0 0 0 0 0 0 0 0 0 0 0 0 0	Oct 26 Hou L S 7 6 1 0.0 0.0 4 0 0 0 0 0 0 0 0 0
Nov 13 @ Car W S	Nov 9 @ Bal L S 6 5 1 0.0 0.0 1 0 0 0 0 0 0 0 0 0 0 Nov 17 Pit L S 9 6 3 0.0 0.0 1 1 0 0 0 0 0 0 0 0
Nov 27 TB W S 4 3 1 0.0 0.0 0 0 0 0 0 0 1 1 0 0	Nov 23 @ Phi L S 6 4 2 1.0 7.0 1 2 0 0 0 0 0 0 0
Dec 4 @ Buf W S 5 4 1 0.0 0.0 0 0 0 0 0 0 0 0 0	Nov 30 @ Hou L S 7 5 2 0.0 0.0 0 3 0 0 0 0 0 0 0
Dec 11 NO L S 5 0 5 0.0 0.0 1 0 0 0 1 0 0 0 0	Dec 7 NYG L S 4 3 1 0.0 0.0 4 1 0 0 0 0 0 0 0
Dec 18 @ Ind L S 6 3 3 0.0 0.0 0 1 0 0 0 0 0 0 0	Dec 14 NYJ L S 5 3 2 0.0 0.0 2 2 0 0 0 1 0 0 0 0
Dec 24 Jax W S 3 1 2 0.0 0.0 0 1 0 0 0 0 0 0 0 Jan 1 @ Hou W S 5 4 1 1.5 11.5 3 1 0 0 0 0 0 0 0 0	Dec 18 @ Jax L S 4 1 3 0.0 0.0 1 0 0 0 0 0 0 0 0 0 Dec 28 Ind L S 3 3 0 0.0 0.0 2 1 0 0 0 0 0 0 0 0
Totals 9-7 16/15 74 41 33 2.5 15.5 9 5 0 0 0 1 1 1 0 0	Totals 2-14 16/16 86 58 28 5.0 40.0 27 13 0 0 0 1 0 0 0 0
2012 Tennessee Titans  Date Opp W/L P/S Tot Solo Asst Sk - Yds QBP TFL Int - Yds -TD PD FF FR - Yds SpT	2015 Tennessee Titans Date Opp W/L P/S Tot Solo Asst Sk - Yds QBP TFL Int - Yds -TD PD FF FR - Yds SpT
Date         Opp         W/L         P/S         Tot Solo Asst         Sk - Yds         QBP         TFL         Int- Yds -TD         PD         FF         FR - Yds         SpT           Sept 9         NE         L         S         2         2         0         0.0         0         0         0         0         0         0         0         0         0         0         0         0         0         0         0         0         0         0         0         0         0         0         0         0         0         0         0         0         0         0         0         0         0         0         0         0         0         0         0         0         0         0         0         0         0         0         0         0         0         0         0         0         0         0         0         0         0         0         0         0         0         0         0         0         0         0         0         0         0         0         0         0         0         0         0         0         0         0         0         0         0         0 <td>Date         Opp         W/L         P/S         Tot Solo Asst         Sk         - Yds         QBP         TFL         Int- Yds -TD         PD         FF         FR- Yds         SpT           Sept 13         @ TB         W         S         6         3         3         1.0         8.0         2         3         0         0         0         0         0         0         0         0         0         0         0         0         0         0         0         0         0         0         0         0         0         0         0         0         0         0         0         0         0         0         0         0         0         0         0         0         0         0         0         0         0         0         0         0         0         0         0         0         0         0         0         0         0         0         0         0         0         0         0         0         0         0         0         0         0         0         0         0         0         0         0         0         0         0         0         0         0         0&lt;</td>	Date         Opp         W/L         P/S         Tot Solo Asst         Sk         - Yds         QBP         TFL         Int- Yds -TD         PD         FF         FR- Yds         SpT           Sept 13         @ TB         W         S         6         3         3         1.0         8.0         2         3         0         0         0         0         0         0         0         0         0         0         0         0         0         0         0         0         0         0         0         0         0         0         0         0         0         0         0         0         0         0         0         0         0         0         0         0         0         0         0         0         0         0         0         0         0         0         0         0         0         0         0         0         0         0         0         0         0         0         0         0         0         0         0         0         0         0         0         0         0         0         0         0         0         0         0         0         0         0<
Sept 16 @ SD L S 2 2 0 0.0 0.0 0 0 0 0 0 0 0 0 0 0	Sept 20 @ Cle L S 5 2 3 0.0 0.0 1 1 0 0 0 0 0 0 0
Sept 23 Det W S 9 5 4 0.0 0.0 0 1 0 0 0 0 0 0 0	Sept 27 Ind L S 3 2 1 1.0 5.0 4 1 0 0 0 0 0 0 0
Sept 30 @ Hou L S 6 2 4 0.0 0.0 0 2 0 0 0 0 0 0 0	Oct 11 Buf L S 8 4 4 1.5 5.5 1 1 0 0 0 0 0 0 0 0
Oct 7 @ Min L S	Oct 18 Mia L S 6 4 2 0.0 0.0 1 0 0 0 1 0 0 0 0 O O O O O O O O O O
Oct 21 @ Buf W S 3 0 3 0.0 0.0 0 0 0 0 0 0 0 0 0 0	Nov1 @ Hou L S 6 4 2 0.5 3.0 3 0 0 0 0 0 0 0
Oct 28 Ind L S 5 2 3 0.0 0.0 0 0 0 0 0 0 0 0 0	Nov 8 @ NO W S 1 1 0 0.0 0.0 1 0 0 0 1 0 0 0
Nov 4 Chi L S 5 2 3 1.0 15.0 0 0 0 0 0 1 0 0 0	Nov 15 Car L S 6 2 4 0.0 0.0 1 1 0 0 0 0 0 0 0
Nov 11 @ Mia W S 4 1 3 0.0 0.0 1 0 0 0 0 0 0 0 0 0 0 0 0 0 0 0	Nov 19 @ Jax L S 5 1 4 1.0 4.0 2 1 0 0 0 0 0 0 0 0
Nov 25 @ Jax L S 7 6 1 1.0 10.0 0 0 0 0 0 0 0 0 0 0 0 0 0 0	Nov 29 Oak L S 6 3 3 0.0 0.0 1 0 0 0 0 0 0 0 0 0 0 0 0 0 0 0
Dec 9 @ Ind L S 4 1 3 0.0 0.0 0 0 0 0 0 0 0 0 0 0	Dec 13 @ NYJ L S 8 5 3 0.0 0.0 2 1 0 0 0 0 0 0 0
Dec 17 NYJ W S 7 2 5 0.0 0.0 0 0 0 0 0 0 0 0 0	Dec 20 @ NE L S 4 3 1 1.0 7.0 0 1 0 0 0 0 0 0 0
Dec 23 @ GB L S 6 3 3 0.0 0.0 0 0 0 0 0 0 0 0 0 0	Dec 27 Hou L S 8 6 2 0.0 0.0 3 1 0 0 0 0 0 0 0
Dec 30         Jax         W         S         5         3         2         1.0         6.0         2         1         0         0         0         0         0         0           Totals         6-10 16/16         80         38         42         3.0         31.0         3         6         0         0         0         2         0         0	Jan 3         @ Ind         L         S         6         3         3         0.0         0.0         1         0         0         0         0         0         0         0         0         0         0         0         0         0         0         0         0         0         0         0         0         0         0         0         0         0         0         0         0         0         0         0         0         0         0         0         0         0         0         0         0         0         0         0         0         0         0         0         0         0         0         0         0         0         0         0         0         0         0         0         0         0         0         0         0         0         0         0         0         0         0         0         0         0         0         0         0         0         0         0         0         0         0         0         0         0         0         0         0         0         0         0         0         0         0         0         0         <
2013 Tennessee Titans  Date Opp W/L P/S Tot Solo Asst Sk - Yds QBP TFL Int - Yds -TD PD FF FR - Yds SpT	2016 Tennessee Titans Date Opp W/L P/S Tot Solo Asst Sk - Yds QBP TFL Int - Yds -TD PD FF FR - Yds SpT
Date         Opp         W/L         P/S         Tot Solo Asst         Sk - Yds         QBP         TFL         Int-Yds -TD         PD         FF         FR - Yds         SpT           Sept 8         @ Pit         W         S         4         2         2         2.0         14.0         1         0         0         0         0         0         0         0         0         0         0         0         0         0         0         0         0         0         0         0         0         0         0         0         0         0         0         0         0         0         0         0         0         0         0         0         0         0         0         0         0         0         0         0         0         0         0         0         0         0         0         0         0         0         0         0         0         0         0         0         0         0         0         0         0         0         0         0         0         0         0         0         0         0         0         0         0         0         0         0 <td< td=""><td>Date         Opp         W/L         P/S         Tot Solo Asst         Sk - Yds         QBP         TFL         Int- Yds - TD         PD         FF         FR- Yds         SpT           Sept 11         Min         L         S         6         3         3         0.0         0.0         4         2         0         0         0         0         0         0         0</td></td<>	Date         Opp         W/L         P/S         Tot Solo Asst         Sk - Yds         QBP         TFL         Int- Yds - TD         PD         FF         FR- Yds         SpT           Sept 11         Min         L         S         6         3         3         0.0         0.0         4         2         0         0         0         0         0         0         0
Sept 15 @ Hou L S 6 4 2 0.0 0.0 0 0 0 0 0 1 0 0 0 0	Sept 18 @ Det W S 2 1 1 0.0 0.0 2 0 0 0 0 0 0 0 0
Sept 22 SD W S 4 3 1 0.0 0.0 1 0 0 0 1 0 0 0 0	Sept 25 Oak L S 3 3 0 0.0 0.0 1 0 0 0 0 0 0 0 0
Sept 29 NYJ W S 5 4 1 1.0 1.0 1 0 0 0 0 0 0 0 0 0	Oct 2 @ Hou L S 3 2 1 0.0 0.0 2 0 0 0 1 0 0 0
Oct 6 KC L S 4 3 1 0.0 0.0 0 0 0 0 0 0 0 0 0 0 0 0 0 0 0	Oct 9 @ Mia Oct 16 Cle
Oct 13 @ Sea L p 7 3 4 0.0 0.0 0 0 0 0 0 0 0 0 0 0 0 0 0 0 0	Oct 16
Nov 3 @ StL W S 10 5 5 2.0 7.0 1 0 0 0 0 1 0 0	Oct 27 Jax
Nov 10 Jax L S 8 6 2 1.0 8.0 0 1 0 0 0 0 0 0 0	Nov 6 @ SD
Nov 14 Ind L S 4 2 2 0.0 0.0 1 0 0 0 1 0 0 0 0 0 0 0 0 0 0 0	Nov 13 GB
Nov 24 @ Oak W S 7 0 7 0.0 0.0 0 0 0 0 0 0 0 1 0 0  Dec 1 @ Ind L S 9 6 3 2.0 17.0 2 1 0 0 0 0 0 0 0	Nov 20 @ Ind Nov 27 @ Chi
Dec 8 @ Den L S 2 1 1 0.0 0.0 0 0 0 0 0 0 0 0 0	Dec 11 Den
Dec 15 Ari L S 10 6 4 1.5 11.5 1 1 0 0 0 0 0 0 0 0	Dec 18 @ KC
Dec 22 @ Jax W S 6 1 5 0.0 0.0 0 0 0 0 0 0 0 0 0	Dec 24 @ Jax
Dec 29 Hou W IA  Totals 7-9 15/14 90 49 41 10.5 60.5 10 3 0 0 0 3 1 1 0 0	Jan 1         Hou           Totals         1-3         4/4         14         9         5         0.0         0.0         9         2         0         0         1         0         0         0
ייט ט ט ט ט ט ט ט ט ט אין וויי פא טפ איןטו טיין וויי פא טפ איןטו טיין ט ט ט ט ט ט ט ט ט ט ט ט ט ט ט ט ט	101.013 1-0 494 14 5 3 0.0 0.0 5 2 0 0 0 1 0 0 0 0

					JURI	RELI	L CA	SEY	'S N	FL S	TAT	ISTI	CS						
REGU	LAR SEASON	I		TAC	KLES						INT	ERCE	PTIOI	NS		FUN	/IBLE	S	
Year	Team	GP	GS	Tot	Solo	Asst	Sk	Yds	QBP	TFL	No	Yds	Lg	TD	PD	FF	FR	Yds	SpT
2011	Tennessee	16	15	74	41	33	2.5	15.5	9	5	0	0	0	0	1	1	1	0	0
2012	Tennessee	16	16	80	38	42	3.0	31.0	3	6	0	0	0	0	0	2	0	0	0
2013	Tennessee	15	14	90	49	41	10.5	60.5	10	3	0	0	0	0	3	1	1	0	0
2014	Tennessee	16	16	86	58	28	5.0	40.0	27	13	0	0	0	0	1	0	0	0	0
2015	Tennessee	16	16	86	48	38	7.0	41.5	28	11	0	0	0	0	5	0	0	0	0
2016	Tennessee	4	4	14	9	5	0.0	0.0	9	2	0	0	0	0	1	0	0	0	0_
NFL T	otals	83	81	430	243	187	28.0	188.5	86	40	0	0	0	0	11	4	2	0	0

# Single-Game Highs

Tackles - 10 (Twice, last vs. Arizona 12/15/13)
Sacks - 2 (Five times, last vs. Jacksonville 10/12/14)
Tackles for Loss - 3 (Twice, last at Tampa Bay 9/13/15)
Forced Fumble - 1 (Four times, last at St. Louis 11/3/13)

Fumble Recovery - 1 (Twice, last at Oakland 11/24/13)
Quarterback Pressures - 4 (Five times, last vs. Minnesota, 9/11/16)

Passes Defensed - 3 vs. Atlanta (10/25/15)



# 16 CASSEL

QUARTERBACK • 6'4" • 228 LBS • COLLEGE: SOUTHERN CALIFORNIA ACQUIRED: FREE AGENT - 2016 • NFL EXPERIENCE (NFL/TITANS): 12/1

HOMETOWN: NORTHRIDGE, CALIF.

GAMES PLAYED/GAMES STARTED: 100/79 (PLAYOFFS: 5/1)



**Pro Bowl: 2010** 

PRO: The Titans signed Matt Cassel early in the 2016 offseason to provide a veteran presence among the team's quarterbacks. Cassel spent 11 previous seasons with the New England Patriots, Kansas City Chiefs, Minnesota Vikings, Buffalo Bills and Dallas Cowboys. His career totals prior to arriving in Tennessee included 17,003 passing yards, 101 touchdown passes, 77 interceptions and a passer rating of 79.3.

### **CAREER HIGHLIGHTS:**

- In 2015, Cassell played for the Buffalo Bills and the Dallas Cowboys. With the Cowboys, he started seven games and completed 119 of 204 passes for 1,276 yards, five touchdowns and seven interceptions.
- In 2010, he was named to the Pro Bowl after setting career highs with 27 touchdown passes and a 93.0 passer rating as the starting quarterback for the Chiefs. He helped guide the Chiefs to the AFC West title.
- In 2008, went 10-5 as a starter with the Patriots after Tom Brady suffered a season-ending knee injury in the opener. He passed for 3,693 yards and 21 touchdowns.

### **TITANS TIDBITS:**

- Cassel's mother, Barbara, is an Emmy-winning set decorator in Hollywood. His late father, Greg, was a script writer.
- His wife, Lauren, was a captain of the Southern Cal volleyball team that won the 2002 national title.
- He played in the 1994 Little League World Series on the Northridge, Calif., team. He went on to play a season of baseball at Southern Cal and was selected in the 36th round of the 2004 Major League Baseball Draft by the Oakland Athletics.
- Cassel's older brother, Jack, pitched for the Houston Astros, Cleveland Indians and San Diego Padres. His younger brother, Justin, was a pitcher in the Chicago White Sox organization.

### **CAREER TRANSACTIONS:**

- The Northridge, Calif., native was originally selected by the New England Patriots in the seventh round (230th overall) of the 2005 NFL Draft.
- Traded from New England to the Kansas City Chiefs along with Mike Vrabel in exchange for a 2009 second-round draft choice on Feb. 28, 2009.
- Released by Kansas City on March 14, 2013.
- Signed by the Minnesota Vikings on March 15, 2013.
- Traded from Minnesota to the Buffalo Bills along with a 2015 sixth-round draft choice in exchange for a 2015 fifth-round pick and a 2016 seventh-round pick on March 10, 2015.
- Released by the Bills on Sept. 5, 2015 and re-signed by the Bills on Sept. 8, 2015.
- Traded from Buffalo to the Dallas Cowboys along with a 2017 seventh-round draft choice for a 2017 fifth-round pick on Sept. 22, 2015.
- Signed by the Titans as an unrestricted free agent on March 10, 2016.

### **SEASON RECAPS:**

### 2016 (1/0 - Tennessee):

- Against Minnesota (9/11), did not play as the backup quarterback.
- At Detroit (9/18), appeared in his 100th career regular season game by taking the final snap for a kneel down in the fourth quarter.
- Against Oakland (9/25), did not play as the backup quarterback.
- At Houston (10/2), did not play as the backup quarterback.

2015 (1/1 - Buffalo; 8/7 - Dallas): Started one game with Buffalo before he was traded to Dallas, where he started seven contests in place of an injured Tony Romo. His 2015 totals included 204 attempts, 119 completions, 1,276 passing yards, five touchdown passes, seven interceptions and a

70.6 passer rating.

- At N.Y. Giants (10/25), recorded his first start for the Cowboys and completed 17 of 27 passes for 227 yards with one touchdown and three interceptions.
- Against Seattle (11/1), was 13-of-25 passing for 97 yards with no touchdowns and no interceptions.
- Against Philadelphia (11/8), reached 299 yards on 25-of-38 passes with three touchdowns and one interception for a 105.0 rating. His three scoring tosses allowed him to reach 100 career touchdowns while also serving as his 12th career game with three-or-more scores.
- At Tampa Bay (11/15), he was 19-of-29 for 186 yards with no touchdowns and an interception.
- Against Carolina (11/26), entered the game for an injured Romo (clavicle) in the fourth quarter and completed 13 of 19 attempts for 93 yards and a touchdown. His attempts in the game allowed him to reach 2,500 for his career.
- At Washington (12/7), won his first game as the starting quarterback for the Cowboys while completing 16 of 29 passes for 222 yards with no touchdowns and no interceptions. His 16 completions gave him 1,500 for his career.
- At Green Bay (12/13), passed for 114 yards on 13-of-29 attempts with one interception.
- Against N.Y. Jets (12/19), was three-of-eight for 37 yards and an interception.

**2014** (3/3 - Minnesota): Appeared in three games, all of which he started for the Vikings. For the season he completed 41 of his 71 passes for 425 yards, three touchdowns, four interceptions and a 65.8 passer rating.

• At St. Louis (9/7), led the Vikings to a season-opening win, completing 17 of 25 passes for 170 yards and two touchdowns.

**2013** (9/6 - Minnesota): Appeared in nine games, including all five Vikings wins, starting six. Connected on the team's four longest pass plays of the season (79t, 70t, 57t and 51). Threw seven of the eight touchdowns that Greg Jennings and Cordarrelle Patterson caught during the 2013 season.

- Against Pittsburgh (9/29), started the NFL International Series game in London, the Vikings' first win of the season and the Vikings' first regular season game outside of the United States. Posted 248 yards, two touchdowns and zero interceptions on 16-of-25 passing for a team seasonhigh 123.4 passer rating.
- Against Philadelphia (12/15), started and threw for 382 yards, the most by a Viking in 2013, two touchdowns and one interception in the 48-30 upset victory over the playoff bound Eagles. Named the FedEx Air Player of the Week for his performance against Philadelphia.

**2012 (9/8 - Kansas City):** Started eight of the nine games he played, completing 161 of 277 passes for 1,796 yards, six touchdowns and 12 interceptions.

- Against Atlanta (9/9), had a five-yard touchdown run in the season opener.
- At Buffalo (9/16), threw for a season-high 301 yards and two touchdowns.
- Against San Diego (9/30), had two touchdown passes.
- Against Tampa Bay (10/14), inactive after suffering head injury the previous week vs. Baltimore (10/7).
- Against Oakland (10/28), notched a season-high 85.1 passer rating coming off the bench.

**2011 (9/9 - Kansas City):** Started the opening nine games of season, finishing with a 4-5 record. Finished the season on injured reserve (hand).

Completed 160 of 269 passes for 1,713 yards, 10 touchdowns and nine interceptions.

- At Indianapolis (10/9), posted career-best 138.9 passer rating and tied career high with four touchdown passes.
- Against San Diego (10/31), led Chiefs to their fourth consecutive win while passing for season-high 261 yards.
- Against Denver (11/13), suffered a hand injury, leading him to be placed on injured reserve on Nov. 21.

2010 (15/15, 1/1 - Kansas City): Named to his first Pro Bowl after setting career highs with 27 touchdown passes, 93.0 passer rating, a plus-20 touchdown-to-interception ratio (27-7), career-low 1.6 interception percent (seven interceptions/450 attempts). Guided Chiefs to 10-5 record as the starter. Helped win the AFC West with 10-6 overall mark and host Baltimore in AFC Wild Card playoff round. Keyed Chiefs turnaround from 4-12 mark in 2009 and last-place finish in AFC West to winning Division in 2010. AFC West title was Chiefs' first since 2003. Won career-best five consecutive starts (Nov. 21 vs. Arizona through Dec. 26 vs. Tennessee). Had streak of 162 passes without an interception during the season, his career-long and the third-longest in Chiefs history. Ended season with six games of 60.0% and seven games with passer rating of 100+.

- At Denver (11/14), threw for a career-best 469 yards, the second-highest total in team history, going 33-for-53 on the day for a pair of career highs.
   His 53 attempts without an interception set a Chiefs team record. Passed for four touchdowns.
- At Seattle (11/23), passed for four touchdowns and rushed for another en route to being named FedEx Air Player of the Week for his efforts.
- Named AFC Offensive Player of the Month for November, when he went 90-for-144 (62.5%) for 1,111 yards and 12 touchdowns with 1 interception and a 111.2 passer rating.
- At San Diego (12/12), missed lone game of season with appendectomy.

**2009** (15/15 - Kansas City): Started 15 games in his first season with Chiefs. Led NFL with 10 touchdown passes in fourth-quarter action. Took over reins of a team that went 2-14 in 2008 and led club to 4-11 mark as the starter. Had six multi-touchdown games.

- At Philadelphia (9/27), posted season-high 124.5 passer rating.
- Against Cleveland (12/20), threw for a season-high 331 yards.

2008 (16/15 - New England): Pressed into starting duty for final 15 games and led the Patriots to a 10-5 mark with club going 11-5 but missing the AFC playoff field. Posted career-highs with 3,693 yards and 63.4 percent completions. Replaced Tom Brady in the lineup during season opener vs. Kansas City (9/7) when he went down with a knee injury. His 63.4 percent completion rate ranked third in New England team history and his yardage mark ranked eighth in club records. Won final four games of the season. Had five games with a passer rating of at least 100.

- At N.Y. Jets (9/14), recorded his first career start and notched a 19-10 win. Passed for 165 yards while completing 16 of 23 passes.
- Against N.Y. Jets (11/13), was 30-of-51 for 400 yards with three touchdowns and no interceptions (103.4 passer rating).
- At Miami (11/23), recorded his second consecutive 400-yard (415), threetouchdown game.
- At Oakland (12/14), posted his first career four-touchdown performance.

**2007 (6/0 - New England):** Played in six games during season, completing four of seven passes for 38 yards. Part of New England squad that became 1st NFL team to go 16-0 in regular season and fell in Super Bowl XLII.

 Against Washington (10/28), scored first career rushing touchdown on a 15-yard run.

**2006** (6/0, 3/0 - New England): Saw time in six games. Completed five of eight passes during the season. Saw time in all three playoff games taking care of holding duties on field goals and extra points.

2005 (2/0, 1/0 - New England): Played in two games during rookie season.
Against San Diego (10/2), saw action in his first career game and completed first career pass to running back Patrick Pass for a three-yard gain.

- Against Miami (1/1/06), tossed two touchdown passes, his first career touchdown pass going to Tim Dwight.
- Against Jacksonville (1/7/06), played in the AFC Wild Card game, taking a kneel down at the end of the game.

- Played in 25 career games at Southern Cal as a backup to Heisman Trophy winners Carson Palmer and Matt Leinart. Trojans won back-to-back national titles in 2003 and 2004.
- Saw some time at tight end as a junior.
- Saw action in career-high 10 games as a sophomore. Earned USC's Howard Jones/Football Alumni Club Academic Award for the upperclassman with the highest GPA.
- Played a season of baseball in 2004, going 0-1 as a starting pitcher for the Trojans.
- Graduated in 2004 with a degree in communications and business.

- · He and his wife, Lauren, have four children.
- As a senior at Chatsworth (Calif.) High School, completed 137 of 261 passes for 2,020 yards with 14 touchdowns and five interceptions to go with 115 carries for 252 yards with 11 touchdowns.
- Helped Chatsworth win the Los Angeles City baseball title in 1999 while hitting .390 with three home runs and 29 RBIs as a first and third baseman.
- Has worked with Shadow Buddies program, a charity that makes condition-specific dolls for children's hospitals.
- Family lost its home in the 1994 Northridge, Calif., earthquake.
- Born Matthew Brennan Cassel on May 17, 1982 in Northridge, Calif.

					M	ATT C	ASS	SEL'S	GAI	ME-E	3Y-G	AM	Ε						
2005 New En	gland Patriots					PA	SSING									RU	JSHING		
Date	Орр	W/L	P/S	Att	Cmp	Pct	Yds	Yds/Att	TD	Int	Lg	Sk	Lst	Rating	Att	Yds	Avg	Lg	TD
Sept 8	Oak	W	IA																
Sept 18 @ Sept 25 @	Car Pit	L W	IA IA																
Oct 2	SD	L	p	4	2	50.0	15	3.75	0	1	12	0	0	19.8	1	-1	-1.0	-1	0
Oct 9 @	Atl	W	ΙA		_	00.0		00		·		·							Ů
Oct 16 @	Den	L	IA																
Oct 30	Buf	W	IA																
Nov 7	Ind	L	IA																
Nov 13 @ Nov 20	Mia NO	W W	IA IA																
Nov 20 Nov 27 @		L	IA IA																
Dec 4	NYJ	W	IA																
Dec 11 @		W	IA																
Dec 17	TB	W	IA																
Dec 26 @	NYJ	W	IA																
Jan 1	Mia	L	p 2/0	20	11	55.0	168	8.40	2	0	36	1	1	116.3	5	13	2.6	9	0
Totals Playoffs		10-6	2/0	24	13	54.2	183	7.63	2	1	36	1	1	89.4	6	12	2.0	9	0
Jan 7	Jax	W	р	0	0	-	0	-	0	0	-	0	0	-	1	-1	-1.0	-1	0
Jan 14 @ Totals	Den	1-1	1/0	0	0		0		0	0	_	0	0		1	-1	-1.0	-1	0
TOLAIS		1-1	1/0	U	U	•	U	•	U	U	•	U	U	•	' '	-1	-1.0	-1	U
	gland Patriots						SSING										JSHING		
Date	Орр	W/L	P/S	Att	Cmp	Pct	Yds	Yds/Att	TD	Int	Lg	Sk	Lst	Rating	Att	Yds	Avg	Lg	TD
Sept 10 Sept 17 @	Buf NYJ	W W	DNP DNP																
Sept 17 @ Sept 24	Den	L	DNP																
Oct 1 @	Cin	W	DNP																
Oct 8	Mia	W	DNP																
Oct 22 @	Buf	W	DNP																
Oct 30 @	Min	W	р	0	0	-	0	-	0	0	-	0	0	-	1	-1	-1.0	-1	0
Nov 5	Ind	L	DNP																
Nov 12 Nov 19 @	NYJ GB	L W	DNP	0	0		0		0	0		4	5	_	0	0			0
Nov 19 @	Chi	W	p DNP	U	U	-	U	-	U	U	•	1	5	-	0	U	-	-	0
Dec 3	Det	W	DNP																
Dec 10 @	Mia	L	р	3	2	66.7	12	4.00	0	0	8	1	4	74.3	0	0	-	-	0
Dec 17	Hou	W	р	4	3	75.0	20	5.00	0	0	10	0	0	85.4	0	0	-	-	0
Dec 24 @	Jax	W	р	0	0	-	0	-	0	0	-	0	0	-	0	0		-	0
Dec 31 @	Ten	W	p 6/0	1 8	0 <b>5</b>	0.0	0	0.00	0	0	- 10	1 3	6	39.6	1	5 <b>4</b>	5.0	5 <b>5</b>	0
Totals Playoffs		12-4	6/0	ŏ	Э	62.5	32	4.00	0	0	10	3	15	70.8	2	4	2.0	5	0
Jan 7	NYJ	W	р	0	0	_	0	-	0	0	-	0	0	-	0	0	_	-	0
Jan 14 @	SD	W	p	0	0	-	0	-	0	0	-	0	0	-	0	0	-	-	0
Jan 21 @		L	p	0	0	-	0	-	0	0	-	0	0	-	0	0	-	-	0
Totals		2-1	3/0	0	0		0	-	0	0	-	0	0	-	0	0	-	-	0
2007 New Fr	gland Patriots					РΔ	SSING									RI	JSHING		
Date	Орр	W/L	P/S	Att	Cmp	Pct	Yds	Yds/Att	TD	Int	Lg	Sk	Lst	Rating	Att	Yds	Avg	Lg	TD
Sept 9 @	NYJ	W	р	0	0	-	0	-	0	0	-	0	0	-	1	0	0.0	0	0
Sept 16	SD	W	DNP							_		_							_
Sept 23	Buf	W	р	0	0	-	0	-	0	0	-	0	0	-	0	0	1 5	- 1	0
Oct 1 @ Oct 7	Cin Cle	W	p DNP	U	0	-	0	-	U	0	-	U	0	-	2	-3	-1.5	-1	0
Oct 14 @		W	DNP																
Oct 21 @		W	р	2	0	0.0	0	0.00	0	1	-	0	0	0.0	0	0	-	-	0
Oct 28	Was	W	р	3	2	66.7	28	9.33	0	0	21	0	0	96.5	1	15	15.0	15t	1
Nov 4 @		W	DNP							_	_	_							_
Nov 18 @		W	р	2	2	100.0	10	5.00	0	0	6	0	0	87.5	0	0	-	-	0
Nov 25 Dec 3 @	Phi Bal	W W	DNP DNP																
Dec 3 @	Pit	W	DNP																
Dec 3	NYJ	W	DNP																
Dec 23	Mia	W	DNP																
Dec 29 @	NYG	W	DNP			_													
Totals		16-0	6/0	7	4	57.1	38	5.43	0	1	21	0	0	32.7	4	12	3.0	15t	1

					M	ATT	CAS	SEL	'S GA	ME-	BY-(	GAM	IE C	ONI	r					
Playoffs																ı				
Jan 12		Jax	W	DNP																
Jan 20		SD	W	DNP																
Feb 3		Ind	ï	DNP																
Totals		IIIG	2-1	0/0	0	0		0		0	0	-	0	0		0	0	0	0	0
2008 Nev	v Eng	land Patriot	ts				PA	SSING									RU	SHING		
Date		Орр	W/L	P/S	Att	Cmp	Pct	Yds	Yds/Att	TD	Int	Lg	Sk	Lst	Rating	Att	Yds	Avg	Lg	TD
Sept 7		KC	W	p	18	13	72.2	152	8.44	1	0	51	2	16	116.0	4	13	3.3	9	0
Sept 14	@	NYJ	W	S	23	16	69.6	165	7.17	0	0	26	4	9	89.9	1	7	7.0	7	0
Sept 21		Mia	L	S	31	19	61.3	131	4.23	1	1	21	4	17	68.1	2	4	2.0	2	0
Oct 5	@	SF	W	S	32	22	68.8	259	8.09	1	2	66t	5	26	77.5	4	5	1.3	6	0
Oct 12	@	SD	L	S	38	22	57.9	203	5.34	0	1	28	4	10	61.6	7	29	4.1	9	0
Oct 20		Den	W	S	24	18	75.0	185	7.71	3	0	29	6	38	136.3	4	1	0.3	4	0
Oct 26	_	StL	W	S	33	21	63.6	267	8.09	1	2	30	3	17	73.7	7	22	3.1	11	0
Nov 2	@	Ind	L	S	34	25	73.5	204	6.00	0	1	20	0	0	76.1	5	20	4.0	7	0
Nov 9		Buf	W	S	32	22	68.8	234	7.31	0	0	27	1	8	89.8	9	22	2.4	13t	1
Nov 13		NYJ	L	S	51	30	58.8	400	7.84	3	0	43	3	14	103.4	8	62	7.8	19	0
Nov 23	@	Mia	W	S	43	30	69.8	415	9.65	3	1	64	2 5	7	114.0	2	14	7.0	8t	1
Nov 30	<i>(</i> €	Pit Sea	L W	S S	39 44	19 26	48.7 50.1	169	4.33	0 1	2	27	5 3	24	39.4	2 7	1	0.5	1	0 0
Dec 14	@ @	Sea Oak	W	S S	30	26 18	59.1 60.0	268 218	6.09 7.27	4	1	33 30	3	8 8	84.3 108.1	6	14 18	2.0 3.0	9 10	0
Dec 14 Dec 21	w	Oak Ari	W	S	30 36	20	55.6	218 345	7.27 9.58	3	0	30 76t	3 1	8 12	108.1	2	18	3.0 9.5	10 16	0
Dec 28	@	Buf	W	S	30 8	6	55.6 75.0	345 78	9.56 9.75	0	0	761 19	1	5	105.2	3	19	9.5 6.3	7	0
Totals	w	Dui	11-6	16/15	516	327	63.4	3693	7.16	21	11	76t	47	219	89.4	73	270	3.7	19	2
iotais			11-0	10/10	010	V41	· · · · ·	0000	7.10	-1	**	100	71	-10	JJ.7	, 10	-10	V.1		-
2009 Kan	sas (	City Chiefs					PA	SSING									RU	SHING		
Date		Орр	W/L	P/S	Att	Cmp	Pct	Yds	Yds/Att	TD	Int	Lg	Sk	Lst	Rating	Att	Yds	Avg	Lg	TD
Sept 13	@	Bal	Ĺ	IA																
Sept 20		Oak	L	S	39	24	61.5	241	6.18	1	2	29t	2	5	66.3	5	34	6.8	9	0
Sept 27	@	Phi	L	S	18	14	77.8	90	5.00	2	0	13t	3	19	124.5	2	-1	-0.5	0	0
Oct 4		NYG	L	S	32	15	46.9	127	3.97	2	0	43	5	39	78.5	4	25	6.3	12	0
Oct 11		Dal	L	S	41	23	56.1	253	6.17	2	0	25	4	21	90.8	4	28	7.0	11	0
Oct 18	@	Was	W	S	31	16	51.6	186	6.00	0	0	32	5	28	70.1	6	16	2.7	6	0
Oct 25		SD	L	S	25	10	40.0	97	3.88	1	3	24	5	18	25.3	5	24	4.8	9	0
Nov 8	@	Jax	L	S	39	23	59.0	262	6.72	2	0	54t	3	21	96.3	2	3	1.5	3	0
Nov 15	@	Oak	W	S	34	19	55.9	216	6.35	0	1	41	2	10	62.9	4	-3	-0.8	0	0
Nov 22		Pit	W	S	30	15	50.0	248	8.27	2	0	61	5	34	100.4	1	-1	-1.0	-1	0
Nov 29	@	SD	L	S	31	19	61.3	178	5.74	1	1	49	1	11	74.4	6	22	3.7	9	0
Dec 6		Den	L	S	29	10	34.5	84	2.90	0	2	16	2	6	14.6	3	17	5.7	13	0
Dec 13		Buf	L	S	43	26	60.5	224	5.21	0	4	26	3	15	35.4	2	-6	-3.0	1	0
Dec 20	@	Cle	L	S	40	22	55.0	331	8.28	2	0	39	1	8	99.1	2	10	5.0	5	0
Dec 27	@ @	Cin	L W	S	37	22	59.5	180	4.86	1	2	20t	1 0	8 0	58.4 65.8	3	21 0	7.0 0.0	9	0
Jan 3 Totals	w	Den	4-12	15/15	24 <b>493</b>	13 <b>271</b>	54.2 <b>55.0</b>	207 <b>2924</b>	8.63 <b>5.93</b>	16	16	50 <b>61</b>	42	243	69.9	50	189	3.8	13	0
Totals			4-12	13/13	733	211	33.0	2324	3.33	10	10	VI	74	240	03.3	30	103	3.0	13	U
2010 Kan	sas (	City Chiefs					PA	SSING									RU	SHING		
Date		Орр	W/L	P/S	Att	Cmp	Pct	Yds	Yds/Att	TD	Int	Lg	Sk	Lst	Rating	Att	Yds	Avg	Lg	TD
Sept 13		SD	W	S	22	10	45.5	68	3.09	1	0	16	1	6	68.0	2	4	2.0	5	0
Sept 19	@	Cle	W	S	28	16	57.1	176	6.29	0	2	27	1	4	46.1	4	5	1.3	6	0
Sept 26		SF	W	S	27	16	59.3	250	9.26	3	1	45t	0	0	111.7	2	7	3.5	4	0
Oct 10	@	Ind	L	S	29	16	55.2	156	5.38	0	0	27	1	8	70.5	1	1	1.0	1	0
Oct 17	@	Hou	L	S	29	20	69.0	201	6.93	3	0	42t	1	12	122.9	1	8	8.0	8	0
Oct 24		Jax	W	S	18	13	72.2	193	10.72	2	0	53t	1	3	144.0	0	0	-	-	0
Oct 31	_	Buf	W	S	26	14	53.8	152	5.85	1	0	31	3	12	84.1	2	13	6.5	8	0
Nov 7	@	Oak	L	S	35	20	57.1	216	6.17	2	1	23	3	16	82.6	3	14	4.7	9	0
Nov 14	@	Den	L	S	53	33	62.3	469	8.85	4	0	38	4	36	116.0	2	3	1.5	3	0
Nov 21	@	Ari	W	S	24	15	62.5	193	8.04	2	0	38t	0	0	115.5	0	0	- - C	-	0
Nov 28	@	Sea	W	S	32	22 17	68.8	233	7.28	4 1	0	36t	0	0	129.3	5	28	5.6	23	0
Dec 5	@	Den	W	S	31	17	54.8	196	6.32	1	0	21	2	22	84.9	2	5	2.5	5	0
Dec 12	@ @	SD St	L	IA S	20	1 <i>E</i>	E4 7	404	6.34	4	1	20	n	4.4	60 0	c.	47	2.0	49	0
Dec 19 Dec 26	w	StL Ten	W W	S S	29 34	15 24	51.7 70.6	184 314	6.34 9.24	1	1	28 75t	3 1	11 6	68.8 128.8	6 3	17 20	2.8 6.7	13 16	0 0
Jan 2		Oak	۷۷	S	33	24 11	33.3	115	9.24 3.48	0	2	75t 19	1 5	6 46	120.0	0	0	0.7	10	0
Totals		Var	10-6	15/15	450	262	58.2	3116	6.92	27	7	75t	26	182	93.0	33	125	3.8	23	0
Playoffs				.5/10	.50		JU.2	0.10	3.0 <u>1</u>		'				50.0	50	. 20	0.0	_0	Ť
Jan 9		Bal	L	S	18	9	50.0	70	3.89	0	3	22	3	17	20.4	3	6	2.0	5	0
Totals			0-1	1/1	18	9	50.0	70	3.89	0	3	22	3	17	20.4	3	6	2.0	5	0
															,					

					M	ATT	CAS	SEL	'S GA	ME-	BY-(	AM	IE C	ONI	ſ.					
2011 Ka	nsas (	City Chiefs					P/	ASSING									RU	JSHING		
Date		Орр	W/L	P/S	Att	Cmp	Pct	Yds	Yds/Att	TD	Int	Lg	Sk	Lst	Rating	Att	Yds	Avg	Lg	TD
Sept 11		Buf	L	S	36	22	61.1	119	3.31	1	1	20	2	14	64.5	0	0		-5	0
Sept 18	@	Det	Ĺ	S	22	15	68.2	133	6.05	0	3	45	2	17	44.5	0	0	_	_	0
Sept 25	@	SD	Ĺ	S	24	17	70.8	176	7.33	2	1	43	1	5	102.1	1	1	1.0	1	0
Oct 2	۳	Min	W	S	29	18	62.1	260	8.97	1	0	52t	3	13	102.7	4	20	5.0	11	0
Oct 9	@	Ind	W	S	29	21	72.4	257	8.86	4	0	41t	2	15	138.9	5	12	2.4	8	0
	@				30						2									-
Oct 23	w	Oak	W	S		15	50.0	161	5.37	0		21	0	0	38.3	2	-2	-1.0	-1	0
Oct 31		SD	W	S	32	19	59.4	261	8.16	1	2	39t	3	14	69.9	2	14	7.0	7	0
Nov 6		Mia	L	S	39	20	51.3	253	6.49	0	0	37	5	26	71.8	9	38	4.2	11	0
Nov 13	0	Den	L	S	28	13	46.4	. 93	3.32	1	0	15	4	16	66.5	2	16	8.0	9	0
Nov 21	@	NE		- 1-			, , ,		ve on Nov. 2			==:								
Totals			4-5	9/9	269	160	59.5	1713	6.37	10	9	52t	22	120	76.6	25	99	4.0	11	0
2012 1/2		City Chiefs					D/	ASSING									DI	JSHING		
Date	11545 (	Opp	W/L	P/S	Att	Cmp	Pct	Yds	Yds/Att	TD	Int	Lg	Sk	Lst	Rating	Att	Yds	Avg	Lg	TD
Sept 9		Atl	L	S	33	21	63.6	258	7.82	1	2	24	3	17	72.5	4	20	5.0	13	1
Sept 16	@	Buf	Ĺ	S	42	23	54.8	301	7.17	2	1	33t	5	29	83.5	2	25	12.5	21	0
Sept 23	@	NO	W	S	44	26	59.1	248	5.64	0	1	20	3	11	65.3	1 1	2	2.0	2	0
Sept 30	٣	SD	L	S	42	24	57.1	251	5.98	2	3	29t	2	17	60.7	0	0	0	-	0
Oct 7		Bal	Ĺ	S	15	9	60.0	92	6.13	0	2	26	0	0	38.1	4	14	3.5	12	0
Oct 14	@	TB	L	IA	10	J	00.0	32	0.10	U	-	20	U	U	JU. I	•	17	0.0	14	U
Oct 14	w	Oak	Ĺ		30	20	66.7	218	7.27	1	1	46	2	15	85.1	7	35	5.0	15	0
	@	SD		p S	30 29	20 19			6.24	0	1	22	1	15 5		6	35 37			0
Nov 1	@		L				65.5	181							68.3			6.2	14	
Nov 12	@	Pit Cin	L	S	26	11	42.3	154	5.92	0	1	38	2	6	46.0	2	12	6.0	9	0
Nov 18		Cin	L	S	16	8	50.0	93	5.81	0	0	26	1	1	68.0	1	0	0.0	0	0
Nov 25		Den	L	DNP																
Dec 2	_	Car	W	DNP																
Dec 9	@	Cle	L	DNP																
Dec 16	@	Oak	L	DNP																
Dec 23		Ind	L	DNP																
Dec 30	@	Den	L	DNP																
Totals			2-14	9/8	277	161	58.1	1796	6.48	6	12	46	19	101	66.7	27	145	5.4	21	1
2013 Mir	nnaco	ta Vikings					D/	ASSING									DI	JSHING		
Date	111000	Opp	W/L	P/S	Att	Cmp	Pct	Yds	Yds/Att	TD	Int	Lg	Sk	Lst	Rating	Att	Yds	Avg	Lg	TD
Sept 8	@	Det	Ĺ	DNP																
Sept 15	@	Chi	Ĺ	DNP																
Sept 22																1				
		Cle	L	DNP	25	16	64.0	248	0 02	2	٥	70t	1	٥	123 /	2	5	2.5	7	0
Sept 29		Cle Pit	L W	DNP S	25 44	16 32	64.0 72.7	248	9.92 5.48	2	0	70t	1	0	123.4	2	5 7	2.5	7	0
Sept 29 Oct 13	e	Cle Pit Car	L W L	DNP S S	25 44	16 32	64.0 72.7	248 241	9.92 5.48	2	0 2	70t 23t	1	0 26	123.4 74.1	2 2	5 7	2.5 3.5	7 6	0 0
Sept 29 Oct 13 Oct 21	@	Cle Pit Car NYG	L W L L	DNP S S IA																
Sept 29 Oct 13 Oct 21 Oct 27	_	Cle Pit Car NYG GB	L W L	DNP S S IA DNP																
Sept 29 Oct 13 Oct 21 Oct 27 Nov 3	@	Cle Pit Car NYG GB Dal	L W L L L	DNP S S IA DNP DNP	44	32	72.7	241	5.48	1	2	23t	3	26	74.1	2	7	3.5	6	0
Sept 29 Oct 13 Oct 21 Oct 27 Nov 3 Nov 7	@	Cle Pit Car NYG GB Dal Was	L W L L L	DNP S S IA DNP DNP	44	32 4	72.7 66.7	241 47	<ul><li>5.48</li><li>7.83</li></ul>	0	0	23t 25	0	26	74.1 90.3	2	7 -1		-1	0
Sept 29 Oct 13 Oct 21 Oct 27 Nov 3 Nov 7 Nov 17	@	Cle Pit Car NYG GB Dal Was Sea	L W L L L W	DNP S S IA DNP DNP P P	44	32	72.7	241	5.48	1	2	23t	3	26	74.1	2	7	3.5	6	0
Sept 29 Oct 13 Oct 21 Oct 27 Nov 3 Nov 7 Nov 17 Nov 24	@	Cle Pit Car NYG GB Dal Was Sea GB	L W L L U T	DNP S S IA DNP DNP P P DNP	6 13	32 4 5	72.7 66.7 38.5	241 47 78	7.83 6.00	0	0	23t 25 30	0 0	26 0 0	74.1 90.3 52.7	1 0	-1 0	-1.0	-1 -	0 0 0
Sept 29 Oct 13 Oct 21 Oct 27 Nov 3 Nov 7 Nov 17 Nov 24 Dec 1	@ @ @	Cle Pit Car NYG GB Dal Was Sea GB Chi	L W L L W L T	DNP S S IA DNP DNP P P DNP	6 13 33	32 4 5	72.7 66.7 38.5 60.6	241 47 78 243	7.83 6.00 7.36	0 1	0 1	25 30 24	3 0 0	26 0 0	74.1 90.3 52.7 80.7	1 0	7 -1 0	-1.0 -0.0	-1 -0	0 0 0
Sept 29 Oct 13 Oct 21 Oct 27 Nov 3 Nov 7 Nov 17 Nov 24 Dec 1 Dec 8	@	Cle Pit Car NYG GB Dal Was Sea GB Chi Bal	L W L L W L T W	DNP S S IA DNP DNP P DNP P DNP P S	6 13 33 38	32 4 5 20 17	72.7 66.7 38.5 60.6 44.7	241 47 78 243 265	7.83 6.00 7.36 6.97	1 0 1 1 2	0 1 1 0	25 30 24 79t	3 0 0 2 0	0 0 0	74.1 90.3 52.7 80.7 86.0	1 0 1 2	7 -1 0 0 6	-1.0 -0.0 3.0	-1 -0 5	0 0 0
Sept 29 Oct 13 Oct 21 Oct 27 Nov 3 Nov 7 Nov 17 Nov 24 Dec 1 Dec 8 Dec 15	@ @ @	Cle Pit Car NYG GB Dal Was Sea GB Chi Bal Phi	L W L L W L T W L W	DNP S S IA DNP DNP P DNP P S S	6 13 33 38 35	32 4 5 20 17 26	72.7 66.7 38.5 60.6 44.7 74.3	241 47 78 243 265 382	7.83 6.00 7.36 6.97 10.91	1 0 1 1 2 2	0 1 1 0 1	25 30 24 79t 57t	3 0 0 2 0 3	26 0 0 9 0 12	90.3 52.7 80.7 86.0 116.6	1 0 1 2 3	7 -1 0 0 6 19	-1.0 -0.0 3.0 6.3	-1 -0 5 12	0 0 0 0 0
Sept 29 Oct 13 Oct 21 Oct 27 Nov 3 Nov 7 Nov 17 Nov 24 Dec 1 Dec 8 Dec 15 Dec 22	@ @ @	Cle Pit Car NYG GB Dal Was Sea GB Chi Bal Phi Cin	L W L L W L W L W W L W L	DNP S S IA DNP DNP P DNP P S S S	6 13 33 38 35 27	32 4 5 20 17 26 13	72.7 66.7 38.5 60.6 44.7 74.3 48.1	241 47 78 243 265 382 114	7.83 6.00 7.36 6.97 10.91 4.22	1 0 1 1 2 2	0 1 1 0 1 3	25 30 24 79t 57t 36t	3 0 0 2 0 3 4	26 0 0 9 0 12 20	90.3 52.7 80.7 86.0 116.6 32.6	1 0 1 2 3 3 3	7 -1 0 0 6 19 16	-1.0 -0.0 3.0 6.3 5.3	-1 -0 5 12 13	0 0 0 0 1
Sept 29 Oct 13 Oct 21 Oct 27 Nov 3 Nov 7 Nov 17 Nov 24 Dec 1 Dec 8 Dec 15 Dec 22 Dec 29	@ @ @	Cle Pit Car NYG GB Dal Was Sea GB Chi Bal Phi	L W L L W L W L W W W W	DNP S S IA DNP DNP P P DNP P S S S S	6 13 33 38 35 27 33	32 4 5 20 17 26 13 20	72.7 66.7 38.5 60.6 44.7 74.3 48.1 60.6	241 47 78 243 265 382 114 189	7.83 6.00 7.36 6.97 10.91 4.22 5.73	0 1 1 2 2 1	0 1 1 0 1 3	25 30 24 79t 57t 36t 23	3 0 0 2 0 3 4 3	26 0 0 9 0 12 20 18	74.1 90.3 52.7 80.7 86.0 116.6 32.6 73.9	1 0 1 2 3 3 4	7 -1 0 0 6 19 16 5	-1.0 -0.0 3.0 6.3 5.3 1.3	-1 -0 5 12 13 7	0 0 0 0 1 0
Sept 29 Oct 13 Oct 21 Oct 27 Nov 3 Nov 7 Nov 17 Nov 24 Dec 1 Dec 8 Dec 15 Dec 22	@ @ @	Cle Pit Car NYG GB Dal Was Sea GB Chi Bal Phi Cin	L W L L W L W L W W L W L	DNP S S IA DNP DNP P DNP P S S S	6 13 33 38 35 27	32 4 5 20 17 26 13	72.7 66.7 38.5 60.6 44.7 74.3 48.1	241 47 78 243 265 382 114	7.83 6.00 7.36 6.97 10.91 4.22	1 0 1 1 2 2	0 1 1 0 1 3	25 30 24 79t 57t 36t	3 0 0 2 0 3 4	26 0 0 9 0 12 20	90.3 52.7 80.7 86.0 116.6 32.6	1 0 1 2 3 3 3	7 -1 0 0 6 19 16	-1.0 -0.0 3.0 6.3 5.3	-1 -0 5 12 13	0 0 0 0 1
Sept 29 Oct 13 Oct 21 Oct 27 Nov 3 Nov 7 Nov 17 Nov 24 Dec 1 Dec 8 Dec 15 Dec 22 Dec 29 Totals	@ @ @ @	Cle Pit Car NYG GB Dal Was Sea GB Chi Bal Phi Cin Det	L W L L W L W L W W W W	DNP S S IA DNP DNP P P DNP P S S S S	6 13 33 38 35 27 33	32 4 5 20 17 26 13 20	72.7 66.7 38.5 60.6 44.7 74.3 48.1 60.6 <b>60.2</b>	241 47 78 243 265 382 114 189	7.83 6.00 7.36 6.97 10.91 4.22 5.73	0 1 1 2 2 1	0 1 1 0 1 3	25 30 24 79t 57t 36t 23	3 0 0 2 0 3 4 3	26 0 0 9 0 12 20 18	74.1 90.3 52.7 80.7 86.0 116.6 32.6 73.9	1 0 1 2 3 3 4	7 -1 0 0 6 19 16 5	-1.0  0.0 3.0 6.3 5.3 1.3	-1 -0 5 12 13 7	0 0 0 0 1 0
Sept 29 Oct 13 Oct 21 Oct 27 Nov 3 Nov 7 Nov 17 Nov 24 Dec 1 Dec 8 Dec 15 Dec 22 Dec 29 Totals	@ @ @ @	Cle Pit Car NYG GB Dal Was Sea GB Chi Bal Phi Cin Det	L W L L U W L W L W U	DNP S S IA DNP DNP P DNP P S S S S	6 13 33 38 35 27 33 <b>254</b>	32 4 5 20 17 26 13 20 153	72.7 66.7 38.5 60.6 44.7 74.3 48.1 60.6 <b>60.2</b>	241  47 78  243 265 382 114 189 1807	7.83 6.00 7.36 6.97 10.91 4.22 5.73 7.11	1 0 1 2 2 1 1	0 1 1 0 1 3 1	25 30 24 79t 57t 36t 23 <b>79t</b>	0 0 2 0 3 4 3	26 0 0 9 0 12 20 18 85	90.3 52.7 80.7 86.0 116.6 32.6 73.9 81.6	1 0 1 2 3 3 4 18	7 -1 0 0 6 19 16 5 57 RL	-1.0  0.0 3.0 6.3 5.3 1.3 3.2	-1 -0 5 12 13 7	0 0 0 0 1 0 0
Sept 29 Oct 13 Oct 21 Oct 27 Nov 3 Nov 7 Nov 17 Nov 24 Dec 1 Dec 8 Dec 15 Dec 22 Dec 29 Totals  2014 Mir Date	@ @ @ @	Cle Pit Car NYG GB Dal Was Sea GB Chi Bal Phi Cin Det  ta Vikings Opp	L W L L W L W L W T W L W	DNP S S IA DNP DNP P DNP P S S S S S	6 13 33 38 35 27 33 <b>254</b>	32 4 5 20 17 26 13 20 153	72.7 66.7 38.5 60.6 44.7 74.3 48.1 60.6 60.2	241  47 78  243 265 382 114 189 1807 ASSING Yds	7.83 6.00 7.36 6.97 10.91 4.22 5.73 7.11	1 0 1 1 2 2 1 1 11 TD	0 1 1 0 1 3 1 <b>9</b>	25 30 24 79t 57t 36t 23 <b>79t</b>	3 0 0 2 0 3 4 3 16	26 0 0 9 0 12 20 18 85	90.3 52.7 80.7 86.0 116.6 32.6 73.9 81.6	1 0 1 2 3 3 4 18 Att	7 -1 0 0 6 19 16 5 57 RL Yds	-1.0 -0.0 3.0 6.3 5.3 1.3 3.2 JSHING Avg	-1 -0 5 12 13 7 13	0 0 0 0 1 0 0 1
Sept 29 Oct 13 Oct 21 Oct 27 Nov 3 Nov 7 Nov 17 Nov 24 Dec 1 Dec 8 Dec 15 Dec 22 Dec 29 Totals  2014 Mir Date Sept 7	@ @ @ @	Cle Pit Car NYG GB Dal Was Sea GB Chi Bal Phi Cin Det  ta Vikings Opp StL	L W L L W L W L W S-10-1	DNP S S IA DNP DNP P DNP P S S S S S	6 13 33 38 35 27 33 <b>254 Att</b> 25	32 4 5 20 17 26 13 20 153	72.7 66.7 38.5 60.6 44.7 74.3 48.1 60.6 60.2 PA	241  47 78  243 265 382 114 189 1807  ASSING Yds 170	7.83 6.00 7.36 6.97 10.91 4.22 5.73 7.11 Yds/Att 6.80	1 0 1 2 2 1 1 11	0 1 1 0 1 3 1 9	25 30 24 79t 57t 36t 23 <b>79t</b>	3 0 0 2 0 3 4 3 16	26 0 0 9 0 12 20 18 85	90.3 52.7 80.7 86.0 116.6 32.6 73.9 81.6 Rating	1 0 1 2 3 3 4 18 18	7 -1 0 0 6 19 16 5 57 Rt Yds -3	-1.0 -0.0 3.0 6.3 5.3 1.3 3.2 JSHING Avg -0.6	6 -1 -1 - 0 5 12 13 7 13 Lg 0	0 0 0 0 1 0 0 1
Sept 29 Oct 13 Oct 21 Oct 27 Nov 3 Nov 7 Nov 17 Nov 24 Dec 1 Dec 8 Dec 15 Dec 22 Dec 29 Totals  2014 Mir Date Sept 7 Sept 14	@ @ @ @ @ mnneso	Cle Pit Car NYG GB Dal Was Sea GB Chi Bal Phi Cin Det  ta Vikings Opp StL NE	L W L L W L W L W S-10-1	DNP S S IA DNP DNP P DNP P S S S S 9/6	6 13 33 38 35 27 33 <b>254 Att</b> 25 36	32 4 5 20 17 26 13 20 153 Cmp	72.7 66.7 38.5 60.6 44.7 74.3 48.1 60.6 60.2 PA Pct 68.0 52.8	241  47 78  243 265 382 114 189 1807  ASSING Yds 170 202	7.83 6.00 7.36 6.97 10.91 4.22 5.73 7.11  Yds/Att 6.80 5.61	1 0 1 2 2 1 1 1 TD 2 1	0 1 1 0 1 3 1 9	25 30 24 79t 57t 36t 23 <b>79t</b> Lg 22 26	3 0 0 2 0 3 4 3 16	26 0 0 0 12 20 18 85 Lst	74.1  90.3 52.7  80.7 86.0 116.6 32.6 73.9  81.6  Rating 113.8 39.1	2 1 0 1 2 3 3 4 18 18	7 -1 0 0 6 19 16 5 57 Rt Yds -3 16	-1.0 	-1 -0 5 12 13 7 13 Lg 0 13	0 0 0 0 1 1 0 0 1
Sept 29 Oct 13 Oct 21 Oct 27 Nov 3 Nov 7 Nov 17 Nov 24 Dec 1 Dec 8 Dec 15 Dec 22 Dec 29 Totals  2014 Mir Date Sept 7 Sept 14 Sept 21	@ @ @ @	Cle Pit Car NYG GB Dal Was Sea GB Chi Bal Phi Cin Det  ta Vikings Opp StL NE NO	L W L L W L W L W S-10-1	DNP S S IA DNP DNP P DNP P S S S S S	6 13 33 38 35 27 33 <b>254 Att</b> 25	32 4 5 20 17 26 13 20 153 Cmp 17 19 5	72.7 66.7 38.5 60.6 44.7 74.3 48.1 60.6 60.2 PA Pct 68.0 52.8 50.0	241  47 78  243 265 382 114 189 1807  ASSING Yds 170 202 53	7.83 6.00 7.36 6.97 10.91 4.22 5.73 7.11  Yds/Att 6.80 5.61 5.30	1 0 1 2 2 1 1 1 1 TD 2 1 0 0	0 1 1 0 1 3 1 9	25 30 24 79t 57t 36t 23 <b>79t</b>	3 0 0 2 0 3 4 3 16	26 0 0 9 0 12 20 18 85	90.3 52.7 80.7 86.0 116.6 32.6 73.9 81.6 Rating	1 0 1 2 3 3 4 18 18	7 -1 0 0 6 19 16 5 57 Rt Yds -3	-1.0 -0.0 3.0 6.3 5.3 1.3 3.2 JSHING Avg -0.6	6 -1 -1 - 0 5 12 13 7 13 Lg 0	0 0 0 0 1 0 0 1
Sept 29 Oct 13 Oct 21 Oct 27 Nov 3 Nov 7 Nov 17 Nov 24 Dec 1 Dec 8 Dec 15 Dec 22 Dec 29 Totals  2014 Mir Date Sept 7 Sept 14 Sept 21 Sept 28	@ @ @ @ @ mnneso	Cle Pit Car NYG GB Dal Was Sea GB Chi Bal Phi Cin Det  ta Vikings Opp StL NE	L W L L W L T W L W 5-10-1	DNP S S IA DNP DNP P DNP P S S S S 9/6	6 13 33 38 35 27 33 254 Att 25 36 10	32 4 5 20 17 26 13 20 153 Cmp 17 19 5 Pla	72.7 66.7 38.5 60.6 44.7 74.3 48.1 60.6 60.2 PA Pct 68.0 52.8 50.0 cced on inji	241  47 78  243 265 382 114 189 1807  ASSING Yds 170 202 53 ured rese	7.83 6.00 7.36 6.97 10.91 4.22 5.73 7.11  Yds/Att 6.80 5.61 5.30 rve on Sept. 2	1 0 1 2 2 1 1 11 TD 2 1 0 0 24, 2014	0 1 1 0 1 3 1 9	255 30 24 79t 57t 36t 23 79t Lg 22 26 28	3 0 0 2 0 3 4 3 16	26  0 0 12 20 18 85  Lst 0 39 0	90.3 52.7 80.7 86.0 116.6 32.6 73.9 81.6 Rating 113.8 39.1 65.8	1 0 1 2 3 3 4 18	7 -1 0 0 6 19 16 5 57 RL Yds -3 16 5	-1.0 -0.0 3.0 6.3 5.3 1.3 3.2 JSHING Avg -0.6 5.3 5.0	-1 - 0 5 12 13 7 13 Lg 0 13 5	0 0 0 0 1 0 0 1
Sept 29 Oct 13 Oct 21 Oct 27 Nov 3 Nov 7 Nov 17 Nov 24 Dec 1 Dec 8 Dec 15 Dec 22 Dec 29 Totals  2014 Mir Date Sept 7 Sept 14 Sept 21	@ @ @ @ @ mnneso	Cle Pit Car NYG GB Dal Was Sea GB Chi Bal Phi Cin Det  ta Vikings Opp StL NE NO	L W L L W L W L W S-10-1	DNP S S IA DNP DNP P DNP P S S S S 9/6	6 13 33 38 35 27 33 <b>254 Att</b> 25 36	32 4 5 20 17 26 13 20 153 Cmp 17 19 5	72.7 66.7 38.5 60.6 44.7 74.3 48.1 60.6 60.2 PA Pct 68.0 52.8 50.0	241  47 78  243 265 382 114 189 1807  ASSING Yds 170 202 53	7.83 6.00 7.36 6.97 10.91 4.22 5.73 7.11  Yds/Att 6.80 5.61 5.30	1 0 1 2 2 1 1 1 1 TD 2 1 0 0	0 1 1 0 1 3 1 9	25 30 24 79t 57t 36t 23 <b>79t</b> Lg 22 26	3 0 0 2 0 3 4 3 16	26 0 0 9 0 12 20 18 85 Lst 0 39	74.1  90.3 52.7  80.7 86.0 116.6 32.6 73.9  81.6  Rating 113.8 39.1	2 1 0 1 2 3 3 4 18 18	7 -1 0 0 6 19 16 5 57 Rt Yds -3 16	-1.0 	-1 -0 5 12 13 7 13 Lg 0 13	0 0 0 0 1 1 0 0 1
Sept 29 Oct 13 Oct 21 Oct 27 Nov 3 Nov 7 Nov 17 Nov 24 Dec 1 Dec 8 Dec 15 Dec 22 Dec 29 Totals  2014 Min Date Sept 7 Sept 14 Sept 21 Sept 28 Totals	@ @ @ @ mnneso @ @ @	Cle Pit Car NYG GB Dal Was Sea GB Chi Bal Phi Cin Det  ta Vikings Opp StL NE NO	L W L L W L T W L W 5-10-1	DNP S S IA DNP DNP P DNP P S S S S 9/6	6 13 33 38 35 27 33 254 Att 25 36 10	32 4 5 20 17 26 13 20 153 Cmp 17 19 5 Pla	72.7 66.7 38.5 60.6 44.7 74.3 48.1 60.6 60.2 P/A Pct 68.0 52.8 50.0 cced on inju 57.7	241  47 78  243 265 382 114 189 1807  ASSING Yds 170 202 53 ured rese	7.83 6.00 7.36 6.97 10.91 4.22 5.73 7.11  Yds/Att 6.80 5.61 5.30 rve on Sept. 2	1 0 1 2 2 1 1 11 TD 2 1 0 0 24, 2014	0 1 1 0 1 3 1 9	255 30 24 79t 57t 36t 23 79t Lg 22 26 28	3 0 0 2 0 3 4 3 16	26  0 0 12 20 18 85  Lst 0 39 0	90.3 52.7 80.7 86.0 116.6 32.6 73.9 81.6 Rating 113.8 39.1 65.8	1 0 1 2 3 3 4 18	7 -1 0 0 6 19 16 5 57 RL Yds -3 16 5 5	-1.0 -0.0 3.0 6.3 5.3 1.3 3.2 JSHING Avg -0.6 5.3 5.0	-1 - 0 5 12 13 7 13 Lg 0 13 5	0 0 0 0 1 0 0 1
Sept 29 Oct 13 Oct 21 Oct 27 Nov 3 Nov 7 Nov 17 Nov 24 Dec 1 Dec 8 Dec 15 Dec 22 Dec 29 Totals  2014 Min Date Sept 7 Sept 14 Sept 21 Sept 28 Totals	@ @ @ @ mnneso @ @ @	Cle Pit Car NYG GB Dal Was Sea GB Chi Bal Phi Cin Det  ta Vikings Opp StL NE NO Atl	L W L L W L T W L W S-10-1	DNP S S IA DNP DNP P DNP P S S S S 9/6	6 13 33 38 35 27 33 254 Att 25 36 10	32 4 5 20 17 26 13 20 153 Cmp 17 19 5 Pla	72.7 66.7 38.5 60.6 44.7 74.3 48.1 60.6 60.2 P/A Pct 68.0 52.8 50.0 cced on inju 57.7	241  47 78  243 265 382 114 189 1807  ASSING Yds 170 202 53 ured rese 425	7.83 6.00 7.36 6.97 10.91 4.22 5.73 7.11  Yds/Att 6.80 5.61 5.30 rve on Sept. 2	1 0 1 2 2 1 1 11 TD 2 1 0 0 24, 2014	0 1 1 0 1 3 1 9	255 30 24 79t 57t 36t 23 79t Lg 22 26 28	3 0 0 2 0 3 4 3 16	26  0 0 12 20 18 85  Lst 0 39 0	90.3 52.7 80.7 86.0 116.6 32.6 73.9 81.6 Rating 113.8 39.1 65.8	1 0 1 2 3 3 4 18	7 -1 0 0 6 19 16 5 57 RL Yds -3 16 5 5	-1.0 -0.0 3.0 6.3 5.3 1.3 3.2 JSHING Avg -0.6 5.3 5.0	-1 - 0 5 12 13 7 13 Lg 0 13 5	0 0 0 0 1 0 0 1
Sept 29 Oct 13 Oct 21 Oct 27 Nov 3 Nov 7 Nov 17 Nov 24 Dec 1 Dec 8 Dec 15 Dec 22 Dec 29 Totals  2014 Mir Date Sept 7 Sept 14 Sept 21 Sept 28 Totals  2015 Bu	@ @ @ @ mnneso @ @ @	Cle Pit Car NYG GB Dal Was Sea GB Chi Bal Phi Cin Det  ta Vikings Opp StL NE NO Atl	L W L L W L T W L W 5-10-1	DNP S S IA DNP DNP P P DNP P S S S S 9/6  P/S S S S S S	44  6 13 33 38 35 27 33 254  Att 25 36 10  71	32 4 5 20 17 26 13 20 153 Cmp 17 19 5 Pla	72.7 66.7 38.5 60.6 44.7 74.3 48.1 60.6 60.2 PA Pct 68.0 52.8 50.0 cced on inju 57.7	241  47 78  243 265 382 114 189 1807  ASSING Yds 170 202 53 ured rese 425  ASSING	7.83 6.00 7.36 6.97 10.91 4.22 5.73 7.11  Yds/Att 6.80 5.61 5.30 rve on Sept. 2 5.99	1 0 1 2 2 1 1 11 TD 2 1 0 0 24, 2014 3	0 1 1 0 1 3 1 9	255 30 24 79t 57t 36t 23 79t Lg 22 26 28 28	3 0 0 2 0 3 4 3 16 Sk 0 6	26  0 0 12 20 18 85  Lst 0 39 0	90.3 52.7 80.7 86.0 116.6 32.6 73.9 81.6 Rating 113.8 39.1 65.8	1 0 1 2 3 3 4 18 18 1 Att 5 3 1 1 9	7 -1 0 0 6 19 16 5 57 RL Yds -3 16 5 18 RL	-1.0 -0.0 3.0 6.3 5.3 1.3 3.2 JSHING Avg -0.6 5.3 5.0 2.0 JSHING	-1 - 0 5 12 13 7 7 13 Lg 0 13 5	0 0 0 0 1 0 0 1 TD 0 0
Sept 29 Oct 13 Oct 21 Oct 27 Nov 3 Nov 7 Nov 17 Nov 24 Dec 1 Dec 8 Dec 15 Dec 22 Dec 29 Totals  2014 Min Date Sept 7 Sept 14 Sept 21 Sept 28 Totals  2015 But Date	@ @ @ @ mnneso @ @ @	Cle Pit Car NYG GB Dal Was Sea GB Chi Bal Phi Cin Det  ta Vikings Opp StL NE NO Atl	L W L L W L T W L W S-10-1	DNP S S IA DNP DNP P P DNP P S S S S 9/6  P/S S S S P/S	6 13 33 38 35 27 33 254 Att 25 36 10 71	32  4 5 20 17 26 13 20 153  Cmp 17 19 5 Pla 41  Cmp 0	72.7  66.7 38.5  60.6 44.7 74.3 48.1 60.6 60.2  PA Pct 68.0 52.8 50.0 cced on inji 57.7  PA Pct	241  47 78  243 265 382 114 189 1807  ASSING Yds 170 202 53 ured rese 425  ASSING Yds 0	7.83 6.00 7.36 6.97 10.91 4.22 5.73 7.11  Yds/Att 6.80 5.61 5.30 rve on Sept. 2 5.99	1 0 1 2 2 1 1 1 1 1 TD 2 1 0 0 24, 2014 3 TD 0	0 1 1 0 1 3 1 9 Int 0 4 0	25t 30 24 79t 57t 36t 23 79t Lg 22 26 28 Lg	3 0 0 2 0 3 4 3 16  Sk 0 6 0  Sk 0	26  0 0 9 0 12 20 18 85  Lst 0 39 0  39  Lst 0	74.1  90.3 52.7  80.7 86.0 116.6 32.6 73.9 81.6  Rating 113.8 39.1 65.8  Rating	2 1 0 1 2 3 3 4 18 18 1 Att 5 3 1 1 9	7 -1 0 0 6 19 16 5 57 RL Yds -3 16 5 18 RL Yds	-1.0 -0.0 3.0 6.3 5.3 1.3 3.2 JSHING Avg -0.6 5.3 5.0 2.0 JSHING	-1 - 0 5 12 13 7 13 Lg 0 13 5 13	0 0 0 0 1 0 0 1 TD
Sept 29 Oct 13 Oct 21 Oct 27 Nov 3 Nov 7 Nov 17 Nov 24 Dec 1 Dec 8 Dec 15 Dec 22 Dec 29 Totals  2014 Min Date Sept 7 Sept 14 Sept 21 Sept 28 Totals  2015 Bur Date Sept 13 Sept 20	@ @ @ @ mnneso @ @ @	Cle Pit Car NYG GB Dal Was Sea GB Chi Bal Phi Cin Det  ta Vikings Opp StL NE NO Atl  Bills/Dallas t Opp Ind	L W L L L L W L T T W L W L W S-10-1 W/L W L L C Cowboys W/L W	DNP S S IA DNP DNP P P DNP P S S S S 9/6  P/S S S S S S	6 13 33 38 35 27 33 254 Att 25 36 10 71	32  4 5 20 17 26 13 20 153  Cmp 17 19 5 Pla 41  Cmp 0	72.7  66.7 38.5  60.6 44.7 74.3 48.1 60.6 60.2  PA Pct 68.0 52.8 50.0 cced on inji 57.7  PA Pct	241  47 78  243 265 382 114 189 1807  ASSING Yds 170 202 53 ured rese 425  ASSING Yds 0	7.83 6.00 7.36 6.97 10.91 4.22 5.73 7.11  Yds/Att 6.80 5.61 5.30 rve on Sept. 2 5.99  Yds/Att	1 0 1 2 2 1 1 1 1 1 TD 2 1 0 0 24, 2014 3 TD 0	0 1 1 0 1 3 1 9 Int 0 4 0	25t 30 24 79t 57t 36t 23 79t Lg 22 26 28 Lg	3 0 0 2 0 3 4 3 16  Sk 0 6 0  Sk 0	26  0 0 9 0 12 20 18 85  Lst 0 39 0  39  Lst 0	74.1  90.3 52.7  80.7 86.0 116.6 32.6 73.9 81.6  Rating 113.8 39.1 65.8  Rating	2 1 0 1 2 3 3 4 18 18 1 Att 5 3 1 1 9	7 -1 0 0 6 19 16 5 57 RL Yds -3 16 5 18 RL Yds	-1.0 -0.0 3.0 6.3 5.3 1.3 3.2 JSHING Avg -0.6 5.3 5.0 2.0 JSHING	-1 - 0 5 12 13 7 13 Lg 0 13 5 13	0 0 0 0 1 0 0 1 TD
Sept 29 Oct 13 Oct 21 Oct 27 Nov 3 Nov 7 Nov 17 Nov 24 Dec 1 Dec 8 Dec 15 Dec 22 Dec 29 Totals  2014 Mir Date Sept 7 Sept 14 Sept 21 Sept 28 Totals  2015 Bur Date Sept 13	@ @ @ @ mnneso @ @ @	Cle Pit Car NYG GB Dal Was Sea GB Chi Bal Phi Cin Det  ta Vikings Opp StL NE NO Atl  Bills/Dallas t Opp Ind NE	L W L L L L W L L W W L W L W L W L W L	DNP S S IA DNP DNP P P DNP P S S S S 9/6  P/S S S DNP	6 13 33 38 35 27 33 254 Att 25 36 10 71	32  4 5 20 17 26 13 20 153  Cmp 17 19 5 Pla 41  Cmp 0	72.7  66.7 38.5  60.6 44.7 74.3 48.1 60.6 60.2  PA Pct 68.0 52.8 50.0 cced on inji 57.7  PA Pct	241  47 78  243 265 382 114 189 1807  ASSING Yds 170 202 53 ured rese 425  ASSING Yds 0	7.83 6.00 7.36 6.97 10.91 4.22 5.73 7.11  Yds/Att 6.80 5.61 5.30 rve on Sept. 2 5.99  Yds/Att	1 0 1 2 2 1 1 1 1 1 TD 2 1 0 0 24, 2014 3 TD 0	0 1 1 0 1 3 1 9 Int 0 4 0	25t 30 24 79t 57t 36t 23 79t Lg 22 26 28 Lg	3 0 0 2 0 3 4 3 16  Sk 0 6 0  Sk 0	26  0 0 9 0 12 20 18 85  Lst 0 39 0  39  Lst 0	74.1  90.3 52.7  80.7 86.0 116.6 32.6 73.9 81.6  Rating 113.8 39.1 65.8  Rating	2 1 0 1 2 3 3 4 18 18 1 Att 5 3 1 1 9	7 -1 0 0 6 19 16 5 57 RL Yds -3 16 5 18 RL Yds	-1.0 -0.0 3.0 6.3 5.3 1.3 3.2 JSHING Avg -0.6 5.3 5.0 2.0 JSHING	-1 - 0 5 12 13 7 13 Lg 0 13 5 13	0 0 0 0 1 0 0 1 TD
Sept 29 Oct 13 Oct 21 Oct 27 Nov 3 Nov 7 Nov 17 Nov 24 Dec 1 Dec 8 Dec 15 Dec 22 Dec 29 Totals  2014 Min Date Sept 7 Sept 14 Sept 21 Sept 28 Totals  2015 Bu Date Sept 13 Sept 20 Sept 27	@ @ @ @ mnneso @ @	Cle Pit Car NYG GB Dal Was Sea GB Chi Bal Phi Cin Det  ta Vikings Opp StL NE NO Atl  Bills/Dallas Opp Ind NE Atl	L W L L L W L W L W L W T W L W T T W L W C T T W L W L W C T W L W L W L L L L L L L L L L L L L L	DNP S S IA DNP DNP P DNP P S S S S S 9/6  P/S S S DNP IA	6 13 33 38 35 27 33 254 Att 25 36 10 71	32  4 5 20 17 26 13 20 153  Cmp 17 19 5 Pla 41  Cmp 0	72.7  66.7 38.5  60.6 44.7 74.3 48.1 60.6 60.2  PA Pct 68.0 52.8 50.0 cced on inji 57.7  PA Pct	241  47 78  243 265 382 114 189 1807  ASSING Yds 170 202 53 ured rese 425  ASSING Yds 0	7.83 6.00 7.36 6.97 10.91 4.22 5.73 7.11  Yds/Att 6.80 5.61 5.30 rve on Sept. 2 5.99  Yds/Att	1 0 1 2 2 1 1 1 1 1 TD 2 1 0 0 24, 2014 3 TD 0	0 1 1 0 1 3 1 9 Int 0 4 0	25t 30 24 79t 57t 36t 23 79t Lg 22 26 28 Lg	3 0 0 2 0 3 4 3 16  Sk 0 6 0  Sk 0	26  0 0 9 0 12 20 18 85  Lst 0 39 0  39  Lst 0	74.1  90.3 52.7  80.7 86.0 116.6 32.6 73.9 81.6  Rating 113.8 39.1 65.8  Rating	2 1 0 1 2 3 3 4 18 18 1 Att 5 3 1 1 9	7 -1 0 0 6 19 16 5 57 RL Yds -3 16 5 18 RL Yds	-1.0 -0.0 3.0 6.3 5.3 1.3 3.2 JSHING Avg -0.6 5.3 5.0 2.0 JSHING	-1 - 0 5 12 13 7 13 Lg 0 13 5 13	0 0 0 0 1 0 0 1 TD
Sept 29 Oct 13 Oct 21 Oct 27 Nov 3 Nov 7 Nov 17 Nov 24 Dec 1 Dec 8 Dec 15 Dec 22 Dec 29 Totals  2014 Min Date Sept 7 Sept 14 Sept 21 Sept 28 Totals  2015 Bur Date Sept 13 Sept 20 Sept 27 Oct 4	@ @ @ @ mnneso @ @	Cle Pit Car NYG GB Dal Was Sea GB Chi Bal Phi Cin Det  ta Vikings Opp StL NE NO Atl  Bills/Dallas Opp Ind NE Atl NO NE	L W L L L W L W L W L W T W L W T T W L W C S-10-1	DNP S S IA DNP DNP P DNP P S S S S S 9/6  P/S S S DNP IA IA	6 13 33 38 35 27 33 254 Att 25 36 10 71	32  4 5 20 17 26 13 20 153  Cmp 17 19 5 Pla 41  Cmp 0	72.7  66.7 38.5  60.6 44.7 74.3 48.1 60.6 60.2  PA Pct 68.0 52.8 50.0 cced on inji 57.7  PA Pct	241  47 78  243 265 382 114 189 1807  ASSING Yds 170 202 53 ured rese 425  ASSING Yds 0	7.83 6.00 7.36 6.97 10.91 4.22 5.73 7.11  Yds/Att 6.80 5.61 5.30 rve on Sept. 2 5.99  Yds/Att ro games of s	1 0 1 2 2 1 1 1 1 1 TD 2 1 0 0 24, 2014 3 TD 0	0 1 1 0 1 3 1 9 Int 0 4 0	255 30 24 79t 57t 36t 23 79t Lg 22 26 28 Lg sallas on Se	3 0 0 2 0 3 4 3 16  Sk 0 6 0  Sk 0	26  0 0 9 0 12 20 18 85  Lst 0 39 0  39  Lst 0	74.1  90.3 52.7  80.7 86.0 116.6 32.6 73.9 81.6  Rating 113.8 39.1 65.8  Rating	2 1 0 1 2 3 3 4 18 18 1 Att 5 3 1 1 9	7 -1 0 0 6 19 16 5 57 RL Yds -3 16 5 18 RL Yds	-1.0 -0.0 3.0 6.3 5.3 1.3 3.2 JSHING Avg -0.6 5.3 5.0 2.0 JSHING	-1 - 0 5 12 13 7 13 Lg 0 13 5 13	0 0 0 0 1 0 0 1 TD
Sept 29 Oct 13 Oct 21 Oct 27 Nov 3 Nov 7 Nov 17 Nov 24 Dec 1 Dec 8 Dec 15 Dec 22 Dec 29 Totals  2014 Mir Date Sept 7 Sept 14 Sept 21 Sept 28 Totals  2015 Bu Date Sept 13 Sept 20 Sept 27 Oct 4 Oct 11	@ @ @ @ @ mnneso @ @ @ @ @ @ @	Cle Pit Car NYG GB Dal Was Sea GB Chi Bal Phi Cin Det  ta Vikings Opp StL NE NO Atl  Bills/Dallas Opp Ind NE Atl NO	L W L L L W L W L W S-10-1 W/L W L Cowboys W/L U L L L	DNP S S IA DNP DNP P P DNP P S S S S S 9/6  P/S S S DNP IA IA DNP	44  6 13 33 38 35 27 33 254  Att 25 36 10  71  Att 0	32  4 5 20 17 26 13 20 153  Cmp 17 19 5 Pla 41  Cmp 0 *W	72.7 66.7 38.5 60.6 44.7 74.3 48.1 60.6 60.2 PPA Pct 68.0 52.8 50.0 cced on inju 57.7 PA ct ith Buffalo	241  47 78  243 265 382 114 189 1807  ASSING Yds 170 202 53 ured rese 425  ASSING Yds of or first two	7.83 6.00 7.36 6.97 10.91 4.22 5.73 7.11  Yds/Att 6.80 5.61 5.30 rve on Sept. 2 5.99  Yds/Att	1 0 1 2 2 1 1 1 1 1 1 TD 2 1 0 0 24, 2014 3 TD 0 eason; tra	0 1 1 0 1 3 1 9 Int 0 4 0 4 0	25t 30 24 79t 57t 36t 23 79t Lg 22 26 28 Lg	3 0 0 2 0 3 4 3 16  Sk 0 6 0  Sk 0 eptember	26  0 0 12 20 18 85  Lst 0 39 0 39  Lst 0 22, 2015	74.1  90.3 52.7  80.7 86.0 116.6 32.6 73.9 81.6  Rating 113.8 39.1 65.8  Rating	2 1 0 1 2 3 3 3 4 18 18 19 9 Att 0	7 -1 0 0 6 19 16 5 57 Rtt Yds -3 16 5 18 Rt Yds 0	-1.0 -1.0 -1.0 -1.0 -1.0 -1.0 -1.0 -1.0	6 -1 -1 - 0 5 12 13 7 13 Lg 0 13 5 13 Lg 4	0 0 0 0 1 0 0 1 TD 0 0
Sept 29 Oct 13 Oct 21 Oct 27 Nov 3 Nov 7 Nov 17 Nov 24 Dec 1 Dec 8 Dec 15 Dec 22 Dec 29 Totals  2014 Mir Date Sept 7 Sept 14 Sept 21 Sept 28 Totals  2015 Bu Date Sept 13 Sept 20 Sept 27 Oct 4 Oct 11 Oct 25	@ @ @ @ @ mnneso @ @ @ @ @ @ @	Cle Pit Car NYG GB Dal Was Sea GB Chi Bal Phi Cin Det   **Topp**  StL NE NO Atl  **Sills/Dallas Opp** Ind NE Atl NO NE NYG	L W L L L W L T W L W L W T-2 Cowboys W/L W L L L L L L L L L L L L L L L L L	DNP S S IA DNP DNP P P DNP P S S S S S 9/6  P/S S S DNP IA IA DNP S	44  6 13 33 38 35 27 33 254  Att 25 36 10  71  Att 0	32  4 5 20 17 26 13 20 153  Cmp 17 19 5 Pla 41  Cmp 0 *W	72.7 66.7 38.5 60.6 44.7 74.3 48.1 60.6 60.2 Pet 68.0 52.8 50.0 ced on inju 57.7 Pet cith Buffalo	241  47 78  243 265 382 114 189 1807  ASSING Yds 170 202 53 ured rese 425  ASSING Yds Of for first tw	7.83 6.00 7.36 6.97 10.91 4.22 5.73 7.11  Yds/Att 6.80 5.61 5.30 rve on Sept. 2 5.99  Yds/Att or games of s	1 0 1 2 2 1 1 1 1 1 1 TD 24, 2014 3 TD 0 eason; tra	2 0 1 1 0 1 3 1 9 Int 0 4 0 4 0 4 0 ded to Da	255 30 24 79t 57t 36t 23 79t Lg 22 26 28 Lg - sillas on Se	3 0 0 0 2 0 3 4 3 16  Sk 0 6 0 eptember	26  0 0 0 12 20 18 85  Lst 0 39 0 39  Lst 0 22, 2015	74.1  90.3 52.7  80.7 86.0 116.6 32.6 73.9 81.6  Rating 113.8 39.1 65.8  Rating	2 1 0 1 2 3 3 4 18 18 19 9 Att 0	7 -1 0 0 6 19 16 5 57 Ft Yds -3 16 5 18 Rt Yds 0	-1.0 -1.0 -1.0 -1.0 -1.0 -1.0 -1.0 -1.0	-1 - 0 5 12 13 7 13 Lg 0 13 5 Lg .	0 0 0 0 1 1 TD 0 0 0

					M	ATT	CAS	SEL	'S GA	ME-	BY-(	AM	E C	ONT	ī.					
Nov 15	@	TB	L	S	29	19	65.5	186	6.41	0	1	24	3	12	69	1	2	2	2	0
Nov 22	@	Mia	W	DNP																
Nov 26		Car	L	р	19	13	68.4	93	4.89	1	0	14	1	10	97	2	9	4.5	5	0
Dec 7	@	Was	W	S	29	16	55.2	223	7.69	0	0	42	1	2	80.1	2	-3	-1.5	7	0
Dec 13	@	GB	L	S	29	13	44.8	114	3.93	0	1	19	2	15	41.5	3	6	2	3	0
Dec 19		NYJ	L	S	8	3	37.5	37	4.63	0	1	17	1	19	13	0	0	-	-	0
Dec 27	@	Buf	L	DNP																
Jan 3		Was	L	DNP																
Totals			3-13	9/8	204	119	58.3	1276	6.25	5	7	51	14	86	70.6	15	78	5.2	24	0
2016 Ter	Totals 3-13 9/8 204 119 58.3 1276 6.25 5 7 51 14 86 70.6 15 78 5.2 24 0 2016 Tennessee Titans PASSING RUSHING																			
Date		Орр	W/L	P/S	Att	Cmp	Pct	Yds	Yds/Att	TD	Int	Lg	Sk	Lst	Rating	Att	Yds	Avg	Lg	TD
Sept 11		Min	L	DNP								_			•					
Sept 18	@	Det	W	р	0	0	0.0	0	0.0	0	0	0	0	0	0.0	1	-1	-1.0	-1	0
Sept 25		Oak	L	DNP																
Oct 2	@	Hou	L	DNP																
Oct 9	@	Mia																		
Oct 16		Cle																		
Oct 23		Ind																		
Oct 27		Jax																		
Nov 6	@	SD																		
Nov 13		GB																		
Nov 20	@	Ind																		
Nov 27	@	Chi																		
Dec 11		Den																		
Dec 18	@	KC																		
Dec 24	@	Jax																		
Jan 1		Hou																		
Totals			1-3	1/0	0	0	0.0	0	0.0	0	0	0	0	0	0.0	1	-1	-1.0	-1	0

					MA	TT CA	SSEL	'S N	FL S	TAT	ISTI	CS						
REGU	ILAR SE	EASON				PASSI	NG								RUS	SHING		
Year	Team	GP/GS	Att	Cmp	Pct	Yds	Yd/Att	TD	INT	Lg	Sk	Yds	Rat	Att	Yds	Avg	Lg	TD
2005	NE	2/0	24	13	54.2	183	7.6	2	1	36	1	1	89.4	6	12	2	9	0
2006	NE	6/0	8	5	62.5	32	4	0	0	10	3	15	70.8	2	4	2	5	0
2007	NE	6/0	7	4	57.1	38	5.4	0	1	21	0	0	32.7	4	12	3	15t	1
2008	NE	16/15	516	327	63.4	3693	7.2	21	11	76t	47	219	89.4	73	270	3.7	19	2
2009	KC	15/15	493	271	55	2924	5.9	16	16	61	42	243	69.9	50	189	3.8	13	0
2010	KC	15/15	450	262	58.2	3116	6.9	27	7	75t	26	182	93	33	125	3.8	23	0
2011	KC	9/9	269	160	59.5	1713	6.4	10	9	52t	22	120	76.6	25	99	4	11	0
2012	KC	9/8	277	161	58.1	1796	6.5	6	12	46	19	101	66.7	27	145	5.4	21	1
2013	Min	9/6	254	153	60.2	1807	7.1	11	9	79t	16	85	81.6	18	57	3.2	13	1
2014	Min	3/3	71	41	57.7	425	6	3	4	28	6	39	65.8	9	18	2	13	0
2015	Buf/Da	I 9/8	204	119	58.3	1276	6.3	5	7	51	14	86	70.6	15	78	5.2	24	0
2016	Ten	1/0	0	0	0.0	0	0.0	0	0	0	0	0	0.0	0	0	-	0	0
NFL T	otals	100/79	2573	1516	58.9	17003	6.6	101	77	79t	196	1091	79.3	262	1009	3.9	24	5
Caree	r record	d as star	<b>ter:</b> 35	-44 (.44	3)													

PLAY	OFFS					PASSI	NG								RUS	SHING		
Year	Team	GP/GS	Att	Cmp	Pct	Yds	Yd/Att	TD	INT	Lg	Sk	Yds	Rat	Att	Yds	Avg	Lg	TD
2005	NE	1/0	0	0	-	0	-	0	0	-	0	0	-	1	-1	-1.0	-1	0
2006	NE	3/0	0	0	-	0	-	0	0	-	0	0	-	0	0	-	-	0
2010	KC	1/1	18	9	50.0	70	3.9	0	3	22	3	17	20.4	3	6	2.0	5	0
NFL T	otals	5/1	18	9	50.0	70	3.9	0	3	22	3	17	20.4	4	5	1.3	5	0

Career playoff record as starter: 0-1

### **Single-Game Highs**

Attempts - 53 at Denver (11/14/10)
Completions - 33 at Denver (11/14/10)
Passing Yards - 469 at Denver (11/14/10)
Touchdown Passes - 4 (Four times, last at Indian

Touchdown Passes - 4 (Four times, last at Indianapolis 10/9/11)

Long Completion - 79t at Baltimore (12/8/13)
Passer Rating - 144.0 vs. Jacksonville (10/24/10)
Rushes - 9 (twice, last vs. Miami 11/6/11)
Rushing Yards - 62 vs. N.Y. Jets (11/13/08)
Long Rush - 24 vs. Seattle (11/1/15)
Rushing Touchdowns - 1 (five times, last vs Philadelphia 12/15/13)



# TACKLE • 6'6" • 308 LBS • COLLEGE: MICHIGAN STATE ACQUIRED: 1ST ROUND - 2016 • NFL EXPERIENCE (NFL/TITANS): ROOKIE HOMETOWN: PLAINWELL, MICH. GAMES PLAYED/GAMES STARTED: 4/4 (PLAYOFFS: 0/0)

PRO: With the eighth overall selection in the 2016 NFL Draft, the Titans selected former Michigan State tackle Jack Conklin. The 6-foot-6-inch, 308-pounder played primarily on the left side in college but possesses the versatility and physical prowess to play right tackle at the pro level. He was the first draft pick by a general manager (Jon Robinson) and head coach (Mike Mularkey) who vowed to acquire "tough, physical, smart and accountable" players. After choosing to forgo his senior season, Conklin became the third offensive lineman drafted by the Titans in the first round in a four-year span, joining Chance Warmack (2013) and Taylor Lewan (2014). He became the first Michigan State offensive lineman to be selected in the first round since 1989 (Tony Mandarich, No. 2 overall by Green Bay) and also the highest drafted Spartan since wide receiver Charles Rogers (No. 2) in 2003. Despite his impressive size, Conklin managed to place fourth among all offensive linemen at the 2016 NFL Scouting Combine by running the 40-yard dash in 5.0 seconds.

### **CAREER HIGHLIGHTS:**

- In his final season at Michigan State, Conklin was named second-team All-American by The Associated Press and was on numerous All-Big Ten teams.
- At Michigan on Oct. 17, 2015, he returned to action after missing two games with an injury and took part in a miraculous win by the Spartans.
   They won the contest on the final play, when a mishandled punt attempt by Michigan resulted in a fumble and a touchdown return for Michigan State.

### TITANS TIDBITS:

- After not receiving a single Division I scholarship offer, Conklin began his time at Michigan State as a preferred walk-on in 2012. He impressed enough in his redshirt season to earn a scholarship in the spring of 2013.
- At Plainwell (Mich.) High School, Conklin's head coach was his father, Darren Conklin, who once was a walk-on at Michigan under Wolverines head coach Bo Schembechler.
- His mother, Jennifer Jackson, was an All-American swimmer at the University of Michigan.
- Conklin's grandfather, Ron Jackson, was a professional baseball player. He played first base for the Chicago White Sox and Boston Red Sox.
- He is involved with a pediatric cancer organization called DC Strong, founded by his childhood friend Dustin Colyer, who overcame Wilms' tumor kidney cancer.
- He traveled to Australia in 2015 to participate in Michigan State's study abroad International Summer Sports Program.
- · He hopes to one day own his own farm.

### CAREER TRANSACTIONS:

• The Plainwell, Mich., native was selected by the Titans in the first round (eighth overall) of the 2016 NFL Draft.

### **SEASON RECAPS:**

2016 (4/4): Appeared in his first career NFL game as the starter at right tackle against Minnesota (9/11/16).

- Against Minnesota (9/11), made his NFL debut as the starting right tackle.
- At Detroit (9/18), started at right tackle and blocked for an offense that amassed 363 total yards in a 16-15 comeback win.
- Against Oakland (9/25), started at right tackle and was a part of an offensive line that helped produce 393 total yards and allow just one sack on 33 pass attempts.
- At Houston (10/2), started at right tackle.

### **COLLEGE:**

• The three-year letterwinner was a three-year starter at left tackle for the Spartans. He started 38 of his 39 career games (35 at left tackle, three at right tackle) and recorded more than 235 career knockdowns. Three of his career starts at left tackle came in bowl games (2014 Rose, 2015 Cotton, 2016 College Football Playoff Semifinal at Cotton Bowl).

AS A JUNIOR (2015), started 12 games at left tackle. Named All-American by numerous outlets, including Sporting News (first team), USA Today (first team), Associated Press (second team), CBS Sports (second team), Football Writers Association of America (second team), Walter Camp Football Foundation (second team), Phil Steele (third team) and Sl.com (honorable mention). Became the first Spartan offensive tackle to be named a first-team All-American since Flozell Adams in 1997. Named First-team All-Big Ten by the coaches and media, as well as Associated Press, Athlon Sports, BTN.com, ESPN.com and Phil Steele. Missed two contests (Purdue and Rutgers) with a leg injury. Had 65.5 knockdowns during the regular season and graded out as a winner in eight of his 10 regular-season games.

- Against Oregon (9/12), led team with 9.5 knockdowns and posted a winning grade in the win over No. 7 Ducks.
- Against Purdue (10/3), saw his streak of 27 consecutive starts at left tackle end due to a leg injury.
- At Michigan (10/17), returned to action after missing two games and was named the Spartan Offensive Lineman of the Week after recording 7.5 knockdowns. The Spartans won the game on the final play, a mishandled punt attempt by Michigan and subsequent fumble return for a touchdown by Michigan State.
- At Ohio State (11/21), helped the Spartans rush for 203 yards and end the Buckeyes' 23-game winning streak.
- Against Penn State (11/28), had 8.5 knockdowns as the Nittany Lions were held without a sack for the first time all season.
- Against Iowa (12/5), helped anchor a Spartan offensive line that rushed for 174 yards on the nation's No. 4 team and college football's sixth-ranked rushing defense in the Big Ten Championship Game.

AS A SOPHOMORE (2014), started 13 games at left tackle and was named a second-team All-Big Ten selection by coaches and media. Earned first-team All-Big Ten honors by BTN.com and second-team by Athlon Sports and Phil Steele. Led team with 113.5 knockdowns, including nine dominators, and played a team-high 959 snaps. Only allowed 2.5 sacks all season. Recipient of MSU's Outstanding Underclass Lineman Award (offense) for the second year in a row.

- Against Wyoming (9/27), recorded a career-best 15.5 knockdowns as MSU rushed for 338 yards and didn't allow a sack.
- Against Ohio State (11/8), graded out at 92 percent vs. No. 14 Buckeyes while being matched up for most of the game against Big Ten sack leader Joey Bosa, and helped limit Bosa to one tackle.
- Against Baylor (1/1/15), in the Cotton Bowl Classic, helped limit All-America defensive Shawn Oakman to three tackles as MSU gained 238 rushing yards on the nation's No. 9 rushing defense in the win over the fourth-ranked Bears.

AS A REDSHIRT FRESHMAN (2013), started 13 games (10 at left tackle; three at right tackle) and saw action in all 14 games in his first season. Started at right tackle the first three games of the season (vs. Western Michigan, South Florida and Youngstown State) and also saw action at left tackle in the first four games. Named first-team Freshman All-American by Sporting News, CollegeFootballNews.com and the Football

Writers Association of America and was named to ESPN.com Big Ten All-Freshman Team. Named Academic All-Big Ten. Credited with 55 knockdowns during the regular season.

- Against Western Michigan (8/30), started at right tackle in his collegiate debut.
- At lowa (10/5), started at left tackle for the first time.

### AS A FRESHMAN (2012), redshirted as a preferred walk-on.

• Majored in interdisciplinary studies of the social sciences.

### **PERSONAL:**

- Single, splits time between Nashville and Plainwell, Mich.
- Attended Plainwell (Mich.) High School, where he started for three seasons for his father, head coach Darren Conklin.
- Earned all-state honorable mention by The Associated Press and The Detroit News as a senior in 2011. Added first-team All-Wolverine Conference and first-team All-Allegan County honors after starting at right tackle and defensive end. Registered two sacks and a team-high 80 tackles as a senior.
- Started two years as a center for his high school basketball team, averaging a double-double as a senior (17.1 points and 10.4 rebounds per name).
- Also lettered in track (shot put and discus) in high school and was a member of the National Honor Society.
- On Twitter: @jack\_conklin74
- On Instagram: @jack\_conklin78
- List of favorites: (TV show) "House of Cards"; (movie) "Gladiator"; (musician or band) Blink-182, Granger Smith; (athlete as a child) Cory Schlesinger; (childhood sports teams) Detroit Tigers, Detroit Pistons, Detroit Red Wings; (guilty pleasure) boneless chicken wings and ice cream.
- Born Jonathan Jackson Conklin on Aug. 17, 1994 in Plainwell, Mich.

# **JACK CONKLIN'S COLLEGE STATISTICS**

### **REGULAR SEASON**

Year	Team	GP	GS	
2013	Michigan State	14	13	
2014	Michigan State	13	13	
2015	Michigan State	12	12	
NFL T	otals	39	38	

### Starts Breakdown:

2013 - LT 10, RT 3; 2014 - LT 13; 2015 - LT 12


# **JACK CONKLIN'S NFL STATISTICS**

### **REGULAR SEASON**

Year	Team	GP	GS	
2016	Tennessee	4	4	
NFL T	otals	4	4	

### **Starts Breakdown:**

2016 - RT 4



# 20 PERRISH

CORNERBACK • 6'0" • 190 LBS • COLLEGE: OKLAHOMA STATE ACQUIRED: UNRESTRICTED FREE AGENT (SF) - 2015
NFL EXPERIENCE (NFL/TITANS): 6/2 • HOMETOWN: WACO, TEXAS GAMES PLAYED/GAMES STARTED: 74/40 (PLAYOFFS: 6/1)



PRO: The Titans signed Perrish Cox as an unresticted free agent during the 2015 offseason to add competition and experience to the cornerback position. The 6-foot, 190-pounder is a veteran defensive back that has seen time outside and as a nickel corner during his five NFL seasons. Prior to arriving in Tennessee, the Oklahoma State product was orginally drafted by the Denver Broncos in 2010 and has also spent time with the San Francisco 49ers and Seattle Seahawks.

### **CAREER HIGHLIGHTS:**

 Cox enjoyed the best season of his career as a member of the San Francisco 49ers in 2014. He led the team with a career-high five interceptions and 18 passes defensed, while also notching a career-best 58 tackles.

### **TITANS TIDBITS:**

- Cox began playing football in large part to his father Perrish Cox, Sr. His dad was his coach and mentor growing up and taught him the importance of hard work and setting goals. His parents kept him motivated growing up. Cox has three children, who he says are his motivation now.
- Cox enjoys bowling as a hobby. He has rolled a high score of 276 over his career, and has competed in a bowling league during his free time.
- His father, Perrish Sr., played baseball at Southern University.

### **CAREER TRANSACTIONS:**

- The Waco, Texas, native was orignally selected by the Denver Broncos in the fifth round (137th overall) of the 2010 NFL Draft.
- Waived by the Broncos on Sept. 3, 2011.
- Signed by the San Francisco 49ers as a free agent on March 13, 2012.
- Released by the 49ers on Nov. 12, 2013.
- Signed by the Seattle Seahawks as a free agent on Nov. 26, 2013 and released by the team the following day.
- Signed by the Seahawks on Dec. 11, 2013.
- Released by the Seahawks on Dec. 27, 2013.
- Signed by the 49ers as a free agent on Dec. 30, 2013.
- Signed by the 49ers as an unrestricted free agent on March 28, 2014.
- Signed by the Titans as an unrestricted free agent on March 18, 2015.

### **SEASON RECAPS:**

**2016 (4/4 - Tennessee):** Leads the team and ranks tied for fourth in the AFC with two interceptions. Has led or tied for the team lead in passes defensed twice in 2016 (at DET, at HOU).

- Against Minnesota (9/11), started at cornerback.
- At Detroit (9/18), started at cornerback and posted two tackles and an interception. Sealed the Titans' victory by intercepting a Matthew Stafford pass intended for Eric Ebron with 18 seconds remaining in the fourth quarter.
- Against Oakland (9/25), started at cornerback and tallied six tackles and a pass defensed.
- At Houston (10/2), started at cornerback and recorded four tackles, an
  interception and two passes defensed. Intercepted a Brock Osweiler pass
  intended for DeAndre Hopkins in the third stanza. Ended a Texans' drive
  by batting down a pass intended for Hopkins on third-and-four in the fourth
  quarter.

2015 (13/13 - Tennessee): Started 13 games at cornerback in his first season with the Titans and registered 31 tackles, an interception and seven passes defensed. Was inactive for three contests. Led or tied for the team lead in passes defensed four times in 2015 (at CLE, vs. IND, vs. OAK, at NYJ).

- At Tampa Bay (9/13), started at cornerback in his Titans debut and collected two solo tackles.
- At Cleveland (9/20), started at cornerback and amassed three tackles and a pass defensed. Broke up a pass intended for Andrew Hawkins in the second quarter.
- Against Indianapolis (9/27), started at cornerback and totaled four solo tackles and an interception. Jumped in front of an Andrew Luck pass intended for T.Y. Hilton and posted a 27-yard interception return to the Colts' three-yard line in the third quarter.
- Against Oakland (11/29), started at cornerback and recorded five tackles and a team-best three passes defensed. Broke up a third-and-two pass intended for Michael Crabtree in the second quarter. Ended a Raiders' drive by deflecting a third-and-four pass intended for Amari Cooper in the fourth quarter. Broke up a deep pass intended for Cooper in the fourth quarter.
- Against Jacksonville (12/6), started at cornerback and posted two tackles and a pass defensed. Ended a Jaguars' drive by breaking up a deep pass intended for Marqise Lee in the first quarter. Stonewalled T.J. Yeldon for no gain on a rush off left tackle in the third quarter.
- At N.Y. Jets (12/13), started at cornerback and amassed four tackles and a pass defensed. Defended a deep ball intended for Devin Smith early in the first quarter.

**2014 (15/14 - San Francisco):** Started 14 of the team's first 15 games and led the team in passes defensed (18) and interceptions (5). Was inactive for the regular season finale.

- At Dallas (9/7), notched his second career interception, picking off Tony Romo.
- At Arizona (9/21), recovered a fumble by Larry Fitzgerald at the 49ers five-yard line, marking his first career fumble recovery.
- Against Philadelphia (9/28), registered an interception and a fumble recovery and a career-high four passes defensed. Picked off Nick Foles late in the fourth quarter to seal the victory.
- Against Kansas City (10/5), registered his third interception of the season and a team-high two passes defensed. Intercepted a pass by Alex Smith on Kansas City's final possession to seal the win.
- Against St. Louis (11/2), picked off Austin Davis for his fourth interception of the season.
- Against San Diego (12/20), intercepted a pass by Philip Rivers.

2013 (9/0, 3/1 - San Francisco; 2/0 - Seattle): Played in nine games with the 49ers and recorded four tackles before being released on Nov. 12, 2013. Signed by Seahawks on Nov. 26 and released on Nov. 27. Was re-signed by the Seahawks on Dec. 11 and played in two games. Collected three tackles for Seattle before being released on Dec. 27. Signed by the 49ers on Dec. 30 and tallied five tackles, two passes defensed and a special teams tackle in three postseason games with one start.

**2012 (16/0, 3/0 - San Francisco):** Appeared in all 16 games and posted 14 tackles, two passes defensed and seven special teams tackles.

- At Green Bay (9/9), made his 49ers debut in season opener and tallied four tackles.
- At Arizona (10/29), recorded his first pass defensed as a member of the 49ers.

**2010 (15/9 - Denver):** Saw action in 15 games with nine starts as a rookie and amassed 55 tackles with an interception, 14 passes defensed and two forced fumbles.

• At Jacksonville (9/12), made his NFL debut playing a major role on special

teams with two special teams tackles and three kickoff returns for 62 yards.

- Against Seattle (9/19), recorded his first NFL interception when he stepped in front of a pass from Matt Hasselbeck and returned it 15 yards in the fourth quarter.
- Against Indianapolis (9/26), made his first career start and led the team with a season-high four passes defensed.
- Against N.Y. Jets (10/17), stripped Santonio Holmes for his first career forced fumble which was picked up by Renaldo Hill inside Denver's red zone in the third quarter.
- Against San Diego (1/2), totaled seven tackles and recorded a forced fumble on Ryan Mathews.

### **COLLEGE:**

- Saw action in 48 games with 36 starts in his four-year career at Oklahoma State. Earned First-Team All-Big 12 Conference honors on defense and garnered All-America recognition on special teams, where he scored six touchdowns (four kickoff returns, two punt returns).
- As a senior in 2009, started all 11 games and led the nation with 19 passes defensed. Posted 36 tackles and a career-high four interceptions, to go along with a sack and a fumble recovery.
- As a junior in 2008, started all 13 games and tallied 32 tackles, two interceptions and 10 passes defensed. Earned first-team All-America honors as a returner from Sportsline.com after posting a Big 12-best 29.8yard kickoff return avg., which ranked third nationally.
- As a sophomore in 2007, set a career-high with 42 tackles in addition to two interceptions in 13 games with eight starts. Was one of three players in the nation to score on a punt return and kickoff return, setting a school single-season record with 31 kickoff returns for 665 yards and a touchdown.
- As a freshman in 2006, totaled 24 tackles, two interceptions and a fumble recovery. Ranked second in the conference with 24 punt returns for 308 yards.
- Graduted with a degree in education from Oklahoma State.

- Attended University (Waco, Texas) High School, where he received firstteam Class 4A All-State and All-Central Texas honors. Also named District 16-4A MVP as a senior.
- Played in the U.S. Army All-American game after leading his team with nine interceptions on defense and recording 47 catches for 670 yards (14.3 avg.) with 12 touchdowns on offense.
- Also played basketball and ran track in high school.
- Follow Cox on Twitter: @pcox16.
- Follow Cox on Instagram: @perrishcox.
- List of favorites: (movies) "Scarface" and "Bad Boys II"; (TV show) "The George Lopez Show"; (actor) Will Smith; (music artist) Future; (school subject) algebra; (video game) "NBA 2K"; and (food) seafood.
- Born Perrish Eugene Cox on Jan. 10, 1987 in Waco, Texas.

	PERRISH COX'S	GAME-BY-GAME
2010 Denver Broncos	ı	2014 San Francisco 49ers
Date Opp W/L P/S Tot Solo Asst	Sk - Yds QBP TFL Int- Yds -TD PD FF FR - Yds SpT	Date Opp W/L P/S Tot Solo Asst Sk - Yds QBP TFL Int - Yds -TD PD FF FR - Yds SpT
Sept 12 @ Jax L p 0 0 0 Sept 19 Sea W p 1 1 0	0.0 0.0 NA NA 0 0 0 0 0 0 0 NA 0.0 0.0 NA NA 1 15 0 1 0 0 0 NA	Sept 7 @ Dal W p 4 3 1 0.0 0.0 NA NA 1 0 0 1 0 0 0 NA
Sept 19 Sea W p 1 1 0 Sept 26 Ind L S 2 2 0	0.0 0.0 NA NA 0 0 0 4 0 0 0 NA	Sept 14 Chi L S 2 2 0 0.0 0.0 NA NA 0 0 0 1 0 0 0 NA Sept 21 @ Ari L S 4 3 1 0.0 0.0 NA NA 0 0 0 2 0 1 0 NA
Oct 3 @ Ten W S 5 5 0	0.0 0.0 NA NA 0 0 0 1 0 0 NA	Sept 28 Phi W S 4 3 1 0.0 0.0 NA NA 1 0 0 4 0 1 0 NA
Oct 10 @ Bal L p 6 5 1	0.0 0.0 NA NA 0 0 0 1 0 0 NA	Oct 5 KC W S 3 3 0 0.0 0.0 NA NA 1 2 0 2 0 0 0 NA
Oct 17 NYJ L S 7 7 0 Oct 24 Oak L S 2 2 0	0.0 0.0 NA NA 0 0 0 2 1 0 0 NA 0.0 0.0 NA NA 0 0 0 1 0 0 0 NA	Oct 13
Oct 31 @ SF L IA	0.0 0.0 147. 147. 0 0 0 1 0 0 147.	Nov 2 StL L S 3 3 0 0.0 0.0 NA NA 1 10 0 1 0 0 0 NA
Nov 14 KC W S 4 4 0	0.0 0.0 NA NA 0 0 0 0 0 0 NA	Nov 9 @ NO W S 6 6 0 0.0 0.0 NA NA 0 0 0 0 0 0 NA
Nov 22 @ SD L S 4 4 0 Nov 28 StL L S 3 3 0	0.0 0.0 NA NA 0 0 0 0 0 0 0 NA 0.0 0.0 NA NA 0 0 0 0 0 0 0 NA	Nov 16 @ NYG W S 6 5 1 0.0 0.0 NA NA 0 0 0 0 0 0 NA
Dec 5 @ KC L S 8 8 0	0.0 0.0 NA NA 0 0 0 0 0 0 0 NA 0.0 0.0 NA NA 0 0 0 0 0 0 0 NA	Nov 23 Was W S 4 4 0 0.0 0.0 NA NA 0 0 0 0 0 0 0 NA Nov 27 Sea L S 0 0 0 0.0 0.0 NA NA 0 0 0 0 0 0 0 NA
Dec 12 @ Ari L p 3 3 0	0.0 0.0 NA NA 0 0 0 2 0 0 0 NA	Dec 7 @ Oak L S 4 3 1 0.0 0.0 NA NA 0 0 0 1 0 0 0 NA
Dec 19 @ Oak L p 1 1 0	0.0 0.0 NA NA 0 0 0 0 0 0 0 NA	Dec 14 @ Sea L S 4 4 0 0.0 0.0 NA NA 0 0 0 0 0 0 NA
Dec 26 Hou W p 2 2 0 Jan 2 SD L S 7 7 0	0.0 0.0 NA NA 0 0 0 0 0 0 0 NA 0.0 0.0 NA NA 0 0 0 2 1 0 0 NA	Dec 20 SD L S 7 6 1 0.0 0.0 NA NA 1 0 0 4 0 0 0 NA Dec 28 Ari W IA
Totals 4-12 15/9 55 54 1	0.0 0.0 NA NA 0 0 0 14 2 0 0 4	Totals 15/14 59 51 8 0.0 0.0 NA NA 5 12 0 18 0 2 0 NA
2012 San Francisco 49ers		2045 Tannassas Titana
Date Opp W/L P/S Tot Solo Asst	Sk - Yds QBP TFL Int- Yds -TD PD FF FR - Yds SpT	2015 Tennessee Titans  Date Opp W/L P/S Tot Solo Asst Sk - Yds QBP TFL Int- Yds -TD PD FF FR- Yds SpT
Sept 9 @ GB W p 4 3 1	0.0 0.0 NA NA 0 0 0 0 0 0 NA	Sept 13 @ TB W S 2 2 0 0.0 0.0 0 0 0 0 0 0 0 0 0
Sept 16 Det W p 1 1 0	0.0 0.0 NA NA 0 0 0 0 0 0 NA	Sept 20 @ Cle L S 3 1 2 0.0 0.0 0 0 0 0 1 0 0 0 0
Sept 23 @ Min L p 0 0 0 Sept 30 @ NYJ W p 1 1 0	0.0 0.0 NA NA 0 0 0 0 0 0 0 NA 0.0 0.0 NA NA 0 0 0 0 0 0 0 NA	Sept 27         Ind         L         S         4         4         0         0.0         0.0         0         1         27         0         1         0         0         0           Oct 11         Buf         L         S         2         2         0         0.0         0         0         0         0         0         0         0         0         0         0         0         0         0         0         0         0         0         0         0         0         0         0         0         0         0         0         0         0         0         0         0         0         0         0         0         0         0         0         0         0         0         0         0         0         0         0         0         0         0         0         0         0         0         0         0         0         0         0         0         0         0         0         0         0         0         0         0         0         0         0         0         0         0         0         0         0         0         0         0         0
Oct 7 Buf W p 0 0 0	0.0 0.0 NA NA 0 0 0 0 0 0 NA	Oct 18 Mia L S 0 0 0 0.0 0.0 0 0 0 0 0 0 0 0 0
Oct 14 NYG L p 0 0 0	0.0 0.0 NA NA 0 0 0 0 0 0 NA	Oct 25 Atl L IA
Oct 18 Sea W p 0 0 0 O Oct 29 @ Ari W p 3 3 0	0.0 0.0 NA NA 0 0 0 0 0 0 0 NA 0.0 0.0 NA NA 0 0 0 1 0 0 0 NA	Nov1
Nov 11 StL T p 2 1 1	0.0 0.0 NA NA 0 0 0 0 0 0 NA	Nov 8 @ NO W S 2 1 1 0.0 0.0 0 0 0 0 0 0 0 0 0 0 Nov 15 Car L IA
Nov 19 Chi W p 0 0 0	0.0 0.0 NA NA 0 0 0 0 0 0 NA	Nov 19 @ Jax L S 3 3 0 0.0 0.0 0 0 0 0 0 0 0 0 0 0
Nov 25 @ NO W p 0 0 0 Dec 2 @ StL L p 1 0 1	0.0 0.0 NA NA 0 0 0 0 0 0 0 NA 0.0 0.0 NA NA 0 0 0 0 0 0 0 NA	Nov 29 Oak L S 5 4 1 0.0 0.0 0 0 0 0 3 0 0 0 0
Dec 2 @ StL L p 1 0 1 Dec 9 Mia W p 1 1 0	0.0 0.0 NA NA 0 0 0 0 0 0 0 NA 0.0 0.0 NA NA 0 0 0 0 0 0 0 NA	Dec 6 Jax W S 2 2 0 0.0 0.0 0 0 0 0 0 1 0 0 0 0 Dec 13 @ NYJ L S 4 3 1 0.0 0.0 0 0 0 0 0 1 0 0 0 0
Dec 16 @ NE W p 0 0 0	0.0 0.0 NA NA 0 0 0 0 0 0 NA	Dec 20 @ NE L S 1 1 0 0.0 0.0 0 0 0 0 0 0 0 0 0
Dec 23 @ Sea L p 1 0 1	0.0 0.0 NA NA 0 0 0 0 0 0 NA	Dec 27 Hou L S 2 2 0 0.0 0.0 0 0 0 0 0 0 0 0 0 0
Dec 30 Ari W p 0 0 0 TOTALS 16/0 14 10 4	0.0 0,0 NA NA 0 0 0 1 0 0 NA 0.0 0.0 NA NA 0 0 0 2 0 0 7	Jan 3 @ Ind L S 1 1 0 0.0 0.0 0 0 0 0 0 0 0 0 0 0 0 0 0
Playoffs		101010 01 20 0 0.0 0 0 1 21 0 1 0 0
Jan 12 GB W p 2 1 1	0.0 0.0 NA NA 0 0 0 0 0 0 NA	2016 Tennessee Titans
Jan 20 @ Atl W p 1 1 0 Feb 3 Bal L p 0 0 0	0.0 0.0 NA NA 0 0 0 0 0 0 0 NA 0.0 0.0 NA NA 0 0 0 0 0 0 0 NA	Date         Opp         W/L         P/S         Tot Solo Asst         Sk - Yds         QBP         TFL         Int- Yds -TD         PD         FF         FR- Yds         SpT           Sept 11         Min         L         S         0         0         0         0         0         0         0         0         0         0         0         0         0         0         0         0         0         0         0         0         0         0         0         0         0         0         0         0         0         0         0         0         0         0         0         0         0         0         0         0         0         0         0         0         0         0         0         0         0         0         0         0         0         0         0         0         0         0         0         0         0         0         0         0         0         0         0         0         0         0         0         0         0         0         0         0         0         0         0         0         0         0         0         0         0         0
Totals 3/0 3 2 1	0.0 0.0 NA NA 0 0 0 0 0 0 1 1	Sept 18 @ Det W S 2 2 0 0.0 0.0 0 0 1 3 0 1 0 0 0 0
2013 San Francisco 49ers/Seattle Seahawks		Sept 25 Oak L S 6 6 0 0.0 0.0 0 0 0 0 1 0 0 0 0
Date Opp W/L P/S Tot Solo Asst	Sk - Yds QBP TFL Int- Yds -TD PD FF FR - Yds SpT	Oct 2 @ Hou L S 4 2 2 0.0 0.0 0 0 1 0 0 2 0 0 0 O
Sept 8 GB W p 0 0 0	0.0 0.0 NA NA 0 0 0 0 0 0 NA	Oct 16 Cle
Sept 15 @ Sea L p 0 0 0	0.0 0.0 NA NA 0 0 0 0 0 0 NA	Oct 23 Ind
Sept 22 Ind L p 0 0 0 Sept 26 @ StL W p 0 0 0	0.0 0.0 NA NA 0 0 0 0 0 0 0 NA 0.0 0.0 NA NA 0 0 0 0 0 0 0 NA	Oct 27 Jax Nov 6 @ SD
Oct 6 Hou W p 2 1 1	0.0 0.0 NA NA 0 0 0 0 0 0 NA	Nov 13 GB
Oct 13 Arz W p 1 0 1	0.0 0.0 NA NA 0 0 0 0 0 0 NA	Nov 20 @ Ind
Oct 20 @ Ten W p 1 1 0 Oct 27 @ Jax W p 0 0 0	0.0 0.0 NA NA 0 0 0 0 0 0 0 NA 0.0 0.0 NA NA 0 0 0 0 0 0 0 NA	Nov 27 @ Chi Dec 11 Den
Nov 10 Car L p 0 0 0	0.0 0.0 NA NA 0 0 0 0 0 0 0 NA	Dec 18 @ KC
Nov 12 Released by	the 49ers on Nov. 12	Dec 24 @ Jax
D /= 0.11/0.11/	ahawks on Dec. 11 0.0 0.0 NA NA 0 0 0 0 0 0 NA	Jan 1 Hou
Dec 15 @ NYG W p 2 2 0 Dec 22 Arz L p 1 1 0		Totals 1-3 4/4 12 10 2 0.0 0.0 0 0 2 3 0 4 0 0 0 0
Dec 27 Released by	Seahawks on Dec. 27	
Totals 7-4 11/0 7 5 2 Playoffs (San Francisco)	0.0 0.0 NA NA 0 0 0 0 0 0 NA	
Jan 5 @ GB W S 4 2 2	0.0 0.0 NA NA 0 0 0 1 0 0 NA	
Jan 12 @ Car W p 1 1 0	0.0 0.0 NA NA 0 0 0 1 0 0 NA	
Jan 19 @ Sea L p 0 0 0	0.0 0.0 NA NA 0 0 0 0 0 0 NA	
Totals 2-1 3/1 5 3 2	0.0 0.0 NA NA 0 0 0 2 0 0 NA	

### **PERRISH COX'S NFL STATISTICS REGULAR SEASON TACKLES INTERCEPTIONS FUMBLES** GP GS Tot Solo Asst Sk Yds QBP TFL No Yds Lg TD PD Year Team FF FR Yds SpT 0.0 NA 15 15 Denver 0.0 NA Did Not Play San Francisco 16 4 0.0 0.0 NA NA SF/SEA 0.0 0.0 NA NA San Francisco 15 NA 0.0 0.0 NA Tennessee 0.0 0.0 Tennessee 0.0 0.0 **NFL Totals** 0.0 0.0

PLAYO	OFFS			TAC	KLES						INT	ERCE	PTIO	NS		FUN	/IBLES	S	
Year	Team	GP	GS	Tot	Solo	Asst	Sk	Yds	QBP	TFL	No	Yds	Lg	TD	PD	FF	FR	Yds	SpT
2012	San Francisco	3	0	3	2	1	0.0	0.0	NA	NA	0	0	-	0	0	0	0	0	1
2013	San Francisco	3	1	5	3	2	0.0	0.0	NA	NA	0	0	-	0	2	0	0	0	1
Playof	f Totals	6	1	8	5	3	0.0	0.0	NA	NA	0	0	-	0	2	0	0	0	2

### **Single-Game Highs**


Tackles - 8 at Kansas City (12/5/10) Interceptions - 1 (Nine times, last at Houston 10/2/16) Pass Defensed - 4 (Twice, last vs. Philadelphia 9/28/14) Forced Fumbles - 1 (Twice, last vs. San Diego 1/2/11) Forced Recoveries - 1 at Arizona (9/21/14)

### **Playoff Single-Game Highs**

Tackles - 4 at Green Bay (1/5/14) Pass Defensed - 1 (Twice, last at Carolina 1/12/14)

### **Additional Statistics**

Kickoff Returns - 14 (9 - 2010; 3 - 2013; 2 - 2014) Kickoff Return Yards - 314 (172 - 2010; 82 - 2013; 60 - 2014) Long Kickoff Return - 57 (2014) Punt Returns - 15 (3 - 2010; 10 - 2014; 2 - 2015) Punt Return Yards - 53 (7 - 2010; 35 - 2014; 11 - 2015)



# OUTSIDE LINEBACKER • 6'5" • 277 LBS • COLLEGE: CLEMSON ACQUIRED: 2ND ROUND - 2016 • NFL EXPERIENCE (NFL/TITANS): ROOKIE HOMETOWN: GREENVILLE, S.C.

GAMES PLAYED/GAMES STARTED: 4/1 (PLAYOFFS: 0/0)

PRO: The Titans selected Kevin Dodd in the second round of the 2016 NFL Draft. The 6-foot-5-inch, 277-pounder will transition to a 3-4 outside linebacker with the Titans after playing defensive end at Clemson. With the Tigers, Dodd played behind pro talent in his first three seasons before bursting on the scene as a redshirt junior in 2015. In his final collegiate campaign the Greenville, S.C., native tallied 12 sacks and 23.5 stops for loss.

### **CAREER HIGHLIGHTS:**

- Dodd enjoyed a stellar junior campaign at Clemson when he started all 15 games, ranked second in the nation with 23.5 tackles for loss and finished in the top 10 nationally with 12 sacks.
- Dodd had a spectacular showing in the National Championship Game against Alabama when he produced a career-high five tackles for loss and three sacks, both of which set Clemson single-game postseason records.

### **TITANS TIDBITS:**

- Dodd attended the first round of the 2016 NFL Draft in Chicago. After not being selected he returned home, and when the second round started he got the call from the Titans on a car ride to dinner with friends. Dodd states not being selected in the first round will serve as motivation during his career.
- Dodd says that his grandmother Mamae Charles served as an inspiration in his life and her guidance in the early years helped him reach his football dreams. She passed away when he was in sixth grade and to this day he plays to honor her life.

### CAREER TRANSACTIONS:

• The Greenville, S.C., native was selected by the Titans in the second round (33rd overall) of the 2016 NFL Draft.

### **SEASON RECAPS:**

**2016** (4/1): Has tied for the team lead in quarterback pressures once in 2016 (at DET). Appeared in his first career NFL game against Minnesota (9/11/16). Made his first career NFL start and notched his first career sack at Detroit (9/18/16).

- Against Minnesota (9/11), made his NFL debut as a reserve outside linebacker.
- At Detroit (9/18), made his first career NFL start at outside linebacker and posted six tackles, including his first career sack, a team-high four quarterback pressures and a stop for loss. Collected his first career sack by dropping Matthew Stafford for a six-yard loss on the final play of the first half.
- Against Oakland (9/25), saw significant action as a reserve at outside linebacker.
- At Houston (10/2), played as a reserve at outside linebacker.

### COLLEGE

 Played parts of four seasons at Clemson and blossomed into one of the nation's top pass rushers in 2015. Notched 107 tackles, 26.5 tackles for loss and 12 sacks over 39 career games. Declared early for the 2016 NFL Draft following the National Championship Game against Alabama.

**AS A REDSHIRT JUNIOR (2015),** was named honorable mention All-ACC by the media after starting all 15 games and registering 86 tackles, 23.5 for loss and 12 sacks. Also added 13 quarterback pressures and ranked

second nationally in tackles for loss to teammate Shaq Lawson. Ranked in the national top 10 in sacks.

- At Louisville (9/17), notched 1.5 sacks in road win over Louisville, with two pressures. Named co-defensive player of the game with Cordrea Tankersley for that performance.
- Against Notre Dame (10/3), named ACC Defensive Lineman of the Week after compiling 3.5 tackles for loss and two sacks in win over Fighting Irish.
- Against Wake Forest (11/21), tallied four tackles and two sacks.
- At South Carolina (11/28), posted seven tackles including a key fourthquarter sack.
- Against North Carolina (12/5), recorded a sack and 1.5 tackles for loss in the ACC Championship win.
- Against Oklahoma (12/31), made 3.5 tackles for loss and a sack in the Orange Bowl.
- Against Alabama (1/11), had a career-high five tackles for loss and three sacks, both of which set Clemson single-game postseason records, in the National Championship Game.

**AS A REDSHIRT SOPHOMORE (2014),** played in 12 games as a reserve and tallied eight tackles, 2.5 tackles for loss and three quarterback pressures.

- At Georgia (8/30), made two tackles and a half tackle for loss against the No. 12 Bulldogs.
- Against Georgia State (11/22), posted two tackles, one tackle for loss and two quarterback pressures.

**AS A SOPHOMORE (2013),** saw action in four games as a reserve and notched seven tackles, a half tackle for loss and one quarterback pressure. Suffered a season-ending injury in the fourth game and received a medical redshirt

- Against SC State (9/7), registered four tackles and 0.5 tackles for loss.
- Against Wake Forest (9/28), recorded three tackles before leaving the game with an injury.

AS A FRESHMAN (2012), played in eight games as a reserve and collected six tackles.

- Against Ball State (9/8), posted a tackle in his first career game.
- At Duke (11/3), had three tackles.
- Majored in sociology at Clemson.

- Single, splits time between Nashville and Greenville, S.C.
- Spent the 2011 season at Hargrave Military Academy.
- Attended Riverside High School and was named No. 14 player in South Carolina by Rivals.com and No. 27 player in South Carolina by SuperPrep.
- Played in the South Carolina North-South High School All-Star game; had five tackles, two sacks, a caused fumble and recovered fumble.
- As a senior, was an all-region and all-county selection after producing 78 tackles, 22 tackles for loss, nine sacks, three caused fumbles, one recovered fumble and four pass breakups.
- Named Riverside High School Field Athlete of the Year and was voted as a team captain as a senior. Set school records in the shot (49' 1") and discus (128' 6.5").
- Was a county champion in the shotput, runner-up in the discus and named Greenville County Field Athlete of the Year. Was a region champion in the shot and discus and was a state qualifier in the shotput.

- Follow Dodd on at Twitter: @kdodd98.
- Follow Dodd on at @kdodd\_98.
- Born Kevin Tyrell Dodd on July 14, 1992 in Greenville, S.C.

				K	EVI	N DO	DDD	'S C	OLLE	GE	STA	TIST	ics					
REGU	EGULAR SEASON TACKLES INTERCEPTIONS FUMBLES																	
Year	Team	GP	GS	Tot	Solo	Asst	Sk	Yds	TFL	No	Yds	Lg	TD	PD	FF	FR	Yds	
2012	Clemson	8	0	6	5	1	0.0	0.0	0.0	0	0	-	0	0	0	0	0	
2013	Clemson	4	0	7	4	3	0.0	0.0	0.5	0	0	-	0	0	0	0	0	
2014	Clemson	12	0	8	6	2	0.0	0.0	2.5	0	0	-	0	0	0	0	0	
2015	Clemson	15	15	86	68	18	12.0	71.0	23.5	0	0	-	0	1	1	1	0	
Colleg	e Totals	39	15	107	83	24	12.0	71.0	26.5	0	0	-	0	1	1	1	0	

## **Single-Game Highs**

Tackles - 7 (Twice, last vs. Alabama 1/11/16)

Sacks - 3 vs. Alabama (1/11/16)

Tackles For Loss - 5 vs. Alabama (1/11/16)

Forced Fumble - 1 vs. Notre Dame (10/3/15) Fumble Recovery - 1 at Syracuse (11/14/15)


											(E	V	N	D	0	D	D'	5	GAN	IE-E	<b>3Y</b>	-G/	AN	1=												
2016 Ten Date				Tot S	olo A	sst	Sk	- Yds	QBP	TFL	Int-\	/ds -1	TD P	D F	FF	R - Yo	ls S <sub>l</sub>	рΤ	Nov 6 Nov 13	@ SD GB																
Sept 11	Min	L	р	0	0	0	0.0	0.0	0	0	0	0	0	0	0	0	0	0	Nov 20	@ Ind																
Sept 18	@ Det	W	Š	6	3	3	1.0	6.0	4	1	0	0	0	0	0	0	0	0	Nov 27	@ Chi																
Sept 25	Oak	L	р	0	0	0	0.0	0.0	0	0	0	0	0	0	0	0	0	0	Dec 11	Den																
Oct 2	@ Hou	L	p	0	0	0	0.0	0.0	0	0	0	0	0	0	0	0	0	0	Dec 18	@ KC																
Oct 9	@ Mia																		Dec 24	@ Jax																
Oct 16	Cle																		Jan 1	Hou																
Oct 23	Ind																		Totals		1-3	4/1	6	3	3	1.0	6.0	4	1	0	0	0	0	0 0	(	)
Oct 27	Jax																																			

					KE	VIN	DO	DD'S	NF	L ST	ATIS	TIC	S						
REGUI	REGULAR SEASON TACKLES INTERCEPTIONS FUMBLES Year Team GP GS Tot Solo Asst Sk Yds QBP TFL No Yds Lg TD PD FF FR Yds SpT																		
Year	Team	GP	GS	Tot	Solo	Asst	Sk	Yds	QBP	TFL	No	Yds	Lg	TD	PD	FF	FR	Yds	SpT
2016	Tennessee	4	1	6	3	3	1.0	6.0	4	1	0	0	0	0	0	0	0	0	0
NFL To	otals	4	1	6	3	3	1.0	6.0	4	1	0	0	0	0	0	0	0	0	0

## **Single-Game Highs**

Tackles - 6 at Detroit (9/18/16) Sacks - 1 at Detroit (9/18/16)

Quarterback Pressures - 4 at Detroit (9/18/16)





PRO: The Titans signed Harry Douglas during the 2015 offseason to bolster the wide receiving corps and provide depth both outside and in the slot. The 6-foot, 183-pounder spent the first seven seasons of his career as a member of the Atlanta Falcons after being drafted in the third round of the 2008 NFL Draft. The University of Louisville product amassed 258 receptions for 3,130 yards with eight touchdowns from 2008-2014 in Atlanta. Douglas enjoyed his greatest statistical success in 2013 while starting in place of an injured Julio Jones, when he posted career highs with 85 receptions for 1,067 yards and two touchdowns.

### **CAREER HIGHLIGHTS:**

- In 2014, Douglas appeared in 12 games with six starts and posted 51 catches for 556 yards and two touchdowns.
- In 2013, Douglas enjoyed a stellar campaign registering career-highs with 85 receptions and 1,067 receiving yards, while starting a career-best 11 games.

### **TITANS TIDBITS:**

- Douglas' brother, Toney, is a seven-year NBA veteran who currently plays for the New Orleans Pelicans. Toney was originally drafted by the L.A. Lakers as the 29th overall pick in the 2009 NBA Draft and has played for New York, Houston, Miami, Golden State, Sacramento and New Orleans. Harry tries to attend as many of Toney's games as possible.
- In his spare time, he enjoys date nights with his wife, Kierra; bowling; traveling; discovering new restaurants; watching movies; playing cards; and keeping his niece, nephew and godchildren.

### **CAREER TRANSACTIONS:**

- The Jonesboro, Ga., native was originally selected by the Atlanta Falcons in the third round (84th overall) of the 2008 NFL Draft.
- Re-signed by the Falcons as an unrestricted free agent on March 13, 2012.
- Released by the Falcons on Feb. 27, 2015.
- Signed by the Titans as a free agent on March 12, 2015.

### **SEASON RECAPS:**

### 2016 (3/0 - Tennessee):

- Against Minnesota (9/11), played as a reserve at wide receiver and hauled in two passes for 21 yards. Extended the Titans' first touchdown drive with a 16-yard reception on third-and-one late in the second quarter.
- At Detroit (9/18), saw action as a reserve at wide receiver.
- Against Oakland (9/25), played as a reserve at wide receiver and notched two receptions for 20 yards.
- At Houston (10/2), was inactive.

**2015** (14/12 - Tennessee): Appeared in 14 games with 12 starts at wide receiver in his first season with the Titans. Tied for second on the squad with 36 receptions and ranked third on the club with 411 receiving yards. Collected two receiving touchdowns. Returned 11 punts for 73 yards. Was inactive for two contests. Led the team in receiving yards once in 2015 (vs. HOU). Played in his 100th career game against Oakland (11/29/15).

- At Tampa Bay (9/13), started at wide receiver in his Titans debut and caught two passes for 24 yards with a touchdown. Set up the Titans' third touchdown of the afternoon with a 20-yard grab down to the Buccaneers' 12-yard line. Increased the Titans' lead to 28-7 with a four-yard touchdown catch on third-and-four with 3:47 left to play in the second quarter.
- At New Orleans (11/8), started at wide receiver and caught five passes for 73 yards. Snared a 30-yard reception late in the second quarter. Kept

the Titans' game-tying touchdown drive alive with a 10-yard reception on third-and-six in the fourth quarter.

- Against Oakland (11/29), started at wide receiver in his 100th career game and made three receptions for 29 yards with a touchdown. Cut the Raiders' lead to 17-14 with a 13-yard touchdown reception with 6:22 left to play in the third quarter. Kept the Titans' fourth quarter touchdown drive alive by drawing defensive pass interference penalty on third-and-eight in the fourth quarter.
- At N.Y. Jets (12/13), started at wide receiver and hauled in three receptions for 65 yards. Hauled in a season-long 51-yard reception over the middle in the fourth quarter.
- Against Houston (12/27), played as a reserve at wide receiver and led the team with 79 receiving yards on six receptions. Returned five punts for 32 yards. Hauled in a 31-yard reception down the right sideline late in the third quarter. Kept the Titans' touchdown drive alive with an 11-yard catch on third-and-two in the fourth quarter.

**2014 (12/6 - Atlanta):** Appeared in 12 games with six starts and compiled 51 receptions for 556 yards with two touchdowns. Was inactive for four games.

- Against New Orleans (9/7), started and caught six passes for 69 yards.
- Against Tampa Bay (9/18), started and caught two passes for 14 yards and a touchdown.
- Against Arizona (11/30), started and caught nine passes 116 yards, his first 100-yard receiving game of the year. The nine receptions was his second highest catches total.
- At Green Bay (12/8), started and caught two passes for 11 yards and a touchdown.
- Against Pittsburgh (12/14), started and caught 10 passes, his second highest career total number of receptions, for 131 yards.

**2013 (16/11 - Atlanta):** Had a breakout season catching 85 passes for 1,067 yards with two touchdowns. Posted three 100-yard games and eclipsed the 1,000-yard barrier for the first time.

- Against Tampa Bay (10/20), set a career-high with 149 yards on seven catches with a touchdown. The 149-yard outburst was the highest single-game total by any Falcon receiver against the Buccaneers, topping 147-yard games by both Julio Jones and Andre Rison.
- At Arizona (10/27), followed up his stellar game against the Buccaneers by hauling in a career-high 12 passes for 121 yards.
- At San Francisco (12/23), broke the 1,000-yard barrier for the first time in his career after catching five passes for 46 yards in Week 16.

**2012** (15/1, 2/1 - Atlanta): Played in 15 games with one start and caught 38 passes for 396 yards (10.4 yards per reception) with one touchdown as the club's primary slot reciever. Also added two rushes for four yards. Returned five punts for 42 yards with an average of 8.4 yards per return and a long return of 11 yards.

- Against Oakland (10/14), posted five receptions for 37 yards.
- Against N.Y. Giants (12/16), grabbed three passes for 83 yards.

**2011 (16/4, 1/0 - Atlanta):** Saw action in all 16 games with four starts and caught a then career-high 39 passes for 498 yards (12.8 yards per catch) with one touchdown.

 Against New Orleans (11/13), hauled in then career-highs with eight receptions and 133 receiving yards.

**2010 (16/4, 1/0 - Atlanta):** Played in 16 games with four starts and hauled in 22 passes for 294 yards (13.4 yards per catch) with one touchdown.

- Against San Francisco (10/3), registered three receptions for 59 yards with a touchdown.
- At Philadelphia (10/17), tallied a season-high four catches for 32 yards.

2009 (0/0 - Atlanta): Missed the entire 2009 season with a knee injury.

**2008 (16/0, 1/1 - Atlanta):** Contributed heavily in his rookie campaign, participating in every contest. Posted 23 catches for 320 yards and one touchdown, while adding 12 carries for 69 yards and one score. Took over punt return duties halfway through the season and returned 19 punt returns for 226 yards with one touchdown and an 11.9 yards per return average.

 Against Carolina (11/23), posted a 61-yard punt return for a touchdown, the Falcons first punt return for a score since 2004. Was named NFC Special Teams Player of the Week following his performance.

### COLLEGE

- Graduated from the University of Louisville ranking second in team annals with 2,924 receiving yards, while his 173 receptions ranked fifth on the school's all-time record list.
- Totaled 15 career touchdowns which placed him seventh in Louisville annals and he became the first player in school history to gain over 200 yards receiving twice in a career, totaling 205 yards against Syracuse and 223 yards against Kentucky, which set the school's game-record and tied a conference record.
- As a senior in 2007, was named second-team All-America by the Associated Press. Was named first-team All-Big East for the second consecutive season after notching 71 catches for 1,159 yards with seven touchdowns. Started in 10 games at wide receiver and led the Big East and ranked 12th in the country by averaging 7.1 receptions per game.
- As a junior in 2006, was named a first-team All-Big East selection after leading the team with 70 receptions and posting a school record 1,265 yards. Started all 13 games at wide receiver and led the Big East in receiving yards per game and receptions. Ranked seventh in the country in receiving yards per game (97.37). Averaged 18.1 yards per catch and caught a pass in 15 straight games.
- As a sophomore in 2005, played in 12 games with seven starts and caught 27 passes for 457 yards and two scores. Averaged 16.9 yards per catch.
- As a redshirt freshman in 2004, played in 12 games at wide receiver and on special teams. Tallied five catches for 43 yards. Scampered 65 yards for a touchdown on a reverse in the Liberty Bowl and added a 49-yard kick return in the win over Boise State.
- Graduated with a degree in political science at Louisville.

- Married to Kierra and the couple has a daughter.
- Attended Jonesboro (Ga.) High School and was a first-team all-county and honorable mention all-state selection as a senior.
- Was one of only three players to receive all nine sports writers' votes for first-team all-region accolades in 2002.
- Caught 40 passes for 831 yards and seven touchdowns during his final campaign.
- Was an all-region selection by the *Atlanta Journal-Constitution* in basketball as he averaged 20.5 points per game, 3.0 rebounds, 4.5 assists and 3.0 steals as a senior for the No. 4-ranked team in the state.
- Follow Douglas on Twitter and Instagram: @HDouglas83.
- Born Harry Douglas IV on Sept. 16, 1984 in Tampa, Fla.

HARRY DOUGLAS' GAME-BY-GAME																				
2008 Atla	2008 Atlanta Falcons RECEIVING								2	2010 Atlanta Falcons RECEIVING										
Date		Opp.	o. W/L P/S No Yds Avg					Lg	TD	[	Date		Орр.	W/L	P/S	No	Yds	Avg	Lg	TD
Sept 7		Det	W	р	0	0	-	0	0	5	Sept 12	@	Pit	L	S	3	39	13.0	23	0
Sept 14	@	TB	L	p	2	34	17.0	21	0		Sept 19		Ari	W	р	2	31	15.5	18	0
Sept 21		KC	W	р	2	10	5.0	6	0		Sept 26	@	NO	W	S	1	1	1.0	1	0
Sept 28	@	Car	L	p	2	8	4.0	5	0		Oct 3		SF	W	S	3	59	19.7	34	1
Oct 5	@	GB	W	р	0	0	-	0	0	(	Oct 10	@	Cle	W	р	2	17	8.5	11	0
Oct 12		Chi	W	р	5	96	19.2	47	0	(	Oct 17	@	Phi	L	р	4	32	8.0	18	0
Oct 26	@	Phi	L	р	0	0	-	0	0	(	Oct 24		Cin	W	р	0	0	-	0	0
Nov 2	@	Oak	W	р	1	12	12.0	12	0	1	Nov 7		TB	W	р	0	0	-	0	0
Nov 9		NO	W	p	0	0	-	0	0	1	Nov 11		Bal	W	p	1	12	12.0	12	0
Nov 16		Den	L	р	0	0	-	0	0	1	Nov 21	@	StL	W	p	0	0	-	0	0
Nov 23		Car	W	p	4	92	23.0	69	0	1	Nov 28		GB	W	p	2	7	3.5	4	0
Nov 30	@	SD	W	p	3	13	4.3	5t	1		Dec 5	@	TB	W	p	1	21	21.0	21	0
Dec 7	@	NO	L	р	2	45	22.5	28	0		Dec 12	@	Car	W	S	1	46	46.0	46	0
Dec 14		TB	W	p	0	0	-	0	0		Dec 19	@	Sea	W	р	1	10	10.0	10	0
Dec 21	@	Min	W	р	1	4	4.0	4	0		Dec 27		NO	L	p	0	0	-	0	0
Dec 28		StL	W	р	1	6	6.0	6	0		Jan 2		Car	W	р	1	19	19.0	19	0
Totals			11-5	16/0	23	320	13.9	69	1	1	Totals			13-3	16/4	22	294	13.4	46	1
Postseason						F	Postseas	on												
Jan 3	@	Ari	L	S	1	0	0.0	0	0	1	Jan 15		GB	L	р	1	2	2.0	2	0
Totals			0-1	1/1	1	0	0.0	0	0	1	Totals			0-1	1/0	1	2	2.0	2	0

HARRY DOUGLAS' GAME-BY-GAME CONT.																			
2011 Atla	nta F	alcons			RE	CEIVING		ı											
Date		Орр.	W/L	P/S	No	Yds	Avg	Lg	TD	2014 Atla	anta F	alcons			RE	CEIVING			
Sept 11	@	Chi	L	р	2	10	5.0	7	0	Date		Орр.	W/L	P/S	No	Yds	Avg	Lg	TD
Sept 18	_	Phi	W	р	2	19	9.5	15	0	Sept 7	0	NO	W	S	6	69	11.5	23	0
Sept 25	@	TB	L	р	5	35	7.0	16	0	Sept 14	@	Cin	L	p	4	38	9.5	16	0
Oct 2 Oct 9	@	Sea GB	W	p p	0 2	0 16	8.0	0 13	0	Sept 18 Sept 28	@	TB Min	W L	S IA	2	14	7.0	11	1
Oct 16		Car	W	S	2	57	28.5	34	0	Oct 5	@	NYG	Ĺ	ΙA					
Oct 23	@	Det	W	S	4	62	15.5	49	0	Oct 12	0	Chi	Ĺ	IA					
Nov 6	@	Ind	W	р	0	0	-	0	0	Oct 19	@	Bal	L	IA					
Nov 13		NO	L	p	8	133	16.6	46	0	Oct 26		Det	L	р	3	42	14.0	16	0
Nov 20		Ten	W	S	4	51	12.8	21	0	Nov 9	@	TB	W	р	0	0	-	0	0
Nov 27		Min	W	р	2	45	22.5	27t	1	Nov 16	@	Car	W	р	4	46	11.5	17	0
Dec 4	@	Hou	L	p	4	43	10.8	17	0	Nov 23		Cle	L W	p	2	14	7.0	7	0
Dec 11 Dec 15	@	Car Jax	W	p p	2 1	12 12	6.0 12.0	9 12	0	Nov 30 Dec 8	@	Ari GB	vv L	S S	9 2	116 11	12.9 5.5	19 9	0 1
Dec 15 Dec 26	@	NO NO	vv L	S	1	3	3.0	3	0	Dec 6 Dec 14	w	Pit	L	S	10	131	13.1	41	0
Jan 1	w.	TB	W	D	0	0	5.0	0	0	Dec 14	@	NO	W	S	4	47	11.8	27	0
Totals		10	10-6	16/4	39	498	12.8	49	1	Dec 28		Car	L	р	5	28	5.6	8	0
Postseas	on						-	-		Totals			6-10	12/6	51	556	10.9	41	2
Jan 8	@	NYG	L	р	1	7	7.0	7	0										
Totals			0-1	1/0	1	7	7.0	7	0	2015 Ten	nesse					CEIVING			
0040 44		-1				050/010				Date Cart 40	6	Opp.	W/L	P/S	No	Yds	Avg	Lg	TD_
2012 Atla	inta F		W/L	P/S		CEIVING	A.,	١٠	TD	Sept 13 Sept 20	@	TB Cle	W L	S S	2 1	24 9	12.0 9.0	20 9	1 0
Date Sept 9	@	Opp. KC	W	<b>P/3</b>	No 3	<b>Yds</b> 32	<b>Avg</b> 10.7	<b>Lg</b> 19	<b>TD</b>	Sept 20 Sept 27	w	Ind	L	S	3	20	9.0 6.7	10	0
Sept 17	w.	Den	W	р	3	27	9.0	10	0	Oct 11		Buf	Ĺ	S	2	17	8.5	11	0
Sept 23	@	SD	W	p D	2	13	6.5	10	0	Oct 18		Mia	Ĺ	S	1	11	11.0	11	0
Sept 30	•	Car	W	р	1	6	6.0	6	0	Oct 25		Atl	L	IA					
Oct 7	@	Was	W	р	2	34	17.0	19	0	Nov 1	@	Hou	L	IA					
Oct 14		Oak	W	p	5	37	7.4	20	0	Nov 8	@	NO	W	S	5	73	14.6	30	0
Oct 28	@	Phi	W	IA						Nov 15	_	Car	L	p	3	26	8.7	19	0
Nov 4	_	Dal	W	р	0	0	-	0	0	Nov 19	@	Jax	L	S	2	16	8.0	9	0
Nov 11	@	NO	L	p	4	49	12.3	23	0	Nov 29		Oak	L	S	3 1	29	9.7	13t	1
Nov 18 Nov 25	@	Ari TB	W	S	5 2	48 11	9.6 5.5	26 6	0	Dec 6	@	Jax NYJ	W	S S	3	8 65	8.0 21.7	8 51	0 0
Nov 29	w	NO	W	р	0	0	5.5	0	0	Dec 13 Dec 20	@	NE	L	S	2	15	7.5	10	0
Dec 9	@	Car	L	p D	2	28	14.0	19	0	Dec 27	•	Hou	Ĺ	р	6	79	13.2	31	0
Dec 16		NYG	W	D	3	83	27.7	37	0	Jan 3	@	Ind	Ĺ	S	2	19	9.5	16	0
Dec 22	@	Det	W	p	2	6	3.0	5	0	Totals			3-13	14/12	36	411	11.4	51	2
Dec 30		TB	L	p	4	21	5.3	10	1										
Totals			13-3	15/1	38	395	10.4	37	1	2016 Ten	nesse					CEIVING			
Postseas	on	•								Date		Орр.	W/L	P/S	No	Yds	Avg	Lg	TD
Jan 13		Sea	W	p S	2	29	14.5	22	0	Sept 11	@	Min	L W	p n	2	21	10.5	16 0	0
Jan 20		SF	1-1	2/1	3 <b>5</b>	31 <b>60</b>	10.3 <b>12.0</b>	22 <b>22</b>	0	Sept 18	w	Det Oak	VV	۲	2	0 20	10.0	25	0
Totals			1-1	<i>4</i> / l	J	UU	14.0	22	U	Sept 25 Oct 2	@	Hou	L	p IA	۷	۷۷	10.0	20	U
2013 Atla	nta F	alcons			RE	CEIVING				Oct 9	@	Mia	-						
Date		Орр.	W/L	P/S	No	Yds	Avg	Lg	TD	Oct 16		Cle							
Sept 8	@	NO	L	р	4	93	23.3	50	0	Oct 23		Ind							
Sept 15		StL	W	p	4	43	10.8	20	0	Oct 27	_	Jax							
Sept 22	@	Mia	L	p	1	9	9.0	9	0	Nov 6	@	SD							
Sept 29		NE	L	S	5	68	13.6	40	0	Nov 13	<u>@</u>	GB							
Oct 7		NYJ TB	W	p S	2 7	6 149	3.0 21.3	7 54	0 1	Nov 20 Nov 27	@ @	Ind Chi							
Oct 20 Oct 27	@	Ari	۷۷ I	S	12	149	10.1	54 25	0	Dec 11	w	Den							
Nov 3	@	Car	Ī	S	3	82	27.3	41	0	Dec 11	@	KC							
Nov 10		Sea	Ĺ	S	7	49	7.0	31	0	Dec 24	@	Jax							
Nov 17	@	ТВ	Ĺ	S	6	134	22.3	80t	1	Jan 1		Hou							
Nov 21		NO	L	S	9	79	8.8	15	0	Totals			1-3	3/0	4	41	10.3	25	0
Dec 1	@	Buf	W	S	6	73	12.2	20	0										
Dec 8	@	GB	L	S	2	20	10.0	15	0										
Dec 15	<u></u>	Was	W	S	5	37	7.4	13	0										
Dec 23 Dec 29	@	SF Car	L	p S	5 7	46 59	9.2 8.3	11 12	0										
Totals		Udi	4-12	16/11	85	58 <b>1,067</b>	12.6	80t	2										
10.010				19/11	30	.,	.2.0		-	1									

HARRY DOUGLAS' NFL STATISTICS														
REGU	LAR SEASON				REC	EIVING				RUSH	ING			
Year	Team	GP	GS	No	Yds	Avg	Lg	TD	Att	Yds	Avg	Lg	TD	
2008	Atlanta	16	0	23	320	13.9	69	1	12	69	5.8	33	1	
2009	2009 Atlanta		0			Inj	ured Res	serve						
2010	2010 Atlanta		4	22	294	13.4	46	1	2	-5	-2.5	-	0	
2011	2011 Atlanta		4	39	498	12.8	49	1	1	3	3.0	3	0	
2012	Atlanta	15	1	38	395	10.4	37	1	2	4	2.0	5	0	
2013	Atlanta	16	11	85	1,067	12.6	80t	2	0	0	0.0	-	0	
2014	Atlanta	12	6	51	556	10.9	41	2	0	0	0.0	-	0	
2015	Tennessee	14	12	36	411	11.4	51	2	1	-6	-6.0	-6	0	
2016	Tennessee	3	0	4	41	10.3	25	0	0	0	0.0	0	0	_
NFL Totals		108	38	298	3,582	12.0	80t	10	18	65	3.6	33	1	
		_						1410						
V.	_		_	RETURNS			TD		KOFF RE			TD		
Year	Team	No	FC	Yds	Avg	Lg	TD	No	Yds	Avg	Lg	TD		-
2008	Atlanta	19	3	226	11.9	61t	1	4	46	11.5	22	0		
2012	Atlanta	5	1	42	8.4	11	0	1	8	8.0	8	0		
2013	Atlanta	10 11	3 2	57	5.7	15	0	0	0	0.0	-	0		
2015 <b>NFL T</b>	Tennessee	45	9	73 <b>398</b>	6.6 <b>8.8</b>	18 <b>61t</b>	0 <b>1</b>	<u>0</u> <b>5</b>	0 <b>54</b>	0.0 <b>10.8</b>	22	0 <b>0</b>		-
NFL I	otais	45	9	390	0.0	OIL	'	5	54	10.0	22	U		
POSTS	SEASON				REC	EIVING				RUSH	ING			
Year	Team	GP	GS	No	Yds	Avg	Lg	TD	Att	Yds	Avg	Lg	TD	
2008	Atlanta	1	1	1	0	0.0	0	0	0	0	0.0	-	0	
2010	Atlanta	1	0	1	2	2.0	2	0	0	0	0.0	-	0	
2011	Atlanta	1	0	1	7	7.0	7	0	0	0	0.0	-	0	
2012	Atlanta	2	1	5	60	12.0	22	0	0	0	0.0	-	0	
NFL Totals		5	2	8	69	8.6	22	0	0	0	0.0	-	0	
Vaar	T			ETURNS		1	TD	_	KOFF RE		1	TD		
Year	Team	No_	FC	Yds	Avg	Lg	<b>TD</b> 0	No	Yds	Avg	Lg	<b>TD</b> 0		-
2008	Atlanta	3	0	31	10.3	21	-	0	0	0.0	-	-		
2012 Atlanta NFL Totals		<u>3</u>	0 <b>0</b>	6 <b>37</b>	2.0 <b>6.2</b>	6 <b>21</b>	0 <b>0</b>	0 <b>0</b>	0 0	0.0 <b>0.0</b>		0 <b>0</b>		-
NFL I	ulais	O	U	31	0.2	21	U	l O	U	0.0	-	U		

## Single-Game Highs

Receptions - 12 at Arizona (10/27/13)

Receiving Yards - 149 vs. Tampa Bay (10/20/13)

Long Reception - 80t at Tampa Bay (11/17/13)

Receiving Touchdowns - 1 (10 times, last vs. Oakland 11/29/15)

Rushing Attempts - 2 (Twice, last vs. Carolina 11/23/08)

Rushing Yards - 33 at Tampa Bay (9/14/08)

Long Rush - 33 at Tampa Bay (9/14/08)

Rushing Touchdowns - 1 vs. Carolina (11/23/08)

Punt Returns - 5 vs. Houston (12/27/15)

Punt Return Yards - 93 vs. Carolina (11/23/08)

Punt Return Long - 61t vs. Carolina (11/23/08)

Punt Return Touchdown - 1 vs. Carolina (11/23/08)

Kickoff Returns - 1 (Five times, last at Kansas City 9/9/12)

Kickoff Return Yards - 22 vs. Denver (11/16/08)

Kickoff Return Long - 22 vs. Denver (11/16/08)

### **Playoff Single-Game Highs**

Receptions - 3 vs. San Francisco (1/20/13)

Receiving Yards - 31 vs. San Francisco (1/20/13)

Long Reception - 22 (Twice, last vs. San Francisco 1/20/13)

### **Additional Statistics**

Tackles - 1 (2015)



# BO FASANO

TIGHT END • 6'4" • 255 LBS • COLLEGE: NOTRE DAME ACQUIRED: FREE AGENT - 2015 • NFL EXPERIENCE (NFL/TITANS): 11/2 HOMETOWN: VERONA, N.J.

GAMES PLAYED/GAMES STARTED: 152/121 (PLAYOFFS: 4/3)



PRO: The Titans signed Anthony Fasano as a free agent during the 2015 offseason to provide depth and experience to the tight end corps. In his first year with the club, he delivered 26 receptions for 289 yards and two touchdowns while appearing in all 16 games. The 6-foot-4-inch, 255-pounder is in his 11th NFL season and is considered one of the league's better blocking tight ends. The Notre Dame product has a knack for finding the end zone having registered 33 touchdown receptions during his career.

### **CAREER HIGHLIGHTS:**

- Entering the 2016 season, Fasano has played in 148 games with 120 starts, posting 279 receptions for 3,088 yards with 33 touchdowns.
- Fasano plays an integral role in run blocking as well, helping block for four separate 1,000-yard rushers in his career - Julius Jones (Dallas, 2006), Ricky Williams (Miami, 2009), Reggie Bush (Miami, 2011) and Jamaal Charles (Kansas City, 2013-14).
- After a five-year career with the Dolphins, Fasano ranked third among tight ends in team history in receptions (177), receiving yards (2,104), and tied for second in touchdown receptions (23).
- In 2012, started all 16 games and registered a career-high 41 receptions for 332 yards with five touchdowns.
- In 2008, notched 34 catches for 454 yards with a career-high and team-high seven touchdown receptions.

### **TITANS TIDBITS:**

- Fasano is the founder of Next Chapter Addiction Treatment, which exists to "provide state of the art clinical and 12-step immersion services for patients so they rediscover themselves, learn to build healthy relationships, embrace recovery and live a life free from addiction." Fasano's family was impacted by addiction, and watching the recovery process inspired Fasano to launch the venture. The facility in Delray Beach, Fla., which opened in December 2015, currently can treat up to 35 total inpatients and outpatients at a time. More information is available at nextchapteraddiction.com.
- He established the Anthony Fasano Foundation in 2008 to serve underprivileged youth and military families in New Jersey.
- Fasano speaks Italian and Spanish fluently.

### **CAREER TRANSACTIONS:**

- The Verona, N.J., native was originally selected by the Dallas Cowboys in the second round (53rd overall) of the 2006 NFL Draft.
- Traded by the Cowboys to the Miami Dolphins along with linebacker Akin Ayodele in exchange for a 2008 fourth-round draft choice (100th overall) on April 26, 2008.
- Signed by the Kansas City Chiefs as an unrestricted free agent on March 13, 2013.
- Released by the Chiefs on Feb. 26, 2015.
- Signed by the Titans as a free agent on March 24, 2015.

### **SEASON RECAPS:**

### 2016 (4/1 - Tennessee):

- Against Minnesota (9/11), saw action as a reserve at tight end.
- At Detroit (9/18), started at tight end in his 150th career regular season game. Caught one pass for one yard.
- Against Oakland (9/25), played as a reserve at tight end.
- At Houston (10/2), saw action as a reserve at tight end.

2015 (16/11 - Tennessee): Appeared in 16 games with 11 starts at tight end in his first season with the Titans. Registered 26 receptions for 289

yards with two receiving touchdowns. Led the team in receptions once in 2015 (at CLE). Led the team in receiving yards once (at CLE).

- At Tampa Bay (9/13), saw action as a reserve at tight end in his Titans debut and caught one pass for 18 yards. Set up the Titans' fifth touchdown of the day with an 18-yard reception down to the Buccaneers' two-yard line late in the second quarter.
- At Cleveland (9/20), started at tight end and led the team with five receptions and 84 receiving yards with a touchdown. Got wide open down the left sideline for a 33-yard reception on a broken play in the third quarter. Got the Titans on the scoreboard with a 19-yard touchdown catch over the middle with 1:36 remaining in the third quarter.
- Against Indianapolis (9/27), helped set up the Titans first touchdown of the afternoon with a 26-yard catch on third-and-10 in the second quarter.
- At New Orleans (11/8), started at tight end and posted three receptions for 33 yards including the game-winning touchdown in overtime. Gave the Titans a 34-28 overtime victory with a five-yard touchdown reception with 9:50 left to play in the extra session.
- Against Carolina (11/15), extended the Titans' first touchdown drive with a 19-yard grab on third-and-five in the first quarter. The 19-yard reception moved him past the 3,000-yard receiving mark for his career.

**2014 (15/13 - Kansas City):** Played in 15 games with 13 starts at tight end and recorded 25 receptions for 226 yards and four touchdowns. Was inactive one game with a knee injury against Seattle (11/16).

- Against Tennessee (9/7), notched the team's first touchdown catch of the season. Caught three passes for 29 yards.
- Against N.Y. Jets (11/2), registered three receptions for 24 yards with a touchdown. Gave the Titans a 34-28 overtime victory with a five-yard touchdown catch with 9:50 left to play in the extra session.

**2013** (9/9, 1/1 - Kansas City): Started nine games at tight end, posting 23 receptions for 200 yards with three touchdowns. Was inactive in four contests with an ankle injury and two with a concussion. Started one postseason game.

- At Denver (11/17), recorded four receptions for 37 yards with a touchdown.
- Against San Diego (11/24), caught four passes for 21 yards with a score.
- Against Denver (12/1), snared three receptions for 28 yards, including posting a touchdown catch in his third consecutive game.

**2012 (16/16 - Miami):** Started all 16 games and registered a career-high 41 receptions for 332 yards with five touchdowns.

- Against N.Y. Jets (9/23), snatched five passes for 47 yards.
- Against St. Louis (10/14), posted four catches for 33 yards with a touchdown.
- Against Jacksonville (12/16), grabbed a season-high six receptions for 56 yards with a touchdown.

**2011 (15/15 - Miami):** Started 15 games and finished with 32 receptions for 451 yards with five touchdowns. Was inactive at New England (12/24) with a head injury.

- Against New England (9/12), posted five catches for 82 yards in the season opener.
- At Kansas City (11/6), snared a 35-yard touchdown and three-yard touchdown.
- At Buffalo (12/18), caught two passes for 28 yards, including a 22-yard reception.

2010 (15/15 - Miami): Started 15 games and recorded 39 catches for 528

yards with four touchdown receptions, which ranked second on the team. Was inactive at New England (1/2/11) with a knee injury.

- Against Tennessee (11/14), notched a career-best 107 receiving yards on five catches with a touchdown.
- Against Cleveland (12/5), snared four receptions for 41 yards with a touchdown.

**2009 (14/14 - Miami):** Started 14 games and totaled 31 receptions for 339 yards (10.9 avg.) with two touchdowns. Was inactive against Tampa Bay (11/15) and at Carolina (11/19) with a hip injury.

- Against N.Y. Jets (10/12), grabbed four passes for 38 yards with a touchdown.
- At Buffalo (11/29), collected a season-high 74 receiving yards on five receptions.
- At Tennessee (12/20), hauled in four receptions for 36 yards with a touchdown.

**2008 (16/16, 1/1 - Miami):** Started all 16 games in his first season with the Dolphins, recording 34 catches for 454 yards and a team-high seven touchdown receptions.

- Against N.Y. Jets (9/7), snared a career-best eight receptions for 84 yards with a touchdown in his Dolphins debut.
- At Buffalo (12/7), hauled in three catches for 36 yards, including a 20-yard touchdown reception.
- At Kansas City (12/21), caught three passes for 47 yards with two touchdown receptions.
- At N.Y. Jets (12/28), notched three receptions for 39 yards, including a 20-yard touchdown.
- Against Baltimore (1/4), started an AFC Wild Card game.

**2007 (16/6, 1/1 - Dallas):** Played in 16 games with six starts, catching 14 passes for 143 yards with one touchdown.

- Against Green Bay (11/29), posted his first career touchdown on 26-yard reception.
- Against N.Y. Giants (1/13), started NFC Divisional Playoff game, recording one reception for five yards.

2006 (16/5, 1/0 - Dallas): As a rookie, appeared in 16 games with five starts and registered 14 receptions for 126 yards.

- Against Washington (9/17), caught three passes for 39 yards, including his first career reception.
- At Seattle (1/6), saw action in his first career postseason matchup in a NFC Wild Card game at Seattle.

### COLLEGE:

- Played in 34 games with 24 starts in three years at Notre Dame (2003-05), tallying 92 receptions for 1,112 yards (12.9 avg.) and eight touchdowns
- At the time of his departure, ranked second among tight ends on the school's all-time list for both receptions and receiving yards.
- Started all 12 games as a senior in 2005, compiling a career-high 47 receptions and 576 yards (12.3 avg.) with two touchdowns. Was one of

three finalists for the John Mackey Award as college football's top tight end in his senior season.

- Played in 11 games with nine starts as a junior in 2003, recording 27 receptions for 367 yards (13.6 avg.) with four touchdowns.
- Appeared in 11 games with three starts in 2003 as a sophomore, contributing 18 receptions for 169 yards (9.4 avg.) with two touchdowns.
- Did not play as a freshman in 2002.
- Graduated with a degree in marketing from Notre Dame.

- Has a daughter, Florence, and splits time between Nashville and Fort Lauderdale. Fla.
- Four-year letterman and two-year captain at Verona (N.J.) High School as a tight end and defensive lineman/linebacker.
- Caught 78 passes for 1,460 yards and 23 touchdowns as a senior in 2001, helping guide the school to the state title among Group 1 schools.
- Finished his career with a county-record 42 touchdown receptions.
- Was a two-time all-state selection in track and won the New Jersey Group 1 state championship in the javelin in his first year competing in the event
- Lettered in basketball and was team captain his final two years. Also played baseball at Verona High School.
- On Twitter: @Anthony\_Fasano
- On Instagram: @fasanation
- Born Anthony Joseph Fasano on April 20, 1984 in Verona, N.J.

						ANTH	ONY	FAS	ANO	'S GA	M	E-B	Y-G	AME					
2006 Dall	las Co	owbovs				RECEIVING				2009 Mia	mi Do	lphins			R	ECEIVING			
Date	uo •	Opp.	W/L	P/S	No	Yds	Avg	Lg	TD	Date	50	Opp.	W/L	P/S	No	Yds	Avg	Lg	TD
Sept 10	@	Jax	L	S	0	0	-	0	0	Sept 13	@	Atl	L	S	2	10	5.0	10	0
Sept 17		Was	W	S	3	39	13.0	14	0	Sept 21		Ind	L	S	1	1	1.0	1	0
Oct 1	@	Ten	W	S	0	0	-	0	0	Sept 27	@	SD	L	S	0	0	-	0	0
Oct 8	@	Phi	L	р	0	0	-	0	0	Oct 4		Buf	W	S	1	7	7.0	7	0
Oct 15		Hou	W	р	0	0	-	0	0	Oct 12		NYJ	W	S	4	38	9.5	21	1
Oct 23	@	NYG	L	p	2	16	8.0	11	0	Oct 25	@	NO	L	S	3	21	7.0	14	0
Oct 29 Nov 5	@	Car Was	W L	p S	3 2	11 16	3.7 8.0	5 11	0	Nov 1 Nov 8	@	NYJ NE	W	S S	2 1	16 20	8.0 20.0	10 20	0
Nov 12	@	Ari	W	D	0	0	0.0	0	0	Nov 15	w	TB	W	IA	ı	20	20.0	20	U
Nov 12	•	Ind	W	p	1	22	22.0	22	0	Nov 19	@	Car	W	IA					
Nov 23		TB	W	p	1	9	9.0	9	0	Nov 29	@	Buf	Ľ	S	5	74	14.8	18	0
Dec 3	@	NYG	W	Ś	0	0		0	0	Dec 6		NE	W	S	5	67	13.4	19	0
Dec 10		NO	L	р	0	0	-	0	0	Dec 13	@	Jax	W	S	0	0	-	0	0
Dec 16	@	Atl	W	р	0	0	-	0	0	Dec 20	@	Ten	L	S	4	36	9.0	18	1
Dec 25		Phi	L	р	2	13	6.5	7	0	Dec 27		Hou	L	S	1	8	8.0	8	0
Dec 31		Det	L	p	0	0	-	0	0	Jan 3		Pit	L	S	2	41	20.5	27	0
Totals			9-7	16/5	14	126	9.0	22	0	Totals			7-9	14/14	31	339	10.9	27	2
Playoffs Jan 6	@	Sea	ı	р	0	0	_	0	0	2010 Mia	mi Do	Inhine			D	ECEIVING			
Totals	٣	Jea	0-1	1/0	0	0		0	0	Date	טט וווו	Opp.	W/L	P/S	No	Yds	Avg	Lg	TD
· otalo			V-1	1/0	v	v	-	Ū	v	Sept 12	@	Buf	W	S S	3	46	15.3	21	0
2007 Dall	las Co	owboys				RECEIVING				Sept 19	@	Min	W	S	0	0	-	0	0
Date		Орр.	W/L	P/S	No	Yds	Avg	Lg	TD	Sept 26	-	NYJ	L	S	2	14	7.0	11	1
Sept 9		NYG	W	р	0	0	-	0	0	Oct 4		NE	L	S	5	67	13.4	21	0
Sept 16	@	Mia	W	р	1	12	12.0	12	0	Oct 17	@	GB	W	S	1	22	22.0	22t	1
Sept 23	@	Chi	W	р	1	3	3.0	3	0	Oct 24		Pit	L	S	3	49	16.3	22	0
Sept 30	_	StL	W	S	1	14	14.0	14	0	Oct 31	@	Cin	W	S	3	36	12.0	15	0
Oct 8	@	Buf	W	p	1	2	2.0	2	0	Nov 7	@	Bal	L	S	3	26	8.7	11	0
Oct 14 Oct 21		NE Min	L W	S	2	26 14	26.0 7.0	26 10	0	Nov 14 Nov 18		Ten Chi	W	S S	5 1	107 16	21.4 16.0	31 16	1 0
Nov 4	@	Phi	W	p S	0	0	7.0	0	0	Nov 28	@	Oak	W	S	2	10	5.0	6	0
Nov 11	@	NYG	W	S	1	9	9.0	9	0	Dec 5	œ.	Cle	Ľ	S	4	41	10.3	14	1
Nov 18	0	Was	W	D	0	0	-	0	0	Dec 12	@	NYJ	W	S	2	33	16.5	28	0
Nov 22		NYJ	W	p	0	0	-	0	0	Dec 19		Buf	Ĺ	S	3	30	10.0	16	0
Nov 29		GB	W	р	1	26	26.0	26t	1	Dec 26		Det	L	S	2	31	15.5	20	0
Dec 9	@	Det	W	р	0	0	-	0	0	Jan 2	@	NE	L	IA					
Dec 16		Phi	L	р	1	10	10.0	10	0	Totals			7-9	15/15	39	528	13.5	31	4
Dec 22	@	Car	W	S	1	12	12.0	12	0							-0-n/n/o			
Dec 30	@	Was	40 0	S 400	3	15	5.0	9	0	2011 Mia	mi Do	•	VA//I	D/C		ECEIVING	A	1	TD
Totals Playoffs			13-3	16/6	14	143	10.2	26t	1	Date Sept 12		Opp. NE	W/L L	<b>P/S</b>	<b>No</b> 5	Yds 82	Avg 16.4	<b>Lg</b> 25	<b>TD</b> 0
Jan 6		NYG	1	S	1	5	5.0	5	0	Sept 12		Hou	L	S	0	0	10.4	0	0
Totals		IVIO	0-1	1/1	1	5	5.0	5	0	Sept 15	@	Cle	Ĺ	S	1	26	26.0	26	0
. 5.0.0				""	•	·	0.0	·	•	Oct 2	@	SD	Ĺ	S	1	9	9.0	9	0
2008 Mia	mi Do	lphins				RECEIVING				Oct 17	@	NYJ	L	S	1	13	13.0	13	0
Date		Орр.	W/L	P/S	No	Yds	Avg	Lg	TD	Oct 23		Den	L	S	2	22	11.0	16t	1
Sept 7		NYJ	L	S	8	84	10.5	17	1	Oct 30	@	NYG	L	S	0	0	-	0	0
Sept 14	@	Ari	L	S	0	0	-	0	0	Nov 6	@	KC	W	S	2	38	19.0	35t	2
Sept 21	@	NE	W	S	3	66	22.0	24	1	Nov 13		Was	W	S	3	60	20.0	28	0
Oct 5 Oct 12	@	SD Hou	W L	S S	3 1	47 12	15.7 12.0	20 12	0	Nov 20 Nov 24	@	Buf Dal	W	S S	2 2	8 32	4.0 16.0	7 19	1 0
Oct 12 Oct 19	w	Bal	L	S	2	25	12.0	16	0	Dec 4	w	Oak	W	S	4	32 66	16.5	26	0
Oct 19		Buf	W	S	2	17	8.5	15	1	Dec 4		Phi	L	S	3	56	18.7	25	0
Nov 2	@	Den	W	S	2	37	18.5	24	0	Dec 18	@	Buf	W	S	2	28	14.0	22t	1
Nov 9	-	Sea	W	S	1	17	17.0	17	0	Dec 24	@	NE	L	IA	-			•	
Nov 16		Oak	W	S	0	0	-	0	0	Jan 1		NYJ	W	S	4	11	2.8	4	0
Nov 23		NE	L	S	0	0	-	0	0	Totals			6-10	15/15	32	451	14.1	35t	5
Nov 30	@	StL	W	S	1	7	7.0	7	0										
Dec 7	@	Buf	W	S	3	36	12.0	20t	1										
Dec 14	6	SF	W	S	2	20	10.0	12	0										
Dec 21	@	KC	W	S	3	47	15.7	19	2										
Dec 28	@	NYJ	11-5	S 16/16	3 <b>34</b>	39 <b>454</b>	13.0 <b>13.4</b>	20t <b>24</b>	<u>1</u>										
Totals Playoffs			11-3	10/10	34	404	13.4	24	1										
Jan 4		Bal	L	S	0	0	_	0	0										
Totals		Dai	0-1	1/1	0	0		0	0										
			•		_					1									

					AN	HON	Y FA	SAN	0'5	GAME	-B	Y-G	AM	E CO	NT.				
2012 Mia	mi Do	olphins			RE	CEIVING				2015 Ten	nesse	e Titans				RECEIVING			
Date		Орр.	W/L	P/S	No	Yds	Avg	Lg	TD	Date		Орр.	W/L	P/S	No	Yds	Avg	Lg	TD
Sept 9	@	Hou	L	S	3	19	6.3	12	0	Sept 13	@	TB	W	р	1	18	18.0	18	0
Sept 16		Oak	W	S	2	19	9.5	14t	1	Sept 20	@	Cle	L	Ś	5	84	16.8	33	1
Sept 23		NYJ	L	S	5	47	9.4	17	0	Sept 27		Ind	L	р	1	26	26.0	26	0
Sept 30	@	Ari	L	S	5	30	6.0	8	0	Oct 11		Buf	L	p	0	0	-	0	0
Oct 7	@	Cin	W	S	3	28	9.3	13	0	Oct 18		Mia	L	S	2	1	0.5	10	0
Oct 14		StL	W	S	4	33	8.3	13	1	Oct 25		Atl	L	р	3	21	7.0	8	0
Oct 28	@	NYJ	W	S	1	4	4.0	4t	1	Nov 1	@	Hou	L	Š	1	9	9.0	9	0
Nov 4	@	Ind	L	S	1	8	8.0	8	0	Nov 8	@	NO	W	S	3	33	11.0	23	1
Nov 11		Ten	L	S	1	4	4.0	4	0	Nov 15		Car	L	S	1	19	19.0	19	0
Nov 15	@	Buf	L	S	1	8	8.0	8	0	Nov 19	@	Jax	L	S	2	14	7.0	8	0
Nov 25		Sea	W	S	1	10	10.0	10	0	Nov 29		Oak	L	S	2	22	11.0	17	0
Dec 2		NE	L	S	1	14	14.0	14	0	Dec 6		Jax	W	S	0	0	-	0	0
Dec 9	@	SF	L	S	2	9	4.5	6	1	Dec 13	@	NYJ	L	р	0	0	-	0	0
Dec 16		Jax	W	S	6	56	9.3	22	1	Dec 20	@	NE	L	S	3	21	7.0	8	0
Dec 23		Buf	W	S	2	12	6.0	7	0	Dec 27		Hou	L	S	2	21	10.5	12	0
Dec 30	@	NE	L	S	3	31	10.3	13	0	Jan 3	@	Ind	L	S	0	0	-	0	0
Totals			7-9	16/16	41	332	8.1	22	5	Totals			3-13	16/11	26	289	11.1	33	2
2013 Kan	sas C	-				CEIVING				2016 Ten	nesse					RECEIVING			
Date		Орр.	W/L	P/S	No	Yds	Avg	Lg	TD	Date		Орр.	W/L	P/S	No	Yds	Avg	Lg	TD
Sept 8	@	Jax	W	S	2	8	4.0	4	0	Sept 11		Min	L	р	0	0	-	0	0
Sept 15		Dal	W	S	2	26	13.0	14	0	Sept 18	@	Det	W	S	1	1	1.0	1	0
Sept 19	@	Phi	W	IA						Sept 25		Oak	L	р	0	0	-	0	0
Sept 29		NYG	W	IA						Oct 2	@	Hou	L	р	0	0	-	0	0
Oct 6	@	Ten	W	IA						Oct 9	@	Mia							
Oct 13		Oak	W	IA						Oct 16		Cle							
Oct 20		Hou	W	S	4	27	6.8	11	0	Oct 23		Ind							
Oct 27		Cle	W	S	2	14	7.0	8	0	Oct 27		Jax							
Nov 3	@	Buf	W	S	1	20	20.0	20	0	Nov 6	@	SD							
Nov 17	@	Den	L	S	4	37	9.3	12	1	Nov 13		GB							
Nov 24		SD	L	S	4	21	5.3	16	1	Nov 20	@	Ind							
Dec 1		Den	L	S	3	28	9.3	12t	1	Nov 27	@	Chi							
Dec 8	@	Was	W	IA						Dec 11		Den							
Dec 15	@	Oak	W	IA						Dec 18	@	KC							
Dec 22		Ind	L	S	1	19	19.0	19	0	Dec 24	@	Jax							
Dec 29	@	SD	L	DNP						Jan 1		Hou							
Totals			11-5	9/9	23	200	8.7	20	3	Totals			1-3	4/1	1	1	1.0	1	0
Playoffs																			
Jan 4	@	Ind	L	S	2	6	3.0	5	0										
Totals			0-1	1/1	2	6	3.0	5	0										
2014 Kan	sas C					CEIVING													
Date		Орр.	W/L	P/S	No	Yds	Avg	Lg	TD										
Sept 7	^	Ten	L	S	3	29	9.7	18	1	l									
Sept 14	@	Den	L	S	3	39	13.0	22	0	l									
Sept 21	@	Mia	W	S	2	23	11.5	13	0	l									
Sept 29	6	NE	W	S	0	0	-	0	0										
Oct 5	@	SF	L	S	4	32	8.0	13	0										
Oct 19	@	SD	W	S	0	0	-	0	0										
Oct 26		StL	W	S	4	19	4.8	7	0										
Nov 2	6	NYJ	W	S	3	24	8.0	12	1										
Nov 9	@	Buf	W	S	1	7	7.0	7	0										
Nov 16	6	Sea	W	IA	^	00	45.0	401	,	l									
Nov 20	@	Oak	L	p	2	30	15.0	19t	1	l									
Nov 30	6	Den	L	S	1	20	20.0	20t	1										
Dec 7	@	Ari	L	S	0	0	-	0	0										
Dec 14	6	Oak	W	S	1	2	2.0	2	0										
Dec 21	@	Pit	L	p	1	1	1.0	1	0										
Dec 28		SD	9-7	S 15/13	0 <b>25</b>	226	0.0	2 <b>2</b>	0										
Totals			9-1	13/13	20	226	9.0	22	4										
										•									

			1	ANTH	ONY F	ASAN	0'S N	IFL STA	TISTIC	CS				
REGU	LAR SEASON				RECI	EIVING				RUSH	ING			
Year	Team	GP	GS	No	Yds	Avg	Lg	TD	Att	Yds	Avg	Lg	TD	_
2006	Dallas	16	5	14	126	9.0	22	0	0	0	-	Ō	0	
2007	Dallas	16	6	14	143	10.2	26t	1	0	0	-	0	0	
2008	Miami	16	16	34	454	13.4	24	7	0	0	-	0	0	
2009	Miami	14	14	31	339	10.9	27	2	0	0	-	0	0	
2010	Miami	15	15	39	528	13.5	31	4	0	0	-	0	0	
2011	Miami	15	15	32	451	14.1	35t	5	0	0	-	0	0	
2012	Miami	16	16	41	332	8.1	22	5	0	0	-	0	0	
2013	Kansas City	9	9	23	200	8.7	20	3	0	0	-	0	0	
2014	Kansas City	15	13	25	226	9.0	22	4	0	0	-	0	0	
2015	Tennessee	16	11	26	289	11.1	33	2	0	0	-	0	0	
2016	Tennessee	4	1	1	1	1.0	1	0	0	0	-	0	0	_
NFL T	otals	152	121	280	3,089	11.0	35t	33	0	0	-	0	0	
PLAY	OFFS				RECI	EIVING				RUSH	ING			
Year	Team	GP	GS	No	Yds	Avg	Lg	TD	Att	Yds	Avg	Lg	TD	_
2006	Dallas	1	0	0	0	-	0	0	0	0	-	0	0	
2007	Dallas	1	1	1	5	5.0	5	0	0	0	-	0	0	
2008	Miami	1	1	0	0	-	0	0	0	0	-	0	0	
2013	Kansas City	1	1	2	6	3.0	5	0	0	0	-	0	0	_
Playof	f Totals	4	3	3	11	3.7	5	0	0	0	-	0	0	

#### Single-Game Highs

Receptions - 8 vs. N.Y. Jets (9/7/08)

Receiving Yards - 107 vs. Tennessee (11/14/10)

Longest Reception - 35t at Kansas City (11/6/11)

Touchdowns - 2 (Twice, last at Kansas City 11/6/11)

#### Playoff Single-Game Highs

Receptions - 2 at Indianapolis (1/4/14)

Receiving Yards - 6 at Indianapolis (1/4/14)


Longest Reception - 5 (Twice, last at Indianapolis 1/4/14)

#### **Additional Statistics**

Kickoff Returns - 1 for 0 yards (2008)

Fumble Recovery - 1 (2011), 1 (2013)

Tackles - 1 (2015)





PRO: The Titans selected Jalston Fowler in the fourth round of the 2015 NFL Draft, and as a rookie, the fullback played in all 16 games as the team's fullback. The 5-foot-11-inch, 254-pounder possesses a big, athletic frame and low center of gravity as a runner, and is a threat out of the backfield as a receiver. He adds an element of versatility to the Titans squad having served as a fullback, running back, H-back, tight end and on special teams during his time with the Alabama Crimson Tide.

#### **CAREER HIGHLIGHTS:**

- As a rookie in 2015, he played in all 16 games and scored a rushing touchdown and a receiving touchdown. Eight of his 12 touches resulted in first downs.
- Fowler won two national championships (2011, 2012) as a member of the Alabama football team.
- In 2014, Fowler's final year at Alabama, he helped open holes for a pair of Crimson Tide running backs to each amass more than 900 rushing yards.
   Derrick Henry collected 990 yards on 172 carries with 11 touchdowns and T.J. Yeldon posted 979 yards on 194 rushes with 11 scores.

#### **TITANS TIDBITS:**

- Fowler lists his mother, Dana, as the person that inspires him the most. When his brother, Joe, was accidentally shot and killed at a friend's house in 2007, she stayed strong and kept the family together.
- Fowler's nickname is "Nudie." His father gave it to him as a baby becuase he was always running around the house naked. Fowler has nicknamed his son, Jalston Jr., "Toodie."

#### **CAREER TRANSACTIONS:**

 The Mobile, Ala., native was selected by the Titans in the fourth round (108th overall) the 2015 NFL Draft.

#### **SEASON RECAPS:**

2016 (4/3): Registered his first career NFL start at fullback against Minnesota (9/11/16).

- Against Minnesota (9/11), made his first career start at fullback and saw action on special teams.
- At Detroit (9/18), started at fullback.
- Against Oakland (9/25), started at fullback and snared one reception for
- 14 yards during the Titans' touchdown drive.
- At Houston (10/2), played as a reserve at fullback.

2015 (16/0): Appeared in all 16 games at fullback as a rookie. Carried the ball seven times for 13 yards with a touchdown. Caught five passes for 44 yards with a touchdown. Eight of his 12 touches resulted in first downs. Registered five special teams tackles and a forced fumble on coverage units. Played in his first career NFL game at Tampa Bay (9/13/15). Tied for the team lead in special teams tackles twice in 2015 (at CLE, vs. BUF).

- At Tampa Bay (9/13), saw action as a reserve at fullback and on special teams in his Titans debut. Helped open holes for Titans rushers to gain 124 yards on the ground. Notched a special teams tackle on coverage units. Extended a scoring drive by recovering a Bishop Sankey fumble in the third quarter.
- At Cleveland (9/20), carried the ball once for three yards with a first down
  while hauling in a 19-yard reception. Collected a special teams tackle on
  coverage units. Set up the Titans' first touchdown with a 19-yard reception
  on a screen pass in the third stanza.
- Against Indianapolis (9/27), carried the ball four times for nine yards with his first career touchdown. Kept the Titans' scoring drive alive with a three-

yard plunge on fourth-and-one in the third quarter. Got the Titans to within two points with a one-yard touchdown plunge with 47 seconds left to play in the fourth quarter.

- Against Buffalo (10/11), collected a special teams tackle and forced fumble on coverage units. Stripped Denarius Moore on a punt return, and the fumble was recovered by Steve Johnson at the Bills' 39-yard line in the third quarter.
- Against Oakland (11/29), gave the Titans a 21-17 lead with a one-yard touchdown catch with less than five minutes to play in the fourth quarter.

#### **COLLEGE:**

- Played in 53 career games at Alabama serving as a fullback, running back, H-back, tight end and on special teams. Carried the ball 113 times for 755 yards and five touchdowns. Also caught 19 career passes with seven receiving touchdowns. Was a member of two national championship teams
- As a senior (2014), selected to the Senior Bowl and played in all 14 games with five starts. Notched 11 receptions for 129 yards and two touchdowns and had 12 rushes on the season for 69 yards. Had six first-down rushes and six first-down receptions, gaining a first down on 12 of his 23 touches. Was named Offensive Player of the Week three times (against Arkansas, Mississippi State and Auburn).
- As a junior (2013), played in all 13 games, after losing most of his sophomore season to an injured knee. Registered seven receptions for 15 yards with five going for touchdowns. His five receiving touchdowns were the second-highest total on the team. Rushed for 88 yards on 20 carries.
- As a redshirt junior (2012), played in two games and filled a myriad of roles in the Alabama offense before suffering a knee injury in the second half of the Western Kentucky game that ended his season. Had 85 rushing yards on 11 carries for a 7.7 yards per carry average. Also had one reception for six yards.
- As a sophomore (2011), played in 13 games as a reserve and gave Alabama a reliable option off the bench at running back. Backed up Trent Richardson and Eddie Lacy and finished with 385 yards on 56 carries, with four touchdowns. Averaged 6.9 yards per carry and converted 16 first downs rushing the football.
- As a freshman (2010), played in 11 games, earning time on special teams and at running back. Totaled two tackles and rushed the ball 14 times for 111 yards with a 36-yard touchdown.
- Graduated with a degree in human environmental science from Alabama in 2013. Received his master's degree in sport managament from Alabama in 2015.

#### PERSONAL:

- Splits time between Nashville and Mobile, Ala., with his two sons, Jalston Jr. and Jayce.
- Was a four-star running back out of Vigor High School. Was listed as the No. 2 fullback nationally by Scout.com and SuperPrep All-American. Was rated as the No. 9 player in Alabama by SuperPrep, the No. 10 prospect on The Mobile Press-Register's Elite 18 and the No. 3 player in the Birmingham News Super Senior postseason rankings.
- As a senior in 2009, was an Alabama Sports Writers Association Class 5A All-State selection and named a Birmingham News Super Senior. Was also an outstanding linebacker.
- Rushed for 1,182 yards and 25 touchdowns in 2008 and also caught 27 passes for 391 yards and a score while leading his Vigor team to the 2008 5A Alabama State Championship.
- List of favorites: (TV show) "SpongeBob SquarePants"; (movie) "Major Payne"; (actors) Damon Wayans and Denzel Washington; (childhood

sports hero) Terrell Davis; (childhood sports teams) Atlanta Falcons and Atlanta Braves; (video game) "NBA 2K"; (guilty pleasure) red velvet cake; and (food) Soul food and fried chicken.

- On Twitter: @jalstonfowler
- Born Jalston Demontrez Fowler, Sr. on July 26, 1990 in Mobile, Ala.

							J	<b>AL</b> S	<b>ST</b> (	NC	FO	W	LER	'S G/	AR	ΛE-	BY.	-GA	MI	Ε								
2015 Tenn	nessee Ti					HING					ECEIVI	NG		2016 Te	nnes	ssee Tit				RUS	SHING			ı		ECEIVI	NG	
Date	Орр	W/L	P/S	Att	Yds	Avg	Lg	TD	No	Yds	Avg	Lg	TD	Date		Орр	W/L	P/S	Att	Yds	Avg	Lg	TD	No	Yds	Avg	Lg	TD
Sept 13 (	@ TB	W	p	0	0	-	0	0	0	0	-	0	0	Sept 11		Min	L	S	0	0	-	0	0	0	0	-	0	0
Sept 20 @	@ Cle	L	p	1	3	3.0	3	0	1	19	19.0	19	0	Sept 18	@	Det	W	S	0	0	-	0	0	0	0	-	0	0
Sept 27	Ind	L	p	4	9	2.3	3	1	0	0	-	0	0	Sept 25		Oak	L	S	0	0	-	0	0	1	14	14.0	14	0
Oct 11	Buf	L	p	0	0	-	0	0	0	0	-	0	0	Oct 2	@	Hou	L	р	0	0	-	0	0	0	0	-	0	0
Oct 18	Mia	L	p	0	0	-	0	0	0	0	-	0	0	Oct 9	@	Mia												
Oct 25	Atl	L	р	0	0	-	0	0	0	0	-	0	0	Oct 16		Cle												
Nov 1	@ Hou	L	p	0	0	-	0	0	0	0	-	0	0	Oct 23		Ind												
Nov 8	@ NO	W	р	0	0	-	0	0	0	0	-	0	0	Oct 27		Jax												
Nov 15	Car	L	р	0	0	-	0	0	1	14	14.0	14	0	Nov 6	@	SD												
Nov 19 (	@ Jax	L	р	0	0	-	0	0	1	2	2.0	2	0	Nov 13		GB												
Nov 29	Oak	L	р	1	1	1.0	1	0	1	1	1.0	1t	1	Nov 20	@	Ind												
Dec 6	Jax	W	р	0	0	-	0	0	0	0	-	0	0	Nov 27	@	Chi												
Dec 13 (	@ NYJ	L	р	0	0	-	0	0	0	0	-	0	0	Dec 11		Den												
Dec 20 (	@ NE	L	p	1	0	0.0	0	0	1	8	8.0	8	0	Dec 18	@	KC												
Dec 27	Hou	L	р	0	0	-	0	0	0	0	-	0	0	Dec 24	@	Jax												
Jan 3	@ Ind	L	р	0	0	-	0	0	0	0	-	0	0	Jan 1		Hou												
Totals		3-13	16/0	7	13	1.9	3	1	5	44	8.8	19	1	Totals			1-3	4/3	0		-	0	0	1	14	14.0	14	0
														1														

				JALS1	ON F	OWLE	R'S N	FL STA	TISTIC	S				
REGU	LAR SEASON				RUSI	HING				RECE	IVING			
Year			GS	No	Yds	Avg	Lg	TD	Att	Yds	Avg	Lg	TD	
2015	Tennessee	16	0	7	13	1.9	3	1	5	44	8.8	19	1	
2016	Tennessee	4	3	0	0	-	0	0	1	14	14.0	14	0	
NFL To	otals	20	3	7	13	1.9	3	1	6	58	9.7	19	1	

#### Single-Game Highs

Rushes - 4 vs. Indianapolis (9/27/15)

Rushing Yards - 9 vs. Indianapolis (9/27/15)

Long Rush - 3 (Twice, last vs. Indianapolis 9/27/15)

Rushing Touchdown - 1 vs. Indianapolis (9/27/15)

Receptions - 1 (Six times, last vs. Oakland 9/25/16)


Receiving Yards - 19 at Cleveland (9/20/15) Long Reception - 19 at Cleveland (9/20/15)

Receiving Touchdown - 1 vs. Oakland (11/29/15)

#### **Additional Statistics**

Fumble Recoveries - 1 (2015) Forced Fumble - 1 (2015)

Special Teams Tackles - 5 (2015)



## 22 DERRICK HENRY

RUNNING BACK • 6'3" • 247 LBS • COLLEGE: ALABAMA

ACQUIRED: 2ND ROUND - 2016 • NFL EXPERIENCE (NFL/TITANS): ROOKIE

HOMETOWN: YULEE, FLA.

GAMES PLAYED/GAMES STARTED: 4/1 (PLAYOFFS: 0/0)

PRO: The Titans selected Heisman Trophy winner Derrick Henry in the second round of the 2016 NFL Draft out of the University of Alabama. The 6-foot-3-inch, 247-pounder is a powerful, downhill runner who displays tremendous speed and balance. He has the uncanny ability to find the end zone having scored 45 combined touchdowns in three seasons with the Crimson Tide. At Alabama, he set numerous school and SEC records while leading his team to a National Championship in 2015.

#### **CAREER HIGHLIGHTS:**

- Despite playing just three seasons and not seeing extensive action in his first campaign at Alabama, Henry finished his career as the school's all-time rushing leader with 3,591 yards.
- As a senior in 2015, Henry claimed the Heisman Trophy and led his team to the College Football Playoff National Championship. He also won the Doak Walker and Maxwell Award and was selected as the Walter Camp Player of the Year after rushing for an Alabama and Southeastern Conference record 2,219 yards.
- Henry's career high in rushing at Alabama was 271 yards at Auburn on Nov. 28, 2015.

#### **TITANS TIDBITS:**

- In high school, Henry broke the 51-year-old national high school rushing record with 12,124 yards after compiling 4,261 rushing yards as a senior.
- Henry sealed an Iron Bowl victory with an epic, career-best 271 rushing yards against the Tigers. He put the Crimson Tide on his back by carrying the ball a school-record 46 times. His 271 rushing yards were 11 more yards than Auburn had in total offense (260). He ended the game with 14 consecutive rushes to run out the clock.
- Henry says his grandmother Gladys Henry has served as a key inspirational piece during his career. He has a portrait tattoo of her on his chest.
- Henry has been growing out his hair since he was in elementary school.

#### **CAREER TRANSACTIONS:**

• The Yulee, Fla., native was selected by the Titans in the second round (45th overall) the 2016 NFL Draft.

#### **SEASON RECAPS:**

**2016** (4/1): Appeared in his first career NFL game and started at running back against Minnesota (9/11/16).

- Against Minnesota (9/11), made his NFL debut and started in a tworunning back set. Carried the ball five times for three yards and caught two passes for 41 yards. Set up the Titans' opening field goal by hauling in his first career reception and reversing field for a 29-yard gain in the first quarter.
- At Detroit (9/18), played as a reserve at running back and rushed nine times for 40 yards. Caught one pass for nine yards. Extended the Titans' first scoring drive with a five-yard jaunt on third-and-one late in the opening stanza
- Against Oakland (9/25), saw action as a reserve at running back and rushed 10 times for 45 yards.
- At Houston (10/2), played limited snaps as a reserve at running back and carried the ball three times for nine yards.

#### COLLEGE:

• In three seasons at Alabama (2013-15), Henry played in 39 games and totaled 602 carries for a school-record 3,591 yards and 42 rushing

touchdowns and added 285 yards on 17 career receptions with three receiving scores. Henry won numerous awards including the Heisman Trophy, the Doak Walker Award, Walter Camp Award, and Maxwell Award. During Alabama's victory over Clemson in the 2016 College Football Playoff National Championship, he broke Shaun Alexander's record for most career rushing yards in Alabama history.

AS A JUNIOR (2015), claimed the Crimson Tide's second Heisman Trophy and led his team to the College Football Playoff National Championship. Also won the Doak Walker and Maxwell Award and was selected as the Walter Camp Player of the Year. Named a unanimous first team All-American and first team All-SEC by the league's coaches and the Associated Press. Selected as the SEC Offensive Player of the Year by both outlets. Rushed for a school- and Southeastern Conference record 2,219 yards, which led the nation and was the fifth most in a single-season by an FBS player in college football history. Averaged 147.9 yards per game, which was second in the country. His 28 rushing touchdowns were a national best and an SEC record, snapping Tim Tebow and Tre Mason's old mark of 23. Led the SEC in rushing in conference games with a 179.2 yards per game average, including 13 touchdowns. Had multiple rushing touchdowns in nine games and set the Alabama single-season record with 10 100-yard rushing games and four 200-yard games, which broke Bobby Humphrey's school record (3) set in 1986. Only the third running back in SEC history (Herschel Walker and Bo Jackson) to have four 200yard games in a single season. Set the school record with 11 consecutive games with a rushing touchdown and finished his career 20 straight, which was the most in the SEC history. Caught 11 passes for 91 yards. Accounted for a team-high 109 first down rushes on a school-record 395 carries. Was a five-time SEC Offensive Player of the Week (Wisconsin, Georgia, Texas A&M, Mississippi State and Auburn).

- Against Wisconsin (9/5), rushed for a then-career-high 147 yards and three touchdowns on just 13 carries in the season opener. The scoring plays came on runs of 37, 56 and two yards.
- At Texas A&M (10/17), had a new career high for rushing yards by the end of the first quarter on his way to 236 yards on 32 carries. Added two touchdowns and caught one pass for 18 yards.
- Against Louisiana State (11/7), gashed the Tigers' defense for 210 yards on the ground on a then career-best 38 carries and three rushing touchdowns. Carried 10 times (13-play drive) on the Tide's final drive to run out the final 9:18 on the clock, accounting for 78 yards.
- At Mississippi State (11/14), cracked the 200-yard barrier for the second straight week and the third time this season with 204 yards on 22 carries and two touchdowns. Averaged 9.3 yards per carry and caught one pass. Had three explosive plays, including touchdown runs of 74 and 65 yards.
- At Auburn (11/28), produced another Heisman-worthy performance as he rushed his way past the Tigers on the Plains to the tune of 271 yards on the ground on a school-record 46 carries. Scored a touchdown on his 46th and final carry on a 25-yard jaunt that capped 14 straight rushes to end the game. Earned Walter Camp National Player of the Week honors and SEC Player of the Week accolades.
- Against Florida (12/5), named MVP of the SEC Championship Game as the Crimson Tide won its 25th SEC Championship. Rushed for 189 yards and one touchdown in a 29-15 win over the Gators. Had 10 first down rushes and three explosive plays of 12 yards or more. The game marked his school-record ninth 100-yard rushing game of the season.
- Against Clemson (1/11), rushed for 158 yards and three touchdowns as the Crimson Tide claimed a 45-40 victory to win the national championship.
   Carried 36 times, including a 50-yard touchdown scamper in the first quarter and then sealed the win with a one-yard plunge with 1:07 remaining

in the game.

- **AS A SOPHOMORE (2014)**, finished the year with 990 rushing yards on 172 carries with 11 rushing touchdowns. Had five receptions for 133 yards and two receiving touchdowns. Played in all 14 games with two starts and had 21 explosive rushes of 12 yards or more while converting 47 first downs, including four on third down. Three of his five receptions were explosive, taking screen passes 29, 41 and 52 yards.
- Against West Virginia (8/30), recorded his second straight 100-yard rushing performance and third of his career with 113 yards on 17 carries against the Mountaineers.
- Against Florida (9/20), notched his second 100-yard rushing effort of the season going for 111 yards on 20 carries against the Gators. Added one rushing touchdown and caught one screen pass and turned it into a 29-yard gain.
- Against Texas A&M (10/18), rushed 10 times for 70 yards and scored one touchdown on the ground and one in the air. Turned his only reception into a 43-yard touchdown and finished with 111 all-purpose yards.
- Against Western Carolina (11/22), made his first career start and gained 92 yards rushing and scored three touchdowns with two rushing and one receiving on a nine-yard catch.
- Against Missouri (12/6), ran for a then career-high 141 yards while matching his then career-high with 20 carries and scoring twice.
- Against Ohio State (1/1), rushed 13 times for 95 yards and one touchdown. Added two receptions for 54 yards, including a 52-yarder. Accounted for 149 all-purpose yards on 15 touches.
- AS A FRESHMAN (2013), as a true freshman saw action in 12 games and totaled 382 rushing yards on 35 carries for a 10.9 yards per carry average. Rushed 10 times (28.6 percent) for 12 yards or more while converting 17 first downs. Took his one pass reception to the end zone for a 61-yard catch and run in the Sugar Bowl. Contributed three tackles on special teams. Registered two 100-yard game (111 vs. Arkansas and 100 vs. Oklahoma).
- Against Arkansas (10/19), registered his first 100-yard rushing game, going for 111 yards on six carries against the Razorbacks. Broke loose for a season-long, 80-yard touchdown run. Converted two first downs and also forced a fumble of the opening kickoff of the second half, as the Tide recovered and turned the possession into a touchdown.
- Against Chattanooga (11/23), averaged 11 yards per carry, going for 66 yards on six totes. Scored one touchdown on a five-yard run in the second quarter
- Against Oklahoma (1/2), rushed for a game-high 100 yards on eight carries in the Sugar Bowl. Rushed for one touchdown on a 43-yard burst and turned the first reception of his career into a 61-yard touchdown. Totaled 161 all-purpose yards against the Sooners and also made a tackle on special teams.
- Arrived at Alabama as an early enrollee in January of 2013.
- · Majored in communications at Alabama.

#### PERSONAL:

• Single, splits time between Nashville and Yulee, Fla.

- Attended Yulee (Fla.) High School, where he was five-star prospect that was listed as the nation's No. 1 athlete and No. 4 running back prospect.
- Was a member of the 2012 All-USA Football Team, chosen by USA Today and also was named the 2012 Maxwell Football Club National High School Player of the Year.
- Broke Ken Hall's 51-year-old national high school rushing record with 12,124 yards after rushing for 4,261 yards as a senior in 2012. Was a Parade Magazine All-American and the publication's National Player of the Year.
- Played for the East squad in the U.S. Army All-American Bowl, rushing for 53 yards with a touchdown and a two-point conversion.
- Named MaxPreps National Player of the Year and first-team All-American after finishing his high school career with 153 rushing touchdowns, which ranks fifth all time, including 55 scores in 2012.
- Set the Florida high school record with a 510-yard performance against Jacksonville Jackson and averaged 9.2 yards per carry and 327.8 yards per game as a senior.
- Named 2012 first-team All-State selection by the Associated Press and was the Player of the Year on the All-First Coast team.
- Named the 2012 Columbus (Ohio) Touchdown Club National High School Player of the Year as a senior.
- As a junior (2011), rushed for 2,610 yards and 34 scores to earn first-team All-Coast honors from the Florida Times-Union.
- As a sophomore (2010) was named first-team All-Coast running back after rushing for 2,788 yards and 38 touchdowns while averaging 8.9 yards per attempt.
- · As a freshman (2009), rushed for 2,465 yards and 26 scores.
- Also played basketball and ran track (100, 400, 4x100, 4x400) in high school.
- As a standout track & field athlete, he competed as a sprinter and posted a personal-best time of 11.11 seconds in the 100-meter dash at the 2011 FHSAA 2A District 3 Championships, where he placed seventh.
- Follow Henry on Twitter at @kinghenry\_2.
- Follow Henry on Instagram at @last\_king\_2.
- Follow Henry on Snapchat at @Dhenryyyyy2.
- List of favorites: (movie) "Remember the Titans"; (musician) Kevin Gates; (place to get away) anywhere with his family; (food) wings; (athletes as a child) LaDainian Tomlinson and Eddie George; (sports teams as a child) New York Yankees, Los Angeles Lakers.
- Born Derrick Lamar Henry, Jr. on Jan. 4, 1994 in Yulee, Fla.

			D	ERRIC	CK HE	NRY'S	COLI	.EGE S	TATIS	TICS					
	RUSHING RECEIVING ear Team GP GS Att Yds Avg Lg TD No Yds Avg Lg TD														
Year	Team	GP	GS	Att	Yds	Avg	Lg	TD	No	Yds	Avg	Lg	TD		
2013	Alabama	12	0	35	382	10.9	80t	3	1	61	61.0	61t	1		
2014	Alabama	14	2	172	990	5.8	49	11	5	133	26.6	52	2		
2015	Alabama	15	15	395	2,219	5.6	74t	28	11	91	8.3	28	0		
Collec	e Totals	41	17	602	3,591	6.0	80t	42	17	285	16.8	61t	3		

#### Single-Game Highs

Rushing Attempts - 46 at Auburn (11/28/15)

Rushing Yards - 271 at Auburn (11/28/15) Long Rush - 80t vs. Arkansas (10/19/13)

Rushing Touchdowns - 3 (Four times, last vs. Clemson 1/11/16)

Receptions - 5 vs. Mississippi (9/19/15)

Receiving Yards - 61 vs. Oklahoma (1/2/14)

Long Reception - 61t vs. Oklahoma (1/2/14)

Receiving Touchdowns - 1 (Three times, last vs. Western Carolina 11/22/14)

#### **Additional Statistics**

Forced Fumble on Special Teams - 1 vs. Arkansas (10/19/13)

								E	E	R	ICK	H	ΕN	RY	'S GA	M	IE-E	BY-C	GAI	ME									
2016 Ten	nes	see Tita	ans			RUS	SHING				R	ECEIVI	NG		Nov 6	@	SD												
Date		Орр	W/L	P/S	Att	Yds	Avg	Lg	TD	No	Yds	Avg	Lg	TD	Nov 13		GB												
Sept 11		Min	L	S	5	3	0.6	5	0	2	41	20.5	29	0	Nov 20	@	Ind												
Sept 18	@	Det	W	р	9	40	4.4	9	0	1	9	9.0	9	0	Nov 27	@	Chi												
Sept 25		Oak	L	p	10	45	4.5	13	0	0	0	-	0	0	Dec 11		Den												
Oct 2	@	Hou	L	p	3	9	3.0	6	0	0	0	-	0	0	Dec 18	@	KC												
Oct 9	@	Mia													Dec 24	@	Jax												
Oct 16		Cle													Jan 1		Hou												
Oct 23		Ind													Totals			1-3	4/1	27	97	3.6	13	0	3	50	16.7	29	0
Oct 27		Jax													I														

				DER	RICK F	<b>IENR</b>	Y'S NI	L STA	TISTIC	S				
REGI	LAR SEASON				RUSI	HING				RECE	IVING			
Year	Team	GP	GS	No	Yds	Avg	Lq	TD	Att	Yds	Ava	Lq	TD	
2016	Tennessee	4	1	27	97	3.6	13	0	3	50	16.7	<b></b>	0	—
NFL T	otals	4	1	27	97	3.6	13	0	3	50	16.7	29	0	
Cim ada	Como Hinha													
Rushe	<del>e-Game Highs</del> es - <mark>10 vs. Oakl</mark> a		,					ptions - 2			,			
	ng Yards - <mark>45 vs</mark>							iving Yard						
_	Rush - 13 vs. O	akland	(9/25/1	6)			•	Reception	า - 29 vs.	Minneso	ota (9/11/	16)		
Touch	downs -						Toucl	ndowns -						



## 81 JOHNSON

WIDE RECEIVER • 6'3" • 229 LBS • COLLEGE: MIAMI (FLA.)
ACQUIRED: FREE AGENT - 2016 • NFL EXPERIENCE (NFL/TITANS): 14/1

HOMETOWN: MIAMI, FLA.

GAMES PLAYED/GAMES STARTED: 189/184 (PLAYOFFS: 4/4)



Pro Bowl: 2004, 2006, 2008, 2009, 2010, 2012, 2013

PRO: The Titans signed seven-time Pro Bowler Andre Johnson prior to 2016 training camp to bolster the wide receiving corps and provide veteran leadership. The 6-foot-3-inch, 229-pounder spent the first 12 seasons of his career as a member of the Houston Texans after being drafted in the first round of the 2003 NFL Draft. The University of Miami product spent the 2015 campaign as a member of the Indianapolis Colts. Johnson holds numerous league receiving records and ranks in the NFL's Top 10 all-time in both receptions and receiving yards.

#### **CAREER HIGHLIGHTS:**

- Johnson is a seven-time Pro Bowler (2004, 2006, 2008, 2009, 2010, 2012 and 2013), two-time Associated Press First Team NFL All-Pro choice (2008 and 2009) and two-time Associated Press Second Team NFL All-Pro selection (2006 and 2012).
- Johnson is the Houston Texans all-time leading receiver with 1,012 receptions for 13,597 yards and 64 touchdowns in 12 seasons.
- Johnson led the NFL in receptions in 2006 with 103 and again in 2008 with a career-high 115.
- Johnson led the NFL in receiving yards in 2008 with 1,575 and in 2009 with 1,569.
- Johnson is one-of-three players in modern NFL history to lead the league in receiving yards in back-to-back years and is one-of-three receivers to surpass 1,500 yards receiving in consecutive years.
- Johnson is one-of-two players (Marvin Harrison) to record four seasons of 100-plus receptions and 1,400-plus yards.
- Gained 461 yards receiving in two games (against Jacksonville, 11/17/12 and at Detroit, 11/22/12), the third-highest total in NFL history by a player in consecutive games.
- Became the second-fastest player to reach 1,000 catches in NFL history, doing so in his 168th career game, trailing only Marvin Harrison who reached the mark in 167 games.
- Johnson was also the second-fastest to reach 800 catches in NFL history (137 games), the second-fastest player to reach 700 receptions (120 games) and the third-fastest to 600 receptions (104) and 500 receptions (88).
- Johnson tied for the second-fastest player in NFL history to reach 13,000 receiving yards (160 games) and 12,000 receiving yards (146 games). Was the third-fastest player to surpass 11,000 receiving yards (136), the sixth-fastest player to reach 10,000 receiving yards (128 games) and 9,000 receiving yards (114) the eighth-fastest to 8,000 receiving yards (104) and is tied for the seventh-fastest to 7,000 receiving yards (93).
- Johnson holds the NFL record with 21 career games with 10-or-more receptions and 100-or-more receiving yards.
- Johnson has 10 games with at least 10 receptions and 150 yards receiving, tied with Pro Football Hall of Famer Jerry Rice for the most in NFL history.

#### **TITANS TIDBITS:**

• In 2003, he founded the Andre Johnson Foundation for children and teens growing up in single-parent homes.

#### **CAREER TRANSACTIONS:**

- The Miami, Fla., native was originally selected by the Houston Texans in the first round (third overall) of the 2003 NFL Draft.
- Released by the Texans on March 9, 2015.
- Signed by the Indianapolis Colts as a free agent on March 11, 2015.
- Released by the Colts on March 9, 2016.

• Signed by the Titans as a free agent on July 30, 2016.

#### **SEASON RECAPS:**

**2016 (4/1 - Tennessee):** Has led the team in receptions once in 2016 (at HOU).

- Against Minnesota (9/11), made his Titans debut as a reserve at wide receiver and hauled in three receptions for 30 yards.
- At Detroit (9/18), saw action as a reserve at wide receiver and caught the game-winning touchdown pass. Gave the Titans a 16-15 lead by hauling in the game-winning, nine-yard score with an acrobatic catch in traffic on fourth-and-four with 1:13 remaining in the fourth quarter.
- Against Oakland (9/25), played as a reserve at wide receiver.
- At Houston (10/2), started at wide receiver and led the team with three receptions for 33 yards. Kept the Titans' third-quarter scoring drive alive with a 20-yard catch over the middle on third-and-six.

**2015** (16/14 - Indianapolis): Played in 16 games with 14 starts at wide receiver and totaled 41 receptions for 503 yards and four touchdowns.

- At Houston (10/8), finished with six catches for 77 yards and two touchdowns. With six receptions, passed Isaac Bruce for the eighth-most catches in NFL history. Caught two touchdown receptions, marking the 11th multiple-touchdown game of his career.
- At Carolina (11/2), led the team with 81 yards on four receptions and added one touchdown. Cut the Panthers lead to 23-13 with his 18-yard touchdown reception in the fourth quarter. It was his third touchdown of the season and the 67th of his career.
- Against Houston (12/20), finished with three catches for 32 yards. He reached 14,000 receiving yards for his career and became the 10th player in NFL history to reach the milestone. He also passed James Lofton (14,004) for the ninth-most receiving yards in NFL history.
- Against Tennessee (1/3), started at wide receiver and tallied four catches for 46 yards and one touchdown. Gave the Colts a 20-14 lead with his 18-yard touchdown reception with 19 seconds remaining in the second quarter. The touchdown was Johnson's fourth of the season and the 68th of his career.

**2014 (15/15 - Houston):** Started all 15 games he played in and totaled 85 receptions for 936 yards and three touchdowns. Posted his seventh season with at least 80 receptions. He became the 11th player in NFL history with at least seven seasons of 80-or-more catches.

- Against Washington (9/7), hauled in six passes for 93 yards.
- At Dallas (10/5), became the second-fastest player in NFL history to reach 950 career receptions. He reached the mark in his 159th career game, one game shy of Marvin Harrison, who reached the milestone in his 158th career game. Moved into 11th place on the all-time receptions list. Passed Andre Reed (951 from 1985-00). Finished the game with five receptions for 58 yards.
- Against Indianapolis (10/9), became the second-fastest player in NFL history to surpass 13,000 yards receiving in his career on a nine-yard pass from Ryan Fitzpatrick in the second quarter, doing so in his 160th career game. Only Hall of Famer Jerry Rice reached the milestone faster, doing so in 154 games. Became the 15th player in NFL history to surpass 13,000 receiving yards. Finished the game with seven catches for 99 yards and his first touchdown of the season.
- Against Cincinnati (11/23), passed Randy Moss (982) for 10th on the alltime receptions list with a 14-yard reception in the first quarter.
- Against Tennessee (11/30), had seven receptions for 53 yards and a touchdown. Tied Arian Foster as the franchise all-time leader with 63 career

touchdowns.

Against Jacksonville (12/28), had 100 receiving yards in a game for the
first time in 2014 and 51st time in his career. Finished with 10 receptions
for 134 yards and a touchdown. Has more 100-yard receiving games than
any other active player and tied Terrell Owens for the fourth-most in NFL
history. Extended his NFL record of games with at least 10 catches and
100 yards to 21.

**2013 (16/16 - Houston):** Started in all 16 games and finished with 109 receptions (third in NFL) for 1,407 yards receiving (seventh in NFL) and five touchdowns to earn his seventh career Pro Bowl selection.

- At San Diego (9/9), recorded 12 receptions for 146 yards, his 18th game with at least 10 receptions and 100 yards receiving (most in NFL history).
- Against Seattle (9/29), caught nine receptions for 110 yards, his 46th 100-yard receiving game.
- Against Indianapolis (11/3), recorded nine receptions for 229 yards and a career and franchise-high three touchdowns. Also tied for second-fastest player to reach 12,000 yards receiving (146 games). It was also his third career 200-yard receiving game and his 47th 100-yard game.
- Against Oakland (11/17), caught 10 passes for 116 yards.
- Against New England (12/1), posted eight receptions for 121 yards to become the second-fastest and 15th overall player in NFL history to reach 900 career receptions.
- At Jacksonville (12/5), caught a season-high 13 receptions for 154 yards and tied Jerry Rice for most games in NFL history with at least 10 catches and 150 yards receiving (10).
- At Tennessee (12/29), caught six passes for 49 yards to surpass 1,400 yards for the season and join Marvin Harrison as the only other player in NFL history to record four seasons of 100-plus receptions and 1,400-plus yards.

2012 (16/16, 2/2 - Houston): Started all 16 games and set a career-high in receiving yardage, finishing second in NFL with 1,598 yards, while his 112 receptions were the second-most of his career. Joined Jerry Rice (four) and Marvin Harrison (three) as the only players in NFL history to surpass 1,500 yards receiving three or more times in a career. Was an offensive team captain who earned second-team All-Pro honors and was named to his sixth Pro Bowl. Named AFC Offensive Player of the Month for the month of November.

- Against Miami (9/9), had eight receptions for 119 yards and a touchdown in the season opener.
- At Denver (9/23), had a 60-yard reception for a first quarter touchdown and a crucial fourth-quarter third-down catch to clinch the victory.
- Against Green Bay (10/14), surpassed 10,000 career yards receiving on his seventh catch of the game.
- Against Buffalo (11/4), caught eight passes for 118 yards, surpassing 100 yards receiving for the 40th time in his career.
- Against Jacksonville (11/18), set career highs and franchise records, catching 14 passes for 273 yards including the game-winning, 48-yard touchdown in overtime.
- At Detroit (11/22), surpassed 1,000 yards receiving for the sixth time in his career, catching nine passes for 188 yards.
- Against Indianapolis (12/16), led Texans receivers with 11 receptions for 151 yards and a touchdown.
- At Indianapolis (12/30), led Texans receivers with 12 receptions for 141 vards
- Against Cincinnati (1/5), caught four passes for 62 yards in the AFC Wild Card Playoff.
- At New England (1/13), had nine receptions for 95 yards in AFC Divisional Playoff

**2011** (7/7, 2/2 - Houston): Started seven games and finished with 33 receptions for 492 yards and two touchdowns. Was inactive for nine games due to a hamstring injury.

- Against Indianapolis (9/11), led all Texans receivers with seven receptions for 95 yards and a touchdown.
- At Miami (9/18), caught seven passes for 93 yards including a 23-yard fourth quarter touchdown to put the game out of reach.
- At Jacksonville (11/27), returned to the lineup and caught two passes for 22 yards, including the 700th of his career on an eight-yard reception in the third quarter.
- Against Atlanta (12/4), led all Texans receivers with four receptions for 97

yards before leaving the game due to a hamstring injury.

- Made his postseason debut after having more career receptions (706) and receiving yards (9,656) than any player in NFL history to have not played in the playoffs.
- Against Cincinnati (1/7), caught five passes for a game-high 90 yards and a 40-yard touchdown in AFC Wild Card Playoff.
- At Baltimore (1/15), recorded eight receptions for 111 yards in AFC Divisional Playoff.

**2010 (13/13 - Houston):** Started all 13 games he played in and recorded his third consecutive 1,000-yard season, finishing with 1,216 yards on 86 receptions and eight touchdowns. Earned his fifth Pro Bowl selection, but did not play due to injury. Was inactive for three games.

- At Washington (9/19), led the team in receiving with 12 receptions for 158 yards and a crucial fourth-quarter touchdown.
- Against New York Giants (10/10), led the offense with five receptions for 95 yards.
- Against Kansas City (10/17), caught eight passes for 138 yards and the game-winning touchdown.
- At Indianapolis (11/1), caught seven passes for 106 yards and a touchdown.
- At Jacksonville (11/14), led all Texans receivers with nine receptions for 146 yards and a touchdown.
- Against Tennessee (11/28), became the first player in NFL history to catch 60 passes in each of his first eight seasons when he caught nine passes for 56 yards and a touchdown.
- At Philadelphia (12/2), led Texans receivers with six receptions for 149 yards.
- Against Baltimore (12/13), caught nine passes for his second straight 140yard game and scored two touchdowns.
- At Tennessee (12/19), caught the 50th touchdown of his career as one of his six receptions resulting in a total of 58 yards.

**2009 (16/16 - Houston):** Started all 16 games and earned first-team All-Pro honors for the second consecutive year and was named to the Pro Bowl for the fourth time. Led the NFL with 1,569 yards receiving on 101 receptions while also scoring a career-high nine touchdowns. Registered his third career 100-catch season and his fourth 1,000-yard season.

- At Tennessee (9/20), tied a career-high with two touchdown receptions and caught 10 passes for 149 yards, including the 500th reception of his career, making him the second-fastest player to reach 500 receptions.
- At Arizona (10/11), posted eight receptions for 101 yards and two touchdowns.
- At Cincinnati (10/18), notched his second consecutive 100-yard game with 135 yards on eight receptions.
- At Jacksonville (12/6), caught seven passes for 99 yards and his sixth touchdown of the season.
- Against Seattle (12/13), caught 11 passes for 193 yards and two touchdowns, including a 64-yard touchdown reception on the game's very first play.
- At St. Louis (12/20), caught nine passes for 196 yards becoming only the second player in NFL history to have back-to-back 190-yard games.
- At Miami (12/27), became only the second player in NFL history to have back-to-back seasons with 1,500 yards receiving when he caught five passes for 71 yards and a career high ninth touchdown of the season.

**2008** (16/16 - Houston): Started all 16 games and earned first-team All-Pro recognition along with being named to his third Pro Bowl. Led the league in both receptions (115) and yards (1,575). His 115 receptions were the third-most in the NFL since 2000. Caught 10 or more passes in seven games, the most by a receiver in a single season in NFL history and recorded eight 100-yard games. Topped 100 yards receiving in four consecutive games in the month of October while catching 10 or more passes in four straight games for the first time in his career. His 41 catches in October were the second-most by an NFL receiver in that month since the AFL-NFL merger in 1970.

- At Pittsburgh (9/7), caught 10 passes for 112 yards, marking his third-straight season opener with 100 yards.
- Against Miami (10/12), caught 10 passes for 178 yards and one touchdown, including the 400th reception of his career on a four-yard gain in the second quarter.
- Against Detroit (10/19), posted his third consecutive 100-yard game and

fourth of the season with 141 yards on 11 catches.

- Against Cincinnati (10/26), recorded his fourth consecutive 100-yard game and fifth of the season with 11 receptions for 143 yards.
- At Cleveland (11/23), caught 10 passes for 116 yards.
- Against Jacksonville (12/1), surpassed Domanick Williams for the franchise record for career touchdowns with his 29th while making seven receptions for 75 yards.
- At Green Bay (12/7), topped 6,000 career receiving yards with an 11-yard touchdown catch in the fourth quarter.
- Against Tennessee (12/14), finished with 11 receptions for a then franchise-record 207 receiving yards.
- Against Chicago (12/28), caught 10 passes for 148 yards and two touchdowns.

**2007 (9/9 - Houston):** Started in nine games and amassed 60 receptions for 851 yards and eight touchdowns. Was inactive for seven games with a knee injury.

- Against Kansas City (9/9), had a career-long 77-yard touchdown catch in the opener.
- At Carolina (9/16), registered seven receptions for 120 yards and two touchdowns.
- Against New Orleans (11/18), returned to action and recorded six receptions for 120 yards, including a 73-yard touchdown catch.
- At Tennessee (12/2), recorded his fourth 100-yard game of the season with nine receptions for 116 yards and a 28-yard touchdown catch.
- Against Denver (12/13), caught his seventh touchdown of the season, along with six receptions for 86 yards.
- At Indianapolis (12/23), had seven catches for 74 yards and his eighth touchdown of the season.

**2006 (16/16 - Houston):** Started all 16 games and led the NFL with 103 receptions and had 1,147 yards receiving. Tied for the team lead with five touchdown catches. His 65 catches in the first eight games of the season ranked as the third-most in NFL history.

- Against Philadelphia (9/10), caught six passes for 101 yards.
- Against Washington (9/24), had season highs of 11 receptions for 152 yards and his 53-yard reception in the first quarter set up Houston's first score.
- Against Miami (10/1), earned AFC Player of the Week honors with a ninecatch, 101-yard performance.
- Against Indianapolis (12/24), made a 17-yard reception inside the last two minutes to set up Kris Brown's 48-yard field goal as time expired to give Houston the 27-24 win.

**2005 (13/13 - Houston):** Started 13 games and made 63 catches for 688 yards and two touchdowns. Was inactive for three contests.

- At Jacksonville (11/6), had nine catches for 91 yards to lead the Texans in his first game back from a calf injury.
- Against St. Louis (11/27), matched a single-game-high 12 receptions for a season-high 159 yards and one score.
- Against Jacksonville (12/24), caught seven passes for 119 yards, including a season-long 53-yard touchdown catch.

**2004 (16/16 - Houston):** Started all 16 games, leading club in receptions (79), receiving yards (1,142), touchdown receptions (six) and had four 100-yard receiving games, breaking his own record (three, 2003).

- Was selected to his first Pro Bowl. Was the second-youngest member of AFC Pro Bowl squad (LB Terrell Suggs, Ravens) and the youngest AFC offensive selection.
- Against Oakland (10/3), paced the team with six catches for 115 yards and a score, helping the Texans win consecutive games for the first time.
- Against Minnesota (10/10), set team and personal marks with 12 catches for 170 yards and also made two touchdown receptions.
- Against Green Bay (11/21), hauled in six passes for 107 yards including a 49-yard catch.
- At N.Y. Jets (12/5), posted seven receptions for 125 yards, becoming the first Texans receiver to eclipse the 1,000-yard receiving mark in a season.

2003 (16/16 - Houston): Started all 16 games, recording at least one catch in each contest. Led the team with 66 catches for 976 yards (14.8 avg.) and four touchdowns.

- Named NFL Rookie of the Week twice after his performances in Week 4 and Week 11.
- At Miami (9/7), made his NFL debut in a season-opening win, snagging a team-high six receptions for 76 yards.
- Against Kansas City (9/21), caught a game-high seven passes for 102 yards and scored first two career touchdowns, tying the club's single-game record.
- At Buffalo (11/16), made four receptions for a season-best 122 yards (30.5 avg.) in win.
- Against Tennessee (12/21), posted his third 100-yard receiving game of the season when he caught five balls for a game-high 108 yards.

#### **COLLEGE:**

- Played three season at Miami (Fla.) and amassed 92 receptions for 1,831 yards (19.9 avg.) and 20 touchdowns ranking fifth on the school's all-time receiving yards list. Added 11 receptions for 253 yards and two touchdowns in two Bowl games.
- Only Michael Irvin (26) and Lamar Thomas (23) had more career touchdown grabs at Miami.
- Earned First Team All-Big East honors and Third Team Associated Press All-America honors as a sophomore.
- Became just the second Hurricane player to crack the single-season 1,000-yard receiving barrier (Eddie Brown, 1,114 yards, 1984) during his junior season.
- Helped Miami win their first national title in 10 years as a sophomore, catching 37 passes for 682 yards (18.4 avg.) and career-best 10 touchdowns.
- Was the 2002 Rose Bowl Co-Player of the Game when he caught seven passes for 199 yards and two touchdowns.
- Also an elite collegiate sprinter, winning 2002 Big East Conference titles in the indoor 60 meter and outdoor 100 meter.

#### PERSONAL:

- Was a Parade All-America selection as a senior at Miami (Fla.) Senior High School where he caught 31 passes for 908 yards and 15 touchdowns in his senior season for the Stingarees.
- · Also lettered in track and basketball.
- Served as the Grand Marshal of the 2012 Houston Livestock and Rodeo Show Downtown Parade.
- Follow Johnson on Twitter at @johnson80.
- Follow Johnson on Instagram at @ajohnson1500.
- Born Andre Lamont Johnson on July 11, 1981 in Miami, Fla.

						AND	RE J	OHN	SON	S GA	M	E-B\	Y-G/	ME					
2003 Hou	uston	Texans			R	ECEIVING				Dec 10		Ten	L	S	7	68	9.7	21	0
Date		Орр.	W/L	P/S	No	Yds	Avg	Lg	TD	Dec 17	@	NE	L	S	5	28	5.6	9	0
Sept 7	@	Mia	W	S	6	76	12.7	28	0	Dec 24		Ind	W	S	4	48	12	17	0
Sept 14	@	NO KC	L	S S	5 7	71 102	14.2 14.6	20 43t	0 2	Dec 31 Totals		Cle	W 6-10	S 16/16	2 103	12 1,147	6 11.1	8 <b>53</b>	0 <b>5</b>
Sept 21 Sept 28		Jax	W	S	8	97	12.1	24	0	Totals			0-10	10/10	103	1,177	11.1	33	J
Oct 12	@	Ten	L	S	2	49	24.5	33	0	2007 Hoι	ıston .	Texans			F	RECEIVING			
Oct 19		NYJ	L	S	3	71	23.7	37	0	Date		Орр.	W/L	P/S	No	Yds	Avg	Lg	TD
Oct 26	@	Ind	L	S	4	29	7.3	13	0	Sept 9		KC	W	S	7	142	20.3	77t	1
Nov 2 Nov 9	@	Car Cin	W	S S	4	64 30	16 10	35 17	0	Sept 16 Nov 18	@	Car NO	W	S S	7 6	120 120	17.1 20	33 73t	2 1
Nov 16	@	Buf	W	S	4	122	30.5	46t	1	Nov 25	@	Cle	Ľ	S	3	37	12.3	18	0
Nov 23		NE	L	S	4	37	9.3	12	1	Dec 2	@	Ten	L	S	9	116	12.9	28t	1
Nov 30		Atl	W	S	1	30	30	30	0	Dec 9		TB	W	S	9	82	9.1	17	1
Dec 7 Dec 14	@ @	Jax TB	L	S S	1 4	11 28	11 7	11 10	0	Dec 13 Dec 23	@	Den Ind	W L	S S	6 7	86 74	14.3 10.6	28 18	1 1
Dec 14	œ	Ten	L	S	5	108	21.6	42	0	Dec 23	<u>@</u>	Jax	W	S	6	74	12.3	17	0
Dec 28		Ind	L	S	5	51	10.2	18	0	Totals			6-3	9/9	60	851	14.2	77t	8
Totals			5-11	16/16	66	976	14.8	46t	4	2000 11	unt - · ·	Tava:: -				DECEMBIO			
2004 Hou	uston	Texans			R	ECEIVING				2008 Hoι Date	iston	Texans Opp.	W/L	P/S	No I	RECEIVING Yds	Avg	Lg	TD
Date		Орр.	W/L	P/S	No	Yds	Avg	Lg	TD	Sept 7	@	Pit	L	S	10	112	11.2	24	0
Sept 12		SD	L	S	4	58	14.5	17	0	Sept 21	@	Ten	L	S	2	29	14.5	16	0
Sept 19	@	Det	L	S	3	86	28.7	54t	1	Sept 28	@	Jax	L	S	3	38	12.7	21	0
Sept 26 Oct 3	@	KC Oak	W	S S	4 6	96 115	24 19.2	46 33	0 1	Oct 5 Oct 12		Ind Mia	L W	S S	9 10	131 178	14.6 17.8	39 61	1
Oct 10		Min	Ľ	S	12	170	14.2	36	2	Oct 19		Det	W	S	11	141	12.8	18	0
Oct 17	@	Ten	W	S	4	66	16.5	29	0	Oct 26		Cin	W	S	11	143	13	27	0
Oct 31	_	Jax	W	S	9	74	8.2	26	0	Nov 2	@	Min	L	S	4	62	15.5	23	1
Nov 7 Nov 14	@ @	Den Ind	L	S S	3 6	28 59	9.3 9.8	13 25	0	Nov 9 Nov 16	@	Bal Ind	L L	S S	7 4	66 55	9.4 13.8	20 19	0
Nov 14	œ	GB	L	S	6	107	17.8	49	0	Nov 23	@	Cle	W	S	10	116	11.6	22	0
Nov 28		Ten	W	S	4	34	8.5	11t	1	Dec 1		Jax	W	S	7	75	10.7	31t	1
Dec 5	@	NYJ	L	S	7	125	17.9	37	0	Dec 7	@	GB	W	S	4	55	13.8	20	1
Dec 12	@	Ind	L W	S	3	34	11.3	13	0	Dec 14	@	Ten	W	S	11 2	207	18.8	65	1
Dec 19 Dec 26	@ @	Chi Jax	W	S S	2 4	31 46	15.5 11.5	26 16	0 1	Dec 21 Dec 28	@	Oak Chi	L W	S S	10	19 148	9.5 14.8	12 43t	0 2
Jan 2		Cle	Ľ	S	2	13	6.5	8	0	Totals		· · · ·	8-8	16/16	115	1,575	13.7	65	8
Totals			7-9	16/16	79	1,142	14.5	54t	6	2000 11-		T			,	DECENTING.			
2005 Hou	uston	Texans			R	ECEIVING				2009 Hou Date	iston	Opp.	W/L	P/S	No	RECEIVING Yds	Avg	Lg	TD
Date		Орр.	W/L	P/S	No	Yds	Avg	Lg	TD	Sept 13		NYJ	L	S	4	35	8.8	17	0
Sept 11	@	Buf	L	S	3	18	6	11	0	Sept 20	@	Ten	W	S S	10 4	149	14.9	72t	2
Sept 18 Oct 2	@	Pit Cin	L L	S S	4 3	20 38	5 12.7	6 16	0	Sept 27 Oct 4		Jax Oak	L W	S	2	86 66	21.5 33	25 62	0
Oct 9	0	Ten	Ĺ	S	0	0	-	-	0	Oct 11	@	Ari	L	S	8	101	12.6	21	2
Nov 6	@	Jax	L	S	9	91	10.1	18	0	Oct 18	@	Cin	W	S	8	135	16.9	59	0
Nov 13	@	Ind	L	S	4	42	10.5	14	0	Oct 25	@	SF	W	S	2	62	31 10.5	44	0
Nov 20 Nov 27		KC StL	L	S S	6 12	50 159	8.3 13.3	13 33	0 1	Nov 1 Nov 8	@ @	Buf Ind	W	S S	6 10	63 103	10.5 10.3	18 24	0
Dec 4	@	Bal	Ĺ	S	4	70	17.5	24	0	Nov 23	۳	Ten	Ĺ	S	4	78	19.5	49	1
Dec 11	@	Ten	L	S	3	27	9	16	0	Nov 29		Ind	L	S	5	67	13.4	21	0
Dec 18		Ari	W	S	7	51	7.3	11	0	Dec 6	@	Jax	L	S	7	99	14.1	53	1
Dec 24 Jan 1	@	Jax SF	L	S S	7 1	119 3	17 3	53t 3	1 0	Dec 13 Dec 20	@	Sea StL	W	S S	11 9	193 196	17.5 21.8	64t 49	2
Totals	ঙ	UI	1-12	13/13	63	688	10.9	53t	2	Dec 27	@	Mia	W	S	5	71	14.2	25	1
		_			_					Jan 3		NE	W	S	6	65	10.8	22	0
2006 Hou Date	uston	Texans Opp.	W/L	P/S	R No	ECEIVING Yds	Avg	l۵	TD	Totals			9-7	16/16	101	1,569	15.5	72t	9
Sept 10		Phi	L	S S	6	101	16.8	<b>Lg</b> 44	0	2010 Hoι	ıston .	Texans			F	RECEIVING			
Sept 17	@	Ind	L	S	4	56	14	19	1	Date		Орр.	W/L	P/S	No	Yds	Avg	Lg	TD
Sept 24		Was	L	S	11	152	13.8	53	0	Sept 12	@	Ind	W	S	3	33	11	21	0
Oct 1 Oct 15	@	Mia Dal	W	S S	9 9	101 75	11.2 8.3	30 21	1 0	Sept 19 Sept 26	@	Was Dal	W	S S	12 4	158 64	13.2 16	34t 26	1 0
Oct 13	٣	Jax	W	S	8	106	13.3	35t	1	Oct 10		NYG	Ĺ	S	5	95	19	48	0
Oct 29	@	Ten	Ĺ	S	9	78	8.7	18	1	Oct 17		KC	W	S	8	138	17.3	44	1
Nov 5	@	NYG	,	S	9	83	9.2	22	0	Nov 1	@	Ind	L	S	7	106	15.1	28t	1
Nov 12 Nov 19	@	Jax Buf	W	S S	3 6	56 76	18.7 12.7	41 25	0	Nov 7 Nov 14	@	SD Jax	L	S S	4 9	41 146	10.3 16.2	17 60	0 1
Nov 19 Nov 26	@	NYJ	L	S	10	76 98	9.8	25 22	1	Nov 14 Nov 21	@	NYJ	L	S	4	32	8	20	0
Dec 3	@	Oak	W	S	1	9	9	9	0	Nov 28	_	Ten	W	S	9	56	6.2	21	1
										l									

					AN	IDRE	<b>JOHN</b>	NSO	N'S (	AME	-B	Y-G/	<b>AM</b>	E CO	NT.				
Dec 2	@	Phi	L	S	6	149	24.8	42	0	2014 Hou	ston	Texans				RECEIVING			
Dec 13		Bal	L	S	9	140	15.6	46t	2	Date		Орр.	W/L	P/S	No	Yds	Avg	Lg	TD
Dec 19	@	Ten	L	S	6	58	9.7	19	11	Sept 7		Was	W	S	6	93	15.5	23	0
Totals			4-19	13/13	86	1,216	14.1	60	8	Sept 14	@	Oak	W	S	6	74	12.3	20	0
2011 Hou	ıcton	Toyans			DE	CEIVING				Sept 21	@	NYG Buf	L W	S S	4	24 71	6 11.8	11 25	0
Date	151011	Opp.	W/L	P/S	No	Yds	Avg	Lg	TD	Sept 28 Oct 5	@	Dal	VV L	S	5	58	11.6	20	0
Sept 11		Ind	W	S	7	95	13.6	21	1	Oct 9	•	Ind	Ĺ	S	7	99	14.1	26	1
Sept 18	@	Mia	W	S	7	93	13.3	43	1	Oct 20	@	Pit	L	S	5	77	15.4	24	0
Sept 25	@	NO	L	S	7	128	18.3	48	0	Oct 26	@	Ten	W	S	7	55	7.9	13	0
Oct 2		Pit	W	S	4	36	9	13	0	Nov 2		Phi	L	S	2	12	6	9	0
Nov 27	@	Jax	W	S	2	22	11	14	0	Nov 16	@	Cle	W	S	7	68	9.7	16	0
Dec 4		Atl	W	S S	4	97	24.3	50	0	Nov 23		Cin	L W	S S	3 7	36 53	12	22 17	0 1
Jan 1 Totals		Ten	L 5-2	5 7/7	2 <b>33</b>	21 <b>492</b>	10.5 <b>14.9</b>	16 <b>50</b>	0 <b>2</b>	Nov 30 Dec 7	@	Ten Jax	W	S	4	17	7.6 4.3	19	0
Postseas	on		J-Z	1/1	33	432	17.3	30		Dec 21	•	Bal	W	S	6	65	10.8	35	0
Jan 7	•	Cin	W	S	5	90	18	40t	1	Dec 28		Jax	W	S	10	134	13.4	29	1
Jan 15	@	Bal	L	S	8	111	13.9	19	0	Totals			9-6	15/15	85	936	11.0	35	3
Totals			1-1	2/2	13	201	15.5	40t	1										
00/5::		_				OF11/11:0				2015 Indi	anapo			B/6		RECEIVING			
2012 Hou	iston		181/1	p/e	RE No	CEIVING	A	1 ~	TD	Date Sept 13	@	Opp. Buf	W/L L	<b>P/S</b> S	No 4	<u>Yds</u> 24	Avg 6	<b>Lg</b> 9	<b>TD</b> 0
Date Sept 9		Opp. Mia	W/L W	<b>P/S</b> S	NO 8	Yds 119	<b>Avg</b> 14.9	<b>Lg</b> 29	<u>TD</u> 1	Sept 13	w	NYJ	L	S	3	24 27	9	12	0
Sept 9	@	Jax	W	S	3	21	7	11	0	Sept 27	@	Ten	W	S	0	0	-	-	0
Sept 23	@	Den	W	S	2	72	36	60t	1	Oct 4		Jax	W	S	0	0	-	-	0
Sept 30	_	Ten	W	S	3	56	18.7	33	0	Oct 8	@	Hou	W	S	6	77	12.8	24	2
Oct 8	@	NYJ	W	S	1	15	15	15	0	Oct 18		NE	L	S	3	35	11.7	16	0
Oct 14		GB	L	S	8	75	9.4	15	0	Oct 25		NO	L	S	4	44	11	35	0
Oct 21		Bal	W	S	9	86	9.6	14	0	Nov 2	@	Car	L	p	4	81	20.3	30	1
Nov 4	@	Buf	W	S S	8 4	118	14.8	34	0	Nov 8	@	Den	W	S	0	0	- 12	- 12	0
Nov 11 Nov 18	@	Chi Jax	W	S	14	35 273	8.8 19.5	11 48t	0 1	Nov 22 Nov 29	@	Atl TB	W	p S	1	13 22	13 22	13 22	0
Nov 22	@	Det	W	S	9	188	20.9	43	0	Dec 6	@	Pit	L	S	2	44	22	28	0
Dec 2	@	Ten	W	S	5	56	11.2	21	0	Dec 13	@	Jax	L	S	3	19	6.3	8	0
Dec 10	@	NE	L	S	8	95	11.9	25	0	Dec 20		Hou	L	S	3	32	10.7	18	0
Dec 16		Ind	W	S	11	151	13.7	52	1	Dec 27	@	Mia	W	S	3	39	13	16	0
Dec 23		Min	L	S	7	97	13.9	19	0	Jan 3		Ten	W	S	4	46	11.5	18t	1
Dec 30	@	Ind	40.4	S	12	141	11.8	39	0	Totals			8-8	16/14	41	503	12.3	35	4
Totals Postseas	on		12-4	16/16	112	1,598	14.3	60t	4	2016 Ten	nacco	a Titane				RECEIVING			
Jan 5	OII	Cin	W	S	4	62	15.5	22	0	Date	116996	Opp.	W/L	P/S	No	Yds	Avq	Lg	TD
Jan 13	@	NE	Ľ	S	8	95	11.9	22	0	Sept 11		Min	L	p	3	30	10.0	16	0
Totals			1-1	2/2	12	157	13.1	22	0	Sept 18	@	Det	W	p	1	9	9.0	9t	1
										Sept 25		Oak	L	p	0	0	-	0	0
2013 Hou	iston			F / 6		CEIVING				Oct 2	@	Hou	L	S	3	33	11.0	20	0
Date Sont 0	@	Opp.	W/L	P/S	No 12	Yds	Avg	Lg 27	TD	Oct 9	@	Mia							
Sept 9 Sept 15	@	SD Ten	W	S S	12 8	146 76	12.2 9.5	27 21	0 0	Oct 16 Oct 23		Cle Ind							
Sept 15 Sept 22	@	Bal	VV I	S	o 5	36	9.5 7.2	12	0	Oct 27		Jax							
Sept 29	٠	Sea	Ĺ	S	9	110	12.2	17	0	Nov 6	@	SD							
Oct 6	@	SF	L	S	3	39	13	19	0	Nov 13		GB							
Oct 13		StL	L	S	7	88	12.6	19	0	Nov 20	@	Ind							
Oct 20	@	KC	L	S	4	89	22.3	42	0	Nov 27	@	Chi							
Nov 3	_	Ind	L	S	9	229	25.4	62t	3	Dec 11	6	Den							
Nov 10	@	Ari Oak	L	S	5 10	37 116	7.4	14	2	Dec 18	@	KC							
Nov 17 Nov 24		Oak Jax	L	S S	10 2	116 36	11.6 18	34 21	0 0	Dec 24 Jan 1	@	Jax Hou							
Dec 1		NE NE	I	S	8	121	15.1	29	0	Totals		i iou	1-3	4/1	7	72	10.3	20	1
Dec 5	@	Jax	Ĺ	S	13	154	11.8	27	0	. 5.0.0			. •	., .			. 0.0		·
Dec 15	@	Ind	L	S	4	18	4.5	9	0										
Dec 22		Den	L	S	4	63	15.8	33	0										
Dec 29	@	Ten	L	S	6	49	8.2	13	0										
Totals			2-14	16/16	109	1,407	12.9	62t	5	I									

				AND	RE JOI	INSO	n's N	FL STA	TISTIC	S				
REGU	LAR SEASON				REC	EIVING			_	RUSH	ING			
Year	Team	GP	GS	No	Yds	Avg	Lg	TD	Att	Yds	Avg	Lg	TD	
2003	Houston	16	16	66	976	14.8	46t	4	5	-10	-2.0	11	0	
2004	Houston	16	16	79	1,142	14.5	54t	6	4	12	3.0	14	0	
2005	Houston	13	13	63	688	10.9	53t	2	6	10	1.7	5	0	
2006	Houston	16	16	103	1,147	11.1	53	5	3	14	4.7	18	0	
2007	Houston	9	9	60	851	14.2	77t	8	0	0	0.0	-	0	
2008	Houston	16	16	115	1,575	13.7	65	8	0	0	0.0	-	0	
2009	Houston	16	16	101	1,569	15.5	72t	9	2	10	5.0	7	0	
2010	Houston	13	13	86	1,216	14.1	60	8	2	10	5.0	7	0	
2011	Houston	7	7	33	492	14.9	50	2	1	8	8.0	8	0	
2012	Houston	16	16	112	1,598	14.3	60t	4	0	0	0.0	-	0	
2013	Houston	16	16	109	1,407	12.9	62t	5	0	0	0.0	-	0	
2014	Houston	15	15	85	936	11.0	35	3	0	0	0.0	-	0	
2015	Indianapolis	16	14	41	503	12.3	35	4	0	0	0.0	-	0	
2016	Tennessee	4	1	7	72	10.3	20	1	0	0	0.0	-	0	
NFL T	otals	189	184	1,060	14,172	13.4	77t	69	23	54	2.3	18	0	
POST	FL Totals OSTSEASON				REC	EIVING				RUSH	ING			
Year	Team	GP	GS	No	Yds	Avg	Lg	TD	Att	Yds	Avg	Lg	TD	
2011	Houston	2	2	13	201	15.5	40t	1	0	0	0.0	-	0	
2012	Houston	2	2	12	157	13.1	22	0	0	0	0.0	-	0	

#### **Single-Game Highs**

NFL Totals

Receptions - 14 vs. Jacksonville (11/18/12) Receiving Yards - 273 vs. Jacksonville (11/18/12) Long Reception - 77t vs. Kansas City (9/9/07)

Receiving Touchdowns - 3 vs. Indianapolis (11/3/13)

Rushing Attempts - 2 (Four times, last at Philadelphia 12/2/10)

25

358

14.3

40t

Rushing Yards - 18 vs. Buffalo (11/19/06) Long Rush - 18 vs. Buffalo (11/19/06)

#### **Playoff Single-Game Highs**


1

Receptions - 9 at New England (1/13/13) Receiving Yards - 111 at Baltimore (1/15/12) Long Reception - 40t vs. Cincinnati (1/7/12) Receiving Touchdowns - 1 vs. Cincinnati (1/7/12)

0

0.0

0



# 94 JOHNSON

DEFENSIVE LINEMAN • 6'4" • 314 LBS • COLLEGE: PENN STATE ACQUIRED: 2ND ROUND - 2016 • NFL EXPERIENCE (NFL/TITANS): ROOKIE

HOMETOWN: GALLOWAY, N.J.
GAMES PLAYED/GAMES STARTED: 1/0 (PLAYOFFS: 0/0)

PRO: The Titans selected Austin Johnson in the second round of the 2016 NFL Draft. The 6-foot-4-inch, 314-pound defensive lineman has the bulk and power to secure the middle of the defense as a nose tackle but also the versatility and movement skills to play other positions along the front. At Penn State, he appeared in 38 games with 28 starts over three seasons, including starts in every game during his final two campaigns. He gained the reputation there as a tenacious and relentless fighter in the trenches.

#### **CAREER HIGHLIGHTS:**

- Johnson's 78 tackles as a junior in 2015 ranked second among defensive linemen in FBS and were the most by a Penn State defensive lineman since Jimmy Kennedy (87) in 2002.
- Against San Diego State on Sept. 26, 2015, he returned a fumble 71 yards for his first career touchdown (high school or college).
- Against Michigan on Oct. 12, 2013, he helped the Nittany Lions win in four overtimes against the Wolverines.

#### **TITANS TIDBITS:**

- When Johnson was drafted by the Titans, he became a teammate once again of DaQuan Jones, a former Penn State defensive lineman who was drafted by the Titans in 2014. The two remained close, and Jones was among Johnson's family and friends surrounding him on draft night.
- Johnson was a broadcast journalism major at Penn State.
- The son of Austin and Tammy Johnson, he has two older sisters, Brandi and Erika, and one younger sister, Kennedy. Kennedy is a forward on the Michigan State women's basketball team.

#### **CAREER TRANSACTIONS:**

 The Galloway, N.J., native was selected by the Titans in the second round (43rd overall) of the 2016 NFL Draft.

#### **SEASON RECAPS:**

2016 (1/0): Appeared in his first career NFL game against Minnesota (9/11/16).

- Against Minnesota (9/11), made his NFL debut as a reserve on the defensive front and collected a solo tackle.
- At Detroit (9/18), was inactive.
- Against Oakland (9/25), was inactive.
- At Houston (10/2), was inactive.

#### **COLLEGE:**

• In three seasons at Penn State, Johnson appeared in 38 games and recorded 28 starts, including starts in all 26 games as a sophomore and junior. He totaled 154 tackles, 8.5 sacks, 24 tackles for loss, eight passes defensed, one forced fumble and four fumble recoveries, including a fumble recovery for a touchdown.

AS A JUNIOR (2015), started all 13 games and named second-team All-Big Ten by the media and third-team All-Big Ten by the coaches. Named All-Big Ten by BTN.com and ESPN.com and earned first-team All-Big Ten honors from the Associated Press and Athlon Sports. Ranked second on the team with 15.0 tackles for loss and 6.5 sacks. Ranked second among defensive linemen in FBS and third on the team with 78 tackles, posting the most tackles for a Penn State defensive lineman since Jimmy Kennedy (87) in 2002.

 Against Buffalo (9/12), registered nine tackles, 2.5 tackles for loss and 1.5 sacks. Posted a solo sack in the second quarter and combined with Garrett Sickels for a third-quarter takedown of Bulls quarterback Joe Licata.

- Against Rutgers (9/19), recorded six tackles, including a fourth-quarter sack. Also notched two tackles for loss. Part of a defense that held Rutgers to just three points, the fewest by Nittany Lions in a Big Ten opener since 1994.
- Against San Diego State (9/26), had a 71-yard fumble return for a touchdown for his first career touchdown. The play marked his fourth career fumble recovery and Penn State's first fumble recovery for a touchdown since 2012. Added two tackles and shared a tackle for loss to assist Penn State amassing nine tackles for loss in the game.
- Against Indiana (10/10), logged nine tackles, 1.5 tackles for loss and one sack. Named the coaching staff's Co-Defensive Player of the Week with Carl Nassib.
- Against Illinois (10/31), recorded five tackles and a sack in the team's first Big Ten shutout victory since 2009.
- At Northwestern (11/7), posted a career-high 10 tackles, including two tackles for loss and a sack.
- Against Georgia (1/2), in the TaxSlayer Bowl, ranked second on the team with eight tackles, including four solo and a sack. Dropped Greyson Lambert for a nine-yard loss in the fourth quarter.

**AS A SOPHOMORE (2014),** started all 13 games and finished fifth on the team with 49 tackles. Led the team with two fumble recoveries and added six tackles for loss and three pass breakups. Named honorable mention All-Big Ten by the conference media.

- Against Central Florida (8/30), opened the season with three tackles and 0.5 tackles for loss in Dublin, Ireland.
- Against UMass (9/20), made two stops, including one for a loss, and added one pass breakup. Recovered his second career fumble and returned it seven yards to set up a scoring drive. Helped the Nittany Lions hold the Minutemen to three yards rushing.
- Against Maryland (11/1), posted six tackles, including a 10-yard sack.
- Against Temple (11/15), registered four tackles, including one tackle for loss. Added one fumble recovery and one pass breakup. Helped limit Temple to 61 rushing yards and eight first downs, the fewest for a Penn State opponent since 2011. He was selected the coaches' Defensive Player of the Week.
- Against Boston College (12/27), recorded a then-career-best seven tackles (four solo) in the New Era Pinstripe Bowl at Yankee Stadium.

**AS A REDSHIRT FRESHMAN (2013),** appeared in all 12 games with two starts. Recorded 27 tackles, three tackles for loss, one sack and a fumble recovery.

- Against Syracuse (8/31), made his collegiate debut with one tackle in the neutral site contest at MetLife Stadium.
- Against Eastern Michigan (9/7), logged a season-high six stops. Posted his first career tackle for loss and sack, a combined sack with DaQuan Jones in the third quarter.
- Against Kent State (9/14), recorded his first career start.
- Against Michigan (10/12), collected two tackles, including one tackle for loss in the four-overtime win.
- Against Illinois (11/2), made his second career start and tallied two solo tackles.
- Against Purdue (11/16), registered two tackles and added a half sack. Recovered his first career fumble to set up a third-quarter touchdown.

#### AS A FRESHMAN (2012), redshirted.

• Graduated in December 2015 with a degree in journalism.

#### **PERSONAL:**

- Single, splits time between Nashville and Galloway, N.J.
- Attended St. Augustine Preparatory School (Richland, N.J.), where he
  was a two-time team captain. Named all-state, All-Cape-Atlantic League
  and All-South Jersey during his senior season. Ranked among the nation's
  top 25 prep defensive tackles by Scout.com.
- Earned second-team All-Cape-Atlantic League and second-team All-South Jersey honors as a junior.
- Also was an all-state performer in basketball in high school and was named Cape-Atlantic Basketball Player of the Year as a senior. Guided the Hermits to the NJSIAA Non-Public Group A State Championship during his junior season.
- On Twitter: @ajohn15On Instagram: @ajohn99
- List of favorites: (TV show) "Game of Thrones"; (movie) "Avengers: Age

of Ultron"; (musician or band) Future, Drake; (athlete as a child) Michael Jordan; (guilty pleasure) Reese's Peanut Butter Cups.

• Born Austin Hunter Johnson on May 8, 1994 in Galloway, N.J.

				AUS	STIN	JOH	NSC	N'S	COL	LEC	GE S	TAT	STI	CS				
REGUI	LAR SEASON	I		TAC	KLES					П	NTERC	EPTI	ONS		F	UMBI	_ES	
Year	Team	GP	GS	Tot	Solo	Asst	Sk	Yds	TFL	No	Yds	Lg	TD	PD	FF	FR	Yds	
2013	Penn State	12	2	27	14	13	1.0	5	3	0	0	-	0	0	0	1	0	
2014	Penn State	13	13	49	19	30	1.0	10	6	0	0	-	0	3	0	2	7	
2015	Penn State	13	13	78	30	48	6.5	53	15	0	0	-	0	5	1	1	71t	
Colleg	e Totals	38	28	154	63	91	8.5	68	24	0	0	-	0	8	1	4	78	

#### **Single-Game Highs**

Interceptions -

Tackles - 10 at Northwestern (11/7/15)

Sacks - 1.5 vs. Buffalo (9/12/15)

Tackles For Loss - 2.5 vs. Buffalo (9/12/15)

Forced Fumble - 1 vs. Maryland (10/24/15)

Fumble Recovery - 1 (four times, last vs. San Diego State

9/26/15)

#### **AUSTIN JOHNSON'S GAME-BY-GAME** 2016 Tennessee Titans @ SD Date W/L P/S Tot Solo Asst Sk - Yds QBP TFL Int - Yds -TD PD FF FR - Yds SpT Nov 13 GB Opp Sept 11 Min р 1 1 0 0.0 0.0 0 0 0 0 0 0 0 0 @ Ind Nov 20 Sept 18 @ Det W IA Nov 27 @ Chi Sept 25 Oak L IA Dec 11 Den @ Hou L IA Oct 2 Dec 18 @ KC Oct 9 @ Mia Dec 24 Oct 16 Cle Jan 1 Hou Oct 23 Ind 1-3 1/0 1 1 0 0.0 0.0 0 0 0 0 0 0 0 0 0 Totals Oct 27 Jax

				ļ	<b>NUS</b> 1	IN J	ОНР	ISOI	N'S I	NFL:	STA	TIST	ICS						
REGU	LAR SEASON			TAC	KLES						INT	ERCE	PTIOI	NS		FUN	/IBLE	S	
Year	Team	GP	GS	Tot	Solo	Asst	Sk	Yds	QBP	TFL	No	Yds	Lg	TD	PD	FF	FR	Yds	SpT
2016	Tennessee	1	0	1	1	0	0.0	0.0	0	0	0	0	0	0	0	0	0	0	0
NFL T	otals	1	0	1	1	0	0.0	0.0	0	0	0	0	0	0	0	0	0	0	0
	e-Game Highs s - 1 vs. Minne	esota	ı (9/11	/16)															



## 25 RASHAD JOHNSON

SAFETY • 5'11" • 204 LBS • COLLEGE: ALABAMA ACQUIRED: UNRESTRICTED FREE AGENT - 2016 (ARI)

NFL EXPERIENCE (NFL/TITANS): 8/1 • HOMETOWN: SULLIGENT, ALA. GAMES PLAYED/GAMES STARTED: 104/55 (PLAYOFFS: 3/3)



PRO: Safety Rashad Johnson joined the Titans as a free agent during the 2016 offseason. The 5-foot-11-inch, 204-pounder brings a wealth of experience and playmaking ability to the Titans secondary. Throughout his career, the 2009 third-round pick has shown an uncanny knack for being around the football and making big plays on defense. Johnson's 12 interceptions from 2013 through 2015 rank seventh in the NFL during that timespan, including three picks that he returned for touchdowns. The Alabama native comes to Tennessee after spending the first seven seasons of his career as a member of the Arizona Cardinals.

#### **CAREER HIGHLIGHTS:**

- Johnson collected 12 interceptions from 2013-15. He was one of just seven players in the NFL with at least 12 interceptions over that timespan.
- Johnson has returned three interceptions for touchdowns during his career 88-yard return against Atlanta (11/30/14), 28-yard return against Washington (10/12/14) and 53-yard return against Detroit (12/16).
- In 2015, Johnson started 14 games and tied for the team lead with a career-best five interceptions.
- In 2014, Johnson had one of his better seasons, starting all 16 games and recording a career-high 92 tackles, a team-high four interceptions (two returned for touchdowns) and six passes defensed.

#### TITANS TIDBITS:

- Johnson established The Walk-on to Champions Foundation to provide courage, strength, and support to encourage youth to chase their dreams. His goal is to show children that the road to being a champion can start anywhere. He is dedicated to the mission that success will occur for youth that have positive role models, a commitment to their dreams and perseverance to make it happen.
- During the 2016 offseason, Johnson held the sixth annual Walk-on to Champions weekend at Sulligent High School in support of his Walk-on to Champions Foundation. During the weekend, Rashad hosted a high intensity high school skills camp, his annual Celebrity Basketball game featuring his NFL colleagues and former Alabama players and his annual Youth Football Skills camp for kids in first through eighth grade.
- Johnson attended the 2016 NFL Broadcast Bootcamp during the offseason and would like to get into sports media following his playing
- After redshirting in his first season at Alabama, Johnson made the switch to defense in 2005 and went on to become just the eighth player in Alabama's storied history to serve as team captain twice (as a junior and senior).
- Johnson lost the end of his left middle finger while he attempted a tackle on special teams in the second quarter of the Cardinals Week 3 matchup in New Orleans in 2013. He returned to action three games later.

#### **CAREER TRANSACTIONS:**

- The Sulligent, Ala., native was originally selected by the Arizona Cardinals in the third round (95th overall) of the 2009 NFL Draft.
- Signed by the Titans as an unrestricted free agent on March 30, 2016.

#### **SEASON RECAPS:**

#### 2016 (4/4 - Tennessee):

- Against Minnesota (9/11), made his Titans debut with a start at safety and collected four tackles.
- At Detroit (9/18), started at safety and posted two tackles, including a stop for loss. Combined with Aaron Wallace to stuff Theo Riddick for a one-yard loss on a rush off right tackle in the second quarter.
- Against Oakland (9/25), started at safety and tallied five tackles.

 At Houston (10/2), started at safety and recorded seven tackles and a pass defensed. Defended a pass intended for Ryan Griffin late in the second quarter. Stuffed Lamar Miller for a two-yard loss on a rush off right guard in the third quarter.

**2015** (14/14, 2/2 - Arizona): Started 14 games and tied for the team lead with a career-best five interceptions. Totaled 59 tackles, eight passes defensed, two tackles for loss, one fumble recovery and five special teams tackles. Started both playoff games and had eight tackles, an interception and one pass defensed.

- Against New Orleans (9/13), picked off Drew Brees in the third quarter and helped set up a Cardinals field goal.
- At Detroit (10/11), tied his career high with two interceptions and recovered a fumble. Marked his third career multi-interception game. Also had five tackles and two passes defensed.
- At Cleveland (11/1), collected his fourth interception of the season when he picked off Josh McCown in the end zone on first play of the fourth quarter.
- At St. Louis Rams (12/6), set a new career high with his fifth interception of the season in the first quarter. Added three solo tackles, a pass defensed and one special teams tackle.
- Against Green Bay (1/16), recorded first career postseason interception when he picked off Aaron Rodgers in the third quarter of Divisional Playoff.
- At Carolina (1/24), totaled four tackles in the NFC Championship Game.

**2014** (16/16, 1/1 - Arizona): Started every game for the first time in his career and recorded then career highs with 92 tackles, four interceptions (two returned for touchdowns) and six passes defensed. Led the team in interceptions and ranked second in tackles. Also had first career sack, a tackle for loss, one fumble recovery and three special teams tackles.

- At N.Y. Giants (9/14), recorded his first career sack and had a fumble recovery. Dropped Eli Manning for a sack on third-and-seven and forced a punt. Recovered Rashad Jennings fumble in the fourth quarter with the Giants inside the 20 and the Cardinals holding a 22-14 lead. Also had six unassisted tackles.
- Against Washington (10/12), recorded two interceptions for the second time in his career and returned one for his second career touchdown.
   Both interceptions came in the fourth quarter and he returned second interception 28 yards for game-sealing touchdown with 18 seconds left in the game. Also had a team-high seven tackles and one special teams tackle.
- Against Philadelphia (10/26), tied his career high with 10 tackles and also had a team-leading four passes defensed, with the last one securing a 24-20 win on the final play of the game when he pushed Jordan Matthews out of bounds in the end zone before he could get his feet down.
- Against Detroit (11/16), notched third interception of the season.
- At Atlanta (11/30), picked off Matt Ryan and returned it 88 yards for a touchdown in the second quarter.
- At Carolina (1/3), recovered a Cam Newton fumble in fourth quarter of the Wild Card contest. Led team with eight tackles and had one quarterback hit.

**2013 (13/7 - Arizona):** Played in 13 games and made seven starts, posting then career highs with 53 tackles and three interceptions. Also had five passes defensed and tied for third on the team with six special teams tackles. Earned the team's Ed Block Courage Award. Was inactive for three games.

• At St. Louis (9/8), started the season opener for the first time in his career and registered four unassisted tackles.

- Against Detroit (9/15), led the defensive backs with a season-high seven solo tackles.
- At New Orleans (9/22), collected three unassisted tackles. Left the game in the first half after losing part of his middle finger attempting tackle of Darren Sproles on punt return.
- Against Seattle (10/17), started and led the defensive backs with five solo tackles. Also had a team-high two special teams tackles.
- · Against Atlanta (10/27), recorded his first career multi-interception game with two interceptions of Matt Ryan. Also had one tackle and a season-high three passes defensed.
- · Against St. Louis (12/8), intercepted a Kellen Clemens pass in the fourth quarter to help set up a touchdown. Also had three solo tackles, one pass defensed and one special teams tackle.
- At Tennessee (12/15), started and matched his season high with seven tackles. Also had one special teams tackle and recovered Titans onside kick attempt in the fourth quarter.

2012 (15/3 - Arizona): Appeared in 15 games with three starts and recorded two interceptions, including one that he returned for his first career touchdown. Totaled 15 tackles, one fumble recovery, and 11 special teams tackles. Also ran for 64 yards on two carries, converting first downs on two fake punts. Was inactive for one contest.

- · Against Philadelphia (9/23), started at strong safety and totaled five tackles.
- Against Buffalo (10/14), ran for 24 yards on a fake punt to pick up a first down in the second quarter.
- At Atlanta (11/18), started at strong safety and picked off Matt Ryan on the first play of the game, which he returned 34 yards to the Atlanta nineyard line to set up a touchdown.
- At N.Y. Jets (12/2), ran for 40 yards on a fake punt in the second quarter that helped set up a field goal. Also had one special teams tackle.
- · Against Detroit (12/16), picked off a Matthew Stafford pass late in the second quarter and returned it 53 yards for his first career touchdown, giving the Cardinals a 21-7 halftime lead.

2011 (16/9 - Arizona): Appeared in all 16 games and made a career-high nine starts. Posted 49 tackles and added one fumble recovery, one pass defensed and eight special teams tackles.

- At Minnesota (10/9), had his first career fumble recovery in the third quarter. Also had one assisted tackle and one special teams tackle.
- At Baltimore (10/30), led the team with a career-high 10 tackles.
- At San Francisco (11/20), led all defensive backs with nine tackles, including one for loss.
- · Against San Francisco (12/11), made his eighth consecutive start and had three tackles, including one for loss, and two special teams tackles.

2010 (16/1 - Arizona): Played in all 16 games with one start and recorded 43 tackles, five passes defensed, one interception, one forced fumble and 12 special teams tackles.

- · Against Oakland (9/26), registered one tackle, one pass defensed and tied for the team lead with two special teams tackles.
- At Minnesota (11/7), totaled six tackles and first career interception. His interception came with the Vikings on the Arizona two-yard line with 3:56 left in the third quarter.
- Against Seattle (11/14), started as part of a six defensive back formation and recorded one tackle and one special teams tackle.
- · Against Denver (12/12), recorded two tackles, one pass defensed and first career forced fumble that was recovered by Kerry Rhodes.
- Against Dallas (12/25), had a season-high seven tackles and one pass

defensed.

2009 (10/1 - Arizona): As a rookie, started one of 10 games played, contributing as a backup safety and on special teams. Was inactive for six regular season contests and both postseason games.

- Against San Francisco (9/13), finished with four tackles in first career
- · At Detroit (12/20), collected a tackle and the first pass defensed of his career.
- Against Green Bay (1/3), made first career start for the injured Antrel Rolle and led the team with nine tackles.

#### **COLLEGE:**

- Started 31 of the 50 games he appeared in at Alabama, including his final 27 contests at free safety.
- Unanimous All-SEC first-team selection as a senior in 2008. Shared the Mal Moore Leadership Award with center Antoine Caldwell. Given the President's Award for perseverance in making outstanding contributions to the team's success.
- · As a senior, started all 14 games at free safety, ranking second on the team with 89 tackles, including one sack and five tackles for loss. Deflected 11 passes and ranked sixth in the SEC with five interceptions for 125 yards (fifth-best season total in Tide annals) and tied the school season-record by returning two of those interceptions for touchdowns.
- As a junior, earned All-SEC first-team honors from the league's coaches as a junior. Named team captain and was chosen co-Defensive Player of the Year after starting all 13 games at free safety and leading the team with a career-high 94 tackles. Ranked second in the conference and tied for 18th in the nation with six interceptions (seventh-best single-season total in Alabama history).
- As a sophomore, played in 11 games as a reserve.
- As a redshirt freshman, made the move to the defensive side of the ball, but played strictly on special teams during the season and appeared in 12 games. Recorded eight tackles and caused one fumble.
- Redshirted as a freshman running back in 2004.
- Graduated with a degree in criminal justice from Alabama.

#### **PERSONAL:**

- · Attended Sulligent High School and starred in football, basketball and track for the Blue Devils.
- Graduated ranked fifth in a senior class of only 54 students.
- Had no Division I-A college scholarship offers—the largest schools to offer him scholarships were The Citadel and North Alabama. Made an unofficial visit to Alabama, and chose to attend Alabama as a walk-on running back.
- Follow Johnson on Twitter at @49foyamind49.
- Follow Johnson on Instagram at @rashadjohnson26.
- Born Julian Rashad Johnson on Jan. 2, 1986 in Sulligent, Ala.

#### **RASHAD JOHNSON'S GAME-BY-GAME** 2009 Arizona Cardinals W/L P/S Sk - Yds QBP TFL Int- Yds -TD PD FF FR - Yds SpT Date Opp Tot Solo Asst Sept 13 SF 3 1 0.0 0.0 NA NA 0 0 0 0 0 0 р Sept 20 @ Jax W 0 0 0.0 0.0 NA NA 0 0 0 NA NA Sept 27 Ind 0 0.0 0.0 0 0 0 0 0 0 р W 0 0 NA NA 0 0 0.0 0.0 0 0 Oct 11 Hou Oct 18 @ Sea W Oct 25 @ NYG W IA Nov 1 Car Nov 8 @ Chi 0 0 0 00 00 NA NA 0 0 0 0 0

Nov 15 Sea

@ StL

Nov 22

W

Nov 29	@ Ten	L	IA															
Dec 6	Min	W	р	1	1	0	0.0	0.0	NA	NA	0	0	0	0	0	0	0	0
Dec 14	@ SF	L	p	0	0	0	0.0	0.0	NA	NA	0	0	0	0	0	0	0	0
Dec 20	@ Det	W	p	1	0	1	0.0	0.0	NA	NA	0	0	0	1	0	0	0	1
Dec 27	StL	W	p	4	3	1	0.0	0.0	NA	NA	0	0	0	0	0	0	0	0
Jan 3	GB	- 1	S	9	5	4	0.0	0.0	NA	NA	0	0	0	0	0	0	0	0
ouii o	00		0		-	_ '	0.0	0.0	14/1	14/1	U	•	•	•	•	•	-	0
Totals	OB	10-6	10/1	19	12	7	0.0	0.0	NA	NA	0	0	0	1	0	0	0	4
	OD	10-6	_	_	_	_						_	_		_	_	_	
Totals	GB	10-6 W	_	_	_	_						_	_		_	_	_	
Totals Playoffs			10/1	_	_	_						_	_		_	_	_	
Totals Playoffs Jan 10	GB		<b>10/1</b> IA	_	_	_						_	_		_	_	_	

RASHAD JOHNSON'S	GAME-BY-GAME CONT.
2010 Arizona Cardinals	2014 Arizona Cardinals
Date Opp W/L P/S Tot Solo Asst Sk - Yds QBP TFL Int - Yds -TD PD FF FR - Yds SpT	Date Opp W/L P/S Tot Solo Asst Sk - Yds QBP TFL Int - Yds -TD PD FF FR - Yds SpT
Sept 12 @ StL W p 0 0 0 0.0 0.0 NA NA 0 0 0 0 0 0 1	Sept 8 SD W S 5 4 1 0.0 0.0 NA NA 0 0 0 0 0 0 0 0
Sept 19 @ Atl L p 4 3 1 0.0 0.0 NA NA 0 0 0 0 0 0 0 0 Sept 26 Oak W p 1 0 1 0.0 0.0 NA NA 0 0 0 1 0 0 0 2	Sept 14 @ NYG W S 6 6 0 1.0 9.0 NA NA 0 0 0 0 0 1 0 0 Sept 21 SF W S 8 8 0 0.0 0.0 NA NA 0 0 0 0 0 0 0 0
Oct 3 @ SD L p 1 1 0 0.0 0.0 NA NA 0 0 0 1 0 0 0 0	Oct 5 @ Den L S 6 5 1 0.0 0.0 NA NA 0 0 0 0 0 0 0
Oct 10 NO W p 4 3 1 0.0 0.0 NA NA 0 0 0 0 0 0 0	Oct 12 Was W S 7 5 2 0.0 0.0 NA NA 2 58 1 0 0 0 0 1
Oct 24 @ Sea L p 2 1 1 0.0 0.0 NA NA 0 0 0 1 0 0 0 1	Oct 19 @ Oak W S 3 3 0 0.0 0.0 NA NA 0 0 0 0 0 0 0
Oct 31 TB L p 5 2 3 0.0 0.0 NA NA 0 0 0 0 0 0 0 0 Nov 7 @ Min L p 6 4 2 0.0 0.0 NA NA 1 7 0 0 0 0 0 3	Oct 26 Phi W S 10 9 1 0.0 0.0 NA NA 0 0 0 4 0 0 0 1 Nov 2 @ Dal W S 5 4 1 0.0 0.0 NA NA 0 0 0 0 0 0 0 0
Nov14 Sea L S 1 0 1 0.0 0.0 NA NA 0 0 0 0 0 0 1	Nov 9 StL W S 3 3 0 0.0 0.0 NA NA 0 0 0 0 0 0 0
Nov 21 @ KC L p 2 1 1 0.0 0.0 NA NA 0 0 0 0 0 0 0	Nov 16 Det W S 6 4 2 0.0 0.0 NA NA 1 0 0 1 0 0 0
Nov 29 SF L p 1 1 0 0.0 0.0 NA NA 0 0 0 0 0 0 1	Nov 23 @ Sea L S 9 6 3 0.0 0.0 NA NA 0 0 0 0 0 0 0
Dec 5 StL L p 4 2 2 0.0 0.0 NA NA 0 0 0 0 0 0 0 1 Dec 12 Den W p 2 1 1 0.0 0.0 NA NA 0 0 0 1 1 0 0 0	Nov30 @ Atl L S 8 6 2 0.0 0.0 NA NA 1 88 1 1 0 0 0 0 Dec7 KC W S 0 0 0 0.0 NA NA 0 0 0 0 0 0 0 0
Dec 19 @ Car L p	Dec 11 @ StL W S 4 4 0 0.0 0.0 NA NA 0 0 0 0 0 0 0 1
Dec 25 Dal W p 7 5 2 0.0 0.0 NA NA 0 0 0 1 0 0 0	Dec 21 Sea L S 8 7 1 0.0 0.0 NA NA 0 0 0 0 0 0 0
Jan 2 @ SF L p 2 1 1 0.0 0.0 NA NA 0 0 0 0 0 0 0 1  Totals 5-11 16/1 43 26 17 0.0 0.0 NA NA 1 7 0 5 1 0 0 12	Dec 28 @ SF L S 4 1 3 0.0 0.0 NA NA 0 0 0 0 0 0 0 0 0 0 Totals 11-5 16/16 92 75 17 0.0 0.0 NA NA 4 146 2 6 0 1 0 3
10tals 5-11 10/1 45 20 17 0.0 0.0 NA NA 1 7 0 5 1 0 0 12	Totals 11-5 16/16 92 75 17 0.0 0.0 NA NA 4 146 2 6 0 1 0 3 Playoffs
2011 Arizona Cardinals	Jan 3 @Car L S 8 6 2 0.0 0.0 NA NA 0 0 0 0 1 30 0
Date   Opp   W/L   P/S   Tot Solo Asst   Sk - Yds   QBP   TFL   Int- Yds -TD   PD   FF   FR- Yds   SpT   Sept 11   Car   W   D   0   0   0   0   0   NA   NA   0   0   0   0   0   0   1	Totals 0-1 1/1 8 6 2 0.0 0.0 NA NA 0 0 0 0 1 30 0
Sept 11 Car W p 0 0 0 0.0 0.0 NA NA 0 0 0 0 0 0 0 1 Sept 18 @ Was L p 1 1 0 0.0 0.0 NA NA 0 0 0 0 0 0 0 0	2015 Arizona Cardinals
Sept 25 @ Sea L p 0 0 0 0.0 0.0 NA NA 0 0 0 0 0 0 1	Date Opp W/L P/S Tot Solo Asst Sk - Yds QBP TFL Int- Yds -TD PD FF FR- Yds SpT
Oct 2 NYG L p 0 0 0.0 0.0 NA NA 0 0 0 0 0 0 2	Sept 13 NO W S 1 1 0 0.0 0.0 NA NA 1 10 0 1 0 0 0
Oct 9 @ Min L p 1 0 1 0.0 0.0 NA NA 0 0 0 0 0 1 0 1 Oct 23 Pit L S 3 3 0 0.0 0.0 NA NA 0 0 0 0 0 0 0 0 0	Sept 20 @ Chi W S 7 5 2 0.0 0.0 NA NA 0 0 0 1 0 0 0 1 Sept 27 SF W S 5 5 0 0.0 0.0 NA NA 0 0 0 0 0 0 0 1
Oct 23 Pit L S 3 3 0 0.0 0.0 NA NA 0 0 0 0 0 0 0 0 O O Oct 30 @ Bal L S 10 8 2 0.0 0.0 NA NA 0 0 0 0 0 0 0 0	Sept 27 SF W S 5 5 0 0.0 0.0 NA NA 0 0 0 0 0 0 0 1 Oct 4 StL L S 4 3 1 0.0 0.0 NA NA 0 0 0 0 0 0 0 0
Nov 6 StL W S 4 2 2 0.0 0.0 NA NA 0 0 0 0 0 0 0	Oct 11 @ Det W S 5 2 3 0.0 0.0 NA NA 2 11 0 2 0 1 4 0
Nov 13 @ Phi W S 2 2 0 0.0 0.0 NA NA 0 0 0 0 0 0 0	Oct 18 @ Pit L S 4 2 2 0.0 0.0 NA NA 0 0 0 1 0 0 0
Nov 20 @ SF L S 9 7 2 0.0 0.0 NA NA 0 0 0 0 0 0 0 0 Nov 27 @ StL W S 4 4 0 0.0 0.0 NA NA 0 0 0 0 0 0 0 0 0	Oct 26 Bal W S 7 7 0 0.0 0.0 NA NA 0 0 0 0 0 0 0 1 Nov1 @ Cle W S 2 2 0 0.0 0.0 NA NA 1 0 0 1 0 0 0
Dec 4 Dal W S 5 4 1 0.0 0.0 NA NA 0 0 0 1 0 0 0 0	Nov15 @ Sea W S 3 0 3 0.0 0.0 NA NA 0 0 0 1 0 0 0 1
Dec 11 SF W S 3 2 1 0.0 0.0 NA NA 0 0 0 0 0 0 2	Nov 22 Cin W S 5 5 0 0.0 0.0 NA NA 0 0 0 0 0 0 0
Dec 18 Cle W p 2 2 0 0.0 0.0 NA NA 0 0 0 0 0 0 1	Nov 29 @ SF W S 5 4 1 0.0 0.0 NA NA 0 0 0 0 0 0 0
Dec 24 @ Cin L p 0 0 0 0.0 0.0 NA NA 0 0 0 0 0 0 0 0 Jan 1 Sea W S 5 2 3 0.0 0.0 NA NA 0 0 0 0 0 0 0 0 0	Dec 6 @ StL W S 3 3 0 0.0 0.0 NA NA 1 -7 0 1 0 0 0 1 Dec 10 Min W S 5 5 0 0.0 0.0 NA NA 0 0 0 0 0 0 0
Totals 8-8 16/9 49 37 12 0.0 0.0 NA NA 0 0 0 1 0 1 0 8	Dec 20 @ Phi W IA
0040 A 1 0 F I	Dec 27 GB W IA
2012 Arizona Cardinals  Date Opp W/L P/S Tot Solo Asst Sk - Yds QBP TFL Int - Yds -TD PD FF FR - Yds SpT	Jan 3 Sea L S 3 2 1 0.0 0.0 NA NA 0 0 0 0 0 0 0 0 0 0 Totals 13-3 14/14 59 46 13 0.0 0.0 NA NA 5 14 0 8 0 1 4 5
Sept 9 Sea W p 0 0 0 0.0 0.0 NA NA 0 0 0 0 0 0 0 2	Playoffs
Sept 16 @ NE W p 0 0 0 0.0 0.0 NA NA 0 0 0 0 0 0 1	Jan 16 GB W S 4 3 1 0.0 0.0 NA NA 1 1 0 1 0 0 0 1
Sept 23 Phi W S 5 4 1 0.0 0.0 NA NA 0 0 0 0 0 0 0 0 0 0 0 0 0 0 0 0	Jan 24 @Car L S 4 2 2 0.0 0.0 NA NA 0 0 0 0 0 0 0 0
Sept 30 Mia W p 0 0 0 0.0 0.0 NA NA 0 0 0 0 0 0 0 0 0 0 0 0 0 0 0 0	Totals 1-1 3/3 8 5 3 0.0 0.0 NA NA 1 1 0 1 0 0 0 1
Oct 14 Buf L p 1 1 0 0.0 0.0 NA NA 0 0 0 0 0 0 0	2016 Tennessee Titans
Oct 21 @ Min L S 2 2 0 0.0 0.0 NA NA 0 0 0 0 0 0 0	Date Opp W/L P/S Tot Solo Asst Sk - Yds QBP TFL Int- Yds -TD PD FF FR- Yds SpT
Oct 29 SF L p 0 0 0 0.0 0.0 NA NA 0 0 0 0 0 0 0 2 Nov 4 @ GB L p 0 0 0 0.0 0.0 NA NA 0 0 0 0 0 0 0 0	Sept 11 Min L S 4 3 1 0.0 0.0 0 0 0 0 0 0 0 0 0 0 0 0 0 Sept 18 @ Det W S 2 2 0 0.0 0.0 0 1 0 0 0 0 0 0 0 0
Nov 18 @ Atl L S 1 1 0 0.0 0.0 NA NA 1 34 0 0 0 1 -1 1	Sept 25 Oak L S 5 5 0 0.0 0.0 0 0 0 0 0 0 0 0 0
Nov 25 StL L p 0 0 0 0.0 0.0 NA NA 0 0 0 0 0 0 1	Oct 2 @ Hou L S 7 6 1 0.0 0.0 0 0 0 0 1 0 0 0
Dec 2 @ NYJ L p 0 0 0 0.0 0.0 NA NA 0 0 0 0 0 0 0 1 Dec 9 @ Sea L p 2 1 1 0.0 0.0 NA NA 0 0 0 0 0 0 0 1	Oct 9 @ Mia Oct 16 Cle
Dec 9 @ Sea L p 2 1 1 0.0 0.0 NA NA 0 0 0 0 0 0 0 1 Dec 16 Det W p 3 3 0 0.0 0.0 NA NA 1 53 1 0 0 0 0 0	Oct 23 Ind
Dec 23 Chi L IA	Oct 27 Jax
Dec 30 @ SF L p 1 1 0 0.0 0.0 NA NA 0 0 0 0 0 0 0 0 0 Totals 5-11 15/3 15 13 2 0.0 0.0 NA NA 2 87 1 0 0 1 -1 11	Nov 6 @ SD Nov 13 GB
TOTALS JETT TOTAL TO IN	Nov 20 @ Ind
2013 Arizona Cardinals	Nov 27 @ Chi
Date Opp W/L P/S Tot Solo Asst Sk - Yds QBP TFL Int - Yds -TD PD FF FR - Yds SpT Sont 8 @ Stl	Dec 11 Den Dec 18 @ KC
Sept 8         @ StL         L         S         4         4         0         0.0         0.0         NA         NA         0         0         0         0         0         0         0           Sept 15         Det         W         S         7         7         0         0.0         0.0         NA         NA         0         0         0         0         0         0	Dec 18 @ KC Dec 24 @ Jax
Sept 22 @ NO L S 3 3 0 0.0 0.0 NA NA 0 0 0 0 0 0 0 0	Jan 1 Hou
Sept 29 @ TB W IA	Totals 1-3 4/4 18 16 2 0.0 0.0 0 1 0 0 1 0 0 0
Oct 6 Car W IA Oct 13 @ SF L p 1 1 0 0.0 0.0 NA NA 0 0 0 0 0 0 1	
Oct 17 Sea L S 5 5 0 0.0 0.0 NA NA 0 0 0 0 0 0 0 2	
Oct 27 Atl W p 1 1 0 0.0 0.0 NA NA 2 29 0 3 0 0 0 0	
Nov 10 Hou W p 3 3 0 0.0 0.0 NA NA 0 0 0 0 0 0 0 0 0 0 0 0 0 0 0 0	
Nov 17 @ Jax W p 4 4 0 0.0 0.0 NA NA 0 0 0 0 0 0 0 1 Nov 24 Ind W p 3 3 0 0.0 0.0 NA NA 0 0 0 1 0 0 0 0	
Dec1 @ Phi L S 6 6 0 0.0 0.0 NA NA 0 0 0 0 0 0 0	
Dec 8 StL W p 3 3 0 0.0 0.0 NA NA 1 6 0 1 0 0 0 1	
Dec 15 @ Ten W S 7 5 2 0.0 0.0 NA NA 0 0 0 0 0 0 1	
Dec 22 @ Sea W IA Dec 29 SF L S 6 4 2 0.0 0.0 NA NA 0 0 0 0 0 0 0 0	
Totals 10-6 13/7 53 49 4 0.0 0.0 NA NA 3 35 0 5 0 0 0 6	

INTRODUC OAME BY CAME OF

				R	ASH	AD J	OHI	NSO!	N'S	NFL	STA	TIS	rics	•					
REGU	LAR SEASON	ı		TAC	KLES						INT	ERCE	PTIO	NS		FUN	/BLE	S	
Year	Team	GP	GS	Tot	Solo	Asst	Sk	Yds	QBP	TFL	No	Yds	Lg	TD	PD	FF	FR	Yds	SpT
2009	Arizona	10	1	19	12	7	0.0	0.0	NA	NA	0	0	0	0	1	0	0	0	4
2010	Arizona	16	1	43	26	17	0.0	0.0	NA	NA	1	7	7	0	5	1	0	0	12
2011	Arizona	16	9	49	37	12	0.0	0.0	NA	NA	0	0	0	0	1	0	1	0	8
2012	Arizona	15	3	15	13	2	0.0	0.0	NA	NA	2	87	53t	1	0	0	1	-1	11
2013	Arizona	13	7	53	49	4	0.0	0.0	NA	NA	3	35	18	0	5	0	0	0	6
2014	Arizona	16	16	92	75	17	1.0	9.0	NA	NA	4	146	88t	2	6	0	1	0	3
2015	Arizona	14	14	59	46	13	0.0	0.0	NA	NA	5	14	11	0	8	0	1	4	5
2016	Tennessee	4	4	18	16	2	0.0	0.0	0	1	0	0	0	0	1	0	0	0	0
NFL T	otals	104	55	348	274	74	1.0	9.0	0	1	15	289	88t	3	27	1	4	3	49

PLAYO	OFFS			TAC	KLES						INT	ERCE	PTIO	NS		FUN	/BLE	S	
Year	Team	GP	GS	Tot	Solo	Asst	Sk	Yds	QBP	TFL	No	Yds	Lg	TD	PD	FF	FR	Yds	SpT
2009	Arizona	0	0	0	0	0	0.0	0.0	NA	NA	0	0	0	0	0	0	0	0	0
2014	Arizona	1	1	8	6	2	0.0	0.0	NA	NA	0	0	0	0	0	0	1	0	0
2015	Arizona	2	2	8	5	3	0.0	0.0	NA	NA	1	1	1	0	1	0	0	0	1
Playof	f Totals	3	3	16	11	5	0.0	0.0	NA	NA	1	1	1	0	1	0	1	0	1

#### **Single-Game Highs**

Tackles - 10 (Twice, last vs. Philadelphia 10/26/14)

Sacks - 1 at N.Y. Giants (9/14/14)

Interceptions - 2 (Three times, last at Detroit 10/11/15)

Interception Long - 88t at Atlanta (11/30/14)

Passes Defensed - 4 vs. Philadelphia (10/26/14)

Forced Fumble - 1 vs. Denver (12/12/10)

Fumble Recovery - 1 (Four times, last at Detroit 10/11/15)

#### **Playoff Single-Game Highs**

Tackles - 8 (Twice, last at Carolina 1/3/15) Interceptions - 1 vs. Green Bay (1/16/16) Fumble Recovery - 1 at Carolina (1/3/15)

#### **Additional Statistics**

Touchdowns - 3, 88-yard interception return at Atlanta (11/30/14); 28-yard interception return vs. Washington (10/12/14); 53-yard interception return vs. Detroit (12/16/12) Rushing Yards - 1 for 24 yards (fake punt) vs. Buffalo (10/14/12); 1 for 40 yards (fake punt) at N.Y. Jets (12/2/12)





PRO: The Titans signed Ben Jones early in the 2016 free agency period to bring veteran leadership and experience to the center position. The 6-foot-3-inch, 308-pounder was originally selected by the Houston Texans in the fourth round (99th overall) of the 2012 NFL Draft. The University of Georgia product is a versatile player, having started contests at center and both guard spots in his first four seasons with the Texans.

#### **CAREER HIGHLIGHTS:**

- Jones has started games at center, left guard and right guard during his NFL career and has opened holes for two 1,000-yard rushers.
- In 2015, Jones transitioned to his natural position of center and started all 16 games and the playoff contest for the Texans.
- In 2014, Jones started all 16 contests at left guard.
- As a rookie in 2012, Jones started the final 10 games of the season at right guard and was named the Texans Rookie of the Year.

#### **TITANS TIDBITS:**

- Jones switched from jersey #61 to #60 prior to his senior season at Georgia, to honor his father, Steve, a former collegiate star, who was killed in a helicopter crash when he was 10 years old.
- Jones' pregame ritual consists of walking barefoot on the field "to get a feel for the turf." The routine began before one game with his brother in high school and after enjoying success that night, it has continued ever since.

#### **CAREER TRANSACTIONS:**

- A native of Brent, Ala., Jones was originally selected by the Houston Texans in the fourth round (99th overall) of the 2012 NFL Draft.
- Signed by the Titans as an unrestricted free agent on March 10, 2016.

#### **SEASON RECAPS:**

#### 2016 (4/4 - Tennessee):

- Against Minnesota (9/11), made his Titans debut as the starting center.
- At Detroit (9/18), started at center and blocked for an offense that amassed 363 total yards in a 16-15 comeback win.
- Against Oakland (9/25), started at center and was a part of an offensive line that helped produce 393 total yards and allow just one sack on 33 pass attempts.
- At Houston (10/2), started at center.

**2015** (16/16, 1/1 - Houston): Started all 16 games at center and in Wild Card Game against Kansas City (1/9). Extended his streak of consecutive regular season games played to 64, which is the second-longest active streak among NFL centers.

2014 (16/16 - Houston): Started all 16 games at left guard in his third season with the Texans.

2013 (16/1 - Houston): Played in all 16 games with one start for the Texans

 At San Francisco (10/6), started at right guard and blocked for a ground game that produced 131 yards.

**2012 (16/10, 2/2 - Houston):** Appeared in all 16 games with 10 starts as a rookie. Was originally drafted as a center, but worked his way into a starting role at right guard. Was a part of seven 100-yard rushing performances by Arian Foster for the NFL's seventh-ranked offense.

Against Miami (9/9), made his Texans and NFL debut on special teams

in the season opener.

- At Jacksonville (9/17), saw action at right guard and was part of an offensive line that cleared the way for Texans running backs to rush for 216 yards and three touchdowns while not allowing Matt Schaub to be sacked.
- At Denver (9/23), helped provide protection for Matt Schaub, enabling him to tie a career-high with four touchdown passes.
- At N.Y. Jets (10/8), helped Arian Foster rush for a season-high 157 yards and a touchdown.

#### **COLLEGE:**

- Finished his collegiate career ranked third in Georgia history with 49 starts.
- Was a two-time All-SEC selection by the league's coaches and four-time SEC Offensive Lineman of the Week during his career. Was named to Georgia's Team of the Decade.
- As a senior (2011), earned All-SEC first-team honors and was rated the nation's second-best center in the draft by The NFL Draft Report. Named second-team All-SEC honoree by the Associated Press, Phil Steele and the league's coaches for his senior season.
- In his final collegiate season, served as a team captain and started all 14 games at center.
- As a junior (2010), appeared in 13 games making 12 starts. Earned All-SEC second-team honors from The NFL Draft Report.
- As a sophomore (2009), started all 13 games and was named All-SEC second-team by the league's coaches.
- As a freshman (2008), appeared in 13 games making 10 starts at center and was selected a Freshman All-American and Freshman All-SEC.
   Named Freshman All-American first-team by College Football News, adding second-team honors from The Sporting News and Phil Steele.
- Member of the fall 2009 Georgia Athletic Director's Honor Roll.
- Majored in Health & Physical Education at Georgia.

#### **PERSONAL:**

- Married to Alex, and the couple lives in Nashville.
- Attended Bibb County High School in Centreville, Ala., where he earned Super Prep All-Dixie Team, Prep Star All-Southeast Region and Alabama Sports Writers Association Class 5A first-team All-State honors as a senior.
- Was a standout first baseman and pitcher on Bibb County's baseball team, where in 2007 he was selected to the Tuscaloosa News West Alabama Baseball All-Star squad. Had a .345 career batting average and collected a school-record 48 RBI in 2007.
- Born Ben Jones on July 2, 1989 in Centreville, Ala.

### **BEN JONES' NFL STATISTICS**

Year	Team	GP	GS	
2012	Houston	16	10	
2013	Houston	16	1	
2014	Houston	16	16	
2015	Houston	16	16	
2016	Tennessee	4	4	

#### NFL Totals 68 47

#### **PLAYOFFS**

Year	Team	GP	GS	
2012	Houston	2	2	
2015	Houston	1	1	
NFL T	otals	3	3	

#### **Starts Breakdown:**


2012 - RG 10; 2013 - RG 1; 2014 - LG 16; 2015 - C 16; 2016 - C 4

#### **Additional Career Statistics**

Tackles - 2 (2014), 1 (2015) Fumble Recoveries - 1 (2013)

#### **Additional Career Playoff Statistics**

Tackles - 2 (2015)



## 90 DaQUAN JONES

DEFENSIVE LINEMAN • 6'4" • 322 LBS • COLLEGE: PENN STATE ACQUIRED: 4TH ROUND - 2014 • NFL EXPERIENCE (NFL/TITANS): 3/3 HOMETOWN: JOHNSON CITY, N.Y.

GAMES PLAYED/GAMES STARTED: 27/21 (PLAYOFFS: 0/0)



PRO: Seeking a big, physical and versatile defensive lineman, the Titans selected Penn State's DaQuan Jones in the fourth round of the 2014 NFL Draft. The 6-foot-4-inch, 322-pounder played as a reserve as a rookie but earned a full-time starting role as a 3-4 defensive end in his second season. Jones offers an impressive combination of size, athleticism, intelligence and power. He was also a leader at State College, as one of the senior players to stay with the program during a time of turmoil.

#### **CAREER HIGHLIGHTS:**

- In 2015, Jones was one of four members of the team to start all 16 games, holding down a spot at defensive end for the duration of the campaign. He totaled 67 tackles, 15 quarterback pressures, two tackles for loss and a fumble recovery.
- As a rookie in 2014, Jones played in seven games with one start. He posted his first career sack against Indianapolis on Dec. 28.
- As a senior at Penn State, Jones was named first-team All-Big Ten Conference after finishing fifth on the team with a career-high 56 tackles and a career-best three sacks.
- Jones was named Penn State's Outstanding Senior Player and the recipient of the team's Reid-Robinson Award.

#### **TITANS TIDBITS:**

- Jones majored in criminal justice at Penn State and spent a portion of his 2013 summer as an intern observing the Spring Township Police Department near State College.
- Jones entered the Penn State program after being rated the second-best offensive lineman in the nation during his playing days at Johnson City High School. He switched to the other side of the ball and made an immediate impact as a true freshman.
- Jones lists his father, Steve, as the most inspirational person in his life. Steve raised DaQuan as a single father and one of his father's greatest traits is that he works extremely hard in everything he does. Steve works as an executive chef at Cornell University.
- Jones is in the process of launching his own non-profit organization called "Create Your Legacy."

#### **CAREER TRANSACTIONS:**

• The Johnson City, N.Y., native was selected by the Titans in the fourth round (112th overall) of the 2014 NFL Draft.

#### **SEASON RECAPS:**

#### 2016 (4/4):

- Against Minnesota (9/11), started at defensive end and collected a tackle and a quarterback pressure.
- At Detroit (9/18), started at defensive end and posted a tackle.
- Against Oakland (9/25), started at defensive end and tallied a tackle.
- At Houston (10/2), started at defensive end and recorded three tackles.

**2015** (16/16): Started all 16 games at defensive end and registered 67 tackles, 15 quarterback pressures, two stops for loss and a fumble recovery. Tied for the team lead in quarterback pressures twice in 2015 (vs. BUF, at NYJ).

• At Tampa Bay (9/13), started at defensive end and led all Titans defensive linemen with a career-high seven tackles, including a stop for loss. Teamed with Karl Klug to stuff Doug Martin for no gain on a rush off right guard at the end of the first quarter. Stuffed Jorvorskie Lane for no gain on a rush off right guard in the third quarter. Combined with Wesley Woodyard to stuff Bobby Rainey for a two-yard loss on a rush up the middle in the fourth quarter.

- Against Buffalo (10/11), started at defensive end and posted three tackles and two quarterback pressures. Combined with Zach Brown to stonewall Cierre Wood for no gain on a rush off left end in the second stanza.
- At Houston (11/1), started at defensive end and registered six tackles and a quarterback pressure. Combined with Derrick Morgan to stop Alfred Blue for no gain on a rush off right tackle in the second quarter.
- At New Orleans (11/8), started at defensive end and totaled five tackles and two quarterback pressures. Combined with Angelo Blackson to stuff Mark Ingram for no gain on a goalline rush early in the second quarter. Halted a Saints' drive by combining with Michael Griffin to stuff Mark Ingram for no gain on a third-and-one rush early in the third quarter. Stonewalled Mark Ingram for no gain on a rush off right guard late in the third quarter.
- Against Carolina (11/15), started at defensive end and tallied four tackles, including a stop for loss. Crashed through the line and dropped Jonathan Stewart for a five-yard loss on rush off left guard in the second quarter.
- Against Oakland (11/29), started at defensive end and recorded two tackles, a fumble recovery and a quarterback pressure. Recovered a Derek Carr botched snap in the fourth quarter.
- At New England (12/20), started at defensive end and tallied five tackles and a quarterback pressure. Combined with Avery Williamson to stuff Brandon Bolden for no gain on a rush off right tackle in the final stanza. Stonewalled Joey losefa for a one-yard loss on a rush up the middle late in the fourth quarter.

**2014 (7/1):** Appeared in seven games with one start at defensive end during his rookie campaign and registered 13 tackles, a sack, three quarterback pressures, two stops for loss and a forced fumble. Was inactive for eight games and did not play in one contest. Made his NFL debut at Indianapolis (9/28/14). Made his first career NFL start and notched his first career sack against Indianapolis (12/28/14). Led the team in sacks once (vs. IND).

- At Indianapolis (9/28), made his NFL debut as a reserve defensive tackle and amassed his first career tackle.
- At Philadelphia (11/23), saw action as a reserve defensive tackle and amassed two tackles, including a stop for loss. Stuffed Chris Polk for a two-yard loss on a rush up the middle in the final stanza.
- At Jacksonville (12/18), saw action as a reserve at defensive end and registered two tackles, including a stop for loss. Combined with Avery Williamson to stuff Toby Gerhart for no gain on a rush up the middle in the fourth quarter.
- Against Indianapolis (12/28), registered his first career NFL start and tallied a career-high six tackles, his first career sack, a forced fumble and two quarterback pressures. Dropped Andrew Luck for a seven-yard sack while forcing a fumble that was recovered by the Colts in the first quarter.

#### **COLLEGE:**

- Started 23 of 46 games at Penn State, with all of his starting assignments coming during the last two seasons. Jones finished his career with 92 tackles, adding 4.5 sacks for minus 28 yards, 15.5 stops for losses totaling 55 yards, two fumble recoveries and a pass deflection.
- As a senior (2013), was first-team All-Big Ten Conference by the league's coaches and second-team All-Conference by the media and BTN.com. Was named Penn State's Outstanding Senior Player and the recipient of the team's Reid-Robinson Award. Also named to the Outland Trophy Watch List. Named Most Valuable Player by his teammates after the season. Started all 12 games at defensive tackle, finishing fifth on the team with a career-high 56 tackles (33 solos). His tackle total was the most for any interior defensive lineman in the Big Ten during the 2013 campaign. Added three sacks for minus 21 yards and led the Nittany Lions with 11.5 stops for losses of 42 yards and also recovered one fumble.

- As a junior (2012), secured a starting role during training camp and started the first 11 games at defensive tackle. Recorded 22 tackles, with an assisted sack, two stops for losses of six yards, a fumble recovery and a pass deflection. Played an instrumental role for a defense that ranked second in the Big Ten Conference and 16th nationally in scoring defense at 19.1 points per game, as the Nittany Lions held six teams to 17 or fewer points.
- As a sophomore (2011), was a top reserve at defensive tackle and played in all 13 games, recording eight tackles.
- As a freshman (2010), held out of the initial four games for a possible redshirt season, but his play in practice and potential got him on the field.
   Made his debut in the Big Ten-opener at lowa and played in the final nine games. Was one of seven true freshmen to play, registering six tackles, including a sack and two tackles for loss.
- · Majored in criminal justice at Penn State.

#### **PERSONAL:**

- Single, splits time between Nashville and Johnson City, N.Y.
- Attended Johnson City (N.Y.) Senior High School and was rated as the second-best offensive lineman in the state by Rivals.com.
- Was a standout on both sides of the ball and earned four-star prospect status from Scout.com. Recorded 60 tackles as a senior.
- Totaled 70 tackles during his junior season, and also posted three sacks and recovered four fumbles.

- Served as football and basketball team captain and was also a member of the track and field team throwing the shot put.
- On Twitter: @RiDQulous\_98
- On Instagram: @dgj\_90
- List of favorites: (movie) "Captain America: The Winter Soldier"; (TV show) "Supernatural"; (actor) Martin Lawrence; (music artist) Jay-Z; (school subject) criminal justice; (car) Mercedes S Class; (video game) NBA 2K; (food) dad's chicken parmesan; (book) "The Five People You Meet in Heaven" by Mitch Albom; and (pro sports team as a child) Philadelphia Eagles.
- Born DaQuan Steven Jones on Dec. 27, 1991 in Johnson City, N.Y.

										D	a	QL	JA	N	J	01	N	S	' GAI	ME-	B	Y-G	A	M	Ε											
2014 Ter	nessee	Titans	<b>i</b>																Nov 15	Car	L	S	4	1	3	0.0	0.0	1	1	0	0	0	0	0	0 (	0
Date	Opp	W/L	P/S	Tot S	olo A	sst	Sk	- Yds	QBP	TFL	Int-	Yds -	TD I	D F	FF	R - Yo	ds S	pΤ	Nov 19	@ Jax	L	S	3	3	0	0.0	0.0	2	0	0	0	0	0	0	0 (	0
Sept 7	@ KC	W																-	Nov 29	Oak	Ĺ	S	2	1	1	0.0	0.0	1	0	0	0	0	0	0	1 (	0
Sept 14	Dal	L	IA																Dec 6	Jax	W	S	3	1	2	0.0	0.0	1	0	0	0	0	0	0	0 (	0
Sept 21	@ Cin	L	IA																Dec 13	@ NYJ	L	S	3	3	0	0.0	0.0	2	0	0	0	0	0	0	0 (	0
Sept 28	@ Ind	L	р	1	0	1	0.0	0.0	0	0	0	0	0	0	0	0	0	0	Dec 20	@ NE	Ĺ	S	5	4	1	0.0	0.0	1	0	0	0	0	0	0	0 (	0
Oct 5	Cle	L	ΙÀ																Dec 27	Hou	Ī	S	5	3	2	0.0	0.0	1	0	0	0	0	0	0	0 (	0
Oct 12	Jax	W D	NP																Jan 3	@ Ind	Ĺ	S	5	4	1	0.0	0.0	0	0	0	0	0	0	0	0 (	0
Oct 19	@ Was	L	р	1	0	1	0.0	0.0	0	0	0	0	0	0	0	0	0	0	Totals	0	3-13	16/16	67	45	22	0.0	0.0	15	2	0	0	0	0	0	1 (	
Oct 26	Hou	L	ΙÀ																10																	
Nov 9	@ Bal	L	р	0	0	0	0.0	0.0	0	0	0	0	0	0	0	0	0	0	2016 Tei	nessee	Titans	6														
Nov 17	Pit	L	IÀ																Date	Opp	W/L	P/S	Tot S	Solo A	sst	Sk	- Yds	QBP	TFL	Int-	Yds	-TD	PD	FF F	R - Yds	SpT
Nov 23	@ Phi	L	р	2	1	1	0.0	0.0	0	1	0	0	0	0	0	0	0	0	Sept 11	Min	Ĺ	S	1	0	1	0.0	0.0	1	0	0	0	0	0	0	0 0	0
Nov 30	@ Hou	L	ΙÀ																Sept 18	@ Det	W	S	1	0	1	0.0	0.0	0	0	0	0	0	0	0	0 0	0
Dec 7	NYG	L	IA																Sept 25	Oak	L	S	1	0	1	0.0	0.0	0	0	0	0	0	0	0	0 (	0
Dec 14	NYJ	L	p	1	1	0	0.0	0.0	1	0	0	0	0	0	0	0	0	0	Oct 2	@ Hou	L	S	3	3	0	0.0	0.0	0	0	0	0	0	0	0	0 0	0
Dec 18	@ Jax	L	р	2	1	1	0.0	0.0	0	1	0	0	0	0	0	0	0	0	Oct 9	@ Mia																
Dec 28	Ind	L	S	6	4	2	1.0	1.0	2	0	0	0	0	0	1	0	0	0	Oct 16	Cle																
Totals		2-14	7/1	13	7	6	1.0	1.0	3	2	0	0	0	0	1	0	0	0	Oct 23	Ind																
																			Oct 27	Jax																
2015 Ter	nnessee																		Nov 6	@ SD																
Date	Орр	W/L		Tot S	olo A	sst	Sk	- Yds	QBP	TFL	Int-	Yds -	TD I	D F	FF	R - Yo	ds S	pΤ	Nov 13	GB																
Sept 13	@ TB	W	S	7	7	0	0.0	0.0	0	1	0	0	0	0	0	0	0	0	Nov 20	@ Ind																
Sept 20	@ Cle	L	S	2	2	0	0.0	0.0	1	0	0	0	0	0	0	0	0	0	Nov 27	@ Chi																
Sept 27	Ind	L	S	4	2	2	0.0	0.0	0	0	0	0	0	0	0	0	0	0	Dec 11	Den																
Oct 11	Buf	L	S	3	1	2	0.0	0.0	2	0	0	0	0	0	0	0	0	0	Dec 18	@ KC																
Oct 18	Mia	L	S	6	2	4	0.0	0.0	0	0	0	0	0	0	0	0	0	0	Dec 24	@ Jax																
Oct 25	Atl	L	S	4	2	2	0.0	0.0	0	0	0	0	0	0	0	0	0	0	Jan 1	Hou																
Nov 1	@ Hou	L	S	6	5	1	0.0	0.0	1	0	0	0	0	0	0	0	0	0	Totals		1-3	4/4	6	3	3	0.0	0.0	1	0	0	0	0	0	0	0 0	0
Nov 8	@ NO	W	S	5	4	1	0.0	0.0	2	0	0	0	0	0	0	0	0	0	1																	
																			•																	

					Dat	QUAI	סר א	MES	o' NE	LSI	AII	SIIC	S						
REGI	JLAR SEASON	ı		TAC	KLES						INT	ERCE	PTIO	NS		FUN	/IBLE	S	
Year	Team	GP	GS	Tot	Solo	Asst	Sk	Yds	QBP	TFL	No	Yds	Lg	TD	PD	FF	FR	Yds	SpT
2014	Tennessee	7	1	13	7	6	1.0	1.0	3	2	0	0	0	0	0	1	0	0	0
2015	Tennessee	16	16	67	45	22	0.0	0.0	15	2	0	0	0	0	0	0	1	0	0
2016	Tennessee	4	4	6	3	3	0.0	0.0	1	0	0	0	0	0	0	0	0	0	0
NFL '	Totals	27	21	86	55	31	1.0	1.0	19	4	0	0	0	0	0	1	1	0	0

#### **Single-Game Highs**

Tackles - 7 at Tampa Bay (9/13/15)

Sacks - 1 vs. Indianapolis (12/28/14)

Quarterback Pressures - 2 (Five times, last at N.Y. Jets 12/13/15)

Forced Fumble - 1 vs. Indianapolis (12/28/14)

Fumble Recovery - 1 vs. Oakland (11/29/15)



# DENNIS KELLY GUARD/TACKLE • 6'8" • 321 LBS • COLLEGE: PURDUE ACQUIRED: TRADE (PHI) - 2016 • NFL EXPERIENCE (NFL/TITANS): 5/1 HOMETOWN: CHICAGO HEIGHTS, ILL. GAMES PLAYED/GAMES STARTED: 34/15 (PLAYOFFS: 0/0)

PRO: The Titans acquired Dennis Kelly in a trade with the Philadelphia Eagles during the 2016 training camp. The 6-foot-8-inch, 321-pounder provides quality depth along the offensive front, having logged starts at right tackle, right guard and left guard during his NFL career. The 2012 fifth-round pick spent his first four NFL campaigns as a member of the Philadelphia Eagles and appeared in 30 games with 15 starts from 2012-15.

#### **TITANS TIDBITS:**

- Kelly's brother, Tim, played football at Eastern Illinois and is currently an offensive quality control coach for the Houston Texans.
- Kelly's favorite football player growing up was former Titans great Jevon Kearse.
- Kelly claims that the biggest influence on his life and career has been his
  entire family. "We're a Southside [Chicago] Irish family, so we share a really
  tight bond and they've inspired me to get to where I am today."
- Kelly went back to school during the 2014 offseason to earn his degree in organizational leadership from Purdue.
- Kelly is an avid professional wrestling fan that does not let the opportunity pass him by whenever a live WWE show is in town. He lists the Undertaker as the one person in the world he would like to have dinner with.

#### **CAREER TRANSACTIONS:**

- A native of Chicago Heights, Ill., Kelly was originally selected by the Philadelphia Eagles in the fifth round (153rd overall) of the 2012 NFL Draft.
- Traded by the Eagles to the Titans in exchange for wide receiver Dorial Green-Beckham on Aug. 16, 2016.

#### **SEASON RECAPS:**

#### 2016 (4/0 - Tennessee):

- Against Minnesota (9/11), saw limited action as an extra tackle and on special teams.
- At Detroit (9/18), played as a reserve on special teams.
- Against Oakland (9/25), saw limited action as an extra tackle and on special teams.
- At Houston (10/2), saw limited action as a reserve at right tackle when Jack Conklin left the game briefly with an injury.

**2015 (14/2 - Philadelphia):** Appeared in a career-high 14 games with two starts at right tackle.

**2014** (3/3 - Philadelphia): Started three games for the Eagles, two at left guard and one at right guard. Was inactive for 13 contests.

 At Indianapolis (9/15), started at left guard for the first time in his career, filling in for an injured Evan Mathis

2013 (0/0 - Philadelphia): Was inactive for all 16 contests.

**2012 (13/10 - Philadelphia):** Played in 13 games with 10 starts as a rookie. Made three starts at right guard and seven starts at right tackle. Did not play in three contests.

- Against Atlanta (10/28), made his first-career start at right guard.
- At Washington (11/18), started at right tackle for the first time in his career.

#### COLLEGE:

- Spent four seasons (2008-11) at Purdue and appeared in 42 career games, including starts in 37 consecutive games.
- Named the team's Bob Griese Offensive Most Valuable Player in both

2010 and 2011.

- Was a team co-captain and offensive MVP as a senior in 2011. Selected an All-Big Ten honorable mention choice by the conference's coaches and media. With Kelly anchoring the left tackle spot, the 2011 Boilermaker line cleared the way for a running game that produced 11 100-yard rushing games in 13 contests, including 393 yards against Southeast Missouri and 265 yards against Western Michigan in the Little Caesars Pizza Bowl.
- Named the team MVP on offense as a junior in 2010. Started in all 12 games and helped anchor an offensive line that blocked for a school-record five consecutive games with 200-plus rushing yards. Earned All-Big Ten honorable mention and Academic All-Big Ten accolades as a junior.
- Started at left tackle in all 12 games as a sophomore in 2009 and garnered Academic All-Big Ten honors.
- Appeared in five games as a reserve during his freshman campaign in 2008.
- Graduated with a degree in organizational leadership and supervision from Purdue.

#### PERSONAL:

- Married to Jerianna, and the couple gave birth to their first child, Eden Caroline, in July 2015. They own two dogs, Harley and Sanford.
- Attended Marian Catholic (Chicago Heights, III.) High School, where he was a three-year starter at tight end. Named All-area and team captain as senior and honorable mention all-area his junior year.
- Also played basketball in high school.
- Follow Kelly on Twitter: @DennisKelly67
- List of favorites: (movies) "Inception," "Boondock Saints" and "The Dark Knight" trilogy; (TV show) "How I Met Your Mother"; (book) *To Kill A Mockingbird*; (meal) his dad's spaghetti; and (musical artists) Killswitch Engage and Breaking Benjamin.
- Born Dennis Andrew Kelly on Jan. 16, 1990 in Chicago Heights, III.

#### **DENNIS KELLY'S NFL STATISTICS**


#### **REGULAR SEASON** Year **Team** GP GS 2012 Philadelphia 13 10 2013 Philadelphia 0 0 2014 Philadelphia 3 3 2015 2 Philadelphia 14 2016 Tennessee 4 0 **NFL Totals** 15

#### Starts Breakdown:

2012 - RG 3, RT 7; 2014 - LG 2, RG 1; 2015 - RT 2

#### **Additional Career Statistics**

Fumble Recovery - 2 (2015)



## 6 BRETT KERN

PUNTER • 6'2" • 214 LBS • COLLEGE: TOLEDO

ACQUIRED: WAIVERS - 2009 (DEN) • NFL EXPERIENCE (NFL/TITANS): 9/8

HOMETOWN: GRAND ISLAND, N.Y.

GAMES PLAYED/GAMES STARTED: 132/0 (PLAYOFFS: 0/0)

PRO: Brett Kern is a strong-legged punter that has shown a keen ability to down his kicks inside the opponents' 20-yard line. He was rewarded during the 2015 offseason with a new multi-year contract with the Titans. The ninth-year pro enters 2016 as the franchise's all-time leader in gross punting average and net punting average and ranks second in career punts, trailing only Craig Hentrich (861). He is coming off arguably his two best seasons with the Titans. In 2015, the 6-foot-2-inch, 214-pounder totaled a 47.4-yard gross average (second in franchise history), a 40.3 net average (third in franchise history), a career-high 34 punts inside the 20 (third in franchise history) and only one touchback (career low). In 2014, he broke his own franchise record for single-season net punting, averaging 40.8 net yards per attempt. He initially set the record in 2012 (40.4), the same year he set the club's single-season gross punting mark (47.6). Kern joined the Titans franchise during the 2009 season when he was claimed off waivers from the Denver Broncos.

#### **CAREER HIGHLIGHTS:**

- In 2015, Kern continued his assault on the team's all-time punting records. He launched a career-high tying 88 punts becoming the second-leading punter in franchise history, placed a career-high 34 punts inside the 20 (third in franchise history) and only one touchback (career low). He also accomplished a first-of-its-kind feat, becoming the first punter in NFL history to record 80 or more punts, a net average of 40 yards, and one or zero touchbacks in a single season. He owns the top five net punting seasons in franchise history and six of the team's top eight net punting seasons.
- In 2014, Kern booted 88 total punts for a gross average of 46.8 yards and a net average of 40.8 yards, which broke his own single-season team record (40.4-yard net average in 2012).
- In 2013, Kern punted 78 times for 3,386 yards (43.4 avg.). He placed a career-best 32 punts inside the 20-yard line with a career-low two kicks as touchbacks.
- Kern arguably had his most productive season in 2012 when he ranked fifth in the AFC with a franchise record and career-best 47.6 gross punt average. He also finished ninth in the AFC with a then-franchise record and career-high 40.4 net punting average.
- In 2009, Kern's combined average of 45.5 yards per punt with the Titans and Broncos ranked eighth in the NFL. He also downed a combined 27 punts inside the opponents' 20-yard line.
- In 2008, Kern ranked fifth in the league with a 46.7-yard punting average and was named to the All-Rookie team by Pro Football Weekly/PFWA and the Sporting News.

#### TITANS TIDBITS:

- Kern's father, Cal, is a former professional soccer goalie.
- Kern is an avid golfer that sports a +1 handicap. He picked the game up late in his high school years and caddied for three summers at Inverness Golf Club while in college. The course is located in Toledo, Ohio, and has hosted PGA and NCAA Championships. In 2011, Kern competed in The Vinny, a local golf fundraising tournament hosted by singers Vince Gill and Amy Grant, and finished fourth in the event.

#### **CAREER TRANSACTIONS:**

- The Grand Island, N.Y., native was originally signed by the Denver Broncos as a rookie free agent on April 28, 2008.
- Claimed by the Titans off waivers from the Broncos on Oct. 27, 2009.

#### **SEASON RECAPS:**

**2016 (4/0 - Tennessee):** Ranks second in the AFC with a 49.5 gross avg. Has registered 10 punts of 50 or more yards in 2016.

- Against Minnesota (9/11), punted five times for 231 yards (46.2 avg.) with one kick placed inside the 20-yard line. Pinned the Vikings deep in their own territory with a 35-yard punt that was fair caught at the Minnesota 10-yard line in the second quarter.
- At Detroit (9/18), punted three times for 142 yards (47.3 avg.) with one kick placed inside the 20-yard line. Pinned the Lions deep in their own territory with a 37-yard punt that was downed by Cody Riggs at the Lions' one-yard line in the second stanza.
- Against Oakland (9/25), punted six times for 311 yards (51.8 avg.) with three kicks placed inside the 20-yard line. Pinned the Raiders deep in their own territory with a 53-yard punt that was fair caught at the Oakland seven-yard line. Boomed a 40-yard punt that was fair caught at the Raiders' nine-yard line in the second quarter. Pinned the Raiders deep in their own territory with a booming 62-yard punt that went out of bounds at the Oakland 10-yard line in the third quarter.
- At Houston (10/2), punted five times for 257 yards (51.4 avg.) with one kick inside the 20-yard line and one touchback. Pinned the Texans deep in their own territory with a 40-yard punt that was downed at Houston nine-yard line.

2015 (16/0 - Tennessee): Totaled 88 punts (tied for fifth place in franchise history), a 47.4-yard gross average (second in franchise history), a 40.3 net average (third in franchise history), a career-high 34 punts inside the 20 (third in franchise history) and only one touchback (career low). Accomplished a first-of-its-kind feat, becoming the first punter in NFL history to record 80 or more punts, a net average of 40 yards, and one or zero touchbacks in a single season. Boomed 42 punts of 50 or more yards in 2015. Placed a career-high seven punts inside the 20-yard line against Houston (12/27/15), which also qualified as the most ever recorded for the franchise (statistic tracked since 1976) and the most by any NFL punter in 2015. The seven punts inside the 20 also tied for the third-highest total in any NFL game since 1976. On his third punt of the day against Houston (12/27/15), passed Jim Norton (522) for second place on the franchise's all-time career punting list. Registered four punts at Tampa Bay (9/13/15) and became the third player in franchise history to reach 450 punts in a Titans/Oilers uniform.

- At Tampa Bay (9/13), punted four times for 189 yards (47.3 avg.) with one kick placed inisde the 20-yard line. Boomed a 57-yard punt in the second quarter. Pinned the Browns deep in their territory with a 38-yard punt that was downed at the two-yard line in the third quarter.
- At Cleveland (9/20), punted six times for 298 yards (49.7 avg.) with one kick inside the 20-yard line.
- Against Atlanta (10/25), punted seven times for 305 yards (43.6 avg.) with five kicks placed inside the 20-yard line. Pinned Atlanta deep in their own territory with a 36-yard punt that was fair caught at the Falcons' 12-yard line. Boomed a 54-yard punt that was fair caught at the Falcons' 15-yard line. Placed a 39-yard punt that was fair caught at the Atlanta 11-yard line in the second quarter. Pinned the Falcons deep in their own territory with a 38-yard punt that went out of bounds at the Atlanta 12-yard line.
- At Houston (11/1), posted seven punts for 349 yards (49.9 avg.) with three kicks placed inside the 20-yard line and a 45.9 net avg. Six of his seven punts went at least 50 yards or pinned the Texans inside the 20. Pinned the Texans deep in their territory with a 39-yard punt that was fair caught at the Houston 10-yard line in the second quarter. Boomed a 55-yard punt that went out of bounds at the Texans' seven-yard line.
- At New Orleans (11/8), punted five times for 253 yards (50.6 avg.) with two kicks placed inside the 20-yard line. Boomed a 55-yard punt that was downed at the New Orleans eight-yard line in the second quarter.
- At Jacksonville (11/19), appeared in his 100th game with the Titans and

punted five times for 226 yards (45.2 avg.) with two kicks placed inside the 20-yard line.

- At New England (12/20), punted five times for 272 yards (54.4 avg.) with one kick placed inside the 20-yard line. Boomed a 61-yard punt that Danny Amendola later fumbled setting up the Titans' first scoring drive. Boomed a 56-yard punt that went out of bounds at the Patriots' six-yard line in the third guarter.
- Against Houston (12/27), punted a season-high nine punts for 427 yards (47.4 avg.) with a career-high seven kicks placed inside the 20-yard line. Boomed a 58-yard punt to the Texans' six-yard line in the first quarter. Pinned the Texans deep in their own territory with a 31-yard punt that went out of bounds at the Houston five-yard line. Blasted a 59-yard punt to the Texans' six-yard line in the fourth quarter. On his third punt of the day, passed Jim Norton (522) for second place on the franchise's all-time career punting list.
- At Indianapolis (1/3), punted six times for 300 yards (50.0 avg.) with two kicks placed inside the 20-yard line. Pinned the Colts deep in their own territory with a 51-yard punt to the Indianapolis nine-yard line in the opening stanza. Boomed a 52-yard punt that was fair caught at the Colts' eight-yard line in the third quarter.
- **2014** (16/0 Tennessee): Appeared in all 16 games and set a franchise record with a 40.8 net punt average. Punted career-high 88 times for career-best 4,118 yards (46.8 avg.) with 28 kicks placed inside the opponents' 20-yard line. His 46.8 gross average was the third-highest of his career. Boomed 37 punts of 50 or more yards in 2014. Notched a 48.8-yard net average at Baltimore (11/9/14), the third best of his career and the fourth best in team history. Notched a career-long and franchise-tying long 79-yard punt against Indianapolis (12/28/14).
- At Kansas City (9/7), punted six times for 304 yards with three kicks placed inside the 20-yard line. Boomed a 63-yard punt in the first quarter and nailed a 56-yard punt that forced the returner out of bounds at the Chiefs' two-yard line in the second quarter. His 50.7 gross average was his highest since Dec. 30, 2012 (51.0 against Jacksonville), and his 63-yard punt was his longest since a 63-yarder on Sept. 22, 2013 against the Chargers.
- At Indianapolis (9/28), saw action in his 100th career regular season game and punted six times for 265 yards (44.2 avg.) with two kicks placed inside the 20-yard line. Pinned the Colts deep in their own territory with a 35-yard punt that was fair caught at the Indianapolis nine-yard line in the third quarter.
- Against Jacksonville (10/12), punted five times for 249 yards (49.8 avg.) with a three kicks placed inside the 20-yard line. Flipped field position by booming a 69-yard punt in the fourth quarter. It was the third-longest punt of his career and his longest since Dec. 2, 2012 against the Houston Texans (70 yards).
- Against Houston (10/26), totaled six punts for a 51.7-yard gross average and a 48.7 net average with two punts placed inside the 20. His net average at the time was the third best of his career and the fourth best in team history (minimum four punts). In the third quarter, he booted a punt that went 62 yards and pinned the Texans on their own two-yard line. His six punts gave him 400 total punts in a Titans uniform. He became the fourth player in franchise history to reach 400 punts, joining Craig Hentrich (861), Jim Norton (519) and Cliff Parsley (429).
- At Baltimore (11/9), punted eight times for 414 yards (51.8 avg.) with a 48.8 net avg. His 48.8-yard net average was the third best of his career and the fourth best in team history. Boomed a 58-yard punt to the Ravens' 18-yard line in the fourth quarter.
- Against N.Y. Giants (12/7), punted six times for 284 yards (47.3 avg.).
   In the third quarter, recorded the 500th punt of his seven-year NFL career.
   He also moved past Cliff Parsley (431 career punts) for third place on the team's all-time career punts list.
- Against N.Y. Jets (12/14), punted six times for 295 yards (49.2 avg.) with three kicks placed inside the 20-yard line. Pinned the Jets deep in their own territory with a 49-yard punt that was fair caught at the New York seven-yard line in the second quarter. Placed a 38-yard punt that was fair caught at the Jets' 10-yard line in the second stanza. On his third punt of the game, which marked his 432nd punt as a member of the Titans, he moved past Cliff Parsley (431 career punts) for third place on the team's all-time punting list.
- Against Indianapolis (12/28), punted seven times for 383 yards (54.7 avg.) with a career-long punt of 79 yards. Three of his kicks were placed inside the 20-yard line. His 79-yarder broke his previous career long of 71 yards (at Miami on Nov. 11, 2012) and tied the franchise record. Jim Norton set the record against Kansas City on Nov. 22, 1964, and it never

was equaled until Kern's attempt. Kern punted seven times against the Colts for a gross average of 54.7 yards per punt, a net average of 46.1 yards per punt and three punts inside the 20. His gross average was the third-highest of his career.

- **2013 (16/0 Tennessee):** Appeared in all 16 games and punted 78 times for 3,386 yards (43.4 avg.). Placed a career-best 32 punts inside the 20-yard line with a career-low two kicks as touchbacks. Set a career-high and a franchise record by placing six punts inside the 20-yard line against Houston (12/29/13). Boomed 24 punts of 50 or more yards in 2013.
- Against San Diego (9/22), punted three times for 140 yards (46.7 avg.) with two kicks placed inside the 20-yard line and a long of 63 yards. Flipped field position with a 63-yard punt that was downed at the Chargers' 17-yard line in the first quarter. Was credited with one rush for zero yards after fumbling a snap in the second quarter. Pinned the Chargers deep in their own territory with a 35-yard punt that was downed at the San Diego 11-yard line in the fourth quarter.
- Against N.Y. Jets (9/29), punted seven times for 293 yards (41.9 avg.) and tied a career-best with four kicks inside the 20-yard line. Boomed a 53-yard punt to the Jets' 15-yard line in the second quarter. Nailed a 50-yard punt to the Jets' 12-yard line early in the third quarter. Pinned the Jets deep in their territory with a 34-yard punt that was downed by Tommie Campbell at the New York one-yard line in the third quarter. Boomed a 54-yard punt to the Jets' 24-yard line in the third stanza.
- Against Kansas City (10/6), punted six times for 272 yards (45.3 avg.) with two kicks inside the 20-yard line. Boomed a 56-yard punt to the Chiefs' 12-yard line in the first quarter.
- At Denver (12/8), punted four times for 201 yards (50.3 avg.) with a long punt of 62 yards. Boomed a 62-yard punt to the Broncos' 15-yard line in the second quarter.
- Against Arizona (12/15), punted three times for 145 yards (48.3 avg.) with two kicks placed inside the 20-yard line. Pinned the Cardinals deep in their own territory with a 51-yard punt that was downed at the Arizona three-yard line in the second quarter.
- Against Houston (12/29), punted six times for 253 yards (42.2 avg.) and set a franchise record with all six kicks being placed inside the 20-yard line. Pinned the Texans at their own five-yard line with a 38-yard punt late in the third quarter. Boomed a 53-yard punt that was fair caught at the Houston 10-yard line. Nailed a 56-yard punt that went out of bounds at the Texans' nine-yard line.
- **2012** (16/0 Tennessee): Appeared in all 16 games and ranked fifth in the AFC with a franchise record 47.6 gross punt average. Ranked ninth in the AFC with a franchise record 40.4 net punting average. Posted career-highs with 10 punts and 391 punt yards against N.Y. Jets (12/17/12). Ranked third in franchise history with a career-best 49.0 net punting average at Jacksonville (11/25/12). Boomed a career-long 71-yard punt at Miami (11/11/12). Boomed 34 punts of 50 or more yards in 2012.
- Against New England (9/9), punted four times for 209 yards (52.3 avg.) and placed two punts inside the 20-yard line. Flipped field position by booming a 56-yard punt in the opening quarter. Nailed a 54-yard punt to the Patriots' eight-yard line late in the second quarter. Lined up in the back of the end zone and booted a 55-yard punt in the third quarter.
- At San Diego (9/16), punted seven times for a then career-best 361 yards (51.6 avg.). Notched the third-best net punt average in franchise history with a then career-high 48.6 net punt average. Boomed a 63-yard punt to the Chargers' 25-yard line in the second quarter. Nailed a 54-yard punt that was marked out of bounds at the Chargers' 16-yard line in the third quarter.
- At Houston (9/30), punted seven times for 326 yards (46.6 avg.) and placed two kicks inside the 20-yard line. Boomed a 50-yard punt to the Texans' 14-yard line in the first quarter. Pinned the Texans deep in their own territory with a 52-yard punt to the Houston 12-yard line in the second stanza. Placed a 33-yard punt that was downed at the Houston seven-yard line. Blasted a 60-yard punt to the Texans' 14-yard line late in the third quarter.
- Against Pittsburgh (10/11), punted five times for 261 yards (52.2 avg.) with two kicks placed inside the 20-yard line. Boomed a 61-yard punt to the Steelers' 15-yard line in the second quarter. Flipped field position by nailing a 58-yard punt late in the second quarter.
- At Miami (11/11), punted four times for 208 yards (52.0 avg.) with a net avg. of 48.0 yards. Placed three kicks inside the 20-yard line. Boomed a career-long 71-yard punt that rolled out of bounds at the Dolphins' 15-yard line in the first quarter. Nailed a 50-yard punt to the Dolphins' 14-yard line in the second quarter. Placed a 36-yard punt that was downed at the Miami eight-yard line in the fourth quarter.

- At Jacksonville (11/25), punted four times for 201 yards (50.3 avg.) and posted a career-best 49.0 net punting average. The net punting average ranked third in Titans' franchise history.
- Against Houston (12/2), punted six times for 303 yards (50.5 avg.) with two kicks inside the 20-yard line. Boomed a 70-yard punt to flip field position in the first quarter. Pinned the Texans deep in their own territory with a 40-yard punt that was downed at the Houston one-yard line in the second quarter. Registered a special teams tackle on coverage units.
- At Indianapolis (12/9), punted three times for 165 yards (55.0 avg.) with one kick placed inside the 20-yard line. Boomed a 53-yard punt to the Colts' 16-yard line in the second quarter. Nailed a 57-yard punt to the Colts' 13-yard line late in the fourth quarter.
- Against N.Y. Jets (12/17), punted a career-best 10 times for a career-high 391 yards with four kicks placed inside the 20-yard line. Pinned the Jets deep in their territory with a 44-yard punt that was fair-caught at the New York seven-yard line in the second quarter. Flipped field position with a 43-yard punt that fair-caught at the Jets' eight-yard line in the fourth quarter.
- **2011 (16/0 Tennessee):** Appeared in all 16 games and set a new franchise record with his 39.4-yard net average, topping Craig Hentrich's previous franchise high of 39.2 yards, set in 1998. Registered a career-high 86 punts for 3,747 yards (43.6 avg.). Set a career-high with 31 punts placed inside the 20-yard line in 2011. Ranked seventh in the AFC with a 39.4-yard net punt avg. Boomed 22 punts of 50 or more yards in 2011.
- Against Baltimore (9/18), punted three times for 119 yards with two punts placed inside the 20-yard line. Nailed a 55-yard punt in the first quarter. Pinned the Ravens deep in their own territory with a 33-yard punt that was downed by Gerald McRath at the Baltimore four-yard line in the opening stanza.
- Against Denver (9/25), punted four times for 176 yards (44.0 avg.).
   Boomed a 62-yard punt in the first quarter. Nailed a 51-yard punt later in the opening stanza. Kept a Titans' scoring drive alive by scooping up an errant snap and racing 21 yards down the right sideline in the second quarter.
- Against Houston (10/23), punted seven times for 319 yards (45.6 avg.) with two kicks inside the 20-yard line. Tallied a 44-yard punt that was downed at the Texans' eight-yard line in the first quarter. Boomed a 54-yard punt in the second quarter that went out of bounds at the Texans' six-yard line. Launched a 53-yard punt early in the third quarter.
- Against Indianapolis (10/30), tied a career-high with eight punts for 330 yards (41.3 avg.). Placed a 30-yard punt that was fair caught at the Colts' 13-yard line late in the first stanza. Boomed a 55-yard punt in the third quarter and a 54-yard punt in the final stanza.
- At Indianapolis (12/18), punted seven times for 329 yards (47.0 avg.) with a 45.0-yard net avg. Boomed a 55-yard punt to the Colts' 14-yard line in the first quarter. Nailed a 58-yard punt early in the second stanza.
- Against Jacksonville (12/24), punted four times for 172 yards (43.0 avg.) with three kicks placed inside the 20-yard line. Nailed a 47-yard punt that was downed at the Jaguars' three-yard line in the first quarter. Placed a 30-yard punt that was downed at the Jaguars' eight-yard line in the second stanza. Boomed a 51-yard punt that was fair caught at the Jaguars' 16-yard line in the third quarter.
- At Houston (1/1), punted six times for 286 yards (47.7 avg.) and tied a season-best with four kicks placed inside the 20-yard line and a 45.8 net avg. Placed a 35-yard punt that was downed at the Texans' 10-yard line in the first quarter. Nailed a 47-yard punt that was downed at the Texans' three-yard line in the second stanza. Boomed a 58-yard punt in the third quarter. Booted a 52-yard punt that went out of bounds at the Texans' five-yard line in the fourth quarter.
- **2010 (16/0 Tennessee):** Appeared in all 16 games and finished fifth in the AFC with a 39.1-yard net avg. Registered career-highs with 77 punts, 3,302 yards and 39.1 net avg. Tied a career high with four punts inside the 20-yard line at San Diego (10/31/10). Set new career-high with 352 punt yards at Kansas City (12/26/10). Boomed a career-best 68-yard punt against Philadelphia (10/24/10).
- Against Oakland (9/12), punted four times for 200 yards (50.0 avg.) with two kicks placed inside the 20-yard line. Booted a 37-yard punt that was downed at the Raiders' nine-yard line in the second quarter. Boomed a 59-yard punt in the fourth quarter.
- At N.Y. Giants (9/26), punted five times for 214 yards (42.8 avg.). Placed a 37-yard punt that was downed by Michael Griffin at the Giants' one-yard line, which led to a Titans' safety in the third quarter. Boomed a 55-yard punt in the third quarter.
- At Jacksonville (10/18), punted twice for 98 yards (49.0 avg.) with one

- kick placed inside the Jaguars' 20-yard line. Boomed a 51-yard punt to the Jaguars' seven-yard line and Mike Thomas registered a one-yard loss on the return in the first quarter.
- At San Diego (10/31), punted six times for 279 yards (46.5 avg.) and tied a career high by placing four punts inside the Chargers' 20-yard line. Placed a 35-yard punt that was downed at the San Diego nine-yard line. Boomed a 63-yard punt late in the third quarter. Nailed a 48-yard punt that was downed at the Chargers' three-yard line.
- At Houston (11/28), punted seven times for 328 yards (46.9 avg.) with two kicks placed inside the 20-yard line. Boomed a 56-yard punt to the Houston nine-yard line in the first quarter. Nailed a 50-yard punt later in the opening stanza. Booted a 56-yard punt to the Houston 15-yard line in the third quarter.
- **2009 (6/0 Denver; 10/0 Tennessee):** In 10 games with Titans, punted 37 times for 1,665 yards with 18 punts placed inside the 20-yard line and ranked fourth in the AFC with a 45.5 gross avg. Appeared in the first six games with the Denver Broncos and punted 27 times for 1,245 yards (46.1 avg.) while placing nine punts inside the 20-yard line.
- Against Dallas (10/4), boomed six punts for 305 yards (50.8 avg.) with two kicks downed inside the 20-yard line. Nailed four punts for a 55.3 average from Denver territory.
- Against Jacksonville (11/1), made his Titans debut and punted four times for 193 yards (48.3 avg.) with three punts placed inside the 20-yard line in the Titans' 30-13 victory. Boomed a 55-yard punt that sailed out of bounds at the Jaguars' seven-yard line in the second quarter. Nailed a 51-yard punt that was downed at the Jaguars' seven-yard line during the final stanza. Perfectly placed a 37-yard punt that was downed at the Jaguars' three-yard line late in the fourth quarter.
- Against Arizona (11/29), punted four times for 184 yards (46.0 avg.) with two kicks placed inside the 20-yard line in the Titans' 20-17 come-frombehind victory. Placed a 38-yard punt that was downed at the Cardinals' 10-yard line in the fourth quarter.
- At Seattle (1/3), punted four times for 214 yards (53.5 avg.), including a career-best 46.5 net avg. and a career-long 67-yard punt in the Titans' season-ending 17-13 victory. Nailed a 56-yard punt to the Seahawks' 19-yard line in the second quarter. Booted a career-best 67-yard punt in the second stanza.
- 2008 (16/0 Denver): Appeared in all 16 games and ranked fifth in the league with a 46.7-yard gross punting average that marked the third-best season total by a Bronco in club history (min. 45 punts). Received all-rookie honors from Pro Football Weekly/PFWA and The Sporting News. Punted 46 times for 2,150 yards (46.7 gross / 37.8 net) with 13 punts placed inside the 20-yard line. Tied for the third-fewest touchbacks in the NFL with four, marking the fewest in a season by a Bronco with at least 45 punts since 1997 (Tom Rouen, 4).
- Against San Diego (9/14), punted three times for 161 yards (53.7 avg.)
- Against Tampa Bay (10/5), posted five punts for 248 yards (49.6 avg.) with two kicks placed inside the 20-yard line.
- At N.Y. Jets (11/30), nailed five punts for 214 yards (42.8 avg.) with four kicks inside the 20-yard line.

#### **COLLEGE:**

- Played 47 career games at the University of Toledo, punting 189 times for 7,994 yards (42.3 avg.) with 59 punts placed inside the 20-yard line.
- Ranked second in the nation in gross punting average (46.1 yds., 52 punts for 2,399 yards) and was a finalist for the Ray Guy Award (nation's best punter) as a senior.
- Earned third team All-America honors as a senior as the only player from the Mid-American Conference to receive Associated Press All-America honors.
- Named Mid-American Conference's Special Teams Player of the Year as a senior
- Earned a bachelor's degree in geography from Toledo and posted a 3.38 grade point average while earning CoSIDA second-team academic all-district recognition as a senior.

#### PERSONAL:

- Married to Tiffany Kern and the couple has a son, Bryce Jeremiah and two daughters, Anelle Naomi and Quinn Eliana.
- Was a two-time first-team all-state selection at Grand Island High School in Grand Island, N.Y., and averaged 39 yards per punt as a senior and 42.5 yards per punt as a junior.

- Also played basketball and was a long jumper and high hurdler on the track team in high school.
- Follow Kern on Twitter and on Instagram: @brettkern6.
  List of favorites: (movie) "Shooter"; (TV show) "Gold Rush"; (music artist)
  LeCrae, Thousand Foot Krutch, KB, tobyMac; (school subject) geography; (car) 1969 Dodge Charger; (video game) "FIFA," "Tiger Woods PGA Golf"; (food) spaghetti; and (book) the Bible.
- Born Brett Alan Kern on Feb. 17, 1986, in Grand Island, N.Y.

							BRI	all [	KER	N'S	GAM	E-B	Y-G	AME	=						
2008 Denv	er Bronco	os									2011 Teni	nessee Tita	ans								
Date	Орр	W/L	No	Yds	Avg	Net	TB	In 20	Lg	Blk	Date	Орр	W/L	No	Yds	Avg	Net	TB	In 20	Lg	Blk
Sept 8	@ Oak	W	2	80	40.0	38.5	0	1	42	0	Sept 11	@ Jax	L	7	291	41.6	34.3	1	2	48	0
Sept 14	SD	W	3	161	53.7	42.0	1	1	64	0	Sept 18	Bal	W	3	119	39.7	38.3	0	2	55	0
Sept 21	NO NO	W	2	105	52.5	37.5	0	0	56	0	Sept 25	Den	W	4	176	44.0	32.3	0	0	62	0
Sept 28 Oct 5	@ KC TB	L W	2 5	77 248	38.5 49.6	38.0 45.8	0	0 2	51 63	0	Oct 2	@ Cle	W	6	237	39.5	36.5	0	2	64	0
Oct 12	Jax	L	4	192	48.0	39.5	1	0	52	0	Oct 9 Oct 23	@ Pit Hou	L L	4 7	169 319	42.3 45.6	42.3 42.7	0 1	1 2	44 54	0
Oct 12	@ NE	Ĺ	5	243	48.6	32.0	1	1	62	0	Oct 30	Ind	W	8	330	41.3	34.1	2	2	55	0
Nov 2	Mia	Ĺ	4	185	46.3	45.0	0	3	61	0	Nov 6	Cin	L	7	320	45.7	41.6	1	1	54	0
Nov 6	@ Cle	W	1	29	29.0	24.0	0	0	29	0	Nov 13	@ Car	W	5	221	44.2	38.2	1	1	48	0
Nov 16	@ Atl	W	3	127	42.3	39.3	0	1	52	0	Nov 20	@ Atl	Ľ	5	225	45.0	39.6	0	0	57	0
Nov 23	Oak	L	2	112	56.0	11.5	0	0	60	0	Nov 27	TB	W	3	88	29.3	29.3	0	3	41	0
Nov 30	@ NYJ	W	5	214	42.8	41.4	0	4	52	0	Dec 4	@ Buf	W	5	239	47.8	45.8	0	4	57	0
Dec 7	KC	W	1	52	52.0	20.0	0	0	52	0	Dec 11	NO	L	5	226	45.2	37.6	1	1	52	0
Dec 14	@ Car	L	5	241	48.2	39.8	1	0	57	0	Dec 18	@ Ind	L	7	329	47.0	45.0	0	3	58	0
Dec 21	Buf	L	0	0	0.0	0.0	0	0	0	0	Dec 24	Jax	W	4	172	43.0	41.8	0	3	51	0
Dec 28	@ SD	L	2	84	42.0	34.0	0	0	46	0	Jan 1	@ Hou	W	6	286	47.7	45.8	0	4	58	0
Totals		8-8	46	2,150	46.7	37.8	4	13	64	0	Totals		9-7	86	3,747	43.6	39.4	7	31	64	0
2009 Denv	er Bronce	s/Tenne	ssee Titan	ıs							2012 Toni	nessee Tita	ane								
Date	Opp	W/L	No	Yds	Avg	Net	TB	In 20	Lg	Blk	Date	Opp	W/L	No	Yds	Avq	Net	ТВ	In 20	Lg	Blk
Sept 13	@ Cin	W	8	340	42.5	36.4	0	3	56	0	Sept 9	NE	L	4	209	52.3	45.5	0	2	56	0
Sept 20	Cle	W	2	109	54.5	42.5	0	1	57	0	Sept 16	@ SD	Ĺ	7	361	51.6	48.6	1	3	63	0
Sept 27	@ Oak	W	2	81	40.5	27.0	1	0	48	0	Sept 23	Det	W	1	41	41.0	41.0	0	0	41	0
Oct 4	Dal	W	6	305	50.8	41.7	2	2	62	0	Sept 30	@ Hou	L	7	326	46.6	41.7	0	2	60	0
Oct 11	NE	W	5	231	46.2	37.8	1	2	64	0	Oct 7	@ Min	L	6	256	42.7	42.8	0	3	53	0
Oct 19	@ SD	W	4	179	44.8	15.5	2	1	50	0	Oct 11	Pit	W	5	261	52.2	44.8	1	2	61	0
Nov 1	Jax	W	4	193	48.3	43.3	1	3	55	0	Oct 21	@ Buf	W	3	124	41.3	34.7	1	2	57	0
Nov 8	@ SF	W	5	217	43.4	44.0	0	2	57	0	Oct 28	Ind	L	3	130	43.3	39.0	0	1	61	0
Nov 15 Nov 23	Buf	W	3	119 176	39.7 44.0	31.3 41.5	0	2 2	58 51	0	Nov 4	Chi	L	6	299	49.8	30.0	1	1	59	1
Nov 29	⊛ riou Ari	W	4	184	46.0	41.3	1	2	56	0	Nov 11 Nov 25	@ Mia @ Jax	W	4	208 201	52.0 50.3	48.0 49.0	0	3 1	71 57	0
Dec 6	@ Ind	Ľ	2	78	39.0	39.0	0	1	46	0	Dec 2	⊌ Jax Hou	Ĺ	6	303	50.5	39.3	0	2	70	0
Dec 13	StL	W	3	115	38.3	36.3	0	1	54	0	Dec 2	@ Ind	Ĺ	3	165	55.0	47.0	0	1	57	0
Dec 20	Mia	W	5	244	48.8	44.0	1	2	59	0	Dec 17	NYJ	W	10	391	39.1	36.4	1	4	55	0
Dec 25	SD	L	3	125	41.7	39.7	0	2	46	0	Dec 23	@ GB	Ĺ	8	376	47.0	34.4	0	2	54	0
Jan 3	@ Sea	W	4	214	53.5	46.5	1	1	67	0	Dec 30	Jax	W	4	204	51.0	35.8	0	1	55	1
Totals		14-2	64	2,910	45.5	38.5	10	27	67	0	Totals		6-10	81	3,855	47.6	40.4	5	30	71	2
* First six	games wi	th Denve	er; final 10	games wit	h Tenness	iee															
2010 Tenn	occon Tit	ane									l	nessee Tita		Al-	V-1-	A	Not	TD	In 00	1-	DII.
Date	Opp	w/L	No	Yds	Avg	Net	ТВ	In 20	Lg	Blk	Date Sept 8	Opp @ Pit	W/L W	No 5	Yds 208	<b>Avg</b> 41.6	Net 41.4	<b>TB</b>	In 20 4	<b>Lg</b> 55	Blk_ 0
Sept 12	Oak	W	4	200	50.0	44.5	0	2	60	0	Sept 5	@ Hou	VV L	5 8	382	47.8	46.6	0	1	55 54	0
Sept 19	Pit	Ľ	5	244	48.8	42.2	0	1	57	0	Sept 13	SD	W	3	140	46.7	44.3	0	2	63	0
Sept 26	@ NYG	W	5	214	42.8	36.6	1	1	55	0	Sept 29	NYJ	W	7	293	41.9	40.9	0	4	54	0
Oct 3	Den	Ĺ	6	245	40.8	31.5	1	0	60	0	Oct 6	KC	Ľ	6	272	45.3	38.8	0	2	56	0
Oct 10	@ Dal	W	5	174	34.8	34.6	0	2	45	0	Oct 13	@ Sea	Ĺ	4	140	35.0	31.3	0	1	46	0
Oct 18	@ Jax	W	2	98	49.0	50.0	0	1	51	0	Oct 20	SF	L	6	263	43.8	43.8	0	3	55	0
Oct 24	Phi	W	4	192	48.0	44.0	0	0	68	0	Nov 3	@ StL	W	5	228	45.6	35.0	1	1	55	0
Oct 31	@ SD	L	6	279	46.5	44.2	0	4	63	0	Nov 10	Jax	L	5	219	43.8	42.6	0	1	53	0
Nov 14	@ Mia	L	5	209	41.8	37.8	1	2	52	0	Nov 14	Ind	L	3	117	39.0	34.0	0	0	48	0
Nov 21	Was	L	5	169	33.8	31.4	0	2	51	0	Nov 24	@ Oak	W	4	163	40.8	29.0	0	1	49	1
Nov 28	@ Hou	L	7	328	46.9	43.6	0	2	56	0	Dec 1	@ Ind	L	6	222	37.0	32.2	0	4	35	0
Dec 5 Dec 9	Jax Ind	L	2 4	72 165	36.0 41.3	36.0 41.3	0	0 0	40 46	0	Dec 8	@ Den	L	4	201	50.3	43.5	0	0	62	0
Dec 9 Dec 19	Hou	W	4	150	37.5	34.5	0	2	46 46	0	Dec 15	Ari ⊚ Jay	L W	3	145 140	48.3 46.7	48.3	0	2	51 50	0
Dec 19	@ KC	1	8	352	44.0	37.0	1	3	58	0	Dec 22 Dec 29	@ Jax Hou	W	3 6	253	46.7 42.2	38.7 42.2	1	0 6	50 56	0 0
Jan 2	@ Ind	Ĺ	5	211	42.2	42.2	0	2	48	0	Totals	riod	7-9	78	3,386	43.4	39.7	2	32	63	1
Totals		6-10	77	3,302	42.9	39.1	4	24	68	0			. •		5,500	.0	-311	-		-	·
				•							1										

						BRI	ŧΠ	KER	N'S	GAI	ИЕ-В	Y-G/	AME	E CC	DNT.						
2014 Tenr	nessee Tita										Nov 15	Car	L	5	259	51.8	39.6	0	0	56	0
Date	Орр	W/L	No	Yds	Avg	Net	TB	In 20	Lg	Blk	Nov 19	@ Jax	L	5	226	45.2	30.0	0	2	56	0
Sept 7	@ KC	W	6	304	50.7	42.8	0	3	63	0	Nov 29	Oak	L	6	287	47.8	39.7	0	1	60	0
Sept 14	Dal	L	5	225	45.0	38.0	1	1	54	0	Dec 6	Jax	W	3	133	44.3	38.3	0	1	51	0
Sept 21	@ Cin	L	4	141	35.3	25.3	2	0	45	0	Dec 13	@ NYJ	L	6	289	48.2	42.8	0	1	55	0
Sept 28	@ Ind	L	6	265	44.2	41.8	0	2	55	0	Dec 20	@ NE	L	5	272	54.4	47.2	0	1	61	0
Oct 5	Cle	L	4	188	47.0	34.8	0	1	54	1	Dec 27	Hou	L	9	427	47.4	43.3	0	7	60	0
Oct 12	Jax	W	5	249	49.8	39.8	2	3	69	0	Jan 3	@ Ind	L	6	300	50.0	47.0	0	2	52	0
Oct 19	@ Was	L	5	196	39.2	39.0	0	2	44	0	Totals		3-13	88	4.175	47.4	40.3	1	34	61	0
Oct 26	Hou	L	6	310	51.7	48.7	0	2	62	0					, -						
Nov 9	@ Bal	L	8	414	51.8	48.8	0	0	58	0	2016 Teni	nessee Tita	ans								
Nov 17	Pit	L	4	141	35.3	31.8	0	2	51	0	Date	Орр	W/L	No	Yds	Avg	Net	TB	In 20	Lg	Blk
Nov 23	@ Phi	L	6	294	49.0	40.7	0	2	57	0	Sept 11	Min	L	5	231	46.2	38.4	1	1	64	0
Nov 30	@ Hou	L	5	226	45.2	41.2	0	2	58	0	Sept 18	@ Det	W	3	142	47.3	39.7	0	1	54	0
Dec 7	NYG	L	6	284	47.3	39.2	0	1	55	0	Sept 25	Oak	Ĺ	6	311	51.8	45.5	0	3	62	0
Dec 14	NYJ	L	6	295	49.2	45.3	0	3	56	0	Oct 2	@ Hou	Ĺ	5	257	51.4	30.6	1	1	71	0
Dec 18	@ Jax	L	5	203	40.6	34.4	1	1	51	0	Oct 9	@ Mia									
Dec 28	Ind	L	7	383	54.7	46.1	1	3	79	0	Oct 16	Cle									
Totals		2-14	88	4,118	46.8	40.8	7	28	79	1	Oct 23	Ind									
				, -							Oct 27	Jax									
2015 Tenr	nessee Tita	ans									Nov 6	@ SD									
Date	Орр	W/L	No	Yds	Avg	Net	ТВ	In 20	Lg	Blk	Nov 13	GB									
Sept 13	@ TB	W	4	189	47.3	43.0	0	1	57	0	Nov 20	@ Ind									
Sept 20	@ Cle	L	6	298	49.7	24.0	0	1	55	0	Nov 27	@ Chi									
Sept 27	Ind	L	5	212	42.4	42.4	0	2	49	0	Dec 11	Den									
Oct 11	Buf	Ē	6	251	41.8	31.8	1	3	58	0	Dec 18	@ KC									
Oct 18	Mia	ī	3	125	41.7	39.7	0	2	61	0	Dec 10	@ Jax									
Oct 25	Atl	ī	7	305	43.6	41.9	0	5	54	0	Jan 1	Hou									
Nov 1	@ Hou	ī	7	349	49.9	45.9	0	3	60	0	Totals	1 IUU	1-3	19	941	49.5	38.8	2	6	71	0
Nov 8	@ NO	w	5	253	50.6	46.4	0	2	56	0	IVIAIS		1-3	19	341	73.3	30.0	2	U	/1	U
		•••									•										

BRETT KERN'S NFL STATISTICS													
REGUL	AR SEASON			P	UNTING								
Year	Team	GP	No.	Yds	Avg	Ret	Yds	TB	In	Lg	Blk	Net	
2008	Denver	16	46	2,150	46.7	28	330	4	13	64	0	37.8	
2009	Denver/Tennessee	16	64	2,910	45.5	27	249	10	27	67	0	38.5	
2010	Tennessee	16	77	3,302	42.9	35	214	4	24	68	0	39.1	
2011	Tennessee	16	86	3,747	43.6	36	221	7	31	64	0	39.4	
2012	Tennessee	16	81	3,855	47.6	39	405	5	30	71	2	40.4	
2013	Tennessee	16	78	3,386	43.4	35	210	2	32	63	1	39.7	
2014	Tennessee	16	88	4,118	46.8	43	350	7	28	79	1	40.8	
2015	Tennessee	16	88	4,175	47.4	47	605	1	34	61	0	40.3	
2016	Tennessee	4	19	941	49.5	11	164	2	6	71	0	38.8	
NFL To	otals	132	627	28,584	45.6	301	2748	42	225	79	4	39.6	

#### Single-Game Highs

Punts - 10 vs. N.Y. Jets (12/17/12)

Yards - 427 vs. Houston (12/27/15)

Gross Avg. - 56.0 vs. Oakland (11/23/08)

Net Avg. - 49.0 at Jacksonville (11/25/12)

Long Punt - 79 vs. Indianapolis (12/28/14)

In20 - 7 vs. Houston (12/27/15)

#### **Additional Statistics**

Special Teams Tackles - 0 (2008), 0 (2009), 0 (2010), 1 (2012)

Rushing - 1 rush for 21 yards vs. Denver (9/25/11)



## 64 KLINE

GUARD • 6'3" • 300 LBS • COLLEGE: KENT STATE ACQUIRED: WAIVERS (NE) - 2016

NFL EXPERIENCE (NFL/TITANS): 4/1 • HOMETOWN: MASON, OHIO

GAMES PLAYED/GAMES STARTED: 35/20 (PLAYOFFS: 4/3)

Super Bowl: 2014

PRO: The Titans claimed Josh Kline off waivers from the New England Patriots prior to the start of 2016 regular season to add competition, experience and depth to the interior of the offensive line. The 6-foot-3-inch, 300-pounder spent the first three seasons of his NFL career with the New England Patriots and was a member of their 2014 Super Bowl championship team.

#### **TITANS TIDBITS:**

 Kline was a standout wrestler in high school, winning the state title as a senior and finishing with a 45-1 record that year.

#### **CAREER TRANSACTIONS:**

- A native of Mason, Ohio, Kline was originally signed by the New England Patriots as a rookie free agent on May 3, 2013.
- Released by the Patriots on Sept. 2, 2013 and signed to the team's practice squad on Sept. 4, 2013.
- Signed by the Patriots to their active roster from the practice squad on Sept. 7, 2013.
- Released by the Patriots on Sept. 11, 2013 and signed to the team's practice squad on Sept. 13, 2013.
- Signed by the Patriots to their active roster from the practice squad on Nov. 2, 2013.
- Released by the Patriots on Sept. 7, 2016.
- Claimed by the Titans off waivers from the Patriots on Sept. 8, 2016.

#### **SEASON RECAPS:**

#### 2016 (2/2 - Tennessee):

- Against Minnesota (9/11), was inactive.
- At Detroit (9/18), was inactive.
- Against Oakland (9/25), started at right guard and was a part of an offensive line that helped produce 393 total yards and allow just one sack on 33 pass attempts.
- At Houston (10/2), started at right guard.

**2015** (14/13, 2/2 - New England): Played in 14 regular season games with 13 starts - seven at right guard and six at left guard. Due to injuries and rotations, appeared at both guard spots in several games throughout the season. Started at left guard for both playoff contests. Was inactive due to injury twice.

 Against Washington (11/8), started at right guard and rotated between both guard positions in the win. Despite injuries and changes to the rotation, the Patriots rushed for 161 yards rushing and did not allow a sack in the game.

**2014 (12/4, 2/1 - New England):** Played in 12 regular season games with four starts - two at right guard and two at left guard. Played in two playoff games and made his first career playoff start at right guard in the AFC Championship win. Was inactive for four games.

- At Buffalo (10/12), started his first game of the season at right guard in the win when Ryan Wendell replaced an injured Bryan Stork at center.
- Against Seattle (2/1), dressed but did not play in the Super Bowl XLIX win.

**2013 (7/1, 0/0 - New England):** Played in seven regular-season games with one start. Spent majority of the season on the practice squad with two separate stints on the 53-man roster. Was active but did not play in the postseason.

 Against Pittsburgh (11/3), appeared in his first NFL game coming in at left guard for the final play kneel down.

- At Miami (12/15), came on to play left guard after Nate Solder left with a head injury and Logan Mankins slid over to left tackle.
- At Baltimore (12/22), made the first start of his career at left guard in place of Logan Mankins starting at left tackle for an injured Nate Solder.

#### **COLLEGE:**

- Appeared at right guard, right tackle and on special teams in four seasons after redshirting as a freshman.
- Named to Phil Steele's All-MAC team and earned second-team All-MAC honors as a senior.
- As a senior, played primarily at left guard. Earned second-team all Mid-American Conference honors as the Golden Flashes had their best season in 40 years, going 11-3 overall, winning the MAC East title and playing in the MAC Championship Game.
- As a junior in 2011, started 12 games making seven starts at right tackle before sliding inside to right guard for the final five games.
- As a sophomore in 2010, started in eight of 12 games.
- Redshirted in 2008 before playing in all 12 games of his redshirt freshman campaign in 2009.
- · Majored in history at Kent State.

#### **PERSONAL:**

- Married his wife, Natalie, this past offseason.
- Was two-time second-team all-conference pick at Mason (Ohio) High School.
- Played tackle and center, earning second-team All-Greater Miami Conference honors as the Comets' center his senior year.
- Born Josh Kline on Dec. 29, 1989 in Hoffman Estates, III.

#### **JOSH KLINE'S NFL STATISTICS**

#### **REGULAR SEASON** Year Team GP GS New England 2013 7 1 2014 New England 4 12 2015 New England 14 13 2016 Tennessee 2 2 **NFL Totals** 35 20

#### **PLAYOFFS**


Year	Team	GP	GS	
2013	New England	0	0	
2014	New England	2	1	
2015	New England	2	2	
NFL T	otals	4	3	

#### **Starts Breakdown:**

2013 - LG 1; 2014 - 2 LG, 2 RG (Playoffs - 1 RG); 2015 - 7 RG, 6 LG (Playoffs - 2 LG); 2016 - RG 2

#### **Additional Career Statistics**

Tackles - 1 (2015)



# 97 KARL KARL

DEFENSIVE LINE • 6'3" • 278 LBS • COLLEGE: IOWA

ACQUIRED: 5TH ROUND - 2011 • NFL EXPERIENCE (NFL/TITANS): 6/6

HOMETOWN: CALEDONIA, MINN.

GAMES PLAYED/GAMES STARTED: 84/5 (PLAYOFFS: 0/0)

PRO: The Titans used their fifth-round pick in the 2011 NFL Draft on Iowa's Karl Klug (pronounced KLOOG). A largely unheralded selection at the time, Klug proceeded to assemble one of the top seasons in franchise history by a rookie defensive lineman and followed that with four more seasons as one of the team's most consistent contributors on the defensive line. He never missed a game in his first five seasons. A blue-collar athlete who plays with tremendous effort and quickness, he led the Titans in 2011 with seven sacks, which also tied for sixth among all NFL rookies and tied for fourth among all NFL defensive tackles. His 3.5 sacks during his second season gave him more total sacks (10.5) than any other Titans defender during that time period. He followed with a pair of two-sack seasons in 2013 and 2014 and four sacks in 2015.

#### **CAREER HIGHLIGHTS:**

- In 2015, Klug set a career high with 19 quarterback pressures and recorded four sacks, which was the second-highest total of his career.
- Against the N.Y. Jets on Sept. 29, 2013, he strip-sacked Geno Smith for a 16-yard loss and recovered the loose ball in the end zone for his first career touchdown.
- In 2012, Klug played in all 16 games for a second consecutive season. His 3.5 sacks gave him a team-high 10.5 total sacks from 2011–2012.
- As a rookie in 2011, Klug compiled a team-high seven sacks. The total tied for sixth place in sacks among all NFL rookies, tied for fourth among all NFL defensive tackles, and led all NFL rookie defensive tackles.
- During his four-year career at lowa, Klug appeared in 40 games with 26 consecutive starts to end his career. Tallied 140 tackles, including 31 stops for loss, 9.5 sacks, eight quarterback pressures, eight passes defensed, four forced fumbles and a fumble recovery.

#### **TITANS TIDBITS:**

- Klug has an identical twin brother, Kevin, who played linebacker at Minnesota State University, Mankato. As high school teammates, Kevin played fullback, opening holes for Karl, the team's running back. Kevin now owns and operates Klug Fitness, a mobile fitness business in Nashville. He also has toured with with Lady Antebellum and Sam Hunt as a personal trainer. Karl and Kevin have an older sister, Kelsey.
- Klug's small hometown of Caledonia calls itself the "Wild Turkey Capital of Minnesota" and "The Heart of Quilt Country."
- Klug arrived on lowa's campus as an undersized defender who weighed only 207 pounds at the time.

#### **CAREER TRANSACTIONS:**

 The Caledonia, Minn., native was selected by the Titans in the fifth round (142nd overall) of the 2011 NFL Draft.

#### **SEASON RECAPS:**

#### 2016 (4/0):

- Against Minnesota (9/11), saw action as a reserve on the defensive line and collected two tackles.
- At Detroit (9/18), saw significant action as a reserve at defensive tackle and posted four tackles, including a sack and two quarterback pressures.
   Sacked Matthew Stafford for a six-yard loss in the fourth quarter.
- Against Oakland (9/25), played as a reserve at defensive tackle and tallied a tackle and two quarterback pressures.
- At Houston (10/2), saw action as a reserve at defensive tackle and tied a career-high with five tackles. Teamed with Avery Williamson to stuff Alfred Blue for no gain on a rush off left guard in the second quarter.

2015 (16/0): Appeared in all 16 games for the fifth consecutive season

and finished third on the team with 19 quarterback pressures. Registered 26 tackles, four sacks, a pass defensed and forced fumble. Led or tied for the team lead in sacks three times in 2015 (at HOU, at NYJ, at NE). Tied for the team lead in quarterback pressures four times (vs. MIA, vs. OAK, at NYJ, at NE).

- At Tampa Bay (9/13), saw action as a reserve at defensive tackle and collected four tackles and two quarterback pressures. Teamed with DaQuan Jones to stuff Doug Martin for no gain on a rush off right guard at the end of the first quarter.
- Against Indianapolis (9/27), played as a reserve at defensive end and totaled three tackles, including a sack and a quarterback pressure. Ended an Indianapolis drive by sacking Andrew Luck for a five-yard loss and forcing a fumble that was recovered by the Colts on third-and-seven early in the third quarter.
- At Houston (11/1), saw action as a reserve at defensive end and registered a sack. Ended a Texans' drive by dropping Brian Hoyer for an eight-yard sack on third-and-seven in the second quarter.
- Against Jacksonville (12/6), played as a reserve at defensive tackle and posted two tackles and a half sack. Combined with Da'Norris Searcy to drop Blake Bortles for an 11-yard sack on fourth-and-four during the Jaguars' final drive in the fourth quarter.
- At N.Y. Jets (12/13), saw action as a reserve at defensive tackle and amassed three tackles, a sack and two quarterback pressures. Ended a Jets' drive by dropping Ryan Fitzpatrick for a seven-yard sack on third-and-nine late in the third quarter.
- At New England (12/20), played as a reserve at defensive tackle and tallied four tackles, including a half sack and three quarterback pressures. Teamed with Angelo Blackson to drop Tom Brady for a seven-yard sack in the fourth quarter.

**2014 (16/0):** Played in all 16 games for the fourth consecutive season. Registered 31 tackles, two sacks, five quarterback pressures and five stops for loss. Caught one pass for nine yards as a fullback against the N.Y. Giants (12/7/14). Returned two kickoffs for 32 yards. Tied for the team lead in sacks once in 2014 (at KC). Led the team in quarterback pressures once in 2014 (vs. NYJ).

- At Kansas City (9/7), saw action as a reserve at defensive tackle and collected two tackles, including a sack and a quarterback pressure. Ended a Chiefs' drive by sacking Alex Smith for a seven-yard loss on third-and-10 in the third quarter.
- Against Jacksonville (10/12), played as a reserve at defensive tackle and totaled two tackles, including a sack. Dropped Blake Bortles for an eightyard sack in the second quarter.
- At Washington (10/19), played as a reserve at defensive end and collected two tackles for loss. Stopped Alfred Morris for a one-yard loss on a rush off left end in the third stanza. On the next play, stonewalled Roy Helu for a seven-yard loss on a screen pass. Returned a squib kickoff for 12 yards.
- At Baltimore (11/9), saw action as a reserve at defensive tackle and tallied two tackles, including a stop for loss. Stuffed Bernard Pierce for a one-yard loss on a rush up the middle in the third quarter.
- At Houston (11/30), played as a reserve at defensive tackle and notched three tackles, including a stop for loss and a quarterback pressure. Teamed with Al Woods to stuff Jonathan Grimes for a four-yard loss on a rush off right tackle in the final stanza.
- Against N.Y. Giants (12/7), played as a reserve at defensive tackle and as a short-yardage fullback. Collected his first career reception for seven yards. Converted a fourth-and-one by hauling in his first career catch for nine yards in the second quarter.

- Against N.Y. Jets (12/14), saw action as a reserve at defensive tackle and collected two tackles, including a team-high three quarterback pressures and a tackle for loss. Stuffed Chris Johnson for a one-yard loss on a rush up the middle late in the second quarter.
- **2013** (16/3): Played in all 16 games with three starts at defensive tackle and registered 26 tackles, two sacks, four quarterback pressures, two passes defensed, two forced fumbles and a fumble recovery for a touchdown. Led or tied for the team lead in quarterback pressures three times (vs. KC, at OAK, vs. HOU).
- Against N.Y. Jets (9/29), posted three tackles, including a strip sack that he recovered for a touchdown. Jolted through the middle and strip-sacked Geno Smith for a 16-yard loss while recovering the loose ball in the end zone for touchdown to make the score 31-6 with 11:45 left to play in the final stanza.
- At Indianapolis (12/1), amassed three tackles, a sack, a forced fumble, a quarterback pressure and a pass defensed. Batted down a pass at the line of scrimmage that was intended for Darrius Heyward-Bey in the second quarter. Teamed with George Wilson to stuff Donald Brown for no gain on a rush up the middle in the second quarter. Strip-sacked Andrew Luck for a seven-yard loss, but the loose ball was recovered by the signal caller.
- At Denver (12/8), started at defensive end and totaled a career-high five tackles.
- **2012 (16/1):** Saw action in all 16 games with a start at defensive tackle and posted 12 tackles, 3.5 sacks, five quarterback pressures, a tackle for loss and a pass defensed. Led the team in sacks once (at IND). Tied for the team lead in quarterback pressures twice (vs. NE, vs. JAX). Tied a career-high with two sacks at Indianapolis (12/9/12).
- At Jacksonville (11/25), collected his first sack of the season. Halted a Jaguars' drive and got the Titans' offense the ball back with a two-yard sack on third-and-10 in the fourth quarter.
- At Indianapolis (12/9), tallied three tackles, including two sacks, a tackle for loss, a quarterback pressure and a pass defensed. Dropped Andrew Luck for a six-yard sack in the second quarter. Ended a Colts' drive by sacking Luck for a 10-yard loss on third-and-seven late in the second quarter. Batted down a pass intended for T.Y. Hilton at the line of scrimmage.
- Against Jacksonville (12/30), recorded a tackle, including a half sack and two quarterback pressures. Ended a Jaguars' drive by combining with Akeem Ayers to sack Chad Henne for a four-yard loss on fourth-and-two late in the fourth quarter.
- **2011 (16/1):** As a rookie, appeared in all 16 games with one start at defensive tackle and led the team with seven sacks. Totaled 32 tackles, 10 quarterback pressures, two tackles for loss, four passes defensed and two forced fumbles. Registered his first career NFL sack and the first two forced fumbles of his career against Baltimore (9/18/11). Led or tied for the team lead in sacks six times in 2011 (vs. BAL, at CLE, vs. IND, at BUF, vs. NO, vs. JAX). Tied for the team lead in quarterback pressures once in 2011 (vs. IND). Made his first career NFL start at Atlanta (11/20/11).
- At Jacksonville (9/11), played as a reserve in his first career NFL contest and posted four tackles, including a stop for loss.
- Against Baltimore (9/18), saw action as a reserve at defensive tackle and tallied a sack and two forced fumbles. Stuffed Ricky Williams for a two-yard loss and forced a fumble that was recovered by Jordan Babineaux early in the second quarter. Had an eight-yard strip-sack of Joe Flacco but the loose ball was recovered by the Ravens late in the second quarter.
- At Cleveland (10/2), collected three solo tackles, including a sack. Kept contain and dropped Joshua Cribbs for a seven-yard sack on a reverse pass play on third-and-six in the first quarter.
- Against Indianapolis (10/30), posted two solo tackles, a sack, three quarterback pressures and a pass defensed. Halted a Colts' drive by dropping Curtis Painter for an eight-yard sack on third-and-11 in the second quarter.
- At Atlanta (11/20), made his first career NFL start at defensive tackle and collected two tackles.
- Against Tampa Bay (11/27), posted a tackle, a pass defensed and two quarterback pressures.
- At Buffalo (12/4), tallied a sack and a pass defensed. Ended a Bills' drive by dropping Ryan Fitzpatrick for a six-yard sack on third-and-six in the third quarter. Batted down a pass intended for David Nelson at the line of scrimmage in the third quarter.
- Against New Orleans (12/11), recorded three tackles, including a seasonhigh two sacks and a quarterback pressure. Dropped Drew Brees for a

- seven-yard sack late in the second quarter. Halted a Saints' drive and got the Titans' offense the ball back by sacking Brees for a seven-yard loss on third-and-four in the fourth quarter.
- Against Jacksonville (12/24), halted a Jaguars' drive by sacking Blaine Gabbert for an 11-yard loss on third-and-seven in the third quarter.

#### **COLLEGE:**

- During his four-year career at Iowa, Klug appeared in 40 games with 26 consecutive starts to end his career. Tallied 140 tackles, including 31 stops for loss, 9.5 sacks, eight quarterback pressures, eight passes defensed, four forced fumbles and a fumble recovery.
- As a senior (2010), started all 13 games at defensive tackle and led team with 13 tackles for loss and 5.5 sacks. Posted 57 total tackles en route to earning second-team All-Big Ten honors from league coaches and media and second-team All-Big Ten by Phil Steele's College Football. Honors also included Roy J. Carver Most Valuable Player Award on defense, Iron Hawk Award and Hayden Fry "Extra Heartbeat" Award. Was named a permanent team captain on defense and was selected to participate in East-West Shrine Game. Was one of seven seniors named to 2010 Leadership Group.
- As a junior (2009), started all 13 games at defensive tackle, recording 65 tackles, 13 tackles for loss, four sacks, five passes defensed and two forced fumbles. Named first team All-Big Ten by Sporting News and honorable mention All-Big Ten by league coaches. Received the Hustle Team Award for defense.
- As a sophomore (2008), played in 12 games and posted 17 tackles, five tackles for loss, two sacks and a forced fumble.
- As a redshirt freshman (2007), suffered foot injury during pre-season drills and appeared in just one game (vs. Minnesota) and posted one tackle.
- · Redshirted in 2006.
- Graduated in December 2010 with a degree in recreational management.

#### PERSONAL

- Lives in Franklin, Tenn., with his wife, Stacy, son, Rylan, and daughter, Cora.
- Named first-team All-State as a senior at Caledonia (Minn.) High School after recording 77 tackles and 20 sacks at defensive end. Also had 1,212 rushing yards and 15 touchdowns. Also named to the Minnesota Vikings All-State team, *LaCrosse Tribune* Player of the Year and was a two-time first-team All-Conference player, including Player of the Year as a senior.
- Notched 89 tackles and 18 sacks as a junior.
- · Was a three-year wrestling and two-year letterman in track.
- List of favorites: (movie) "Dumb and Dumber"; (TV shows) "SportsCenter" and "Everybody Loves Raymond"; (actor) Will Smith; (music artist) Red Hot Chili Peppers; (school subject) math; (car) 1998 Oldsmobile Cutlass; (book) "Heaven is For Real" by Todd Burpo; (video game) Halo; (food) steak and potatoes; (childhood sports hero) John Randle; and (sports teams as a child) "all the Minnesota teams."
- Born Karl Rainer Klug on March 31, 1988 in La Crosse, Wis.

	KARL KLUG'S G	AME-BY-GAME
2011 Tennessee Titans		2014 Tennessee Titans
Date         Opp         W/L         P/S         Tot Solo Asst           Sept 11         @ Jax         L         p         4         2         2           Sept 18         Bal         W         p         1         1         0	2 0.0 0.0 0 1 0 0 0 0 0 0 0	Date         Opp         W/L         P/S         Tot Solo Asst         Sk         - Yds         QBP         TFL         Int- Yds -TD         PD         FF         FR- Yds         SpT           Sept 7         @ KC         W         p         2         1         1         1.0         7.0         1         0         0         0         0         0         0         0         0         0         0         0         0         0         0         0         0         0         0         0         0         0         0         0         0         0         0         0         0         0         0         0         0         0         0         0         0         0         0         0         0         0         0         0         0         0         0         0         0         0         0         0         0         0         0         0         0         0         0         0         0         0         0         0         0         0         0         0         0         0         0         0         0         0         0         0         0         0         0         0 </th
Sept 25 Den W p 1 0 1 Oct 2 @ Cle W p 3 3 0	1 0.0 0.0 1 0 0 0 1 0 0 0 0 0 1.0 7.0 0 0 0 0 0 0 0 0 0	Sept 14         Dal         L         p         3         2         1         0.0         0.0         0         0         0         0         0         0         0         0         0         0         0         0         0         0         0         0         0         0         0         0         0         0         0         0         0         0         0         0         0         0         0         0         0         0         0         0         0         0         0         0         0         0         0         0         0         0         0         0         0         0         0         0         0         0         0         0         0         0         0         0         0         0         0         0         0         0         0         0         0         0         0         0         0         0         0         0         0         0         0         0         0         0         0         0         0         0         0         0         0         0         0         0         0         0         0         0         0         <
Oct 9 @ Pit L p 1 0 1 Oct 23 Hou L p 3 3 0 Oct 30 Ind W p 2 2 0	0 0.0 0.0 0 0 0 0 0 0 0 0	Oct 5 Cle L p 0 0 0 0.0 0.0 0 0 0 0 0 0 0 0 0 0 0 0
Nov 6 Cin L p 2 1 1 Nov 13 @ Car W p 2 1 1 Nov 20 @ Atl L S 2 1 1	1 0.0 0.0 0 1 0 0 0 0 0 0 0	Oct 26 Hou L p 3 2 1 0.0 0.0 0 0 0 0 0 0 0 0 0 0 0 0 0 0 0
Nov 27 TB W p 1 0 1 Dec 4 @ Buf W p 1 1 0	1 0.0 0.0 2 0 0 0 0 1 0 0 0 0 0 1.0 6.0 0 0 0 0 0 1 0 0 0 0	Nov 17         Pit         L         p         2         2         0         0.0         0.0         0         0         0         0         0         0         0         0         0         0         0         0         0         0         0         0         0         0         0         0         0         0         0         0         0         0         0         0         0         0         0         0         0         0         0         0         0         0         0         0         0         0         0         0         0         0         0         0         0         0         0         0         0         0         0         0         0         0         0         0         0         0         0         0         0         0         0         0         0         0         0         0         0         0         0         0         0         0         0         0         0         0         0         0         0         0         0         0         0         0         0         0         0         0         0         0         0 <t< th=""></t<>
Dec 11 NO L p 3 2 1 Dec 18 @ Ind L p 1 0 1 Dec 24 Jax W p 2 1 1	1 0.0 0.0 0 0 0 0 0 0 0 0 0	Dec 7 NYG L p 0 0 0 0.0 0.0 0 0 0 0 0 0 0 0 0 0 0 0
Jan 1 @ Hou W p 3 0 3 Totals 9-7 16/1 32 18 14		Dec 28 Ind L p 0 0 0 0.0 0.0 0 0 0 0 0 0 0 0 0 0 0 0
	14 7.0 30.0 10 2 0 0 4 2 0 0 0	Totals 2-14 10/0 31 21 10 2.0 13.0 3 3 0 0 0 0 0 0 0
2012 Tennessee Titans  Date Opp W/L P/S Tot Solo Asst	sst Sk - Yds QBP TFL Int- Yds -TD PD FF FR - Yds SpT	2015 Tennessee Titans Date Opp W/L P/S Tot Solo Asst Sk - Yds QBP TFL Int- Yds - TD PD FF FR - Yds SpT
Sept 9 NE L S 0 0 0		Sept 13 @ TB W p 4 1 3 0.0 0.0 2 0 0 0 0 0 0 0 0 0
Sept 16 @ SD L p 1 1 0 Sept 23 Det W p 2 0 2		Sept 20 @ Cle L p 0 0 0 0.0 0.0 0 0 0 0 0 0 0 0 0 0
Sept 23 Det W p 2 0 2 Sept 30 @ Hou L p 1 0 1		Sept 27         Ind         L         p         3         2         1         1.0         4.0         1         0         0         0         0         0         0         0         0         0         0         0         0         0         0         0         0         0         0         0         0         0         0         0         0         0         0         0         0         0         0         0         0         0         0         0         0         0         0         0         0         0         0         0         0         0         0         0         0         0         0         0         0         0         0         0         0         0         0         0         0         0         0         0         0         0         0         0         0         0         0         0         0         0         0         0         0         0         0         0         0         0         0         0         0         0         0         0         0         0         0         0         0         0         0         0         0         <
Oct 7 @ Min L p 1 0 1	1 0.0 0.0 1 0 0 0 0 0 0 0 0	Oct 18 Mia L p 0 0 0 0.0 0.0 1 0 0 0 0 0 0 0 0
Oct 11 Pit W p 1 1 0		Oct 25 Atl L p 1 0 1 0.0 0.0 1 0 0 0 0 0 0 0 0
Oct 21 @ Buf W p 0 0 0 Oct 28 Ind L p 0 0 0		Nov1 @ Hou L p 1 1 0 1.0 8.0 0 0 0 0 0 0 0 0 0 0 0 0 Nov8 @ NO W p 2 0 2 0.0 0.0 1 0 0 0 0 0 0 0 0 0 0
Nov 4 Chi L p 0 0 0		Nov 15 Car L p 0 0 0 0.0 0.0 1 0 0 0 0 0 0 0 0
·	0 0.0 0.0 0 0 0 0 0 0 0 0 0	Nov 19 @ Jax L p 1 1 0 0.0 0.0 2 0 0 0 0 0 0 0 0
Nov 25 @ Jax L p 1 1 0 Dec 2 Hou L p 0 0 0		Nov 29 Oak L p 1 0 1 0.0 0.0 2 0 0 0 0 1 0 0 0 0 Dec 6 Jax W p 2 1 1 0.5 5.5 0 0 0 0 0 0 0 0 0 0
Dec 9 @ Ind L p 3 3 0		Dec 13 @ NYJ L p 3 3 0 1.0 7.0 2 0 0 0 0 0 0 0 0 0
Dec 17 NYJ W p 0 0 0		Dec 20 @ NE L p 4 2 2 0.5 3.5 3 0 0 0 0 0 0 0 0
·	0 0.0 0.0 0 0 0 0 0 0 0 0 0 0 0 0 0 0 0	Dec 27 Hou L p 3 2 1 0.0 0.0 1 0 0 0 0 0 0 0 0 0 0 0 0 0 0
Dec 30 Jax W p 1 1 0  Totals 6-10 16/1 12 8 4		Jan 3         @ Ind         L         p         1         0         1         0.0         0.0         2         0         0         0         0         0         0         0         0         0         0         0         0         0         0         0         0         0         0         0         0         0         0         0         0         0         0         0         0         0         0         0         0         0         0         0         0         0         0         0         0         0         0         0         0         0         0         0         0         0         0         0         0         0         0         0         0         0         0         0         0         0         0         0         0         0         0         0         0         0         0         0         0         0         0         0         0         0         0         0         0         0         0         0         0         0         0         0         0         0         0         0         0         0         0         0         0         <
2013 Tennessee Titans		204C Tananaga Tilana
Date Opp W/L P/S Tot Solo Asst	sst Sk - Yds QBP TFL Int- Yds -TD PD FF FR - Yds SpT	2016 Tennessee Titans Date Opp W/L P/S Tot Solo Asst Sk - Yds QBP TFL Int - Yds - TD PD FF FR - Yds SpT
Sept 8 @ Pit W p 2 0 2		Sept 11 Min L p 2 2 0 0.0 0.0 0 0 0 0 0 0 0 0 0
Sept 15 @ Hou L S 1 1 0 Sept 22 SD W p 3 2 1		Sept 18 @ Det W p 4 3 1 1.0 6.0 2 0 0 0 0 0 0 0 0 0 0 0 0 0 0 0 0 0 0
Sept 22 SD W p 3 2 1 Sept 29 NYJ W p 3 1 2		Sept 25         Oak         L         p         1         0         1         0.0         0.0         2         0         0         0         0         0         0         0         0         0         0         0         0         0         0         0         0         0         0         0         0         0         0         0         0         0         0         0         0         0         0         0         0         0         0         0         0         0         0         0         0         0         0         0         0         0         0         0         0         0         0         0         0         0         0         0         0         0         0         0         0         0         0         0         0         0         0         0         0         0         0         0         0         0         0         0         0         0         0         0         0         0         0         0         0         0         0         0         0         0         0         0         0         0         0         0         0         <
Oct 6 KC L p 2 1 1		Oct 9 @ Mia
Oct 13 @ Sea L p 1 1 0		Oct 16 Cle
Oct 20 SF L p 1 0 1 Nov 3 @ StL W p 1 1 0	1 0.0 0.0 0 0 0 0 0 0 0 0 0 0 0 0 0 0 0	Oct 23 Ind
·	0 0.0 0.0 0 0 0 0 0 0 0 0 0	Oct 27 Jax Nov 6 @ SD
Nov 14 Ind L p 1 1 0	0 0.0 0.0 0 0 0 0 0 0 0 0	Nov 13 GB
Nov 24 @ Oak W p 0 0 0		Nov 20 @ Ind
Dec 1 @ Ind L p 3 2 1 Dec 8 @ Den L S 5 1 4	1 1.0 7.0 1 0 0 0 0 1 1 0 0 0 4 0.0 0.0 0 0 0 0 0 0 0 0 0 0	Nov 27 @ Chi Dec 11 Den
	0 0.0 0.0 0 0 0 0 1 0 0 0 0	Dec 18 @ KC
Dec 22 @ Jax W p 1 1 0	0 0.0 0.0 0 0 0 0 0 0 0 0	Dec 24 @ Jax
	0 0.0 0.0 1 0 0 0 0 0 0 0 0 0 0 0 0 1 1 2 2.0 23.0 4 0 0 0 0 2 2 1 0 0	<u>Jan 1 Hou</u> Totals 1-3 4/0 12 7 5 1.0 6.0 4 0 0 0 0 0 0 0 0 0
		10 110 12 1 0 110 010 7 0 0 0 0 0 0 0 0


	KARL KLUG'S NFL STATISTICS																		
REGULAR SEASON					TACKLES						INTERCEPTIONS				FUMBLES				
Year	Team	GP	GS	Tot	Solo	Asst	Sk	Yds	QBP	TFL	No	Yds	Lg	TD	PD	FF	FR	Yds	SpT
2011	Tennessee	16	1	32	18	14	7.0	50.0	10	2	0	0	0	0	4	2	0	0	0
2012	Tennessee	16	1	12	8	4	3.5	20.0	5	1	0	0	0	0	1	0	0	0	0
2013	Tennessee	16	3	26	14	12	2.0	23.0	4	0	0	0	0	0	2	2	1	0	0
2014	Tennessee	16	0	31	21	10	2.0	15.0	5	5	0	0	0	0	0	0	0	0	0
2015	Tennessee	16	0	26	13	13	4.0	28.0	19	0	0	0	0	0	1	1	0	0	0
2016	Tennessee	4	0	12	7	5	1.0	6.0	4	0	0	0	0	0	0	0	0	0	0
NFL Totals 84 5				139	81	58	19.5	142.0	47	8	0	0	0	0	8	5	1	0	0

#### Single-Game Highs

Tackles - 5 (Twice, last at Houston 10/2/16) Sacks - 2 (Twice, last at Indianapolis 12/9/12) Tackles For Loss - 2 at Washington (10/19/14) Forced Fumbles - 2 vs. Baltimore (9/18/11) Fumble Recovery - 1 vs. N.Y. Jets (9/29/13) Touchdowns - 1 vs. N.Y. Jets (9/29/13)

#### **Additional Statistics**

Kickoff Returns - 2 for 32 yards (2014) Reception - 1 for seven yards vs. N.Y. Giants (12/7/14)



## 77 TAYLOR LEWAN

TACKLE • 6'7" • 309 LBS • COLLEGE: MICHIGAN

ACQUIRED: 1ST ROUND - 2014 • NFL EXPERIENCE (NFL/TITANS): 3/3

HOMETOWN: CAVE CREEK, ARIZ.

GAMES PLAYED/GAMES STARTED: 30/25 (PLAYOFFS: 0/0)

PRO: With the 11th overall selection in the 2014 NFL Draft, the Titans selected former Michigan left tackle Taylor Lewan (pronounced leh-WAHN). The 6-foot-7-inch, 309-pound lineman possesses the measurables, athleticism and commitment to be a mainstay in the lineup for years to come. An outgoing personality off the field, he is tenacious and aggressive on it. At Michigan, he was a four-year starter, anchoring the line at left tackle for 48 career starts. Lewan became the first offensive tackle selected by the Titans/Oilers in the first round since tackle Brad Hopkins (13th overall) in 1993. Paired with right guard Chance Warmack, who was the 10th overall pick in 2013, the duo became the first offensive linemen to be selected by the franchise in back-to-back first rounds since Mike Munchak (1982) and Bruce Matthews (1983).

#### **CAREER HIGHLIGHTS:**

- In 2015, Lewan started 15 games at left tackle in his second NFL campaign.
- Lewan was named the Big Ten Conference Offensive Lineman of the Year in 2012 and 2013.
- At the conclusion of the 2011 season, during which Lewan helped pave the way for a pair of 1,000-yard rushers (Denard Robinson and Fitzgerald Toussaint), the Wolverines scored an overtime victory over Virginia Tech in the Sugar Bowl.

#### TITANS TIDBITS:

- Lewan chose to wear jersey number 77 at Michigan and then at the pro level because of the legacy of Wolverine tackles who have donned the number, including Jake Long and Jon Jansen.
- His father, Dave, was a defensive lineman at the University of Minnesota.
- Lewan has a mustache tattooed on his right index finger and a stick figure tattooed on the outside edge of his right hand that he calls his "right-hand man."
- One of Lewan's close friends with former Carolina Panthers defensive end Craig Roh. The two played together as high school seniors and then went to Michigan at the same time.
- At the 2014 NFL Scouting Combine, Lewan ran the 40-yard dash in 4.87 seconds, beating all other offensive linemen in his class and clocking the fourth-fastest time among offensive linemen from 2010-14. He also ranked among the top offensive linemen at the 2014 combine in the broad jump (first at nine feet, nine inches), vertical jump (tied for third at 30.5 inches) and three-cone drill (fourth at 7.39 seconds).

#### CAREER TRANSACTIONS:

 A native of Cave Creek, Ariz., Lewan was selected by the Titans in the first round (11th overall) of the 2014 NFL Draft.

#### **SEASON RECAPS:**

#### 2016 (4/4):

- Against Minnesota (9/11), started at left tackle.
- At Detroit (9/18), started at left tackle and blocked for an offense that amassed 363 total yards in a 16-15 comeback win.
- Against Oakland (9/25), started at left tackle and was a part of an offensive line that helped produce 393 total yards and allow just one sack on 33 pass attempts.
- At Houston (10/2), started at left tackle.

2015 (15/15): Started 15 games at left tackle. Was inactive for the regular season finale.

• At Tampa Bay (9/13), started at left tackle and was a member of an

offensive front that opened holes for Titans rushers to gain 124 yards on the ground.

- At Cleveland (9/20), started at left tackle and helped block for Titans ball carriers to amass 166 rushing yards on 30 carries.
- Against Indianapolis (9/27), started at left tackle and helped protect Marcus Mariota, allowing him to pass for 367 yards.
- At New Orleans (11/8), started at left tackle and was a member of an offensive line that did not allow a sack on 39 pass attempts and allowed Marcus Mariota to throw for 371 yards and four touchdowns.
- Against Jacksonville (12/6), started at left tackle and helped block for a Titans' offense that amassed 467 total yards.

**2014 (11/6):** Named to the *Pro Football Writers of America* All-Rookie team. Appeared in 11 games with six starts at left tackle during his rookie campaign. Was inactive for the final five games because of injury. Made his NFL debut at Kansas City (9/7/14). Made his first career NFL start at left tackle against Jacksonville (10/12/14).

- At Kansas City (9/7), made his NFL debut as a reserve on special teams. Lined up at left tackle late in the fourth quarter.
- Against Jacksonville (10/12), made his first career NFL start at left tackle.
- Against Pittsburgh (11/17), started at left tackle and was a part of an offensive front that did not allow a sack on 24 pass attempts.
- At Philadelphia (11/23), started at left tackle and left the game midway through the fourth quarter with an injury.

#### **COLLEGE:**

- In four seasons at Michigan, Lewan appeared in 50 games with 48 starts at left tackle. He started the final 41 games of his career.
- As a senior (2013), started all 13 games at left tackle for the third consecutive season. Named first-team All-American by *Sporting News*, second-team All-American by Walter Camp, *Associated Press, CBSSports. com* and *Sl.com*. Won the Hugh R. Rader Memorial Award for U-M's top offensive lineman and named Big Ten Rimington-Pace Offensive Lineman of the Year for second consecutive season. Added first-team All-Big Ten (coaches and media), *Sporting News* All-Big Ten, *Athlon Sports* All-Big Ten bonors
- As a junior (2012), started all 13 games at left tackle. Named first-team All-American by Walter Camp, Associated Press, ESPN.com and Sl.com. Added Big Ten Rimington-Pace Offensive Lineman of the Year, first-team All-Big Ten (coaches and media), second-team CBSSports.com All-American, second-team Phil Steele Postseason All-American, first-team Phil Steele Postseason All-Big Ten, Hugh R. Rader Memorial Award. Against Massachusetts (9/15), scored a touchdown on a fumble recovery to become the first Michigan offensive lineman since 1948 (Bob Erben) to score a touchdown.
- As a sophomore (2011), started all 13 games at left tackle and helped the Wolverines to a Sugar Bowl title. Named second-team All-Big Ten by the league's coaches and honorable mention from the media.
- As a redshirt freshman (2010), appeared in 11 games and started nine contests at left tackle. Named second-team Freshman All-American by CollegeFootballNews.com.
- Graduated in December 2013 with a degree in general studies.

#### **PERSONAL:**

- Single, splits time between Nashville and Cave Creek, Ariz.
- Attended Chaparral (Scottsdale, Ariz.) High School for his senior year (2009) after spending three years at Cactus Shadows (Phoenix, Ariz.) High School. Played offensive line for the first time as a senior after previously

lining up on the defensive line.

- As a senior, started every game and helped lead his team to the 2008 Class 4A-I State Championship Game.
- Senior honors included SuperPrep All-American; Under Armour All-American game participant; Frank Kush Award as the state of Arizona's top interior offensive lineman; *Arizona Republic* and *East Valley Tribune* first-team All-State; and *Desert Sky* first-team All-Region.
- Totaled 96 tackles and seven sacks as a defensive lineman, including 46 tackles and two sacks as a junior.
- Follow Lewan on Twitter at @TaylorLewan77.
- Follow Lewan on Instagram at @taylorlewan.
- List of favorites: (movies) "Animal House," "Wedding Crashers"; (TV show) "Scrubs"; (actor) Vince Vaughn; (music artist) Eric Church; (school subjects) history; (car) Ford; (favorite athlete as a child) John Elway; (video game) Super Smash Bros.; and (food) "Anything chicken."
- Born Taylor Curtis Lewan on July 22, 1991 in Loomis, Calif.

# **TAYLOR LEWAN'S NFL STATISTICS**

#### **REGULAR SEASON**

Year	Team	GP	GS	
2014	Tennessee	11	6	
2015	Tennessee	15	15	
2016	Tennessee	4	4	
NFI T	otals	30	25	

#### **Starts Breakdown:**

2014 - LT 6; 2015 - LT 15; 2016 - LT 4

# **Additional Career Statistics**

Tackles - 2 (2015)



# 87 MARIANI

WIDE RECEIVER • 6'1" • 190 LBS • COLLEGE: MONTANA ACQUIRED: FREE AGENT - 2016

NFL EXPERIENCE (NFL/TITANS): 7/5 • HOMETOWN: HAVRE, MONT.





**Pro Bowl: 2010** 

PRO: The Titans re-signed Marc Mariani following the 2016 preseason to bring experience as a return specialist. He originally joined the club as a 2010 seventh-round selection out of Montana. The former college walk-on made an immediate impact as a rookie returner for the Titans in 2010, earning Pro Bowl honors after finishing second in the AFC and fourth in the NFL with a 12.2-yard punt return avg. and finishing fourth in the AFC with 25.5-yard kickoff return avg. Mariani set the franchise record for most combined return yards on punts and kickoffs and became the second Titans/Oilers player to record a punt return touchdown and kickoff return touchdown in the same regular season. He missed the 2012 and 2013 seasons due to injury before joining the Chicago Bears from 2014-2015.

#### **CAREER HIGHLIGHTS:**

- In 2015, Mariani set career-highs with 22 receptions and 300 receiving yards for the Chicago Bears while appearing in 16 games with a careerbest five starts.
- In 2011, appeared in all 16 games as a reserve, ranking seventh in the AFC with a 10.7 punt return avg. and finishing eighth in the AFC with a 23.4 kickoff return avg.
- As a rookie in 2010, named to the Pro Bowl as a return specialist.
   Finished second in the AFC and fourth in the NFL with a 12.2-yard punt return avg., while finishing fourth in the AFC with 25.5-yard kickoff return avg.
- Set the franchise record for the most total return yards on punts and kickoffs in franchise history with 1,859 yards. His 2010 total exceeded Derrick Mason's previous record of 1,794 yards in 2000.
- Became the second Titans/Oilers player to record a punt return touchdown and kickoff return touchdown in the same regular season. Billy Johnson did it in both 1975 and 1977.

#### **TITANS TIDBITS:**

- Mariani has overcome a great deal of adversity to make it to the NFL.
   He was a non-preferred walk-on at Division I-AA Montana before working his way up the Grizzlies' depth chart and finally earning a scholarship as a junior.
- Mariani thought he was the victim of a practical joke when the Titans called to inform him that he was drafted. The former Montana teammate of then-Titans Coach Jeff Fisher's son, Brandon, had been on the phone back and forth with his buddy all day. Just before the Titans were scheduled to pick in the seventh round, Mariani got another call from Brandon, who informed him that he was now a Titan.

#### **CAREER TRANSACTIONS:**

- The Havre, Mont., native was selected by the Titans with their first of two picks in the seventh round (222nd overall) of the 2010 NFL Draft.
- Released by the Titans on Aug. 30, 2014.
- Signed by the Chicago Bears as a free agent on Nov. 18, 2014.
- Released by the Bears on Sept. 3, 2016.
- Signed by the Titans as a free agent on Sept. 5, 2016.

#### **SEASON RECAPS:**

#### 2016 (4/0 - Tennessee):

- Against Minnesota (9/11), served as the return specialist in his first game back with the Titans and tallied five kickoff returns for 118 yards and one punt return for 14 yards.
- At Detroit (9/18), returned two punts for nine yards and one kickoff for 19 yards.
- Against Oakland (9/25), played as the return specialist and returned one punt for 10 yards.

 At Houston (10/2), returned four kickoffs for 99 yards and three punts for 27 yards.

2015 (16/5 - Chicago): Saw action in 16 games with a career-best five starts at wide receiver and collected career-highs with 22 receptions and 300 receiving yards. Returned 16 kickoffs for 418 yards and 29 punts for 192 yards. 19 of his 22 receptions resulted in a first down and 11 of his 22 catches came on third down. Add a special teams tackle on coverage units

- Against Minnesota (11/1), notched his first reception since the 2011 season.
- Against Detroit (1/3), started at wide receiver and collected a career-high six receptions for a career-best 80 receiving yards.

**2014** (6/0 - Chicago): After joining the Bears following Week 11, tallied 20 kickoff returns for 510 yards (25.5 avg) and seven punt returns for 29 yards (4.1 avg). Over the final six weeks of the season, recorded the second most kickoff returns and the third most kickoff return yards in the NFL.

**2013 (0/0 - Tennessee):** Placed on injured reserve on Aug. 31, 2013 and missed the entire season with a shoulder injury.

**2012 (0/0 - Tennessee):** Placed on injured reserve on Aug. 26, 2012 and missed the entire season with a leg injury.

2011 (16/0 - Tennessee): Appeared in all 16 games as a reserve, ranking seventh in the AFC with a 10.7 punt return avg. and finishing eighth in the AFC with a 23.4 kickoff return avg. Caught five passes for 24 yards and added one rush for four yards. Registered his first career NFL reception on a four-yard pass from Matt Hasselbeck against Baltimore (9/18/11). Tied for the team lead in special teams tackles twice in 2011 (at PIT, at HST). Named AFC Special Teams Player of the Week after posting his second career punt return for a touchdown with a 79-yarder at Carolina (11/13/11).

- Against Baltimore (9/18), saw action as a reserve wide receiver and return specialist. Grabbed two receptions for nine yards. Returned three punts for 17 yards. Registered his first career NFL reception on a four-yard pass from Matt Hasselbeck in the third quarter.
- At Pittsburgh (10/9), grabbed one reception for five yards as a reserve wide receiver. Returned three kickoffs for 93 yards and one punt for 10 yards. Brought back a kickoff 42 yards to the Tennessee 43-yard line in the second quarter. Tied for the team lead with a solo special teams tackle.
- At Carolina (11/13), named AFC Special Teams Player of the Week after returning a career-high six punts for 103 yards with a touchdown. Gave the Titans a 7-0 lead with a 79-yard punt return for a touchdown with 13:56 remaining in the first quarter.
- Against Tampa Bay (11/27), returned four kickoffs for 83 yards and a punt for three yards as a return specialist. Returned a kickoff 16 yards before handing the ball off to Tommie Campbell who raced 84 yards for a touchdown with 7:47 remaining in the first quarter.
- At Buffalo (12/4), returned three punts for 72 yards and one kickoff for 21 yards. Had three punt returns of more than 22 yards. Helped set up the Titans' first scoring drive with a 22-yard punt return to the Bills' 44-yard line in the first quarter. Returned a punt 26 yards late in the second quarter. Gave the Titans good field position by returning a punt 24 yards to the Titans' 44-yard line in the third quarter.
- Against New Orleans (12/11), returned five kickoffs for 121 yards and four punts for 34 yards. Gave the Titans good field position with a 30-yard kickoff return to the Tennessee 35-yard line in the final stanza.
- · Against Jacksonville (12/24), tied a career-high with six punt returns for

44 yards. Brought back four kickoffs for 90 yards. Posted a special teams tackle on coverage units.

2010 (16/0 - Tennessee): Named to the Pro Bowl as a return specialist. Appeared in all 16 games and finished second in the AFC and fourth in the NFL with a 12.2-yard punt return avg. Finished fourth in the AFC with 25.5-yard kickoff return avg. Set the Titans/Oilers single-season record with 1,859 total return yards and 1,530 kickoff return yards in 2010. Tied for the team lead in special teams tackles once in 2010 (vs. JAX). Collected his first career touchdown with a 98-yard kickoff return against Denver (10/3/10). Named AFC Special Teams Player of the Week after posting an 87-yard punt return for a touchdown against Washington (11/21/10). Became the second Titans/Oilers player to record a punt return touchdown and kickoff return touchdown in the same regular season. Billy Johnson did it in both 1975 and 1977.

- Against Denver (10/3), returned six kickoffs for 187 yards with a touchdown and one punt for nine yards. Gave the Titans a 17-13 lead with a 98-yard kickoff return for a touchdown in the third quarter. He scored the team's first touchdown on a kickoff return since Derrick Mason at Cincinnati on Nov. 18, 2001.
- At Dallas (10/10), returned three kickoffs for 109 yards and fair caught one punt. Set up the Titans' winning touchdown with a 73-yard kickoff return to the Dallas 11-yard line late in the fourth quarter. Notched a special teams tackle on coverage units.
- At San Diego (10/31), returned seven kickoffs for 159 yards and one punt for 17 yards. Notched a solo tackle on special teams coverage units. Returned a punt 17 yards to the Titans' 26-yard line in the second quarter.
- Against Washington (11/21), named AFC Special Teams Player of the Week after returning three kickoffs for 82 yards and one punt for 87 yards and a touchdown. Gave the Titans a 7-0 lead with an 87-yard punt return for a touchdown with 8:18 remaining in the first quarter. It tied for the second-longest punt return for a touchdown in franchise history, equaling Billy Johnson's 87-yarder against Cleveland on Oct. 16, 1977.
- At Kansas City (12/26), returned five kickoffs for 98 yards and three punt returns for one yard. Set the Titans' single-season record for kickoff return yards with a 14-yard return in the first quarter. Returned the opening kickoff of the second half 38 yards to the Titans' 39-yard line.

#### COLLEGE:

- Mariani ended his career as the most prolific receiver and all-purpose player in Montana history. He set school marks in career receiving yards (3,018), receiving touchdowns (29), and career all-purpose yards (5,441). His 164 receptions and 200 career points rank him seventh in the Grizzlies' record book. Mariani also had three of the longest scoring plays in school history in his career: a 98-yard kickoff return, a 94-yard punt return, and an 84-yard reception.
- As a senior (2009), was a unanimous All-Big Sky pick at wide receiver and a second team selection as a return specialist. Led the second-ranked and 14-1 Grizzlies in receiving with 80 catches for 1,479 yards and 13 touchdowns. His 1,479 receiving yards set a single-season record at Montana. Led the conference with seven 100-yard receiving games and in multiple touchdown games receiving (four). Was named a first team All-American by the Associated Press, Walter Camp, and the Sports Network, and he was also selected to the College Sporting News "Fab 50." Returned 32 punts for 507 yards (15.8 avg.) with a touchdown.
- As a junior (2008), started all 16 games and caught 69 receptions for 1,308 yards with a career-best 15 touchdowns. Set a school record with 2,265 all-purpose yards, which is the fifth most in Big Sky Conference history. His 1,308 receiving yards and 15 touchdowns were the second most in a season at Montana. Led the Big Sky in punt returns, averaging 16.22 an attempt, which ranked him fourth in the nation. Was a first team All-Big Sky pick at both wide receiver and as a returner. He was named second team All-American by the Sports Network and an honorable mention pick on the College Sporting News' "Fab 50."
- As a sophomore (2007), saw action in 11 games with three starts and caught 15 passes for 231 yards with one touchdown. Led the Big Sky and was 11th in the FCS in punt returns (13.32-yard avg.). Was an honorable mention All-Big Sky selection as a returner.
- As a freshman (2006), played in all 14 games, mostly on special teams, and had eight tackles in that role. He did not have a reception as a receiver.
- · Majored in Business at Montana.

#### PERSONAL:

Splits time between Nashville and Havre, Mont.

- Attended Havre High School (Havre, Mont.) and earned 10 letters: three each in football and basketball and four in tennis.
- As a senior, had 48 receptions for 1,237 yards and 16 touchdowns while leading his team to a 12-0 record and the state "A" championship. Was named all-state at wide receiver and at safety as a senior. Also named Great Falls Tribune's "Super State" team at wide receiver.
- As a junior, garnered all-state honors at safety while leading his team to a 10-2 mark. Was named to the Great Falls Tribune's "Super State" team at safety as a junior as well.
- Participated in Montana's annual East-West Shrine Game.
- Was a three-time team MVP in tennis. His varsity tennis teams won four straight state and conference titles. Was a team captain his junior and his senior seasons.
- Also was a two-time captain in basketball in high school and was an allstate selection as a senior point guard.
- As a senior at Montana, was the spokesman for the Griz for Kid Toy Drive.
- List of favorites: (movie) "Ironman"; (TV show) "Family Guy"; (actor) Johnny Depp; (music artist) local Montana band called The Clintons; (school subject) World trade and commerce class; (video game) Madden; (food) Italian; (sports hero) Jerry Rice and Brett Favre; and (sports team as a child) Chicago Bulls, Seattle Mariners and Green Bay Packers.
- Born Marc Steven Mariani on May 2, 1987 in Havre, Mont.

							MA	R	C N	ЛΑ	RI	AN	ľS	TII	<b>TANS</b>	GAI	ME	-BY-	GA	M	E								
2010 Tei	nnessee .	Titans		Р	UNT	RETU	IRNS			K	ІСКО	FF RE	TURN	S	l 2012 Te	nnessee '	Titans		PI	JNT	RETU	RNS			k	ICKO	FF RET	URNS	ŝ
Date	Орр	W-L	GP/GS	No	FC	Yds	Avg	Lg	TD				Lg	TD	Date			GP/GS					La	TD			Avg		
Sept 12	Oak	W	р	3	0	21	7.0	12	0	3	70	23.3	28	0				laced on i										-	
Sept 19	Pit	L	р	3	2	43	14.3	38	0	4	97	24.3	34	0	Totals		0-0	0/0	0	0	0	0.0	0	0	0	0	0.0	0	0
Sept 26		W	р	0	0	0	-	0	0	3	74	24.7	45	0															
Oct 3	Den	L	р	1	3	9	9.0	9	0	6	187	31.2	98t	1	2013 Te	nnessee					RETU				K	ICKO	FF RE1	URNS	3
Oct 10	@ Dal	W	р	0	1	0	-	0	0	3	109	36.3	73	0	Date	Орр		GP/GS					_		No	Yds	Avg	Lg	TD
Oct 18	@ Jax	W	р	1	2	9	9.0	9	0	2	50	25.0	27	0				laced on it	,				-						
Oct 24	Phi	W	р	4	1	43	10.8	20	0	0	0	-	0	0	Totals		0-0	0/0	0	0	0	0.0	0	0	0	0	0.0	0	0
Oct 31	@ SD	L	р	1	1	17	17.0	17	0	7	159	22.7	36	0															
Nov 14 Nov 21	@ Mia Was	L	р	3	0	61	20.3 87.0	30 87t	0 1	4	92	23.0 27.3	27 30	0		nnessee		00/00			RETU		1	TD			FF RET		
Nov 21	@ Hou	L	p p	2	2	87 25	12.5	14	0	3 4	82 93	23.3	27	0	Date		W-L	GP/GS	NO			Avg	Lg				Avg	Lg	
Dec 5	Jax	- L	r	1	0	4	4.0	4	0	2	37	18.5	19	0	Sept 11	Min	L M/	р	1	2	14	14.0	14 7	0	5	118	23.6	31	0
Dec 3	Ind	Ī	p p	1	2	0	0.0	0	0	7	173	24.7	35	0	Sept 18 Sept 25	@ Det Oak	W	p	2	2	9	4.5 10.0	10	0	1 0	19 0	19.0	19 0	0
Dec 19	Hou	W	р	1	0	2	2.0	2	0	3	90	30.0	34	0	Oct 2	@ Hou	L	p p	3	0	10 27	9.0	17	0	4	99	24.8	33	0
Dec 26	@ KC	ï	D D	3	1	1	0.3	1	0	5	98	19.6	38	0	Oct 9	@ Mia	L	Р	3	U	21	9.0	17	U	4	33	24.0	33	U
Jan 2	@ Ind	Ĺ	D	2	2	7	3.5	5	0	4	119	29.8	47	0	Oct 16	Cle													
Totals		6-10	16/0	27	17	329	12.2	87t	1	60 -	1,530	25.5	98t	1	Oct 23	Ind													
											,				Oct 27	Jax													
2011 Tei	nnessee <sup>·</sup>	Titans		P	UNT	RETU	IRNS			K	ICKO	FF RE	TURN	S	Nov 6	@ SD													
Date		W-L	GP/GS	No	FC	Yds	Avg	Lg	TD	No	Yds	Avg	Lg	TD	Nov 13	GB													
Sept 11	@ Jax	L	р	1	0	7	7.0	7	0	0	0	-	0	0	Nov 20	@ Ind													
Sept 18	Bal	W	р	3	0	17	5.7	7	0	0	0	-	0	0	Nov 27	@ Chi													
Sept 25	Den	W	р	4	1	21	5.3	12	0	0	0	-	0	0	Dec 11	Den													
Oct 2	@ Cle	W	р	2	1	17	8.5	9	0	2	48	24.0	24	0	Dec 18	@ KC													
Oct 9	@ Pit	L	р	1	0	10	10.0	10	0	3	93	31.0	42	0	Dec 24	@ Jax													
Oct 23 Oct 30	Hou Ind	W	р	2	0	33 39	16.5 19.5	20 26	0	5	103	20.6	29 0	0	Jan 1	Hou	4.0	4/0	-	-	00	0.0	4-	_	40	000	00.0	00	_
Nov 6	Cin	٧٧	p p	2	2	39 8	8.0	26 8	0	1	27	27.0	27	0	Totals		1-3	4/0	7	5	60	8.6	17	0	10	236	23.6	33	0
Nov 13	@ Car	W	р	6	2	103	17.2	79t	1	0	0	21.0	0	0															
Nov 13	@ Atl	۱	p D	1	1	-1	-1.0	-1	0	5	139	27.8	49	0															
Nov 27	TB	W	p	1	1	3	3.0	3	0	4	83	20.8	25	0															
Dec 4	@ Buf	W	p	3	1	72	24.0	26	0	1	21	21.0	21	0															
Dec 11	NO	L	p	4	1	34	8.5	10	0	5	121	24.2	32	0															
Dec 18	@ Ind	L	р	5	1	40	8.0	20	0	1	0	0.0	0	0															
Dec 24	Jax	W	p	6	2	44	7.3	16	0	4	90	22.5	26	0															
Jan 1	@ Hou	W	p p	4	2	43	10.8	19	0	1	23	23.0	23	0															
Totals		9-7	16/0	46	18	490	10.7	79t	1	32	748	23.4	49	0															

				MAR	RC MA	RIANI	'S NF	L STAT	ISTICS	5				
					RECI	EIVING				RUSH	IING			
Year	Team	GP	GS	No	Yds	Avg	Lg	TD	Att	Yds	Avg	Lg	TD	
2010	Tennessee	16	0	0	0	0.0	0	0	0	0	0.0	0	0	
2011	Tennessee	16	0	5	24	4.8	6	0	1	4	4.0	4	0	
2012	Tennessee	0	0		PI	aced on i	njured re	eserve						
2013	Tennessee	0	0		PI	aced on i	njured re	eserve						
2014	Chicago	6	0	0	0	0.0	0	0	0	0	0.0	0	0	
2015	Chicago	16	5	22	300	13.6	26	0	0	0	0.0	0	0	
2016	Tennessee	4	0	0	0	0.0	0	0	0	0	0.0	0	0	
NFL T	otals	58	5	27	324	12.0	26	0	1	4	4.0	4	0	

		Р	UNT F	RETURNS				KI	CKOFF RE	ETURNS			
Year	Team	No	FC	Yds	Avg	Lg	TD	No	Yds	Avg	Lg	TD	
2010	Tennessee	27	17	329	12.2	87t	1	60	1,530	25.5	98t	1	
2011	Tennessee	46	18	490	10.7	79t	1	32	748	23.4	49	0	
2012	Tennessee			Pla	aced on in	jured res	serve						
2013	Tennessee			Pla	aced on in	jured res	serve						
2014	Chicago	7	5	29	4.1	16	0	20	510	25.5	67	0	
2015	Chicago	29	22	192	6.6	20	0	16	418	26.1	47	0	
2016	Tennessee	7	5	60	8.6	17	0	10	236	23.6	33	0	
NFL T	otals	116	67	1.100	9.5	87t	2	138	3.442	24.9	98t	1	

Receptions - 6 vs. Detroit (1/3/16)

Receiving Yards - 80 vs. Detroit (1/3/16)

Long Reception - 26 vs. San Francisco (12/6/15)

Punt Returns - 6 (Twice, last vs. Jacksonville 12/24/11)

Punt Return Yards - 103 at Carolina (11/13/11)

Punt Return Long - 87t vs. Washington (11/21/10)

Punt Return Touchdown - 1 (Twice, last at Carolina 11/13/11)

Kickoff Returns - 7 (Twice, last vs. Indianapolis 12/9/10)


Kickoff Return Yards - 187 vs. Denver (10/3/10)

Kickoff Return Long - 98t vs. Denver (10/3/10)

Kickoff Touchdown - 1 vs. Denver (10/3/10)

# **Additional Statistics**

Special Teams Tackles - 5 (2010), 1 (2011), 1 (2015)



# B MARIOTA

QUARTERBACK • 6'4" • 222 LBS • COLLEGE: OREGON

ACQUIRED: 1ST ROUND - 2015 • NFL EXPERIENCE (NFL/TITANS): 2/2

HOMETOWN: HONOLULU, HAWAII

GAMES PLAYED/GAMES STARTED: 16/16 (PLAYOFFS: 0/0)



Captain: 2015, 2016

PRO: The Titans used the second overall pick in the 2015 NFL Draft on Oregon guarterback Marcus Mariota. As a rookie, the 6-foot-4-inch, 222pound signal caller validated the selection by posting the third-highest passer rating in franchise history (91.5) and the fifth-highest rookie completion percentage in NFL history (62.2). He was the first player in franchise history to open his rookie season in Week 1 as the starting quarterback. He became the second rookie quarterback in NFL history (Peyton Manning) to complete three touchdown passes in four different games and the only NFL rookie to record two games with four touchdown passes and no interceptions. Mariota was the fifth Heisman Trophy winner to be drafted by the Oilers/Titans (Derrick Henry became the sixth in 2016), joining Billy Cannon, Earl Campbell, Mike Rozier and Eddie George. At the 2015 NFL Scouting Combine, he finished among the top three guarterbacks in the 40-yard dash, vertical jump, broad jump, three-cone drill and 20-yard shuttle. His 4.52-second 40-yard dash gave him the fastest quarterback time at the Combine since Robert Griffin III's 4.41 in 2012.

#### **CAREER HIGHLIGHTS:**

- During his rookie season, Mariota completed 230 of his 370 passes for 2,818 yards, 19 touchdowns—all franchise rookie records—while throwing only 10 interceptions. His 91.5 passer rating ranks third in franchise history behind only Steve McNair's 2003 MVP season (100.4) and Pro Football Hall of Famer Warren Moon's 1990 AP Offensive Player of the Year campaign (96.8).
- Mariota set a franchise rookie record by completing 62.2 percent of his passes. That was the fifth-highest percentage by a rookie quarterback in NFL history and the eighth-highest completion percentage in a season by any quarterback in Titans/Oilers history.
- Mariota joined Peyton Manning (1998) as the only rookie quarterbacks in NFL history to complete three touchdown passes in four different games, and he became the lone NFL rookie to ever record two games with four touchdown passes and no interceptions (Sept. 13 at Tampa Bay and Nov. 8 at New Orleans).
- Mariota's 252 rushing yards in 2015 included an 87-yard touchdown run against Jacksonville (Dec. 6), which was the fifth-longest rushing play in franchise history.
- Prior to Mariota in 2015, the last NFL player to record touchdowns of at least 40 yards passing, rushing and receiving in the same season was Walter Payton in 1983.
- Mariota earned a 36-5 starting record as a starter at Oregon. He completed at least one touchdown pass in all 41 games during his three seasons there, which ranks second in NCAA history. He became one of four players in FBS history to pass for over 10,000 yards (10,796) and run for over 2,000 yards (2,237) in a career (Dan LeFevour, Robert Griffin III and Colin Kaepernick).
- Mariota was awarded the Heisman Trophy on Dec. 13, 2014. He became the first winner from the University of Oregon and the first player born in Hawaii to receive the honor. In the balloting, he received 2,534 total points, or 90.9 percent of the total points possible. Only one player in Heisman history—Ohio State quarterback Troy Smith in 2006—garnered a higher percentage. Mariota received 788 first-place votes, while the runner-up, Wisconsin running back Melvin Gordon, received 1,250 total points and 37 first-place votes. Alabama wide receiver Amari Cooper finished third with 1,023 points and 49 first-place votes. The point total is reached by a system of three points for a first place vote, two for a second and one for a third.
- As a junior in 2014, Mariota led Oregon to an appearance in the College Football Playoff Championship Game after completing 304 of 445 passes for 4,454 yards with 42 touchdown passes and only four interceptions. He also rushed for 770 yards and 15 touchdowns and even caught a

touchdown pass. His 58 total touchdowns in a season (passing, rushing and receiving) shattered the previous Pac-12 record of 41 (Matt Barkley, 2011).

#### **TITANS TIDBITS:**

- Mariota's touchdown "celebrations" are usually limited to a simple series of gestures: three taps on his chest and pointing to the sky as a way to show appreciation for his mother, father and younger brother.
- He is the oldest son of Toa and Alana Mariota. His younger brother, Matthew, is a sophomore linebacker at Oregon.
- Mariota credits much of his athletic success to playing soccer in his youth. By the time he was eight years old, he was wearing a soccer jersey with the number 8, and he has kept the jersey number ever since then.
- During his time in Eugene, Ore., Mariota became a fixture at the Boys and Girls Club of Emerald Valley, spending time on a weekly basis with kids at the center. For his efforts in the community, he was awarded with the inaugural Play It Forward Award at the 63rd Annual Oregon Sports Awards in June 2015.
- Mariota's "bucket list" includes boogie boarding in Bali and traveling to Europe and South America.
- Mariota is working on the launch of his Motiv8 foundation, which will serve the communities of Middle Tennessee, Eugene and Honolulu.

#### **CAREER TRANSACTIONS:**

 The Honolulu, Hawaii, native was selected by the Titans in the first round (second overall) of the 2015 NFL Draft.

#### **SEASON RECAPS:**

**2016** (4/4): Has engineered three career comeback performances, defined as a game-winning drive when the team trailed or was tied in the fourth quarter or overtime, including one in 2016 (at DET). Has posted four career games with a 100.0 or better pass rating, including one in 2016 (at DET).

- Against Minnesota (9/11), started at quarterback and completed 25 of 41 passes for 271 yards with two touchdowns and one interception. Rushed four times for 19 yards. Became the 17th player in franchise history to reach 3,000 career passing yards. Extended the Titans' first touchdown drive with three third-down conversions: a 16-yard pass to Harry Douglas on third-and-one, an eight-yard pass to Tajae Sharpe on third-and-eight and a 14-yard pass to DeMarco Murray on third-and-10. Gave the Titans a 10-0 advantage with a six-yard touchdown pass to Murray with 41 seconds left to play in the first half. Kept the Titans' final touchdown drive alive with a 26-yard pass to Delanie Walker on third-and-10 in the fourth quarter. Found Murray for a four-yard touchdown pass with less than a minute remaining in the game.
- At Detroit (9/18), registered his third career comeback performance on his way to completing 25 of 33 passes for 238 yards with two touchdowns and one interception. Notched a 102.8 passer rating, his fourth career game with a plus 100.0 rating. In the fourth quarter, completed 11 of 13 passes for 107 yards, two touchdowns and a 140.5 passer rating. On the gamewinning drive, he completed all nine of his attempts for 74 yards and a touchdown. Cut the Lions' lead to 15-10 with a 30-yard touchdown strike to Delanie Walker on the first play of the fourth quarter. Extended the Titans' game-winning touchdown drive with a pair of third-down conversions: a seven-yard pass to Tajae Sharpe on third-and-five and a five-yard toss to DeMarco Murray on third-and-one in the fourth quarter. Gave the Titans a 16-15 lead by finding Andre Johnson in the back of the end zone for the game-winning, nine-yard score on fourth-and-four with 1:13 remaining in the fourth quarter.
- Against Oakland (9/25), completed 17 of 33 passes for 214 yards with

two interceptions. Rushed three times for 22 yards. Kept the Titans' first scoring drive alive with a 17-yard pass to Jace Amaro on third-and-six in the first quarter. Extended the Titans' touchdown drive with a 26-yard pass to Jace Amaro on third-and-three in the third quarter.

• At Houston (10/2), completed 13 of 29 passes for 202 yards with an interception. Rushed four times for 20 yards. Set up the Titans' first touchdown with a 60-yard pass to Rishard Matthews down the left sideline in the second quarter. Extended the Titans' second touchdown drive with a pair of third-down conversions in the second quarter: a three-yard run on third-and-one and 14-yard pass to DeMarco Murray on third-and-four. Kept the Titans' third-quarter scoring drive alive with a pair of third-down conversions: a 22-yard toss to Matthews on third-and-nine and a 20-yard pass to Andre Johnson on third-and-six.

2015 (12/12): Started 12 games at guarterback and set franchise rookie records with 230 completions, 370 pass attempts, 2,818 passing yards and 19 passing touchdowns. Finished second on the team with 252 rushing yards with two touchdowns. Was inactive for four contests, including the final two games. Became the only player in NFL history to pass for at least 250 yards with three touchdowns and rush for more than 100 yards in the same game against Jacksonville (12/6/15). Notched four games with at least three touchdown passes, tying Peyton Manning (1998) for the most ever by an NFL rookie. Made his NFL debut and first career start at Tampa Bay (9/13/15) and became the second rookie in NFL history to throw at least three touchdown passes in a season opener. He joined former Vikings quarterback Fran Tarkenton, who passed for four touchdowns on Sept. 17, 1961. Became the first quarterback in NFL history to record six total touchdown passes within the first two games of his career. His 129.9 passer rating was the highest rating by any Super Bowl-era quarterback (since 1966) in his first two career starts. Was named NFL Offensive Rookie of the Month for September after completing 61 of 96 passes for 833 yards with eight touchdowns for a 110.3 passer rating. Was named AFC Offensive Player of the Week after completing 13 of 15 passes for 209 yards with four touchdown passes to record a perfect passer rating of 158.3 at Tampa Bay (9/13/15). He is the first player since at least 1933 with a perfect passer rating in his first game (minimum 10 attempts) and the first player in the Super Bowl era (since 1966) with a perfect rating in his first start (minimum 10 attempts). Received his second AFC Offensive Player of the Week honor after connecting on 28 of 39 passes for 371 yards with four touchdowns in leading the Titans to a 34-28 overtime victory against New Orleans (11/8/15). Broke his own franchise rookie record with 371 passing yards at New Orleans (11/8/15), topping the 367 yards he recorded against the Indianapolis Colts (9/27/15). Rushed for a career-high 112 yards against Jacksonville (12/6/15), the most by a quarterback in franchise history in a single game. His 87-yard touchdown run against Jacksonville (12/6/15) was the longest run in franchise history by a quarterback and the fifth-longest run overall for the team. Since 1960, only two quarterbacks have recorded a run longer than Mariota's 87-yarder (Terrelle Pryor 93-yard touchdown on 10/27/13 and Colin Kaepernick 90-yard touchdown run on 12/20/14). Led the team in rushing twice in 2015 (vs. BUF, vs. JAX).

- At Tampa Bay (9/13), started at quarterback in his NFL debut. Named AFC Offensive Player of the Week after completing 13 of 15 passes for 209 yards with four touchdowns for a perfect passer rating of 158.3. He is the first player since at least 1933 with a perfect passer rating in his first game (minimum 10 attempts) and the first player in the Super Bowl era (since 1966) with a perfect rating in his first start (minimum 10 attempts). He also became the first quarterback in franchise history to start the opening game of his rookie season. Extended the Titans' opening touchdown drive with a 22-yard strike to Delanie Walker on third-and-10 in the first guarter. Gave the Titans a 7-0 lead with a 52-yard touchdown toss to Kendall Wright with 13:10 left to play in the first quarter. Made the score 21-0 with a 12-yard touchdown toss to Bishop Sankey with 6:49 left to play in the first stanza. Connected with Harry Douglas for a four-yard touchdown on third-and-four in the second quarter. Posted his fourth touchdown pass of the afternoon with a one-yard strike to Walker on third-and-one with 48 seconds remaining in the first half.
- At Cleveland (9/20), started at quarterback and completed 21 of 37 passes for 257 yards with two touchdowns passes for a 96.3 passer rating. Rushed three times for 19 yards. Found a wide open Anthony Fasano across the field on a broken play for a 33-yard reception in the third quarter. Got the Titans on the scoreboard with a 19-yard touchdown pass to Fasano with 1:36 remaining in the third quarter. Kept the Titans' second scoring drive alive with a five-yard scramble on third-and-three in the fourth quarter. Extended the Titans' second scoring drive by finding a leaping Craig Stevens for a 13-yard grab on third-and-one in the final stanza. Cut

the Browns' lead to 21-14 with a 13-yard touchdown strike to Dorial Green-Beckham on fourth-and-six with 6:42 left to play in the game.

- Against Indianapolis (9/27), started at quarterback and completed 27 of 44 passes for 367 yards with two touchdowns and two interceptions. Helped set up the Titans' initial field goal with a 35-yard pass to Dexter McCluster in the second quarter. Helped set up the Titans' first touchdown of the afternoon with a 26-yard pass to Anthony Fasano on third-and-10 in the second quarter. Extended the Titans' first touchdown drive with a 19-yard pass to Delanie Walker on third-and-13 in the second stanza. Cut the Colts' lead to 14-10 with a seven-yard touchdown pass to Kendall Wright with 19 seconds remaining in the second quarter. Gave the Titans a 24-14 advantage with a three-yard touchdown toss to Dorial Green-Beckham in the corner of the end zone with 9:36 left to play in the third stanza. Kept the Titans' final touchdown drive alive with a 13-yard strike to Walker on third-and-10. Extended the play and found a streaking Green-Beckham for a 19-yard pass on the final touchdown drive.
- Against Buffalo (10/11), started at quarterback and completed 21 of 32 passes for 187 yards with an interception. Led the team with 47 rushing yards on five carries. Kept the Titans' initial scoring drive alive with a six-yard pass to Harry Douglas on third-and-four and an 11-yard scramble on third-and-eight in the first quarter. Extended the Titans' touchdown drive with an 11-yard connection to Douglas on third-and-four in the third quarter. Converted a third-and-11 with a 12-yard pass to Justin Hunter during the Titans' scoring drive early in the fourth quarter.
- Against Miami (10/18), started at quarterback and connected on 21 of 33 passes for 219 yards with a touchdown and two interceptions. Kickstarted the Titans' touchdown drive with a 32-yard strike to Dorial Green-Beckham late in the third quarter. Cut the Dolphins' lead to 24-10 with a three-yard touchdown toss to Dexter McCluster on the final play of the third quarter.
- At New Orleans (11/8), returned to the lineup as the starter at quarterback. Named AFC Offensive Player of the Week after completing 28 of 39 passes for franchise rookie record 371 yards with four touchdowns in leading the Titans to a 34-28 overtime victory. Connected on all six passes for 62 yards and a touchdown during the game-winning overtime drive. With four touchdown passes, improved his season total to 13 and broke the franchise's single-season rookie record for touchdown passes. Cut the Saints' lead to 14-10 by lobbing up a pass to Delanie Walker that was deflected, caught and turned into a 61-yard touchdown pass with a minute left to play in the opening stanza. Found Walker for a two-yard touchdown pass in the back of the end zone with 8:08 remaining in the second quarter. Kept the Titans' game-tying touchdown drive alive with a 10-yard connection to Harry Douglas on third-and-six in the fourth quarter. Connected with Justin Hunter on an eight-yard touchdown pass and then hooked up with Delanie Walker for a two-point conversion to even the score at 28-28 with 7:06 left to play in the fourth quarter. Extended the Titans' game-winning touchdown drive with a nine-yard pass to Dorial Green-Beckham on third-and-two in overtime. Gave the Titans a 34-28 overtime victory with a five-yard touchdown pass to Anthony Fasano with 9:50 left to play in the extra session.
- Against Carolina (11/15), started at quarterback and completed 16 of 24 passes for 185 yards with an interception. Rushed five times for 24 yards. Extended the Titans' first touchdown drive with three third-down conversions: a 21-yard strike to Delanie Walker on third-and-12, a nineyard scamper on third-and-five and a 19-yard pass to Anthony Fasano on third-and-five in the first quarter. Kept the Titans' second scoring drive alive with a 14-yard pass to Dexter McCluster on third-and-four in the second stanza.
- At Jacksonville (11/19), started at quarterback and completed 22 of 35 passes for 231 yards. Rushed five times for 29 yards with his first career rushing touchdown. Kept the Titans' first scoring drive alive with a nine-yard connection to Dexter McCluster on third-and-six in the first quarter. Extended the Titans' touchdown drive with an eight-yard pass to Anthony Fasano on third-and-eight in the third quarter. Gave the Titans a 13-9 lead with a 23-yard touchdown run with 5:22 left to play in the third quarter.
- Against Oakland (11/29), started at quarterback and completed 17 of 37 passes for 218 yards with three touchdowns and two interceptions. Kickstarted the Titans' first touchdown drive with a 36-yard strike to Delanie Walker in the first quarter. Gave the Titans an early 6-0 lead with a 20-yard touchdown pass to Craig Stevens with 5:53 left to play in the opening stanza. Cut the Raiders' lead to 17-14 with a 13-yard touchdown pass to Harry Douglas and a two-point conversion connection with Dorial Green-Beckham with 6:22 left to play in the third quarter. Kept the Titans' fourth quarter touchdown drive alive with a 14-yard pass to Antonio Andrews on third-and-11 in the fourth quarter. Gave the Titans a 21-17 lead with a one-yard touchdown toss to Jalston Fowler with less than five minutes to play in

the fourth quarter. During the fourth quarter, broke Vince Young's franchise record for the most passing yards during a rookie season.

- · Against Jacksonville (12/6), started at quarterback and completed 20 of 29 passes for 268 yards with three touchdowns and an interception for a 118.2 passer rating. Rushed nine times for a career-best 112 yards with a touchdown. Became the only player in NFL history to pass for at least 250 yards with three touchdowns and rush for more than 100 yards in the same game. His 112 rushing yards are the most by a quarterback in franchise history in a single game. Kept the Titans' first touchdown drive alive with three third-down conversions: a 26-yard strike to Dorial Green-Beckham on third-and-11, and two nine-yard tosses to Kendall Wright on third-and-one and third-and-five. Gave the Titans a 7-0 lead with a 10-vard touchdown pass to Craig Stevens with 4:15 remaining in the first quarter. Extended the Titans' second touchdown drive with a 29-yard dart to Delanie Walker on third-and-seven in the second guarter. Increased the Titans' lead to 14-6 with a seven-yard touchdown pass to Walker on third-and-seven in the second stanza. Kept the Titans' two-minute scoring drive alive with a 20-yard connection to Green-Beckham on third-and-10 late in the first half. Gave the Titans a 28-19 lead with a 47-yard touchdown pass to Green-Beckham on the first play of the fourth quarter. Helped the Titans recapture the lead at 35-32 with a record-breaking 87-yard touchdown run on thirdand-seven midway through the fourth quarter. The 87-yard touchdown run was the longest run in franchise history by a quarterback, the third longest run by a quarterback in NFL history and the fifth-longest run overall for the
- At N.Y. Jets (12/13), started at quarterback and completed 21 of 39 passes for 274 yards with an interception. Collected his first career reception which resulted in a 41-yard touchdown. Extended the Titans' touchdown drive with a one-yard toss to Dexter McCluster on third-andone in the third quarter. Scored the Titans only touchdown with a 41-yard touchdown reception down the right sideline from Antonio Andrews with 4:09 left to play in the third quarter. Converted the two-point conversion with a pass to Dexter McCluster. He became the first player since Walter Payton in 1983 to record touchdowns of at least 40 yards passing, rushing and receiving in the same season.
- At New England (12/20), started at quarterback and completed three of six passes for 32 yards before leaving the game in the second quarter with an injury.

#### COLLEGE:

- At Oregon, Mariota broke nearly every major passing record for the school, totaling 10,796 career passing yards and 105 touchdown passes. The three-time All-Pac-12 selection started every game over his three collegiate seasons (2012-14), earned a 36-5 record, completed at least one touchdown pass in every game, and is one of four players in FBS history to pass for 10,000 yards and rush for 2,000 yards (2,237) in a career, joining Dan LeFevour, Robert Griffin III and Colin Kaepernick.
- His career passing statistics included 1,167 attempts, 779 completions, 10,796 yards, 105 touchdowns, 14 interceptions and an efficiency rating of 171.8. Additionally, he rushed 337 times for 2,237 yards and 29 touchdowns and recorded two touchdown receptions.
- He became one of four players in FBS history to pass for over 10,000 yards (10,796) and run for over 2,000 yards (2,237) in a career. He set University of Oregon records for career total offense (13,033 yards), passing yards (10,796), completions (779), touchdown passes (105), rushing yards by a quarterback (2,237), completion percentage (66.8), total touchdowns (136) and total points accounted for (816). He was the 14th player in conference history to eclipse the 10,000-yard barrier in total offense, and he ended his career ranked seventh all-time in Pac-12 career passing yards.
- He completed at least one touchdown pass in all 41 games in which he played, good for second in NCAA history behind Marshall's Rakeem Cato (46).
- From 2012 to 2013, Mariota set the Pac-12 record with 353 consecutive passes without an interception. He became the only player in league history to put together multiple interception-free streaks of 200 attempts or
- Mariota became the Pac-12's first quarterback ever to be named first-team All-Conference three times.
- As a junior (2014), started all 15 games en route to the team's appearance in the College Football Playoff Championship Game. Completed 304 of 445 pass attempts for 4,454 yards (third in FBS) with 42 touchdowns (second) and four interceptions. Rushed 135 times for 770 yards and 15 touchdowns. Had the nation's top passer efficiency rating at 181.7.
- Became the Ducks' first Heisman Trophy winner and the first Heisman

- winner from the state of Hawaii. Also became Oregon's second unanimous first-team All-American of all time. Additional honors included Player of the Year by the Associated Press and the Walter Camp Football Foundation, the Maxwell Award, the Davey O'Brien National Quarterback Award and the Johnny Unitas Golden Arm Award. Named Pac-12 Offensive Player of the Year and 2015 Rose Bowl Offensive MVP.
- His 58 total touchdowns—42 passing, 15 rushing and one receiving—set the single-season conference record, breaking Matt Barkley's (USC) mark of 41 from 2011. His passing touchdowns also marked a new conference best.
- Led the Ducks to No. 2 in the final Associated Press rankings. Directed the third-overall rated offense in the country (547 yards per game) and the 10th-ranked passing offense (312.5).
- Against Florida State (1/1/15), recorded a season-high 26 completions (36 attempts) for 338 yards, scoring two touchdowns through the air and one on the ground in the College Football Playoff Semifinal Rose Bowl victory.
- Against Ohio State (1/12/15) in the inaugural College Football Playoff Championship game, completed 24 passes for 333 yards and two touchdowns, including a 70-yard touchdown toss. Added 39 rushing yards.
- As a sophomore (2013), started all 13 games and was 245-of-386 passing (65.8 percent) for 3,665 yards, 31 touchdowns and four interceptions. Rushed 96 times for 715 yards and nine touchdowns.
- Named first-team All-Pac-12 for the second consecutive season and named Oregon's Most Inspirational Player in a vote of his teammates. Led the Pac-12 in passing efficiency (167.7), passing yards per completion (14.96 avg.) and total points responsible for (240) while ranking seventh in the country in the former two categories and tied for ninth in the latter. Nationally, rated ninth in total offense (336.9), 12th in touchdown passes (31) and 14th in passing yards per game (281.9). Became the first player in school history to eclipse 4,000 yards of total offense in a single season (4,380) and was one of three league players to surpass the previous Pac-12 season record in 2013. Set school records for most points responsible for, completions (245) and most total touchdowns (40), and finished second on the single-season passing yards ledger (3,665). Broke Pac-12 and Oregon pinnacles for consecutive pass attempts without an interception in both a single season (285) and a career (353). Extended his streak of tossing at least one touchdown pass in every game of his career (26).
- As a redshirt freshman (2012), started all 13 games and was 230-of-336 passing for 2,677 yards with 32 touchdowns and six interceptions. Rushed 106 times for 752 yards and five touchdowns. Won honorable mention All-American and Pac-12 Offensive Freshman of the Year honors and became the Pac-12's first freshman quarterback to earn first-team all-league honors in 23 years. Recorded at least one touchdown pass in every game and set a conference freshman record for most touchdown passes in a season. Led the conference and ranked seventh in the country in passing efficiency (163.23). Led the league in completion percentage (68.45), falling just short of the NCAA freshman record of 69.5 percent (Sam Bradford, Oklahoma, 2007). Finished second on Oregon's single-season total offensive yards list (3,429) and ninth in passing yards (2,677). The Ducks' second-leading rusher (752) also ran for more yards in one year than any other quarterback in school history, including a single-game best 135 yards at Arizona State.
- Also in 2012, threw only one interception over his final seven games, a stretch that included 119 consecutive pass attempts without an interception.
- Redshirted in 2011.
- The second-team academic all-conference choice graduated from Oregon in December 2014 with a degree in general science.

- · Splits time between Nashville and Honolulu, Hawaii.
- Attended Saint Louis (Honolulu, Hawaii) High School, where as a senior he threw for 2,597 yards on 165-of-255 passing (64.7%), including 32 touchdowns against only five interceptions. Guided the Crusaders to an 11-1 record and a state title. Also rushed the ball 60 times for 455 yards (7.6 yards per carry) and seven scores.
- Rated a four-star recruit by 247Sports.com and garnered three stars from both Rivals.com and Scout.com. Rated the No. 6 recruiting prospect in the state of Hawaii and No. 12 overall quarterback in the nation by Rivals.com. Named PrepStar Magazine All-West Region, Interscholastic League of Honolulu Offensive Player of the Year and first-team All-ILH. Played in the NUC All-World Gridiron Classic, a high school all-star bowl in Columbia, S.C.
- List of favorites: (movie) "The Longest Yard"; (TV show) "The Fresh Prince of Bel-Air"; (actor) Dwayne Johnson; (pregame playlist) The Green, Drake; (video game) "FIFA"; (food) steak, Kalua pork; (guilty pleasure)

Cookies 'n' Cream Pizookie from BJ's Restaurant & Brewhouse; and (athlete as a child) Emmitt Smith.

• Born Marcus Ardel Taulauniu Mariota on Oct. 30, 1993 in Honolulu, Hawaii.

							MA	RCL	JS N	ΛAI	RIO	TA'	S G	AM	E-BY	-GA	ME					
2015 Ten	ness	ee Titans	3				P	ASSING								ı	R	USHING			COMBI	NED RUSH + PASS
Date		Орр	W/L	P/S	Att	Cmp	Pct	Yds \	/ds/Att	TD	Int	Lg	Sk	Lst	Rating	Att	Yds	Avg	Lg	TD	Yards	Touchdowns
Sept 13	@	TB	W	S	15	13	86.7	209	13.9	4	0	52t	2	24	158.3	2	6	3.0	9	0	215	52, 12, 4, 1
Sept 20	@	Cle	L	S	37	21	56.8	257	6.9	2	0	33	7	38	96.3	3	19	6.3	12	0	276	19, 13
Sept 27		Ind	L	S	44	27	61.4	367	8.3	2	2	35	3	22	84.2	0	0	-	0	0	367	7, 3
Oct 11		Buf	L	S	32	21	65.6	187	5.8	0	1	23	2	8	68.1	5	47	9.4	22	0	234	
Oct 18		Mia	L	S	33	21	63.6	219	6.6	1	2	32	5	37	67.6	0	0	-	0	0	219	3
Oct 25		Atl	L	IA																		
Nov 1	@	Hou	L	IA																		
Nov 8	@	NO	W	S	39	28	71.8	371	9.5	4	0	61t	0	0	135.7	1	5	5.0	5	0	376	61, 2, 8, 5
Nov 15		Car	L	S	24	16	66.7	185	7.7	0	1	24	1	7	72.4	5	24	4.8	10	0	209	
Nov 19	@	Jax	L	S	35	22	62.9	231	6.6	0	0	29	4	19	82.0	5	29	5.8	23t	1	260	23r
Nov 29		Oak	L	S	37	17	45.9	218	5.9	3	2	36	2	13	69.4	1	7	7.0	7	0	225	20, 13, 1
Dec 6		Jax	W	S	29	20	69.0	268	9.2	3	1	47t	4	11	118.2	9	112	12.4	87t	1	380	10, 7, 47, 87r
Dec 13	@	NYJ	L	S	39	21	53.8	274	7.0	0	1	51	5	47	65.5	3	3	1.0	3	0	277	
Dec 20	@	NE	L	S	6	3	50.0	32	5.3	0	0	19	3	32	66.0	0	0	-	0	0	32	
Dec 27	_	Hou	L	IA																		
Jan 3	@	Ind	L	IA																		
Totals			3-13	12/12	370	230	62.2	2,818	7.6	19	10	61t	38	258	91.5	34	252	7.4	87t	2		
2016 Ten	nessi	ee Titans	:				Р	ASSING									RI	USHING			COMBI	NED RUSH + PASS
Date		Opp	W/L	P/S	Att	Cmp	Pct		/ds/Att	TD	Int	Lg	Sk	Lst	Rating	Att	Yds	Ava	Lg	TD	Yards	Touchdowns
<b>S</b> ept 11		Min	L	S	41	25	61.0	271	6.6	2	1	29	2	19	86.5	4	19	4.8	10	0	290	6, 4
Sept 18	@	Det	W	S	33	25	75.8	238	7.2	2	1	32	3	14	102.8	2	11	5.5	6	0	249	30, 9
Sept 25		Oak	L	S	33	17	51.5	214	6.5	0	2	26	1	2	46.8	3	22	7.3	9	0	236	,
Oct 2	@	Hou	L	S	29	13	44.8	202	7.0	0	1	60	1	6	54.1	4	20	5.0	9	0	222	
Oct 9	@	Mia	_	-						-				-		'			-	-	-	
Oct 16	-	Cle																				
Oct 23		Ind																				
Oct 27		Jax																				
Nov 6	@	SD																				
Nov 13	_	GB																				
Nov 20	@	Ind																				
Nov 27	@	Chi																				
Dec 11	9	Den																				
Dec 18	@	KC																				
	@	Jax																				
Dec 24		Jan														I					1	
Dec 24 Jan 1	•	Hou																				

				I.	IARC		ARIU	IA S	MIL	L 91/	Alle							
REGU	JLAR S	EASON				PASSII	NG								RUS	HING		
Year	Team	GP/GS	Att	Cmp	Pct	Yds	Yd/Att	TD	INT	Lg	Sk	Yds	Rat	Att	Yds	Avg	Lg	TD
2015	Tenn.	12/12	370	230	62.2	2,818	7.6	19	10	61t	38	258	91.5	34	252	7.4	87t	2
2016	Tenn.	4/4	136	80	58.8	925	6.8	4	5	60	7	41	73.9	13	72	5.5	10	0
NFL 1	Totals	16/16	506	310	61.3	3,743	7.4	23	15	61t	45	299	86.8	47	324	6.9	87t	2

Career record as starter: 4-12 (.250)

#### **Single-Game Highs**

Attempts - 44 vs. Indianapolis (9/27/15) Completions - 28 at New Orleans (11/8/15) Passing Yards - 371 at New Orleans (11/8/15)

Touchdown Passes - 4 (Twice, last at New Orleans 11/8/15)

Long Completion - 61t at New Orleans (11/8/15)


Rushes - 9 vs. Jacksonville (12/6/15)

Rushing Yards - 112 vs. Jacksonville (12/6/15)

Long Rush - 87t vs. Jacksonville (12/6/15) Rushing Touchdowns - 1 (Twice, last vs. Jacksonville 12/6/15)

# **Additional Statistics**

Receptions - 41-yard touchdown (at N.Y. Jets 12/13/15)



# RISHARD ATTHEWS

WIDE RECEIVER • 6'0" • 217 LBS • COLLEGE: NEVADA ACQUIRED: UNRESTRICTED FREE AGENT (MIA) - 2016

NFL EXPERIENCE (NFL/TITANS): 5/1 • HOMETOWN: SANTA ANA, CALIF.

GAMES PLAYED/GAMES STARTED: 53/19 (PLAYOFFS: 0/0)

PRO: The Titans signed Rishard Matthews early in the 2016 free agency period to bring veteran leadership and big-play potential to the wide receiver position. The 6-foot, 217-pounder is coming off his most successful season in 2015 in which he recorded career highs with 43 receptions, 662 receiving yards and four touchdowns. Matthews spent his first four NFL campaigns with the Miami Dolphins after being drafted by the team in the seventh round of the 2012 NFL Draft. The University of Nevada product is a versatile player, having lined up outside and in the slot with the Dolphins.

#### **CAREER HIGHLIGHTS:**

- In 2015, Matthews set career-highs with 43 catches, 662 receiving yards and four touchdown receptions despite playing in just 11 games for the Miami Dolphins.
- In 2013, Matthews appeared in all 16 games with the Dolphins and hauled in 41 receptions for 448 yards with two touchdowns.

#### **TITANS TIDBITS:**

- Matthews' father, Andre, is a retired U.S. Marine Corps master sergeant.
- In October 2015, Matthews' half-brother Christopher Ruiz was killed while serving as a retired Marine working as a private defense contractor in Afghanistan. Ruiz served in the Marines for 10 years, and served overseas in Operation Iraqi Freedom. He was in Afghanistan training locals to fight for their country, when he was killed. Ruiz was one of six U.S. Airmen and five other civilian contractors killed in the crash of an Air Force C-130 as it tried to put down at the Jalalabad Airfield on Oct. 2.
- Matthews wears a bracelet with the words "Forever by my side." It has his fallen brother's name on it, along with the Marines logo. He wears the bracelet every day.

#### **CAREER TRANSACTIONS:**

- The Santa Ana, Calif., native was originally selected by the Miami Dolphins in the seventh round (227th overall) of the 2012 NFL Draft.
- Signed by the Titans as an unrestricted free agent on March 11, 2016.

### **SEASON RECAPS:**

2016 (4/2 - Tennessee): Leads the team with 180 receiving yards and ranks third on the squad with 12 receptions. Has led the team in receiving yards once in 2016 (at HOU).

- Against Minnesota (9/11), made his Titans debut as a reserve at wide receiver and snared three receptions for 26 yards.
- At Detroit (9/18), started at wide receiver and totaled four receptions for 40 yards. Kickstarted the Titans' first touchdown drive with a 20-yard catch late in the third quarter.
- · Against Oakland (9/25), started at wide receiver and collected three receptions for 32 yards.
- At Houston (10/2), saw action as a reserve at wide receiver and led the team with 82 receiving yards on two catches. Set up the Titans' first touchdown with a career-long 60-yard reception down the left sideline in the second quarter. Kept the Titans' third-quarter scoring drive alive with a 22-yard reception on third-and-nine.

2015 (11/11 - Miami): Started the first 11 games of the season and totaled career-highs with 43 receptions for 662 yards (15.4 avg.) and four touchdowns. Missed the final five contests due to injury. Was placed on injured reserve on Jan. 2, 2016. His 662 receiving yards ranked second on the team and his 43 receptions ranked third on the squad. Added one rush for four yards. Made one miscellaneous tackle. Had one punt return for nine yards.

• At Washington (9/13), started the season opener and had four receptions

for 34 yards and one touchdown.

- At Jacksonville (9/20), started at wide receiver and posted a season-high six receptions for 115 yards. Recorded a 48-yard reception on the team's opening drive in the first quarter.
- Against Buffalo (9/27), caught six passes for 113 yards and two touchdowns.
- Against Houston (10/25), was named a team captain and caught three passes for 75 yards and one touchdown in 44-26 victory.
- At New England (10/29), caught a season-high seven passes for 62

2014 (14/0 - Miami): Played in 14 games as a reserve and finished the season with 12 receptions for 135 yards and two touchdowns. Added one rush for three yards. Posted four tackles on special teams.

- At Oakland (9/28), had two catches for 27 yards with a season-long 23-yard reception in London.
- At Jacksonville (10/26), recorded a three-yard touchdown reception.
- Against San Diego (11/2), had one reception for a 21-yard touchdown on the opening possession of the second half. Recorded touchdown receptions in consecutive games for the first time in his career.

2013 (16/5 - Miami): Played in all 16 games with five starts and recorded 41 catches for 448 yards and two touchdowns. Led the team in receptions once and in receiving yardage twice. Had one game of double figure receptions and one game of 100-plus yards in receptions.

- Against Atlanta (9/22), had four catches for 42 vards.
- At Tampa Bay (11/11), made his first start of season and led the Dolphins in receptions and receiving yardage with 11 catches for 120 yards and two touchdowns. It was his first career 100-yard reception game and the first touchdowns of his NFL career. He became the first player in Dolphins history to record 11 or more receptions and two or more touchdown catches in the same game.
- Against New England (12/15), registered five receptions for 64 yards.
- Against N.Y. Jets (12/29), led the team in receiving yards with four catches for 58 yards.

2012 (8/1 - Miami): Played in eight games with one start and recorded 11 catches for 151 yards. Did not play once and was inactive seven games.

- At Buffalo (11/15), made first NFL reception with one catch for 19 yards.
- Against Jacksonville (12/16), registered three receptions for 23 yards.
- · Against Buffalo (12/23), posted two catches for 37 yards, including season-long 30-yard catch.
- At New England (12/30), made his first NFL start and collected three catches for 36 yards.

#### **COLLEGE:**

- Was a two-year starter at Nevada (2010-11). Also attended Bakersfield College (2009) and Santa Ana (Calif.) College (2007-08).
- Played in 26 career games with 25 starts at Nevada and recorded 147 receptions for 2,243 yards (15.4 avg.) and 13 touchdowns. Added 10 rushes for 75 yards and two scores. Returned 48 punts for 551 yards (11.5 avg.) with two scores and totaled 91 yards on five kickoff returns (18.2 avg.).
- · As a junior (2011), started 12 games and named second-team All-American and first-team All-Western Athletic Conference as a punt returner and receiver. Recorded 91 receptions for 1,364 yards (15.4 avg.) and eight touchdowns. Led the WAC and ranked 10th nationally with an average of 7.58 receptions per game. Returned 23 punts for 307 yards (13.4 avg.). Posted seven games with 100-plus receiving yards, including two games of

#### 200-plus yards.

- As a sophomore (2010), played in 14 games with 13 starts as a sophomore and was named as an honorable mention All-American and first-team All-WAC. Recorded 56 receptions for 879 yards (15.7 avg.) and five touchdowns. Scored twice on five carries for 76 yards (15.2 avg.). Added 91 yards on five kickoff returns (18.2 avg.) and had 25 punt returns for 244 yards (9.8 avg.) with a touchdown.
- In 2009, played in 11 games at Bakersfield College and led the team with 47 receptions for 619 yards (13.2 avg.) and six touchdowns. Carried seven times for 20 yards and added 17 punt returns for 319 yards (18.9 avg.).
- Attended Santa Ana (Calif.) College from 2007-08.
- · Majored in physical education at Nevada.

- Attended Saddleback (Santa Ana, Calif.) High School and earned All-State, All-Golden West Football Conference and All-CIF Southern section honors as a receiver and strong safety as a senior.
- Caught 47 passes for 1,058 yards (22.5 avg.) and 16 touchdowns.

- Added 98 yards and a score on 13 carries (7.5 avg.). Produced a total of 132 points that included 22 touchdowns, as he scored twice on 11 punt returns for 270 yards (24.55 avg), adding two more touchdowns on 10 kickoff returns for 407 yards (40.7 avg).
- Also lettered for the basketball team, as he averaged 9.8 points, 6.8 rebounds, 2.6 assists, 0.3 blocks and 2.3 steals.
- Attended Clovis (N.M.) High School in 2005 and rushed 29 times for 358 yards (12.4 avg.) and five touchdowns. Added 43 receptions for 839 yards and 12 touchdowns.
- Follow Matthews on Twitter at @\_RMatthews.
- Follow Matthews on Instagram at @rishardmatthews.
- Born Rishard Andre Matthews on Oct. 12, 1989 in San Diego, Calif.

						RISH <i>i</i>	ARD	MAT	THEV	vs' g	AN	IE-E	BY-G	AMI	Ξ				
2012 Mia	mi Do	lphins			RE	CEIVING				Nov 13		Buf	W	р	0	0			0
Date		Орр.	W/L	P/S	No	Yds	Avg	Lg	TD	Nov 23	@	Den	L	D	2	24	12.0	18	0
Sept 9	@	Hou	L	IA						Dec 1	@	NYJ	W	D	0	0	-	-	0
Sept 16		Oak	W	р	0	0	-	-	0	Dec 7	•	Bal	L	р	1	13	13.0	13	0
Sept 23		NYJ	L	ΙÀ						Dec 14	@	NE	Ĺ	p	2	16	8.0	11	0
Sept 30	@	Ari	L	IA						Dec 21	•	Min	W	ΙÄ	_				·
Oct 7	@	Cin	W	IA						Dec 28		NYJ	Ĺ	IA					
Oct 14	_	StL	W	IA						Totals			8-8	14/0	12	135	11.3	23	2
Oct 28	@	NYJ	W	IA									• •	•			•		-
Nov 4	@	Ind	L	DNP						2015 Mia	mi Do	lphins			RE	CEIVING			
Nov 11		Ten	L	IA						Date		Орр.	W/L	P/S	No	Yds	Avg	Lg	TD
Nov 15	@	Buf	L	р	1	19	19.0	19	0	Sept 13	@	Was	W	S	4	34	8.5	15	1
Nov 25		Sea	W	p	0	0	-	-	0	Sept 20	@	Jax	L	S	6	115	19.2	48	0
Dec 2		NE	L	p	1	28	28.0	28	0	Sept 27	_	Buf	L	S	6	113	18.8	46t	2
Dec 9	@	SF	L	p p	1	8	8.0	8	0	Oct 4		NYJ	L	S	1	16	16.0	16	0
Dec 16		Jax	W	p	3	23	7.7	11	0	Oct 18	@	Ten	W	S	6	85	14.2	24	0
Dec 23		Buf	W	p p	2	37	18.5	30	0	Oct 25	-	Hou	W	S	3	75	25.0	53t	1
Dec 30	@	NE	L	Š	3	36	12.0	20	0	Oct 29	@	NE	L	S	7	62	8.9	17	0
Totals			7-9	8/1	11	151	13.7	30	0	Nov 8	@	Buf	L	S	4	54	13.5	21	0
										Nov 15	@	Phi	W	S	5	93	18.6	43	0
2013 Mia	mi Do	lphins			RE	CEIVING				Nov 22		Dal	L	S	1	15	15.0	15	0
Date		Орр.	W/L	P/S	No	Yds	Avg	Lg	TD	Nov 29	@	NYJ	L	S	0	0	-	-	0
Sept 8	@	Cle	W	р	0	0	-	-	0	Dec 6		Bal	W	IA					
Sept 15	@	Ind	W	р	0	0	-	-	0	Dec 14		NYG	L	IA					
Sept 22		Atl	W	р	4	42	10.5	14	0	Dec 20	@	SD	L	IA					
Sept 30	@	NO	L	р	1	21	21.0	21	0	Dec 27		Ind	L	IA					
Oct 6		Bal	L	р	0	0	-	-	0	Jan 3		NE	W	Pla	iced on injured	d reserve on J	Jan. 2, 2016		
Oct 20		Buf	L	р	0	0	-	-	0	Totals			6-10	11/11	43	662	15.4	53t	4
Oct 27	@	NE	L	p	3	30	10.0	20	0										
Oct 31		Cin	W	p	2	24	12.0	16	0	2016 Ten	nesse				RE	CEIVING			
Nov 11	@	TB	L	S	11	120	10.9	19t	2	Date		Орр.	W/L	P/S	No	Yds	Avg	Lg	TD
Nov 17		SD	W	p	4	52	13.0	29	0	Sept 11		Min	L	р	3	26	8.7	11	0
Nov 24	_	Car	L	S	3	2	0.7	4	0	Sept 18	@	Det	W	S	4	40	10.0	20	0
Dec 1	@	NYJ	W	S	2	21	10.5	13	0	Sept 25		Oak	L	S	3	32	10.7	14	0
Dec 8	@	Pit	W	p	1	5	5.0	5	0	Oct 2	@	Hou	L	р	2	82	41.0	60	0
Dec 15		NE	W	S	5	64	12.8	24	0	Oct 9	@	Mia							
Dec 22	@	Buf	L	S	1	9	9.0	9	0	Oct 16		Cle							
Dec 29		NYJ	L	p	4	58	14.5	21	0	Oct 23		Ind							
Totals			8-8	16/5	41	448	10.9	29	2	Oct 27	0	Jax							
204 4 841-	: D -	- مناها				CEIVINO				Nov 6	@	SD							
2014 Mia Date	0ע וווו		W/L	P/S	No RE	CEIVING Yds	Ava	l«	TD	Nov 13	<u>@</u>	GB							
		Opp. NE	W		0	0	Avg	Lg	0	Nov 20	@ @	Ind							
Sept 7 Sept 14	@	Buf	L	p p	1	4	4.0	4	0	Nov 27 Dec 11	w	Chi Den							
Sept 14 Sept 21	٣	KC	Ĺ	p p	1	13	13.0	13	0	Dec 11	@	KC							
Sept 28	@	Oak	W	p p	2	27	13.5	23	0	Dec 16 Dec 24	@	Jax							
Oct 12	٣	GB	L	p n	0	0	13.3	-	0	Jan 1	w	Hou							
Oct 12	@	Chi	W	р	0	0	-	-	0	Totals		Hou	1-3	4/2	12	180	15.0	60	0
Oct 19	@	Jax	W	p n	1	3	3.0	3t	1	IUIAIS			1"3	412	12	100	13.0	UU	U
Nov 2	٣	SD	W	p p	1	21	21.0	21t	1										
Nov 9	@	Det	L	p p	1	14	14.0	14	0										
.107 0	۳	Dot	_	۲	'	17	17.0	17	v	I									

			Ľ	RISHA	RD M	ATTHE	W5' I	NFL ST	ATISTI	CS				
REGU	LAR SEASON				RECI	EIVING				RUSH	IING			
Year	Team	GP	GS	No	Yds	Avg	Lg	TD	Att	Yds	Avg	Lg	TD	
2012	Miami	8	1	11	151	13.7	30	0	0	0	-	0	0	
2013	Miami	16	5	41	448	10.9	29	2	0	0	-	0	0	
2014	Miami	14	0	12	135	11.3	23	2	1	3	3.0	3	0	
2015	Miami	11	11	43	662	15.4	53t	4	1	4	4.0	4	0	
<u>2016</u>	Tennessee	4	2	12	180	15.0	60	0	0	0	-	0	0	
NFL T	otals	53	19	119	1,576	13.2	60	8	2	7	3.5	4	0	

Receptions - 11 at Tampa Bay (11/11/13)
Receiving Yards - 120 at Tampa Bay (11/11/13)
Long Reception - 60 at Houston (10/2/16)
Touchdowns - 2 (Twice, last vs. Buffalo 9/27/15)

# **Additional Statistics**

Punt Returns - 1 FC (2012); 1 for 9 yards (2015) Special Teams Tackles - 2 (2013), 4 (2014) Miscellaneous Tackles - 2 (2012), 3 (2013), 1 (2015)





PRO: The Titans signed Brice McCain as a free agent early in the 2016 offseason to add competition and experience to the cornerback position. The 5-foot-9-inch, 190-pounder is a veteran defensive back that has seen time outside and as a nickel corner during his seven NFL seasons. Prior to arriving in Tennessee, the University of Utah product spent his first five NFL campaigns as a member of the Houston Texans. McCain has also seen action with the Pittsburgh Steelers and the Miami Dolphins.

#### **CAREER HIGHLIGHTS:**

- In 2015, McCain saw action in 14 games in his only season in Miami and tallied 39 tackles, one interception and 10 passes defensed.
- In 2014, McCain played in 14 games for the Pittsburgh Steelers and registered a career-best three interceptions to go along with 25 tackles and six passes defensed.

#### **TITANS TIDBITS:**

 In 2014, McCain played with the Pittsburgh Steelers and worked with current Titans defensive coordinator Dick LeBeau. McCain kept his notes from playing in LeBeau's defense and referenced them when making the transition to Tennessee.

#### **CAREER TRANSACTIONS:**

- The Terrell, Texas, native was originally selected by the Houston Texans in the sixth round (188th overall) of the 2009 NFL Draft.
- Re-signed by the Texans as an unrestricted free agent on March 20, 2013.
- Released by the Texans on March 11, 2014.
- Signed by the Pittsburgh Steelers as a free agent on April 1, 2014.
- Signed by the Miami Dolphins as an unrestricted free agent on March 11, 2015.
- Released by the Dolphins on Feb. 16, 2016.
- Signed by the Titans as a free agent on March 2, 2016.

#### **SEASON RECAPS:**

**2016 (4/2 - Tennessee):** Has tied for the team lead in special teams tackles once in 2016 (vs. MIN).

- Against Minnesota (9/11), made his Titans debut as the nickel back and collected four tackles and a pass defensed. Posted a special teams tackle on coverage units. Broke up a pass intended for Adam Thielen late in the second quarter.
- At Detroit (9/18), started at nickelback and posted a tackle.
- Against Oakland (9/25), started at nickelback and tallied two tackles and a pass defensed. Broke up a deep pass intended for Seth Roberts in the third quarter
- At Houston (10/2), played as a reserve at nickelback and recorded two tackles.

**2015 (14/11 - Miami):** Played in 14 games with 11 starts and recorded 39 tackles, one interception and 10 passes defensed. Was inactive for two contests.

- At Washington (9/13), made his Dolphins debut with six tackles and an interception in the season-opening victory.
- Against N.Y. Giants (12/14), registered a season-high six solo tackles and had one pass defensed.
- Against Indianapolis (12/27), matched his season high with two passes defensed.
- Against New England (1/3), participated in his 100th career game with a start, three tackles and one pass defensed.

**2014** (14/9, 1/1 - Pittsburgh): Played in 14 games with nine starts in his lone season with the Steelers. Notched 24 tackles, three interceptions returned for 56 yards, including one for a touchdown, six passes defensed and a fumble recovery. Was inactive for one game and did not play in another contest.

- At Jacksonville (10/5), posted his first interception of the season and the sixth of his NFL career, which he returned 22 yards for a score, marking his second career interception returned for a touchdown.
- Against Baltimore (11/2), registered his first career fumble recovery.
- Against Cincinnati (12/28), notched two interceptions, the first multiinterception game of his career.
- Against Baltimore (1/3), started in the team's Wild Card game and collected six tackles in the contest.

**2013 (16/4 - Houston):** Played in all 16 games with four starts and recorded 28 tackles, one interception and seven passes defensed. Added four special teams tackles.

- Against Jacksonville (11/24), made his first start of the season and tallied three solo tackles and one pass defensed.
- At Tennessee (12/29), started and made five solo tackles and two passes defensed.

**2012** (12/2, 0/0 - Houston): Played in 12 contests with two starts and tallied 19 tackles, a half sack, one interception returned for a career-long 86 yards and eight passes defensed. Also registered five special teams tackles. Placed on injured reserve - designated for return with a foot injury on Dec. 4, 2012. Missed the final four regular season games and both postseason contests.

- At N.Y. Jets (10/8), had two tackles, one interception and his first career half sack. Returned the interception 86 yards to set up a field goal.
- Against Baltimore (10/21), registered two tackles and two passes defensed.

**2011 (16/0, 2/1 - Houston):** Played as a reserve in all 16 regular season games collected 25 tackles, two interceptions, one of which he returned for his first career touchdown, and 13 passes defensed. Added three special teams tackles. Registered two or more passes defensed in a game four times. Played in two playoff games with one start and posted two passes defensed.

- At Tennessee (10/23), intercepted a Matt Hasselbeck pass and returned it 38 yards for his first career defensive touchdown. Also contributed three solo tackles and one pass defensed.
- At Tampa Bay (11/13), intercepted a pass and returned it 10 yards to set-up a field goal. Also registered two passes defensed.
- At Indianapolis (12/22), had a season-high seven tackles and registered two passes defensed.
- Against Tennessee (1/1), registered a career-best three passes defensed to go along with two solo tackles.
- Against Cincinnati (1/7), started in the AFC Wild Card game and registered two passes defensed.

**2010 (12/3 - Houston):** Played in 12 games with three starts and notched 22 tackles and two passes defensed. Was inactive for four games.

• Against Indianapolis (9/12), started and registered a season-high seven tackles.

**2009 (16/1 - Houston):** Played in all 16 games with one start at cornerback and tallied 11 tackles, one interception and three passes defensed. Contributed four special teams tackles.

- Against Indianapolis (11/29), recorded his first career interception and first career pass defensed.
- · At Jacksonville (12/6), finished with a season-high five tackles.
- Against New England (1/3), made his first NFL start and registered a pass defensed and on special teams tackle.

#### COLLEGE:

- Played in 49 games and made 39 starts in four seasons at Utah. Earned All-Mountain West Conference honors as a defensive back in 2007-08 and as a kick returner in 2006. Finished his career with 103 total tackles and his 21 career passes defensed are tied for sixth in school history. Returned 37 kickoffs in his career for 847 yards.
- As a senior (2008), started all 13 games at cornerback and earned firstteam all-conference honors. Finished the season with 35 tackles, five passes defensed and one interception.
- As a junior (2007), started all 13 games and earned second-team All-MWC honors. Finished the season with 11 passes defensed, which ranked third in the conference and is tied for fifth-best in a single-season in school history. Recorded 28 tackles, one interception and one forced fumble.
- As a sophomore (2006), played in 13 games and made 12 starts. Was a named honorable mention all-conference as a kick returner. Led the team with five passes defensed and collected 28 tackles. Averaged 22.4 yards per kick return, which ranked fourth in the conference.

- As a freshman (2005), appeared in 10 games as a true freshman and made one start and notched 12 total tackles.
- Majored in economics at Utah.

- Graduate of Terrell (Texas) High School where he earned all-state and all-area honors. Named all-district as a running back and a defensive back and was named county and team MVP.
- Also lettered in basketball and track and was part of a 400-meter relay team that finished second in the state.
- · Earned academic all-MWC honors.
- Follow McCain on Twitter at @McCain21.
- Follow McCain on Instagram at @Kain21.
- Born Brice McCain on Dec. 10, 1986 in Dallas, Texas.

	BRICE McCAIN'S	GAME-BY-GAME
2009 Houston Texans           Date         Opp         W/L         P/S         T           Sept 13         NYJ         L         p           Sept 20         @ Ten         W         p	Tot Solo Asst         Sk         -Yds         QBP         TFL         Int-Yds-TD         PD         FF         FR-Yds         SpT           2         2         0         0         0         0         0         0         0         0         0         0         0         0         0         0         0         0         0         0         0         0         0         0         0         0         0         0         0         0         0         0         0         0         0         0         0         0         0         0         0         0         0         0         0         0         0         0         0         0         0         0         0         0         0         0         0         0         0         0         0         0         0         0         0         0         0         0         0         0         0         0         0         0         0         0         0         0         0         0         0         0         0         0         0         0         0         0         0         0         0         0         0         0	Dec 4         Atl         W         p         1         1         0         0.0         0.0         NA         NA         0         0         0         0         0         0         0         0         0         0         0         0         0         0         0         0         0         0         0         0         0         0         0         0         0         0         0         0         0         0         0         0         0         0         0         0         0         0         0         0         0         0         0         0         0         0         0         0         0         0         0         0         0         0         0         0         0         0         0         0         0         0         0         0         0         0         0         0         0         0         0         0         0         0         0         0         0         0         0         0         0         0         0         0         0         0         0         0         0         0         0         0         0         0         0         <
Sept 27 Jax L p Oct 4 Oak W p Oct 11 @ Ari L p Oct 18 @ Cin W p	0 0 0 0.0 0.0 NA NA 0 0 0 0 0 0 0 0 0 0 0 1 1 1 0 0.0 0.0 NA NA 0 0 0 0 0 0 0 0 0 0 0 0 0 0 0 0	Jan 1         Ten         L         p         2         2         0         0.0         0.0         NA         NA         0         0         0         3         0         0         0         0         0         0         0         0         0         0         0         0         0         0         0         0         0         0         0         0         0         0         0         0         0         0         0         0         0         0         0         0         0         0         0         0         0         0         0         0         0         0         0         0         0         0         0         0         0         0         0         0         0         0         0         0         0         0         0         0         0         0         0         0         0         0         0         0         0         0         0         0         0         0         0         0         0         0         0         0         0         0         0         0         0         0         0         0         0         0         0         <
Oct 25 SF W p Nov 1 @ Buf W p Nov 8 @ Ind L p Nov 23 Ten L p Nov 29 Ind L p	0 0 0 0.0 0.0 NA NA 0 0 0 0 0 0 0 0 0 1 1 1 0 0.0 0.0 NA NA 0 0 0 0 0 0 0 0 0 1 0 0 0 0 0 0 0 0 0	Jan 15
Dec 6 @ Jax L p Dec 13 Sea W p Dec 20 @ StL W p Dec 27 @ Mia W p	5 5 0 0.0 0.0 NA NA 0 0 0 0 0 0 0 0 0 0 0 0 0 0 0 0	Sept 9         Mia         W         p         4         3         1         0.0         0.0         NA         NA         0         0         0         0         0         0         0         0         0         0         0         0         0         0         0         0         0         0         0         0         0         0         0         0         0         0         0         0         0         0         0         0         0         0         0         0         0         0         0         0         0         0         0         0         0         0         0         0         0         0         0         0         0         0         0         0         0         0         0         0         0         0         0         0         0         0         0         0         0         0         0         0         0         0         0         0         0         0         0         0         0         0         0         0         0         0         0         0         0         0         0         0         0         0         0
2010 Houston Texans	0 0 0 0.0 0.0 NA NA 0 0 0 1 0 0 0 1 11 11 0 0.0 0.0 NA NA 1 0 0 3 0 0 0 4 Tot Solo Asst Sk - Yds QBP TFL Int- Yds -TD PD FF FR- Yds SpT	Oct 8 @ NYJ W p 2 1 1 1 0.5 4.0 NA NA 1 86 0 1 0 0 0 0 OCT 14 GB L S 2 2 0 0.0 0.0 NA NA 0 0 0 1 0 0 0 1 OCT 14 GB L S 2 2 0 0.0 0.0 NA NA 0 0 0 0 1 0 0 0 1 OCT 14 GB W p 1 0 1 0.0 0.0 NA NA 0 0 0 0 2 0 0 0 0 OCT 15 Nov 4 Buf W p 3 3 0 0.0 0.0 NA NA 0 0 0 0 1 0 0 0 1 NOV 11 @ Chi W p 0 0 0 0 0.0 NA NA 0 0 0 0 0 0 0 0 0 0 0
Sept 12	7 5 2 0.0 0.0 NA NA 0 0 0 0 0 0 0 0 0 0 0 0 0 0 0 0	Nov 18         Jax         V         p         2         2         0         0.0         0.0         NA         NA         0         0         1         0         0         0           Nov 22         @ Det         W         p         3         2         1         0.0         0.0         NA         NA         0         0         0         0         0         0         0         0         0         0         0         0         0         0         0         0         0         0         0         0         0         0         0         0         0         0         0         0         0         0         0         0         0         0         0         0         0         0         0         0         0         0         0         0         0         0         0         0         0         0         0         0         0         0         0         0         0         0         0         0         0         0         0         0         0         0         0         0         0         0         0         0         0         0         0         0
Oct 17 KC W S Nov 1 @ Ind L S Nov 7 SD L p Nov 14 @ Jax L p Nov 21 @ NYJ L p	0 0 0 0.0 0.0 NA NA 0 0 0 1 0 0 0 0 5 4 1 0.0 0.0 NA NA 0 0 0 0 0 0 0 0 0 0 0 0 0 0 0 0	Dec 23 Min L IRR  Dec 30 @ Ind L IRR  Totals 12-4 12/2 19 15 4 0.5 4.0 NA NA 1 86 0 8 0 0 0 5  Playoffs  Jan 5 Cin W IRR
Nov 28 Ten W IA Dec 2 @ Phi L p Dec 13 Bal L IA Dec 19 @ Ten L IA	0 0 0 0.0 0.0 NA NA 0 0 0 0 0 0 0	Jan 13         @ NE         L IRR           Totals         1-1         0/0         0         0         0.0         NA         NA         0         0         0         0         0         0           2013 Houston Texans
	0 0 0 0.0 0.0 NA NA 0 0 0 0 0 0 0 0 0 0 0 0 0 0 0 2 17 5 0.0 NA NA NA 0 0 0 0 2 0 0 0 3	Date         Opp         W/L         P/S         Tot Solo Asst         Sk         - Yds         QBP         TFL         Int- Yds-TD         PD         FF         FR- Yds         SpT           Sept 9         @ SD         W         p         0         0         0.0         0.0         NA         NA         0         0         0         0         0         1           Sept 15         Ten         W         p         0         0         0.0         0.0         NA         NA         0         0         0         0         0         0         1           Sept 22         @ Bal         L         p         1         0         1         0.0         0.0         NA         NA         0         0         0         0         0         0         0
	Tot Solo Asst Sk - Yds QBP TFL Int- Yds -TD PD FF FR- Yds SpT	Sept 29         Sea         L         p         0         0         0.0         0.0         NA         NA         0         0         0         0         0           Oct 6         @ SF         L         p         1         0         1         0.0         0.0         NA         NA         0         0         0         0         0         0
Sept 11   Ind   W   p   Sept 18   @ Mia   W   p   Sept 25   @ NO   L   p   Oct 2   Pit   W   p   Oct 9   Oak   L   p   Oct 23   @ Ten   W   p   Oct 30   Jac   W   p   Nov 6   Cle   W   p   Nov 13   @ TB   W   p   Nov 27   @ Jac   W   p	0 0 0 0.0 0.0 NA NA 0 0 0 1 0 0 0 0 1 0 0 0 0 0 0 0 0 0 0	Oct 13         StL         L         p         0         0         0.0         0.0         NA         NA         0         0         0         0         0         1           Oct 20         @ KC         L         p         2         2         0         0.0         0.0         NA         NA         0         0         0         0         0         0         0         0         0         0         0         0         0         0         0         0         0         0         0         0         0         0         0         0         0         0         0         0         0         0         0         0         0         0         0         0         0         0         0         0         0         0         0         0         0         0         0         0         0         0         0         0         0         0         0         0         0         0         0         0         0         0         0         0         0         0         0         0         0         0         0         0         0         0         0         0         0         0

										В	RI	C	E	M	C	C/	All	N'S	GA	ME.	B	Y-G	A	MI	Ξ												
2014 Pitt														_				_	Nov 8	@ Buf	L	р	1	1	0	0.0	0.0	NA	NA	0	0	0	0	0	0	0	0
Date	Орр		P/S	Tot S	olo A	Sst	Sk	- Yds	QBP	TFL	Int-	Yds -	TD I	D	FF I	FR -	Yds	SpT	Nov 15	@ Phi	W	S	2	2	0	0.0	0.0	NA	NA	0	0	0	0	0	0	0	0
Sept 7	Cle	W																	Nov 22	Dal	L	p	0	0	0	0.0	0.0	NA	NA	0	0	0	0	0	0	0	0
Sept 11	@ Bal	LD	NP																Nov 29	@ NYJ	L	S	4	4	0	0.0	0.0	NA	NA	0	0	0	0	0	0	0	0
Sept 21	@ Car	W	р	0	0	0	0.0	0.0	NA	NA	0	0	0	0	0	0	0	0	Dec 6	Bal	W	p	2	2	0	0.0	0.0	NA	NA	0	0	0	1	0	0	0	0
Sept 28	TB	L	p	1	1	0	0.0	0.0	NA	NA	0	0	0	1	0	0	0	0	Dec 14	NYG	L	S	6	6	0	0.0	0.0	NA	NA	0	0	0	1	0	0	0	0
Oct 5	@ Jax	W	р	0	0	0	0.0	0.0	NA	NA	1	22	1	1	0	0	0	0	Dec 20	@ SD	L	S	0	0	0	0.0	0.0	NA	NA	0	0	0	2	0	0	0	0
Oct 12	@ Cle	L	p	0	0	0	0.0	0.0	NA	NA	0	0	0	0	0	0	0	0	Dec 27	Ind	L	S	3	3	0	0.0	0.0	NA	NA	0	0	0	2	0	0	0	0
Oct 20	Hou	W	S	1	0	1	0.0	0.0	NA	NA	0	0	0	1	0	0	0	0	Jan 3	NE	W	S	3	2	1	0.0	0.0	NA	NA	0	0	0	1	0	0	0	0
Oct 26	Ind	W	S	2	2	0	0.0	0.0	NA	NA	0	0	0	0	0	0	0	0	Totals		6-10	14/11	39	31	8	0.0	0.0	NA	NA	1	0	0	10	0	0	0	0
Nov 2	Bal	W	S	4	3	1	0.0	0.0	NA	NA	0	0	0	0	0	1	26	0																			
Nov 9	@ NYJ	L	S	4	1	3	0.0	0.0	NA	NA	0	0	0	0	0	0	0	0	2016 Te	nnessee	Titans	3															
Nov 17	@ Ten	W	S	1	0	1	0.0	0.0	NA	NA	0	0	0	0	0	0	0	0	Date	Opp	W/L	P/S	Tot S	olo A	sst	Sk	- Yds	QBP	TFL	Int-	Yds -	TD	PD	FF F	R - Yo	ds Si	т
Nov 30	NO	L	S	0	0	0	0.0	0.0	NA	NA	0	0	0	1	0	0	0	0	Sept 11	Min	L	р	4	4	0	0.0	0.0	0	0	0	0	0	1	0	0	0	1
Dec 7	@ Cin	W	р	2	2	0	0.0	0.0	NA	NA	0	0	0	0	0	0	0	0	Sept 18	@ Det	W	Ś	1	0	1	0.0	0.0	0	0	0	0	0	0	0	0	0	0
Dec 14	@ ATL	W	S	3	1	2	0.0	0.0	NA	NA	0	0	0	0	0	0	0	0	Sept 25	Oak	L	S	2	1	1	0.0	0.0	0	0	0	0	0	1	0	0	0	0
Dec 21	KC	W	S	3	3	0	0.0	0.0	NA	NA	0	0	0	0	0	0	0	0	Oct 2	@ Hou	L	р	2	1	1	0.0	0.0	0	0	0	0	0	0	0	0	0	0
Dec 28	Cin	W	S	3	3	0	0.0	0.0	NA	NA	2	34	0	2	0	0	0	0	Oct 9	@ Mia		,															
Totals		11-5	14/9	24	16	8	0.0	0.0	NA	NA	3	56	1	6	0	1	26	0	Oct 16	Cle																	
Playoffs																			Oct 23	Ind																	
Jan 3	Bal	L	S	6	5	1	0.0	0.0	NA	NA	0	0	0	0	0	0	0	0	Oct 27	Jax																	
Totals		0-1	1/1	6	5	1	0.0	0.0	NA	NA	0	0	0		0	0	0	0	Nov 6	@ SD																	
																			Nov 13	GB																	
2015 Mia	mi Dolph	nins																	Nov 20	@ Ind																	
Date	Opp	W/L	P/S	Tot S	olo A	sst	Sk	- Yds	QBP	TFL	Int-	Yds -	TD I	PD	FF I	FR - '	Yds \$	SpT	Nov 27	@ Chi																	
Sept 13	@ Was		S	6	2	4	0.0	0.0	NA	NA	1	0	0	1	0	0	0	0	Dec 11	Den																	
Sept 20	@ Jax	L	S	2	1	1	0.0	0.0	NA	NA	0	0	0	1	0	0	0	0	Dec 18	@ KC																	
Sept 27	Buf	Ē	S	5	5	0	0.0	0.0	NA	NA	0	0	0	0	0	0	0	0	Dec 10	@ Jax																	
Oct 4	NYJ	Ē	S	4	3	1	0.0	0.0	NA	NA	0	0	0	1	0	0	0	0	Jan 1	Hou																	
Oct 18	@ Ten	W	S	1	0	1	0.0	0.0	NA	NA	0	0	0	0	0	0	0	0	Totals	riou	1-3	4/2	9	6	3	0.0	0.0	0	0	0	0	0	2	0	0	0	1
Oct 25	Hou		IA	'	3		0.0	0.0	14/1	14/1	0	0	J	•	0	•	0	•	iolais		1-3	7/4	3	U	J	0.0	0.0	U	U	U	U	J	2	U	U	U	'
Oct 29	@ NE	Ľ																																			
001 23	⊌ IVL	_	IΛ																I																		

					BRI	CE N	lcC/	AIN'	S NF	L SI	[ATI	STIC	CS						
REGU	LAR SEASON	1		TAC	KLES						INT	ERCE	PTIOI	NS		FUN	/IBLE	S	
Year	Team	GP	GS	Tot	Solo	Asst	Sk	Yds	QBP	TFL	No	Yds	Lg	TD	PD	FF	FR	Yds	SpT
2009	Houston	16	1	11	11	0	0.0	0.0	NA	NA	1	0	0	0	3	0	0	0	4
2010	Houston	12	3	22	17	5	0.0	0.0	NA	NA	0	0	0	0	2	0	0	0	3
2011	Houston	16	0	25	24	1	0.0	0.0	NA	NA	2	48	38t	1	13	0	0	0	3
2012	Houston	12	2	19	15	4	0.5	4.0	NA	NA	1	86	86	0	8	0	0	0	5
2013	Houston	16	4	28	21	7	0.0	0.0	NA	NA	1	0	0	0	7	0	0	0	4
2014	Pittsburgh	14	9	24	16	8	0.0	0.0	NA	NA	3	56	31	1	6	0	1	26	0
2015	Miami	14	11	39	31	8	0.0	0.0	NA	NA	1	0	0	0	10	0	0	0	0
2016	Tennessee	4	2	9	6	3	0.0	0.0	0	0	0	0	0	0	2	0	0	0	1
NFL To	otals	104	32	177	141	36	0.5	4.0	0	0	9	190	86	2	51	0	1	26	20
																•			
PLAYO	OFFS			TAC	KLES						INT	ERCE	PTIO	NS		FUN	/IBLE	S	
Year	Team	GP	GS	Tot	Solo	Asst	Sk	Yds	QBP	TFL	No	Yds	Lg	TD	PD	FF	FR	Yds	SpT
2011	Houston	2	1	0	0	0	0.0	0.0	NA	NA	0	0	0	0	2	0	0	0	0
2012	Houston	0	0	0	0	0	0.0	0.0	NA	NA	0	0	0	0	0	0	0	0	0
2014	Pittsburgh	1	1	6	5	1	0.0	0.0	NA	NA	0	0	0	0	0	0	0	0	0
Playof	f Totals	3	2	6	5	1	0.0	0.0	NA	NA	0	0	0	0	2	0	0	0	0
											•					•			

Tackles - 7 (Twice, last at Indianapolis 12/22/11)

Interceptions - 2 vs. Cincinnati (12/28/14)

Interception Long - 86 at N.Y. Jets (10/8/12) Sacks - 0.5 at N.Y. Jets (10/8/12)

Passes Defensed - 3 vs. Tennessee (1/1/12)

Fumble Recovery - 1 vs. Baltimore (11/2/14)


# **Playoff Single-Game Highs**

Tackles - 6 vs. Baltimore (1/3/15)

Passes Defensed - 2 vs. Cincinnati (1/7/12)

# **Additional Statistics**

Touchdowns - 2, 22-yard interception return at Jacksonville (10/5/14); 38-yard interception at Tennessee (10/23/11)



# 30 McCOURTY

CORNERBACK • 6'0" • 193 LBS • COLLEGE: RUTGERS

ACQUIRED: 6TH ROUND - 2009 • NFL EXPERIENCE (NFL/TITANS): 8/8

HOMETOWN: NYACK, N.Y.

GAMES PLAYED/GAMES STARTED: 98/80 (PLAYOFFS: 0/0)



Captain: 2012, 2013, 2015

PRO: Jason McCourty is a fast, athletic cornerback and one of the veteran leaders of the defense. The Titans rewarded the 6-foot, 193-pounder with a long-term contract extension during the 2012 preseason. Originally a sixth-round draft choice in 2009, the former Rutgers standout was selected a defensive captain by his teammates for the 2012 campaign and tied for the team lead with four interceptions. He was voted as a captain again in 2013 and 2015. From the time he became a full-time starter in 2011 through 2015, McCourty led the Titans in passes defensed (60) and tied for the team lead in interceptions (nine).

#### **CAREER HIGHLIGHTS:**

- In 2014, McCourty started all 16 games at cornerback for the third consecutive season and led the team with three interceptions and 13 passes defensed.
- At Seattle on Oct. 13, 2013, McCourty scored his second career touchdown, scooping up a loose ball on an aborted field goal attempt and racing 77 yards for a touchdown.
- In 2012, McCourty started all 16 games for the first time in his career and led the squad with a career-high 17 passes defensed, while finishing tied for third on the club with 93 tackles. He also posted a career-best four interceptions.
- In 2011, McCourty set a career high and ranked second on the squad with 107 tackles. He also led the club with 13 passes defensed and tied for the lead with two interceptions.
- Against the Indianapolis Colts on Oct. 30, 2011, McCourty scored his first career touchdown by recovering a Pat McAfee punt that was blocked by Patrick Bailey in the end zone.
- McCourty snared his first career NFL interception on a tipped pass from Eli Manning in the end zone at N.Y. Giants (9/26/10).
- As a rookie in 2009, McCourty was thrust into the starting lineup for three consecutive games (at Jacksonville, vs. Indianapolis, at New England) in the first half of the season after the Titans secondary suffered multiple injuries. He finished third on the team with 12 special teams tackles as a rookie.

### TITANS TIDBITS:

- McCourty played his last three seasons at Rutgers with his identical twin brother, Devin. The duo held down the starting cornerback spots for Scarlet Knights together for two years. Devin, who redshirted his first season at Rutgers, was a first-round draft pick by the New England Patriots in 2010. They also have an older brother, Larry.
- During the 2013 offseason, Jason and Devin spearheaded "Tackle Sickle Cell," a campaign that aimed to educate the public, increase blood donations, and raise money and awareness for the fight against sickle cell disease. The duo partners with the Embrace Kids Foundation to host three major events: McCourty Twins 5K Run/Walk, Tackle SC Casino Night and Tackle Sickle Cell Blood Drive. More information is available online at www.tacklesicklecell.org.
- In 2014, Jason and Devin McCourty won their respective team's Walter Payton Man of the Year Award. Then, in 2015, each of the twins were nominated for the Byron "Whizzer" White Award for their commitment to their respective NFL cities. During the 2016 offseason, Rutgers University welcomed Jason and Devin McCourty into their Hall of Distinguished Alumni.
- McCourty excelled off the field at Rutgers as he was a semifinalist for the prestigious Vincent dePaul Draddy Trophy given to the college football player with the best combination of academics, community service and on-field performance. He was also named an ESPN The Magazine Academic All-District first-team member.

 McCourty and former teammate Kenny Britt were featured in the July 2012 issue of GQ within the magazine's feature on Nashville.

#### **CAREER TRANSACTIONS:**

 The Nyack, N.Y., native was selected by the Titans in the sixth round (203rd overall) of the 2009 NFL Draft.

#### **SEASON RECAPS:**

**2016** (4/4): Leads the team with seven passes defensed. Has led or tied for the team lead in passes defensed three times in 2016 (vs. MIN, at DET, vs. OAK).

- Against Minnesota (9/11), started at cornerback and collected three tackles and two passes defensed. Notched a special teams tackle on coverage units. Batted down a pass intended for Charles Johnson late in the second quarter.
- At Detroit (9/18), started at cornerback and posted five tackles and a pass defensed. Broke up a deep pass intended for Golden Tate in the fourth quarter.
- Against Oakland (9/25), started at cornerback and tallied seven tackles and a team-best three passes defensed. Notched a special teams tackle on coverage units. Batted down a pass intended for Seth Roberts in the third quarter. Deflected a pass intended for Michael Crabtree that was then intercepted by Avery Williamson at the Tennessee 26-yard line.
- At Houston (10/2), started at cornerback and recorded four tackles and an interception. Intercepted a Brock Osweiler pass intended for DeAndre Hopkins in the second quarter.

**2015** (4/4): Started four games at cornerback and registered 16 tackles and a pass defensed. Was inactive for five games. Placed on injured reserve on Nov. 17, 2015.

- Against Buffalo (10/11), returned to the field as a starter at cornerback after being inactive for the first three weeks and posted two tackles.
- Against Miami (10/18), started at cornerback and tallied two tackles.
- Against Atlanta (10/25), started at cornerback and amassed five tackles and a pass defensed. Halted a Falcons' potential scoring drive by knocking down a fourth-and-two pass intended for Julio Jones early in the second quarter.
- At Houston (11/1), started at cornerback and registered seven tackles.

2014 (16/16): Started all 16 games at cornerback and led the team with three interceptions and 13 passes defensed. Registered 85 tackles, two forced fumbles, a fumble recovery which he returned for a touchdown and a stop for loss. Tied for the team lead in tackles twice in 2014 (vs. JAX, vs. NYG). Tied for the team lead in passes defensed five times (at KC, at CIN, at WAS, vs. HOU, at JAX). Posted his third career touchdown with a 62-yard fumble return at Houston (11/30/14).

- At Kansas City (9/7), started at cornerback. Collected three tackles and tied a career-high with two interceptions. Picked off a deep pass intended for Donnie Avery just before halftime helping set up a Ryan Succop 36-yard field goal with seven seconds left in the second quarter. Stepped in front and intercepted a deep pass intended for Avery in the third quarter. Helped seal the victory by hitting Avery and forcing a deflected ball that was then intercepted by Michael Griffin late in the fourth quarter.
- Against Jacksonville (10/12), started at cornerback and tied for the team lead with 11 tackles, a forced fumble and a pass defensed. Stuffed Jordan Todman for no gain on a short pass in the first quarter. Broke up a deep pass intended for Cecil Shorts III in the third quarter. Ended a potential Jaguars' scoring drive by forcing a Cecil Shorts III fumble that was recovered by Avery Williamson at the Titans' eight-yard line in the fourth

quarter.

- Against Houston (10/26), started at cornerback and posted five tackles and two passes defensed. Broke up a pass intended for Andre Johnson in the end zone late in the second quarter. Knocked down a pass intended for Johnson in the third stanza.
- Against Pittsburgh (11/17), started at cornerback and notched seven tackles, including an interception. Intercepted a pass intended for Antonio Brown in the end zone late in the second quarter.
- At Houston (11/30), started at cornerback and notched seven tackles, a forced fumble and a fumble recovery for a touchdown. Teamed with Al Woods to stop Alfred Blue for no gain on a rush off right end in the first quarter. Stripped Andre Johnson of the ball, recovered the fumble and raced 62 yards for a touchdown to cut the Texans' lead to 24-14 midway through the third quarter.
- Against N.Y. Giants (12/7), started at cornerback and tied for the team lead with 10 tackles and a pass defensed.

2013 (16/16): Started all 16 games at cornerback for the second consecutive season and ranked second on the squad with 16 passes defensed. Registered 77 tackles, including two stops for loss, a forced fumble and a fumble recovery for a touchdown. Led or tied for the team lead in passes defensed six times (at PIT, vs. SF, at STL, at OAK, at IND, vs. HOU). Registered his second career touchdown with a 77-yard fumble return at Seattle (10/13/13). Was voted a team captain for the 2013 season by his teammates.

- At Pittsburgh (9/8), tallied four tackles, including a stop for loss, and a season-high three passes defensed. Ended a Steelers' drive by breaking up a deep pass intended for Antonio Brown in the fourth quarter.
- At Houston (9/15), compiled seven tackles and a pass defensed. Halted a Texans' drive by batting down a third-and-two pass intended for Andre Johnson. Teamed with Bernard Pollard to stop Arian Foster for a two-yard loss on a rush off right tackle in overtime.
- At Seattle (10/13), tallied eight tackles (tied season high), a forced fumble and a 77-yard fumble return for a score. Teamed with Bernard Pollard to stonewall Jermaine Kearse for a one-yard loss on a short pass in the second quarter. Scooped up a Chris Maragos fumble and raced 77 yards for a touchdown on a botched field goal attempt on the final play of the second quarter. Forced a Derrick Coleman fumble that rolled out of bounds in the third quarter.
- Against San Francisco (10/20), notched six tackles and a team-best two passes defensed. Batted down a deep pass intended for Vernon Davis in the second quarter.
- At Oakland (11/24), posted five tackles, including a stop for loss, and two passes defensed. Halted a Raiders' drive by deflecting a third-andfive pass intended for Andre Holmes in the second quarter. Teamed with Akeem Ayers to stuff Rashad Jennings for a two-yard loss on a rush off right end in the third stanza.
- Against Arizona (12/15), tied season high with eight tackles and added a pass defensed.

2012 (16/16): Started all 16 games at cornerback for the first time in his career. Tied for the team lead with four interceptions and led the squad with a career-high 17 passes defensed. Finished tied for third on the club with 93 tackles. Also posted four tackles for loss, a forced fumble and a fumble recovery. Led or tied for the team lead in tackles four times (at MIN, at MIA, at IND, at GB). Led or tied for the team lead in passes defensed seven times (vs. DET, vs. PIT, at BUF, vs. IND, vs. CHI, vs. NYJ, vs. JAX). Was voted a team captain for the 2012 season by his teammates.

- At Minnesota (10/7), led the team with 10 tackles and a pass defensed.
   Broke up a pass intended for Jerome Simpson in the first quarter. Stopped Percy Harvin for no gain on a short pass in the third stanza.
- Against Pittsburgh (10/11), posted five tackles and two passes defensed, including an interception. Halted a Steelers' drive by breaking up a pass intended for Antonio Brown in the first quarter. Set up the Titans' first touchdown by recovering a Tim Shaw blocked punt at the Steelers' one-yard line on the final play of the first quarter. Combined with Zach Brown to stop Antonio Brown for a one-yard loss on a short pass in the second quarter. Ended a potential Steelers' scoring drive by intercepting a pass intended for Antonio Brown at the Titans' 12-yard line late in the second quarter.
- At Buffalo (10/21), posted five tackles and an interception. Got the Titans' offense the ball back late in the fourth quarter by intercepting a Ryan Fitzpatrick third-and-seven pass intended for Donald Jones along the sideline.
- At Miami (11/11), led the team with eight tackles, a forced fumble, a

fumble recovery and a pass defensed. Halted a Dolphins' drive and gave the Titans' offense great field position by stripping Reggie Bush and recovering the fumble at the Miami 28-yard line in the first quarter. Broke up a deep pass intended for Brian Hartline in the end zone in the fourth quarter.

- At Indianapolis (12/9), tied for the team lead with eight tackles, including a stop for loss. Fought through the block and dropped Reggie Wayne for a five-yard loss on a bubble screen in the second quarter.
- Against N.Y. Jets (12/17), registered five tackles and a career-best two interceptions. Intercepted a Mark Sanchez pass intended for Jeremy Kerley along the sideline in the second quarter. Picked off a Sanchez deep pass intended for Jeff Cumberland on the Jets' opening drive of the second half.
- At Green Bay (12/23), led the team with 12 tackles.
- Against Jacksonville (12/30), recorded five tackles and a career-best four passes defensed. Halted a Jaguars' drive by knocking down a third-andone pass intended for Justin Blackmon in the second quarter. Broke up another pass intended for Blackmon late in the second quarter. Knocked down a Hail Mary attempt intended for Jordan Shipley at the end of the second quarter. Deflected a pass intended for Blackmon late in the third stanza.

2011 (15/15): Started 15 games at cornerback and tied for the team lead with two interceptions, while also leading the squad with 13 passes defensed. Ranked second on the team with 107 tackles. Added a forced fumble, a fumble recovery and a recovery of a blocked punt for a touchdown. Was inactive with an injury against New Orleans (12/11). Tied for the team lead in tackles once (vs. BAL). Led the team in passes defensed four times (at JAX, vs. TB, vs. JAX, at HST). Registered a careerhigh 13 tackles against Houston (10/23/11).

- At Jacksonville (9/11), posted seven tackles, a sack, a forced fumble and a pass defensed. Broke up a pass intended for Marcedes Lewis in the second quarter. Blitzed and sacked Luke McCown for an 10-yard loss while causing a fumble that was recovered by the Jaguars.
- Against Baltimore (9/18), tied for the team lead with five tackles and an interception. Intercepted a Joe Flacco pass that was deflected by Cortland Finnegan and returned the pick 30 yards to the Ravens' 26-yard line.
- Against Denver (9/25), notched eight tackles and an interception. Picked off a Kyle Orton pass intended for Eric Decker and brought it back 21 yards in the second quarter.
- At Cleveland (10/2), started at cornerback and collected nine tackles and a pass defensed. Ended a Browns' drive by breaking up a fourth-and-nine pass intended for Mohamed Massaguoi in the fourth guarter.
- Against Houston (10/23), recorded a career-best 13 tackles.
- Against Indianapolis (10/30), gave the Titans a 10-0 lead by recovering a blocked punt by Patrick Bailey in the end zone for a touchdown in the second quarter. Tipped a pass intended for Pierre Garcon that was then intercepted by Michael Griffin along the sideline in the second quarter.
- Against Cincinnati (11/6), finished second on the squad with nine tackles.
- Against Tampa Bay (11/27), posted seven tackles, a fumble recovery and two passes defensed. Deflected a pass intended for Mike Williams on the first play from scrimmage. Recovered a LeGarrette Blount fumble that was forced by Jason Jones early in the first quarter. Broke up a pass intended for Williams in the end zone late in the second stanza.
- At Buffalo (12/4), tallied two tackles before leaving the game in the first quarter with a concussion, which also kept him out of the following game.
- Against Jacksonville (12/24), totaled five tackles and a team-best two passes defensed. Halted a Jaguars' drive by breaking up a pass intended for Chastin West on the first play of the fourth quarter. Ended a Jaguars' scoring chance by tipping a pass that was then intercepted by Michael Griffin in the end zone in the fourth quarter.
- At Houston (1/1), started at cornerback and collected nine tackles and a team-best three passes defensed. Halted a Texans' drive by breaking up a pass intended for Kevin Walter on third-and-two in the first quarter. Ended a Texans' drive by deflecting a pass intended for Jacoby Jones on third-and-14 in the second quarter. Knocked down a third-and-six pass intended for Jones late in the second quarter.

**2010 (12/6):** Appeared in 12 games with six starts at cornerback and tied for third on the squad with two interceptions. Finished third on the team with 13 passes defensed. Led or tied for the team lead in passes defensed six times in 2010 (vs. OAK, vs. PIT, at SD, at HST, at KC, at IND). Tied for the team lead in special teams tackles once in 2010 (at KC). Collected his first career interception at N.Y. Giants (9/26/10). Was inactive for four games because of an injury.

- Against Oakland (9/12), started at cornerback and posted eight tackles and two passes defensed. Knocked down a pass intended for Darrius Heyward-Bey in the third quarter.
- At N.Y. Giants (9/26), started at cornerback before leaving the game in the second quarter with an injury. Collected four tackles and his first career interception. Thwarted a Giants' scoring chance by intercepting an Eli Manning pass in the end zone after the ball was batted up in the air at the goal line by Will Witherspoon in the first quarter.
- At San Diego (10/31), returned to the field in the nickel package and notched two tackles and an interception. Notched a solo tackle on special teams coverage units. Intercepted a pass intended for Seyi Ajirotutu late in the second quarter. Knocked down a pass intended for Randy McMichael in the third quarter.
- At Kansas City (12/26), played in a reserve role at cornerback in nickel situations and recorded two passes defensed. Broke up a deep pass intended for Chris Chambers on third-and-eight in the second quarter. Defended a short pass intended for Chambers late in the second quarter. Tied for the team lead with two special teams tackles on coverage units.
- At Indianapolis (1/2), started at cornerback as the team opened the game in a nickel package and totaled five tackles and a team-best three passes defensed. Broke up a third-and-seven pass intended for Pierre Garcon in the first quarter. Defended a deep pass intended for Garcon in the second stanza. Knocked down a pass intended for Garcon in the fourth quarter.
- **2009 (15/3):** Ranked second among Titans rookies with 30 tackles and finished third on the team with 12 stops on special teams. Also totaled one tackle for loss and a forced fumble. Started in three contests as the Titans secondary struggled with injuries through September and October. Tied for the team lead in special teams tackles three times (at NYJ, at SF, vs. MIA).
- At N.Y. Jets (9/27), saw limited action at cornerback and collected a solo tackle. Also returned three kickoffs for 72 yards (24.0 avg.) and tied for the team lead with three special teams tackles.
- At Jacksonville (10/4), started his first career NFL contest at cornerback and posted six tackles.
- At Indianapolis (10/11), started at cornerback and posted season-high 11 tackles.
- At New England (10/18), started at cornerback and posted seven tackles.
- Against St. Louis (12/13), made key special teams play in first quarter, racing down the field to bat back Brett Kern's 35-yard punt to allow the ball to be downed at the Rams' three-yard line.
- Against San Diego (12/25), saw significant action at cornerback in the second half after Nick Harper left the game with an injury. Notched five tackles, including a stop for loss and a forced fumble.

# COLLEGE:

- In a four-year career at Rutgers, totaled 150 tackles, 7.5 tackles for loss, two interceptions, 20 passes defensed, two fumble recoveries and a 25.8yard average on 17 kickoff returns. Played in 47 games with 33 starts.
- As a senior (2008), was named a captain and started all 13 games at cornerback. Totaled 52 tackles, a team-best two interceptions, six passes defensed and a fumble recovery. Also assumed kickoff return duties and was second in the Big East with a 26.2 yards per return average in conference games.
- As a junior (2007), totaled 44 tackles, including three tackles for loss and a team-best 12 passes defensed in his second full year as the starter at cornerback. Tabbed a preseason second-team All-Big East selection by Lindy's and third-team pick by Athlon.
- As a sophomore (2006), earned a starting corner spot in preseason and played in 12 games. Finished eighth on the team with 45 tackles and posted four tackles for loss, two passes defensed and a fumble recovery. Started seven games, including the last six of the season.
- As a true freshman (2005), played in nine games, including the Insight Bowl, and appeared primarily on special teams. Posted nine tackles, including six solo stops.
- · Majored in information technology at Rutgers.

#### **PERSONAL:**

Married to Melissa, the couple has a daughter, Liana, and a son, Kaiden.
 They split time between Nashville and Montvale, N.J.

- Attended St. Joseph's (Montvale, N.J.) High School and earned All-State recognition from the *Newark Star-Ledger* and the Associated Press and All-League honors as a senior.
- Named an All-Parochial pick as both a junior and senior. Named to MSG High School Heisman Team. Helped New York team to victory in the 2005 Governor's Bowl.
- As a senior, carried the ball 94 times for 1,083 yards, averaging a schoolrecord 11.5 yards per carry. Also posted 15 catches for 407 yards, an average of 27.8 per catch. Accounted for 25 touchdowns for St. Joseph's, which finished the season at 11-1 including a 42-8 win over Pope John in the Parochial Group III Final at Rutgers Stadium.
- Also played defensive back, returning an interception 81 yards for a touchdown against Paterson Eastside.
- Ranked as the 38th-best player in New Jersey by Scout.com.
- Also played basketball for four seasons and was the starting guard on a 26-2 team that won the county championship as a junior. As a senior was named first-team All-County.
- List of favorites: (movie) "Hitch"; (TV show) "King of Queens"; (actor) Jamie Foxx; (music artist/group) Jadakiss; (school subject) math; (car) Nissan Altima which he currently drives; (video game) NCAA College Football; (sports hero) Penny Hardaway; and (food) shrimp.
- Follow McCourty on Twitter and Instagram at @McCourtyTwins.
- Born Jason McCourty on Aug. 13, 1987 in Nyack, N.Y.

	JASON McCOURTY	'S GAME-BY-GAME
2009 Tennessee Titans		2013 Tennessee Titans
	- Yds QBP TFL Int- Yds -TD PD FF FR- Yds SpT 0.0 0 0 0 0 0 0 0 0 0 0 0 0 0 0 0 0.0 0 0 0	Date   Opp   W/L   P/S   Tot Solo Asst   Sk - Yds   QBP   TFL   Int- Yds -TD   PD   FF   FR - Yds   SpT
2010 Tennessee Titans		2014 Tennessee Titans  Date Opp W/L P/S Tot Solo Asst Sk - Yds QBP TFL Int - Yds -TD PD FF FR - Yds SpT
	-Yds         QBP         TFL         Int- Yds -TD         PD         FF         FR - Yds         SpT           0.0         0         0         0         0         2         0         0         0         0         0         0         0         0         0         0         0         0         0         0         0         0         0         0         0         0         0         0         0         0         0         0         0         0         0         0         0         0         0         0         0         0         0         0         0         0         0         0         0         0         0         0         0         0         0         0         0         0         0         0         0         0         0         0         0         0         0         0         0         0         0         0         0         0         0         0         0         0         0         0         0         0         0         0         0         0         0         0         0         0         0         0         0         0         0         0         <	Sept 7         @ KC         W         S         3         2         1         0.0         0.0         0         0         2         0         0         0         0         0         0         0         0         0         0         0         0         0         0         0         0         0         0         0         0         0         0         0         0         0         0         0         0         0         0         0         0         0         0         0         0         0         0         0         0         0         0         0         0         0         0         0         0         0         0         0         0         0         0         0         0         0         0         0         0         0         0         0         0         0         0         0         0         0         0         0         0         0         0         0         0         0         0         0         0         0         0         0         0         0         0         0         0         0         0         0         0         0         0         <
		2015 Tennessee Titans
Sept 11         @ Jax         L         S         7         5         2         1.0           Sept 18         Bal         W         S         5         4         1         0.0           Sept 25         Den         W         S         8         6         2         0.0           Oct 2         @ Cle         W         S         9         7         2         0.0           Oct 9         @ Pit         L         S         10         8         2         0.0           Oct 23         Hou         L         S         13         11         2         0.0           Oct 30         Ind         W         S         5         5         0         0.0           Nov 6         Cin         L         S         9         8         1         0.0           Nov 20         @ Att         L         S         5         5         0         0.0           Nov 27         TB         W         S         7         5         2         0.0           Dec 4         @ Buf         W         S         7         5         2         0.0           Dec 18         @ Ind <td>-Yds         QBP         TFL         Int-Yds -TD         PD         FF         FR-Yds         SpT           10.0         0         0         0         0         1         1         0         0         0           0.0         0         0         1         30         0         1         0         0         0         0         0         0         0         0         0         0         0         0         0         0         0         0         0         0         0         0         0         0         0         0         0         0         0         0         0         0         0         0         0         0         0         0         0         0         0         0         0         0         0         0         0         0         0         0         0         0         0         0         0         0         0         0         0         0         0         0         0         0         0         0         0         0         0         0         0         0         0         0         0         0         0         0         0         0</td> <td>  Date   Opp   WIL   P/S   Tot Solo Asst   Sk - Yds   QBP   TFL   Int- Yds -TD   PD   FF   FR - Yds   SpT    </td>	-Yds         QBP         TFL         Int-Yds -TD         PD         FF         FR-Yds         SpT           10.0         0         0         0         0         1         1         0         0         0           0.0         0         0         1         30         0         1         0         0         0         0         0         0         0         0         0         0         0         0         0         0         0         0         0         0         0         0         0         0         0         0         0         0         0         0         0         0         0         0         0         0         0         0         0         0         0         0         0         0         0         0         0         0         0         0         0         0         0         0         0         0         0         0         0         0         0         0         0         0         0         0         0         0         0         0         0         0         0         0         0         0         0         0         0         0	Date   Opp   WIL   P/S   Tot Solo Asst   Sk - Yds   QBP   TFL   Int- Yds -TD   PD   FF   FR - Yds   SpT
Jan 1         @ Hou         W         S         9         8         1         0.0           Totals         9-7         15/15         107         85         22         1.0	0.0 0 0 0 0 0 3 0 0 0 0 0 0 0 1 0 0 0 0 0	Totals 2-7 4/4 16 10 6 0.0 0.0 0 0 0 0 1 0 0 0
2012 Tennessee Titans		2016 Tennessee Titans Date Opp W/L P/S Tot Solo Asst Sk - Yds QBP TFL Int-Yds -TD PD FF FR- Yds SpT
	-Yds         QBP         TFL         Int- Yds -TD         PD         FF         FR- Yds         SpT           0.0         0         1         0         0         0         0         0         0         0         0         0         0         0         0         0         0         0         0         0         0         0         0         0         0         0         0         0         0         0         0         0         0         0         0         0         0         0         0         0         0         0         0         0         0         0         0         0         0         0         0         0         0         0         0         0         0         0         0         0         0         0         0         0         0         0         0         0         0         0         0         0         0         0         0         0         0         0         0         0         0         0         0         0         0         0         0         0         0         0         0         0         0         0         0         0 <t< td=""><td>Sept 11         Min         L         S         3         3         0         0.0         0         0         0         0         0         0         0         0         0         0         0         0         0         0         0         0         0         0         0         0         0         0         0         0         0         0         0         0         0         0         0         0         0         0         0         0         0         0         0         0         0         0         0         0         0         0         0         0         0         0         0         0         0         0         0         0         0         0         0         0         0         0         0         0         0         0         0         0         0         0         0         0         0         0         0         0         0         0         0         0         0         0         0         0         0         0         0         0         0         0         0         0         0         0         0         0         0         0         <th< td=""></th<></td></t<>	Sept 11         Min         L         S         3         3         0         0.0         0         0         0         0         0         0         0         0         0         0         0         0         0         0         0         0         0         0         0         0         0         0         0         0         0         0         0         0         0         0         0         0         0         0         0         0         0         0         0         0         0         0         0         0         0         0         0         0         0         0         0         0         0         0         0         0         0         0         0         0         0         0         0         0         0         0         0         0         0         0         0         0         0         0         0         0         0         0         0         0         0         0         0         0         0         0         0         0         0         0         0         0         0         0         0         0         0         0 <th< td=""></th<>

				J	<b>450</b>	N MC	CO	URT	Y'5 I	NFL:	STA	TIST	ics						
REGU	LAR SEASON	l		TAC	KLES						INT	ERCE	PTIO	NS		FUN	/BLE	S	
Year	Team	GP	GS	Tot	Solo	Asst	Sk	Yds	QBP	TFL	No	Yds	Lg	TD	PD	FF	FR	Yds	SpT
2009	Tennessee	15	3	30	20	10	0.0	0.0	0	1	0	0	0	0	0	1	0	0	12
2010	Tennessee	12	6	45	36	9	0.0	0.0	0	1	2	11	11	0	13	0	0	0	4
2011	Tennessee	15	15	107	85	22	1.0	10.0	0	0	2	52	30	0	13	1	1	0	0
2012	Tennessee	16	16	93	79	14	0.0	0.0	0	4	4	29	28	0	17	1	1	0	0
2013	Tennessee	16	16	77	68	9	0.0	0.0	0	2	0	0	0	0	16	1	1	77	0
2014	Tennessee	16	16	85	77	8	0.0	0.0	0	1	3	0	0	0	13	2	1	62	0
2015	Tennessee	4	4	16	10	6	0.0	0.0	0	0	0	0	0	0	1	0	0	0	0
2016	Tennessee	4	4	19	14	5	0.0	0.0	0	0	1	6	6	0	7	0	0	0	2
NFL T	otals	98	80	472	389	83	1.0	10.0	0	9	12	98	30	0	80	6	4	139	18

Tackles - 13 vs. Houston (10/23/11)

Interceptions - 2 (Twice, last at Kansas City 9/7/14)

Sacks - 1 at Jacksonville (9/11/11)

Passes Defensed - 4 vs. Jacksonville (12/30/12)

Forced Fumble - 1 (Six times, last at Houston 11/30/14)


Fumble Recovery - 1 (Four times, last at Houston 11/30/14)

Special Teams Tackles - 3 (Twice, most recently at San

Francisco 11/8/09)

# **Additional Career Statistics**

Kickoff Returns - 3 for 72 yards at N.Y. Jets (9/27/09)
Touchdowns - 3 - recovery of blocked punt in the end zone vs. Indianapolis, 10/30/11; 77-yard fumble return at Seattle, 10/13/13; 62-yard fumble return at Houston, 11/30/14



# 91 DERRICK MORGAN

OUTSIDE LINEBACKER • 6'4" • 261 LBS COLLEGE: GEORGIA TECH • ACQUIRED: 1ST ROUND - 2010

NFL EXPERIENCE (NFL/TITANS): 7/7 • HOMETOWN: COATESVILLE, PA.

GAMES PLAYED/GAMES STARTED: 79/68 (PLAYOFFS: 0/0)

PRO: Derrick Morgan was drafted by the Titans with the 16th overall pick in the 2010 NFL Draft, and since then, he has become a consistent presence on the defense, first as a defensive end and more recently as a 3-4 outside linebacker. His 27.5 sacks from 2010–2015 ranked second on the Titans behind only Jurrell Casey's 28 sacks. Morgan and Brian Orakpo combine to make a formidable duo as the team's starting outside linebackers, supplemented by rookie Kevin Dodd. The 6-foot-4-inch, 261-pounder led the team with 6.5 sacks and set career-best marks with 26 quarterback pressures and 13 tackles for loss in 2014. He was rewarded with a free agent deal by the Titans in the 2015 offseason. Morgan is an explosive defender equally adept at rushing the passer and stopping the run. The Georgia Tech product has a reputation as a gritty player with a non-stop motor, and he has the ability to play on either side of the defensive line or at outside linebacker.

#### **CAREER HIGHLIGHTS:**

- In 2015, Morgan recorded 4.5 sacks in the first four games of the season.
   Since 1982, Morgan's sack total tied for the fourth-best mark for the franchise in a season's first four games. However, Morgan later battled a shoulder injury and was limited to 10 games before being placed on injured reserve.
- In his first season at outside linebacker in 2014, Morgan led the team with 6.5 sacks and tied for the team lead and set career-best marks with 26 quarterback pressures and 13 tackles for loss. He also posted a careerhigh 82 tackles, nine passes defensed and two forced fumbles.
- In 2013, Morgan finished second on the Titans with six sacks and eight quarterback pressures.
- In 2012, Morgan led the team with 6.5 sacks and 19 quarterback pressures, while also posting a career-high 66 tackles.
- In 2011, Morgan appeared in 15 games and led the team with 20 quarterback pressures. He also tallied 47 tackles, 2.5 sacks, three tackles for loss and two passes defensed.
- As a rookie in 2010, saw action in four games and amassed 10 tackles and 1.5 sacks before being placed on season-ending injured reserve.
- In 2009, Morgan's junior year, he won Conference Defensive Player of the Year honors after leading the ACC with 12.5 sacks and finishing second in the conference with 18.5 tackles for loss.

#### **TITANS TIDBITS:**

- Morgan is a 2016 graduate of the University of Miami's Executive MBA for Artists and Athletes program.
- Morgan helped deliver his daughter at home in April 2015.
- Morgan changed his jersey number from 90 to 91 during the 2012 offseason. He is familiar with the number 91, having worn it during his three seasons at Georgia Tech. Former Titans defensive lineman Jason Jones wore 91 in Morgan's first two seasons with the club.
- Morgan credits his mother, Pamela Sweigart, as his primary role model in life. He also says that she should be credited with his football success, since, even as a single parent, she managed to take him to every practice and every game during his youth.

#### **CAREER TRANSACTIONS:**

 The Coatesville, Pa., native was selected by the Titans in the first round (16th overall) of the 2010 NFL Draft.

#### **SEASON RECAPS:**

#### 2016 (3/3):

 Against Minnesota (9/11), started at outside linebacker but left the game in the third quarter with an injury. Collected four tackles.

- At Detroit (9/18), was inactive.
- Against Oakland (9/25), returned to the lineup as a starter at outside linebacker and tallied two tackles.
- At Houston (10/2), started at outside linebacker and recorded three quarterback pressures.

2015 (10/9): Played in 10 games with nine starts at outside linebacker and registered 34 tackles, 4.5 sacks, 13 quarterback pressures, six tackles for loss, two passes defensed and a forced fumble. Was inactive for three games before being placed on injured reserve on Dec. 17, 2015. Led or tied for the team lead in sacks three times in 2015 (at TB, at CLE, vs. BUF). Tied for the team lead in quarterback pressures twice (vs. BUF, at HOU). Tied for the team lead in passes defensed twice (vs. IND, at HOU). Tied a career-high with two sacks at Tampa Bay (9/13/15) and became the third player in the Titans era (1999–present) to reach 25 sacks with the club.

- At Tampa Bay (9/13), started at outside linebacker and tied a career-high with two sacks. Collected seven tackles, two quarterback pressures and two tackles for loss. Pushed a Bucs offensive lineman into Jameis Winston and notched a 14-yard sack in the third quarter. Dropped Winston for a two-yard sack in the third quarter.
- At Cleveland (9/20), started at outside linebacker and amassed seven tackles, including a sack, forced fumble and a stop for loss. Combined with Da'Norris Searcy to stop Duke Johnson for no gain on a rush off right guard in the third quarter. Halted a Cleveland drive by sacking Johnny Manziel and forcing a fumble that was recovered by the Browns on third-and-five on the final play of the third quarter.
- Against Indianapolis (9/27), started at outside linebacker and totaled a tackle, a quarterback pressure and a pass defensed. Ended a Colts' drive by knocking down a third-and-four pass intended for Tyler Varga late in the third quarter.
- Against Buffalo (10/11), started at outside linebacker and posted three tackles, including 1.5 sacks, two quarterback pressures and a stop for loss. Halted a Bills' drive by teamming with Jurrell Casey to drop Tyrod Taylor for a five-yard sack on third-and-10 in the second quarter. Ended a Bills' drive by sacking Taylor for an 11-yard loss late in the fourth quarter.
- Against Atlanta (10/25), started at outside linebacker and amassed three tackles, including a stop for loss and two quarterback pressures. Stuffed Tevin Coleman for a one-yard loss on a rush off right tackle in the first quarter.
- At Houston (11/1), started at outside linebacker and registered three tackles, including three quarterback pressures and a pass defensed.
   Batted down a pass intended for DeAndre Hopkins on the first play from scrimmage. Combined with DaQuan Jones to stop Alfred Blue for no gain on a rush off right tackle in the second quarter.

2014 (16/16): Started all 16 games at outside linebacker and led the team with 6.5 sacks. Tied for the team lead and set career-best marks with 26 quarterback pressures and 13 tackles for loss. Posted a career-high 82 tackles, nine passes defensed and two forced fumbles. Led or tied for the team lead in tackles twice in 2014 (at PHI, at JAX). Led or tied for the team lead in quarterback pressures eight times in 2014 (at KC, vs. DAL, at IND, vs. CLE, vs. JAX, at WAS, at BAL, at JAX). Led or tied for the team lead in sacks five times in 2014 (at WAS, at BAL, at PHI, vs. NYJ, at JAX). Tied for the team lead in passes defensed three times in 2014 (at KC, at BAL, at JAX).

• At Kansas City (9/7), started at outside linebacker and collected four tackles. Tied for the team lead with a career-high tying four quarterback pressures and two passes defensed. Knocked down a pass intended for Travis Kelce in the second quarter. Batted down a pass intended for

Donnie Avery in the final stanza.

- Against Dallas (9/14), started at outside linebacker and notched five solo tackles and a team-best two quarterback pressures. Stuffed DeMarco Murray for no gain on a rush off right tackle in the second quarter. Teamed with Wesley Woodyard to stop Murray for no gain on a rush off left guard in the third quarter. Stopped DeMarco Murray for no gain on a rush off right guard in the fourth quarter.
- Against Jacksonville (10/12), started at outside linebacker and totaled two tackles, a team-high four quarterback pressures and a pass defensed.
   Batted down a pass intended for Cecil Shorts III on the final drive in the fourth quarter.
- At Washington (10/19), started at outside linebacker and collected seven tackles, including a sack, a forced fumble, two quarterback pressures and two stops for loss. Strip-sacked Kirk Cousins and the fumble was recovered by Avery Williamson in the first quarter. Stonewalled Roy Helu for a three-yard loss on a short pass in the second quarter. Stuffed Roy Helu for a one-yard loss on a rush off right guard late in the fourth quarter.
- At Baltimore (11/9), started at outside linebacker and tallied five tackles, including a sack, a stop for loss, two quarterback pressures and a pass defensed. Deflected a pass intended for Crockett Gillmore in the second stanza. Dropped Joe Flacco for an eight-yard sack on the final play of the first half.
- Against Pittsburgh (11/17), started at outside linebacker and notched six tackles, including a half sack and and a pass defensed. Teamed with Avery Williamson to sack Ben Roethlisberger for a one-yard loss in the second quarter.
- At Philadelphia (11/23), started at outside linebacker and led the team with a career-high 13 tackles, including a sack, three stops for loss and two quarterback pressures. Dropped LeSean McCoy for a one-yard loss on a rush off right end in the third stanza. Sacked Marck Sanchez for a two-yard loss in the fourth quarter. Stuffed Chris Polk for a two-yard loss on the third-and-five run late in the fourth quarter.
- At Houston (11/30), started at outside linebacker and notched six tackles, including two stops for loss and a quarterback pressure. Pounced on Ryan Fitzpatrick for a four-yard loss on a rush up the middle in the first quarter. Teamed with Avery Williamson to stop Damaria Johnson for a seven-yard loss on a reverse in the fourth quarter.
- Against N.Y. Jets (12/14), started at outside linebacker and collected six tackles, including a sack, a stop for loss and a quarterback pressure. Dropped Geno Smith for a nine-yard sack in the fourth quarter.
- At Jacksonville (12/18), started at outside linebacker and tied for the team lead with six tackles, including two sacks, a forced fumble, a stop for loss, a pass defensed and a quarterback pressure. Came off the edge and strip-sacked Blake Bortles for a six-yard loss but the fumble was recovered by the Jaguars in the second quarter. Deflected a pass intended for Allen Hurns late in the second quarter. Ended a Jaguars' drive by dropping Bortles for a six-yard sack on third-and-10 in the fourth quarter.
- Against Indianapolis (12/28), started at outside linebacker and tallied seven tackles, including a team-high three stops for loss and a quarterback pressure. Stuffed Dan Herron for no gain on a rush off right tackle in the third quarter. Tackled Zurlon Tipton for no gain on a third-and-one rush in the fourth quarter. On the next play, stonewalled Tipton for a one-yard loss on a fourth-and-one rush. Nailed Tipton for no gain on a rush off right guard in the final stanza.
- 2013 (15/14): Played in 15 games with 14 starts at defensive end and ranked second on the team with six sacks and eight quarterback pressures. Registered 54 tackles, including three stops for loss, a pass defensed, a forced fumble and a fumble recovery. Led or tied for the team lead in sacks five times in 2013 (at HOU, vs. JAX, vs. IND, at JAX, vs. HOU). Led or tied for the team lead in quarterback pressures six times in 2013 (at PIT, at HOU, vs. SD, vs. NYJ, vs. JAX, vs. IND).
- At Pittsburgh (9/8), started at defensive end and tallied four tackles, including a sack and two quarterback pressures. Dropped Ben Roethlisberger for a five-yard sack on the final play of the first half.
- At Houston (9/15), started at defensive end and compiled four tackles, including a sack, a stop for loss and a quarterback pressure. Stonewalled Arian Foster for a three-yard loss on a rush off left tackle in the third quarter. Dropped Matt Schaub for a seven-yard sack in the fourth quarter.
- Against N.Y. Jets (9/29), started at defensive end and posted four tackles, including a stop for loss and two quarterback pressures. Combined with Michael Griffin to stonewall Alex Green for a two-yard loss on a fourth-andone toss in the fourth quarter.
- At St. Louis (11/3), started at defensive end and collected two tackles and a fumble recovery. Recovered a Kellen Clemens fumble at the Rams'

- 19-yard line after a Jurrell Casey strip-sack in the fourth quarter.
- Against Jacksonville (11/10), started at defensive end and notched eight tackles, a sack, a tackle for loss and a quarterback pressure. Stuffed Maurice Jones-Drew for no gain on a rush up the middle in the second quarter. Teamed with Sammie Hill to stuff Jones-Drew for a two-yard loss on a carry off left tackle in the second quarter. Halted a Jaguars' drive by dropping Chad Henne for a nine-yard sack on third-and-six in the fourth quarter. Combined with Michael Griffin to stuff Jones-Drew for a two-yard loss on a rush off right end in the fourth quarter.
- Against Indianapolis (11/14), started at defensive end and compiled five tackles, including a sack and a quarterback pressure. Forced the Colts to settle for a field goal by dropping Andrew Luck for a three-yard sack on third-and-five late in the second quarter.
- At Indianapolis (12/1), started at defensive end and amassed three tackles and a forced fumble. During a Jurrell Casey sack forced an Andrew Luck fumble but the ball was recovered by the Colts in the second quarter.
- At Jacksonville (12/22), started at defensive end and tied for the team lead with a career-high nine tackles, including a sack. Sacked Chad Henne for a seven-yard loss in the third quarter.
- Against Houston (12/29), started at defensive end and tallied four tackles, including a sack. Dropped Matt Schaub for a six-yard sack in the fourth quarter.
- 2012 (16/16): Started all 16 games at defensive end for the first time in his career. Led the team with 6.5 sacks and 19 quarterback pressures. Also posted a career-high 66 tackles, five tackles for loss, five passes defensed, a forced fumble and a fumble recovery. Tied a career-best with eight tackles against New England (9/9/12). Led or tied for the team lead in sacks three times in 2012 (at SD, vs. PIT, vs. JAX). Led or tied for the team lead in quarterback pressures seven times in 2012 (vs. DET, vs. PIT, vs. CHI, at MIA, at JAX, vs. NYJ, at GB). Tied for the team lead in passes defensed once in 2012 (at BUF).
- Against New England (9/9), started at defensive end and tied a career-high with eight tackles, including a stop for loss. Stopped Stevan Ridley for a one-yard loss on a rush off right end early in the third quarter. Stuffed Brandon Bolden for no gain on a rush off left tackle late in the fourth quarter.
- At San Diego (9/16), started at defensive end and totaled five tackles, including a sack, a tackle for loss and a quarterback pressure. Teamed with Robert Johnson to stop Curtis Brinkley for a third-yard loss on a rush off right end in the first stanza. Stopped Eddie Royal for a two-yard loss on a short pass in the second quarter. Ended a Chargers' drive by sacking Philip Rivers for a five-yard loss on third-and-four late in the second quarter.
- Against Pittsburgh (10/11), started at defensive end and posted two tackles, including a sack, a stop for loss, two quarterback pressures and a pass defensed. Knocked down a pass intended for Antonio Brown in the second quarter. Ended a Steelers' drive by sacking Ben Roethlisberger for a seven-yard loss on third-and-six in the second quarter. Teamed with Kamerion Wimbley to stop Baron Batch for no gain on a rush up the middle early in the fourth quarter. Stonewalled Batch for a one-yard loss on a rush up the middle in the fourth quarter.
- At Buffalo (10/21), started at defensive end and posted five tackles, a fumble recovery and a pass defensed. Teamed with Kamerion Wimbley to stuff C.J. Spiller for a three-yard loss on a rush off right guard in the second stanza. Batted down a pass intended for Fred Jackson in the second quarter. Pounced on a fumble at the Buffalo 32-yard line after Kamerion Wimbley came off the edge and strip-sacked Ryan Fitzpatrick early in the third quarter. Helped get the Titans' offense the ball back late in the fourth quarter by pressuring Ryan Fitzpatrick on a third-and-seven pass that was then intercepted by Jason McCourty along the sideline.
- Against Indianapolis (10/28), started at defensive end and tallied two tackles, a half sack, a forced fumble, a quarterback pressure and a pass defensed. Batted down a pass intended for Reggie Wayne at the line of scrimmage in the second quarter. Combined with Kamerion Wimbley to drop Andrew Luck for a four-yard sack and forced a fumble that was recovered by the Colts in the second quarter.
- At Miami (11/11), started at defensive end and recorded three tackles, a team-best four quarterback pressures, a tackle for loss and a pass defensed. Stonewalled Reggie Bush for a three-yard loss on a rush off right tackle in the first quarter. Batted down a pass at the line of scrimmage that was intended for Lamar Miller in the second quarter.
- At Indianapolis (12/9), started at defensive end and tallied three tackles, including a sack. Halted a Colts' drive by dropping Andrew Luck for a eight-yard sack on third-and-seven in the second quarter.

- Against N.Y. Jets (12/17), started at defensive end and registered four tackles, including a sack and two quarterback pressures. Sacked Mark Sanchez for a seven-yard loss in the second quarter.
- Against Jacksonville (12/30), started at defensive end and recorded three tackles, including two sacks. Stonewalled Keith Toston for no gain on a Wildcat run in the first quarter. Combined with Kamerion Wimbley to sack Chad Henne for a seven-yard loss in the second quarter. Ended a Jaguars' drive by sacking Chad Henne for a six-yard loss on third-and-five late in the second quarter. Halted a Jaguars' drive by teaming with Akeem Ayers to drop Chad Henne for a six-yard sack on third-and-12 in the fourth quarter.

2011 (15/10): Appeared in 15 games with 10 starts and led the team with 20 quarterback pressures. Added 47 tackles, 2.5 sacks, three tackles for loss and two passes defensed. Tied for the team lead in tackles once in 2011 (at IND). Tied for the team lead in sacks twice in 2011 (vs. BAL, at CLE). Led or tied for the team lead in quarterback pressures six times in 2011 (at PIT, vs. IND, vs. CIN, at BUF, vs. NO, vs. JAX). Made his first career start against Indianapolis (10/30/11). Was inactive for the season opener at Jacksonville (9/11).

- Against Baltimore (9/18), returned to the lineup as a reserve defensive end and tallied three tackles, a sack and two quarterback pressures.
   Dropped Joe Flacco for a five-yard sack on the final play of the game.
- Against Denver (9/25), played in a reserve role at defensive end and notched three tackles, including a stop for loss and a quarterback pressure.
   Completed a four-play goalline stand by stuffing Willis McGahee for a oneyard loss on a fourth-and-one rush in the final stanza.
- At Cleveland (10/2), played in a reserve role at defensive end and collected three solo tackles, including a sack and a quarterback pressure.
   Dropped Colt McCoy for a sack late in the fourth quarter.
- Against Indianapolis (10/30), made his first career start at defensive end and posted four tackles, three quarterback pressures and a pass defensed.
   Batted down a pass intended for Pierre Garcon at the line of scrimmage late in the fourth quarter.
- Against Cincinnati (11/6), started at defensive end and notched three tackles, including a stop for loss and a team-best three quarterback pressures. Dropped Cedric Benson for a one-yard loss on a rush off right quard early in the third quarter.
- At Indianapolis (12/18), started at defensive end and tied for the team lead with eight tackles.
- Against Jacksonville (12/24), started at defensive end and totaled seven tackles, a team-best three quarterback pressures, a stop for loss and a pass defensed. Stuffed Maurice Jones-Drew for a three-yard loss on a rush off right tackle in the first quarter. Batted down a pass intended for Jarett Dilliard at the line of scrimmage in the second quarter.
- At Houston (1/1), started at defensive end and collected three tackles, including a half sack and a quarterback pressure. Teamed with Jurrell Casey to drop T.J. Yates for a five-yard sack on the Texans' first play from scrimmage.

**2010** (4/0): Appeared in four games as a reserve defensive end and collected 10 tackles and 1.5 sacks. Placed on injured reserve on Oct. 5, 2010 with a knee injury. Collected his first career sack in his first career game against Oakland (9/12/10). Tied for the team lead in sacks once in 2010 (vs. OAK).

- Against Oakland (9/12), played in a reserve role at defensive end in his first NFL contest and posted a sack and a pass defensed. Registered his first career sack by droppiong Jason Campbell for an eight-yard loss in the first quarter. Batted down a pass intended for Darren McFadden in the fourth quarter.
- Against Pittsburgh (9/19), played in a reserve role at defensive end and collected five tackles, including a half sack. Halted a Steelers' drive by combining with Tony Brown to sack Charlie Batch for a five-yard loss on third-and-15 in the third quarter.
- Against Denver (10/3), played in a reserve role at defensive end before leaving the game in the second quarter with an injury.

#### COLLEGE:

- In three seasons at Georgia Tech, Morgan totaled 115 tackles, 19.5 sacks, 29.5 tackles for loss, five passes defensed, six fumble recoveries and two forced fumbles in 39 games. He played in 12 games as a reserve defensive end during his freshman season and then started all 27 of the team's games during his sophomore and junior seasons at left defensive end. His 19.5 sacks ranked seventh in Georgia Tech history.
- As a junior (2009), named the ACC Defensive Player of the Year after leading the conference (eighth in nation) with 12.5 sacks, which tied

for fourth on school's single-season record list. During his team's ACC Championship season, his career-best 55 tackles ranked fifth on the squad. With 18.5 tackles for losses, he ranked second in the ACC and also tied for seventh on Tech's annual record chart. He added one pass defensed, two fumble recoveries and two forced fumbles in 14 games. Earned first-team All-American honors from The NFL Draft Report, Associated Press and American Football Coaches Assocation, and added second-team honors from Walter Camp, *Sports Illustrated* and *The Sporting News*.

- As a sophomore (2008), started all 13 games and ranked second on the team (eighth in ACC) with seven sacks. Also led the team's defensive linemen with 51 tackles and added 9.5 tackles for loss, three passes defensed, four fumble recoveries (tied for second in nation) and one blocked field goal.
- As a freshman (2007), saw action in 12 of 13 games as a reserve and registered nine tackles, 1.5 tackles for loss and one pass defensed.
- Enrolled in January 2007 and participated in spring practice.
- · Majored in business management.

- · Married and has a son and a daughter.
- Listed by Rivals.com and SuperPrep as the first-overall prospect in Pennsylvania when he was coming out of Coatesville (Pa.) High School. He earned first-team All-State and league Defensive Player of the Year honors after collecting seven sacks, six tackles for loss and 47 tackles as a senior defensive end. He also recorded 523 yards and eight touchdowns as a running back.
- · Member of Kappa Alpha Psi fraternity.
- Follow Morgan on Twitter and Instagram at @dmorg91.
- List of favorites: (movie) "Boyz n the Hood"; (TV show) "The Fresh Prince of Bel Air"; (actor) Will Smith; (music artist) The Notorious B.I.G.; (school subject) entrepreneurship; (video game) Call of Duty; (food) pizza; (sports hero) Jerry Rice; and (sports team as a child) San Francisco 49ers.
- Born Derrick Lee Morgan on Jan. 6, 1989 in Lancaster, Pa.

									D	E	RR	IC	K	M	0	RC	A	l'S G	AN	13	-B	<b>Y-</b> (	GA	M	E										
2010 Te	nnessee .	Titans	;															Nov 10	Jax	1	S	8	6	2	1.0	9.0	1	1	0	0	0	0	0 0	0	0
Date	Орр			Tot S	olo A	Asst	Sk	- Yds	QBP	TFL	Int - Y	ds -T	D PC	FF	FR-	Yds S	βрТ	Nov 14	Ind	Ĺ	S	5	3	2	1.0	3.0	1	0	0	0	0	0	0 0	0	0
Sept 12	Oak	W	p	1	1	0	1.0	8.0	1	0	0	•	0 1	0	0	0	0	Nov 24	@ Oak	W	S	2	1	1	0.0	0.0	0	0	0	0	0	0	0 0	0	0
Sept 19	Pit	L W	p	5 4	2	3	0.5	2.5 0.0	0	0	0		0 (		0	0	0	Dec 1	@ Ind	L	S	3	0	3	0.0	0.0	0	0	0	0	0	0	1 0	0	0
Sept 26 Oct 3	@ NYG Den	L	p p	0	0	0	0.0	0.0	0	0	0	-	0 (		0	0	0	Dec 8 Dec 15	@ Den Ari	L	S S	2	0	2	0.0	0.0	0	0	0	0	0	0	0 0	0	0
Oct 10	@ Dal	_	г	•	•				ed rese				)		-	-	•	Dec 22	@ Jax	W	S	9	5	4	1.0	7.0	0	0	0	0	0	0	0 0	0	0
Oct 18	@ Jax																	Dec 29	Hou	W	S	4	3	1	1.0	6.0	0	0	0	0	0	0	0 0	0	0_
Oct 24	Phi																	Totals		7-9	15/1	4 54	31	23	6.0	37.0	8	3	0	0	0	1	1 1	0	0
Oct 31 Nov 14	@ SD @ Mia																	2014 Te	nossoo	Titan															
Nov 21	Was																	Date	Opp	W/L		Tot	Solo	Asst	Sk	- Yds	QBP	TFL	Int-	Yds -	TD P	D F	F FR-	Yds	SpT
Nov 28	@ Hou																	Sept 7	@ KC	W	S	4	3	1	0.0	0.0	4	0	0	0	0		0 0	0	0
Dec 5	Jax																	Sept 14	Dal	L	S	5	5	0	0.0	0.0	2	0	0	0	0	0	0 0	0	0
Dec 9 Dec 19	Ind Hou																	Sept 21	@ Cin @ Ind	L	S S	2	1	1	0.0	0.0	0	0	0	0	0	0	0 0	0	0
Dec 15	@ KC																	Sept 28 Oct 5	Cle	Ī	S	5	4	1	0.0	0.0	2	0	0	0	0	1	0 0	0	0
Jan 2	@ Ind																	Oct 12	Jax	W	S	2	1	1	0.0	0.0	4	0	0	0	0	1	0 0	0	0
Totals		2-2	4/0	10	6	4	1.5	10.5	1	0	0	0	0 1	0	0	0	0	Oct 19	@ Was		S	7	6	1	1.0	8.0	2	2	0	0	0	0	1 0	0	0
2011 To	nnessee .	Titans																Oct 26	Hou @ Bal	L	S S	4 5	2	2	0.0	0.0	0	0	0	0	0	1	0 0	0	0
Date	Opp			Tot S	olo A	Asst	Sk	- Yds	QBP	TFL	Int - Y	ds -T	D PC	FF	FR-	Yds S	Ta	Nov 9 Nov 17	⊕ Dai Pit	Ī	S	6	1	5	1.0	8.0 0.5	0	0	0	0	0	1	0 0	0	0
Sept 11	@ Jax	L	IA							_	•							Nov 23	@ Phi	Ĺ	S	13	9	4	1.0	2.0	2	3	0	0	0	0	0 0	0	0
Sept 18	Bal	W	p	3	3	0	1.0	5.0	2	0	0	•	0 (		0	0	0	Nov 30	@ Hou	L	S	6	4	2	0.0	0.0	1	2	0	0	0	0	0 0	0	0
Sept 25 Oct 2	Den @ Cle	W	p p	3	1	2	0.0 1.0	0.0 1.0	1	1	0	0	0 (	0	0	0	0	Dec 7	NYG	L	S S	3	1	2	0.0	0.0	2	0	0	0	0	0	0 0	0	0
Oct 9	@ Pit	L	p	2	0	2	0.0	0.0	2	0	0	0	0 (	) ()	0	0	0	Dec 14 Dec 18	NYJ @ Jax	L	S	6 6	5	3	1.0 2.0	9.0 8.0	1	1	0	0	0	1	0 0	0	0
Oct 23	Hou	L	p	1	0	1	0.0	0.0	0	0	0	0	0 (	0	0	0	0	Dec 28	Ind	Ĺ	S	7	5	2	0.0	0.0	1	3	0	0	0	0	0 0	0	0
Oct 30	Ind	W	S	4	2	2	0.0	0.0	3	0	0	0	0 1	0	0	0	0	Totals		2-14	16/1	6 82	52	30	6.5	35.5	27	13	0	0	0	9	2 0	0	0
Nov 6 Nov 13	Cin @ Car	L W	S S	3	1	2	0.0	0.0	3	1	0	0	0 (	) ()	0	0	0	2015 Te	noccoo	Titanı															
Nov 20	@ Atl	L	S	2	1	1	0.0	0.0	0	0	0	0	0 (	) 0	0	0	0	Date	Opp	W/L		Tot	Solo	Asst	Sk	- Yds	QBP	TFL	Int-	Yds -	TD P	D F	F FR-	Yds	SpT
Nov 27	TB	W	S	0	0	0	0.0	0.0	0	0	0	0	0 (	0	0	0	0	Sept 13	@ TB	W	S	7	4	3	2.0	16.0	2	2	0	0	0		0 0	0	0
Dec 4	@ Buf	W	S	1	0	1	0.0	0.0	2	0	0	0	0 (	0	0	0	0	Sept 20	@ Cle	L	S	7	5	2	1.0	4.0	0	1	0	0	0	0	1 0	0	0
Dec 11 Dec 18	NO @ Ind	L	S S	4 8	1	3	0.0	0.0	2	0	0	0	0 (	) ()	0	0	0	Sept 27 Oct 11	Ind Buf	L L	S S	1	1	0	0.0 1.5	0.0 13.5	1	0	0	0	0	1	0 0	0	0
Dec 10	Jax	W	S	7	5	2	0.0	0.0	3	1	0	-	0 1	0	0	0	0	Oct 18	Mia	Ĺ	S	5	4	1	0.0	0.0	0	0	0	0	0	0	0 0	0	0
Jan 1	@ Hou		S	3	0	3	0.5	2.5	1	0	0	•	0 (	_	0	0	0	Oct 25	Atl	L	S	3	2	1	0.0	0.0	2	1	0	0	0	0	0 0	0	0
Totals		9-7	15/10	47	23	24	2.5	8.5	20	3	0	0	0 2	0	0	0	0	Nov 1	@ Hou		S	3	1	2	0.0	0.0	3	0	0	0	0	1	0 0	0	0
2012 Te	nnessee .	Titans	i															Nov 8 Nov 15	@ NO Car	W	S S	0 4	0	0 2	0.0	0.0	1	0	0	0	0	0	0 0	0	0
Date	Орр			Tot S	olo A	Asst	Sk	- Yds	QBP	TFL	Int - Y	ds -T	D PC	FF	FR-	Yds S	БрТ	Nov 19	@ Jax	L	р	1	0	1	0.0	0.0	1	0	0	0	0	-	0 0	0	0
Sept 9	NE	L	S	8	7	1	0.0	0.0	0	1	0		0 (		0	0	0	Nov 29	Oak	L	IÀ														
Sept 16 Sept 23		L W	S S	5 5	3	2	1.0	6.0	1	1	0	0	0 (	0	0	0	0	Dec 6 Dec 13	Jax @ NYJ		IA IA														
Sept 30	@ Hou	Ľ	S	4	3	1	0.0	0.0	1	1	0	0	0 (	) 0	0	0	0	Dec 13	@ NE	L	IA			Р	laced (	on iniur	ed reser	rve on	Dec.	17. 2	015				
Oct 7	@ Min	L	S	6	2	4	0.0	0.0	0	0	0	0	0 (	0	0	0	0	Dec 27	Hou							,				,					
Oct 11	Pit	W	S	2	1	1	1.0	7.0	2	1	0	0	0 1	0	0	0	0	Jan 3	@ Ind		1010									_	_	_		_	_
Oct 21 Oct 28	@ Buf Ind	W L	S S	5 2	1	2	0.0	0.0 2.0	0	0	0	0	0 1	1	0	0	0	Totals		3-10	10/9	34	20	14	4.5	33.5	13	6	0	0	0	2	1 0	0	0
Nov 4	Chi	Ĺ	S	5	1	4	0.0	0.0	1	0	0	0	0 1	0	0	0	0	2016 Te	nessee	Titans	S														
Nov 11	@ Mia	W		3	1	2	0.0	0.0	4	1	0	-	0 1	0	0	0	0	Date	Орр								QBP								
Nov 25 Dec 2	@ Jax Hou	L	S S	3 5	3	0 2	0.0	0.0	1	0	0	0	0 (	0	0	0	0	Sept 11		L	S	4	2	2	0.0	0.0	0	0	0	0	0	0	0 0	0	0
Dec 2	@ Ind	L	S	3	3	0	1.0	8.0	0	0	0	0	0 (	) 0	0	0	0		@ Det Oak	W	IA S	2	2	0	0.0	0.0	0	0	0	0	0	0	0 0	0	0
Dec 17	NYJ	W	S	4	1	3	1.0	7.0	2	0	0	0	0 (	0	0	0	0	Oct 2	@ Hou			0		0	0.0	0.0	3	0	0	0	0		0 0	0	0
Dec 23	@ GB	L		3	2	1	0.0	0.0	3	0	0		0 (		0	0	0	Oct 9	@ Mia																
Dec 30 Totals	Jax	W 6-10	S 16/16	66 66	35	2 31	2.0 6.5	12.5 <b>42.5</b>	0 19	0 <b>5</b>	0		0 (		0 1	0 <b>0</b>	0	Oct 16 Oct 23	Cle Ind																
		- 10	, 10				0			•	٠	•		•	•	•	•	Oct 23	Jax																
	nnessee '						٠.											Nov 6	@ SD																
Date Sept 8	Opp @ Pit	W/L W		Tot S	<b>olo</b> <i>A</i>	Asst 1	<b>Sk</b> 1.0	- Yds 5.0	<b>QBP</b> 2	TFL 0	Int - Y		<b>D PC</b> 0 (		<b>FR</b> -	Yds S	<b>6pT</b> 0	Nov 13 Nov 20	GB @ Ind																
	@ Hou		S	4	3	1	1.0	7.0	1	1	0		0 (		0	0	0	Nov 20 Nov 27	@ Chi																
Sept 22	SD	W	S	4	1	3	0.0	0.0	1	0	0	_	0 (	0	0	0	0	Dec 11																	
Sept 29		W	S	4	3	1	0.0	0.0	2	1	0		0 (		0	0	0	Dec 18	@ KC																
Oct 6 Oct 13	KC @ Sea	L		2	1	1	0.0	0.0	0	0	0		0 (		0	0	0	Dec 24 Jan 1	@ Jax Hou																
Oct 13	SF	Ĺ		J	U	J	0.0	0.0	U	J	J	J			U	J	J	Totals	1100	1-3	3/3	6	4	2	0.0	0.0	3	0	0	0	0	0	0 0	0	0
Nov 3	@ StL	W	S	2	1	1	0.0	0.0	0	0	0	0	0 (	0	1	0	0					-							-						
																		•																	


				D	ERR	ICK	MO	RGA	N'S	NFL	STA	\TIS	rics	•					
REGU	LAR SEASON	ı		TAC	KLES						INT	ERCE	PTIO	NS		FUN	/IBLE	S	
Year	Team	GP	GS	Tot	Solo	Asst	Sk	Yds	QBP	TFL	No	Yds	Lg	TD	PD	FF	FR	Yds	SpT
2010	Tennessee	4	0	10	6	4	1.5	10.5	1	0	0	0	0	0	1	0	0	0	0
2011	Tennessee	15	10	47	23	24	2.5	8.5	20	3	0	0	0	0	2	0	0	0	0
2012	Tennessee	16	16	66	35	31	6.5	42.5	19	5	0	0	0	0	5	1	1	0	0
2013	Tennessee	15	14	54	31	23	6.0	37.0	8	3	0	0	0	0	1	1	1	0	0
2014	Tennessee	16	16	82	52	30	6.5	35.5	27	13	0	0	0	0	9	2	0	0	0
2015	Tennessee	10	9	34	20	14	4.5	33.5	13	6	0	0	0	0	2	1	0	0	0
2016	Tennessee	3	3	6	4	2	0.0	0.0	3	0	0	0	0	0	0	0	0	0	0
NFL T	otals	79	68	299	171	128	27.5	167.5	91	30	0	0	0	0	20	5	2	0	0

Tackles - 13 at Philadelphia (11/23/14)
Sacks - 2 (Three times, last at Tampa Bay 9/13/15)
Quarterback Pressures - 4 (Three times, last vs. Jacksonville

Quarterback Pressures - 4 (Three times, last vs. Jacksonville 10/12/14)

Fumble Recovery - 1 at Buffalo (10/21/12)

Forced Fumble - 1 (Four times, last at Jacksonville 12/18/14) Tackles For Loss - 3 (Twice, last vs. Indianapolis 12/28/14)



# 29 DeMARCO MURRAY

RUNNING BACK • 6'1" • 220 LBS • COLLEGE: OKLAHOMA ACQUIRED: TRADE (PHI) - 2016 • NFL EXPERIENCE (NFL/TITANS): 6/1

HOMETOWN: LAS VEGAS, NEV.

GAMES PLAYED/GAMES STARTED: 72/59 (PLAYOFFS: 2/2)



Pro Bowl: 2013, 2014

PRO: Early in the 2016 offseason, the Titans acquired running back DeMarco Murray in a trade with the Philadelphia Eagles. The 6-foot-1-inch, 220-pounder brings stability and veteran leadership to the Titans' running back corps. A two-time Pro Bowler, Murray is known for his physical, downhill running style, but he is also a skilled pass catcher out of the backfield. The University of Oklahoma product enjoyed a stellar 2014, capturing the NFL's rushing title and earning NFL Offensive Player of the Year honors. A former third-round draft choice of Dallas in 2011, Murray spent his first four seasons with the Cowboys before joining the Philadelphia Eagles for the 2015 campaign.

#### **CAREER HIGHLIGHTS:**

- Murray earned the 2014 NFL rushing title after leading the league and setting Cowboys franchise records in rushing yards (1,845) and scrimmage yards (2,261). His 1,845 yards were 484 more than the next closest rusher (Pittsburgh running back Le'Veon Bell).
- Murray set an NFL record by rushing for 100-plus yards in each of the Cowboys first eight games in 2014, breaking Hall of Famer Jim Brown's previous record of six-consecutive games to start a season set in 1958.
- In 2014, Murray became the fastest player in Dallas history and fifthfastest player in league annals to reach the 1,000-yard mark, doing so in just eight games.
- Murray garnered Pro Bowl honors in 2013 after completing his first-career 1,000-yard campaign, totaling 1,121 yards and nine touchdowns.
- As a rookie in 2011, Murray rushed for a Dallas Cowboys franchise record 253 yards against St. Louis (10/23/11), the ninth-highest singlegame total in NFL history and the second-most by a rookie back.

#### **TITANS TIDBITS:**

- Murray led his high school basketball team to a 2005 state title. He was considered a top-30 basketball recruit in the state as well.
- He started the DeMarco Murray Foundation with the mission to provide families with seriously and chronically ill children with daily encouragement and life changing experiences. More information is available at DeMarcoMurray.com.
- Murray hosted his first youth football camp in Middle Tennessee in June 2016, welcoming 150 players to the two-day event at D1 Sports Training in Franklin.

### **CAREER TRANSACTIONS:**

- The Las Vegas, Nev., native was originally selected by the Dallas Cowboys in the third round (71st overall) the 2011 NFL Draft.
- Signed by the Philadelphia Eagles as an unrestricted free agent on March
   2015
- Traded from the Philadelphia Eagles along with their 2016 fourth-round selection to the Titans for their 2016 fourth-round selection.

### **SEASON RECAPS:**

2016 (4/4 - Tennessee): Leads the AFC and ranks second in the NFL with 496 yards from scrimmage. Leads the team, ranks second in the AFC and fifth in the NFL with 340 rushing yards. Leads the AFC and ranks second in the NFL with 25 first downs. Tied for second in the NFL with five touchdowns. Leads the team with 19 receptions. His 496 scrimmage yards ranks fifth in franchise history by a player in the team's first four games of a season. Has led the team in rushing yards four times in 2016 (vs. MIN, at DET, vs. OAK, at HOU). Has led the team in receptions twice in 2016 (at DET, vs. OAK). Recorded a career-best two receiving touchdowns against Minnesota (9/11/16).

- Against Minnesota (9/11), made his Titans debut as the starter at running back and led the team with 42 rushing yards on 13 carries. Hauled in five receptions for 35 yards and a career-high two receiving touchdowns. Extended the Titans' first touchdown drive with a 14-yard reception on third-and-10 late in the second quarter. Extended the Titans' lead to 10-0 by hauling in a pass and flipping into the end zone for a six-yard touchdown with 41 seconds remaining in the first half. Concluded the Titans scoring with a four-yard touchdown catch with less than a minute remaining in the fourth quarter.
- At Detroit (9/18), started at running back and led the team with 89 rushing yards on 12 carries. Led the team with seven receptions for 56 yards. Murray's 145 scrimmage yards were the most by a Titans running back since Chris Johnson totaled 170 scrimmage yards (150 rushing, 20 receiving) at St. Louis on Nov. 3, 2013. Flipped field position with a 67-yard run up the middle to the Lions' 26-yard line in the second quarter. Extended the Titans' game-winning touchdown drive with a five-yard reception on third-and-one in the fourth quarter.
- Against Oakland (9/25), started at running back and led the team with 114 rushing yards on 16 carries with a touchdown. Led the team with five catches for 41 yards. It was his 22nd career 100-yard rushing game and first with the Titans. Kickstarted the Titans' touchdown drive with a 36-yard jaunt off left end in the third quarter. Cut the Raiders' lead to 17-10 with a five-yard touchdown run with 5:51 left to play in the third quarter.
- At Houston (10/2), started at running back and led the team with 95 rushing yards on 25 carries with two touchdowns. Grabbed two passes for 24 yards. Cut the Texans' lead to 17-10 with a two-yard touchdown plunge with 11:21 remaining in the second quarter. Extended the Titans' second touchdown drive with a 14-yard catch on third-and-four in the second quarter. Evened the score at 17-17 with a one-yard touchdown run on third-and-one with 2:28 left to play in the first half. Kept the Titans' third-quarter scoring drive alive with a one-yard run on thirrd-and-one.

**2015 (15/8 - Philadelphia):** Played in 15 games with eight starts for the Eagles. Amassed a team-best 702 rushing yards on 193 carries with six touchdowns. Collected 44 receptions for 322 yards with a touchdown.

- At Atlanta (9/14), scored two touchdowns (one rushing, one receiving) in his Eagles debut.
- Against New Orleans (10/11), led the team with 83 rushing yards and seven receptions, while amassing 120 yards of total offense. Also scored on a four-yard run.
- Against N.Y. Giants (10/19), posted 112 yards rushing on 21 carries and collected a 12-yard touchdown run.
- At Dallas (11/8), registered 161 total yards of offense (83 rushing, 78 receiving), including a one-yard touchdown run and a career-long 44-yard catch.

2014 (16/16, 2/2 - Dallas): Garnered 2014 NFL Offensive Player of the Year, first-team AP All-Pro and Pro Bowl honors after leading the league with 1,845 rushing yards and 2,261 scrimmage yards. Became the first Cowboys running back to lead the league in rushing since Emmitt Smith in 1995. His 12 games of 100-plus yards was tied for the second-highest total in NFL history. Earned NFC Offensive Player of the Month honors in both September and October, becoming just the third running back (Smith in 1992 and Barry Sanders in 1997) to accomplish the feat in consecutive months. Was named the FedEx Ground Player of the Week five times, the highest total in the NFL in 2014. Tied for the league lead with 13 rushing scores and added 57 catches for 416 yards (7.3 avg.) out of the backfield.

 Against San Francisco (9/7), rushed for his eighth-career 100-yard game (118) on 22 carries with a touchdown. Also became the first player to hit 100 yards against the 49ers in San Francisco's previous 17 games.

- At Tennessee (9/14), notched 115 first-half rushing yards, the most in the first half in his career and the fourth-most by a Cowboy in a half since 1991, while finishing the contest with 167 yards a touchdown.
- Against New Orleans (9/28), became only the fourth running back in NFL history to open the season with at least 100 yards rushing and a touchdown in each of the first four games of a season after rushing for 149 yards and two touchdowns. Also became the 12th player in team history with 20 career rushing touchdowns.
- At Seattle (10/12), joined Jim Brown (1958) as the only players in NFL history to rush for 100 yards in each of the first six games of a season with 115 yards and a touchdown on 29 carries.
- Against N.Y. Giants (10/19), rushed for 128 yards and a touchdown, becoming the first player in league history to break the 100-yard mark in each of the first seven games of a season.
- Against Washington (10/27), became the first player in NFL history with eight straight 100-yard outings to open a season after tallying 141 yards on 19 carries. Also became the fastest Cowboy to reach 1,000 yards in a season and tied for the fifth-fastest in NFL history. Additionally, set a career high with 80 receiving yards, including a then-career-long reception of 34 yards, and his second-best scrimmage-yard total (221).
- At N.Y. Giants (11/23), notched his 10th 100-yard rushing game of the season, totaling 121 yards on 24 carries while becoming the seventh Cowboy in team history to reach 4,000 career rushing yards.
- At Chicago (12/4), rushed a career-high 32 times for a season-high 179 yards and one touchdown. Also led the team with a career-high nine receptions and his 41 touches rank second in Cowboys single-game history.
- At Washington (12/28), eclipsed the 100-yard mark for the 12th time in 2014, rushing for 100 yards and a touchdown. The touchdown marked his 13th rushing score of the year, which tied for fifth in team history and also tied for the NFL lead (Seattle RB Marshawn Lynch).
- In the Divisional Playoff round at Green Bay (1/11), rushed for 123 yards and a touchdown on 25 carries. His 123 yards ranked ninth in Cowboys single-game playoff history and he became the first Cowboy since Smith in 1995-96 to rush for a touchdown in consecutive playoff games.

**2013 (14/14 - Dallas):** Was named to the Pro Bowl for the first time in his career, finishing the season with 1,121 yards and nine touchdowns on 217 carries (5.2 avg.), while adding 53 catches for 350 yards and a touchdown.

- Against St. Louis (9/22), rushed for 175 yards and a touchdown in a win.
- At New Orleans (11/10), tallied 89 yards and a touchdown on 16 carries.
- Against Oakland (11/28), recorded his first-career multi-touchdown game in a Thanksgiving Day win, becoming the first Cowboy since Julius Jones in 2004 to record three rushing touchdowns in a game.
- At Chicago (12/9), registered his second 100-yard contest of the season, leading the team with 146 yards rushing.
- At Green Bay (12/15), scored one touchdown and rushed for 134 yards on 18 carries for his second-consecutive 100-yard game.
- At Washington (12/22), corralled the first receiving touchdown of his career - a game-winner. Also added 96 yards and a touchdown on the ground.

**2012 (10/10 - Dallas):** Led the Cowboys in all rushing categories with 663 yards and four touchdowns on 161 carries over 10 games.

- At N.Y. Giants (9/5), opened the season with a game-high 131 rushing yards on 20 carries.
- Against Philadelphia (12/2), carried 23 times for 83 yards and a touchdown in his first game back following a foot injury.
- Recorded a touchdown in three-consecutive games: against Philadelphia (12/2), at Cincinnati (12/9) and against Pittsburgh (12/16).

2011 (13/7 - Dallas): Appeared in 13 games with seven starts as a rookie, and lead the team with 897 rushing yards and 164 carries. His 5.5 yards-per-carry average was tops among NFL running backs with at least 150 carries.

- Earned PWFA All-Rookie Team honors and was also named the NFL's Offensive Rookie of the Month in November.
- Rushed for 139 yards against Seattle (11/6) and 135 yards and a touchdown against Buffalo (11/13), capping a four-game span in which he rushed for 601 yards the most ever by a Cowboy over a four-game stretch and tied for fifth all-time among NFL rookies over the period.
- Against St. Louis (10/23), established a single-game Cowboys rushing record with his 253-yard performance. Scored his first-career touchdown on a 91-yard run, the longest first-career touchdown run since the league

merger in 1970.

#### **COLLEGE:**

- Finished his Oklahoma career as the school's career all-purpose yardage leader (6,718) and also owns the Sooners record for career touchdowns (65) and career receiving yards by a running back (1,571).
- Was just the second player in Oklahoma history to surpass 1,000 yards in three categories with 3,685 rushing yards, 1,571 receiving yards and 1,462 kick return yards.
- Ranks sixth in school history with 3,685 total rushing yards over his fourvear career.
- As a senior (2010), was a consensus first-team All-Big 12 selection and Sports Illustrated honorable mention All-America honoree. Started all 14 games and tallied 1,214 yards and 15 touchdowns, while adding 71 catches for 594 yards and five touchdowns
- His 2,057 all-purpose yards as a senior rank fourth in school history and he became the first player to record two 2,000-yard seasons during his Oklahoma career.
- As a junior (2009), was named second-team All-Big 12 by the league's coaches and earned honorable mention all-conference honors from the AP after finishing second on the team in both rushing (705 yards and eight touchdowns) and receiving (41 catches for 522 yards and four touchdowns).
- As a sophomore (2008), set the Oklahoma record for single-season allpurpose yards with 2,171 total yards, helping pace an offense that led the Sooners to the BCS National Title Game.
- Earned first-team All-Big 12 honors from the conference's coaches and second-team honors from the AP in 2008, leading the team in rushing (1,002 yards) as well as kick returns with 774 yards, the second-highest total in school history.
- As a redshirt freshman (2007), garnered Freshman All-America honors from Rivals.com and was an honorable mention All-Big 12 selection after tying the Oklahoma freshman record of 15 touchdowns previously held solely by Adrian Peterson.
- Set an Sooners record with five touchdowns in his debut game vs. North Texas (9/1/07).
- · Redshirted in 2006.
- Was a four-time Academic All-Big 12 honoree during his career.
- Graduated from Oklahoma with a degree in communications and a double minor in business and African American studies.

- DeMarco and his wife, Heidi, have a daughter, Savanna June Murray, and a son, Parker Ray Murray.
- Attended Bishop Gorman (Las Vegas, Nev.) High School. Earned allstate honors and was named the 2005 Sunset Region Offensive Player of the Year as a senior after rushing for 1,947 yards with 27 touchdowns and catching 22 passes for 724 yards with seven touchdowns.
- Was an all-conference selection in each of his final three prep years.
- Also recorded 64 tackles, three sacks and two interceptions while playing defensive back at Bishop Gorman.
- Helped lead Bishop Gorman to a 2005 Nevada state title.
- · On Twitter and Instagram: @DeMarcoMurray
- Born DeMarco Murray on Feb. 12, 1988 in Las Vegas, Nev.

DeM	ARCO MURRAY'S GAME-BY-GAM	IE .
2011 Dallas Cowboys RUSHING	RECEIVING 2014 Dallas Cowboys	RUSHING RECEIVING
	No	
Oct 13 Was W S 7 29 4.1 11 1 Oct 20 @ Phi W IA	2 21 10.5 16 0 Date Opp W/L P/S Att Sept 11 Min L S 13	Yds         Avg         Lg         TD         No         Yds         Avg         Lg         TD           42         3.2         12         0         5         35         7.0         14         2
Oct 20 @ Pfill W IA Oct 27 @ Det L IA Nov 3 Min W S 4 31 7.8 27 0 Nov 10 @ NO L S 16 89 5.6 35 1 Nov 24 @ NYG W S 14 86 6.1 30 0 Nov 28 Oak W S 17 63 3.7 11 3 Dec 9 @ Chi L S 18 146 8.1 21 0 Dec 15 GB L S 18 134 7.4 41 1 Dec 22 @ Was W S 22 96 4.4 43 1 Dec 29 Phi L S 17 48 2.8 9 0 Totals 8-8 14/14 217 1121 5.2 43 9	Sept 18 @ Det W S 12 Sept 25 Oak L S 16 Oct 2 @ Hou L S 25 Oct 9 @ Mia Oct 16 Cle Oct 27 Jax Nov 6 @ SD Nov 13 GB Nov 20 @ Ind Nov 27 @ Chi Dec 11 Den Dec 18 @ KC Dec 24 @ Jax Jan 1 Hou	89 7.4 67 0 7 56 8.0 22 0 114 7.1 36 1 5 41 8.2 16 0 95 3.8 14 2 2 24 12.0 14 0
	Totals 1-3 4/4 66	340 5.2 67 3   19 156 8.2 22 2

				DeMA	RCO N	/URR	AY'S I	NFL ST	ATIST	ICS				
REGU	LAR SEASON				RUSI	HING				RECE	IVING			
Year	Team	GP	GS	No	Yds	Avg	Lg	TD	Att	Yds	Avg	Lg	TD	
2011	Dallas	13	7	164	897	5.5	91t	2	26	183	7.0	18	0	
2012	Dallas	10	10	161	663	4.1	48	4	35	251	7.2	22	0	
2013	Dallas	14	14	217	1,121	5.2	43	9	53	350	6.6	22	1	
2014	Dallas	16	16	392	1,845	4.7	51	13	57	416	7.3	34	0	
2015	Philadelphia	15	8	193	702	3.6	54t	6	44	322	7.3	44	1	
2016	Tennessee	4	4	66	340	5.2	67	3	19	156	8.2	22	2	
NFL T	otals	72	59	1,193	5,568	4.7	91t	37	234	1,678	7.2	44	4	
PLAY	OFFS				RUSI	HING				RECE	IVING			
Year	Team	GP	GS	No	Yds	Avg	Lg	TD	Att	Yds	Avg	Lg	TD	
2014	Dallas	2	2	44	198	4.5	30	2	4	27	6.8	13	0	
NFL T	otals	2	2	44	198	4.5	30	2	4	27	6.8	13	0	

Rushing Attempts - 32 at Chicago (12/4/14)

Rushing Yards - 253 vs. St. Louis (10/23/11) Long Rush - 91t vs. St. Louis (10/23/11)

Rushing Touchdowns - 3 vs. Oakland (11/28/13)

Receptions - 9 at Chicago (12/4/14)

Receiving Yards - 80 vs. Washington (10/27/14)

Long Reception - 44 at Dallas (11/8/15)

Receiving Touchdown - 2 vs. Minnesota (9/11/16)

# **Playoff Single-Game Highs**

Rushing Attempts - 25 at Green Bay (1/11/15)

Rushing Yards - 123 at Green Bay (1/11/15)

Long Rush - 30 at Green Bay (1/11/15)

Rushing Touchdowns - 1 (Twice, last at Green Bay 1/11/15)

Receptions - 3 vs. Detroit (1/4/15)

Receiving Yards - 22 vs. Detroit (1/4/15)

Long Reception - 13 vs. Detroit (1/4/15)

# **Additional Statistics**

Kickoff Returns - 2 for 36 yards, 22 long (2011)



# 98 ORAKPO

OUTSIDE LINEBACKER • 6'4" • 257 LBS • COLLEGE: TEXAS
ACQUIRED: UNRESTRICTED FREE AGENT (WASHINGTON) - 2015
NFL EXPERIENCE (NFL/TITANS): 8/2 • HOMETOWN: HOUSTON, TEXAS
GAMES PLAYED/GAMES STARTED: 91/91 (PLAYOFFS: 0/0)





Captain: 2015, 2016



Pro Bowl: 2009, 2010, 2013

PRO: The Titans entered the 2015 NFL free agency period looking to add pass rushing talent from the outside linebacker spot in their 3-4 defensive alignment. The club found just that when they signed three-time Pro Bowler Brian Orakpo as an unrestricted free agent on March 13, 2015. The 6-foot-4-inch, 257-pounder arrived in Tennessee having registered 40 career sacks and 156 quarterback pressures in six seasons (2009-14) with the Washington Redskins. In his first campaign with the Titans, he tied for the team lead with seven sacks and led the squad with 12 tackles for loss and 37 quarterback pressures. The University of Texas product was originally drafted by the Redskins in the first round (13th overall) of the 2009 NFL Draft.

#### **CAREER HIGHLIGHTS:**

- In 2015, Orakpo started all 16 games in his first season with the Titans and tied for the team lead with seven sacks. He also led the squad with 12 tackles for loss and 37 quarterback pressures.
- In 2013, Orakpo earned his third career Pro Bowl berth after leading the Redskins with 10 sacks.
- Orakpo led or tied for the team lead in sacks in each of his first three seasons with the Redskins.
- In 2009, Orakpo was selected to his second consecutive Pro Bowl after leading the squad with 8.5 sacks.
- In 2009, Orakpo earned a Pro Bowl berth and was named to the PFW/ PFWA All-Rookie Team after setting a Redskins rookie record and leading all NFL rookies with 11 sacks.

#### **TITANS TIDBITS:**

- Orakpo annually hosts The Brian Orakpo Leukemia Golf Classic to raise money for the National Capital Area Chapter of the Leukemia and Lymphoma Society.
- Orakpo is a good friend with former Titans safety Michael Griffin. The two played together for three seasons at the University of Texas and Griffin was an integral part in helping recruit Orakpo to Nashville.

#### **CAREER TRANSACTIONS:**

- The Houston, Texas, native was selected by the Washington Redskins in the first round (13th overall) of the 2009 NFL Draft.
- Signed by the Redskins as their franchise player on March 27, 2014.
- Signed by the Titans as an unrestricted free agent on March 13, 2015.

#### **SEASON RECAPS:**

2016 (4/4 - Tennessee): Leads the team and ranks tied for third in the NFL with four sacks. Leads the team with 11 quarterback pressures. Has led the team in sacks three times in 2016 (at DET, vs. OAK, at HOU). Has led the team in tackles for loss once in 2016 (at DET). Has led or tied for the team lead in quarterback pressures three times in 2016 (at DET, vs. OAK, at HOU).

- Against Minnesota (9/11), started at outside linebacker.
- At Detroit (9/18), started at outside linebacker and posted five tackles, including two sacks, a team-high four quarterback pressures and two stops for loss. Dropped Matthew Stafford for a one-yard sack early in the third quarter. Came off the edge and sacked Stafford for a nine-yard loss during the Lions' final drive in the fourth quarter.
- Against Oakland (9/25), started at outside linebacker and tallied two tackles, including a sack and a team-best three quarterback pressures. Ended a Raiders' drive by dropping Derek Carr for a four-yard sack on third-and-nine late in the third quarter.
- At Houston (10/2), started at outside linebacker and recorded four tackles, a sack, four quarterback pressures and a pass defensed. Combined with

Al Woods to stop Lamar Miller for no gain on a rush off left tackle in the first quarter. Sacked Brock Osweiler for a 10-yard loss in the first quarter. Broke up a pass intended for DeAndre Hopkins in the second quarter.

2015 (16/16 - Tennessee): Started all 16 games at outside linebacker in his first season with the Titans and tied for the team lead with seven sacks. Led the squad with 12 tackles for loss and 37 quarterback pressures. Registered 64 tackles, five passes defensed, a forced fumble and a blocked field goal. With his sack at Jacksonville (11/19/15), tied a career high with his fourth consecutive game with at least one sack. Led or tied for the team lead in sacks five times in 2015 (vs. MIA, at HOU, at NO, vs. CAR, at JAX). Led or tied for the team lead in quarterback pressures 11 times in 2015 (at TB, at CLE, vs. MIA, vs. ATL, at HOU, at NO, at JAX, vs. JAX, at NE, vs. HOU, at IND). Led or tied for the team lead in tackles for loss four times in 2015 (vs. IND, at NO, vs. OAK, at IND). Tied for the team lead in passes defensed four times in 2015 (at HOU, at NO, at JAX, vs. HOU).

- At Tampa Bay (9/13), started at outside linebacker in his Titans debut and led the team with four quarterback pressures. Collected a tackle.
- Against Indianapolis (9/27), started at outside linebacker and totaled a sack, a tackle for loss and a quarterback pressure. Halted a Colts drive and registered his first sack with the Titans by dropping Andrew Luck for a six-yard loss on third-and-three in the second quarter.
- Against Miami (10/18), started at outside linebacker and tallied five tackles, including a sack, a stop for loss and a quarterback pressure.
   Ended a Dolphins' drive by sacking Ryan Tannehill for a two-yard loss on third-and-eight late in the third quarter.
- Against Atlanta (10/25), started at outside linebacker and amassed five tackles and three quarterback pressures.
- At Houston (11/1), started at outside linebacker and registered three tackles, including a sack, two tackles for loss, three quarterback pressures and a pass defensed. Stuffed Chris Polk for no gain on a rush off right end in the second quarter. Dropped Brian Hoyer for a seven-yard sack late in the second quarter. Ended a Texans' drive by breaking up a pass intended for Garrett Graham on third-and-eight in the final stanza.
- At New Orleans (11/8), started at outside linebacker and totaled five tackles, including two sacks, two tackles for loss, five quarterback pressures and a pass defensed. Broke up a pass intended for Willie Snead in the first quarter. Dropped Drew Brees for a four-yard sack in the second quarter. Sacked Brees for an eight-yard loss late in the fourth quarter. Deflected Kai Forbath's potential 46-yard game-winning field goal with less than a minute to play in the fourth quarter.
- Against Carolina (11/15), started at outside linebacker and tallied six tackles, including a sack, a stop for loss and a quarterback pressure.
   Teamed with Daimion Stafford to stuff Greg Olsen for a six-yard loss on a short pass in the second quarter. Ended a Panthers' drive by sacking Cam Newton for a six-yard loss on third-and-18 early in the third quarter.
- At Jacksonville (11/19), started at outside linebacker and collected four tackles, a sack, a forced fumble, a team-best four quarterback pressures, a stop for loss and a pass defensed. Knocked down a pass intended for Julius Thomas on the Jaguars' first play from scrimmage. Forced a Blake Bortles fumble on a third-and-one rush that was recovered by David Bass at the Titans' 45-yard line in the second stanza. Made the Jaguars attempt a field goal by sacking Bortles for a nine-yard loss on third-and-three in the second quarter. With his sack, he tied a career high with his fourth consecutive game with at least one sack.
- At Indianapolis (1/3), started at outside linebacker and recorded four tackles with a team-high five quarterback pressures and a stop for loss. Stuffed Frank Gore for a one-yard loss on a rush up the middle in the first quarter. Teamed with Coty Sensabaugh to stuff Trey Williams for no gain

on a rush off right end in the fourth quarter.

**2014 (7/7 - Washington):** Started seven games and made 28 tackles, a half sack, nine quarterback pressures, a tackle for loss and a pass defensed prior to being placed on injured reserve on Oct. 21, 2014.

• Against Seattle (10/6), tied a career high with eight tackles.

**2013 (15/15 - Washington):** Started 15 games one season removed from injury, earning his third career Pro Bowl berth after leading the team with 10.0 sacks. Also added the first interception and first touchdown of his career. Was inactive for one game.

- At Green Bay (9/15), registered five tackles with one sack, pushing him past the 30-sack milestone for his career.
- At Oakland (9/29), posted four tackles, two passes defensed and two sacks.
- Against Chicago (10/20), collected four tackles and added the first interception of his career, which he returned 29 yards for his first career touchdown. The pick was the first of his life at any level.
- At Denver (10/27), recovered a Peyton Manning fumble to set up a Redskins touchdown.
- At Philadelphia (11/17), posted five tackles, including 1.5 sacks.
- Against N.Y. Giants (12/1), notched six tackles and two sacks.
- At Atlanta (12/15), tallied a team-high eight tackles, including 1.5 sacks and a fumble recovery.

**2012 (2/2 - Washington):** Started two games before suffering a seasonending injury to his pectoral. Posted eight tackles, including a sack, three quarterback pressures, a tackle for loss, a forced fumble and three passes defensed. Placed on injured reserve on Sept. 18, 2012.

- At New Orleans (9/9), produced two solo tackles and three passes defensed in a season-opening win.
- At St. Louis (9/16), registered three tackles and a strip-sack before leaving the game with an injury.

**2011 (16/16 - Washington):** Started all 16 games and notched nine sacks, which led the team for the third consecutive season. Finished with 66 tackles, 35 quarterback pressures, seven tackles for loss, five passes defensed and three forced fumbles.

- Against Arizona (9/18), finished with one solo tackle, one sack and a forced fumble
- At St. Louis (10/2), earned NFC Defensive Player of the Week honors after recording five tackles, 2.5 sacks and one forced fumble.
- At Carolina (10/23), recorded seven tackles and one sack.
- Against San Francisco (11/6), posted five tackles and one sack.
- At Seattle (11/27), notched four tackles, one sack and one pass defensed.
- At N.Y. Giants (12/18), tallied two tackles, one sack and one pass defensed.

**2010 (15/15 - Washington):** Started 15 games in his second campaign and amassed 78 tackles, a team-best 8.5 sacks, 47 quarterback pressures, nine tackles for loss and one forced fumble. Named to his second Pro Bowl. Was inactive for one contest.

- Against Dallas (9/12), recorded two tackles, as well as three quarterback pressures. Forced a holding penalty which negated what would have been the game tying touchdown with time expiring in the fourth quarter.
- Against Houston (9/19), totaled six tackles and a sack. His sack of quarterback Matt Schaub marked the 12th of his career.
- At St. Louis (9/26), had seven tackles and one sack.
- Against Green Bay (10/10), collected five tackles and two sacks.
- Against Indianapolis (10/17), totaled three tackles, one sack, four quarterback pressures and one forced fumble.
- At Chicago (10/24), registered six tackles, two sacks and three quarterback pressures. It marked the third consecutive game in which he recorded a sack, the first time in his career he accomplished the feat.
- Against Philadelphia (11/15), posted nine tackles and half a sack.
- Against Minnesota (11/28), amassed six tackles and one sack.

**2009** (16/16 - Washington): Started all 16 regular season games and totaled 61 tackles, 11 sacks, 13 tackles for loss and 20 quarterback pressures. Named to the Pro Bowl and finished fourth in balloting for the Associated Press Defensive Rookie of the Year award. Set a Redskins rookie record for sacks (11), surpassing the previous high of six shared by Dean Hamel (1985) and Andre Collins (1990). Led all NFL rookies, finished tied for fourth in the NFC and tied for seventh in the NFL with 11 sacks. Became the first Redskins rookie to have at least a half-sack in four

straight games.

- Against Detroit (9/27), recorded his first career sack.
- At Atlanta (11/8), posted two sacks, marking the first multi-sack game of his career.
- At Oakland (12/23), tied a Redskins record with a career-high four sacks and became the first NFL rookie to record four sacks in a game since Cornelius Bennett on Dec. 27, 1987.

#### **COLLEGE:**

- Won the Nagurski Trophy (nation's top defensive player), Lombardi Award (nation's top lineman), Hendricks Award (nation's top defensive end) and was a finalist for the Lott Trophy (defensive IMPACT player of the year) in 2008.
- Was a unanimous first-team All-America selection by the American Football Coaches Association, Associated Press, Football Writers Association of America, Sporting News and Walter Camp Football Foundation.
- Was the consensus Big 12 Defensive Player of the Year and unanimous first-team All-Big 12 selection.
- Posted 132 career tackles, 22 sacks (tied for 10th on Texas' all-time list), 38 tackles for a loss, 62 pressures, six passes defensed, six forced fumbles and one fumble recovery during his career.
- As a senior (2008), posted 42 tackles and led the team with 11.5 sacks (sixth in NCAA), 19 tackles for loss (tied for seventh NCAA), 30 pressures and four forced fumbles (tied-12th NCAA).
- As a junior (2007), appeared in nine games, starting eight, and tallied 37 tackles, nine tackles for loss, 5.5 sacks, 12 pressures, two passes defensed and a forced fumble.
- As a sophomore (2006), played in all 13 games, recording 26 tackles, six tackles for loss, 4.5 sacks and two passes defensed.
- As a redshirt freshman (2005), was named Defensive Freshman of the Year and first-team Freshman All-America by *The Sporting News*. Earned Big 12 Defensive Freshman of the Year from the league's coaches and *The Sporting News* after recording 27 tackles and four tackles for loss.
- Graduated from Texas with a degree in youth and community studies in May 2009.

- Married to Bitura, and the couple has one son, Brian Jr., and one daughter, Brianna.
- Played for Lamar (Texas) High School and was a three-year letterman and starter at defensive end as a sophomore, junior and senior. Was a two-time first-team all-district selection and was part of a Lamar squad that posted at least nine victories all three years (29-8 record).
- Posted 36 tackles, 12 tackles for loss and nine sacks and was tabbed second-team All-Greater Houston and first-team all-district 18-5A as a junior and senior.
- Also played high school basketball during his freshman through junior years.
- Was a member of University of Texas' Athletic Director's Honor Roll (Spring 2008) and was a prep honor roll student who posted better than a 3.0 GPA.
- Has a brother, Michael, who played collegiately at Colorado State and Texas State, and a sister, Jennifer.
- Follow Orakpo on Twitter at @rak98.
- Born Brian Ndubisi Orakpo on July 31, 1986 in Houston, Texas.

BRIAN ORAKPO'S	GAME-BY-GAME
2009 Washington Redskins	2013 Washington Redskins
Date Opp W/L P/S Tot Solo Asst Sk - Yds QBP TFL Int - Yds -TD PD FF FR - Yds SpT	Date Opp W/L P/S Tot Solo Asst Sk - Yds QBP TFL Int- Yds -TD PD FF FR - Yds SpT
Sept 13 @ NYG L S 2 2 0 0.0 0.0 NA NA 0 0 0 0 0 0 0	Sept 9 Phi L S 3 2 1 0.0 0.0 NA NA 0 0 0 0 0 0 0
Sept 20 StL W S 1 0 1 0.0 0.0 NA NA 0 0 0 0 0 0 0 0	Sept 15 @ GB L S 5 5 0 1.0 12.0 NA NA 0 0 0 0 0 0 0 0
Sept 27 @ Det L S	Sept 22 Det L S 6 3 3 0.0 0.0 NA NA 0 0 0 1 0 0 0 0 Cont 20 @ Ook W S 6 3 3 3 0.0 10.0 NA NA 0 0 0 0 1 0 0 0 0 0
Oct 11 @ Car L S 5 1 4 0.5 4.0 NA NA 0 0 0 0 0 0 0 0	Sept 29 @ Oak W S 6 3 3 2.0 10.0 NA NA 0 0 0 1 0 0 0 0 OCt 13 @ Dal L S 3 1 2 0.0 0.0 NA NA 0 0 0 0 0 0 0 0 0
Oct 18 KC L S 6 4 2 1.0 6.0 NA NA 0 0 0 0 0 0 0	Oct 20 Chi W S 3 2 1 0.0 0.0 NA NA 1 29 1 1 0 0 0 0
Oct 26 Phi L S 2 0 2 0.0 0.0 NA NA 0 0 0 0 0 0 0	Oct 27 @ Den L S 2 0 2 0.0 0.0 NA NA 0 0 0 1 0 1 0 0
Nov 8 @ Atl L S	Nov 3 SD W S 5 3 2 0.0 0.0 NA NA 0 0 0 0 0 0 0 0
Nov 15 Den W S 6 5 1 1.5 14.0 NA NA 0 0 0 0 0 0 0 0 0 Nov 22 @ Dal L S 4 1 3 0.0 0.0 NA NA 0 0 0 0 0 0 0 0 0	Nov 7 @ Min L S 3 2 1 1.0 5.0 NA NA 0 0 0 0 0 0 0 0 Nov 17 @ Phi L S 6 5 1 1.5 9.0 NA NA 0 0 0 0 0 0 0 0
Nov 29 @ Phi L S 3 3 0 0.0 0.0 NA NA 0 0 0 1 0 0 0 0	Nov 25 SF L S 5 4 1 1.0 4.0 NA NA 0 0 0 1 0 0 0 0
Dec 6 NO L S 3 2 1 0.0 0.0 NA NA 0 0 0 0 0 0 0	Dec1 NYG L S 6 4 2 2.0 17.0 NA NA 0 0 0 0 0 0 0
Dec 13 @ Oak W S 6 5 1 4.0 44.0 NA NA 0 0 0 0 1 0 0 0	Dec 8 KC L S 7 4 3 0.0 0.0 NA NA 0 0 0 0 0 0 0 0
Dec 21 NYG L S 1 1 0 0.0 0.0 NA NA 0 0 0 0 0 0 0 0 Dec 27 Dal L S 3 2 1 0.0 0.0 NA NA 0 0 0 0 0 0 0 0	Dec 15 @ Atl L S 8 7 1 1.5 10.0 NA NA 0 0 0 0 0 1 0 0 Dec 22 Dal L S 2 2 0 0.0 0.0 NA NA 0 0 0 0 0 0 0 0
Jan 3 @ SD L S 2 2 0 0.0 0.0 NA NA 0 0 0 0 0 0 0	Dec 29 @ NYG L IA
Totals 4-12 16/16 61 40 21 11.0 83.5 20 13 0 0 0 1 1 0 0 0	Totals 3-13 15/15 70 47 23 10.0 67.0 42 15 1 29 1 5 0 2 0 0
2010 Washington Bodskins	2044 Washington Dadalina
2010 Washington Redskins  Date Opp W/L P/S Tot Solo Asst Sk - Yds QBP TFL Int- Yds -TD PD FF FR- Yds SpT	2014 Washington Redskins Date Opp W/L P/S Tot Solo Asst Sk - Yds QBP TFL Int- Yds-TD PD FF FR- Yds SpT
Sept 12 Dal W S 2 2 0 0.0 0.0 NA NA 0 0 0 1 0 0 0 0	Sept 7 @ Hou L S 6 1 5 0.0 0.0 NA NA 0 0 0 0 0 0 0 0
Sept 19 Hou L S 6 6 0 1.0 3.0 NA NA 0 0 0 1 0 0 0	Sept 14 Jax W S 4 2 2 0.5 5.5 NA NA 0 0 0 0 0 0 0
Sept 26 @ StL L S 7 6 1 1.0 3.0 NA NA 0 0 0 0 0 0 0 0	Sept 21 @ Phi L S 3 3 0 0.0 0.0 NA NA 0 0 0 0 0 0 0
Oct 3 @ Phi W S 6 6 6 0 0.0 0.0 NA NA 0 0 0 0 0 0 0 0 0 Oct 10 GB W S 5 5 0 2.0 12.0 NA NA 0 0 0 0 0 0 0 0	Sept 25         NYG         L         S         2         2         0         0.0         0.0         NA         NA         0         0         0         0         0         0         0           Oct 6         Sea         L         S         7         5         2         0.0         0.0         NA         NA         0         0         0         0         0         0         0         0         0         0         0         0         0         0         0         0         0         0         0         0         0         0         0         0         0         0         0         0         0         0         0         0         0         0         0         0         0         0         0         0         0         0         0         0         0         0         0         0         0         0         0         0         0         0         0         0         0         0         0         0         0         0         0         0         0         0         0         0         0         0         0         0         0         0         0         0<
Oct 17 Ind L S 3 3 0 1.0 8.0 NA NA 0 0 0 0 1 0 0 0	Oct 12 @ Ari L S 4 3 1 0.0 0.0 NA NA 0 0 0 1 0 0 0 0
Oct 24 @ Chi W S 6 5 1 2.0 9.0 NA NA 0 0 0 0 0 0 0	Oct 19 Ten W S 2 2 0 0.0 0.0 NA NA 0 0 0 0 0 0 0
Oct 31 @ Det L S 6 3 3 0.0 0.0 NA NA 0 0 0 0 0 0 0	Oct 27 @ Dal W Placed on injured reserve on Oct. 21, 2014
Nov 15 Phi L S 9 6 3 0.5 0.5 NA NA 0 0 0 0 0 0 0 0 Nov 21 @ Ten W S 7 6 1 0.0 0.0 NA NA 0 0 0 0 0 0 0 0	Totals 2-5 7/7 28 18 10 0.5 5.5 9 1 0 0 0 1 0 0 0 0
Nov 28 Min L S 6 6 0 1.0 4.0 NA NA 0 0 0 0 0 0 0	2015 Tennessee Titans
Dec 5 @ NYG L S 6 4 2 0.0 0.0 NA NA 0 0 0 0 0 0 0	Date Opp W/L P/S Tot Solo Asst Sk - Yds QBP TFL Int- Yds -TD PD FF FR - Yds SpT
Dec 12 TB L S 3 1 2 0.0 0.0 NA NA 0 0 0 0 0 0 0 0	Sept 13 @ TB W S 1 1 0 0.0 0.0 4 0 0 0 0 0 0 0 0
Dec 19 @ Dal L S 2 0 2 0.0 0.0 NA NA 0 0 0 0 0 0 0 0 Dec 26 @ Jax W IA	Sept 20         @ Cle         L         S         5         4         1         0.0         0.0         2         1         0         0         0         0         0         0         0         0         0         0         0         0         0         0         0         0         0         0         0         0         0         0         0         0         0         0         0         0         0         0         0         0         0         0         0         0         0         0         0         0         0         0         0         0         0         0         0         0         0         0         0         0         0         0         0         0         0         0         0         0         0         0         0         0         0         0         0         0         0         0         0         0         0         0         0         0         0         0         0         0         0         0         0         0         0         0         0         0         0         0         0         0         0         0         0
Jan 2 NYG L S 4 3 1 0.0 0.0 NA NA 0 0 0 0 0 0 0	Oct 11 Buf L S 1 1 0 0.0 0.0 0 0 0 0 0 0 0 0 0
Totals 6-10 15/15 78 62 16 8.5 39.5 47 9 0 0 0 2 1 0 0 0	Oct 18 Mia L S 5 4 1 1.0 2.0 1 1 0 0 0 0 0 0 0
2011 Washington Redskins	Oct 25 Atl L S 5 4 1 0.0 0.0 3 0 0 0 0 0 0 0 0
Date Opp W/L P/S Tot Solo Asst Sk - Yds QBP TFL Int- Yds -TD PD FF FR- Yds SpT	Nov1 @ Hou L S 3 2 1 1.0 7.0 3 2 0 0 0 1 0 0 0 0 Nov8 @ NO W S 5 3 2 2.0 12.0 5 2 0 0 0 1 0 0 0 0
Sept 11 NYG W S 3 2 1 0.0 0.0 NA NA 0 0 0 0 0 0 0 0	Nov 15 Car L S 6 5 1 1.0 6.0 1 1 0 0 0 0 0 0 0
Sept 18 Ari W S 1 1 0 1.0 8.0 NA NA 0 0 0 1 1 0 0 0	Nov 19 @ Jax L S 4 2 2 1.0 9.0 4 1 0 0 0 1 1 0 0 0
Sept 26 @ Dal L S 2 2 0 0.0 0.0 NA NA 0 0 0 0 0 0 0 0 0 0 0 0 0 0 0 0	Nov 29 Oak L S 6 4 2 0.0 0.0 0 1 0 0 0 0 0 0 0
Oct 16 Phi L S 6 3 3 0.0 0.0 NA NA 0 0 0 1 0 0 0 0	Dec 6 Jax W S 5 4 1 0.0 0.0 2 0 0 0 0 1 0 0 0 Dec 13 @ NYJ L S 3 0 3 0.0 0.0 0 0 0 0 0 0 0 0 0 0
Oct 23 @ Car L S 7 3 4 1.0 7.0 NA NA 0 0 0 0 0 0 0	Dec 20 @ NE L S 5 4 1 0.0 0.0 3 1 0 0 0 0 0 0 0
Oct 30 @ Buf L S 6 4 2 0.0 0.0 NA NA 0 0 0 0 1 0 0	Dec 27 Hou L S 5 3 2 0.0 0.0 3 0 0 0 1 0 0 0 0
Nov 6 SF L S 5 4 1 1.0 5.0 NA NA 0 0 0 0 0 0 0 0 0 Nov 13 @ Mia L S 2 2 0 0.0 0.0 NA NA 0 0 0 0 0 0 0 0 0	Jan 3 @ Ind L S 4 2 2 0.0 0.0 5 1 0 0 0 0 0 0 0 0 0 Table 1 1 1 1 1 1 1 1 1 1 1 1 1 1 1 1 1 1 1
Nov 20 Dal L S 6 4 2 0.0 0.0 NA NA 0 0 0 0 0 0 0 0	Totals 3-13 16/16 64 44 20 7.0 42.0 37 12 0 0 0 5 1 0 0 0
Nov 27 @ Sea W S 4 3 1 0.5 4.5 NA NA 0 0 0 1 0 0 0	2016 Tennessee Titans
Dec 4 NYJ L S 4 3 1 0.0 0.0 NA NA 0 0 0 1 0 0 0 0	Date Opp W/L P/S Tot Solo Asst Sk - Yds QBP TFL Int - Yds -TD PD FF FR - Yds SpT
Dec 11 NE L S 1 1 0 0.0 0.0 NA NA 0 0 0 0 0 0 0 0 Dec 18 @ NYG W S 2 0 2 1.0 3.0 NA NA 0 0 0 1 0 0 0 0	Sept 11         Min         L         S         O         O         O         O         O         O         O         O         O         O         O         O         O         O         O         O         O         O         O         O         O         O         O         O         O         O         O         O         O         O         O         O         O         O         O         O         O         O         O         O         O         O         O         O         O         O         O         O         O         O         O         O         O         O         O         O         O         O         O         O         O         O         O         O         O         O         O         O         O         O         O         O         O         O         O         O         O         O         O         O         O         O         O         O         O         O         O         O         O         O         O         O         O         O         O         O         O         O         O         O         O         O         O
Dec 24 Min L S 9 3 6 0.0 0.0 NA NA 0 0 0 0 0 0 0 0	Sept 25 Oak L S 2 2 0 1.0 4.0 3 0 0 0 0 0 0 0 0 0
Jan 1 @ Phi L S 3 1 2 2.0 20.0 NA NA 0 0 0 0 1 0 0 0	Oct 2 @ Hou L S 4 1 3 1.0 10.0 4 0 0 0 1 0 0 0 0
Totals 5-11 16/16 66 40 26 9.0 60.5 35 7 0 0 0 5 3 1 0 0	Oct 9 @ Mia
2012 Washington Redskins	Oct 16 Cle Oct 23 Ind
Date Opp W/L P/S Tot Solo Asst Sk - Yds QBP TFL Int - Yds -TD PD FF FR - Yds SpT	Oct 27 Jax
Sept 9 @ NO W S 3 2 1 0.0 0.0 NA NA 0 0 0 3 0 0 0 0	Nov 6 @ SD
Sept 16         @ StL         L         S         5         4         1         1.0         2.0         NA         NA         0         0         0         1         0         0         0         0         1         0         0         0         0         0         0         0         0         0         0         0         0         0         0         0         0         0         0         0         0         0         0         0         0         0         0         0         0         0         0         0         0         0         0         0         0         0         0         0         0         0         0         0         0         0         0         0         0         0         0         0         0         0         0         0         0         0         0         0         0         0         0         0         0         0         0         0         0         0         0         0         0         0         0         0         0         0         0         0         0         0         0         0         0         0         0	Nov 13 GB
Totals 1-2 2/2 8 6 2 1.0 2.0 3 1 0 0 0 3 1 0 0 0	Nov 20 @ Ind Nov 27 @ Chi
	Dec 11 Den
	Dec 18 @ KC
	Dec 24 @ Jax
	Jan 1 Hou  Totals 1-3 4/4 11 7 4 4.0 24.0 11 2 0 0 0 1 0 0 0 0
'	

					BRI	AN C	)RA	KPO	'5 N	FL S	TAT		CS						
REGU	LAR SEASON			TAC	KLES						INT	ERCE	PTIOI	NS		FUN	/IBLES	S	
Year	Team	GP	GS	Tot	Solo	Asst	Sk	Yds	QBP	TFL	No	Yds	Lg	TD	PD	FF	FR	Yds	SpT
2009	Washington	16	16	61	40	21	11.0	83.5	20	13	0	0	0	0	1	1	0	0	0
2010	Washington	15	15	78	62	16	8.5	39.5	47	9	0	0	0	0	2	1	0	0	0
2011	Washington	16	16	66	40	26	9.0	60.5	35	7	0	0	0	0	5	3	1	0	0
2012	Washington	2	2	8	6	2	1.0	2.0	3	1	0	0	0	0	3	1	0	0	0
2013	Washington	15	15	70	47	23	10.0	67.0	42	15	1	29	29t	1	5	0	2	0	0
2014	Washington	7	7	28	18	10	0.5	5.5	9	1	0	0	0	0	1	0	0	0	0
2015	Tennessee	16	16	64	44	20	7.0	42.0	37	12	0	0	0	0	5	1	0	0	0
<u>2016</u>	Tennessee	4	4	11	7	4	4.0	24.0	11	2	0	0	0	0	1	0	0	0	0_
NFL T	otals	91	91	386	264	122	51.0	324.0	204	60	1	29	29t	1	23	7	3	0	0

Tackles - 8 (Three times, last vs. Seattle 10/06/14)

Sacks - 4 at Oakland (12/13/09)

Interceptions - 1 vs. Chicago (10/20/13)

Forced Fumble - 1 (Seven times, last at Jacksonville 11/19/15)

Fumble Recovery - 1 (Three times, last at Atlanta 12/15/13)

Passes Defensed - 3 at New Orleans (9/9/12)

# **Additional Statistics**

Touchdowns - 1 - 29-yard interception return vs. Chicago (10/20/13)

Blocked Field Goal - 1 vs. N.Y. Giants (9/11/11), 1 at New Orleans (11/8/15)





PRO: The Titans clamied Nate Palmer off waivers during the 2016 offseason to bring experience and versatility to the linebacker position. The 6-foot-2-inch, 248-pounder spent his first three NFL seasons with the Green Bay Packers. The Illinois State product played in 24 games with 12 starts from 2013-15, while missing the entirety of his second season with an injury. Palmer has played both inside and outside linebacker during his NFL career and brings great flexibility to the linebacker corps.

#### **CAREER HIGHLIGHTS:**

 In 2015, played in a career-best 16 games with 10 starts for Green Bay and collected career-highs with 80 tackles, a sack, two quarterback pressures and three passes defensed.

#### **TITANS TIDBITS:**

- Palmer was the high school basketball teammate of current N.Y. Knicks point guard Derrick Rose for two seasons.
- Palmer names his father, Nathan Sr., as the biggest influence on him as he never made excuses and successfully started his own trucking business in Chicago.
- During college, Palmer held summer jobs at the Boys and Girls Club in Champaign and later as a busboy and food expediter at the Bloomington (III.) Country Club.

#### **CAREER TRANSACTIONS:**

- The Chicago, Ill., native was originally selected by the Green Bay Packers in the sixth round (193rd overall) of the 2013 NFL Draft.
- Released by the Packers April 8, 2016.
- Claimed off waivers by the Titans from the Packers on April 11, 2016.

#### **SEASON RECAPS:**

**2016 (3/0 - Tennessee):** Has tied for the team lead in special teams tackles once in 2016 (at DET).

- Against Minnesota (9/11), made his Titans debut as a reserve on special teams.
- At Detroit (9/18), played as a reserve on special teams and tied for the team lead with two special teams tackles.
- Against Oakland (9/25), saw action as a reserve on special teams and tallied a tackle on coverage units.
- At Houston (10/2), was inactive.

**2015** (16/10, 2/0 - Green Bay): Played in all 16 games with 10 starts at linebacker and finished third on the team with 80 tackles and added a sack, two quarterback pressures and three passes defensed. Added four tackles on special teams. Appeared in both postseason contests.

- At Chicago (9/13), saw significant action as a reserve and finished second on the team with nine tackles and a pass defensed.
- Against Seattle (9/20), made the first start of his career on the inside, and led the linebackers with six tackles and a pass defensed.
- At San Francisco (10/4), started and led the linebackers with six tackles and a pass defensed.
- Against San Diego (10/18), started and finished with a team-leading and career-high 13 tackles. Added a quarterback pressure and helped limit the Chargers to just 60 yards rushing on 21 carries.
- Against Detroit (11/15), started at linebacker and registered 11 tackles, including a stop of fullback Michael Burton for no gain on a third-and-one in the fourth quarter to force a Detroit punt.
- At Minnesota (11/22), started and finished with five tackles and his first career sack. Midway through the second quarter, came up after initially dropping into coverage to bring down Teddy Bridgewater for a sack.

• Against Chicago (11/26), started and posted 11 tackles.

**2014 (0/0, 0/0 - Green Bay):** Spent the entire season on injured reserve after suffering a knee injury in the preseason finale. Placed on injured reserve on Aug. 30.

**2013 (8/2, 0/0 - Green Bay):** Played in eight games with two starts at outside linebacker during his rookie campaign. Posted 18 tackles and an additional tackle on special teams. Was a healthy inactive for eight games and the team's playoff contest.

- At Cincinnati (9/22), made his NFL debut on special teams, but did not record any statistics.
- Against Cleveland (10/20), made his first pro start and finished with six tackles, two pressures and a quarterback hit.
- Against Chicago (11/4), saw extended action in the second half after fellow rookie outside lienbacker Andy Mulumba left the game with an ankle injury. Registered a then career-high seven tackles and a quarterback hit.

#### COLLEGE

- Started all 24 games during his two seasons at Illinois State (2011-12) after playing his first two collegiate seasons at the University of Illinois (2009-10).
- Earned second-team All-Missouri Valley Football Conference honors at defensive end following both of his junior and senior seasons. Registered 117 tackles, including 25.5 for a loss, 17 sacks, five forced fumbles and two fumble recoveries for the Redbirds.
- Appeared in 21 games during his two seasons at Illinois, and saw time primarily on special teams for the Fighting Illini, but also registered nine tackles as a reserve defensive end.
- As a senior (2012), earned second-team All-MVFC honors for the second consecutive season after starting all 13 games and collecting career highs with 71 tackles and 15½ tackles for a loss. Added 7.5 sacks, three forced fumbles, a fumble recovery and a pass defensed.
- Was selected to play in the NFL Players Association Collegiate Bowl following the season, becoming the 15th Illinois State player to be chosen for a postseason all-star game and the first since 2008.
- As a junior (2011), started all 11 games and earning second-team All-MVFC honors after leading the conference with a career-best 9.5 sacks.
   Also posted 46 tackles, including 10.5 stops for a loss, two forced fumbles, a fumble recovery for a touchdown and a pass defensed. Was also named to the MVFC All-Newcomer team as one of the lynchpins on a Redbirds defense that ranked No. 1 in the conference in yards allowed per game.
- As a sophomore (2010), appeared in nine games as a reserve linebacker for the Illini, seeing most of his playing time come on special teams. Tallied six tackles on defense.
- As a redshirt freshman (2009), appeared in all 12 games, playing predominantly on special teams, but also sparingly on defense, where he recorded three assisted tackles. Also earned Academic All-Big Ten honors.
- Earned his degree in health science from Illinois State.

- Was a four-sport letterman at Simeon (Chicago, III.) High School and was named to the 2007 All-Public League team by the Chicago Sun-Times and the special mention all-state team by the Champaign News-Gazette following his senior season.
- Earned All-American acclaim from both SuperPrep and PrepStar after seeing action at defensive end, tight end, linebacker and offensive line during his high school career.
- Recorded 128 tackles and 18 sacks on defense, and 10 catches for 250

yards and a touchdown on offense.

• Also lettered two years each in baseball, track and field, and basketball.

Passes Defensed - 1 (Three times, last at San Francisco (10/4/15)

- Follow Palmer on Twitter at @natep4.
- Born Nathan Palmer Jr. on Sept. 23, 1989 in Chicago, III.

										I	A	TE		PA	L	M	Ξ	R'S	GAI	ME-	В	Y-G	A	MI	Ε												
2013 Gre	en Bay I	Packer	'S																Nov 1	@ Den	L	S	8	6	2	0.0	0.0	NA	NA	0	0	0	0	0	0	0 (	0
Date	Opp	W/L	P/S	Tot S	olo A	Asst	Sk	- Yds	QBP	TFL	Int-	Yds -	TD	PD	FF I	FR - Y	ds S	SpT	Nov 8	@ Car	L	S	2	0	2	0.0	0.0	NA	NA	0	0	0	0	0	0	0 '	1
Sept 8	@ SF	L	IA																Nov 15	Det	L	S	11	6	5	0.0	0.0	NA	NA	0	0	0	0	0	0	0 (	0
Sept 15	Was	W	IA																Nov 22	@ Min	W	S	5	4	1	1.0	0.0	NA	NA	0	0	0	0	0	0	0 (	0
Sept 22	@ Cin	L	р	0	0	0	0.0	0.0	NA	NA	0	0	0	0	0	0	0	0	Nov 26	Chi	L	S	11	8	3	0.0	0.0	NA	NA	0	0	0	0	0	0	0 (	0
Oct 6	Det	W	ΙÀ																Dec 3	@ Det	W	р	0	0	0	0.0	0.0	NA	NA	0	0	0	0	0	0	0 (	0
Oct 13	@ Bal	W	р	0	0	0	0.0	0.0	NA	NA	0	0	0	0	0	0	0	0	Dec 13	Dal	W	p	0	0	0	0.0	0.0	NA	NA	0	0	0	0	0	0	0 (	0
Oct 20	Cle	W	S	6	3	3	0.0	0.0	NA	NA	0	0	0	0	0	0	0	0	Dec 20	@ Oak	W	D	0	0	0	0.0	0.0	NA	NA	0	0	0	0	0	0	0 .	1
Oct 27	@ Min	W	S	1	0	1	0.0	0.0	NA	NA	0	0	0	0	0	0	0	0	Dec 27	@ Ari	L	D	0	0	0	0.0	0.0	NA	NA	0	0	0	0	0	0	0 (	0
Nov 4	Chi	L	D	7	6	1	0.0	0.0	NA	NA	0	0	0	0	0	0	0	0	Jan 3	Min	L	D	0	0	0	0.0	0.0	NA	NA	0	0	0	0	0	0	0	1
Nov 10	Phi	L	D	3	3	0	0.0	0.0	NA	NA	0	0	0	0	0	0	0	0	Totals		10-6	16/10	80	55	25	1.0	0.0	NA	NA	0	0	0	3	0	0	0 4	4
Nov 17	@ NYG	Ĺ	D	1	0	1	0.0	0.0	NA	NA	0	0	0	0	0	0	0	1	Playoffs																		
Nov 24	Min	Т	ΙÀ																Jan 10	@ Was	W	р	0	0	0	0.0	0.0	NA	NA	0	0	0	0	0	0	0 (	0
Nov 28	@ Det	Ĺ	IA																Jan 16	@ Ari	L	D	0	0	0	0.0	0.0	NA	NA	0	0	0	0	0	0	0 (	
Dec 8	Atl	W	IA																Totals		1-1	2/0	0	0	0	0.0	0.0	NA	NA	0	0	0				0 (	
Dec 15	@ Dal	W																					•	•	٠	•.•	•.•			٠	•	•	•	•	•		•
Dec 22	Pit	Ľ																	2016 Ten	nessee '	Titans																
Dec 29	@ Chi	W	D	0	0	0	0.0	0.0	NA	NA	0	0	0	0	0	0	0	0	Date	qqO			Tot S	olo A	sst	Sk	- Yds	QBP	TFL	Int-	Yds -	TD	PD F	FF F	R - Yd	s Sp	Т
Totals		8-7-1	8/2	_	12	6	0.0	0.0	NA	NA	0	0	0	0	0	0	0	0		Min	L	р	0	0	0	0.0	0.0	0	0	0	0	0	0	0		0 (	
Playoffs		• • •				-	•••				•	-	•	•	•	•	•	•	Sept 18	@ Det	W	p	0	0	0	0.0	0.0	0	0	0	0	0	0	0	0	0 2	
	SF	L	IA																Sept 25	Oak	ï	p	0	0	0	0.0	0.0	0	0	0	0	0	0	-	-	0	
Totals	0.	0-1	0/0	0	0	0	0.0	0.0	NA	NA	0	0	0	0	0	0	0	0	Oct 2	@ Hou	Ĺ	ΙÄ	·	•	٠	0.0	0.0	·	·	·	•	•	•	•	•	•	
		• .	0,0	٠	•	•	•.•	•.•			•	•	•	•	•	•	•	٠	Oct 9	@ Mia	-																
2014 Gre	en Rav I	Packe	's																Oct 16	Cle																	
Date	Opp			Tot S	olo A	Asst	Sk	- Yds	QBP	TFL	Int -	Yds -	TD	PD	FF F	FR - Y	ds S	SnT	Oct 23	Ind																	
Duto	Орр	,_	. 70						on Au								uo c	<b>.</b>	Oct 27	Jax																	
Totals			0/0	0	0	0	0.0	0.0	0	0	0	0	0	0	0	0	0	0	Nov 6	@ SD																	
																			Nov 13	GB																	
2015 Gre	en Bay I	acke	'S																Nov 20	@ Ind																	
Date	Opp	W/L		Tot S	Solo A	Asst	Sk	- Yds	QBP	TFL	Int-	Yds -	TD	PD	FF I	FR - Y	ds S	SpT	Nov 27	@ Chi																	
Sept 13	@ Chi	W	р	9	6	3	0.0	0.0	NA	NA	0	0	0	1	0	0	0	0	Dec 11	Den																	
	Sea	W	S	6	4	2	0.0	0.0	NA	NA	0	0	0	1	0	0	0	0	Dec 18	@ KC																	
	KC	W	S	4	3	1	0.0	0.0	NA	NA	0	0	0	0	0	0	0	0	Dec 24	@ Jax																	
Oct 4	@ SF	W	S	6	5	1	0.0	0.0	NA	NA	0	0	0	1	0	0	0	1	Jan 1	Hou																	
Oct 11	StL	W	S	5	4	1	0.0	0.0	NA	NA	0	0	0	0	0	0	0	0	Totals		1-3	3/0	0	0	0	0.0	0.0	0	0	0	0	0	0	0	0	0 :	3
Oct 18	SD	W	S	13	9	4	0.0	0.0	NA	NA	0	0	0	0	0	0	0	0			. •	•,•	•	•	٠	•.•	•.•	•	•	•	•	•	•	•	-	- '	-

					NA	ΓΕ P <i>l</i>	ALM	ER'	S NF	L ST	'ATI	STIC	S						
REGU	LAR SEASON			TAC	CKLES	}					INT	ERCE	PTION	NS		FUN	/BLE	S	
Year	Team	GP	GS	Tot	Solo	Asst	Sk	Yds	QBP	TFL	No	Yds	Lg	TD	PD	FF	FR	Yds	SpT
2013	Green Bay	8	2	18	12	6	0.0	0.0	NA	NA	0	0	0	0	0	0	0	0	1
2014	Green Bay	0	0				Ir	njured	Reserv	/e									
2015	Green Bay	16	10	80	55	25	1.0	0.0	NA	NA	0	0	0	0	3	0	0	0	4
2016	Tennessee	3	0	0	0	0	0.0	0.0	0	0	0	0	0	0	0	0	0	0	3_
NFL To	otals	27	12	98	67	31	1.0	0.0	0	0	0	0	0	0	3	0	0	0	8
											_								
PLAY																			
LEAI	DFFS			TAC	KLES	;					INT	ERCE	MOITS	NS		FUN	<b>IBLE</b>	S	
Year	OFFS Team	GP	GS		_	Asst	Sk	Yds	QBP	TFL		ERCE Yds		NS TD	PD	FUN FF		S Yds	SpT
		<b>GP</b>	<b>GS</b>		_		<b>Sk</b>	<b>Yds</b> 0.0	<b>QBP</b> NA	<b>TFL</b>					<b>PD</b>			_	<b>SpT</b> 0
Year	Team			Tot	Solo	Asst	0.0	0.0		NA	No	Yds	Lg	TD		FF	FR	Yds	-
<u>Year</u> 2013	Team Green Bay	0	0	Tot	Solo	Asst	0.0	0.0	NA	NA	No	Yds	Lg	TD		FF	FR	Yds	-
<u>Year</u> 2013 2014	Team Green Bay Green Bay Green Bay	0	0	<b>Tot</b> 0	Solo 0	<b>Asst</b> 0	0.0 Ir	0.0 njured	NA Reser	NA ⁄e	<b>No</b>	<b>Yds</b> 0	<b>Lg</b>	<b>TD</b>	0	<b>FF</b> 0	<b>FR</b> 0	<b>Yds</b> 0	0
Year 2013 2014 2015	Team Green Bay Green Bay Green Bay	0 0 2	0 0 0	<b>Tot</b> 0	<b>Solo</b> 0	0 0	0.0 Ir 0.0	0.0 njured 0.0	NA Reser NA	NA ⁄e NA	<b>No</b> 0	<b>Yds</b> 0	<b>Lg</b> 0	<b>TD</b> 0	0	<b>FF</b> 0	<b>FR</b> 0	<b>Yds</b> 0	0
Year 2013 2014 2015 NFL To	Team Green Bay Green Bay Green Bay otals	0 0 2	0 0 0	<b>Tot</b> 0	<b>Solo</b> 0	0 0	0.0 Ir 0.0	0.0 njured 0.0	NA Reser NA	NA ⁄e NA	<b>No</b> 0	<b>Yds</b> 0	<b>Lg</b> 0	<b>TD</b> 0	0	<b>FF</b> 0	<b>FR</b> 0	<b>Yds</b> 0	0
Year 2013 2014 2015 NFL To	Team Green Bay Green Bay Green Bay otals -Game Highs	0 0 2 <b>2</b>	0 0 0 <b>0</b>	0 0 0	<b>Solo</b> 0	0 0	0.0 Ir 0.0	0.0 njured 0.0	NA Reser NA	NA ⁄e NA	<b>No</b> 0	<b>Yds</b> 0	<b>Lg</b> 0	<b>TD</b> 0	0	<b>FF</b> 0	<b>FR</b> 0	<b>Yds</b> 0	0
Year 2013 2014 2015 NFL To Single Tackle	Team Green Bay Green Bay Green Bay otals	0 0 2 <b>2</b> Diego	0 0 0 <b>0</b>	Tot 0 0 0	<b>Solo</b> 0	0 0	0.0 Ir 0.0	0.0 njured 0.0	NA Reser NA	NA ⁄e NA	<b>No</b> 0	<b>Yds</b> 0	<b>Lg</b> 0	<b>TD</b> 0	0	<b>FF</b> 0	<b>FR</b> 0	<b>Yds</b> 0	0





CORNERBACK • 5'9" • 187 LBS • COLLEGE: NOTRE DAME ACQUIRED: FREE AGENT - 2015 • NFL EXPERIENCE (NFL/TITANS): 2/2

HOMETOWN: PEMBROKE PINES, FLA.

GAMES PLAYED/GAMES STARTED: 13/0 (PLAYOFFS: 0/0)

PRO: Cody Riggs was one of two Titans 2015 rookie free agents to make the club's 53-man roster out of training camp. The 5-foot-9-inch, 187-pounder is a hard-nosed defensive back that has experience at both cornerback and safety in college. The Ft. Lauderdale, Fla., native spent his first four collegiate seasons at the University of Florida, before playing his fifth-year senior campaign at Notre Dame.

#### **CAREER HIGHLIGHTS:**

- As a rookie in 2015, played in 11 games and registered six tackles, a stop for loss and two passes defensed.
- As a fifth-year senior at Notre Dame, Riggs started 11 games and registered 36 tackles, one tackle for loss, one interception and four passes defensed.

#### **TITANS TIDBITS:**

 Cody's father, Gerald Riggs, was a three-time Pro Bowl running back during his 10-year NFL career with the Atlanta Falcons and Washington Redskins. His older brother, Gerald Riggs, Jr., was a running back at the University of Tennessee, who played briefly with the Miami Dolphins and Chicago Bears.

#### **CAREER TRANSACTIONS:**

- The Ft. Lauderdale, Fla., native was signed by the Titans as an undrafted free agent on May 11, 2015.
- Released by the Titans on Sept. 8, 2016.
- Re-signed by the Titans as a free agent on Sept. 13, 2016.

#### **SEASON RECAPS:**

#### 2016 (2/0):

- At Detroit (9/18), saw his first action of the season as a reserve on special teams and notched a special teams stop. Pinned the Lions deep in their own territory by downing Brett Kern's 37-yard punt at the Lions' one-yard line in the second stanza.
- Against Oakland (9/25), saw action as a reserve on special teams and tallied a tackle on coverage units.
- At Houston (10/2), was inactive.

2015 (11/0): Saw action in 11 games as a rookie and registered six tackles, a stop for loss and two passes defensed. Collected six special teams stops, a forced fumble and a fumble recovery on coverage units. Was inactive for five contests. Played in his first career NFL game at Tampa Bay (9/13/15). Tied for the team lead in passes defensed once in 2015 (at NYJ). Tied for the team lead in special teams tackles twice in 2015 (at NE, vs. HOU).

- At Tampa Bay (9/13), saw action as a reserve at cornerback and on special teams in his NFL debut and collected a tackle.
- Against Atlanta (10/25), saw action as a reserve cornerback and tallied a
  pass defensed. Ended a Falcons' drive by breaking up a pass intended for
  Julio Jones on third-and-10 in the fourth quarter.
- At New Orleans (11/8), saw significant action as a reserve at cornerback and totaled three tackles. Notched two special teams tackles on coverage units. Stripped Marcus Murphy of the ball on a punt return and the fumble was recovered by Steve Johnson at the Saints' 42-yard line in the first quarter.
- Against Carolina (11/15), played as a reserve at cornerback and tallied a tackle for loss. Stuffed Jerricho Cotchery for a two-yard loss on a short pass in the fourth quarter.
- At Jacksonville (11/19), saw action as a reserve at cornerback and collected two tackles.

- At N.Y. Jets (12/13), played as a reserve at cornerback and logged a pass defensed. Collected a special teams tackle on coverage units. Broke up a pass intended for Eric Decker in the first quarter.
- At New England (12/20), tied for the team lead with two special teams tackles, while recovering a fumble on coverage units. Recovered a Danny Amendola fumble on a punt return that was forced by Phillip Supernaw, helping set up the Titans' first field goal.

#### **COLLEGE:**

- Played his final collegiate season at Notre Dame and totaled 36 tackles and four passes defensed in 11 starts at cornerback. Spent his first four seasons at the University of Florida and played in 41 games with 26 starts and amassed 107 tackles, nine passes defensed and nine tackles for loss.
- As a fifth-year senior (2014), started 11 games at Notre Dame and registered 36 tackles, one tackle for loss, one interception, four passes defended, one forced fumble and one quarterback hurry. Played in the NFLPA Collegiate Bowl.
- As a senior (2013), returned from injury and started all 12 games at safety at Florida, after converting from cornerback. Finished fourth on the team with 51 tackles and notched 10 tackles for loss and a sack.
- As a junior (2012), saw action in two games at Florida before fracturing his foot and being sidelined for the remainder of the season. Recorded seven tackles, one pass breakup and one forced fumble.
- As a sophomore (2011), played in all 13 games at Florida, making 10 starts. Registered 31 tackles, including 1.5 stops for loss and a half sack.
- As a freshman (2010), was one of six true freshmen at Florida to play in all 13 games, while starting three contests. Was one of the first corners to sub in on defense throughout the season and posted 18 tackles and two pass breakups.
- Earned a bachelor's degree in family youth and community sciences from the University of Florida in May 2014.
- Graduated in May 2015 from Notre Dame's Mendoza College of Business with a masters of science degree in management.

- Attended St. Thomas Aquinas (Fort Lauderdale, Fla.) High School and was ranked No. 9 cornerback in the country by Scout.com.
- Participated in the 2010 Under Armour All-America Game. Recorded 25 tackles, picked off eight passes and batted down an Aquinas team-record 24 others during his senior season. Received honorable mention for defensive backs at the U.S. Army National All-Combine.
- Had 25 tackles and eight interceptions during his junior season.
- Also ran track in high school and was the 2010 Gatorade Track and Field Athlete of the Year in Florida.
- Was a three-time state champion in the 300m hurdles (2008-10) and 2009 state champion in the long jump.
- Was raised by his mother, Kimberly Armenteros, his stepdad, Alex Armenteros, and his aunt, Lisa Brown.
- Born Cody Tyler Riggs on Dec. 30, 1991 in Fort Lauderdale, Fla.

											C	OI	Y	1	SI	G	GS	5' (	GAN	IE-B	Y-	G٨	M	Ε													
2015 Ter							•											_		ennessee																	
Date	Opp	W/L	P/S	Tot S	olo A					TFL	Int-	Yds -	ו עו	עי		-R - 1		Spl	Date	Орр	W/L	. P/S			Asst		- Yds					-TD	PD	FF I	FR - Y	ds S	pΤ
Sept 13	@ TB	W	р	0	0	0	0.0	0.0	0	0	0	0	0	0	0	0	0	0	Sept 1	1 Min			F	Re-sig	jned a	s a fre	e agen	t on Sep	ot. 13,	2016							
Sept 20	@ Cle	L	IA																Sept 1	8 @ Det	W	p	0	0	0	0.0	0.0	0	0	0	0	0	0	0	0	0	1
Sept 27	Ind	L	IA																Sept 2	5 Oak	L	р	0	0	0	0.0	0.0	0	0	0	0	0	0	0	0	0	1
Oct 11	Buf	L	IA																Oct 2	@ Hou	L	IA															
Oct 18	Mia	L	р	0	0	0	0.0	0.0	0	0	0	0	0	0	0	0	0	0	Oct 9	@ Mia																	
Oct 25	Atl	L	p	0	0	0	0.0	0.0	0	0	0	0	0	1	0	0	0	0	Oct 16	Cle																	
Nov 1	@ Hou	L	р	0	0	0	0.0	0.0	0	0	0	0	0	0	0	0	0	0	Oct 23	Ind																	
Nov 8	@ NO	W	р	3	3	0	0.0	0.0	0	0	0	0	0	0	0	0	0	2	Oct 27	Jax																	
Nov 15	Car	L	p.	1	1	0	0.0	0.0	0	1	0	0	0	0	0	0	0	0	Nov 6	@ SD																	
Nov 19	@ Jax	L	D.	2	2	0	0.0	0.0	0	0	0	0	0	0	0	0	0	0	Nov 13	GB																	
Nov 29	Oak	L	ΙΆ																Nov 20																		
Dec 6	Jax	W	IA																Nov 2																		
Dec 13	@ NYJ		n	0	0	0	0.0	0.0	0	0	0	0	0	1	0	0	0	1	Dec 1																		
Dec 20	@ NE	ī	n	0	0	0	0.0	0.0	0	0	0	0	0	0	0	0	0	2	Dec 18																		
Dec 27	Hou	ī	n	n	0	٥	0.0	0.0	n	0	0	0	n	n	n	n	n	1	Dec 10																		
Jan 3	@ Ind	ī	n P	0	٥	0	0.0	0.0	0	0	0	0	٥	٥	٥	n	0	0		Hou																	
Totals	e IIIu	2_12	11/0	6	6	0	0.0	0.0	0	1	0	0	n	2	0	0	0	6	Jan 1		4.0	2/0	^	_	_	0.0	0.0	_	^	0	_	^	^	^	0	^	2
iotais		5-13	1 1/0	U	U	U	0.0	0.0	U	'	U	U	U	-	U	U	U	U	Totals		1-2	2/0	U	U	0	0.0	0.0	U	0	U	U	U	U	U	U	U	4

					C	ODY	RIG	GS'	NFL	STA	TIS	TICS	;						
REGU	LAR SEASON			TAC	KLES						INT	ERCE	PTIO	NS		FUN	/BLE	S	
Year	Team	GP	GS	Tot	Solo	Asst	Sk	Yds	QBP	TFL	No	Yds	Lg	TD	PD	FF	FR	Yds	SpT
2015	Tennessee	11	0	6	6	0	0.0	0.0	0	1	0	0	0	0	2	0	0	0	6
2016	Tennessee	2	0	0	0	0	0.0	0.0	0	0	0	0	0	0	0	0	0	0	2
NFL T	otals	13	0	6	6	0	0.0	0.0	0	1	0	0	0	0	2	0	0	0	8
	-Game Highs s - 3 at New O	rlean	s (11/8	8/15)						litiona cial Te			d Fum	ble - 1	I (201	5)			

Passes Defensed - 1 (Twice, last at N.Y. Jets 12/13/15) Special Teams Tackles - 2 (Twice, last at New England (12/20/15)

Special Teams Fumble Recovery - 1 (2015)



# 35 CURTIS RILEY

DEFENSIVE BACK • 6'0" • 205 LBS • COLLEGE: FRESNO STATE
ACQUIRED: FREE AGENT - 2015 • NFL EXPERIENCE (NFL/TITANS): 2/2

HOMETOWN: ORLANDO, FLA.

GAMES PLAYED/GAMES STARTED: 0/0 (PLAYOFFS: 0/0)



PRO: The Titans signed Curtis Riley as a rookie free agent following the 2015 NFL Draft. The 6-foot, 190-pound cornerback spent his entire rookie campaign on injured reserve after hurting his ankle in training camp. In his second season, he will compete as a reserve defensive back and special teams contributor.

#### **TITANS TIDBITS:**

• While out of college in 2011, Riley worked at Family Dollar in Orlando to help his mother pay the bills.

#### **CAREER TRANSACTIONS:**

- The Orlando, Fla., native was signed by the Titans as an undrafted free agent on May 11, 2015.
- Waived injured by the Titans on Aug. 10, 2015 and subsequently reverted to injured reserve.
- Waived by the Titans on Sept. 3, 2016 and signed to the team's practice squad a day later.
- Signed by the Titans to their active roster from the practice squad on Sept. 22, 2016.

#### **SEASON RECAPS:**

#### 2016 (0/0 - Tennessee):

- Against Oakland (9/25), was inactive.
- At Houston (10/2), was inactive.

**2015 (0/0 - Tennessee):** Spent his entire rookie season on injured reserve (ankle).

### **COLLEGE:**

Played in 26 games with 19 starts in two seasons at Fresno State, following previous stops at Mars Hill College (2010) and Fullerton College (2012). Totaled 106 tackles, 10 tackles for loss, one interception, 16 passes defensed, two forced fumbles, one fumble recovery, two quarterback hurries and one sack during his time at Fresno State.


- As a senior (2014), played in 13 of the team's 14 games, missing the Hawai'i Bowl with a foot injury. Made eight starts on the season at cornerback. His 53 tackles ranked ninth on the team. Had 4.5 tackles for a loss on the season, the second most from any defensive back on the team. Also recorded one sack, forced and recovered one fumble on the year and had a team-high eight pass breakups. Invited to play in the 2015 East-West Shrine Game, but was unable to participate due to injury.
- As a junior (2013), played in all 13 games, starting the first 11 of the season. Recorded 53 tackles, 5.5 tackles for loss, an interception, a forced fumble and a quarterback hurry. Tied for the team lead with eight pass breakups. Posted a season-high of six tackles in six different games.
- As a sophomore (2012), enrolled at Fullerton College but was not eligible for games due to credits not transferring from Mars Hill. Competed with the track and field team during the spring (4x400 relay, 4x100 relay and long jump).
- Was not enrolled in 2011.
- As a freshman (2010), played at Division II Mars Hill (N.C.) College and recorded 52 tackles, two interceptions and one tackle for a loss.
- Majored in journalism and mass communications at Fresno State.

#### **PERSONAL**

- Played quarterback as a senior at University (Orlando, Fla.) High School, where he was named his team's offensive MVP and was selected as a Central Florida Top 100 player.
- As a high school junior, was a starting quarterback and safety.
- Also was on the basketball and track teams in high school.
- Follow Riley on Twitter: @Boobie\_Miles\_
- Follow Riley on Instagram: @boobie\_miles\_
- Born Curtis Kaazim Riley Jr. on July 18, 1992 in White Plains, N.Y.

#### **CURTIS RILEY'S GAME-BY-GAME** 2016 Tennessee Titans Nov 6 @ SD Opp W/L P/S Tot Solo Asst Sk - Yds QBP TFL Int- Yds -TD PD FF FR - Yds SpT Nov 13 GB Sept 11 Practice Squad Nov 20 @ Ind Sept 18 @ Det Signed to the active roster on Sept. 22, 2016 Nov 27 @ Chi 1 Sept 25 Oak Dec 11 Den @ Hou I Oct 2 IA Dec 18 @ KC Oct 9 @ Mia Dec 24 @ Jax Oct 16 Cle Jan 1 Hou Oct 23 Ind Totals 0.0 Oct 27 Jax

					CU	RTIS	RIL	EY'S	NF	L ST	ATIS	STIC	S						
REGU	LAR SEASON			TAC	KLES						INT	ERCE	PTIO	NS		FUN	/IBLE	S	
Year	Team	GP	GS	Tot	Solo	Asst	Sk	Yds	QBP	TFL	No	Yds	Lg	TD	PD	FF	FR	Yds	SpT
2015	Tennessee	0	0			Ir	njured	Reser	ve										-
2016	Tennessee	0	0	0	0	0	0.0	0.0	0	0	0	0	0	0	0	0	0	0	0_
NFL T	otals	0	0	0	0	0	0.0	0.0	0	0	0	0	0	0	0	0	0	0	0
																•			



# 62 BRIAN SCHWENKE

CENTER • 6'3" • 318 LBS • COLLEGE: CALIFORNIA

ACQUIRED: 4TH ROUND - 2013 • NFL EXPERIENCE (NFL/TITANS): 4/4

HOMETOWN: OCEANSIDE, CALIF.

GAMES PLAYED/GAMES STARTED: 29/25 (PLAYOFFS: 0/0)

PRO: The Titans selected Brian Schwenke in the fourth round of the 2013 NFL Draft. A nimble athlete with a thick build, the 6-foot-3-inch, 318-pounder started nine games at center duing his rookie campaign and made 11 starts in 2014. He was a starter for five games in 2015 until his season was ended by injury. Schwenke began his impressive post-college showing at the 2013 Senior Bowl, when he fared well in practices and started for the winning South squad. At the 2013 NFL Combine, he ranked among the event's top offensive linemen in several categories, including the three-cone drill (tied for second place at 7.31 seconds), 40-yard dash (sixth at 4.99 seconds), broad jump (tied for 10th at 108 inches) and bench press (tied for eighth with 31 reps of 225 pounds).

#### **CAREER HIGHLIGHTS:**

- In 2014, Schwenke started the first 11 games at center until his season was cut short due to injury.
- As a rookie in 2013, Schwenke started all nine contests in which he appeared at center for the Titans.
- As a senior at Cal, Schwenke played center for the first time. He started all 12 games for the Golden Bears and was named first-team All-Pac-12 by the league's coaches.

#### **TITANS TIDBITS:**

- Schwenke was an avid surfer during the time he spent living in Hawaii as a result of his father's job in the Navy.
- His father, Brian Sr., was a SERE (Survival, Evasion, Resistance and Escape) trainer in the Navy from 1990–2002.
- Schwenke spent time training prior to the 2013 NFL Draft with the Titans' eventual first-round pick, guard Chance Warmack.
- Schwenke enjoyed swimming with whale sharks on his honeymoon in Cabo in 2014. He also has enjoyed traveling to Europe, including visits to Ireland, Amsterdam, Brussels, Prague, Vienna and Budapest.
- He owns three dogs: an English bulldog named Vinny, a Dogo Argentino named Nala, and a golden doodle named Calli.

#### **CAREER TRANSACTIONS:**

• A native of Oceanside, Calif., Schwenke was selected by the Titans in the fourth round (107th overall) of the 2013 NFL Draft.

#### **SEASON RECAPS:**

#### 2016 (4/0):

- Against Minnesota (9/11), played as a reserve on special teams.
- At Detroit (9/18), saw action as a reserve on special teams.
- Against Oakland (9/25), played as a reserve on special teams.
- At Houston (10/2), saw action as a reserve on special teams.

2015 (5/5): Started five games at center before being placed on injured reserve on Oct. 20, 2015.

- At Tampa Bay (9/13), started at center and was a member of an offensive front that opened holes for Titans rushers to gain 124 yards on the ground.
- At Cleveland (9/20), started at center and helped block for Titans ball carriers to amass 166 rushing yards on 30 carries.
- Against Indianapolis (9/27), started at center and helped protect Marcus Mariota, allowing him to pass for 367 yards.
- Against Miami (10/18), started at center but left the game in the third quarter with an injury.

**2014 (11/11):** Started the first 11 games of the season at center. Caught one pass for six yards off a deflection. Was placed on injured reserve on

Nov. 25, 2014.

- At Kansas City (9/7), started at center and helped open holes for Titans' rushers to gain 162 yards on the ground.
- At Cincinnati (9/21), started at center and helped block for Titans' rushers to gain 149 yards on 28 carries (5.3 avg.).
- Against Cleveland (10/5), started at center and helped the Titans' offense amass 410 total yards.
- Against Pittsburgh (11/17), started at center and was a part of an offensive front that did not allow a sack on 24 pass attempts.
- At Philadelphia (11/23), started at center and left the game in the fourth quarter with an injury.

**2013** (9/9): Started nine games at center in his rookie campaign. Was inactive for seven games, including the first six contests. Appeared in his first career NFL game and registered the start at center against San Francisco (10/20/13).

- Against San Francisco (10/20), made his first career NFL start at center.
- At St. Louis (11/3), started at center and blocked for Titans' ball carriers to gain 198 rushing yards on 35 carries (5.7 avg.).
- Against Jacksonville (11/10), started at center before leaving the game early in the second quarter with an injury.
- At Oakland (11/24), started at center and was a part of an offensive front that protected Ryan Fitzpatrick, allowing him to throw for 320 yards and two touchdowns.
- Against Arizona (12/15), started at center and helped protect Ryan Fitzpatrick allowing him to throw for a career-high 402 yards. Recovered a Ryan Fitzpatrick fumble and rumbled for four yards in the first quarter.
- At Jacksonville (12/22), started at center and helped open holes for Titans ball carriers to accumulate 182 yards on the ground.

#### **COLLEGE:**

- In four seasons with the California Golden Bears (2009-12), he played in 48 of 50 possible games. Started 36 of 37 possible contests over his final three campaigns. Started games at three different positions during his career, making 16 starts at left guard, 12 at center and eight at right guard.
- As a senior (2012), named first-team All-Pac-12 by the league's coaches and second-team All-Pac-12 by Phil Steele in his first season as the team's starting center. Added a pair of team honors by capturing the Brick Muller Award as Cal's Most Valuable Lineman and a Cort Majors Team Captain Award. Became one of only five Cal players to start each of the team's 12 games. Moved to center for the first time at Cal during spring practice after spending most of the first three seasons of his collegiate career at guard.
- As a junior (2011), played in and started 12 of the team's 13 games at left guard, missing a contest against Washington State (11/5) due to illness that was the only missed start by the team's five starting offensive linemen all season. Totaled four pancakes, 28 knockdowns and 17 cut blocks.
- As a sophomore (2010), started all 12 games, with the first eight starts coming at left guard before he was moved to right guard for his final four starts.
- As a freshman (2009), played in 12 of 13 possible games off the bench primarily on special teams and as a reserve offensive lineman. He was one of only three true freshmen to play in 2009 along with kicker Vincenzo D'Amato and tailback Isi Sofele.
- Graduated in December 2012 with a degree in political science.

### PERSONAL:

 Married to Mandi, and the couple splits time between Nashville and San Diego.

- Attended Oceanside (Calif.) High School, where he was regarded as the state of California's 60th-best overall prospect by Rivals, which also rated him the 44th-best offensive guard in the nation. Ranked as the nation's No. 9 offensive player by ESPN. Named first-team All-State, All-Area, All-County, All-San Diego Section and All-Valley League as a senior in 2008. Added All-Region accolades from both Prepstar and SuperPrep during his senior campaign for a team that finished with a 12-0-1 record and won a regular-season Valley League title, as well as a San Diego Section crown. Also played defense as a senior, contributing 17 tackles.
- As a junior in 2007, selected first-team All-Valley League, second-team All-County and second-team All-State, as his squad finished 12-1 overall and won the state title.
- Follow Schwenke on Twitter: @BrianSchwenke
- Follow Schwenke on Instagram: @bschwenke62
- One of his best friends is former University of Kentucky and current Detroit Lions guard Larry Warford.
- List of favorites: (movie) "Pulp Fiction"; (TV show) "Game of Thrones"; (actor) Tom Hardy; (music artists) Radiohead and Led Zeppelin; (books) Harry Potter series by J. K. Rowling and The Lord of the Rings series by J.R.R. Tolkien; (favorite athlete as a child) Jerome Bettis; (video games) "Halo" and "Call of Duty"; (school subject) political science; and (food) Kalua pork fried rice.
- Born Brian Max Schwenke Jr. on March 22, 1991 in Waukegan, Ill.

# **BRIAN SCHWENKE'S NFL STATISTICS**

#### **REGULAR SEASON**

Year	Team	GP	GS	
2013	Tennessee	9	9	
2014	Tennessee	11	11	
2015	Tennessee	5	5	
2016	Tennessee	4	0	
NFI T	otals	29	25	

#### **Starts Breakdown:**

2013 - C 9; 2014 - C 11; 2015 - C 5

#### **Additional Career Statistics**

Fumble Recovery - 1 for 4 yards (2013)

Tackles - 2 (2013), 3 (2014)

Receptions - 1 for 6 yards (at Philadelphia, 11/23/14)

Fumble - 1 (at Philadelphia, 11/23/14)



# 21 Da'NORRIS SEARCY

SAFETY • 5'11" • 207 LBS • COLLEGE: NORTH CAROLINA ACQUIRED: UNRESTRICTED FREE AGENT (BUFFALO) - 2015 NFL EXPERIENCE (NFL/TITANS): 6/2 • HOMETOWN: DECATUR, GA. GAMES PLAYED/GAMES STARTED: 80/39 (PLAYOFFS: 0/0)



PRO: At the start of the 2015 NFL free agency period, the Titans showed interest in safety Da'Norris Searcy and before the conclusion of his first day on the open market, the two sides had agreed to terms on a deal that brought the four-year veteran to Nashville. The University of North Carolina product was originally drafted by the Buffalo Bills in the fourth round of the 2011 NFL Draft. The 5-foot-11-inch, 207-pounder arrived in Tennessee coming off the two best seasons of his career where he appeared in 31 games with 20 starts with the Bills and amassed 127 tackles, 3.5 sacks, four interceptions and 12 passes defensed from 2013-2014.

#### **CAREER HIGHLIGHTS:**

- In 2015, Searcy collected 54 tackles, an interception, a half sack, a quarterback pressure and four passes defensed in his first campaign with the Titans.
- In 2014, Searcy saw action in 15 games and tallied 58 tackles, a careerbest three interceptions, a forced fumble, a fumble recovery and five passes defensed.
- In 2013, Searcy compiled career-highs with 69 tackles, 3.5 sacks, seven
  passes defensed and five tackles for loss. He also found the end zone
  twice on defense, posting a 74-yard fumble return for a score and a 32-yard
  interception for a touchdown.

#### TITANS TIDBITS:

- Searcy started wearing No. 21 at North Carolina because his grandmother was born in 1921.
- Searcy has tattoos of a cross and angel wings to represent his grandmother and great grandmother.

#### **CAREER TRANSACTIONS:**

- The Decatur, Ga., native was selected by the Buffalo Bills in the fourth round (100th overall) of the 2011 NFL Draft.
- Signed by the Titans as an unrestricted free agent on March 12, 2015.

#### **SEASON RECAPS:**

**2016** (3/3 - Tennessee): Has tied for the team lead in passes defensed once in 2016 (at DET). Has tied for the team lead in tackles for loss once in 2016 (vs. MIN).

- Against Minnesota (9/11), started at safety and collected six tackles, including two stops for loss and a pass defensed. Stuffed Adrian Peterson for a two-yard loss on a rush off right guard in the third quarter. Broke up a pass intended for Kyle Rudolph in the final stanza. Halted Stefon Diggs for a one-yard loss on a reverse in the fourth quarter.
- At Detroit (9/18), started at safety and posted five tackles and a pass defensed. Batted down a deep pass intended for Eric Ebron in the first quarter.
- Against Oakland (9/25), started at safety and tallied five tackles.
- At Houston (10/2), was inactive.

**2015 (15/13 - Tennessee):** Played in 15 games with 13 starts at safety in his first season with the Titans. Registered 54 tackles, an interception, a half sack, a quarterback pressure and four passes defensed. Was inactive for one contest. Led the team in passes defensed once in 2015 (vs. MIA).

- At Tampa Bay (9/13), started at safety and collected four tackles.
   Combined with Zach Brown to stonewall Doug Martin for no gain on a fourth-and-one rush in the second quarter.
- At Cleveland (9/20), started at safety and amassed three tackles. Combined with Derrick Morgan to stop Duke Johnson for no gain on a rush off right guard in the third quarter.
- Against Miami (10/18), started at safety and tallied eight tackles and

a team-high three passes defensed. Deflected a Ryan Tannehill pass intended for Jordan Cameron that was then intercepted by Michael Griffin in the second quarter. Broke up a pass intended for Cameron in the third stanza. Batted down a pass intended for Cameron early in the fourth quarter.

- Against Jacksonville (12/6), started at safety and posted four tackles, a half sack and a quarterback pressure. Combined with Karl Klug to drop Blake Bortles for an 11-yard sack on fourth-and-four during the Jaguars' final drive in the fourth quarter.
- At N.Y. Jets (12/13), played as a reserve at safety and amassed a tackle.
- At Indianapolis (1/3), started at safety and recorded three tackles with an interception. Collected his first interception as a member of the Titans when he picked off a pass intended for Daniel Herron deep in Colts' territory late in the first quarter.

**2014** (15/13 - Buffalo): Played in 15 games with 13 starts at free safety and tallied 58 tackles, three interceptions, a forced fumble, a fumble recovery and five passes defensed. Was inactive for one game against Green Bay.

- Against Miami (9/14), started at free safety and tallied five total tackles, including a tackle for loss and a pass defensed.
- At Houston (9/28), saw time at free safety and notched a fumble recovery in the second quarter, following Andre Johnson's fumble. Recorded three total tackles and one guarterback hit.
- Against Minnesota (10/19), started at free safety and tallied six tackles, while recording a half sack and a quarterback hit.
- At N.Y. Jets (10/26), started at free safety and recorded three total tackles, one pass defensed and his first interception of the season.
- At Miami (11/13), started at free safety and tallied five tackles on defense.
   Made two tackles and forced a fumble on special teams.
- Against Cleveland (11/30), started at free safety and notched a careerhigh two interceptions. Made four tackles and had three passes defensed.
- At Oakland (12/21), started at free safety and led the team with 11 tackles.

**2013 (16/7 - Buffalo):** Played in all 16 games with seven starts and finished with a career-high 69 tackles, a career-high 3.5 sacks, seven passes defensed and five tackles for loss. Collected two touchdowns on the year.

- Against New England (9/8), scored his first career touchdown on a 74-yard fumble return. Also added his first career sack in addition to eight tackles.
- Against Baltimore (9/29), produced six tackles and a career-high four passes defensed including a tipped pass that led to Kiko Alonso's gamesaving interception with 1:04 left in the game.
- Against Cincinnati (10/13), posted a career-high 16 tackles, including three tackles for loss and a sack.
- At New Orleans (10/27), produced two tackles and half a sack.
- Against N.Y. Jets (11/17), recorded a 32-yard interception touchdown in the third quarter.
- Against Miami (12/22), produced a sack and added a tackle, tackle for loss, quarterback hit and pass defensed.

**2012 (15/0 - Buffalo):** Played in 15 games as a reserve and amassed 31 tackles, two forced fumbles and a pass defensed. Was inactive for the regular season finale.

- Against New England (9/30), posted two tackles and forced his first fumble on the final drive, but the ball was recovered by the Patriots.
- Against Jacksonville (12/2), totaled three tackles including two for loss and added a forced fumble.
- Against St. Louis (12/9), produced five tackles including one tackle for

Majored in communications at North Carolina.

**2011 (16/3 - Buffalo):** Saw action in all 16 games with three starts and collected 29 tackles and an interception. Posted five special teams tackles.

- Against Oakland (9/18), recorded first career interception on final hail mary attempt to preserve a 38-35 victory.
- At Dallas (11/13), filled-in for an injured George Wilson in the second half and finished with five tackles.
- At Miami (11/20), made his first NFL start and posted a game-high 11 tackles.
- Against Tennessee (12/4), recorded eight defensive tackles and one on special teams.

#### **COLLEGE:**

- Made 23 starts in 48 games at North Carolina as two-year starter at strong safety and leading return man.
- Finished Tar Heel career with 106 tackles, two sacks, five stops for a loss, 10 passes defensed and five interceptions. Returned 35 punts for 440 yards and 20 kickoffs for 484 yards.
- As a senior (2010), played in 10 games with nine starts and led the Tar Heels and ranked 15th in the nation with four interceptions. Posted a career-best 37 tackles with two tackles for a loss and a team-high eight passes defensed.
- As a junior (2009), named an All-Atlantic Coast Conference first-team selection as a punt returner by The NFL Draft Report. Ranked second in the Atlantic Coast Conference and fifth in the country with a 14.6 yard punt return average. Notched 35 tackles, adding three passes defensed and one interception. Returned seven kickoffs for a 23.1 average.
- As a sophomore (2008), saw action primarily on special teams and as a reserve safety in 13 games. Totaled 25 tackles, two sacks and three passes defensed.
- As a freshman (2007), appeared in all 12 games, primarily on special teams and as a reserve safety, totaling nine tackles and four stops for a loss. One of 11 true Tar Heel freshman to see the playing field.

- · Married to Kennetra and the couple has a daughter, Kenna.
- Was a two-way standout at defensive back and running back at Towers (Decatur, Ga.) High School and was tabbed the No. 17 player in Georgia by SuperPrep.
- As a senior, recorded 71 tackles, eight stops for a loss and three sacks, while amassing 1,607 rushing yards and 16 touchdowns.
- Totaled 707 rushing yards and seven touchdowns in junior year with 41 tackles.
- Follow Searcy on Twitter at @DSearcy25.
- Born Da'Norris Searcy on Nov. 16, 1988 in Decatur, Ga.

									D	a'l	10	R	R	IS	5	SE	A	RC	Y'S (	GAN	1E	-B	<b>Y-</b> (	ЗA	M	Ξ										
2011 Buf	falo Bills																		Nov 13	@ Dal	L	р	5	3	2	0.0	0.0	0	0	0	0	0	0	0	0	0 NA
Date	Opp	W/L	P/S	Tot S	Solo A	Asst	Sk	- Yds	QBP	TFL	Int-	Yds ·	TD	PD	FF	FR - '	Yds	SpT	Nov 20	@ Mia	L	S	11	9	2	0.0	0.0	0	0	0	0	0	0	0	0	0 NA
Sept 11	@ KC	W	р	0	0	0	0.0	0.0	0	0	0	0	0	0	0	0	0	NA	Nov 27	@ NYJ	L	S	3	3	0	0.0	0.0	0	0	0	0	0	0	0	0	0 NA
Sept 18	Oak	W	p	0	0	0	0.0	0.0	0	0	1	0	0	1	0	0	0	NA	Dec 4	Ten	L	S	8	5	3	0.0	0.0	0	0	0	0	0	0	0	0	0 NA
Sept 25	NE	W	p	0	0	0	0.0	0.0	0	0	0	0	0	0	0	0	0	NA	Dec 11	@ SD	L	р	1	1	0	0.0	0.0	0	0	0	0	0	0	0	0	0 NA
Oct 2	@ Cin	L	p	0	0	0	0.0	0.0	0	0	0	0	0	0	0	0	0	NA	Dec 18	Mia	L	p	0	0	0	0.0	0.0	0	0	0	0	0	0	0	0	0 NA
Oct 9	Phi	W	p	0	0	0	0.0	0.0	0	0	0	0	0	0	0	0	0	NA	Dec 24	Den	W	p	0	0	0	0.0	0.0	0	0	0	0	0	0	0	0	0 NA
Oct 16	@ NYG	L	p	0	0	0	0.0	0.0	0	0	0	0	0	0	0	0	0	NA	Jan 1	@ NE	L	р	0	0	0	0.0	0.0	0	0	0	0	0	0	0	0	0 NA
Oct 30	Was	W	p	1	1	0	0.0	0.0	0	0	0	0	0	0	0	0	0	NA	Totals		6-10	16/3	29	22	7	0.0	0.0	0	0	1	0	0	1	0	0	0 5
Nov 6	NYJ	L	p	0	0	0	0.0	0.0	0	0	0	0	0	0	0	0	0	NA																		

									Da	a'l	10	R	RI	S	SI	EΑ	RC	Y'S (	GAN	/ =	-B	Y-(	A£	M	Ξ										
2012 Buf	falo Bills	s																Nov 9	KC	L	S	3	3	0	0.0	0.0	0	0	0	0	0	0	0 0	0	NA
Date	Орр		P/S	Tot S	Solo A	Asst	Sk	- Yds	QBP	TFL	Int - \	/ds -T	D P	) FF	FR	- Yds	SpT	Nov 13	@ Mia	Ĺ	S	5	4	1	0.0	0.0	0	0	0	0	0	0	1 0	0	
Sept 9	@ NYJ	L	р	2	1	1	0.0	0.0	0	0	0	0	0	0 0	0	0	ΝA	Nov 24	NYJ	W	S	3	2	1	0.0	0.0	0	0	0	0	0	0	0 0	0	NA
Sept 16	KC	W	p	3	2	1	0.0	0.0	0	0	0	0	0	0 0	0	0	NA	Nov 30	Cle	W	S	4	3	1	0.0	0.0	0	0	2	38	0	3	0 0	0	NA
Sept 23	@ Cle	W	p	0	0	0	0.0	0.0	0	0	0	0	0	0 0	0	0	NA	Dec 7	@ Den	L	S	1	1	0	0.0	0.0	0	0	0	0	0	0	0 0	0	NA
Sept 30	NE	L	p	2	1	1	0.0	0.0	0	0	0	0	0	0 1	0	0	NA	Dec 14	GB	W	IA														
Oct 7	@ SF	L	p	3	3	0	0.0	0.0	0	0	0	0	0	0 0	0	0	NA	Dec 21	@ Oak	L	S	11	9	2	0.0	0.0	0	0	0	0	0	0	0 0	0	NA
Oct 14	@ Ari	W	p	0	0	0	0.0	0.0	0	0	0	0	•	0 0	0	0	NA	Dec 28	@ NE	W	S	6	3	3	0.0	0.0	0	0	0	0	0		0 0		NA
Oct 21	Ten	L	p	0	0	0	0.0	0.0	0	0	0	0	•	0 0	0	0		Totals		9-7	15/13	58	39 1	19	0.5	5.5	2	1	3	70	0	5	1 1	0	7
Nov 4	@ Hou	L	p	3	3	0	0.0	0.0	0	0	0	0	•	0 0	0	0																			
Nov 11	@ NE	L	p	3	3	0	0.0	0.0	0	1	0	0	•	0 0	0	0			nnessee 1																
Nov 15	Mia	W	p	4	3	1	0.0	0.0	0	0	0	0	-	0 0	0	0		Date	Орр		P/S		olo As	st		- Yds							F FR		
Nov 25	@ Ind	L	р	4	1	3	0.0	0.0	0	0	0	0	•	0 0	0	0		Sept 13	@ TB	W	S	4	3	1	0.0	0.0	0	0	0	0	0	0	0 0	0	0
Dec 2	Jax	W	p	3	2	1	0.0	0.0	0	2	0	0	-	0 1	0	0		Sept 20		L	S	3	2	1	0.0	0.0	0	0	0	0	0	0	0 0	0	0
Dec 9	StL	L	p	5	2	3	0.0	0.0	0	1	0	0	-	0 0	0	0		Sept 27	Ind	Ļ	S	4	3	1	0.0	0.0	0	0	0	0	0	0	0 0	0	0
Dec 16	Sea	L	p	3	1	2	0.0	0.0	0	0	0	0		0 0	0	0		Oct 11	Buf	L	S	1	1	0	0.0	0.0	0	0	0	0	U	0	0 0	0	0
Dec 23	@ Mia	L	р	0	0	0	0.0	0.0	0	0	0	0	0	1 0	0	0	NA	Oct 18	Mia	L	S	8	8	0	0.0	0.0	0	0	0	0	0	3	0 0	0	0
Dec 30 Totals	Jax	W 6-10	1A	25	22	42	0.0	0.0	0	4	0	0	0	1 2	0	0	4	Oct 25 Nov 1	Atl	L	S S	5	4	1	0.0	0.0	0	0	0	0	0	0	0 0	0	0
Totals		0-10	15/0	33	22	13	0.0	0.0	U	4	U	U	U	1 2	U	U	4	Nov 1	@ NO	W	S	3	1	1	0.0		0	0	0	0	0	0	0 0	0	0
2013 Buf	ffalo Bille																	Nov 15	Car	V V	S	1	1	0	0.0	0.0	0	0	0	0	٥	0	0 0	0	0
Date	Opp		P/S	Tot S	Solo /	\cc+	٩٧	- Yds	QBP	TEI	Int - \	/de -T	ם חי		ED	- Vdc	CnT.	Nov 19	@ Jax	Ĺ	S	3	3	0	0.0	0.0	0	0	0	0	٥	0	0 0	0	0
Sept 8	NE	L	S	8	4	4	1.0	5.0	1	1	0	()		0 0	<u> </u>	74t	_	Nov 29	Oak	ī	D	5	3	2	0.0	0.0	0	0	٥	0	٥	٥	0 0	0	0
Sept 15	Car	W	S	7	4	3	0.0	0.0	0	0	0	0	-	0 0	0	0		Dec 6	Jax	W	S	4	3	1	0.5	5.5	1	0	0	0	0	0	0 0	0	0
Sept 22	@ NYJ		S	5	4	1	0.0	0.0	0	0	0	0	-	0 0	0	0		Dec 13	@ NYJ	Ľ	D	1	1	0	0.0	0.0	0	0	0	0	0	•	0 0	0	0
Sept 29	Bal	w	S	6	6	0	0.0	0.0	0	0	0	0	0	4 N	0	0		Dec 20	@ NE	Ĺ	IA			•	0.0	0.0	•	·	•	•	v	٠	0 0	•	·
Oct 3	@ Cle	L	S	6	3	3	0.0	0.0	0	0	0	0	0	0 0	0	0	NA	Dec 27	Hou	Ĺ	S	4	3	1	0.0	0.0	0	0	0	0	0	0	0 0	0	0
Oct 13	Cin	Ĺ	S	16	13	3	1.0	10.0	1	3	0	0	0	0 0	0	0		Jan 3	@ Ind	L	S	3	1	2	0.0	0.0	0	0	1	5	0	1	0 0	0	0
Oct 20	@ Mia	W	S	2	2	0	0.0	0.0	0	0	0	0	0	0 0	0	0	NA	Totals		3-13	15/13	54	41 1	13	0.5	5.5	1	0	1	5	0		0 0	0	
Oct 27	@ NO	L	р	2	1	1	0.5	4.5	1	0	0	0	0	0 0	0	0	NA																		
Nov 3	KC	L	p p	1	1	0	0.0	0.0	0	0	0	0	0	0 0	0	0	NA	2016 Te	nnessee 1	Titans	8														
Nov 10	@ Pit	L	p	2	0	2	0.0	0.0	0	0	0	0	0	0 0	0	0	NA	Date	Орр	W/L	P/S	Tot S	olo As	st	Sk	- Yds	QBP	TFL	Int-	Yds -	TD F	PD F	F FR	- Yds	SpT
Nov 17	NYJ	W	p	0	0	0	0.0	0.0	0	0	1	32	1	1 0	0	0	NA	Sept 11	Min	L	S	6	6	0	0.0	0.0	0	2	0	0	0	1	0 0	0	0
Dec 1	Atl	L	p	2	1	1	0.0	0.0	0	0	0	0	0	0 0	0	0	NA	Sept 18	@ Det	W	S	5	5	0	0.0	0.0	0	0	0	0	0	1	0 0	0	0
Dec 8	@ TB	L	p	0	0	0	0.0	0.0	0	0	0	0	0	0 0	0	0	NA	Sept 25	Oak	L	S	5	5	0	0.0	0.0	0	0	0	0	0	0	0 0	0	0
Dec 15	@ Jax	W	p	4	4	0	0.0	0.0	0	0	0	0	0	1 0	0	0	NA	Oct 2	@ Hou	L	IA														
Dec 22	Mia	W	p	1	1	0	1.0	5.0	0	1	0	0	0	1 0	0	0		Oct 9	@ Mia																
Dec 29	@ NE	L	р	7	1	6	0.0	0.0	0	0	0	0	-	0 0				Oct 16	Cle																
Totals		6-10	16/7	69	45	24	3.5	24.5	3	5	1	32	1	7 0	1	74t	2	Oct 23	Ind																
																		Oct 27	Jax																
2014 Buf			- 10															Nov 6	@ SD																
Date	Opp		P/S	Tot S		ASST			QBP		Int-					- Yds	_	Nov 13	GB																
Sept 7	@ Chi	W	S	4	3	1	0.0	0.0	0	0	0	0	-	0 0	0	0		Nov 20	@ Ind																
Sept 14	Mia	W	S	5	4	1	0.0	0.0	0	1	0	0	0	1 0	0	0		Nov 27	@ Chi																
Sept 21	SD	L	S	3	1	0	0.0	0.0	0	0	0	U	•	0 0 0 0	U	0		Dec 11 Dec 18	Den																
Sept 28	@ Hou @ Det	W	۲	3	ı	4	0.0		0	0	0	0		0 0	0	0		Dec 18 Dec 24	@ KC @ Jax																
Oct 5 Oct 12	@ Det NE	L	S	2	0	1	0.0	0.0	0	0	0	0	•	00	0	0	NA NA	Jan 1	⊕ Jax Hou																
Oct 12	Min	W	р S	6	3	3	0.0	5.5	1	0	0	0	•	00	0	0		Totals	rioù	1-3	3/3	16	16	0	0.0	0.0	0	2	0	0	0	2	0 0	0	0
Oct 19	@ NYJ		S	3	1	2	0.0	0.0	0	0	1	32	-	10	0	0		iviais		1-0	5/5	10	10	v	0.0	0.0	U	4	U	U	U	-	5 0	U	U
OUI 20	⊕ INI J	44	J	J	1	4	0.0	0.0	U	U	1	υZ	U	. 0	U	U	IN/A	I																	

				Da	'NO	RRI	S SE	AR	CY'S	NFL	. ST	ATIS	TIC	S					
REGU	LAR SEASON	ı		TAC	KLES						INT	ERCE	PTIO	NS		FUN	/BLES	S	
Year	Team	GP	GS	Tot	Solo	Asst	Sk	Yds	QBP	TFL	No	Yds	Lg	TD	PD	FF	FR	Yds	SpT
2011	Buffalo	16	3	29	22	7	0.0	0.0	0	0	1	0	Ō	0	1	0	0	0	5
2012	Buffalo	15	0	35	22	13	0.0	0.0	0	4	0	0	0	0	1	2	0	0	4
2013	Buffalo	16	7	69	45	24	3.5	24.5	3	5	1	32	32t	1	7	0	1	74t	2
2014	Buffalo	15	13	58	39	19	0.5	5.5	2	1	3	70	32	0	5	1	1	0	7
2015	Tennessee	15	13	54	41	13	0.5	5.5	1	0	1	5	5	0	4	0	0	0	0
2016	Tennessee	3	3	16	16	0	0.0	0.0	0	2	0	0	0	0	2	0	0	0	0_
NFL T	otals	80	39	261	185	76	4.5	35.5	6	12	6	107	32t	1	20	3	2	74t	18

# Single-Game Highs

Tackles - 16 vs. Cincinnati (10/13/13) Interceptions - 2 vs. Cleveland (11/30/14) Sacks - 1 (Three times, last vs. Miami 12/22/13)

Forced Fumble - 1 (Three times, last at Miami 11/13/14)

Fumble Recovery - 1 (Twice, last at Houston 9/28/14)

Passes Defensed - 4 vs. Baltimore (9/29/13)

# **Additional Statistics**

Touchdowns - 2 - 74-yard fumble return vs. New England, 9/8/13; 32-yard interception return vs. N.Y. Jets, 11/17/13



WIDE RECEIVER • 6'2" • 194 LBS • COLLEGE: MASSACHUSETTS ACQUIRED: 5TH ROUND - 2016 • NFL EXPERIENCE (NFL/TITANS): ROOKIE

HOMETOWN: PISCATAWAY, N.J.

GAMES PLAYED/GAMES STARTED: 4/4 (PLAYOFFS: 0/0)

PRO: The Titans selected Tajae Sharpe in the fifth round (140th overall) of the 2015 NFL Draft. The 6-foot-2-inch, 194-pounder is known for his precise route-running and he shows excellent body control and concentration when the ball is in the air. Sharpe led the nation with 111 receptions as a senior and finished his career as the University of Massachusetts all-time leader in receptions, receiving yards and catches in a single game.

#### **CAREER HIGHLIGHTS:**

- In 2015, Sharpe enjoyed a stellar senior campaign by by being named a Walter Camp All-American and first-team All-Mid-American Conference selection. Sharpe led the nation with 111 receptions and led the Minutemen with 1,319 receiving yards and five touchdowns. He topped 100 receiving yards in six games and recorded at least 11 receptions in six games.
- · Sharpe caught at least one pass in all 47 career games in which he appeared at Massachusetts.
- In 2014, Sharpe was selected All-MAC first team after leading all Minutemen with 85 receptions, 1,281 receiving yards and seven touchdown receptions.

#### **TITANS TIDBITS:**

- Sharpe's grandmother, Cozy Little, is a breast cancer survivor having beat the disease in 2001.
- · Sharpe was so excited to get into football mode that he brought his own football to the first day of the Titans rookie minicamp. He says he usually goes to sleep with it and carries one around as much as he can, just because.
- · Sharpe's family members nicknamed him "Show," which is short for "Showtime."

#### **CAREER TRANSACTIONS:**

• The Piscataway, N.J., native was selected by the Titans in the fifth round (140th overall) the 2016 NFL Draft.

#### **SEASON RECAPS:**

2016 (4/4): Ranks second on the team with 16 receptions and 172 receiving yards. Has led the team in receptions once in 2016 (vs. MIN). Has led the team in receiving yards once in 2016 (vs. MIN). Appeared in his first career NFL game as the starter at wide receiver and became the team's first rookie wide receiver to start a season opener in the "Titans era" (1999-present) against Minnesota (9/11/16).

- Against Minnesota (9/11), made his NFL debut as a starter at wide receiver and led the team with seven receptions and 76 receiving yards. Became the team's first rookie wide receiver to start a season opener in the "Titans era" (1999-present). In franchise history, only one rookie-Sid Blanks in 1964—had more receptions in a season opener. Hauled in his first career reception with a 12-yard catch from Marcus Mariota in the first quarter. Extended the Titans' first touchdown drive with an eight-yard catch on third-and-eight late in the second guarter.
- At Detroit (9/18), started at wide receiver and hauled in four receptions for 33 yards. Extended the Titans' game-winning touchdown drive with a seven-yard catch on third-and-five in the fourth quarter.
- · Against Oakland (9/25), started at wide receiver and registered three receptions for 48 yards. Hauled in a 23-yard pass and a 19-yard reception during the final drive in the fourth quarter.
- At Houston (10/2), started at wide receiver and caught two passes for 15 yards.

• In four seasons at Massachusetts (2012-15), Sharpe appeared in 47 games with 43 starts and finished his career as the school's all-time leader with 277 receptions and 3,486 receiving yards. The two-time All-MAC first team performer ended his collegiate career ranked third in Minuteman history with 16 touchdowns and sixth with 3,497 all-purpose yards.

AS A SENIOR (2015), was a 2015 Walter Camp All-American and firstteam All-Mid-American Conference honoree. Started all 12 games and for the second consecutive season led the team in receptions (111), receiving yards (1,319), touchdown catches (five) and yards per game (109.9). Caught at least one pass in all 47 career games in which he appeared.

- At Colorado (9/12), amassed 11 catches for 138 yards.
- Against Temple (9/19), hauled in 11 receptions for 156 yards.
- Against Florida International (10/3), set a school record and career-best with 15 receptions for 159 receiving yards with a score.
- At Bowling Green (10/10), caught 13 passes for 156 yards with a touchdown.
- Against Toledo (10/24), snared 12 passes for 159 yards with two touchdowns.
- At Buffalo (11/27), in his final collegiate game amassed six catches and 138 receiving yards.

AS A JUNIOR (2014), named All-MAC first team wide receiver after starting all 12 games and leading all Minutemen with 1,281 receiving yards, 85 catches, seven touchdown receptions and 106.8 yards receiving per game. Was on the midseason Biletnikoff Award watch list and named a Phil Steele first team All-MAC wide receiver. Ranked ninth nationally among NCAA Division I FBS competitors in receiving yards per game (106.8) 10th for total receiving yards (1,281) and 11th in receptions per game (7.1). Finished first in the Mid-American Conference in receptions per game and second for receiving yards and receiving yards per game.

- Against Boston College (8/30), pulled in two receptions totaling 90 yards, including a 77-yard touchdown scamper.
- At Penn State (9/20), tallied 99 yards on four catches, including a 77-yard touchdown reception.
- Against Bowling Green (9/27), tied the school record for receptions in a game (13) and earned a single-game personal-best of 179 yards and two touchdowns.
- At Miami (Ohio) (10/4), collected a game-high 154 receiving yards over nine receptions.
- Against Eastern Michigan (10/18), eclipsed his previous single-game best with 193 receiving yards, while he tied the program record with 13 receptions for the second time.
- Against Ball State (11/12), set a personal best with 239 receiving yards and tied the single game program record for the third time with 13 receptions. The 239 receiving yards he put up against Ball State were the most by a MAC player in 2014 and third-highest total in NCAA Division I.

AS A SOPHOMORE (2013), started 11 of 12 games at wide receiver and led the team with 61 receptions, 680 receiving yards (680) and four touchdowns. Finished second on the team with 680 all-purpose yards. Finished ninth in the MAC and 64th nationally with his 5.1 receptions per

- Against Maine (9/7), had a single-game career high 11 catches, a thenpersonal record 85 receiving yards, while he pulled in his first touchdown pass as a Minuteman.
- At Kansas State (9/14), collected a game-high 98 receiving yards on nine
- Against Vanderbilt (9/21), notched his second career touchdown grab.

#### COLLEGE:

Posted seven receptions totaling 45 yards on the day.

• At Buffalo (10/19), recorded 94 receiving yards through seven receptions, with five resulting in first downs and two going for 20 or more yards.

AS A FRESHMAN (2012), played in 11 games with eight starts at wide receiver. Caught 20 passes for 206 yards and made four grabs for 20 or more yards. Had at least one catch in each contest.

- At Connecticut (8/30), made his first collegiate reception when he hauled in a 15-yard pass.
- Against Indiana (9/8), pulled in three catches for 33 yards.
- At Akron (11/10), made three receptions for 50 yards, including hauling in his longest grab of the season for 35 yards.
- · Majored in communications at Massachusetts.

#### **PERSONAL:**

- Attended Piscataway Township (N.J.) High School and was MSG Athlete
  of the Year. Was selected second team all-state selection and first team
  all-county and all-area teams.
- Served as team captain as a senior while playing wide receiver and

safety. Led Piscataway High School to a pair of state championship titles in 2010 and 2011.

- · Also played basketball in high school.
- Follow Sharpe on Twitter and Instagram at @Show19ine.
- Follow Sharpe on Snapchat at @godsgift23.
- List of favorites: (TV show) "Martin"; (movie) "Friday"; (musician) Meek Mill; (athlete as a child) Allen Iverson and LeBron James; (food) seafood; and (guilty pleasure) M&Ms.
- Born Tajae Lamar Sharpe on Dec. 23, 1994 in Newark, N.J.

			T	AJAE	SHAR	PE'S (	COLLE	EGE ST	ATISTI	CS				
					RECI	EIVING				RUSH	IING			
Year	Team	GP	GS	No	Yds	Avg	Lg	TD	Att	Yds	Avg	Lg	TD	
2012	Massachusetts	11	8	20	206	10.3	35	0	0	0	0.0	0	0	
2013	Massachusetts	12	11	61	680	11.1	38	4	0	0	0.0	0	0	
2014	Massachusetts	12	12	85	1,281	15.1	77t	7	3	14	4.7	12	0	
2015	Massachusetts	12	12	111	1,319	11.9	49	5	1	-3	-3.0	-3	0	
Colleg	e Totals	47	43	277	3,486	12.6	77t	16	4	11	2.8	12	0	

#### **Single-Game Highs**

Receptions - 15 vs. Florida International (10/3/15) Receiving Yards - 239 vs. Ball State (11/12/14)

Long Reception - 77t at Penn State (9/20/14)

Receiving Touchdowns - 2 (Three times, last vs. Toledo (10/24/15)

Rushes - 2 vs. Colorado (9/6/14) Rushing Yards - 14 vs. Colorado (9/6/14)

2016 Teni	nesse	e Titans			RE	CEIVING				Nov 6	@	SD							
Date		Орр.	W/L	P/S	No	Yds	Avg	Lg	TD	Nov 13		GB							
Sept 11		Min	L	S	7	76	10.9	17	0	Nov 20	@	Ind							
Sept 18	@	Det	W	S	4	33	8.3	12	0	Nov 27	@	Chi							
Sept 25		Oak	L	S	3	48	16.0	23	0	Dec 11		Den							
Oct 2	@	Hou	L	S	2	15	7.5	10	0	Dec 18	@	KC							
Oct 9	@	Mia								Dec 24	@	Jax							
Oct 16		Cle								Jan 1		Hou							
Oct 23		Ind								Totals			1-3	4/4	16	172	10.8	23	0
Oct 27		Jax																	

				TAJ	AE SH	ARPE'	'S NFI	L STAT	ISTICS					
REGU	LAR SEASON							RUSH	IING					
Year	Team	GP	GS	No	Yds	Avg	Lg	TD	Att	Yds	Avg	Lg	TD	
2016	Tennessee	4	4	16	172	10.8	23	0	0	0	0.0	-	0	
NFL T	otals	4	4	16	172	10.8	23	0	0	0	0.0	-	0	

### Single-Game Highs

Receptions - 7 vs. Minnesota (9/11/16)

Receiving Yards - 76 vs. Minnesota (9/11/16)

Long Reception - 23 vs. Oakland (9/25/16)

Touchdowns -



PRO: LeShaun Sims was selected by the Titans in the fifth round of the 2016 NFL Draft. His presence adds more youth and athleticism to an already-competitive defensive back unit, and he also will vie for time on special teams. With the reputation as a tough and physical corner and a willing tackler, he possesses the physical tools to match up with NFL receivers after a successful four-year career at Southern Utah.

#### **CAREER HIGHLIGHTS:**

 In 2015, Sims was a first-team All-Big Sky performer, finishing the campaign with a pair of interceptions and 54 tackles. He helped the Thunderbirds win the conference title.

#### **TITANS TIDBITS:**

- He was commonly referred to as "Swis" in college because for his first college game the name on the back of his jersey was upside down. The nickname stuck.
- Prior to Sims, no prior student-athlete from Andre Agassi Prep in Las Vegas, Nev., had ever earned an athletic scholarship. When he was a high school freshman, the Stars played eight-man football in the public charter school's first year with a football team. They moved to 11-man football during his sophomore year, and by his senior season, the team won a league title.
- Sims is a movie buff who lists "Training Day" among his all-time favorites.

#### **CAREER TRANSACTIONS:**

• The Las Vegas, Nev., native was selected by the Titans in the fifth round (157th overall) of the 2016 NFL Draft.

#### **SEASON RECAPS:**

**2016 (1/0):** Has tied for the team lead in special teams tackles once in 2016 (at HOU). Appeared in his first career NFL game at Houston (10/2/16).

- Against Minnesota (9/11), was inactive.
- At Detroit (9/18), was inactive.
- · Against Oakland (9/25), was inactive.
- At Houston (10/2), made his NFL debut as a reserve on special teams and recorded a tackle on coverage units.

#### COLLEGE:

 In four seasons at Southern Utah, he appeared in 47 total games with 46 starts, including starts in every game during his final three seasons. His career totals included 220 tackles, eight interceptions, 27 passes defensed, one forced fumble, five fumble recoveries and four tackles for loss.

AS A SENIOR (2015), started all 12 games for the Thunderbirds and finished the season with two interceptions (one returned for a touchdown),

12 passes defensed, 54 tackles, 2.5 tackles for loss and one forced fumble. Named first-team All-Big Sky Conference at cornerback. Played in the East-West Shrine Game following the season's conclusion.

**AS A JUNIOR (2014),** appeared in all 12 games and tallied 67 total tackles, two fumble recoveries and nine pass breakups. Named third-team All-Big Sky.

**AS A SOPHOMORE (2013),** started all 13 games at cornerback. Led the team's corners with 62 tackles and tied for second on the team with three interceptions and four passes defensed. Added two fumble recoveries and 1.5 tackles for loss.

**AS A REDSHIRT FRESHMAN (2012),** played in 10 games with nine starts, missing one contest due to injury. Tallied 37 tackles and tied for the team lead with three interceptions. Added two passes defensed and recovered a fumble.

#### AS A FRESHMAN (2011), redshirted.

• Graduated in April 2016 with a degree in exercise science.

- Single, splits time between Nashville and Las Vegas, Nev.
- Attended Andre Agassi Prep (Las Vegas, Nev.), where he earned second-team all-state honors as a wide receiver and defensive back. As a senior, he tallied 52 tackles and a team-leading six interceptions on defense. On offense, he produced more than 400 receiving yards and five receiving touchdowns while rushing for 170 yards and another score.
- On Twitter: @LeshaunSims
- List of favorites: (movie) "Training Day"; (musician or band) J. Cole; (food) spaghetti; (guilty pleasure) Oreo McFlurry; and (athlete as a child) Allen lyerson
- Born LeShaun V. Sims on Sept. 18, 1993 in Las Vegas, Nev.

				Les	SHAL	JN SII	MS C	OLL	EGE	STATI	ISTIC	S			
REGU	LAR SEASON	1			TA	CKLES				INTE	RCEPT	IONS	FUM	BLES	
Year	Team	GP	GS	Tot	Solo	Asst	Sk	Yds	TFL	INT	TD	PD	FF	FR	
2012	SO. UTAH	10	9	37	22	15	0.0	0	0.0	3	0	2	0	1	
2013	SO. UTAH	13	13	62	41	21	0.0	0	1.5	3	0	4	0	2	
2014	SO. UTAH	12	12	67	46	21	0.0	0	0.0	0	0	9	0	2	
2015	SO. UTAH	12	12	54	30	24	0.0	0	2.5	2	1	12	1	0	
Colleg	e Totals	47	46	220	139	81	0.0	0	4.0	8	1	27	1	5	

2016 To	nessee .	Titano																l Nov. C	@ C	, D																
				T. ( 0			01	V I.	000	T-1	1.7	v 1.						Nov 6	@ S	υD																
Date	Орр	W/L	P/S	Tot S	OIO A	ASSt	SK	- Yas	QBP	IFL	ınt-	Yas -	ו עוי	ו עי	+ +	K-Y	'ds SpT	_ Nov 1	GB																	
Sept 11	Min	L	IA															Nov 2	@  1	nd																
Sept 18	@ Det	W	IA															Nov 2	@ (	Chi																
Sept 25	Oak	L	IA															Dec 1	Den																	
Oct 2	@ Hou	L	р	0	0	0	0.0	0.0	0	0	0	0	0	0	0	0	0 1	Dec 1	@ K	C																
Oct 9	@ Mia																	Dec 2	. @ J	ax																
Oct 16	Cle																	Jan 1	Hou																	
Oct 23	Ind																	Totals			1-3	1/0	0	0	0	0.0	0.0	0	0	0	0	0	0	0 (	0	- 4
Oct 27	Jax																																			

	Leshaun SIMS' NFL STATISTICS																		
REGUI	EGULAR SEASON TACKLES INTERCEPTIONS FUMBLES ear Team GP GS Tot Solo Asst Sk Yds QBP TFL No Yds Lg TD PD FF FR Yds SpT																		
Year	Team	GP	GS	Tot	Solo	Asst	Sk	Yds	QBP	TFL	No	Yds	Lg	TD	PD	FF	FR	Yds	SpT
2016	Tennessee	1	0	0	0	0	0.0	0.0	0	0	0	0	0	0	0	0	0	0	1
NFL To	otals	1	0	0	0	0	0.0	0.0	0	0	0	0	0	0	0	0	0	0	1
	<b>-Game Highs</b> I Teams Tackle	es - 1	at Ho	ouston	(10/2	/16)													



# 67 SPAIN

GUARD • 6'4" • 330 LBS • COLLEGE: WEST VIRGINIA

ACQUIRED: FREE AGENT - 2015 • NFL EXPERIENCE (NFL/TITANS): 2/2

HOMETOWN: PETERSBURG, VA.

GAMES PLAYED/GAMES STARTED: 11/10 (PLAYOFFS: 0/0)

PRO: Quinton Spain was one of two rookie free agents to make the Titans' 53-man roster out of training camp in 2015. After playing sparingly at the beginning of his rookie campaign, he started the final six games at left guard. The 6-foot-4-inch, 330-pounder has the versatility to play both guard and tackle on the pro level. The Petersburg, Va., native was a two-time All-Big 12 selection during his tenure at West Virginia University.

#### **CAREER HIGHLIGHTS:**

- Spain started the final six games of his 2015 rookie season at left guard.
- Spain recorded his first NFL start 11 games into his rookie season on Nov. 29, 2015 against the Oakland Raiders.
- He made his professional debut against Buffalo on Oct. 11, 2015.

#### **TITANS TIDBITS:**

• Spain hosted his first NFL Skills Camp in Nashville in June 2016.

#### **CAREER TRANSACTIONS:**

• The Petersburg, Va., native was signed by the Titans as an undrafted free agent on May 11, 2015.

#### **SEASON RECAPS:**

#### 2016 (4/4):

- Against Minnesota (9/11), started at left guard.
- At Detroit (9/18), started at left guard and blocked for an offense that amassed 363 total yards in a 16-15 comeback win.
- Against Oakland (9/25), started at left guard and was a part of an offensive line that helped produce 393 total yards and allow just one sack on 33 pass attempts.
- At Houston (10/2), started at left guard.

**2015** (7/6): Played in seven games with six starts at left guard as a rookie. Was inactive for eight games and did not play in another contest. Made his first career NFL start at Oakland (11/29/15). Made his NFL debut as a reserve against Buffalo (10/11/15).

- Against Buffalo (10/11), played in his first career NFL game as a reserve at left guard when Taylor Lewan left the game briefly with an injury.
- Against Oakland (11/29), made his first career NFL start at left guard.
- Against Jacksonville (12/6), started at left guard and helped block for a Titans' offense that amassed 467 total yards.
- At N.Y. Jets (12/13), started at left guard.
- At New England (12/20), started at left guard.
- Against Houston (12/27), started at left guard. Moved to right tackle for one snap when Byron Bell left the game with an injury.
- At Indianapolis (1/3), started at left guard.

#### COLLEGE:

- Played in 50 career games with 38 starts at West Virginia and was a twotime All-Big 12 team honoree.
- As a senior (2014), started 12 games at left guard and was named All-Big 12 first team by ESPN.com, All-Big 12 second team by Associated Press and All-Big 12 honorable mention by the coaches. Was used on 1,084 plays, including 1,009 offensive plays. Helped pave the way for the offense to average 499.8 yards per game of total offense, 33.5 points per game, 182.8 rushing yards and 317.0 passing yards.
- As a junior (2013), named All-Big 12 Conference third team by Phil Steele and All-Big 12 Conference honorable mention by the coaches. Started all 12 games, the first four at left tackle and the final eight contests at left guard. Was used on 791 offensive plays, the second most on the offense.

- As a sophomore (2012), started all 13 games at left tackle. Also saw action at guard. Saw action in 967 of 998 offensive plays in 2012 and finished year No. 2 on the line with 57.5 knockdowns.
- As a redshirt freshman (2011), added depth at both tackle positions.
   Played in 13 games with one start and saw action on 266 plays. Only allowed one sack the entire season. Saw action in 30 or more plays in four games.
- · As a freshman (2010), redshirted.

#### PERSONAL:

- Has a son, Kingston Lamar Spain.
- Attended Petersburg (Va.) High School and played in the U.S. Army All-American game.
- As a senior, scored four touchdowns as a fullback on goal line packages.
   Collected 103 tackles as a defensive tackle and forced seven fumbles and recovered five fumbles. Also recorded 23 tackles for loss, five sacks and had seven games with 10 or more tackles.
- Follow Spain on Twitter: @quinton\_spain
- · Follow Spain on Instagram: @mr.undrafted
- Born Quinton Lamar Spain on Aug. 7, 1991 in Petersburg, Va.

# **QUINTON SPAIN'S NFL STATISTICS**

# REGULAR SEASON

Year	Team	GP	GS	
2015	Tennessee	7	6	
2016	Tennessee	4	4	
NFL T	otals	11	10	

#### Starts Breakdown:

2015 - LG 6; 2016 - LG 4

#### **Additional Statistics**

Tackles - 1 (2015)





PRO: The Titans signed Sean Spence as an unrestricted free agent during the 2016 offseason to bring depth and experience to the inside linebacker position. The 5-foot-11-inch, 231-pounder spent his first four NFL seasons with the Pittsburgh Steelers, including his initial three campaigns working with current Titans defensive coordinator Dick LeBeau. The University of Miami product missed the entirety of his first two pro seasons, but bounced back to play in 31 regular season games in his next two campaigns (2014-15). Spence's speed and athleticism allow him to roam the field from sideline to sideline and be disruptive against the run and the pass.

#### **CAREER HIGHLIGHTS:**

• In 2014, Spence played in all 16 games with nine starts and registered career-highs with 52 tackles, including a sack.

#### TITANS TIDBITS:

• Spence was the recipient of the Pittsburgh Steelers' Ed Block Courage Award in 2014.

#### **CAREER TRANSACTIONS:**

- The Miami, Fla., native was originally selected by the Pittsburgh Steelers in the third round (86th overall) of the 2012 NFL Draft.
- Signed by the Titans as an unrestricted free agent on March 16, 2016.

#### **SEASON RECAPS:**

**2016** (4/2 - Tennessee): Leads the team with five special teams tackles. Tied for second on the squad with 21 tackles. Has led the team in special teams tackles once in 2016 (vs. OAK).

- Against Minnesota (9/11), made his Titans debut as a reserve linebacker and collected four tackles, a quarterback pressure and a pass defensed.
   Broke up a pass intended for Kyle Rudolph in the first quarter. Teamed with Avery Williamson to stuff Adrian Peterson for a two-yard loss on the rush off left tackle in the second quarter.
- At Detroit (9/18), made his first start in a Titans uniform at linebacker and tied a career-high with eight tackles. Notched a special teams tackle on coverage units.
- Against Oakland (9/25), started at linebacker and tallied five tackles. Led the team with a career-high four special teams tackles.
- At Houston (10/2), played as a reserve at linebacker and recorded four tackles and two quarterback pressures.

**2015** (15/4, 2/0 - Pittsburgh): Played in 15 regular season games with four starts and notched 34 tackles and a sack. Posted three special teams tackles. Was inactive for one contest. Saw action as a reserve in both postseason contests.

- Against Baltimore (10/1), recorded his second career sack, taking down Joe Flacco.
- At San Diego (10/12), posted a career-high eight tackles.

**2014** (16/9, 1/1 - Pittsburgh): Saw action in all 16 games with nine starts and posted 52 tackles, a sack, a fumble recovery and a pass defensed. Also collected three special teams tackles. Started in his postseason debut in the AFC Wild Card Game against Baltimore (1/3).

- Against Cleveland (9/7), made his NFL debut.
- At Jacksonville (10/5), recorded a season-high six tackles and his first career pass breakup.
- Against Houston (10/20), registered his first fumble recovery on defense on a fumble that was forced by Jason Worlds.
- Against Cincinnati (12/28), recorded his first career sack, a seven-yard takedown of Andy Dalton.

• Against Baltimore in the AFC Wild Card Game (1/3), registered a sack and forced fumble on Joe Flacco, both postseason firsts.

**2013 (0/0 - Pittsburgh):** Missed the entire season after being placed on the physically unable to perform list on Aug. 25, 2013 because of a knee injury.

**2012 (0/0 - Pittsburgh):** Missed the entire season after being placed on injured reserve on Aug. 31, 2012 because of a knee injury suffered in the preseason.

#### **COLLEGE:**

- Started 40 of 47 games at Miami (Fla.) and finished his career ranked 11th in school history with 318 tackles (170 solo) that included 10.5 sacks for minus-87 yards and 47.0 stops for losses totaling 164 yards. Forced four fumbles, recovered another, deflected nine passes and had a seven-yard interception return for a touchdown.
- Became the first Hurricane to record 100 tackles in consecutive seasons (111 in 2010 and 106 in 2011) since 2003 (Jonathan Vilma made 133 stops in 2002 and 127 in 2003) and is just one of six Hurricanes to ever record 100 tackles at least twice in a career.
- As a senior (2011), earned All-American fourth-team honors from Phil Steele, as the Butkus Award semifinalist. Was the recipient of the team's Captain's Award and Jack Hardin Most Outstanding Player Award. Earned All-Atlantic Coast Conference first-team honors from the Atlantic Coast Sports Media Association. Started the team's final 11 games and led the team with 106 tackles (54 solo), three sacks for minus 23 yards and a team-high 14 stops for losses of 39 yards. Finished fourth in the ACC with an average of 9.64 tackles per game. Also caused a fumble, deflected one pass and registered at least 10 tackles in six games.
- As a junior (2010), the team's Most Valuable Player earned second-team All-ACC honors from the Atlantic Coast Sports Media Association. One of seven Hurricanes to start all 13 games, the weakside linebacker finished second on the team and fifth in the conference with a career-high 111 tackles (59 solo) that included 2.5 sacks for minus 21 yards. Paced the Hurricanes and ranked fourth in the league with a career-high 17.0 stops for losses of 61 yards for a team that ranked 22nd in the nation in total defense (323.31 ypg). Caused two fumbles, recovered another and deflected six passes.
- As a sophomore (2009), started seven of the 10 games he appeared in and finished with 36 tackles (19 solo). Finished with three sacks for minus 28 yards, 6.5 stops for losses of 33 yards and a quarterback pressure.
- As a freshman (2008), named a Freshman All-American selection by The Sporting News and College Football News. Was named the Atlantic Coast Conference Defensive Rookie of the Year by the Atlantic Coast Sports Media Association. Started the last nine games, finishing third on the team with 65 tackles (38 solo) that included two sacks and a team-high 9.5 stops for losses of 31 yards. Also caused a fumble and deflected a pass, scoring on a seven-yard interception return during his first career start against Florida State.
- Majored in general studies at Miami (Fla.).

- Attended Northwestern High School (Miami, Fla.) and was a four-star prospect, rated 13th among the nation's outside linebackers by Rivals.com.
- As a senior in 2007, the team's national championship campaign, he delivered 123 tackles with two interceptions and three sacks.
- Was rated the second-best outside linebacker in the country by ESPN and earned All-American honors from Prep State. Added all-state accolades

from the Florida Sportswriters Association and ranked sixth on the Miami | • Has one daughter, Summer Joy. Herald South Florida Top 25. Was selected to the Atlanta Journal-Constitution Super Southern 100 team and competed in the inaugural Under-Armour All-Star game

- During his junior campaign, the team compiled a 15-0 record, with the linebacker leading the state with 197 tackles that included 10 stops behind the line of scrimmage while picking off two more passes.
- Moved into the starting lineup as a sophomore, picking off a pair of passes while recording 96 tackles.
- Follow Spence on Twitter at @3Spence1.
- Born Sean Ryan Christopher Spence on June 7, 1990 in Miami, Fla.

SEAN SPENCE'S GAME-BY-GAME  2012 Pittsburgh Steelers  Oct 1 Bal L S 7 4 3 1.0 6.0 NA NA 0 0 0 0 0 0 0 0																																				
2012 Pitt Date									QBP on Aug			ds -	TD F	D F	FF	R - Yo	ds SpT	Oct 1 Oct 12 Oct 18	Bal @ SD Ari	L W	S S	7 8 4	4 8 4	3 0	1.0 0.0 0.0	6.0 0.0 0.0	NA NA NA	NA NA	0	0	0	0	0	0	0	0 0
Totals			0/0	0	0	0	0.0	0.0	0117109	0	0	0	0	0	)	0	0 0	Oct 15	@ KC	Ľ	р	0	0	0	0.0	0.0	NA	NA	0	0	0	0	0	0	0	1
																		Nov 1	Cin	L	p	0	0	0	0.0	0.0	NA	NA	0	0	0	0	0	0	0	1
2013 Pitt				_														Nov 8	Oak	W	p	0	0	0	0.0	0.0	NA	NA	0	0	0	0	0	0	0	0
Date	Орр								QBP					D F	- FI	R - Yo	ds SpT	_ Nov 15	Cle	W	р	4	4	0	0.0	0.0	NA	NA	0	0	0	0	0	0	0	0
Tetale		Pla							(PUP) I					•		^		Nov 29 Dec 6	@ Sea	W	p	2	2	0	0.0	0.0	NA	NA	0	0	0	0	0	0	0	0
Totals			0/0	0	0	0	0.0	0.0	0	0	0	0	0	0	0	0	0 0	Dec 6 Dec 13	Ind @ Cin	W	IA	٥	٥	۸	0.0	0.0	NA	NIA	٥	۸	٥	٥	٥	٥	٥	٥
2014 Pitt	to hurah	Ctoolo																Dec 13	Den	W	p	1	4	0	0.0	0.0	NA	NA	0	0	0	0	0	0	0	0
Date	Opp		P/S	Tot S	Solo A	eet	Sk	- Yds	QBP	TFI	Int - Y	de .	TD F	ה FI	- FI	R . Yr	ds SpT	Dec 20 Dec 27	@ Bal	ı v	p n	1	1	0	0.0	0.0	NA	NA	0	0	0	0	0	0	0	0
Sept 7	Cle	W	D	0	0	()	0.0	0.0	NA	NA	0	0	0	0	)	0	0 2	Jan 3	@ Cle	W	n	1	1	0	0.0	0.0	NA	NA	0	0	0	0	0	0	0	0
Sept 11	@ Bal	L	D	0	0	0	0.0	0.0	NA	NA	0	0	0	0	)	0	0 0	Totals	© 010		15/4	34	27	7	1.0	6.0	NA	NA	0	0	0	0	0	0	0	3
Sept 21	@Car	W	p	2	2	0	0.0	0.0	NA	NA	0	0	0	0	)	0	0 1	Playoff	S																	
Sept 28	TB	L	s	3	2	1	0.0	0.0	NA	NA	0	0	0	0	)	0	0 0	Jan 9	@ Cin	W	р	0	0	0	0.0	0.0	NA	NA	0	0	0	0	0	0	0	NA
Oct 5	@ Jax	W	S	6	3	3	0.0	0.0	NA	NA	0	0	0	1	)	0	0 0	Jan 17	@ Den	L	p	0	0	0	0.0	0.0	NA	NA	0	0	0	0	0	0	0	NA
Oct 12	@Cle	L	S	5	2	3	0.0	0.0	NA	NA	0	0	0	0	)	0	0 0	Totals		1-1	2/0	0	0	0	0.0	0.0	NA	NA	0	0	0	0	0	0	0	NA
Oct 20	Hou	W	S	6	5	1	0.0	0.0	NA	NA	0	0	0	0	)	1	0 0																			
Oct 26	Ind	W	р	1	0	1	0.0	0.0	NA	NA	0	0	0	0	)	0	0 0	2016 T	ennessee																	
Nov 2	Bal	W	p	2	1	1	0.0	0.0	NA	NA	0	0	0	0	)	0	0 0	Date	Орр		P/S	Tot S	iolo A			- Yds	QBP	TFL	Int-		TD	PD	FF	FR - Y		
Nov 9	@NYJ	L	р	6	2	4	0.0	0.0	NA	NA	0	0	0	0	)	0	0 0	Sept 11		L	р	4	1	3	0.0	0.0	1	0	0	0	0	1	0	0	0	0
Nov 17	@Ten	W	S	5	2	3	0.0	0.0	NA	NA	0	0	0	0 1	)	0	0 0	Sept 18		W	S	8	2	6	0.0	0.0	0	0	0	0	0	0	0	0	0	1
Nov 30	NO.	L	p	2	1	1	0.0	0.0	NA	NA	0	0	0	0	)	0	0 0	Sept 25		L	S	5	3	2	0.0	0.0	0	0	0	0	0	0	0	0	0	4
Dec 7	@Cin	W	S	4	1	3	0.0	0.0	NA	NA	0	0	0	0 1	)	0	0 0	Oct 2	@ Hou	L	р	4	2	2	0.0	0.0	2	0	0	0	0	0	0	0	0	0
Dec 14	@Atl KC	W	S	3	3	0	0.0	0.0	NA	NA	0	0	0	0 1	)	0	0 0	Oct 9	@ Mia Cle																	
Dec 21 Dec 28	Cin	W	S S	3	3	2	0.0	0.0 7.0	NA NA	NA NA	0	0	0	0	)	0	0 0	Oct 16 Oct 23	Ind																	
Totals	CIII	11-5		52	29	23	1.0	7.0	NA NA	NA	0	0	0	1	) 1	1	0 3	Oct 27	Jax																	
Playoffs		11-3	10/3	32	23	23	1.0	7.0	IVA	INA	U	U	U	'	,		0 3	Nov 6	@ SD																	
Jan 3	Bal	- 1	S	2	1	1	1.0	13.0	NA	NA	0	0	0	0	1	0	0 NA	Nov 13	GB																	
	Jul				- 4						0	0	0																							
Totals		0-1	1/1	2	1	1							•	•		-																				
Totals 2015 Pitt	tsburgh			2	1	1	1.0											Dec 11	Den																	
	tsburgh Opp	Steele		2 Tot S		•				TFL	Int - Y	ds -	TD F	D F	FFI	R - Yo	ds SpT																			
2015 Pitt		Steele	rs			•				TFL NA	Int - Y	<b>ds -</b>	<b>TD F</b>	<b>D</b> FI	F <b>FI</b>	<b>R - Yo</b>	<b>ds SpT</b>	Dec 11	Den																	
2015 Pitt Date	Орр	Steele W/L L W	rs P/S	Tot S		•	Sk	- Yds	QBP			<b>ds -</b>	TD F	0 0 0	)	<b>R - Yo</b> 0 0		Dec 11 Dec 18	Den @ KC																	
2015 Pitt Date Sept 10	Opp @ NE	Steele W/L	ers P/S	Tot S	Solo A	•	<b>Sk</b> 0.0	- Yds 0.0	QBP NA	NA	0	0	TD F	<b>PD F</b> 1 0 0 0 0 0	)	0	0 0	Dec 11 Dec 18 Dec 24	Den @ KC @ Jax	1-3	4/2	21	8	13	0.0	0.0	3	0	0	0	0	1	0	0	0	5

	SEAN SPENCE'S NFL STATISTICS																		
REGU	LAR SEASON	ı		TAC	KLES						INT	ERCE	PTIO	NS		FUN	/IBLE	S	
Year	Team	GP	GS	Tot	Solo	Asst	Sk	Yds	QBP	TFL	No	Yds	Lg	TD	PD	FF	FR	Yds	SpT
2012	Pittsburgh	0	0	0	0	0	0.0	0.0	NA	NA	0	0	0	0	0	0	0	0	0
2013	Pittsburgh	0	0	0	0	0	0.0	0.0	NA	NA	0	0	0	0	0	0	0	0	0
2014	Pittsburgh	16	9	52	29	23	1.0	7.0	NA	NA	0	0	0	0	1	0	1	0	3
2015	Pittsburgh	15	4	34	27	7	1.0	6.0	NA	NA	0	0	0	0	0	0	0	0	3
2016	Tennessee	4	2	21	8	13	0.0	0.0	3	0	0	0	0	0	1	0	0	0	5_
NFL T	otals	35	15	107	64	43	2.0	13.0	3	0	0	0	0	0	2	0	1	0	11
PLAY	OFFS			TAC	KLES						INT	ERCE	PTIO	NS		FUN	/IBLE	S	
<u>Year</u>	Team	GP	GS	Tot	Solo	Asst	Sk	Yds	QBP	TFL	No	Yds	Lg	TD	PD	FF	FR	Yds	SpT
2014	Pittshurah	1	1	2	1	1	1 0	13.0	NΔ	NΔ	0	Λ	0	Λ	Ω	1	Λ	Λ	Ω

FLAI	JEFS			IAC	NLES	)					1141	EKCE	FIIO	INO		FUN	IIDLE.	3	
Year	Team	GP	GS	Tot	Solo	Asst	Sk	Yds	QBP	TFL	No	Yds	Lg	TD	PD	FF	FR	Yds	SpT
2014	Pittsburgh	1	1	2	1	1	1.0	13.0	NA	NA	0	0	Ō	0	0	1	0	0	0
2015	Pittsburgh	2	0	0	0	0	0.0	0.0	NA	NA	0	0	0	0	0	0	0	0	0
NFL T	otals	3	1	2	1	1	1.0	13.0	NA	NA	0	0	0	0	0	1	0	0	0

Single-Game Highs
Tackles - 8 (Twice, last at Detroit 9/18/16)

Sacks - 1 (Twice, last vs. Baltimore 10/1/15)

Passes Defensed - 1 (Twice, last vs. Minnesota 9/11/16)

Fumble Recovery - 1 vs. Houston (10/20/14) Special Teams Tackles - 4 vs. Oakland (9/25/16)

# Playoff Single-Game Highs

Tackles - 2 vs. Baltimore (1/3/15) Sacks - 1 vs. Baltimore (1/3/15)

Forced Fumble - 1 vs. Baltimore (1/3/15)



# 24 STAFFORD

SAFETY • 6'1" • 218 LBS • COLLEGE: NEBRASKA

ACQUIRED: 7TH ROUND - 2013 • NFL EXPERIENCE (NFL/TITANS): 4/4

HOMETOWN: RIVERSIDE, CALIF.

GAMES PLAYED/GAMES STARTED: 51/3 (PLAYOFFS: 0/0)



Captain: 2016

PRO: The Titans selected hard-hitting, physical safety Daimion Stafford in the seventh round of the 2013 NFL Draft. In his first three seasons, Stafford appeared in all but one game as a key member of the special teams corps and as a reserve safety. His 34 special teams tackles during that time led the Titans. He developed a reputation as a sure tackler and playmaker during his two seasons at Chaffey (Rancho Cucamonga, Calif.) College and two seasons at the University of Nebraska.

#### **CAREER HIGHLIGHTS:**

- In 2015, Stafford played in all 16 games and set a career high with two starts.
- In 2014, Stafford led the team with 13 special teams tackles. He also tallied 33 tackles, a sack, two quarterback pressures, two tackles for loss, three passes defensed and an interception as a reserve on defense.
- Stafford recorded his first career interception at Philadelphia on Nov. 23, 2014.
- In 2013, he was one of two Titans rookies, along with Chance Warmack, to play in all 16 games. Stafford ranked fourth on the team with 12 special teams tackles.
- As a senior at Nebraska, Stafford was named first-team All-Big Ten in a media poll after starting 14 games, leading the team with four interceptions and ranking second on the squad with 96 tackles.

#### **TITANS TIDBITS:**

- At Norco (Calif.) High School, his coach was Todd Gerhart, the father of NFL running back Toby Gerhart.
- Navigating through his youth was not always an easy process for Stafford and his two sisters. But thanks to the efforts of many, he persevered. Those that inspired and helped him included his mother, LaTanya Henderson; Norco High School guidance counselor Kristine McCollough; Norco football coach Todd Gerhart; and Daniel Kelley, the head of his "second family." Stafford spent time living with the Gerhart and Kelley families during high school.
- In his first game at Nebraska against Chattanooga, Stafford a made thunderous tackle and forced a fumble on the play. A replay of the hit on YouTube received over 60,000 views.

#### **CAREER TRANSACTIONS:**

• The Riverside, Calif., native was selected by the Titans in the seventh round (248th overall) of the 2013 NFL Draft.

### SEASON RECAPS:

2016 (4/1): Has tied for the team lead in passes defensed once in 2016 (at DET).

- Against Minnesota (9/11), played as a reserve at safety and on special teams. Collected three tackles on defense.
- At Detroit (9/18), saw significant action as a reserve at safety and posted four tackles, a stop for loss and a pass defensed. Broke up a pass intended for Eric Ebron in the end zone late in the third quarter. Burst through the line and dropped Dewayne Washington for a two-yard loss on a rush off left end in the final stanza. Stuffed Theo Riddick for no gain on a short pass during the Lions' final drive in the fourth quarter.
- Against Oakland (9/25), played significant snaps as a reserve at safety and tallied three tackles. Stuffed Latavius Murray for no gain on a rush off right guard in the opening stanza.
- At Houston (10/2), started at safety and recorded a career-high seven tackles.

2015 (16/2): Played in all 16 games with two starts at safety and registered

- 20 tackles, a sack, a quarterback pressure, a tackle for loss and five passes defensed. Ranked fourth on the team with nine special teams tackles. Collected a fumble recovery on special teams coverage units. Made his first career start at safety against Atlanta (10/25/15). Tied for the team lead in sacks once in 2015 (vs. CAR). Tied for the team lead in passes defensed twice (at NE, vs. HOU). Led or tied for the team lead in special teams tackles four times (vs. ATL, vs. CAR, at JAX, vs. HOU).
- At Tampa Bay (9/13), played as a reserve at safety and on special teams.
   Collected two tackles and a pass defensed on defense and two special teams stops on coverage units. Deflected a fourth-and-16 pass intended for Vincent Jackson late in the fourth quarter.
- Against Atlanta (10/25), made his first career start at safety and amassed two tackles and a pass defensed. Notched a special teams stop on coverage units. Broke up a pass intended for Jacob Tamme in the second stanza
- Against Carolina (11/15), saw action as a reserve at safety and tallied two tackles, including a sack, a stop for loss and a quarterback pressure.
   Posted a special teams stop on coverage units. Halted a Panthers' drive by sacking Cam Newton for a 10-yard loss on third-and-eight in the second quarter. Teamed with Brian Orakpo to stuff Greg Olsen for a six-yard loss on a short pass in the second quarter.
- Against Oakland (11/29), saw action as a reserve at safety and recorded three tackles and a pass defensed. Collected a tackle and a fumble recovery on special teams coverage units. Halted a Raiders' drive by breaking up a pass intended for Clive Walford on third-and-three in the first quarter. Recovered a Jeremy Ross fumble on a kickoff return that was forced by Tre McBride at the Raiders' 18-yard line in the third quarter.
- At New England (12/20), started at safety and tallied five tackles and a pass defensed. Tipped a deep pass intended for Rob Gronkowski in the fourth quarter.
- **2014 (15/0):** Appeared in 15 games as a reserve and led the team with a career-best 13 special teams tackles. Compiled career-highs with 33 tackles, an interception, a sack, two stops for loss, two quarterback pressures and three passes defensed. Was inactive for one contest. Led or tied for the team lead in special teams tackles five times in 2014 (at KC, vs. JAX, vs. PIT, at JAX, vs. IND). Led or tied for the team lead in passes defensed twice (at BAL, at PHI). Collected his first career interception at Philadelphia (11/23/14). Set a career-high with six tackles at Houston (11/30/14) and against Indianapolis (12/28/14).
- At Kansas City (9/7), played as a reserve on special teams and tied for the team lead with a career-high three special teams tackles. Stopped Cyrus Gray short of the first down on a fake punt in the third quarter. Tackled Knile Davis at the Chiefs' 17-yard line on a kickoff return in the fourth quarter.
- Against Jacksonville (10/12), saw significant action as a reserve safety and totaled three tackles. Tied for the team lead with a special teams stop.
- Against Houston (10/26), posted four tackles, including a sack, stop for loss and a quarterback pressure. Halted a Texans' drive by sacking Ryan Fitzpatrick for a 12-yard loss on third-and-12 late in the first quarter.
- At Baltimore (11/9), tied a then-career high with four tackles and a pass defensed. Broke up a pass intended for Steve Smith late in the second quarter. Notched a special teams tackle on coverage units.
- Against Pittsburgh (11/17), saw significant action as a reserve safety and notched a then-career-high five tackles, including a stop for loss. Stuffed Dri Archer for a five-yard loss on a screen pass in the second quarter. Tied for the team lead with two special teams tackles.
- At Philadelphia (11/23), amassed two tackles and his first career interception. Posted two special teams tackles on coverage units. Broke

up a pass intended for Jordan Matthews in the end zone on third-and-18 late in the first quarter. Halted an Eagles' drive by intercepting a Mark Sanchez pass intended for Zach Ertz on third-and-six in the third quarter.

- At Houston (11/30), played as a reserve at safety and notched a careerhigh six tackles.
- Against N.Y. Giants (12/7), left the game in the first quarter with an injury.
- Against Indianapolis (12/28), saw significant action as a reserve safety, tied a career high with six tackles and added a quarterback pressure. Tied for the team lead with two special teams tackles. Stuffed Zurlon Tipton for no gain on a rush off left guard in the fourth quarter.

**2013 (16/0):** Appeared in all 16 games as a reserve in his rookie campaign and ranked fourth on the team with 12 special teams tackles and recovered an onside kick. Posted a tackle on defense. Led or tied for the team lead in special teams tackles twice in 2013 (vs. JAX, at IND).

- At Pittsburgh (9/8), made his NFL debut as a reserve on special teams coverage units and tallied a special teams tackle.
- At Houston (9/15), played as a reserve and compiled two special teams tackles on coverage units.
- Against Jacksonville (11/10), led the team with two special teams tackles on coverage units. Stuffed Ace Sanders for a two-yard loss on a punt return in the first guarter.
- At Oakland (11/24), posted a solo special teams tackle. Forced a Jacoby Ford fumble on a punt return but the loose ball was recovered by the Raiders.
- At Indianapolis (12/1), tied for the team lead with two special teams tackles.
- At Denver (12/8), saw limited action as a reserve safety and totaled a solo tackle on defense. Collected a special teams stop.
- Against Arizona (12/15), compiled a solo special teams stop. Pounced on Rob Bironas' onside kick with 44 seconds left in the fourth quarter.

#### **COLLEGE:**

- Stafford attended Nebraska after being one of the most highly soughtafter prospects in the junior-college ranks. He played in 21 total games at Chaffey College in Rancho Cucamonga, Calif., during the 2009 and 2010 seasons. Then, at Nebraska, he started 26 of 27 games and totaled 176 tackles, 1.5 sacks, a quarterback pressure, seven tackles for loss, four interceptions, 17 passes defensed, three forced fumbles and two fumble recoveries. His 176 tackles in his two seasons at Nebraska made up the fourth-best total in school history among two-year players.
- As a senior (2012), named first-team All-Big Ten from the media, BTN, ESPN and Phil Steele, while earning second-team honors from the league's coaches. Started 14 games and ranked second on the team with 96 tackles. He had a team-high four interceptions and added four tackles for loss, a sack, seven passes defensed, two forced fumbles and two fumble recoveries. Helped Nebraska lead the nation in opponent pass completion percentage, while ranking in the top 10 in pass efficiency defense and passing yards allowed.
- As a junior (2011), named honorable mention All-Big Ten by the media in his first season with the Cornhuskers. Totaled 80 tackles to rank third on the team and rank first among defensive backs. Added a team-high 10 pass breakups, along with three tackles for loss and a half sack.
- As a sophomore (2010), played in 11 games for Chaffey College and tied for the team lead with five interceptions. Ranked fourth on the squad with 62 tackles and added three tackles for loss, six total passes defensed. Led

the team with 17 kickoff returns for 475 yards (27.9 avg.), including a 100-yard touchdown return (11/13 vs. Antelope Valley), and also returned nine punts for 136 yards (15.1 avg.).

- As a freshman (2009), played in 10 games and finished second on the team with 85 tackles during his first season with the Chaffey College Panthers. Led the defense with four interceptions and added 1.5 tackles for loss, 10 passes defensed, a forced fumble and a blocked kick. Also returned 12 punts for 201 yards (16.8 avg.) and a touchdown and returned five kickoffs for 133 yards (26.6 avg.).
- · Majored in sociology.

- Single, splits time between Nashville and Norco, Calif., with daughters Genesis, Sophia and Zaiya, and sons Isaac, Ian and Cameron.
- Attended Norco (Calif.) High School after transferring from Arlington (Riverside, Calif.) High School midway through his sophomore year.
- · Nicknamed Davmo.
- On Twitter: @Daymo03
- On Instagram: @hybrid\_39
- List of favorites: (movie) "Menace II Society"; (TV show) "Criminal Minds"; (actor) Denzel Washington; (music artist) Don Trip; (school subject) sociology; (car) Audi; (video game) Madden NFL Football; (food) hamburgers; (athlete as a child) Brian Dawkins; and (pro sports teams as a child) Los Angeles Clippers and Philadelphia Eagles.
- Born Daimion Jerome Stafford on Feb. 18, 1991 in Riverside, Calif.

DAIMION STAFFORD'S GAME-BY-GAME  2013 Tennessee Titans																																			
2013 Tei	nnessee	Titans																2015 To	nnoccoo	Titano	,														
	Date         Opp         W/L         P/S         Tot Solo Asst         Sk         -Yds         QBP         TFL         Int-Yds -TD         PD         FF         FR - Yds         SPT         Date           Sept 8         @ Pit         W         p         0         0         0         0         0         0         0         0         0         0         0         0         0         0         0         0         0         0         0         0         0         0         0         0         0         0         0         0         0         0         0         0         0         0         0         0         0         0         0         0         0         0         0         0         0         0         0         0         0         0         0         0         0         0         0         0         0         0         0         0         0         0         0         0         0         0         0         0         0         0         0         0         0         0         0         0         0         0         0         0         0         0         0         0 <th>Opp</th> <th></th> <th>P/S</th> <th>Tot 9</th> <th>Solo Ass</th> <th>ŧ</th> <th>Sk -</th> <th>Yds</th> <th>QBP</th> <th>TFL</th> <th>Int-</th> <th>Yds -</th> <th>TD F</th> <th>PD F</th> <th>F FR</th> <th>- Yds</th> <th>SnT</th>															Opp		P/S	Tot 9	Solo Ass	ŧ	Sk -	Yds	QBP	TFL	Int-	Yds -	TD F	PD F	F FR	- Yds	SnT			
	Sept 8         @ Pit         W         p         0         0         0         0         0         0         0         0         0         0         0         0         0         0         0         0         0         0         0         0         0         0         0         0         0         0         0         0         0         0         0         0         0         0         0         0         0         0         0         0         0         0         0         0         0         0         0         0         0         0         0         0         0         0         0         0         0         0         0         0         0         0         0         0         0         0         0         0         0         0         0         0         0         0         0         0         0         0         0         0         0         0         0         0         0         0         0         0         0         0         0         0         0         0         0         0         0         0         0         0         0         0																W	n	2		0	0.0	0.0	0	0	0	0	0	1	0 0	0	2			
	pt 15 @ Hou L p 0 0 0 0.0 0.0 0.0 0 0 0 0 0 0 0 0 0 0																ï	n	0	_	0	0.0	0.0	0	0	0	0	0	0	0 0	0	0			
Sept 22	122         SD         W         p         0         0         0.0         0.0         0         0         0         0         0         0         0         0         0         0         0         0         0         0         0         0         0         0         0         0         0         0         0         0         0         0         0         0         0         0         0         0         0         0         0         0         0         0         0         0         0         0         0         0         0         0         0         0         0         0         0         0         0         0         0         0         0         0         0         0         0         0         0         0         0         0         0         0         0         0         0         0         0         0         0         0         0         0         0         0         0         0         0         0         0         0         0         0         0         0         0         0         0         0         0         0         0         0         0<																Ind	ī	n n	1	-	0	0.0	0.0	0	0	0	0	0	0	0 0	0	0		
Sept 29	22 SD W P 0 0 0 0.0 0.0 0.0 0 0 0 0 0 0 0 0 0 0																Buf	ī	n P	0		-	0.0	0.0	0	0	0	0	0	0	0 0	0	0		
Oct 6	29 NYJ W p 0 0 0 0.0 0.0 0 0 0 0 0 0 0 0 0 0 0 0																Mia	ī	n	0	-	-	0.0	0.0	0	0	0	0	0	0	0 0	0	0		
Oct 13	6 KC L p 0 0 0 0.0 0.0 0 0 0 0 0 0 0 0 0 0 0 0																Atl	ī	S	2	-	-	0.0	0.0	0	0	0	0	n	1	0 0	0	1		
Oct 20	6 KC L p 0 0 0 0.0 0.0 0.0 0 0 0 0 0 0 0 0 0 0																@ Hou	ī	n	1	_	0	0.0	0.0	0	٥	0	٥	n	'n	0 0	0	1		
Nov 3		w	r	0	0				0	0	0	0	0	0	0	0 0	0		@ NO	W	n n	0		•	0.0	0.0	٥	0	0	0	n	0	0 0	0	0
Nov 10			r	n	0				0	0	0	0	n	0	n	0 0	2		Car	V V	þ	2	1	-	1.0	10.0	1	1	0	0	0	0	0 0	0	1
Nov 14		_	۲	-	٥				•	n	٥	0	n	n	n	0 0	1		@ Jax	L	p n	4	1	١	0.0	0.0	0	1	٥	٥	٥	٥	0 0	0	1
			r		۰	-			•	U	٥	0	n	0	0	0 0	1			L	۲	1	2	1			0	0	0	٥	U N	1	0 0	0	1
			۲	•	٥					U	٥	0	n	0	0	0 0	2			\/ \//	۲	0	0	١			0	0	0	0	0	١	0 0	0	1
		ī	r	1	1					0	0	0	٥	0	n		1			VV	۲	0	4	•			0	0	0	0	0	0	0 0	0	0
		L	Р	١	١	-			•	0	0	0	0	0	n	-	1			L	r		1	1			•	0	0	0	0	4	0 0	0	0
			۲	•	0	-			•	0	0	0	0	0	0		0			L		5	4	1			•	0	0	0	0	1	0 0	0	0
			۲		۰				•	0	0	0	0	0	0		•			L	r	0	•	•			•	0	0	0	0	1	0 0		
	пои			_	4					0	0	•	0	_	-		_		@ Ind	L		1		-				_	0	•	0	0			
Dec 1 @ Ind L P 0 0 0 0 0.0 0.0 0 0 0 0 0 0 0 0 0 0 0															SpT																				
Sept 7	@ KC	W	р	0	0	0	0.0	0.0	0	0	0	0	0	0	0	0 0	3	Sept 11	Min	L	р	3	3	0	0.0	0.0	0	0	0	0	0	0	0 0	0	0
Sept 14	Dal	L	p	0	0	0	0.0	0.0	0	0	0	0	0	0	0	0 0	0	Sept 18	@ Det	W	D.	4	1	3	0.0	0.0	0	1	0	0	0	1	0 0	0	0
Sept 21	@ Cin	L	р	0	0	0	0.0	0.0	0	0	0	0	0	0	0	0 0	0	Sept 25	Oak	L	D.	3	3	0	0.0	0.0	0	0	0	0	0	0	0 0	0	0
Sept 28	@ Ind	L	p	0	0	0	0.0	0.0	0	0	0	0	0	0	0	0 0	0	Oct 2	@ Hou	L	Ś	7	6	1	0.0	0.0	0	0	0	0	0	0	0 0	0	0
Oct 5	Cle	L	p	0	0	0	0.0	0.0	0	0	0	0	0	0	0	0 0	0	Oct 9	@ Mia																
Oct 12	Jax	W	p	3	2	1	0.0	0.0	0	0	0	0	0	0	0	0 0	1	Oct 16	Cle																
Oct 19	@ Was	L	p	2	0	2	0.0	0.0	0	0	0	0	0	0	0	0 0	0	Oct 23	Ind																
Oct 26	Hou	L	p p	4	2	2	1.0	12.0	1	1	0	0	0	0	0	0 0	0	Oct 27	Jax																
Nov 9	@ Bal	L	p	4	4	0	0.0	0.0	0	0	0	0	0	1	0	0 0	1	Nov 6	@ SD																
Nov 17	Pit	L	D	5	3	2	0.0	0.0	0	1	0	0	0	0	0	0 0	2	Nov 13	GB																
Nov 23	@ Phi	Ĺ	D	2	2	0	0.0	0.0	0	0	1	33	0	2	0	0 0	2	Nov 20	@ Ind																
Nov 30	@ Hou	Ĺ	D	6	5	1	0.0	0.0	0	0	0	0	0	0	0	0 0	_	Nov 27	@ Chi																
Dec 7	NYG	Ĺ	D	0	0	0	0.0	0.0	0	0	0	0	0	0	-	0 0	0	Dec 11	Den																
Dec 14	NYJ		ΙÄ	v	v	٠	0.0	0.0	J	J	٠	·	٠	٠	•	. 0	v	Dec 18	@ KC																
Dec 14	@ Jax	Ĺ	D	1	1	0	0.0	0.0	0	Λ	٥	0	0	0	0	0 0	2	Dec 16	@ Jax																
Dec 10	Ind	ī	n n	6	5	1	0.0	0.0	1	0	٥	0	0	•	-	0 0	_	Jan 1	Hou																
Totals	mu	2-14	_ P	33	24	9	1.0	12.0	2	2	1	33	0			0 0	13	Totals	Hou	1-3	4/1	17	13	4	0.0	0.0	0	1	0	0	0	1	0 0	0	0

				DA	IMI	ON S	TAF	FOF	RD'S	NFL	. ST	ATIS	TIC	S					
REGU	LAR SEASON			TAC	KLES						INT	ERCE	PTIO	NS		FUN	/IBLE	S	
Year	Team	GP	GS	Tot	Solo	Asst	Sk	Yds	QBP	TFL	No	Yds	Lg	TD	PD	FF	FR	Yds	SpT
2013	Tennessee	16	0	1	1	0	0.0	0.0	0	0	0	0	0	0	0	0	0	0	12
2014	Tennessee	15	0	33	24	9	1.0	12.0	2	2	1	33	33	0	3	0	0	0	13
2015	Tennessee	16	2	20	16	4	1.0	10.0	1	1	0	0	0	0	5	0	0	0	9
2016	Tennessee	4	1	17	13	4	0.0	0.0	0	1	0	0	0	0	1	0	0	0	0
NFL T	otals	51	3	71	54	17	2.0	22.0	3	4	1	33	33	0	9	0	0	0	34

## Single-Game Highs

Tackles - 7 at Houston (10/2/16)

Interceptions - 1 at Philadelphia (11/23/14)

Sacks - 1 (Twice, last vs. Carolina 11/15/15) Special Teams Tackles - 3 at Kansas City (9/7/14)

## **Additional Career Statistics**

Onside Recovery - 1 vs. Arizona (12/15/13)

Special Teams Forced Fumble - 1 at Oakland (11/24/13)

Special Teams Fumble Recovery - 1 vs. Oakland (11/29/15)



# 4 RYAN SUCCOP

KICKER • 6'2" • 218 LBS • COLLEGE: SOUTH CAROLINA <u>ACQUIRED: FREE AGENT - 2014 • NFL EXPERIENCE (NFL/TITANS): 8/3</u>

HOMETOWN: HICKORY, N.C.

GAMES PLAYED/GAMES STARTED: 116/0 (PLAYOFFS: 2/0)



PRO: A powerful right-footed kicker in his eighth NFL campaign, Ryan Succop joined the Titans prior to the start of the 2014 regular season. Succop arrived in Tennessee after five seasons with the Kansas City Chiefs where he posted four 100-plus point seasons and connected on 81 percent of his field goal attempts. In his first two seasons (2014-15) with the Titans, the University of South Carolina product made good on 86.8 percent of his field goals. In 2013, he tallied career highs for points (118) and touchbacks (47), and also posted the second-best percentage of his career for field goals made inside of 50 yards, connecting on 87.5 percent (21-24) of those attempts.

#### **CAREER HIGHLIGHTS:**

- In 2015, Succop set a career-best by connecting on 87.5 percent of his kicks (14 of 16 field goals) and recording 43 touchbacks, the second-most of his career.
- In 2014, Succop played in all 16 games in his first season with the Titans and connected on a then career-high 86.4 percent of his field goals. He converted 19 of 22 field goals and all 27 extra point attempts for 84 points.
- Succop has appeared in two postseason contests, making all three field goals attempted and all six extra points for 15 points.
- In 2013, posted 118 points, setting a new single-season career-high for points, passing his old mark of 104 set in his rookie season in 2009.
- Set a Chiefs franchise record for most points in a postseason game, accounting for 14 points in the Chiefs 2013 AFC Wild Card Game at Indianapolis (1/4/14).
- In 2009, Succop converted 86.2 percent of his field goals (25 of 29), tying as the highest make percentage by a rookie since the AFL-NFL merger (min. 20 attempts). He also led all NFL rookies with 104 points.
- Succop was named All-Rookie from Pro Football Weekly/PFWA and was voted the Chiefs' 2009 Mack Lee Hill Award winner by his peers for his rookie success.
- Succop set a career high and a Chiefs franchise single-game record by converting all six field goals he attempted at New Orleans (9/23/12).

#### TITANS TIDBITS:

- Succop was given the title "Mr. Irrelevant" after being selected with the final pick (256th overall) of the 2009 NFL Draft.
- Succop caddied for his friend, Wesley Bryan, at the 2016 Nashville Golf Open, a Web.com event at Nashville Golf & Athletic Club. Succop and Bryan went to school together at the University of South Carolina,
- Succop registered 104 career goals and was a four-time all-conference and two-time all-state soccer selection at Hickory (N.C.) High School.
- Succop handled both the kicking and punting duties during his sophomore and junior seasons at South Carolina.

#### **CAREER TRANSACTIONS:**

- The Hickory, N.C., native was originally selected by the Kansas City Chiefs in the seventh round (256th overall) of the 2009 NFL Draft.
- Released by the Chiefs on Aug. 30, 2014.
- Signed by the Titans as a free agent on Sept. 2, 2014.

#### **SEASON RECAPS:**

**2016 (4/0 - Tennessee):** Has made 22 consecutive successful field goals from inside 50 yards, dating back to 2014.

 Against Minnesota (9/11), connected on his lone field goal attempt (28) and his only extra point try. Registered four kickoffs with two touchbacks and a failed onside attempt. Gave the Titans a 3-0 lead with a 28-yard field goal with 4:45 remaining in the first quarter.

- At Detroit (9/18), made good on one of two field goals (46) and his lone extra point chance. Cut the Lions' lead to 9-3 with a 46-yard field goal with 12:03 left to play in the second quarter.
- Against Oakland (9/25), connected on his lone field goal (34) and his lone extra point chance. Gave the Titans a 3-0 lead with a 34-yard field goal with 9:50 remaining in the first quarter.
- At Houston (10/2), made good on both field goals (48, 26) and both extra point attempts. Boomed four touchbacks on kickoffs. Cut the Texans' lead to 14-3 with a 48-yard field goal with 2:36 left to play in the first quarter. Evened the score at 20-20 with a 26-yard field goal midway through the third quarter.

**2015 (16/0 - Tennessee):** Saw action in all 16 games and made 14 of 16 field goals and 29 of 31 extra point chances. Posted 43 touchbacks on kickoffs. Played in his 100th career regular season game against Buffalo (10/11/15). Connected on his 200th career extra point against Miami (10/18/15).

- Against Indianapolis (9/27), nailed both field goals (38, 21) and all three extra point chances. Booted six touchbacks on seven kickoffs, with the only other kickoff being a failed onside try. Nailed a 38-yard field goal to cut the Colts lead to 14-3 with 8:29 left to play in the second quarter. Extended the Titans lead to 27-14 with a 21-yard field goal with 3:04 left to play in the third quarter.
- Against Buffalo (10/11), played in his 100th career regular season game and made both field goals (21, 41) and his lone extra point chance. Gave the Titans a 3-0 advantage with a 21-yard field goal with 14:09 left to play in the second quarter. Increased the Titans' lead to 13-7 with a 41-yard field goal with 9:36 left to play in the fourth quarter.
- Against Miami (10/18), made good on his lone field goal (37) and connected on his 200th career extra point. Cut the Dolphins' lead to 7-3 with a 37-yard field goal with 5:28 left to play in the opening quarter.
- At Houston (11/1), made good on both field goal chances (35, 44). Gave the Titans a 3-0 lead with a 35-yard field goal with 9:05 remaining in the first quarter. Cut the Texans' lead to 10-6 with a 44-yard field goal midway through the third quarter.
- At New Orleans (11/8), connected on two of three field goals (51, 29) and both extra point tries. Cut the Saints' lead to 7-3 with a 51-yard field goal with 6:58 left to play in the first quarter. Nailed a 29-yard field goal with 7:17 left to play in the third quarter to cut the Saints' lead to 21-20.
- At Jacksonville (11/19), connected on two of three field goals (47, 49) while missing from 53 yards out. Made good on his lone extra point chance. Gave the Titans a 3-0 lead with a 47-yard field goal during the Titans' opening drive in the first quarter. Gave the Titans a 6-3 advantage with a 49-yard field goal with 10:58 remaining in the second quarter.
- Against Jacksonville (12/6), tied a career-high with six extra point connections.

**2014 (16/0 - Tennessee):** Played in all 16 games in his first season with the Titans and made good on a career-high 86.4 percent of his field goals. Connected on 19 of 22 field goals and all 27 extra point attempts for 84 points. Registered 31 touchbacks on 65 kickoffs.

• At Kansas City (9/7), made his Titans' debut and connected on all four field goals (36, 31, 46, 47) and both extra point chances against his former team. Booted four touchbacks on seven kickoffs. Gave the Titans a 10-3 halftime lead with a 36-yard field goal with seven seconds left to play in the second stanza. Connected on a 31-yard field goal in the third stanza. Extended the Titans' lead to 23-3 with a 46-yard field goal with 12:39 left to play in the fourth quarter. Concluded the scoring with a 47-yard field goal

with 4:50 remaining in the game.

- Against Dallas (9/14), made good on his lone field goal attempt (47) and his only extra point chance. Nailed a 47-yard field goal with 10:57 left to play in the third quarter.
- Against Jacksonville (10/12), made good on all three field goal attempts (25, 21, 42) and his lone extra point chance. Cut the Jaguars' lead to 7-3 with a 25-yard field goal with 44 seconds left to play in the first quarter. Extended the Titans' lead to 13-7 with a 21-yard field goal midway through the third quarter. Gave the Titans a 16-7 advantage with a 42-yard field goal with 14:49 left to play in the fourth quarter.
- Against N.Y. Jets (12/14), made good on all three field goal attempts (40, 33, 51). Gave the Titans an early 3-0 lead with a 40-yard field goal with 3:16 remaining in the first quarter. Extended the Titans' lead to 8-3 with a 33-yard field goal with 6:03 left to play in the third quarter. Nailed a season-long 51-yard field goal to give the Titans an 11-10 lead late in the third stanza
- At Jacksonville (12/18), connected on both field goals (50, 23) and his lone extra point chance. Extended the Titans' lead to 10-0 with a 50-yard field goal with 3:46 left to play in the first half. Cut the Jaguars' lead to 21-13 with a 23-yard field goal with 6:06 left to play in the fourth quarter.

**2013** (16/0, 1/0 - Kansas City): Appeared in all 16 games, making all 52 extra points and 22 of 28 field goals (78.6 percent) for a career-high 118 points.

 At Indianapolis (1/4), converted all three field goals and all five PATs for a Chiefs franchise single-game postseason record 14 points in an AFC Wild Card Game.

**2012 (16/0 - Kansas City):** Appeared in 16 contests, converting 28 of 34 field goals (82.4 percent) and all 17 extra points for 101 points and had two special teams tackles.

- At New Orleans (9/23), connected on six of six field goals and one PAT for 19 points, setting a new franchise single-game record for most field goals converted and setting a career high for most points in a single game.
- Against Oakland (10/28), made all three field goal attempts, including a season-long 52-yard attempt, and one PAT for 10 points.
- Against Denver (11/25), hit all three field goals for nine points and had two special teams stops.
- Against Carolina (12/2), converted both field goals, including one from 52 yards, and three PATs for nine points.
- **2011 (16/0 Kansas City):** Appeared in 16 games, connecting on 24 of 30 field goals and all 20 extra points for a team-high 92 points. Had a career-long streak of 22 consecutive field goals made starting against Minnesota (10/2) before having a kick blocked against Oakland (12/24). Had 31 touchbacks to rank 10th in the AFC and hiis 80 percent field goal percentage ranked 10th in the AFC.
- Against Minnesota (10/2), converted all five of his field goals and one PAT for a career-high 16 points and had five touchbacks to earn AFC Special Teams Player of the Week honors. Also converted a career-long 54-yard field goal, tied a Chiefs record with five made field goals and became the third Chiefs kicker to convert two 50-plus-yard field goals in one game.
- Against San Diego (10/31), made good on all three of his field goals, including a game-winning 30-yard effort in overtime.
- Against N.Y. Jets (12/11), connected on a 53-yard field goal.
- Against Green Bay (12/18), made all four field goals and one PAT for 13 points and had three touchbacks, earning AFC Special Teams Player of the Week honors for the second time during the season.
- **2010** (16/0, 1/0 Kansas City): Played in 16 games as the club's kicker and converted 20 of 26 field goals and all 42 extra points for 102 points. Landed 52 of his 78 kickoffs inside the 10-yard line. Had two special teams tackles Against Buffalo (10/31), nailed a game-winning 35-yard field goal as time expired in overtime.
- At St. Louis (12/19), tied a then career long with a 53-yard field goal.

2009 (16/0 - Kansas City): Handled place-kicking duties in all 16 games and connected on 25 of 29 field goals (86.2 percent) and all 29 of his extra points for a team-high 104 points. Landed 59 of his 75 kickoffs inside the 10-yard line with seven touchbacks. Also had one special teams tackle. Named the club's Mack Lee Hill Award winner, an honor bestowed on Kansas City's top rookie or first-year player. Earned All-Rookie honors from Pro Football Weekly/PFWA. Produced an 86.2 field goal percentage, tying as the highest make percentage by a rookie since the AFL-NFL

merger (min. 20 attempts). His 86.2 field goal percentage ranked sixth in the AFC and 10th in the NFL. Was one of five kickers in the AFC and one of seven kickers in the NFL to not miss from inside 40 yards, going 17-17. Led all NFL rookies with 104 points and tied for 10th in the AFC with seven touchbacks. Ranked first in Chiefs history among rookies with 25 made field goals, while his 29 field goal attempts were third in team annals among rookies.

- At Baltimore (9/13), hit a 53-yard field goal and three PATs for six points in his first NFL gameHis 53-yard field goal was the longest made field goal by a rookie kicker on his first regular season NFL attempt since Baltimore's Steve Hauschka hit a 54-yard field goal at Houston (11/9/08).
- At Washington (10/18), hit a season-high four field goals (39, 46, 46 and 24 yards) for 12 points.
- Against Pittsburgh (11/22), hit a 22-yard game-winning field goal in overtime.
- At Denver (1/3), made all three of his field goals and five PATs for a season-best 14 points.

#### **COLLEGE:**

- Played in 50 games at South Carolina, hitting 49 of 69 field goals (71.0 percent) with a career long of 55 yards. Converted 104 of 106 PATs and racked up a total of 251 points, the second-highest total in school history.
- Spent his sophomore and junior seasons handling both the kicking and punting duties. Had 85 punts for 3,597 yards (42.3 gross, 34.9 net) with 21 kicks inside the 20 and three touchbacks. Had 69 touchbacks on 192 kickoffs.
- Played in 13 games his senior campaign in 2008, earning honorable mention All-Southeastern Conference honors. Connected on 20 of 30 field goals, leading the SEC in both makes and attempts. Converted all 30 of his PATs for 90 points. Had 25 touchbacks on kickoffs. Finished the season fourth in the SEC in field goal percentage (66.7 percent) and ninth in scoring (6.9 ppg).
- Appeared in 12 games as a kicker and punter as a junior in 2007 and converted 13 of 17 field goals and all 37 of his PATs for 76 points. Had 56 punts for 2,330 yards (41.6 gross, 34.4 net), landing 15 inside the 20.
   Named honorable mention All-SEC.
- Saw action in 13 contests his sophomore season in 2006. Earned second-team All-SEC honors and was a semi-finalist for the Lou Groza Award. Connected on 16 of 20 field goals and 37 of 39 PATs for a teamhigh 85 points. Had 29 punts for 1,267 yards (43.7 gross, 36.0 net) with six inside the 20 and three touchbacks. Had 29 touchbacks on kickoffs.
- Played in all 12 games as a true freshman in 2005. Missed his only two field goal attempts. Had 29 touchbacks on kickoffs.
- · Majored in Finance and Real Estate at South Carolina.

- Married to Paige and the couple splits time between Nashville and Charleston, S.C.
- Was a four-time all-conference and two-time all-state selection at Hickory (N.C.) High School.
- Was a three-time conference Special Teams Player of the Year. Converted 12 of 14 field goals and all 42 of his PATs for 78 points while averaging 41 yards per punt and had 98.0 percent of his kickoffs go for touchbacks as a senior.
- Was a three-time all-state selection in soccer with 104 career goals.
- Last name is pronounced Suck-up.
- Follow Succop on Twitter at @ryansuccop.
- Born Ryan Barrow Succop on Sept. 19, 1986 in Hickory N.C.

	RYAN SUC	CCOP'S GAME-BY-	GAME	
2009 Kansas City Chiefs				
PAT FG Date Opp W/L Ma Att Ma Att		30-39 40-49 50+   Ma Att   Ma Att   Ma Att	LG Pts Kick-by-Kick	Kickoffs No InEZ TB PctTB
Sept 13 @ Bal L 3 3 1 1	100.0 0 0 0 0	0 0 0 0 1 1	53 6 53	5 2 1 20.0
Sept 20 Oak L 1 1 1 1	100.0 0 0 1 1	0 0 0 0 0 0	23 4 23	2 0 0 0.0
Sept 27 @ Phi L 2 2 0 0 Oct 4 NYG L 1 1 1 1	- 0 0 0 0 100.0 0 0 0 0	0 0 0 0 0 0 0 0 0 1 1 1 0 0 0 0	- 2 34 4 34	2 1 0 0.0 2 2 2 100.0
Oct 11 Dal L 2 2 2 3	66.7 0 0 0 0	1 1 1 1 0 1	47 8 47, 38, 53b	5 1 0 0.0
Oct 18 @ Was W 0 0 4 4	100.0 0 0 1 1	1 1 2 2 0 0	46 12 39, 46, 46, 24	5 2 0 0.0
Oct 25 SD L 1 1 0 1 Nov 8 @ Jax L 1 1 2 3	0.0 0 0 0 0 66.7 0 0 1 1	0 0 0 1 0 0 0 0 0 0 0 0 0 0 0 0 0 0 0 0	- 1 43n 45 7 45, 21, 56n	2 2 0 0.0 3 3 1 33.3
Nov 15 @ Oak W 1 1 3 4	75.0 0 0 1 1	1 1 0 0 1 2	50 10 50, 25, 52n, 31	5 0 0 0.0
Nov 22 Pit W 3 3 2 2		0 0 0 0 0 0	27 9 27, 22	6 4 2 33.3
Nov 29 @ SD L 2 2 0 0 Dec 6 Den L 1 1 2 2	- 0 0 0 0 100.0 0 0 1 1	0 0 0 0 0 0 0 0 0 0 0 0 0 0 0 0 0 0 0 0	- 2 47 7 22, 47	3 1 0 0.0 4 0 0 0.0
Dec 13 Buf L 1 1 1 1	100.0 0 0 1 1	0 0 0 0 0 0	21 4 21	3 2 0 0.0
Dec 20 Cle L 4 4 2 2		1 1 0 0 0 0	30 10 30, 27	7 3 0 0.0
Dec 27 @ Cin L 1 1 1 1 Jan 3 @ Den W 5 5 3 3	100.0 0 0 0 0 100.0 0 0 1 1	1 1 0 0 0 0 0 1 1 1 1 0 0	30 4 30 47 14 20, 36, 47	3 1 0 0.0 9 5 1 11.1
Totals 4-12 29 29 25 29	86.2 0 0 10 10	7 7 6 7 2 5	47 14 20, 36, 47 53 104	9 5 1 11.1 66 29 7 10.6
		•	·	
2010 Kansas City Chiefs PAT FG	G 1-19 20-29	30-39 40-49 50+		Kickoffs
Date Opp W/L Ma Att Ma Att		Ma Att Ma Att Ma Att	LG Pts Kick-by-Kick	No InEZ TB PctTB
Sept 13 SD W 3 3 0 0 Sept 19 @ Cle W 1 1 3 3		0 0 0 0 0 0 0 0 0 1 1 1 0 0 0 0	- 3   35 10 35, 26, 23	4 2 2 50.0 5 0 0 0.0
Sept 26 SF W 4 4 1 2		1 2 0 0 0 0	32 7 38n, 32	5 1 1 20.0
Oct 10 @ Ind L 0 0 3 4	75.0 0 0 0 0	1 1 2 2 0 1	45 9 45, 35, 43, 51n	3 2 0 0.0
Oct 17 @ Hou L 4 4 1 1 1 Oct 24 Jax W 6 6 0 0	100.0 0 0 1 1 1	0 0 0 0 0 0 0	24 7 24 - 6	6 3 1 16.7 7 0 0 0.0
Oct 31 Buf W 1 1 2 3		1 2 0 0 0 0	35 7 28, 39n, 35	4 2 1 25.0
Nov 7 @ Oak L 2 2 2 2		0 0 1 1 0 0	43 8 43, 25	5 2 0 0.0
Nov 14 @ Den L 2 2 1 2 Nov 21 Ari W 4 4 1 1	50.0 0 0 0 0 100.0 0 0 1 1	0 0 1 1 0 1 0 0	40 5 52n, 40 23 7 23	4 3 1 25.0 6 5 2 33.3
Nov 28 @ Sea W 6 6 0 1	0.0 0 0 0	0 0 0 1 0 0	- 6 43b	7 0 0 0.0
Dec 5 Den W 1 1 1 1	100.0 0 0 0 0	0 0 1 1 0 0	47 4 47	3 0 0 0.0
Dec 12 @ SD L 0 0 0 0 Dec 19 @ StL W 3 3 2 2	- 0 0 0 0 100.0 0 0 0 0	0 0 0 0 0 0 0 1 1	- 0 53 9 53, 38	1 1 0 0.0 6 4 0 0.0
Dec 26 Ten W 4 4 2 3	66.7 0 0 0 0	1 1 1 2 0 0	42 10 35, 47n, 42	7 0 0 0.0
Jan 2 Oak L 1 1 1 1	100.0 0 0 0	1 1 0 0 0 0	30 4 30	3 0 0 0.0
Totals 10-6 42 42 20 26 Playoffs	76.9 0 0 6 6	7 9 6 8 1 3	53 102	76 25 8 10.5
Jan 9 Bal L 1 1 0 0	0.0 0 0 0	0 0 0 0 0 0	- 1	2 1 1 50.0
Totals 0-1 1 1 0 0	0.0 0 0 0 0	0 0 0 0 0 0	- 1	2 1 1 50.0
2011 Kansas City Chiefs	G 1-19 20-29	20.20 40.40 70		Wales #-
PAT FG Date Opp W/L Ma Att Ma Att		30-39 40-49 50+ Ma Att Ma Att Ma Att	LG Pts Kick-by-Kick	Kickoffs No InEZ TB PctTB
Sept 11 Buf L 1 1 0 1	0.0 0 0 0	0 0 0 1 0 0	- 1 49n	2 2 1 50.0
Sept 18 @ Det L 0 0 1 2 Sept 25 @ SD L 2 2 1 2		1 1 0 1 0 0 1 2 0 0 0 0	33 3 33, 44n 33 5 38n, 33	2 2 2 100.0 4 2 2 50.0
Oct 2 Min W 1 1 5 5		0 0 1 1 2 2	54 16 40, 24, 51, 54, 22	6 6 4 66.7
Oct 9 @ Ind W 0 0 0 0	- 0 0 0 0	0 0 0 0 0	- 0	5 4 4 80.0
Oct 23 @ Oak W 4 4 0 0		0 0 0 0 0 0	- 4	5 4 4 80.0
Oct 31 SD W 2 2 3 3 Nov 6 Mia L 0 0 1 1		2 2 1 1 0 0 0 0 0 1 1 0 0	47 11 36, 47, 30 43 3 43	6 5 4 66.7 2 2 2 100.0
Nov 13 Den L 1 1 1 1	100.0 0 0 0	1 1 0 0 0 0	32 4 32	2 2 2 100.0
Nov 21 @ NE L 0 0 1 1 1		0 0 0 0 0 0	26 3 26	1 1 0 0.0
Nov 27 Pit L 0 0 3 3 Dec 4 @ Chi W 1 1 1 1		0 0 3 3 0 0 0 0 0 0 0	49 9 41, 49, 40 21 4 21	4 2 0 0.0 2 0 0 0.0
Dec 11 @ NYJ L 1 1 1 1 1	100.0 0 0 0	0 0 0 0 1 1	53 4 53	2 1 0 0.0
Dec 18 GB W 1 1 4 4	100.0 1 1 1 1	1 1 1 1 0 0	46 13 19, 32, 46, 20	6 5 3 50.0
Dec 24 Oak L 1 1 2 4 Jan 1 @ Den W 1 1 0 1	50.0 0 0 2 2 0.0 0 0 0 0	0 0 0 2 0 0 0 0 0 0 0 0 0 0 0 0 0 0 0 0	23 7 23, 49b, 20, 49b - 1 44n	5 4 2 40.0 2 2 1 50.0
Totals 7-9 20 20 24 30		6 7 7 12 3 3	54 92	56 44 31 55.4
		*	'	

	RYAN	SUCCOP'S	TITAN	S GAI	ME-BY-(	GAMI	E CONT.				
2012 Kansas City Chiefs											
PAT Pate Onn W/I Me Att	FG Mo Att Bot	1-19 20-29	30-39	40-49 Mo. Att	50+	C Bto	Kiek by Kiek	No	Kid InEZ	koffs TB	DotTD
Date Opp W/L Ma Att Sept 9 Atl L 3 3	Ma Att Pct 1 2 50.0		Ma Att	<b>Ma Att</b> 0 1		L <b>G Pts</b> 39 6	Kick-by-Kick 39, 40n	<b>No</b> 5	5	2	<b>PctTB</b> 40.0
Sept 16 @ Buf L 2 2	1 1 100.0		1 1	0 0		33 5	33	4	3	3	75.0
Sept 23 @ NO W 1 1	6 6 100.0	0 0 1 1	3 3	2 2	0 0	45 19	25, 45, 34, 38, 43, 31	7	6	2	28.6
Sept 30 SD L 2 2	0 0 -	0 0 0 0	0 0	0 0	0 0	- 2		4	4	2	50.0
Oct 7 Bal L 0 0	2 2 100.0		2 2	0 0		31 6	30, 31	3	3	1	33.3
Oct 14 @ TB L 1 1	1 1 100.0		1 1	0 0		38 4	38	3	3	1	33.3
Oct 28 Oak L 1 1 Nov 1 @ SD L 1 1	3 3 100.0 2 3 66.7	0 0 0 0	1 1 0 1	1 1 2 2		52 10 49 7	30, 42, 52 49, 39n, 41	4	3	2	50.0 66.7
Nov 12 @ Pit L 1 1	2 3 66.7	0 0 0 0	0 1	1 1		49 7	22, 33n, 46	3	2	1	33.3
Nov 18 Cin L 0 0	2 2 100.0	0 0 0 0	2 2	0 0		34 6	34, 33	2	2	1	50.0
Nov 25 Den L 0 0	3 3 100.0		1 1	1 1		49 9	34, 22, 49	4	4	2	50.0
Dec 2 Car W 3 3	2 2 100.0	0 0 0 0	0 0	1 1	1 1	52 9	42, 52	5	4	3	60.0
Dec 9 @ Cle L 1 1	0 1 0.0		0 0	0 0	0 0	- 1	27n	2	0	0	0.0
Dec 16 @ Oak L 0 0	0 0 -	0 0 0 0	0 0	0 0	0 0	- 0		1	1	1	100.0
Dec 23 Ind L 1 1	2 3 66.7		0 0	2 3		47 7	47, 43n, 47	4	4	2	50.0
Dec 30 @ Den L 0 0 Totals 2-14 17 17	1 2 50.0 28 34 82.4		0 1 12 15	0 0 10 12		23 3 <b>52 101</b>	23, 33n	2 <b>56</b>	2 <b>49</b>	2 <b>27</b>	100.0 <b>48.2</b>
10tais 2-14   17   17	20 34 02.4	0 0 4 3	12 13	10 12	2 2	JZ 101		30	43	21	40.2
2013 Kansas City Chiefs											
PAT	FG	1-19 20-29	30-39	40-49	50+			1		koffs	
Date Opp W/L Ma Att	Ma Att Pct		Ma Att	Ma Att		LG Pts	Kick-by-Kick		InEZ	TB	PctTB
Sept 8 @ Jax W 4 4 Sept 15 Dal W 2 2	0 0 -	0 0 0 0	0 0	0 0	0 0	- 4 40 5	57b, 40	5 4	5	4	80.0 75.0
Sept 15 Dal W 2 2 Sept 19 @ Phi W 2 2	1 2 50.0 4 5 80.0		4 4	0 0		40 5 38 14	33, 51n, 31, 34, 38	7	4 7	ა 4	75.0 57.1
Sept 29 NYG W 4 4	1 1 100.0		0 0	0 0		51 7	51	6	6	3	50.0
Oct 6 @ Ten W 2 2	4 4 100.0		1 1	1 1		48 14	29, 24, 33, 48	7	7	5	71.4
Oct 13 Oak W 3 3	1 1 100.0		1 1	0 0		33 6	33	5	5	4	80.0
Oct 20 Hou W 2 2	1 1 100.0	0 0 1 1	0 0	0 0	0 0	22 5	22	4	4	3	75.0
Oct 27 Cle W 2 2	3 4 75.0	0 0 0 0	1 1	2 2	0 1	42 11	42, 35, 52n, 40	6	6	3	50.0
Nov 3 @ Buf W 2 2	3 3 100.0	0 0 1 1	1 1	1 1		41 11	27, 41, 39	6	6	5	83.3
Nov 17 @ Den L 2 2	1 1 100.0		0 0	0 0		20 5	20	4	4	3	75.0
Nov 24 SD L 5 5	1 1 100.0		0 0	0 0		25 8	25	7	3	1	14.3
Dec 1 Den L 4 4 Dec 8 @ Was W 6 6	0 0 -	0 0 0 0	0 0	0 0	0 0	- 4 33 9	33, 34n	5 8	2	1	20.0
Dec 15 @ Oak W 8 8	0 0 -	0 0 0 0	0 0	0 0	0 0	- 8	30, 3411	9	8	3	33.3
Dec 22 Ind L 1 1	0 1 -		0 0	0 1	0 0	- 1	47n	2	2	2	100.0
Dec 29 @ SD L 3 3	1 2 50.0		0 0	1 2		46 6	46, 41n	6	6	3	50.0
Totals 11-5 52 52	22 28 78.6	0 0 6 6	9 10	6 8	1 4	51 118	·	91	77	47	51.6
Playoffs								_			
Jan 4 @ Ind L 5 5 Totals 0-1 5 5	3 3 100.0 3 3 100.0		0 0	2 2 2 2		43 14 43 14	19, 42, 43	9	9	6 <b>6</b>	66.7 <b>66.7</b>
Totals 0-1 7 3	3 3 100.0	1 1 1 0 0	0 0	2 2		43 14	I	9	3	U	00.7
2014 Tennessee Titans											
PAT	FG	1-19 20-29	30-39	40-49	50+					koffs	
Date Opp W/L Ma Att Sept 7 @ KC W 2 2	Ma Att Pct		Ma Att	Ma Att		LG Pts	Kick-by-Kick		InEZ	TB	PctTB
Sept 7 @ KC W 2 2 Sept 14 Dal L 1 1	4 4 100.0 1 1 100.0		2 2 0 0	2 2		47 14 47 4	36, 31, 46, 47 47	7	6 3	4	57.1 100.0
Sept 21 @ Cin L 1 1	0 2 0.0		0 0	0 2		- 1	40n, 44n	3	1	1	33.3
Sept 28 @ Ind L 2 2	1 1 100.0		1 1	0 0		36 5	36	4	4	2	50.0
Oct 5 Cle L 4 4	0 0 -	0 0 0 0	0 0	0 0		- 4		6	3	2	33.3
Oct 12 Jax W 1 1	3 3 100.0		0 0	1 1		42 10	25, 21, 42	5	5	4	80.0
Oct 19 @ Was L 2 2	1 1 100.0	0 0 0 0	1 1	0 0	0 0	36 5	36	4	3	2	50.0
Oct 26 Hou L 1 1	1 1 100.0		1 1	0 0		35 4	35	4	3	3	75.0
Nov 9 @ Bal L 1 1	0 0 -		0 0	0 0	0 0	- 1		2	2	1	50.0
Nov 17 Pit L 3 3	1 1 100.0		0 0	0 0		20 6	20	5	3	0	0.0
Nov 23 @ Phi L 3 3	1 1 100.0		0 0	0 0		20 6	20	5	2	1	20.0
Nov 30 @ Hou L 3 3 Dec 7 NYG L 1 1	0 0 -		0 0	0 0	0 0	- 3 - 1	42n	4	3	3 1	75.0 50.0
Dec 7 NYG L 1 1 1 Dec 14 NYJ L 0 0	0 1 0.0 3 3 100.0		1 1	1 1		- 1 51 9	42n 40, 33, 51	2	4	1	50.0 25.0
Dec 18 @ Jax L 1 1	2 2 100.0		0 0	0 0		50 7	50, 23	4	4	3	75.0
Dec 28 Ind L 1 1	1 1 100.0		1 1	0 0		31 4	31	3	3	0	0.0
Totals 2-14 27 27	19 22 86.4		7 7	5 8		51 84		65	51	31	47.7
■ '	t and the second	A Company of the Company	1	1			'	1			

RYAN SUCCOP'S GAME-BY-GAME																								
2015 Te	nnessee	Titans	S																					
				AT		FG		1-	-19	20	-29	30	-39	40	-49	5	0+					Ki	ckoffs	
Date		W/L	Ma	Att	Ma	Att	Pct	Ma	Att	Ma	Att	Ma	Att	Ma	Att	Ma	Att	LG	Pts	Kick-by-Kick	No	InEZ	TB	PctTB
Sept 13		W	6	6	0	0	-	0	0	0	0	0	0	0	0	0	0	-	6		7	6	4	57.1
Sept 20	pt 20 @ Cle															0	0	-	2		3	3	2	66.7
Sept 27			1 1			2	100.0		0	1	1			0	0	0	0	38	9	38, 21	7	6	6	85.7
Oct 11	Buf		1	1	2	2		0	-	1	1	0	0	1		0	0	41	7	21, 41	4	4	3	75.0
Oct 18	Mia	L	1	1	1	1	100.0	0	0	0	0	1	1	0	0	0	0	37	4	37	3	3	1	33.3
Oct 25	Atl	L	1	1	0	0	-	0	0	0	0	0	0	0	0	0	0	-	1		2	1	1	50.0
Nov 1	@ Hou		0	0	2	2	100.0	0	0	0	0	1	1	1	1	0	0	44	6	35, 44	3	3	2	66.7
Nov 8	@ NO	W	2	2	2	3	66.7	0	0	1	1	0	0	0	0	1	2	51	8	51, 29, 55cr	6	6	3	50.0
Nov 15	Car	L	1	1	1	1	100.0	0	0	0	0	0	0	1	1	0	0	45	4	45	3	3	2	66.7
Nov 19	@ Jax	L	1	1	2	3	66.7	0	0	0	0	0	0	2	2	0	1	49	7	47, 49, 53wl	4	4	4	100.0
Nov 29	Oak	L	1	2	0	0	-	0	0	0	0	0	0	0	0	0	0	-	1		4	2	0	0.0
Dec 6	Jax	W	6	6	0	0	-	0	0	0	0	0	0	0	0	0	0	-	6		7	6	4	57.1
Dec 13	@ NYJ		0	0	0	0	-	0	0	0	0	0	0	0	0	0	0	-	0		2	2	2	100.0
Dec 20	@ NE	L	1	2	1	1	100.0	0	0	0	0	0	0	1	1	0	0	49	4	49	4	4	3	75.0
Dec 27	Hou	L	0	0	0	0	-	0	0	0	0	0	0	0	0	0	0	-	0		2	2	2	100.0
	@ Ind		_			1				-										49				
Tatala		2_12	20	24	4.4	16	07 E	Λ.	Λ	2	3	2	2	7	7	- 1	2	51	71		^^	60	12	65.2
iotais		3-13	23	31	14	10	07.5	U	U	J	9	J	3	,	,	1	3	JI	/ 1		00	00	43	00.2
	Jan 3     @ Ind     L     3     3     1     1     100.0     0     0     0     0     0     1     1     0     0     49     6     49     5     5     4     80.0       Totals     3-13     29     31     14     16     87.5     0     0     3     3     3     7     7     1     3     51     71     66     60     43     65.2																							
	nnessee		S		14		07.5									•		JI	71		00			00.2
2016 Te		Titans	s P	AT		FG		1-	-19	20	-29	30	-39	40	-49	5	0+			Walaha Wala		Kie	ckoffs	
2016 Te	Орр	Titans	s P/ Ma	AT Att	Ma	FG Att	Pct	1- Ma	-19 Att	20 Ma	-29 Att	30 Ma	-39 Att	40 Ma	-49 Att	5 Ma	0+ Att	LG	Pts	Kick-by-Kick	No	Kio InEZ	ckoffs TB	PctTB
2016 Te  Date Sept 11	<b>Opp</b> Min	Titans W/L L	S PA Ma	AT Att	<b>Ma</b> 1	FG Att	Pct 100.0	1- <b>Ma</b> 0	-19 Att	20 Ma 1	-29 Att	30 Ma 0	-39 Att	<b>40</b> <b>Ma</b> 0	-49 Att	50 <b>Ma</b> 0	0+ Att 0	<b>LG</b> 28	Pts 4	28	<b>No</b> 4	Kie InEZ 2	ckoffs TB	<b>PctTB</b> 50.0
2016 Te  Date Sept 11 Sept 18	Opp Min @ Det	Titans W/L L W	S P/ Ma 1	AT Att 1 1	<b>Ma</b> 1 1	<b>FG Att</b> 1 2	Pct 100.0 50.0	1- <b>Ma</b> 0 0	-19 Att 0 0	20 Ma 1 0	1 0	30 Ma 0 0	-39 Att 0 0	40 Ma 0 1	- <b>49</b> Att 0 1	50 Ma 0 0	0+ Att 0 1	<b>LG</b> 28 46	Pts 4 4	28 51wl, 46	<b>No</b> 4 5	Kio InEZ 2 4	ckoffs TB 2 3	PctTB 50.0 60.0
2016 Te  Date Sept 11 Sept 18 Sept 25	Opp Min @ Det Oak	W/L L W	P/   Ma   1   1   1	AT Att 1 1 1	<b>Ma</b> 1 1 1	FG Att 1 2 1	Pct 100.0 50.0 100.0	1- Ma 0 0 0	-19 Att 0 0	20 Ma 1 0	1-29 Att 1 0	30 Ma 0 0	-39 Att 0 0	40 Ma 0 1 0	-49 Att 0 1	50 Ma 0 0	0+ Att 0 1 0	LG 28 46 34	Pts 4 4 4	28 51wl, 46 34	No 4 5 3	Kie InEZ 2 4 1	ckoffs TB 2 3	PctTB 50.0 60.0 33.3
2016 Te  Date Sept 11 Sept 18 Sept 25 Oct 2	Opp Min @ Det Oak @ Hou	W/L L W	S P/ Ma 1	AT Att 1 1	<b>Ma</b> 1 1	<b>FG Att</b> 1 2	Pct 100.0 50.0	1- <b>Ma</b> 0 0	-19 Att 0 0	20 Ma 1 0	1 0	30 Ma 0 0	-39 Att 0 0	40 Ma 0 1	- <b>49</b> Att 0 1	50 Ma 0 0	0+ Att 0 1	<b>LG</b> 28 46	Pts 4 4	28 51wl, 46	<b>No</b> 4 5	Kio InEZ 2 4	ckoffs TB 2 3	PctTB 50.0 60.0
2016 Te  Date Sept 11 Sept 18 Sept 25 Oct 2 Oct 9	Opp Min @ Det Oak @ Hou @ Mia	W/L L W	P/   Ma   1   1   1	AT Att 1 1 1	<b>Ma</b> 1 1 1	FG Att 1 2 1	Pct 100.0 50.0 100.0	1- Ma 0 0 0	-19 Att 0 0	20 Ma 1 0	1-29 Att 1 0	30 Ma 0 0	-39 Att 0 0	40 Ma 0 1 0	-49 Att 0 1	50 Ma 0 0	0+ Att 0 1 0	LG 28 46 34	Pts 4 4 4	28 51wl, 46 34	No 4 5 3	Kie InEZ 2 4 1	ckoffs TB 2 3	PctTB 50.0 60.0 33.3
2016 Te  Date Sept 11 Sept 18 Sept 25 Oct 2 Oct 9 Oct 16	Opp Min @ Det Oak @ Hou @ Mia Cle	W/L L W	P/   Ma   1   1   1	AT Att 1 1 1	<b>Ma</b> 1 1 1	FG Att 1 2 1	Pct 100.0 50.0 100.0	1- Ma 0 0 0	-19 Att 0 0	20 Ma 1 0	1-29 Att 1 0	30 Ma 0 0	-39 Att 0 0	40 Ma 0 1 0	-49 Att 0 1	50 Ma 0 0	0+ Att 0 1 0	LG 28 46 34	Pts 4 4 4	28 51wl, 46 34	No 4 5 3	Kie InEZ 2 4 1	ckoffs TB 2 3	PctTB 50.0 60.0 33.3
2016 Te  Date Sept 11 Sept 18 Sept 25 Oct 2 Oct 9 Oct 16 Oct 23	Opp Min @ Det Oak @ Hou @ Mia Cle Ind	W/L L W	P/   Ma   1   1   1	AT Att 1 1 1	<b>Ma</b> 1 1 1	FG Att 1 2 1	Pct 100.0 50.0 100.0	1- Ma 0 0 0	-19 Att 0 0	20 Ma 1 0	1-29 Att 1 0	30 Ma 0 0	-39 Att 0 0	40 Ma 0 1 0	-49 Att 0 1	50 Ma 0 0	0+ Att 0 1 0	LG 28 46 34	Pts 4 4 4	28 51wl, 46 34	No 4 5 3	Kie InEZ 2 4 1	ckoffs TB 2 3	PctTB 50.0 60.0 33.3
2016 Te  Date Sept 11 Sept 18 Sept 25 Oct 2 Oct 9 Oct 16 Oct 23 Oct 27	Opp Min @ Det Oak @ Hou @ Mia Cle Ind Jax	W/L L W	P/   Ma   1   1   1	AT Att 1 1 1	<b>Ma</b> 1 1 1	FG Att 1 2 1	Pct 100.0 50.0 100.0	1- Ma 0 0 0	-19 Att 0 0	20 Ma 1 0	1-29 Att 1 0	30 Ma 0 0	-39 Att 0 0	40 Ma 0 1 0	-49 Att 0 1	50 Ma 0 0	0+ Att 0 1 0	LG 28 46 34	Pts 4 4 4	28 51wl, 46 34	No 4 5 3	Kie InEZ 2 4 1	ckoffs TB 2 3	PctTB 50.0 60.0 33.3
2016 Te  Date Sept 11 Sept 18 Sept 25 Oct 2 Oct 9 Oct 16 Oct 23 Oct 27 Nov 6	Opp Min @ Det Oak @ Hou @ Mia Cle Ind Jax @ SD	W/L L W	P/   Ma   1   1   1	AT Att 1 1 1	<b>Ma</b> 1 1 1	FG Att 1 2 1	Pct 100.0 50.0 100.0	1- Ma 0 0	-19 Att 0 0	20 Ma 1 0	1-29 Att 1 0	30 Ma 0 0	-39 Att 0 0	40 Ma 0 1 0	-49 Att 0 1	50 Ma 0 0	0+ Att 0 1 0	LG 28 46 34	Pts 4 4 4	28 51wl, 46 34	No 4 5 3	Kie InEZ 2 4 1	ckoffs TB 2 3	PctTB 50.0 60.0 33.3
2016 Te  Date Sept 11 Sept 18 Sept 25 Oct 2 Oct 9 Oct 16 Oct 23 Oct 27 Nov 6 Nov 13	Opp Min @ Det Oak @ Hou @ Mia Cle Ind Jax @ SD GB	W/L L W	P/   Ma   1   1   1	AT Att 1 1 1	<b>Ma</b> 1 1 1	FG Att 1 2 1	Pct 100.0 50.0 100.0	1- Ma 0 0	-19 Att 0 0	20 Ma 1 0	1-29 Att 1 0	30 Ma 0 0	-39 Att 0 0	40 Ma 0 1 0	-49 Att 0 1	50 Ma 0 0	0+ Att 0 1 0	LG 28 46 34	Pts 4 4 4	28 51wl, 46 34	No 4 5 3	Kie InEZ 2 4 1	ckoffs TB 2 3	PctTB 50.0 60.0 33.3
2016 Te  Date Sept 11 Sept 18 Sept 25 Oct 2 Oct 9 Oct 16 Oct 23 Oct 27 Nov 6 Nov 13 Nov 20	Opp Min @ Det Oak @ Hou @ Mia Cle Ind Jax @ SD GB @ Ind	W/L L W	P/   Ma   1   1   1	AT Att 1 1 1	<b>Ma</b> 1 1 1	FG Att 1 2 1	Pct 100.0 50.0 100.0	1- Ma 0 0	-19 Att 0 0	20 Ma 1 0	1-29 Att 1 0	30 Ma 0 0	-39 Att 0 0	40 Ma 0 1 0	-49 Att 0 1	50 Ma 0 0	0+ Att 0 1 0	LG 28 46 34	Pts 4 4 4	28 51wl, 46 34	No 4 5 3	Kie InEZ 2 4 1	ckoffs TB 2 3	PctTB 50.0 60.0 33.3
2016 Te  Date Sept 11 Sept 18 Sept 25 Oct 2 Oct 9 Oct 16 Oct 23 Oct 27 Nov 6 Nov 13 Nov 20 Nov 27	Opp Min @ Det Oak @ Hou @ Mia Cle Ind Jax @ SD GB @ Ind @ Chi	W/L L W	P/   Ma   1   1   1	AT Att 1 1 1	<b>Ma</b> 1 1 1	FG Att 1 2 1	Pct 100.0 50.0 100.0	1- Ma 0 0	-19 Att 0 0	20 Ma 1 0	1-29 Att 1 0	30 Ma 0 0	-39 Att 0 0	40 Ma 0 1 0	-49 Att 0 1	50 Ma 0 0	0+ Att 0 1 0	LG 28 46 34	Pts 4 4 4	28 51wl, 46 34	No 4 5 3	Kie InEZ 2 4 1	ckoffs TB 2 3	PctTB 50.0 60.0 33.3
2016 Te  Date Sept 11 Sept 18 Sept 25 Oct 2 Oct 9 Oct 16 Oct 23 Oct 27 Nov 6 Nov 13 Nov 20 Nov 27 Dec 11	Opp Min @ Det Oak @ Hou @ Mia Cle Ind Jax @ SD GB @ Ind @ Chi Den	W/L L W	P/   Ma   1   1   1	AT Att 1 1 1	<b>Ma</b> 1 1 1	FG Att 1 2 1	Pct 100.0 50.0 100.0	1- Ma 0 0 0	-19 Att 0 0	20 Ma 1 0	1-29 Att 1 0	30 Ma 0 0	-39 Att 0 0	40 Ma 0 1 0	-49 Att 0 1	50 Ma 0 0	0+ Att 0 1 0	LG 28 46 34	Pts 4 4 4	28 51wl, 46 34	No 4 5 3	Kie InEZ 2 4 1	ckoffs TB 2 3	PctTB 50.0 60.0 33.3
2016 Te  Date Sept 11 Sept 18 Sept 25 Oct 2 Oct 9 Oct 16 Oct 23 Oct 27 Nov 6 Nov 13 Nov 20 Nov 27 Dec 11 Dec 18	Opp Min @ Det Oak @ Hou @ Mia Cle Ind Jax @ SD GB @ Ind @ Chi Den @ KC	W/L L W	P/   Ma   1   1   1	AT Att 1 1 1	<b>Ma</b> 1 1 1	FG Att 1 2 1	Pct 100.0 50.0 100.0	1- Ma 0 0 0	-19 Att 0 0	20 Ma 1 0	1-29 Att 1 0 0	30 Ma 0 0	-39 Att 0 0	40 Ma 0 1 0	-49 Att 0 1	50 Ma 0 0	0+ Att 0 1 0	LG 28 46 34	Pts 4 4 4	28 51wl, 46 34	No 4 5 3	Kie InEZ 2 4 1	ckoffs TB 2 3	PctTB 50.0 60.0 33.3
2016 Te  Date Sept 11 Sept 18 Sept 25 Oct 2 Oct 9 Oct 16 Oct 23 Oct 27 Nov 6 Nov 13 Nov 20 Nov 27 Dec 11 Dec 18 Dec 24	Opp Min @ Det Oak @ Hou @ Mia Cle Ind Jax @ SD GB @ Ind @ Chi Den @ KC @ Jax	W/L L W	P/   Ma   1   1   1	AT Att 1 1 1	<b>Ma</b> 1 1 1	FG Att 1 2 1	Pct 100.0 50.0 100.0	1- Ma 0 0 0	-19 Att 0 0	20 Ma 1 0	1-29 Att 1 0 0	30 Ma 0 0	-39 Att 0 0	40 Ma 0 1 0	-49 Att 0 1	50 Ma 0 0	0+ Att 0 1 0	LG 28 46 34	Pts 4 4 4	28 51wl, 46 34	No 4 5 3	Kie InEZ 2 4 1	ckoffs TB 2 3	PctTB 50.0 60.0 33.3
2016 Te  Date Sept 11 Sept 18 Sept 25 Oct 2 Oct 9 Oct 16 Oct 23 Oct 27 Nov 6 Nov 13 Nov 20 Nov 27 Dec 11 Dec 18	Opp Min @ Det Oak @ Hou @ Mia Cle Ind Jax @ SD GB @ Ind @ Chi Den @ KC	W/L L W	P/   Ma   1   1   1	AT Att 1 1 1	<b>Ma</b> 1 1 1	FG Att 1 2 1	Pct 100.0 50.0 100.0	1- Ma 0 0 0	-19 Att 0 0	20 Ma 1 0	1-29 Att 1 0 0	30 Ma 0 0	-39 Att 0 0	40 Ma 0 1 0	-49 Att 0 1	50 Ma 0 0	0+ Att 0 1 0	28 46 34 48	Pts 4 4 4	28 51wl, 46 34	No 4 5 3	Kie InEZ 2 4 1	ckoffs TB 2 3	PctTB 50.0 60.0 33.3

				L	XIA	N 31		,UF	3	МБ	L 3	UA	ПЭ	ш	<b>.</b>							
REGULAR SEASO	ON	P	ΑT		FG		1-	19	20	-29	30-	-39	40-	-49	5	0+				Kick	offs	
Date Team	GP	Ма	Att	Ma	Att	Pct	Ма	Att	Ма	Att	Ма	Att	Ма	Att	Ма	Att	LG	Pts	No	InEZ	TB I	PctTB
2009 Kansas City	16	29	29	25	29	86.2	0	0	10	10	7	7	6	7	2	5	53	104	66	29	7	10.6
2010 Kansas City	16	42	42	20	26	76.9	0	0	6	6	7	9	6	8	1	3	53	102	76	25	8	10.5
2011 Kansas City	16	20	20	24	30	80.0	1	1	7	7	6	7	7	12	3	3	54	92	56	44	31	55.4
2012 Kansas City	16	17	17	28	34	82.4	0	0	4	5	12	15	10	12	2	2	52	101	56	49	27	48.2
2013 Kansas City	16	52	52	22	28	78.6	0	0	6	6	9	10	6	8	1	4	51	118	91	77	47	51.6
2014 Tennessee	16	27	27	19	22	86.4	0	0	5	5	7	7	5	8	2	2	51	84	65	51	31	47.7
2015 Tennessee	16	29	31	14	16	87.5	0	0	3	3	3	3	7	7	1	3	51	71	66	60	43	65.2
2016 Tennessee	4	5	5	5	6	83.3	0	0	2	2	1	1	2	2	0	1	48	20	17	11	10	58.8
NFL Totals	116	221	223	157	191	82.2	1	1	43	44	52	59	49	64	12	23	54	692	493	346	204	41.4

DVAN CHACAD'S NEL STATISTICS

PLAYOFFS		P	ΑT		FG		1-	19	20	-29	30-	-39	40	-49	5	0+				Kick	offs	
Date Team	GP	Ma	Att	Ma	Att	Pct	Ma	Att	Ма	Att	Ма	Att	Ма	Att	Ma	Att	LG	Pts	No	InEZ	TB	PctTB
2010 Kansas City	1	1	1	0	0	-	0	0	0	0	0	0	0	0	0	0	-	1	2	1	1	50.0
2013 Kansas City	1	5	5	3	3	50.0	1	1	0	0	0	0	2	2	0	0	43	14	9	9	6	66.7
Playoff Totals	2	6	6	3	3	100.0	1	1	0	0	0	0	2	2	0	0	43	15	11	10	7	63.6

#### **Single-Game Highs**

Field Goals Made - 6 at New Orleans (9/23/12)
Field Goal Attempts - 6 at New Orleans (9/23/12)
Longest Field Goal - 54 vs. Minnesota (10/2/11)
PATs Made - 6 (Four times, last vs. Jacksonville 12/6/15)
PATs Attempted - 6 (Four times, last vs. Jacksonville 12/6/15)
Points - 19 at New Orleans (9/23/12)

### Playoff Single-Game Highs

Field Goals Made - 3 at Indianapolis (1/4/14) Field Goals Attempts - 3 at Indianapolis (1/4/14) Longest Field Goal - 43 at Indianapolis (1/4/14) PATs Made - 5 at Indianapolis (1/4/14) PATs Attempted - 5 at Indianapolis (1/4/14) Points - 14 at Indianapolis (1/4/14)

#### **Additional Career Statistics**

Punts - 1 for 33 yards at Oakland (11/7/10) Special Teams Tackles - 1 (2009), 2 (2010), 2 (2012), 1 (2013)

Recovered Onside Kick - 1 at Jacksonville (11/8/09)

Consecutive Field Goals Made - 22 (10/2/11-12/24/11)



# 89 SUPERNAW

TIGHT END • 6'5" • 248 LBS • COLLEGE: OUACHITA BAPTIST ACQUIRED: FREE AGENT - 2015 • NFL EXPERIENCE (NFL/TITANS): 3/2

**HOMETOWN: KATY, TEXAS** 

GAMES PLAYED/GAMES STARTED: 29/3 (PLAYOFFS: 0/0)



PRO: The Titans signed Phillip Supernaw late in the 2015 offseason to add competition and depth to the tight end position. He responded with the first season of his career in which he appeared in all 16 games, becoming one of the team's special teams leaders. The 6-foot-5-inch, 248-pounder was originally signed as a rookie free agent by the Houston Texans following the 2012 NFL Draft. The Ouachita Baptist product spent parts of his first two seasons with the Texans before splitting time with the Baltimore Ravens and Kansas City Chiefs during the 2014 campaign.

#### **TITANS TIDBITS:**

- Supernaw's father is country music singer Doug Supernaw. Doug Supernaw has released four studio albums: Red and Rio Grande (1993), Deep Thoughts from a Shallow Mind (1994), You Still Got Me (1995), and Fadin' Renegade (1999), as well as a compilation album, 1997's The Encore Collection. Between 1993 and 1996, he charted 11 singles on the Billboard Hot Country Singles & Tracks charts, including "I Don't Call Him Daddy," a number one single in late 1993.
- Supernaw was actually born in Nashville, but moved to the Houston area at an early age and attended high school in Katy, Texas.
- A member at Vanderbilt Legends Club in Franklin, Tenn., the golf enthusiast plays whenever he can during the offseason and is a 4.5 handicap.

#### **CAREER TRANSACTIONS:**

- The Katy, Texas, native was originally signed by the Houston Texans as an undrafted free agent on May 14, 2012.
- Released by the Texans on Aug. 31, 2012 and signed to the team's practice squad a day later.
- Released from the Texans' practice squad on Oct. 18, 2012.
- Signed by the Texans as a free agent on March 11, 2013.
- Released by the Texans on July 25, 2013.
- Signed to the Texans' practice squad on Dec. 17, 2013 and signed to the team's active roster on Dec. 27, 2013.
- Released by the Texans on May 14, 2014.
- Signed by the Baltimore Ravens as a free agent on May 19, 2014.
- Released by the Ravens on Aug. 30, 2014 and signed to the team's practice squad a day later.
- Signed by the Ravens to their active roster from the practice squad on Sept. 23, 2014.
- Released by the Ravens on Oct. 7, 2014 and signed to the team's practice squad two days later.
- Signed by the Ravens to their active roster from the practice squad on Oct. 25, 2014.
- Released by the Ravens on Nov. 4, 2014 and signed to the team's practice squad a day later.
- Signed by the Kansas City Chiefs to their active roster from the Ravens' practice squad Nov. 11, 2014.
- Released by the Chiefs on Dec. 1, 2014.
- Signed by the Ravens to their practice squad on Dec. 3, 2014.
- Signed by the Ravens to their active roster from the practice squad on Dec. 5, 2014.
- · Released by the Ravens on May 12, 2015.
- Signed by the Titans as a free agent on June 2, 2015.

#### **SEASON RECAPS:**

#### 2016 (4/1 - Tennessee):

- Against Minnesota (9/11), played as a reserve at tight end and on special teams.
- At Detroit (9/18), saw action as a reserve at tight end and on special

- teams. Hauled in one reception for seven yards during the Titans' gamewinning touchdown drive in the fourth quarter.
- Against Oakland (9/25), started at tight end and notched a special teams tackle on coverage units.
- At Houston (10/2), played as a reserve at tight end and on special teams.
- **2015 (16/1 Tennessee):** Played in all 16 games for the first time in his career in his first season with the Titans. Ranked second on the team with 14 special teams tackles. Caught three passes for 32 yards. Led or tied for the team lead in special teams tackles five times in 2015 (at CLE, vs. MIA, vs. ATL, vs. JAX).
- At Tampa Bay (9/13), played as a reserve on special teams and at tight end in his Titans debut. Collected a special teams tackle on coverage units. Helped pin the Buccaneers deep in their territory by fielding Brett Kern's 38-yard punt and throwing it to Avery Williamson who downed it at the two-yard line in the third quarter.
- At New Orleans (11/8), saw action as a reserve on special teams and at tight end. Totaled two special teams tackles and a forced fumble on coverage units.
- At Jacksonville (11/19), saw action as a reserve at tight end and caught two passes for 16 yards.
- Against Oakland (11/29), played as a reserve on special teams and tied for the team lead with three special teams tackles.
- Against Jacksonville (12/6), led the team with two special teams tackles on coverage units.
- At N.Y. Jets (12/13), saw action as a reserve at tight end and caught one pass for 16 yards.
- At New England (12/20), started at tight end. Collected a special teams tackle and a forced fumble on coverage units. Forced a Danny Amendola fumble on a punt return that was recovered by Cody Riggs, helping set up the Titans' first field goal.
- **2014 (2/1 Kansas City; 6/0, 0/0 Baltimore):** Played in two games with one start for the Chiefs and posted one reception for three yards. Played in six games with the Ravens and amassed two receptions for 27 yards. Was inactive for two games and did not play in another contest. Was inactive for the postseason game.
- At Miami (12/7), caught a career-long 29-yard reception.
- **2013 (1/0 Houston):** Spent training camp with the Texans before being released prior to the regular season. Re-signed by the Texans and spent the final two weeks of the season with the team (Week 16 on their practice squad and Week 17 on the active roster).
- At Tennessee (12/29), saw action in his first career game in the season finale after being signed to Houston's active roster from their practice squad on Dec. 27.
- **2012 (0/0 Houston):** Spent the first six weeks of the season on the Texans' practice squad before being placed on the practice squad/injured list.

#### **COLLEGE:**

- Was a four-year starter at Ouachita Baptist and saw action in 40 career games with 36 starts. Tallied 64 receptions for 710 yards and 10 touchdowns.
- Helped lead the Tigers to the inaugural Great American Conference Championship in 2011, as he recorded 22 catches for 301 yards and three touchdowns as a senior.
- Named first-team All-Gulf South Conference as a junior in 2009.

### **PERSONAL:**

- Single, splits time between Katy, Texas, and Nashville.
  Attended James E. Taylor (Katy, Texas) High School.
  On Twitter: @PSupernaw11

- On Instagram: @phillipsupernaw
  Born Phillip Steven Supernaw on Jan. 30, 1990 in Nashville, Tenn.

2015 Ten	nesse	e Titans			RE	CEIVING				2016 Ten	nesse	e Titans			RE	CEIVING			
Date		Opp.	W/L	P/S	No	Yds	Avg	Lg	TD	Date		Opp.	W/L	P/S	No	Yds	Avg	Lg	TD
Sept 13	@	TB	W	р	0	0	-	0	0	Sept 11		Min	L	р	0	0	-	0	0
Sept 20	@	Cle	L	р	0	0	-	0	0	Sept 18	@	Det	W	р	1	7	7.0	7	0
Sept 27		Ind	L	p	0	0	-	0	0	Sept 25		Oak	L	S	0	0	-	0	0
Oct 11		Buf	L	р	0	0	-	0	0	Oct 2	@	Hou	L	р	0	0	-	0	0
Oct 18		Mia	L	р	0	0	-	0	0	Oct 9	@	Mia							
Oct 25		Atl	L	р	0	0	-	0	0	Oct 16		Cle							
Nov 1	@	Hou	L	р	0	0	-	0	0	Oct 23		Ind							
Nov 8	@	NO	W	р	0	0	-	0	0	Oct 27		Jax							
Nov 15		Car	L	р	0	0	-	0	0	Nov 6	@	SD							
Nov 19	@	Jax	L	р	2	16	8.0	8	0	Nov 13		GB							
Nov 29		Oak	L	р	0	0	-	0	0	Nov 20	@	Ind							
Dec 6		Jax	W	р	0	0	-	0	0	Nov 27	@	Chi							
Dec 13	@	NYJ	L	р	1	16	16.0	16	0	Dec 11		Den							
Dec 20	@	NE	L	S	0	0	-	0	0	Dec 18	@	KC							
Dec 27		Hou	L	р	0	0	-	0	0	Dec 24	@	Jax							
Jan 3	@	Ind	L	р	0	0	-	0	0	Jan 1		Hou							
Totals			3-13	16/1	3	32	10.7	16	0	Totals			1-3	4/1	1	7	7.0	7	0

	PHILLIP SUPERNAW'S NFL STATISTICS													
REGU	REGULAR SEASON RECEIVING RUSHING													
Year	Team	GP	GS	No	Yds	Avg	Lg	TD	Att	Yds	Avg	Lg	TD	
2012	Houston	0	0			Pra	actice So	quad						
2013	Houston	1	0	0	0	-	0	0	0	0	-	0	0	
2014	BAL/KC	8	1	3	30	10.0	29	0	0	0	-	0	0	
2015	Tennessee	16	1	3	32	10.7	16	0	0	0	-	0	0	
2016	2016 Tennessee 4 1				7	7.0	7	0	0	0	-	0	0	
NFL T	NFL Totals 29 3				69	9.9	29	0	0	0	-	0	0	

## **Single-Game Highs**

Receptions - 2 at Jacksonville (11/19/15) Receiving Yards - 29 at Miami (12/7/14) Long Reception - 29 at Miami (12/7/14)

## **Additional Statistics**

Special Teams Tackles - 14 (2015), 1 (2016) Special Teams Forced Fumble - 1 (2015) Tackles - 1 (2015)



# 79 SEBASTIAN TRETOLA

GUARD • 6'4" • 314 LBS • COLLEGE: ARKANSAS

ACQUIRED: 6TH ROUND - 2016 • NFL EXPERIENCE (NFL/TITANS): ROOKIE

HOMETOWN: SAN BERNARDINO, CALIF.

GAMES PLAYED/GAMES STARTED: 0/0 (PLAYOFFS: 0/0)

PRO: The Titans selected Sebastian Tretola in the sixth round of the 2016 NFL Draft. The University of Arkansas product is a skilled lineman that displays excellent size and strength in the trenches. The 6-foot-4-inch, 314-pounder played both guard positions in college and started the final 24 games in his Razorbacks career.

#### **TITANS TIDBITS:**

- In 2014, Tretola and the University of Arkansas launched his own Heisman Trophy campaign after he threw a touchdown pass to his long snapper on a fake field goal. The Razorbacks athletic department produced a video highlighting the guard's offensive prowess that got more than 82,000 views on YouTube.
- Tretola states the reason he loves football is because it literally saved his life. Without the game, he says he would have gone down a "real, real, real bad path." He says he is going to pay the sport back by giving it everything he's got.
- Tretola considers himself an extreme neat freak. He folds all of his clothes a certain way and likes all of his equipment in a specific places in his locker.
- Tretola is a self-proclaimed world-renowned beatboxer.

#### **CAREER TRANSACTIONS:**

• The San Bernardino, Calif., native was selected by the Titans in the sixth round (193rd overall) the 2016 NFL Draft.

#### **SEASON RECAPS:**

#### 2016 (0/0):

- Against Minnesota (9/11), was inactive.
- At Detroit (9/18), was inactive.
- Against Oakland (9/25), was inactive.
- At Houston (10/2), was inactive.

### COLLEGE:

 During his two-year stay at Arkansas, Tretola started 24 straight contests to close his career. Allowed just one sack in two seasons and paved the way for three combined 1,000-yard rushers. Spent his first two collegiate campaigns at the University of Nevada before attending Iowa Western Community College in 2013.

AS A SENIOR (2015), started all 13 games at left guard and allowed one sack on the season to help Arkansas lead the SEC in fewest sacks allowed for the third straight season. Earned an 80 percent offensive grade in 10 of 13 games. Led the team with 75 knockdowns while committing just one penalty over 901 plays. Paved the way for running back Alex Collins to run for over 1,500 yards and become just the third player in SEC history with three straight 1,000-yard campaigns to begin his career. Collins tied for the SEC lead with 10 100-yard rushing games, equaling Darren McFadden's program single-season record. Arkansas led the SEC with five 200-yard rushing games in league play and had a total of eight on the year.

- Against Texas Tech (9/19), graded out at a season-best 91 percent with nine knockdowns.
- At Tennessee (10/3), helped pave the way for 250 yards rushing on 50 carries for Arkansas' first win in Knoxville since 1992. Named SEC Offensive Lineman of the Week on Oct. 5.
- Against Auburn (10/24), earned a 90 percent grade with eight knockdowns as Arkansas had over 200 yards on the ground and in the air en route to seven touchdowns.
- At Ole Miss (11/7), finished with nine knockdowns while protecting

Brandon Allen during a 33-for-45 performance for 442 yards and six touchdowns against the No. 19 Rebels.

AS A JUNIOR (2014), attended Arkansas and appeared in all 13 games and started 11 at left guard. Saw action in over 690 snaps, allowing no sacks and was only penalized four times. Averaged an offensive grade of 79 percent, tied for second-best on the team. Blocked for running backs Alex Collins and Jonathan Williams, who were the only FBS teammates to each rush for 1,000-plus yards. Helped protect quarterback Brandon Allen as the offensive line led the SEC with 14 sacks allowed.

- Against Texas Tech (9/13), collected a season-high seven knockdown blocks with a grade of 90 percent as the Razorbacks gained more than 400 yards on the ground in the non-conference road win.
- Against Alabama-Birmingham (10/25), caught the college football world's attention when he tossed a touchdown pass to Arkansas' long snapper on a fake field goal.
- Against Ole Miss (11/22), registered five knockdown blocks in the Razorbacks' second consecutive shutout over a ranked opponent.

AS A SOPHOMORE (2013), attended Iowa Western Community College and earned first-team all-conference honors after helping the Reivers win the Midwest Football Conference championship and a No. 2 final ranking following a defeat of Butler in the Graphic Edge Bowl. Ranked as a four-star by 247Sports.com, the No. 1 junior college prospect in Iowa, the No. 8 junior college offensive tackle in the country and the 29th-best junior college prospect in the nation. Ranked 63rd in Rivals.com junior college top 100 and ESPN ranked him as the nation's No. 11 junior college offensive tackle.

**AS A REDSHIRT FRESHMAN (2012),** saw action in 10 games with four starts at Nevada, helping the Wolf Pack to the New Mexico Bowl.

**AS A FRESHMAN (2011),** attended Nevada and worked with the Wolf Pack scout team while redshirting.

• Graduated with a degree in American studies from Arkansas in Dec. 2015.

- Single and splits time between Nashville and San Bernardino, Calif.
- Attended Cajon (San Bernardino, Calif.) High School and was a two-time first-team all-league selection in football who earned all-county honors as a senior in 2009. Was a member of a San Andreas League championship team in 2008 as a junior.
- · Also lettered in basketball in high school.
- · Has a younger brother, Mikoe, and a younger sister, Justice.
- List of favorites: (TV show) "Big Bang Theory"; (movie) "Menace II Society"; (athlete as a child) Kobe Bryant; (childhood sports teams) Los Angeles Lakers; (musician) Nipsey Hussle; (guilty pleasure) watching "Bad Girls Club" on Oxygen; and (food) Mom's beef enchiladas.
- Born Sebastian Giovanni Andre Tretola on May 1, 1992 in San Bernardino, Calif.

# **SEBASTIAN TRETOLA'S COLLEGE STATS**

<b>REGU</b>	LAR SEASON
Voor	Toom

Year	Team	GP	GS	
2012	Nevada	10	4	
2013	Iowa Western	11	11	
2014	Arkansas	13	11	
2015	Arkansas	13	13	
NFL To	otals	36	35	

## Starts Breakdown:

2012 - RG 4; 2013 - LT 11; 2014 - LG 11; 2015 - LG 13

# **SEBASTIAN TRETOLA'S NFL STATISTICS**

**REGULAR SEASON** 

Year	Team	GP	GS	
2016	Tennessee	0	0	
NFL T	otals	0	0	

### **Starts Breakdown:**

2016 -



TIGHT END • 6'2" • 248 LBS • COLLEGE: CENTRAL MISSOURI ACQUIRED: UNRESTRICTED FREE AGENT (SF) - 2013 NFL EXPERIENCE (NFL/TITANS): 11/4 • HOMETOWN: POMONA, CALIF.





Captain: 2015, 2016



**Pro Bowl: 2015** 

PRO: The Titans targeted Delanie Walker early in the 2013 free agency period to bring physicality, versatility and leadership to the offense. He has delivered that and more, becoming one of the NFL's top play-making tight ends. The tight end brings a unique element to the offense and poses match-up problems for defenses with his ability to line up in the backfield, on the line, in the slot and as a wideout. The 6-foot-2-inch, 248-pounder spent the first seven years of his career with the San Francisco 49ers after being selected in the sixth round of the 2006 NFL Draft. His first three seasons in Tennessee arguably resulted in the best three-year stretch in franchise history by a player at his position. During that time period, his 217 receptions and 2,549 receiving yards (to go with 16 touchdowns) set a franchise high for a tight end in any consecutive three-year period, and his reception and yardage totals ranked third and fourth, respectively, in the NFL in that timespan. In 2015, he set the single-season franchise records among tight ends with 94 receptions and 1,088 receiving yards, leading to his first career Pro Bowl invitation.

#### **CAREER HIGHLIGHTS:**

- In 2015, Walker was named to his first Pro Bowl. He set new team records among tight ends with 94 receptions and 1,088 receiving yards. and he caught six touchdown passes for the second time in three years (2013). He broke his own receiving yardage record (890 in 2014) and Frank Wycheck's reception record (70 in 1998 and 2000) for franchise tight ends.
- · On the team's all-time single-season receptions list, regardless of position, Walker tied wide receiver Kendall Wright (94 receptions in 2013) for the fifth-highest total in 2015. Walker's 94 receptions tied Jason Witten (94 catches in 2009 and 2010) for the 10th-highest total in NFL history by a tight end.
- In 2014, Walker's team-leading 890 receiving yards set a career high and marked the highest total in franchise history by a tight end, eclipsing Frank Wycheck's 768 receiving yards in 1998. Walker's 63 receptions in 2014 also led the team, set a career high, and tied for fourth in team annals.
- In 2013, Walker's first season in Tennessee, he totaled 60 receptions for 571 yards and six touchdowns, setting career highs in all three categories. Also, he became the only tight end in franchise history other than Titans Ring of Honor member Frank Wycheck (1997-2001) to reach 60 receptions in a single season. Walker's six touchdown receptions tied for fourth place in franchise history among tight ends and were the most since Wycheck's six in 1996.
- In 2012, Walker played an integral role in the 49ers' second consecutive playoff season, as he teamed with Vernon Davis to form one of the NFL's top tight-end duos. He saw action in all 16 regular-season games with four starts and set a career high with 344 yards and three touchdowns (matched career high) on 21 receptions. His average of 16.4 yards per catch was the highest among all NFL tight ends with 20 or more catches.
- During the 2012 playoffs, Walker appeared in all three games and started in Super Bowl XLVII. In the Super Bowl, he recorded three receptions for 48 yards.
- In 2010, he played in 14 games with eight starts and tallied a then-careerbest 29 receptions for 331 yards.

#### **TITANS TIDBITS:**

• Walker was named the Tennessee Titans Community Man of the Year in 2013 and 2015, due in large part to his tireless work with Mothers Against Drunk Driving. He teamed with MADD to help raise awareness of the dangers of drinking and driving after losing his aunt and uncle in a horrific accident near New Orleans after Super Bowl XLVII. The morning after San Francisco's loss to Baltimore at the Superdome, an alleged drunk driver killed Alice and Bryan Young only hours after Walker hugged Alice and Bryan at the team's postgame party. In addition to his work with MADD, Walker is an ambassador with the Tennessee Governor's Highway Safety Office's "Booze It and Lose It" campaign.

- During the 2016 offseason, Walker spearheaded a benefit dinner and auction for his foundation called "Carving It Up with Delanie Walker." He also launched "Delanie Walker's Imagination Station" at Fall-Hamilton Elementary School in collaboration with Scholastic Book Fairs to provide a new fully-furnished reading room for students.
- · Walker was one of five finalists for the NFL's 2015 Byron "Whizzer" White Award, which recognizes community service.
- During the 2015 and 2016 offseasons, the Delanie Walker Gives Back Foundation (delaniewalker.org) hosted a Celebrity Go-Karting Challenge, raising more than \$75,000 to benefit the foundation. Walker launched the non-profit to provide inner-city and low-income children with the educational opportunities and resources to reach their full potential and beat the odds. Proceeds from the go-karting event will help fund community outreach programs such as Back to School COOL, Delanie's Imagination Stations, and College Bound. Walker's offseason also includes hosting a youth football camp.
- Over the years, Walker has owned quite a selection of cars, ranging from classics to newer models. His collection has included a 1964 Chevy Impala, 1972 Buick Skylark, 1989 Camaro IROC-Z28, 2008 Mercedes-Benz CL63 AMG and 2010 F250 truck. Walker's passion for cars can be traced back to his childhood, where he would spend countless hours refurbishing old autos with the help of his friend's father, who was a mechanic. "Growing up we didn't have much money, so we would buy cars from the junkyard and fix them up. We'd spend all day taking off parts and replacing them, just like new. The most important lesson I learned was 'the way you take it off is the way you put it back on." Walker admits that cars these days have become more advanced and that he is only comfortable working on models that are pre-1990. After his playing days are over, he envisions owning a car restoration shop.
- · Having grown up in a tough neighborhood, Walker knows first-hand how difficult it is to overcome obstacles in order to achieve one's goals. During his time in San Francisco, he visited delinquent youths across the Bay Area, making it a point to share his story and give positive reinforcement to those who can relate to him. "It's very important that people know about what I've been through. You can grow up in the worst neighborhood and still make it to the NFL. That's why I want kids, especially in the Bay Area, to understand that you can overcome those situations, because I did."
- For a 248-pound tight end, Walker makes a lot of tacklers miss. His speed on the field can be linked to his success on the track as a high school senior. Despite lettering only one year, he won the Division III 100m (10.6) and long jump (21-5) titles, while also serving as a member of the winning 4x100m relay team at the 2002 Miramonte League Meet. Delanie's younger brother, Anthony, competed in the 400m and 4x400m at the collegiate level, and has his hopes set on making the Olympic team one day.
- On Feb. 14, 2015, Walker was inducted into the Central Missouri Athletic Hall of Fame.

#### **CAREER TRANSACTIONS:**

- The Pomona, Calif., native was selected by the 49ers in the sixth round (175th overall) of the 2006 NFL Draft.
- Signed by the Titans as an unrestricted free agent on March 14, 2013.

#### **SEASON RECAPS:**

**2016 (3/2 - Tennessee):** Ranks third on the team with 159 receiving yards and fourth on the squad with 11 receptions. Has led the team in receiving yards once in 2016 (at DET).

- Against Minnesota (9/11), started at tight end and collected three receptions for 42 yards. Kept the Titans' final touchdown drive alive with a 26-yard reception on third-and-10 in the fourth quarter.
- At Detroit (9/18), saw significant action as a reserve at tight end and led the team with 83 receiving yards on six catches including a touchdown. Hauled in a 32-yard catch over the middle in the first quarter. Cut the Lions' lead to 15-10 with a 30-yard touchdown grab on the first play of the fourth quarter. With the touchdown reception, his 17th as a member of the Titans, he tied Dave Casper for fourth place on the franchise's touchdown receptions list among tight ends.
- Against Oakland (9/25), was inactive.
- At Houston (10/2), started at tight end and grabbed two receptions for 34 yards. Set up the Titans' first field gaol with his 350th career reception, a 24-yard catch to the Texans' 35-yard line in the first quarter.

2015 (15/10 - Tennessee): Named to the Pro Bowl. Played in 15 games with 10 starts at tight end. Led the team, all NFL tight ends and ranked ninth in the NFL with a career-high 94 receptions. Led the team and ranked tied for 11th in the AFC with a career-best 1,088 receiving yards. Led the team and tied a career-high with six receiving touchdowns. Set the franchise record for tight ends with 94 catches and 1,088 receiving yards. Became the ninth tight end in NFL history to reach 90 receptions in a season, and those nine players have produced 17 total 90-catch seasons. Was inactive for one contest. His receiving yardage total of 1,978 yards from 2014-15 is the highest two-year total in franchise history by a tight end. Posted one of his three career 100-yard receiving performances (at JAX). Led or tied for the team lead in receptions 12 times in 2015 (vs. IND, vs. BUF, vs. MIA, vs. ATL, at HOU, at NO, at JAX, vs. OAK, vs. JAX, at NYJ, vs. HOU, at IND). Led the team in receiving yards nine times (vs. MIA, vs. ATL, at HOU, at NO, vs. CAR, at JAX, vs. OAK, at NYJ, at IND). Collected a career-high two receiving touchdowns at New Orleans (11/8/15) and at New England (12/20/15).

- At Tampa Bay (9/13), started at tight end and caught three passes for 43 yards with a touchdown before leaving the game in the third quarter with an injury. Extended the Titans' opening touchdown drive with a 22-yard grab on third-and-10 in the first quarter. Gave the Titans a 35-7 advantage with a one-yard touchdown catch on third-and-one with 48 seconds remaining in the first half.
- Against Indianapolis (9/27), started at tight end and tied for the team lead with seven receptions for 68 yards. In the second quarter, his first reception of the game (six yards) gave him his 250th career NFL reception. Extended the Titans' first touchdown drive with a 19-yard reception on third-and-13 in the second stanza. Walker passed the 3,000-yard receiving mark for his career with the catch. Kept the Titans' final touchdown drive alive with a 13-yard catch on third-and-10 in the fourth quarter.
- $\bullet$  Against Miami (10/18), led the team with eight receptions and 97 receiving yards.
- Against Atlanta (10/25), started at tight end and led the team with seven catches and 55 receiving yards. With an eight-yard reception in the third quarter, became the fifth tight end in franchise history to reach 150 catches with the club.
- At Houston (11/1), played as a reserve at tight end and led the team with six receptions and 62 receiving yards. Extended the Titans' opening scoring drive with a six-yard reception on third-and-one in the first quarter.
- At New Orleans (11/8), played as a reserve at tight end and led the team with seven receptions, 95 receiving yards and two touchdowns. Cut the Saints' lead to 14-10 by hauling in a deflected pass from Marcus Mariota and racing 61 yards for a touchdown with a minute left to play in the opening stanza. Got open in the back of the end zone and hauled in a two-yard touchdown pass with 8:08 remaining in the second quarter. Snared a two-point conversion to even the score at 28-28 with 7:06 left to play in the fourth quarter.
- Against Carolina (11/15), started at tight end and led the team with 52 receiving yards on three receptions. Extended the Titans' first touchdown drive with a 21-yard catch on third-and-12 in the first quarter.
- At Jacksonville (11/19), started at tight end and led the team with eight receptions and 109 receiving yards.
- Against Oakland (11/29), started at tight end and led the team with six receptions and 91 receiving yards. Kickstarted the Titans' first touchdown drive with a 36-yard grab in the first quarter, which also was the 300th reception of his 10-year career.

- Against Jacksonville (12/6), led the team with eight catches for 92 yards with a touchdown. Extended the Titans' second touchdown drive with a 29-yard reception on third-and-seven in the second quarter. Increased the Titans' lead to 14-6 with a seven-yard touchdown catch on third-and-seven in the second stanza.
- At N.Y. Jets (12/13), started at tight end and led the team with seven receptions and 71 receiving yards. In the fourth quarter, recorded his fourth reception of the game and on the catch—his 71st of the season—he broke Frank Wycheck's franchise record for the most receptions in a season by a tight end.
- At New England (12/20), started at tight end and caught two passes for 64 yards with two touchdowns. Hauled in a seven-yard touchdown pass from Zach Mettenberger with 10:05 left to play in the third quarter. Collected his second touchdown of the afternoon with a 57-yard catch-and-run rumble down the right sideline with 6:52 left to play in the fourth quarter. On a 57-yard touchdown reception, broke his own franchise record for the most receiving yards in a season by a tight end.
- Against Houston (12/27), played as a reserve at tight end and led the team with nine catches for 59 yards. In the first quarter, caught his 200th reception as a member of the Titans.
- At Indianapolis (1/3), started at tight end and led the team with nine catches and 94 receiving yards. Rushed once for 36 yards. With a 13-yard catch in the first quarter, became the first tight end in franchise history to reach 1,000 receiving yards in a season. Extended the Titans' second touchdown drive with a 17-yard catch on third-and-seven in the second quarter. On the next play, took a handoff on a reverse and scampered for 36 yards down the right sideline in the second stanza. Extended the Titans' scoring drive in the third quarter with an 11-yard reception on third-and-one. Kept the Titans' fourth-quarter touchdown drive alive with a nine-yard catch on third-and-four.

2014 (15/14 - Tennessee): Played in 15 games with 14 starts at tight end and led the team with a career-high 63 receptions. Led the team and ranked second among AFC tight ends with a career-best 890 receiving yards, which is a franchise single-season record for tight ends. Ranked second on the team with four receiving touchdowns. Was inactive for one contest. Led or tied for the team lead in receptions five times in 2014 (vs. DAL, at IND, vs. HOU, at PHI, vs. IND). Led the team in receiving yards five times in 2014 (vs. DAL, at CIN, at IND, at PHI, vs. IND). Tied a career-high with 10 receptions against Dallas (9/14/14). Set a career-best with 155 receiving yards at Philadelphia (11/23/14). Posted two 100-yard receiving performances (vs. DAL, at PHI). With a 12-yard catch in the second quarter at Cincinnati (9/21/14), reached 200 career receptions.

- At Kansas City (9/7), hauled in three receptions for 37 yards with a touchdown. Gave the Titans a 7-3 lead with a leaping five-yard touchdown grab in the back of the end zone with 3:31 left to play in the second quarter.
- Against Dallas (9/14), led the team with a then-career-best 142 receiving yards, while tying a career-high with a team-high 10 receptions and a touchdown. In addition to setting a then-career high, Walker's 142 receiving yards qualified as the third-highest total in franchise history by a tight end. Cut the Cowboys' lead to 16-10 with a career-long 61-yard touchdown catch-and-run on third-and-three with 7:45 remaining in the third quarter.
- At Cincinnati (9/21), led the team with 54 receiving yards on four catches. With a 12-yard catch in the second quarter, reached 200 career receptions.
- At Indianapolis (9/28), tied for the team lead with five receptions for a team-best 84 receiving yards and a touchdown. Kickstarted the Titans' first scoring drive with a 31-yard reception in the second quarter. Cut the Colts lead to 20-10 with an acrobatic seven-yard touchdown reception in the back of the end zone with 17 seconds left to play in the first half.
- Against Jacksonville (10/12), snared three receptions for 57 yards. Extended the Titans' first scoring drive with an 18-yard grab on third-andone in the first stanza. Kickstarted the Titans' touchdown drive with a 37-yard grab in the second quarter.
- Against Houston (10/26), tied for the team lead with four receptions for 37 yards with a touchdown. Got the Titans in the end zone with a six-yard touchdown catch with 2:12 left to play in the third quarter.
- At Baltimore (11/9), hauled in three receptions for 37 yards before leaving the game in the second quarter with an injury. Converted two third downs with a 15-yard reception on third-and-nine and a 17-yard grab on third-and-seven during the opening drive of the game.
- Against Pittsburgh (11/17), was inactive.
- At Philadelphia (11/23), led the team with five receptions for a career-high 155 receiving yards which is the second-highest receiving yardage total by a tight end in franchise history. Set up the Titans second touchdown

with a 68-yard catch-and-run reception in the second stanza. Extended the Titans' third scoring drive with a 21-yard reception on third-and-two in the second quarter. Kickstarted the Titans' final touchdown drive with a 27-yard catch down to the Eagles' 10-yard line in the final quarter.

- Against N.Y. Jets (12/14), collected four receptions for 93 yards and in the process set a new single-season franchise record for receiving yards by a tight end.
- Against Indianapolis (12/28), started at tight end and led the team with seven receptions and 43 receiving yards.

**2013 (15/11 - Tennessee):** Played in 15 games with 11 starts in his first season with the Titans and led the team with a career-high six receiving touchdowns. Ranked second on the team with a career-high 60 receptions and third on the squad with 571 receiving yards. Became just the second franchise tight end (Frank Wycheck) to amass 60 receptions in a season. Led the team in receptions once in 2013 (vs. IND). Led the team in receiving yards once in 2013 (vs. IND). Set career-highs with 10 receptions and 91 receiving yards against Indianapolis (11/14/13). Went over the 2,000-yard career receiving mark at Jacksonville (12/22/13).

- At Pittsburgh (9/8), made his Titans debut and caught three passes for 40 yards. Extended the Titans' second scoring drive with a 25-yard reception on third-and-15 in the third quarter. Drew a 24-yard pass interference penalty deep in Steelers' territory in the fourth quarter.
- At Houston (9/15), gave the Titans a 17-16 lead with a 10-yard touchdown pass from Jake Locker with 6:37 left to play in the fourth quarter.
- Against San Diego (9/22), made his first start in a Titans uniform and caught five passes for 49 yards. Helped block for Titans' rushers to gain 170 yards on the ground. Kickstarted the Titans' initial touchdown drive with a 17-yard grab in the second quarter.
- Against N.Y. Jets (9/29), got the Titans on the scoreboard with a one-yard touchdown reception on third-and-goal with 11:57 left to play in the first quarter.
- Against San Francisco (10/20), caught three passes for 52 yards with a touchdown. Snared a 26-yard touchdown pass with 3:17 left to play in the fourth quarter.
- Against Jacksonville (11/10), snared four receptions for 62 yards with a touchdown. Extended the Titans' final touchdown drive with a 33-yard grab on third-and-10 late in the fourth quarter. Got open in the end zone for a 14-yard touchdown with 40 seconds remaining in the game.
- Against Indianapolis (11/14), led the team with career-highs in receptions (10) and receiving yards (91), while adding a touchdown catch. Extended the Titans' initial touchdown drive with a 12-yard grab on third-and-one in the opening stanza. Kept the Titans' second touchdown drive alive with a 14-yard catch on third-and-seven in the first quarter. Converted a third-and-nine with an 18-yard reception during the Titans' scoring drive early in the final stanza. Got open and hauled in a 19-yard touchdown pass with 1:54 left to play in the game.
- At Indianapolis (12/1), snared one reception for five yards before leaving the game in the first quarter with an injury.
- Against Arizona (12/15), snared eight catches for 53 yards with a touchdown. Helped set up the Titans' first touchdown with a 22-yard reception to the Cardinals' 33-yard line in the first quarter. Made the score 17-13 with a one-yard touchdown catch on a play-action fake with 6:16 left to play in the third quarter.

**2012** (16/4, 3/1 - San Francisco): Appeared in all 16 games with four starts and compiled 21 receptions. Set a single-season career-high with 344 receiving yards and tied a career best with three receiving touchdowns. Appeared in all three postseason contests with a start and posted five receptions for 85 yards. Tallied four special teams tackles in the postseason, tying for the team lead (Michael Wilhoite).

- Against Seattle (10/18), hauled in his first touchdown of the season and the sixth of his career on an 11-yard pass from Alex Smith.
- At New England (12/16), recorded two receptions for 34 yards and a touchdown from Colin Kaepernick. Walker also recovered the Patriots onside kick attempt late in the fourth quarter to seal the victory.
- At Seattle (12/23), caught an 18-yard touchdown pass from Colin Kaepernick in the fourth quarter, giving him three receiving touchdowns in 2012, tying a career high (3 - 2011). He finished the game with four receptions for 54 yards.
- Against Baltimore (2/3), led the team with three special teams tackles in Super Bowl XLVII.

starts and caught 19 passes for 198 yards with three touchdowns. Started the playoff contest and caught two passes for 36 yards, including a long reception of 29 yards.

- Against Seattle (9/11), led team with three special teams tackles.
- Against Dallas (9/18), hauled in a 29-yard touchdown pass to record his third career score and first since at Carolina (12/2/07).
- Against Tampa Bay (10/9), recorded his second touchdown of the season with a 26-yard touchdown catch on the 49ers opening drive, marking the first time in his career that he had multiple touchdowns in a season.
- At Detroit (10/16), caught a game-winning six-yard touchdown pass on fourth down with 1:51 left from Alex Smith for the 25-19 victory over the previously unbeaten Lions.
- Against N.Y. Giants (11/13), recovered the onside kick by David Akers in the second quarter. Tied his career high with six receptions for 69 yards.

**2010 (14/8 - San Francisco):** Saw action in 14 games with eight starts and tallied a career-best 29 receptions for 331 yards.

- Against Denver (10/31), registered a career-high 85 receiving yards on five receptions, including a 38-yard catch to the one-yard line to set up the 49ers first touchdown.
- Against St. Louis (11/14), hauled in four receptions for 80 yards, marking the first time he posted 80 receiving yards in back-to-back games.

**2009 (16/8 - San Francisco):** Played in all 16 games with eight starts and caught 21 passes for 233 yards. Carried the ball three times for 34 yards. Ranked tied for third on the team with a career-high 20 special teams tackles.

 Against Jacksonville (11/29), registered a season-high four receptions for 52 yards, including two catches for more than 20 yards.

**2008 (15/2 - San Francisco):** Played in 15 games with two starts and hauled in 10 catches for 155 yards and a touchdown.

- Against New England (10/5), started his first game of season and caught one pass for eight yards.
- Against Philadelphia (10/12), filled in at fullback when Zak Keasey (bicep) left the game in the second quarter.
- Against Seattle (10/26), hauled in a career-long 53-yard catch from J.T. O'Sullivan in the first quarter to set up the 49ers first score of game. Left the game in second quarter with an elbow injury and did not return.
- At Dallas (11/23), returned five kickoffs for 112 yards after kick returner Allen Rossum left game with an ankle injury.

**2007 (16/10 - San Francisco):** Saw action 16 games with 10 starts and posted 21 receptions for 174 yards and one touchdown. Also recovered two onside kicks on special teams.

- At Pittsburgh (9/23), made first start of season and caught three passes for 19 yards, while returning three kickoffs for 63 yds.
- At Carolina (12/2), recorded his first career touchdown on a 21-yard pass from Trent Dilfer.
- Against Minnesota (12/9), established then career-highs with six catches for 66 yards.

**2006 (7/1 - San Francisco):** Appeared in seven games as a rookie and registered two catches for 30 yards. Returned one kickoff for 25 yards. Injured shoulder early in training camp and missed first month of season.

- Against Oakland (10/8), played first career game and recorded his first NFL touch when he returned a kickoff 25 yds.
- At New Orleans (12/3), made first career start in a two-tight end set and saw extended playing time due to a knee injury suffered by Eric Johnson.

#### **COLLEGE:**

- Attended Central Missouri State, where he played 20 games and finished his college career tied with Anthony Simpson (1994-95) for eighth on school's career-record list with 113 receptions.
- Upon leaving UCM, his 1,347 receiving yards ranked 11th in school history, while his 965 yards on kickoff returns ranked seventh and 2,578 all-purpose yards ranked ninth.
- His two kickoff returns for touchdowns in 2004 tied a school seasonrecord first set by Walter Rhome in 1971, and his three kickoff returns for scores tied CMSU's all-time record also held by Rhome (1969-72).
- Spent his first two seasons (2002-03) at Mt. San Antonio (Calif.) Community College and appeared in 19 games.

2011 (15/7, 1/1 - San Francisco): Appeared in 15 games with seven | Community College and appeared in 19 games.

- Caught 199 total passes for 2,659 yds. and 23 touchdowns in 39 contests during his collegiate career.
- Majored in video production, with a minor in criminal justice at Central Missouri.

- Has a son, Delanie Jr., and a daughter, Erra Paris.
- Attended Pomona (Calif.) High School, where he was a first-team All-Region selection by The Los Angeles Times, adding all-division and All-San Gabriel Valley honors as a senior.
- Twice chosen Miramonte League Offensive Player of the Year and was selected as the 2001 Pomona Red Devil of the Year.
- Follow Walker on Twitter and Instagram at @delaniewalker82.
- Born Delanie Walker on Aug. 12, 1984 in Pomona, Calif.

	DELANIE WALKER'S GAME-BY-GAME																		
2006 San Francisco 49ers RECEIVING Sept 28 @														р	1	8	8.0	8	0
Date	I Iuii	Opp.	W/L	P/S	No	Yds	Avg	Lg	TD	Oct 5	<u>@</u>	NO NE	L	S	0	0	0.0	0	0
Sept 10	@	Ari	L	IA			7.1.5	-5		Oct 12		Phi	Ĺ	S	0	0	0.0	0	0
Sept 17	Ŭ	StL	W	IA						Oct 12	@	NYG	Ī	р	2	53	26.5	53	0
Sept 24		Phi	L	IA						Oct 26	•	Sea	Ĺ	p	1	4	4.0	4	0
Oct 1	@	KC	Ĺ	DNP						Nov 10	@	Ari	W	ΙA	'	7	т.0	7	U
Oct 8	Ŭ	Oak	W	р	0	0	0.0	0	0	Nov 16	•	StL	Ľ	р	0	0	0.0	0	0
Oct 15		SD	L	p	0	0	0.0	0	0	Nov 24	@	Dal	W	p	0	0	0.0	0	0
Oct 29	@	Chi	L	p	0	0	0.0	0	0	Nov 31	@	Buf	W	p	1	15	15.0	15	0
Nov 5		Min	W	p p	0	0	0.0	0	0	Dec 7	Ŭ	NYJ	L	p	1	10	10.0	10	0
Nov 12	@	Det	W	p p	0	0	0.0	0	0	Dec 14	@	Mia	W	p	0	0	0.0	0	0
Nov 19		Sea	W	ΙÀ						Dec 21	@	StL	W	р	0	0	0.0	0	0
Nov 26	@	StL	L	IA						Dec 28	_	Was	W	D	0	0	0.0	0	0
Dec 3	@	NO	L	S	0	0	0.0	0	0	Totals			8-8	15/2	10	155	15.5	53	1
Dec 10		GB	L	р	2	30	15.0	29	0										
Dec 14	@	Sea	W	DNP						2009 San	Fran	cisco 49	ers		RE	CEIVING			
Dec 24		Ari	L	IA						Date		Opp.	W/L	P/S	No	Yds	Avg	Lg	TD
Dec 31	@	Den	W	IA						Sept 13	@	Ari	W	р	1	17	0.0	0	0
Totals			7-9	7/1	2	30	15.0	29	0	Sept 20		Sea	W	p	0	0	0.0	0	0
										Sept 27	@	Min	L	p	0	0	0.0	0	0
2007 San	Fran					CEIVING				Oct 4		StL	W	S	1	10	10.0	10	0
Date		Орр.	W/L	P/S	No	Yds	Avg	Lg	TD	Oct 11		Atl	L	S	1	39	39.0	39	0
Sept 10		Ari	W	p	0	0	0.0	0	0	Oct 25	@	Hou	L	р	1	2	2.0	2	0
Sept 16	@	StL	W	p	0	0	0.0	0	0	Nov 1	@	Ind	L	S	0	0	0.0	0	0
Sept 23	@	Pit	L	S	3	19	6.3	13	0	Nov 8		Ten	L	S	1	13	13.0	13	0
Sept 30		Sea	L	S	1	7	7.0	7	0	Nov 12		Chi	W	р	0	0	0.0	0	0
Oct 7		Bal	L	S	0	0	0.0	0	0	Nov 22	@	GB	L	р	0	0	0.0	0	0
Oct 21	@	NYG	L	S	1	4	4.0	4	0	Nov 29		Jax	W	S	4	52	0.0	22	0
Oct 28	_	NO	L	S	1	0	0.0	0	0	Dec 6	@	Sea	L	S	3	28	9.3	18	0
Nov 4	@	Atl	L	р	0	0	0.0	0	0	Dec 14		Ari	W	S	1	2	2.0	2	0
Nov 12	@	Sea	L	p	1	2	2.0	2	0	Dec 20	@	Phi	L	S	3	28	9.3	13	0
Nov 18		StL	L	S	0	0	0.0	0	0	Dec 27		Det	W	р	3	36	12.0	22	0
Nov 25	@	Ari	W	S	1	5	5.0	5	0	Jan 3	@	StL	W	р	2	6	3.0	5	0
Dec 2	@	Car	L	p	1	21	21.0	21	1	Totals			8-8	16/8	21	233	11.1	39	0
Dec 9		Min	L	S	6	66	10.8	26	0		_								
Dec 15		Cin	W	S	2	13	6.5	7	0	2010 San	Fran			D/2		CEIVING			
Dec 23	@	TB	W	p	2	23	11.5	14	0	Date		Орр.	W/L	P/S	No	Yds	Avg	Lg	TD
Dec 30	@	Cle	5-11	S 16/10	2	14 174	7.0	10	0	Sept 12	@	Sea	L	S	3	27	9.0	14	0
Totals			<b>3-</b> 11	16/10	21	1/4	8.3	26	1	Sept 20		NO	L	р	2	26	13.0	22	0
2008 San	Eron	cicos 40	orc		DE	CEIVING				Sept 26	@	KC	L	p	1	6	6.0	6	0
Date	rian	Opp.	ers W/L	P/S	No KE	Yds	Ava	l۵	TD	Oct 3	@	Atl	L	р	7	6	6.0	6	0
		Opp. Ari	W		0	0	<b>Avg</b> 0.0	<b>Lg</b> 0	<u> </u>	Oct 10		Phi	L	IA					
Sept 7 Sept 14	@	Sea	W	p n	3	44	14.7	24t	1	Oct 17	@	Oak	W	IA	^	^	0.0	٥	۸
Sept 14 Sept 21	w	Det	vv L	p n	ა 1	21	21.0	241	0	Oct 24	@	Car	L W	p	0	0	0.0	0	0
Jept 21		שפו	L	р	1	۷1	Z1.U	۷1	U	Oct 31		Den	VV	S	5	85	17.0	38	0
										•									

	DELANIE WALKER'S GAME-BY-GAME CONT.																		
Nov 14		StL	W	S	4	80	20.0	36	0	Nov 24	@	Oak	W	S	5	46	9.2	14	0
Nov 21		ТВ	L	р	3	27	9.0	14	0	Dec 1	@	Ind	L	S	1	5	5.0	5	0
Nov 29	@	Ari	W	S	0	0	0.0	0	0	Dec 8	@	Den	L	IA	0	50	0.0	00	4
Dec 5 Dec 12	@	GB Sea	L W	S S	2 1	19 7	9.5 7.0	15 7	0	Dec 15 Dec 22	@	Ari Jax	L W	S S	8 4	53 35	6.6 8.8	22 11	1 0
Dec 12 Dec 16	@	SD	L VV	р	3	14	4.7	6	0	Dec 22	<u>@</u>	Hou	W	S	3	29	9.7	11	0
Dec 26	@	StL	L	S	3	17	5.7	7	0	Totals			7-9	15/11	60	571	9.5	33	6
Jan 2		Ari	W	S	1	17	17.0	17	0						_				
Totals			6-10	14/8	29	331	11.4	38	0	2014 Ten Date	nesse		W/L	P/S	R No	ECEIVING Yds	Aum	1 ~	TD
2011 San	Fran	cisco 49	ers		RE	CEIVING				Sept 7	@	Opp. KC	W	\$	3	37	Avg 12.3	<b>Lg</b> 17	1
Date		Орр.	W/L	P/S	No	Yds	Avg	Lg	TD	Sept 14		Dal	L	S	10	142	14.2	61t	1
Sept 11		Sea	W	S	1	-1	-1.0	-1	0	Sept 21	@	Cin	L	S	4	54	13.5	23	0
Sept 18 Sept 25	@	Dal Cin	L W	p	2 1	38 9	19.0 9.0	29t 9	1	Sept 28 Oct 5	@	Ind Cle	L L	S S	5 4	84 47	16.8 11.8	31 21	1 0
Oct 2	@	Phi	W	p p	3	20	6.7	11	0	Oct 12		Jax	W	S	3	57	19.0	37	0
Oct 9	_	TB	W	Ś	2	37	18.5	26t	1	Oct 19	@	Was	L	S	2	17	8.5	12	0
Oct 16	@	Det	W	р	2	11	5.5	6t	1	Oct 26		Hou	L	р	4	37	9.3	15	1
Oct 30	@	Cle	W	p	0 2	0	0.0	0	0	Nov 9 Nov 17	@	Bal Pit	L L	S IA	3	37	12.3	17	0
Nov 6 Nov 13	w	Was NYG	W	S S	6	15 69	7.5 11.5	10 19	0	Nov 17 Nov 23	@	Pit Phi	L	S	5	155	31.0	68	0
Nov 20		Ari	W	р	0	0	0.0	0	0	Nov 30	@	Hou	Ĺ	S	1	6	6.0	6	0
Nov 24	@	Bal	L	Ś	0	0	0.0	0	0	Dec 7		NYG	L	S	4	27	6.8	12	0
Dec 4	_	StL	W	р	0	0	0.0	0	0	Dec 14	_	NYJ	L	S	4	93	23.3	33	0
Dec 11 Dec 19	@	Ari Pit	L W	p S	0	0 0	0.0 0.0	0	0	Dec 18 Dec 28	@	Jax Ind	L	S S	4 7	54 43	13.5 6.1	21 10	0
Dec 19 Dex 24	@	Sea	W	S	0	0	0.0	0	0	Totals		IIIu	2-14	15/14	63	890	14.1	68	4
Jan 1	@	StL	W	IA															
Totals				15/7	19	198	10.4	29t	3	2015 Ten	nesse			D/C		ECEIVING	Ava	1 ~	TD
Playoffs Jan 14		NO	W	IA						Date Sept 13	@	Opp. TB	W/L W	<b>P/S</b> S	No 3	<b>Yds</b> 43	<b>Avg</b> 14.3	<b>Lg</b> 22	<u>TD</u> 1
Jan 22		NYG	Ľ	S	2	36	18.0	29	0	Sept 20	@	Cle	Ľ	IA	O	40	14.0	22	
Totals				1/1	2	36	18.0	29	0	Sept 27		Ind	L	S	7	68	9.7	19	0
2010.0	_					050/010				Oct 11		Buf	L	S	4	36	9.0	16	0
2012 San Date	ı Fran	CISCO 49 Opp.	ers W/L	P/S	No RE	CEIVING Yds	Avg	Lg	TD	Oct 18 Oct 25		Mia Atl	L	p S	8 7	97 55	12.1 7.9	25 12	0
Sept 9	@	GB	W	<i>г/</i> 3	0	0	0.0	0	0	Nov 1	@	Hou	Ĺ	р	6	62	10.3	15	0
Sept 16		Det	W	p	1	7	7.0	7	0	Nov 8	@	NO	W	p	7	95	13.6	61t	2
Sept 23	@	Min	L	p	1	1	1.0	1	0	Nov 15		Car	L	S	3	52	17.3	21	0
Sept 30	@	NYJ	W	S	2	31 0	15.5	25 0	0	Nov 19 Nov 29	@	Jax	L L	S S	8 6	109 91	13.6	29 36	0
Oct 7 Oct 14		Buf NYG	VV L	p p	0	0	0.0 0.0	0	0	Dec 6		Oak Jax	W	o p	8	91	15.2 11.5	36 29	1
Oct 18		Sea	W	S	1	12	12.0	12	1	Dec 13	@	NYJ	Ĺ	S	7	71	10.1	16	0
Oct 29	@	Ari	W	р	2	38	19.0	23	0	Dec 20	@	NE	L	S	2	64	32.0	57t	2
Nov 11		StL	T	р	0	0	0.0	0	0	Dec 27	_	Hou	L	p	9	59	6.6	21	0
Nov 19 Nov 25	@	Chi NO	W	p	1 3	9 81	9.0 27.0	9 45	0	Jan 3 Totals	@	Ind	3-13	S 15/10	9 <b>94</b>	94 <b>1,088</b>	10.4 <b>11.6</b>	29 <b>61t</b>	06
Dec 2	@	StL	L VV	p p	3 1	7	7.0	43 7	0	101013			J-1J	10/10	J-7	1,000	11.0	VIL	٧
Dec 9	_	Mia	W	S	1	20	20.0	20	0	2016 Ten	nesse					ECEIVING			
Dec 16	@	NE	W	p	2	34	17.0	34t	1	Date		Opp.	W/L	P/S	No	Yds	Avg	Lg	TD_
Dec 23 Dec 30	@	Sea Ari	L W	p S	4 2	54 50	13.5 25.0	23 27	1	Sept 11 Sept 18	@	Min Det	L W	S p	3 6	42 83	14.0 13.8	26 32	0 1
Totals			11-4-1	16/4	21	344	16.4	45	3	Sept 16	ఆ	Oak	L	ΙA	J	UU	10.0	J <u>Z</u>	'
Playoffs				•				-		Oct 2	@	Hou	L	S	2	34	17.0	24	0
Jan 12	_	GB	W	p	1	17	17.0	17	0	Oct 9	@	Mia							
Jan 20 Feb 3	@	Atl Bal	W	p S	1 3	20 48	20.0 16.0	20 28	0	Oct 16 Oct 23		Cle Ind							
Totals		Ddl	2-1	3/1	5	85	17.0	28	0	Oct 23		Jax							
										Nov 6	@	SD							
2013 Ten	ness		W/L	P/S	RE No	CEIVING Yds	Ava	l«	TD	Nov 13 Nov 20	@	GB Ind							
Date Sept 8	@	Opp. Pit	W	P/S	3	40	<b>Avg</b> 13.3	<b>Lg</b> 25	<u>עו</u> 0	Nov 20 Nov 27	@	ina Chi							
Sept 15	@	Hou	Ĺ	p	1	10	10.0	10t	1	Dec 11	_	Den							
Sept 22		SD	W	S	5	49	9.8	17	0	Dec 18	@	KC							
Sept 29		NYJ	W	p	3	14	4.7	7	1	Dec 24	@	Jax							
Oct 6 Oct 13	@	KC Sea	L	S S	4 4	43 29	10.8 7.3	15 11	0	Jan 1 Totals		Hou	1-3	3/2	11	159	14.5	32	1
Oct 13	٣	SF	Ĺ	S	3	52	17.3	26t	1	101013			1-0	J12		100	17.0	JŁ	
Nov 3	@	StL	W	р	2	13	6.5	8	0										
Nov 10		Jax	L	S	4	62	15.5	33	1										
Nov 14		Ind	L	S	10	91	9.1	19t	1	l									

	DELANIE WALKER'S NFL STATISTICS													
REGU	LAR SEASON				RECI	EIVING				RUSH	IING			
Year	Team	GP	GS	No	Yds	Avg	Lg	TD	Att	Yds	Avg	Lg	TD	
2006	San Francisco	7	1	2	30	15.0	29	0	0	0	-	Ō	0	
2007	San Francisco	16	10	21	174	8.3	26	1	0	0	-	0	0	
2008	San Francisco	15	2	10	155	15.5	53	1	2	-13	-6.5	-3	0	
2009	San Francisco	16	8	21	233	11.1	39	0	3	34	11.3	16	0	
2010	San Francisco	14	8	29	331	11.4	38	0	3	18	6.0	10	0	
2011	San Francisco	15	7	19	198	10.4	29t	3	3	5	1.7	14	0	
2012	San Francisco	16	4	21	344	16.4	45	3	0	0	-	0	0	
2013	Tennessee	15	11	60	571	9.5	33	6	0	0	-	0	0	
2014	Tennessee	15	14	63	890	14.1	68	4	0	0	-	0	0	
2015	Tennessee	15	10	94	1,088	11.6	61t	6	1	36	36.0	36	0	
<u>2016</u>	Tennessee	3	2	11	159	14.5	32	1	0	0	-	0	0	
NFL T	otals	147	77	351	4,173	11.9	68	25	12	80	6.7	36	0	

REGU	LAR SEASON		KIC	(OFF I	RETUR		PUNT RETURNS						
Year	Team	No	Yds	Avg	Lg	TD	No	FC	Yds	Avg	Lg	TD	
2006	San Francisco	1	25	25.0	25	0	0	0	0	-	-	0	
2007	San Francisco	3	63	21.0	30	0	0	0	0	-	-	0	
2008	San Francisco	13	257	19.8	35	0	0	0	0	-	-	0	
2009	San Francisco	5	85	17.0	25	0	0	0	0	-	-	0	
2010	San Francisco	5	70	14.0	20	0	0	0	0	-	-	0	
2012	San Francisco	4	28	7.0	18	0	0	0	0	-	-	0	
NFL T	otals	31	528	17.0	35	0	0	0	0	-	-	0	

POST	SEASON				RECI	EIVING			RUSHING					
Year	Team	GP	GS	No	Yds	Avg	Lg	TD	Att	Yds	Avg	Lg	TD	
2011	San Francisco	1	1	2	36	18.0	29	0	0	0	-	0	0	
2012	San Francisco	3	1	5	85	17.0	28	0	0	0	-	0	0	
NFL T	otals	4	2	7	121	17.3	29	0	0	0	-	0	0	

## Single-Game Highs

Receptions - 10 (Twice, last vs. Dallas 9/14/14) Receiving Yards - 155 at Philadelphia (11/23/14)

Long Reception - 68 at Philadelphia (11/23/14)

Touchdowns - 2 (Twice, last at New England 12/20/15)

Kickoff Returns - 5 at Dallas (11/23/08)

Kickoff Return Yards - 112 at Dallas (11/23/08)

Long Kickoff Return - 35 at Dallas (11/23/08)

## **Playoff Single-Game Highs**

Receptions - 3 vs. Baltimore (2/3/13)

Receiving Yards - 48 vs. Baltimore (2/3/13)

Long Reception - 29 vs. N.Y. Giants (1/22/12)


### **Additional Statistics**

Special Teams Tackles - 2 (2007), 15 (2008), 20 (2009), 13 (2010), 8 (2011), 3 (2012)

Misc. Tackles - 2 (2013), 1 (2014), 3 (2015)

Onside Kick Recoveries - 2 (2007), 1 (2011), 1 (2012)

Fumble Recovery - 1 (2013), 3 (2014)



PRO: The Titans selected Aaron Wallace in the seventh round of the 2016 NFL Draft, viewing the 6-foot-2-inch, 242-pound defender as a player with tremendous upside. During Wallace's career at UCLA, he waited patiently for an opportunity to play regularly during his first three seasons and then became a mainstay for the Bruins as a senior. He led the team with seven sacks in his final year on campus. He is a versatile player, capable of lining up at multiple linebacker spots.

#### **CAREER HIGHLIGHTS:**

In 2015, his seven sacks and 12.5 tackles for loss led UCLA as a senior.
 He played in all 13 games and recorded eight starts.

#### **TITANS TIDBITS:**

- Wallace is one-quarter Chinese on his mother's side of the family. One of his "bucket list" items is to walk on the Great Wall of China.
- His father, Aaron Wallace Sr., was a three-time All-Southwest Conference selection at linebacker for Texas A&M (1986-89) and was selected in the second round of the 1990 NFL Draft by the Oakland Raiders. Aaron Sr. went on to play eight seasons in the NFL, collecting 21 sacks in 102 career games.
- His mother, Sandra Broussard, is on the board of a foundation in San Diego called the Berry Good Food Foundation, which promotes nutritional education and organic food.
- He aspires to be a strength and conditioning coach following his playing career.

#### **CAREER TRANSACTIONS:**

• The San Diego, Calif., native was selected by the Titans in the seventh round (222nd overall) of the 2016 NFL Draft.

### **SEASON RECAPS:**

2016 (2/0): Has tied for the team lead in special teams tackles once in 2016 (at HOU). Appeared in his first career NFL game at Detroit (9/18/16).
Against Minnesota (9/11), was inactive.

- At Detroit (9/18), made his NFL debut as a reserve outside linebacker and posted three tackles. Combined with Rashad Johnson to stuff Theo Riddick for a one-yard loss on a rush off right tackle in the second quarter.
- Against Oakland (9/25), was inactive.
- At Houston (10/2), played as a reserve on special teams and recorded a tackle on coverage units.

#### COLLEGE:

 During a four-year career at UCLA, he played in 49 games and recorded 12 starts. His career totals included 92 tackles, seven sacks, 12.5 tackles for loss and one pass defensed.

**AS A SENIOR (2015)**, played 13 games for the third consecutive season and set a career high with eight starts. Led the team with 12.5 tackles for loss (ninth in the Pac-12) and seven sacks (tied for fourth in the conference). Ranked sixth on the team with 65 tackles, posting at least five tackles in seven contests. Posted at least 0.5 tackles for loss in each of the last seven games of the season. Earned All-Conference honorable mention from the league's coaches.

- Against California (10/22), registered a career-high 2.5 sacks in a win over the 19th-ranked team in the country.
- At Utah (11/21), credited with nine stops, including a sack and 1.5 tackles for loss.
- At USC (11/28), recorded a career-high 11 tackles, including a sack and

two tackles for loss.

**AS A JUNIOR (2014)**, appeared in all 13 games with one start. Recorded 19 tackles and 0.5 tackles for loss.

- At Virginia (8/30), totaled three stops in the season opener.
- Against Stanford (11/28), recorded a season-high five tackles.
- Against Memphis (9/6), recorded his lone start of the season.

**AS A SOPHOMORE (2013),** appeared in 13 games and recorded three starts. Totaled five tackles.

• Against Nevada (8/31), had a season-high two stops.

**AS A REDSHIRT FRESHMAN (2012),** saw action in 10 games as a reserve linebacker and on special teams. Recorded three tackles on the season and forced one fumble.

• Against Stanford (11/24), forced a fumble.

### AS A FRESHMAN (2011), redshirted.

• Graduated in December 2015 with a degree in sociology.

- Single, splits time between Nashville and San Diego, Calif.
- Attended Rancho Bernardo (San Diego, Calif.) High School, where he
  was rated No. 62 among all linebackers and No. 88 among California
  players by rivals.com. Ranked No. 34 among outside linebackers by scout.
  com. Earned PrepStar All-Region honors.
- Missed his entire senior high school season due to an ankle injury.
- · As a junior in high school, produced 65 tackles.
- Also participated on high school baseball (outfielder) and track and field teams (triple jump, long jump).
- On Instagram: @wallace51
- List of favorites: (TV show) "It's Always Sunny in Philadelphia"; (movie) "The Pursuit of Happyness" and "Django Unchained"; (musician or band) Outkast; (childhood sports teams) San Antonio Spurs; (athlete as a child) Ken Griffey, Jr.; (food) sushi; and (quilty pleasure) any dessert.
- Born Aaron Jon Wallace, Jr. on July 8, 1993 in Los Angeles, Calif.

				AAF	RON	WAL	LA(	CE'S	COL	.LEC	GE S	TAT	ISTI	CS				
REGU	LAR SEASO	N		TAC	KLES					INT	ERCE	OIT	NS		FUN	/IBLE	S	
Year	Team	GP	GS	Tot	Solo	Asst	Sk	Yds	TFL	No	Yds	Lg	TD	PD	FF	FR	Yds	
2012	UCLA	10	0	3	3	0	0.0	0	0.0	0	0	-	0	0	1	0	0	
2013	UCLA	13	3	5	4	1	0.0	0	0.0	0	0	-	0	0	0	0	0	
2014	UCLA	13	1	19	10	9	0.0	0	0.5	0	0	-	0	0	0	0	0	
2015	UCLA	13	8	65	32	33	7.0	52	12.5	0	0	-	0	1	0	0	0	
Colleg	e Totals	49	12	92	49	43	7.0	52	13.0	0	0	-	0	1	1	0	0	

Single-Game Highs
Tackles - 11 at USC (11/28/15)
Sacks - 2.5 vs. California (10/22/15) Forced Fumble - 1 vs. Stanford (11/24/12)

2016 Ten	nessee 1	Titans	5																Nov 6	@ SD																
Date	Орр	W/L	P/S	Tot S	iolo A	sst	Sk	- Yds	QBP	TFL	Int - \	/ds -	TD F	PD F	FF F	R - Yo	ds Sp	рΤ	Nov 13	GB																
Sept 11	Min	L	IA																Nov 20	@ Ind																
Sept 18	@ Det	W	р	3	2	1	0.0	0.0	0	0	0	0	0	0	0	0	0	0	Nov 27	@ Chi																
Sept 25	Oak	L	IA																Dec 11	Den																
Oct 2	@ Hou	L	р	0	0	0	0.0	0.0	0	0	0	0	0	0	0	0	0	1	Dec 18	@ KC																
Oct 9	@ Mia																		Dec 24	@ Jax																
Oct 16	Cle																		Jan 1	Hou																
Oct 23	Ind																		Totals		1-3	2/0	3	2	1	0.0	0.0	0	0	0	0	0	0 (	0 (	0	1
Oct 27	Jax																																			

				ļ	AAR	DN W	VAL	LAC	E'S N	NFL :	STA'	TIST	ICS						
REGUI	LAR SEASON	l		TAC	KLES						INT	ERCE	PTIO	NS		FUN	/BLE	S	
Year	Team	GP	GS	Tot	Solo	Asst	Sk	Yds	QBP	TFL	No	Yds	Lg	TD	PD	FF	FR	Yds	SpT
2016	Tennessee	2	0	3	2	1	0.0	0.0	0	0	0	0	Ō	0	0	0	0	0	1
NFL To	otals	2	0	3	2	1	0.0	0.0	0	0	0	0	0	0	0	0	0	0	1

# **Single-Game Highs**

Tackles - 3 at Detroit (9/18/16)

Special Teams Tackles - 1 at Houston (10/2/16)





PRO: The Titans used their fifth-round pick in the 2014 NFL Draft on Kentucky linebacker Avery Williamson The 6-foot-1-inch, 246-pound defender entered the NFL with a reputation as an aggressive, downhill, sure-tackling inside linebacker. In 2015, Williamson led the team with 137 tackles and became the first player in the Titans era to start his career with back-to-back 100-tackle seasons. He had one of the most productive seasons of any Titans defensive rookie in recent memory in 2014. Even though he did not record his first start until Week 5, he produced 107 tackles to rank third on the team and record the highest tackle total by a rookie in the "Titans era" (1999–present).

### **CAREER HIGHLIGHTS:**

- In 2015, Williamson led the team with 137 tackles and ranked third on the squad with nine tackles for loss. He became the first player in the Titans era to start his career with back-to-back 100-tackle seasons.
- As a rookie, Williamson saw action in all 16 games with 12 starts at linebacker and ranked third on the team with 107 tackles. He also tied for third on the squad with three sacks.
- As a senior at Kentucky, Williamson was a team captain and led the squad in tackles for the second consecutive season. His 102 tackles tied for fourth place in the SEC.

### TITANS TIDBITS:

- Williamson grew up in the West Tennessee town of Milan, which is approximately a two-hour drive from Nashville. He lists Eddie George, Steve McNair and Jevon Kearse as his favorite Titans as a child.
- During the 2016 offseason, Williamson spent time as an analyst on the set of NFL Network.
- One of Williamson's "bucket list" items is to see the pyramids in Egypt.
- In 2013, he was chosen to represent the Kentucky football program on a one-week educational/service trip in Ethiopia.

### **CAREER TRANSACTIONS:**

• The Milan, Tenn., native was selected by the Titans in the fifth round (151st overall) of the 2014 NFL Draft.

### SEASON RECAPS:

**2016** (4/4): Leads the team with 49 tackles. Has led the team in tackles four times in 2016 (vs. MIN, at DET, vs. OAK, at HOU).

- Against Minnesota (9/11), started at linebacker and led the team with 10 tackles, including a stop for loss and a quarterback pressure. Teamed with Sean Spence to stuff Adrian Peterson for a two-yard loss on the rush off left tackle in the second quarter.
- At Detroit (9/18), started at linebacker and led the team with 11 tackles before leaving the game early in the fourth quarter with an injury.
- Against Oakland (9/25), started at linebacker and led the team with 13 tackles with an interception and a quarterback pressure. Intercepted a Derek Carr pass that was deflected by Jason McCourty at the Tennessee 26-yard line in the fourth quarter.
- At Houston (10/2), started at linebacker and recorded 15 tackles, including a stop for loss. Teamed with Karl Klug to stuff Alfred Blue for no gain on a rush off left guard in the second quarter.

2015 (15/15): Started 15 games at inside linebacker and led the team with 137 tackles. Became the first player in the Titans era to start his career with back-to-back 100-tackle seasons. Ranked third on the squad with nine tackles for loss. Registered 3.5 sacks, 13 quarterback pressures and an inteception. Was inactive for one contest. Led or tied for the team lead in tackles six times in 2015 (vs. IND, at NO, vs. CAR, vs. OAK, at NE at IND).

Led or tied for the team lead in tackles for loss four times in 2015 (vs. CAR, at JAX, vs. OAK, vs. HOU). Led or tied for the team lead in sacks twice in 2015 (at JAX, vs. OAK). Tied for the team lead in quarterback pressures once in 2015 (vs. CAR). Registered a career-best 16 tackles against Carolina (11/15/15).

- Against Indianapolis (9/27), started at inside linebacker and led the team with a then career-high tying 12 tackles. Stuffed Frank Gore for no gain on a rush off right tackle in the first quarter.
- Against Buffalo (10/11), started at linebacker and finished second on the team with nine tackles, including a sack, a tackle for loss and a quarterback pressure. Dropped Tyrod Taylor for a 12-yard sack in the third quarter.
- Against Atlanta (10/25), started at inside linebacker and amassed five tackles and his first career interception. Teamed with Wesley Woodyard to stuff Devonta Freeman for no gain on a rush off left guard early in the fourth quarter. Intercepted a deflected Matt Ryan fourth-and-goal pass in the end zone late in the fourth quarter.
- At New Orleans (11/8), started at inside linebacker and tied for the team lead with 10 tackles, including two quarterback pressures. Teamed with Angelo Blackson to stuff Mark Ingram for a one-yard loss on a rush off right tackle in the final stanza. Stonewalled Ingram for no gain on a run off right guard in the fourth quarter.
- Against Carolina (11/15), started at inside linebacker and led the team with a career-high 16 tackles, including a half sack, three tackles for loss and two quarterback pressures. Stonewalled Jonathan Stewart for a one-yard loss on a rush off right end in the first quarter. Stuffed Stewart for a two-yard loss on a rush off left tackle in the third stanza. Combined with David Bass to drop Cam Newton for a nine-yard sack late in the third quarter.
- At Jacksonville (11/19), started at inside lienbacker and collected five tackles, a sack, three tackles for loss and a quarterback pressure. Combined with Wesley Woodyard to stuff Denard Robinson for no gain on a rush up the middle in the third quarter. Ended a Jaguars' drive by sacking Blake Bortles for a five-yard loss on third-and-nine in the fourth quarter. Stuffed T.J. Yeldon for no gain on a third-and-one carry up the middle late in the fourth quarter.
- Against Oakland (11/29), started at inside linebacker and led the team with 13 tackles, a sack, a stop for loss and a quarterback pressure. Dropped Derek Carr for a seven-yard sack in the first quarter.
- At New England (12/20), started at inside linebacker and led the team with 15 tackles. Combined with DaQuan Jones to stuff Brandon Bolden for no gain on a rush off right tackle in the final stanza.
- At Indianapolis (1/3), started at inside linebacker and led the team with 10 tackles with a quarterback pressure.

2014 (16/12): Appeared in 16 games with 12 starts at linebacker and ranked third on the team with 107 tackles in his rookie campaign. Tied for third on the squad with three sacks. Posted eight quarterback pressures, eight stops for loss, four passes defensed and two fumble recoveries. Recorded seven special teams tackles on coverage units. Led or tied for the team lead in tackles three times in 2014 (vs. HOU, at BAL, vs. PIT). Led or tied for the team lead in sacks twice in 2014 (vs. HOU, vs. PIT). Tied for the team lead in passes defensed twice in 2014 (vs. CLE, at HOU). Led or tied for the team lead in quarterback pressures three times in 2014 (at BAL, vs. PIT, at HOU). Registered his first career NFL start against Cleveland (10/5/14). Made his NFL debut at Kansas City (9/7/14).

- At Kansas City (9/7), made his NFL debut as a reserve on special teams.
- At Cincinnati (9/21), played as a reserve at linebacker and posted four tackles, including a stop for loss. Stonewalled Jeremy Hill for a two-yard loss on a rush off right guard in the second quarter.

- At Indianapolis (9/28), saw significant action as a reserve inside linebacker and finished second on the team with nine tackles.
- Against Cleveland (10/5), made his first career start at inside linebacker and finished second on the team with nine tackles and two passes defensed. Halted a Browns' drive by breaking up a third-and-five pass intended for Jordan Cameron late in the second quarter. Broke up a pass intended for Cameron on third-and-three late in the third stanza.
- Against Jacksonville (10/12), started at inside linebacker and totaled seven tackles, including a stop for loss and a fumble recovery. Stopped Jordan Todman for no gain on a rush up the middle in the first stanza. Stuffed Todman for a one-yard loss on a rush off left end in the second quarter. Ended a potential Jaguars' scoring drive by recovering a Cecil Shorts III fumble that was forced by Jason McCourty at the Titans' eightyard line in the fourth quarter.
- At Washington (10/19), started at inside linebacker and collected nine tackles and a fumble recovery. Recoverd a Kirk Cousins fumble that was forced by a Derrick Morgan strip-sack in the first quarter.
- Against Houston (10/26), started at linebacker and led the team with 11 tackles, including a sack, two tackles for loss, a pass defensed and a quarterback pressure. Stonewalled Arian Foster for a four-yard loss on a screen pass in the first quarter. Stopped Alfred Blue for no gain on a rush up the middle in the opening quarter. Registered his first career sack by dropping Ryan Fitzpatrick for a seven-yard loss in the second quarter. Knocked down a pass intended for Damaris Johnson in the second quarter.
- At Baltimore (11/9), started at linebacker and led the team with a careerbest 12 tackles, including two stops for loss and two quarterback pressures.
   Stuffed Justin Forsett for a two-yard loss on a rush off left tackle in the second quarter. Stonewalled Steve Smith for no gain on a short pass early in the third quarter. Stopped Forsett for a three-yard loss on a rush off right end in the final stanza. Notched a special teams tackle on coverage units.
- Against Pittsburgh (11/17), started at linebacker and tied for the team lead with nine tackles, including a career-best two sacks, a team-high three quarterback pressures and a stop for loss. Teamed with Derrick Morgan to sack Ben Roethlisberger for a one-yard loss in the second quarter. Combined with Wesley Woodyard to sack Roethlisberger for an eight-yard loss in the third quarter. On the next play, ended a Steelers' drive by sacking Roethlisberger for an eight-yard loss on third-and-14. Collected a special teams tackle.
- At Houston (11/30), started at linebacker and notched six tackles, two quarterback pressures and a pass defensed. Teamed with Derrick Morgan to stop Damaria Johnson for a seven-yard loss on a reverse in the fourth quarter. Batted down a pass intended for Foster in the fourth quarter.
- Against N.Y. Giants (12/7), started at linebacker and totaled eight tackles, including a stop for loss. Notched a special teams tackle. Teamed with Jurrell Casey to stonewall Andre Williams for a three-yard loss on a rush off left tackle in the second quarter. Stuffed Williams for no gain on a rush up the middle in the second stanza.

### COLLEGE:

- In a four-year career at Kentucky, Williamson played in 49 games with 21 starts. He finished his career with 296 total tackles, including double-digit tackles in 12 career contests. After primarily serving on special teams in his first two years, he went over the 100-tackle mark as a junior (135) and senior (102).
- As a senior (2013), played in 12 games with 11 starts and finished the season as Kentucky's leading tackler for the second consecutive year, posting 102 total tackles to tie for fourth in the SEC. Additionally, he posted four tackles for loss, one sack, three quarterback hurries and two fumble recoveries. Served as captain in all 12 games. Had double-digit tackles in four games. Named All-SEC first team by CollegeSportsMadness. com. Earned All-SEC second-team honors from Associated Press, SEC Coaches, ESPN.com, Phil Steele's College Football and Athlon Sports. Also named to the SEC Community Service Team.
- As a junior (2012), registered 10 starts in 12 games and finished first on the team, second in the SEC and placed seventh nationally with 135 total tackles. Earned second-team All-SEC honors from CollegeSportsMadness. com and third-team All-SEC by Phil Steele's College Football. Had eight double-figure tackle performances. Recorded a streak of four games with at least 13 tackles in each game, the first UK player to do so since Randy Holleran in 1990. Additional contributions during the season included 4.5 tackles for loss, three sacks, an interception, four passes defensed, two forced fumbles and a fumble recovery.
- As a sophomore (2011), played in all 12 games and registered 49 tackles, a tackle for loss, an interception, a pass defensed and a forced fumble. Recorded at least two tackles in every game.

- As a freshman (2010), played in all 13 games, helping give the Wildcats depth at middle linebacker and totaled 10 tackles and one pass breakup.
- At the 2014 NFL Scouting Combine, he placed sixth among linebackers with a 4.66-second 40-yard dash and third among his position group with a 4.07-second short shuttle.
- Graduated in 2014 with a degree in integrated strategic communications.

### **PERSONAL:**

- Attended Milan (Tenn.) High School, where he was a first-team Class AAA All-State linebacker as tabbed by the Tennessee Sports Writers Association. Led Milan to consecutive state championship finals with identical 14-1 records as a junior and senior. Named Region Defensive Player of the Year as a junior and senior. Named one of the top 15 players in Tennessee by Rivals.com.
- As a senior, named West Tennessee Player of the Year by the Jackson Sun. Made 125 tackles with one interception during the regular season in his senior year, and he also rushed for 416 yards and seven touchdowns at fullback.
- As a junior, collected 119 tackles, including 21 for loss. He set a Tennessee state championship game record with 22 tackles in the title contest
- Was named the Outstanding Senior of his graduating high school class, recognizing academics, character and athletics. He was also a member of the honor-student club and the Spanish Club.
- At Kentucky, he was active in the community, participating in the Big Blue U Move-In (2011, 2012), the God's Pantry project (2012, 2013), Read Across America (2012, 2013), Salvation Army bellringing (2012), the "Be the Match" bone marrow drive (2012) and several school visits.
- List of favorites: (movie) "Friday"; (TV show) "Chappelle's Show"; (music artist) Yo Gotti; (school subject) public speaking; (car) Lamborghini; (books) mysteries; (food) baked chicken; and (athlete as a child) Ray Lewis.
- Follow Williamson on Twitter and Instagram at @AWilliamson54.
- Born Avery Milton Williamson on March 9, 1992 in Cleveland, Ohio.

									A۱	Æ	RY	V	VI	Ц		A	M	50	N'S	GAI	ME	- [	BY-	G/	41	ΛE											
2014 Ter			;																Nov 15	Car	L	S	16	9	7	0.5	4.5	2	3	0	0	0	0	0	0	) (	)
Date	Орр		P/S	Tot S	iolo A	sst	Sk	- Yds	QBP	TFL	Int - '	Yds -	TD I	PD F	FF	R - ۱	ds S	SpT	Nov 19	@ Jax	L	S	5	3	2	1.0	5.0	1	3	0	0	0	0	0	0	) (	)
Sept 7	@ KC	W	p	0	0	0	0.0	0.0	0	0	0	0	0	0	0	0	0	0	Nov 29	Oak	L	S	13	7	6	1.0	7.0	1	1	0	0	0	0	0	0	) (	)
Sept 14	Dal	L	р	0	0	0	0.0	0.0	0	0	0	0	0	0	0	0	0	0	Dec 6	Jax	W	S	8	4	4	0.0	0.0	1	0	0	0	0	0	0	0	) (	)
Sept 21	@ Cin	L	р	4	2	2	0.0	0.0	0	1	0	0	0	0	0	0	0	0	Dec 13	@ NYJ	L	S	7	2	5	0.0	0.0	1	0	0	0	0	0	0	0	) (	)
Sept 28	@ Ind	L	p	9	6	3	0.0	0.0	0	0	0	0	0	0	0	0	0	0	Dec 20	@ NE	L	S	15	9	6	0.0	0.0	0	0	0	0	0	0	0	0	) (	)
Oct 5	Cle	L	S	9	4	5	0.0	0.0	0	0	0	0	0	2	0	0	0	1	Dec 27	Hou	L	S	9	5	4	0.0	0.0	0	1	0	0	0	0	0	0	) (	)
Oct 12	Jax	W	S	7	3	4	0.0	0.0	0	1	0	0	0	0	0	1	41	0	Jan 3	@ Ind	L	S	10	8	2	0.0	0.0	1	0	0	0	0	0	0	0	) (	)
Oct 19	@ Was	L	S	9	5	4	0.0	0.0	0	0	0	0	0	0	0	1	2	0	Totals		3-13	15/15	137	79	58	3.5	28.5	13	9	1	0	0	1	0	0	) (	)
Oct 26	Hou	L	S	11	8	3	1.0	7.0	1	2	0	0	0	1	0	0	0	0																			
Nov 9	@ Bal	L	S	12	7	5	0.0	0.0	2	2	0	0	0	0	0	0	0	1	2016 Ter	nessee '	Titans	5															
Nov 17	Pit	L	S	9	3	6	2.0	12.5	3	1	0	0	0	0	0	0	0	1	Date	Opp	W/L	P/S	Tot S	Solo A	Asst	Sk	- Yds	QBP	TFL	Int-	Yds	-TD	PD I	FF F	R - Yd	s Sp	г
Nov 23	@ Phi	L	S	6	4	2	0.0	0.0	0	0	0	0	0	0	0	0	0	2	Sept 11	Min	Ĺ	S	10	4	6	0.0	0.0	1	1	0	0	0	0	0		) (	_
Nov 30	@ Hou	L	S	6	2	4	0.0	0.0	2	0	0	0	0	1	0	0	0	0	Sept 18	@ Det	W	S	11	6	5	0.0	0.0	0	0	0	0	0	0	0	0	) (	)
Dec 7	NYG	L	S	8	3	5	0.0	0.0	0	1	0	0	0	0	0	0	0	1	Sept 25	Oak	Ĺ	S	13	4	9	0.0	0.0	1	0	1	0	0	1	0	0	) (	)
Dec 14	NYJ	L	S	6	4	2	0.0	0.0	0	0	0	0	0	0	0	0	0	0	Oct 2	@ Hou	Ĺ	S	15	9	6	0.0	0.0	0	1	0	0	0	0	0	0	) (	
Dec 18	@ Jax	L	S	5	2	3	0.0	0.0	0	0	0	0	0	0	0	0	0	1	Oct 9	@ Mia	_	-		•	-		•.•			•	-	•	•	•	•		
Dec 28	Ind	L	S	6	2	4	0.0	0.0	0	0	0	0	0	0	0	0	0	0	Oct 16	Cle																	
Totals		2-14	16/12	107	55	52	3.0	19.5	8	8	0	0	0	4	0	2	43	7	Oct 23	Ind																	
																			Oct 27	Jax																	
2015 Ten	nessee '	Titans																	Nov 6	@ SD																	
Date	qqO	W/L	P/S	Tot S	olo A	sst	Sk	- Yds	QBP	TFL	Int - '	Yds -	TD I	PD F	FF	R - 1	ds S	SnT	Nov 13	GB																	
Sept 13	@ TB	W	S	5	2	3	0.0	0.0	1	0	0	0	0	0	0	0	0	0	Nov 20	@ Ind																	
Sept 20	@ Cle	ï	S	6	3	3	0.0	0.0	0	0	0	0	0	0	0	0	0	0	Nov 27	@ Chi																	
Sept 27	Ind	ī	S	12	8	4	0.0	0.0	0	0	0	0	0	0	n	0	0	0	Dec 11	Den																	
Oct 11	Buf	ī	S	9	7	2	1.0	12.0	1	1	0	0	0	0	0	0	0	0	Dec 11	@ KC																	
Oct 18	Mia	ī	IA	·		-		0			,	,	,	•	•	•	,	•	Dec 10	@ Jax																	
Oct 25	Atl	ī	S	5	4	1	0.0	0.0	0	0	1	0	0	1	0	0	0	0	Jan 1	Hou																	
Nov 1	@ Hou	ī	S	7	2	5	0.0	0.0	2	0	0	0	0	0	0	0	0	0	Totals	riou	1-3	4/4	49	23	26	0.0	0.0	2	2	1	0	0	1	0	0	) (	,
Nov 8	@ NO	W	S	10	6	4	0.0	0.0	2	0	n	٥	n	0	n	0	٥	0	TOTALS		1-3	4/4	49	23	20	0.0	0.0	2	2	1	U	U	1	U	U	, (	<b>,</b>
1407 0	© 110	**	0	10	J	7	0.0	0.0		U	U	U	U	v	U	U	U	v	<u>'                                    </u>																		

				AV	ERY	WIL	.LIA	MSC	DN'S	NF	ST.	ATIS	TIC	S					
REGU	LAR SEASON			TAC	KLES						INT	ERCE	PTION	NS		FUN	/BLE	S	
Year	Team	GP	GS	Tot	Solo	Asst	Sk	Yds	QBP	TFL	No	Yds	Lg	TD	PD	FF	FR	Yds	SpT
2014	Tennessee	16	12	107	55	52	3.0	19.5	8	8	0	0	0	0	4	0	2	43	7
2015	Tennessee	15	15	137	79	58	3.5	28.5	13	9	1	0	0	0	1	0	0	0	0
2016	Tennessee	4	4	49	23	26	0.0	0.0	2	2	1	0	0	0	1	0	0	0	0
NFL T	otals	35	31	293	157	136	6.5	48.0	23	19	2	0	0	0	6	0	2	43	7
	-Game Highs		44/45	/A.F.\					1-4-	raantia		(T			0-1-1-	l 0//	NE (4.0)		


Tackles - 16 vs. Carolina (11/15/15)

Sacks - 2 vs. Pittsburgh (11/17/14)

Tackle For Loss - 3 (Twice, last at Jacksonville 11/19/15)
Quarterback Pressures - 3 vs. Pittsburgh (11/17/14)

Interceptions - 1 (Twice, last vs. Oakland 9/25/16)

Fumble Recovery - 1 (Twice, last at Washington 10/19/14) Passes Defensed - 2 vs. Cleveland (10/5/14)



# 96 WOODS

DEFENSIVE LINEMAN • 6'4" • 307 LBS • COLLEGE: LOUISIANA STATE ACQUIRED: UNRESTRICTED FREE AGENT - 2014 (PIT)
NFL EXPERIENCE (NFL/TITANS): 7/3 • HOMETOWN: ELTON, LA.

GAMES PLAYED/GAMES STARTED: 73/14 (PLAYOFFS: 0/0)



PRO: The Titans targeted unrestricted free agent defensive end Al Woods early in the 2014 offseason to help fulfill the team's commitment to get larger on the defensive front. He appeared in 30 games with 10 starts in his first two campaigns with the team and was rewarded with a new contract during the 2016 offseason. The 6-foot-4-inch, 307-pounder has the ability to play all three spots on the defensive line, which adds to his value. Woods entered the NFL as a fourth-round selection by the New Orleans Saints. He has also spent time with the Tampa Bay Buccaneers, Seattle Seahawks and most recently the Pittsburgh Steelers, where he appeared in 28 games from 2012-2013.

### **CAREER HIGHLIGHTS:**

- In 2015, Woods set a career high with nine starts.
- Woods saw action in 16 games in 2014, his first season in Tennessee. His totals included a career-high 31 tackles, a sack, two tackles for loss and a quarterback pressure.
- In 2013, Woods saw action in all 16 games for the first time in his career and notched 20 tackles, two sacks and a pass defensed with the Steelers.

### **TITANS TIDBITS:**

 Woods likes to fish and hunt deer and owns a farm with about 300 head of cattle and 90 horses in Elton, La.

### **CAREER TRANSACTIONS:**

- The Elton, La., native was originally selected by the New Orleans Saints in the fourth round (123rd overall) of the 2010 NFL Draft.
- Released by the Saints on Sept. 4, 2010.
- Signed by the Pittsburgh Steelers to their practice squad on Sept. 8, 2010.
- Signed by the Tampa Bay Buccaneers to their active roster from the Steelers' practice squad on Nov. 3, 2010.
- Released by the Buccaneers on Sept. 3, 2011.
- Claimed by the Seattle Seahawks off waivers on Sept. 4, 2011.
- Released by the Seahawks on Nov. 8, 2011.
- Claimed by the Steelers off waivers on Nov. 9, 2011.
- Signed by the Titans as an unrestricted free agent on March 13, 2014.

### **SEASON RECAPS:**

### 2016 (4/2 - Tennessee):

- Against Minnesota (9/11), started at nose tackle and collected two tackles, including a stop for loss. Stuffed Matt Asiata for a one-yard loss on a rush up the middle in the fourth quarter.
- At Detroit (9/18), played as a reserve at nose tackle and posted a tackle.
- Against Oakland (9/25), saw action as a reserve at nose tackle and tallied a tackle.
- At Houston (10/2), started at nose tackle and recorded two tackles before leaving the game in the second quarter with an injury. Combined with Brian Orakpo to stop Lamar Miller for no gain on a rush off left tackle in the first quarter.
- **2015 (14/9 Tennessee):** Saw action in 14 games with nine starts at nose tackle and registered 31 tackles, three quarterback pressures, and three tackles for loss. Was inactive for two games.
- At Cleveland (9/20), started at nose tackle and amassed a career-high tying five tackles, including two stops for loss and a quarterback pressure.
   Stonewalled Duke Johnson for a one-yard loss on a rush off left tackle in the third quarter. Stopped Isaiah Crowell for a three-yard loss on a rush off right tackle in the third stanza.
- Against Miami (10/18), played as a reserve at nose tackle and tied a career high with five tackles, including a stop for loss. Stuffed Jonas Gray

for a three-yard loss on a rush off right end in the first quarter. Stuffed Lamar Miller for no gain on a rush off right guard early in the fourth quarter.

- At New Orleans (11/8), started at nose tackle and totaled three tackles and two quarterback pressures.
- Against Carolina (11/15), started at nose tackle and tied a career-high with five tackles. Left the game in the fourth quarter with an injury.
- At Jacksonville (11/19), was inactive.
- Against Oakland (11/29), was inactive.
- Against Jacksonville (12/6), played as a reserve at nose tackle and posted three tackles.

**2014 (16/1 - Tennessee):** Saw action in all 16 games with one start at nose tackle in his first season with the Titans. Posted a career-high 31 tackles, a sack, two stops for loss and a quarterback pressure. Added a blocked field goal on special teams. Tied for the team lead in sacks once in 2014 (vs. NYJ).

- At Kansas City (9/7), played as a reserve at nose tackle and collected a tackle in his Titans debut.
- At Indianapolis (9/28), saw action as a reserve at nose tackle and amassed a season-high four tackles.
- Against Cleveland (10/5), played as a reserve at nose tackle and registered two tackles, including a stop for loss. Stonewalled Terrance West for a two-yard loss on a rush off right guard in the second stanza.
- At Baltimore (11/9), started at nose tackle and tallied three tackles. Teamed with Wesley Woodyard to stuff Justin Forsett for no gain on a rush off right end in the opening stanza.
- At Philadelphia (11/23), amassed three tackles. Teamed with Karl Klug to stuff LeSean McCoy for no gain on a rush off left end in the third quarter.
- At Houston (11/30), notched two tackles, in addition to blocking a field goal on special teams. Teamed with Jason McCourty to stop Alfred Blue for no gain on a rush off right end in the first quarter. Teamed with Karl Klug to stuff Jonathan Grimes for a four-yard loss on a rush off right tackle in the final stanza. Blocked a 43-yard field goal attempt by Randy Bullock in the fourth quarter.
- Against N.Y. Jets (12/14), collected two tackles, including a sack. Dropped Geno Smith for a seven-yard sack in the fourth quarter. Teamed with Sammie Hill to stop Chris Ivory no gain on a rush off left guard in the fourth quarter.
- Against Indianapolis (12/28), tackled Matt Hasselbeck for a five-yard loss in the fourth quarter.

**2013 (16/2 - Pittsburgh):** Saw action on the defensive line and on special teams in all 16 games, making two starts. Posted 20 tackles, two sacks and a pass defensed.

- At Cleveland (11/24), recorded the first two sacks of his career. Dropped Brandon Weeden for no loss late in the second quarter. Also sacked Weeden for a six-yard loss late in the fourth quarter.
- At Baltimore (11/28), made his first career start.
- Against Cincinnati (12/15), totaled a career-high five tackles.

**2012 (12/0 - Pittsburgh):** Saw action on the defensive line and on special teams in each of the first 12 games and collected two tackles. Was inactive for the final four contests.

 Against Philadelphia (10/7), recorded his first tackle of the season and first as a Steeler.

2011 (2/0 - Seattle; 0/0, 0/0 - Pittsburgh): Saw action in two games with the Seattle Seahawks and recorded two tackles. Was inactive for six games with Seattle. Was released by the Seahawks on Nov. 8, 2011.

Signed to the Pittsburgh Steelers' active roster on Nov. 9, 2011 and was inactive for the remainder of the season and for the team's lone postseason contest.

2010 (9/0 - Tampa Bay): Saw action in nine games and totaled 17 tackles and a half sack. Spent the first seven weeks of the season on the Pittsburgh Steelers' practice squad after being released by the New Orleans Saints on Sept. 4, 2010.

### COLLEGE

- Appeared in 41 games with 15 starts at Louisiana State and posted 73 tackles, 3.5 sacks and eight tackles for loss.
- As a senior (2009), started all 13 games recording 33 tackles and one sack. Also blocked a field goal that was returned for a touchdown.
- As a junior (2008), played in 10 contests with two starts totaling 11 tackles.
- Was a key contributor as a sophomore on LSU's National Championship squad, appearing in 12 games with one start and recording 22 tackles and two sacks.
- As a freshman (2006), appeared in six games, including the Sugar Bowl, and was credited with seven tackles and a sack.
- Majored in general studies with concentrations in African-American studies, communications studies and sports studies at Louisiana State.

### PERSONAL:

- Married to Megan. Has a son, Brayden, and a daughter, Raigen.
- Attended Elton (La.) High School and received first-team All-State and All-District honors during his final two seasons.
- Posted 100 tackles as a senior and junior. Also played on the offensive line as a senior.
- Follow Woods on Instagram: @hulk337
- Born Al Joseph Woods on March 25, 1987 in Jennings, La.

								A	L	W	00	D	S'	Ī		Α	N	<b>S</b> G	AMI	E-B	Y-(	A£	MI	E (	CC	N	T.										
2014 Ter Date	nessee	Titans W/L		Tot S	alo A	004	Sk	- Yds	QBP	TFL	ln4	Vda	TD	ו חם		ED '	Vda (	2nT	Nov 15	Car	L	S	5	2	3	0.0	0.0	0	0	0	0	0	0	0	0	0	0
Sept 7	@ KC	W	n n	1013	1	1 <b>55</b> €	0.0	0.0	<b>QDF</b>	IFL 0	III <b>.</b> -	ius -	וטו	ו ער	Γ <b>Γ</b>	r <b>к-</b>	ius (	0 0	Nov 19 Nov 29	@ Jax Oak	L	IA IA															
Sept 14	Dal	ï	p D	2	2	0	0.0	0.0	0	0	0	0	0	0	0	0	0	0	Dec 6	Jax	W	D.	3	1	2	0.0	0.0	0	٥	٥	٥	٥	٥	٥	Λ	٥	0
Sept 21	@ Cin	ī	n n	2	1	1	0.0	0.0	0	0	0	0	0	0	0	0	0	0	Dec 13	@ NYJ	1	p D	0	0	0	0.0	0.0	0	0	0	0	n	n	0	0	0	0
Sept 28	@ Ind	ī	n n	4	2	2	0.0	0.0	0	0	0	0	0	0	0	0	0	0	Dec 13	@ NE	ī	S	1	0	1	0.0	0.0	0	0	n	0	n	n	٥	0	0	0
Oct 5	Cle	Ĺ	D	2	1	1	0.0	0.0	0	1	0	0	0	0	0	0	0	0	Dec 27	Hou	ī	n	1	0	1	0.0	0.0	0	0	٥	0	n	n	٥	n	n	0
Oct 12	Jax	W	D	1	1	0	0.0	0.0	0	0	0	0	0	0	0	0	0	0	Jan 3	@ Ind	ī	n P	1	1	0	0.0	0.0	0	0	0	0	0	0	0	0	0	0
Oct 19	@ Was		D	2	0	2	0.0	0.0	0	0	0	0	0	0	0	0	0	0	Totals	e ind	3-13	14/9	31	14	17	0.0	0.0	3	3	0	0	0	0	-	0	0	0
Oct 26	Hou	L	D	2	1	1	0.0	0.0	0	0	0	0	0	0	0	0	0	0	100				•.	•		0.0	•.•	•	•	•	•	٠	•	•	•	•	Ť
Nov 9	@ Bal	L	Ś	3	1	2	0.0	0.0	0	0	0	0	0	0	0	0	0	0	2016 Te	nnessee	Titans	3															
Nov 17	Pit	L	р	2	0	2	0.0	0.0	1	0	0	0	0	0	0	0	0	0	Date	Орр		P/S	Tot S	Solo A	sst	Sk	- Yds	QBP	TFL	Int-	Yds -	TD I	ו סי	FF F	R - Y	ds S	Ta
Nov 23	@ Phi	L	p	3	2	1	0.0	0.0	0	0	0	0	0	0	0	0	0	0	Sept 11	Min	L	S	2	2	0	0.0	0.0	0	1	0	0	0	0	0	0	0	0
Nov 30	@ Hou	L	p	2	0	2	0.0	0.0	0	0	0	0	0	0	0	0	0	0	Sept 18	@ Det	W	р	1	0	1	0.0	0.0	0	0	0	0	0	0	0	0	0	0
Dec 7	NYG	L	p	1	0	1	0.0	0.0	0	0	0	0	0	0	0	0	0	0	Sept 25	Oak	L	p	1	1	0	0.0	0.0	0	0	0	0	0	0	0	0	0	0
Dec 14	NYJ	L	p	2	1	1	1.0	7.0	0	0	0	0	0	0	0	0	0	0	Oct 2	@ Hou	L	Ś	2	2	0	0.0	0.0	0	0	0	0	0	0	0	0	0	0
Dec 18	@ Jax	L	p	1	0	1	0.0	0.0	0	0	0	0	0	0	0	0	0	0	Oct 9	@ Mia																	
Dec 28	Ind	L	р	1	1	0	0.0	0.0	0	1	0	0	0	0	0	0	0	0	Oct 16	Cle																	
Totals		2-14	16/1	31	14	17	1.0	7.0	1	2	0	0	0	0	0	0	0	0	Oct 23	Ind																	
																			Oct 27	Jax																	
2015 Ten	nessee	Titans																	Nov 6	@ SD																	
Date	Орр	W/L		Tot S	Solo A	sst	Sk	- Yds	QBP	TFL	Int-	Yds -	TD	PD I	FF	FR - '	Yds (	SpT	Nov 13	GB																	
Sept 13	@ TB	W	S	1	0	1	0.0	0.0	0	0	0	0	0	0	0	0	0	0	Nov 20	@ Ind																	
Sept 20	@ Cle	L	S	5	5	0	0.0	0.0	1	2	0	0	0	0	0	0	0	0	Nov 27	@ Chi																	
Sept 27	Ind	L	S	1	0	1	0.0	0.0	0	0	0	0	0	0	0	0	0	0	Dec 11	Den																	
Oct 11	Buf	L	S	2	1	1	0.0	0.0	0	0	0	0	0	0	0	0	0	0	Dec 18	@ KC																	
Oct 18	Mia	L	p	5	2	3	0.0	0.0	0	1	0	0	0	0	0	0	0	0	Dec 24	@ Jax																	
Oct 25	Atl	L	S	2	1	1	0.0	0.0	0	0	0	0	0	0	0	0	0	0	Jan 1	Hou																	
Nov 1	@ Hou		S	1	0	1	0.0	0.0	0	0	0	0	0	0	0	0	0	0	Totals		1-3	4/2	6	5	1	0.0	0.0	0	1	0	0	0	0	0	0	0	0
Nov 8	@ NO	W	S	3	1	2	0.0	0.0	2	0	0	0	0	0	0	0	0	0	I																		

					A	L W	OOL	)5' I	IFL S	STAT	IST	ICS							
REGU	LAR SEASON		KLES	INT	ERCE	PTIOI	NS		FUN	1BLES	S								
Year	Team	GP	GS	Tot	Solo	Asst	Sk	Yds	QBP	TFL	No	Yds	Lg	TD	PD	FF	FR	Yds	SpT
2010	Tampa Bay	9	0	17	12	5	0.5	2.5	NA	NA	0	0	Ō	0	0	0	0	0	0
2011	SEA/PIT	2	0	2	1	1	0.0	0.0	NA	NA	0	0	0	0	0	0	0	0	0
2012	Pittsburgh	12	0	2	1	1	0.0	0.0	NA	NA	0	0	0	0	0	0	0	0	0
2013	Pittsburgh	16	2	20	15	5	2.0	6.0	NA	NA	0	0	0	0	1	0	0	0	0
2014	Tennessee	16	1	31	14	17	1.0	7.0	1	2	0	0	0	0	0	0	0	0	0
2015	Tennessee	14	9	31	14	17	0.0	0.0	3	3	0	0	0	0	0	0	0	0	0
2016	Tennessee	4	2	6	5	1	0.0	0.0	0	1	0	0	0	0	0	0	0	0	0_
NFL T	otals	73	14	109	62	47	3.5	15.5	4	6	0	0	0	0	1	0	0	0	0
POSTS	SEASON			TAC	KLES						INT	ERCE	PTIOI	NS		FUN	<b>IBLE</b> S	S	
Year	Team	GP	GS	Tot	Solo	Asst	Sk	Yds	QBP	TFL	No	Yds	Lg	TD	PD	FF	FR	Yds	SpT

# Single-Game Highs

2011 Pittsburgh

**NFL Totals** 

Tackles - 5 (Four times, last vs. Carolina 11/15/15)

0

0

0

0

0

0

0

0.0

0

0.0

0.0

0.0

NA

NA

Sacks - 2 at Cleveland (11/24/13)

Passes Defensed - 1 vs. Cleveland (12/29/13)

### **Additional Statistics**

0

0

NA

NA

Blocked Field Goal - 1 at Houston (11/30/14)

0

0 0


0

0

0

0

0



# 59 WESLEY WOODYARD

LINEBACKER • 6'0" • 233 LBS • COLLEGE: KENTUCKY ACQUIRED: UNRESTRICTED FREE AGENT (DEN) - 2014

NFL EXPERIENCE (NFL/TITANS): 9/3 • HOMETOWN: LAGRANGE, GA. GAMES PLAYED/GAMES STARTED: 123/70 (PLAYOFFS: 6/1)



Captain: 2014, 2015, 2016

PRO: The Titans signed Wesley Woodyard during the 2014 unrestricted free agency period, adding veteran leadership to the linebacking corps. Following his career at the University of Kentucky, the 6-foot, 233-pounder went undrafted and signed a free agent contract with the Denver Broncos. Woodyard spent six seasons in Denver and appeared 87 career regular season games, totaling 396 tackles, eight sacks, five interceptions, six forced fumbles and one fumble recovery. He was also a six-time team captain during his tenure with the Broncos.

### **CAREER HIGHLIGHTS:**

- In 2015, Woodyard finished second on the team with 110 tackles and third on the squad with five sacks.
- In his first season with the Titans in 2014, Woodyard started all 16 games at linebacker and led the team with a career-high 134 tackles.
- Represented the only player in the NFL in 2012 and just the 12th player in the last 30 years to record at least 100 tackles, five sacks and three interceptions in a single season. Posted career highs in starts (14), tackles (114), sacks (5.5), interceptions (3), passes defensed (6) and fumble recoveries (1).
- In 2011, started seven games for the Broncos and finished second on the club with 87 tackles to go along with two passes defensed and two forced fumbles.
- In 2008, was the only Bronco to rank among the top eight on the team in both defensive tackles (54 - 8th) and special-teams stops (11 - T1st) while seeing time in all 16 games with six starts as a rookie.

### TITANS TIDBITS:

- Woodyard has been a captain in his first two seasons with the Titans. He
  joined Hall of Fame running back Floyd Little as the only players in Broncos
  franchise history to serve as a captain in each of their first five years with
  the club. In 2004, Woodyard also became the first-ever Kentucky freshman
  to serve as a team captain.
- Woodyard is the co-founder of The 16Ways Foundation which recognizes an emotional need for at-risk youth. The Foundation works on a national level to develop and implement workshops, seminars, camps, and other activities. These events are designed to build self-esteem, promote responsibility for one's own actions and overcoming obstacles, and demonstrate the importance of academics, knowledge of career options, professional development, community involvement, and mental and physical fitness among youth of all socio-economic backgrounds. The Foundation's primary focus is to work with at-risk youth between the ages of 8 and 18 and a secondary focus on adults in employment transition.
- During the 2016 offseason, Woodyard's 16Ways Foundation hosted a youth football and cheer camp, as well as a charity golf outing in Lexington, Ky.
- Woodyard was a three-time nominee for the Walter Payton NFL Man of the Year while with the Broncos in 2010-11 and 2013.

### **CAREER TRANSACTIONS:**

- The LaGrange, Ga., native was originally signed by the Denver Broncos as a rookie free agent on April 28, 2008.
- Signed by the Titans as an unrestricted free agent on March 14, 2014.

### **SEASON RECAPS:**

**2016 (4/2 - Tennessee):** Tied for second on the squad with 21 tackles and leads the club with three tackles for loss. Has led the team in tackles for loss twice in 2016 (vs. OAK, at HOU). Has tied for the team lead in special

teams tackles once in 2016 (vs. MIN).

- Against Minnesota (9/11), started at linebacker and collected six tackles, two quarterback pressures and a pass defensed. Notched a special teams tackle on coverage units.
- At Detroit (9/18), saw significant action as a reserve at linebacker and posted eight tackles. Teamed with Angelo Blackson to stuff Theo Riddick for a one-yard loss on a rush off left tackle in the second quarter.
- Against Oakland (9/25), played as a reserve at linebacker and tallied two tackles, including a stop for loss. Notched two special teams tackles on coverage units. Stuffed Latavius Murray for no gain on a rush off right guard in the second quarter.
- At Houston (10/2), started at linebacker and recorded five tackles, including two stops for loss and two quarterback pressures. Shot through the line and stuffed Lamar Miller for a three-yard loss on a rush off right end in the second quarter. Stopped Miller for no gain on a rush up the middle in the fourth quarter.

2015 (16/12 - Tennessee): Played in all 16 games with 12 starts at inside linebacker. Ranked second on the team with 110 tackles and third on the squad with five sacks. Registered seven tackles for loss, nine quarterback pressures, three passes defensed, a forced fumble and a fumble recovery. Posted six special teams tackles on coverage units. Led or tied for the team lead in tackles five times in 2015 (vs. BUF, vs. ATL, at NO, at JAX, at NYJ). Tied for the team lead in sacks four times in 2015 (at CLE, vs. MIA, vs. CAR, at JAX). Tied for the team lead in quarterback pressures twice in 2015 (vs. MIA, vs. CAR). Led the team in passes defensed once in 2015 (at IND). Led the team in tackles for loss once in 2015 (vs. MIA). Tied for the team lead in special teams tackles twice in 2015 (at CLE, vs. HOU).

- At Cleveland (9/20), saw action as a reserve at inside linebacker and amassed a sack and a forced fumble. Collected a special teams tackle on coverage units. Ended a Cleveland drive by sacking Johnny Manziel and forcing a fumble that was recovered by the Browns on third-and-10 in the third quarter.
- Against Buffalo (10/11), started at linebacker and led the team with 10 tackles. Stuffed Boobie Dixon for no gain on a rush up the middle in the second quarter.
- Against Miami (10/18), started at inside linebacker and tallied 11 tackles, including a sack, two stops for loss and a quarterback pressure.
   Stonewalled Lamar Miller for a two-yard loss on a rush up the middle in the second quarter. Ended a Dolphins' drive by dropping Ryan Tannehill for a 10-yard sack on third-and-10 early in the fourth quarter.
- Against Atlanta (10/25), started at inside linebacker and led the team with 11 tackles. Teamed with Avery Williamson to stuff Devonta Freeman for no gain on a rush off left guard early in the fourth quarter. Met fullback Patrick DiMarco in the air and stoned him for no gain on a third down goalline rush in the fourth quarter.
- At New Orleans (11/8), started at inside linebacker and tied for the team lead with 10 tackles, including a sack, a tackle for loss and a quarterback pressure. Notched a solo special teams stop. Sacked Drew Brees for an 11-yard sack in the third stanza.
- Against Carolina (11/15), started at inside linebacker and tallied 10 tackles, including a sack, two quarterback pressures and a stop for loss.
   Stuffed Jonathan Stewart for no gain on a rush up the middle in the first quarter. Collected a one-yard sack of Cam Newton in the third quarter.
   Shot through the line and stuffed Stewart for no gain on a third-down goalline rush in the final stanza.
- At Jacksonville (11/19), started at inside linebacker and tied for the team lead with six tackles, a sack, two stops for loss and a quarterback pressure.
   Dropped Blake Bortles for a six-yard sack in the second quarter. Combined

with Avery Williamson to stuff Denard Robinson for no gain on a rush up the middle in the third quarter. Forced the Jaguars to attempt a field goal by stuffing Robinson for no gain on a third-and-two rush off right end in the third stanza.

- Against Jacksonville (12/6), started at inside linebacker and posted five tackles, a quarterback pressure, a pass defensed and a fumble recovery for a touchdown. Combined with Brain Orakpo to stuff T.J. Yeldon for no gain on a rush off left tackle in the second quarter. Collected his first career touchdown by scooping up a botched shotgun snap and diving into the end zone for a three-yard fumble return for a score with 7:46 left to play in the fourth quarter.
- At N.Y. Jets (12/13), started at inside linebacker and tied for the team lead with eight tackles. Collected a special teams tackle on coverage units. Combined with Angelo Blackson to stop Chris Ivory for no gain on a rush up the middle in the third quarter.

2014 (16/16 - Tennessee): Started all 16 games at linebacker and led the team with a career-high 134 tackles in his first season with the Titans. Tied for second on the team with two interceptions and tallied two and a half sacks, nine quarterback pressures, eight stops for loss and four passes defensed. Notched two special teams tackles on coverage units. Led or tied for the team lead in tackles six times in 2014 (at KC, at CIN, at IND, at WAS, vs. NYG, vs. IND). Tied for the team lead in sacks once in 2014 (at KC). Led or tied for the team lead in passes defensed twice in 2014 (at IND, at WAS). Was voted a team captain for the 2014 season by his teammates.

- At Kansas City (9/7), started at linebacker and led the team with seven tackles, including a sack and a tackle for loss. Halted a Chiefs' drive by sacking Alex Smith for a three-yard loss on third-and-three on the first possession of the game.
- Against Dallas (9/14), started at linebacker and finished second on the team with 10 tackles. Teamed with Derrick Morgan to stop DeMarco Murray for no gain on a rush off left guard in the third quarter. Stopped Lance Dunbar for no gain on a rush up the middle in the fourth quarter.
- At Cincinnati (9/21), started at linebacker and led the team with 11 tackles, including a stop for loss. Stuffed Ryan Hewitt for no gain on rush up the middle late in the fourth quarter.
- At Indianapolis (9/28), started at linebacker and led the team with 12 tackles, two quarterback pressures, two passes defensed, including an interception. Halted a Colts' drive by knocking down a pass intended for T.Y. Hilton on third-and-16 early in the first quarter. Set up the Titans first touchdown by intercepting an Andrew Luck pass intended for Hakeem Nicks late in the second quarter. Stopped Trent Richardson for no gain on a rush off right end early in the fourth quarter.
- At Washington (10/19), started at inside linebacker and led the team with 11 tackles, an interception and a quarterback pressure. Combined with Kamerion Wimbley to stuff Alfred Morris for a three-yard loss on a rush off left end in the second quarter. Set up a Titans' touchdown by intercepting a Kirk Cousins pass intended for Andre Roberts in the second quarter.
- Against Houston (10/26), started at linebacker and posted eight tackles, including two tackles for loss and a quarterback pressure. Stuffed Arian Foster for a two-yard loss on a rush off right tackle in the opening quarter. Combined with Al Woods to stuff Alfred Blue for a one-yard loss on a rush off right tackle late in the third quarter. Stonewalled Blue for a one-yard loss on a rush off right tackle in the fourth quarter.
- Against N.Y. Giants (12/7), played in his 100th career regular season game. Started at linebacker and tied for the team lead with 10 tackles, including a stop for loss and a quarterback pressure. Combined with Ropati Pitoitua to stop Andre Williams for no gain on a rush off right tackle in the fourth quarter.
- At Jacksonville (12/18), started at linebacker and registered five tackles, including a sack, a stop for loss and a quarterback pressure. Collected a special teams stop on coverage units. Dropped Blake Bortles for a fiveyard sack in the third quarter.

**2013** (14/10, 3/0 – Denver): Was elected a defensive season captain, played 14 games with 10 starts. Earned his third career Broncos' Walter Payton NFL Man of the Year award. Ranked second on the team with 83 tackles and added 1.5 sacks, one interception, three tackles for a loss, eight quarterback hits, four pass breakups and one forced fumble. Played all three playoff contests, finishing with seven tackles.

- Against Baltimore (9/5), finished second on the club with 10 tackles, including half a sack, one tackle for a loss, two quarterback hits and one pass breakup.
- At N.Y. Giants (9/15), finished second with seven tackles and added a

pass breakup and a quarterback hit.

- Against Oakland (9/23), tied for the team lead with eight tackles and added half a sack and a pair of quarterback hits.
- Against Philadelphia (9/29), recorded half a sack and finished third on the team with eight tackles.
- At New England (11/24), set a career high with 15 tackles and forced one fumble.
- At Kansas City (12/1), intercepted Alex Smith's pass in the end zone.

**2012** (15/14, 1/1 – Denver): Appeared in 15 regular season games, starting a career-high 14 contests, and led the club with 114 tackles (70 solo), to go along with 5.5 sacks (47.5 yds.), three interceptions (40 yds.), six passes defensed, one forced fumble and one fumble recovery. Added three special teams stops. Became the only player in the NFL in 2012—and just the 12th player in the last 30 years—to record at least 100 tackles, five sacks and three interceptions in a single season. Named to *USA Today's* All-Joe Team and earned the Darrent Williams Good Guy Award from the Denver chapter of the Pro Football Writers of America.

- Against New Orleans (10/28), earned the AFC Defensive Player of the Week Award honors after setting or matching career highs in nearly every defensive category and becoming the first Bronco to post one sack, one interception and one forced fumble in the same game.
- At Cincinnati (11/4), finished with a career-high 14 tackles to lead all players.
- Against Cleveland (12/23), set a career high with 1.5 sacks.
- Against Baltimore (1/12), tied for second on the team with seven tackles in Denver's AFC Divisional Playoff Game.

2011 (15/7, 2/0 – Denver): Played in 15 games, starting a then career-high seven contests. Ranked second on the team with 87 tackles to go along with two passes defensed and two forced fumbles. Led the club with 10 special teams tackles for the second consecutive season and the third time in his four years with the team. Added one forced fumble on the kickoff coverage unit. Saw action in both of Denver's postseason games and collected one special teams stop.

- Against Cincinnati (9/18), matched a career-high with 13 tackles (10 solo) and added a pass defensed.
- Against Chicago (12/11), forced a Marion Barber fumble in Denver territory in overtime to prevent a game-winning score and set up Denver's offense for the go-ahead field goal.

**2010 (11/3 – Denver):** Was named a team captain for the third consecutive year. Played 11 games with three starts and totaled 23 tackles, including one sack for 10 yards, in addition to a team-leading 15 special teams stops. Tied for fifth in the NFL with 1.36 special teams tackles per game.

 Against San Diego (1/2), recorded his first career sack for 10 yards in the regular-season finale.

**2009 (16/0 – Denver):** Was named a team captain. Played as a reserve in all 16 games and posted 35 tackles, one interception, two pass breakups and one forced fumble. Tied for fourth on the team with nine special teams tackles.

- At Cincinnati (9/13), made his first career interception.
- Against Pittsburgh (11/9), placed second on the club with seven tackles.
- At Kansas City (12/6), had three special teams tackles.

2008 (16/6 – Denver): Entered the NFL with the Broncos as a college free agent on April 28. Played all 16 games with six starts as a rookie and ranked eighth on the team with 54 tackles while adding one pass breakup and one forced fumble. Tied for the team lead with 11 special-teams tackles, including eight stops on kickoff coverage that tied for the club best. Was the only Broncos player to rank among the top eight on the team in both defensive tackles and special-teams stops. Tied for fourth in the league in unassisted tackles (36) according to press box totals during a stretch from Weeks 10-14 when he logged the first five starts of his NFL career. Also saw time at safety late in the year.

At N.Y. Jets (11/30), registered a season-best 13 stops.

### COLLEGE

• Earned first-team All-Southeastern Conference honors during each of his final two seasons at the University of Kentucky, where he played 47 career games with 42 starts and led the Wildcats in tackles during each of his last three years.

- Concluded his collegiate career ranked eighth in Wildcats history with 395 tackles (259 solo) while adding 6.5 sacks (48 yds.), two interceptions, 12 pass breakups, seven forced fumbles and seven fumble recoveries.
- As a senior, led the SEC in tackles per game (10.6) and tied for 14th in the nation with 139 total stops.
- Posted 122 tackles as a junior that represented the second-highest total in the SEC and ranked 14th in the nation.
- Garnered honorable mention All-SEC accolades as a sophomore with 100 tackles (75 solo).
- Began his collegiate career as a strong safety before switching to linebacker midway through his freshman season. Earned freshman allconference honors and became the first-ever Kentucky freshman to serve as a team captain.
- Earned a bachelor's degree in social work from Kentucky.

### **PERSONAL:**

 Married to Veronica and the couple has a son, Greyson, and a daughter, Noah Elle.

- Was named the Georgia Class AAA Defensive Player of the Year by the *Atlanta Journal-Constitution* after posting 125 tackles as a senior at LaGrange (Ga.) High School. Helped his team post a 51-3 combined record during his prep career and win two state championships.
- Named the Broncos' nominee for the Walter Payton NFL Man of the Year in 2010-11 and earned the Darrent Williams Good Guy Award from the Denver chapter of the Pro Football Writers of America in 2012.
- Follow Woodyard on Twitter and Instagram at @WoodDro52.
- Born Wesley Woodyard, Jr. on July 21, 1986, in LaGrange, Ga.

WESLEY WOODYARI	D'S GAME-BY-GAME
Date   Opp   W/L   P/S   Tot Solo Asst   Sk - Yds   QBP   TFL   Int- Yds - TD   PD   FF   FR - Yds   SpT	Date   Opp   W/L   P/S   Tot Solo Asst   Sk - Yds   QBP   TFL   Int- Yds - TD   PD   FF   FR - Yds   SpT
Sept 20         Cle         W         p         1         1         0         0.0         0.0         NA         NA         0         0         0         0         0         0         0         0         0         0         0         0         0         0         0         0         0         0         0         0         0         0         0         0         0         0         0         0         0         0         0         0         0         0         0         0         0         0         0         0         0         0         0         0         0         0         0         0         0         0         0         0         0         0         0         0         0         0         0         0         0         0         0         0         0         0         0         0         0         0         0         0         0         0         0         0         0         0         0         0         0         0         0         0         0         0         0         0         0         0         0         0         0         0         0	Date
Date   Opp   W/L   P/S   Tot Solo Asst   Sk - Yds   QBP   TFL   Int- Yds -TD   PD   FF   FR - Yds   SpT	Totals
Dec 5	Sept28 @ Ind       L       S       12       9       3       0.0       0.0       2       0       1       7       0       2       0       0       0       0       0       0       0       0       0       0       0       0       0       0       0       0       0       0       0       0       0       0       0       0       0       0       0       0       0       0       0       0       0       0       0       0       0       0       0       0       0       0       0       0       0       0       0       0       0       0       0       0       0       0       0       0       0       0       0       0       0       0       0       0       0       0       0       0       0       0       0       0       0       0       0       0       0       0       0       0       0       0       0       0       0       0       0       0       0       0       0       0       0       0       0       0       0       0       0       0       0       0       0       0
Dec 11         Chi         W         p         2         2         0         0.0         0.0         NA         NA         0         0         0         1         0         0         0         0         0         1         0         0         0         0         0         0         0         0         0         0         0         0         0         0         0         0         0         0         0         0         0         0         0         0         0         0         0         0         0         0         0         0         0         0         0         0         0         0         0         0         0         0         0         0         0         0         0         0         0         0         0         0         0         0         0         0         0         0         0         0         0         0         0         0         0         0         0         0         0         0         0         0         0         0         0         0         0         0         0         0         0         0         0         0         0	

								WE	SL	E)	/ V	VO	0	D	Y	۱R	D'	'S	GAI	ME-	B,	<b>/-G</b>	A	M	E (	CO	M										
2015 Te	nnessee	Titans	6																2016 Te	nnessee '	Titans	6															
Date	Opp	W/L	P/S	Tot S	Solo A	Asst	Sk	- Yds	QBP	TFL	Int-	/ds -1	TD P	D F	FF	? - Yds	SpT		Date	Opp	W/L	P/S	Tot S	Solo	Asst	Sk	- Yds	QBP	TFL	Int-	Yds -	TD	PD	FF F	-R - Y	ds S	Ταί
Sept 13	@ TB	W	р	3	2	1	0.0	0.0	0	0	0	0	0	0	) (	0 (	1		Sept 11	Min	L	S	6	3	3	0.0	0.0	2	0	0	0	0	1	0	0	0	0
Sept 20	@ Cle	L	p	1	1	0	1.0	10.0	0	0	0	0	0	0	1 (	0 (	1		Sept 18	@ Det	W	D	8	5	3	0.0	0.0	0	0	0	0	0	0	0	0	0	0
Sept 27	Ind	L	p	1	0	1	0.0	0.0	0	0	0	0	0	0	) (	0 (	0	)	Sept 25	Oak	L	D	2	1	1	0.0	0.0	0	1	0	0	0	0	0	0	0	2
Oct 11	Buf	L	Š	10	7	3	0.0	0.0	0	0	0	0	0	0	) (	0 (	0	)	Oct 2	@ Hou	L	Ś	5	4	1	0.0	0.0	2	2	0	0	0	0	0	0	0	0
Oct 18	Mia	L	S	11	9	2	1.0	10.0	1	2	0	0	0	0	) (	0 (	0	)	Oct 9	@ Mia																	
Oct 25	Atl	L	S	11	8	3	0.0	0.0	0	0	0	0	0	0	) (	0 (	0	)	Oct 16	Cle																	
Nov 1	@ Hou	L	S	8	7	1	0.0	0.0	1	1	0	0	0	0	) (	0 (	1		Oct 23	Ind																	
Nov 8	@ NO	W	S	10	6	4	1.0	11.0	1	1	0	0	0	0	) (	0 (	1		Oct 27	Jax																	
Nov 15	Car	L	S	10	6	4	1.0	1.0	2	1	0	0	0	0	) (	0 (	0	)	Nov 6	@ SD																	
Nov 19	@ Jax	L	S	6	4	2	1.0	6.0	1	2	0	0	0	0	) (	0 (	0	)	Nov 13	GB																	
Nov 29	Oak	L	S	7	6	1	0.0	0.0	0	0	0	0	0	0	) (	0 (	0	)	Nov 20	@ Ind																	
Dec 6	Jax	W	S	5	1	4	0.0	0.0	1	0	0	0	0	1	) .	1 3	0	)	Nov 27	@ Chi																	
Dec 13	@ NYJ	L	S	8	5	3	0.0	0.0	0	0	0	0	0	0	) (	0 (	1		Dec 11	Den																	
Dec 20	@ NE	L	S	12	5	7	0.0	0.0	0	0	0	0	0	0	) (	0 (	0	)	Dec 18	@ KC																	
Dec 27	Hou	L	S	3	1	2	0.0	0.0	1	0	0	0	0	0	) (	0 0	1		Dec 24	@ Jax																	
Jan 3	@ Ind	L	р	4	2	2	0.0	0.0	1	0	0	0	0	2	) (	0	0	)	Jan 1	Hou																	
Totals		3-13	16/12	110	70	40	5.0	38.0	9	7	0	0	0	3	1 '	1 3	6	i	Totals		1-3	4/2	21	13	8	0.0	0.0	4	3	0	0	0	1	0	0	0	3

				W	ESLE	Y W	00	DYAI	RD'S	NF	L ST	ATIS	TIC	S					
REGU	LAR SEASON	ı		TAC	KLES						INT	ERCE	PTIOI	NS		FUN	/IBLE	S	
Year	Team	GP	GS	Tot	Solo	Asst	Sk	Yds	QBP	TFL	No	Yds	Lg	TD	PD	FF	FR	Yds	SpT
2008	Denver	16	6	54	47	7	0.0	0.0	NA	NA	0	0	-	0	1	1	0	0	11
2009	Denver	16	0	35	25	10	0.0	0.0	NA	NA	1	0	0	0	2	1	0	0	9
2010	Denver	11	3	23	20	3	1.0	10.0	NA	NA	0	0	-	0	0	0	0	0	15
2011	Denver	15	7	87	60	27	0.0	0.0	NA	NA	0	0	-	0	2	2	0	0	10
2012	Denver	15	14	114	70	44	5.5	47.5	NA	NA	3	40	25	0	6	1	1	12	3
2013	Denver	14	10	83	47	36	1.5	11	NA	NA	1	0	0	0	4	1	0	0	1
2014	Tennessee	16	16	134	66	68	2.5	12.0	9	8	2	20	13	0	4	0	0	0	2
2015	Tennessee	16	12	110	70	40	5.0	38.0	9	7	0	0	0	0	3	1	1	3	6
2016	Tennessee	4	2	21	13	8	0.0	0.0	4	3	0	0	0	0	1	0	0	0	3_
NFL T	otals	123	70	661	418	243	15.5	118.5	22	18	7	60	25	0	23	7	2	15	60
PLAY	DEEC			TAC	VI ES						INIT	ERCE	DTIO	vie.		EIIN	/BLE	6	
		0.0			KLES		0.	V.L	000					_	-			_	O . T
<u>Year</u>	Team	GP	GS	Tot	Solo	Asst	Sk	Yds	QBP	TFL	No	Yds	Lg	TD	PD	FF	FR	Yds	SpT
2011	Denver	2	0	0	0	0	0.0	0.0	NA	NA	0	0	-	0	0	0	0	0	1
2012	Denver	1	1	7	7	0	0.0	0.0	NA	NA	0	0	-	0	0	0	0	0	0
2013	Denver	3	0	7	4	3	0.0	0.0	NA	NA	0	0	-	0	0	0	0	0	0
NFL T	otals	6	1	14	11	3	0.0	0.0	NA	NA	0	0	-	0	0	0	0	0	1
												_							

# Single-Game Highs

Tackles - 15 at New England (11/24/13)

Sacks - 1.5 vs. Cleveland (12/23/12)

Interceptions - 1 (Seven times, last at Washington 10/19/14)

Forced Fumble - 1 (Seven times, last at Cleveland 9/20/15)

Fumble Recovery - 1 vs. San Diego (11/18/12)

Passes Defensed - 2 (Three times, last at Indianapolis 1/3/15)

Special Teams Tackles - 3 (Twice, last vs. St. Louis 11/28/10)

### **Playoff Single-Game Highs**

Tackles - 7 vs. Baltimore (1/12/13)

Special Teams Tackles - 1 at New England (12/14/12)

## **Additional Statistics**

Special Teams Forced Fumbles - 1 (2011), 1 (2013)

Touchdowns - 1 (three-yard fumble return vs. Jacksonville, 12/6/15)



# KENDALL WIDE RECEIVER • 5'10" • 191 LBS • COLLEGE: BAYLOR ACQUIRED: 1ST ROUND - 2012 • NFL EXPERIENCE (NFL/TITANS): 5/5 HOMETOWN: PITTSBURG, TEXAS GAMES PLAYED/GAMES STARTED: 56/38 (PLAYOFFS: 0/0)

PRO: The Titans used the 20th overall pick in the 2012 NFL Draft to select Baylor wide receiver Kendall Wright. Since then, Wright has become one of the most dynamic and productive young receivers in team history. His total of 251 receptions during his first four seasons with the club is unprecedented among Titans and Oilers players. Wright edged Drew Hill's 250 catches from 1985 through 1988. In 2013, Wright became the first player in franchise history to lead the team in receptions in each of his first two NFL seasons, and his 158 catches in that span were the most in team annals for a player's first two campaigns. His 94 catches in 2013 ranked fifth in franchise history for a single season, and his 1,079 receiving yards were the most by a Titans player since 2004 (Drew Bennett and Derrick Mason). The 5-foot-10-inch, 191-pounder made an immediate impact in 2012 by tying for the NFL lead among rookies with 64 receptions. Wright was used principally as a slot receiver in college, but he has grown to become a weapon that can be used all over the field. He is a primary weapon whose sudden burst and consistent, strong hands figure to make him a key component in the Titans' offensive scheme for years to come.

### **CAREER HIGHLIGHTS:**

- In 2014, Wright's 57 receptions and 715 receiving yards ranked second on the team. His six touchdown catches led the squad and set a new career high.
- In 2013, Wright led the team with 94 catches and 1,079 receiving yards. He ranked fifth in the AFC and seventh in the NFL in receptions, and his reception total also ranked fifth in franchise history for a single season. Wright's 1,079 receiving yards were the most by a Titans player since 2004, when Drew Bennett (1,247) and Derrick Mason (1,168) each finished with more than 1.100.
- As a rookie in 2012, Wright saw action in 15 games and tied for first among all NFL rookies with a team-best 64 receptions. He also tied for the team lead with four receiving touchdowns and ranked second on the squad with 626 receiving yards.
- Wright concluded his Baylor career as the most decorated and accomplished receiver in school history. He set virtually every significant receiving record for the program, totaling 302 receptions for 4,004 yards and 30 touchdowns. He never missed a game in his four years with the Bears and recorded at least one reception in every contest.
- As a senior in 2011, Wright set Baylor single-season records in receptions (108), receiving yards (1,663), receiving touchdowns (14), 100-yard games (nine), all-purpose yards (1,772) and consecutive games with a reception (tied own record with 13). He landed on numerous All-American lists and was a Biletnikoff Award semi-finalist.

### **TITANS TIDBITS:**

- As a freshman at Baylor, Wright played on the basketball team. He appeared in 13 games as a reserve guard and scored 10 points.
- Wright was a three-sport star at Pittsburg (Texas) High School, where he earned All-State honors in football, basketball and track. He captured the state 3A titles in the long jump (24-0 3/4) and triple jump (48-5 1/4).
- During the 2013 offseason, Wright went back to Baylor to train for his second NFL campaign. He worked out with Dallas Cowboys receiver Terrance Williams and lost close to 15 pounds.
- In his spare time, Wright enjoys playing basketball, bass fishing, video games and watching comedy movies.

### **CAREER TRANSACTIONS:**

 The Mount Pleasant, Texas, native was selected by the Titans in the first round (20th overall) of the 2012 NFL Draft.

### **SEASON RECAPS:**

### 2016 (1/1):

- Against Minnesota (9/11), was inactive.
- At Detroit (9/18), was inactive.
- Against Oakland (9/25), was inactive.
- At Houston (10/2), returned to the lineup with a start at wide receiver and hauled in two passes for 14 yards.

2015 (10/9): Played in 10 games with nine starts at wide receiver. Tied for second on the squad with 36 receptions and ranked fourth on the club with 408 receiving yards. Posted three receiving touchdowns. Was inactive for six games. Has four career 100-yard receiving performances, including one in 2015 (at TB). Led or tied for the team lead in receptions twice in 2015 (at TB, vs. IND). Led the team in receiving yards twice in 2015 (at TB, vs. IND). Posted a career-long 52-yard touchdown reception at Tampa Bay (9/13/15). With a 22-yard reception in the second quarter at Tampa Bay (9/13/15), he eclipsed 2,500 receiving yards for his career, becoming the 16th player in franchise history to reach the mark.

- At Tampa Bay (9/13), started at wide receiver and led the team with four catches and 101 receiving yards with a touchdown. Gave the Titans a 7-0 lead with a 52-yard touchdown on a catch-and-run play over the middle with 13:10 left to play in the first quarter. Set up the Titans' fourth touchdown of the afternoon with a 22-yard reception down to the Buccaneers' two-yard line in the second quarter.
- Against Indianapolis (9/27), started at wide receiver and tied for the team lead with seven receptions for a team-best 95 yards with a touchdown. Carried the ball once for 13 yards on a reverse in the first quarter. Cut the Colts' lead to 14-10 with a seven-yard touchdown reception with 19 seconds remaining in the second quarter. Set up the Titans' second touchdown with a 24-yard grab down to the Colts' eight-yard line in the third quarter.
- Against Miami (10/18), started at wide receiver in his 50th career game and posted four receptions for 34 yards.
- Against Atlanta (10/25), started at wide receiver and collected four receptions for 46 yards with a touchdown. Gave the Titans a 7-0 lead with a 19-yard touchdown catch with 8:42 left to play in the second quarter.
- Against Houston (12/27), started at wide receiver and hauled in three receptions for 18 yards before leaving the game in the first quarter with an injury. With his second catch, reached 250 career receptions.

2014 (14/11): Saw action in 14 games with 11 starts at wide receiver and led the team with a career-high six receiving touchdowns. Ranked second on the squad with 57 receptions and 715 receiving yards. His 215 career catches ranks first in franchise history for a player's first three seasons with the team. His reception total ranks first in franchise history for a player's first three seasons with the team. Carried the ball four times for 54 yards with a long rush of 38 yards. Was inactive for two games. Led or tied for the team lead in receptions eight times (at KC, at CIN, at IND, vs. CLE, at WAS, at BAL, vs. PIT, at HOU). Led the team in receiving yards four times (at WAS, at BAL, at HOU, at JAX). Posted one of three career 100-yard receiving performances in 2014 (at HOU). Hauled in his 200th career reception against Pittsburgh (11/17/14). He became the 15th player in franchise history to reach the mark and accomplished the feat in fewer games than any other player.

• At Kansas City (9/7), started at wide receiver and led the team with six receptions for 46 yards with a touchdown. Converted a third-and-one with a seven-yard grab during the Titans' touchdown drive in the third quarter. Gave the Titans a 17-3 lead with a six-yard touchdown reception on third-and-two with 10:26 left to play in the third quarter.

- Against Dallas (9/14), started at wide receiver and recorded three receptions for 31 yards. Kickstarted the Titans' first scoring drive with backto-back receptions for 12 and 11 yards to open the third quarter.
- At Cincinnati (9/21), started at wide receiver and led the team with five receptions for 44 yards. Set up the Titans' only touchdown with a 28-yard reception down to the Bengals' one-yard line in the fourth quarter.
- At Indianapolis (9/28), started at wide receiver and tied for the team lead with five receptions for 55 yards.
- Against Cleveland (10/5), started at wide receiver and hauled in a teamhigh six receptions for 47 yards with a career-high two touchdowns. Led the team with 43 rushing yards on two carries. Gave the Titans a 7-0 lead by hauling in an 11-yard touchdown pass on third-and-three with 4:46 left to play in the first quarter. Kickstarted the Titans' second scoring drive with a 38-yard run on a fly sweep late in the first quarter. Gave the Titans a 21-3 advantage with an 11-yard touchdown grab in the back of the end zone with 3:43 left to play in the first half.
- At Washington (10/19), started at wide receiver and led the team with six receptions and 68 receiving yards with a touchdown. Gave the Titans a 10-6 lead with a 14-yard touchdown catch with 1:04 left to play in the first half. On a 16-yard reception in the fourth quarter, he eclipsed 2,000 receiving yards for his career.
- Against Houston (10/26), caught three passes for 53 receiving yards. Set up the Titans' first touchdown with a career-long 48-yard grab on third-andthree in the third quarter.
- At Baltimore (11/9), started at wide receiver and led the team with four receptions and 53 receiving yards.
- Against Pittsburgh (11/17), led the team with four catches for 70 yards.
   Set up the Titans' first touchdown with a 23-yard catch down to the
   Steelers' nine-yard line in the first quarter. Set up the Titans' field goal with a 23-yard reception to the Steelers' seven-yard line in the second quarter which marked his 200th career reception. Not only did he become the 15th player in franchise history to reach the mark, but he accomplished the feat in fewer games than any other player.
- At Houston (11/30), started at wide receiver and led the team with seven receptions and 132 receiving yards with a touchdown. Got the Titans on the scoreboard with a 36-yard touchdown reception on the Titans' first drive of the third quarter. Hauled in a 35-yard pass from Jake Locker in the fourth quarter.
- At Jacksonville (12/18), returned to the lineup as a starter at wide receiver and led the team with 73 receiving yards on four receptions. Kept the Titans' touchdown drive alive with a 14-yard reception on third-and-four in the opening stanza. Kickstarted the Titans' final scoring drive with a 39-yard catch down the left sideline in the fourth quarter.
- Against Indianapolis (12/28), started at wide receiver and hauled in two receptions for nine yards with a touchdown. Carried the ball once for 10 yards and a first down. Got the Titans on the scoreboard with a six-yard touchdown reception on third-and-six with 5:07 remaining in the second quarter.

2013 (16/12): Played in all 16 games with 12 starts at wide receiver and led the team, ranked fifth in the AFC and seventh in the NFL with 94 receptions. His 94 receptions rank fifth in franchise history for a single season. Led the team and ranked ninth in the AFC with 1,079 receiving yards. His 1,079 receiving yards are the most by a Titans player since 2004. Finished tied for fifth in the NFL and tied for third in the AFC with 30 third-down receptions. Amassed two receiving touchdowns. Led or tied for the team lead in receptions 11 times (at HOU, vs. NYJ, vs. KC, at SEA, vs. SF, at STL, vs. JAX, at OAK, at IND, vs. ARI, vs. HOU). Led the team in receiving yards eight times (at HOU, vs. KC, at SEA, vs. SF, at STL, vs. JAX, vs. ARI, vs. HOU). Notched career-highs with 12 receptions and 150 receiving yards against Arizona (12/15/13). Posted two 100-yard receiving performances (at OAK, vs. ARI). Collected his 100th career reception against San Francisco (10/20/13) in his 22nd career game, tying Bill Groman (1960-61) and Webster Slaughter (1992-93) for the secondfewest games in franchise history to amass 100 receptions.

- At Houston (9/15), saw action as a reserve at wide receiver and led the team with seven receptions and 54 receiving yards with a touchdown. Tied the game at 7-7 with a six-yard touchdown reception on third-and-goal with 5:10 left to play in the first quarter. Extended the Titans' nine-play, 99-yard drive with a 14-yard grab on third-and-two in the fourth quarter.
- Against San Diego (9/22), caught six passes for 71 yards.
- Against N.Y. Jets (9/29), tied for the team lead with five receptions for 56 yards. Snared a 25-yard reception on third-and-13 in the third quarter.
- Against Kansas City (10/6), led the team with six receptions and 74 receiving yards. Set up the Titans' field goal in the third quarter with a one-

- handed 15-yard catch followed by a 24-yard reception down to the Chiefs' 12-yard line.
- At Seattle (10/13), led the team with five receptions and 69 receiving yards. Set up the Titans' first field goal of the day with a 32-yard catch in the first quarter. Extended the Titans' final scoring drive with a 12-yard reception on third-and-five in the fourth quarter.
- Against San Francisco (10/20), led the team with nine receptions and 98 receiving yards. Helped set up the Titans' first touchdown with a 20-yard reception in the fourth quarter. Extended the Titans' second touchdown drive with a 33-yard catch on third-and-eight in the fourth quarter.
- At St. Louis (11/3), tied for the team lead with three receptions for a teambest 69 receiving yards. Hauled in a career-high 45-yard reception on slant in the fourth quarter.
- Against Jacksonville (11/10), led the team with seven receptions and 78 receiving yards. Extended the Titans' initial touchdown drive with a 15-yard reception on third-and-two late in the second quarter. Set up the Titans' second touchdown with a 26-yard grab down to the Jaguars' nine-yard line in the fourth stanza.
- Against Indianapolis (11/14), tied a career-high with nine catches for 80 yards. Extended the Titans' initial touchdown drive with a 17-yard reception on third-and-nine in the opening stanza.
- At Oakland (11/24), posted his first career 100-yard receiving day with six receptions for 103 yards including the game-winning touchdown catch. Kickstarted the Titans' touchdown drive in the third quarter with a 23-yard reception over the middle on the opening play of the second half. Got the Titans' game-winning drive started with a 21-yard reception to the Tennessee 45-yard line in the fourth quarter. Hauled in the game-winning 10-yard touchdown on a third-and-10 pass from Ryan Fitzpatrick with 10 seconds remaining in the game.
- At Indianapolis (12/1), tied for the team lead with six receptions for 77 yards. Gave the Titans an opportunity to tie the game late with a 35-yard reception to the Colts' 44-yard line.
- Against Arizona (12/15), hauled in team-highs and career-bests with 12 receptions and 150 receiving yards. Extended the Titans' first touchdown drive with a 12-yard catch on third-and-11 in the first stanza. Kept the Titans' second touchdown drive alive with a pair of third-down conversions: a 20-yard grab on third-and-eight and a 14-yard reception on third-and-13. Set up the game-tying touchdown with receptions of 26 and 20 yards on back-to-back plays late in the fourth quarter.
- Against Houston (12/29), hauled in a team-high five receptions for a team-best 50 receiving yards, including a 34-yard reception.

**2012 (15/5):** Played in 15 games with five starts at wide receiver. Led the team and tied for first among all NFL rookies with 64 receptions. Tied for the team lead with four receiving touchdowns and ranked second on the squad with 626 receiving yards. Finished eighth in the AFC with 22 third down receptions. Was inactive for one contest with an injury. Led or tied for the team lead in receptions six times in 2012 (vs. DET, at HST, at MIN, vs. PIT, vs. HST, vs. JAX). Led the team in receiving yards three times in 2012 (at HST, at MIN, vs. PIT). Played in his first career NFL game against New England (9/9/12). Made his first career NFL start and hauled in his first career NFL touchdown reception at San Diego (9/16/12).

- Against New England (9/9), made his NFL debut as a reserve at wide receiver and hauled in five receptions for 37 yards. Extended the Titans' first scoring drive with a 17-yard catch on third-and-seven in the first quarter.
- At San Diego (9/16), made his first career start at wide receiver and caught two passes for 24 yards, including his first career NFL touchdown reception. Snared his first career NFL touchdown, a 15-yard reception from Jake Locker, with 2:20 remaining in the third quarter.
- Against Detroit (9/23), started at wide receiver and led the team with seven receptions for 41 yards.
- At Houston (9/30), started at wide receiver and led the team with four receptions and 46 receiving yards, including a touchdown. Extended the Titans' final touchdown drive with a 10-yard catch on third-and-three late in the fourth quarter. Hauled in an 11-yard touchdown pass from Matt Hasselbeck with 57 seconds left to play in the game.
- At Minnesota (10/7), started at wide receiver and led the team with nine receptions and 66 receiving yards. Converted a pair of third downs on the Titans' scoring drive with a 10-yard catch on third-and-three and another 10-yard grab on third-and-10.
- Against Pittsburgh (10/11), started at wide receiver and led the team with six receptions and 71 receiving yards. Got the Titans in field goal range with a 15-yard reception on third-and-10 with 11 seconds left to play before halftime. Helped set up the Titans' game-tying touchdown with a 35-yard

catch to the Steelers' 15-yard line in the fourth quarter.

- Against Indianapolis (10/28), saw action as a reserve at wide receiver and grabbed four passes for 47 yards with a touchdown. Kept the Titans' touchdown drive alive with seven-yard catch on third-and-five in the second stanza. Gave the Titans a 10-3 advantage with an acrobatic 23-yard touchdown catch on third-and-11 with 1:00 remaining in the first half.
- At Miami (11/11), saw action as a reserve at wide receiver and caught a touchdown. Gave the Titans an early 7-0 lead with a nine-yard touchdown catch on third-and-goal with 6:49 remaining in the first quarter.
- Against Houston (12/2), played in a reserve role at wide receiver and led the team with six receptions for a then career-best 78 yards. Set up the Titans' touchdown with a 38-yard grab down the right sideline in the third quarter.

### **COLLEGE:**

- In four seasons at Baylor, Wright appeared in 50 games with 42 starts en route to becoming the most prolific receiver in school history. His career statistics included 302 receptions for 4,004 yards and 30 touchdowns, setting school records in all three categories. He added 75 rushing attempts for 425 yards and two touchdowns, and he passed for an additional 114 yards and two touchdowns. The owner or co-owner of 16 school records was a four-year starter and a three-time All-Big 12 honoree. He caught at least one pass in all 50 games during his career, setting a Bears consecutive-game receiving record, and had a team-record 19 contests with 100 or more receiving yards. His 4,479 career all-purpose yards likewise set a Baylor record. Between his junior and senior seasons, he had a streak of seven games with at least one touchdown grab.
- As a senior (2011), played in all 13 games with 12 starts as a slot receiver, totaling 108 receptions for 1,663 yards and 14 touchdowns. Earned firstteam All-American honors from Athlon, CBSSports.com, Phil Steele and Pro Football Weekly, and named second-team All-American by AP, SI.com, Yahoo!/Rivals.com and FoxSportsNet.com. The Biletnikoff Award semi-finalist was named first-team All-Big 12 by league's coaches, AP, Dallas Morning News, ESPN.com, CBSSports.com, Yahoo!/Rivals.com, Fort Worth Star-Telegram, Kansas City Star, San Antonio Express-News, Waco Tribune-Herald and Phil Steele. Ranked third nationally and led the Big 12 in receiving yards, while placing seventh nationally and second in the conference with 8.3 receptions-per-game. Set school single-season records in receptions (108), receiving yards (1,663), receiving touchdowns (14), 100-yard games (nine), all-purpose yards (1,772) and consecutive games with a reception (tied own record with 13). His two 200-yard games marked a new career record for the Bears. Rushed 10 times for 72 yards, had five punt returns for 37 yards, and completed two-of-three passes for 55 yards and one touchdown.
- As a junior (2010), played in all 13 games with 11 starts at the inside receiver position. Led the Bears with 78 catches for 952 yards and seven touchdowns. Set a then-school record for receptions in season (broke his own record as a senior). Finished third in school single-season history in receiving yardage and tied for eighth in touchdowns. Also rushed eight times for 53 yards, had two punt returns for five yards, and completed two-of-two passes for 59 yards and one touchdown. Totaled five 100-yard receiving games. Named second-team All-Big 12 by league's coaches, Phil Steele, *Dallas Morning News* and *San Antonio Express-News*, and received honorable mention honros from AP.
- As a sophomore (2009), played in all 12 games with 11 starts at inside receiver and led team in receptions (66), receiving yards (740) and receiving touchdowns (four). Ranked third in school history in single-season receptions. Earned second-team All-Big 12 honors from *Waco Tribune-Herald* and honorable mention from AP. Also recorded 28 rushing attempts for 132 yards and one score. Added four passing attempts (zero completions, two interceptions) and returned one kick for eight yards.
- As a freshman (2008), played in all 12 games with eight starts at inside receiver. Totaled 50 receptions for 649 yards and five touchdowns, leading the squad in all three categories. Set BU freshman records for receptions and receiving yards. Added 168 yards and one score on 29 carries.

### PERSONAL

- Single, and splits time between Nashville and Pittsburg, Texas.
- Attended Pittsburg (Texas) High School, where he excelled as a quarterback and cornerback. Received second-team All-District 16-3A honors at both positions as a junior and senior. Earned second-team Class 3A All-State honors from the Texas Sports Writers Association and honorable mention by the Associated Press after registering five interceptions and a pair of touchdowns as a cornerback. As a senior quarterback, he rushed for 1,069 yards and 15 touchdowns while passing

for 1,170 yards and nine touchdowns.

- As an All-State basketball performer, Wright averaged 24.5 points, six rebounds, five assists and five steals per game en route to receiving 2007 East Texas Player of the Year honors from the *Tyler Morning Telegram*.
- Wright captured the 2007 Texas Class 3A state long jump title (24-0 3/4) as well as the state triple jump crown (48-5 1/4). He received the 2008 Class 3A gold medal in the triple jump with a state meet-record leap of 50-8 3/4 and placed fifth in the Class 3A ranks in the 100 meters. He has a top speed of 10.3 seconds in the 100.
- · Served as a youth basketball coach while still in high school.
- List of favorites: (movies) comedies; (TV show) "The Game"; (actor) Mike Epps; (music artist) Lil' Wayne; (school subject) science; (car) Range Rover; (food) steak; (sports hero) Michael Jordan; and (video game) Madden NFL Football.
- Born Kendall Thomas Wright on Nov. 12, 1989 in Mount Pleasant, Texas.

						KENI	DALL	WR	IGHT	"S GA	M	E-B	Y-G	AME					
2012 Ten	nesse	e Titans			RF	CEIVING				Nov 9	@	Bal	L	S	4	53	13.3	20	0
Date	110000	Opp.	W/L	P/S	No	Yds	Avg	Lg	TD	Nov 17	•	Pit	Ĺ	р	4	70	17.5	23	0
Sept 9		NE	L	р	5	37	7.4	17	0	Nov 23	@	Phi	L	S	1	28	28.0	28	0
Sept 16	@	SD	Ē	Š	2	24	12.0	15t	1	Nov 30	@	Hou	L	S	7	132	18.9	36t	1
Sept 23	_	Det	W	S	7	41	5.9	17	0	Dec 7		NYG	L	IA					
Sept 30	@	Hou	L	S	4	46	11.5	20	1	Dec 14		NYJ	L	IA					
Oct 7	@	Min	L	S	9	66	7.3	10	0	Dec 18	@	Jax	L	S	4	73	18.3	39	0
Oct 11		Pit	W	S	6	71	11.8	35	0	Dec 28		Ind	L	р	2	9	4.5	6t	11
Oct 21	@	Buf	W	р	3	19	6.3	11	0	Totals			2-14	14/11	57	715	12.5	48	6
Oct 28		Ind	L	p	4	47	11.8	23t	1										
Nov 4		Chi	L	р	2	30	15.0	18	0	2015 Ten	nesse	e Titans			RE	CEIVING			
Nov 11	@	Mia	W	р	1	9	9.0	9t	1	Date		Орр.	W/L	P/S	No	Yds	Avg	Lg	TD
Nov 25	@	Jax	L	р	5	48	9.6	23	0	Sept 13	@	TB	W	S	4	101	25.3	52t	1
Dec 2		Hou	L	р	6	78	13.0	38	0	Sept 20	@	Cle	L	S	2	17	8.5	10	0
Dec 9	@	Ind	L	р	5	39	7.8	14	0	Sept 27		Ind	L	S	7	95	13.6	24	1
Dec 17		NYJ	W	р	3	31	10.3	14	0	Oct 11		Buf	L	S	3	29	9.7	17	0
Dec 23	@	GB	L	IA						Oct 18		Mia	L	S	4	34	8.5	16	0
Dec 30		Jax	W	р	2	40	20.0	36	0	Oct 25	_	Atl	L	S	4	46	11.5	19t	1
Totals			6-10	15/5	64	626	9.8	38	4	Nov 1	@	Hou	L	S	4	21	5.3	18	0
		_								Nov 8	@	NO	W	IA					
2013 Ten	nesse					CEIVING				Nov 15	_	Car	L	IA					
Date	0	Opp.	W/L	P/S	No	Yds	Avg	Lg	TD	Nov 19	@	Jax	L	IA	0	40	0.5	40	0
Sept 8	@	Pit	W	р	2	11	5.5	7	0	Nov 29		Oak	L W	p	2	19 28	9.5 9.3	12 10	0 0
Sept 15	@	Hou SD	L W	р	7 6	54	7.7	14	1	Dec 6	@	Jax NYJ	VV L	S IA	3	20	9.3	10	U
Sept 22			W	p S	5	71 56	11.8	19	0	Dec 13	@	NE							
Sept 29 Oct 6		NYJ KC	VV L	S	5 6	56 74	11.2 12.3	25 24	0	Dec 20 Dec 27	w	Hou	L L	IA S	3	18	6.0	7	0
Oct 13	@	Sea	L		5	69	13.8	32	0	Jan 3	@	Ind	L	IA	3	10	0.0	,	U
Oct 13	w	SF	Ĺ	p S	9	98	10.9	21	0	Totals	œ.	IIIu	3-13	10/9	36	408	11.3	52t	3
Nov 3	@	StL	W	S	3	69	23.0	45	0	Totals			J-10	10/3	30	700	11.5	321	J
Nov 10	<u>@</u>	Jax	Ľ	S	7	78	11.1	26	0	2016 Ten	nesse	e Titans			RF	CEIVING			
Nov 14		Ind	Ĺ	S	9	80	8.9	17	0	Date	110000	Opp.	W/L	P/S	No	Yds	Avq	Lq	TD
Nov 24	@	Oak	W	S	6	103	17.2	31	1	Sept 11		Min	L	IA			9	-5	
Dec 1	@	Ind	ï	S	6	77	12.8	35	0	Sept 18	@	Det	W	IA					
Dec 8	@	Den	Ĺ	S	2	17	8.5	13	0	Sept 25	_	Oak	L	IA					
Dec 15	_	Ari	L	S	12	150	12.5	26	0	Oct 2	@	Hou	L	S	2	14	7.0	11	0
Dec 22	@	Jax	W	S	4	22	5.5	14	0	Oct 9	@	Mia							
Dec 29		Hou	W	S	5	50	10.0	34	0	Oct 16		Cle							
Totals			7-9	16/12	94	1,079	11.5	45	2	Oct 23		Ind							
										Oct 27		Jax							
2014 Ten	nesse	e Titans			RE	CEIVING				Nov 6	@	SD							
Date		Орр.	W/L	P/S	No	Yds	Avg	Lg	TD	Nov 13		GB							
Sept 7	@	KC	W	S	6	46	7.7	14	1	Nov 20	@	Ind							
Sept 14	_	Dal	L	S	3	31	10.3	12	0	Nov 27	@	Chi							
Sept 21	@	Cin	L	S	5	44	8.8	28	0	Dec 11	_	Den							
Sept 28	@	Ind	L	S	5	55	11.0	18	0	Dec 18	@	KC							
Oct 5		Cle	L	S	6	47	7.8	16	2	Dec 24	@	Jax							
Oct 12		Jax	W	S	1	6	6.0	6	0	Jan 1		Hou	4.0	414	•	44	7.0	44	
Oct 19	@	Was	L	S	6	68	11.3	16	1	Totals			1-3	1/1	2	14	7.0	11	0
Oct 26		Hou	L	р	3	53	17.7	48	0	I									

# **KENDALL WRIGHT'S NFL STATISTICS**

REGU	LAR SEASON				REC	EIVING				RUSH	IING			
Year	Team	GP	GS	No	Yds	Avg	Lg	TD	Att	Yds	Avg	Lg	TD	
2012	Tennessee	15	5	64	626	9.8	38	4	1	4	4.0	4	0	
2013	Tennessee	16	12	94	1,079	11.5	45	2	0	0	-	0	0	
2014	Tennessee	14	11	57	715	12.5	48	6	4	54	13.5	38	0	
2015	Tennessee	10	9	36	408	11.3	52t	3	5	17	3.4	13	0	
2016	Tennessee	1	1	2	14	7.0	11	0	0	0	0.0	0	0	
NFL T	otals	56	38	253	2.842	11.2	11	15	10	75	20.9	38	0	

### **Single-Game Highs**

Receptions - 12 vs. Arizona (12/15/13)

Receiving Yards - 150 vs. Arizona (12/15/13)

Long Reception - 52t at Tampa Bay (9/13/15)

Touchdowns - 2 vs. Cleveland (10/5/14)

Rushes - 2 vs. Cleveland (10/5/14)

Rushing Yards - 43 vs. Cleveland (10/5/14)

Long Rush - 38 vs. Cleveland (10/5/14)

100-Yard Games - 4, last at Tampa Bay (9/13/15)

## **Additional Statistics**

Tackles - 1 (2012), 2 (2013), 3 (2014), 2 (2015)

Fumble Recoveries - 1 (2013)



# NFL STATISTICS

AFC	/	LEADING	PASSERS

			Pct		Avg		Pct		Pct	Rating
Player, Team	Att	Comp	Comp	Yds	Gain 7	ΓD	TD Long	Int	Int	Points
Garoppolo, N.E.	59	42	71.2	496	8.41	4	6.8 37t	0	0.0	119.0
Carr, Oak.	153	104	68.0	1066	6.97	9	5.9 43	1	0.7	104.6
Rivers, S.D.	142	96	67.6	1110	7.82	7	4.9 57t	1	0.7	104.5
Roethlisberger, Pit.	145	92	63.4	1116	7.70 1	11	7.6 53	4	2.8	100.8
Siemian, Den.	101	68	67.3	824	8.16	6	5.9 55t	3	3.0	99.6
Dalton, Cin.	146	97	66.4	1234	8.45	3	2.1 54t	2	1.4	93.8
Luck, Ind.	166	103	62.0	1147	6.91	8	4.8 64t	3	1.8	91.1
A. Smith, K.C.	168	109	64.9	1073	6.39	5	3.0 45	2	1.2	87.7
Taylor, Buf.	116	74	63.8	773	6.66	4	3.4 84t	2	1.7	87.3
Tannehill, Mia.	138	88	63.8	1081	7.83	6	4.3 74t	5	3.6	87.3
*Kessler, Cle.	73	49	67.1	467	6.40	1	1.4 40	1	1.4	83.5
Bortles, Jac.	160	98	61.3	1050	6.56	7	4.4 42t	6	3.8	79.4
Flacco, Bal.	170	108	63.5	1072	6.31	4	2.4 66t	4	2.4	79.3
Osweiler, Hou.	146	90	61.6	949	6.50	5	3.4 53	6	4.1	74.8
Mariota, Ten.	136	80	58.8	925	6.80	4	2.9 60	5	3.7	73.9
Fitzpatrick, NY-J	154	86	55.8	1012	6.57	4	2.6 41	10	6.5	57.6

# AFC / LEADING PASSERS, RANKS

			Pct		Avg	Pct		Pct	Rating
Player, Team	Att	Comp	Comp	Yds	Gain TD	TD I	ong Int	Int	Points
Garoppolo, N.E.	16	16	1	15	2 10t	2	1	1	1
Carr, Oak.	6	3	2	8	7 2	4	2t	2	2
Rivers, S.D.	10	7	3	4	5 4t	5	2t	3	3
Roethlisberger, Pit.	9	8	11	3	6 1	1	10t	10	4
Siemian, Den.	14	14	4	13	3 6t	3	8t	11	5
Dalton, Cin.	7t	6	6	1	1 15	15	5t	5t	6
Luck, Ind.	3	4	12	2	8 3	6	8t	8	7
A. Smith, K.C.	2	1	7	6	15 8t	11	5t	4	8
Taylor, Buf.	13	13	8	14	10 10t	9	5t	7	9
Tannehill, Mia.	11	10	9	5	4 6t	8	12t	12	10
*Kessler, Cle.	15	15	5	16	14 17t	16	2t	5t	11
Bortles, Jac.	4	5	14	9	12 4t	7	14t	14	12
Flacco, Bal.	1	2	10	7	16 10t	14	10t	9	13
Osweiler, Hou.	7t	9	13	11	13 8t	10	14t	15	14
Mariota, Ten.	12	12	15	12	9 10t	12	12t	13	15
Fitzpatrick, NY-J	5	11	16	10	11 10t	13	16	16	16

AFC	/ FOURTH-QUARTER	PASSING	LEZ	ADERS								
Rank	Player, Team	I	Att	Comp	Comp%	Yards	YPA	TD	TD%	Int	Int%	Rating
1)	Siemian, Den.		20	14	70.0	225	11.25	3	15.0	0	0.0	146.9
2)	Carr, Oak.		45	27	60.0	368	8.18	5	11.1	1	2.2	113.9
3)	Luck, Ind.		69	46	66.7	509	7.38	6	8.7	1	1.4	111.3
4)	A. Smith, K.C.		49	33	67.3	324	6.61	3	6.1	1	2.0	97.7
5)	Taylor, Buf.		23	17	73.9	188	8.17	1	4.3	1	4.3	94.1
6)	Dalton, Cin.		38	28	73.7	298	7.84	1	2.6	1	2.6	94.0
7)	Mariota, Ten.		47	28	59.6	300	6.38	3	6.4	1	2.1	90.7
8)	Bortles, Jac.		54	33	61.1	345	6.39	3	5.6	2	3.7	82.7
9)	Osweiler, Hou.		36	21	58.3	184	5.11	1	2.8	0	0.0	81.3
10)	Roethlisberger,	Pit.	30	20	66.7	185	6.17	1	3.3	1	3.3	80.6
11)	Tannehill, Mia.		45	28	62.2	311	6.91	2	4.4	2	4.4	79.0
12)	Rivers, S.D.		31	21	67.7	234	7.55	0	0.0	1	3.2	76.5
13)	*Brissett, N.E.		19	11	57.9	113	5.95	0	0.0	0	0.0	75.1
14)	Flacco, Bal.		35	21	60.0	229	6.54	1	2.9	2	5.7	65.1
15)	*Kessler, Cle.		29	16	55.2	178	6.14	0	0.0	1	3.4	59.3
16)	McCown, Cle.		11	8	72.7	60	5.45	0	0.0	1	9.1	47.5
17)	Fitzpatrick, NY-	J	48	22	45.8	269	5.60	0	0.0	8	16.7	24.0

AFC	/ THIRD-DOWN PASSING LE	ADER	3								
Rank	Player, Team	Att	Comp	Comp%	Yards	YPA	TD	TD%	Int	Int%	Rating
1)	Roethlisberger, Pit.	42	28	66.7	418	9.95	4	9.5	0	0.0	130.9
2)	*Kessler, Cle.	22	18	81.8	131	5.95	1	4.5	0	0.0	106.6
3)	Taylor, Buf.	30	19	63.3	304	10.13	3	10.0	2	6.7	102.6
4)	Siemian, Den.	23	14	60.9	209	9.09	2	8.7	1	4.3	101.5
5)	Flacco, Bal.	50	32	64.0	351	7.02	1	2.0	0	0.0	91.3
6)	Rivers, S.D.	38	21	55.3	294	7.74	1	2.6	0	0.0	89.1
7)	Carr, Oak.	38	22	57.9	214	5.63	1	2.6	0	0.0	82.6
8)	Luck, Ind.	41	23	56.1	278	6.78	3	7.3	2	4.9	81.1
9)	Osweiler, Hou.	41	24	58.5	297	7.24	1	2.4	1	2.4	79.0
10)	Tannehill, Mia.	36	20	55.6	247	6.86	1	2.8	1	2.8	74.7
11)	Mariota, Ten.	38	22	57.9	282	7.42	0	0.0	1	2.6	70.3
12)	A. Smith, K.C.	40	22	55.0	202	5.05	0	0.0	0	0.0	69.0
13)	Fitzpatrick, NY-J	40	24	60.0	325	8.13	0	0.0	2	5.0	65.1
14)	Dalton, Cin.	43	24	55.8	268	6.23	0	0.0	1	2.3	64.9
15)	Bortles, Jac.	42	23	54.8	255	6.07	1	2.4	4	9.5	41.4

AFC .	/ LEADING RUSHERS					
Rank	Player, Team	Att	Yards	Avg	Long	TD
1)	Crowell, Cle.	60	386	6.4	85t	3
2)	Blount, N.E.	88	352	4.0	41t	4
3)	L. Miller, Hou.	93	351	3.8	15	0
4)	Murray, Ten.	66	340	5.2	67	<b>3</b>
5)	McCoy, Buf.	67	297	4.4	24t	3
6)	Forte, NY-J	81	288	3.6	15	3
7)	Ware, K.C.	54	284	5.3	46	1
8)	D. Williams, Pit.	70	265	3.8	17	3
9)	Gore, Ind.	64	253	4.0	19	
10)	C. Anderson, Den.	73	252	3.5	28	3
11)	West, Bal.	54	232	4.3	21	1
12)	Gordon, S.D.	73	230	3.2	21	6
13)	Hill, Cin.	58	221	3.8	50	3
14)	Murray, Oak.	40	172	4.3	22t	3
15)	D. Johnson, Cle.	25	156	6.2	17	0
16)	Yeldon, Jac.	48	155	3.2	15	1
17)	*Washington, Oak.	23	147	6.4	30	0
18t)	Bell, Pit.	18	144	8.0	44	0
18t)	*Richard, Oak.	17	144	8.5	75t	1
20)	Taylor, Buf. (QB)	21	140	6.7	49	1
21)	Woodhead, S.D.	19	116	6.1	23	0
22)	Powell, NY-J	13	99	7.6	16	0
23)	Forsett, Bal.	31	98	3.2	11	0
24)	*Henry, Ten.	27	97	3.6	13	0

AFC	/ THIRD-AND-ONE RUSHING	LEADERS	
	Player, Team	Att	FD Pct
	Ware, K.C.	5	5 100.0
	Luck, Ind.	3	3 100.0
	Crowell, Cle.	2	2 100.0
1t)	Mariota, Ten.	2	2 100.0
1t)	Murray, Ten.	2	2 100.0
	Osweiler, Hou.	2	2 100.0
	Powell, NY-J	2	2 100.0
1t)	Turbin, Ind.	2	2 100.0
1t)	Ajayi, Mia.	1	1 100.0
1t)	Bernard, Cin.	1	1 100.0
1t)	Bibbs, Den.	1	
1t)	Blount, N.E.	1	
1t)	Bortles, Jac.	1	1 100.0
1t)	*Brissett, N.E.	1	1 100.0
1t)	Felton, Buf.	1	1 100.0
1t)	Fitzpatrick, NY-J	1	
1t)	Forsett, Bal.	1	
1t)	Forte, NY-J	1	
1t)	*Janovich, Den.	1	
•	Prosch, Hou.	1	
1t)	Siemian, Den.	1	1 100.0
1t)	Yeldon, Jac.	1	
23t)	Gordon, S.D.	3	
23t)	L. Miller, Hou.	3	
	D. Williams, Pit.	3	
26t)	Dalton, Cin.	2	1 50.0
26t)	Gore, Ind.	2	1 50.0
26t)	Hill, Cin.	2	
	Olawale, Oak.	2	
26t)	West, Bal.	2	1 50.0
31)	*Henry, Ten.	3	1 33.3
32)	C. Anderson, Den.	4	1 25.0

AFC ,	/ LEADERS IN RECEPTIONS					
Rank	Player, Team	Rec	Yards	Avg	Long	TD
1)	Green, Cin.	32	468	14.6	54t	2
2)	Landry, Mia.	31	375	12.1	42t	_1
3)	Brown, Pit.	28	369	13.2	38t	4
4)	Crabtree, Oak.	26	308	11.8	31	4
5t)	Hilton, Ind.	25	336	13.4	63t	2
5t)	Sanders, Den.	25	293	11.7	41t	3
7)	S. Smith, Bal.	24	281	11.7	52t	1
8)	Enunwa, NY-J	23	243	10.6	34	1
9)	Kelce, K.C. (TE)	22	220	10.0	42	2
10t)	Thomas, Den.	21	332	15.8	55t	2
10t)	Benjamin, S.D.	21	277	13.2	45t	2
10t)	A. Robinson, Jac.	21	238	11.3	35	3
10t)	Pitta, Bal. (TE)	21	200	9.5	30	0
14t)	Cooper, Oak.	20	318	15.9	43	0
14t)	Maclin, K.C.	20	244	12.2	22	1
16t)	*Fuller, Hou.	19	323	17.0	53	2
16t)	Pryor, Cle.	19	290	15.3	44	1
16t)	Edelman, N.E.	19	196	10.3	23	0
16t)	Bernard, Cin. (RB)	19	165	8.7	25t	1
16t)	Murray, Ten. (RB)	19	156	8.2	22	2
21t)	Woods, Buf.	18	170	9.4	24	0
21t)	D. Johnson, Cle. (RB)	18	115	6.4	28	0
21t)	Yeldon, Jac. (RB)	18	97	5.4	16	0
24t)	Hopkins, Hou.	17	227	13.4	35	2
24t)	*Ferguson, Ind. (RB)	17	117	6.9	14	0
24t)	McCoy, Buf. (RB)	17	87	5.1	13	1

# AFC / RECEIVING YARDAGE LEADERS Rank Player, Team Yards Rec Avg Long TD

Rank	Player, Team	Yards	Rec	Avg	Long	$^{ m TD}$
1)	Green, Cin.	468	32	14.6	54t	2
2)	Landry, Mia.	375	31	12.1	42t	1
3)	Brown, Pit.	369	28	13.2	38t	4
4)	Hilton, Ind.	336	25	13.4	63t	2
5)	Thomas, Den.	332	21	15.8	55t	2
6)	*Fuller, Hou.	323	19	17.0	53	2
7)	Cooper, Oak.	318	20	15.9	43	0
8)	Crabtree, Oak.	308	26	11.8	31	4
9)	Sanders, Den.	293	25	11.7	41t	3
10)	Pryor, Cle.	290	19	15.3	44	1
11)	Coates, Pit.	282	13	21.7	53	0
12)	S. Smith, Bal.	281	24	11.7	52t	1
13)	Benjamin, S.D.	277	21	13.2	45t	2
14)	B. Marshall, NY-J	249	16	15.6	41	1
15)	Bennett, N.E. (TE)	247	15	16.5	58	1
16)	Maclin, K.C.	244	20	12.2	22	1
17)	Enunwa, NY-J	243	23	10.6	34	1
18)	Ty. Williams, S.D.	241	16	15.1	44t	1
19)	A. Robinson, Jac.	238	21	11.3	35	3
20)	Hopkins, Hou.	227	17	13.4	35	2
21)	Hurns, Jac.	226	15	15.1	42t	1
22)	Kelce, K.C. (TE)	220	22	10.0	42	2
23)	Dorsett, Ind.	215	9	23.9	64t	1
24)	Wallace, Bal.	210	14	15.0	66t	3
25)	LaFell, Cin.	208	13	16.0	49	0

WEEK 4 / THROUGH SUNDAY, OCTOBER 2, 2016

AFC /	THIRD-DOWN	RECEIVING	LEADERS
-------	------------	-----------	---------

Rank	Player, Team	Rec	Yards	Avg L	ong T	'D
1)	D. Johnson, Cle. (RB)	10	64	6.4	28	0
2)	Powell, NY-J (RB)	9	58	6.4	11	0
3t)	Ty. Williams, S.D.	8	169	21.1	44t	1
3t)	Brown, Pit.	8	126	15.8	26t	1
3t)	Cooper, Oak.	8	112	14.0	25	0
3t)	Hopkins, Hou.	8	80	10.0	16	0
3t)	Hilton, Ind.	8	79	9.9	17	1
8t)	*Fuller, Hou.	7	152	21.7	35	1
8t)	Landry, Mia.	7	94	13.4	33	0
8t)	Pitta, Bal. (TE)	7	78	11.1	30	0
8t)	A. Robinson, Jac.	7	75			0
8t)	Murray, Ten. (RB)	7	67	9.6	14	0
8t)	Bernard, Cin. (RB)	7	33	4.7	10	0
14t)	Coates, Pit.	6	127	21.2	44	0
14t)	Wallace, Bal.	6	118	19.7	66t	1
14t)	Pryor, Cle.	6	77	12.8	18	1
14t)	*Boyd, Cin.	6	59	9.8	16	0
14t)	Barnidge, Cle. (TE)	6	55	9.2	14	0
14t)	Juszczyk, Bal. (RB)	6	38	6.3	15	0
14t)	Yeldon, Jac. (RB)	6	36	6.0	11	0
21t)	B. Marshall, NY-J	5	86	17.2	41	0
21t)	Sanders, Den.	5	84	16.8	41t	1
21t)	Amendola, N.E.	5	78	15.6	32	1
21t)	Green, Cin.	5	56	11.2	19	0
21t)	Edelman, N.E.	5	51	10.2	19	0
21t)	D. Williams, Pit. (RB)	5	24	4.8	10	1
21t)	J. White, N.E. (RB)	5	19	3.8	7	0

AFC	/ LEADING SCORERS, NONKICKER	RS					
	Player, Team	TD R		Rec	Ret	X2	Pts
1)	Gordon, S.D. (RB)	6	6	0	0	0	36
2)	Murray, Ten. (RB)	5	3	2	0	0	30
3)	Crabtree, Oak. (WR)	4	0	4	0	1	26
	C. Anderson, Den. (RB)	4	3 4	1 0	0	0	24 24
	Blount, N.E. (RB)	4 4	0	4	0	0 0	24 24
	Brown, Pit. (WR) McCoy, Buf. (RB)	4	3	1	0	0	24
	D. Williams, Pit. (RB)	4	3	1	0	0	24
9)	-	3	0	3	0	1	20
	Crowell, Cle. (RB)	3	3	0	0	0	18
	Forte, NY-J (RB)	3	3	0	0	0	18
	*Fuller, Hou. (WR)	3	0	2	1	0	18
	Gore, Ind. (RB)	3	2	1	0	0	18
10t)	Hill, Cin. (RB)	3	3	0	0	0	18
10t)	Murray, Oak. (RB)	3	3	0	0	0	18
	Roberts, Oak. (WR)	3	0	3	0	0	18
	A. Robinson, Jac. (WR)	3	0	3	0	0	18
	Sanders, Den. (WR)	3	0	3	0	0	18
19)	, , ,	2	0	2	0	1	14
	Amendola, N.E. (WR)	2 2	0 0	2 2	0	0 0	12 12
	Benjamin, S.D. (WR) *C. Coleman, Cle. (WR)	2	0	2	0	0	12
-	Decker, NY-J (WR)	2	0	2	0	0	12
	Doyle, Ind. (TE)	2	0	2	0	0	12
	Flacco, Bal. (QB)	2	2	0	0	0	12
	Green, Cin. (WR)	2	0	2	0	0	12
	*Hill, K.C. (WR)	2	0	2	0	0	12
20t)	Hilton, Ind. (WR)	2	0	2	0	0	12
20t)	Hopkins, Hou. (WR)	2	0	2	0	0	12
20t)	James, Pit. (TE)	2	0	2	0	0	12
	Kelce, K.C. (TE)	2	0	2	0	0	12
	Pryor, Cle. (WR)	2	1	1	0	0	12
	Stills, Mia. (WR)	2	0	2	0	0	12
	Turbin, Ind. (RB)	2 1	2	0 1	0	0 1	12
	Allen, Ind. (TE) Wheaton, Pit. (WR)	1	0 0	1	0	1	8 8
336)	WITEACOII, PIC. (WK)	Τ.	U	_	U		O
AFC	/ LEADING SCORERS, KICKERS						
	/ LEADING SCORERS, KICKERS Player, Team	PAT	' ]	FG	Pct	Long	Pts
	Player, Team Nugent, Cin.	6/	6 12	/13	.923	47	Pts 42
Rank 1) 2)	Player, Team Nugent, Cin. Tucker, Bal.	6/ 5/	6 12. 5 11.	/13 /11 1	.923	47 53	42 38
Rank 1) 2) 3)	Player, Team Nugent, Cin. Tucker, Bal. Lambo, S.D.	6/ 5/ 13/1	6 12, 5 11, 4 8,	/13 /11 1 / 9	.923 .000 .889	47 53 47	42 38 37
Rank 1) 2) 3) 4)	Player, Team Nugent, Cin. Tucker, Bal. Lambo, S.D. Vinatieri, Ind.	6/ 5/ 13/1 10/1	6 12, 5 11, 4 8,	/13 /11 1 / 9 / 8 1	.923 .000 .889	47 53 47 53	42 38 37 34
Rank 1) 2) 3) 4)	Player, Team Nugent, Cin. Tucker, Bal. Lambo, S.D. Vinatieri, Ind. Novak, Hou.	6/ 5/ 13/1 10/1 6/	6 12, 5 11, 4 8, 0 8, 6 9,	/13 /11 1 / 9 / 8 1 /11	.923 .000 .889 .000	47 53 47 53 53	42 38 37 34 33
Rank 1) 2) 3) 4) 5) 6t)	Player, Team Nugent, Cin. Tucker, Bal. Lambo, S.D. Vinatieri, Ind. Novak, Hou. Folk, NY-J	6/ 5/ 13/1 10/1 6/ 7/	6 12, 5 11, 4 8, 0 8, 6 9, 8 8,	/13 /11 1 / 9 / 8 1 /11 / 9	.923 .000 .889 .000 .818	47 53 47 53 53 45	42 38 37 34 33 31
Rank 1) 2) 3) 4) 5) 6t)	Player, Team Nugent, Cin. Tucker, Bal. Lambo, S.D. Vinatieri, Ind. Novak, Hou. Folk, NY-J McManus, Den.	6/ 5/ 13/1 10/1 6/ 7/ 10/1	6 12, 5 11, 4 8, 0 8, 6 9, 8 8, 1 7,	/13 /11 1 / 9 / 8 1 /11 / 9 / 8	.923 .000 .889 .000 .818 .889	47 53 47 53 53 45 43	42 38 37 34 33 31 31
Rank 1) 2) 3) 4) 5) 6t) 6t) 8)	Player, Team Nugent, Cin. Tucker, Bal. Lambo, S.D. Vinatieri, Ind. Novak, Hou. Folk, NY-J McManus, Den. Myers, Jac.	6/ 5/ 13/1 10/1 6/ 7/ 10/1 9/	6 12, 5 11, 4 8, 0 8, 6 9, 8 8, 1 7, 9 7,	/13 /11 1 / 9 / 8 1 /11 / 9 / 8 / 9	.923 .000 .889 .000 .818 .889 .875	47 53 47 53 53 45 43 50	42 38 37 34 33 31 31 30
Rank 1) 2) 3) 4) 5) 6t) 6t) 8)	Player, Team Nugent, Cin. Tucker, Bal. Lambo, S.D. Vinatieri, Ind. Novak, Hou. Folk, NY-J McManus, Den. Myers, Jac. Santos, K.C.	6/ 5/ 13/1 10/1 6/ 7/ 10/1 9/ 8/	6 12, 5 11, 4 8, 0 8, 6 9, 8 8, 1 7, 9 7, 8 7,	/13 /11 1 / 9 / 8 1 /11 / 9 / 8 / 9 / 8	.923 .000 .889 .000 .818 .889 .875 .778	47 53 47 53 53 45 43 50 54	42 38 37 34 33 31 31 30 29
Rank 1) 2) 3) 4) 5) 6t) 6t) 8) 9) 10t)	Player, Team Nugent, Cin. Tucker, Bal. Lambo, S.D. Vinatieri, Ind. Novak, Hou. Folk, NY-J McManus, Den. Myers, Jac. Santos, K.C. Carpenter, Buf.	6/ 5/ 13/1 10/1 6/ 7/ 10/1 9/ 8/ 9/1	6 12,5 11,4 8,0 8,6 9,8 8,1 7,9 7,8 7,0 6,0	/13 /11 1 / 9 / 8 1 /11 / 9 / 8 / 9 / 8	.923 .000 .889 .000 .818 .889 .875 .778 .875	47 53 47 53 53 45 43 50 54 45	42 38 37 34 33 31 31 30 29 27
Rank 1) 2) 3) 4) 5) 6t) 6t) 8) 9) 10t) 10t)	Player, Team Nugent, Cin. Tucker, Bal. Lambo, S.D. Vinatieri, Ind. Novak, Hou. Folk, NY-J McManus, Den. Myers, Jac. Santos, K.C.	6/ 5/ 13/1 10/1 6/ 7/ 10/1 9/ 8/	6 12,5 11,4 8,0 8,6 9,7,9 7,8 7,0 6,9 6,9	/13	.923 .000 .889 .000 .818 .889 .875 .778	47 53 47 53 53 45 43 50 54 45 53	42 38 37 34 33 31 30 29 27 27
Rank 1) 2) 3) 4) 5) 6t) 6t) 8) 9) 10t) 10t)	Player, Team Nugent, Cin. Tucker, Bal. Lambo, S.D. Vinatieri, Ind. Novak, Hou. Folk, NY-J McManus, Den. Myers, Jac. Santos, K.C. Carpenter, Buf. Gostkowski, N.E.	6/ 5/ 13/1 10/1 6/ 7/ 10/1 9/ 8/ 9/1	6 12,5 11,4 8,0 8,6 9,7 7,8 7,9 7,8 7,3 3,3 3,3	/13	.923 .000 .889 .000 .818 .889 .875 .778 .875 .750	47 53 47 53 53 45 43 50 54 45 53 49	42 38 37 34 33 31 30 29 27 27
Rank 1) 2) 3) 4) 5) 6t) 6t) 8) 9) 10t) 10t) 12) 13t)	Player, Team Nugent, Cin. Tucker, Bal. Lambo, S.D. Vinatieri, Ind. Novak, Hou. Folk, NY-J McManus, Den. Myers, Jac. Santos, K.C. Carpenter, Buf. Gostkowski, N.E. Boswell, Pit.	6/ 5/ 13/1 10/1 6/ 7/ 10/1 9/ 8/ 9/1 9/1 13/1 11/1 5/	6 12, 5 11, 4 8, 0 8, 6 9, 8 8, 1 7, 9 7, 8 7, 0 6, 3 3, 1 3, 5 5, 5	/13 /11 1 / 9 / 8 1 //11 / 9 / 8 / 9 / 8 / 8 / 8 / 4 / 4	.923 .000 .889 .000 .818 .889 .875 .778 .750 .750 .750 .750	47 53 47 53 53 45 43 50 54 45 53 49 52 48	42 38 37 34 33 31 30 29 27 27 22 20
Rank 1) 2) 3) 4) 5) 6t) 6t) 8) 9) 10t) 12) 13t) 13t)	Player, Team Nugent, Cin. Tucker, Bal. Lambo, S.D. Vinatieri, Ind. Novak, Hou. Folk, NY-J McManus, Den. Myers, Jac. Santos, K.C. Carpenter, Buf. Gostkowski, N.E. Boswell, Pit. Janikowski, Oak. Succop, Ten. Parkey, Cle.	6/ 5/ 13/1 10/1 6/ 7/ 10/1 9/ 8/ 9/1 9/ 13/1 11/1 5/	6 12, 5 11, 4 8, 0 8, 6 9, 8 8, 1 7, 9 7, 8 7, 0 6, 3 3, 1 3, 5 5, 3 5, 5	/13	.923 .000 .889 .000 .818 .889 .875 .778 .875 .750 .750 .750 .750	47 53 47 53 53 45 43 50 54 45 53 49 52 <b>48</b>	42 38 37 34 33 31 30 29 27 27 22 20
Rank 1) 2) 3) 4) 5) 6t) 6t) 8) 9) 10t) 12) 13t) 13t) 15)	Player, Team Nugent, Cin. Tucker, Bal. Lambo, S.D. Vinatieri, Ind. Novak, Hou. Folk, NY-J McManus, Den. Myers, Jac. Santos, K.C. Carpenter, Buf. Gostkowski, N.E. Boswell, Pit. Janikowski, Oak. Succop, Ten. Parkey, Cle. Franks, Mia.	6/ 5/ 13/1 10/1 6/ 7/ 10/1 9/ 8/ 9/1 3/1 11/1 5/ 8/	6 12, 5 11, 4 8, 0 8, 6 9, 8 8, 1 7, 9 7, 8 7, 0 6, 3 3, 1 3, 5 5, 3 5, 8 3,	/13 /11 1 / 9 / 8 1 //11 / 9 / 8 / 8 / 8 / 4 / 6 / 8	.923 .000 .889 .000 .818 .889 .875 .778 .750 .750 .750 .750 .833 .625 .750	47 53 47 53 45 43 50 54 45 53 49 52 <b>48</b> 51 <b>41</b>	42 38 37 34 33 31 30 29 27 27 22 20 20
Rank 1) 2) 3) 4) 5) 6t) 6t) 8) 9) 10t) 12) 13t) 13t) 15)	Player, Team Nugent, Cin. Tucker, Bal. Lambo, S.D. Vinatieri, Ind. Novak, Hou. Folk, NY-J McManus, Den. Myers, Jac. Santos, K.C. Carpenter, Buf. Gostkowski, N.E. Boswell, Pit. Janikowski, Oak. Succop, Ten. Parkey, Cle.	6/ 5/ 13/1 10/1 6/ 7/ 10/1 9/ 8/ 9/1 13/1 11/1 5/ 8/	6 12, 5 11, 4 8, 0 8, 6 9, 8 8, 1 7, 9 7, 8 7, 0 6, 3 3, 1 3, 5 5, 3 5, 8 3,	/13 /11 1 / 9 / 8 1 //11 / 9 / 8 / 8 / 8 / 4 / 6 / 8	.923 .000 .889 .000 .818 .889 .875 .778 .875 .750 .750 .750 .750	47 53 47 53 53 45 43 50 54 45 53 49 52 <b>48</b>	42 38 37 34 33 31 30 29 27 27 22 20 20
Rank 1) 2) 3) 4) 5) 6t) 6t) 8) 9) 10t) 12) 13t) 15) 16)	Player, Team Nugent, Cin. Tucker, Bal. Lambo, S.D. Vinatieri, Ind. Novak, Hou. Folk, NY-J McManus, Den. Myers, Jac. Santos, K.C. Carpenter, Buf. Gostkowski, N.E. Boswell, Pit. Janikowski, Oak. Succop, Ten. Parkey, Cle. Franks, Mia. Murray, Cle.	6/ 5/ 13/1 10/1 6/ 7/ 10/1 9/ 8/ 9/1 3/1 11/1 5/ 8/	6 12, 5 11, 4 8, 0 8, 6 9, 8 8, 1 7, 9 7, 8 7, 0 6, 3 3, 1 3, 5 5, 3 5, 8 3,	/13 /11 1 / 9 / 8 1 //11 / 9 / 8 / 8 / 8 / 4 / 6 / 8	.923 .000 .889 .000 .818 .889 .875 .778 .750 .750 .750 .750 .833 .625 .750	47 53 47 53 45 43 50 54 45 53 49 52 <b>48</b> 51 <b>41</b>	42 38 37 34 33 31 30 29 27 27 22 20 20
Rank 1) 2) 3) 4) 5) 6t) 6t) 8) 10t) 12) 13t) 15) 16) 17)	Player, Team Nugent, Cin. Tucker, Bal. Lambo, S.D. Vinatieri, Ind. Novak, Hou. Folk, NY-J McManus, Den. Myers, Jac. Santos, K.C. Carpenter, Buf. Gostkowski, N.E. Boswell, Pit. Janikowski, Oak. Succop, Ten. Parkey, Cle. Franks, Mia. Murray, Cle.	6/ 5/ 13/1 10/1 6/ 7/ 10/1 9/ 8/ 9/1 3/1 11/1 <b>5/</b> 3/	6 12, 5 11, 4 8, 0 8, 6 9, 8 8, 1 7, 9 7, 8 7, 0 6, 9 6, 3 3, 1 3, 5 5, 3 8 3, 4 1,	/13 /11 1 / 9 / 8 1 //11 / 9 / 8 / 8 / 8 / 4 / 6 / 8	.923 .000 .889 .000 .818 .889 .875 .778 .750 .750 .750 .750 .833 .625 .750	47 53 47 53 45 43 50 54 45 53 49 52 <b>48</b> 51 <b>41</b>	42 38 37 34 33 31 30 29 27 27 22 20 20
Rank 1) 2) 3) 4) 5) 6t) 6t) 8) 10t) 12) 13t) 15) 16) 17)  AFC Rank	Player, Team Nugent, Cin. Tucker, Bal. Lambo, S.D. Vinatieri, Ind. Novak, Hou. Folk, NY-J McManus, Den. Myers, Jac. Santos, K.C. Carpenter, Buf. Gostkowski, N.E. Boswell, Pit. Janikowski, Oak. Succop, Ten. Parkey, Cle. Franks, Mia. Murray, Cle. / TOUCHBACKS ON KICKOFFS Player, Team	6/ 5/ 13/1 10/1 6/ 7/ 10/1 9/ 8/ 9/1 3/1 11/1 <b>5/</b> 3/ 8/	6 12 5 11 4 8 0 8 6 9 8 8 1 7 9 7 8 7 0 6 9 6 3 3 1 3 5 5 8 3 4 1	/13 /11 1 / 9 / 8 1 //11 / 9 / 8 / 8 / 8 / 4 / 6 / 8	.923 .000 .889 .000 .818 .889 .875 .778 .750 .750 .750 .750 .833 .625 .750	47 53 47 53 45 43 50 54 45 53 49 52 <b>48</b> 51 <b>41</b>	42 38 37 34 33 31 30 29 27 27 22 20 20
Rank 1) 2) 3) 4) 5) 6t) 6t) 8) 10t) 12) 13t) 15) 16) 17)	Player, Team Nugent, Cin. Tucker, Bal. Lambo, S.D. Vinatieri, Ind. Novak, Hou. Folk, NY-J McManus, Den. Myers, Jac. Santos, K.C. Carpenter, Buf. Gostkowski, N.E. Boswell, Pit. Janikowski, Oak. Succop, Ten. Parkey, Cle. Franks, Mia. Murray, Cle. / TOUCHBACKS ON KICKOFFS Player, Team Lambo, S.D.	6/ 5/ 13/1 10/1 6/ 7/ 10/1 9/ 8/ 9/1 3/1 11/1 <b>5/</b> 3/	6 12, 5 11, 4 8, 0 8, 6 9, 8 8, 1 7, 9 7, 8 7, 0 6, 9 6, 3 3, 1 3, 5 5, 3 8 3, 4 1,	/13 /11 1 / 9 / 8 1 //11 / 9 / 8 / 8 / 8 / 4 / 6 / 8	.923 .000 .889 .000 .818 .889 .875 .778 .750 .750 .750 .750 .833 .625 .750	47 53 47 53 45 43 50 54 45 53 49 52 <b>48</b> 51 <b>41</b>	42 38 37 34 33 31 30 29 27 27 22 20 20
Rank 1) 2) 3) 4) 5) 6t) 6t) 8) 10t) 12) 13t) 15) 16) 17)  AFC Rank 1)	Player, Team Nugent, Cin. Tucker, Bal. Lambo, S.D. Vinatieri, Ind. Novak, Hou. Folk, NY-J McManus, Den. Myers, Jac. Santos, K.C. Carpenter, Buf. Gostkowski, N.E. Boswell, Pit. Janikowski, Oak. Succop, Ten. Parkey, Cle. Franks, Mia. Murray, Cle. / TOUCHBACKS ON KICKOFFS Player, Team	6/ 5/ 13/1 10/1 6/ 7/ 10/1 9/ 8/ 9/1 3/1 11/1 <b>5/</b> 3/ 8/ 3/	6 12 5 11 4 8 0 8 6 9 8 8 1 7 9 7 8 7 0 6 9 6 3 3 1 3 5 5 3 5 8 3 4 1	/13 /11 1 / 9 / 8 1 //11 / 9 / 8 / 8 / 8 / 4 / 6 / 8	.923 .000 .889 .000 .818 .889 .875 .778 .750 .750 .750 .750 .833 .625 .750	47 53 47 53 45 43 50 54 45 53 49 52 <b>48</b> 51 <b>41</b>	42 38 37 34 33 31 30 29 27 27 22 20 20
Rank 1) 2) 3) 4) 5) 6t) 6t) 8) 9) 10t) 12) 13t) 15) 16) 17)  AFC Rank 1) 2) 3) 4t)	Player, Team Nugent, Cin. Tucker, Bal. Lambo, S.D. Vinatieri, Ind. Novak, Hou. Folk, NY-J McManus, Den. Myers, Jac. Santos, K.C. Carpenter, Buf. Gostkowski, N.E. Boswell, Pit. Janikowski, Oak. Succop, Ten. Parkey, Cle. Franks, Mia. Murray, Cle. / TOUCHBACKS ON KICKOFFS Player, Team Lambo, S.D. McManus, Den. McAfee, Ind. Boswell, Pit.	6/ 5/ 13/1 10/1 6/ 7/ 10/1 9/ 8/ 9/1 3/1 11/1 5/ 3/ 8/ 3/	6 12 5 11 4 8 0 8 6 9 8 8 1 7 9 7 8 7 0 6 9 6 3 3 1 3 5 5 8 3 4 1	/13 /11 1 / 9 / 8 1 //11 / 9 / 8 / 8 / 8 / 4 / 6	.923 .000 .889 .000 .818 .889 .875 .778 .750 .750 .750 .750 .833 .625 .750	47 53 47 53 45 43 50 54 45 53 49 52 <b>48</b> 51 <b>41</b>	42 38 37 34 33 31 30 29 27 27 22 20 20
Rank 1) 2) 3) 4) 5) 6t) 6t) 8) 9) 10t) 12) 13t) 15) 16) 17)  AFC Rank 1) 2) 3) 4t)	Player, Team Nugent, Cin. Tucker, Bal. Lambo, S.D. Vinatieri, Ind. Novak, Hou. Folk, NY-J McManus, Den. Myers, Jac. Santos, K.C. Carpenter, Buf. Gostkowski, N.E. Boswell, Pit. Janikowski, Oak. Succop, Ten. Parkey, Cle. Franks, Mia. Murray, Cle. / TOUCHBACKS ON KICKOFFS Player, Team Lambo, S.D. McManus, Den. McAfee, Ind.	6/ 5/ 13/1 10/1 6/ 7/ 10/1 9/ 8/ 9/1 11/1 5/ 3/ 8/ 3/ TB 20 17 16	6 12 5 11 4 8 0 8 6 9 8 8 1 7 9 7 8 7 0 6 9 6 3 3 3 5 5 5 8 3 4 1	/13 /11 1 / 9 / 8 1 //11 / 9 / 8 / 8 / 8 / 4 / 6	.923 .000 .889 .000 .818 .889 .875 .778 .750 .750 .750 .750 .833 .625 .750	47 53 47 53 45 43 50 54 45 53 49 52 <b>48</b> 51 <b>41</b>	42 38 37 34 33 31 30 29 27 27 22 20 20
Rank 1) 2) 3) 4) 5) 6t) 6t) 8) 9) 10t) 12) 13t) 15) 16) 17)  AFC Rank 1) 2) 3) 4t) 4t) 6t)	Player, Team Nugent, Cin. Tucker, Bal. Lambo, S.D. Vinatieri, Ind. Novak, Hou. Folk, NY-J McManus, Den. Myers, Jac. Santos, K.C. Carpenter, Buf. Gostkowski, N.E. Boswell, Pit. Janikowski, Oak. Succop, Ten. Parkey, Cle. Franks, Mia. Murray, Cle. / TOUCHBACKS ON KICKOFFS Player, Team Lambo, S.D. McManus, Den. McAfee, Ind. Boswell, Pit. Myers, Jac. Gostkowski, N.E.	6/ 5/ 13/1 10/1 6/ 7/ 10/1 9/ 8/ 9/1 13/1 11/1 5/ 3/ 8/ 3/ 17 16 14 14 11	6 12 5 11 4 8 0 8 6 9 8 8 1 7 9 7 8 7 0 6 9 6 3 3 3 5 5 5 8 3 4 1	/13 /11 1 / 9 / 8 1 //11 / 9 / 8 / 8 / 8 / 4 / 6	.923 .000 .889 .000 .818 .889 .875 .778 .750 .750 .750 .750 .833 .625 .750	47 53 47 53 45 43 50 54 45 53 49 52 <b>48</b> 51 <b>41</b>	42 38 37 34 33 31 30 29 27 27 22 20 20
Rank 1) 2) 3) 4) 5) 6t) 6t) 8) 9) 10t) 13t) 13t) 15) 16) 17)  AFC Rank 1) 2) 3) 4t) 4t) 6t) 6t)	Player, Team Nugent, Cin. Tucker, Bal. Lambo, S.D. Vinatieri, Ind. Novak, Hou. Folk, NY-J McManus, Den. Myers, Jac. Santos, K.C. Carpenter, Buf. Gostkowski, N.E. Boswell, Pit. Janikowski, Oak. Succop, Ten. Parkey, Cle. Franks, Mia. Murray, Cle. / TOUCHBACKS ON KICKOFFS Player, Team Lambo, S.D. McManus, Den. McAfee, Ind. Boswell, Pit. Myers, Jac. Gostkowski, N.E. Janikowski, Oak.	6/ 5/ 13/1 10/1 6/ 7/ 10/1 9/ 8/ 9/1 3/1 11/1 5/ 3/ 8/ 3/ 17 16 14 14 11 11	6 12 5 11 4 8 0 8 6 9 8 8 1 7 9 7 8 7 0 6 9 6 3 3 3 5 5 5 3 5 8 3	/13 /11 1 / 9 / 8 1 //11 / 9 / 8 / 8 / 8 / 4 / 6	.923 .000 .889 .000 .818 .889 .875 .778 .750 .750 .750 .750 .833 .625 .750	47 53 47 53 45 43 50 54 45 53 49 52 <b>48</b> 51 <b>41</b>	42 38 37 34 33 31 30 29 27 27 22 20 20
Rank 1) 2) 3) 4) 5) 6t) 6t) 8) 10t) 12) 13t) 15) 16) 17)  AFC Rank 1) 2) 3) 4t) 4t) 6t) 8t)	Player, Team Nugent, Cin. Tucker, Bal. Lambo, S.D. Vinatieri, Ind. Novak, Hou. Folk, NY-J McManus, Den. Myers, Jac. Santos, K.C. Carpenter, Buf. Gostkowski, N.E. Boswell, Pit. Janikowski, Oak. Succop, Ten. Parkey, Cle. Franks, Mia. Murray, Cle. / TOUCHBACKS ON KICKOFFS Player, Team Lambo, S.D. McManus, Den. McAfee, Ind. Boswell, Pit. Myers, Jac. Gostkowski, N.E. Janikowski, Oak. Nugent, Cin.	6/ 5/ 13/1 10/1 6/ 7/ 10/1 9/ 8/ 9/1 11/1 5/ 3/ 8/ 3/ TB 20 17 16 14 14 11 11	6 12 5 11 4 8 0 8 6 9 8 8 1 7 9 7 8 7 0 6 9 6 3 3 3 5 5 5 8 3 4 1	/13 /11 1 / 9 / 8 1 //11 / 9 / 8 / 8 / 8 / 4 / 6	.923 .000 .889 .000 .818 .889 .875 .778 .750 .750 .750 .750 .833 .625 .750	47 53 47 53 45 43 50 54 45 53 49 52 <b>48</b> 51 <b>41</b>	42 38 37 34 33 31 30 29 27 27 22 20 20
Rank 1) 2) 3) 4) 5) 6t) 6t) 8) 10t) 13t) 15) 17)  AFC Rank 1) 2) 3) 4t) 4t) 6t) 8t)	Player, Team Nugent, Cin. Tucker, Bal. Lambo, S.D. Vinatieri, Ind. Novak, Hou. Folk, NY-J McManus, Den. Myers, Jac. Santos, K.C. Carpenter, Buf. Gostkowski, N.E. Boswell, Pit. Janikowski, Oak. Succop, Ten. Parkey, Cle. Franks, Mia. Murray, Cle. / TOUCHBACKS ON KICKOFFS Player, Team Lambo, S.D. McManus, Den. McAfee, Ind. Boswell, Pit. Myers, Jac. Gostkowski, N.E. Janikowski, Oak. Nugent, Cin. Succop, Ten.	6/ 5/ 13/1 10/1 6/ 7/ 10/1 9/ 8/ 9/1 11/1 5/ 3/ 8/ 3/ TB 20 17 16 14 14 11 11 10 10	6 12 5 11 4 8 0 8 6 9 8 8 1 7 9 7 8 7 0 6 9 6 3 3 3 5 5 5 8 3 4 1	/13 /11 1 / 9 / 8 1 //11 / 9 / 8 / 8 / 8 / 4 / 6	.923 .000 .889 .000 .818 .889 .875 .778 .750 .750 .750 .750 .833 .625 .750	47 53 47 53 45 43 50 54 45 53 49 52 <b>48</b> 51 <b>41</b>	42 38 37 34 33 31 30 29 27 27 22 20 20
Rank 1) 2) 3) 4) 5) 6t) 6t) 8) 10t) 13t) 15) 15) 17)  AFC Rank 1) 2) 3) 4t) 4t) 6t) 8t) 8t)	Player, Team Nugent, Cin. Tucker, Bal. Lambo, S.D. Vinatieri, Ind. Novak, Hou. Folk, NY-J McManus, Den. Myers, Jac. Santos, K.C. Carpenter, Buf. Gostkowski, N.E. Boswell, Pit. Janikowski, Oak. Succop, Ten. Parkey, Cle. Franks, Mia. Murray, Cle. / TOUCHBACKS ON KICKOFFS Player, Team Lambo, S.D. McManus, Den. McAfee, Ind. Boswell, Pit. Myers, Jac. Gostkowski, N.E. Janikowski, Oak. Nugent, Cin. Succop, Ten. Tucker, Bal.	6/ 5/ 13/1 10/1 6/ 7/ 10/1 9/ 8/ 9/1 3/1 11/1 5/ 3/ 8/ 3/ 11/1 11/1 10 10 10	6 12 5 11 4 8 0 8 6 9 8 8 1 7 9 7 8 7 0 6 9 6 3 3 3 5 5 5 8 3 4 1	/13 /11 1 / 9 / 8 1 //11 / 9 / 8 / 8 / 8 / 4 / 6	.923 .000 .889 .000 .818 .889 .875 .778 .750 .750 .750 .750 .833 .625 .750	47 53 47 53 45 43 50 54 45 53 49 52 <b>48</b> 51 <b>41</b>	42 38 37 34 33 31 30 29 27 27 22 20 20
Rank 1) 2) 3) 4) 5) 6t) 6t) 8) 10t) 13t) 15) 16) 17)  AFC Rank 1) 2) 3) 4t) 4t) 6t) 8t) 8t) 11t)	Player, Team Nugent, Cin. Tucker, Bal. Lambo, S.D. Vinatieri, Ind. Novak, Hou. Folk, NY-J McManus, Den. Myers, Jac. Santos, K.C. Carpenter, Buf. Gostkowski, N.E. Boswell, Pit. Janikowski, Oak. Succop, Ten. Parkey, Cle. Franks, Mia. Murray, Cle. / TOUCHBACKS ON KICKOFFS Player, Team Lambo, S.D. McManus, Den. McAfee, Ind. Boswell, Pit. Myers, Jac. Gostkowski, N.E. Janikowski, Oak. Nugent, Cin. Succop, Ten. Tucker, Bal. Franks, Mia.	6/ 5/ 13/1 10/1 6/ 7/ 10/1 9/ 8/ 9/1 3/ 8/ 3/ 8/ 3/ 11/1 11/1 10 10 10	6 12 5 11 4 8 0 8 6 9 8 8 1 7 9 7 8 7 0 6 9 6 3 3 3 5 5 5 8 3 4 1	/13 /11 1 / 9 / 8 1 //11 / 9 / 8 / 8 / 8 / 4 / 6	.923 .000 .889 .000 .818 .889 .875 .778 .750 .750 .750 .750 .833 .625 .750	47 53 47 53 45 43 50 54 45 53 49 52 <b>48</b> 51 <b>41</b>	42 38 37 34 33 31 30 29 27 27 22 20 20
Rank 1) 2) 3) 4) 5) 6t) 6t) 8) 10t) 13t) 13t) 15) 16) 17)  AFC Rank 1) 2) 3) 4t) 4t) 6t) 8t) 8t) 11t)	Player, Team Nugent, Cin. Tucker, Bal. Lambo, S.D. Vinatieri, Ind. Novak, Hou. Folk, NY-J McManus, Den. Myers, Jac. Santos, K.C. Carpenter, Buf. Gostkowski, N.E. Boswell, Pit. Janikowski, Oak. Succop, Ten. Parkey, Cle. Franks, Mia. Murray, Cle. / TOUCHBACKS ON KICKOFFS Player, Team Lambo, S.D. McManus, Den. McAfee, Ind. Boswell, Pit. Myers, Jac. Gostkowski, N.E. Janikowski, Oak. Nugent, Cin. Succop, Ten. Tucker, Bal. Franks, Mia. Parkey, Cle.	6/ 5/ 13/1 10/1 6/ 7/ 10/1 9/ 8/ 9/1 3/ 8/ 3/ 8/ 3/ 11/1 11,1 10 10 10 9	6 12 5 11 4 8 0 8 6 9 8 8 1 7 9 7 8 7 0 6 9 6 3 3 3 5 5 5 8 3 4 1	/13 /11 1 / 9 / 8 1 //11 / 9 / 8 / 8 / 8 / 4 / 6	.923 .000 .889 .000 .818 .889 .875 .778 .750 .750 .750 .750 .833 .625 .750	47 53 47 53 45 43 50 54 45 53 49 52 <b>48</b> 51 <b>41</b>	42 38 37 34 33 31 30 29 27 27 22 20 20
Rank 1) 2) 3) 4) 5) 6t) 6t) 8) 10t) 13t) 15) 16) 17)  AFC Rank 1) 2) 3) 4t) 4t) 6t) 8t) 8t) 11t) 11t)	Player, Team Nugent, Cin. Tucker, Bal. Lambo, S.D. Vinatieri, Ind. Novak, Hou. Folk, NY-J McManus, Den. Myers, Jac. Santos, K.C. Carpenter, Buf. Gostkowski, N.E. Boswell, Pit. Janikowski, Oak. Succop, Ten. Parkey, Cle. Franks, Mia. Murray, Cle.  / TOUCHBACKS ON KICKOFFS Player, Team Lambo, S.D. McManus, Den. McAfee, Ind. Boswell, Pit. Myers, Jac. Gostkowski, N.E. Janikowski, Oak. Nugent, Cin. Succop, Ten. Tucker, Bal. Franks, Mia. Parkey, Cle. Santos, K.C.	6/ 5/ 13/1 10/1 6/ 7/ 10/1 9/ 8/ 9/1 3/ 3/ 3/ 3/ 3/ 3/ 11/1 5/ 16 14 11 10 10 9 9 9	6 12 5 11 4 8 0 8 6 9 8 8 1 7 9 7 8 7 0 6 9 6 3 3 1 3 5 5 3 8 3	/13 /11 1 / 9 / 8 1 //11 / 9 / 8 / 8 / 8 / 4 / 6	.923 .000 .889 .000 .818 .889 .875 .778 .750 .750 .750 .750 .833 .625 .750	47 53 47 53 45 43 50 54 45 53 49 52 <b>48</b> 51 <b>41</b>	42 38 37 34 33 31 30 29 27 27 22 20 20
Rank 1) 2) 3) 4) 5) 6t) 8) 9) 10t) 13t) 15) 16) 17)  AFC Rank 1) 2) 3) 4t) 6t) 6t) 8t) 8t) 11t) 11t) 11t) 14)	Player, Team Nugent, Cin. Tucker, Bal. Lambo, S.D. Vinatieri, Ind. Novak, Hou. Folk, NY-J McManus, Den. Myers, Jac. Santos, K.C. Carpenter, Buf. Gostkowski, N.E. Boswell, Pit. Janikowski, Oak. Succop, Ten. Parkey, Cle. Franks, Mia. Murray, Cle.  / TOUCHBACKS ON KICKOFFS Player, Team Lambo, S.D. McManus, Den. McAfee, Ind. Boswell, Pit. Myers, Jac. Gostkowski, N.E. Janikowski, Oak. Nugent, Cin. Succop, Ten. Tucker, Bal. Franks, Mia. Parkey, Cle. Santos, K.C. Folk, NY-J	6/ 5/ 13/1 10/1 6/ 7/ 10/1 9/ 8/ 9/1 3/ 8/ 3/ 8/ 3/ 11/1 11,1 10 10 10 9	6 12 5 11 4 8 0 8 6 9 8 8 1 7 9 7 8 7 0 6 9 6 3 3 1 3 5 5 3 5	/13 /11 1 / 9 / 8 1 //11 / 9 / 8 / 8 / 8 / 4 / 6	.923 .000 .889 .000 .818 .889 .875 .778 .750 .750 .750 .750 .833 .625 .750	47 53 47 53 45 43 50 54 45 53 49 52 <b>48</b> 51 <b>41</b>	42 38 37 34 33 31 30 29 27 27 22 20 20
Rank 1) 2) 3) 4) 5) 6t) 8) 9) 10t) 13t) 15) 16) 17)  AFC Rank 1) 2) 3) 4t) 6t) 8t) 8t) 11t) 11t) 11t) 115)	Player, Team Nugent, Cin. Tucker, Bal. Lambo, S.D. Vinatieri, Ind. Novak, Hou. Folk, NY-J McManus, Den. Myers, Jac. Santos, K.C. Carpenter, Buf. Gostkowski, N.E. Boswell, Pit. Janikowski, Oak. Succop, Ten. Parkey, Cle. Franks, Mia. Murray, Cle.  / TOUCHBACKS ON KICKOFFS Player, Team Lambo, S.D. McManus, Den. McAfee, Ind. Boswell, Pit. Myers, Jac. Gostkowski, N.E. Janikowski, Oak. Nugent, Cin. Succop, Ten. Tucker, Bal. Franks, Mia. Parkey, Cle. Santos, K.C.	6/ 5/ 13/1 10/1 6/ 7/ 10/1 9/ 8/ 9/1 3/ 3/ 3/ 3/ 3/ 11/1 5/ 16 14 11 10 10 9 9 9 7	6 12 5 11 4 8 0 8 6 9 8 8 1 7 9 7 0 6 9 6 3 3 1 3 5 5 8 3 4 1	/13 /11 1 / 9 / 8 1 //11 / 9 / 8 / 8 / 8 / 4 / 6	.923 .000 .889 .000 .818 .889 .875 .778 .750 .750 .750 .750 .833 .625 .750	47 53 47 53 45 43 50 54 45 53 49 52 <b>48</b> 51 <b>41</b>	42 38 37 34 33 31 30 29 27 27 22 20 20
Rank 1) 2) 3) 4) 5) 6t) 8) 9) 10t) 13t) 15) 16) 17)  AFC Rank 1) 2) 3) 4t) 6t) 8t) 8t) 11t) 11t) 14) 15) 16t)	Player, Team Nugent, Cin. Tucker, Bal. Lambo, S.D. Vinatieri, Ind. Novak, Hou. Folk, NY-J McManus, Den. Myers, Jac. Santos, K.C. Carpenter, Buf. Gostkowski, N.E. Boswell, Pit. Janikowski, Oak. Succop, Ten. Parkey, Cle. Franks, Mia. Murray, Cle. / TOUCHBACKS ON KICKOFFS Player, Team Lambo, S.D. McManus, Den. McAfee, Ind. Boswell, Pit. Myers, Jac. Gostkowski, N.E. Janikowski, Oak. Nugent, Cin. Succop, Ten. Tucker, Bal. Franks, Mia. Parkey, Cle. Santos, K.C. Folk, NY-J Gay, Buf.	6/ 5/ 13/1 10/1 6/ 7/ 10/1 9/ 8/ 9/1 3/ 8/ 3/ 3/ 3/ TB 20 17 16 14 11 11 10 10 9 9 9	6 12 5 11 4 8 0 8 6 9 8 8 1 7 9 7 8 7 0 6 9 6 3 3 3 5 5 5 8 3	/13 /11 1 / 9 / 8 1 //11 / 9 / 8 / 8 / 8 / 4 / 6	.923 .000 .889 .000 .818 .889 .875 .778 .750 .750 .750 .750 .833 .625 .750	47 53 47 53 45 43 50 54 45 53 49 52 <b>48</b> 51 <b>41</b>	42 38 37 34 33 31 30 29 27 27 22 20 20
Rank 1) 2) 3) 4) 5) 6t) 8) 9) 10t) 13t) 15) 16) 17)  AFC Rank 1) 2) 3) 4t) 6t) 8t) 8t) 11t) 11t) 14) 15) 16t)	Player, Team Nugent, Cin. Tucker, Bal. Lambo, S.D. Vinatieri, Ind. Novak, Hou. Folk, NY-J McManus, Den. Myers, Jac. Santos, K.C. Carpenter, Buf. Gostkowski, N.E. Boswell, Pit. Janikowski, Oak. Succop, Ten. Parkey, Cle. Franks, Mia. Murray, Cle.  / TOUCHBACKS ON KICKOFFS Player, Team Lambo, S.D. McManus, Den. McAfee, Ind. Boswell, Pit. Myers, Jac. Gostkowski, N.E. Janikowski, Oak. Nugent, Cin. Succop, Ten. Tucker, Bal. Franks, Mia. Parkey, Cle. Santos, K.C. Folk, NY-J Gay, Buf. Carpenter, Buf.	6/ 5/ 13/1 10/1 6/ 7/ 10/1 9/ 8/ 9/1 3/1 11/1 5/ 3/ 8/ 3/ 17 16 14 14 11 11 10 10 9 9 9 7 5 4	6 12 5 11 4 8 0 8 6 9 8 8 1 7 9 7 8 7 0 6 9 6 3 3 3 5 5 5 8 3 4 1	/13 /11 1 / 9 / 8 1 //11 / 9 / 8 / 8 / 8 / 4 / 6	.923 .000 .889 .000 .818 .889 .875 .778 .750 .750 .750 .750 .833 .625 .750	47 53 47 53 45 43 50 54 45 53 49 52 <b>48</b> 51 <b>41</b>	42 38 37 34 33 31 30 29 27 27 22 20 20

# AFC / MOST YARDS FROM SCRIMMAGE

		Total			Rus	Rushing			Receiving		
Rank	Player, Team	Yards	Att+Rec	Avg	Yards	Att	Avg	Yards	Rec	Avg	
1)	Murray, Ten. (RB)	496	85	5.8	340	66	5.2	156	19	8.2	
2)	Ware, K.C. (RB)	483	65	7.4	284	54	5.3	199	11	18.1	
3)	Green, Cin. (WR)	468	32	14.6	0	0		468	32	14.6	
4)	Crowell, Cle. (RB)	439	66	6.7	386	60	6.4	53	6	8.8	
5)	L. Miller, Hou. (RB)	429	106	4.0	351	93	3.8	78	13	6.0	
6)	Landry, Mia. (WR)	391	33	11.8	16	2	8.0	375	31	12.1	
7)	McCoy, Buf. (RB)	384	84	4.6	297	67	4.4	87	17	5.1	
8)	Forte, NY-J (RB)	371	92	4.0	288	81	3.6	83	11	7.5	
9)	Brown, Pit. (WR)	369	28	13.2	0	0		369	28	13.2	
10t)	Blount, N.E. (RB)	356	91	3.9	352	88	4.0	4	3	1.3	
10t)	D. Williams, Pit. (RB)	356	85	4.2	265	70	3.8	91	15	6.1	
12)	Hilton, Ind. (WR)	336	25	13.4	0	0		336	25	13.4	
13)	Gordon, S.D. (RB)	334	86	3.9	230	73	3.2	104	13	8.0	
14)	Thomas, Den. (WR)	332	21	15.8	0	0		332	21	15.8	
15)	C. Anderson, Den. (RB)	325	82	4.0	252	73	3.5	73	9	8.1	
16)	*Fuller, Hou. (WR)	323	19	17.0	0	0		323	19	17.0	
17)	Gore, Ind. (RB)	319	77	4.1	253	64	4.0	66	13	5.1	
18)	Cooper, Oak. (WR)	318	20	15.9	0	0		318	20	15.9	
19)	Crabtree, Oak. (WR)	308	26	11.8	0	0		308	26	11.8	
20)	Pryor, Cle. (WR)	305	24	12.7	15	5	3.0	290	19	15.3	

# AFC / LEADERS IN FIRST DOWNS

Rank	Player, Team	Rush	Rec	Tot
1)	Murray, Ten. (RB)	16	9	25
2)	Gordon, S.D. (RB)	18	5	23
3)	Crabtree, Oak. (WR)	0	21	21
4t)	Crowell, Cle. (RB)	17	3	20
4t)	McCoy, Buf. (RB)	15	5	20
4t)	Ware, K.C. (RB)	13	7	20
7t)	Brown, Pit. (WR)	0	19	19
7t)	D. Williams, Pit. (RB)	15	4	19
9t)	Blount, N.E. (RB)	18	0	18
9t)	Forte, NY-J (RB)	14	4	18
9t)	Green, Cin. (WR)	0	18	18
12t)	Landry, Mia. (WR)	1	16	17
12t)	L. Miller, Hou. (RB)	15	2	17
12t)	Pryor, Cle. (WR)	2	15	17
12t)	Sanders, Den. (WR)	0	17	17
16t)	Gore, Ind. (RB)	13	3	16
16t)	A. Robinson, Jac. (WR)	0	16	16
18t)	C. Anderson, Den. (RB)	11	4	15
18t)	Enunwa, NY-J (WR)	0	15	15
18t)	*Fuller, Hou. (WR)	0	15	15
18t)	Hilton, Ind. (WR)	0	15	15

# AFC / LEADING PUNTERS

Arc	/ DEADING FUNIERS												
										Opp	Ret	In	Net
Rank	Player, Team	No	Yards	Lg	Avg	TB	Blk	Dwn	OB	Ret	Yds	20	Avg
1)	King, Oak.	23	1150	72	50.0	3	0	3	5	8	136	11	41.5
2)	Kern, Ten.	19	941	71	49.5	2	0	1	1	11	164	6	38.8
3)	McAfee, Ind.	14	691	72	49.4	3	0	1	4	6	37	5	42.4
4)	Lechler, Hou.	19	936	62	49.3	1	0	1	2	14	163	7	39.6
5)	Darr, Mia.	24	1163	66	48.5	2	0	0	2	10	96	10	42.8
6)	Nortman, Jac.	17	822	78	48.4	2	0	6	1	5	39	7	43.7
7)	Berry, Pit.	18	861	63	47.8	1	0	1	4	8	72	7	42.7
8)	Koch, Bal.	18	854	60	47.4	1	0	0	3	12	175	4	36.6
9)	Colquitt, Cle.	16	755	59	47.2	1	0	2	2	7	94	4	40.1
10)	*Dixon, Den.	17	799	57	47.0	2	0	4	1	7	53	6	41.5
11)	Huber, Cin.	21	966	58	46.0	1	0	1	3	11	80	8	41.2
12)	Allen, N.E.	19	863	58	45.4	0	0	5	1	4	26	10	44.1
13)	*Edwards, NY-J	12	524	54	43.7	0	0	1	1	7	66	6	38.2
14)	Colquitt, K.C.	21	911	58	43.4	2	0	4	1	8	36	9	39.8
15)	Schmidt, Buf.	19	772	50	40.6	1	0	2	5	7	17	5	38.7
16)	*Kaser, S.D.	16	648	56	40.5	0	0	1	2	9	56	3	37.0

# AFC / LEADING PUNTERS, NET AVERAGE

										Opp	Ret	In	Net
Rank	Player, Team	No	Yards	Lg	Avg	TB	Blk	Dwn	OB	Ret	Yds	20	Avg
1)	Allen, N.E.	19	863	58	45.4	0	0	5	1	4	26	10	44.1
2)	Nortman, Jac.	17	822	78	48.4	2	0	6	1	5	39	7	43.7
3)	Darr, Mia.	24	1163	66	48.5	2	0	0	2	10	96	10	42.8
4)	Berry, Pit.	18	861	63	47.8	1	0	1	4	8	72	7	42.7
5)	McAfee, Ind.	14	691	72	49.4	3	0	1	4	6	37	5	42.4
6)	*Dixon, Den.	17	799	57	47.0	2	0	4	1	7	53	6	41.5
7)	King, Oak.	23	1150	72	50.0	3	0	3	5	8	136	11	41.5
8)	Huber, Cin.	21	966	58	46.0	1	0	1	3	11	80	8	41.2
9)	Colquitt, Cle.	16	755	59	47.2	1	0	2	2	7	94	4	40.1
10)	Colquitt, K.C.	21	911	58	43.4	2	0	4	1	8	36	9	39.8
11)	Lechler, Hou.	19	936	62	49.3	1	0	1	2	14	163	7	39.6
12)	Kern, Ten.	19	941	71	49.5	2	0	1	1	11	164	6	38.8
13)	Schmidt, Buf.	19	772	50	40.6	1	0	2	5	7	17	5	38.7
14)	*Edwards, NY-J	12	524	54	43.7	0	0	1	1	7	66	6	38.2
15)	*Kaser, S.D.	16	648	56	40.5	0	0	1	2	9	56	3	37.0
16)	Koch, Bal.	18	854	60	47.4	1	0	0	3	12	175	4	36.6

# AFC / PUNT RETURN LEADERS

Rank	Player, Team	Ret	FC	Yards	Avg	Long	TD
1)	*Richard, Oak.	8	1	116	14.5	47	0
2)	*Hill, K.C.	11	0	147	13.4	32	0
3)	Tate, Buf.	7	3	86	12.3	31	0
4)	Norwood, Den.	7	5	75	10.7	15	0
5)	Greene, Jac.	10	2	86	8.6	42	0
6)	Mariani, Ten.	7	5	60	8.6	17	0
7)	Hester, Bal.	8	7	65	8.1	20	0
8)	Benjamin, S.D.	8	0	59	7.4	18	0
9)	*Erickson, Cin.	6	6	42	7.0	15	0
10)	Amendola, N.E.	8	3	55	6.9	19	0
11)	*Ervin, Hou.	9	12	58	6.4	16	0
12)	Bray, Ind.	5	5	31	6.2	14	0
13)	*Grant, Mia.	6	0	29	4.8	11	0

# AFC / KICKOFF RETURN LEADERS

Player, Team	Ret	Yards	Avg	Long	$^{\mathrm{TD}}$
Hester, Bal.	8	240	30.0	60	0
Bray, Ind.	5	129	25.8	39	0
*J. Marshall, NY-J	9	231	25.7	65	0
Tate, Buf.	6	145	24.2	45	0
Mariani, Ten.	10	236	23.6	33	0
	7	158	22.6	33	0
*Ervin, Hou.	8	173	21.6	28	0
Grant, Jac.	12	256	21.3	32	0
Davis, K.C.	6	126	21.0	30	0
Jones, Oak.	6	86	14.3	21	0
	Hester, Bal. Bray, Ind. *J. Marshall, NY-J Tate, Buf. Mariani, Ten. *Hill, K.C. *Ervin, Hou. Grant, Jac. Davis, K.C.	Hester, Bal.       8         Bray, Ind.       5         *J. Marshall, NY-J       9         Tate, Buf.       6         Mariani, Ten.       10         *Hill, K.C.       7         *Ervin, Hou.       8         Grant, Jac.       12         Davis, K.C.       6	Hester, Bal.       8       240         Bray, Ind.       5       129         *J. Marshall, NY-J       9       231         Tate, Buf.       6       145         Mariani, Ten.       10       236         *Hill, K.C.       7       158         *Ervin, Hou.       8       173         Grant, Jac.       12       256         Davis, K.C.       6       126	Hester, Bal.       8       240       30.0         Bray, Ind.       5       129       25.8         *J. Marshall, NY-J       9       231       25.7         Tate, Buf.       6       145       24.2         Mariani, Ten.       10       236       23.6         *Hill, K.C.       7       158       22.6         *Ervin, Hou.       8       173       21.6         Grant, Jac.       12       256       21.3         Davis, K.C.       6       126       21.0	Hester, Bal.       8       240 30.0 60         Bray, Ind.       5       129 25.8 39         *J. Marshall, NY-J       9       231 25.7 65         Tate, Buf.       6       145 24.2 45         Mariani, Ten.       10       236 23.6 33         *Hill, K.C.       7       158 22.6 33         *Ervin, Hou.       8       173 21.6 28         Grant, Jac.       12       256 21.3 32         Davis, K.C.       6       126 21.0 30

AFC .	/ LEADERS IN INTERCEPTIONS					
	Player, Team	Int	Yards	Avg	Long	TD
1)		4		11.8		0
2t)	Talib, Den.	3	86	28.7	46t	1
	Hayward, S.D.	3		16.7		
	Gilmore, Buf.	2		24.0		0
	Collins, N.E.	2	31	15.5	18	
4t)	Taylor, Cle.	2		13.0		0
4t)	M. Williams, NY-J	2		7.0		0
	Haden, Cle.	2	9			0
	Cox, Ten.	2		1.5		0
4t)	-	2	0		0	0
-	Johnson, K.C.	1		55.0		1
	Gipson, Jac.	1		30.0		0
	*Boddy-Calhoun, Cle.	1				
		1		27.0		1
	Phillips, S.D.			22.0		0
	J. Jones, Pit.	1		20.0		0
	Butler, Ind.	1	19	19.0	19	0
	Hal, Hou.	1	12	12.0	12	0
	Nelson, Oak.	1		12.0		
	Lewis-Harris, Cin.	1		11.0		
11t)	Abdul-Quddus, Mia.	1	9	9.0	9	0
11t)	*Ngakoue, Jac.	1	9	9.0	9	0
11t)	Mager, S.D.	1	8	8.0	8	0
11t)	Orr, Bal.	1	8	8.0	8	0
11t)	Demps, Hou.	1	6	6.0	6	0
	McCourty, Ten.	1	6	6.0	6	0
	*Young, Bal.	1	6		6	0
	Jones, Cin.	1	2	2.0	2	0
11t)	*Parks, Den.	1	1	1.0	1	0
11t)	Amerson, Oak.	1	0	0.0	0	0
11t)	Berry, K.C.	1	0	0.0	0	0
11t)	Graham, Buf.	1	0	0.0	0	0
11t)	Harmon, N.E.	1	0	0.0	0	0
11t)	Harris, Den.	1	0	0.0	0	0
11t)	Harrison, Pit.	1	0	0.0	0	0
11t)	Kirkpatrick, Cin.	1	0	0.0	0	0
	Posluszny, Jac.	1	0	0.0	0	0
11t)	Shaw, Cin.	1	0	0.0	0	0
11t)		1	0	0.0	0	0
11t)		1	0	0.0	0	0
-	Sorensen, K.C.	1	0	0.0	0	0
	Verrett, S.D.	1	0	0.0	0	0
	Weddle, Bal.	1	0	0.0	0	0
	White, Buf.	1	0	0.0	0	0
	*White, K.C.	1	0	0.0	0	0
	Williamson, Ten.	1	0	0.0	0	0
<b>11</b> ()	WIIIIAMBOII, ICII.		U	0.0	U	J

# AFC / LEADERS IN SACKS

Rank	Player, Team	Sacks
1)	Miller, Den. (LB)	5.5
2t)	Alexander, Buf. (LB)	4.0
2t)	Hughes, Buf. (LB)	4.0
2t)	Orakpo, Ten. (LB)	4.0
2t)	Walden, Ind. (LB)	4.0
2t)	L. Williams, NY-J (DT)	4.0
2t)	Wolfe, Den. (DE)	4.0
8t)	Clarke, Cin. (DE)	3.0
8t)	Dunlap, Cin. (DE)	3.0
8t)	Heyward, Pit. (DE)	3.0
8t)	Ingram, S.D. (LB)	3.0
8t)	Jernigan, Bal. (DE)	3.0
8t)	*Ngakoue, Jac. (DE)	3.0
8t)	Ray, Den. (LB)	3.0
8t)	Sheard, N.E. (DE)	3.0
8t)	Suggs, Bal. (LB)	3.0
17t)	Atkins, Cin. (DT)	2.5
17t)	Simon, Hou. (LB)	2.5
<u>17t)</u>	Suh, Mia. (DT)	2.5
20t)	Attaochu, S.D. (LB)	2.0
20t)	Clowney, Hou. (DE)	2.0
20t)	Fowler, Jac. (DE)	2.0
20t)	Irvin, Oak. (LB)	2.0
20t)	C. Johnson, Cle. (DE)	2.0
20t)	McKinney, Hou. (LB)	2.0
20t)	McLendon, NY-J (DT)	2.0
20t)	Mercilus, Hou. (LB)	2.0
20t)	Ware, Den. (LB)	2.0

# AFC / DEFENSIVE FUMBLE RECOVERIES

AFC ,	/ DEFENSIVE FUMBLE F	RECOVERTES				
Rank	Player, Team	Ret	Yards	Avg	Long	TD
1t)	Alonso, Mia.	2	2	1.0	2	0
1t)	P. Brown, Buf.	2	0	0.0	0	0
3t)	Reid, S.D.	1	61	61.0	61t	1
3t)	Johnson, Hou.	1	53	53.0	53	0
3t)	A. Williams, Buf.	1	53	53.0	53t	1
3t)	Robey, Buf.	1	36	36.0	36t	1
3t)	D. Harris, K.C.	1	27	27.0	27t	1
3t)	Golden, Pit.	1	21	21.0	21	0
3t)	Ray, Den.	1	15	15.0	15t	1
3t)	Mercilus, Hou.	1	5	5.0	5	0
3t)	Winn, Den.	1	4	4.0	4	0
3t)	Heyward, Pit.	1	1	1.0	1	0
3t)	Adams, Ind.	1	0		0	0
3t)	Autry, Oak.	1	0	0.0	0	0
3t)	Cockrell, Pit.	1	0	0.0	0	0
3t)	Cyprien, Jac.	1	0	0.0	0	0
3t)	Dansby, Cin.	1	0	0.0	0	0
3t)	Flowers, N.E.	1	0	0.0	0	0
3t)	Harmon, N.E.	1	0	0.0	0	0
	D. Jackson, Ind.	1	0	0.0	0	0
3t)	J. Jones, Mia.	1	0	0.0	0	0
3t)	Keo, Den.	1	0	0.0	0	0
3t)	Langford, Ind.	1	0	0.0	0	0
3t)	Lemonier, Cle.	1	0	0.0	0	0
3t)	Liuget, S.D.	1	0	0.0	0	0
3t)	Long, N.E.	1	0	0.0	0	0
3t)	*Murray, K.C.	1	0	0.0	0	0
3t)	Nelson, Oak.	1	0	0.0	0	0
3t)	Peko, Cin.	1	0	0.0	0	0
3t)	Richards, N.E.	1	0	0.0	0	0
3t)	D. Robinson, Jac.	1	0	0.0	0	0
	*Ward, Oak.	1	0	0.0	0	0
3t)	Watt, Hou.	1	0	0.0	0	0
3t)	*Young, Bal.	1	0	0.0	0	0

# NFC / LEADING PASSERS NFC / LEADING PASSERS, RANKS Pct Pct Rating TD Long Int Int Points Avg Pct Pat NFC / FOURTH-QUARTER PASSING LEADERS Rank Player, Team Att Comp Comp\* Yards YPA TD TD\* Int Int\* Rating 1) Ryan, Atl. 28 17 60.7 274 9.79 2 7.1 0 0.0 117.3 2) Wilson, Sea. 34 21 61.8 263 7.74 2 5.9 0 0.0 105.4 3) Brees, N.O. 53 33 62.3 385 7.26 4 7.5 2 3.8 93.7 4) Hoyer, Chi. 40 25 62.5 299 7.48 1 2.5 0 0.0 93.6 5) Keenum, L.A. 31 17 54.8 176 5.68 2 6.5 0 0.0 92.9 6) Stafford, Det. 41 29 70.7 346 8.44 2 4.9 2 4.9 92.1 7) \*Prescott, Dal. 34 20 58.8 253 7.44 1 2.9 0 0.0 91.9 8) Anderson, Car. 23 17 73.9 172 7.48 2 8.7 2 8.7 87.6 9) Bradford, Min. 11 7 63.6 82 7.45 0 0.0 0 0.0 86.2 10) Manning, NY-G 37 25 67.6 321 8.68 1 2.7 2 5.4 81.0 11) \*Wentz, Phi. 12 8 66.7 61 5.08 0 0.0 0 0.0 78.8 12) Newton, Car. 40 23 57.5 298 7.45 2 5.0 2 5.0 76.9 13) Cousins, Was. 38 24 63.2 293 7.71 1 2.6 2 5.3 73.7 14) Winston, T.B. 61 32 52.5 333 5.46 2 3.3 1 1.6 72.6 15) Cutler, Chi. 11 6 54.5 60 5.45 0 0.0 0 0.0 70.3 16) Gabbert, S.F. 35 19 54.3 269 7.69 2 5.7 3 8.6 62.7 17) Palmer, Ariz 39 24 61.5 288 7.38 1 2.6 4 10.3 53.1 18) A. Rodgers, G.B. 19 9 47.4 118 6.21 0 0.0 1 2 13.3 3.6 Rank Player, Team Att Comp Comp% Yards YPA TD TD% Int Int% Rating NFC / THIRD-DOWN PASSING LEADERS Rank Player, Team Att Comp Comp% Yards YPA TD TD% Int Int% Rating 1) Ryan, Atl. 31 22 71.0 276 8.90 2 6.5 0 0.0 119.8 2) Manning, NY-G 27 16 59.3 261 9.67 2 7.4 0 0.0 116.4 3) A. Rodgers, G.B. 28 17 60.7 258 9.21 4 14.3 1 3.6 115.8 4) Hoyer, Chi. 21 15 71.4 159 7.57 1 4.8 0 0.0 109.0 5) Bradford, Min. 19 14 73.7 125 6.58 1 5.3 0 0.0 109.0 5) Bradford, Min. 19 14 73.7 125 6.58 1 5.3 0 0.0 108.4 6) \*Prescott, Dal. 38 Rank Player, Team Att Comp Comp% Yards YPA TD TD% Int Int% Rating

NFC	/	LEADING	RUSHERS
-----	---	---------	---------

Rank	Player, Team	Att	Yards	Avg	Long	TD
1)	*Elliott, Dal.	94	412	4.4	26	3
2)	Freeman, Atl.	55	322	5.9	48	1
3)	D. Johnson, Ariz	64	300	4.7	45	3
4)	Hyde, S.F.	73	299	4.1	34	5
5)	Michael, Sea.	63	290	4.6	41t	2
6)	Jones, Was.	59	267	4.5	25	2
7)	Ingram, N.O.	54	221	4.1	17	1
8)	Gurley, L.A.	82	216	2.6	16	2
9)	Lacy, G.B.	43	214	5.0	28	0
10)	*Howard, Chi.	35	178	5.1	36	0
11t)	Newton, Car. (QB)	29	147	5.1	21	2
11t)	Vereen, NY-G	31	147	4.7	25	1
13)	Whittaker, Car.	27	141	5.2	25	0
14)	Coleman, Atl.	40	129	3.2	13t	4
15)	Riddick, Det.	39	122	3.1	21t	1
16t)	Langford, Chi.	31	116	3.7	23	2
16t)	Sims, T.B.	41	116	2.8	23	1
18)	Mathews, Phi.	33	104	3.2	30	3
19t)	Gabbert, S.F. (QB)	29	102	3.5	11	1
19t)	Jennings, NY-G	31	102	3.3	17	0
21)	Abdullah, Det.	18	101	5.6	24	0
22)	*Smallwood, Phi.	20	96	4.8	14	1

# NFC / THIRD-AND-ONE RUSHING LEADERS

NFC /	THIRD-AND-ONE RUSHING	LEADERS		
Rank	Player, Team	Att	FD	Pct
1t)	Hyde, S.F.	3	3	100.0
1t)	Jones, Was.	3	3	100.0
1t)	Coleman, Atl.	2	2	100.0
1t)	Kuhn, N.O.	2	2	100.0
1t)	Mathews, Phi.	2	2	100.0
1t)	Peterson, Min.	2	2	100.0
1t)	K. Smith, Dal.	2	2	100.0
1t)	Abdullah, Det.	1	1	100.0
1t)	Brees, N.O.	1	1	100.0
1t)	Dunbar, Dal.	1	1	100.0
1t)	Freeman, Atl.	1	1	100.0
1t)	Gabbert, S.F.	1	1	100.0
1t)	Hightower, N.O.	1	1	100.0
1t)	*Howard, Chi.	1	1	100.0
1t)	Jennings, NY-G	1	1	100.0
1t)	Ch. Johnson, Ariz	1	1	100.0
1t)	Keenum, L.A.	1	1	100.0
1t)	Langford, Chi.	1	1	100.0
1t)	Lasike, Chi.	1	1	100.0
1t)	Palmer, Ariz	1	1	100.0
1t)	Riddick, Det.	1	1	100.0
1t)	A. Rodgers, G.B.	1	1	100.0
1t)	Rodgers, T.B.	1	1	100.0
1t)	Stewart, Car.	1	1	100.0
1t)	Whittaker, Car.	1	1	100.0
1t)	Wilson, Sea.	1	1	100.0
27)	*Elliott, Dal.	5	4	80.0
28t)	D. Johnson, Ariz	4	3	75.0
28t)	Newton, Car.	4	3	75.0
30)	Michael, Sea.	3	2	66.7
31t)	Gurley, L.A.	4	2	50.0
31t)	Rawls, Sea.	2	1	50.0
31t)	Sims, T.B.	2	1	50.0

MEEK	4 / INCOUGH SUNDAI, OCTOBER	. 2, 2	010			
	/ LEADERS IN RECEPTIONS	_		_	_	
	Player, Team		Yards			
	Evans, T.B.	26		13.8		
	Fitzgerald, Ariz		280			
	Reed, Was. (TE)		263			
	Olsen, Car. (TE)	24		14.0		2
	Baldwin, Sea.	24		13.8		
	M. Jones, Det.	23		21.0		2
	Beasley, Dal.	23		12.1		
	J. Jones, Atl.	22		22.2		3
	*Thomas, N.O.	21	229	10.9		
9t)	Witten, Dal. (TE)	21	189	9.0	29	
11t)	Diggs, Min.	20	325	16.3	46	1
11t)	Riddick, Det. (RB)	20	157	7.9	19	1
13t)	Beckham, NY-G	19	280	14.7	45	0
13t)	Humphries, T.B.	19	205	10.8	31	0
13t)	White, Chi.	19	187	9.8	32	0
16t)	Britt, L.A.	18	281	15.6	36	0
16t)	Cooks, N.O.	18	255	14.2	98t	2
16t)	Royal, Chi.	18	241	13.4	64	2
16t)	Jo. Brown, Ariz	18	236	13.1	29	0
16t)	Ebron, Det. (TE)	18	210			1
16t)	Kerley, S.F.	18	202	11.2		
16t)	Crowder, Was.	18	196	10.9	55t	2
16t)	Miller, Chi. (TE)	18	156	8.7	26	3
	Whittaker, Car. (RB)	18		8.6		0
	Jeffery, Chi.	17	317	18.6		
	Nelson, G.B.	17		12.1		4
	Garcon, Was.	17		10.2		0
	Boldin, Det.	17		8.0		2
NFC ,	/ RECEIVING YARDAGE LEADERS					
Rank	Player, Team	Yards	Rec	Avg I	Long I	ΓD
1)	J. Jones, Atl.	488	22	22.2	75t	3
2)	M. Jones, Det.	482	23	21.0	73t	2
3)	Evans, T.B.	360	26	13.8	45t	3
4)	Olsen, Car. (TE)	335	24	14.0	78t	2
5)	Baldwin, Sea.	330	24	13.8	59	2

Rank	Player, Team	Yards	Rec	Avg	Long	J.D	
1)	J. Jones, Atl.	488	22	22.2	75t	3	
2)	M. Jones, Det.	482	23	21.0	73t	2	
3)	Evans, T.B.	360	26	13.8	45t	3	
4)	Olsen, Car. (TE)	335	24	14.0	78t	2	
5)	Baldwin, Sea.	330	24	13.8	59	2	
6)	Diggs, Min.	325	20	16.3	46	1	
7)	Jeffery, Chi.	317	17	18.6	54	0	
8)	Britt, L.A.	281	18	15.6	36	0	
9t)	Beckham, NY-G	280	19	14.7	45	0	
9t)	Fitzgerald, Ariz	280	25	11.2	25	3	
11)	Beasley, Dal.	279	23	12.1	47	0	
12)	Graham, Sea. (TE)	266	16	16.6	40	1	
13)	Reed, Was. (TE)	263	25	10.5	26	2	
14)	Cooks, N.O.	255	18	14.2	98t	2	
15)	Snead, N.O.	249	15	16.6	49	2	
16)	D. Jackson, Was.	243	15	16.2	44t	1	
17)	Royal, Chi.	241	18	13.4	64	2	
18)	Benjamin, Car.	238	16	14.9	25	4	
19)	Jo. Brown, Ariz	236	18	13.1	29	0	
20)	*Shepard, NY-G	233	16	14.6	32	2	
21)	*Thomas, N.O.	229	21	10.9	25	2	
22t)	Ebron, Det. (TE)	210	18	11.7	29	1	
22t)	D. Johnson, Ariz (RB)	210	14	15.0	58	0	
24)	Nelson, G.B.	206	17	12.1	49	4	
25)	Humphries, T.B.	205	19	10.8	31	0	

# NFC / THIRD-DOWN RECEIVING LEADERS

Rank	Player, Team	Rec	Yards	Avg L	ong T	'D
1t)	Reed, Was. (TE)	11	125	11.4	26	1
1t)	Beasley, Dal.	11	115	10.5	29	0
3)	Royal, Chi.	9	142	15.8	64	0
4t)	Benjamin, Car.	7	132	18.9	25	0
4t)	Baldwin, Sea.	7	116	16.6	59	1
4t)	Thielen, Min.	7	91	13.0	21	0
4t)	Olsen, Car. (TE)	7	77	11.0	15	1
4t)	Fitzgerald, Ariz	7	74	10.6	15	0
4t)	Rudolph, Min. (TE)	7	55	7.9	18	1
10t)	*Shepard, NY-G	6	101	16.8	32	1
10t)	Ebron, Det. (TE)	6	89	14.8	29	1
10t)	Britt, L.A.	6	86	14.3	34	0
10t)	Brate, T.B. (TE)	6	75	12.5	20	1
10t)	Kerley, S.F.	6	62	10.3	33t	1
15t)	Cruz, NY-G	5	110	22.0	40	1
15t)	Nelson, G.B.	5	93	18.6	39	2
15t)	Sproles, Phi. (RB)	5	93	18.6	73t	1
15t)	Crowder, Was.	5	75	15.0	55t	1
15t)	Austin, L.A.	5	70	14.0	43t	1
15t)	Evans, T.B.	5	69	13.8	19t	1
15t)	Humphries, T.B.	5	64	12.8	29	0
15t)	*Thomas, N.O.	5	64	12.8	25	0
15t)	Brown, Car.	5	61	12.2	27	0
15t)	Cobb, G.B.	5	56	11.2	32	0
15t)	Sanu, Atl.	5	50	10.0	18	0
15t)	Witten, Dal. (TE)	5	34	6.8	8	0
15t)	Tamme, Atl. (TE)	5	27	5.4	12	1

NFC / LEADING SCORERS, NONKICK
--------------------------------

MFC	/ LEADING SCORERS, NONKICKER	<u> </u>					
Rank	Player, Team	TD	Rush	Rec	Ret	X2	Pts
1)	Hyde, S.F. (RB)	5	5	0	0	1	32
2t)	Benjamin, Car. (WR)	4	0	4	0	0	24
2t)	Coleman, Atl. (RB)	4	4	0	0	0	24
2t)	Kuhn, N.O. (RB)	4	3	1	0	0	24
2t)	Nelson, G.B. (WR)	4	0	4	0	0	24
6t)	*Elliott, Dal. (RB)	3	3	0	0	0	18
6t)	Evans, T.B. (WR)	3	0	3	0	0	18
6t)	Fitzgerald, Ariz (WR)	3	0	3	0	0	18
6t)	D. Johnson, Ariz (RB)	3	3	0	0	0	18
6t)	J. Jones, Atl. (WR)	3	0	3	0	0	18
6t)	Mathews, Phi. (RB)	3	3	0	0	0	18
6t)	Michael, Sea. (RB)	3	2	1	0	0	18
6t)	Miller, Chi. (TE)	3	0	3	0	0	18
6t)	Quick, L.A. (WR)	3	0	3	0	0	18
6t)	Royal, Chi. (WR)	3	0	2	1	0	18
16t)	Ingram, N.O. (RB)	2	1	1	0	1	14
16t)	Newton, Car. (QB)	2	2	0	0	1	14
16t)	Olsen, Car. (TE)	2	0	2	0	1	14

# NFC / LEADING SCORERS, KICKERS

Rank	Player, Team	PAT	FG	Pct	Long	Pts
1)	Hopkins, Was.	9/9	12/12	1.000	49	45
2)	Bryant, Atl.	16/16	8/8	1.000	53	40
3)	Bailey, Dal.	11/11	8/10	.800	56	35
4)	Gano, Car.	9/10	8/10	.800	54	33
5)	Hauschka, Sea.	7/8	8/8	1.000	53	31
6)	Sturgis, Phi.	9/10	7/8	.875	53	30
7)	Prater, Det.	8/9	7/8	.875	50	29
8)	*Lutz, N.O.	13/13	5/8	.625	57	28
9t)	Catanzaro, Ariz	9/10	5/6	.833	60	24
9t)	Walsh, Min.	3/5	7/9	.778	50	24
11)	Dawson, S.F.	10/10	4/5	.800	39	22
12t)	Crosby, G.B.	9/9	4/ 4	1.000	46	21
12t)	Zuerlein, L.A.	6/6	5/5	1.000	53	21
14)	Brown, NY-G	4/ 4	5/6	.833	48	19
15)	Barth, Chi.	8/8	2/ 4	.500	34	14
16)	*Aguayo, T.B.	8/9	1/ 3	.333	43	11
17)	Bullock, NY-G	2/ 3	0/ 0			2

# NFC / TOUCHBACKS ON KICKOFFS

Rank	Player, Team	TB
1)	Bosher, Atl.	24
2)	Hopkins, Was.	20
3)	Gano, Car.	16
4)	Bailey, Dal.	15
5t)	Catanzaro, Ariz	14
5t)	Hauschka, Sea.	14
5t)	*Lutz, N.O.	14
8t)	Martin, Det.	13
8t)	Zuerlein, L.A.	13
10)	Sturgis, Phi.	12
11)	*Aguayo, T.B.	11
12t)	Crosby, G.B.	8
12t)	Walsh, Min.	8
14t)	Brown, NY-G	6
14t)	Pinion, S.F.	6
16)	Barth, Chi.	4
17)	Bullock, NY-G	3
18)	Dawson, S.F.	2

# NFC / MOST YARDS FROM SCRIMMAGE

			Total		Rus	shing	ſ	Receiving			
Rank	Player, Team	Yards	Att+Rec	Avg	Yards	Att	Avg	Yards	Rec	Avg	
1)	D. Johnson, Ariz (RB)	510	78	6.5	300	64	4.7	210	14	15.0	
2)	J. Jones, Atl. (WR)	488	22	22.2	0	0		488	22	22.2	
3)	M. Jones, Det. (WR)	482	23	21.0	0	0		482	23	21.0	
4)	*Elliott, Dal. (RB)	456	100	4.6	412	94	4.4	44	6	7.3	
5)	Freeman, Atl. (RB)	404	66	6.1	322	55	5.9	82	11	7.5	
6)	Evans, T.B. (WR)	360	26	13.8	0	0		360	26	13.8	
7)	Michael, Sea. (RB)	358	75	4.8	290	63	4.6	68	12	5.7	
8)	Ingram, N.O. (RB)	346	70	4.9	221	54	4.1	125	16	7.8	
9)	Olsen, Car. (TE)	335	24	14.0	0	0		335	24	14.0	
10)	Hyde, S.F. (RB)	329	80	4.1	299	73	4.1	30	7	4.3	
11)	Baldwin, Sea. (WR)	326	25	13.0	-4	1	-4.0	330	24	13.8	
12)	Diggs, Min. (WR)	324	21	15.4	-1	1	-1.0	325	20	16.3	
13)	Jeffery, Chi. (WR)	317	17	18.6	0	0		317	17	18.6	
14)	Jones, Was. (RB)	315	65	4.8	267	59	4.5	48	6	8.0	
15)	Coleman, Atl. (RB)	310	53	5.8	129	40	3.2	181	13	13.9	
16)	Whittaker, Car. (RB)	296	45	6.6	141	27	5.2	155	18	8.6	
17)	Beasley, Dal. (WR)	286	24	11.9	7	1	7.0	279	23	12.1	
18)	Fitzgerald, Ariz (WR)	285	27	10.6	5	2	2.5	280	25	11.2	
19)	Britt, L.A. (WR)	281	18	15.6	0	0		281	18	15.6	
20)	Beckham, NY-G (WR)	280	19	14.7	0	0		280	19	14.7	
21)	Riddick, Det. (RB)	279	59	4.7	122	39	3.1	157	20	7.9	
22)	Gurley, L.A. (RB)	274	90	3.0	216	82	2.6	58	8	7.3	
23)	Cooks, N.O. (WR)	272	20	13.6	17	2	8.5	255	18	14.2	
24)	Graham, Sea. (TE)	266	16	16.6	0	0		266	16	16.6	
25)	Reed, Was. (TE)	263	25	10.5	0	0		263	25	10.5	

# NFC / LEADERS IN FIRST DOWNS

Rank	Player, Team	Rush	Rec	Tot
1)	*Elliott, Dal. (RB)	27	0	27
2)	D. Johnson, Ariz (RB)	15	7	22
3)	Evans, T.B. (WR)	0	21	21
4)	Fitzgerald, Ariz (WR)	0	20	20
5)	Freeman, Atl. (RB)	16	2	18
6t)	Baldwin, Sea. (WR)	0	17	17
6t)	Ingram, N.O. (RB)	10	7	17
6t)	Jones, Was. (RB)	15	2	17
9t)	M. Jones, Det. (WR)	0	16	16
9t)	J. Jones, Atl. (WR)	0	16	16
9t)	Michael, Sea. (RB)	14	2	16
9t)	Reed, Was. (TE)	0	16	16
13t)	Beckham, NY-G (WR)	0	15	15
13t)	Coleman, Atl. (RB)	8	7	15
13t)	Diggs, Min. (WR)	0	15	15
13t)	Hyde, S.F. (RB)	14	1	15
13t)	Jeffery, Chi. (WR)	0	15	15
13t)	Olsen, Car. (TE)	0	15	15
13t)	Whittaker, Car. (RB)	7	8	15
20t)	Beasley, Dal. (WR)	0	14	14
20t)	Benjamin, Car. (WR)	0	14	14
20t)	Britt, L.A. (WR)	0	14	14
20t)	Riddick, Det. (RB)	8	6	14

# NFC / LEADING PUNTERS

									Opp	Ret	In	Net
Player, Team	No	Yards	Lg	Avg	TB	Blk	Dwn	OB	Ret	Yds	20	Avg
Wing, NY-G	10	515	63	51.5	3	0	0	0	7	101	0	35.4
Morstead, N.O.	16	817	66	51.1	3	0	4	3	6	55	6	43.9
Lee, Car.	17	868	76	51.1	2	0	5	0	7	109	9	42.3
C. Jones, Dal.	13	650	63	50.0	2	0	1	2	6	90	5	40.0
Martin, Det.	16	792	63	49.5	0	0	1	1	8	40	8	47.0
Anger, T.B.	22	1046	59	47.5	2	0	1	0	7	53	9	43.3
Pinion, S.F.	25	1152	65	46.1	1	0	2	1	12	161	8	38.8
D. Jones, Phi.	15	678	72	45.2	3	0	4	0	2	68	5	36.7
Hekker, L.A.	27	1201	64	44.5	0	0	1	3	7	60	15	42.3
Bosher, Atl.	13	573	60	44.1	1	0	1	0	4	16	8	41.3
Ryan, Sea.	20	867	57	43.4	1	0	3	1	8	67	8	39.0
Locke, Min.	17	725	62	42.6	1	0	4	0	4	16	9	40.5
O'Donnell, Chi.	19	802	51	42.2	2	0	1	1	6	132	4	33.2
Schum, G.B.	11	460	56	41.8	0	0	1	3	3	30	2	39.1
Butler, Ariz	15	605	50	40.3	0	0	1	1	9	100	6	33.7
	Morstead, N.O. Lee, Car. C. Jones, Dal. Martin, Det. Anger, T.B. Pinion, S.F. D. Jones, Phi. Hekker, L.A. Bosher, Atl. Ryan, Sea. Locke, Min. O'Donnell, Chi. Schum, G.B.	Wing, NY-G 10 Morstead, N.O. 16 Lee, Car. 17 C. Jones, Dal. 13 Martin, Det. 16 Anger, T.B. 22 Pinion, S.F. 25 D. Jones, Phi. 15 Hekker, L.A. 27 Bosher, Atl. 13 Ryan, Sea. 20 Locke, Min. 17 O'Donnell, Chi. 19 Schum, G.B. 11	Wing, NY-G 10 515 Morstead, N.O. 16 817 Lee, Car. 17 868 C. Jones, Dal. 13 650 Martin, Det. 16 792 Anger, T.B. 22 1046 Pinion, S.F. 25 1152 D. Jones, Phi. 15 678 Hekker, L.A. 27 1201 Bosher, Atl. 13 573 Ryan, Sea. 20 867 Locke, Min. 17 725 O'Donnell, Chi. 19 802 Schum, G.B. 11 460	Wing, NY-G10515 63Morstead, N.O.16817 66Lee, Car.17868 76C. Jones, Dal.13650 63Martin, Det.16792 63Anger, T.B.221046 59Pinion, S.F.251152 65D. Jones, Phi.15678 72Hekker, L.A.271201 64Bosher, Atl.13573 60Ryan, Sea.20867 57Locke, Min.17725 62O'Donnell, Chi.19802 51Schum, G.B.11460 56	Wing, NY-G       10       515       63       51.5         Morstead, N.O.       16       817       66       51.1         Lee, Car.       17       868       76       51.1         C. Jones, Dal.       13       650       63       50.0         Martin, Det.       16       792       63       49.5         Anger, T.B.       22       1046       59       47.5         Pinion, S.F.       25       1152       65       46.1         D. Jones, Phi.       15       678       72       45.2         Hekker, L.A.       27       1201       64       44.5         Bosher, Atl.       13       573       60       44.1         Ryan, Sea.       20       867       57       43.4         Locke, Min.       17       725       62       42.6         O'Donnell, Chi.       19       802       51       42.2         Schum, G.B.       11       460       56       41.8	Wing, NY-G       10       515       63       51.5       3         Morstead, N.O.       16       817       66       51.1       3         Lee, Car.       17       868       76       51.1       2         C. Jones, Dal.       13       650       63       50.0       2         Martin, Det.       16       792       63       49.5       0         Anger, T.B.       22       1046       59       47.5       2         Pinion, S.F.       25       1152       65       46.1       1         D. Jones, Phi.       15       678       72       45.2       3         Hekker, L.A.       27       1201       64       44.5       0         Bosher, Atl.       13       573       60       44.1       1         Ryan, Sea.       20       867       57       43.4       1         Locke, Min.       17       725       62       42.6       1         O'Donnell, Chi.       19       802       51       42.2       2         Schum, G.B.       11       460       56       41.8       0	Wing, NY-G       10       515       63       51.5       3       0         Morstead, N.O.       16       817       66       51.1       3       0         Lee, Car.       17       868       76       51.1       2       0         C. Jones, Dal.       13       650       63       50.0       2       0         Martin, Det.       16       792       63       49.5       0       0         Anger, T.B.       22       1046       59       47.5       2       0         Pinion, S.F.       25       1152       65       46.1       1       0         D. Jones, Phi.       15       678       72       45.2       3       0         Hekker, L.A.       27       1201       64       44.5       0       0         Bosher, Atl.       13       573       60       44.1       1       0         Ryan, Sea.       20       867       57       43.4       1       0         Locke, Min.       17       725       62       42.6       1       0         O'Donnell, Chi.       19       802       51       42.2       2       0	Wing, NY-G       10       515       63       51.5       3       0       0         Morstead, N.O.       16       817       66       51.1       3       0       4         Lee, Car.       17       868       76       51.1       2       0       5         C. Jones, Dal.       13       650       63       50.0       2       0       1         Martin, Det.       16       792       63       49.5       0       0       1         Anger, T.B.       22       1046       59       47.5       2       0       1         Pinion, S.F.       25       1152       65       46.1       1       0       2         D. Jones, Phi.       15       678       72       45.2       3       0       4         Hekker, L.A.       27       1201       64       44.5       0       0       1         Ryan, Sea.       20       867       57       43.4       1       0       3         Locke, Min.       17       725       62       42.6       1       0       4         O'Donnell, Chi.       19       802       51       42.2       2	Wing, NY-G       10       515       63       51.5       3       0       0       0         Morstead, N.O.       16       817       66       51.1       3       0       4       3         Lee, Car.       17       868       76       51.1       2       0       5       0         C. Jones, Dal.       13       650       63       50.0       2       0       1       2         Martin, Det.       16       792       63       49.5       0       0       1       1         Anger, T.B.       22       1046       59       47.5       2       0       1       0         Pinion, S.F.       25       1152       65       46.1       1       0       2       1         D. Jones, Phi.       15       678       72       45.2       3       0       4       0         Hekker, L.A.       27       1201       64       44.5       0       0       1       3         Bosher, Atl.       13       573       60       44.1       1       0       3       1         Locke, Min.       17       725       62       42.6       1	Player, Team       No Yards Lg       Avg TB       Blk       Dwn OB       Ret         Wing, NY-G       10       515       63       51.5       3       0       0       0       7         Morstead, N.O.       16       817       66       51.1       3       0       4       3       6         Lee, Car.       17       868       76       51.1       2       0       5       0       7         C. Jones, Dal.       13       650       63       50.0       2       0       1       2       6         Martin, Det.       16       792       63       49.5       0       0       1       1       8         Anger, T.B.       22       1046       59       47.5       2       0       1       0       7         Pinion, S.F.       25       1152       65       46.1       1       0       2       1       12         D. Jones, Phi.       15       678       72       45.2       3       0       4       0       2         Hekker, L.A.       27       1201       64       44.5       0       0       1       3       7	Player, Team       No Yards Lg       Avg TB Blk       Dwn OB Ret Yds         Wing, NY-G       10 515 63 51.5 3 0 0 0 7 101         Morstead, N.O.       16 817 66 51.1 3 0 4 3 6 55         Lee, Car.       17 868 76 51.1 2 0 5 0 7 109         C. Jones, Dal.       13 650 63 50.0 2 0 1 2 6 90         Martin, Det.       16 792 63 49.5 0 0 1 1 8 40         Anger, T.B.       22 1046 59 47.5 2 0 1 0 7 53         Pinion, S.F.       25 1152 65 46.1 1 0 2 1 12 161         D. Jones, Phi.       15 678 72 45.2 3 0 4 0 2 68         Hekker, L.A.       27 1201 64 44.5 0 0 1 3 7 60         Bosher, Atl.       13 573 60 44.1 1 0 3 1 8 67         Locke, Min.       17 725 62 42.6 1 0 4 0 4 0 4 16         O'Donnell, Chi.       19 802 51 42.2 2 0 1 1 1 6 132         Schum, G.B.       11 460 56 41.8 0 0 1 3 3 3 30	Wing, NY-G       10       515       63       51.5       3       0       0       0       7       101       0         Morstead, N.O.       16       817       66       51.1       3       0       4       3       6       55       6         Lee, Car.       17       868       76       51.1       2       0       5       0       7       109       9         C. Jones, Dal.       13       650       63       50.0       2       0       1       2       6       90       5         Martin, Det.       16       792       63       49.5       0       0       1       1       8       40       8         Anger, T.B.       22       1046       59       47.5       2       0       1       0       7       53       9         Pinion, S.F.       25       1152       65       46.1       1       0       2       1       12       161       8         D. Jones, Phi.       15       678       72       45.2       3       0       4       0       2       68       5         Hekker, L.A.       27       1201       64

# NFC / LEADING PUNTERS, NET AVERAGE

										Opp	Ret	In	Net
Rank	Player, Team	No	Yards	Lg	Avg	TB	Blk	Dwn	OB	Ret	Yds	20	Avg
1)	Martin, Det.	16	792	63	49.5	0	0	1	1	8	40	8	47.0
2)	Morstead, N.O.	16	817	66	51.1	3	0	4	3	6	55	6	43.9
3)	Anger, T.B.	22	1046	59	47.5	2	0	1	0	7	53	9	43.3
4)	Lee, Car.	17	868	76	51.1	2	0	5	0	7	109	9	42.3
5)	Hekker, L.A.	27	1201	64	44.5	0	0	1	3	7	60	15	42.3
6)	Bosher, Atl.	13	573	60	44.1	1	0	1	0	4	16	8	41.3
7)	Locke, Min.	17	725	62	42.6	1	0	4	0	4	16	9	40.5
8)	C. Jones, Dal.	13	650	63	50.0	2	0	1	2	6	90	5	40.0
9)	Schum, G.B.	11	460	56	41.8	0	0	1	3	3	30	2	39.1
10)	Ryan, Sea.	20	867	57	43.4	1	0	3	1	8	67	8	39.0
11)	Pinion, S.F.	25	1152	65	46.1	1	0	2	1	12	161	8	38.8
12)	D. Jones, Phi.	15	678	72	45.2	3	0	4	0	2	68	5	36.7
13)	Wing, NY-G	10	515	63	51.5	3	0	0	0	7	101	0	35.4
14)	Butler, Ariz	15	605	50	40.3	0	0	1	1	9	100	6	33.7
15)	O'Donnell, Chi.	19	802	51	42.2	2	0	1	1	6	132	4	33.2

# NFC / PUNT RETURN LEADERS

Rank	Player, Team	- Ret	FC	Yards	Avq	Long	TD
1)	Crowder, Was.	5	1		21.0	50	0
2)	Roberts, Det.	7	0	138	19.7	85t	1
3)	Weems, Atl.	7	4	120	17.1	73	0
4)	Lockett, Sea.	8	10	118	14.8	62	0
5)	Royal, Chi.	10	7	139	13.9	65t	1
6)	Sherels, Min.	5	5	68	13.6	54t	1
7)	Sproles, Phi.	6	4	75	12.5	40	0
8)	Austin, L.A.	10	7	112	11.2	47	0
9)	Humphries, T.B.	10	8	106	10.6	25	0
10)	Whitehead, Dal.	6	1	51	8.5	14	0
11)	Jo. Brown, Ariz	5	6	42	8.4	19	0
12)	Ginn, Car.	9	5	56	6.2	16	0

# NFC / KICKOFF RETURN LEADERS

Rank	Player, Team	Ret	Yards	Avg	Long	TD
1)	Patterson, Min.	5	163	32.6	61	0
2)	Weems, Atl.	6	139	23.2	42	0
3)	Ginn, Car.	11	248	22.5	59	0
4)	Thompson, Chi.	9	196	21.8	29	0
5)	Roberts, Det.	8	171	21.4	31	0
6)	Murphy, N.O.	5	86	17.2	26	0
7)	Ellington, Ariz	8	134	16.8	25	0

# NFC / LEADERS IN INTERCEPTIONS

MFC /	DEADERS IN INTERCEPTIONS					
Rank	Player, Team	Int	Yards			TD
1t)	Cooper, Ariz	2		41.5		1
	Alford, Atl.	2		17.0		1
1t)	Peterson, Ariz	2	25	12.5	25	0
1t)	Barron, L.A.	2	8	4.0	7	0
1t)	Sherman, Sea.	2	6	3.0		0
1t)	McLeod, Phi.	2	5	2.5	5	0
1t)	Waynes, Min.	2	4			0
8t)	*D. Jones, Atl.	1		90.0		1
	Kendricks, Min.	1	77	77.0	77t	1
8t)	Randall, G.B.	1	44	44.0	44	0
8t)	Alexander, T.B.	1	38	38.0	38t	1
	Bradham, Phi.	1	28	28.0	28	0
8t)	Claiborne, Dal.	1	27	27.0	27	0
8t)	Breeland, Was.	1	26	26.0	26	0
8t)	Glenn, Chi.	1	21	21.0	21	0
8t)	Glenn, Chi. *Bradberry, Car.	1	16	16.0	16	0
8t)	Thomas, G.B.	1	9	9.0	9	0
8t)	Trufant, Atl.	1	9	9.0	9	0
	Wagner, Sea.	1	9	9.0	9	0
	Coleman, Car.	1	8	8.0	8t	1
8t)	Webb, N.O.	1	7		7	0
8t)	Armstrong, S.F.	1	5	5.0	5	0
8t)	Bellore, S.F.	1	4	4.0	4	0
8t)	Davis, Car.	1	4	4.0	4	0
8t)	Tom Johnson, Min.	1	4	4.0	4	0
8t)	Porter, Chi.	1	3	3.0	3	0
	*Cravens, Was.	1	2	2.0	2	0
8t)	Benwikere, Car.	1	1	1.0	1	0
	Kuechly, Car.	1	1	1.0	1	0
8t)	Norman, Was.	1	1	1.0	1	0
8t)	Bethea, S.F.	1	0	0.0	0	0
	Bowman, S.F.	1	0	0.0	0	0
8t)	Carr, Dal.	1	0	0.0	0	0
8t)	Church, Dal.	1	0	0.0	0	0
	Dunbar, Was.	1	0	0.0	0	0
8t)	*Hall, Chi.	1	0	0.0	0	0
	T. Johnson, L.A.	1	0	0.0	0	0
	McDonald, L.A.	1	0		0	0
	Newman, Min.	1	0			0
	Quin, Det.	1	0			0
	Swearinger, Ariz	1	0			0
	Thomas, Sea.	1	0		0	0
/	· · · · · · · · · · · · · · · · · · ·	_	•		-	-

# NFC / LEADERS IN SACKS Rank Player, Team

NFC ,	/ LEADERS IN SACKS	
Rank	Player, Team	Sacks
1)	Hyder, Det. (DE)	5.0
2t)	M. Golden, Ariz (LB)	4.0
2t)	Griffen, Min. (DE)	4.0
2t)	Jones, Ariz (LB)	4.0
2t)	Murphy, Was. (DE)	4.0
6)	Perry, G.B. (LB)	3.5
7t)	Bennett, Sea. (DE)	3.0
	Clark, Sea. (DE)	3.0
7t)	Cox, Phi. (DT)	3.0
7t)	Fairley, N.O. (NT)	3.0
7t)	Graham, Phi. (DE)	3.0
7t)		3.0
7t)	Joseph, Min. (DT)	3.0
	Jordan, N.O. (DE)	2.5
15t)	Alexander, T.B. (LB)	2.0
15t)	Avril, Sea. (DE)	2.0
	Brooks, S.F. (LB)	2.0
15t)	T. Crawford, Dal. (DT)	2.0
15t)	Freeney, Atl. (DE)	2.0
15t)	Matthews, G.B. (LB)	2.0
	Quinn, L.A. (DE)	2.0
15t)	Robison, Min. (DE)	2.0
	Wright, Sea. (LB)	2.0
	Donald, L.A. (DT)	1.5
24t)	Kerrigan, Was. (LB)	1.5
24t)	McCoy, T.B. (DT)	1.5
24t)	McDonald, T.B. (DT)	1.5
24t)	Ngata, Det. (DT)	1.5
24t)	Peppers, G.B. (LB)	1.5
24t)	Taylor, Det. (DE)	1.5

# NFC / DEFENSIVE FUMBLE RECOVERIES

NFC ,	A DELENSIAE LOMPTE	KECOVEKI.	<u> </u>					
Rank	Player, Team		Ret	Yards	Avg	Long	TD	
1t)	Thompson, Car.		2	9	4.5	9t	1	
1t)	Sendejo, Min.		2	5	2.5	3	0	
1t)	Jones, Ariz		2	0	0.0		0	
4t)	Westbrooks, L.A.		1		77.0		1	
4t)	Hunter, Min.		1		24.0		1	
4t)	Amos, Chi.		1		21.0		0	
4t)	Harold, S.F.		1	19	19.0	19	0	
4t)	Conte, T.B.		1	10	10.0	10	0	
4t)	Graham, Phi.		1	4	4.0	4	0	
4t)	Kruger, N.O.		1	1	1.0	1	0	
4t)	Armstrong, S.F.		1	0	0.0	0	0	
4t)	R. Brooks, Phi.		1	0	0.0	0	0	
4t)	Campbell, Ariz		1	0	0.0	0	0	
4t)	Cobb, G.B.		1	0	0.0	0	0	
4t)	Compton, Was.		1	0	0.0	0	0	
4t)	T. Crawford, Dal.		1	0	0.0	0	0	
4t)	Draughn, S.F.		1	0	0.0	0	0	
4t)	Dunbar, Was.		1	0	0.0	0	0	
4t)	*Forrest, L.A.		1	0	0.0	0	0	
4t)	*D. Harris, N.O.		1	0	0.0	0	0	
4t)	Harris, NY-G		1	0	0.0	0	0	
4t)	Hicks, Phi.		1	0	0.0	0	0	
4t)	Hodges, S.F.		1	0	0.0	0	0	
4t)	Jefferson, Ariz		1	0	0.0	0	0	
4t)	T. Johnson, L.A.		1	0	0.0	0	0	
4t)	Laurinaitis, N.O.		1	0	0.0	0	0	
4t)	Mayowa, Dal.		1	0	0.0	0	0	
4t)	Ogletree, L.A.		1	0	0.0	0	0	
4t)	Phillips, Was.		1	0	0.0	0	0	
4t)	Reynolds, Atl.		1	0	0.0	0	0	
4t)	Sims, L.A.		1	0	0.0	0	0	
4t)	Stephen, Min.		1	0	0.0	0	0	
4t)	Stupar, N.O.		1	0	0.0	0	0	
	Tapp, N.O.		1	0	0.0	0	0	
4t)	Toler, Was.		1	0	0.0	0	0	

NFL / LEADING PASSERS										
			Pct		Avg		Pct		Pct	Rating
Player, Team	Att	Comp	Comp	Yds	Gain	TD	TD Long	Int	Int	Points
Ryan, Atl.	140	101	72.1	1473	10.52	11	7.9 75t	2	1.4	126.3
Garoppolo, N.E.	59	42	71.2	496	8.41	4	6.8 37t	0	0.0	119.0
Bradford, Min.	59	40	67.8	457	7.75	3	5.1 46	0	0.0	107.8
Carr, Oak.	153	104	68.0	1066	6.97	9	5.9 43	1	0.7	104.6
Rivers, S.D.	142	96	67.6	1110	7.82	7	4.9 57t	1	0.7	104.5
*Wentz, Phi.	102	66	64.7	769	7.54	5	4.9 73t	0	0.0	103.8
Hoyer, Chi.	97	67	69.1	697	7.19	4	4.1 64	0	0.0	103.3
Roethlisberger, Pit.	145	92	63.4	1116	7.70	11	7.6 53	4	2.8	100.8
Siemian, Den.	101	68	67.3	824	8.16	6	5.9 55t	3	3.0	99.6
Wilson, Sea.	133	87	65.4	1064	8.00	5	3.8 59	1	0.8	99.3
Brees, N.O.	176	116	65.9	1269	7.21	10	5.7 98t	3	1.7	98.9
A. Rodgers, G.B.	94	55	58.5	617	6.56	7	7.4 49	1	1.1	98.6
*Prescott, Dal.	131	89	67.9	1012	7.73	3	2.3 47	0	0.0	98.5
Manning, NY-G	107	76	71.0	925	8.64	4	3.7 45	3	2.8	98.1
Stafford, Det.	156	104	66.7	1198	7.68	7	4.5 73t	4	2.6	93.9
Dalton, Cin.	146	97	66.4	1234	8.45	3	2.1 54t	2	1.4	93.8
Cousins, Was.	151	100	66.2	1172	7.76	6	4.0 57	4	2.6	91.8
Luck, Ind.	166	103	62.0	1147	6.91	8	4.8 64t	3	1.8	91.1
A. Smith, K.C.	168	109	64.9	1073	6.39	5	3.0 45	2	1.2	87.7
Taylor, Buf.	116	74	63.8	773	6.66	4	3.4 84t	2	1.7	87.3
Tannehill, Mia.	138	88	63.8	1081	7.83	6	4.3 74t	5	3.6	87.3
*Kessler, Cle.	73	49	67.1	467	6.40	1	1.4 40	1	1.4	83.5
Palmer, Ariz	153	90	58.8	1150	7.52	6	3.9 58	5	3.3	81.9
Newton, Car.	133	77	57.9	974	7.32	6	4.5 78t	5	3.8	80.2
Bortles, Jac.	160	98	61.3	1050	6.56	7	4.4 42t	6	3.8	79.4
Flacco, Bal.	170	108	63.5	1072	6.31	4	2.4 66t	4	2.4	79.3
Keenum, L.A.	121	67	55.4	825	6.82	4	3.3 65t	3	2.5	77.3
Osweiler, Hou.	146	90	61.6	949	6.50	5	3.4 53	6	4.1	74.8
Mariota, Ten.	136	80	58.8	925	6.80	4	2.9 60	5	3.7	73.9
Gabbert, S.F.	119	69	58.0	728	6.12	4	3.4 75t	4	3.4	73.1
Winston, T.B.	177		58.2		6.26	8	4.5 45t	8	4.5	72.9
Fitzpatrick, NY-J	154	86	55.8	1012	6.57	4	2.6 41	10	6.5	57.6
VIII / LINDING DIGGERS -										
NFL / LEADING PASSERS, R	ANKS		D '		7		D t-		D!	D - +
Dlares Maar	70 1- 1	<b>C</b>	Pct	37-7-	Avg	шъ	Pct	T === ±		Rating
Player, Team		Comp	_	Yds	Gain		TD Long			Points
Ryan, Atl.	16	8	1	1	1	1t	1	11t	13	1

			PCT		AVG	PCT		PCT	Rating
Player, Team	Att	Comp	Comp	Yds	Gain TD	TD	Long Int	Int	Points
Ryan, Atl.	16	8	1	1	1 1t	1	11t	13	1
Garoppolo, N.E.	31t	31	2	30	4 20t	4	1t	1t	2
Bradford, Min.	31t	32	7	32	10 29t	8	1t	1t	3
Carr, Oak.	9t	4t	5	14	19 4	6	6t	6	4
Rivers, S.D.	15	12	8	9	8 7t	9	6t	7	5
*Wentz, Phi.	26	28	17	26	14 16t	10	1t	1t	6
Hoyer, Chi.	28	26t	4	28	18 20t	17	1t	1t	7
Roethlisberger, Pit.	14	13	21	8	12 1t	2	20t	21	8
Siemian, Den.	27	25	9	24	5 11t	5	15t	23	9
Wilson, Sea.	19t	18	15	15	6 16t	20	6t	8	10
Brees, N.O.	2	1	14	2	17 3	7	15t	14	11
A. Rodgers, G.B.	29	29	27	29	25 7t	3	6t	9	12
*Prescott, Dal.	21	16	6	17t	11 29t	30	1t	1t	13
Manning, NY-G	25	22	3	21t	2 20t	21	15t	22	14
Stafford, Det.	7	4t	11	4	13 7t	14	20t	19	15
Dalton, Cin.	12t	11	12	3	3 29t	31	11t	11t	16
Cousins, Was.	11	9	13	5	9 11t	18	20t	20	17
Luck, Ind.	5	6t	22	7	20 5t	11	15t	16	18
A. Smith, K.C.	4	2	16	12	29 16t	26	11t	10	19
Taylor, Buf.	24	23	18	25	23 20t	22	11t	15	20
Tannehill, Mia.	17	17	19	11	7 11t	16	25t	26	21
*Kessler, Cle.	30	30	10	31	28 34t	32	6t	11t	22
Palmer, Ariz	9t	14t	25t	6	15 11t	19	25t	24	23
Newton, Car.	19t	21	30	19	16 11t	13	25t	29	24
Bortles, Jac.	6	10	24	16	26 7t	15	29t	28	25
Flacco, Bal.	3	3	20	13	30 20t	29	20t	17	26
Keenum, L.A.	22	26t	32	23	21 20t	25	15t	18	27
Osweiler, Hou.	12t	14t	23	20	27 16t	23	29t	30	28
Mariota, Ten.	18	20	25t	21t	22 20t	27	25t	27	29
Gabbert, S.F.	23	24	29	27	32 20t	24	20t	25	30
Winston, T.B.	1	6t	28	10	31 5t	12	31	31	31
Fitzpatrick, NY-J	8	19	31	17t	24 20t	28	32	32	32

NFL	/ FOURTH-QUARTER PASSI	NG TEZ	שמע							
	Player, Team			Comp%	Yards	YPA	TП	TD%	Tnt	Int% Rating
1)	Siemian, Den.	20	14	70.0		11.25	3	15.0	0	0.0 146.9
2)	Ryan, Atl.	28	17	60.7	274	9.79	2	7.1	0	0.0 117.3
3)	Carr, Oak.	45	27	60.0	368	8.18	5	11.1	1	2.2 113.9
4)	Luck, Ind.	69	46	66.7	509	7.38	6	8.7	1	1.4 111.3
5)	Wilson, Sea.	34	21	61.8	263	7.74	2	5.9	0	0.0 105.4
6)	A. Smith, K.C.	49	33	67.3	324	6.61	3	6.1	1	2.0 97.7
7)	Taylor, Buf.	23	17	73.9	188	8.17	1	4.3	1	4.3 94.1
8)	Dalton, Cin.	38	28	73.7	298	7.84	1	2.6	1	2.6 94.0
9)	Brees, N.O.	53	33	62.3	385	7.26	4	7.5	2	3.8 93.7
10)	Hoyer, Chi.	40	25	62.5	299	7.48	1	2.5	0	0.0 93.6
11)	Keenum, L.A.	31	17	54.8	176	5.68	2	6.5	0	0.0 92.9
12) 13)	Stafford, Det. *Prescott, Dal.	41 34	29 20	70.7 58.8	346 253	8.44 7.44	2 1	4.9	2	4.9 92.1 0.0 91.9
14)	Mariota, Ten.	4 <b>7</b>	28	<b>59.6</b>	300	6.38	3	6.4	1	2.1 90.7
15)	Anderson, Car.	23	17	73.9	172	7.48	2	8.7	2	8.7 87.6
16)	Bradford, Min.	11	7	63.6	82	7.45	0	0.0	0	0.0 86.2
17)	Bortles, Jac.	54	33	61.1	345	6.39	3	5.6	2	3.7 82.7
18)	Osweiler, Hou.	36	21	58.3	184	5.11	1	2.8	0	0.0 81.3
19)	Manning, NY-G	37	25	67.6	321	8.68	1	2.7	2	5.4 81.0
20)	Roethlisberger, Pit.	30	20	66.7	185	6.17	1	3.3	1	3.3 80.6
21)	Tannehill, Mia.	45	28	62.2	311	6.91	2	4.4	2	4.4 79.0
22)	*Wentz, Phi.	12	8	66.7	61	5.08	0	0.0	0	0.0 78.8
23)	Newton, Car.	40	23	57.5	298	7.45	2	5.0	2	5.0 76.9
24) 25)	Rivers, S.D. *Brissett, N.E.	31 19	21 11	67.7 57.9	234 113	7.55 5.95	0	0.0	1	3.2 76.5 0.0 75.1
26)	Cousins, Was.	38	24	63.2	293	7.71	0 1	2.6	2	5.3 73.7
27)	Winston, T.B.	61	32	52.5	333	5.46	2	3.3	1	1.6 72.6
28)	Cutler, Chi.	11	6	54.5	60	5.45	0	0.0	0	0.0 70.3
29)	Flacco, Bal.	35	21	60.0	229	6.54	1	2.9	2	5.7 65.1
30)	Gabbert, S.F.	35	19	54.3	269	7.69	2	5.7	3	8.6 62.7
31)	*Kessler, Cle.	29	16	55.2	178	6.14	0	0.0	1	3.4 59.3
32)	Palmer, Ariz	39	24	61.5	288	7.38	1	2.6	4	10.3 53.1
33)	McCown, Cle.	11	8	72.7	60	5.45	0	0.0	1	9.1 47.5
34)	A. Rodgers, G.B.	19	9	47.4	118	6.21	0	0.0	1	5.3 45.5
35)	Fitzpatrick, NY-J	48	22	45.8	269	5.60	0	0.0	8 2	16.7 24.0
36)	Stanton, Ariz	15	5	33.3	48		0	0.0		
				33.3	10	3.20	O	0.0	4	13.3 3.6
				33.3	10	3.20	O	0.0	2	13.3 3.0
NFL	,		<u> </u>							
Rank	Player, Team	Att	S Comp	Comp%	Yards	YPA	TD	TD%	Int	Int% Rating
Rank 1)	Player, Team Roethlisberger, Pit.	Att 42	5 Comp 28	Comp% 66.7	Yards 418	YPA 9.95	TD 4	TD% 9.5	Int 0	Int% Rating 0.0 130.9
Rank 1) 2)	Player, Team Roethlisberger, Pit. Ryan, Atl.	Att 42 31	Comp 28 22	Comp% 66.7 71.0	Yards 418 276	YPA 9.95 8.90	TD 4 2	TD% 9.5 6.5	Int 0 0	Int% Rating 0.0 130.9 0.0 119.8
Rank 1) 2)	Player, Team Roethlisberger, Pit. Ryan, Atl. Manning, NY-G	Att 42 31 27	Comp 28 22 16	Comp% 66.7 71.0 59.3	Yards 418 276 261	YPA 9.95 8.90 9.67	TD 4 2 2	TD% 9.5 6.5 7.4	Int 0 0 0	Int% Rating 0.0 130.9 0.0 119.8 0.0 116.4
Rank 1) 2) 3) 4)	Player, Team Roethlisberger, Pit. Ryan, Atl. Manning, NY-G A. Rodgers, G.B.	Att 42 31 27 28	Comp 28 22 16 17	Comp% 66.7 71.0 59.3 60.7	Yards 418 276 261 258	YPA 9.95 8.90 9.67 9.21	TD 4 2 2 4	TD% 9.5 6.5 7.4 14.3	Int 0 0	Int% Rating 0.0 130.9 0.0 119.8 0.0 116.4 3.6 115.8
Rank 1) 2)	Player, Team Roethlisberger, Pit. Ryan, Atl. Manning, NY-G A. Rodgers, G.B. Hoyer, Chi.	Att 42 31 27	Comp 28 22 16	Comp% 66.7 71.0 59.3	Yards 418 276 261	YPA 9.95 8.90 9.67	TD 4 2 2	TD% 9.5 6.5 7.4	Int 0 0 0	Int% Rating 0.0 130.9 0.0 119.8 0.0 116.4
Rank 1) 2) 3) 4)	Player, Team Roethlisberger, Pit. Ryan, Atl. Manning, NY-G A. Rodgers, G.B.	Att 42 31 27 28 21	Comp 28 22 16 17 15	Comp% 66.7 71.0 59.3 60.7 71.4	Yards 418 276 261 258 159	YPA 9.95 8.90 9.67 9.21 7.57	TD 4 2 2 4 1	TD% 9.5 6.5 7.4 14.3 4.8	Int 0 0 0	Int% Rating 0.0 130.9 0.0 119.8 0.0 116.4 3.6 115.8 0.0 109.0
Rank 1) 2) 3) 4) 5) 6) 7) 8)	Player, Team Roethlisberger, Pit. Ryan, Atl. Manning, NY-G A. Rodgers, G.B. Hoyer, Chi. Bradford, Min. *Kessler, Cle. *Prescott, Dal.	Att 42 31 27 28 21	Comp 28 22 16 17 15	Comp% 66.7 71.0 59.3 60.7 71.4 73.7	Yards 418 276 261 258 159 125	YPA 9.95 8.90 9.67 9.21 7.57 6.58	TD 4 2 2 4 1 1	TD% 9.5 6.5 7.4 14.3 4.8 5.3	Int 0 0 0 1 0 0 0	Int% Rating 0.0 130.9 0.0 119.8 0.0 116.4 3.6 115.8 0.0 109.0 0.0 108.4 0.0 106.6 0.0 104.9
Rank 1) 2) 3) 4) 5) 6) 7) 8)	Player, Team Roethlisberger, Pit. Ryan, Atl. Manning, NY-G A. Rodgers, G.B. Hoyer, Chi. Bradford, Min. *Kessler, Cle. *Prescott, Dal. Taylor, Buf.	Att 42 31 27 28 21 19 22 38 30	Comp 28 22 16 17 15 14 18 28	Comp% 66.7 71.0 59.3 60.7 71.4 73.7 81.8 73.7 63.3	Yards 418 276 261 258 159 125 131 298 304	YPA 9.95 8.90 9.67 9.21 7.57 6.58 5.95 7.84 10.13	TD 4 2 2 4 1 1 1 1 3	TD% 9.5 6.5 7.4 14.3 4.8 5.3 4.5 2.6 10.0	Int 0 0 0 1 0 0 0 0 0 2	Int% Rating 0.0 130.9 0.0 119.8 0.0 116.4 3.6 115.8 0.0 109.0 0.0 108.4 0.0 106.6 0.0 104.9 6.7 102.6
Rank 1) 2) 3) 4) 5) 6) 7) 8) 9)	Player, Team Roethlisberger, Pit. Ryan, Atl. Manning, NY-G A. Rodgers, G.B. Hoyer, Chi. Bradford, Min. *Kessler, Cle. *Prescott, Dal. Taylor, Buf. Siemian, Den.	Att 42 31 27 28 21 19 22 38 30 23	Comp 28 22 16 17 15 14 18 28 19	Comp% 66.7 71.0 59.3 60.7 71.4 73.7 81.8 73.7 63.3 60.9	Yards 418 276 261 258 159 125 131 298 304 209	YPA 9.95 8.90 9.67 9.21 7.57 6.58 5.95 7.84 10.13 9.09	TD 4 2 2 4 1 1 1 1 3 2	TD% 9.5 6.5 7.4 14.3 4.8 5.3 4.5 2.6 10.0 8.7	Int 0 0 0 1 0 0 0 0 0 2 1	Int% Rating 0.0 130.9 0.0 119.8 0.0 116.4 3.6 115.8 0.0 109.0 0.0 108.4 0.0 106.6 0.0 104.9 6.7 102.6 4.3 101.5
Rank 1) 2) 3) 4) 5) 6) 7) 8) 9) 10) 11)	Player, Team Roethlisberger, Pit. Ryan, Atl. Manning, NY-G A. Rodgers, G.B. Hoyer, Chi. Bradford, Min. *Kessler, Cle. *Prescott, Dal. Taylor, Buf. Siemian, Den. *Wentz, Phi.	Att 42 31 27 28 21 19 22 38 30 23 26	Comp 28 22 16 17 15 14 18 28 19 14	Comp% 66.7 71.0 59.3 60.7 71.4 73.7 81.8 73.7 63.3 60.9 57.7	Yards 418 276 261 258 159 125 131 298 304 209 211	YPA 9.95 8.90 9.67 9.21 7.57 6.58 5.95 7.84 10.13 9.09 8.12	TD 4 2 2 4 1 1 1 1 3 2 1	TD% 9.5 6.5 7.4 14.3 4.8 5.3 4.5 2.6 10.0 8.7 3.8	Int 0 0 0 1 0 0 0 0 2 1 0 0	Int% Rating 0.0 130.9 0.0 119.8 0.0 116.4 3.6 115.8 0.0 109.0 0.0 108.4 0.0 106.6 0.0 104.9 6.7 102.6 4.3 101.5 0.0 96.8
Rank 1) 2) 3) 4) 5) 6) 7) 8) 9) 10) 11) 12)	Player, Team Roethlisberger, Pit. Ryan, Atl. Manning, NY-G A. Rodgers, G.B. Hoyer, Chi. Bradford, Min. *Kessler, Cle. *Prescott, Dal. Taylor, Buf. Siemian, Den. *Wentz, Phi. Keenum, L.A.	Att 42 31 27 28 21 19 22 38 30 23 26 41	Comp 28 22 16 17 15 14 18 28 19 14 15 22	Comp% 66.7 71.0 59.3 60.7 71.4 73.7 81.8 73.7 63.3 60.9 57.7 53.7	Yards 418 276 261 258 159 125 131 298 304 209 211 344	YPA 9.95 8.90 9.67 9.21 7.57 6.58 5.95 7.84 10.13 9.09 8.12 8.39	TD 4 2 2 4 1 1 1 1 3 2 1 3	TD% 9.5 6.5 7.4 14.3 4.8 5.3 4.5 2.6 10.0 8.7 3.8 7.3	Int 0 0 0 1 0 0 0 0 2 1 0 1	Int% Rating 0.0 130.9 0.0 119.8 0.0 116.4 3.6 115.8 0.0 109.0 0.0 108.4 0.0 106.6 0.0 104.9 6.7 102.6 4.3 101.5 0.0 96.8 2.4 96.0
Rank 1) 2) 3) 4) 5) 6) 7) 8) 9) 10) 11) 12) 13)	Player, Team Roethlisberger, Pit. Ryan, Atl. Manning, NY-G A. Rodgers, G.B. Hoyer, Chi. Bradford, Min. *Kessler, Cle. *Prescott, Dal. Taylor, Buf. Siemian, Den. *Wentz, Phi. Keenum, L.A. Brees, N.O.	Att 42 31 27 28 21 19 22 38 30 23 26 41 41	Comp 28 22 16 17 15 14 18 28 19 14 15 22 27	Comp% 66.7 71.0 59.3 60.7 71.4 73.7 81.8 73.7 63.3 60.9 57.7 53.7 65.9	Yards 418 276 261 258 159 125 131 298 304 209 211 344 272	YPA 9.95 8.90 9.67 9.21 7.57 6.58 5.95 7.84 10.13 9.09 8.12 8.39 6.63	TD 4 2 2 4 1 1 1 3 2 1 3 1	TD% 9.5 6.5 7.4 14.3 4.8 5.3 4.5 2.6 10.0 8.7 3.8 7.3 2.4	Int 0 0 0 1 0 0 0 0 2 1 0 0 1 0 0	Int% Rating 0.0 130.9 0.0 119.8 0.0 116.4 3.6 115.8 0.0 109.0 0.0 108.4 0.0 106.6 0.0 104.9 6.7 102.6 4.3 101.5 0.0 96.8 2.4 96.0 0.0 92.7
Rank  1) 2) 3) 4) 5) 6) 7) 8) 9) 10) 11) 12) 13) 14)	Player, Team Roethlisberger, Pit. Ryan, Atl. Manning, NY-G A. Rodgers, G.B. Hoyer, Chi. Bradford, Min. *Kessler, Cle. *Prescott, Dal. Taylor, Buf. Siemian, Den. *Wentz, Phi. Keenum, L.A. Brees, N.O. Flacco, Bal.	Att 42 31 27 28 21 19 22 38 30 23 26 41 41 50	Comp 28 22 16 17 15 14 18 28 19 14 15 22 27 32	Comp% 66.7 71.0 59.3 60.7 71.4 73.7 81.8 73.7 63.3 60.9 57.7 53.7 65.9 64.0	Yards 418 276 261 258 159 125 131 298 304 209 211 344 272 351	YPA 9.95 8.90 9.67 9.21 7.57 6.58 5.95 7.84 10.13 9.09 8.12 8.39 6.63 7.02	TD 4 2 2 4 1 1 1 1 3 2 1 3 1 1	TD% 9.5 6.5 7.4 14.3 4.8 5.3 4.5 2.6 10.0 8.7 3.8 7.3 2.4 2.0	Int 0 0 0 1 0 0 0 0 2 1 0 0 0 0 0 0 0 0 0 0	Int% Rating 0.0 130.9 0.0 119.8 0.0 116.4 3.6 115.8 0.0 109.0 0.0 108.4 0.0 106.6 0.0 104.9 6.7 102.6 4.3 101.5 0.0 96.8 2.4 96.0 0.0 92.7 0.0 91.3
Rank 1) 2) 3) 4) 5) 6) 7) 8) 9) 10) 11) 12) 13) 14) 15)	Player, Team Roethlisberger, Pit. Ryan, Atl. Manning, NY-G A. Rodgers, G.B. Hoyer, Chi. Bradford, Min. *Kessler, Cle. *Prescott, Dal. Taylor, Buf. Siemian, Den. *Wentz, Phi. Keenum, L.A. Brees, N.O. Flacco, Bal. Rivers, S.D.	Att 42 31 27 28 21 19 22 38 30 23 26 41 41 50 38	Comp 28 22 16 17 15 14 18 28 19 14 15 22 27 32 21	Comp% 66.7 71.0 59.3 60.7 71.4 73.7 81.8 73.7 63.3 60.9 57.7 53.7 65.9 64.0 55.3	Yards 418 276 261 258 159 125 131 298 304 209 211 344 272 351 294	YPA 9.95 8.90 9.67 9.21 7.57 6.58 5.95 7.84 10.13 9.09 8.12 8.39 6.63 7.02 7.74	TD 4 2 2 4 1 1 1 1 3 2 1 3 1 1 1 1	TD% 9.5 6.5 7.4 14.3 4.8 5.3 4.5 2.6 10.0 8.7 3.8 7.3 2.4 2.0 2.6	Int 0 0 0 1 0 0 0 0 1 0 0 0 0 0 0 0 0 0 0	Int% Rating 0.0 130.9 0.0 119.8 0.0 116.4 3.6 115.8 0.0 109.0 0.0 108.4 0.0 106.6 0.0 104.9 6.7 102.6 4.3 101.5 0.0 96.8 2.4 96.0 0.0 92.7 0.0 91.3 0.0 89.1
Rank 1) 2) 3) 4) 5) 6) 7) 8) 9) 10) 11) 12) 13) 14) 15) 16)	Player, Team Roethlisberger, Pit. Ryan, Atl. Manning, NY-G A. Rodgers, G.B. Hoyer, Chi. Bradford, Min. *Kessler, Cle. *Prescott, Dal. Taylor, Buf. Siemian, Den. *Wentz, Phi. Keenum, L.A. Brees, N.O. Flacco, Bal. Rivers, S.D. Cousins, Was.	Att 42 31 27 28 21 19 22 38 30 23 26 41 41 50 38 36	Comp 28 22 16 17 15 14 18 28 19 14 15 22 27 32 21 25	Comp% 66.7 71.0 59.3 60.7 71.4 73.7 81.8 73.7 63.3 60.9 57.7 53.7 65.9 64.0 55.3 69.4	Yards 418 276 261 258 159 125 131 298 304 209 211 344 272 351 294 283	YPA 9.95 8.90 9.67 9.21 7.57 6.58 5.95 7.84 10.13 9.09 8.12 8.39 6.63 7.02 7.74 7.86	TD 4 2 2 4 1 1 1 1 3 2 1 3 1 1	TD% 9.5 6.5 7.4 14.3 4.8 5.3 4.5 2.6 10.0 8.7 3.8 7.3 2.4 2.0 2.6 5.6	Int 0 0 0 1 0 0 0 0 2 1 0 0 0 0 0 2 2 1 0 0 0 2 2 1 0 0 0 0	Int% Rating 0.0 130.9 0.0 119.8 0.0 116.4 3.6 115.8 0.0 109.0 0.0 108.4 0.0 106.6 0.0 104.9 6.7 102.6 4.3 101.5 0.0 96.8 2.4 96.0 0.0 92.7 0.0 91.3 0.0 89.1 5.6 88.1
Rank 1) 2) 3) 4) 5) 6) 7) 8) 9) 10) 11) 12) 13) 14) 15)	Player, Team Roethlisberger, Pit. Ryan, Atl. Manning, NY-G A. Rodgers, G.B. Hoyer, Chi. Bradford, Min. *Kessler, Cle. *Prescott, Dal. Taylor, Buf. Siemian, Den. *Wentz, Phi. Keenum, L.A. Brees, N.O. Flacco, Bal. Rivers, S.D.	Att 42 31 27 28 21 19 22 38 30 23 26 41 41 50 38	Comp 28 22 16 17 15 14 18 28 19 14 15 22 27 32 21	Comp% 66.7 71.0 59.3 60.7 71.4 73.7 81.8 73.7 63.3 60.9 57.7 53.7 65.9 64.0 55.3	Yards 418 276 261 258 159 125 131 298 304 209 211 344 272 351 294	YPA 9.95 8.90 9.67 9.21 7.57 6.58 5.95 7.84 10.13 9.09 8.12 8.39 6.63 7.02 7.74	TD 4 2 2 4 1 1 1 1 3 2 1 3 1 1 1 2	TD% 9.5 6.5 7.4 14.3 4.8 5.3 4.5 2.6 10.0 8.7 3.8 7.3 2.4 2.0 2.6	Int 0 0 0 1 0 0 0 0 1 0 0 0 0 0 0 0 0 0 0	Int% Rating 0.0 130.9 0.0 119.8 0.0 116.4 3.6 115.8 0.0 109.0 0.0 108.4 0.0 106.6 0.0 104.9 6.7 102.6 4.3 101.5 0.0 96.8 2.4 96.0 0.0 92.7 0.0 91.3 0.0 89.1
Rank  1) 2) 3) 4) 5) 6) 7) 8) 9) 10) 11) 12) 13) 14) 15) 16) 17)	Player, Team Roethlisberger, Pit. Ryan, Atl. Manning, NY-G A. Rodgers, G.B. Hoyer, Chi. Bradford, Min. *Kessler, Cle. *Prescott, Dal. Taylor, Buf. Siemian, Den. *Wentz, Phi. Keenum, L.A. Brees, N.O. Flacco, Bal. Rivers, S.D. Cousins, Was. Carr, Oak.	Att 42 31 27 28 21 19 22 38 30 23 26 41 41 50 38 36 38	Comp 28 22 16 17 15 14 18 28 19 14 15 22 27 32 21 25 22	Comp% 66.7 71.0 59.3 60.7 71.4 73.7 81.8 73.7 63.3 60.9 57.7 53.7 65.9 64.0 55.3 69.4 57.9	Yards 418 276 261 258 159 125 131 298 304 209 211 344 272 351 294 283 214	YPA 9.95 8.90 9.67 9.21 7.57 6.58 5.95 7.84 10.13 9.09 8.12 8.39 6.63 7.02 7.74 7.86 5.63	TD 4 2 2 4 1 1 1 3 2 1 3 1 1 1 2 1	TD% 9.5 6.5 7.4 14.3 4.8 5.3 4.5 2.6 10.0 8.7 3.8 7.3 2.4 2.0 2.6 5.6 2.6	Int     0     0     0     1     0     0     0     2     1     0     0     0     2     1     0     0     0     2     0	Int% Rating 0.0 130.9 0.0 119.8 0.0 116.4 3.6 115.8 0.0 109.0 0.0 108.4 0.0 106.6 0.0 104.9 6.7 102.6 4.3 101.5 0.0 96.8 2.4 96.0 0.0 92.7 0.0 91.3 0.0 89.1 5.6 88.1 0.0 82.6
Rank  1) 2) 3) 4) 5) 6) 7) 8) 9) 10) 11) 12) 13) 14) 15) 16) 17) 18)	Player, Team Roethlisberger, Pit. Ryan, Atl. Manning, NY-G A. Rodgers, G.B. Hoyer, Chi. Bradford, Min. *Kessler, Cle. *Prescott, Dal. Taylor, Buf. Siemian, Den. *Wentz, Phi. Keenum, L.A. Brees, N.O. Flacco, Bal. Rivers, S.D. Cousins, Was. Carr, Oak. Luck, Ind.	Att 42 31 27 28 21 19 22 38 30 23 26 41 41 50 38 36 38	Comp 28 22 16 17 15 14 18 28 19 14 15 22 27 32 21 25 22 23	Comp% 66.7 71.0 59.3 60.7 71.4 73.7 81.8 73.7 63.3 60.9 57.7 53.7 65.9 64.0 55.3 69.4 57.9 56.1 59.5 58.5	Yards 418 276 261 258 159 125 131 298 304 209 211 344 272 351 294 283 214 278	YPA 9.95 8.90 9.67 9.21 7.57 6.58 5.95 7.84 10.13 9.09 8.12 8.39 6.63 7.74 7.86 5.63 6.78	TD 4 2 2 4 1 1 1 1 3 2 1 3 1 1 1 2 1 3	TD% 9.5 6.5 7.4 14.3 4.8 5.3 4.5 2.6 10.0 8.7 3.8 7.3 2.4 2.0 2.6 5.6 2.6 7.3	Int     0     0     0     1     0     0     0     2     1     0     0     2     1     0     0     2     1     0     0     2     2	Int% Rating 0.0 130.9 0.0 119.8 0.0 116.4 3.6 115.8 0.0 109.0 0.0 108.4 0.0 106.6 0.0 104.9 6.7 102.6 4.3 101.5 0.0 96.8 2.4 96.0 0.0 92.7 0.0 91.3 0.0 89.1 5.6 88.1 0.0 82.6 4.9 81.1
Rank  1) 2) 3) 4) 5) 6) 7) 8) 9) 10) 11) 12) 13) 14) 15) 16) 17) 18) 19) 20) 21)	Player, Team Roethlisberger, Pit. Ryan, Atl. Manning, NY-G A. Rodgers, G.B. Hoyer, Chi. Bradford, Min. *Kessler, Cle. *Prescott, Dal. Taylor, Buf. Siemian, Den. *Wentz, Phi. Keenum, L.A. Brees, N.O. Flacco, Bal. Rivers, S.D. Cousins, Was. Carr, Oak. Luck, Ind. Palmer, Ariz Osweiler, Hou. Tannehill, Mia.	Att 42 31 27 28 21 19 22 38 30 23 26 41 41 50 38 36 38 41 37 41 36	Comp 28 22 16 17 15 14 18 28 19 14 15 22 27 32 21 25 22 23 22 24 20	Comp% 66.7 71.0 59.3 60.7 71.4 73.7 81.8 73.7 63.3 60.9 57.7 53.7 65.9 64.0 55.3 69.4 57.9 56.1 59.5 58.5 55.6	Yards 418 276 261 258 159 125 131 298 304 209 211 344 272 351 294 283 214 278 271 297 247	YPA 9.95 8.90 9.67 9.21 7.57 6.58 5.95 7.84 10.13 9.09 8.12 8.39 6.63 7.02 7.74 7.86 5.63 6.78 7.32 7.24 6.86	TD 4 2 2 4 1 1 1 3 2 1 3 1 1 1 2 1 3 1 1 1 1 1 1 1	TD% 9.5 6.5 7.4 14.3 4.8 5.3 4.5 2.6 10.0 8.7 3.8 7.3 2.4 2.0 2.6 5.6 2.6 7.3 2.7 2.4 2.8	Int     0     0     0     0     0     0     0     2     1     0     0     2     1     0     0     2     1     1	Int% Rating 0.0 130.9 0.0 119.8 0.0 116.4 3.6 115.8 0.0 109.0 0.0 108.4 0.0 106.6 0.0 104.9 6.7 102.6 4.3 101.5 0.0 96.8 2.4 96.0 0.0 92.7 0.0 91.3 0.0 89.1 5.6 88.1 0.0 82.6 4.9 81.1 2.7 79.9 2.4 79.0 2.8 74.7
Rank  1) 2) 3) 4) 5) 6) 7) 8) 9) 10) 11) 12) 13) 14) 15) 16) 17) 18) 19) 20) 21)	Player, Team Roethlisberger, Pit. Ryan, Atl. Manning, NY-G A. Rodgers, G.B. Hoyer, Chi. Bradford, Min. *Kessler, Cle. *Prescott, Dal. Taylor, Buf. Siemian, Den. *Wentz, Phi. Keenum, L.A. Brees, N.O. Flacco, Bal. Rivers, S.D. Cousins, Was. Carr, Oak. Luck, Ind. Palmer, Ariz Osweiler, Hou. Tannehill, Mia. Winston, T.B.	Att 42 31 27 28 21 19 22 38 30 23 26 41 41 50 38 36 38 41 37 41 36	Comp 28 22 16 17 15 14 18 28 19 14 15 22 27 32 21 25 22 23 22 24 20 25	Comp% 66.7 71.0 59.3 60.7 71.4 73.7 81.8 73.7 63.3 60.9 57.7 53.7 65.9 64.0 55.3 69.4 57.9 56.1 59.5 58.5 55.6 58.1	Yards 418 276 261 258 159 125 131 298 304 209 211 344 272 351 294 283 214 278 271 297 247	YPA 9.95 8.90 9.67 9.21 7.57 6.58 5.95 7.84 10.13 9.09 8.12 8.39 6.63 7.02 7.74 7.86 5.63 6.78 7.32 7.24 6.86	TD 4 2 2 4 1 1 1 1 3 2 1 3 1 1 1 2 1 1 1 1 2 1 1 2 1 1 1 1	TD% 9.5 6.5 7.4 14.3 4.8 5.3 4.5 2.6 10.0 8.7 3.8 7.3 2.4 2.0 2.6 5.6 2.6 7.3 2.7 2.4 2.8 4.7	Int 0 0 0 1 0 0 0 0 2 1 0 0 0 2 1 1 1 1 2	Int% Rating 0.0 130.9 0.0 119.8 0.0 116.4 3.6 115.8 0.0 109.0 0.0 108.4 0.0 106.6 0.0 104.9 6.7 102.6 4.3 101.5 0.0 96.8 2.4 96.0 0.0 92.7 0.0 91.3 0.0 89.1 5.6 88.1 0.0 82.6 4.9 81.1 2.7 79.9 2.4 79.0 2.8 74.7 4.7 74.5
Rank  1) 2) 3) 4) 5) 6) 7) 8) 9) 10) 11) 12) 13) 14) 15) 16) 17) 18) 19) 20) 21) 22) 23)	Player, Team Roethlisberger, Pit. Ryan, Atl. Manning, NY-G A. Rodgers, G.B. Hoyer, Chi. Bradford, Min. *Kessler, Cle. *Prescott, Dal. Taylor, Buf. Siemian, Den. *Wentz, Phi. Keenum, L.A. Brees, N.O. Flacco, Bal. Rivers, S.D. Cousins, Was. Carr, Oak. Luck, Ind. Palmer, Ariz Osweiler, Hou. Tannehill, Mia. Winston, T.B. Mariota, Ten.	Att 42 31 27 28 21 19 22 38 30 23 26 41 41 50 38 36 38 41 37 41 36	Comp 28 22 16 17 15 14 18 28 19 14 15 22 27 32 21 25 22 24 20 25 22	Comp% 66.7 71.0 59.3 60.7 71.4 73.7 81.8 73.7 63.3 60.9 57.7 53.7 65.9 64.0 55.3 69.4 57.9 56.1 59.5 58.5 55.6 58.1 57.9	Yards 418 276 261 258 159 125 131 298 304 209 211 344 272 351 294 283 214 278 271 297 247 287	YPA 9.95 8.90 9.67 9.21 7.57 6.58 5.95 7.84 10.13 9.09 8.12 8.39 6.63 7.02 7.74 7.86 5.63 6.78 7.24 6.86	TD 4 2 2 4 1 1 1 1 3 2 1 3 1 1 1 2 1 3 1 1 1 2 0	TD% 9.5 6.5 7.4 14.3 4.8 5.3 4.5 2.6 10.0 8.7 3.8 7.3 2.4 2.0 2.6 5.6 2.6 7.3 2.7 2.4 2.8 4.7 0.0	Int     0     0     0     0     0     0     0     0     0     2     1     0     0     2     1     1     1     2     1	Int% Rating 0.0 130.9 0.0 119.8 0.0 116.4 3.6 115.8 0.0 109.0 0.0 108.4 0.0 106.6 0.0 104.9 6.7 102.6 4.3 101.5 0.0 96.8 2.4 96.0 0.0 92.7 0.0 91.3 0.0 89.1 5.6 88.1 0.0 82.6 4.9 81.1 2.7 79.9 2.4 79.0 2.8 74.7 4.7 74.5 2.6 70.3
Rank  1) 2) 3) 4) 5) 6) 7) 8) 9) 10) 11) 12) 13) 14) 15) 16) 17) 18) 19) 20) 21) 22) 23)	Player, Team Roethlisberger, Pit. Ryan, Atl. Manning, NY-G A. Rodgers, G.B. Hoyer, Chi. Bradford, Min. *Kessler, Cle. *Prescott, Dal. Taylor, Buf. Siemian, Den. *Wentz, Phi. Keenum, L.A. Brees, N.O. Flacco, Bal. Rivers, S.D. Cousins, Was. Carr, Oak. Luck, Ind. Palmer, Ariz Osweiler, Hou. Tannehill, Mia. Winston, T.B. Mariota, Ten. Newton, Car.	Att 42 31 27 28 21 19 22 38 30 23 26 41 41 50 38 36 38 41 37 41 36 43 38	Comp 28 22 16 17 15 14 18 28 19 14 15 22 27 32 21 25 22 24 20 25 22 24 20 25 22	Comp% 66.7 71.0 59.3 60.7 71.4 73.7 81.8 73.7 63.3 60.9 57.7 53.7 65.9 64.0 55.3 69.4 57.9 56.1 59.5 58.5 55.6 58.1 57.9	Yards 418 276 261 258 159 125 131 298 304 209 211 344 272 351 294 283 214 278 271 297 247 287 282	YPA 9.95 8.90 9.67 9.21 7.57 6.58 5.95 7.84 10.13 9.09 8.12 8.39 6.63 7.02 7.74 7.86 5.63 6.78 7.24 6.86 6.67 7.42 8.00	TD 4 2 2 4 1 1 1 1 3 2 1 3 1 1 1 2 1 3 1 1 1 2 0 0 1	TD% 9.5 6.5 7.4 14.3 4.8 5.3 4.5 2.6 10.0 8.7 3.8 7.3 2.4 2.0 2.6 5.6 2.6 7.3 2.7 2.4 2.8 4.7 0.0 2.4	Int     0     0     0     0     0     0     0     0     0     2     1     0     0     2     1     1     1     2     1	Int% Rating 0.0 130.9 0.0 119.8 0.0 116.4 3.6 115.8 0.0 109.0 0.0 108.4 0.0 106.6 0.0 104.9 6.7 102.6 4.3 101.5 0.0 96.8 2.4 96.0 0.0 92.7 0.0 91.3 0.0 89.1 5.6 88.1 0.0 82.6 4.9 81.1 2.7 79.9 2.4 79.0 2.8 74.7 4.7 74.5 2.6 70.3
Rank  1) 2) 3) 4) 5) 6) 7) 8) 9) 10) 11) 12) 13) 14) 15) 16) 17) 18) 19) 20) 21) 22) 23) 24) 25)	Player, Team Roethlisberger, Pit. Ryan, Atl. Manning, NY-G A. Rodgers, G.B. Hoyer, Chi. Bradford, Min. *Kessler, Cle. *Prescott, Dal. Taylor, Buf. Siemian, Den. *Wentz, Phi. Keenum, L.A. Brees, N.O. Flacco, Bal. Rivers, S.D. Cousins, Was. Carr, Oak. Luck, Ind. Palmer, Ariz Osweiler, Hou. Tannehill, Mia. Winston, T.B. Mariota, Ten. Newton, Car. Stafford, Det.	Att 42 31 27 28 21 19 22 38 30 23 26 41 41 50 38 36 38 41 37 41 36 43	Comp 28 22 16 17 15 14 18 28 19 14 15 22 27 32 21 25 22 24 20 25 22 24 20 25 22	Comp% 66.7 71.0 59.3 60.7 71.4 73.7 81.8 73.7 63.3 60.9 57.7 53.7 65.9 64.0 55.3 69.4 57.9 56.1 59.5 58.5 55.6 58.1 57.9 56.1 60.5	Yards 418 276 261 258 159 125 131 298 304 209 211 344 272 351 294 283 214 278 271 297 287 287 282	YPA 9.95 8.90 9.67 9.21 7.57 6.58 5.95 7.84 10.13 9.09 8.12 8.39 6.63 7.02 7.74 7.86 5.63 6.78 7.32 7.24 6.86 6.67 7.42 8.00 7.18	TD 4 2 2 4 1 1 1 1 3 2 1 3 1 1 1 2 1 3 1 1 1 1 2 0 0 1 1 1	TD% 9.5 6.5 7.4 14.3 4.8 5.3 4.5 2.6 10.0 8.7 3.8 7.3 2.4 2.0 2.6 5.6 2.7 2.4 2.8 4.7 0.0 2.4 2.6	Int     0    0    0    0    0    0    0	Int% Rating 0.0 130.9 0.0 119.8 0.0 116.4 3.6 115.8 0.0 109.0 0.0 108.4 0.0 106.6 0.0 104.9 6.7 102.6 4.3 101.5 0.0 96.8 2.4 96.0 0.0 92.7 0.0 91.3 0.0 89.1 5.6 88.1 0.0 82.6 4.9 81.1 2.7 79.9 2.4 79.0 2.8 74.7 4.7 74.5 2.6 70.3 4.9 70.0 5.3 69.3
Rank  1) 2) 3) 4) 5) 6) 7) 8) 9) 10) 11) 12) 13) 14) 15) 16) 17) 18) 19) 20) 21) 22) 23) 24) 25) 26)	Player, Team Roethlisberger, Pit. Ryan, Atl. Manning, NY-G A. Rodgers, G.B. Hoyer, Chi. Bradford, Min. *Kessler, Cle. *Prescott, Dal. Taylor, Buf. Siemian, Den. *Wentz, Phi. Keenum, L.A. Brees, N.O. Flacco, Bal. Rivers, S.D. Cousins, Was. Carr, Oak. Luck, Ind. Palmer, Ariz Osweiler, Hou. Tannehill, Mia. Winston, T.B. Mariota, Ten. Newton, Car. Stafford, Det. A. Smith, K.C.	Att 42 31 27 28 21 19 22 38 30 23 26 41 41 50 38 36 38 41 37 41 36 43 38 41 38 40	Comp 28 22 16 17 15 14 18 28 19 14 15 22 27 32 21 25 22 24 20 25 22 24 20 25 22 24 20 25 22 24 20 25 22 24 20 25 22 24 20 25 22 24 20 25 22 24 20 25 22 24 20 25 22 24 20 25 22 24 20 25 22 24 20 25 22 24 20 25 22 24 20 25 22 24 20 25 22 24 20 25 22 24 20 25 22 24 20 25 22 24 20 25 22 24 20 25 22 24 20 25 22 24 20 25 22 24 20 25 22 24 20 25 22 24 20 25 22 24 20 25 22 24 20 25 22 24 20 25 22 24 20 25 22 24 20 25 22 24 20 25 22 24 20 25 22 24 20 25 22 24 20 25 22 24 20 25 22 24 20 25 22 24 20 25 22 24 20 25 22 24 20 25 22 24 20 25 22 24 20 25 22 24 20 25 22 24 20 25 22 24 20 25 22 24 20 25 22 24 20 25 22 24 20 25 22 24 20 25 22 22 24 20 25 22 24 20 25 22 24 20 25 22 24 20 25 22 24 20 25 22 24 20 25 26 27 27 28 28 28 28 28 28 28 28 28 28 28 28 28	Comp% 66.7 71.0 59.3 60.7 71.4 73.7 81.8 73.7 63.3 60.9 57.7 53.7 65.9 64.0 55.3 69.4 57.9 56.1 59.5 55.6 58.1 57.9 56.1 57.9 56.1 57.9 56.1 57.9 56.1 57.9 56.1 57.9 56.1 57.9 56.1 57.9 56.1 57.9 56.1 57.9 56.1 57.9 56.1 57.9 56.1 57.9 56.1 57.9 56.1 57.9 56.1 57.9 56.1 57.9 56.1 57.9 56.1 57.9 56.1 57.9 56.1 57.9 56.1 57.9 56.1 57.9 56.1 57.9 56.1 57.9 56.1 57.9 56.1 57.9 56.1 57.9 56.1 57.9 56.1 57.9 56.1 57.9 56.1 57.9 56.1 57.9 56.1 57.9 56.1 57.9 56.1 57.9 56.1 57.9 56.1 57.9 56.1 57.9 56.1 57.9 56.1 57.9 56.1 57.9 56.1 57.9 56.1 57.9 56.1 57.9 56.1 57.9 56.1 57.9 56.1 57.9 56.1 57.9 56.1 57.9 56.1 57.9 56.1 57.9 56.1 57.9 57.9 57.0 57.0 57.0 57.0 57.0 57.0 57.0 57.0	Yards 418 276 261 258 159 125 131 298 304 209 211 344 272 351 294 283 214 278 271 287 287 287 287 287 282	YPA 9.95 8.90 9.67 9.21 7.57 6.58 5.95 7.84 10.13 9.09 8.12 8.39 6.63 7.02 7.74 7.86 5.63 6.78 7.32 7.24 6.86 6.67 7.42 8.00 7.18 5.05	TD 4 2 2 4 1 1 1 1 3 2 1 3 1 1 1 2 1 3 1 1 1 1 2 0 0 1 1 0	TD% 9.5 6.5 7.4 14.3 4.8 5.3 4.5 2.6 10.0 8.7 3.8 7.3 2.4 2.0 2.6 5.6 2.7 2.4 2.8 4.7 0.0 2.4 2.6 0.0	Int     0    0    0    0    0    0    0	Int% Rating 0.0 130.9 0.0 119.8 0.0 116.4 3.6 115.8 0.0 109.0 0.0 108.4 0.0 106.6 0.0 104.9 6.7 102.6 4.3 101.5 0.0 96.8 2.4 96.0 0.0 92.7 0.0 91.3 0.0 89.1 5.6 88.1 0.0 82.6 4.9 81.1 2.7 79.9 2.4 79.0 2.8 74.7 4.7 74.5 2.6 70.3 4.9 70.0 5.3 69.3 0.0 69.0
Rank  1) 2) 3) 4) 5) 6) 7) 8) 9) 10) 11) 12) 13) 14) 15) 16) 17) 18) 19) 20) 21) 22) 23) 24) 25) 26) 27)	Player, Team Roethlisberger, Pit. Ryan, Atl. Manning, NY-G A. Rodgers, G.B. Hoyer, Chi. Bradford, Min. *Kessler, Cle. *Prescott, Dal. Taylor, Buf. Siemian, Den. *Wentz, Phi. Keenum, L.A. Brees, N.O. Flacco, Bal. Rivers, S.D. Cousins, Was. Carr, Oak. Luck, Ind. Palmer, Ariz Osweiler, Hou. Tannehill, Mia. Winston, T.B. Mariota, Ten. Newton, Car. Stafford, Det. A. Smith, K.C. Gabbert, S.F.	Att 42 31 27 28 21 19 22 38 30 23 26 41 41 50 38 36 38 41 37 41 36 43 38 41 38 40 41	Comp 28 22 16 17 15 14 18 28 19 14 15 22 27 32 21 25 22 24 20 25 23 22 24 20 25 22 23 22 24 20 25 22 23 22 24 20 25 22 23 22 24 20 25 22 23 22 24 20 25 22 23 22 24 20 25 22 23 22 24 20 25 22 23 22 24 20 25 22 23 22 24 20 25 22 23 22 24 20 25 22 23 22 24 20 25 22 23 22 24 20 25 22 23 22 24 20 25 22 23 22 24 20 25 22 23 22 24 20 25 22 23 23 22 22 24 20 22 22	Comp% 66.7 71.0 59.3 60.7 71.4 73.7 81.8 73.7 63.3 60.9 57.7 53.7 65.9 64.0 55.3 69.4 57.9 56.1 59.5 55.6 58.1 57.9 56.1 57.9 56.1 57.9 56.1 57.9 56.1 57.9 56.1 57.9 56.1 57.9 56.1 57.9 56.1 57.9 56.1 57.9 56.1 57.9 56.1 57.9 56.1 57.9 56.1 57.9 56.1 57.9 56.1 57.9 56.1 57.9 56.1 57.9 56.1 57.9 56.1 57.9 56.1 57.9 56.1 57.9 56.1 57.9 56.1 57.9 56.1 57.9 56.1 57.9 56.1 57.9 56.1 57.9 56.1 57.9 56.1 57.9 56.1 57.9 56.1 57.9 56.1 57.9 56.1 57.9 56.1 57.9 56.1 57.9 56.1 57.9 56.1 57.9 56.1 57.9 56.1 57.9 56.1 57.9 56.1 57.9 56.1 57.9 56.1 57.9 56.1 57.9 56.1 57.9 56.1 57.9 56.1 57.9 56.1 57.9 56.1 57.9 56.1 57.9 56.1 57.9 56.1 57.9 57.9 57.9 57.9 57.9 57.9 57.9 57.9	Yards 418 276 261 258 159 125 131 298 304 209 211 344 272 351 294 283 214 278 271 287 287 287 287 287 281	YPA 9.95 8.90 9.67 9.21 7.57 6.58 5.95 7.84 10.13 9.09 8.12 8.39 6.63 7.02 7.74 7.86 5.63 6.78 7.32 7.24 6.86 6.67 7.42 8.00 7.18 5.05 3.76	TD 4 2 2 4 1 1 1 1 3 2 1 3 1 1 1 2 1 3 1 1 1 1 2 0 0 1 1 0 2	TD% 9.5 6.5 7.4 14.3 4.8 5.3 4.5 2.6 10.0 8.7 3.8 7.3 2.4 2.0 2.6 5.6 2.6 7.3 2.7 2.4 2.8 4.7 0.0 2.4 2.6 0.0 4.9	Int     0    0    0    0    0    0    0	Int% Rating 0.0 130.9 0.0 119.8 0.0 116.4 3.6 115.8 0.0 109.0 0.0 108.4 0.0 106.6 0.0 104.9 6.7 102.6 4.3 101.5 0.0 96.8 2.4 96.0 0.0 92.7 0.0 91.3 0.0 89.1 5.6 88.1 0.0 82.6 4.9 81.1 2.7 79.9 2.4 79.0 2.8 74.7 4.7 74.5 2.6 70.3 4.9 70.0 5.3 69.3 0.0 69.0 2.4 68.5
Rank  1) 2) 3) 4) 5) 6) 7) 8) 9) 10) 11) 12) 13) 14) 15) 16) 17) 18) 19) 20) 21) 22) 23) 24) 25) 26) 27) 28)	Player, Team Roethlisberger, Pit. Ryan, Atl. Manning, NY-G A. Rodgers, G.B. Hoyer, Chi. Bradford, Min. *Kessler, Cle. *Prescott, Dal. Taylor, Buf. Siemian, Den. *Wentz, Phi. Keenum, L.A. Brees, N.O. Flacco, Bal. Rivers, S.D. Cousins, Was. Carr, Oak. Luck, Ind. Palmer, Ariz Osweiler, Hou. Tannehill, Mia. Winston, T.B. Mariota, Ten. Newton, Car. Stafford, Det. A. Smith, K.C. Gabbert, S.F. Fitzpatrick, NY-J	Att 42 31 27 28 21 19 22 38 30 23 26 41 41 50 38 36 38 41 37 41 36 43 38 41 38 40 41 40	Comp  28  22  16  17  15  14  18  28  19  14  15  22  27  32  21  25  22  23  22  24  20  25  22  23  22  24  20  25  22  24	Comp% 66.7 71.0 59.3 60.7 71.4 73.7 81.8 73.7 63.3 60.9 57.7 53.7 65.9 64.0 55.3 69.4 57.9 56.1 59.5 55.6 58.1 57.9 56.1 57.9 60.0 53.7 60.0	Yards 418 276 261 258 159 125 131 298 304 209 211 344 272 351 294 283 214 278 271 297 287 287 282 328 273 202 154 325	YPA 9.95 8.90 9.67 9.21 7.57 6.58 5.95 7.84 10.13 9.09 8.12 8.39 6.63 7.02 7.74 7.86 5.63 6.78 7.32 7.24 6.86 6.67 7.42 8.00 7.18 5.05 3.76 8.13	TD 4 2 2 4 1 1 1 1 3 3 1 1 1 2 1 3 1 1 1 2 0 0 1 1 0 2 0 0	TD% 9.5 6.5 7.4 14.3 4.8 5.3 4.5 2.6 10.0 8.7 3.8 7.3 2.4 2.0 2.6 5.6 2.6 7.3 2.7 2.4 2.8 4.7 0.0 4.9 0.0	Int     0    0    0    0    0    0    0	Int% Rating 0.0 130.9 0.0 119.8 0.0 116.4 3.6 115.8 0.0 109.0 0.0 108.4 0.0 106.6 0.0 104.9 6.7 102.6 4.3 101.5 0.0 96.8 2.4 96.0 0.0 92.7 0.0 91.3 0.0 89.1 5.6 88.1 0.0 82.6 4.9 81.1 2.7 79.9 2.4 79.0 2.8 74.7 4.7 74.5 2.6 70.3 4.9 70.0 5.3 69.3 0.0 69.0 2.4 68.5 5.0 65.1
Rank  1) 2) 3) 4) 5) 6) 7) 8) 9) 10) 11) 12) 13) 14) 15) 16) 17) 18) 19) 20) 21) 22) 23) 24) 25) 26) 27) 28) 29)	Player, Team Roethlisberger, Pit. Ryan, Atl. Manning, NY-G A. Rodgers, G.B. Hoyer, Chi. Bradford, Min. *Kessler, Cle. *Prescott, Dal. Taylor, Buf. Siemian, Den. *Wentz, Phi. Keenum, L.A. Brees, N.O. Flacco, Bal. Rivers, S.D. Cousins, Was. Carr, Oak. Luck, Ind. Palmer, Ariz Osweiler, Hou. Tannehill, Mia. Winston, T.B. Mariota, Ten. Newton, Car. Stafford, Det. A. Smith, K.C. Gabbert, S.F. Fitzpatrick, NY-J Dalton, Cin.	Att 42 31 27 28 21 19 22 38 30 23 26 41 41 50 38 36 38 41 37 41 36 43 38 41 38 40 41 40 43	Comp  28  22  16  17  15  14  18  28  19  14  15  22  27  32  21  25  22  24  20  25  22  24  20  25  22  24  20  25  22  24  20  25  22  24  20  25  22  24  20  25  22  24  20  25  22  24  20  25  22  24  20  25  22  24  20  25  22  24  24  24  24	Comp% 66.7 71.0 59.3 60.7 71.4 73.7 81.8 73.7 63.3 60.9 57.7 65.9 64.0 55.3 69.4 57.9 56.1 59.5 58.5 55.6 58.1 57.9 60.0 55.8	Yards 418 276 261 258 159 125 131 298 304 209 211 344 272 351 294 283 214 278 271 297 247 287 282 328 273 202 154 325 268	YPA 9.95 8.90 9.67 9.21 7.57 6.58 5.95 7.84 10.13 9.09 8.12 8.39 6.63 7.74 7.86 5.63 6.78 7.24 6.86 6.67 7.18 5.05 3.76 8.13 6.23	TD 4 2 2 4 1 1 1 1 3 2 1 3 1 1 1 2 1 3 1 1 1 1 2 0 0 1 1 0 2	TD% 9.5 6.5 7.4 14.3 4.8 5.3 4.5 2.6 10.0 8.7 3.8 7.3 2.4 2.0 2.6 5.6 2.6 7.3 2.7 2.4 2.8 4.7 0.0 2.6 0.0 4.9 0.0 0.0	Int     0    0    0    0    0    0    0	Int% Rating 0.0 130.9 0.0 119.8 0.0 116.4 3.6 115.8 0.0 109.0 0.0 108.4 0.0 106.6 0.0 104.9 6.7 102.6 4.3 101.5 0.0 96.8 2.4 96.0 0.0 92.7 0.0 91.3 0.0 89.1 5.6 88.1 0.0 82.6 4.9 81.1 2.7 79.9 2.4 79.0 2.8 74.7 4.7 74.5 2.6 70.3 4.9 70.0 5.3 69.3 0.0 69.0 2.4 68.5 5.0 65.1 2.3 64.9
Rank  1) 2) 3) 4) 5) 6) 7) 8) 9) 10) 11) 12) 13) 14) 15) 16) 17) 18) 19) 20) 21) 22) 23) 24) 25) 26) 27) 28)	Player, Team Roethlisberger, Pit. Ryan, Atl. Manning, NY-G A. Rodgers, G.B. Hoyer, Chi. Bradford, Min. *Kessler, Cle. *Prescott, Dal. Taylor, Buf. Siemian, Den. *Wentz, Phi. Keenum, L.A. Brees, N.O. Flacco, Bal. Rivers, S.D. Cousins, Was. Carr, Oak. Luck, Ind. Palmer, Ariz Osweiler, Hou. Tannehill, Mia. Winston, T.B. Mariota, Ten. Newton, Car. Stafford, Det. A. Smith, K.C. Gabbert, S.F. Fitzpatrick, NY-J	Att 42 31 27 28 21 19 22 38 30 23 26 41 41 50 38 36 38 41 37 41 36 43 38 41 38 40 41 40	Comp  28  22  16  17  15  14  18  28  19  14  15  22  27  32  21  25  22  23  22  24  20  25  22  23  22  24  20  25  22  24	Comp% 66.7 71.0 59.3 60.7 71.4 73.7 81.8 73.7 63.3 60.9 57.7 53.7 65.9 64.0 55.3 69.4 57.9 56.1 59.5 55.6 58.1 57.9 56.1 57.9 60.0 53.7 60.0	Yards 418 276 261 258 159 125 131 298 304 209 211 344 272 351 294 283 214 278 271 297 287 287 282 328 273 202 154 325	YPA 9.95 8.90 9.67 9.21 7.57 6.58 5.95 7.84 10.13 9.09 8.12 8.39 6.63 7.02 7.74 7.86 5.63 6.78 7.32 7.24 6.86 6.67 7.42 8.00 7.18 5.05 3.76 8.13	TD 4 2 2 4 1 1 1 1 3 2 1 3 1 1 1 1 2 0 0 1 1 1 0 0 2 0 0 0	TD% 9.5 6.5 7.4 14.3 4.8 5.3 4.5 2.6 10.0 8.7 3.8 7.3 2.4 2.0 2.6 5.6 2.6 7.3 2.7 2.4 2.8 4.7 0.0 4.9 0.0	Int 0 0 0 1 0 0 0 2 1 0 0 2 1 1 1 2 1 2 1 2	Int% Rating 0.0 130.9 0.0 119.8 0.0 116.4 3.6 115.8 0.0 109.0 0.0 108.4 0.0 106.6 0.0 104.9 6.7 102.6 4.3 101.5 0.0 96.8 2.4 96.0 0.0 92.7 0.0 91.3 0.0 89.1 5.6 88.1 0.0 82.6 4.9 81.1 2.7 79.9 2.4 79.0 2.8 74.7 4.7 74.5 2.6 70.3 4.9 70.0 5.3 69.3 0.0 69.0 2.4 68.5 5.0 65.1

WEEK	4 / THROUGH SUNDAY, OCTOBE	R 2, 2	2016			
NFL .	/ LEADING RUSHERS					
	Player, Team	Att	Yards	Avg	Long	TD
	*Elliott, Dal.	94		4.4		
2)	Crowell, Cle.	60			85t	
3)	Blount, N.E.	88			41t	4
4)	L. Miller, Hou.	93	351	3.8	15	0
5)	Murray, Ten.	66	340	5.2	67	
6)	Freeman, Atl.	55	322	5.9	48	1
7)	D. Johnson, Ariz	64		4.7		3
8)	Hyde, S.F.	73	299	4.1	34	5
9)	McCoy, Buf.	67	297	4.4	24t	3
10)	Michael, Sea.	63			41t	2
11)	Forte, NY-J	81		3.6		3
12)	Ware, K.C.	54	284	5.3	46	1
13)	Jones, Was.	59	267	4.5	25	2
14)	D. Williams, Pit.	70	265	3.8	17	3
15)	Gore, Ind.	64	253	4.0	19	2
16)	C. Anderson, Den.	73	252	3.5	28	3
17)	West, Bal.	54		4.3		1
18)		73		3.2		6
19t)	Hill, Cin.	58	221	3.8	50	3
	Ingram, N.O.	54		4.1		1
	Gurley, L.A.	82		2.6		
	Lacy, G.B.	43		5.0		
	*Howard, Chi.	35		5.1		
	Murray, Oak.	40	172			
	D. Johnson, Cle.			6.2		
	<pre>/ THIRD-AND-ONE RUSHING LEA Player, Team</pre>	Att	FD	Pct		
	Ware, K.C.	5	5 10			
	Hyde, S.F.	3	3 10			
1t)	Jones, Was.	3	3 10	0.0		
	Luck, Ind.	3	3 10			
1t)	Coleman, Atl.	2	2 10	0.0		
	Crowell, Cle.	2	2 10	0.0		
1t)	Kuhn, N.O.	2	2 10	0.0		
1t)	Mariota, Ten.	2	2 10	0.0		
1t)	Mathews, Phi.	2	2 10	0.0		
1t)	Murray, Ten.	2	2 10	0.0		
1t)	Osweiler, Hou.	2	2 10	0.0		
1t)	Peterson, Min.	2	2 10	0.0		
1t)	Powell, NY-J	2	2 10	0.0		
1t)	K. Smith, Dal.	2	2 10	0.0		
1t)	Turbin, Ind.	2	2 10	0.0		
1t)	Abdullah, Det.	1	1 10	0.0		
1t)	Ajayi, Mia.	1	1 10	0.0		
1t)	Bernard, Cin.	1		0.0		
1t)	Bibbs, Den.	1	1 10			
1t)	Blount, N.E.	1	1 10	0.0		
1t)	Bortles, Jac.	1	1 10	0.0		
1t)	Brees, N.O.	1	1 10			
1t)	*Brissett, N.E.	1	1 10			
1t)	Dunbar, Dal.	1	1 10			
1t)	Felton, Buf.	1	1 10			
1t)	Fitzpatrick, NY-J	1	1 10	0.0		
1t)	Forsett, Bal.	1	1 10			
1t)	Forte, NY-J	1	1 10			
1t)	Freeman, Atl.	1	1 10	0.0		
1t)	Gabbert, S.F.	1	1 10			
1t)	Hightower, N.O.	1	1 10			
1t)	*Howard, Chi.	1	1 10			
1t)	*Janovich, Den.	1	1 10			
1t)	Jennings, NY-G	1	1 10			
1t)	Ch. Johnson, Ariz	1	1 10			
1t)	Keenum, L.A.	1	1 10			
1t)	Langford, Chi.	1	1 10			
1t)	Lasike, Chi.	1	1 10			
1t)	Palmer, Ariz	1	1 10			
1t)	Prosch, Hou.	1	1 10	0.0		

1 1

1 1 1

1

1 100.0 1 100.0

1 100.0 1 100.0

1 100.0

1 100.0

1 100.0

1 1 100.0 1 1 100.0

1t) Palmer, Ariz 1t) Prosch, Hou. 1t) Riddick, Det.

1t) A. Rodgers, G.B.
1t) Rodgers, T.B.
1t) Siemian, Den.
1t) Stewart, Car.

1t) Whittaker, Car.
1t) Wilson, Sea.
1t) Yeldon, Jac.

NFL ,	/ LEADERS IN RECEPTIONS					
Rank	Player, Team	Rec	Yards			
-	Green, Cin.	32			54t	
_	Landry, Mia.	31		12.1	42t	1
3)	Brown, Pit.	28			38t	
4t)	Evans, T.B.	26	360	13.8	45t	3
4t)	Crabtree, Oak.	26	308	11.8	31	4
6t)	Hilton, Ind.	25	336	13.4	63t	2
6t)	Sanders, Den.	25	293	11.7	41t	3
6t)	Fitzgerald, Ariz	25	280	11.2	25	
6t)	Reed, Was. (TE)	25	263	10.5	26	2
10t)	Olsen, Car. (TE)	24	335	14.0	78t	2
10t)	Baldwin, Sea.	24	330	13.8	59	2
10t)	S. Smith, Bal.	24	281	11.7	52t	1
13t)	M. Jones, Det.	23	482	21.0	73t	2
13t)	Beasley, Dal.	23	279	12.1	47	0
13t)	Enunwa, NY-J	23	243	10.6	34	1
16t)	J. Jones, Atl.	22	488	22.2	75t	3
16t)	Kelce, K.C. (TE)	22	220	10.0	42	2
18t)	Thomas, Den.	21	332	15.8	55t	2
18t)	Benjamin, S.D.	21	277	13.2	45t	2
18t)	A. Robinson, Jac.	21	238	11.3	35	3
18t)	*Thomas, N.O.	21	229	10.9	25	2
18t)	Pitta, Bal. (TE)	21	200	9.5	30	0
18t)	Witten, Dal. (TE)	21	189	9.0	29	0
24t)	Diggs, Min.	20	325	16.3	46	1
24t)	Cooper, Oak.	20	318	15.9	43	0
24t)	Maclin, K.C.	20	244	12.2	22	1
24t)	Riddick, Det. (RB)	20	157	7.9	19	1

## NFL / RECEIVING YARDAGE LEADERS

Rank	Player, Team	Yards	Rec	Avg	Long	TD
1)	J. Jones, Atl.	488	22	22.2	75t	3
2)	M. Jones, Det.	482	23	21.0	73t	2
3)	Green, Cin.	468	32	14.6	54t	2
4)	Landry, Mia.	375	31	12.1	42t	1
5)	Brown, Pit.	369	28	13.2	38t	4
6)	Evans, T.B.	360	26	13.8	45t	3
7)	Hilton, Ind.	336	25	13.4	63t	2
8)	Olsen, Car. (TE)	335	24	14.0	78t	2
9)	Thomas, Den.	332	21	15.8	55t	2
10)	Baldwin, Sea.	330	24	13.8	59	2
11)	Diggs, Min.	325	20	16.3	46	1
12)	*Fuller, Hou.	323	19	17.0	53	2
13)	Cooper, Oak.	318	20	15.9	43	0
14)	Jeffery, Chi.	317	17	18.6	54	0
15)	Crabtree, Oak.	308	26	11.8	31	4
16)	Sanders, Den.	293	25	11.7	41t	3
17)	Pryor, Cle.	290	19	15.3	44	1
18)	Coates, Pit.	282	13	21.7	53	0
19t)	Britt, L.A.	281	18	15.6	36	0
19t)	S. Smith, Bal.	281	24	11.7	52t	1

WEEK 4 / THROUGH SUNDAY, OCTOBER 2, 2016

## NFL / THIRD-DOWN RECEIVING LEADERS

***	/ INIKD-DOWN RECEIVING I	IHADHKO				
Rank	Player, Team	Rec	Yards			.'D
1t)	Reed, Was. (TE)	11				1
1t)	<b>-</b> ·	11	115	10.5	29	0
3)	D. Johnson, Cle. (RB)	10	64	6.4	28	0
4t)	Royal, Chi.	9	142	15.8	64	0
4t)	Powell, NY-J (RB)	9	58	6.4	11	0
6t)	Ty. Williams, S.D.	8	169	21.1	44t	1
6t)	Brown, Pit.	8	126	15.8	26t	1
6t)	Cooper, Oak.	8	112	14.0	25	0
6t)	Hopkins, Hou.	8	80	10.0	16	0
6t)	Hilton, Ind.	8	79	9.9	17	1
11t)	*Fuller, Hou.	7	152	21.7	35	1
11t)	Benjamin, Car.	7	132	18.9	25	0
11t)	Baldwin, Sea.	7	116	16.6	59	1
11t)	Landry, Mia.	7	94	13.4	33	0
11t)	Thielen, Min.	7	91	13.0	21	0
11t)	Pitta, Bal. (TE)	7	78	11.1	30	0
11t)	Olsen, Car. (TE)	7	77	11.0	15	1
11t)	A. Robinson, Jac.	7	75	10.7	17	0
11t)	Fitzgerald, Ariz	7	74	10.6	15	0
11t)	Murray, Ten. (RB)	7	67	9.6	14	0
11t)	Rudolph, Min. (TE)	7	55	7.9	18	1
11t)	Bernard, Cin. (RB)	7	33	4.7	10	0
23t)	Coates, Pit.	6	127	21.2	44	0
23t)	Wallace, Bal.	6	118	19.7	66t	1
23t)	*Shepard, NY-G	6	101	16.8	32	1
23t)	Ebron, Det. (TE)	6	89	14.8	29	1
23t)	Britt, L.A.	6	86	14.3	34	0
23t)	Pryor, Cle.	6	77	12.8	18	1
23t)	Brate, T.B. (TE)	6	75	12.5	20	1
23t)	Kerley, S.F.	б	62	10.3	33t	1
23t)	*Boyd, Cin.	6	59	9.8	16	0
	Barnidge, Cle. (TE)	6	55	9.2	14	0
23t)	Darmage, cic. (11)					
	Juszczyk, Bal. (RB)	6	38	6.3	15	0

WEEK 4 / THROUGH SUNDAY, OCTOBER 2, 2016

NFL / LEADING SCORERS, NONKIC
-------------------------------

Rank	Player, Team	TD	Rush	Rec	Ret	X2	Pts
1)	Gordon, S.D. (RB)	6	6	0	0	0	36
2)	Hyde, S.F. (RB)	5	5	0	0	1	32
3)	Murray, Ten. (RB)	5	3	2	0	0	30
4)	Crabtree, Oak. (WR)	4	0	4	0	1	26
5t)	C. Anderson, Den. (RB)	4	3	1	0	0	24
5t)	Benjamin, Car. (WR)	4	0	4	0	0	24
5t)	Blount, N.E. (RB)	4	4	0	0	0	24
5t)	Brown, Pit. (WR)	4	0	4	0	0	24
5t)	Coleman, Atl. (RB)	4	4	0	0	0	24
5t)	Kuhn, N.O. (RB)	4	3	1	0	0	24
5t)	McCoy, Buf. (RB)	4	3	1	0	0	24
5t)	Nelson, G.B. (WR)	4	0	4	0	0	24
5t)	D. Williams, Pit. (RB)	4	3	1	0	0	24
14)	Wallace, Bal. (WR)	3	0	3	0	1	20
15t)	Crowell, Cle. (RB)	3	3	0	0	0	18
15t)	*Elliott, Dal. (RB)	3	3	0	0	0	18
15t)	Evans, T.B. (WR)	3	0	3	0	0	18
15t)	Fitzgerald, Ariz (WR)	3	0	3	0	0	18
15t)	Forte, NY-J (RB)	3	3	0	0	0	18
15t)	*Fuller, Hou. (WR)	3	0	2	1	0	18
15t)	Gore, Ind. (RB)	3	2	1	0	0	18
15t)	Hill, Cin. (RB)	3	3	0	0	0	18
15t)	D. Johnson, Ariz (RB)	3	3	0	0	0	18
15t)	J. Jones, Atl. (WR)	3	0	3	0	0	18
15t)	Mathews, Phi. (RB)	3	3	0	0	0	18
15t)	Michael, Sea. (RB)	3	2	1	0	0	18
15t)	Miller, Chi. (TE)	3	0	3	0	0	18
15t)	Murray, Oak. (RB)	3	3	0	0	0	18
15t)	Quick, L.A. (WR)	3	0	3	0	0	18
15t)	Roberts, Oak. (WR)	3	0	3	0	0	18
15t)	A. Robinson, Jac. (WR)	3	0	3	0	0	18
	Royal, Chi. (WR)	3	0	2	1	0	18
15t)	Sanders, Den. (WR)	3	0	3	0	0	18

NFL .	/ LEADING SCORERS,	KICKERS					
Rank	Player, Team		PAT	FG	Pct	Long	Pts
1)	Hopkins, Was.		9/9	12/12	1.000	49	45
2)	Nugent, Cin.		6/6	12/13	.923	47	42
3)	Bryant, Atl.		16/16	8/8	1.000	53	40
4)	Tucker, Bal.		5/5	11/11	1.000	53	38
5)	Lambo, S.D.		13/14	8/9	.889	47	37
6)	Bailey, Dal.		11/11	8/10	.800	56	35
7)	Vinatieri, Ind.		10/10	8/8	1.000	53	34
8t)	Gano, Car.		9/10	8/10	.800	54	33
8t)	Novak, Hou.		6/6	9/11	.818	53	33
10t)	Folk, NY-J		7/8	8/9	.889	45	31
10t)	Hauschka, Sea.		7/8	8/8	1.000	53	31
10t)	McManus, Den.		10/11	7/8	.875	43	31
13t)	Myers, Jac.		9/9	7/9	.778	50	30
13t)	Sturgis, Phi.		9/10	7/8	.875	53	30
15t)	Prater, Det.		8/9	7/8	.875	50	29
15t)	Santos, K.C.		8/8	7/8	.875	54	29
17)	*Lutz, N.O.		13/13	5/8	.625	57	28
18t)	Carpenter, Buf.		9/10	6/8	.750	45	27
18t)	Gostkowski, N.E.		9/9				27
20t)	Catanzaro, Ariz		9/10	5/6	.833	60	24
20t)	Walsh, Min.		3/5		.778	50	24
22t)	Boswell, Pit.		13/13	3/4	.750	49	22
22t)	Dawson, S.F.		10/10	4/5	.800	39	22
24t)	Crosby, G.B.		9/9	4/ 4	1.000	46	21
24t)	Zuerlein, L.A.		6/6	5/5	1.000	53	21
26t)	Janikowski, Oak.		11/11	3/4	.750	52	20
26t)	Succop, Ten.		5/5	5/6			20
28)	Brown, NY-G		4/ 4			48	19
29)	Parkey, Cle.		3/ 3			51	18
30)	Franks, Mia.		8/8		.750	41	17
31)	Barth, Chi.		8/8				14
	*Aguayo, T.B.		8/9		.333	43	11
33)	Murray, Cle.		3/ 4	1/ 2	.500	35	6
34)	Bullock, NY-G		2/ 3	0/0			2

NFT.	/	TOUCHBACKS	OM	KICKOFFS

NFL	/ TOUCHBACKS ON KICKOFFS	
Rank	Player, Team	TB
1)	Bosher, Atl.	24
2t)	Hopkins, Was.	20
2t)	Lambo, S.D.	20
4)	McManus, Den.	17
5t)	Gano, Car.	16
5t)	McAfee, Ind.	16
7)	Bailey, Dal.	15
8t)	Boswell, Pit.	14
8t)	Catanzaro, Ariz	14
8t)	Hauschka, Sea.	14
8t)	*Lutz, N.O.	14
8t)	Myers, Jac.	14
13t)	Martin, Det.	13
13t)	Zuerlein, L.A.	13
15)	Sturgis, Phi.	12
16t)	*Aguayo, T.B.	11
16t)	Gostkowski, N.E.	11
16t)	Janikowski, Oak.	11
19t)	Nugent, Cin.	10
	Succop, Ten.	10
	Tucker, Bal.	10
	Franks, Mia.	9
	Parkey, Cle.	9
	Santos, K.C.	9
25t)	Crosby, G.B.	8
	Walsh, Min.	8
27)	Folk, NY-J	7
28t)	Brown, NY-G	6
28t)	Pinion, S.F.	6
30)	Gay, Buf.	5
31t)	Barth, Chi.	4
31t)	Carpenter, Buf.	4
31t)	Murray, Cle.	4
34)	Bullock, NY-G	3
35)	Dawson, S.F.	2
36)	Novak, Hou.	1

## NFL / MOST YARDS FROM SCRIMMAGE

			Total		Rushing		Ī	Receivin		ng
Rank	Player, Team	Yards	Att+Rec	Avg	Yards	Att	Avg	Yards	Rec	Avg
1)	D. Johnson, Ariz (RB)	510	78	6.5	300	64	4.7	210	14	15.0
2)	Murray, Ten. (RB)	496	85	5.8	340	66	5.2	156	19	8.2
3)	J. Jones, Atl. (WR)	488	22	22.2	0	0		488	22	22.2
4)	Ware, K.C. (RB)	483	65	7.4	284	54	5.3	199	11	18.1
5)	M. Jones, Det. (WR)	482	23	21.0	0	0		482	23	21.0
6)	Green, Cin. (WR)	468	32	14.6	0	0		468	32	14.6
7)	*Elliott, Dal. (RB)	456	100	4.6	412	94	4.4	44	6	7.3
8)	Crowell, Cle. (RB)	439	66	6.7	386	60	6.4	53	6	8.8
9)	L. Miller, Hou. (RB)	429	106	4.0	351	93	3.8	78	13	6.0
10)	Freeman, Atl. (RB)	404	66	6.1	322	55	5.9	82	11	7.5
11)	Landry, Mia. (WR)	391	33	11.8	16	2	8.0	375	31	12.1
12)	McCoy, Buf. (RB)	384	84	4.6	297	67	4.4	87	17	5.1
13)	Forte, NY-J (RB)	371	92	4.0	288	81	3.6	83	11	7.5
14)	Brown, Pit. (WR)	369	28	13.2	0	0		369	28	13.2
15)	Evans, T.B. (WR)	360	26	13.8	0	0		360	26	13.8
16)	Michael, Sea. (RB)	358	75	4.8	290	63	4.6	68	12	5.7
17t)	Blount, N.E. (RB)	356	91	3.9	352	88	4.0	4	3	1.3
17t)	D. Williams, Pit. (RB)	356	85	4.2	265	70	3.8	91	15	6.1
19)	Ingram, N.O. (RB)	346	70	4.9	221	54	4.1	125	16	7.8
20)	Hilton, Ind. (WR)	336	25	13.4	0	0		336	25	13.4
21)	Olsen, Car. (TE)	335	24	14.0	0	0		335	24	14.0
22)	Gordon, S.D. (RB)	334	86	3.9	230	73	3.2	104	13	8.0
23)	Thomas, Den. (WR)	332	21	15.8	0	0		332	21	15.8
24)	Hyde, S.F. (RB)	329	80	4.1	299	73	4.1	30	7	4.3
25)	Baldwin, Sea. (WR)	326	25	13.0	-4	1	-4.0	330	24	13.8

## NFL / LEADERS IN FIRST DOWNS

Rank	Player, Team	Rush	Rec	Tot
1)	*Elliott, Dal. (RB)	27	0	27
2)	Murray, Ten. (RB)	16	9	25
3)	Gordon, S.D. (RB)	18	5	23
4)	D. Johnson, Ariz (RB)	15	7	22
5t)	Crabtree, Oak. (WR)	0	21	21
5t)	Evans, T.B. (WR)	0	21	21
7t)	Crowell, Cle. (RB)	17	3	20
7t)	Fitzgerald, Ariz (WR)	0	20	20
7t)	McCoy, Buf. (RB)	15	5	20
7t)	Ware, K.C. (RB)	13	7	20
11t)	Brown, Pit. (WR)	0	19	19
11t)	D. Williams, Pit. (RB)	15	4	19
13t)	Blount, N.E. (RB)	18	0	18
13t)	Forte, NY-J (RB)	14	4	18
13t)	Freeman, Atl. (RB)	16	2	18
13t)	Green, Cin. (WR)	0	18	18
17t)	Baldwin, Sea. (WR)	0	17	17
17t)	Ingram, N.O. (RB)	10	7	17
17t)	Jones, Was. (RB)	15	2	17
<u>17t)</u>	Landry, Mia. (WR)	1	16	17
17t)	L. Miller, Hou. (RB)	15	2	17
17t)	Pryor, Cle. (WR)	2	15	17
17t)	Sanders, Den. (WR)	0	17	17
24t)	Gore, Ind. (RB)	13	3	16
24t)	M. Jones, Det. (WR)	0	16	16
24t)	J. Jones, Atl. (WR)	0	16	16
24t)	Michael, Sea. (RB)	14	2	16
24t)	Reed, Was. (TE)	0	16	16
24t)	A. Robinson, Jac. (WR)	0	16	16

## NFL / LEADING PUNTERS

NET	/ LEADING PUNTERS												
										Opp	Ret	In	Net
Rank	Player, Team	No	Yards	Lg	Avg	TB	Blk	Dwn	OB	Ret	Yds	20	Avg
1)	Wing, NY-G	10	515		51.5	3	0	0	0	7	101	0	35.4
2)	Morstead, N.O.	16	817		51.1	3	0	4	3	6	55		43.9
3)	Lee, Car.	17	868	76	51.1	2	0	5	0	7	109	9	42.3
4t)	C. Jones, Dal.	13	650	63	50.0	2	0	1	2	6	90	5	40.0
4t)	King, Oak.	23	1150	72	50.0	3	0	3	5	8	136	11	41.5
6)	Kern, Ten.	19	941	71	49.5	2	0	1	1	11	164	6	38.8
7)	Martin, Det.	16	792	63	49.5	0	0	1	1	8	40	8	47.0
8)	McAfee, Ind.	14	691	72	49.4	3	0	1	4	6	37	5	42.4
9)	Lechler, Hou.	19	936	62	49.3	1	0	1	2	14	163	7	39.6
10)	Darr, Mia.	24	1163	66	48.5	2	0	0	2	10	96	10	42.8
11)	Nortman, Jac.	17	822	78	48.4	2	0	6	1	5	39	7	43.7
12)	Berry, Pit.	18	861	63	47.8	1	0	1	4	8	72	7	42.7
13)	Anger, T.B.	22	1046	59	47.5	2	0	1	0	7	53	9	43.3
14)	Koch, Bal.	18	854	60	47.4	1	0	0	3	12	175	4	36.6
15)	Colquitt, Cle.	16	755	59	47.2	1	0	2	2	7	94	4	40.1
16)	*Dixon, Den.	17	799	57	47.0	2	0	4	1	7	53	6	41.5
17)	Pinion, S.F.	25	1152	65	46.1	1	0	2	1	12	161	8	38.8
18)	Huber, Cin.	21	966	58	46.0	1	0	1	3	11	80	8	41.2
19)	Allen, N.E.	19	863	58	45.4	0	0	5	1	4	26	10	44.1
20)	D. Jones, Phi.	15	678	72	45.2	3	0	4	0	2	68	5	36.7
21)	Hekker, L.A.	27	1201	64	44.5	0	0	1	3	7	60	15	42.3
22)	Bosher, Atl.	13	573	60	44.1	1	0	1	0	4	16	8	41.3
23)	*Edwards, NY-J	12	524	54	43.7	0	0	1	1	7	66	6	38.2
24)	Colquitt, K.C.	21	911	58	43.4	2	0	4	1	8	36	9	39.8
25)	Ryan, Sea.	20	867	57	43.4	1	0	3	1	8	67	8	39.0
26)	Locke, Min.	17	725	62	42.6	1	0	4	0	4	16	9	40.5
27)	O'Donnell, Chi.	19	802	51	42.2	2	0	1	1	6	132		33.2
28)	Schum, G.B.	11	460	56	41.8	0	0	1	3	3	30	2	39.1
29)	Schmidt, Buf.	19	772		40.6	1	0	2	5	7	17	5	38.7
30)	*Kaser, S.D.	16	648		40.5	0	0	1	2	9	56	3	37.0
31)	Butler, Ariz	15			40.3	0	0	1	1	9	100		33.7
J = /		13			10.0	J	3	_	_			J	

## NFL / LEADING PUNTERS, NET AVERAGE

NFL	/ LEADING PUNTERS, NET	AVER	AGE										
										Opp	Ret	In	Net
Rank	Player, Team	No	Yards	Lg	Avg	TB	Blk	Dwn	OB	Ret	Yds	20	Avg
1)	Martin, Det.	16	792	63	49.5	0	0	1	1	8	40	8	47.0
2)	Allen, N.E.	19	863	58	45.4	0	0	5	1	4	26	10	44.1
3)	Morstead, N.O.	16	817	66	51.1	3	0	4	3	6	55	6	43.9
4)	Nortman, Jac.	17	822	78	48.4	2	0	6	1	5	39	7	43.7
5)	Anger, T.B.	22	1046	59	47.5	2	0	1	0	7	53	9	43.3
6)	Darr, Mia.	24	1163	66	48.5	2	0	0	2	10	96	10	42.8
7)	Berry, Pit.	18	861	63	47.8	1	0	1	4	8	72	7	42.7
8)	McAfee, Ind.	14	691	72	49.4	3	0	1	4	6	37	5	42.4
9)	Lee, Car.	17	868	76	51.1	2	0	5	0	7	109	9	42.3
10)	Hekker, L.A.	27	1201	64	44.5	0	0	1	3	7	60	15	42.3
11)	*Dixon, Den.	17	799	57	47.0	2	0	4	1	7	53	6	41.5
12)	King, Oak.	23	1150	72	50.0	3	0	3	5	8	136	11	41.5
13)	Bosher, Atl.	13	573	60	44.1	1	0	1	0	4	16	8	41.3
14)	Huber, Cin.	21	966	58	46.0	1	0	1	3	11	80	8	41.2
15)	Locke, Min.	17	725	62	42.6	1	0	4	0	4	16	9	40.5
16)	Colquitt, Cle.	16	755	59	47.2	1	0	2	2	7	94	4	40.1
17)	C. Jones, Dal.	13	650	63	50.0	2	0	1	2	6	90	5	40.0
18)	Colquitt, K.C.	21	911	58	43.4	2	0	4	1	8	36	9	39.8
19)	Lechler, Hou.	19	936	62	49.3	1	0	1	2	14	163	7	39.6
20)	Schum, G.B.	11	460	56	41.8	0	0	1	3	3	30	2	39.1
21)	Ryan, Sea.	20	867	57	43.4	1	0	3	1	8	67	8	39.0
22)	Pinion, S.F.	25	1152	65	46.1	1	0	2	1	12	161	8	38.8
23)	Kern, Ten.	19	941	71	49.5	2	0	1	1	11	164	6	38.8
24)	Schmidt, Buf.	19	772	50	40.6	1	0	2	5	7	17	5	38.7
25)	*Edwards, NY-J	12	524	54	43.7	0	0	1	1	7	66	6	38.2
26)	*Kaser, S.D.	16	648	56	40.5	0	0	1	2	9	56	3	37.0
27)	D. Jones, Phi.	15	678	72	45.2	3	0	4	0	2	68	5	36.7
28)	Koch, Bal.	18	854	60	47.4	1	0	0	3	12	175	4	36.6
29)	Wing, NY-G	10	515	63	51.5	3	0	0	0	7	101	0	35.4
30)	Butler, Ariz	15	605	50	40.3	0	0	1	1	9	100	6	33.7
31)	O'Donnell, Chi.	19	802	51	42.2	2	0	1	1	6	132	4	33.2

NFL	/ PUNT RETURN LEADERS						
Rank	Player, Team	Ret	FC	Yards	Avg	Long	TD
1)	Crowder, Was.	5	1	105	21.0	50	0
2)	Roberts, Det.	7	0	138	19.7	85t	1
3)	Weems, Atl.	7	4	120	17.1	73	0
4)	Lockett, Sea.	8	10	118	14.8	62	0
5)	*Richard, Oak.	8	1	116	14.5	47	0
6)	Royal, Chi.	10	7	139	13.9	65t	1
7)	Sherels, Min.	5	5	68	13.6	54t	1
8)	*Hill, K.C.	11	0	147	13.4	32	0
9)	Sproles, Phi.	6	4	75	12.5	40	0
10)	Tate, Buf.	7	3	86	12.3	31	0
11)	Austin, L.A.	10	7	112	11.2	47	0
12)	Norwood, Den.	7	5	75	10.7	15	0
13)	Humphries, T.B.	10	8	106	10.6	25	0
14)	Greene, Jac.	10	2	86	8.6	42	0
15)	Mariani, Ten.	7	5	60	8.6	17	0
16)	Whitehead, Dal.	6	1	51	8.5	14	0
17)	Jo. Brown, Ariz	5	6	42	8.4	19	0
18)	Hester, Bal.	8	7	65	8.1	20	0
19)	Benjamin, S.D.	8	0	59	7.4	18	0
20)	*Erickson, Cin.	6	6	42	7.0	15	0
21)	Amendola, N.E.	8	3	55	6.9	19	0
22)	*Ervin, Hou.	9	12	58	6.4	16	0
23)	Ginn, Car.	9	5	56	6.2	16	0
24)	Bray, Ind.	5	5	31	6.2	14	0
25)	*Grant, Mia.	6	0	29	4.8	11	0

## NFL / KICKOFF RETURN LEADERS

Rank	Player, Team	Ret	Yards	Avg	Long	TD	
1)	Patterson, Min.	5	163	32.6	61	0	
2)	Hester, Bal.	8	240	30.0	60	0	
3)	Bray, Ind.	5	129	25.8	39	0	
4)	*J. Marshall, NY-J	9	231	25.7	65	0	
5)	Tate, Buf.	6	145	24.2	45	0	
6)	Mariani, Ten.	10	236	23.6	33	0	
7)	Weems, Atl.	6	139	23.2	42	0	
8)	*Hill, K.C.	7	158	22.6	33	0	
9)	Ginn, Car.	11	248	22.5	59	0	
10)	Thompson, Chi.	9	196	21.8	29	0	
11)	*Ervin, Hou.	8	173	21.6	28	0	
12)	Roberts, Det.	8	171	21.4	31	0	
13)	Grant, Jac.	12	256	21.3	32	0	
14)	Davis, K.C.	6	126	21.0	30	0	
15)	Murphy, N.O.	5	86	17.2	26	0	
16)	Ellington, Ariz	8	134	16.8	25	0	
17)	Jones, Oak.	6	86	14.3	21	0	

NFL	/ LEADERS IN INTERCEPTIONS						
Rank	Player, Team	Int	Yards	Avg	Long	TD	
1)	Peters, K.C.	4	47	11.8	28	0	
2t)	Talib, Den.	3	86	28.7	46t	1	
2t)	Hayward, S.D.	3	50	16.7	31	0	
4t)	Cooper, Ariz	2	83	41.5	60t	1	
4t)	Gilmore, Buf.	2	48	24.0	34	0	
4t)	Alford, Atl.	2	34	17.0	30t	1	
4t)	Collins, N.E.	2	31	15.5	18	0	
4t)	Taylor, Cle.	2	26	13.0	29	0	
4t)	Peterson, Ariz	2	25	12.5	25	0	
4t)	M. Williams, NY-J	2	14	7.0	14	0	
4t)	Haden, Cle.	2	9	4.5	9	0	
4t)	Barron, L.A.	2	8	4.0	7	0	
4t)	Sherman, Sea.	2	6	3.0	6	0	
4t)	McLeod, Phi.	2	5	2.5	5	0	
4t)	Waynes, Min.	2	4	2.0	4	0	

2 3 1.5 3

NFL	/ LEADERS IN SACKS	
Rank	Player, Team	Sacks
1)	Miller, Den. (LB)	5.5
2)	Hyder, Det. (DE)	5.0
3t)	Alexander, Buf. (LB)	4.0
3t)	M. Golden, Ariz (LB)	4.0
3t)	Griffen, Min. (DE)	4.0
3t)	Hughes, Buf. (LB)	4.0
3t)	Jones, Ariz (LB)	4.0
3t)	Murphy, Was. (DE)	4.0
3t)	Orakpo, Ten. (LB)	4.0

4t) Cox, Ten.

4t) Mosley, Bal.

3t)	Walden, Ind. (LB)	4.0
3t)	L. Williams, NY-J (DT)	4.0
3t)	Wolfe, Den. (DE)	4.0
13)	Perry, G.B. (LB)	3.5
14t)	Bennett, Sea. (DE)	3.0
14t)	Clark, Sea. (DE)	3.0
14t)	Clarke, Cin. (DE)	3.0

14t) Clark, Sea. (DE)
14t) Clarke, Cin. (DE)
14t) Cox, Phi. (DT)
14t) Dunlap, Cin. (DE)
14t) Fairley, N.O. (NT)
14t) Graham, Phi. (DE)
3.0

 14t) Graham, Phi. (DE)
 3.0

 14t) Heyward, Pit. (DE)
 3.0

 14t) Hunter, Min. (DE)
 3.0

 14t) Ingram, S.D. (LB)
 3.0

 14t) Ingram, S.D. (LB)
 3.0

 14t) Jernigan, Bal. (DE)
 3.0

 14t) Joseph, Min. (DT)
 3.0

14t) Joseph, Mill. (DI) 14t) \*Ngakoue, Jac. (DE) 14t) Ray, Den. (LB) 14t) Sheard, N.E. (DE) 14t) Suggs. Bal. (LB) 3.0

14t) Suggs, Bal. (LB) 3.0
30t) Atkins, Cin. (DT) 2.5
30t) Jordan, N.O. (DE) 2.5
30t) Simon, Hou. (LB) 2.5
30t) Suh, Mia. (DT) 2.5

 30t)
 Suh, Mia. (DT)
 2.5

 34t)
 Alexander, T.B. (LB)
 2.0

 34t)
 Attaochu, S.D. (LB)
 2.0

 34t)
 Avril, Sea. (DE)
 2.0

34t) Avril, Sea. (DE) 2.0
34t) Brooks, S.F. (LB) 2.0
34t) Clowney, Hou. (DE) 2.0
34t) T. Crawford, Dal. (DT) 2.0
34t) Fowler, Jac. (DE) 2.0
34t) Freeney, Atl. (DE) 2.0

34t) Freeney, Atl. (DE) 2.0 34t) Irvin, Oak. (LB) 2.0 34t) C. Johnson, Cle. (DE) 2.0

 34t) Matthews, G.B. (LB)
 2.0

 34t) McKinney, Hou. (LB)
 2.0

 34t) McLendon, NY-J (DT)
 2.0

 34t) Mercilus, Hou. (LB)
 2.0

34t) Mercilus, Hou. (LB) 2.0
34t) Quinn, L.A. (DE) 2.0
34t) Robison, Min. (DE) 2.0
34t) Ware, Den. (LB) 2.0
34t) Wright, Sea. (LB) 2.0

## NFL / DEFENSIVE FUMBLE RECOVERIES

	DEFENSIVE FUMBLE					
	Player, Team	Ret	Yards			TD
1t)	Thompson, Car.	2	9	4.5	9t	1
1t)	Sendejo, Min.	2	5	2.5	3	0
	Alonso, Mia.	2	2			0
	P. Brown, Buf.	2		0.0	0	
			0			0
	Jones, Ariz	2	0		0	0
6t)	Westbrooks, L.A.	1	77	77.0	77t	1
6t)	Reid, S.D.	1	61	61.0	61t	1
	Johnson, Hou.	1		53.0	53	0
	A. Williams, Buf.	1		53.0		1
	Robey, Buf.	1		36.0		1
6t)	D. Harris, K.C.	1		27.0		1
6t)	Hunter, Min.	1	24	24.0	24t	1
6t)	Amos, Chi.	1	21	21.0	21	0
	Golden, Pit.	1		21.0		
		1				
	Harold, S.F.			19.0		0
-	Ray, Den.	1		15.0		1
	Conte, T.B.	1	10		10	0
6t)	Mercilus, Hou.	1	5	5.0	5	0
	Graham, Phi.	1	4	4.0	4	0
	Winn, Den.	1	4		4	0
		1				
	Heyward, Pit.		1		1	0
	Kruger, N.O.	1	1		1	0
6t)	Adams, Ind.	1	0	0.0	0	0
6t)	Armstrong, S.F.	1	0	0.0	0	0
	Autry, Oak.	1	0		0	0
	R. Brooks, Phi.	1				
6t)			0		0	0
6t)	Campbell, Ariz	1	0	0.0	0	0
6t)	Cobb, G.B.	1	0	0.0	0	0
6t)	Cockrell, Pit.	1	0	0.0	0	0
6t)	Compton, Was.	1	0	0.0	0	0
	T. Crawford, Dal.	1	0	0.0	0	0
	Cyprien, Jac.	1	0	0.0	0	0
6t)	Dansby, Cin.	1	0	0.0	0	0
6t)	Draughn, S.F.	1	0	0.0	0	0
6t)	Dunbar, Was.	1	0	0.0	0	0
	Flowers, N.E.	1	0	0.0	0	0
		1				
	*Forrest, L.A.		0	0.0	0	0
6t)	Harmon, N.E.	1	0	0.0	0	0
6t)	*D. Harris, N.O.	1	0	0.0	0	0
6t)	Harris, NY-G	1	0	0.0	0	0
6t)	Hicks, Phi.	1	0	0.0	0	0
6t)	Hodges, S.F.	1	0	0.0	0	0
6t)	D. Jackson, Ind.	1	0	0.0	0	0
6t)	Jefferson, Ariz	1	0	0.0	0	0
6t)	T. Johnson, L.A.	1	0	0.0	0	0
6t)	J. Jones, Mia.	1	0	0.0	0	0
6t)	Keo, Den.	1	0	0.0	0	0
		1				
6t)	Langford, Ind.		0	0.0	0	0
6t)	Laurinaitis, N.O.	1	0	0.0	0	0
6t)	Lemonier, Cle.	1	0	0.0	0	0
6t)	Liuget, S.D.	1	0	0.0	0	0
6t)	Long, N.E.	1	0	0.0	0	0
6t)		1	0	0.0	0	0
	Mayowa, Dal.					
6t)	*Murray, K.C.	1	0	0.0	0	0
6t)	Nelson, Oak.	1	0	0.0	0	0
6t)	Ogletree, L.A.	1	0	0.0	0	0
6t)	Peko, Cin.	1	0	0.0	0	0
6t)	Phillips, Was.	1	0	0.0	0	0
6t)	Reynolds, Atl.	1	0	0.0	0	0
6t)	Richards, N.E.	1	0	0.0	0	0
6t)	D. Robinson, Jac.	1	0	0.0	0	0
6t)	Sims, L.A.	1	0	0.0	0	0
6t)	Stephen, Min.	1	0	0.0	0	0
6t)	Stupar, N.O.	1	0	0.0	0	0
6t)	Tapp, N.O.	1	0	0.0	0	0
6t)	Toler, Was.	1	0	0.0	0	0
6t)	*Ward, Oak.	1	0	0.0	0	0
6t)	Watt, Hou.	1	0	0.0	0	0
6t)	*Young, Bal.	1	0	0.0	0	0
00)	roung, bar.	Τ.	U	0.0	U	U

#### AFC / SINGLE-GAME HIGHS / PLAYERS

```
Most Points-- 18, Forte, NY-J at Buff., 9/15, (3 td, 0 fg, 0 xp, 0 2pt)
Most Points-- 18, Crabtree, Oak. at Balt., 10/2, (3 td, 0 fg, 0 xp, 0 2pt)
Passing Yards-- 387, Tannehill, Miami at N.E., 9/18, (32-45, 387, 2 td, 2 int)
Longest Pass-- 84, Taylor, Buff. vs. NY-J, 9/15, (to Goodwin, Marquise, td)
Passing Touchdowns -- 5, Roethlisberger, Pitt. vs. K.C., 10/2, (22-27, 300, 5 td, 0 int)
Rushing Yards-- 144, Bell, Pitt. vs. K.C., 10/2, (18-144, 0 td)
Rushing Attempts-- 32, D. Williams, Pitt. vs. Cin., 9/18, (32-94, 0 td) Longest Rush-- 85, Crowell, Clev. vs. Balt., 9/18, td
Receptions -- 12, Green, Cin. at NY-J, 9/11, (12-180, 1 td)
Receptions-- 12, Brown, Pitt. at Phil., 9/25, (12-140, 0 td)
Receiving Yards-- 180, Green, Cin. at NY-J, 9/11, (12-180, 1 td)

Kickoff Return Yards-- 125, Tate, Buff. vs. NY-J, 9/15, (5-125, 0 td)
Kickoff Returns-- 5, Mariani, Tenn. vs. Minn., 9/11, (5-118, 0 td)
Kickoff Returns-- 5, Tate, Buff. vs. NY-J, 9/15, (5-125, 0 td)
Longest Kickoff Return-- 65, J. Marshall, NY-J vs. Cin., 9/11
Punt Return Yards-- 72, Richard, Oak. at Balt., 10/2, (3-72, 0 fc, 0 td)
Punt Returns-- 5, Greene, Jax vs. Balt., 9/25, (5-51, 0 fc, 0 td)
Longest Punt Return-- 67, Fuller, Hou. vs. Tenn., 10/2, td
Interceptions-- 2, (6 times in Non-Overtime Games)
Longest Interception Return -- 55, Johnson, K.C. vs. NY-J, 9/25, td
Sacks-- 3.0, (3 times in Non-Overtime Games)
Scrimmage Yards-- 199, Ware, K.C. vs. S.D., 9/11 (OT), (Rush 11-70, Rec 7-129)
Scrimmage Yards-- 180, Green, Cin. at NY-J, 9/11, (Rush 0-0, Rec 12-180)
Longest Punt-- 78, Nortman, Jax vs. Ind., 10/2
Punts-- 9, Huber, Cin. at Pitt., 9/18, (9-407, 45.2)
Field Goals Made-- 5, Nugent, Cin. vs. Miami, 9/29, (5-5, 47 lg)
Longest Field Goal-- 54, Santos, K.C. at Hou., 9/18
```

#### NFC / SINGLE-GAME HIGHS / PLAYERS

```
Most Points-- 18, Coleman, Atl. at N.O., 9/26, (3 td, 0 fg, 0 xp, 0 2pt)
Most Points-- 18, Kuhn, N.O. at S.D., 10/2, (3 td, 0 fg, 0 xp, 0 2pt)
Passing Yards-- 503, Ryan, Atl. vs. Car., 10/2, (28-37, 503, 4 td, 1 int)
Longest Pass-- 98, Brees, N.O. vs. Oak., 9/11, (to Cooks, Brandin, td)
Passing Touchdowns-- 4, (5 times in Non-Overtime Games)
Rushing Yards-- 152, Freeman, Atl. at N.O., 9/26, (14-152, 0 td)
Rushing Attempts-- 30, Elliott, Dal. vs. Chi., 9/25, (30-140, 0 td)
Longest Rush-- 48, Freeman, Atl. at N.O., 9/26
Receptions-- 12, J. Jones, Atl. vs. Car., 10/2, (12-300, 1 td)
Receiving Yards-- 300, J. Jones, Atl. vs. Car., 10/2, (12-300, 1 td)
Kickoff Return Yards-- 130, Ginn, Car. vs. S.F., 9/18, (6-130, 0 td)
Kickoff Returns-- 6, Ginn, Car. vs. S.F., 9/18, (6-130, 0 td)
Longest Kickoff Return-- 61, Patterson, Minn. at Tenn., 9/11
Punt Return Yards-- 100, Roberts, Det. at Chi., 10/2, (2-100, 0 fc, 1 td)
Punt Returns-- 5, Humphries, T.B. at Ariz., 9/18, (5-43, 1 fc, 0 td)
Longest Punt Return-- 85, Roberts, Det. at Chi., 10/2, td
Interceptions-- 2, (3 times in Non-Overtime Games)
Longest Interception Return -- 90, D. Jones, Atl. at N.O., 9/26, td
Sacks-- 3.0, Griffen, Minn. at Car., 9/25
Scrimmage Yards-- 300, J. Jones, Atl. vs. Car., 10/2, (Rush 0-0, Rec 12-300)
Longest Punt -- 76, Lee, Car. at Denv., 9/8
Punts-- 10, Hekker, L.A. at S.F., 9/12, (10-431, 43.1)
Field Goals Made-- 5, Hopkins, Wash. at NY-G, 9/25, (5-5, 49 lg)
Longest Field Goal-- 60, Catanzaro, Ariz. at Buff., 9/25
```

#### NFL / SINGLE-GAME HIGHS / PLAYERS

```
Most Points-- 18, (4 times in Non-Overtime Games)
Passing Yards-- 503, Ryan, Atl. vs. Car., 10/2, (28-37, 503, 4 td, 1 int)
Longest Pass-- 98, Brees, N.O. vs. Oak., 9/11, (to Cooks, Brandin, td)
Passing Touchdowns-- 5, Roethlisberger, Pitt. vs. K.C., 10/2, (22-27, 300, 5 td, 0 int)
Rushing Yards-- 152, Freeman, Atl. at N.O., 9/26, (14-152, 0 td)
Rushing Attempts-- 32, D. Williams, Pitt. vs. Cin., 9/18, (32-94, 0 td)
Longest Rush-- 85, Crowell, Clev. vs. Balt., 9/18, td
Receptions -- 12, (3 times in Non-Overtime Games)
Receiving Yards-- 300, J. Jones, Atl. vs. Car., 10/2, (12-300, 1 td)
Kickoff Return Yards-- 130, Ginn, Car. vs. S.F., 9/18, (6-130, 0 td)
Kickoff Returns-- 6, Ginn, Car. vs. S.F., 9/18, (6-130, 0 td)
Longest Kickoff Return-- 65, J. Marshall, NY-J vs. Cin., 9/11
Punt Return Yards-- 100, Roberts, Det. at Chi., 10/2, (2-100, 0 fc, 1 td)
Punt Returns-- 5, Humphries, T.B. at Ariz., 9/18, (5-43, 1 fc, 0 td)
Punt Returns-- 5, Greene, Jax vs. Balt., 9/25, (5-51, 0 fc, 0 td)
Longest Punt Return-- 85, Roberts, Det. at Chi., 10/2, td
Interceptions-- 2, (9 times in Non-Overtime Games)
Longest Interception Return-- 90, D. Jones, Atl. at N.O., 9/26, td
Sacks-- 3.0, (4 times in Non-Overtime Games)
Scrimmage Yards-- 300, J. Jones, Atl. vs. Car., 10/2, (Rush 0-0, Rec 12-300)
Longest Punt-- 78, Nortman, Jax vs. Ind., 10/2
Punts-- 10, Hekker, L.A. at S.F., 9/12, (10-431,
Field Goals Made-- 5, Hopkins, Wash. at NY-G, 9/25, (5-5, 49 lg) Field Goals Made-- 5, Nugent, Cin. vs. Miami, 9/29, (5-5, 47 lg)
Longest Field Goal-- 60, Catanzaro, Ariz. at Buff., 9/25
```

#### 300-Yard Passing Games

503, Ryan, ATL vs. CAR 10/02 (28-37, 4 TD)

```
423, Brees, NO vs. OAK 09/11 (28-42, 4 TD)
405, Winston, TB vs. LA 09/25 (36-58, 3 TD)
396, Ryan, ATL at OAK 09/18 (26-34, 3 TD)
387, Tannehill, MIA at NE 09/18 (32-45, 2 TD)
385, Luck, IND vs. DET 09/11 (31-47, 4 TD)
385, Stafford, DET at GB 09/25 (28-41, 3 TD)
376, Brees, NO vs. ATL 09/26 (36-54, 3 TD)
374, Fitzpatrick, NYJ at BUF 09/15 (24-34, 1 TD)
368, Manning, NYG vs. NO 09/18 (32-41, 0 TD)
366, Dalton, CIN at NYJ 09/11 (23-30, 1 TD)
366, Dalton, CIN at PIT 09/18 (31-54, 1 TD)
364, Cousins, WAS vs. DAL 09/18 (28-46, 1 TD)
363, A. Smith, KC vs. SD 09/11 (ot) (34-48, 2 TD)
353, Newton, CAR vs. SF 09/18 (24-40, 4 TD)
350, Manning, NYG vs. WAS 09/25 (25-38, 1 TD)
340, Stafford, DET at IND 09/11 (31-39, 3 TD)
334, Ryan, ATL vs. TB 09/11 (27-39, 2 TD)
331, Luck, IND vs. SD 09/25 (24-37, 1 TD)
329, Cousins, WAS vs. PIT 09/12 (30-43, 0 TD) 329, Bortles, JAX at SD 09/18 (31-50, 2 TD)
326, Rivers, SD at IND 09/25 (26-39, 0 TD)
321, Rivers, SD vs. NO 10/02 (28-43, 2 TD)
320, Bortles, JAX vs. GB 09/11 (24-39, 1 TD)
319, Tannehill, MIA vs. CLE 09/25 (ot) (25-39, 3 TD)
319, Carr, OAK at NO 09/11 (24-38, 1 TD)
317, Hoyer, CHI at DAL 09/25 (30-49, 2 TD)
312, Siemian, DEN at CIN 09/25 (23-35, 4 TD)
309, Wilson, SEA at NYJ 10/02 (23-32, 3 TD)
304, Palmer, ARI vs. TB 09/18 (17-30, 3 TD)
302, Hoyer, CHI vs. DET 10/02 (28-36, 2 TD)
302, Flacco, BAL at CLE 09/18 (25-45, 2 TD)
301, Wentz, PHI vs. PIT 09/25 (23-31, 2 TD)
300, Roethlisberger, PIT at WAS 09/12 (27-37, 3 TD)
300, Roethlisberger, PIT vs. KC 10/02 (22-27, 5 TD)
```

#### 100-Yard Receiving Games

300, J. Jones, ATL vs. CAR 10/02 (12 rec., 1 TD) 205, M. Jones, DET at GB 09/25 (6 rec., 2 TD) 182, Diggs, MIN vs. GB 09/18 (9 rec., 1 TD) 180, Green, CIN at NYJ 09/11 (12 rec., 1 TD) 174, Hilton, IND vs. SD 09/25 (8 rec., 1 TD) 173, Green, CIN vs. MIA 09/29 (10 rec., 1 TD) 172, Snead, NO vs. OAK 09/11 (9 rec., 1 TD) 164, Baldwin, SEA vs. SF 09/25 (8 rec., 1 TD) 144, Jo. Brown, ARI vs. LA 10/02 (10 rec., 0 TD) 144, Pryor, CLE at MIA 09/25 (ot) (8 rec., 0 TD) 143, Cooks, NO vs. OAK 09/11 (6 rec., 2 TD) 140, Brown, PIT at PHI 09/25 (12 rec., 0 TD) 137, Cooper, OAK at NO 09/11 (6 rec., 0 TD) 135, Landry, MIA at NE 09/18 (10 rec., 0 TD) 132, Evans, TB vs. LA 09/25 (10 rec., 1 TD) 129, Ware, KC vs. SD 09/11 (ot) (7 rec., 0 TD) 128, Sproles, PHI vs. PIT 09/25 (6 rec., 1 TD) 126, Brown, PIT at WAS 09/12 (8 rec., 2 TD) 126, Decker, NYJ at BUF 09/15 (6 rec., 1 TD) 122, Olsen, CAR vs. SF 09/18 (5 rec., 1 TD) 121, Beckham, NYG vs. WAS 09/25 (7 rec., 0 TD) 120, Inman, SD vs. NO 10/02 (7 rec., 1 TD) 120, Landry, MIA vs. CLE 09/25 (ot) (7 rec., 1 TD) 118, M. Jones, DET vs. TEN 09/18 (8 rec., 0 TD) 117, Sanders, DEN at CIN 09/25 (9 rec., 2 TD) 117, Shepard, NYG vs. NO 09/18 (8 rec., 0 TD) 115, Benjamin, SD vs. JAX 09/18 (6 rec., 2 TD) 114, Bennett, NE vs. MIA 09/18 (5 rec., 1 TD) 114, Matthews, PHI vs. CLE 09/11 (7 rec., 1 TD) 113, Graham, SEA at NYJ 10/02 (6 rec., 0 TD) 113, Hopkins, HOU vs. KC 09/18 (7 rec., 1 TD) 112, Goodwin, BUF vs. NYJ 09/15 (2 rec., 1 TD) 111, Royal, CHI vs. DET 10/02 (7 rec., 1 TD) 111, S. Smith, BAL vs. OAK 10/02 (8 rec., 1 TD) 109, Bennett, NE vs. BUF 10/02 (5 rec., 0 TD) 109, Fleener, NO vs. ATL 09/26 (7 rec., 1 TD) 108, Benjamin, CAR vs. SF 09/18 (7 rec., 2 TD) 107, Fuller, HOU vs. CHI 09/11 (5 rec., 1 TD) 106, Parker, MIA at NE 09/18 (8 rec., 0 TD) 106, J. Jones, ATL at OAK 09/18 (5 rec., 1 TD) 105, Jeffery, CHI at HOU 09/11 (4 rec., 0 TD) 104, C. Coleman, CLE vs. BAL 09/18 (5 rec., 2 TD) 104, Fuller, HOU vs. KC 09/18 (4 rec., 0 TD) 103, Diggs, MIN at TEN 09/11 (7 rec., 0 TD) 102, D. Jackson, WAS vs. PIT 09/12 (6 rec., 0 TD) 102, Pitta, BAL at CLE 09/18 (9 rec., 0 TD) 102, Crabtree, OAK at TEN 09/25 (8 rec., 0 TD) 102, Bryant, DAL at WAS 09/18 (7 rec., 0 TD) 101, Nelson, GB vs. DET 09/25 (6 rec., 2 TD) 101, B. Marshall, NYJ at BUF 09/15 (6 rec., 0 TD) 100, Humphries, TB vs. LA 09/25 (9 rec., 0 TD) 100, Thomas, DEN at CIN 09/25 (6 rec., 1 TD) 100, Graham, SEA vs. SF 09/25 (6 rec., 1 TD) 100, Bernard, CIN at PIT 09/18 (9 rec., 1 TD)

#### 100-Yard Rushing Games

```
152, Freeman, ATL at NO 09/26 (14 att., 0 TD)
144, Bell, PIT vs. KC 10/02 (18 att., 0 TD)
143, D. Williams, PIT at WAS 09/12 (26 att., 2 TD)
140, Elliott, DAL vs. CHI 09/25 (30 att., 0 TD)
138, Elliott, DAL at SF 10/02 (23 att., 1 TD)
133, Crowell, CLE vs. BAL 09/18 (18 att., 1 TD)
123, Blount, NE vs. MIA 09/18 (29 att., 1 TD)
117, Jones, WAS vs. CLE 10/02 (22 att., 1 TD)
114, Murray, TEN vs. OAK 09/25 (16 att., 1 TD)
113, West, BAL vs. OAK 10/02 (21 att., 1 TD)
112, Crowell, CLE at WAS 10/02 (15 att., 1 TD)
111, Howard, CHI vs. DET 10/02 (23 att., 0 TD)
110, McCoy, BUF vs. ARI 09/25 (17 att., 2 TD)
106, Michael, SEA vs. SF 09/25 (20 att., 2 TD)
106, L. Miller, HOU vs. CHI 09/11 (28 att., 0 TD)
105, Blount, NE vs. HOU 09/22 (24 att., 2 TD)
103, Lacy, GB vs. DET 09/25 (17 att., 0 TD)
103, Hyde, SF at SEA 09/25 (21 att., 2 TD)
102, Gordon, SD vs. JAX 09/18 (24 att., 1 TD)
100, Whittaker, CAR vs. SF 09/18 (16 att., 0 TD)
100, Forte, NYJ at BUF 09/15 (30 att., 3 TD)
```

WEEK 4 / THROUGH SUNDAY, OCTOBER 2, 2016

OFFENSE	Ariz.	S.F.	Wash.	Balt.	N.E.	Clev.	Phil.	Det.
GAMES (Won-Lost)	1-3	1-3	2-2	3-1	3-1	0 - 4	3-0	1-3
FIRST DOWNS	92	70	86	83	76	78	69	88
Rushing	21	26	22	17	29	24	24	22
Passing Penalty	63 8	37 7	57 7	54 12	40 7	48 6	37 8	57 9
YDS GAINED (tot)	1528	1171	1520	1385	1385	1485	1109	1504
Avg per Game	382.0	292.8	380.0	346.3	346.3	371.3	369.7	376.0
RUSHING (net)	403	456	372	377	542	597	358	369
Avg per Game	100.8	114.0	93.0	94.3	135.5	149.3	119.3	92.3
Rushes Yards per Rush	96 4.2	128 3.6	85 4.4	102 3.7	130 4.2	104 5.7	96 3.7	88 4.2
PASSING (net)	1125	715	1148	1008	843	888	751	1135
Avg per Game	281.3	178.8	287.0	252.0	210.8	222.0	250.3	283.8
Passes Att.	168	119	152	170	114	137	102	156
Completed	95 56 5	69	101	108	76	84	66	104
Pct Completed Yards Gained	56.5 1198	58.0 728	66.4 1203	63.5 1072	66.7 896	61.3 952	64.7 769	66.7 1198
Sacked	12	3	7	8	8	11	4	10
Yards Lost	73	13	55	64	53	64	18	63
Had intercepted	7	4	4	4	0	4	0	4
Yards Opp Ret	49	53	29	39	0	6	0	68
Opp TDs on Int PUNTS	0 21	0 25	0 8	0 18	0 19	0 16	0 15	0 16
Avg Yards	40.0	46.1	42.4	47.4	45.4	47.2	45.2	49.5
PUNT RETURNS	6	4	6	8	12	5	6	7
Avg Return	8.3	14.3	17.5	8.1	7.3	6.6	12.5	19.7
Returned for TD	0	0	0	0	0	0	0	1
KICKOFF RETURNS Avg Return	9 20.6	7 18.1	5 24.4	8 30.0	5 19.6	6 16.7	5 24.4	10 21.7
Returned for TD	0	0	0	0	0	0	0	0
PENALTIES	23	17	34	28	27	32	22	39
Yards Penalized	183	127	251	227	223	266	179	370
FUMBLES BY	6	4	5	6	12	11	3	0
Fumbles Lost	3 8	2 4	1 10	3 4	4 6	3 4	0 6	0
Opp Fumbles Opp Fum Lost	o 4	4	4	1	4	1	3	1 0
POSS. TIME (avg)	30:18	25:58	29:35	32:25	30:48	28:13	36:47	30:25
TOUCHDOWNS	11	11	9	7	9	8	10	10
Rushing	4	7	3	3	5	4	5	2
Passing	6 1	4 0	6 0	4 0	4 0	3 1	5 0	7
Returns EXTRA-PT KICKS	9/10	10/10	9/9	5/5	9/9	6/7	9/10	1 8/9
2-PT CONVERSIONS	0/1	1/1	0/0	2/3	0/0	1/1	0/0	1/1
FIELD GOALS/FGA	5/6	4/5	12/12	11/11	6/8	6/10	7/8	7/8
POINTS SCORED	92	90	99	84	81	74	92	95
DEFENSE	Ariz.	S.F.	Wash.	Balt.	N.E.	Clev.	Phil.	Det.
POINTS ALLOWED	80	107	112	72	61	115	27	102
OPP FIRST DOWNS	68	80	101	55	87	92	45	87
Rushing	24	31	33	9	24	26	14	25
Passing	40	42	59	43	58	58	27	53
Penalty OPP YARDS GAINED	4 1254	7 1560	9 1654	3 1024	5 1463	8 1512	4 823	9 1545
Avg per Game	313.5	390.0	413.5	256.0	365.8	378.0	274.3	386.3
OPP RUSHING(net)	440	562	532	320	405	473	213	458
Avg per Game	110.0	140.5	133.0	80.0	101.3	118.3	71.0	114.5
Rushes	107 4.1	130 4.3	109 4.9	87 3.7	94 4.3	111 4.3	49 4.3	96 4.8
Yards per Rush OPP PASSING(net)	814	998	1122	704	1058	1039	610	1087
Avg per Game	203.5	249.5	280.5	176.0	264.5	259.8	203.3	271.8
Passes Att.	140	139	145	128	162	148	99	140
Completed	83	86	102	84	107	93	57	99
Pct Completed Sacked	59.3 11	61.9 7	70.3	65.6 9	66.0 7	62.8 6	57.6 10	70.7 9
Yards Lost	78	38	43	60	42	43	72	43
INTERCEPTED BY	5	4	4	5	3	5	3	1
Yards Returned	108	9	29	14	31	62	33	0
Returned for TD	1	0	0	0	0	1	0	0
OPP PUNT RETURNS Avg return	10 14.7	12 13.4	4 10.3	12 14.6	4 6.5	7 13.4	2 34.0	8 5.0
OPP KICKOFF RET	6	13.4	5	14.6	8	13.4	8	5.U 6
Avg return	18.2	21.5	20.4	16.9	15.9	29.2	18.5	18.7
OPP TOUCHDOWNS	9	12	13	10	7	13	3	12
Rushing	4	3	8	2	2	3	2	0
Passing Returns	4 1	8 1	5 0	8 0	5 0	10 0	0 1	12 0
VECULIIR	Τ	Τ	U	U	U	U	Τ	U

WEEK 4 / THROUGH SUNDAY, OCTOBER 2, 2016

OFFENSE	Chi.	Ind.	Tenn.	Miami	Hou.	Minn.	NY-J	Pitt.	
GAMES (Won-Lost)	1-3	1-3	1-3	1-3	3-1	3-0	1-3	3-1	
FIRST DOWNS Rushing	74 18	91 23	76 27	65 14	72 22	43 7	87 25	75 21	
Passing	53	52	43	46	47	34	51	50	
Penalty	3	16	6	5	3	2	11	4	
YDS GAINED (tot)	1340	1397	1392	1319	1338	796	1443	1498	
Avg per Game RUSHING (net)	335.0 329	349.3 352	348.0 508	329.8 311	334.5 450	265.3 153	360.8 450	374.5 449	
Avg per Game	82.3	88.0	127.0	77.8	112.5	51.0	112.5	112.3	
Rushes	81	91	107	74	120	74	108	102	
Yards per Rush	4.1	3.9	4.7	4.2	3.8	2.1	4.2	4.4	
PASSING (net) Avg per Game	1011 252.8	1045 261.3	884 221.0	1008 252.0	888 222.0	643 214.3	993 248.3	1049 262.3	
Passes Att.	143	166	136	138	146	92	154	145	
Completed	95	103	80	88	90	58	86	92	
Pct Completed	66.4	62.0	58.8	63.8	61.6	63.0	55.8	63.4	
Yards Gained Sacked	1070 11	1147 15	925 7	1081 11	949 7	693 6	1012 6	1116 8	
Yards Lost	59	102	41	73	61	50	19	67	
Had intercepted	2	3	5	5	6	0	10	4	
Yards Opp Ret	40	76	95	48	74	0	61	28	
Opp TDs on Int PUNTS	0 19	1 14	1 19	1 24	0 19	0 17	1 12	0 18	
Avg Yards	42.2	49.4	49.5	48.5	49.3	42.6	43.7	47.8	
PUNT RETURNS	10	5	7	8	10	5	3	7	
Avg Return	13.9	6.2	8.6	7.3	12.5	15.4	7.7	7.4	
Returned for TD KICKOFF RETURNS	1 12	0 8	0 12	0 8	1 9	1 6	0 12	0 5	
Avg Return	20.3	21.5	22.3	22.0	21.2	30.2	27.3	19.6	
Returned for TD	0	0	0	0	0	0	0	0	
PENALTIES	25	30	33	24	23	22	24	25	
Yards Penalized FUMBLES BY	190 8	283 4	256	224 7	215 3	218 3	220 7	280 6	
Fumbles Lost	4	2	5 3	4	2	3 1	3	1	
Opp Fumbles	2	5	0	9	6	6	2	6	
Opp Fum Lost	1	3	0	3	3	4	1	3	
POSS. TIME (avg) TOUCHDOWNS	26:23 8	31:01 12	30:59 7	24:19 9	32:29 6	28:20 6	32:49 8	30:10 14	
Rushing	2	4	3	3	0	0	3	3	
Passing	5	8	4	6	5	3	4	11	
Returns	1	0	0	0	1	3	1	0	
EXTRA-PT KICKS 2-PT CONVERSIONS	8/8 0/0	10/10 1/2	5/5 0/2	8/8 0/0	6/6 0/0	3/5 1/1	7/8 0/0	13/13 1/1	
FIELD GOALS/FGA	2/4	8/8	5/6	3/4	9/11	7/9	8/9	3/4	
POINTS SCORED	62	108	62	71	69	64	79	108	
DEFENSE	Chi.	Ind.	Tenn.	Miami	Hou.	Minn.	NY-J	Pitt.	
POINTS ALLOWED	97	125	84	89	73	40	105	80	
OPP FIRST DOWNS	79 21	92	75	90	59	57	73	86	
Rushing Passing	31 43	22 60	19 49	27 54	22 31	13 36	19 49	17 59	
Penalty	5	10	7	9	6	8	5	10	
OPP YARDS GAINED	1334	1531	1403	1607	1151	885	1421	1579	
Avg per Game	333.5 494	382.8 423	350.8 440	401.8 519	287.8 501	295.0 252	355.3 281	394.8 313	
OPP RUSHING(net) Avg per Game	123.5	105.8	110.0	129.8	125.3	252 84.0	∠81 70.3		
Rushes	126	101	100	139	110	73	91	78	
Yards per Rush	3.9	4.2	4.4	3.7	4.6	3.5	3.1		
OPP PASSING(net) Avg per Game	840 210.0	1108 277.0	963 240.8	1088 272.0	650 162.5	633 211.0	1140 285.0	1266 316.5	
Passes Att.	129	144	145	147	114	113	126	178	
Completed	85	98	86	97	60	67	90	114	
Pct Completed	65.9	68.1	59.3	66.0	52.6	59.3	71.4		
Sacked Yards Lost	6 42	7 31	6 36	10 69	11 57	15 116	11 79	5 17	
Yards Lost INTERCEPTED BY	42	31 1	36 4	69 1	5 / 2	116 5	79 2	3	
Yards Returned	24	19	9	9	18	85	14	20	
Returned for TD	0	0	0	0	0	1	0	0	
OPP PUNT RETURNS	6 22.0	6 6.2	11 14.9	10 9.6	14 11.6	4 4.0	7 9.4	8 9.0	
Avg return OPP KICKOFF RET	44.0 9	6.∠ 8	5	9. <sub>0</sub>	17	8	9.4 12	9.0 7	
Avg return	25.1	20.1	28.0	18.0	23.6	22.9	18.8	22.4	
OPP TOUCHDOWNS	10	13	8	8	7	5	12	8	
Rushing Passing	5 4	5 5	1 4	2 5	6 1	2 3	1 8	3 5	
Returns	1	3	3	1	0	0	3	0	

WEEK 4 / THROUGH SUNDAY, OCTOBER 2, 2016

OFFENSE	Atl.	Denv.	Cin.	Dal.	Buff.	L.A.	s.D.	Oak.
GAMES (Won-Lost)	3-1	4-0	2-2	3-1	2-2	3-1	1-3	3-1
FIRST DOWNS	97 20	88	78 17	99 44	67 29	57 16	88 26	84 21
Rushing Passing	28 65	23 51	53	47	34	34	53	55
Penalty	4	14	8	8	4	7	9	8
YDS GAINED (tot)	1915	1369	1487	1583	1228	1076	1443	1569
Avg per Game	478.8	342.3	371.8	395.8	307.0	269.0	360.8	392.3
RUSHING (net)	498	423	323	596	493	307	380	507
Avg per Game Rushes	124.5 107	105.8 115	80.8 103	149.0 140	123.3 107	76.8 104	95.0 105	126.8 95
Yards per Rush	4.7	3.7	3.1	4.3	4.6	3.0	3.6	5.3
PASSING (net)	1417	946	1164	987	735	769	1063	1062
Avg per Game	354.3	236.5	291.0	246.8	183.8	192.3	265.8	265.5
Passes Att.	140	125	146	131	117	121	143	153
Completed	101	82	97	89	75 64 1	67 55 4	96	104
Pct Completed Yards Gained	72.1 1473	65.6 994	66.4 1234	67.9 1012	64.1 783	55.4 825	67.1 1110	68.0 1066
Sacked	9	9	13	6	8	8	9	2
Yards Lost	56	48	70	25	48	56	47	4
Had intercepted	2	3	2	0	2	3	1	1
Yards Opp Ret	8	24	15	0	0	43	7	0
Opp TDs on Int	1 13	0 17	0 21	0 13	0 19	1 27	0 16	0 23
PUNTS Avg Yards	44.1	47.0	46.0	50.0	40.6	44.5	40.5	50.0
PUNT RETURNS	7	7	10.0	6	7	10	8	10
Avg Return	17.1	10.7	6.7	8.5	12.3	11.2	7.4	14.4
Returned for TD	0	0	0	0	0	0	0	0
KICKOFF RETURNS	8	3	6 10 F	5	9	5	7	10
Avg Return Returned for TD	22.8	27.7 0	18.5 0	25.2 0	19.6 0	26.8 0	21.9	17.6 0
PENALTIES	26	26	25	22	29	36	23	43
Yards Penalized	258	205	184	179	283	333	179	350
FUMBLES BY	0	2	5	3	4	2	9	3
Fumbles Lost	0	2	3	2	0	2	6	1
Opp Fumbles	2	4	4	5	11	9	3	7
Opp Fum Lost POSS. TIME (avg)	1	3 29:25	2 30:35	2 35:20	4 27:32	5 28:01	2 30:14	3 29:22
TOUCHDOWNS	18	13	6	11	10	7	14	14
Rushing	5	4	3	8	4	2	6	5
Passing	11	7	3	3	4	4	7	9
Returns	2	2	0	0	2	1	1	0
EXTRA-PT KICKS 2-PT CONVERSIONS	16/16 2/2	10/11 1/2	6/6 0/0	11/11 0/0	9/10 0/0	6/6 0/1	13/14 0/0	11/11 2/3
FIELD GOALS/FGA	8/8	7/8	12/13	8/10	6/8	5/5	8/9	3/4
POINTS SCORED	152	111	78	101	87	63	121	108
DEFENSE	Atl.	Denv.	Cin.	Dal.	Buff.	L.A.	s.D.	Oak.
POINTS ALLOWED	124	64	82	77	68	76	108	106
OPP FIRST DOWNS	101	75	70	77	84	101	91	98
Rushing	25	22	20	19	19	27	24	32
Passing	66	44	41	55	56	58	60	58
Penalty OPP YARDS GAINED	10 1677	9 1133	9 1291	3 1433	9 1426	16 1518	7 1486	8 1840
Avg per Game	419.3	283.3	322.8	358.3	356.5	379.5	371.5	460.0
OPP RUSHING(net)	409	455	390	379	384	418	328	538
Avg per Game	102.3	113.8	97.5	94.8	96.0	104.5	82.0	134.5
Rushes	91	108	102	84	108	113	90	106
Yards per Rush OPP PASSING(net)	4.5 1268	4.2 678	3.8 901	4.5 1054	3.6 1042	3.7 1100	3.6 1158	5.1 1302
Avg per Game	317.0	169.5	225.3	263.5	260.5	275.0	289.5	325.5
Passes Att.	179	139	132	146	144	175	171	161
Completed	124	77	76	93	89	107	112	103
Pct Completed	69.3	55.4	57.6	63.7	61.8	61.1	65.5	64.0
Sacked	4 25	17	9	б 30	13	7 54	9 72	5
Yards Lost INTERCEPTED BY	⊿5 4	98 5	48 4	30 3	82 4	54 4	7 <u>2</u> 6	29 3
Yards Returned	133	87	13	27	48	8	80	12
Returned for TD	2	1	0	0	0	0	0	0
OPP PUNT RETURNS	4	7	11	6	7	7	9	8
Avg return	4.0	7.6 7	7.3	15.0	2.4	8.6	6.2	17.0
OPP KICKOFF RET Avg return	6 20.3	17.6	10 26.5	7 20.7	11 18.8	3 19.3	7 21.3	10 22.0
OPP TOUCHDOWNS	16	7	10	9	7	10.3	14	12
Rushing	2	5	0	2	5	4	7	4
Passing	13	2	10	7	2	5	7	8
Returns	1	0	0	0	0	1	0	0

WEEK 4 / THROUGH SUNDAY, OCTOBER 2, 2016

OFFENSE	NY-G	G.B.	T.B.	Car.	Jax	K.C.	N.O.	Sea.
GAMES (Won-Lost)	2-1	2-1	1-3	1-3	1-3	2-2	1-3	3-1
FIRST DOWNS Rushing	68 19	55 17	86 19	85 25	77 18	80 16	96 23	77 19
Passing	42	29	56	53	50	60	67	51
Penalty	7	9	11	7	9	4	6	7
YDS GAINED (tot)	1190	881	1364	1546	1283 320.8	1354	1544	1430
Avg per Game RUSHING (net)	396.7 297	293.7 301	341.0 330	386.5 487	320.8	338.5 361	386.0 327	357.5 372
Avg per Game	99.0	100.3	82.5	121.8	75.3	90.3	81.8	93.0
Rushes	77	72	97	112	87	83	92	113
Yards per Rush	3.9	4.2 580	3.4 1034	4.3	3.5 982	4.3 993	3.6 1217	3.3 1058
PASSING (net) Avg per Game	893 297.7	193.3	258.5	1059 264.8	245.5	248.3	304.3	264.5
Passes Att.	107	94	177	157	160	168	176	142
Completed	76	55	103	95	98	109	116	94
Pct Completed Yards Gained	71.0 925	58.5 617	58.2 1108	60.5 1149	61.3 1050	64.9 1073	65.9 1269	66.2 1129
Sacked	6	8	10	13	12	13	7	9
Yards Lost	32	37	74	90	68	80	52	71
Had intercepted	3	1	8	7	6 52	2	1 2 0	2
Yards Opp Ret Opp TDs on Int	2 0	4 0	164 1	38 1	52 0	20 0	120 1	13 0
PUNTS	10	11	22	17	17	21	16	20
Avg Yards	51.5	41.8	47.5	51.1	48.4	43.4	51.1	43.4
PUNT RETURNS	3 13.3	2 1.5	10 10.6	9 6.2	10 8.6	12 12.3	7 7.1	8 14.8
Avg Return Returned for TD	0	0	0.6	0.2	0	0	0	0
KICKOFF RETURNS	4	3	4	11	13	13	9	5
Avg Return	15.8	19.7	14.5	22.5	19.7	21.8	17.7	13.6
Returned for TD PENALTIES	0 18	0 15	0 29	0 32	0 <b>4</b> 1	0 27	0 25	0 31
Yards Penalized	193	141	236	270	392	222	238	304
FUMBLES BY	7	5	5	3	3	6	3	5
Fumbles Lost	4	2	3	3	1	5	2	3
Opp Fumbles Opp Fum Lost	3 1	3 1	1 1	3 2	5 2	4 2	8 5	4 0
POSS. TIME (avg)	27:59	27:44	30:12	32:19	28:12	29:19	30:10	32:49
TOUCHDOWNS	7	9	11	12	9	9	14	8
Rushing	2 4	2 7	2 8	2 8	2 7	2 5	4 10	2 6
Passing Returns	1	0	° 1	2	0	2	0	0
EXTRA-PT KICKS	6/7	9/9	8/9	9/10	9/9	8/8	13/13	7/8
2-PT CONVERSIONS	0/0	0/0	0/2	2/2	0/0	0/0	1/1	0/0
FIELD GOALS/FGA POINTS SCORED	5/6 63	4/4 75	1/3 77	8/10 109	7/9 84	7/8 83	5/8 114	8/8 79
1011112 2001122		, 5			0.2			
DEFENSE	NY-G	<b>G.B.</b> 67	T.B.	Car.	<b>Jax</b> 111	<b>K.C.</b> 92	N.O.	Sea.
POINTS ALLOWED OPP FIRST DOWNS	61 60	5 <i>7</i>	128 79	118 75	84	92 75	130 94	54 60
Rushing	16	10	18	21	26	22	29	16
Passing	41	42	53	53	42	46	57	36
Penalty OPP YARDS GAINED	3 1019	5 1050	8 1417	1 1391	16 1218	7 1480	8 1691	8 1056
Avg per Game	339.7	350.0	354.3	347.8	304.5	370.0	422.8	264.0
OPP RUSHING(net)	232	128	383	361	423	518	486	321
Avg per Game	77.3	42.7	95.8	90.3	105.8	129.5	121.5	80.3
Rushes Yards per Rush	73 3.2	71 1.8	117 3.3	104 3.5	107 4.0	114 4.5	110 4.4	96 3.3
OPP PASSING(net)	787	922	1034	1030	795	962	1205	735
Avg per Game	262.3	307.3	258.5	257.5	198.8	240.5	301.3	183.8
Passes Att. Completed	125 76	111 74	130 78	127 81	141 93	140 86	152 104	125 71
Pct Completed	60.8	66.7	60.0	63.8	93 66.0	61.4	68.4	56.8
Sacked	4	10	9	9	12	5	7	12
Yards Lost	30	69	43	65	72	37	43	70
INTERCEPTED BY Yards Returned	0 0	2 53	1 38	5 30	3 39	8 102	1 7	4 15
Returned for TD	0	0	1	1	0	1	0	0
OPP PUNT RETURNS	7	3	7	7	5	8	6	8
Avg return OPP KICKOFF RET	14.4 4	10.0	7.6 5	15.6 9	7.8	4.5 8	9.2 8	8.4 5
Avg return	17.5	25.3	26.8	17.3	27.0	27.3	19.5	5 27.4
OPP TOUCHDOWNS	4	7	15	14	12	10	15	5
Rushing	1	1	4	4	4	3	8	3
Passing Returns	3 0	6 0	9 2	8 2	8 0	7 0	5 2	1 1
10001110	J	J	۷	۷	J	J	۷	_

NFL/Avg

OFFENSE

OFFENSE	NFL/AVG
GAMES (Won-Lost) FIRST DOWNS	
FIRST DOWNS	78.3
Rushing	21.9
Passing	49.0
Penalty	7.4
YDS GAINED (tot)	1371.0
Avg per Game	353.8
RUSHING (net)	399.3
Avg per Game	103.1
Rushes	99.8
Yards per Rush	4.0
PASSING (net)	971.7
Avg per Game	250.8
Passes Att.	140.5
Completed	89.1
	63.4
Pct Completed	
Yards Gained	1025.8
Sacked	8.6
Yards Lost	54.2
Had intercepted	3.4
Yards Opp Ret	36.8
Opp TDs on Int	0.3
PUNTS	17.6
Avg Yards	46.1
PUNT RETURNS	7.3
Avg Return	10.6
Returned for TD	0.1
KICKOFF RETURNS	7.6
Avg Return	21.5
Returned for TD	0.0
PENALTIES	27.4
Yards Penalized	240.0
FUMBLES BY	4.8
Fumbles Lost	2.3
Opp Fumbles	4.8
Opp Fum Lost	2.3
DOGG TIME (	20.00
POSS. TIME (avg)	30:00
TOUCHDOWNS	9.9
_ 1 '	2 2
Rushing	3.3
_	
Passing	5.9
_	5.9 0.7
Passing Returns	5.9 0.7
Passing Returns EXTRA POINTS(tot)	5.9 0.7 95%
Passing Returns	5.9 0.7
Passing Returns EXTRA POINTS(tot) Kicks Made/2Pt	5.9 0.7 95% 62%
Passing Returns EXTRA POINTS(tot) Kicks Made/2Pt FIELD GOALS/FGA	5.9 0.7 95% 62% 6/8
Passing Returns EXTRA POINTS(tot) Kicks Made/2Pt	5.9 0.7 95% 62%
Passing Returns EXTRA POINTS(tot) Kicks Made/2Pt FIELD GOALS/FGA	5.9 0.7 95% 62% 6/8
Passing Returns EXTRA POINTS(tot) Kicks Made/2Pt FIELD GOALS/FGA POINTS SCORED	5.9 0.7 95% 62% 6/8 88.6
Passing Returns EXTRA POINTS(tot) Kicks Made/2Pt FIELD GOALS/FGA POINTS SCORED  DEFENSE	5.9 0.7 95% 62% 6/8 88.6 NFL/Avg
Passing Returns EXTRA POINTS(tot) Kicks Made/2Pt FIELD GOALS/FGA POINTS SCORED  DEFENSE	5.9 0.7 95% 62% 6/8 88.6 NFL/Avg
Passing Returns EXTRA POINTS(tot) Kicks Made/2Pt FIELD GOALS/FGA POINTS SCORED  DEFENSE POINTS ALLOWED	5.9 0.7 95% 62% 6/8 88.6 <b>NFL/Avg</b> 88.6
Passing Returns EXTRA POINTS(tot) Kicks Made/2Pt FIELD GOALS/FGA POINTS SCORED  DEFENSE POINTS ALLOWED OPP FIRST DOWNS	5.9 0.7 95% 62% 6/8 88.6 <b>NFL/Avg</b> 88.6 78.3
Passing Returns EXTRA POINTS(tot) Kicks Made/2Pt FIELD GOALS/FGA POINTS SCORED  DEFENSE POINTS ALLOWED OPP FIRST DOWNS	5.9 0.7 95% 62% 6/8 88.6 <b>NFL/Avg</b> 88.6 78.3
Passing Returns EXTRA POINTS(tot) Kicks Made/2Pt FIELD GOALS/FGA POINTS SCORED  DEFENSE POINTS ALLOWED OPP FIRST DOWNS Rushing	5.9 0.7 95% 62% 6/8 88.6 <b>NFL/Avg</b> 88.6 78.3 21.9
Passing Returns EXTRA POINTS(tot) Kicks Made/2Pt FIELD GOALS/FGA POINTS SCORED  DEFENSE POINTS ALLOWED OPP FIRST DOWNS Rushing Passing	5.9 0.7 95% 62% 6/8 88.6 <b>NFL/Avg</b> 88.6 78.3 21.9 49.0
Passing Returns EXTRA POINTS(tot) Kicks Made/2Pt FIELD GOALS/FGA POINTS SCORED  DEFENSE POINTS ALLOWED OPP FIRST DOWNS Rushing	5.9 0.7 95% 62% 6/8 88.6 <b>NFL/Avg</b> 88.6 78.3 21.9
Passing Returns EXTRA POINTS(tot) Kicks Made/2Pt FIELD GOALS/FGA POINTS SCORED  DEFENSE POINTS ALLOWED OPP FIRST DOWNS Rushing Passing Penalty	5.9 0.7 95% 62% 6/8 88.6 <b>NFL/Avg</b> 88.6 78.3 21.9 49.0 7.4
Passing Returns EXTRA POINTS(tot) Kicks Made/2Pt FIELD GOALS/FGA POINTS SCORED  DEFENSE POINTS ALLOWED OPP FIRST DOWNS Rushing Passing Penalty OPP YARDS GAINED	5.9 0.7 95% 62% 6/8 88.6 <b>NFL/Avg</b> 88.6 78.3 21.9 49.0 7.4 1371.0
Passing Returns EXTRA POINTS(tot) Kicks Made/2Pt FIELD GOALS/FGA POINTS SCORED  DEFENSE POINTS ALLOWED OPP FIRST DOWNS Rushing Passing Penalty OPP YARDS GAINED	5.9 0.7 95% 62% 6/8 88.6 <b>NFL/Avg</b> 88.6 78.3 21.9 49.0 7.4
Passing Returns EXTRA POINTS(tot) Kicks Made/2Pt FIELD GOALS/FGA POINTS SCORED  DEFENSE POINTS ALLOWED OPP FIRST DOWNS Rushing Passing Penalty OPP YARDS GAINED Avg per Game	5.9 0.7 95% 62% 6/8 88.6 <b>NFL/Avg</b> 88.6 78.3 21.9 49.0 7.4 1371.0 353.8
Passing Returns EXTRA POINTS(tot) Kicks Made/2Pt FIELD GOALS/FGA POINTS SCORED  DEFENSE POINTS ALLOWED OPP FIRST DOWNS Rushing Passing Penalty OPP YARDS GAINED Avg per Game OPP RUSHING(net)	5.9 0.7 95% 62% 6/8 88.6 <b>NFL/Avg</b> 88.6 78.3 21.9 49.0 7.4 1371.0 353.8 399.3
Passing Returns EXTRA POINTS(tot) Kicks Made/2Pt FIELD GOALS/FGA POINTS SCORED  DEFENSE POINTS ALLOWED OPP FIRST DOWNS Rushing Passing Penalty OPP YARDS GAINED Avg per Game	5.9 0.7 95% 62% 6/8 88.6 <b>NFL/Avg</b> 88.6 78.3 21.9 49.0 7.4 1371.0 353.8
Passing Returns EXTRA POINTS(tot) Kicks Made/2Pt FIELD GOALS/FGA POINTS SCORED  DEFENSE POINTS ALLOWED OPP FIRST DOWNS Rushing Passing Penalty OPP YARDS GAINED Avg per Game OPP RUSHING(net) Avg per Game	5.9 0.7 95% 62% 6/8 88.6 <b>NFL/Avg</b> 88.6 78.3 21.9 49.0 7.4 1371.0 353.8 399.3 103.1
Passing Returns EXTRA POINTS(tot) Kicks Made/2Pt FIELD GOALS/FGA POINTS SCORED  DEFENSE POINTS ALLOWED OPP FIRST DOWNS Rushing Passing Penalty OPP YARDS GAINED Avg per Game OPP RUSHING(net) Avg per Game Rushes	5.9 0.7 95% 62% 6/8 88.6 <b>NFL/Avg</b> 88.6 78.3 21.9 49.0 7.4 1371.0 353.8 399.3 103.1 99.8
Passing Returns EXTRA POINTS(tot) Kicks Made/2Pt FIELD GOALS/FGA POINTS SCORED  DEFENSE POINTS ALLOWED OPP FIRST DOWNS Rushing Passing Penalty OPP YARDS GAINED Avg per Game OPP RUSHING(net) Avg per Game	5.9 0.7 95% 62% 6/8 88.6 <b>NFL/Avg</b> 88.6 78.3 21.9 49.0 7.4 1371.0 353.8 399.3 103.1
Passing Returns EXTRA POINTS(tot) Kicks Made/2Pt FIELD GOALS/FGA POINTS SCORED  DEFENSE POINTS ALLOWED OPP FIRST DOWNS Rushing Passing Penalty OPP YARDS GAINED Avg per Game OPP RUSHING(net) Avg per Game Rushes Yards per Rush	5.9 0.7 95% 62% 6/8 88.6 <b>NFL/Avg</b> 88.6 78.3 21.9 49.0 7.4 1371.0 353.8 399.3 103.1 99.8 4.0
Passing Returns EXTRA POINTS(tot) Kicks Made/2Pt FIELD GOALS/FGA POINTS SCORED  DEFENSE POINTS ALLOWED OPP FIRST DOWNS Rushing Passing Penalty OPP YARDS GAINED Avg per Game OPP RUSHING(net) Avg per Game Rushes Yards per Rush OPP PASSING(net)	5.9 0.7 95% 62% 6/8 88.6 <b>NFL/Avg</b> 88.6 78.3 21.9 49.0 7.4 1371.0 353.8 399.3 103.1 99.8 4.0 971.7
Passing Returns EXTRA POINTS(tot) Kicks Made/2Pt FIELD GOALS/FGA POINTS SCORED  DEFENSE POINTS ALLOWED OPP FIRST DOWNS Rushing Passing Penalty OPP YARDS GAINED Avg per Game OPP RUSHING(net) Avg per Game Rushes Yards per Rush OPP PASSING(net) Avg per Game	5.9 0.7 95% 62% 6/8 88.6 <b>NFL/Avg</b> 88.6 78.3 21.9 49.0 7.4 1371.0 353.8 399.3 103.1 99.8 4.0 971.7 250.8
Passing Returns EXTRA POINTS(tot) Kicks Made/2Pt FIELD GOALS/FGA POINTS SCORED  DEFENSE POINTS ALLOWED OPP FIRST DOWNS Rushing Passing Penalty OPP YARDS GAINED Avg per Game OPP RUSHING(net) Avg per Game Rushes Yards per Rush OPP PASSING(net) Avg per Game	5.9 0.7 95% 62% 6/8 88.6 <b>NFL/Avg</b> 88.6 78.3 21.9 49.0 7.4 1371.0 353.8 399.3 103.1 99.8 4.0 971.7 250.8
Passing Returns EXTRA POINTS(tot) Kicks Made/2Pt FIELD GOALS/FGA POINTS SCORED  DEFENSE POINTS ALLOWED OPP FIRST DOWNS Rushing Passing Penalty OPP YARDS GAINED Avg per Game OPP RUSHING(net) Avg per Game Rushes Yards per Rush OPP PASSING(net) Avg per Game Passes Att.	5.9 0.7 95% 62% 6/8 88.6 <b>NFL/Avg</b> 88.6 78.3 21.9 49.0 7.4 1371.0 353.8 399.3 103.1 99.8 4.0 971.7 250.8 140.5
Passing Returns EXTRA POINTS(tot) Kicks Made/2Pt FIELD GOALS/FGA POINTS SCORED  DEFENSE POINTS ALLOWED OPP FIRST DOWNS Rushing Passing Penalty OPP YARDS GAINED Avg per Game OPP RUSHING(net) Avg per Game Rushes Yards per Rush OPP PASSING(net) Avg per Game Passes Att. Completed	5.9 0.7 95% 62% 6/8 88.6 <b>NFL/Avg</b> 88.6 78.3 21.9 49.0 7.4 1371.0 353.8 399.3 103.1 99.8 4.0 971.7 250.8 140.5 89.1
Passing Returns EXTRA POINTS(tot) Kicks Made/2Pt FIELD GOALS/FGA POINTS SCORED  DEFENSE POINTS ALLOWED OPP FIRST DOWNS Rushing Passing Penalty OPP YARDS GAINED Avg per Game OPP RUSHING(net) Avg per Game Rushes Yards per Rush OPP PASSING(net) Avg per Game Passes Att. Completed	5.9 0.7 95% 62% 6/8 88.6 78.3 21.9 49.0 7.4 1371.0 353.8 399.3 103.1 99.8 4.0 971.7 250.8 140.5 89.1
Passing Returns EXTRA POINTS(tot) Kicks Made/2Pt FIELD GOALS/FGA POINTS SCORED  DEFENSE POINTS ALLOWED OPP FIRST DOWNS Rushing Passing Penalty OPP YARDS GAINED Avg per Game OPP RUSHING(net) Avg per Game Rushes Yards per Rush OPP PASSING(net) Avg per Game Passes Att. Completed Pct Completed	5.9 0.7 95% 62% 6/8 88.6 <b>NFL/Avg</b> 88.6 78.3 21.9 49.0 7.4 1371.0 353.8 399.3 103.1 99.8 4.0 971.7 250.8 140.5 89.1 63.4
Passing Returns EXTRA POINTS(tot) Kicks Made/2Pt FIELD GOALS/FGA POINTS SCORED  DEFENSE POINTS ALLOWED OPP FIRST DOWNS Rushing Passing Penalty OPP YARDS GAINED Avg per Game OPP RUSHING(net) Avg per Game Rushes Yards per Rush OPP PASSING(net) Avg per Game Passes Att. Completed Pct Completed Sacked	5.9 0.7 95% 62% 6/8 88.6 <b>NFL/Avg</b> 88.6 78.3 21.9 49.0 7.4 1371.0 353.8 399.3 103.1 99.8 4.0 971.7 250.8 140.5 89.1 63.4 8.6
Passing Returns EXTRA POINTS(tot) Kicks Made/2Pt FIELD GOALS/FGA POINTS SCORED  DEFENSE POINTS ALLOWED OPP FIRST DOWNS Rushing Passing Penalty OPP YARDS GAINED Avg per Game OPP RUSHING(net) Avg per Game Rushes Yards per Rush OPP PASSING(net) Avg per Game Passes Att. Completed Pct Completed	5.9 0.7 95% 62% 6/8 88.6 <b>NFL/Avg</b> 88.6 78.3 21.9 49.0 7.4 1371.0 353.8 399.3 103.1 99.8 4.0 971.7 250.8 140.5 89.1 63.4
Passing Returns EXTRA POINTS(tot) Kicks Made/2Pt FIELD GOALS/FGA POINTS SCORED  DEFENSE POINTS ALLOWED OPP FIRST DOWNS Rushing Passing Penalty OPP YARDS GAINED Avg per Game OPP RUSHING(net) Avg per Game Rushes Yards per Rush OPP PASSING(net) Avg per Game Passes Att. Completed Pct Completed Sacked Yards Lost	5.9 0.7 95% 62% 6/8 88.6 <b>NFL/Avg</b> 88.6 78.3 21.9 49.0 7.4 1371.0 353.8 399.3 103.1 99.8 4.0 971.7 250.8 140.5 89.1 63.4 8.6 54.2
Passing Returns EXTRA POINTS(tot) Kicks Made/2Pt FIELD GOALS/FGA POINTS SCORED  DEFENSE POINTS ALLOWED OPP FIRST DOWNS RUSHING PASSING Penalty OPP YARDS GAINED AVG per Game OPP RUSHING(net) AVG per Game Rushes Yards per Rush OPP PASSING(net) AVG per Game Passes Att. Completed Pct Completed Sacked Yards Lost INTERCEPTED BY	5.9 0.7 95% 62% 6/8 88.6 <b>NFL/Avg</b> 88.6 78.3 21.9 49.0 7.4 1371.0 353.8 399.3 103.1 99.8 4.0 971.7 250.8 140.5 89.1 63.4 8.6 54.2 3.4
Passing Returns EXTRA POINTS(tot) Kicks Made/2Pt FIELD GOALS/FGA POINTS SCORED  DEFENSE POINTS ALLOWED OPP FIRST DOWNS Rushing Passing Penalty OPP YARDS GAINED Avg per Game OPP RUSHING(net) Avg per Game Rushes Yards per Rush OPP PASSING(net) Avg per Game Passes Att. Completed Pct Completed Sacked Yards Lost	5.9 0.7 95% 62% 6/8 88.6 <b>NFL/Avg</b> 88.6 78.3 21.9 49.0 7.4 1371.0 353.8 399.3 103.1 99.8 4.0 971.7 250.8 140.5 89.1 63.4 8.6 54.2 3.4
Passing Returns EXTRA POINTS(tot) Kicks Made/2Pt FIELD GOALS/FGA POINTS SCORED  DEFENSE POINTS ALLOWED OPP FIRST DOWNS Rushing Passing Penalty OPP YARDS GAINED Avg per Game OPP RUSHING(net) Avg per Game Rushes Yards per Rush OPP PASSING(net) Avg per Game Passes Att. Completed Pct Completed Sacked Yards Lost INTERCEPTED BY Yards Returned	5.9 0.7 95% 62% 6/8 88.6 78.3 21.9 49.0 7.4 1371.0 353.8 399.3 103.1 99.8 4.0 971.7 250.8 140.5 89.1 63.4 8.6 54.2 3.4 36.8
Passing Returns EXTRA POINTS(tot) Kicks Made/2Pt FIELD GOALS/FGA POINTS SCORED  DEFENSE POINTS ALLOWED OPP FIRST DOWNS Rushing Passing Penalty OPP YARDS GAINED Avg per Game OPP RUSHING(net) Avg per Game Rushes Yards per Rush OPP PASSING(net) Avg per Game Passes Att. Completed Pct Completed Sacked Yards Lost INTERCEPTED BY Yards Returned Returned for TD	5.9 0.7 95% 62% 6/8 88.6 78.3 21.9 49.0 7.4 1371.0 353.8 399.3 103.1 99.8 4.0 971.7 250.8 140.5 89.1 63.4 8.6 54.2 3.4 36.8 0.3
Passing Returns EXTRA POINTS(tot) Kicks Made/2Pt FIELD GOALS/FGA POINTS SCORED  DEFENSE POINTS ALLOWED OPP FIRST DOWNS Rushing Passing Penalty OPP YARDS GAINED Avg per Game OPP RUSHING(net) Avg per Game Rushes Yards per Rush OPP PASSING(net) Avg per Game Passes Att. Completed Pct Completed Sacked Yards Lost INTERCEPTED BY Yards Returned Returned for TD	5.9 0.7 95% 62% 6/8 88.6 78.3 21.9 49.0 7.4 1371.0 353.8 399.3 103.1 99.8 4.0 971.7 250.8 140.5 89.1 63.4 8.6 54.2 3.4 36.8
Passing Returns EXTRA POINTS(tot) Kicks Made/2Pt FIELD GOALS/FGA POINTS SCORED  DEFENSE POINTS ALLOWED OPP FIRST DOWNS Rushing Passing Penalty OPP YARDS GAINED Avg per Game OPP RUSHING(net) Avg per Game Rushes Yards per Rush OPP PASSING(net) Avg per Game Passes Att. Completed Pct Completed Sacked Yards Lost INTERCEPTED BY Yards Returned Returned for TD OPP PUNT RETURNS	5.9 0.7 95% 62% 6/8 88.6 78.3 21.9 49.0 7.4 1371.0 353.8 399.3 103.1 99.8 4.0 971.7 250.8 140.5 89.1 63.4 8.6 54.2 3.4 36.8 0.3 7.3
Passing Returns EXTRA POINTS(tot) Kicks Made/2Pt FIELD GOALS/FGA POINTS SCORED  DEFENSE POINTS ALLOWED OPP FIRST DOWNS Rushing Passing Penalty OPP YARDS GAINED Avg per Game OPP RUSHING(net) Avg per Game Rushes Yards per Rush OPP PASSING(net) Avg per Game Passes Att. Completed Pct Completed Sacked Yards Lost INTERCEPTED BY Yards Returned Returned for TD OPP PUNT RETURNS Avg return	5.9 0.7 95% 62% 6/8 88.6 78.3 21.9 49.0 7.4 1371.0 353.8 399.3 103.1 99.8 4.0 971.7 250.8 140.5 89.1 63.4 8.6 54.2 3.4 36.8 0.3 7.3 10.6
Passing Returns EXTRA POINTS(tot) Kicks Made/2Pt FIELD GOALS/FGA POINTS SCORED  DEFENSE POINTS ALLOWED OPP FIRST DOWNS Rushing Passing Penalty OPP YARDS GAINED Avg per Game OPP RUSHING(net) Avg per Game Rushes Yards per Rush OPP PASSING(net) Avg per Game Passes Att. Completed Pct Completed Sacked Yards Lost INTERCEPTED BY Yards Returned Returned for TD OPP PUNT RETURNS	5.9 0.7 95% 62% 6/8 88.6 78.3 21.9 49.0 7.4 1371.0 353.8 399.3 103.1 99.8 4.0 971.7 250.8 140.5 89.1 63.4 8.6 54.2 3.4 36.8 0.3 7.3
Passing Returns EXTRA POINTS(tot) Kicks Made/2Pt FIELD GOALS/FGA POINTS SCORED  DEFENSE POINTS ALLOWED OPP FIRST DOWNS Rushing Passing Penalty OPP YARDS GAINED Avg per Game OPP RUSHING(net) Avg per Game Rushes Yards per Rush OPP PASSING(net) Avg per Game Passes Att. Completed Pct Completed Sacked Yards Lost INTERCEPTED BY Yards Returned Returned for TD OPP PUNT RETURNS Avg return OPP KICKOFF RET	5.9 0.7 95% 62% 6/8 88.6 78.3 21.9 49.0 7.4 1371.0 353.8 399.3 103.1 99.8 4.0 971.7 250.8 140.5 89.1 63.4 8.6 54.2 3.4 36.8 0.3 7.3 10.6 7.6
Passing Returns EXTRA POINTS(tot) Kicks Made/2Pt FIELD GOALS/FGA POINTS SCORED  DEFENSE POINTS ALLOWED OPP FIRST DOWNS Rushing Passing Penalty OPP YARDS GAINED Avg per Game OPP RUSHING(net) Avg per Game Rushes Yards per Rush OPP PASSING(net) Avg per Game Passes Att. Completed Pct Completed Sacked Yards Lost INTERCEPTED BY Yards Returned Returned for TD OPP PUNT RETURNS Avg return OPP KICKOFF RET Avg return	5.9 0.7 95% 62% 6/8 88.6 78.3 21.9 49.0 7.4 1371.0 353.8 399.3 103.1 99.8 4.0 971.7 250.8 140.5 89.1 63.4 8.6 54.2 3.4 36.8 0.3 7.3 10.6 7.6 21.5
Passing Returns EXTRA POINTS(tot) Kicks Made/2Pt FIELD GOALS/FGA POINTS SCORED  DEFENSE POINTS ALLOWED OPP FIRST DOWNS Rushing Passing Penalty OPP YARDS GAINED Avg per Game OPP RUSHING(net) Avg per Game Rushes Yards per Rush OPP PASSING(net) Avg per Game Passes Att. Completed Pct Completed Sacked Yards Lost INTERCEPTED BY Yards Returned Returned for TD OPP PUNT RETURNS Avg return OPP KICKOFF RET	5.9 0.7 95% 62% 6/8 88.6 78.3 21.9 49.0 7.4 1371.0 353.8 399.3 103.1 99.8 4.0 971.7 250.8 140.5 89.1 63.4 8.6 54.2 3.4 36.8 0.3 7.3 10.6 7.6
Passing Returns EXTRA POINTS(tot) Kicks Made/2Pt FIELD GOALS/FGA POINTS SCORED  DEFENSE POINTS ALLOWED OPP FIRST DOWNS Rushing Passing Penalty OPP YARDS GAINED Avg per Game OPP RUSHING(net) Avg per Game Rushes Yards per Rush OPP PASSING(net) Avg per Game Passes Att. Completed Pct Completed Sacked Yards Lost INTERCEPTED BY Yards Returned Returned for TD OPP PUNT RETURNS Avg return OPP KICKOFF RET Avg return OPP TOUCHDOWNS	5.9 0.7 95% 62% 6/8 88.6 78.3 21.9 49.0 7.4 1371.0 353.8 399.3 103.1 99.8 4.0 971.7 250.8 140.5 89.1 63.4 8.6 54.2 3.4 36.8 0.3 7.3 10.6 7.6 21.5 9.9
Passing Returns  EXTRA POINTS(tot) Kicks Made/2Pt FIELD GOALS/FGA POINTS SCORED  DEFENSE POINTS ALLOWED OPP FIRST DOWNS RUSHING PASSING Penalty OPP YARDS GAINED AVG per Game OPP RUSHING(net) AVG per Game Rushes Yards per Rush OPP PASSING(net) AVG per Game Passes Att. Completed Pct Completed Sacked Yards Lost INTERCEPTED BY Yards Returned Returned for TD OPP PUNT RETURNS AVG return OPP KICKOFF RET AVG return OPP TOUCHDOWNS RUSHING	5.9 0.7 95% 62% 6/8 88.6 78.3 21.9 49.0 7.4 1371.0 353.8 399.3 103.1 99.8 4.0 971.7 250.8 140.5 89.1 63.4 8.6 54.2 3.4 36.8 0.3 7.3 10.6 7.6 21.5 9.9 3.3
Passing Returns EXTRA POINTS(tot) Kicks Made/2Pt FIELD GOALS/FGA POINTS SCORED  DEFENSE POINTS ALLOWED OPP FIRST DOWNS Rushing Passing Penalty OPP YARDS GAINED Avg per Game OPP RUSHING(net) Avg per Game Rushes Yards per Rush OPP PASSING(net) Avg per Game Passes Att. Completed Pct Completed Sacked Yards Lost INTERCEPTED BY Yards Returned Returned for TD OPP PUNT RETURNS Avg return OPP KICKOFF RET Avg return OPP TOUCHDOWNS	5.9 0.7 95% 62% 6/8 88.6 78.3 21.9 49.0 7.4 1371.0 353.8 399.3 103.1 99.8 4.0 971.7 250.8 140.5 89.1 63.4 8.6 54.2 3.4 36.8 0.3 7.3 10.6 7.6 21.5 9.9
Passing Returns EXTRA POINTS(tot) Kicks Made/2Pt FIELD GOALS/FGA POINTS SCORED  DEFENSE POINTS ALLOWED OPP FIRST DOWNS RUSHING PASSING Penalty OPP YARDS GAINED AVG PER Game OPP RUSHING(net) AVG PER Game RUSHES Yards PER RUSH OPP PASSING(net) AVG PER Game Passes Att. Completed PCT Completed Sacked Yards Lost INTERCEPTED BY YARDS RETURNS AVG RETURNS AVG RETURNS AVG RETURN OPP FUNT RETURNS RUSHING PASSING OPP TOUCHDOWNS RUSHING PASSING	5.9 0.7 95% 62% 6/8 88.6 78.3 21.9 49.0 7.4 1371.0 353.8 399.3 103.1 99.8 4.0 971.7 250.8 140.5 89.1 63.4 8.6 54.2 3.4 36.8 0.3 7.3 10.6 7.6 21.5 9.9 3.3 5.9
Passing Returns  EXTRA POINTS(tot) Kicks Made/2Pt FIELD GOALS/FGA POINTS SCORED  DEFENSE POINTS ALLOWED OPP FIRST DOWNS RUSHING PASSING Penalty OPP YARDS GAINED AVG per Game OPP RUSHING(net) AVG per Game Rushes Yards per Rush OPP PASSING(net) AVG per Game Passes Att. Completed Pct Completed Sacked Yards Lost INTERCEPTED BY Yards Returned Returned for TD OPP PUNT RETURNS AVG return OPP KICKOFF RET AVG return OPP TOUCHDOWNS RUSHING	5.9 0.7 95% 62% 6/8 88.6 78.3 21.9 49.0 7.4 1371.0 353.8 399.3 103.1 99.8 4.0 971.7 250.8 140.5 89.1 63.4 8.6 54.2 3.4 36.8 0.3 7.3 10.6 7.6 21.5 9.9 3.3
Passing Returns EXTRA POINTS(tot) Kicks Made/2Pt FIELD GOALS/FGA POINTS SCORED  DEFENSE POINTS ALLOWED OPP FIRST DOWNS RUSHING PASSING Penalty OPP YARDS GAINED AVG PER Game OPP RUSHING(net) AVG PER Game RUSHES Yards PER RUSH OPP PASSING(net) AVG PER Game Passes Att. Completed PCT Completed Sacked Yards Lost INTERCEPTED BY YARDS RETURNS AVG RETURNS AVG RETURNS AVG RETURN OPP FUNT RETURNS RUSHING PASSING OPP TOUCHDOWNS RUSHING PASSING	5.9 0.7 95% 62% 6/8 88.6 78.3 21.9 49.0 7.4 1371.0 353.8 399.3 103.1 99.8 4.0 971.7 250.8 140.5 89.1 63.4 8.6 54.2 3.4 36.8 0.3 7.3 10.6 7.6 21.5 9.9 3.3 5.9

#### AFC / TEAM/OFFENSE RANK

Tm	(A)	(B)	(C)	(D)	(E)	(F)	(G)	(H)	(I)	(J)	(K)	(L)	(M)	(N)	(0)	(P)	(Q)
BAL	9t	15	11	12	6t	15	8	3	6	9	10t	8	1	8	16	7t	1t
BUF	16	11	5	4	16	11	6	8	15	13	2	3	13	15	13	6	11t
CIN	3	5	14	16	1	1	5	15	8t	15	4t	14	14	11	8	12	3
CLE	4	3	1	1	12t	10	11	14	8t	6	13	15	16	9	9	13	16
DEN	11	8	9	13	11	2	9	10	2t	8	1	5	2	10	6	2	6t
HOU	13	16	6t	11	12t	12	15	4	14	5	14	2	9	4	11	15	9
IND	7	12	13	10	5	13	7	16	1	3	8t	16	8	3	5	3t	1t
JAC	15	14	16	15	10	14	14	11	10	14	3	6	10	6	2	7t	10
KC	12	13	12	6	8t	16	4	12	7	11	4t	4	7	14	10	9	6t
MIA	14	2	15	7	6t	7	12	13	16	16	15t	13	5	5	3	14	11t
NE	9t	9	2	8	15	4	1	9	11t	10	4t	12	11t	12	1	10	11t
NYJ	5t	10	6t	9	8t	8	16	2	4	2	4t	9	3	13	14	11	4t
OAK	1	1	4	2	3	6	2	1	5	12	8t	1	15	1	7	3t	11t
PIT	2	4	8	5	4	5	10	6	13	1	10t	10	11t	7	4	3t	11t
SD	5t	6	10	14	2	3	3	7	2t	4	15t	11	6	16	15	1	4t
TEN	8	7	3	3	14	9	13	5	11t	7	12	7	4	2	12	16	8

#### AFC / OPPONENT/DEFENSE RANK

Tm (A) (B) (C) (D) (E) (F) (G) (H) (I) (J) (K) (L) (M) (N) (O) (P) (Q) (R) (S)15t 14 BAL 1 2 9 1 6 BUF 8t 2. 2. CIN 1t 8t 8t 11t 16 CLE 12 14t 12 8t 13 DEN 2 5t 14 5t 3 16 8t 1 15t 8t 14 11 HOU 1t 12 8t 14t 10 IND 13 8t. 9 15t 3 JAC 4 8t 8t 15 8t 8 15t 15 5t 13 5t 10 KC 10 б MIA 15 NE 9 7 1t 5 1 6 NYJ 5t 10 11t 14 OAK 16 5t 8t 16 PIT 14 8t 9 SD 11 TEN 6 5t 11 1t 15 

- (A) Total Yards per Game
- (B) Yards per Play
- (C) Rushing Yards per Game
- (D) Rushing Yards per Attempt
- (E) Passing Net Yards per Game
- (F) Passing Net Yards per Play
- (G) Passing, Percent Had Intercepted
- (H) Sacks per Pass Play
- (I) First Downs per Game
- (J) Third Down Efficiency
- (K) Fourth Down Efficiency
- (L) Punt Return Average
- (M) Kickoff Return Average
- (N) Gross Punting Average
- (O) Net Punting Average
- (P) Points per Game
- (Q) Field Goal Percentage

Combined Offense/Defense Rank

- (R) Points per Game Differential
- (S) Net Yards per Game Differential

#### NFC / TEAM/OFFENSE RANK

ARI 6 4t 8 15t 13 4t 3 ATL 1 CAR 4 11t. 15 10t CHI 12 1t 12 DAL 3 1t 4 10t 3t 1t 1 DET 8 4 11 6t GB 13 7t 16 б 1t LA 15 5 15 16 15 15 16 13 11t 10 1t 1t 11 1 12 MIN 16 15 16 15 7t 4 7 11 6 4t 14 3t 15t 8 NO NYG 2 2. 2. 8 t PHI 9 4 10 1t 4t 16 1t 9 4t 8 13 6t 11 10 6 12 6 5 16 SF 14 10t SEA 10 9t. 14 1t 8t 12 13 12 13 16 16 7t 11 15 3 14 TB 11 WAS 7 9t 2 8t 9 13 2 4t 13 1t

#### NFC / OPPONENT/DEFENSE RANK

ARI 4 3 11 3 13 1t 12 7t 6 ATL 15 14t 10t 10 1 t 3 t. CAR 5t 14 13t 10 CHI 8t 15t 15 11 15 8t 4 DAL 10 13t DET 12 5t 3t 7t 7 5t 4 12 GB 8 LA 11 6 10 14t 12 13t 6 6 5 3t 11t 5t 14 1t 13 10t 5t MIN 3 1t. 12 2. 7 13 NO 16 9t. 13 NYG 6 10t 8t 15t 11 2 16 7 12 8 1t 2 10t 7 PHI 1t 16 10 16 5t 10 11 SF 13 10 11 9t. 14 1t 1 11 5 16 1 8t 3 5t 4 15 7 14t 16 13t 9 9 14 7 3t 4 SEA 1 11 15 13t 16 10 2 12 13t 11t 12 TB 9 14t 16 WAS 14 16 15 

- (A) Total Yards per Game
- (B) Yards per Play
- (C) Rushing Yards per Game
- (D) Rushing Yards per Attempt
- (E) Passing Net Yards per Game
- (F) Passing Net Yards per Play
- (G) Passing, Percent Had Intercepted
- (H) Sacks per Pass Play
- (I) First Downs per Game
- (J) Third Down Efficiency
- (K) Fourth Down Efficiency
- (L) Punt Return Average(M) Kickoff Return Average
- (N) Gross Punting Average
- (O) Net Punting Average
- (P) Points per Game
- (Q) Field Goal Percentage

Combined Offense/Defense Rank

- (R) Points per Game Differential
- (S) Net Yards per Game Differential

#### NFL / TEAM/OFFENSE RANK

(A) (B) (C) (D) (E) (F) (G) (H) (I) (J) (K) (L) (M) (N) (O) (P) (Q) Tm BAL 19t 27 22 16t 30 16 20 19t 21 18t BUF 28 25t 5t 12 18t 31 9t 28 CIN 11 2.8 3.0 2.5 CLE 12 24t 22 18t 14 25t 29 DEN 21 8t 16t 1t 15 11t 11t 20 24t 26 27t 10t 17 HOU 25 IND 17 14t 31 7t JAC 27 22 28 20t 30 8 17 20 11 4 18t 22t 9t 13 KC 23 2.3 19t 32 14 24 18 21 11t 29t 26 MIA 26 16t 14 24t NE 19t 17 3 15 1t 21 9t. 25 22t 19 2 22 24t 2.8 1.0 22t 21 NYJ 14t 21 11t 16 19t 20 9t 22 23t 9t 14t 6 OAK 4t 12 7t 24t PIT 10 19t 23 22t 12 7t 24t 9t SD 14t 12 8t 9 29t 24 13 31 15t TEN 18 22t 22t 18 31t 29t 20 ARI 4t 15t 5t 3 ATL 1 22t 30 19t CAR CHI 24 27t 8 31t 31 DAL 3 1t 6 1t 19 4t 17 10 8t 5t DET 9 2.2 1t 1 11t GB 29 3 14t 32 LA 25t 22t 14 1t MIN 32 1t 18 28 14t 15 17 22t 5t 27 NO NYG 2 5t 29t 9 18t 15t PHI 13 1t 4 4t 29 1t 10t 7t 20 11t 19t 7 26 17 9t 5 32 25 SF 2.5 2. 19t SEA 16 20t 19 23t 1t 2.0 20t 29 2.1 TB 22 25 28 31 31 13 12t 22 14t 16 31 13 5 26 12t 16t 25t 2 7t 27 WAS 8 20t 2.0 

#### Team/Offense Rank

- (A) Total Yards per Game
- (B) Yards per Play
- (C) Rushing Yards per Game
- (D) Rushing Yards per Attempt
- (E) Passing Net Yards per Game
- (F) Passing Net Yards per Play
- (G) Passing, Percent Had Intercepted
- (H) Sacks per Pass Play
- (I) First Downs per Game
- (J) Third Down Efficiency
- (K) Fourth Down Efficiency
- (L) Punt Return Average
- (M) Kickoff Return Average
- (N) Gross Punting Average(O) Net Punting Average
- (P) Points per Game
- (Q) Field Goal Percentage

#### NFL / OPPONENT/DEFENSE RANK

BAL 29t 25 1 11t BUF 17 19t 10 10t CIN 9 1.0 1 t. 2.4 14t 16t CLE 22 26t 18 12t 23 19t 31 DEN 4 8t 23 8t 10t 5 31t 27 14t 2 1t 21 27t 16t HOU 18t 18 26t 14 29t 25t 24t 24t IND 24 JAC 7 18t 15 19t 28 12t 12 27t 29 11t 19t 23 KC 20 2.2 2.8 2.8 2.8 8t 22 22t 4 2. 25t 18 MIA 28 5 26 2.0 2.2 22t 29 1 9 3t. 8 2.0 NE 19 2.1 2.3 1t 8 NYJ 16 8t 17 19t 28 OAK 32 12t 30 11t 15 PIT 27 12t 15 11t 21t 4t 21 SD 21 25 13 13 10 \_8t **TEN 14** 20t 14t 1t 6t 27 1t 26 20t 11t 16t 11t ARI ATL 30 30t 24t 21 2t 15 6t 4t 27t 19t 10 CAR 12 2.8 8t. 15 12t 29 2.3 2.8 2.3 CHI 10 15t 16 29t 31 24 30 27t 7 DAL 18 14 20t 8t 28 12t 5 DET 25 2.8 2.3 2.1 2.4 22t 31 2.2 2.0 6t 18 GB 12t 12 24 19 16t 13 25t 14 LA 23 30t 26 6t 21t MIN 6 12t 30 1t 2t 22 3t 3 24t 12t 16 21t 23 NO 31 NYG 11 17t 20t 29t 24 31t 28 25t 14 PHI 3 2.3 10t 3t 5 1t 32 2 1 SF 26 2.0 2.2 17t 19 12t 22 2.1 21t 24t 31 SEA 2 3t 1 22t 13 30 6t. 6 2. TB 15 27 13 15t 6 12t 10t 27 27t 32 19 25t 20 16 WAS 29 2.5 2.5 14t 17 30t 32 27t 21t 24t

#### Opponent/Defense Rank

- (A) Total Yards per Game
- (B) Yards per Play
- (C) Rushing Yards per Game
- (D) Rushing Yards per Attempt
- (E) Passing Net Yards per Game
- (F) Passing Net Yards per Play
- (G) Passing, Percent Had Intercepted
- (H) Sacks per Pass Play
- (I) First Downs per Game
- (J) Third Down Efficiency
- (K) Fourth Down Efficiency
- (L) Punt Return Average
- (M) Kickoff Return Average
- (N) Gross Punting Average
- (O) Net Punting Average(P) Points per Game
- (Q) Field Goal Percentage

Combined Offense/Defense Rank

- (R) Points per Game Differential
- (S) Net Yards per Game Differential

## AFC / TOTAL OFFENSE

Rank	Team	Total	Rushing	Passing	Total	Rushing	Passing
1)	Oakland	1569	507	1062	392.3	126.8	265.5
2)	Pittsburgh	1498	449	1049	374.5	112.3	262.3
3)	Cincinnati	1487	323	1164	371.8	80.8	291.0
4)	Cleveland	1485	597	888	371.3	149.3	222.0
5t)	New York Jets	1443	450	993	360.8	112.5	248.3
5t)	San Diego	1443	380	1063	360.8	95.0	265.8
7)	Indianapolis	1397	352	1045	349.3	88.0	261.3
8)	Tennessee	1392	508	884	348.0	127.0	221.0
9t)	Baltimore	1385	377	1008	346.3	94.3	252.0
9t)	New England	1385	542	843	346.3	135.5	210.8
11)	Denver	1369	423	946	342.3	105.8	236.5
12)	Kansas City	1354	361	993	338.5	90.3	248.3
13)	Houston	1338	450	888	334.5	112.5	222.0
14)	Miami	1319	311	1008	329.8	77.8	252.0
15)	Jacksonville	1283	301	982	320.8	75.3	245.5
16)	Buffalo	1228	493	735	307.0	123.3	183.8

#### AFC / TOTAL DEFENSE

	_		_ , ,			_ , ,	
Rank	Team	Total	Rushing	Passing	Total	Rushing	Passing
1)	Baltimore	1024	320	704	256.0	80.0	176.0
2)	Denver	1133	455	678	283.3	113.8	169.5
3)	Houston	1151	501	650	287.8	125.3	162.5
4)	Jacksonville	1218	423	795	304.5	105.8	198.8
5)	Cincinnati	1291	390	901	322.8	97.5	225.3
6)	Tennessee	1403	440	963	350.8	110.0	240.8
7)	New York Jets	1421	281	1140	355.3	70.3	285.0
8)	Buffalo	1426	384	1042	356.5	96.0	260.5
9)	New England	1463	405	1058	365.8	101.3	264.5
10)	Kansas City	1480	518	962	370.0	129.5	240.5
11)	San Diego	1486	328	1158	371.5	82.0	289.5
12)	Cleveland	1512	473	1039	378.0	118.3	259.8
13)	Indianapolis	1531	423	1108	382.8	105.8	277.0
14)	Pittsburgh	1579	313	1266	394.8	78.3	316.5
15)	Miami	1607	519	1088	401.8	129.8	272.0
16)	Oakland	1840	538	1302	460.0	134.5	325.5

## NFC / TOTAL OFFENSE

Rank	Team	Total	Rushing	Passing	Total	Rushing	Passing
1)	Atlanta	1915	498	1417	478.8	124.5	354.3
2)	New York Giants	1190	297	893	396.7	99.0	297.7
3)	Dallas	1583	596	987	395.8	149.0	246.8
4)	Carolina	1546	487	1059	386.5	121.8	264.8
5)	New Orleans	1544	327	1217	386.0	81.8	304.3
6)	Arizona	1528	403	1125	382.0	100.8	281.3
7)	Washington	1520	372	1148	380.0	93.0	287.0
8)	Detroit	1504	369	1135	376.0	92.3	283.8
9)	Philadelphia	1109	358	751	369.7	119.3	250.3
10)	Seattle	1430	372	1058	357.5	93.0	264.5
11)	Tampa Bay	1364	330	1034	341.0	82.5	258.5
12)	Chicago	1340	329	1011	335.0	82.3	252.8
13)	Green Bay	881	301	580	293.7	100.3	193.3
14)	San Francisco	1171	456	715	292.8	114.0	178.8
15)	Los Angeles	1076	307	769	269.0	76.8	192.3
16)	Minnesota	796	153	643	265.3	51.0	214.3

## NFC / TOTAL DEFENSE

Rank	Team	Total	Rushing	Passing	Total	Rushing	Passing
1)	Seattle	1056	321	735	264.0	80.3	183.8
2)	Philadelphia	823	213	610	274.3	71.0	203.3
3)	Minnesota	885	252	633	295.0	84.0	211.0
4)	Arizona	1254	440	814	313.5	110.0	203.5
5)	Chicago	1334	494	840	333.5	123.5	210.0
6)	New York Giants	1019	232	787	339.7	77.3	262.3
7)	Carolina	1391	361	1030	347.8	90.3	257.5
8)	Green Bay	1050	128	922	350.0	42.7	307.3
9)	Tampa Bay	1417	383	1034	354.3	95.8	258.5
10)	Dallas	1433	379	1054	358.3	94.8	263.5
11)	Los Angeles	1518	418	1100	379.5	104.5	275.0
12)	Detroit	1545	458	1087	386.3	114.5	271.8
13)	San Francisco	1560	562	998	390.0	140.5	249.5
14)	Washington	1654	532	1122	413.5	133.0	280.5
15)	Atlanta	1677	409	1268	419.3	102.3	317.0
16)	New Orleans	1691	486	1205	422.8	121.5	301.3

## NFL / TOTAL OFFENSE

NFL ,	/ IOIAL OFFENSE						
Rank	Team	Total	Rushing	Passing	Total	Rushing	Passing
1)	Atlanta	1915	498	1417	478.8	124.5	354.3
2)	New York Giants	1190	297	893	396.7	99.0	297.7
3)	Dallas	1583	596	987	395.8	149.0	246.8
4)	Oakland	1569	507	1062	392.3	126.8	265.5
5)	Carolina	1546	487	1059	386.5	121.8	264.8
6)	New Orleans	1544		1217	386.0	81.8	304.3
7)	Arizona	1528	403	1125	382.0	100.8	281.3
8)	Washington	1520	372	1148	380.0	93.0	287.0
9)	Detroit	1504	369	1135	376.0	92.3	283.8
10)	Pittsburgh	1498	449	1049	374.5	112.3	262.3
11)	Cincinnati	1487	323	1164	371.8	80.8	291.0
12)	Cleveland	1485	597	888	371.3	149.3	222.0
13)	Philadelphia	1109	358	751	369.7	119.3	250.3
14t)	New York Jets	1443	450	993	360.8	112.5	248.3
14t)	San Diego	1443	380	1063	360.8	95.0	265.8
16)	Seattle	1430	372	1058	357.5	93.0	264.5
17)	Indianapolis	1397	352	1045	349.3	88.0	261.3
18)	Tennessee	1392	508	884	348.0	127.0	221.0
19t)	Baltimore	1385	377	1008	346.3	94.3	252.0
19t)	New England	1385	542	843	346.3	135.5	210.8
21)	Denver	1369	423	946	342.3	105.8	236.5
22)	Tampa Bay	1364	330	1034	341.0	82.5	258.5
23)	Kansas City	1354	361	993	338.5	90.3	248.3
24)	Chicago	1340	329	1011	335.0	82.3	252.8
25)	Houston	1338	450	888	334.5	112.5	222.0
26)	Miami	1319	311	1008	329.8	77.8	252.0
27)	Jacksonville	1283	301	982	320.8	75.3	245.5
28)	Buffalo	1228	493	735	307.0	123.3	183.8
29)	Green Bay	881	301	580	293.7	100.3	193.3
30)	San Francisco	1171	456	715	292.8	114.0	178.8
31)	Los Angeles	1076	307	769	269.0	76.8	192.3
32)	Minnesota	796	153	643	265.3	51.0	214.3
NFL ,	/ TOTAL DEFENSE						
Rank	Team	Total	Rushing	Passing	Total	Rushing	Passing
1)	Baltimore	1024	320	704	256.0	80.0	176.0
2)	Seattle	1056	321	735	264.0	80.3	183.8
3)	Philadelphia	823	213	610	274.3	71.0	203.3

Rank	Team	Total	Rushing	Passing	Total	Rushing	Passing
1)	Baltimore	1024	320	704	256.0	80.0	176.0
2)	Seattle	1056	321	735	264.0	80.3	183.8
3)	Philadelphia	823	213	610	274.3	71.0	203.3
4)	Denver	1133	455	678	283.3	113.8	169.5
5)	Houston	1151	501	650	287.8	125.3	162.5
6)	Minnesota	885	252	633	295.0	84.0	211.0
7)	Jacksonville	1218	423	795	304.5	105.8	198.8
8)	Arizona	1254	440	814	313.5	110.0	203.5
9)	Cincinnati	1291	390	901	322.8	97.5	225.3
10)	Chicago	1334	494	840	333.5	123.5	210.0
11)	New York Giants	1019	232	787	339.7	77.3	262.3
12)	Carolina	1391	361	1030	347.8	90.3	257.5
13)	Green Bay	1050	128	922	350.0	42.7	307.3
14)	Tennessee	1403	440	963	350.8	110.0	240.8
15)	Tampa Bay	1417	383	1034	354.3	95.8	258.5
16)	New York Jets	1421	281	1140	355.3	70.3	285.0
17)	Buffalo	1426	384	1042	356.5	96.0	260.5
18)	Dallas	1433	379	1054	358.3	94.8	263.5
19)	New England	1463	405	1058	365.8	101.3	264.5
20)	Kansas City	1480	518	962	370.0	129.5	240.5
21)	San Diego	1486	328	1158	371.5	82.0	289.5
22)	Cleveland	1512	473	1039	378.0	118.3	259.8
23)	Los Angeles	1518	418	1100	379.5	104.5	275.0
24)	Indianapolis	1531	423	1108	382.8	105.8	277.0
25)	Detroit	1545	458	1087	386.3	114.5	271.8
26)	San Francisco	1560	562	998	390.0	140.5	249.5
27)	Pittsburgh	1579	313	1266	394.8	78.3	316.5
28)	Miami	1607	519	1088	401.8	129.8	272.0
29)	Washington	1654	532	1122	413.5	133.0	280.5
30)	Atlanta	1677	409	1268	419.3	102.3	317.0
31)	New Orleans	1691	486	1205	422.8	121.5	301.3
32)	Oakland	1840	538	1302	460.0	134.5	325.5

## AFC / TAKE-AWAYS, GIVE-AWAYS

		TAKE-AWAYS			GIVE-AWAYS				īet
Rank	Team	Int F	um I	otal	Int	Fum	Total	Ε	iff
1)	Buffalo	4	4	8	2	0	2	=	+6
2)	Oakland	3	3	6	1	1	2	=	+4
3t)	Denver	5	3	8	3	2	5	=	+3
3t)	Kansas City	8	2	10	2	5	7	=	+3
3t)	New England	3	4	7	0	4	4	=	+3
6t)	Cincinnati	4	2	6	2	3	5	=	+1
6t)	Pittsburgh	3	3	6	4	1	5	=	+1
6t)	San Diego	6	2	8	1	6	7	=	+1
9t)	Baltimore	5	1	6	4	3	7	=	-1
9t)	Cleveland	5	1	6	4	3	7	=	-1
9t)	Indianapolis	1	3	4	3	2	5	=	-1
12)	Jacksonville	3	2	5	6	1	7	=	-2
13)	Houston	2	3	5	6	2	8	=	-3
14)	Tennessee	4	0	4	5	3	8	=	-4
15)	Miami	1	3	4	5	4	9	=	-5
16)	New York Jets	2	1	3	10	3	13	=	-10
	Totals	59	37	96	58	43	101	=	-5

## NFC / TAKE-AWAYS, GIVE-AWAYS

		TAKE-AWAYS			G:	GIVE-AWAYS			
Rank	Team	Int	Fum	Total	Int	Fum	Total	D	iff
1)	Minnesota	į	5 4	1 9	0	1	1	=	+8
2)	Philadelphia	3	3 3	3 6	0	0	0	=	+6
3)	Los Angeles	4	4 5	5 9	3	2	5	=	+4
4t)	Atlanta	4	4 1	L 5	2	0	2	=	+3
4t)	Dallas	3	3 2	2 5	0	2	2	=	+3
4t)	Washington	4	4 4	1 8	4	1	5	=	+3
7)	San Francisco	4	4 4	1 8	4	2	6	=	+2
8)	New Orleans	-	1 5	5 6	3	2	5	=	+1
9)	Green Bay	2	2 1	L 3	1	2	3	=	0
10t)	Arizona	Ē	5 4	1 9	7	3	10	=	-1
10t)	Seattle	4	4 (	) 4	2	3	5	=	-1
12)	Chicago	3	3 1	L 4	2	4	6	=	-2
13t)	Carolina	į	5 2	2 7	7	3	10	=	-3
13t)	Detroit	-	1 (	) 1	4	0	4	=	-3
15)	New York Giants	(	) ]	L 1	3	4	7	=	-6
16)	Tampa Bay	-	1 1	L 2	8	3	11	=	-9
	Totals	49	38	87	50	32	82	=	+5

#### NFL / TAKE-AWAYS, GIVE-AWAYS

NFL /	$^\prime$ TAKE-AWAYS, GIVE- $^\prime$	AWAYS	}						
		TA	KE-A	WAYS	G:	IVE-2	AWAYS	N	īet
Rank	Team	Int	Fum	Total	l Int	Fum	Total	Ι	iff
1)	Minnesota	5	5 4	9	0	1	1	=	+8
2t)	Buffalo	4	: 4	8	2	0	2	=	+6
2t)	Philadelphia	3			0	0	0	=	+6
4t)	Oakland	3			1	1	2	=	+4
4t)	Los Angeles	4			3	2	5	=	+4
6t)	Denver	5			3	2	5	=	+3
6t)	Kansas City	8		10	2	5	7	=	+3
6t)	New England	3	4	1 7	0	4	4	=	+3
6t)	Atlanta	4	: 1	. 5	2	0	2	=	+3
6t)	Dallas	3	2	2 5	0	2	2	=	+3
6t)	Washington	4	: 4	8	4	1	5	=	+3
12)	San Francisco	4	: 4	8	4	2	6	=	+2
13t)	Cincinnati	4	_		2	3	5	=	+1
	Pittsburgh	3			4	1	5	=	+1
13t)	San Diego	6			1	6	7	=	+1
13t)	New Orleans	1	_		3	2	5	=	+1
17)	Green Bay	2			1	2	3	=	0
18t)	Baltimore	5		. 6	4	3	7	=	-1
18t)	Cleveland	5			4	3	7	=	-1
18t)	Indianapolis	1		3 4	3	2	5	=	-1
18t)	Arizona	5	4	9	7	3	10	=	-1
18t)	Seattle	4			2	3	5	=	-1
23t)	Jacksonville	3			6	1	7	=	-2
23t)	Chicago	3		_	2	4	6	=	-2
25t)	Houston	2			6	2	8	=	-3
25t)	Carolina	5			7	3	10	=	-3
25t)	Detroit	1			4	0	4	=	-3
28)	Tennessee	4			5	3	8	=	-4
29)	Miami	1			5	4	9	=	<b>-</b> 5
30)	New York Giants	0	_		3	4	7	=	-6
31)	Tampa Bay	1			8	3	11	=	-9
32)	New York Jets	2			10	_ 3	13	=	-10
	Totals	108	75	183	108	75	183	=	0

## AFC / TEAM/OFFENSE INSIDE THE 20

Rank	Team	Poss	Pts	TD	TD%	FG	Score	Score%
1t)	Indianapolis	11	74	10	90.9	1	11	100.0
1t)	Oakland	11	73	10	90.9	1	11	100.0
3)	Pittsburgh	10	59	8	80.0	1	9	90.0
4)	Buffalo	6	34	4	66.7	2	6	100.0
5)	Jacksonville	11	55	7	63.6	2	9	81.8
6)	Baltimore	8	44	5	62.5	3	8	100.0
7)	Tennessee	10	49	6	60.0	3	9	90.0
8)	Miami	9	40	5	55.6	2	7	77.8
9t)	Denver	13	62	7	53.8	5	12	92.3
9t)	Kansas City	13	60	7	53.8	4	11	84.6
11t)	Cleveland	10	38	5	50.0	1	6	60.0
11t)	New England	10	47	5	50.0	4	9	90.0
11t)	San Diego	18	83	9	50.0	7	16	88.9
14)	New York Jets	18	69	7	38.9	7	14	77.8
15)	Houston	9	36	3	33.3	5	8	88.9
16)	Cincinnati	13	52	4	30.8	8	12	92.3

#### AFC / OPPONENTS/DEFENSE INSIDE THE 20

Rank	Team	Poss	Pts	TD	TD%	FG	Score	Score%
1)	Kansas City	16	60	6	37.5	6	12	75.0
2)	Pittsburgh	15	63	6	40.0	7	13	86.7
3)	Buffalo	12	47	5	41.7	4	9	75.0
4)	Tennessee	9	40	4	44.4	4	8	88.9
5t)	Houston	10	50	5	50.0	5	10	100.0
5t)	Miami	12	54	6	50.0	4	10	83.3
5t)	New York Jets	10	47	5	50.0	4	9	90.0
8)	Oakland	17	82	9	52.9	6	15	88.2
9)	Indianapolis	15	72	8	53.3	6	14	93.3
10)	Cincinnati	10	48	6	60.0	3	9	90.0
11)	Jacksonville	13	68	8	61.5	4	12	92.3
12)	Denver	10	55	7	70.0	2	9	90.0
13)	Cleveland	14	81	10	71.4	4	14	100.0
14)	New England	8	48	6	75.0	2	8	100.0
15)	San Diego	16	96	13	81.3	2	15	93.8
16)	Baltimore	8	48	7	87.5	0	7	87.5

## NFC / TEAM/OFFENSE INSIDE THE 20

Rank	Team	Poss	Pts	TD	TD%	FG	Score	Score%
1)	New Orleans	16	98	13	81.3	2	15	93.8
2)	Carolina	12	73	9	75.0	3	12	100.0
3)	Tampa Bay	10	50	7	70.0	1	8	80.0
4t)	Dallas	15	85	10	66.7	5	15	100.0
4t)	Green Bay	12	65	8	66.7	3	11	91.7
4t)	San Francisco	12	69	8	66.7	4	12	100.0
7)	Los Angeles	5	27	3	60.0	2	5	100.0
8)	Chicago	12	55	7	58.3	2	9	75.0
9)	Arizona	14	68	8	57.1	4	12	85.7
10)	Atlanta	20	99	11	55.0	7	18	90.0
11)	Detroit	11	56	6	54.5	5	11	100.0
12)	Philadelphia	15	73	8	53.3	6	14	93.3
13)	Seattle	12	59	6	50.0	6	12	100.0
14)	New York Giants	11	46	5	45.5	4	9	81.8
15)	Washington	19	76	7	36.8	9	16	84.2
16)	Minnesota	7	27	2	28.6	4	6	85.7

## NFC / OPPONENTS/DEFENSE INSIDE THE 20

Rank	Team	Poss	Pts	TD	$\mathtt{TD}\%$	FG	Score	Score%
1)	New York Giants	8	29	2	25.0	5	7	87.5
2)	Philadelphia	7	20	2	28.6	2	4	57.1
3)	Green Bay	7	30	3	42.9	3	6	85.7
4)	Seattle	9	38	4	44.4	3	7	77.8
5)	Carolina	11	51	5	45.5	5	10	90.9
6)	Dallas	15	70	8	53.3	5	13	86.7
7)	New Orleans	18	88	10	55.6	6	16	88.9
8t)	Arizona	7	37	4	57.1	3	7	100.0
8t)	Chicago	14	70	8	57.1	5	13	92.9
8t)	San Francisco	14	73	8	57.1	6	14	100.0
11)	Tampa Bay	15	81	9	60.0	6	15	100.0
12)	Washington	16	82	10	62.5	4	14	87.5
13)	Los Angeles	14	70	9	64.3	3	12	85.7
14)	Minnesota	7	37	5	71.4	1	6	85.7
15t)	Atlanta	13	83	11	84.6	1	12	92.3
15t)	Detroit	13	83	11	84.6	2	13	100.0

NFL / TEAM/OFFENSE INSIDE THE 20

Rank	Team	Poss	Pts	TD	TD%	FG	Score	Score%
1t)	Indianapolis	11	74	10	90.9	1	11	100.0
1t)	Oakland	11	73	10	90.9	1	11	100.0
3)	New Orleans	16	98	13	81.3	2	15	93.8
4)	Pittsburgh	10	59	8	80.0	1	9	90.0
5)	Carolina	12	73	9	75.0	3	12	100.0
6)	Tampa Bay	10	50	7	70.0	1	8	80.0
7t)	Buffalo	6	34	4	66.7	2	6	100.0
7t)	Dallas	15	85	10	66.7	5	15	100.0
7t)	Green Bay	12	65	8	66.7	3	11	91.7
7t)	San Francisco	12	69	8	66.7	4	12	100.0
11)	Jacksonville	11	55	7	63.6	2	9	81.8
12)	Baltimore	8	44	5	62.5	3	8	100.0
13t)	Los Angeles	5	27	3	60.0	2	5	100.0
<u>13t)</u>	Tennessee	10	49	6	60.0	3	9	90.0
15)	Chicago	12	55	7	58.3	2	9	75.0
16)	Arizona	14	68	8	57.1	4	12	85.7
17)	Miami	9	40	5	55.6	2	7	77.8
18)	Atlanta	20	99	11	55.0	7	18	90.0
19)	Detroit	11	56	6	54.5	5	11	100.0
20t)		13	62	7	53.8	5	12	92.3
	Kansas City	13	60	7	53.8	4	11	84.6
22)	Philadelphia	15	73	8	53.3	6	14	93.3
23t)	Cleveland	10	38	5	50.0	1	6	60.0
23t)	New England	10	47	5	50.0	4	9	90.0
23t)		18	83	9	50.0	7	16	88.9
23t)	Seattle	12	59	6	50.0	6	12	100.0
27)	New York Giants	11	46	5	45.5	4	9	81.8
28)	New York Jets	18	69	7	38.9	7	14	77.8
29)	Washington	19	76	7	36.8	9	16	84.2
30)	Houston	9	36	3	33.3	5	8	88.9
31)	Cincinnati	13	52	4	30.8	8	12	92.3
32)	Minnesota	7	27	2	28.6	4	6	85.7

## NFL / OPPONENTS/DEFENSE INSIDE THE 20

Rank	Team	Poss	Pts	TD	TD%	FG	Score	Score%
1)	New York Giants	8	29	2	25.0	5	7	87.5
2)	Philadelphia	7	20	2	28.6	2	4	57.1
3)	Kansas City	16	60	6	37.5	6	12	75.0
4)	Pittsburgh	15	63	6	40.0	7	13	86.7
5)	Buffalo	12	47	5	41.7	4	9	75.0
6)	Green Bay	7	30	3	42.9	3	6	85.7
7t)	Seattle	9	38	4	44.4	3	7	77.8
7t)	Tennessee	9	40	4	44.4	4	8	88.9
9)	Carolina	11	51	5	45.5	5	10	90.9
10t)	Houston	10	50	5	50.0	5	10	100.0
<u>10t)</u>	Miami	12	54	6	50.0	4	10	83.3
10t)	New York Jets	10	47	5	50.0	4	9	90.0
13)	Oakland	17	82	9	52.9	6	15	88.2
14t)	Dallas	15	70	8	53.3	5	13	86.7
14t)	Indianapolis	15	72	8	53.3	6	14	93.3
16)	New Orleans	18	88	10	55.6	6	16	88.9
17t)	Arizona	7	37	4	57.1	3	7	100.0
17t)	Chicago	14	70	8	57.1	5	13	92.9
17t)	San Francisco	14	73	8	57.1	6	14	100.0
20t)	Cincinnati	10	48	6	60.0	3	9	90.0
20t)	Tampa Bay	15	81	9	60.0	6	15	100.0
22)	Jacksonville	13	68	8	61.5	4	12	92.3
23)	Washington	16	82	10	62.5	4	14	87.5
24)	Los Angeles	14	70	9	64.3	3	12	85.7
25)	Denver	10	55	7	70.0	2	9	90.0
26t)		14	81	10	71.4	4	14	100.0
26t)	Minnesota	7	37	5	71.4	1	6	85.7
28)	New England	8	48	6	75.0	2	8	100.0
29)	San Diego	16	96	13	81.3	2	15	93.8
30t)	Atlanta	13	83	11	84.6	1	12	92.3
30t)	Detroit	13	83	11	84.6	2	13	100.0
32)	Baltimore	8	48	7	87.5	0	7	87.5

AFC / OFFENSE/TEAMS: FIRST DOWNS, THIRD DOWNS, FOURTH DOWNS

		F	IRST I	DOWNS		THI	RD DO	WNS	FOU	RTH I	DOWNS
Rank	Team	Total	Rush	Pass	Pen	Made	Att	Pct	Made	Att	Pct
1)	Indianapolis	91	23	52	16	26	56	46.4	2	4	50.0
2t)	Denver	88	23	51	14	19	46	41.3	1	1	100.0
2t)	San Diego	88	26	53	9	24	52	46.2	0	1	0.0
4)	New York Jets	87	25	51	11	26	54	48.1	2	3	66.7
5)	Oakland	84	21	55	8	17	48	35.4	1	2	50.0
6)	Baltimore	83	17	54	12	24	61	39.3	2	5	40.0
7)	Kansas City	80	16	60	4	23	60	38.3	4	6	66.7
8t)	Cincinnati	78	17	53	8	15	54	27.8	2	3	66.7
8t)	Cleveland	78	24	48	6	22	52	42.3	1	4	25.0
10)	Jacksonville	77	18	50	9	15	53	28.3	5	7	71.4
11t)	New England	76	29	40	7	22	56	39.3	2	3	66.7
11t)	Tennessee	76	27	43	6	22	53	41.5	1	3	33.3
13)	Pittsburgh	75	21	50	4	26	53	49.1	2	5	40.0
14)	Houston	72	22	47	3	27	62	43.5	1	5	20.0
15)	Buffalo	67	29	34	4	17	51	33.3	3	4	75.0
16)	Miami	65	14	46	5	12	45	26.7	0	3	0.0
	Totals	1265	352	787	126	337	856	39.4	29	59	49.2

AFC / DEFENSE/OPPONENTS: FIRST DOWNS, THIRD DOWNS, FOURTH DOWNS

		F	FIRST DOWNS			THI	RD DO	WNS	FOURTH DOWNS		
Rank	Team	Total	Rush	Pass	Pen	Made	Att	Pct	Made	Att	Pct
1)	Baltimore	55	9	43	3	20	56	35.7	3	3	100.0
2)	Houston	59	22	31	6	18	56	32.1	0	3	0.0
3)	Cincinnati	70	20	41	9	19	52	36.5	0	2	0.0
4)	New York Jets	73	19	49	5	16	46	34.8	1	3	33.3
5t)	Denver	75	22	44	9	25	57	43.9	1	3	33.3
5t)	Kansas City	75	22	46	7	24	55	43.6	2	3	66.7
5t)	Tennessee	75	19	49	7	23	55	41.8	0	1	0.0
8t)	Buffalo	84	19	56	9	20	55	36.4	2	5	40.0
8t)	Jacksonville	84	26	42	16	26	57	45.6	2	4	50.0
10)	Pittsburgh	86	17	59	10	19	53	35.8	3	6	50.0
11)	New England	87	24	58	5	24	52	46.2	0	4	0.0
12)	Miami	90	27	54	9	19	60	31.7	3	4	75.0
13)	San Diego	91	24	60	7	20	52	38.5	5	6	83.3
14t)	Cleveland	92	26	58	8	21	49	42.9	1	2	50.0
14t)	Indianapolis	92	22	60	10	17	42	40.5	1	1	100.0
16)	Oakland	98	32	58	8	16	50	32.0	2	4	50.0
	Totals	1286	350	808	128	327	847	38.6	26	54	48.1

NFC / OFFENSE/TEAMS: FIRST DOWNS, THIRD DOWNS, FOURTH DOWNS

		F.	IRST I	DOWNS		THI	RD DO	WNS	FOU	RTH I	DOWNS
Rank	Team	Total	Rush	Pass	Pen	Made	Att	Pct	Made	Att	Pct
1)	Dallas	99	44	47	8	27	54	50.0	2	2	100.0
2)	Atlanta	97	28	65	4	21	47	44.7	3	4	75.0
3)	New Orleans	96	23	67	6	25	55	45.5	3	4	75.0
4t)	Arizona	92	21	63	8	23	54	42.6	0	1	0.0
4t)	Philadelphia	69	24	37	8	12	40	30.0	4	4	100.0
6)	New York Giants	68	19	42	7	16	34	47.1	0	1	0.0
7)	Detroit	88	22	57	9	24	51	47.1	1	1	100.0
8t)	Tampa Bay	86	19	56	11	21	54	38.9	2	4	50.0
8t)	Washington	86	22	57	7	19	46	41.3	1	4	25.0
10)	Carolina	85	25	53	7	29	62	46.8	1	3	33.3
11)	Seattle	77	19	51	7	21	53	39.6	2	3	66.7
12)	Chicago	74	18	53	3	15	46	32.6	1	5	20.0
13)	Green Bay	55	17	29	9	18	37	48.6	1	2	50.0
14)	San Francisco	70	26	37	7	24	60	40.0	2	5	40.0
15)	Minnesota	43	7	34	2	13	40	32.5	1	2	50.0
16)	Los Angeles	57	16	34	7	18	54	33.3	1	3	33.3
	Totals	1242	350	782	110	326	787	41.4	25	48	52.1

NFC / DEFENSE/OPPONENTS: FIRST DOWNS, THIRD DOWNS, FOURTH DOWNS

		FIRST DOWNS			THI	THIRD DOWNS			FOURTH DOWNS		
Rank	Team	Total	Rush	Pass	Pen	Made	Att	Pct	Made	Att	Pct
1t)	Philadelphia	45	14	27	4	10	31	32.3	0	5	0.0
1t)	Seattle	60	16	36	8	17	56	30.4	2	3	66.7
3)	Arizona	68	24	40	4	25	56	44.6	0	2	0.0
4)	Carolina	75	21	53	1	20	49	40.8	1	2	50.0
5t)	Green Bay	57	10	42	5	16	43	37.2	5	7	71.4
5t)	Minnesota	57	13	36	8	20	43	46.5	0	3	0.0
7)	Dallas	77	19	55	3	20	46	43.5	1	3	33.3
8t)	Chicago	79	31	43	5	24	58	41.4	4	4	100.0
8t)	Tampa Bay	79	18	53	8	18	53	34.0	1	2	50.0
10t)	New York Giants	60	16	41	3	20	46	43.5	1	1	100.0
10t)	San Francisco	80	31	42	7	25	58	43.1	1	2	50.0
12)	Detroit	87	25	53	9	24	51	47.1	1	2	50.0
13)	New Orleans	94	29	57	8	22	50	44.0	2	4	50.0
14t)	Atlanta	101	25	66	10	22	50	44.0	3	5	60.0
14t)	Los Angeles	101	27	58	16	26	59	44.1	3	4	75.0
14t)	Washington	101	33	59	9	27	47	57.4	3	4	75.0
	Totals	1221	352	761	108	336	796	42.2	28	53	52.8

NFL / OFFENSE/TEAMS: FIRST DOWNS, THIRD DOWNS, FOURTH DOWNS

FIRST DOWNS			TH	IRD DO	WNS	FOU	FOURTH DOWNS				
Rank	Team	Total	Rush	Pass	Pen	Made	Att	Pct	Made	Att	Pct
1)	Dallas	99	44	47	8	27	54	50.0	2	2	100.0
2)	Atlanta	97	28	65	4	21	47	44.7	3	4	75.0
3)	New Orleans	96	23	67	6	25	55	45.5	3	4	75.0
4t)	Arizona	92	21	63	8	23	54	42.6	0	1	0.0
4t)	Philadelphia	69	24	37	8	12	40	30.0	4	4	100.0
6)	Indianapolis	91	23	52	16	26	56	46.4	2	4	50.0
7)	New York Giants	68	19	42	7	16	34	47.1	0	1	0.0
8t)	Denver	88	23	51	14	19	46	41.3	1	1	100.0
8t)	San Diego	88	26	53	9	24	52	46.2	0	1	0.0
8t)	Detroit	88	22	57	9	24	51	47.1	1	1	100.0
11)	New York Jets	87	25	51	11	26	54	48.1	2	3	66.7
12t)	Tampa Bay	86	19	56	11	21	54	38.9	2	4	50.0
12t)	Washington	86	22	57	7	19	46	41.3	1	4	25.0
14)	Carolina	85	25	53	7	29	62	46.8	1	3	33.3
15)	Oakland	84	21	55	8	17	48	35.4	1	2	50.0
16)	Baltimore	83	17	54	12	24	61	39.3	2	5	40.0
17)	Kansas City	80	16	60	4	23	60	38.3	4	6	66.7
18t)	Cincinnati	78	17	53	8	15	54	27.8	2	3	66.7
18t)	Cleveland	78	24	48	6	22	52	42.3	1	4	25.0
20t)	Jacksonville	77	18	50	9	15	53	28.3	5	7	71.4
20t)	Seattle	77	19	51	7	21	53	39.6	2	3	66.7
22t)	New England	76	29	40	7	22	56	39.3	2	3	66.7
22t)	Tennessee	76	27	43	6	22	53	41.5	1	3	33.3
24)	Pittsburgh	75	21	50	4	26	53	49.1	2	5	40.0
25)	Chicago	74	18	53	3	15	46	32.6	1	5	20.0
26)	Green Bay	55	17	29	9	18	37	48.6	1	2	50.0
27)	Houston	72	22	47	3	27	62	43.5	1	5	20.0
28)	San Francisco	70	26	37	7	24	60	40.0	2	5	40.0
29)	Buffalo	67	29	34	4	17	51	33.3	3	4	75.0
30)	Miami	65	14	46	5	12	45	26.7	0	3	0.0
31)	Minnesota	43	7	34	2	13	40	32.5	1	2	50.0
32)	Los Angeles	57	16	34	7	18	54	33.3	1	3	33.3
	Totals	2507	702	1569	236	663	1643	40.4	54	107	50.5

NFL / DEFENSE/OPPONENTS: FIRST DOWNS, THIRD DOWNS, FOURTH DOWNS

		F	IRST I	OOWNS		TH	IRD DO	WNS	FOU	RTH I	OOWNS
Rank	Team	Total	Rush		Pen	Made	Att	Pct	Made	Att	Pct
1)	Baltimore	55	9	43	3	20	56	35.7	3	3	100.0
2)	Houston	59	22	31	6	18	56	32.1	0	3	0.0
3t)	Philadelphia	45	14	27	4	10	31	32.3	0	5	0.0
3t)	Seattle	60	16	36	8	17	56	30.4	2	3	66.7
5)	Arizona	68	24	40	4	25	56	44.6	0	2	0.0
6)	Cincinnati	70	20	41	9	19	52	36.5	0	2	0.0
7)	New York Jets	73	19	49	5	16	46	34.8	1	3	33.3
8t)	Denver	75	22	44	9	25	57	43.9	1	3	33.3
8t)	Kansas City	75	22	46	7	24	55	43.6	2	3	66.7
8t)	Tennessee	75	19	49	7	23	55	41.8	0	1	0.0
8t)	Carolina	75	21	53	1	20	49	40.8	1	2	50.0
12t)	Green Bay	57	10	42	5	16	43	37.2	5	7	71.4
12t)	Minnesota	57	13	36	8	20	43	46.5	0	3	0.0
14)	Dallas	77	19	55	3	20	46	43.5	1	3	33.3
15t)	Chicago	79	31	43	5	24	58	41.4	4	4	100.0
15t)	Tampa Bay	79	18	53	8	18	53	34.0	1	2	50.0
17t)	New York Giants	60	16	41	3	20	46	43.5	1	1	100.0
17t)	San Francisco	80	31	42	7	25	58	43.1	1	2	50.0
19t)	Buffalo	84	19	56	9	20	55	36.4	2	5	40.0
19t)	Jacksonville	84	26	42	16	26	57	45.6	2	4	50.0
21)	Pittsburgh	86	17	59	10	19	53	35.8	3	6	50.0
22t)	New England	87	24	58	5	24	52	46.2	0	4	0.0
22t)	Detroit	87	25	53	9	24	51	47.1	1	2	50.0
24)	Miami	90	27	54	9	19	60	31.7	3	4	75.0
25)	San Diego	91	24	60	7	20	52	38.5	5	6	83.3
26t)	Cleveland	92	26	58	8	21	49	42.9	1	2	50.0
26t)	Indianapolis	92	22	60	10	17	42	40.5	1	1	100.0
28)	New Orleans	94	29	57	8	22	50	44.0	2	4	50.0
29)	Oakland	98	32	58	8	16	50	32.0	2	4	50.0
30t)	Atlanta	101	25	66	10	22	50	44.0	3	5	60.0
30t)	3	101	27	58	16	26	59	44.1	3	4	75.0
30t)	2	101	33	59	9	27	47	57.4	3	4	75.0
	Totals	2507	702	1569	236	663	1643	40.4	54	107	50.5

#### AFC / FIRST-DOWN PLAYS BY TEAMS

Rank	Team	Yds/Play	Plays	Yards
1)	Cleveland	6.55	116	760
2)	Miami	6.38	103	657
3)	Oakland	6.13	115	705
4)	New England	5.78	111	642
5)	Tennessee	5.75	114	655
6)	Cincinnati	5.50	118	649
7)	Kansas City	5.43	116	630
8)	Buffalo	5.42	98	531
9)	Denver	5.31	118	626
10)	Baltimore	5.07	120	608
11)	San Diego	5.05	118	596
12)	Jacksonville	4.97	112	557
13)	Houston	4.56	113	515
14)	Pittsburgh	4.50	110	495
15)	New York Jets	4.47	118	527
16)	Indianapolis	4.13	119	491
	TOTAL	5.30	1819	9644

#### AFC / FIRST-DOWN PLAYS BY OPPONENTS

Rank	Team	Yds/Play	Plays	Yards
1)	Denver	3.57	113	403
2)	Jacksonville	4.26	112	477
3)	Cincinnati	4.58	106	485
4)	Tennessee	4.63	111	514
5)	Baltimore	4.80	92	442
6)	Kansas City	4.84	111	537
7)	Indianapolis	5.01	119	596
8)	Miami	5.44	132	718
9)	New England	5.53	117	647
10)	Buffalo	5.66	119	674
11)	New York Jets	5.70	105	598
12)	Pittsburgh	5.75	119	684
13)	Cleveland	5.76	123	709
14)	Houston	5.85	100	585
15)	San Diego	5.86	124	727
16)	Oakland	7.38	130	960
	TOTAL	5.32	1833	9756

## NFC / FIRST-DOWN PLAYS BY TEAMS Rank Team Yds/Pl

Ran	k Team	Yds/Play	Plays	Yards
1)	Atlanta	8.66	125	1082
2)	Chicago	7.05	110	776
3)	Washington	6.55	113	740
4)	Carolina	5.95	123	732
5)	Detroit	5.78	117	676
6)	New Orleans	5.75	124	713
7)	New York Giants	5.65	91	514
8)	Dallas	5.58	125	697
9)	Arizona	5.54	126	698
10)	Philadelphia	5.42	90	488
11)	Seattle	5.22	116	605
12)	San Francisco	4.72	106	500
13)	Tampa Bay	4.53	126	571
14)	Los Angeles	4.17	99	413
15)	Minnesota	3.58	72	258
16)	Green Bay	3.44	75	258
	TOTAL	5.59	1738	9721

# NFC / FIRST-DOWN PLAYS BY OPPONENTS Rank Team Yds/Play Plays Yards

		•	-	
1)	Minnesota	3.38	87	294
2)	Seattle	4.29	99	425
3)	Arizona	4.47	110	492
4)	Los Angeles	4.76	133	633
5)	Chicago	5.18	113	585
6)	Tampa Bay	5.33	114	608
7)	Washington	5.47	124	678
8)	New York Giants	5.71	85	485
9)	Green Bay	5.71	79	451
10)	Atlanta	5.80	126	731
11)	San Francisco	5.85	120	702
12)	New Orleans	6.17	122	753
13)	Dallas	6.36	107	680
14)	Philadelphia	6.67	76	507
15)	Carolina	6.86	115	789
16)	Detroit	6.98	114	796
	TOTAL	5.57	1724	9609

## NFL / FIRST-DOWN PLAYS BY TEAMS

Rank	Team	Yds/Play	Plays	Yards
1)	Atlanta	8.66	125	1082
2)	Chicago	7.05	110	776
3)	Cleveland	6.55	116	760
4)	Washington	6.55	113	740
5)	Miami	6.38	103	657
6)	Oakland	6.13	115	705
7)	Carolina	5.95	123	732
8)	New England	5.78	111	642
9)	Detroit	5.78	117	676
10)	New Orleans	5.75	124	713
11)	Tennessee	5.75	114	655
12)	New York Giants	5.65	91	514
13)	Dallas	5.58	125	697
14)	Arizona	5.54	126	698
15)	Cincinnati	5.50	118	649
16)	Kansas City	5.43	116	630
17)	Philadelphia	5.42	90	488
18)	Buffalo	5.42	98	531
19)	Denver	5.31	118	626
20)	Seattle	5.22	116	605
21)	Baltimore	5.07	120	608
22)	San Diego	5.05	118	596
23)	Jacksonville	4.97	112	557
24)	San Francisco	4.72	106	500
25)	Houston	4.56	113	515
26)	Tampa Bay	4.53	126	571
27)	Pittsburgh	4.50	110	495
28)	New York Jets	4.47	118	527
29)	Los Angeles	4.17	99	413
30)	Indianapolis	4.13	119	491
31)	Minnesota	3.58	72	258
32)	Green Bay	3.44	75	258
	TOTAL	5.44	3557	19365

## NFL / FIRST-DOWN PLAYS BY OPPONENTS

Rank	Team	Yds/Play	Plays	Yards
1)	Minnesota	3.38	- 87	294
2)	Denver	3.57	113	403
3)	Jacksonville	4.26	112	477
4)	Seattle	4.29	99	425
5)	Arizona	4.47	110	492
6)	Cincinnati	4.58	106	485
7)	Tennessee	4.63	111	514
8)	Los Angeles	4.76	133	633
9)	Baltimore	4.80	92	442
10)	Kansas City	4.84	111	537
11)	Indianapolis	5.01	119	596
12)	Chicago	5.18	113	585
13)	Tampa Bay	5.33	114	608
14)	Miami	5.44	132	718
15)	Washington	5.47	124	678
16)	New England	5.53	117	647
17)	Buffalo	5.66	119	674
18)	New York Jets	5.70	105	598
19)	New York Giants	5.71	85	485
20)	Green Bay	5.71	79	451
21)	Pittsburgh	5.75	119	684
22)	Cleveland	5.76	123	709
23)	Atlanta	5.80	126	731
24t)	San Francisco	5.85	120	702
24t)	Houston	5.85	100	585
26)	San Diego	5.86	124	727
27)	New Orleans	6.17	122	753
28)	Dallas	6.36	107	680
29)	Philadelphia	6.67	76	507
30)	Carolina	6.86	115	789
31)	Detroit	6.98	114	796
32)	Oakland	7.38	130	960
	TOTAL	5.44	3557	19365

#### AFC / KICKOFFS (Receiving Team)

Rank	Team	TotKO	AdjKO	TB	TB%	ΕZ	EZ%	OB	<b>I20</b>	Avg.Start
1)	New York Jets	22	20	9	45.0	14	63.6	0	3	27.6
2)	Baltimore	15	15	7	46.7	151	L00.0	0	2	26.5
3)	Buffalo	17	17	8	47.1	11	64.7	0	1	26.0
4)	Indianapolis	27	26	19	73.1	22	81.5	0	0	25.4
5)	Houston	19	16	8	50.0	13	68.4	1	2	25.2
6)	Denver	16	16	13	81.3	161	100.0	0	2	25.1
7)	Tennessee	21	21	8	38.1	11	52.4	1	2	25.0
8)	Cincinnati	19	19	13	68.4	15	78.9	0	2	24.3
9)	San Diego	21	19	12	63.2	17	81.0	1	3	23.7
10)	Cleveland	22	22	16	72.7	16	72.7	0	3	23.5
11)	Pittsburgh	19	19	14	73.7	16	84.2	0	2	23.5
12)	Jacksonville	24	24	11	45.8	16	66.7	0	5	23.5
13)	Miami	23	23	15	65.2	20	87.0	0	5	23.3
14)	Oakland	23	23	12	52.2	16	69.6	1	6	22.8
15)	New England	14	14	9	64.3	13	92.9	0	3	22.5
16)	Kansas City	22	22	9	40.9	18	81.8	0	6	22.3
	Totals	324	316	183	57.9	249	78.8	4	47	24.3

#### AFC / KICKOFFS (Kicking Team)

Rank	Team	TotKO	AdjKO	TB	$\mathtt{TB}\%$	ΕZ	EZ%	OB	<b>I20</b>	Avg.Start
1)	New England	19	17	11	64.7	15	78.9	0	4	21.6
2)	New York Jets	20	19	7	36.8	13	65.0	0	5	23.3
3)	Houston	19	19	1	5.3	9	47.4	1	5	23.5
4)	Buffalo	21	20	9	45.0	14	66.7	0	7	23.8
5)	Pittsburgh	21	21	14	66.7	19	90.5	0	2	23.8
6)	Miami	14	14	9	64.3	9	64.3	0	2	23.9
7)	Indianapolis	24	24	16	66.7	20	83.3	0	4	23.9
8)	Oakland	21	21	11	52.4	15	71.4	0	4	24.0
9)	Baltimore	20	20	10	50.0	12	60.0	0	2	24.1
10)	San Diego	27	27	20	74.1	23	85.2	0	2	24.4
11)	Denver	24	24	17	70.8	17	70.8	0	2	24.6
12)	Cincinnati	20	20	10	50.0	18	90.0	0	6	24.7
13)	Jacksonville	19	17	14	82.4	15	78.9	1	1	25.5
14)	Cleveland	19	19	13	68.4	17	89.5	0	0	26.6
15)	Tennessee	17	16	10	62.5	11	64.7	1	1	27.8
16)	Kansas City	19	17	9	52.9	13	68.4	1	3	28.1
	Totals	324	315	181	57.5	240	76.2	4	50	24.5

Note: Average team drive start DOES NOT include onside kicks or kickoffs at the end of a half unless either kickoff is returned for a touchdown. All other kickoffs (returned kickoffs, fair catches, touchback and kickoffs out of bounds) are included. Kickoffs resulting in the kicking team retaining possession are not included.

ADJ KO: Adjusted kickoffs are used to compute the Avg. Team Drive Start. I20: The number of drives that start inside (not including) the 20 yd line.

#### NFC / KICKOFFS (Receiving Team)

Rank	Team	TotKO	AdjKO	TB	TB%	ΕZ	EZ%	ОВ	<b>I20</b>	Avg.Start
1)	Minnesota	11	10	4	40.0	6	54.5	0	0	30.1
2)	Washington	23	22	16	72.7	17	73.9	1	0	26.7
3)	Green Bay	16	16	12	75.0	12	75.0	1	1	25.6
4)	Seattle	15	14	9	64.3	11	73.3	0	1	25.5
5)	Dallas	18	17	13	76.5	14	77.8	0	0	25.5
6)	Carolina	24	23	13	56.5	16	66.7	0	3	25.0
7)	Philadelphia	9	8	3	37.5	7	77.8	0	0	25.0
8)	Atlanta	22	22	14	63.6	17	77.3	0	3	24.9
9)	San Francisco	24	23	17	73.9	20	83.3	0	1	24.9
10)	Arizona	20	20	11	55.0	15	75.0	0	6	24.6
11)	Los Angeles	17	17	12	70.6	16	94.1	0	1	24.5
12)	Tampa Bay	27	27	23	85.2	24	88.9	0	3	24.1
13)	New York Giants	18	18	14	77.8	16	88.9	0	1	24.0
14)	New Orleans	26	26	17	65.4	19	73.1	0	4	23.4
15)	Chicago	23	21	10	47.6	13	56.5	0	4	23.2
16)	Detroit	23	23	13	56.5	21	91.3	0	5	22.8
	Totals	316	307	201	65.5	244	79.5	2	33	24.7

#### NFC / KICKOFFS (Kicking Team)

Rank	Team	TotKO	AdjKO	TB	TB%	ΕZ	EZ%	OB	<b>I20</b>	Avg.Start
1)	Philadelphia	20	19	12	63.2	14	70.0	0	3	22.8
2)	Atlanta	30	30	24	80.0	29	96.7	0	5	23.4
3)	Los Angeles	16	16	13	81.3	15	93.8	0	2	23.9
4)	New Orleans	22	22	14	63.6	16	72.7	0	3	24.0
5)	Chicago	14	13	4	30.8	11	78.6	0	2	24.2
6)	Carolina	25	24	16	66.7	18	72.0	0	2	24.4
6t)	Tampa Bay	16	16	11	68.8	15	93.8	0	2	24.4
8)	Green Bay	16	16	8	50.0	14	87.5	0	3	24.4
9)	Dallas	23	22	15	68.2	19	82.6	0	1	24.5
10)	Arizona	20	20	14	70.0	18	90.0	0	1	24.6
11)	Washington	25	25	20	80.0	21	84.0	0	1	24.7
12)	Minnesota	16	16	8	50.0	10	62.5	0	0	25.0
13)	Detroit	21	19	13	68.4	16	76.2	1	2	25.1
14)	Seattle	19	19	14	73.7	18	94.7	0	1	25.3
15)	New York Giants	14	13	9	69.2	9	64.3	1	1	26.0
16)	San Francisco	19	18	8	44.4	10	52.6	0	1	27.1
	Totals	316	308	203	65.9	253	82.1	2	30	24.5

Note: Average team drive start DOES NOT include onside kicks or kickoffs at the end of a half unless either kickoff is returned for a touchdown. All other kickoffs (returned kickoffs, fair catches, touchback and kickoffs out of bounds) are included. Kickoffs resulting in the kicking team retaining possession are not included.

ADJ KO: Adjusted kickoffs are used to compute the Avg. Team Drive Start. I20: The number of drives that start inside (not including) the 20 yd line.

NFL / KICKOFFS (Receiving Team)

Rank	Team	TotKO	AdjKO	тв	TB%	EZ	EZ%	ОВ	120	Avg.Start
1)	Minnesota	11	10	4	40.0	6	54.5	0	0	30.1
2)	New York Jets	22	20	9	45.0	14	63.6	0	3	27.6
3)	Washington	23	22	16	72.7	17	73.9	1	0	26.7
4)	Baltimore	15	15	7	46.7	153	100.0	0	2	26.5
5)	Buffalo	17	17	8	47.1	11	64.7	0	1	26.0
6)	Green Bay	16	16	12	75.0	12	75.0	1	1	25.6
7)	Seattle	15	14	9	64.3	11	73.3	0	1	25.5
8)	Dallas	18	17	13	76.5	14	77.8	0	0	25.5
9)	Indianapolis	27	26	19	73.1	22	81.5	0	0	25.4
10)	Houston	19	16	8	50.0	13	68.4	1	2	25.2
11)	Denver	16	16	13	81.3	163	100.0	0	2	25.1
12)	Carolina	24	23	13	56.5	16	66.7	0	3	25.0
13)	Philadelphia	9	8	3	37.5	7	77.8	0	0	25.0
13t)	Tennessee	21	21	8	38.1	11	52.4	1	2	25.0
15)	Atlanta	22	22	14	63.6	17	77.3	0	3	24.9
16)	San Francisco	24	23	17	73.9	20	83.3	0	1	24.9
17)	Arizona	20	20	11	55.0	15	75.0	0	6	24.6
18)	Los Angeles	17	17	12	70.6	16	94.1	0	1	24.5
19)	Cincinnati	19	19	13	68.4	15	78.9	0	2	24.3
20)	Tampa Bay	27	27	23	85.2	24	88.9	0	3	24.1
21)	New York Giants	18	18		77.8	16	88.9	0	1	24.0
22)	San Diego	21	19	12	63.2	17	81.0	1	3	23.7
23)	Cleveland	22	22	16	72.7	16	72.7	0	3	23.5
24)	Pittsburgh	19	19	14	73.7	16	84.2	0	2	23.5
25)	Jacksonville	24	24	11	45.8	16	66.7	0	5	23.5
26)	New Orleans	26	26	17	65.4	19	73.1	0	4	23.4
27)	Miami	23	23		65.2	20	87.0	0	5	23.3
28)	Chicago	23	21	10	47.6	13	56.5	0	4	23.2
29)	Oakland	23	23	12	52.2	16		1	6	22.8
30)	Detroit	23	23	13	56.5		91.3	0	5	22.8
31)	New England	14	14	9	64.3	13		0	3	22.5
32)	Kansas City	22	22	9	40.9	_	81.8	0	6	22.3
	Totals	640	623	384	61.6	493	79.1	6	80	24.5

Note: Average opponent drive start DOES NOT include onside kicks or kickoffs at the end of a half unless either kickoff is returned for a touchdown. All other kickoffs (returned kickoffs, fair catches, touchback and kickoffs out of bounds) are included. Kickoffs resulting in the kicking team retaining possession are not included.

ADJ KO: Adjusted kickoffs are used to compute the Avg. Team Drive Start. I20: The number of drives that start inside (not including) the 20 yd line.

#### WEEK 4 / THROUGH SUNDAY, OCTOBER 2, 2016

NFL / KICKOFFS (Kicking Team)

Rank	Team	TotKO	AdjKO	тв	TB%	EZ	EZ%	ОВ	120	Avg.Start
1)	New England	19	17	11	64.7	15	78.9	0	4	21.6
2)	Philadelphia	20	19	12	63.2	14	70.0	0	3	22.8
3)	New York Jets	20	19	7	36.8	13	65.0	0	5	23.3
4)	Atlanta	30	30	24	80.0	29	96.7	0	5	23.4
5)	Houston	19	19	1	5.3	9	47.4	1	5	23.5
6)	Buffalo	21	20	9	45.0	14	66.7	0	7	23.8
7)	Pittsburgh	21	21	14	66.7	19	90.5	0	2	23.8
8)	Miami	14	14	9	64.3	9	64.3	0	2	23.9
9)	Indianapolis	24	24	16	66.7	20	83.3	0	4	23.9
10)	Los Angeles	16	16	13	81.3	15	93.8	0	2	23.9
11)	New Orleans	22	22	14	63.6	16	72.7	0	3	24.0
12)	Oakland	21	21	11	52.4	15	71.4	0	4	24.0
13)	Baltimore	20	20	10	50.0	12	60.0	0	2	24.1
14)	Chicago	14	13	4	30.8	11	78.6	0	2	24.2
15)	Carolina	25	24	16	66.7	18	72.0	0	2	24.4
15t)	Tampa Bay	16	16	11	68.8	15	93.8	0	2	24.4
17)	San Diego	27	27	20	74.1	23	85.2	0	2	24.4
18)	Green Bay	16	16	8	50.0	14	87.5	0	3	24.4
19)	Dallas	23	22	15	68.2	19	82.6	0	1	24.5
20)	Denver	24	24	17	70.8	17	70.8	0	2	24.6
21)	Arizona	20	20	14	70.0	18	90.0	0	1	24.6
22)	Cincinnati	20	20	10	50.0	18	90.0	0	6	24.7
23)	Washington	25	25	20	80.0	21	84.0	0	1	24.7
24)	Minnesota	16	16	8	50.0	10	62.5	0	0	25.0
25)	Detroit	21	19	13	68.4	16	76.2	1	2	25.1
26)	Seattle	19	19	14	73.7	18	94.7	0	1	25.3
27)	Jacksonville	19	17	14	82.4	15	78.9	1	1	25.5
28)	New York Giants	14	13	9	69.2	9	64.3	1	1	26.0
29)	Cleveland	19	19	13	68.4	17	89.5	0	0	26.6
30)	San Francisco	19	18	8	44.4	10	52.6	0	1	27.1
31)	Tennessee	17	16	10	62.5	11	64.7	1	1	27.8
32)	Kansas City	19	17	9	52.9	13	68.4	1	3	28.1
	Totals	640	623	384	61.6	493	79.1	6	80	24.5

Note: Average team drive start DOES NOT include onside kicks or kickoffs at the end of a half unless either kickoff is returned for a touchdown. All other kickoffs (returned kickoffs, fair catches, touchback and kickoffs out of bounds) are included. Kickoffs resulting in the kicking team retaining possession are not included.

ADJ KO: Adjusted kickoffs are used to compute the Avg. Team Drive Start. I20: The number of drives that start inside (not including) the 20 yd line.

WEEK 4 / THROUGH SUNDAY, OCTOBER 2, 2016

TEAM RANKINGS
American Football Confe

Am	ericai	1 Foot	tball	Confe	rence	
	Off	ense		De	Eense	
	Total	Rush	Pass	Total	Rush	Pass
Balt.	9Т	11	бТ	*1	3	3
Buff.	16	5	16	8	5	9
Cin.	3	14	1	5	6	5
Cleve.	4	*1	12T	12	12	8
Denver	11	9	11	2	11	2
Hou.	13	6Т	12T	3	13	*1
Ind.	7	13	5	13	8T	12
Jax	15	16	10	4	8T	4
K.C.	12	12	8T	10	14	6
Miami	14	15	6Т	15	15	11
N.E.	9Т	2	15	9	7	10
Jets	5T	6Т	8T	7	1	13
Oak.	1	4	3	16	16	16
Pitt.	2	8	4	14	2	15
S.D.	5T	10	2	11	4	14
Tenn.	8	3	14	6	10	7

# National Football Conference Offense Defense Total Rush Pass Total Rush Pass Ariz. 6 6 6 6 4 11 3 Atl. \*1 2 \*1 15 9 16 Car. 4 3 7 7 6 7 Chi. 12 13 10 5 14 4 Dallas 3 1 12 10 7 10 Det. 8 11 5 12 12 12 11 G.B. 13 7 14 8 \*1 15 L.A. 15 15 15 11 10 12 Minn. 16 16 13 3 5 5 N.O. 5 14 2 16 13 14 Giants 2 8 3 6 3 9 Phil. 9 4 11 2 2 2 2 S.F. 14 5 16 13 16 6 Sea. 10 9T 8 1 4 1 T.B. 11 12 9 9 8 8 Wash. 7 9T 4 14 15 13 National Football League Total Rush Pass Total Rush Pass

### National Football League

	Offense Defense						
	Total	Rush	Pass	Total	Rush	Pass	
Ariz.	7	15	7	8	20T	7	
Atl.	*1	6	*1	30	16	31	
Balt.	19T	19	16T	*1	6	3	
Buff.	28	7	31	17	13	17	
Car.	5	8	10	12	10	14	
Chi.	24	26	15	10	26	8	
Cin.	11	28	4	9	14	10	
Cleve.	12	*1	24T	22	24	16	
Dallas	3	2	21	18	11	19	
Denver	21	14	23	4	22	2	
Det.	9	22	6	25	23	21	
G.B.	29	16	29	13	*1	29	
Hou.	25	11T	24T	5	27	*1	
Ind.	17	24	13	24	18T	24	
Jax	27	31	22	7	18T	5	
K.C.	23	23	19T	20	28	11	
L.A.	31	30	30	23	17	23	
Miami	26	29	16T	28	29	22	
Minn.	32	32	27	6	9	9	
N.E.	19T	3	28	19	15	20	
N.O.	6	27	2	31	25	28	
Giants	2	17	3	11	4	18	
Jets	14T	11T	19T	16	2	26	
Oak.	4	5	9	32	31	32	
Phil.	13	9	18	3	3	6	
Pitt.	10	13	12	27	5	30	
S.D.	14T	18	8	21	8	27	
S.F.	30	10	32	26	32	13	
Sea.	16	20T	11	2	7	4	
T.B.	22	25	14	15	12	15	
Tenn.	18	4	26	14	20T	12	
Wash.	8	20T	5	29	30	25	

h. 8 20T 5 29 T = Tied for position

<sup>\* =</sup> League Leader

#### Team/Offense Rank (Within League)

BAL BUF CIN CLE DEN HOU IND JAX KC MIA NE NYJ OAK PIT SD TEN ARI ATL CAR CHI DAL DET GB MIN NO LANYG PHI SF 19t 14t 4 10 14t 18 **TYds/G** 7 12 14 **TYds/P** 15 1 19 RYds/G 15 1 14 11t 24 3 11t 20 18 11 15 RshAvg 12 24t 23 24t 13 22 19t 16t 28 19t 9 12 PsYd/G 7 1 10 PasAvg 18 1 19 6 26 16 14 28 15 1t 32 **%HdInt** 29 12 1t 19 1t 13 32 24 1 11 14 10 Sac/PP 22 17 6 16 18t 18t 8t 27 20t 17 22t 11 15 8t 22t **1D/Gm** 4t 2 14 8t 26 4t 28 20 25t 31 14 16t 12 8 30 9 15 **3D Eff** 13 11 7 27 5t 3 25t 28 10 5t 29 18 9t 29t 9t 9t 14t 19t 29t 22t **4D Eff** 29t 5t 22t 27t 1t 1t 14t 22t 14t 19t 5t 9t 25t 1t 27t 14t 5t 29t 1t 19t 29 15 10t 31 17 13 26 25 22 6 23 24 18 **PR Avg** 20 3 30 32 14 10t 7 14 12 22t 4 28 22t 13 11 **KR Avg** 18 6 15 9 10 19 7t 26 11 24 10 19 23 4t 12 31 **GPntAv** 32 22 15 16 4t 2 25 4 18 27 23 **NPntAv** 32 13 9 31 17 7t 18t 21 28 18t 16 22 23t 7t 7t 3 31t Pts/Gm 14 1 6 31t 10 13 11 30 17 4 18t 2 15 1t 22t 11t 24t 24t 9t 24t 9t 15t **FG%** 15t 1t 19t 31 19t 11t 1t 1t 22t 29 15t 11t 19t 1t 32 1t 1t 24t 8 30 11t 18

#### Opponent/Defense Rank (Within League)

ARI ATL CAR CHI DAL DET GB LA MIN NO NYG PHI SF BAL BUF CIN CLE DEN HOU IND JAX KC MIA NE NYJ OAK PIT SD TEN SEA TB **TYds/G** 8 30 12 5 22 24 16 19 **TYds/P** 6 27 23 2 29 14 18 3 17 31 27 18t 18t 28 2 31 8 20t **RYds/G** 20t 16 10 26 1 17 12 30 **RshAvg** 17 26 3 17 30 27 12 PsYd/G 7 15 13 PasAvg 7 7 14t **%HdInt** 6 18 31 18 24 **Sac/PP** 10 32 11 21 25 3 19 26t 8t 26t 19t 8t 24 22t 8t **1D/Gm** 5 30t 8t 15t 14 22t 12t 30t 12t 28 17t 3t 17t 4 14 9 13 17 **3D Eff** 27 24t 15 16 20t 31 12 26 30 24t 20t 5 19 1t 12t 8t 1t 29t 12t 22t 25t 1t 8t 12t 12t 28 1t **4D Eff** 1t 21 12t 29t 8t 12t 24 25t 1t 12t 29t 1t 12t 22t 12t 25t **PR Avg** 26 2t 29 2t 16 2 11 26 5 23 14 21 18 31 **KR Avg** 7 15 22 13 31t 19 10 11 GPntAv 7 31t 21 27 20 8 18 11 12 15 13 **NPntAv** 16 26 30 14 4 21 22 11t 24 15 **Pts/Gm** 11t 29 28 19 2 32 1 16t 14t 19t 14t 27t 25t 27t 11t 5 3t 19t 11t 21t 13 6t **FG%** 16t 6t 27t 24 27t 6t 16t 6t 3t 21t 25t 2 21t



# LAST WEEK'S PLAY-BY-PLAY

# Texans vs Titans National Football League Game Summary

NFL Copyright © 2016 by The National Football League. All rights reserved. This summary and play-by-play is for the express purpose of assisting media in their coverage of the game; any other use of this material is prohibited without the written permission of the National Football League.

Updated: 10/3/2016

Date: Sunday, 10/2/2016					Tennessee Titans			exans			Start	Time: 12:02 I	PM CDT		
						———— Game Day	Weather —								
Game We Played Re		-	-	f: Artificial		,			•	-	-	-	48%, Wind: N Cloudy, Wind	•	
						Offi	cials ———								
Lin	e Judg	ee: Blake je: Vetei je: Patri	ri, Tony			Umpire: Georg Side Judge: Larre Replay Official: Reels	<del>-</del>								
						Lin	eups ———								
			T	ennessee Titans					Н	ouston Te	exans				
	(	Offense				Defense			Offense				Defense		
WR	13 K	(.Wright		DE	90	D.Jones	WR	10	D.Hopkins		RDE	90	J.Clowney		
TE	82 D	D.Walker		NT	96	A.Woods	LT	74	C.Clark		NT	75	V.Wilfork		
LT	77 T	.Lewan		DT	99	J.Casey	LG	71	X.Su'a-Filo		LDE	95	C.Covington		
LG		2.Spain		OLB	91	D.Morgan	С		G.Mancz		SAM		W.Mercilus		
С		3.Jones		ILB		W.Woodyard	RG	79	J.Allen		MIKE		B.Cushing		
RG		.Kline		ILB		A.Williamson	RT		D.Newton		WILL		B.McKinney		
RT		.Conklin		OLB		B.Orakpo	TE		C.Fiedorowicz	:	СВ		K.Johnson		
WR		.Sharpe		CB		P.Cox	WR		W.Fuller		RCB		K.Jackson		
QB		M.Mariota		SS		D.Stafford R.Johnson	QB T		B.Osweiler K.Lamm		LCB		J.Joseph		
WR RB		A.Johnsor D.Murray		FS CB		J.McCourty	RB		L.Miller		SS FS		Q.Demps A.Hal		
		,				,									
				- Substitutions —						Substitut	tions —				
B.McCain 47 A.Blak S.Spence	, RB 26 e, LS 4 , C 62 i, TE 8	6 A.Andre 18 B.Brin B.Schwe 8 J.Amar 97 K.Klug	ews, S kley, O nke, G o, TE 8	LB 51 D.Bass, OLB /T 71 D.Kelly, TE 80 39 P.Supernaw, OLE	L.Sir 52 <i>A</i> ) A.F 3 93	ns, FB 45 J.Fowler, CB A.Wallace, LB 55 Fasano, WR 87 K.Dodd, DE 95	A.Bouye, RE 36 K.Dillon, 51 J.Simon,	S 43 LB 5	O S.Lechler, WR A.Blue, DB 31 C C.Moore, RB 4 12 B.Peters, LB 84 R.Griffin, D	C.James, Ri 5 J.Prosch 53 M.Bullo	B 34 T.Erv , LS 46 J.V ugh, OLB	vin, [ Neek 57 B	DB 35 E.Pleasa ks, LB 50 A.De J.Scarlett, G 68	ant, DB ent, LB 8	
				- Did Not Play —						Did Not	Play —				
QB 16 M.	Cassel						QB 3 T.Sava	age							
				- Not Active —						Not Act	ive —				
S 21 D.Se WR 83 H.					0 N.	Palmer, G 79 S.Tretola,		,	WR 13 B.Miller 9 S.Anderson, D			76 D	D.Brown, T 78		
						Field Goals (ma	ide () & miss	ed) .							
R.Succop				(48) (26)	)		N.Novak			(!	53) 48WR	(45)			
							1		2	3	4		OT	Total	
VISITOR:			essee				3		14	3	0		0	20	
HOME:		Hous	ton Te	xans			14		6	7	0		0	27	
		O.t	T!	Dia . Da a sala ti a	. / -		ng Plays —— 、						\ // - ! +		
Team -	(	Qtr				ktra Point) (Drive Info	•		>				Visitor	Home	
Texans						bass from B.Osweiler (N.N			4:29)				0	7	
Texans		1		- ·		om B.Osweiler (N.Novak F	(ICK) (6-80, 2:2	1/)					0	14	
Titans		1		R.Succop 48 yd. F N.Novak 53 yd. Fi									3	14 17	
Texans Titans						.Succop kick) (5-78, 2:21	)						10	17	
Titans		2				.Succop kick) (9-39, 4:16							17	17	
Texans		2		N.Novak 45 yd. Fi		·	,						17	20	
Titans		3		R.Succop 26 yd. F									20	20	
Texans		3				eturn (N.Novak kick)							20	27	

# Texans vs Titans National Football League Game Summary

NFL Copyright © 2016 by The National Football League. All rights reserved. This summary and play-by-play is for the express purpose of assisting media in their coverage of the game; any other use of this material is prohibited without the written permission of the National Football League.

Updated: 10/3/2016

Paid Attendance: 71,815 Time: 3:08

## Final Team Statistics

TOTAL FIRST DOWNS         Illians         Contact           By Rushing         3         6           By Passing         7         13           By Penalty         1         6           THIRD DOWN EFFICIENCY         7-15-47         5-12-42%           FOURTH DOWN EFFICIENCY         0-0-00         300         300           TOTAL NET YARDS         320         930         60           Average gain per offensive play         52         5-58           NET YARDS RUSHING         10         4         10           Total Rushing Plays         30         9-48         30         4           Average gain per unshing play         30         4-48         4         2-5           MET YARDS PASSING         10         4-25         4         4-25           MET YARDS PASSING         10         4-25         4-25         4-25           MET YARDS PASSING         10         4-25         4-25         4-25         4-25         4-25         4-25         4-25         4-25         4-25         4-25         4-25         4-25         4-25         4-25         4-25         4-25         4-25         4-25         4-25         4-25         4-25         4-25		Visitor	Home
By Rushing         8 Passing         1         13           By Pensily         1         2           THIRD DOWN EFFICIENCY         7-15-47%         5-12-42%           FOURTH DOWN EFFICIENCY         0-1-0%         0-1-0%           TOTAL NET YARDS         320         3-88           TOTAL NET YARDS         320         6-8           NET YARDS RUSHING         124         -115           TET YARDS SUSHING         32         -24           NET YARDS RUSHING Intensity play         32         -24           Average gain per rushing play         33         -4.8           Tackles for a lose-number and yards         196         -24           Tackles for a lose-number and yards         196         -24           Tackles for a lose-number and yards         196         -24           Test yards passing         29         -25           MCROS yards passing         29         -25           PASS ATTEMPTS-COMPLETIONS-HAD INTERCEPTED         29-13-1         37-25           Again per pass play (inc.# thrown passing)         6-6         -6-1           PLINT Sumber and Average         5-14         3-20           Bis - PATS Had Blocked         0-0         -6-1           TOTAL RETURN YARDAG		Titans	Texans
By Passing by Pansity         11         12           Sy Pansity by Pansity         11-14         2           THIRD DOWN EFFICIENCY         7-15-47         5-12-42%           FOURT DOWN EFFICIENCY         0-1-0%         0-1-0%           TOTAL NET YARDS         320         368           TOTAL NET YARDS (Inc. times thrown passing)         62         5.88           NET YARDS RUSHING         12         1-18           NET YARDS RUSHING (Inc. shing play)         3.9         4.88           Tackles for a loss-number and yards         1-14         2-2-6           Gross yards passing         1-2         2-2-1           Gross yards passing         1-2         2-2-1           Ay gain per pass play (in.e.# thrown passing)         5.4         6-1-0           HOWTS Number and Average         5.4         6-1-0           FGs - PATS Hod Blocked         0-0         0-0           FGs - PAT Hod Blocked         0-0         0-0 <td>TOTAL FIRST DOWNS</td> <td>16</td> <td>21</td>	TOTAL FIRST DOWNS	16	21
By Penalty         1         C           THIRD DOWN EFFICIENCY         7-15-47%         5-12-42%           FOURTH DOWN EFFICIENCY         0-1-0%         5-12-42%           FOURTH DOWN EFFICIENCY         0-1-0%         5-10-10%           TOTAL NET YARDS         330         358           Average gain per offensive play         5-2         5-88           NET YARDS RUSHING         124         115           Total Rushing Plays         3-9         4-88           Average gain per unshing play         3-9         4-88           Tackles for a loss-number and yards         1-4         2-25           NET YARDS PASSING         1-6         2-25           Times thrown - yards lost attempting to pass         1-6         4-25           Times thrown - yards lost attempting to pass         1-10         3-25           Average passing         20         2-25           PASS ATTEMPTS-COMPLETIONS-HAD INTERCEPTED         29-31         3-25           Avg gain per pass palve (inc.# thrown passing)         6-6         4-6           KICKOFFS Number-In End Zone-Touchbacks         5-44         6-1           FUNTAL STURY ARDAGE (inc.# thrown passing)         3-6         4-4           Mad Blocked         0-0         0-0	By Rushing	8	6
THIRD DOWN EFFICIENCY         7-15-47%         5-12-42%           FOURTH DOWN EFFICIENCY         0-1-0%         0-1-0%         0-1-0%           TOTAL NET YARDS         320         368           Average gain per olfensive play         52         6-58           NET YARDS RUSHING         124         1-15           Total Rushing Plays         33         2-24           Average gain per ushing play         33         2-24           Average gain per ushing play         33         3-24           Tackles for a loss-number and yards         13         2-25           NET YARDS PASSING         19         2-24           Incres thrown - yards lost attempting to pass         1-6         1-10           Gross yards passing         19         2-24           Average gain per pass play (inc.# thrown passing)         65         6-6           KICKOFFS Number-in End Zone-Touchbacks         5-14         6-6           KICKOFFS Number-in End Zone-Touchbacks         5-54         6-6           Had Blocked         0-0         0-0           FosATS Had Blocked         0-0         0-0           No. and Yards Puru Returns         5-14         6-12           No. and Yards Furu Returns         5-14         6-12	By Passing	7	13
FOURTH DOWN EFFICIENCY         0.10-00         0.10-00           TOTAL NET YARDS         302         602           Total Offensive Plays (in. times thrown passing)         502         602           Average gain per offensive play         50.2         50.8           NET YARDS RUSHING         30.2         20.4           Total Rushing Plays         30.9         40.4           Average gain per rushing play         30.9         40.4           RET YARDS SING         10.6         20.4           NET YARDS SING         10.6         20.4           Times thrown - yards last attempting to pass         10.6         10.4           Times thrown - yards last attempting to pass         10.6         10.4           Times thrown - yards last attempting to pass         10.6         10.4           Gross yards passing         50.0         6.6           Avg gain per pass play (inc. thrown passing)         6.5         6.6           KICKOFFS Number-in End Zone-Touchbacks         54.4         6.1           KICKOFFS Number-in End Zone-Touchbacks         54.4         6.1           Fox Part Had Blocked         0.0         0.0           No. and Yards Returns         3.2         0.0           No. and Yards Enter Returns         2.0 <td>By Penalty</td> <td>1</td> <td>2</td>	By Penalty	1	2
TOTAL NET YARDS         300         308           Total Offensive Plays (inc. times thrown passing)         62         62           Average gain per offensive play         52         58           NET YARDS RUSHING         104         1015           Total Rushing Plays         32         224           Average gain per rushing play         32         48           Tackles for a loss-rumber and yards         14         2-5           NET YARDS PASSING         196         24           Times thrown - yards lost attempting to pass         1-6         1-10           Gross yards passing         29         20         25           Ay gain per pass play (inc.# thrown passing)         65         6-6           KICKOFFS Number-in End Zone-Touchbacks         5-14         6-1-10           HAB Blocked         9         6-1           FGs - PATS Had Blocked         9         6-1           No. and Yards Hadring Kickoffs         33         9           Me Punting Average         30.6         4-1           No. and Yards Punt Returns         3-27         3-8           No. and Yards Kickoff Returns         9-1         6-5           No. and Yards Kickoff Returns         9-0         6-0	THIRD DOWN EFFICIENCY	7-15-47%	5-12-42%
Total Offensive Plays (inc. times thrown passing)         62         6.8           Average gain per offensive play         5.2         6.8           NET YARDS RUSHING         124         115           Total Rushing Plays         32         2.24           Average gain per rushing play         3.9         4.8           Tackles for a loss-rumber and yards         1.4         2.5           NET YARDS PASSING         196         2.24           Times thrown-yards lost attempting to pass         1.6         1.1           Gross yards passing         202         2.54           PASS ATTEMPTS-COMPLETIONS-HAD INTERCEPTED         29.13         37.25           Avg gain per pass play (inc.# thrown passing)         6.5         6.6           KICKOFFS Number-in End Zone-Touchbacks         5.44         6.1           KICKOFFS Number-in End Zone-Touchbacks         5.44         6.1           FUNTS Number and Average         5.51         6.2           Had Blocked         0.0         0.0           FUNTS Number and End Kickoffs         3.0         0.0           No. and Yards Punt Returns         3.27         3.84           No. and Yards Kickoff Returns         5.11         1.2           No. and Yards Kickoff Returns         2.0<	FOURTH DOWN EFFICIENCY	0-1-0%	0-1-0%
Average gain per olfensive play         5.2         6.8           NET YARDS RUSHING         124         1115           Total Rushing Plays         3.9         4.8           Average gain per rushing play         3.9         4.8           Tackles for a loss-number and yards         1.4         2.5           NET YARDS PASSING         194         2.25           Times thrown - yards lost attempting to pass         1.6         1.1           Gross yards passing         202         2.5           PASS ATTEMPTS-COMPLETIONS-HAD INTERCEPTED         29-13-1         3.7-25-2           Average pain per pass play (in.# thrown passing)         6.5         6.1           KICKOFFS Number and Average         5.51-4         6-1-1           FGs - PATS Had Blocked         0.0         0.0           Housing Average         3.0         0.0           No. and Yards Plunt Returns         3.9         0.0           No. and Yards Plunt Returns         3.2         3.9           No. and Yards Plunt Returns         2.5         1.4           No. and Yards lickoff Returns         5.1         1.6           No. and Yards lickoff Returns         2.2         2.3           FUMBLES Number and Lost         0.0         0.0	TOTAL NET YARDS	320	359
NET YARDS RUSHING         124         115           Total Rushing Plays         32         24           Average gain per rushing play         31         24           Tackles for a loss-number and yards         14         25           NET YARDS PASSING         196         244           Times thrown - yards lost attempting to pass         16         1-10           Gross yards passing         202         25           PASS ATTEMPTS-COMPLETIONS-HAD INTERCEPTED         29-13-1         37-25-2           Avg gain per pass play (inc.# thrown passing)         5.4         6-1           KICKOFFS Number-in End Zone-Touchbacks         5.44         6-1           FUNTS Number and Average         5.4         6-1           PUNTS Number and Average         5.4         6-1           Had Blocked         0         0           FS - PATS Had Blocked         0         0           No. and Yards Punt Returns         3.2         9           No. and Yards Returns         5-16         1-2           No. and Yards Interception Returns         2.1         1-2           PENALTIES Number and Lost         0         1-1           FUIBLES Number and Lost         0         1-1           FUIBLES Number and L	Total Offensive Plays (inc. times thrown passing)	62	62
Total Rushing Plays         32         24           Average gain per rushing play         3.9         4.8           Tackles for a loss-number and yards         116         2-25           NET YARDS PASSING         196         24           Times thrown - yards lost attempting to pass         1-6         1-10           Gross yards passing         29-13         37-25-2           Ayg gain per pass play (inc.# thrown passing)         6.5         6.4           KICKOFFS Number-in End Zone-Touchbacks         5-4         6-1-0           KICKOFFS Number and Average         5-51.4         6-1-0           FGs - PATS Had Blocked         0         0         0           Me Punting Average         30.6         41.0           No. and Yards Blocked (Not Including Kickoffs)         33         90           No. and Yards Kickoff Returns         3-27         3-84           No. and Yards Interception Returns         2-27         1-6           PENALTIES Number and Lost         10-0         1-6           PUBLIES Number and Lost         10-0         1-6           Pussing         2-2         1-6           Pussing         2-2         1-6           Rushing         2-2         1-3 <td< td=""><td>Average gain per offensive play</td><td>5.2</td><td>5.8</td></td<>	Average gain per offensive play	5.2	5.8
Average gain per rushing play         3.9         4.8           Tackles for a loss-number and yards         1.4         2.5           NET YARDS PASSING         1.96         2.4           Times thrown - yards lost attempting to pass         1.6         1.10           Gross yards passing         202         2.5           PASS ATTEMPTS-COMPLETIONS-HAD INTERCEPTED         29-13-1         37-25-2           Ayg gain per pass play (inc# thrown passing)         5.44         6-10-1           KICKOFFS Number-In End Zone-Touchbacks         5-44         6-10-1           KICKOFFS Number and Average         5-51.4         3-50-0           Had Blocked         0         0           FS - PATS Had Blocked         0         0           FS - PATS Had Blocked         0         0           No. and Yards Punt Returns         3.27         3-84           No. and Yards Kickoff Returns         3-27         3-84           No. and Yards Interception Returns         2-2         3-8           No. and Yards Interception Returns         2-6         1-6           FUMBLES Number and Lost         0         0           TUCLDOWNS         2-1         0           Rushing         2         3-3           Rushi	NET YARDS RUSHING	124	115
Tackles for a loss-number and yards         1-4         2-5           NET YARDS PASSING         1196         244           Times thrown - yards lost attempting to pass         1-6         1-10           Gross yards passing         202         254           PASS ATTEMPTS-COMPLETIONS-HAD INTERCEPTED         29-13-1         37-25-2           Avg gain per pass play (inc.# thrown passing)         6.5         6.4           KICKOFFS Number-In End Zone-Touchbacks         5-44         6-1-0           PUNTS Number and Average         5-14         3-50           Had Blocked         0         0         0           FGs - PATs Had Blocked         0         0         0           No. and Yards Punt Returns         3-20         0         0           No. and Yards Punt Returns         3-27         3-84         0         1           No. and Yards Sikkoff Returns         5-116         1-28         1         1         1-28           PENALTIES Number and Lyards         5-116         1-28         1-28         1         1         1         2-28         1         1         2-28         1         6-59         1         6-59         1         6-59         1         6-59         1         6-59         <	Total Rushing Plays	32	24
NET YARDS PASSING         196         244           Times thrown-yards lost attempting to pass         16         1-10           Gross yards passing         202         254           PASS ATTEMPTS-COMPLETIONS-HAD INTERCEPTED         29-13-1         37-25-25           Avg gain per pass play (inc.# thrown passing)         6.5         6.6           KICKOFFS Number-In End Zone-Touchbacks         5-4         6-1-0           PUNDS Number and Average         5-14         3-50           Bad Blocked         0         0           FGs - PATS Had Blocked         0         0           FGs - PATS Had Blocked         30.6         410           No. and Yards Put Returns         30.6         410           No. and Yards Put Returns         3-27         3-84           No. and Yards Kickoff Returns         5-16         1-2           No. and Yards Interception Returns         5-16         1-2           PEMBLES Number and Lost         0         0           TOUCHDOWNS         2         3-3           Rushing         2         3-3           Passing         2         3-3           FUNDED WISS         2         3-3           Kicking Made-Attempts         2-2         3-3	Average gain per rushing play	3.9	4.8
Times thrown - yards lost attempting to pass         1-6         1-10           Gross yards passing         202         254           PASS ATTEMPTS-COMPLETIONS-HAD INTERCEPTED         29-13-1         37-25-2           Ay gain per pass play (inc.# thrown passing)         6.5         6.4           KICKOFFS Number-In End Zone-Touchbacks         5-51.4         3-50.0           Had Blocked         0         0           FGS - PATs Had Blocked         0.0         0           Net Punting Average         30.6         41.0           No. and Yards Had Blocked (Not Including Kickoffs)         33         9.0           No. and Yards Punt Returns         3-27         3-8           No. and Yards Kickoff Returns         5-116         1-28           No. and Yards Interception Returns         5-116         1-28           No. and Yards Interception Returns         2-6         1-6           FUMBLES Number and Lost         0.0         0-0           TOUCHDOWNS         2         3           Rushing         2         0           Passing         2         0           Punt Returns         2         3-3           Kicking Made-Attempts         2-2         3-3           Kicking Made-Attempts	Tackles for a loss-number and yards	1-4	2-5
Gross yards passing         202         258           PASS ATTEMPTS-COMPLETIONS-HAD INTERCEPTED         29-13-1         37-25-2           Avg gain per pass play (inc.* thrown passing)         6.5         6.64           KICKOFFS Number-In End Zone-Touchbacks         5-44         6-10           PUNTS Number and Average         5-14         3-50           PUNTS Number and Average         5-14         3-60           Red Blocked         0         0         0-0           Ret Punting Average         30.6         410           No. and Yards Blocked (Not Including Kickoffs)         33         90           No. and Yards Vards Returns         3-27         3-84           No. and Yards Kickoff Returns         5-116         1-28           No. and Yards Interception Returns         2-6         1-6           FUMBLES Number and Yards         11-93         6-58           FUMBLES Number and Lost         0         0         0           TOUCHDOWNS         2         3         0         0           Rushing         2         3         2         3           Passing         2         3         3         2           Punt Returns         2-2         3-3         3         3 <td>NET YARDS PASSING</td> <td>196</td> <td>244</td>	NET YARDS PASSING	196	244
PASS ATTEMPTS-COMPLETIONS-HAD INTERCEPTED         29-13-1         37-25-2           Avg gain per pass play (inc.# thrown passing)         6.5         6.4           KICKOFFS Number-in End Zone-Touchbacks         5-44         6-1-0           PUNTS Number and Average         5-51.4         3-50.0           Had Blocked         0         0           FGS - PATS Had Blocked         0         0           Net Punting Average         30.6         41.0           TOTAL RETURN YARDAGE (Not Including Kickoffs)         33         90           No. and Yards Punt Returns         3-27         3-84           No. and Yards kickoff Returns         5-116         1-28           No. and Yards kickoff Returns         5-116         1-28           No. and Yards Interception Returns         2-6         1-6           FUMBLES Number and Yards         11-93         6-58           FUMBLES Number and Yards         11-93         6-59           FUMBLES Number and Yards         2         3           Rushing         2         3           Punt Returns         2         3           Passing         2         3           Punt Returns         2-2         3-3           Kicking Made-Attempts         2-2	Times thrown - yards lost attempting to pass	1-6	1-10
Avg gain per pass play (inc.# thrown passing)         6.5         6.4           KICKOFFS Number-In End Zone-Touchbacks         5-4-4         6-1-0           PUNTS Number and Average         5-51.4         3-50.0           Had Blocked         0         0           FGs - PAT's Had Blocked         0         0           Net Punting Average         30.6         41.0           Net Punting Average         30.6         41.0           TOTAL RETURN YARDAGE (Not Including Kickoffs)         33         9.0           No. and Yards Punt Returns         3-27         3-84           No. and Yards Kickoff Returns         5-116         1-28           No. and Yards Interception Returns         5-116         1-28           PENALTIES Number and Yards         11-93         6-59           FUMBLES Number and Lost         10-9         0-0           TOUCHDOWNS         2         3           Rushing         2         3           Passing         2         3           Punt Returns         2-2         3-3           EXTRA POINTS Made-Attempts         2-2         3-3           Kicking Made-Attempts         2-2         2-3-67%         2-2-100%           GOAL TO GO EFFICIENCY         2-3	Gross yards passing	202	254
KICKOFFS Number-in End Zone-Touchbacks         5-44         6-1-0           PUNTS Number and Average         5-51.4         3-50.0           Had Blocked         0         0           FGS - PATs Had Blocked         0-0         0           Net Punting Average         30.6         41.0           TOTAL RETURN YARDAGE (Not Including Kickoffs)         33         90           No. and Yards Punt Returns         3-27         3-8-4           No. and Yards Kickoff Returns         5-116         1-28           No. and Yards Interception Returns         2-6         1-6           PENALTIES Number and Yards         11-93         6-59           FUMBLES Number and Lost         0-0         0-0           TOUCHDOWNS         2         3           Rushing         2         0           Passing         2         0           Punt Returns         2         3-3           EXTRA POINTS Made-Attempts         2-2         3-3           Kicking Made-Attempts         2-2         3-3           FIED GOALS Made-Attempts         2-2         3-3           RED ZONE EFFICIENCY         2-3-67         2-2-100%           GOAL TO GO EFFICIENCY         2-3-67         2-2-100% <t< td=""><td>PASS ATTEMPTS-COMPLETIONS-HAD INTERCEPTED</td><td>29-13-1</td><td>37-25-2</td></t<>	PASS ATTEMPTS-COMPLETIONS-HAD INTERCEPTED	29-13-1	37-25-2
PUNTS Number and Average         551.4         350.0           Had Blocked         0         0           FGs - PATS Had Blocked         0-0         0           Net Punting Average         30.6         41.0           TOTAL RETURN YARDAGE (Not Including Kickoffs)         33         90           No. and Yards Punt Returns         3-27         3-84           No. and Yards Kickoff Returns         5-116         1-28           No. and Yards Interception Returns         2-6         6-16           PENALTIES Number and Yards         11-93         6-55           FUMBLES Number and Lost         0-0         0-0           TOUCHDOWNS         2         3           Rushing         0         0         2           Passing         0         0         2           Punt Returns         2         3-3           Kicking Made-Attempts         2-2         3-3           Kicking Made-Attempts         2-2         2-3           RED ZONE EFFICIENCY         2-3-67%         2-2-100%           GOAL TO GO EFFICIENCY         2-3-67%         1-1-100%           SAFETIES         2-3	Avg gain per pass play (inc.# thrown passing)	6.5	6.4
Had Blocked         0         0           FGs - PATs Had Blocked         0.0         0-0-0           Net Punting Average         30.6         41.0           TOTAL RETURN YARDAGE (Not Including Kickoffs)         33         90           No. and Yards Punt Returns         3-27         3-84           No. and Yards Kickoff Returns         5-116         1-28           No. and Yards Interception Returns         2-6         1-6           PENALTIES Number and Yards         11-93         6-59           FUMBLES Number and Lost         0         0-0           TOUCHDOWNS         2         3           Rushing         2         3           Punt Returns         2         3           EXTRA POINTS Made-Attempts         2-2         3-3           Kicking Made-Attempts         2-2         3-3           Kicking Made-Attempts         2-2         3-3           FIELD GOALS Made-Attempts         2-2         3-3           RED ZONE EFFICIENCY         2-3-67%         2-2-100%           SAFETIES         3         1-1-100%           FINAL SCORE         2-3-67%         2-2-100%	KICKOFFS Number-In End Zone-Touchbacks	5-4-4	6-1-0
FGS - PATS Had Blocked         00-0           Net Punting Average         30.6         41.0           TOTAL RETURN YARDAGE (Not Including Kickoffs)         33.2         90.0           No. and Yards Punt Returns         3-27         3-84           No. and Yards Kickoff Returns         5-116         1-28           No. and Yards Interception Returns         2-6         1-6           PENALTIES Number and Yards         11-93         6-59           FUMBLES Number and Lost         0         0         0-0           TOUCHDOWNS         2         3         3           Rushing         2         3         3           Punt Returns         0         1         3           Punt Returns         2         3-3         3           Kicking Made-Attempts         2-2         3-3           Kicking Made-Attempts         2-2         3-3           FIELD GOALS Made-Attempts         2-2         2-3-67           RED ZONE EFFICIENCY         2-3-67         2-2-100           SAFETIES         3-0         1-1-100           SAFETIES         3-0         3-1-1-100           PUNCTURE TOWN         3-2-2-100         3-2-2-100           PUNCTURE TOWN         3-2-2-10	PUNTS Number and Average	5-51.4	3-50.0
Net Punting Average         30.6         41.0           TOTAL RETURN YARDAGE (Not Including Kickoffs)         33         90           No. and Yards Punt Returns         3-27         3-84           No. and Yards Kickoff Returns         5-116         1-28           No. and Yards Interception Returns         2-6         1-6           PENALTIES Number and Yards         11-93         6-59           FUMBLES Number and Lost         0         0           TOUCHDOWNS         2         3           Rushing         2         0           Passing         0         2           Punt Returns         0         1           EXTRA POINTS Made-Attempts         2-2         3-3           Kicking Made-Attempts         2-2         3-3           FIELD GOALS Made-Attempts         2-2         2-3           RED ZONE EFFICIENCY         2-3-67%         2-2-100%           GOAL TO GO EFFICIENCY         2-3-67%         1-1-100%           SAFETIES         0         0           FINAL SCORE         20         2-3	Had Blocked	0	0
TOTAL RETURN YARDAGE (Not Including Kickoffs)         33         98           No. and Yards Punt Returns         3-27         3-84           No. and Yards Kickoff Returns         5-116         1-28           No. and Yards Interception Returns         2-6         1-6           PENALTIES Number and Yards         11-93         6-59           FUMBLES Number and Lost         0-0         0-0           TOUCHDOWNS         2         3           Rushing         2         0           Passing         0         2           Punt Returns         0         1           EXTRA POINTS Made-Attempts         2-2         3-3           Kicking Made-Attempts         2-2         3-3           FIELD GOALS Made-Attempts         2-2         2-3           RED ZONE EFFICIENCY         2-3-67%         2-2-100%           GOAL TO GO EFFICIENCY         2-3-67%         1-1-100%           SAFETIES         0         0           FINAL SCORE         20         2-3-67%	FGs - PATs Had Blocked	0-0	0-0
No. and Yards Punt Returns       3-27       3-84         No. and Yards Kickoff Returns       5-116       1-28         No. and Yards Interception Returns       2-6       1-6         PENALTIES Number and Yards       11-93       6-59         FUMBLES Number and Lost       0-0       0-0         TOUCHDOWNS       2       3         Rushing       2       0         Passing       0       1         Punt Returns       0       1         EXTRA POINTS Made-Attempts       2-2       3-3         Kicking Made-Attempts       2-2       3-3         FIELD GOALS Made-Attempts       2-2       2-3         RED ZONE EFFICIENCY       2-3-67%       2-2-100%         GOAL TO GO EFFICIENCY       2-3-67%       1-1-100%         SAFETIES       0       0         FINAL SCORE       20       0	Net Punting Average	30.6	41.0
No. and Yards Kickoff Returns       5-116       1-28         No. and Yards Interception Returns       2-6       1-6         PENALTIES Number and Yards       11-93       6-59         FUMBLES Number and Lost       0-0       0-0         TOUCHDOWNS       2       3         Rushing       2       0         Passing       0       1         Punt Returns       0       1         EXTRA POINTS Made-Attempts       2-2       3-3         Kicking Made-Attempts       2-2       2-3         FIELD GOALS Made-Attempts       2-2       2-3         RED ZONE EFFICIENCY       2-3-67%       2-2-100%         GOAL TO GO EFFICIENCY       2-3-67%       1-1-100%         SAFETIES       0       0         FINAL SCORE       20       2-2	TOTAL RETURN YARDAGE (Not Including Kickoffs)	33	90
No. and Yards Interception Returns         2-6         1-6           PENALTIES Number and Yards         11-93         6-59           FUMBLES Number and Lost         0-0         0-0           TOUCHDOWNS         2         3           Rushing         2         0           Passing         0         2           Punt Returns         0         1           EXTRA POINTS Made-Attempts         2-2         3-3           Kicking Made-Attempts         2-2         3-3           FIELD GOALS Made-Attempts         2-2         3-3           RED ZONE EFFICIENCY         2-3-67%         2-2-100%           GOAL TO GO EFFICIENCY         2-3-67%         1-1-100%           SAFETIES         0         0           FINAL SCORE         20         2-3-67%	No. and Yards Punt Returns	3-27	3-84
PENALTIES Number and Yards         11-93         6-59           FUMBLES Number and Lost         0-0         0-0           TOUCHDOWNS         2         3           Rushing         2         0           Passing         0         2           Punt Returns         0         1           EXTRA POINTS Made-Attempts         2-2         3-3           Kicking Made-Attempts         2-2         3-3           FIELD GOALS Made-Attempts         2-2         2-3           RED ZONE EFFICIENCY         2-3-67%         2-2-100%           SAFETIES         0         0           FINAL SCORE         20         2-3-67%         2-3-67%	No. and Yards Kickoff Returns	5-116	1-28
FUMBLES Number and Lost         0-0         0-0           TOUCHDOWNS         2         3           Rushing         2         0           Passing         0         2           Punt Returns         0         1           EXTRA POINTS Made-Attempts         2-2         3-3           Kicking Made-Attempts         2-2         3-3           FIELD GOALS Made-Attempts         2-2         2-3-67%         2-2-100%           GOAL TO GO EFFICIENCY         2-3-67%         1-1-100%           SAFETIES         0         0           FINAL SCORE         20         2-2	No. and Yards Interception Returns	2-6	1-6
TOUCHDOWNS       2       3         Rushing       2       0         Passing       0       2         Punt Returns       0       1         EXTRA POINTS Made-Attempts       2-2       3-3         Kicking Made-Attempts       2-2       3-3         FIELD GOALS Made-Attempts       2-2       2-3         RED ZONE EFFICIENCY       2-3-67%       2-2-100%         GOAL TO GO EFFICIENCY       2-3-67%       1-1-100%         SAFETIES       0       0         FINAL SCORE       20       27	PENALTIES Number and Yards	11-93	6-59
Rushing       2       0         Passing       0       2         Punt Returns       0       1         EXTRA POINTS Made-Attempts       2-2       3-3         Kicking Made-Attempts       2-2       3-3         FIELD GOALS Made-Attempts       2-2       2-3         RED ZONE EFFICIENCY       2-3-67%       2-2-100%         GOAL TO GO EFFICIENCY       2-3-67%       1-1-100%         SAFETIES       0       0         FINAL SCORE       20       27	FUMBLES Number and Lost	0-0	0-0
Passing         0         2           Punt Returns         0         1           EXTRA POINTS Made-Attempts         2-2         3-3           Kicking Made-Attempts         2-2         3-3           FIELD GOALS Made-Attempts         2-2         2-3           RED ZONE EFFICIENCY         2-3-67%         2-2-100%           GOAL TO GO EFFICIENCY         2-3-67%         1-1-100%           SAFETIES         0         0           FINAL SCORE         20         27	TOUCHDOWNS	2	3
Punt Returns         0         1           EXTRA POINTS Made-Attempts         2-2         3-3           Kicking Made-Attempts         2-2         3-3           FIELD GOALS Made-Attempts         2-2         2-3           RED ZONE EFFICIENCY         2-3-67%         2-2-100%           GOAL TO GO EFFICIENCY         2-3-67%         1-1-100%           SAFETIES         0         0           FINAL SCORE         20         27	Rushing	2	0
EXTRA POINTS Made-Attempts       2-2       3-3         Kicking Made-Attempts       2-2       3-3         FIELD GOALS Made-Attempts       2-2       2-3         RED ZONE EFFICIENCY       2-3-67%       2-2-100%         GOAL TO GO EFFICIENCY       2-3-67%       1-1-100%         SAFETIES       0       0         FINAL SCORE       20       27	Passing	0	2
Kicking Made-Attempts         2-2         3-3           FIELD GOALS Made-Attempts         2-2         2-3           RED ZONE EFFICIENCY         2-3-67%         2-2-100%           GOAL TO GO EFFICIENCY         2-3-67%         1-1-100%           SAFETIES         0         0           FINAL SCORE         20         27	Punt Returns	0	1
FIELD GOALS Made-Attempts         2-2         2-3           RED ZONE EFFICIENCY         2-3-67%         2-2-100%           GOAL TO GO EFFICIENCY         2-3-67%         1-1-100%           SAFETIES         0         0           FINAL SCORE         20         27	EXTRA POINTS Made-Attempts	2-2	3-3
RED ZONE EFFICIENCY         2-3-67%         2-2-100%           GOAL TO GO EFFICIENCY         2-3-67%         1-1-100%           SAFETIES         0         0           FINAL SCORE         20         27	Kicking Made-Attempts	2-2	3-3
GOAL TO GO EFFICIENCY         2-3-67%         1-1-100%           SAFETIES         0         0           FINAL SCORE         20         27	FIELD GOALS Made-Attempts	2-2	2-3
SAFETIES         0         0           FINAL SCORE         20         27	RED ZONE EFFICIENCY	2-3-67%	2-2-100%
FINAL SCORE 20 27	GOAL TO GO EFFICIENCY	2-3-67%	1-1-100%
	SAFETIES	0	0
TIME OF POSSESSION         31:42         28:18	FINAL SCORE	20	27
	TIME OF POSSESSION	31:42	28:18

## Final Individual Statistics

	Ten	nesse	e Tita	ans							Нс	oustor	า Texa	ans			
RUSHING			ATT	YDS	AVG	LG	TD	RUSH	HING				ATT	YDS	AVG	LG	TD
D.Murray			25	95	3.8	14	2	L.Mille	er				19	82	4.3	14	0
M.Mariota			4	20	5.0	ç	0	A.Blue	<b>,</b>				3	19	6.3	17	0
D.Henry			3	9	3.0	$\epsilon$	0	B.Osw	/eiler				1	14	14.0	14	0
								J.Pros	ch				1	0	0.0	0	0
Total			32	124	3.9	14	2	Total					24	115	4.8	17	0
PASSING	ATT	CMP	YDS	SK/YD	TD L	G IN	RT	PASS	ING		ATT	CMP	YDS	SK/YD	TD I	.G IN	RT
M.Mariota	29	13	202	1/6	0	60 1	54.1	B.Osw	/eiler		37	25	254	1/10	2	45 2	82.5
Total	29	13	202	1/6	0	60 1	54.1	Total			37	25	254	1/10	2	45 2	82.5
PASS RECEIVING		TAR	REC	YDS	AVG	LG	TD.	PASS	RECE	IVING		TAR	REC	YDS	AVG	LG	TD
A.Johnson		5	3	33	11.0	20	0	W.Full	ler			9	7	81	11.6	28	1
R.Matthews		2	2	82	41.0	60	0	J.Stroi	ng			6	5	31	6.2	9	0
D.Walker		8	2	34	17.0	24	0	C.Fied	lorowic	Z		5	4	48	12.0	18	1
D.Murray		2	2	24	12.0	14	0	R.Griff	fin			5	3	54	18.0	45	0
T.Sharpe		7	2	15	7.5	10	0	L.Mille	er			3	3	26	8.7	11	0
K.Wright		3	2	14	7.0	11	0	J.Pros	ch			1	1	6	6.0	6	0
A.Fasano		1	0	0	0.0	(	0	D.Hop	kins			6	1	4	4.0	4	0
								A.Blue	;			1	1	4	4.0	4	0
Total		28	13	202	15.5	60	0	Total				36	25	254	10.2	45	2
INTERCEPTIONS			NO	YDS	AVG	LG	TD	INTE	RCEP1	TIONS			NO	YDS	AVG	LG	TD
J.McCourty			1	6	6.0	6	0	Q.Den	nps				1	6	6.0	6	0
P.Cox			1	0	0.0	C	0										
Total			2	6	3.0	6	0	Total					1	6	6.0	6	0
PUNTING	NO	YDS	AVG	NET	TB	IN20		PUNT			NO	YDS	AVG	NET	TB	IN20	LG
B.Kern	5	257	51.4	30.6	1	1		S.Lech	nler		3	150	50.0	41.0	0	1	58
Total	5	257	51.4	30.6	1	1	71	Total			3	150	50.0	41.0	0	1	58
PUNT RETURNS		NO	YDS	AVG	FC	LG		PUNT		JRNS		NO	YDS	AVG	FC	LG	TD
M.Mariani		3	27	9.0	0	17	0	T.Ervi				2	17	8.5	1	16	0
								W.Full				1	67	67.0	0	67	1
								_	CHBAC	K]		1	0	0.0	0	0	0
Total		3	27	9.0	0	17	0	Total				3	84	28.0	1	67	1
KICKOFF RETURNS		NO	YDS	AVG	FC	LG				ETURNS		NO	YDS	AVG	FC	LG	TD
M.Mariani		4	99	24.8	0	33	0	T.Ervi	n			1	28	28.0	0	28	0
A.Andrews		1	17	17.0	0	17	0	[TOUC	CHBAC	K]		4	0	0.0	0	0	0
[OUT OF BOUNDS]		1	0	0.0	0	C	0										
Total		5	116	23.2	0	33	0	Total				1	28	28.0	0	28	0
Tennessee T	itans																
FUMBLES ————————————————————————————————————					LOS		WN-REC			FORCED	OPF	P-REC	YDS	TD	OUT-		
Total				0		0	0	0	0	0		0	0	0		0	
Houston Tex FUMBLES	ans			ELIN A	LOS	т ^	WN-REC	VD6	TD	FORCED	ODE	P-REC	YDS	TD	OUT-	DUC	
Total				FUIVI 0		0	VVIN-REC		0 0	FURCED 0	UPF	0 - REC	1DS 0	ر 0	001-	0 BD2	
ισιαι				U		U	U	U	U	U		U	U	U		U	

Play By Play

First Quarter

10/2/2016

TEN wins the coin toss and elects to defer. HST elects to Receive, and TEN elects to defend the north goal.

R.Succop kicks 65 yards from TEN 35 to end zone, Touchback	k.
respector kieks of juras from TER 55 to the Zone, Touchout	ı.

Houston Texans at 15:00
-------------------------

1-10-HST 25	(15:00) B.Osweiler pass short middle to L.Miller to HST 30 for 5 yards (A.Woods).	
2-5-HST 30	(14:27) (Shotgun) B.Osweiler pass short right to W.Fuller to HST 44 for 14 yards (R.Johnson).	P1
<u>1-10-HST 44</u>	(14:00) L.Miller right end to HST 49 for 5 yards (J.Casey).	
2-5-HST 49	(13:24) B.Osweiler pass short right to L.Miller to TEN 40 for 11 yards (S.Spence; P.Cox).	P2
1-10-TEN 40	(12:45) L.Miller right end to TEN 34 for 6 yards (K.Klug, B.Orakpo).	
2-4-TEN 34	(12:03) B.Osweiler pass incomplete deep right to W.Fuller.	
3-4-TEN 34	(11:56) (Shotgun) B.Osweiler pass short right to W.Fuller to TEN 27 for 7 yards (P.Cox, D.Stafford) [S.Spence].	P3
1-10-TEN 27	(11:17) L.Miller right end to TEN 14 for 13 yards (R.Johnson).	R4
1-10-TEN 14	(10:37) B.Osweiler pass short right to C.Fiedorowicz for 14 yards, TOUCHDOWN.	P5

#### TEN 0 HST 7, 9 plays, 75 yards, 4:29 drive, 4:29 elapsed

N.Novak kicks 64 yards from HST 35 to TEN 1. M.Mariani to TEN 20 for 19 yards (J.Prosch, K.Mumphery).

N.Novak extra point is GOOD, Center-J.Weeks, Holder-S.Lechler.

#### Tennessee Titans at 10:31, (1st play from scrimmage 10:24)

1-10-TEN 20	(10:24) (Shotgun) M.Mariota pass short right to T.Sharpe pushed ob at TEN 25 for 5 yards (J.Joseph).
2-5-TEN 25	(9:55) (Shotgun) D.Murray right guard to TEN 27 for 2 yards (J.Joseph, B.Cushing).
3-3-TEN 27	(9:10) (Shotgun) D.Murray left guard to TEN 29 for 2 yards (B.McKinney).
4-1-TEN 29	(8:31) B.Kern punts 71 yards to end zone. Center-B.Brinkley, Touchback. (The Punt Hangtime Was 4.19 seconds.)

#### **Houston Texans at 8:21**

1-10-HST 20	(8:21) (Shotgun) B.Osweiler pass short middle to J.Strong to HST 25 for 5 yards (A.Williamson).	
2-5-HST 25	(7:51) L.Miller left tackle to HST 25 for no gain (A.Woods; B.Orakpo).	
3-5-HST 25	(7:22) (Shotgun) B.Osweiler pass short right to C.Fiedorowicz to HST 31 for 6 yards (D.Stafford).	P6
	PENALTY on TEN-D.Stafford, Horse Collar Tackle, 15 yards, enforced at HST 31.	X7
<u>1-10-HST 46</u>	(6:54) B.Osweiler pass deep left to R.Griffin to TEN 9 for 45 yards (J.McCourty).	P8
<u>1-9-TEN 9</u>	(6:20) L.Miller left end pushed ob at TEN 5 for 4 yards (A.Williamson).	
2-5-TEN 5	(5:38) (Shotgun) B.Osweiler pass short middle to W.Fuller for 5 yards, TOUCHDOWN.	P9
	N.Novak extra point is GOOD, Center-J.Weeks, Holder-S.Lechler.	

#### TEN 0 HST 14, 6 plays, 80 yards, 1 penalty, 2:47 drive, 9:26 elapsed

N.Novak kicks 62 yards from HST 35 to TEN 3. M.Mariani to TEN 28 for 25 yards (A.Dent).

#### $Tennessee\ Titans\ at\ 5{:}34, (1st\ play\ from\ scrimmage\ 5{:}26)$

4-5-HST 30	(2:40) R.Succop 48 yard field goal is GOOD, Center-B.Brinkley, Holder-B.Kern.	
3-5-HST 30	(2:46) (Shotgun) M.Mariota pass incomplete short right to D.Walker [J.Clowney].	
2-10-HST 35	(3:27) D.Murray left tackle to HST 30 for 5 yards (C.Covington).	
<u>1-10-HST 35</u>	(3:32) (Shotgun) M.Mariota pass incomplete short left to D.Walker.	
1-10-TEN 41	(4:16) (Shotgun) M.Mariota pass deep right to D.Walker to HST 35 for 24 yards (A.Hal).	P2
2-7-TEN 31	(4:56) D.Murray left end to TEN 41 for 10 yards (K.Jackson).	R1
1-10-TEN 28	(5:26) D.Murray right guard to TEN 31 for 3 yards (J.Simon; B.McKinney).	

#### TEN 3 HST 14, 7 plays, 42 yards, 2:58 drive, 12:24 elapsed

R.Succop kicks 65 yards from TEN 35 to end zone, Touchback.

#### **Houston Texans at 2:36**

1-10-HST 25 (2:36) B.Osweiler sacked at HST 15 for -10 yards (B.Orakpo).	
2-20-HST 15 (1:53) (Shotgun) B.Osweiler pass short middle to C.Fiedorowicz to HST 25 for 10 yards (A.Williamson).	
3-10-HST 25 (1:15) (Shotgun) B.Osweiler pass short left to W.Fuller to TEN 47 for 28 yards (K.Klug).	P10
1-10-TEN 47 (:36) L.Miller left end to TEN 42 for 5 yards (J.McCourty; D.Bass).	
PENALTY on HST-C.Clark, Offensive Holding, 10 yards, enforced at TEN 47 - No Play.	
1-20-HST 43 (:10) B.Osweiler pass short right to L.Miller pushed ob at TEN 47 for 10 yards (A.Williamson).	

END OF QUARTER		Time	F	irst D	owns		<b>Efficiencies</b>		
	Score	Poss	R	P	$\mathbf{X}$	T	3 Down	4 Down	
Tennessee Titans	3	5:08	1	1	0	2	0/2	0/0	
<b>Houston Texans</b>	14	9:52	1	8	1	10	3/3	0/0	

**Second Quarter** Play By Play 10/2/2016 Houston Texans continued. 2-10-TEN 47 (15:00) B.Osweiler pass deep middle to W.Fuller to TEN 27 for 20 yards (P.Cox, R.Johnson). P11 1-10-TEN 27 (14:31) L.Miller right end to TEN 30 for -3 yards (W.Woodyard). 2-13-TEN 30 (13:56) (Shotgun) B.Osweiler pass incomplete short right to C.Fiedorowicz. 3-13-TEN 30 (13:52) B.Osweiler pass incomplete short middle [D.Morgan]. PENALTY on HST-B.Osweiler, Intentional Grounding, 10 yards, enforced at TEN 30. 4-23-TEN 40 (13:47) (Punt formation) PENALTY on TEN, Defensive 12 On-field, 5 yards, enforced at TEN 40 - No Play. 4-18-TEN 35 (13:47) N.Novak 53 yard field goal is GOOD, Center-J.Weeks, Holder-S.Lechler. TEN 3 HST 17, 9 plays, 40 yards, 1 penalty, 3:54 drive, 1:18 elapsed N.Novak kicks 60 yards from HST 35 to TEN 5. A.Andrews to TEN 22 for 17 yards (B.Peters; M.Bullough). Tennessee Titans at 13:42, (1st play from scrimmage 13:37) 1-10-TEN 22 (13:37) D.Murray right guard to TEN 24 for 2 yards (D.Still, W.Mercilus). 2-8-TEN 24 (13:00) (Shotgun) M.Mariota pass deep left to R.Matthews to HST 16 for 60 yards (K.Jackson). P3 1-10-HST 16 (12:13) D.Murray up the middle pushed ob at HST 2 for 14 yards (A.Hal). R4 1-2-HST 2 (11:32) M.Mariota pass incomplete short middle. 2-2-HST 2 (11:26) (Shotgun) D.Murray up the middle for 2 yards, TOUCHDOWN. R5 PENALTY on TEN-B. Jones, Taunting, 15 yards, enforced between downs. R.Succop extra point is GOOD, Center-B.Brinkley, Holder-B.Kern. TEN 10 HST 17, 5 plays, 78 yards, 2:21 drive, 3:39 elapsed R.Succop kicks 62 yards from TEN 35 to HST 3. T.Ervin to HST 31 for 28 yards (L.Sims). Houston Texans at 11:21, (1st play from scrimmage 11:14) 1-10-HST 31 (11:14) A.Blue up the middle to HST 48 for 17 yards (R.Johnson; A.Blackson). R12 1-10-HST 48 (10:34) B.Osweiler pass incomplete short right to D.Hopkins (B.Orakpo). (The Ball was pitched back to the Quarterback for a Pass.) 2-10-HST 48 (10:28) (Shotgun) B.Osweiler pass short left to C.Fiedorowicz to TEN 34 for 18 yards (D.Stafford). P13 1-10-TEN 34 (9:51) A.Blue left guard to TEN 34 for no gain (A.Williamson, K.Klug). (9:17) (Shotgun) B.Osweiler pass short left to A.Blue pushed ob at TEN 30 for 4 yards (D.Bass). 2-10-TEN 34 3-6-TEN 30 (8:34) (Shotgun) B.Osweiler pass incomplete short right to J.Strong. 4-6-TEN 30 (8:29) N.Novak 48 yard field goal is No Good, Wide Right, Center-J.Weeks, Holder-S.Lechler. HST-C.Fiedorowicz was injured during the play. His return is Questionable. Tennessee Titans at 8:25 1-10-TEN 38 (8:25) M.Mariota scrambles right end pushed ob at TEN 47 for 9 yards (B.McKinney). 2-1-TEN 47 (7:49) D.Henry left end to TEN 49 for 2 yards (W.Mercilus). R6 (7:06) M.Mariota pass deep left intended for D.Walker INTERCEPTED by Q.Demps at HST 35. Q.Demps to HST 41 for 6 yards (D.Walker). 1-10-TEN 49 **Houston Texans at 6:55** (6:55) B.Osweiler pass short left intended for D.Hopkins INTERCEPTED by J.McCourty at HST 45. J.McCourty to HST 39 for 6 yards 1-10-HST 41 Tennessee Titans at 6:44 1-10-HST 39 (6:44) D.Murray right tackle to HST 32 for 7 yards (B.McKinney). 2-3-HST 32 (6:12) D.Murray up the middle to HST 30 for 2 yards (D.Still, J.Simon). 3-1-HST 30 (5:28) (Shotgun) M.Mariota right end to HST 27 for 3 yards (A.Hal). HST-A.Hal was injured during the play. His return is Questionable. **R**7 (4:48) (Shotgun) M.Mariota pass incomplete deep middle to T.Sharpe (K.Jackson). 1-10-HST 27 2-10-HST 27 (4:41) (Shotgun) D.Henry up the middle to HST 21 for 6 yards (B.Cushing). 3-4-HST 21 (4:01) (Shotgun) M.Mariota pass short left to D.Murray to HST 7 for 14 yards (A.Bouye; B.McKinney). P8 1-7-HST 7 (3:17) M.Mariota pass incomplete short right to T.Sharpe. 2-7-HST 7 (3:10) D.Murray left tackle to HST 1 for 6 yards (V.Wilfork; J.Simon). 3-1-HST 1 (2:32) D.Murray left tackle for 1 yard, TOUCHDOWN. R9 R.Succop extra point is GOOD, Center-B.Brinkley, Holder-B.Kern. TEN 17 HST 17, 9 plays, 39 yards, 4:16 drive, 12:32 elapsed R.Succop kicks 65 yards from TEN 35 to end zone, Touchback. **Houston Texans at 2:28** 

2-1-HST 34 (2:07) (Shotgun) L.Miller up the middle to HST 38 for 4 yards (A.Williamson, K.Klug).

(2:28) (Shotgun) B.Osweiler pass short left to J.Strong to HST 34 for 9 yards (D.Stafford, S.Spence).

1-10-HST 25

#### Two-Minute Warning

Т	nnoccoo Titone of 1	1.15
	4-4-HST 44	(1:25) S.Lechler punts 45 yards to TEN 11, Center-J.Weeks. M.Mariani to TEN 12 for 1 yard (C.James). (The Punt Hangtime Was 4.84 seconds.)
	3-4-HST 44	(1:30) (Shotgun) B.Osweiler pass incomplete short right to W.Fuller.
	2-10-HST 38	(1:55) (Shotgun) L.Miller up the middle to HST 44 for 6 yards (R.Johnson; A.Williamson).
	<u>1-10-HST 38</u>	(2:00) (Shotgun) B.Osweiler pass incomplete short right to R.Griffin (R.Johnson).

#### Tennessee Titans at 1:15

1-10-TEN 12	(1:15) (Shotgun) M.Mariota pass short right to K.Wright to TEN 15 for 3 yards (K.Jackson).
	Timeout #1 by HST at 01:09.
2-7-TEN 15	(1:09) (Shotgun) M.Mariota pass incomplete short right to T.Sharpe.
3-7-TEN 15	(1:05) (Shotgun) M.Mariota pass incomplete short left to D.Walker (A.Bouye).
4-7-TEN 15	(:58) B.Kern punts 55 yards to HST 30, Center-B.Brinkley. T.Ervin pushed ob at HST 46 for 16 yards (A.Wallace).
	PENALTY on TEN-A.Blake, Offensive Holding, 10 yards, enforced at HST 46.

# Houston Texans at 0:46

2-10-TEN 44	(:42) (Shotgun) B.Osweiler pass short left to R.Griffin to TEN 38 for 6 yards (B.McCain).
	Timeout #2 by HST at 00:35.
3-4-TEN 38	(:35) (Shotgun) B.Osweiler pass short right to R.Griffin to TEN 35 for 3 yards (P.Cox; D.Stafford) [J.Casey].
	Timeout #3 by HST at 00:15.
4-1-TEN 35	(:15) (Field Goal formation) PENALTY on HST-J. Weeks, Delay of Game, 5 yards, enforced at TEN 35 - No Play.
	Timeout #1 by TEN at 00:15.
4-6-TEN 40	(:15) (Shotgun) B.Osweiler pass incomplete short right to D.Hopkins (P.Cox).
	PENALTY on TEN-P.Cox, Defensive Pass Interference, 13 yards, enforced at TEN 40 - No Play.
1-10-TEN 27	(:11) N.Novak 45 yard field goal is GOOD, Center-J.Weeks, Holder-S.Lechler.

#### TEN 17 HST 20, 4 plays, 17 yards, 1 penalty, 0:39 drive, 14:53 elapsed

N.Novak kicks 48 yards from HST 35 to TEN 17, out of bounds.

#### Tennessee Titans at 0:07

1-10-TEN 40 (:07) (Shotgun) M.Mariota scrambles up the middle to TEN 46 for 6 yards (W.Mercilus).

(:46) (Shotgun) B.Osweiler pass incomplete deep right to R.Griffin.

END OF QUARTER		Time	F	irst D	owns		Efficiencies		
	Score	Poss	R	P	$\mathbf{X}$	T	3 Down	4 Down	
Tennessee Titans	17	8:43	5	2	0	7	3/4	0/0	
Houston Texans	20	6:17	2	2	1	5	0/4	0/0	

X15

# First Half Summary

										sun											
		PEI	RIOD S	CORES								TIME	OF PO	SSESS	ION						
Titans				14 = 17					Γitans				13:51								
Texans			14	6 = 20	0			-	Гехапs				16:09	)							
Team	Qtr	Time I	Dlay De	ecrint	ion (Ext	ra Doi	int)	(Driv		ng Play V	/S							\/	isitor	ш,	ome
Texans	1		-	-							ck) (0	75 4.20	2)					V	0	110	7
Texans	1				14 yd. pa: pass from								7)						0		14
Titans	1				d. Field G				IOVAK K	ick) (0-	50, 2.2	+/)							3		14
Texans	2				. Field Go														3		17
Titans	2			-	run (R.S	-			3 2.21	١									10		17
Titans	2				run (R.S														17		17
Texans	2				. Field Go				,,										17		20
													Te	nnesse	ee Titan			Hou	ıston T	Гехаі	ns
TOTAL FIRST	T DOWNS															9				1	15
First Dov	wns Rushir	ng-Passir	g-by P	enalty											6 - 3 -	0			3 -	10 -	2
THIRD DOWN	N EFFICIEN	NCY													3-6-509	6			3-	7-43	%
TOTAL NET Y	YARDS														18	8				26	62
Total Off	fensive Pla	ays													3	0				3	38
NET YARDS I	RUSHING														8	2				5	52
NET YARDS I	PASSING														10	6				21	10
Gross Ya	ards Passii	ng													10	6				22	20
Times th	rown-yard	s lost atte	mpting	to pass	S										0-	0				1-1	10
Pass Attempt	ts-Comple	etions-Ha	d Inter	cepted											13 - 5 -	1			27 -	18 -	1
Punts-Number	er and Ave	erage													2 - 6	3				1 - 4	45
	mber and	Yards													5 - 5	8				3 - 2	25
Penalties-Nui															0 -	0				0 -	_
Penalties-Nur Fumbles-Nur		Lost																			. 0
	nber and L	Lost												2	-2-1009	6			2-2	-100	
Fumbles-Nun	mber and L iciency	Lost												2	-2-1009 TEN 3					-100 IST 3	%
Fumbles-Nun Red Zone Eff	mber and L iciency		nnesse	e Titaı	ns											2	S				%
Fumbles-Nun Red Zone Eff	mber and L iciency		nesse	ee Titai ATT	ns YDS	AVG	<b>.</b>	LG	TD	RUS	HING				TEN 3	2	S YDS	AVG	Н		% 32
Fumbles-Nun Red Zone Eff Average Drive	mber and L iciency		nesse			AVG		LG 14	TD 2	RUS L.Mill					TEN 3	2 Texan:		AVC	H	IST 3	% 32 TE
Fumbles-Num Red Zone Eff Average Drive RUSHING	mber and L iciency		nnesse	ATT	YDS		7				ler				TEN 3	2 Texan: ATT	YDS		H	LG	% 32 
Fumbles-Num Red Zone Efff Average Drive RUSHING D.Murray	mber and L iciency		nnesse	ATT 12	YDS 56	4.7	7	14	2	L.Mill	ler				TEN 3	2 Texan: ATT 8	YDS 35	4.4	H	LG 13	% 32 
Fumbles-Num Red Zone Eff Average Drive  RUSHING  D.Murray  M.Mariota	mber and L iciency		nnesse	ATT 12 3	YDS 56 18	4.7 6.0	7	14 9	2	L.Mill	ler ie				TEN 3	2 Texan: ATT 8	YDS 35	4.4	; ;	LG 13	% 32 TE
RUSHING D.Murray M.Mariota D.Henry	mber and L iciency		nnesse	ATT  12  3  2  17	YDS 56 18 8	4.7 6.0 4.0 4.8	7	14 9 6 14	2 0 0	L.Mill A.Blu Total	ler ie				TEN 3	2 Texan: ATT 8 2	YDS 35 17	4.4 8.5 5.2	; ;	LG 13 17	% 32 TE
RUSHING D.Murray M.Mariota D.Henry Total	mber and L iciency	Te		ATT  12  3  2  17	YDS 56 18 8 82	4.7 6.0 4.0 4.8	7 ) )	14 9 6 14	2 0 0 2	L.Mill A.Blu Total	ler ie			Но	TEN 3	2 Texan: ATT 8 2	YDS 35 17 52	4.4 8.5 5.2	H	LG 13 17 17	% 32 TE ( ( ( R1
RUSHING D.Murray M.Mariota D.Henry Total PASSING	mber and L iciency	Tel	СМР	ATT  12 3 2 17  YDS	YDS 56 18 8 82 SK/YD	4.7 6.0 4.0 4.8	7 ) ) } LG	14 9 6 14 IN	2 0 0 2 RT	L.Mill A.Blu Total	er ie SING weiler			Ho	TEN 3	ATT  8 2  10  YDS	YDS 35 17 52 SK/YD	4.4 8.5 5.2 TD	H S S S LG I	LG 13 17 17 N	% 32 TE ( ( R1
Red Zone Effi Average Drive RUSHING D.Murray M.Mariota D.Henry Total PASSING M.Mariota	mber and L iciency e Start	ATT 13	CMP 5	ATT  12  3  2  17  YDS  106	YDS 56 18 8 82 SK/YD 0/0	4.7 6.0 4.0 4.8 TD	7 0 3 LG 60 60	14 9 6 14 IN	2 0 0 2 RT 36.1	L.Mill A.Blu Total PAS: B.Os Total	er ie SING weiler	EIVING		Ho ATT 27	TEN 3  uston  CMP	2 Texan: ATT 8 2 10 YDS 220	YDS 35 17 52 SK/YD 1/10	4.4 8.5 5.2 TD	H	LG 13 17 17 N	% 332 ( ( RT 100.8
Rushing D.Murray M.Mariota D.Henry Total PASSING M.Mariota Total	mber and L iciency e Start	ATT 13	CMP 5 5	ATT  12  3  2  17  YDS  106  106	YDS 56 18 8 82 SK/YD 0/0 0/0	4.7 6.0 4.0 4.8 TD 0	7 ) ) ) LG 60 60	14 9 6 14 IN 1	2 0 2 RT 36.1 36.1	L.Mill A.Blu Total PAS: B.Os Total	er sING weiler s REC			Ho ATT 27	CMP  18	2 Texan: ATT 8 2 10 YDS 220 220	YDS 35 17 52 SK/YD 1/10 1/10	4.4 8.5 5.2 TD 2	H  5  LG I  45  45	LG 13 17 17 N 1	% 332 ( ( ( R1 100.8
Red Zone Effi Average Drive RUSHING D.Murray M.Mariota D.Henry Total PASSING M.Mariota Total	mber and L iciency e Start	ATT 13	CMP 5 5	ATT  12  3  2  17  YDS  106  106  REC	YDS 56 18 8 82 SK/YD 0/0 0/0 YDS	4.7 6.0 4.0 4.8 TD 0 0	7 ) ) 3 LG 60 60	14 9 6 14 IN 1 1 LG	2 0 2 RT 36.1 36.1	L.Milli A.Blu Total PAS: B.Os' Total PAS: W.Fu	er sING weiler s REC	EIVING		Ho ATT 27	CMP 18 18 TAR	2 Texan:  ATT  8 2 10 YDS 220 220 REC	YDS 35 17 52 SK/YD 1/10 1/10 YDS	4.4 8.5 5.2 TD 2 2	H	LG 13 17 17 N 1 1 1 LG	TE ( ( R 100.8 TE
RUSHING D.Murray M.Mariota D.Henry Total PASSING M.Mariota Total PASS RECEI R.Matthews	mber and L iciency e Start	ATT 13	CMP 5 5 TAR 1	ATT  12 3 2 17  YDS  106 106  REC	YDS 56 18 8 82 SK/YD 0/0 0/0 YDS 60	4.7 6.0 4.8 TD 0 0 AVG	77	14 9 6 14 IN 1 1 LG 60	2 0 0 2 RT 36.1 36.1 TD	L.Milli A.Blu Total PAS: B.Os' Total PAS: W.Fu	SING weiler S REC	EIVING		Ho ATT 27	CMP 18 18 TAR 7	2 Texan:  ATT  8 2 10 YDS 220 220 REC 5	YDS 35 17 52 SK/YD 1/10 1/10 YDS 74	4.4 8.5 5.2 TD 2 2 AVG	H  6  1  6  1  1  1  45  45  6  1  1  1  1  1  1  1  1  1  1  1  1	LG 13 17 17 N 1 1 1 LG 28	TE ( ( R 1 100.8 TE
Red Zone Effi Average Drive RUSHING D.Murray M.Mariota D.Henry Total PASSING M.Mariota Total PASS RECEI R.Matthews D.Walker	mber and L iciency e Start	ATT 13	CMP 5 5 TAR 1 5	ATT  12 3 2 17  YDS  106 106 REC 1 1	YDS  56 18 8 82  SK/YD  0/0 0/0  YDS  60 24	4.7 6.0 4.8 TD 0 0 AVG	LG 60 60	14 9 6 14 IN 1 1 LG 60 24	2 0 0 2 RT 36.1 36.1 TD 0	L.Milli A.Blu Total PAS: B.Os: Total PAS: W.Fu C.Fie	SING weiler S REC iller dorow	EIVING		Ho ATT 27	CMP 18 18 TAR 7 5	2 Texan:  ATT  8 2 10 YDS 220 220 REC 5 4	YDS 35 17 52 SK/YD 1/10 1/10 YDS 74 48	4.4 8.5 5.2 TD 2 2 AVG	H  G  LG I  45  45  63  93  945	LG 13 17 17 N 1 1 1 LG 28 18	TE ((
Red Zone Effi Average Drive RUSHING D.Murray M.Mariota D.Henry Total PASSING M.Mariota Total PASS RECEI R.Matthews D.Walker D.Murray	mber and L iciency e Start	ATT 13	CMP 5 5 TAR 1 5 1	ATT  12 3 2 17  YDS  106 106  REC  1 1 1	YDS  56 18 8 82  SK/YD  0/0 0/0  YDS  60 24 14	4.7 6.0 4.8 TD 0 0 AVG 60.0 24.0	LG 60 60 0)	14 9 6 14 IN 1 1 LG 60 24 14	2 0 0 2 RT 36.1 36.1 TD 0 0	L.Milli A.Blu Total PAS: B.Os: Total PAS: W.Fu C.Fie R.Gri	SING weiler S REC iller dorow ffin	EIVING		Ho ATT 27	CMP  18 18  TAR  7 5 5	2 Texan: ATT 8 2 10 YDS 220 220 REC 5 4 3	YDS 35 17 52 SK/YD 1/10 1/10 YDS 74 48 54	4.2 8.5 5.2 TD 2 2 AVG 14.8 12.0 18.0	H  5  LG I  45  45  3 )	LG 13 17 17 N 1 1 1 LG 28 18 45	**************************************
Rushing D.Murray M.Mariota D.Henry Total PASSING M.Mariota Total PASS RECEI R.Matthews D.Walker D.Murray T.Sharpe	mber and L iciency e Start	ATT 13	CMP 5 5 TAR 1 5 1 4	ATT  12 3 2 17  YDS  106 106  REC  1 1 1	YDS  56 18 8 82  SK/YD  0/0 0/0  YDS  60 24 14 5	4.7 6.0 4.8 TD 0 0 AVG 60.0 24.0 14.0 5.0	LG 60 60 0)	14 9 6 14 IN 1 1 1 LG 60 24 14 5	2 0 0 2 RT 36.1 36.1 TD 0 0	L.Milli A.Blu Total PASS Total PASS W.Fu C.Fie R.Gri L.Milli	SING weiler S REC iller dorow ffin	EIVING		Ho ATT 27	CMP  18 18  TAR  7 5 3	2 Texan: ATT 8 2 10 YDS 220 220 REC 5 4 3 3	YDS 35 17 52 SK/YD 1/10 1/10 YDS 74 48 54 26	4.4 8.5 5.2 TD 2 2 AVC 14.8 12.0 8.7	H 45 45 45 6 1	LG 13 17 17 N 1 1 1 LG 28 18 45 11	## TEC
Rushing D.Murray M.Mariota D.Henry Total PASSING M.Mariota Total PASS RECEI R.Matthews D.Walker D.Murray T.Sharpe	mber and L iciency e Start	ATT 13	CMP 5 5 TAR 1 5 1 4	ATT  12 3 2 17  YDS  106 106  REC  1 1 1	YDS  56 18 8 82  SK/YD  0/0 0/0  YDS  60 24 14 5	4.7 6.0 4.8 TD 0 0 AVG 60.0 24.0 14.0 5.0	LG 60 60 0)	14 9 6 14 IN 1 1 1 LG 60 24 14 5	2 0 0 2 RT 36.1 36.1 TD 0 0	L.Mill A.Blu Total PAS: Total PAS: W.Fu C.Fie R.Gri L.Mill J.Stra	SING weiler S REC iller dorow ffin	EIVING		Ho ATT 27	TEN 3  uston  18  18  TAR  7  5  3  3  3	2 Texan: ATT  8 2 10 YDS 220 220 REC 5 4 3 3 2	YDS 35 17 52 SK/YD 1/10 1/10 YDS 74 48 54 26 14	4.4 8.5 5.2 TD 2 2 AVG 14.8 12.0 18.0 8.7	H 45 45 45 6 1	LG 13 17 17 N 1 1 1 LG 28 18 45 11 9	%
Rushing D.Murray M.Mariota D.Henry Total PASSING M.Mariota Total PASS RECEI R.Matthews D.Walker D.Murray T.Sharpe	mber and L iciency e Start	ATT 13	CMP 5 5 TAR 1 5 1 4	ATT  12 3 2 17  YDS  106 106  REC  1 1 1	YDS  56 18 8 82  SK/YD  0/0 0/0  YDS  60 24 14 5	4.7 6.0 4.8 TD 0 0 AVG 60.0 24.0 14.0 5.0	60 60 60	14 9 6 14 IN 1 1 1 LG 60 24 14 5	2 0 0 2 RT 36.1 36.1 TD 0 0	L.Mill A.Blu Total PAS: Total PAS: W.Fu C.Fie R.Gri L.Mill J.Stra	SING weiler SREC iller dorow ffin ler	EIVING		Ho ATT 27	TEN 3  uston  18  18  TAR  7  5  3  3  1	2 Texan:  ATT  8 2 10 YDS 220 220 REC 5 4 3 3 2 1	YDS 35 17 52 SK/YD 1/10 1/10 YDS 74 48 54 26 14 4	4.4 8.5 5.2 TD 2 2 AVG 14.8 12.0 18.0 8.7 7.0 4.0	H	LG 13 17 17 N 1 1 LG 28 18 45 11 9 4	## TEC
Rushing D.Murray M.Mariota D.Henry Total PASSING M.Mariota Total PASS RECEI R.Matthews D.Walker D.Murray T.Sharpe K.Wright	mber and L iiciency e Start	ATT 13	CMP 5 5 TAR 1 5 1 4 1	ATT  12 3 2 17  YDS  106 106  REC 1 1 1 1 1	YDS 56 18 8 82 SK/YD 0/0 0/0 YDS 60 24 14 5 3	4.7 6.0 4.8 TD 0 0 AVG 60.0 24.0 14.0 3.0	17 (1) (1) (1) (1) (1) (1) (1) (1) (1) (1)	14 9 6 14 IN 1 1 1 LG 60 24 14 5 3	2 0 0 2 RT 36.1 36.1 TD 0 0 0	L.Mill A.Blu Total PAS: B.Os' Total PAS: W.Fu C.Fie R.Gri L.Mill J.Stro A.Blu D.Ho	SING weiler SREC iller dorow ffin ler	EIVING	ò	ATT 27 27	TEN 3  uston  18  18  TAR  7  5  5  3  3  1  2	2 Texan: ATT 8 2 10 YDS 220 220 REC 5 4 3 3 2 1 0	YDS  35 17 52  SK/YD 1/10 1/10  YDS 74 48 54 26 14 4 0	4.4 8.5 5.2 TD 2 2 AVG 14.8 12.0 4.0 0.0 12.2	H	LG 13 17 17 N 1 1 LG 28 18 45 11 9 4 0	% 332  TE ( (  (  R 100.8 100.8 ( ( ( ( ( ( ( ( ( ( ( ( ( ( ( ( ( ( (
Rushing D.Murray M.Mariota D.Henry Total  PASSING M.Mariota Total  PASS RECEI R.Matthews D.Walker D.Murray T.Sharpe K.Wright	mber and L iiciency e Start	ATT 13	CMP 5 5 TAR 1 5 1 4 1	ATT  12 3 2 17  YDS  106 106  REC  1 1 1 5	YDS  56 18 8 82  SK/YD 0/0 0/0 YDS 60 24 14 5 3 106  Regul	4.7 6.0 4.8 TD 0 0 AVG 60.0 24.0 14.0 3.0	17 (7 (7 (7 (7 (7 (7 (7 (7 (7 (7 (7 (7 (7	14 9 6 14 IN 1 1 1 LG 60 24 14 5 3	2 0 0 2 RT 36.1 36.1 TD 0 0 0 0	L.Mill A.Blu Total PAS: B.Os' Total PAS: W.Fu C.Fie R.Gri L.Mill J.Stro A.Blu D.Ho	SING weiler S REC iller dorow ffin ler ong ie pkins	EIVING	ò	ATT 27 27	CMP 18 18 7 5 3 3 1 2 26	2 Texan: ATT 8 2 10 YDS 220 220 REC 5 4 3 3 2 1 0	YDS  35 17 52  SK/YD 1/10 1/10  YDS 74 48 54 26 14 4 0	4.4 8.5 5.2 TD 2 2 AVC 14.8 12.0 18.0 8.7 7.0 4.0 0.0 12.2	H	LG 13 17 17 N 1 1 1 LG 28 45 11 9 4 0 45	TEC ( ( ( ( ( ( ( ( ( ( ( ( ( ( ( ( ( ( (
Rushing D.Murray M.Mariota D.Henry Total  PASSING M.Mariota Total  PASS RECEI R.Matthews D.Walker D.Murray T.Sharpe K.Wright	mber and L iiciency e Start	Tel  ATT  13  13	CMP 5 5 TAR 1 5 1 4 1 12	ATT  12 3 2 17  YDS  106 106  REC  1 1 1 5	YDS  56 18 8 82  SK/YD 0/0 0/0 YDS 60 24 14 5 3 106  Regul	4.7 6.0 4.8 TD 0 0 AVG 60.0 24.0 14.0 3.0	17 (7 (7 (7 (7 (7 (7 (7 (7 (7 (7 (7 (7 (7	14 9 6 14 IN 1 1 LG 60 24 14 5 3 60 Sive F	2 0 0 2 RT 36.1 36.1 TD 0 0 0 0	L.Milli A.Blu Total B.Os Total PASS W.Fu C.Fie R.Gri L.Mill J.Stro A.Blu D.Ho	SING weiler S REC iller dorow ffin ler ong ie pkins	EIVING ricz	Spo	ATT 27 27 AST	CMP 18 18 7 5 3 3 1 2 26	2 Texan: ATT 8 2 10 YDS 220 220 REC 5 4 3 3 2 1 0 18	YDS  35 17 52  SK/YD 1/10 1/10  YDS  74 48 54 26 14 4 0 220	4.4 8.5 5.2 TD 2 2 AVC 14.8 12.0 18.0 8.7 7.0 4.0 0.0 12.2	H  G  LG I  45  45  0)  1)  1)  1)  1)  1)  1)	LG 13 17 17 N 1 1 1 LG 28 45 11 9 4 0 45	*** TEC ( ) ( ) ( ) ( ) ( ) ( ) ( ) ( ) ( ) (
Fumbles-Num Red Zone Effi Average Drive  RUSHING D.Murray M.Mariota D.Henry Total  PASSING M.Mariota Total  PASS RECEI R.Matthews D.Walker D.Murray T.Sharpe K.Wright  Total  Tennessee T	mber and L iiciency e Start	ATT 13 13	CMP 5 5 TAR 1 5 1 4 1 12	ATT  12 3 2 17  YDS  106 106  REC  1 1 1 5	YDS  56 18 8 82  SK/YD 0/0 0/0 YDS 60 24 14 5 3 106  Regu	4.7 6.0 4.8 TD 0 0 AVG 60.0 24.0 14.0 5.0 3.0	LG 60 60 00 00 00 00 00 00 00 00 00 00 00	14 9 6 14 IN 1 1 LG 60 24 14 5 3 60 sive F 6 TFL	2 0 0 2 RT 36.1 TD 0 0 0 0	L.Mill A.Blu Total PAS: B.Os' Total PAS: W.Fu C.Fie R.Gri L.Mill J.Stro A.Blu D.Ho Total	SING weiler SREC iller dorow ffin ler ong le pkins	ricz FR 0 0	Sp. TKL	ATT 27 27 AST	TEN 3  Juston  18  18  TAR  7  5  3  3  1  2  26  Teams	2 Texan:  ATT  8 2 10 YDS 220 220 REC 5 4 3 3 2 1 0 18	YDS  35 17 52  SK/YD 1/10 1/10  YDS 74 48 54 26 14 4 0 220	4.4 8.5 5.2 TD 2 2 AVG 14.8 12.0 4.0 0.0 12.2 N	H  6  LG I  45  45  9  10  10  11  15  15  15  15  16  17  17  17  17  18  18  18  18  18  18	LG 13 17 17 N 1 1 LG 28 18 45 11 9 4 0 45	% 332  TE (() (100.8 100.8 (() (() (() (() (() (() (() (() (() ((
Fumbles-Num Red Zone Effi Average Drive  RUSHING D.Murray M.Mariota D.Henry Total  PASSING M.Mariota Total  PASS RECEI R.Matthews D.Walker D.Murray T.Sharpe K.Wright  Total  Tennessee T  A.Williamson	mber and L iiciency e Start	Te ATT 13 13	CMP 5 5 TAR 1 5 1 4 1 12 AST 6	ATT  12 3 2 17 YDS 106 106 REC 1 1 1 5	YDS  56 18 8 82  SK/YD 0/0 0/0 YDS 60 24 14 5 3  106  Regu	4.7 6.0 4.8 TD 0 0 AVG 60.0 24.0 5.0 3.0 21.2 Iar De	77 (1) (1) (1) (1) (1) (1) (1) (1) (1) (1)	14 9 6 14 IN 1 1 LG 60 24 14 5 3 60 Sive F LD D D D	2 0 0 2 RT 36.1 36.1 TD 0 0 0 0	L.Mill A.Blu Total PAS: B.Os' Total PAS: W.Fu C.Fie R.Gri L.Mill J.Stru A.Blu D.Ho Total	SING weiler SREC iller dorow ffin ler ong le pkins	EIVING	Spo TKL 0	ATT 27 27 AST	TEN 3  Juston  18  18  TAR  7  5  3  1  2  26  Feams  FF  0  0	2 Texan:  ATT  8 2 10 YDS 220 220 REC 5 4 3 3 2 1 0 18  FR 0	YDS  35 17 52  SK/YD 1/10 1/10  YDS 74 48 54 26 14 4 0 220  BL Tk 0	4.4 8.5 5.2 TD 2 2 AVG 14.8 12.0 4.0 0.0 12.2 M	H  5  LG I  45  45  3  ) ) ) ) ST F	LG 13 17 17 N 1 1 1 LG 28 18 45 11 9 4 0 45 FF 0	TE ( ( ( ( ( ( ( ( ( ( ( ( ( ( ( ( ( ( (
Fumbles-Num Red Zone Effi Average Drivi  RUSHING D.Murray M.Mariota D.Henry Total  PASSING M.Mariota Total  PASS RECEI R.Matthews D.Walker D.Murray T.Sharpe K.Wright  Total  Tennessee T  A.Williamson D.Stafford	mber and L iiciency e Start	Te ATT 13 13	CMP 5 5 TAR 1 5 1 4 1 12 - AST 6 3 2	ATT  12 3 2 17  YDS  106 106  REC 1 1 1 5  CON 1	YDS  56 18 8 82  SK/YD 0/0 0/0 YDS 60 24 14 5 3  106  Regul	4.7 6.0 4.8 TD 0 0 AVG 60.0 24.0 14.0 5.0 3.0 21.2 Iar De 6K / 0	77 (1) (1) (1) (1) (1) (1) (1) (1) (1) (1)	14 9 6 14 IN 1 1 1 LG 60 24 14 5 3 60 Sive F 60 D D D D D D D D D D D D D D D D D D	2 0 0 2 RT 36.1 36.1 TD 0 0 0 0	L.Mill A.Blu Total PAS: B.Os' Total PAS: W.Fu C.Fie R.Gri L.Mill J.Stro A.Blu D.Ho Total	SING weiler SREC iller dorow ffin ler ong le pkins	FR 0 0 0 0 0	Sp.  TKL  0	ATT 27 27 AST	TEN 3  uston  18  18  TAR  7  5  3  1  2  26  Teams  FF  0  0  0	2 Texan:  ATT  8 2 10 YDS 220 220 REC 5 4 3 3 2 1 0 18  FR 0 0	YDS  35 17 52  SK/YD 1/10 1/10  YDS 74 48 54 26 14 4 0 220  BL Tk 0 0	4.4 8.5 5.2 TD 2 2 AVG 14.8 12.0 18.0 6.0 12.2 N	H  5  LG I  45  45  6  7  1)  1)  2  1isc  ST F  0  0	LG 13 17 17 N 1 1 1 1 LG 28 18 45 11 9 4 0 45 FF 0 0	TE ( ( ( ( ( ( ( ( ( ( ( ( ( ( ( ( ( ( (

# First Half Summary

Houston Texans			R	Regular	Defens	ive Pla	ays					S	special <sup>-</sup>	Team	าร			Misc		
	TKL	AST	COMB	SK	/ YDS	TFL	QH	ΙN	PD	FF	FR	TKL	AST	FF	FR	BL	TKL	AST	FF	FR
B.McKinney	3	2	5	0	0	0	0	0	0	0	0	0	0	0	0	0	0	0	0	0
A.Hal	3	0	3	0	0	0	0	0	0	0	0	0	0	0	0	0	0	0	0	0
K.Jackson	3	0	3	0	0	0	0	0	1	0	0	0	0	0	0	0	0	0	0	0
W.Mercilus	2	1	3	0	0	0	0	0	0	0	0	0	0	0	0	0	0	0	0	0
Total	11	3	14	0	0	0	0	0	1	0	0	0	0	0	0	0	0	0	0	0

Play By Play Third Quarter 10/2/2016

TEN elects to Receive, and HST elects to defend the South goal.

N.Novak kicks 65 yards from HST 35 to TEN 0. M.Mariani to TEN 33 for 33 yards (K.Johnson, A.Bouye).

Tennessee	Titans at	15:00.	(1st)	olav from	scrimmage	14:51)

Г		TEN 20 HST 20, 13 plays, 59 yards, 1 penalty, 7:56 drive, 7:56 elapsed	]
	4-8-HST 8	(7:07) R.Succop 26 yard field goal is GOOD, Center-B.Brinkley, Holder-B.Kern.	
	3-8-HST 8	(7:11) (Shotgun) M.Mariota pass incomplete short right to D.Walker (A.Bouye).	
	2-9-HST 9	(7:56) D.Murray right guard to HST 8 for 1 yard (W.Mercilus).	
	<u>1-10-HST 10</u>	(8:38) D.Murray right guard to HST 9 for 1 yard (D.Reader; D.Still).	
	3-6-HST 30	(9:18) (Shotgun) M.Mariota pass deep middle to A.Johnson to HST 10 for 20 yards (Q.Demps).	P12
		Timeout #1 by TEN at 09:18.	
	2-10-HST 34	(10:01) D.Murray right end to HST 30 for 4 yards (Q.Demps).	
	1-10-HST 34	Penalty on TEN, Illegal Formation, offsetting, enforced at HST 34 - No Play.  Penalty on HST-J.Clowney, Neutral Zone Infraction, offsetting.  (10:06) (Shotgun) M.Mariota pass incomplete deep right to K.Wright.	
	1-10-HST 34	(10:13) M.Mariota pass incomplete short right to D.Walker.	
	3-9-TEN 44	(11:00) (Shotgun) M.Mariota pass deep middle to R.Matthews to HST 34 for 22 yards (K.Johnson) [A.Smith].	P11
	3-4-TEN 49	(11:20) (Shotgun) PENALTY on TEN-Q.Spain, False Start, 5 yards, enforced at TEN 49 - No Play.	
	2-8-TEN 45	(12:05) D.Murray up the middle to TEN 49 for 4 yards (A.Hal; V.Wilfork).	
	1-15-TEN 38	(12:39) (Shotgun) M.Mariota pass short middle to A.Johnson to TEN 45 for 7 yards (Q.Demps).	
		PENALTY on HST-J.Clowney, Defensive Offside, 5 yards, enforced at TEN 33 - No Play.	
	1-20-TEN 33	(12:56) M.Mariota pass short left to T.Sharpe to TEN 38 for 5 yards (K.Jackson).	
		PENALTY on TEN-B.Jones, Offensive Holding, 10 yards, enforced at TEN 43 - No Play.	
	1-10-TEN 43	(13:03) (Shotgun) M.Mariota pass incomplete short right to A.Johnson.	
	3-1-TEN 42	(13:43) D.Murray left end to TEN 43 for 1 yard (W.Mercilus).	R10
	2-4-TEN 39	(14:19) D.Murray left end to TEN 42 for 3 yards (W.Mercilus; Q.Demps). TEN-J.Conklin was injured during the play. His return is Probable.	
	1-10-TEN 33	(14:51) (Shotgun) M.Mariota pass short right to A.Johnson pushed ob at TEN 39 for 6 yards (J.Joseph).	
-		12000) (130 pm) 11 om serminge 1102)	

R.Succop kicks 65 yards from TEN 35 to end zone, Touchback.

#### Houston Texans at 7:04

1-10-HST 25

2-4-HST 31	(6:37) B.Osweiler pass short right to J.Prosch to HST 37 for 6 yards (W.Woodyard, J.McCourty).	P16
<u>1-10-HST 37</u>	(6:14) L.Miller left tackle to HST 41 for 4 yards (A.Williamson).	
2-6-HST 41	(5:38) (Shotgun) B.Osweiler pass short left to W.Fuller to HST 47 for 6 yards (K.Byard).	P17
<u>1-10-HST 47</u>	(4:55) L.Miller right guard pushed ob at TEN 42 for 11 yards (D.Stafford).	R18
1-10-TEN 42	(4:26) L.Miller right guard to TEN 44 for -2 yards (R.Johnson).	
2-12-TEN 44	(3:51) (Shotgun) B.Osweiler pass deep right intended for D.Hopkins INTERCEPTED by P.Cox at TEN 22. P.Cox to TEN 22 for no gain (D.Hopkins).	
Tennessee Titans at	3:44	
1-10-TEN 22	(3:44) (Shotgun) M.Mariota sacked at TEN 16 for -6 yards (J.Clowney).	
2-16-TEN 16	(2:59) (Shotgun) D.Henry up the middle to TEN 17 for 1 yard (V.Wilfork).	
3-15-TEN 17	(2:16) (Shotgun) PENALTY on TEN-J.Kline, False Start, 5 yards, enforced at TEN 17 - No Play.	

(1:12) B.Kern punts 45 yards to HST 33, Center-B.Brinkley. W.Fuller for 67 yards, TOUCHDOWN. (The Punt Hangtime Was 3.65

(7:04) L.Miller up the middle to HST 31 for 6 yards (R.Johnson). HST-J.Allen was injured during the play. His return is Probable.

#### seconds.) Houston Texans at 0:56

3-20-TEN 12

4-10-TEN 22

N.Novak extra point is GOOD, Center-J.Weeks, Holder-S.Lechler.

(1:51) (Shotgun) M.Mariota pass short right to D.Walker to TEN 22 for 10 yards (J.Clowney).

#### TEN 20 HST 27, 0 plays, 67 yards, 0:00 drive, 14:04 elapsed

N.Novak kicks 64 yards from HST 35 to TEN 1. M.Mariani to TEN 23 for 22 yards (B.Peters, C.Moore).

#### Tennessee Titans at 0:56, (1st play from scrimmage 0:50)

1-10-TEN 23	(:50) D.Murray up the middle to TEN 25 for 2 yards (B.Cushing).
2-8-TEN 25	(·15) D Murray right tackle to TEN 30 for 5 yards (B McKinney)

END OF QUARTER		Time	F	irst D	owns		<b>Efficiencies</b>			
	Score	Poss	R	P	$\mathbf{X}$	T	3 Down	4 Down		
Tennessee Titans	20	11:40	1	2	0	3	3/5	0/0		
<b>Houston Texans</b>	27	3:20	1	2	0	3	0/0	0/0		

	Tennessee Titans vs Houston Texans at NRG Stadium	
Play By Play	Fourth Quarter	10/2/2016
Tennessee Titans co	ontinued.	
3-3-TEN 30	(15:00) (Shotgun) M.Mariota scrambles right end to TEN 32 for 2 yards (B.McKinney). Tennessee challenged the short of the line to gain ruling, and the play was Upheld. The ruling on the field stands. (Timeout #2.)	
4-1-TEN 32	(14:19) B.Kern punts 46 yards to HST 22, Center-B.Brinkley. T.Ervin to HST 23 for 1 yard (A.Blake).	
Houston Texans at		
1-10-HST 23	(14:10) PENALTY on HST-J.Allen, False Start, 5 yards, enforced at HST 23 - No Play.	
1-15-HST 18	(14:10) (Shotgun) B.Osweiler pass short middle to J.Strong to HST 26 for 8 yards (W.Woodyard; A.Williamson) [J.Casey].	
2-7-HST 26	(13:33) (Shotgun) B.Osweiler pass short right to J.Strong to HST 29 for 3 yards (A.Williamson).	
3-4-HST 29	(12:52) (Shotgun) B.Osweiler pass incomplete short left to D.Hopkins (P.Cox).	
4-4-HST 29	(12:46) S.Lechler punts 47 yards to TEN 24, Center-J.Weeks. M.Mariani to TEN 33 for 9 yards (J.Weeks, E.Pleasant).	
Tennessee Titans a	t 12:35	
1-10-TEN 33	(12:35) D.Murray right end to TEN 39 for 6 yards (B.Cushing).	
2-4-TEN 39	(11:59) D.Murray left end to TEN 35 for -4 yards (W.Mercilus).	
3-8-TEN 35	(11:17) (Shotgun) M.Mariota pass incomplete deep right to K.Wright.	
	PENALTY on HST-C.James, Defensive Pass Interference, 24 yards, enforced at TEN 35 - No Play.	X13
<u>1-10-HST 41</u>	(11:10) (Shotgun) M.Mariota pass incomplete short left to T.Sharpe.	
	PENALTY on TEN-T.Lewan, Offensive Holding, 10 yards, enforced at HST 41 - No Play.	
1-20-TEN 49	(11:05) (Shotgun) D.Murray right tackle to HST 49 for 2 yards (J.Joseph, B.McKinney).	
2-18-HST 49	(10:24) (Shotgun) M.Mariota pass incomplete short left to T.Sharpe (A.Bouye).	
3-18-HST 49	(10:19) (Shotgun) M.Mariota pass incomplete deep left to T.Sharpe (A.Hal) [W.Mercilus].	
4-18-HST 49	(10:12) B.Kern punts 40 yards to HST 9, Center-B.Brinkley, fair catch by T.Ervin.	
<b>Houston Texans at</b>	10:05	
1-10-HST 9	(10:05) L.Miller up the middle to HST 15 for 6 yards (J.Casey).	
2-4-HST 15	(9:35) L.Miller up the middle to HST 17 for 2 yards (R.Johnson).	
3-2-HST 17	(8:57) (Shotgun) B.Osweiler pass short right to D.Hopkins to HST 21 for 4 yards (P.Cox) [J.Casey].	P19
<u>1-10-HST 21</u>	(8:19) L.Miller up the middle to HST 35 for 14 yards (D.Stafford).	R20
<u>1-10-HST 35</u>	(7:35) L.Miller up the middle to HST 35 for no gain (W.Woodyard).	
2-10-HST 35	(6:57) B.Osweiler pass incomplete short right to D.Hopkins (J.Casey).	
3-10-HST 35	(6:52) (Shotgun) B.Osweiler scrambles right end to HST 49 for 14 yards (J.McCourty).	R21
<u>1-10-HST 49</u>	(6:04) A.Blue up the middle to TEN 49 for 2 yards (D.Jones; B.Orakpo).	
2-8-TEN 49	(5:25) (Shotgun) B.Osweiler pass short middle to W.Fuller to TEN 48 for 1 yard (S.Spence).	
3-7-TEN 48	(4:44) (Shotgun) B.Osweiler pass short left to J.Strong pushed ob at TEN 42 for 6 yards (J.McCourty).	
4-1-TEN 42	(4:38) J.Prosch up the middle to TEN 42 for no gain (D.Bass).	
Tennessee Titans a	t 4:34	
1-10-TEN 42	(4:34) D.Murray left tackle to HST 48 for 10 yards (J.Joseph). HST-J.Joseph was injured during the play. His return is Probable.	R14
1-10-HST 48	(3:57) (Shotgun) M.Mariota pass incomplete deep middle to D.Walker.	
2-10-HST 48	(3:51) (Shotgun) PENALTY on TEN-J.Conklin, False Start, 5 yards, enforced at HST 48 - No Play.	
2-15-TEN 47	(3:51) (Shotgun) M.Mariota pass short middle to T.Sharpe to HST 43 for 10 yards (B.McKinney).	
3-5-HST 43	(3:11) (Shotgun) M.Mariota pass short right to K.Wright to HST 32 for 11 yards (A.Bouye).	P15
1-10-HST 32	(2:40) D.Murray left tackle to HST 28 for 4 yards (Q.Demps).	
2-6-HST 28	(2:02) (Shotgun) M.Mariota pass incomplete deep right to A.Fasano (A.Hal).	
Two-Minute Warnin		
3-6-HST 28	(1:56) (Shotgun) M.Mariota pass incomplete short middle to A.Johnson (J.Joseph).	
4-6-HST 28	(1:52) (Shotgun) M.Mariota pass incomplete short middle to A.Johnson.	
Houston Texans at		
1-10-HST 28	(1:47) L.Miller right tackle to HST 29 for 1 yard (D.Jones, K.Klug).	
1 10-1131 20	Timeout #3 by TEN at 01:42.	
2-9-HST 29	(1:42) L.Miller right end to HST 32 for 3 yards (D.Jones, A.Williamson).	
3-6-HST 32	(:58) L.Miller right tackle to HST 34 for 2 yards (A.Williamson).  Timeout #1 by HST at 00:14.	
4-4-HST 34	(:14) S.Lechler punts 58 yards to TEN 8, Center-J.Weeks. M.Mariani pushed ob at TEN 25 for 17 yards (A.Blue).	

#### Tennessee Titans at 0:04

1-10-TEN 25

(:04) (Shotgun) M.Mariota pass short right to D.Murray to TEN 35 for 10 yards. D.Murray pass incomplete short right to A.Johnson.

 $PENALTY\ on\ TEN-D. Murray,\ Illegal\ Forward\ Pass,\ 0\ yards,\ enforced\ at\ TEN\ 35.$ 

END OF QUARTER		Time	F	irst D	owns		<b>Efficiencies</b>			
	Score	Poss	R	P	$\mathbf{X}$	T	3 Down	4 Down		
Tennessee Titans	20	6:11	1	2	1	4	1/4	0/1		
Houston Texans	27	8:49	2	1	0	3	2/5	0/1		

P16

## Final Defensive Statistics

Tennessee Titans			R	egular	Defens	ive Pla	ays					S	pecial <sup>-</sup>	Team	ıs			Misc		
	TKL	AST	COMB	SK	/ YDS	TFL	Q	IN	PD	FF	FR	TKL	AST	FF	FR	BL	TKL	AST	FF	FR
A.Williamson	9	3	12	0	0	0	0	0	0	0	0	0	0	0	0	0	0	0	0	0
R.Johnson	5	3	8	0	0	1	0	0	1	0	0	0	0	0	0	0	0	0	0	0
D.Stafford	5	2	7	0	0	0	0	0	0	0	0	0	0	0	0	0	0	0	0	0
P.Cox	3	2	5	0	0	0	0	1	2	0	0	0	0	0	0	0	0	0	0	0
K.Klug	2	3	5	0	0	0	0	0	0	0	0	0	0	0	0	0	0	0	0	0
J.McCourty	3	1	4	0	0	0	0	1	1	0	0	0	0	0	0	0	0	0	0	0
W.Woodyard	3	1	4	0	0	1	0	0	0	0	0	0	0	0	0	0	0	0	0	0
B.Orakpo	1	3	4	1	10	1	1	0	1	0	0	0	0	0	0	0	0	0	0	0
D.Jones	2	1	3	0	0	0	0	0	0	0	0	0	0	0	0	0	0	0	0	0
S.Spence	1	2	3	0	0	0	1	0	0	0	0	0	0	0	0	0	0	0	0	0
J.Casey	2	0	2	0	0	0	3	0	1	0	0	0	0	0	0	0	0	0	0	0
D.Bass	2	0	2	0	0	0	0	0	0	0	0	0	0	0	0	0	0	0	0	0
A.Woods	1	1	2	0	0	0	0	0	0	0	0	0	0	0	0	0	0	0	0	0
B.McCain	1	0	1	0	0	0	0	0	0	0	0	0	0	0	0	0	0	0	0	0
K.Byard	1	0	1	0	0	0	0	0	0	0	0	0	0	0	0	0	0	0	0	0
A.Blackson	0	1	1	0	0	0	0	0	0	0	0	0	0	0	0	0	0	0	0	0
D.Morgan	0	0	0	0	0	0	1	0	0	0	0	0	0	0	0	0	0	0	0	0
L.Sims	0	0	0	0	0	0	0	0	0	0	0	1	0	0	0	0	0	0	0	0
A.Wallace	0	0	0	0	0	0	0	0	0	0	0	1	0	0	0	0	0	0	0	0
A.Blake	0	0	0	0	0	0	0	0	0	0	0	1	0	0	0	0	0	0	0	0
D.Walker	0	0	0	0	0	0	0	0	0	0	0	0	0	0	0	0	1	0	0	0
Total	41	23	64	1	10	3	6	2	6	0	0	3	0	0	0	0	1	0	0	0

TKL = Tackle AST = Assist COMB = Combined QH=QB Hit IN = Interception PD = Pass Defense FF = Forced Fumble FR = Fumble Recovery

## Final Defensive Statistics

Houston Texans			R	egular	Defens	ive Pla	ays					S	pecial <sup>-</sup>	Team	ns			Misc		
	TKL	AST	COMB	SK	/ YDS	TFL	QH	IN	PD	FF	FR	TKL	AST	FF	FR	BL	TKL	AST	FF	FR
B.McKinney	6	3	9	0	0	0	0	0	0	0	0	0	0	0	0	0	0	0	0	0
W.Mercilus	5	2	7	0	0	1	1	0	0	0	0	0	0	0	0	0	0	0	0	0
J.Joseph	5	0	5	0	0	0	0	0	1	0	0	0	0	0	0	0	0	0	0	0
Q.Demps	4	1	5	0	0	0	0	1	1	0	0	0	0	0	0	0	0	0	0	0
A.Hal	3	1	4	0	0	0	0	0	2	0	0	0	0	0	0	0	0	0	0	0
B.Cushing	3	1	4	0	0	0	0	0	0	0	0	0	0	0	0	0	0	0	0	0
K.Jackson	3	0	3	0	0	0	0	0	1	0	0	0	0	0	0	0	0	0	0	0
D.Still	2	1	3	0	0	0	0	0	0	0	0	0	0	0	0	0	0	0	0	0
V.Wilfork	1	2	3	0	0	0	0	0	0	0	0	0	0	0	0	0	0	0	0	0
J.Simon	0	3	3	0	0	0	0	0	0	0	0	0	0	0	0	0	0	0	0	0
J.Clowney	2	0	2	1	6	1	2	0	0	0	0	0	0	0	0	0	0	0	0	0
A.Bouye	1	1	2	0	0	0	0	0	3	0	0	0	1	0	0	0	0	0	0	0
K.Johnson	1	0	1	0	0	0	0	0	0	0	0	1	0	0	0	0	0	0	0	0
C.Covington	1	0	1	0	0	0	0	0	0	0	0	0	0	0	0	0	0	0	0	0
D.Reader	0	1	1	0	0	0	0	0	0	0	0	0	0	0	0	0	0	0	0	0
A.Smith	0	0	0	0	0	0	1	0	0	0	0	0	0	0	0	0	0	0	0	0
B.Peters	0	0	0	0	0	0	0	0	0	0	0	1	1	0	0	0	0	0	0	0
J.Prosch	0	0	0	0	0	0	0	0	0	0	0	1	0	0	0	0	0	0	0	0
A.Dent	0	0	0	0	0	0	0	0	0	0	0	1	0	0	0	0	0	0	0	0
C.James	0	0	0	0	0	0	0	0	0	0	0	1	0	0	0	0	0	0	0	0
J.Weeks	0	0	0	0	0	0	0	0	0	0	0	1	0	0	0	0	0	0	0	0
A.Blue	0	0	0	0	0	0	0	0	0	0	0	1	0	0	0	0	0	0	0	0
K.Mumphery	0	0	0	0	0	0	0	0	0	0	0	0	1	0	0	0	0	0	0	0
M.Bullough	0	0	0	0	0	0	0	0	0	0	0	0	1	0	0	0	0	0	0	0
C.Moore	0	0	0	0	0	0	0	0	0	0	0	0	1	0	0	0	0	0	0	0
E.Pleasant	0	0	0	0	0	0	0	0	0	0	0	0	1	0	0	0	0	0	0	0
D.Hopkins	0	0	0	0	0	0	0	0	0	0	0	0	0	0	0	0	2	0	0	0
Total	37	16	53	1	6	2	4	1	8	0	0	7	6	0	0	0	2	0	0	0

## **Ball Possession And Drive Chart**

#	Time	Time	Time H	low Ball	Drive	#	Yds	Yds	Net	1st	Last	How Given	
"	Recd	Lost		btained	Began	Play	Gain	Pen	Yds	Down	Scrm	Up	
1	10:31	8:21	2:10 Ki	ickoff	TEN 20	3	9	0	9	0	TEN 29	Punt	
2	5:34	2:36	2:58 Ki	ickoff	TEN 28	7	42	0	42	2	HST 30	Field Goal	
3	13:42	11:21	2:21 Ki	ickoff	TEN 22	5	78	0	78	3	* HST 2	Touchdown	
4	8:25	6:55	1:30 M	lissed FG	TEN 38	3	11	0	11	1	TEN 49	Interception	
5	6:44	2:28	4:16 In	nterception	HST 39	9	39	0	39	3	* HST 1	Touchdown	
6	1:15	0:46	0:29 Pu	unt	TEN 12	3	3	0	3	0	TEN 15	Punt	
7	0:07	0:00	0:07 Ki	ickoff	TEN 40	1	6	0	6	0	TEN 40	End of Half	
8	15:00	7:04	7:56 Ki	ickoff	TEN 33	13	69	-10	59	3	* HST 8	Field Goal	
9	3:44	0:56	2:48 In	nterception	TEN 22	3	5	-5	0	0	TEN 22	Punt	
10	0:56	14:10	1:46 Ki	ickoff	TEN 23	3	9	0	9	0	TEN 32	Punt	
11	12:35	10:05	2:30 Pu	unt	TEN 33	5	4	14	18	1	HST 49	Punt	
12	4:34	1:47	2:47 Do	owns	TEN 42	8	35	-5	30	2	HST 28	Downs	
13	0:04	0:00	0:04 Pu	unt	TEN 25	1	10	0	10	1	TEN 25	End of Game	
				(399) Aver	age TEN 31								
Н	ouston T	exans											
#	Time Recd	Time Lost	Time He Poss O	low Ball obtained	Drive Began	# Play	Yds Gain	Yds Pen	Net Yds	1st Down	Last Scrm	How Given Up	
1	15:00	10:31	4:29 Ki	ickoff	HST 25	9	75	0	75	5	* TEN 14	Touchdown	
2	8:21	5:34	2:47 Pu	unt	HST 20	6	65	15	80	4	* TEN 5	Touchdown	
3	2:36	13:42	3:54 Ki	ickoff	HST 25	9	55	-15	40	2	TEN 35	Field Goal	
4	11:21	8:25	2:56 Ki	ickoff	HST 31	7	39	0	39	2	TEN 30	Missed FG	
5	6:55	6:44	0:11 In	nterception	HST 41	1	0	0	0	0	HST 41	Interception	
6	2:28	1:15	1:13 Ki	ickoff	HST 25	5	19	0	19	1	HST 44	Punt	
	0:46	0:07	0:39 Pu	unt	TEN 44	4	9	8	17	1	TEN 27	Field Goal	
7								_	31	3	TEN 44	Interception	
7 8	7:04	3:44	3:20 Ki	ickoff	HST 25	7	31	0	31				
	7:04 14:10	3:44 12:35	3:20 Ki		HST 25  HST 23	7 3	31  11	 -5	6	0	HST 29	Punt	
8				unt					6			Punt Downs	
8 9 10	14:10	12:35	1:35 Pu	unt unt	HST 23	3	11	-5	6	0	HST 29		
8 9 10	14:10 10:05	12:35 4:34	1:35 Pu 5:31 Pu	unt unt owns	HST 23 HST 9	3 11	11 49	-5 0	6 49	0	HST 29 TEN 42	Downs	
8 9 10 11	14:10 10:05	12:35 4:34 0:04	1:35 Pu 5:31 Pu 1:43 Do	unt unt owns	HST 23 HST 9 HST 28	3 11	11 49	-5 0	6 49	0	HST 29 TEN 42	Downs	
8 9 10 11 * ir	14:10 10:05 1:47	12:35 4:34 0:04	1:35 Pu 5:31 Pu 1:43 Do	unt unt owns (308) Aver	HST 23 HST 9 HST 28	3 11	11 49	-5 0	6 49 6	0	HST 29 TEN 42	Downs	Tota
8 9 10 11 * ir	14:10 10:05 1:47 nside opp	12:35 4:34 0:04	1:35 Pu 5:31 Pu 1:43 Do	unt unt owns (308) Aver	HST 23 HST 9 HST 28	3 11	11 49	-5 0 0	6 49 6	0 3 0	HST 29 TEN 42 HST 34	Downs Punt	Tota 31:4

Titans: 6 - TEN 28 Texans: 5 - HST 26

Kickoff Drive No.-Start Average

# Miscellaneous Statistics Report

Tennessee Titans vs Houston Texans 10/2/2016 at NRG Stadium

Ten Longest	Plays for	r Tannassaa	Titans

Yards	Qtr	Play Start	Play Description
60	2	2-8-TEN 24	(13:00) (Shotgun) M.Mariota pass deep left to R.Matthews to HST 16 for 60 yards (K.Jackson).
24	1	1-10-TEN 41	(4:16) (Shotgun) M.Mariota pass deep right to D.Walker to HST 35 for 24 yards (A.Hal).
22	3	3-9-TEN 44	(11:00) (Shotgun) M.Mariota pass deep middle to R.Matthews to HST 34 for 22 yards (K.Johnson) [A.Smith].
20	3	3-6-HST 30	(9:18) (Shotgun) M.Mariota pass deep middle to A.Johnson to HST 10 for 20 yards (Q.Demps).
14	2	1-10-HST 16	(12:13) D.Murray up the middle pushed ob at HST 2 for 14 yards (A.Hal).
14	2	3-4-HST 21	(4:01) (Shotgun) M.Mariota pass short left to D.Murray to HST 7 for 14 yards (A.Bouye; B.McKinney).
11	4	3-5-HST 43	(3:11) (Shotgun) M.Mariota pass short right to K.Wright to HST 32 for 11 yards (A.Bouye).
10	1	2-7-TEN 31	(4:56) D.Murray left end to TEN 41 for 10 yards (K.Jackson).
10	3	3-20-TEN 12	(1:51) (Shotgun) M.Mariota pass short right to D.Walker to TEN 22 for 10 yards (J.Clowney).
10	4	1-10-TEN 42	(4:34) D.Murray left tackle to HST 48 for 10 yards (J.Joseph). HST-J.Joseph was injured during the play. His return is Probable.

#### Ten Longest Plays for Houston Texans

Largest Deficit

**Drives Trailing** 

Lead Changes

Time of Possession Trailing

Times Score Tied Up

Yards	Qtr	Play Start	Play Description
45	1	1-10-HST 46	(6:54) B.Osweiler pass deep left to R.Griffin to TEN 9 for 45 yards (J.McCourty).
28	1	3-10-HST 25	(1:15) (Shotgun) B.Osweiler pass short left to W.Fuller to TEN 47 for 28 yards (K.Klug).
21	1	3-5-HST 25	(7:22) (Shotgun) B.Osweiler pass short right to C.Fiedorowicz to HST 31 for 6 yards (D.Stafford).
20	2	2-10-TEN 47	(15:00) B.Osweiler pass deep middle to W.Fuller to TEN 27 for 20 yards (P.Cox, R.Johnson).
18	2	2-10-HST 48	(10:28) (Shotgun) B.Osweiler pass short left to C.Fiedorowicz to TEN 34 for 18 yards (D.Stafford).
17	2	1-10-HST 31	(11:14) A.Blue up the middle to HST 48 for 17 yards (R.Johnson; A.Blackson).
14	1	2-5-HST 30	(14:27) (Shotgun) B.Osweiler pass short right to W.Fuller to HST 44 for 14 yards (R.Johnson).
14	1	1-10-TEN 14	(10:37) B.Osweiler pass short right to C.Fiedorowicz for 14 yards, TOUCHDOWN.
14	4	1-10-HST 21	(8:19) L.Miller up the middle to HST 35 for 14 yards (D.Stafford).
14	4	3-10-HST 35	(6:52) (Shotgun) B.Osweiler scrambles right end to HST 49 for 14 yards (J.McCourty).

-14

13:22

6

0

0

2

0:00

Touchdown Sco	ring Information				0	offense	Def	ense	Special	Teams					
VISITOR	Tennessee Titans					2		0		0					
HOME	Houston Texans					2		0		1					
Player Scoring I	nformation														
Club Player		TD	Rush TD	Rec k	(O TD	Punt In	t TD	Fum TD	Misc TD	FG	ΧP	2Pt Rush	2Pt Rec	Sfty	Points
TEN D.Murray		0	2	0	0	0	0	0	0	0	0	0	0	0	12
TEN R.Succop		0	0	0	0	0	0	0	0	2	2	0	0	0	8
HST W.Fuller		0	0	1	0	1	0	0	0	0	0	0	0	0	12
HST N.Novak		0	0	0	0	0	0	0	0	2	3	0	0	0	9
HST C.Fiedorow	vicz	0	0	1	0	0	0	0	0	0	0	0	0	0	6
Possession Deta	ail	First	Half			Seco	nd H	alf				Gam	е		
		Visitor	Но	me		Visito	or	Hom	ie		V	isitor	Hoi	me	
Largest Lead		0		14			0		7			0		14	
Drives Leading		0		4			0		3			0		7	
Time of Possessio	n Leading	0:00	ç	9:48		0:0	00	8:4	19			0:00	18	:37	

-7

5

15:03

0

0

1

1

0:00

-14

11

28:25

0

0

2

3

0:00

# Playtime Percentage Percent of playtime per player on offense, defense and special teams

	Te	<i>Perd</i> nnessee Tit		me per pla	yer on	offense, defense and	•	<i>ams</i> ouston Texai	าร		
		Offense	Defense	Special	Teams		110	Offense	Defense	Special	Teams
M Mariota	QB	66 100%	Derense	Special	rearris	D Newton	Т	64 100%	Derense	6	20%
B Jones	С	66 100%				C Clark	T	64 100%		6	20%
T Lewan	T	65 98%		4	120/	B Osweiler				0	20%
	G						QB	64 100%			
Q Spain		65 98%		4	13%	X Su'a-Filo	G	64 100%			
J Kline	G	65 98%		4	120/	G Mancz	C	64 100%			
J Conklin	T	63 95%		4	13%	D Hopkins	WR	61 95%			
D Murray	RB	63 95%				J Allen	G	60 94%		6	20%
T Sharpe	WR	58 88%				W Fuller	WR	56 88%		1	3%
A Johnson	WR	37 56%				L Miller	RB	51 80%			
D Walker	TE	35 53%				C Fiedorowicz	TE	47 73%		4	13%
P Supernaw	TE	31 47%		19	63%	J Strong	WR	33 52%			
A Fasano	TE	30 45%		4	13%	R Griffin	TE	32 50%		6	20%
K Wright	WR	25 38%				K Lamm	Т	21 33%		6	20%
R Matthews	WR	25 38%				A Blue	RB	13 20%		13	43%
J Fowler	FB	20 30%		5	17%	J Prosch	FB	9 14%		16	53%
D Henry	RB	9 14%				T Bergstrom	С	1 2%		6	20%
D Kelly	T	2 3%		4	13%	B McKinney	LB		66 100%	5	17%
J Amaro	TE	1 2%				W Mercilus	LB		66 100%	5	17%
A Williamson	LB		64 100%	6	20%	Q Demps	SS		66 100%		
J McCourty	CB		64 100%	5	17%	J Joseph	СВ		63 95%		
P Cox	CB		57 89%	9	30%	J Simon	LB		58 88%	5	17%
J Casey	DT		55 86%	6	20%	A Hal	FS		57 86%	4	13%
D Stafford	SS		52 81%	10	33%	B Cushing	LB		48 73%		
R Johnson	FS		51 80%	9	30%	J Clowney	LB		47 71%	5	17%
B Orakpo	LB		51 80%	2	7%	V Wilfork	NT		47 71%	4	13%
D Morgan	LB		49 77%	3	10%	K Johnson	СВ		41 62%	16	53%
D Jones	DE		42 66%	10	33%	C Covington	DE		41 62%	4	13%
K Byard	FS		39 61%		83%	K Jackson	СВ		39 59%	-	1370
W Woodyard	LB		36 56%	11	37%	A Bouye	СВ		25 38%	15	50%
K Klug	DT		32 50%	12	40%	D Reader	NT		22 33%		20%
B McCain	СВ		29 45%	9	30%		DE		18 27%	6	2076
S Spence	LB		21 33%	18	60%	D Still					
A Blackson	DE		21 33%	3	10%	A Smith	DE		9 14%	15	F00/
K Dodd	LB		15 23%	3	10%	C James	CB		6 9%	15	50%
D Bass	LB		13 20%	19	63%	E Pleasant	SS		5 8%	10	33%
A Woods	NT		13 20%	1	3%	C Moore	FS		2 3%	24	80%
A Blake	CB			26	87%	B Peters	LB			20	67%
L Sims	СВ			20	67%	B Scarlett	LB			19	63%
A Wallace	LB			20	67%	M Bullough	LB			19	63%
A Andrews	RB			17	57%	A Dent	LB			19	63%
M Mariani	WR			10	33%	K Dillon	SS			14	47%
B Brinkley	LS			9	30%	T Ervin	RB			13	43%
B Kern	Р			9	30%	N Novak	K			12	40%
R Succop	K			9	30%	S Lechler	Р			10	33%
B Schwenke	С			4	13%	J Weeks	LS			10	33%



# TEXANS VS.



Texans Defense

### Sunday, October 2, 2016 - NRG Stadium - Houston, Texas - Noon CT



99 J.J. Watt..... DE

		Juliuay, Octo	JCI 2, 2010 - MIIU
		Texans Offense	
WR	10 DeAndre Hopkins	11 Jaelen Strong	12 Keith Mumphery
LT	76 Duane Brown	74 Chris Clark	
LG	71 Xavier Su'a-Filo	78 Oday Aboushi	
С	65 Greg Mancz	68 Tony Bergstrom	
RG	79 Jeff Allen		
RT	72 Derek Newton	63 Kendall Lamm	
TE	87 C.J. Fiedorowicz	84 Ryan Griffin	89 Stephen Anderson
WR	15 Will Fuller V	13 Braxton Miller	
QB	17 Brock Osweiler	3 Tom Savage	5 Brandon Weeden
FB	45 Jay Prosch		
RB	26 Lamar Miller	28 Alfred Blue	41 Jonathan Grimes
			34 Tyler Ervin
		Titans Defense	
DE	90 DaQuan Jones	95 Angelo Blackson	
NT	96 Al Woods	94 Austin Johnson	
DT	99 Jurrell Casey	97 Karl Klug	

		=	
NT	96 Al Woods	94 Austin Johnson	
DT	99 Jurrell Casey	97 Karl Klug	
OLB	91 Derrick Morgan	93 Kevin Dodd	52 Aaron Wallace
ILB	59 Wesley Woodyard	55 Sean Spence	
ILB	54 Avery Williamson	50 Nate Palmer	
OLB	98 Brian Orakpo	51 David Bass	
СВ	20 Perrish Cox	23 Brice McCain	28 Cody Riggs
SS	21 Da'Norris Searcy	24 Daimion Stafford	
FS	25 Rashad Johnson	31 Kevin Byard	35 Curtis Riley
СВ	30 Jason McCourty	47 Valentino Blake	36 LeShaun Sims

**Texans Specialists** 

Р	9 Shane Lechler	
LS	46 Jon Weeks	
KR	34 Tyler Ervin	13 Braxton Miller
PR	34 Tyler Ervin	13 Braxton Miller

8 Nick Novak

9 Shane Lechler

Rookies underlined

Oday Aboushi	OH-day ah-BOO-she
Lonnie Ballentine	Bal-en-TINE
A.J. Bouye	boy-YAY
Jadeveon Clowney	juh-DEV-ee-on
Ka'imi Fairbairn	kuh-EE-me fair-bear-IN
C.J. Fiedorowicz	feh-DOR-uh-wits
DeAndre Hopkins	D-Andre
Greg Mancz	MANTS
Whitney Mercilus	MER-sih-lus
Jay Prosch	PRAWSH
Xavier Su'a-Filo	SOO-ah-fee-lo

**Texans Pronunciation** 

# TODAY'S OFFICIALS

- 1		
	Referee	CLETE BLAKEMAN (34)
	Umpire	RAMON GEORGE (128)
	Head Linesman	HUGO CRUZ (94)
	Line Judge	TONY VETERI (36
	Field Judge	ADRIAN HILL (29)
	Side Judge	JOE LARREW (73)
	Back Judge	STEVE PATRICK (17
	Replay Official	RICH REELS

	RDE	99 J.J. Watt	91 Devon Still	
	NT	75 Vince Wilfork	98 D.J. Reader	
	LDE	95 Christian Covington	93 Joel Heath	
	SAM	59 Whitney Mercilus	57 Brennan Scarlett	
	MIKE	56 Brian Cushing	53 Max Bullough	50 Akeem Dent
	WILL	55 Benardrick McKinney	52 Brian Peters	
	JACK	90 Jadeveon Clowney -OR-	51 John Simon	
	RCB	24 Johnathan Joseph	21 A.J. Bouye	31 Charles James
	LCB	25 Kareem Jackson	30 Kevin Johnson	
	FS	29 Andre Hal	43 Corey Moore	
	SS	27 Quintin Demps	35 Eddie Pleasant	36 K.J. Dillon
			Titans Offense	
	WR	18 Rishard Matthews	81 Andre Johnson	83 Harry Douglas
١	TE	82 Delanie Walker		, ,
	IE	82 Delanie walkei	80 Anthony Fasano	89 Phillip Supernaw 88 Jace Amaro
١				88 Jace Amaro
١	LT			
١		77 Taylor Lewan	71 Dennis Kelly	
- 1	LG	<ul><li>17 Taylor Lewan</li><li>67 Quinton Spain</li></ul>	71 Dennis Kelly  79 Sebastian Tretola	
	LG C	,	,	
		67 Quinton Spain	79 Sebastian Tretola	
	С	67 Quinton Spain 60 Ben Jones	79 Sebastian Tretola 62 Brian Schwenke	
	C RG	67 Quinton Spain 60 Ben Jones 64 Josh Kline	<ul><li>79 Sebastian Tretola</li><li>62 Brian Schwenke</li><li>79 Sebastian Tretola</li></ul>	87 Marc Mariani
	C RG RT	67 Quinton Spain 60 Ben Jones 64 Josh Kline 78 Jack Conklin	79 Sebastian Tretola 62 Brian Schwenke 79 Sebastian Tretola 71 Dennis Kelly	87 Marc Mariani
	C RG RT WR	67 Quinton Spain 60 Ben Jones 64 Josh Kline 78 Jack Conklin 19 Tajae Sharpe	79 Sebastian Tretola 62 Brian Schwenke 79 Sebastian Tretola 71 Dennis Kelly 13 Kendall Wright	87 Marc Mariani
	C RG RT WR QB	67 Quinton Spain 60 Ben Jones 64 Josh Kline 78 Jack Conklin 19 Tajae Sharpe 8 Marcus Mariota	79 Sebastian Tretola 62 Brian Schwenke 79 Sebastian Tretola 71 Dennis Kelly 13 Kendall Wright	87 Marc Mariani 26 Antonio Andrews
	C RG RT WR QB FB	67 Quinton Spain 60 Ben Jones 64 Josh Kline 78 Jack Conklin 19 Tajae Sharpe 8 Marcus Mariota 45 Jalston Fowler 29 DeMarco Murray	79 Sebastian Tretola 62 Brian Schwenke 79 Sebastian Tretola 71 Dennis Kelly 13 Kendall Wright 16 Matt Cassel	

#### 4 Ryan Succop 6 Brett Kern K KO 4 Ryan Succop 6 Brett Kern 6 Brett Kern 4 Ryan Succop Н 6 Brett Kern 16 Matt Cassel PR 87 Marc Mariani 31 Kevin Byard 83 Harry Douglas 87 Marc Mariani 26 Antonio Andrews 48 Beau Brinkley 89 Phillip Supernaw 60 Ben Jones Rookies underlined

#### Titans Pronunciation

	i italio i i o	ilaliolation
DaQ	uan Jones	Day-QUAN
Karl	Klug	KL00G
Taylo	or Lewan	leh-WAHN
Marc	Mariani	MARY-annie
Marc	us Mariota	MAR-ee-OH-tah
Taja	e Sharpe	TAH-zhay
Ryan	Succop	SUCK-up
Seba	astian Tretola	truh-TOH-la



lo.	Name	Pos.
4	Ryan Succop	K
6	Brett Kern	
8	Marcus Mariota	
13	Kendall Wright	
16	Matt Cassel	
18	Rishard Matthews	
19	Tajae Sharpe	
20	Perrish Cox	
21	Da'Norris Searcy	
22	Derrick Henry	
23	Brice McCain	
24	Daimion Stafford	
25	Rashad Johnson	
26	Antonio Andrews	
28	Cody Riggs	
29	DeMarco Murray	
30	Jason McCourty	
31	Kevin Byard	
35	Curtis Riley	
36	LeShaun Sims	
45	Jalston Fowler	
47	Valentino Blake	
48	Beau Brinkley	
50 51	Nate Palmer	
51 52	David Bass	
ວ∠ 54	Aaron Wallace  Avery Williamson	
55	Sean Spence	
59	Wesley Woodyard	
60	Ben Jones	
62	Brian Schwenke	
64	Josh Kline	
67	Quinton Spain	
71	Dennis Kelly	
77	Taylor Lewan	
78	Jack Conklin	
79	Sebastian Tretola	
80	Anthony Fasano	
81	Andre Johnson	
82	Delanie Walker	TE
83	Harry Douglas	WR
87	Marc Mariani	WR
88	Jace Amaro	TE
89	Phillip Supernaw	TE
90	DaQuan Jones	DL
91	Derrick Morgan	
93	Kevin Dodd	
94	Austin Johnson	
95	Angelo Blackson	
96	Al Woods	
97	Karl Klug	
98	Brian Orakpo	
99	Jurrell Casey	DT

	TEXANS
No.	Name Pos.
78	Aboushi, OdayG
79	Allen, JeffG
89	Anderson, StephenTE
68	Bergstrom, TonyC
28	Blue, Alfred RB
21	Bouye, A.J CB
76	Brown, DuaneT
53	Bullough, MaxILB
74	Clark, ChrisT
90	Clowney, Jadeveon OLB
95	Covington, Christian DE
56	Cushing, BrianILB
27	Demps, QuintinS
50	Dent, AkeemILB
36	Dillon, K.JS
34	Ervin, TylerRB
87	Fiedorowicz, C.JTE
15	Fuller V, Will WR
84	Griffin, RyanTE
41	Grimes, Jonathan RB
29	Hal, AndreS
93	
10	Heath, Joel
25	Hopkins, DeAndreWR
	Jackson, KareemCB
31	James, CharlesCB
30	Johnson, Kevin CB
24	Joseph, Johnathan CB
63	Lamm, KendallT
9	Lechler, ShaneP
65	Mancz, GregC
55	McKinney, Benardrick ILB
59	Mercilus, Whitney OLB
13	Miller, BraxtonWR
26	Miller, Lamar RB
43	Moore, CoreyS
12	Mumphery, Keith WR
72	Newton, Derek T
8	Novak, NickK
17	Osweiler, BrockQB
52	Peters, BrianILB
35	Pleasant, EddieS
45	Prosch, JayFB
98	Reader, D.JNT
3	Savage, TomQB
57	Scarlett, BrennanOLB
51	Simon, JohnOLB
91	Still, Devon DE
11	Strong, JaelenWR
71	Su'a-Filo, XavierG
99	Watt, J.JDE
5	Weeden, BrandonQB
46	Weeks, JonLS
75	Wilfork, VinceNT
<u> </u>	
	RVE/PHYSICALLY UNABLE TO PERFORM
39	Ballentine, Lonnie
23	Drummond, KurtisS
7	Fairbairn, Ka'imiK
	Martin, NickC
66	
48	Rivers, GeraldOLB
48 49	Rivers, GeraldOLB Washington Jr., TonyOLB SERVE/NON-FOOTBALL ILLNESS

	HOUSTON TEXANS						
NO.	NAME	POS.		WT.	AGE	EXP.	COLLEGE
3	Tom Savage	QB	6-4	230	26	3	Pittsburgh
5	Brandon Weeden	QB	6-4	230	32	5	Oklahoma State
8	Nick Novak	K	6-0	200	35	9	Maryland
9	Shane Lechler	Р	6-2	230	40	17	Texas A&M
10	DeAndre Hopkins	WR	6-1	215	24	4	Clemson
11	Jaelen Strong	WR	6-2	205	22	2	Arizona State
12	•	WR	6-0	210	24	2	Michigan State
13	Braxton Miller	WR	6-1	205	23	R	Ohio State
15		WR	6-0	180	22	R	Notre Dame
17	Brock Osweiler	QB	6-8	235	25	5	Arizona State
21	A.J. Bouye	СВ	6-0	190	25	4	Central Florida
24	Johnathan Joseph	СВ	5-11	185	32	11	South Carolina
25	Kareem Jackson	СВ	5-10	185	28	7	Alabama
26		RB	5-10	220	25	5	Miami (Fla.)
27	Quintin Demps	S	5-11	210	31	9	Texas-El Paso
28	·	RB	6-2	225	25	3	LSU
29	Andre Hal	S	5-10	195	24	3	Vanderbilt
30		СВ	6-0	185	24	2	Wake Forest
31	Charles James	СВ	5-9	185	26	3	Charleston Southern
34	Tyler Ervin	RB	5-10	185	22	R	San Jose State
35	Eddie Pleasant	SS	5-10	200	27	4	Oregon
36	K.J. Dillon	S	6-0	200	22	R	West Virginia
41	Jonathan Grimes	RB	5-10	210	26	4	William & Mary
	Corey Moore	S	6-2	200	23	1	Georgia
45	Jay Prosch	FB	6-1	255	24	3	Auburn
46	Jon Weeks	LS	5-10	250	30	7	Baylor
50		ILB	6-1	250	28	6	Georgia
51	John Simon	OLB	6-1	260	25	4	Ohio State
52		ILB	6-4	240	27	2	Northwestern
53		ILB	6-3	245	24	2	Michigan State
55	•	ILB	6-4	260	23	2	Mississippi State
56		ILB	6-3	255	29	8	Southern California
57	Brennan Scarlett	OLB	6-4	260	23	R	Stanford
	Whitney Mercilus	OLB	6-4	265	26	5	Illinois
63	Kendall Lamm	T	6-6	310	24	2	Appalachian State
65	Greg Mancz	C	6-4	310	23	2	Toledo
68	Tony Bergstrom	C	6-5	310	30	5	Utah
71	Xavier Su'a-Filo	G	6-4	320	25	3	UCLA
72	Derek Newton	T	6-6	315	28	6	Arkansas State
74	Chris Clark	Ť	6-5	305	30	7	Southern Miss.
75	Vince Wilfork	NT	6-2	325	34	13	Miami (Fla.)
76		T	6-4	315	31	9	Virginia Tech
78	Oday Aboushi	G	6-5	315	25	4	Virginia
79	Jeff Allen	G	6-4	325	26	5	Illinois
84	Ryan Griffin	TE	6-6	265	26	4	Connecticut
87	C.J. Fiedorowicz	TE	6-5	265	24	3	lowa
89	Stephen Anderson	TE	6-2	235	23	R	California
90	Jadeveon Clowney	OLB	6-5	270	23	3	South Carolina
91	Devon Still	DE	6-5	305	27	4	Penn State
93	Joel Heath	DE	6-6	300	23	R	Michigan State
95	Christian Covington	DE	6-2	305	22	2	Rice
98	•	NT	6-3	335	22	R	Clemson
99	J.J. Watt	DE	6-5	295	27	6	Wisconsin
	DOLOU DIII O/Dalaa		- 0	_,0	_,	J	

#### HEAD COACH: Bill O'Brien

ASSISTANT COACHES: Romeo Crennel (Defensive Coordinator); George Godsey (Offensive Coordinator); Larry Izzo (Special Teams Coordinator); Brian Bell (Assistant Strength and Conditioning); Jim Bernhardt (Director of Football Research); Shane Bowen (Defensive Assistant); John Butler (Secondary); Doug Colman (Assistant Special Teams); Mike Devlin (Offensive Line); Craig Fitzgerald (Head Strength and Conditioning); Ian Jones (Assistant Strength and Conditioning); Tim Kelly (Offensive Quality Control/Assistant Offensive Line); Will Lawing (Defensive Quality Control); Charles London (Running Backs); Anthony Midget (Assistant Secondary); Pat O'Hara (Offensive Assistant); John Perry (Tight Ends); Sean Ryan (Wide Receivers); Mike Vrabel (Linebackers); Anthony Weaver (Defensive Line).

	TENNESSEE TITANS							
NO.	NAME	POS.			AGE		COLLEGE	
4	Ryan Succop	K	6-2	218	30	8	South Carolina	
6	Brett Kern	Р	6-2	214	30	9	Toledo	
8	Marcus Mariota	QB	6-4	222	22	2	Oregon	
13	Kendall Wright	WR	5-10	191	26	5	Baylor	
16	Matt Cassel	QB	6-4	228	34	12	Southern California	
18	Rishard Matthews	WR	6-0	217	26	5	Nevada	
19	Tajae Sharpe	WR	6-2	194	21	R	Massachusetts	
20	Perrish Cox	CB	6-0	190	29	6	Oklahoma State	
21	Da'Norris Searcy	S	5-11	207	27	6	North Carolina	
22	Derrick Henry	RB	6-3	247	22	R	Alabama	
23	Brice McCain	CB	5-9	190	29	8	Utah	
24	Daimion Stafford	S	6-1	218	25	4	Nebraska	
25	Rashad Johnson	S	5-11	204	30	8	Alabama	
26	Antonio Andrews	RB	5-10	225	24	3	Western Kentucky	
28	Cody Riggs	CB	5-9	187	24	2	Notre Dame	
29	DeMarco Murray	RB	6-1	220	28	6	Oklahoma	
30	Jason McCourty	CB	6-0	193	29	8	Rutgers	
31		S	5-11	212	23	R	Middle Tennessee State	
35	Curtis Riley	DB	6-0	190	24	2	Fresno State	
36	LeShaun Sims	CB	6-0	203	23	R	Southern Utah	
45	Jalston Fowler	FB	5-11	254	26	2	Alabama	
47	Valentino Blake	CB	5-9	198	26	5	Texas El-Paso	
48	Beau Brinkley	LS	6-4	260	26	5	Missouri	
50	Nate Palmer	LB	6-2	248	27	4	Illinois State	
51	David Bass	OLB	6-4	256	26	4	Missouri Western State	
52	Aaron Wallace	OLB	6-2	242	23	R	UCLA	
54		LB	6-1	246	24	3	Kentucky	
		LB	5-11	231	26	5	Miami (Fla.)	
	Wesley Woodyard	LB	6-0	233	30	9	Kentucky	
60	Ben Jones	С	6-3	308	27	5	Georgia	
62	Brian Schwenke	С	6-3	318	25	4	California	
64	Josh Kline	G	6-3	300	26	4	Kent State	
	Quinton Spain	G	6-4	330	25	2	West Virginia	
71	Dennis Kelly	G/T	6-8	321	26	5	Purdue	
77	Taylor Lewan	T	6-7	309	25	3	Michigan	
78	Jack Conklin	T	6-6	308	22	R	Michigan State	
79	Sebastian Tretola	G	6-4	314	24	R	Arkansas	
80	Anthony Fasano	TE	6-4	255	32	11	Notre Dame	
81	Andre Johnson	WR	6-3	229	35	14	Miami (Fla.)	
		TE	6-2	248	32	11	Central Missouri	
83	Harry Douglas	WR	6-0	183	32	9	Louisville	
87	Marc Mariani	WR	6-1	190	29	7	Montana	
88	Jace Amaro	TE	6-5	265	24	3	Texas Tech	
89	Phillip Supernaw	TE	6-5	248	26	3	Ouachita Baptist	
90	DaQuan Jones	DL	6-4	322	24	3	Penn State	
91	Derrick Morgan	OLB	6-4	261	27	7	Georgia Tech	
93	Kevin Dodd	OLB	6-5	277	24	R	Clemson	
94	Austin Johnson	DL	6-4	314	22	R	Penn State	
95	Angelo Blackson	DE	6-4	318	23	2	Auburn	
96		DL	6-4	307	29	7	Louisiana State	
97	Karl Klug	DL	6-3	278	28	6	lowa	
98	Brian Orakpo	OLB	6-4	257	30	8	Texas	
99	Jurrell Casey	DT	6-1	305	26	6	Southern California	

ASSISTANT COACHES: Dick LeBeau (Assistant Head Coach/Defensive Coordinator); Terry Robiskie (Offensive Coordinator); Bobby April (Special Teams Coordinator); Brandon Blaney (Defensive Assistant); Bob Bratkowski (Wide Receivers); Sylvester Croom (Running Backs); Nick Eason (Defensive Line); Russ Grimm (Offensive Line); Steve Hoffman (Assistant Special Teams); Steve Jackson (Assistant Secondary); Jason Michael (Quarterbacks); Arthur Smith (Tight Ends); Lou Spanos (Linebackers); Luke Steckel (Offensive Assistant); Mike Sullivan (Assistant Offensive Line); Deshea Townsend (Secondary); Jason Tucker (Assistant Wide Receivers); Steve Watterson (Assistant Head Coach/Strength And Conditioning); Keith Willis (Assistant Defensive Line).

	TITANS
No.	Name Pos.
88	Amaro, Jace TE
26	Andrews, AntonioRB
51	Bass, DavidOLB
95	Blackson, Angelo DE
47	Blake, ValentinoCB
48	Brinkley, BeauLS
31	Byard, KevinS
99	Casey, JurrellDT
16	Cassel, MattQB
78	Conklin, JackT
20	
93	Cox, PerrishCB
	Dodd, KevinOLB
83	Douglas, HarryWR
80	Fasano, Anthony TE
45	Fowler, Jalston FB
22	Henry, DerrickRB
81	Johnson, AndreWR
94	Johnson, AustinDL
25	Johnson, RashadS
60	Jones, BenC
90	Jones, DaQuanDL
71	Kelly, DennisG/T
6	Kern, BrettP
64	Kline, JoshG
97	Klug, KarlDL
77	Lewan, TaylorT
87	Mariani, MarcWR
8	Mariota, MarcusQB
18	Matthews, RishardWR
23	McCain, BriceCB
30	McCourty, JasonCB
91	Morgan, DerrickOLB
29	Murray, DeMarcoRB
98	Orakpo, BrianOLB
50	Palmer, NateLB
28	Riggs, CodyCB
35	Riley, CurtisDB
62	Schwenke, BrianC
21	Searcy, Da'NorrisS
19	Sharpe, TajaeWR
36	Sims, LeShaunCB
67	Spain, QuintonG
55	Spence, SeanLB
24	Stafford, DaimionS
4	Succop, RyanK
89	Supernaw, Phillip TE
79	Tretola, SebastianG
82	Walker, DelanieTE
52	Wallace, AaronOLB
54	Williamson, AveryLB
96	Woods, AlDL
59	Woodyard, WesleyLB
13	Wright, KendallWR
7/	RESERVE/INJURED
76 69	Bell, Byron T/G Gallik, AndyC/G
66	Matias, JosueG/T Okotcha Bennett CB
23	Okotcha Ronnott CR

23 Okotcha, Bennett ..... CB

70 Warmack, Chance ......G



# LAST WEEK'S GAME CLIPS

#### MARCUS MARIOTA: TITANS WILL KEEP FIGHTING, IMPROVING

#### BY JIM WYATT TITANS ONLINE OCTOBER 3, 2016

HOUSTON — Marcus Mariota was talking about Sunday's game, but he also could have been talking about the blueprint the Titans need to follow the rest of the season.

"You can't blink an eye, you have to continue to fight," Mariota said after Sunday's 27-20 loss to the Texans. "I am proud of the guys in the locker room for doing that, and that is what this team is about.

"It doesn't matter what the score is, we are going to continue to fight and eventually (it will change)."

The Titans fell behind 14-0 early to the Texans, and it was 17-3 early in the second quarter.

The Titans rallied to tie the game at 20-20 in the third quarter, only to see the Texans get the game-deciding points with a punt return for a touchdown.

It wasn't Mariota's best day. He completed just 13-of-29 passes for 202 yards, with an interception. His passer rating was 54.1.

Mariota said his interception – he was throwing to tight end Delanie Walker – came as a result of him trying to do too much. He said he should've thrown ball away.

Through four games, Mariota has completed 80-of-136 passes for 925 yards, with four touchdowns and five interceptions. His passer rating is 73.9.

"That is part of my learning process," Mariota said of his interception. "It is sometimes trying to do too much, trying to fit the ball in a place it probably shouldn't have gone. But it is me learning and I'll be better for it."

The rest of the Titans blamed themselves for not being a better supporting cast.

While running back DeMarcu Murray ran for 95 yards and two touchdowns, the Titans hurt themselves with 11 penalties for 93 yards. Offensively, the Titans were 7-of-15 on third down, but twice had to settle for field goals to finish drives.

"We have to play smarter football," left tackle Taylor Lewan said. "We have to put points on the board when we get in the red zone, we can't be getting 3s. We have to get 7s."

Falling behind early put the team in catch-up mode, and under pressure.

The Texans, meanwhile, did enough to win.

"We have a chance to win every game," center Ben Jones said. "We just have to learn to execute in the critical moments. There's going to be a few plays a game that will determine games, and we have to figure out a way to make those."

Mariota complimented the play of the offensive line, which allowed just one sack. He praised Murray for his running, which produced an average of 3.8 yards per carry.

Mariota was able to connect with receiver Rishard Matthews on a deep ball, for 60 yards.

But the Titans weren't consistent enough on offense.

"We are close, and we have to continue to believe that," Mariota said. "It's a process, and we need to believe in each other, stay together and just go back to work.

"We just weren't able to finish. We'd get a first down here, a first down there and unfortunately, whether it's a penalty or whether it's a miscommunication, we are just not executing. We were just not able to finish drives."

The Titans face the Dolphins on Sunday.

"We are going to continue to grind it out, we'll learn," Mariota said. "Eventually we'll be able to be one of those teams where we are up (early in games). But we have to continue to stick to our process and learn from our mistakes and get ready for next week."

###

#### TITANS CAN'T COMPLETE COMEBACK; FALL 27-20 TO TEXANS

#### BY JIM WYATT TITANS ONLINE OCTOBER 3, 2016

HOUSTON — The Titans missed out on a golden opportunity here on Sunday.

As a result, they're going to have to dig themselves out of an early hole in the AFC South.

"We just have to keep fighting," Titans running back DeMarco Murray said after the team's 27-20 loss to the Houston Texans. "It's no time to panic. We know what we are doing wrong, and we have to consistently do the right thing. But nobody is pouting, and no one is going to cave in. We just have to do better.

"There is no doubt we have the right group of guys, the right coaching staff. We just have to make the plays. The players on the field have to make the plays. It's up to us."

After falling behind at the start, the Titans weren't able to close the deal after rallying to tie the game in the second half.

The Titans, Colts and Jaguars are now all 1-3, behind the first-place Texans, who improved to 3-1.

"The good news is we are capable of winning these games, we are just finding ways to lose them with just a handful of plays," coach Mike Mularkey said. "I'm talking just a handful. With three or more plays a game we'd be in a different spot than we are.

"I liked a lot of things this team did, coming back. This football team has a lot of heart. This is a good football team that's not making enough plays to get over the hump, but we're close."

The Titans aren't there yet, however.

In back-to-back weeks, the Titans have fallen behind and put themselves in a position that's proven to be too much to overcome.

The Titans fell down 14-0, and 17-3 early as the Texans scored on their first three possessions.

Texans quarterback Brock Osweiler threw touchdown passes to C.J. Fiedorowicz (14 yards) and Will Fuller (five yards), and after Titans kicker Ryan Succop's 48-yard field goal, Texans kicker Nick Novak connected from 53 yards to make it 17-3 early in the second quarter.

"The slow start got us," cornerback Perrish Coxsaid. "You can't get down 14-0 from the jump."

But the Titans battled back.

A two-yard touchdown run by Murray capped a five-play, 78-yard drive with 11:21 remaining in the first half. The highlight of the drive was a 60-yard pass from quarterback Marcus Mariota to receiver Rishard Matthews.

Later in the second quarter, Murray scored again, this time on a one-yard run. It capped off a nine-play, 39-yard drive that was set up by a Jason McCourtyinterception.

The Texans took a 20-17 lead into halftime on a 45-yard kick by Novak.

At the start of the second half, the Titans put together a 13-play, 59-yard drive to start the third quarter, and tied the game at 20-20 on a 26-yard field goal by Succop.

But the Texans turned in a big play at the end of the third quarter when Fuller returned a punt 67 yards for a touchdown, which made it 27-20.

After a fourth-and-1 stop, the Titans had a chance to tie it late, but a drive stalled at the Houston 28-yard line as Mariota was unable to connect with receiver Andre Johnson.

Mariota finished the day 12-of-28 for 192 yards, and an interception.

Murray finished with 95 yards and two touchdowns on 25 carries.

The Titans travel to Miami next Sunday to face the Dolphins.

"We are close, and we have to continue to believe that," Mariota said. "It's a process, and we need to believe in each other, stay together and just go back to work.

"The mindset does not change. We just have to continue to work, correct our mistakes and get ready for Miami."

###

#### TITANS CAN'T PLAY MUCH HARDER, BUT HOW ABOUT SMARTER?

BY JOE REXRODE THE TENNESSEAN OCTOBER 3, 2016

PAGE: 1C

HOUSTON — Mike Mularkey's answers were snappier than normal, his facial expression drifting from its default — dead neutral — into the neighborhood of mildly annoyed.

The Tennessee Titans coach has a losing team that is playing stretches of winning football, a group that is competing tirelessly yet making fatal mistakes. And after that team neutralized the two Houston Texans it feared most, fought back from a 14-0 hole to tie and still ended up losing 27-20, the building frustration started to show.

"That's progress," Mularkey said Sunday at NRG Stadium of holding DeAndre Hopkins to one catch and keeping Whitney Mercilus mostly blocked. "I mean, that's absolutely progress. What else is it?"

There's progress in some areas, certainly not in others. That's the problem. That's why the Titans are now 1-3 — having missed a chance to tie the Texans (3-1) atop the ragged AFC South — and tiring already of a conversation that seems too familiar.

No, this is not the bottom feeder of the two previous seasons. Yes, this offensive line is solid and DeMarco Murray has been a terrific addition. Dick LeBeau's defense is giving the Titans a chance. This team is better top to bottom.

But it's hard to say through onequarter of the season that Marcus Mariota has made progress from last season, whether that's because of his downfield support, the new offense he's in or just his own struggles. It's probably all of them to varying degrees. And the Titans kicking game gave the Texans a free field goal after having 12 men on the field on a punt, then gave up the winning touchdown when punter Brett Kern sent a 45-yard line drive to Texans rookie Will Fuller and Fuller cruised 67 yards. He wasn't just untouched on the play — I'm not sure any Titans got within shouting distance.

"That's not good," Mularkey said, and neither was a Texans blocked punt that would have iced the game earlier but was called back because of an officiating error.

And then there's the zombie impersonation on defense to start, touchdown drives of 75 and 80 yards yielded with little resistance. The Texans' offense netted 207 yards and managed six points the rest of the day.

So the fact that corners Perrish Cox and Jason McCourty combined to hold Hopkins to one catch while each catching a Brock Osweiler pass intended for him was overshadowed.

The Titans offensive line won for most of the day against a Texans front that, despite the season-ending injury to sun-blotting star J.J. Watt, is still very good. But it's a side story.

Murray (25 carries, 95 yards, two touchdowns) was a load again and Mariota made some plays. But he threw a bad pick, his fifth of the season. He couldn't finish an 8-minute drive to start the second half with a go-ahead touchdown, his pass to Delanie Walker batted away.

He couldn't hit longtime Texans hero Andre Johnson on fourth-and-6 from the Houston 28, on a would-be clutch drive gone clunk. Johnson tripped a bit but the pass, short of the sticks and errant, never would have given him a chance to convert.

"We just weren't able to finish," said Mariota, the most matter-of-fact of Titans as usual after the game.

Mularkey said more than once that the Titans are just a few plays away from having a better record. But then, that's what separates winning and losing in the vast majority of games in this league, right?

The season is young but the lament of losing is already getting old in this locker room.

"It sucks, there's no other way to explain it," McCourty said. "Having to get on this plane and fly home with a sick feeling in your stomach. And the only thing you can do with that feeling is put it to work."

That'll keep happening. Part of Mularkey's frustration is that he likes this team and how it sticks together and keeps competing. When the payoff doesn't come and the conversation doesn't change, the expression and tone eventually do.

There's no reason to think the determination will, not at this point. Expect another close game in a week at Miami. Stay tuned on whether the Titans can turn this angst into smarter football.

"If you play this game and you go down 1-3 at the beginning of the season and your morale's down, you should quit football," Titans left tackle Taylor Lewan said in an epic vocalizing of his team's mood that only he could give. "You should stop playing football. This game is a game, everyone grew up either watching or playing. At the end of the day, take it down to the smallest thing, we're kids playing a dream sport. You know? I'm never gonna stop playing hard, regardless of what the score is, regardless of what our record is. This offensive line is never gonna stop playing hard. We've just got to shore up the little things.

"I can't get penalties. It's been a consistent theme. Can't get penalties. We can't give up 10 points on special teams. Offense has to convert third downs, we have to convert in the red zone, we can't get threes, we have to get sixes. It's frustrating, there's no question about it. And I know the fans are

frustrated. And the coaches are frustrated and the team's frustrated. But no one's ever gonna quit. And if you do, don't play here. Don't play on any team."

###

#### TITANS VS. TEXANS: DEMARCO MURRAY STARS, MARCUS MARIOTA STUMBLES

BY JASON WOLF THE TENNESSEAN OCTOBER 3, 2016

PAGE: 1C

Five things to know about the Titans' 27-20 loss to the Texans on Sunday at NRG Stadium:

A 67-yard punt return was the gamewinning score

Titans cornerback Perrish Cox intercepted Texans quarterback Brock Osweiler with the score tied late in the third quarter, but rather than seizing momentum, the Titans fell apart. Quarterback Marcus Mariota was sacked on first down by defensive end Jadeveon Clowney. Guard Josh Kline was called for a false start on third-and-long, and Houston return man Will Fuller returned the ensuing punt 67 yards for a touchdown to help give the Texans a 27-20 lead.

The Titans' defense had its moments

The Titans' defense allowed touchdowns on Houston's first two possessions but also kept Tennessee in the game. Titans linebacker David Bass stuffed Texans fullback Jav Prosch on fourth-and-short to give Tennessee possession at its own 42-yard line, trailing 27-20 with 4:34 remaining in the fourth quarter. The Titans reached the Texans' 28-yard line, but Mariota threw incomplete on three consecutive plays, once for tight end Anthony Fasano and twice to wide receiver Andre Johnson on third and fourth downs. The Titans twice intercepted Osweiler and limited wide receiver DeAndre Hopkins to one catch on six targets for 4 yards.

Murray continues to excel in the Titans' offense.

Running back DeMarco Murray scored two touchdowns as the Titans rallied from a 17-3 deficit to

tie the score in the first half. He finished with 95 yards and the two scores on 25 carries, narrowly missing a second consecutive 100-yard day. Last week against the Raiders, Murray became the first Titans running back to crack the century mark in a game since Chris Johnson in the 2013 season finale. Murray has five touchdowns this season.

Mariota continues to commit turnovers

Mariota threw his fifth interception of the season, giving him seven turnovers in four games, including two fumbles. Mariota completed 13 of 29 passes for 202 yards, the interception and a 54.1 passer rating. He found Rishard Matthews deep down the left sideline for a 60yard gain, the Titans' longest pass play this season. The Texans didn't have the ball for very long after Mariota's interception. Cornerback Jason McCourty wrestled the ball away from Hopkins, setting the Titans up for their game-tying score, a 1-yard plunge by Murray.

Silly mistakes cost the Titans six points

Critical mistakes cost the Titans, particularly a penalty for 12 men on the field while the Texans were lining up to punt in the first half. After the 5-yard penalty, the Texans sent Nick Novak on for a 53-yard field goal and 17-3 lead. With 15 seconds to play in the first half, a fourth-down pass for Hopkins fell incomplete, but Cox failed to turn his head to see the ball and was called for pass interference, setting up Novak for a 48-yard field goal to give the Texans a 20-17 lead. A good bit of fortune negated the Texans blocking a punt in the fourth quarter. Officials whistled the play dead because they thought Houston had 12 men on the field, but there was no foul. The Titans were called for 11 penalties for 93 yards.

###

# TITANS VS. TEXANS: INSTANT ANALYSIS

BY JOHN GLENNON THE TENNESSEAN OCTOBER 3, 2016

PAGE: 4C

Here's the instant analysis and highlights from the Titans' 27-20 loss to the Texans:

Turning point

Like the previous two games, this one went right down to the closing seconds.

Against the Lions in Week 2, the Titans came through in the clutch, when Marcus Mariota hit Andre Johnson for a game-winning touchdown. Against the Raiders in Week 3, Mariota's last attempted pass went incomplete to Harry Douglas in the end zone.

Against the Texans, the Titans again had a chance to tie — or win with a two-point conversion — on their final drive. They used some good early plays — like DeMarco Murray's run and a third-down slant to Kendall Wright — to move to the Houston 28.

But that's where things fell apart. Murray gained four yards on first down, but Mariota then threw three straight incompletions to well-covered receivers. The first was intended for tight end Anthony Fasano, the second and third were for Johnson. The fourth-down incompletion to Johnson didn't look as if it would have picked up a first down even if it had been completed.

The final drive was actually the most successful of the Titans' last four possessions. On the previous three possessions, they kept the ball for three, three and five plays, respectively.

What it means

The Titans have already had numerous opportunities to make

statements this season and they've failed more often than not.

Against the Texans, the Titans had the chance to move into a first-place tie in the weak AFC South, snap Houston's four-game winning streak in the series and win back-to-back road games for the first time since 2013.

They weren't able to check any of those boxes.

Instead, the defending division champs remain at the top of the class — even without injured J.J. Watt — by improving to 3-1. That's a two-game lead over the Titans, Colts and Jaguars, all 1-3.

Mariota has not looked like the quarterback he was during a sterling rookie season. His interception Sunday means he's turned the ball over seven times in four games. His passer ratings the last two games were 46.8 and 54.1, the two worst marks of his career.

The Titans are also going to have to do something to combat their penalty problem. They were penalized 11 times for 93 yards, the third straight week they were penalized for at least 70 yards.

Hero of the game

This has to go to Texans rookie wide receiver Will Fuller, who caught seven passes for 81 yards and a touchdown, and returned a punt 67 yards for the game-winning touchdown in the third quarter.

It was the first time in Texans history that a player recorded a touchdown catch and a punt-return touchdown in the same game.

Fuller's receiving touchdown put the Texans ahead 14-0. The former Notre Dame standout was left wide open in the end zone for a five-yard completion, as it appeared cornerback Perrish Cox might have expected help from a safety.

Fuller also played a huge role on Houston's next drive, catching a 28-

yard pass that led the Texans to a field goal and a 17-3 advantage.

On the punt return, Fuller showed the outstanding speed that made him a second-round pick. At the NFL combine he ran the 40-yard dash in 4.32 seconds.

All of Fuller's contributions were vital on an afternoon when wide receiver DeAndre Hopkins was silenced. He caught just one pass for four yards.

Biggest moments

Shaky start for defense. The Texans took the opening kickoff and marched 75 yards in 4:29 for a touchdown. That was pretty impressive for a team that averaged just two TDs per game through the first three weeks. Houston had four gains of more than 10 yards on the drive. On the Texans' second drive, they marched 80 in six plays for a touchdown, the big play a 45-yard completion to tight end Ryan Griffin.

Deep-threat Delanie. Tight end Delanie Walker continues to be the Titans' best deep threat. On their first scoring drive, he got wide open to catch a 24-yard pass — his teamleading fourth reception of the season over 20 yards.

Big pass play. The Titans have struggled to make deep throws to their wide receivers, but they broke through in a big way in the second quarter. Mariota connected with Rishard Matthews for 60 yards, the longest play of the season for the Titans. It set up a touchdown.

Big picks. The Titans and Texans traded interceptions in the second quarter, with Jason McCourty setting Tennessee up at the Houston 39 after Mariota had thrown a pick to Will Demps. The Titans marched 39 yards on nine plays to tie the game 17-17.

Perrish pickoff. Cox had his share of difficulties covering Fuller for much of the afternoon. But he came through with his second interception of the season in the third quarter,

when he leaped to pick off a pass intended for Hopkins in Tennessee territory.

Punt-return failure. It wasn't the defense's fault that the Texans scored the game-winning touchdown. It was the special teams. Fuller never was close to getting touched when he returned a third-quarter punt 67 yards to put Houston ahead 27-20.

Fourth-down stop. The Titans came through with a huge fourth-down stop late in the fourth quarter, stuffing Houston fullback Jay Prosch for no gain when he needed one yard. That play allowed the Titans to take over possession at their 42 and set up a final drive. Angelo Blackson and David Bass contributed to the stop.

Failed drives. The Titans' final four drives of the game were three plays, three plays, five plays and eight plays. None produced a point when the game was very much in doubt. On the Titans' final drive, they drove to Houston's 28 before three straight incompletions effectively ended the contest.

#### Injuries

Nose tackle Al Woods suffered a calf injury that is likely to keep him sidelined for at least a month. On the plus side, Wright returned from a hamstring injury and played his first game of the season.

#### What's next?

The Titans hit the road for a second straight week, as they travel to face the Dolphins at noon next Sunday.

###

#### TITANS REPORT CARD: SPECIAL TEAMS FAIL AGAINST TEXANS

BY JASON WOLF THE TENNESSEAN OCTOBER 3, 2016

PAGE: 5C

HOUSTON — My grades for the Titans after they lost 27-20 to the Texans on Sunday at NRG Stadium to fall to a 1-3 record and last place tie in the AFC South.

#### **RUSHING OFFENSE: B**

DeMarco Murray rushed for 95 yards and two touchdowns on 25 carries, scoring from the 2 and the 1 as the Titans rallied from an early 17-3 deficit to knot the score in the second quarter. At halftime he was on pace for his second consecutive 100-yard rushing day, with 56 yards and the two scores on 12 carries. After the break, he ran for 39 yards on 13 touches. Marcus Mariota added 20 yards on four runs. The Titans averaged 3.9 yards per carry.

#### PASSING OFFENSE: D-

Mariota completed a career-worst 44.8 percent of his passes (13 of 29) for 202 yards and a terrible interception. It was his seventh turnover in four games (five interceptions, two fumbles). At least a couple of other passes were nearly disastrous, as well. The second-year pro moved around well in the pocket at times, but finished with the second-worst passer rating of his career against the Texans (54.1) a week after posting the worst mark of his career against the Raiders (46.8). Pro Bowl tight end Delanie Walker and wide receiver Kendall Wright returned from hamstring injuries, but combined for four catches for 48 yards. Walker caught two of eight targets for 34 yards. Mariota connected with Rishard Matthews for a 60-yard gain deep down the left sideline, setting up Murray's first touchdown run. It was the Titans' longest pass play of the season. Andre Johnson caught a

team-high three passes for 33 yards. The Titans allowed just one sack.

#### **RUSHING DEFENSE: C**

Lamar Miller rushed for 82 yards on 19 touches and the Texans averaged 4.8 yards per carry, with three different players breaking loose for long runs. Alfred Blue danced through the Titans' secondary for 17 yards on one carry, and quarterback Brock Osweiler ran for a 14-yard gain on third-and-10 in the fourth quarter, giving Houston a first down near midfield. With the game on the line, David Bass stuffed Texans fullback Jay Prosch on fourth-andshort to give the Titans the ball at their own 42, down 27-20 with 4:34 remaining in the fourth quarter.

#### PASSING DEFENSE: C

The Titans deserve credit for holding Texans star DeAndre Hopkins to just one catch on six targets for four yards. Jason McCourty and Perrish Cox each had interceptions on balls thrown his way. And in a stat line you'll never see again. Hopkins finished with more tackles (2) than receptions (1). The secondary also deserves props for adjusting to defend Osweiler. But that first quarter was disastrous. Osweiler tossed the ball up and down the field in the opening frame, completing 12 of 13 passes for 160 yards and two touchdowns. He was limited to 96 yards the rest of the way, finishing 25 of 37 for 254 vards and a 82.5 passer rating. But the damage had been done. Rookie Will Fuller led the Texans with seven catches for 81 yards and a touchdown. Tight end C.J. Fiedorowicz had four catches for 48 vards and a touchdown before leaving with a knee injury in the second quarter.

#### SPECIAL TEAMS: F

Fuller returned a line-drive punt 67 yards for the game-winning touchdown late in the third quarter, with the play providing the Texans a 27-20 lead. And while that proved the difference, it wasn't even the least forgivable gaffe. Early in the second quarter, the Titans were

called for 12 men on the field with the Texans lining up to punt. The 5-yard penalty prompted Houston to send its kicking unit onto the field, and Nick Novak booted a 53-yard field goal to give the Texans a 17-3 lead. The Titans also had a punt blocked in the fourth quarter, but the play was fortuitously whistled dead because an official mistakenly threw a flag for 12 men against the Texans.

#### COACHING: D+

Again, credit for scheming Hopkins out of the game, even without starting safety Da'Norris Searcy. But the Titans were undisciplined and seemed unprepared to play, getting carved up in the first quarter despite all the talk about needing a fast start. The offense was largely anemic, outside of Murray and a long pass to Matthews. And special teams cost the Titans 10 points in a game they lost by 7. Tennessee also committed 11 penalties for 93 yards, the second time in three games it's recorded double-digit penalties. Early in the fourth quarter, with the Titans trailing 27-20. Mike Mularkey lost his first challenge of the season on a spot call deep in Titans territory. Mariota scrambled short of a first down. It cost the Titans their second timeout of the half.

###

#### TITANS VS. TEXANS: THUMBS UP, THUMBS DOWN

BY JOHN GLENNON THE TENNESSEAN OCTOBER 3, 2016

PAGE: 5C

Here are three thumbs up and five thumbs down after the Titans' 27-20 loss to Houston on Sunday:

#### Thumbs up

Murray's production: Titans running back DeMarco Murray continued his roll, scoring two touchdowns in the first half. That makes five touchdowns for Murray in four games — three on the ground and two via the pass. Murray, who entered the game fourth in the league in all-purpose yardage, had 70 total yards in the first half. He finished with 119 total yards — 95 on the ground and 24 in the air.

Deep passing game: It's been a challenge this season for the Titans to connect on a lot of downfield passes, but they did a better job with big-chunk yardage against the Texans. Receiver Rishard Matthews caught two passes of more than 20 yards — including a 60-yard reception. Tight end Delanie Walker caught a 24-yard pass, and receiver Andre Johnson caught a 20-yarder.

Shutting down Hopkins: Houston wide receiver DeAndre Hopkins has a handful of big games against the Titans over the years. In fact, he'd averaged about 150 yards in the past three. But Titans cornerbacks Jason McCourty and Perrish Cox did a good job against him, holding Hopkins without a catch through the game's first 51 minutes. Both McCourty and Cox intercepted passes intended for Hopkins.

#### Thumbs down

Failure in the clutch: For the second straight game, the Titans had the ball deep in opponent territory with a chance to tie the score. For the second straight game, they failed to come through. The Titans reached the Houston 28 before three straight passes — two directed toward Johnson — fell incomplete. Earlier, the Titans had three possessions with a chance to take the lead with a touchdown. They managed only a field goal — which tied the score 20-20.

Another Mariota pick: Marcus Mariota threw his fifth interception in four games in the second half. Mariota was scrambling toward what would have been a decent gain when he threw back against the grain. The pass didn't come close to Walker. It was the seventh turnover of the season for Mariota, who also has two fumbles.

Ugly early defense: The Texans averaged 14 points per game in their first three games, but they posted that total against the Titans in their first two drives. Houston quarterback Brock Osweiler started out 12-for-13 for 160 yards and two touchdowns — mainly competing passes to everyone except Hopkins. The Texans produced points on their first three drives and took a 17-3 lead.

Penalty problems: The Titans started out the season in great shape on the penalty front, getting flagged twice vs. the Vikings in the opener. But it hasn't been good since then. One week after the Titans were penalized eight times against Oakland, they were penalized eight times — in the first three quarters — against Houston. Center Ben Jones had a pair, getting called for a questionable unsportsmanlike conduct penalty as well as a hold.

Special teams blunder: It wasn't just that Will Fuller delivered a backbreaking 67-yard punt return touchdown that gave the Texans a 27-20 lead. It was that no one on the Titans ever came close to bringing Fuller down. He took the catch near rookie Kevin Byard, sprinted left and ran untouched down the left sideline.

### AFC SOUTH WEEK 4: EARLY SEPARATION FOR THE TEXANS

BY JOE REXRODE THE TENNESSEAN OCTOBER 3, 2016

PAGE: 6C

HOUSTON — They may not have J.J. Watt for the rest of this season, but the Houston Texans have an early start on defending their AFC South title.

It's a title easily defended, of course, considering the competition. Houston's 27-20 win over the Tennessee Titans on Sunday pushed the Texans to 3-1 and the Titans to 1-3 — dropping the Titans into a tie with Jacksonville and Indianapolis.

That's a tie for second, technically, in the race to avoid finishing in last in arguably the NFL's last-place division. The Jaguars had to go to London to get it, and they almost blew it, but they got their first win Sunday against the disappointing Colts, 30-27.

Of course, the Jaguars are still disappointing as well after much offseason hype. Ditto for the Titans, unable to make enough winning plays so far against teams not named the Lions.

They'll travel next to Miami, while the Colts will come home for what looks like a winnable game against the Bears. Though the Bears did just score their first win. Though it did come against the Lions.

The Jaguars have next week off. The Texans most definitely don't have next week off — they have to travel to Minnesota. So it's possible this race could be tighter in a week, if anyone else can manage to win.

#### ESPN TITANS BLOG

# BY PAUL KUHARSKY ESPN.COM OCTOBER 3, 2016

# Mike Mularkey doesn't think we know who the 1-3 Titans are

HOUSTON -- The promised advances haven't shown up, at least not in the results.

The 1-3 Tennessee Titans are stumblers still incapable of finding ways to win. Sunday in a 27-20 loss to the Texans, they limited two guys who'd given them migraines in the past.

Receiver DeAndre Hopkins caught only one of six passes aimed his way, for 6 yards. Outside linebacker Whitney Mercilus had seven tackles but only one quarterback hit.

"That's progress," coach Mike Mularkey said. "That's absolutely progress. What else is it?"

His players couched it differently at least, saying it's progress in the context of a loss, when the loss is what really matters.

"It's always hard to talk progress when we don't win the game," tight end Delanie Walker said.

"I would say yes, it's progress in a way," cornerback Perrish Cox said. "We showed we can go out and stop anybody when we do put our minds to it. It was just the slow start off. That's the thing when you lose games, that takes the progress away from it."

Said left tackle Taylor Lewan: "Losing was losing. Close is horseshoes and hand grenades and that's it. We need to do the little things. As a team, as a whole we are better. The record does not show that. We need to do the little things consistently."

Sunday in Houston showed a team capable of turning an intentional-grounding penalty that pushes an opponent out of field goal range into a too-many-men-on-the-field call

against the punt-return unit that moves the Texans right back into territory that leads to three points from Nick Novak.

In Nashville, Tennessee, those with the biggest interest in the team are angry over a 6-30 record in the last three seasons.

All that losing has undone some good early years for a franchise that relocated to Tennessee in 1997 and was reinvented as the Titans in 1999.

Now, in the 17-year history of the Titans, they are 138-138 in the regular season.

The pull down to average from 56-24 after five years feels gravitational, and the Titans can't break from it.

Average is actually a description most fans of the team crave for the Titans right now.

"A lot of that was out of my control, the 138," said cornerback Jason McCourty, who's the team's longest-tenured position player, in his eighth year. "Whatever part I have in it, it's extremely frustrating, especially an opportunity like Sunday, a division opponent, really for first place in the division, although it's early in the season. But it happened."

Said outside linebacker Derrick Morgan of the current struggles: "We're trying to get this thing right."

Mularkey was not a popular hire given his previous experience in Buffalo, Jacksonville and as the Titans' interim coach last season.

During the offseason, however, he gained some traction thanks to his affable personality and straightforward talk.

The way he talked after the Houston loss loses him ground there.

"There is a lot to be said about this football team," Mularkey said. "They've got a lot of heart and I

don't think anybody really knows who this team is. This is a good football team that is making enough mistakes not to get over the hump, and we're close."

This is part of the issue with a coach whose career record is now 19-42 and who has said he does not buy into the Bill Parcells bromide that virtually everyone in the league believes: You are what your record is.

Mularkey doesn't think we really know who the Titans are.

We're pretty sure we do, though, because the standings say 1-3.

#### With a chance at division lead, Titans and Marcus Mariota fail in Houston

HOUSTON -- For the third consecutive week, the Tennessee Titans had the ball at the end of the game and needed to score.

For the second consecutive week, they didn't.

Their failure to score Sunday against the Houston Texans wasn't nearly as dramatic as it was a week ago, when a 17-10 loss to the Oakland Raiders came down to a short-range, fourth-down incompletion to Harry Douglas in the end zone.

At NRG Stadium on Sunday, the Titans got to the hosts' 28-yard line with 1:52 remaining, then had to come to terms with a 27-20 loss that dropped them to 1-3 on the season.

On fourth-and-6 at the Texans' 28, Titans quarterback Marcus Mariota threw high and behind a stumbling Andre Johnson on the final play. The former Texans receiver stuck his arm up and the ball bounced off it, ending the Titans' chances (unless you count one desperate snap from their 25-yard line with four seconds left).

A win would have left the Titans tied with the Texans atop the AFC South at 2-2, with Tennessee holding a head-to-head tiebreaker

advantage. Instead, the Titans did their part to assure the Texans have control of the division for now. The Texans are 3-1, while the Titans are lumped with the Colts and Jaguars at 1-3.

"We knew what was at stake," outside linebacker Derrick Morgan said. "We talked about it all week. We're 1-3. Is the season over? No. Are we in a hole? Yeah. We've just got to find a way to get better."

The Titans will talk about forgetting the loss and moving ahead. But this one should linger, to remind them of a lost opportunity when they were so close to a significant victory.

The Titans had multiple chances to seize the game but were undone by penalties and a 67-yard punt-return score by Texans rookie Will Fuller that held up for the winning margin.

Once again, Mariota was imprecise. He finished just 13-of-29 for 202 yards, an interception and a 54.1 passer rating.

Something is not right with him. He's got better protection than he had as a rookie. The weapons may not be better, but they are different. The scheme was changed to enhance his play, but it has not.

And he's not throwing the ball particularly well. His percentage is down to 58.8 for the season and he's got more interceptions, six, than touchdowns, five.

The Titans should have been expecting far more from him than they've gotten through the first quarter of the season.

They need to find a way to get more in Miami next week and beyond.

"We're close," Mariota said. "And we've got to continue to believe that. It's a process. Continue to believe in each other, stay together, and just go back to work."

Titans GM Jon Robinson: Speed not the big issue for Tennessee WRs

HOUSTON -- The Tennessee Titans may have the slowest offense in the NFL.

But Titans general manager Jon Robinson doesn't see speed as the primary issue with the passing offense. In a Friday interview with The Midday 180, he hit on the same things the team has hit on with receivers for years.

"It's details, with routes and being here at the right step, or if you're supposed to push to 15 and come back to 12, or if you're supposed to push to 18 and come back to 15 -- whatever that may be," Robinson said. "Just the overall consistency in route running.

"We think we've got some guys that can run. But the little details in attacking the leverage of a defender or adjusting a route to this coverage, those are the things we've just got to get cleaned up."

Precision and dependability have been the prominent themes for Titans receivers since the new regime took over. Those are supposed to be the prime qualities of new starters Tajae Sharpe and Rishard Matthews. The Titans ditched the speedy Justin Hunter and traded Dorial Green-Beckham, who offers a great size and speed combination.

That the Titans are lacking in the ways Robinson described considering the emphasis on precision is a big disappointment.

Kendall Wright will be back for the Titans on Sunday at NRG Stadium against the Houston Texans, which may help, but he has not been the most precise route runner in his time with the team.

Robinson isn't going to come right out and say the Titans lack sufficient speed. He and the team couldn't address every problem in one offseason. But a receiver who can stretch the field had to rank as a priority.

"That's the nature of the NFL, that's the nature of the process," he said.

"When we took over, we knew that we were more than one player away. We knew that we are building for the long term here. You would like to quick fix and stack the roster full on third and that.

"But there's just not enough draft picks. There's not enough currency via free agency to always do that, so you have to have a systematic plan in place of how you're going to attack this position group or that position group and then work each year to address those issues."

Receiver belongs high on the list of what the team still need. The Titans have never had a clear-cut, No. 1 wide receiver who dictates coverage. It's past time for one.

# FULLER'S PUNT RETURN TD LIFTS TEXANS OVER TITANS 27-20

# BY KRISTIE RIEKEN ASSOCIATED PRESS OCTOBER 3, 2016

HOUSTON (AP) — Will Fuller had never returned a punt for a touchdown at any level entering Sunday's game.

Moments after he grabbed the first return of his NFL career he knew that was about to change.

"It was wide open," Fuller said. "It was probably one of the easiest touchdowns I've scored."

Fuller had a tiebreaking 67-yard punt return for a touchdown and the Houston Texans earned a 27-20 win over the Tennessee Titans in their first game without J.J. Watt.

It was the first time Houston (3-1) had played without its star defensive end since the 2010 season after Watt, who is out for the season after back surgery, had started 83 straight games since being drafted in 2011.

Fuller also had 81 yards receiving and a touchdown.

Tennessee (1-3) was driving with less than two minutes remaining, but Marcus Mariota's pass to former Texan Andre Johnson on fourth down was broken up to secure the victory.

The Texans squandered an early 14-point lead and their offense was struggling in the second half when Fuller took the punt back for a touchdown to make it 27-20 late in the third quarter.

"That gave us a real shot in the arm," coach Bill O'Brien said.

Fuller, who ran a 4.32 40-yard dash at the combine, took the punt and quickly made a trio of Titans miss before outrunning everyone else down the sideline for the score.

The 21st overall pick in this year's draft was so far ahead of any defenders that he slowed down Usain Bolt-style near the 5-yard line and trotted into the end zone.

"Once I got past everybody I knew it was a touchdown," Fuller said. "So I didn't want run to the back of the end zone and look crazy."

It was Houston's first punt return for a touchdown since 2013 and he became the first player in franchise history to have a TD reception and a punt return for a score in the same game. Fuller's 5-yard touchdown reception made it 14-0 in the first.

The Titans' game plan was to shut down receiver DeAndre Hopkins, and they did that, limiting him to just one catch for 4 yards. But putting so much emphasis on him left Fuller open to make plays.

"You can take one away; you can't take two away," coach Mike Mularkey said.

Fuller's return came after Jadeveon Clowney led a defensive stand following Brock Osweiler's second interception of the game.

Clowney, the top overall pick in 2014, sacked Mariota for a 6-yard loss on first down and chased down Delanie Walker after a reception on third down to force a punt.

The Texans raced out to a 14-0 lead after touchdown passes by Osweiler on their first two possessions.

The teams exchanged field goals before two touchdown runs by DeMarco Murray tied it at 17-17. But the Texans added a field goal to lead 20-17 at halftime.

MURRAY'S FIRST HALF: Sunday was the first time since 2013 against the Raiders that Murray had two rushing touchdowns before halftime. He had 12 carries for 56 yards before the break and finished with 95 yards rushing.

THEY SAID IT: Mariota on the struggles of the offense in the second half: "We just weren't able to

finish. We would get a first down here, a first down there, and, unfortunately, whether it was a penalty or miscommunication, just not executing. We just weren't able to do our jobs."

CUSHING RETURNS: Houston middle linebacker Brian Cushing returned after sitting out the past two games after injuring his knee in the season opener. He finished with four tackles. He was happy to be back so soon after he was initially expected to be out five or six weeks.

"I didn't want to be out that long and (we) really cut the time down big time," he said. "I was just really excited to be back out there."

INJURY REPORT: Tennessee DL Al Woods pulled a calf muscle and Mularkey said he'll be out at least four weeks. ... Houston TE C.J. Fiedorowicz injured his knee early on Sunday, but returned in the second half and said he was OK.

UP NEXT: Titans : Visit the Dolphins on Sunday.

Texans: Visit the Vikings on Sunday.

# TEXANS GET 27-20 WIN OVER TITANS DESPITE OSWEILER'S MISTAKES

# BY KRISTIE RIEKEN ASSOCIATED PRESS OCTOBER 3, 2016

HOUSTON (AP) — Brock Osweiler has helped the Houston Texans to a 3-1 start.

But the quarterback, who is in his first year in Houston, knows he has to clean up his mistakes if the Texans hope to keep winning.

A tiebreaking 67-yard punt return by rookie Will Fuller helped Houston overcome two interceptions by Osweiler and get a 27-20 victory over the Tennessee Titans (1-3) on Sunday.

Osweiler has thrown six interceptions and just five touchdowns this season.

"It just boils down to decision-making, and that's something I know I need to be better at," he said. "I put the team in some very poor positions, and I know that ... I will make better decisions. I promise you guys that I'm going to clean these interceptions up because that football team is working too hard, and they deserve better."

Both of his interceptions on Sunday came on passes intended for DeAndre Hopkins on a day when the Titans limited the Pro Bowl receiver to just one reception for 4 yards.

Coach Bill O'Brien didn't fault Osweiler for trying to get the ball to Hopkins, and said he'll look to design better plays to help Osweiler avoid turnovers.

"I think the guy's playing well," O'Brien said. "I really enjoy coaching this guy. He's very bright. He works very hard ... I thought overall, with the exception of the turnovers, I thought the guy played a good football game."

Osweiler threw touchdown passes on Houston's first two drives on Sunday to give the Texans an early 14-0 lead before the offense stalled. He's looking for ways to sustain the success the team showed early as they prepare to visit Minnesota next week.

Some things we learned from Houston's win over the Titans on Sunday.

MARIOTA'S MISTAKES: Like Osweiler, Tennessee quarterback Marcus Mariota has more interceptions (five) than touchdowns (four) this season after throwing one interception on Sunday. The interception came when it looked as if he threw the ball directly to Houston's Quintin Demps in the second quarter.

"It was just a miscommunication on my part," Mariota said. "Delanie (Walker) did a great job of just sitting in the hole. Just a bad throw. I should have just put it on him a little more."

MCKINNEY'S CONTRIBUTION: Houston linebacker Benardrick McKinney had nine tackles to lead the Texans for the second straight week after piling up a career-high 16 stops last week. McKinney, who had 63 tackles as a rookie last season, already has 38 tackles and two sacks this season.

WALKER AND WRIGHT RETURN: Walker returned on Sunday after sitting out last week with a right hamstring injury. Walker, who had a career-high 94 catches for 1,088 yards last season, had two receptions for 34 yards on Sunday. The Titans also had receiver Kendall Wright back on Sunday after he missed the first three games with a hamstring injury. Wright finished with two receptions for 14 yards.

Mariota was glad to have Wright back.

"He's a playmaker for us," Mariota said. "The more I give him the ball, the better he gets."

FULLER'S BIG START: Through four games Fuller, who was the 21st overall pick in the draft, has 19 receptions for 323 yards and two touchdowns to lead all rookies. His punt return was Houston's first for a touchdown since 2013 and he became the first player in franchise history to have a TD reception and a punt return for a score in the same game. Fuller's 5-yard touchdown reception made it 14-0 in the first.

"I know there's a lot of room from improvement from me," he said. "So I'm just going to continue to try to get better and just keep working."

WORKING WITHOUT WATT: Sunday was the first time Houston had played without J.J. Watt since the 2010 season after the star defensive end, who is out for the season after back surgery, had started 83 straight games since being drafted in 2011. Several players, including 2014 top overall pick Jadeveon Clowney and Whitney Mercilus, had solid games on Sunday to lead Houston's defense in his absence. Owner Bob McNair is certainly disappointed to be without last season's Defensive Player of the Year, but hopes that having so much time to recover will help him in the long run.

"The good news is maybe he extended his career an extra year or two," McNair said. "We will keep up with him and help him in every way we can. We miss him, but others will step up. I think it will give them an opportunity to play. I'm looking forward to it."

#### TITAN INSIDER BLOG

# BY TERRY MCCORMICK TITANINSIDER.COM OCTOBER 3, 2016

# Titans nose tackle Al Woods to miss at least a month

Tennessee Titans nose tackle Al Woods will be out for at least four weeks after suffering a calf injury in Sunday's loss to the Houston Texans.

"Al Woods pulled his calf muscle. He will probably be out four weeks at least," Titans coach Mike Mularkey announced after the game.

The Titans entered game a bit thin on the defensive line anyway as their other nose tackle, rookie Austin Johnson, was a healthy scratch for the third time in four games, leaving the Titans to use a combination of DaQuan Jones, Angelo Blackson and Jurrell Casey to man the middle of the defensive line.

Woods, re-signed by the Titans in the off-season to a three-year contract extension, is in his third season with the Titans after coming over from the Pittsburgh Steelers in 2014.

The only other injury the Titans sustained in the game was a minor one, according to Coach Mike Mularkey.

Tackle Jack Conklin left the game in the second half with a stinger, but later returned on the same series to finish the game.

Another sack for 'Rak'

The Titans got just one sack Sunday against the Texans, but it came from Brian Orakpo, who now has four in four games this season.

Orakpo tied with Jurrell Casey for the team lead in sacks a year ago with seven.

Too many penalties

The Titans had way too many penalties on Sunday, being flagged 11 times for 93 yards. To make matters worse, many of them came courtesy of the offensive line, which had been playing better of late.

Every Titans offensive lineman among the starting five had at least one penalty on Sunday.

Wright stuff

In his first game since last December, Kendall Wright played primarily as the Titans slot receiver. He had two catches for 14 yards and also drew a defensive pass interference call on third down to move the chains on a drive.

The good and the bad

The Titans held DeAndre Hopkins to just one catch for four yards on Sunday, and got interceptions from both Jason McCourty and Perrish Cox on throws that were intended for Hopkins. However, they had trouble with rookie Will Fuller on the other side, as he had seven catches for 81 yards and a touchdown – not to mention the game-winning 67-yard punt return.

# Texans hold on to stop stumbling Titans, 27-20

The spirit was willing, but their execution was weak as the Tennessee Titans dropped a 27-20 decision to the Houston Texans Sunday at NRG Stadium.

The Titans, who trailed 14-0 in the first quarter, battled back to tie the game at 17 and again at 20 against their division rival. But after coming back from costly mistakes early in the game, the Titans yielded a 67-yard punt return touchdown late in the third quarter to Texans rookie Will Fuller, giving Houston the lead for good.

"The good news is we are capable of winning these games, but we are finding ways to lose them with just a handful of plays," Titans coach Mike Mularkey said. Tennessee, which dropped to 1-3 on the season, had its opportunities, but in the fourth quarter, when the Titans needed one of their comeback drives, it simply did not materialize. The end result has Tennessee two games under .500 after three games for the third straight season.

"Losing is losing. Of course, there's horseshoes and hand grenades, and that's it. But we need to do the little things. As a team, as a whole, we are better. Our record does not show that. We need to do the little things consistently," tackle Taylor Lewan said.

The Titans defense, which struggled early in the game, giving up scores on Houston's first three drives, got a fourth-down stop that set up the Tennessee offense at the Titans 42.

The Titans moved downfield and got as far as the Texans' 28, but two consecutive passes for Andre Johnson fell incomplete as the Texans held on for the victory. The Titans got one last play after forcing a Houston punt, but the ball was fumbled following a couple of laterals.

Quarterback Marcus Mariota struggled all day to find a rhythm, hitting just 13 of 29 passes for 202 yards with one interception. It was Mariota's fifth interception in four games this season for the Titans.

"I'm not going to say he is trying to do too much, because he did a lot of things out of the pocket," Mularkey said. "He made some plays and he made some throws out of the pocket with guys late. I am not going to take that away from him. That is what's special about the guy. ... He was just trying to make a play and keep the drive going. Obviously, you can say bad decision now after the fact, but I am not going to hand tie him. He has too much threat with his ability to run, throw the ball and move."

Running back DeMarco Murray provided a good chunk of the Tennessee offense, rushing for 95 yards and a pair of first-half touchdowns as the Titans pulled even momentarily in the first half at 17-17.

The Titans could have gone to the locker room tied and getting the second-half kickoff, but a special teams penalty on fourth down with the Texans punting, gave Houston enough yards necessary for Nick Novak to connect on a 45-yard field goal and take a 20-17 lead into halftime.

The Titans tied the game on the first series of the third quarter, moving down to the Houston 8-yard line before the drive stalled. Tennessee settled for Ryan Succop's 26-yard field goal. Succop had connected from 48 yards in the first half for the Titans' first points.

In the first half, after giving up 17 early points and trailing 17-3, the Titans engineered a pair of scoring drives, both capped by Murray. Murray scored from two yards out and from one yard out.

The Titans defense did do a good job of stopping DeAndre Hopkins, holding the Texans star receiver to just one catch for four yards. Twice when the Texans were throwing to Hopkins, the Titans intercepted Osweiler, first by Jason McCourty (leading to a touchdown drive) and then by Perrish Cox.

The Titans must regroup, facing yet another road game as they travel to face the Miami Dolphins next Sunday.

Mariota said the Titans will continue to learn and improve and hopefully put themselves in better position to win soon.

"We're going to continue to grind it out. We'll learn. Eventually we'll be able to be one of those teams where we are up. But right now, we're going to continue to stick to our process, continue to learn from our mistakes, and get ready for next week."



# FEATURE CLIPS

# TITANS OWNER SENDS Titans quarters MESSAGE WITH passed Strunk of

#### TITANS OWNER SENDS MESSAGE WITH FACILITY IMPROVEMENTS

# BY JIM WYATT TITANS ONLINE AUGUST 3, 2016

NASHVILLE, Tenn. —OK, she peeked. Titans controlling owner Amy Adams Strunk admits it up front.

After the Titans made significant changes inside the building at Saint Thomas Sports Park, Strunk looked at pictures of the impressive renovations – including a glitzy new locker room — before she walked into the facility over the weekend. She couldn't resist.

And she was blown away regardless.

"It was like "Wow!" It's just stunning," Strunk said. "I always say go big or go home, so that's what we did. And I think we accomplished what we wanted."

When the Titans wrapped up their offseason program in mid-June, work began on a renovation project at the team's headquarters in MetroCenter. Strunk saw the finished product for the first time over the weekend, after players reported for training camp. The changes are evident from the first step inside the entrance for players.

Straight ahead is the lit up Titans fireball logo. Just inside the building and to the left is a giant Vince Lombardi trophy with the words "One team. One goal."

The locker room is dramatically different.

New lockers, new carpet and new televisions decorate the spacious locker room. There's a huge, lit-up, Titans fireball logo on the ceiling. Two round tables with a Titans logo, surrounded by cushioned stools, are in the middle of the locker room.

Titans quarterback Marcus Mariota passed Strunk during her tour.

AMY ADAMS STRUNK

"Thank you for everything," Mariota told Strunk. "It looks great."

"You deserve it," Strunk told the quarterback.

"I want the players to know we are on board with you," Strunk said. "We want to be a part of a winning team, and the first step is giving them this beautiful facility."

Strunk was beaming as she made her way through the facility, guided by Titans general manager Jon Robinson and coach Mike Mularkey.

In the hallways, messages are delivered with flashy colors, photos, and murals:

Among the mantras on the walls:

A good plan violently executed now is better than the perfect play next week. ... Work uphill all week, so you can play downhill on Sundays. ... Teamwork means success. Work together, win together. ... Individuals play the game. Teams win championships. ... Miracles are made through hard work and discipline.

"All the sayings Jon and Mike came up with," Strunk said. "It's inspiring."

The state-of-the-art, wide-open locker room is the highlight of the project completed in roughly six weeks. It changed the look inside the building, home of the team since 1999.

"It's the best thing since I have been here," receiver Kendall Wright said. "I think they did it for us, and we appreciate it. I am not saying this will happen, but when big-time free agents come see us, this will help, too. And that's bigger than us. I am glad they did it."

"We love Nashville and love the organization and what they have done for us and our families and to

see the changes that have gone on, it is really exciting, not only for the older guys but the younger guys as well," cornerback Jason McCourty said. "So much effort is being done to help us be the best we can be and to help us win football games as the end result."

At the start of another training camp, Strunk said the organization wants to prove to players and fans the team is committed to winning.

She's spent the last three days at training camp. There's a different look – and feel – these days, she said.

"This is an opportunity to show the players how much we support them," Strunk said. "We are going to invest in whatever gets a winning team.

"I am excited for the fans. They deserve to have a first-class organization. The players are so excited, and there's a lot of optimism here. Big expectations. So we are going to work hard and we are going to get there. ... I am just really happy for everybody that works here. It's a new day."

#### **AMY ADAMS STRUNK**

# TITANS OWNER COMMITTED TO BUILDING A WINNER

# BY JIM WYATT TITANS ONLINE MARCH 23, 2016

BOCA RATON, Fla. — It's been roughly one year since Amy Adams Strunk took over as controlling owner of the Tennessee Titans, and plenty has changed since.

Here at the NFL owners meetings, the franchise has a new general manager (Jon Robinson), head coach (Mike Mularkey), and team president (Steve Underwood). The Titans picked a face-of-the-franchise quarterback in Marcus Mariota in last year's NFL Draft, and the team has made some key additions in free agency more recently.

And with Strunk calling the shots, the organization has a new vision as well

Strunk, the daughter of late Titans owner Bud Adams, admits she had some sleepless nights to get to this point. She's made some difficult decisions, no doubt. While taking a break in between today's sessions, however, she spoke optimistically about the outlook moving forward. She's excited about what's ahead.

"I had a vision and I agonized on how I was going to get to that vision. But my vision has been clear, and it was always to get this team on track, and to get to winning," Strunk said.

"I am passionate about this team. Since I was six years old going to my first Oilers game, I've been passionate about it. Back then I was that star-struck fan. I waited outside the locker room to get autographs just like millions of other kids have done. It's always been in my blood. The main thing now is I want to win. We all want to win, and we want to be a force in the NFL. It's time."

Following a 3-13 season, and with just five wins over the past two

seasons, the Titans have taken steps to make it happen.

Last season, Strunk dismissed coach Ken Whisenhunt, and named Mularkey the interim coach. In January, after a coaching search, Strunk made the decision to stick with Mularkey. Also in January, Strunk hired Robinson after she opted not to renew the contract of former GM Ruston Webster.

When free agency began, the Titans dove in head-first. The team traded for former Eagles running back DeMarco Murray, and since the beginning of March the Titans have signed seven new players to the team, while also re-signing several of their own free agents.

"I am so happy with how things have gone," Strunk said. "Jon has done such a good job. I think people who have graded our free agency have said 'Wow, The Titans are in there.' I think it has been fantastic.

"And Mike, from the beginning he has said he wanted to get a strong running back and we have that in DeMarco. I think it is going to help Marcus, and our whole offense. DeMarco gives us a weapon."

Strunk praised Robinson for executing the plan. And she also expressed confidence in Mularkey, who served as the team's interim coach the final nine games of the 2015 season.

"I am so happy when I hear free agents say: 'I want to play for Mike,' Strunk said. "That says everything to me, it really does. He is a good coach.

"Jon, he told me he wasn't going to go crazy overspending, that he would get us the players we need but he'd be smart about it and he's done that."

All the changes, Strunk said, needed to be made. Strunk said the Titans will continue to build the roster.

"We needed to improve, and we need to start winning. Really, that is what it is all about. And we are headed in that direction," Strunk said. "I didn't have to tell (Jon) too much. Sometimes throwing that money (at free agents) works and sometimes it doesn't. I think Jon has been judicious in his choices, and from an owner's standpoint I like what I see. I am excited about all these guys. They are really going to add to the team."

Robinson, who worked previously with the Patriots and Buccaneers praised Strunk for her commitment, and helping him make the transition to his new role.

"I would say she has been outstanding, emphatically outstanding," Robinson said of "She is Strunk. extremely approachable, she has a great personality, she is into football, and she is passionate about this football team. She wants to see this football team succeed. She wants to make the entire state of Tennessee and Nashville proud of the Titans. And she wants the fans to know they are a part of the family.

"Amy, we talk multiple times throughout the course of the week, either by phone call or text. She has made my transition to this job fun."

This week, Strunk has been surrounded by others NFL owners at the Boca Raton Resort.

Texans owner Bob McNair said he's visited with Strunk, and seen her in general sessions.

"She has been active, and in attendance and paying attention to what is going on, and seems to be enjoying it," McNair said. "I think she is very interested in the team and very committed to trying to improve the fortunes of the team."

In recent weeks, Strunk has also been more involved in the community in Nashville as well.

Strunk spoke during an event for season-ticket holders at the Convention Center in Nashville last month. Over the weekend, she attended 104.5-FM's annual

SportsFest event at Nissan Stadium, where she mingled with fans.

"She has made a concentrated effort to get out and be more visible in the public, and not just the public but around the organization," Mularkey said of Strunk. "She has been around a bunch more, and she wants to be more involved. Jon and I stay in constant contact with her, keeping her updated. She wants to know what is going on on a daily basis. She is very active, and I think that has been good for the organization."

In the coming weeks, the Titans will see more changes. Mularkey has spoken about improvements inside Saint Thomas Sports Park, from the locker room to the indoor practice facility.

The Titans have the No. 1 pick in the NFL Draft, and the team is scheduled to make eight picks.

Strunk, of course, wants to see the biggest changes on the football field.

She knows she's not the only one.

"When I first took over I felt like I had to watch and learn and see how we needed to move this team toward winning, and I think as time has gone on I was able to put my stamp on it," Strunk said. "When I see the fans, they are excited, and that makes me happy. I want to help us start winning.

"The fans, they have been great, and very encouraging to me. I want to win like they do, and I want to win for them. I want that stadium to go back to the way it was, when it was rocking, rocking because we were winning.

"Winning, it's a really good feeling and losing is a bad feeling I don't like. I want us to win games."

#### JON ROBINSON

TITANS GM JON ROBINSON ALREADY REVEALING A SEASONED GUT

BY JOE REXRODE THE TENNESSEAN SEPTEMBER 9, 2016

PAGE: 1C

This is a whirlwind process, you see, with one interview bleeding into the next flight, and that question is a test of seriousness and preparedness. It's also easy enough for the informationally overwhelmed, because Robinson asks it in his office.

Five footballs featuring his name in large letters are on the wall behind him, two for contributing to Super Bowl champions in New England, one for a decade of service there, one for his time as director of player of personnel in Tampa Bay and one personally signed by Bill Belichick. If the prospect in question handles the moment, maintains composure and takes stock of the room, the answer is right in front of him.

A couple of the 2016 draft hopefuls did just that, making it a handful overall to answer the question correctly. Everyone else?

"You see the beads of sweat forming on their faces," Robinson said, sitting in that same office Thursday, three days before the unveiling of his first attempt at a winning professional football team.

That's just one of many moments of evaluation, of course, and you don't get into the room unless you have an enticing enough combination of size, speed, strength and skills. Every answer, every outside endorsement and criticism, every filmed rep and timed sprint is thrown into a file, which ultimately shapes a decision on that player.

"An informed, instinctive call, if you will," Robinson said.

And if you make enough good ones, you win, and here's an early,

instinctive call on Robinson: He'll win. I have no idea how much or whether he can build a Super Bowl team, let alone a string of them as he helped do as a scout and then director of college scouting for Belichick's Patriots.

But the results to date, philosophy and approach of the 40-year-old from Union City suggest better days ahead for a franchise that has gone 5-27 the past two seasons. To which you say: How hard is it to have "better days" than 5-27?

To which I say: OK, fine, let's get wild and say "good days." Competitive teams playing a physical brand of football, running the ball and defending, winning enough to take part in relevant games in December and flirt with playoff bids.

In the AFC South in 2016 with this improving-yet-incomplete roster, that's not off the table. Anything beyond that in the future will hinge on effective Robinson selections, particularly at wide receiver and in the secondary.

"We'd like to be playing in the postseason," Robinson said of this team. "You want to get in the tournament. That's what we're working for daily, and the way to get in the tournament is through daily preparation."

And in the meantime, the 2018 draft is on the horizon. Yes, 2018 — among many things Robinson learned from Belichick was to look as far ahead as possible. And nothing is more important in the salary-cap era than the draft.

Take the Indianapolis Colts, which employ zero of the seven players GM Ryan Grigson drafted in 2013. That helps explain why Indy is a pretty bad team other than quarterback Andrew Luck, whose six-year, \$140 million deal could make it more difficult to put enough quality players around him.

That part of the equation is a problem Robinson and the Titans hope to have. Receiver Harry

Douglas summed up this week the feeling inside the building on Marcus Mariota when he said: "Marcus doesn't look like he's going into year two — he looks like he's going into year six, seven or eight. He's a franchise quarterback now."

If that ends up true, Mariota will go from \$6 million a year to more than \$20 million in 2018, and Robinson will face cap challenges. That's why the draft is so crucial.

It's why Robinson spinning the No. 1 overall pick into a slew of picks from the Los Angeles Rams was so clutch. It's why sensible free-agent deals — as his signings of Ben Jones, Rashad Johnson and Rishard Matthews seem to be — are important as well.

It's why one person more than any other will dictate the happiness of the Nashville sports fan over the next few years, based on "instinctive calls" that are informed by exhaustive analysis and aided by wacky questions. You should already know his name.

#### JON ROBINSON

# TITANS GM JON ROBINSON CREDITS DAD FOR TRADE BACKGROUND

BY JIM WYATT TITANS ONLINE AUGUST 17, 2016

NASHVILLE, Tenn. — Five trades in seven months.

New Titans general manager Jon Robinson has proven quickly he isn't afraid to make a deal.

It runs in the family.

The most recent example of Robinson's wheeling and dealing played out this morning, when the Titans traded receiver Dorial Green-Beckham to the Philadelphia Eagles in exchange for versatile offensive lineman Dennis Kelly.

While Robinson learned plenty at previous NFL stops with the Patriots and Buccaneers, the Union City native said he first learned the tricks of trade at a young age, by watching his dad.

"He's bought and sold hunting dogs, tractors, guns, knives, cars, boats – you name it," Robinson said of his father, Don. "I'll never forget, we used to go to James R. Cash auctions, state auctions and farm auctions, and we would buy hay rakes and bush hogs and all that kinds of stuff.

"Just to watch him haggle back and forth with people, it was kind of fun. And yeah, that sticks with you."

Robinson's memory takes him back to when he was anywhere from six to 10 years old. From his father's truck, the two listened to the Swap Shop at noon on 1240-WENK in Union City.

"I can't tell you how many things we bought while riding in that truck," Robinson said.

The experience stuck with him.

"(My dad) would generally come out on top," Robinson said, "or at least walk away thinking he came away with a good deal."

Robinson made Tuesday's trade in an effort to increase competition on an offensive line in charge of protecting quarterback Marcus Mariota, while also clearing holes for the running backs.

Robinson's previous four trades since taking over in January have panned out well so far:

- The Titans swapped fourth-round picks with the Eagles in exchange for running back DeMarco Murray, the NFL's Offensive Player of the Year in 2014 while with the Cowboys. Murray was impressive in the preseason opener on Saturday night, running for 93 yards, including a 71-yard touchdown run.
- Robinson traded the No.1 pick of the draft to the Los Angeles Rams for the 15th overall pick in the draft, two second-round picks (43 and 45), and a third-rounder (76) in 2016. The Titans also received the Rams' first-round pick in 2017, along with their third-round pick in next year's draft. It put the team in a position to make further moves, and build the roster with multiple picks.
- The Titans traded the 15th and the 76th overall pick, along with a second-round pick in 2017, to move up in the draft to land Michigan State tackle Jack Conklin with the eight overall pick. The Titans also received the Browns' sixth-round pick, No. 176. Conklin has performed well in training camp, and is on track to start as a rookie.
- On the third day of the draft, the Titans traded with the Broncos and acquired cornerbacks LeShaun Sims (5th round, 157) and Kalan Reed (seventh round, 253rd) in exchange for the 176th pick of the draft and a sixth round pick in 2017. Sims and Reed have been impressive in training camp.

The trade with the Eagles got plenty of attention across the NFL on Tuesday.

Kelly has played in 30 games, with 15 starts, after being selected by the Eagles in the fifth round 2012 NFL Draft. Kelly has started nine games at right tackle and three games at right guard and three games at left guard during his career. The 6-foot-8, 321-pounder played at Purdue.

"I like his versatility," Robinson said of Kelly. "He has really good size, he's versatile, he's played a lot of positions. He embodies the traits we look for in an offensive lineman – smart, tough, and dependable."

Green-Beckham was a secondround pick by the Titans last year, and he had his moments in 2015. Throughout training camp, however, coaches have talked about his struggles with consistency.

Robinson decided it was time to make another move.

"Not to speak on Philly's behalf, but they inquired about it," Robinson said. "They thought it was a good opportunity for him, and we thought adding Dennis would be good for our football team. We are moving on. I appreciate everything Dorial did when he was here. He bought in to what we are trying to do. But in the end we felt like this was the best decision for the team."

#### JON ROBINSON

# RESUSCITATING THE TITANS

BY PETER KING MMQB.COM MARCH 2, 2016

INDIANAPOLIS — NFL Quiz. Jon Robinson is:

- a. The Falcons long-snapper.
- b. The Vikings salary-cap manager.
- c. An equipment man for the Buccaneers.
- d. The NFL Scouting Combine's director of operations.
- e. The man holding the first pick in the 2016 draft.

Guess I'm a bad quiz-giver. The first four wouldn't be of much interest right now. The new GM of the Titans, Robinson, 40, was born and raised in the western Tennessee metropolis of Troy (pop. 760), a one-blinking-red-light burb near the borders of Kentucky, Missouri and Arkansas. Robinson nearly died twice as a child because of kidney failure, grew up baling hay on a farm and rooting for the Danny White Cowboys and played college football at Southeast Missouri. He got his big break in the business at 26, when he got hired to be a southeastern scout with the then-Super Bowl champion Patriots.

And now he's got eight weeks to decide whose name gets picked first in the draft as he tries to turn around his home-state team. In a hour-long conversation over coffee in the Westin Hotel here about his life and goals for the Titans, Robinson sat at a side table just off the bustling lobby wearing a white Titans cap. Times recognized: zero.

"That's the way I like it," he said. "It's never about me. It's about what we can accomplish as a team."

There certainly is a lot of work to do. The Titans are 5-27 in the past two years. They seem to have a franchise quarterback in Marcus Mariota, but they need help at

tackle—they allowed the most sacks in football last year-and at passrusher and in the secondary. Lots of help. In this draft, there's a tailormade pick sitting there in Mississippi left tackle Laremy Tunsil, who appears to be quick enough to keep the speed-rushers mostly off Mariota for the next few years. But what Robinson really wants to do, unlikely as it seems today, is to create a buzz for the top pick, perhaps by encouraging those beneath him to leapfrog quarterback-needy Cleveland for one of the two top passers in the draft. There's probably not enough excitement about quarterbacks Carson Wentz or Jared Goff being sure things to make that happen, but lots can change in two months. Players can rise and fall, and Robinson's certainly going to try to create action around the pick.

"I'm going to be making a pretty impactful decision for the future of the franchise," he said. "I've pondered the significance of the decision quite a bit. It's big. I'm the kind of guy, when I walk the hallways of our building in Nashville, I get chill-bumps. It's pretty cool to be working for the team in my home state. I'm a Tennessean, through and through. And I want to do something good for the people of Tennessee."

I always wonder when I see a story like this—a kid from a small town in Tennessee, who played middling college football, who was a low-level assistant at Nicholls (La.) State—how a person gets to be an NFL general manager. In Robinson's case, it started with Kalimba Edwards.

Remember Kalimba Edwards? Former linebacker at South Carolina. Drafted by the Lions as a defensive end in the second round in 2002. Had 31 sacks in seven so-so NFL seasons. When the Patriots summoned Robinson—then Nicholls (La.) State assistant coach and NFL scouting liaison-for an interview for a scouting job in the winter of 2002, personnel chief Scott Pioli handed Robinson three video tapes of Edwards to watch.

After Robinson watched, he told Pioli that Edwards had been playing out of position at South Carolina and should be a defensive end, and he took a couple of minutes to explain why. Pioli, as Robinson recalled, looked at him and said: "Just write what you see—like that—when you evaluate players. If you keep doing that, you'll have a chance in this business."

Robinson climbed the Patriot ladder for a few years, and when Pioli left to become the Kansas City GM early in 2009, Robinson was made the Patriots' director of college scouting. In taking the job, Robinson remembers going into coach/franchise czar Bill Belichick's office early that offseason to tell him how he planned to put together the board.

"I'm not going to be right all the time," Robinson recalls telling him. "But my role will be to get everything organized for you so at the end of the season you can start the process of learning about these guys. I'll strive for perfection, but I might make some mistakes."

Robinson recalls Belichick telling him, "Are you kidding me? You know how many time I've been wrong?"

In his four years in New England, Robinson got that reinforced a lot, and it should serve him well in Tennessee.

"We're going to be a draft-first team," said Robinson. "I want teamfirst, coachable guys. I want to stack good draft classes on each other, one by one. When these guys in this draft walk in the door, I want them to make a statement to our team."

Tunsil, says Robinson, "checks off a lot of boxes for us. But personalitywise, we're in the infancy stages of getting to know him and whether he'd be a fit."

I said, "He seems really reserved as a person."

"Yeah," said Robinson. "I think he likes to block people more than he likes doing talk shows."

Great line. True line.

Last point: Robinson knows he's pretty lucky to be alive, never mind running the NFL franchise 167 miles from home. When he was in fourth grade, he was struck down by the kidney disease nephritis. His heart stopped, and paramedics started it again before putting him in an ambulance for the hospital in nearby Union City. On the way to the hospital, his heart stopped again and he had to be saved. After being comatose for days, Robinson began to recover and lived a pretty normal boyhood. "What I remember," he said, "is my first question to the doctors: Am I still gonna be able to play football?" The answer was yes.

He played well enough, and was honorable enough, to get an appointment to the Air Force Academy. But he said he was miserable there, and got a discharge, moving to Southeast Missouri, where he was a play-making inside linebacker. The coaching bug bit him, and he climbed the ladder at Nicholls (La.) State. And then came New England, and then Tampa Bay for two years, and now the Titans. His home team.

"Jon is a proud Tennessean who is excited to be coming home," said the owner, Amy Adams Strunk, when Robinson was named GM. She's right. Now he's got to get his Titans out of the biggest hole in franchise history.

#### MIKE MULARKEY

#### MIKE MULARKEY THANKFUL FOR CHANCE TO LEAD TITANS

# BY JIM WYATT TITANS ONLINE SEPTEMBER 10, 2016

NASHVILLE, Tenn. — When Titans coach Mike Mularkey stands on the sideline during the National Anthem on Sunday at Nissan Stadium, he'll take a moment to count his blessings.

It's something he's done since entering the NFL as a player in the 1980s.

"I am really thankful, and I always have been," Mularkey said this week. "I feel very blessed to be able to do this, for as long as I've been able to do it."

This Sunday, however, could be an extra special moment.

At the start of the 2016 season, Mularkey wants to make good on an opportunity he wasn't sure would ever come again.

He's very grateful.

"To have another chance, I am very appreciative," Mularkey said. "I am very blessed for this opportunity, I really am. And I am excited to see where this goes. It has been a good start. What we built in the offseason, how things went in the preseason, it's been positive. And I think these guys understand what it takes, and they're having fun doing it. I really looking forward to getting (the season) started."

Mularkey, 54, was hired in January as the team's head coach on a permanent basis. Titans controlling owner Amy Adams Strunk elected to stick with Mularkey, who served as interim head coach last season, after interviewing several other candidates for the job.

At the time, Mularkey expressed his gratitude, privately and publicly. After serving previously as head coach with the Bills (2004-05) and

Jaguars (2012), he wondered if he'd ever get another chance.

Now he has one, and it starts against the Minnesota Vikings.

"I think Mike Mularkey's a heck of a football coach," Vikings coach Mike Zimmer said. "He's building them the way he wants to build them. I think you saw with the additions that they made in the offseason what they're trying to get done."

Players say they're on board, and confident in Mularkey.

"Yeah we believe in him," tight end Delanie Walker said. "Personally, I am super stoked, because he was my tight ends coach for two years. We share a bond together. The feeling is everyone in here doesn't want to let him down. We play for each other, and I think he is putting us in a great situation to win games with the coaching staff he brought in.

"I think any time a coach gets a job he as to prove himself. I think he has proven to us he is a good head coach, and he is going to show it."

Veteran receiver Harry Douglas spent four seasons with Mularkey in Atlanta when he served as offensive coordinator with the Falcons.

Douglas said Mularkey has taken a positive approach with the Titans since replacing Ken Whisenhunt during the middle of last season.

"We believed in him from Day One, 100 percent," Douglas said of Mularkey. "I think a lot more people are now seeing he was the best man for the job. We are glad as players to have him leading us.

"I have been with him since I started my NFL career. He is a great coach, he works hard, and he wants the best for his players. He knows how to make it fun, but make it tough, hard-nosed football at the same time. Whenever you have a coach like that, it makes you want to go harder for him."

During the course of the offseason, Mularkey and Titans general manager Jon Robinson worked together to reshape the team's roster, through free agency and the draft. Robinson took the lead on personnel decisions, while Mularkey put his stamp on the locker room.

Over the past several months, Mularkey implemented his style on the field, and off it. He's held players accountable, while demanding a professional, hardnosed approach. He wants to see a tough and rugged style of football on Sundays.

Against the Vikings, he'll get a chance to see just how much progress his team has made.

He's happy for the opportunity.

"I think the message from me has never changed," Mularkey said. "Since the day I first stood in front of them last year, in what was a difficult situation with the coaching change, what they heard that morning is the same thing they've heard day after day after day. They heard we were going to make changes, and we made changes. Everything we've said, we've done, and that's what they want, someone who is going to be up-front and honest with them.

"I think we've come together as a team. I think this is a very close team. I think these guys really care about each other. We want to win for one another, and we are going to do everything we can to be successful."

#### MIKE MULARKEY

#### TITANS CAMP REPORT: MULARKEY BRINGS PHYSICALITY

# BY EMILY KAPLAN MMQB.COM AUGUST 10, 2016

NASHVILLE — When the Titans announced the hiring of Mike Mularkey as coach, the overwhelming outside sentiment was: Huh? It felt like an uninspiring choice for a franchise with a budding star quarterback, defensive promise, and the No. 1 pick in the 2016 draft. In relieving the fired Ken Whisenhunt, Mularkey had gone 2-5 as interim, dropping his career coaching record to 18-37.

What's more, the Titans seemed uninterested in engaging in conversation with the hiring cycle's hottest candidates: Adam Gase, Hue Jackson, Dirk Koetter, Josh McDaniels and the like.

Surely Mularkey, 54, had convinced Tennessee ownership he had learned from his previous coaching gigs—one lasting one season (Jacksonville in 2012), the other two (Buffalo in 2004-05)—and was ready to get this job right.

"I didn't get it wrong the first two times, in my opinion," Mularkey says. "Remember, I resigned in Buffalo, for a variety of personal reasons. So I haven't changed my coaching style one bit. My philosophy and message has been consistent for 20-something years: I like being a physically tough team, and I hope you do too if you want to be around here."

As most of the NFL trends towards quickness, embracing technology and scientific edges, the Titans believe they can build a winning team by going old school. Instead of exploiting Marcus Mariota's athleticism. the offense committing to a ground-and-pound running game. Tablets are accepted, but coaches ask players to take most of their notes with pen and paper. Modern concepts take a backseat to experience; half of Mularkey's 18

assistant coaches are older than 57. Three of those men—Bob Bratkowski, Russ Grimm, Steve Jackson—had been out of coaching for at least three seasons before returning to help with the Titans. And then there's defensive coordinator Dick LeBeau, who, at 78, is using the same zone blitzes he essentially introduced to the NFL before most current players were born, but has stayed "in good enough shape to keep up with guys and yell in their face."

"Mularkey believes in a throwback culture," Mariota says. "And I think guys have really bought into it. I have. Hopefully it makes us more successful."

\* \* \*

Mularkey played nine seasons as a tight end for the Vikings and the Steelers from 1983-91. At the time, Minnesota began camp later than most teams, and the players didn't put on pads until halfway through camp. The Steelers, under Chuck Noll, hit nearly every day. Mularkey was inspired by the physicalitywins-championships approach and when he began his coaching career as a tight ends coach in 1994, he fully embraced it. "When I was coaching tight ends, we were going to be the most physical position group on the field," Mularkey says. "The culture Chuck Noll built is the one I'm familiar with and the only one I've ever wanted."

When Mularkey and general manager Jon Robinson built the Titans coaching staff, they kept narrow focus. Every assistant coach on staff either played with or coached with Mularkey at some point—the only exception is assistant secondaries coach Steve Jackson, though LeBeau vouched for him. "This is the first time in my three tries that I got all of my guys," Mularkey says. "I trust them. They don't have any hidden agendas to be coordinators, or have eyes on other jobs. They just want what I want and that's to win." That explains why on most afternoons, at least five or six chairs are crammed into LeBeau's modest office. Or why the entire team embraces physicality. "Hitting is pretty much the same as last year, but guys coming off the ball, flying around a lot more," Mariota says. "The tempo of practices has been a lot more intense."

At an intersquad scrimmage at Nissan Stadium on Monday night, it didn't take 15 minutes for evidence to emerge. Center Brian Schwenke walked off with a foot-long blood stain stretching from his stomach to his thigh (official injury: cut middle finger). Schwenke returned to action a few minutes later, by which point bodies were still flying. (After being rained out before an offday, the players hadn't hit for two days.) Rookie running back Derrick Henry powered past tacklers, proving Robinson's commitment to bruising backs this offseason—the Titans also signed DeMarco Murray-to relieve pressure and protect Mariota. The second-year quarterback appeared shaky, being intercepted by backup safety Daimion Stafford, but defense ruled the day anyway. Veteran safety Jason McCourty, who missed almost all of last season with injury, jarred a bar loose from towering receiver Dorial Green-Beckham. Even undrafted rookie defensive end Mike Smith, who sang the national anthem by nomination of teammates who were impressed by shower crooning habits, recovered a fumble from backup quarterback Matt Cassell and returned it for a touchdown.

Last year, LeBeau was in an awkward situation as co-defensive coordinator with one of his protégées, Ray Horton. Though LeBeau's influence was ubiquitous, he was frustrated by not being able to call defensive plays for the first time in his career. Back in the helm, LeBeau says he's excited to blitz a bit more, especially since there is more depth in his front seven.

"I'd be very surprised if we are not a more aggressive team this year," Mularkey says.

\* \* \*

Nobody is immune to it—not the starting quarterback Mariota, not the hotshot rookie Henry. Mularkey plays role of disciplinarian. After a long meeting, the coach will demand a player to turn in his notes. "He just wants to make sure you're paying attention," Mariota says. "It reminds you of a pop quiz," says undrafted rookie linebacker Aaron Wallace. "I was a little scared because I like to doodle a lot."

Explains Mularkey: "You're Derrick Henry, you're the big back, you're No. 2, I want to see what you've written down in your role as a special teams player. Usually the first time, it's not very good but the second time it's amazing how detailed and how much information they have because they don't want to embarrass themselves." The coach will then hand off the notes to position coaches, who can discipline at will.

"No feedback is good feedback," Mariota says.

The old-school tactics are rigid, but Mariota says players are responding. Through OTAs, Mularkey displayed a chart each week listing the most-penalized players, hoping to fix bad habits through peer-humiliation.

The coach has made at least one change to his style. "I'm trying to have a little more fun this time around," he says. "I'm making it a little more fun to come into work." Recently, Mularkey told 10 rookies there would be a pop quiz the next day. They would be called in front of the team auditorium and drilled on concepts that had been installed in the last week.

"I know for a fact that 10 of them went home and studied beyond belief," Mularkey says.

When the competition began, Mularkey called an audible. Actually, this is going to be a spelling bee. The entire room burst into laughter.

#### MIKE MULARKEY

Henry finished runner-up to guard Sebastian Tretola. The winning word: acceptable.

\* \* \*

# FIVE THINGS I THOUGHT ABOUT THE TITANS

- 1. Mariota spent most of his first offseason working out at his alma mater, Oregon. A big focal point was his footwork, specifically drops under center. "Getting more depth, timing, everything," he says. "Just being able to feel powerful doing a quicker drop while still getting the power I needed if I took a longer, deeper drop. This is something I feel like I'm significantly better at now than I was at this point last season."
- 2. One of the Titans quiet strengths last season was the defensive line, which finished eighth in the league with 3.9 yards allowed per rush. The defense actually ranked 12th in the league overall, impressive considering the team's sputtering record. Much of the success is credited to ascending star defensive tackle Jurrell Casev, as well as passrushing linebackers Brian Orakpo, who notched seven sacks, and Derrick Morgan, who recorded 4.5 sacks in just 10 games. All return for 2016, as does another player the coaching staff seems to be high on: third-year defensive lineman Da'Quan Jones, a fourth-round draft pick out of Penn State in 2014. Jones was promoted into the starting lineup last year and quietly recorded 67 tackles and 15 quarterback pressures. "If he makes the same jump he did from year one to year two," Mularkey says. "Then I think he could be something special."
- 3. LeBeau doesn't look 78, and he sure doesn't act it. The Hall of Fame coach speaks with such passion for the game—and appears in fantastic shape—it's hard to imagine him ever retiring soon. "I wish I could say I'm not done anytime soon, but the law of averages says otherwise," LeBeau says. "I'm enjoying everything I'm doing, and as long as I have the vitality to do it, I can stay up with the guys and can feel like I'm contributing to the growth of the

team, that's what I like to do. I do this because I'm a teacher, and you have to have players around to teach. You can't teach on the golf course."

- 4. I'm always careful to take too much out of one training camp practice, especially an intrasquad scrimmage. But it was hard not to be impressed with Henry, who had a handful of powerful runs and scored on two touchdown runs. Looking at his physique and the way he powers his legs, he's an incredibly tough runner to bring down. The Heismanwinner definitely has value as a bruising complement to Murray, but I'm curious to see how they will incorporate him into the passing game.
- 5. Not only did teammates nominate Smith, an undrafted rookie from Southern Mississippi, to sing the national anthem, but also the 6-foot-4, 282-pound lineman crushed it.

#### DICK LEBEAU

FORMER TEAMMATES RECALL DICK LEBEAU'S PLAYING CAREER WITH LIONS

BY JIM WYATT TITANS ONLINE SEPTEMBER 16, 2016

NASHVILLE, Tenn. — Motown Records was founded in 1959, and that's the same year the Detroit Lions signed a rookie free agent by the name of Dick LeBeau.

Detroit was a booming city at the time, the car industry thriving.

And at the age of 22, it's where LeBeau began his 14-year NFL playing career. Little did he know, it was also the dawn of an NFL career that's now in its 58th season.

"It was a great time to be in Detroit, and a great time in my life," LeBeau recalled this week. "Motown was coming on, songs were playing. The American automobile was absolutely king of the world. Everybody in Detroit was working assembly lines around the clock, and everybody had money. I have great memories of being there, playing for the Lions. I made a lot of life-long friends there. It was great."

LeBeau returns to Detroit this weekend, as the Titans face the Lions on Sunday. LeBeau, who turned 79 last week, is in his second season as assistant head coach/defense with the Titans, and in his 44th year as a coach in the league.

This week, Titans Online talked to several of LeBeau's teammates with the Lions, in addition to some who played against him during his Hall of Fame career. The players provided perspective on LeBeau's career as a defensive back, along with his mindset and personality, from 1959-1972. Those who shared a locker room with LeBeau praised him, while those he competed against talked about not only the challenges he presented, but also the respect they'll always have for a

man who has made an impact on the NFL for six decades.

"What a great guy," former Lions linebacker, and coach, Joe Schmidt said of LeBeau. A Hall of Famer himself, Schmidt, who's now 84, was with LeBeau in Detroit for 13 seasons. "I played with a lot of guys and coached a lot of guys, but Dick LeBeau stands out.

"As a player, he was always prepared, always knew what to do. And Dick was a damn good ball player. But he's also a man of great character, intelligent, a great sense of humor, and he's always been that way. He was always laughing, always smiling. He was just a good teammate, and just a good guy. I can't say enough about Dick LeBeau."

LeBeau played in 185 total games during his Lions career, which currently ranks sixth in franchise history. He accumulated 62 career interceptions, which not only still ranks first for the franchise but also is tied for 10th in NFL annals. He intercepted three or more passes in 12 straight seasons, and recorded at least five interceptions in seven seasons. He was voted to three Pro Bowls. In 1970, he led the NFC in interceptions with nine, and his 62 interceptions at the time of his retirement ranked third-most.

In 2010, he was elected to the Pro Football Hall of Fame.

Those accomplishments perhaps explain why not everyone liked LeBeau quite as much as Schmidt, and the people of Detroit.

"Oh, I remember Dick LeBeau well," said Fran Tarkenton, a quarterback with the Vikings (1961-66, 1972-78) and Giants (1967-71). "I don't speak with a forked tongue, so I'll tell you exactly what I think: He was a great, great, great cornerback, and he played on the most dominating defense of the 1960s. In fact, that Lions defensive team in the 60s was the best defense I played against other than the Pittsburgh Steelers in their glory days. I mean they had an All-Pro at

every position, and LeBeau was one of them.

"They were a nasty, nasty defense, a horror story. And Dick LeBeau was a great cornerback on a great defensive team. They were a nightmare.

"Dick was a great cover guy," Tarkenton, a Hall of Famer, continued. "But he was also a great tackler. He was a great, great cornerback. He had all the tools for being physical, for being fast, and for being able to cover and having instincts. He knew how to play. He wasn't a whole lot of fun to play against. None of those guys were."

Having LeBeau, who starred at Ohio State under coach Woody Hayes and was initially drafted by the Cleveland Browns before being cut, was like having an extra coach on the field, former teammates said.

Schmidt, in fact, said he talked to Lions management at one point about LeBeau becoming a playercoach, but it never officially happened.

Pat Studstill, a receiver, was teammates with LeBeau from 1961-67, and loved it. He recalled stories about LeBeau's smarts and toughness, and he also said he remembers him playing a guitar back then to lighten the mood.

Later, Studstill played with the Rams and Patriots.

"Dick was astute when it came to football," Studstill, 78, said of LeBeau. "He studied the game, and came up with solutions when he was playing. A lot of coaches would ask him questions. But he was also tough. I couldn't have my way with him. He could cover me like a glove, and I did pretty well with a lot of the other guys.

"I saw Dick hit some people. I saw him tackle Jim Brown. I saw him tackle (Alan) Ameche, I saw him tackle some of the big guys. Dick was a hitter, he didn't care. He wasn't afraid to stick his nose in there. He wasn't a dirty player, but he'd hit you. He was one guy I just didn't enjoy running patterns against, because he could cover you. For some reason I couldn't beat him. I could beat Lem Barney (another Hall of Fame cornerback with the Lions), but I couldn't beat Dick LeBeau. He always had me covered like a glove."

Jerry Reichow, a tight end who was teammates with LeBeau in 1959 before playing with the Eagles and Vikings, was also able to discuss LeBeau as a teammate, and competitor. Reichow was known as "Mr. Reliable' during his playing days, but LeBeau hurt his reputation, he said.

"When I was with the Vikings, I went up to catch a pass one time and all of a sudden Dick's hand snuck up there between mine and batted the ball away, and that was the first time that had ever happened to me," Reichow, 82, recalled. "I said, 'You ol' rascal, you.' And I thought, "Wow, this guy knows what he's doing back there.

"Dick was a good player, he had all the ability. But he was smart. But I tell you what a remember most about Dick—he's a great guy. We need more Dick LeBeaus in the game, and in life."

LeBeau smiled this week when relayed some of the compliments showered on him by old friends. Just last month, LeBeau lost a dear friend, Jim Gibbons, his roommate with the Lions. Gibbons, a three-time Pro Bowl tight end, died from double pneumonia at the age of 79.

"He was a good one," LeBeau said.

As a player, LeBeau said he always wanted to be known "as a good, honest, hard-working guy."

"I was blessed to have a 14-year career," LeBeau said. "I played with so many great players and friends, and I played against so many great, great players and great quarterbacks.

"The hardest guy for me to cover? I'd say it was (Hall of Famer) Paul

#### **DICK LEBEAU**

Warfield. Now he was a glider. But I had to cover Raymond Berry twice a year, and you had to deal with quarterback Johnny Unitas, who was so accurate. The Green Bay receivers, and quarterback Bart Starr, he was so accurate, too. ... The running backs, Jim Brown would dominate the league if he was playing today. And if you were going to start a football team, Jim Taylor would be the perfect guy to be the first pick because he was all football. He was a great player.

"But I played against so many great ones. I hate to just start naming guys because I don't want to leave anyone out. I played against some good ones."

LeBeau, of course, has excelled as a defensive coordinator since his playing days. He was the architect of the Steelers famed "Zone Blitz" and he coached five top-five defenses from 2004-2012 in Pittsburgh. He has a pair of Super Bowl rings from his days in Pittsburgh. The Titans enjoyed significant improvement on defense in 2015 when LeBeau joined the team.

When reached this week, LeBeau's buddies knew he was still working. They weren't shocked to hear he made his 7th hole-in-one over the summer, and they weren't surprised to hear he's still playing the guitar and singing either. They remembered him enjoying both hobbies back in the day, when he wasn't talking, or playing, football.

"A lot of us played the guitar and we all liked to sing," LeBeau recalled. "We would go to the river and have picnics and sing, and have a good time."

Two of LeBeau's long-time friends stopped to offer a joke, as if they were back in the locker room.

"He used to sing back then, but could he sing?," Studstill, laughing, said of LeBeau. "Well, let me put it like this: Dick thought he could sing. But he couldn't sing for (crap)."

"Heck, he's played about 7 million rounds of golf over the years," Reichow added with a chuckle. "He should end up making a hole-in-1 every once in a while."

As the conversations wrapped up, however, they all wanted LeBeau to know they still think the world of him, and wished him the best.

Schmidt, who still lives in Detroit, said LeBeau's always welcome. He remembers him with the heart of a Lion

"I love the guy," Schmidt said of LeBeau. "He was one of my favorite teammates, and I still consider him one of my best friends. And Dick LeBeau, everyone who knows him is proud to call him a friend. Yeah, he was a great football player, and he's still a great coach now. But he's also a great guy."

#### DICK LEBEAU

#### THE MUSIC MAN: DC-SONGWRITER DICK LEBEAU

# BY JIM WYATT TITANS ONLINE SEPTEMBER 2, 2016

NASHVILLE, Tenn. — There's a tip jar outside Dick LeBeau's office at Saint Thomas Sports Park, with a sign just above it that reads: "Will Play For Tips."

It was placed there in good humor by one of LeBeau's admirers, and the Titans defensive coordinator has many inside the facility, despite the fact the jar contained just \$2.77 as of Wednesday afternoon.

The 78-year-old LeBeau smiled when he first noticed it there. Then he picked up his guitar and started playing again.

For a select few, yesterday was filled with mixed emotions, as the Titans left for Thursday night's game against the Miami Dolphins. While the game signals an end to the preseason, it also means LeBeau's guitar playing, singing, and songwriting days will now be put on hold.

It was considered a treat.

But it's time to focus 100 percent on football, something LeBeau loves more than music or golf, or any of the hobbies he happens to excel at doing. Yet LeBeau admits, he has a passion for music, and he has since he was a little boy.

"There's music in my family," said LeBeau, set to begin his 58thyear in the NFL as a player or a coach. "My aunt played the piano, and I've had family members in choir, music teachers. My dad played in a band. My brother is a professional musician. I mean, there was always something going on in the house pertaining to music.

"The musical gene kind of jumped me a little bit, but the good Lord gave me a little athletic ability. So I have no complaints."

It turns out LeBeau, a Hall of Fame defensive back who is regarded as one of the best defensive minds of all time, got some of that musical talent after all.

LeBeau has written nearly a dozen songs, and he's regularly played the guitar in his office this offseason. Occasionally, Titans assistant special teams coach Steve Hoffman joined him. LeBeau describes the music as "country, folk rock."

"I mostly do it in the offseason," LeBeau said. "It's just a period of relaxation. It is definitely one of my favorite pastimes. I just play for myself mainly, but I have played in front of people before and they'll say, 'I've never heard that song before.' And I tell them: 'You'll probably never hear it again either.' Song writing, it's not all that easy.

"But I enjoy it. I am not going to be down there on Broadway any time soon, I can tell you that. But yeah, I enjoy it."

Titans coach Mike Mularkey, whose office is down the hall from LeBeau's, has heard the music coming from the defensive coordinator's office.

"Yeah, I can hear it down the hallway," Mularkey said with a smile. "He has a good tune, definitely. It sounds pretty good. Now I'm not sure he's going to be at the CMA Festival next year, but he has a good tune."

In many ways, LeBeau has impressed those around him since joining the team prior to the 2015 season.

Last Christmas, LeBeau recited 'Twas the Night Before Christmas to the team. He stood before the entire team on Christmas Eve and recited the poem from memory for roughly 18 minutes, without skipping a beat.

This offseason, while on the golf course, he recorded a hole-in-one -- it was his 7th.

Last season, LeBeau was largely responsible for making changes to improve the Tennessee defense, and he's expecting bigger and better things this fall, when his singing and guitar playing will be put on hold -- but not his listening.

"I listen to all kinds of music," LeBeau said. "I love music, I really do. I'm not a big fan of opera, but anything else, any genre you want to name, I love it, and I'll have it on. My personal favorites are John Prine and Hayes Carll."

LeBeau went to see Carll perform in Nashville not too long ago. Since moving to town last year, LeBeau said he's been downtown to hear music a few times. He loves the city, and the energy around it, he said.

Football, meanwhile, still gets him going. The start of another season is music to his ears.

"There's no doubt, (playing the guitar) is something I do to relax a little bit," LeBeau said. "I've run out of time for my second career, so I'll stick to coaching, I guess. But I like music, and I like my songs."

### DICK LEBEAU TALKS TITANS, CHRISTMAS TRADITIONS AND MORE

BY ANDREW MARANISS THE TENNESSEAN JUNE 12, 2016

At age 78, Titans defensive coordinator Dick LeBeau enters his 57th year in the NFL as a player or coach. He was elected to the Pro Football Hall of Fame in 2010.

What was your first experience with football?

The day I was big enough to walk, I was playing football. I was born in 1937 so, needless to say, that was before video games, because that was before video. We were outdoors all the time. We played in the post office yard in my little hometown of London, Ohio. We would go and take the "Keep off the Grass" sign down because that was our football field. Hell, I kicked my football up on the roof all the time.

Did you wear a leather helmet?

I never had a leather helmet. But when we were in junior high school, they had a closet about the size of my office. All the old equipment from the old days was in there. Way in the back, there were still some leather helmets, but nobody had to wear them. But I saw the leather helmets. I do go back that far.

You played at Ohio State for Woody Hayes and won a National Championship in 1957. My memory of Hayes is him punching a Clemson player. Was he harder on you guys than he was on that Clemson player?

Oh, definitely. He didn't hardly even hit that guy. We weren't allowed water on the practice field. Every now and then, if Woody was in a good mood, he'd give us an ice cube. Their whole concept was to make you tough enough to compete in the fourth quarter. There's an old saying that if it doesn't kill you, it's

good for you. As far as I know, Woody didn't kill anybody.

You went to college with golfing legend Jack Nicklaus. What was he like then?

The few times I got to play golf with Jack were enough to let me know that I better really concentrate on football. We were playing one time and I was screwing around with my shot and he said, 'What the hell are you doing?' I'm trying to decide what club to hit, between a 7- and 8-iron. He said, 'Take the 7-iron and hit it two grooves up and that will take about seven yards off it.' What do you mean two damn grooves, I'm just trying to hit it!

Where were you when JFK was killed?

There was a guy with this big idea for the Detroit Lions to put out a Christmas record. Friday was a lighter day of practice and they had rented this studio, and I don't know how many of us went over there, probably 10 or 15 of us who liked to And this guv choreographed the carols and songs. If you can imagine professional football players singing Christmas carols, and there were maybe only one or two of us who could carry a tune. We were working on that damn record when we heard the news.

Speaking of Christmas, you recite "The Night Before Christmas" for your teams. How did that get started? You used to do it for your mom and your aunt, correct?

I've done it for my family for a long, long time. We were middle class, and that's a nice way of saying kind of poor, but we never knew it, because everybody in town was in the same boat. They came through the Depression and World War II. Nobody had much of anything. But at Christmas time, you would have thought we were the Rockefellers. I wanted to let my family know they had passed the spirit of Christmas — giving and concern for your fellow man and the birth of Jesus.

So I thought what would be a good way to do that? I've always loved that poem. I think I'll learn it. I sit down putting together bikes and dollhouses on Christmas Eve with a beer, which is not a good idea if you're trying to learn that poem. There's more stanzas than you think. It took me a couple of years and, finally, about the third year, I said I think I'll see how far I can go without the beer. So, I started doing it just for the family.

Then, I was coaching in Cincinnati and I said, well, my defense is like my family, I'm going to do it for them. And I did, and the head coach said, "I heard you did 'The Night Before Christmas.' I want you to do it for the whole team." That's when I started doing it for everybody. I love to do it. They indulge me and act like they're paying attention. But, as I see players who maybe I haven't seen for 15 years, one of the first things out of their mouth is, "Are you still doing 'The Night Before Christmas?" It's a part of their memories, too.

You've been around great teams, mediocre teams, bad teams. How do you feel about where this team stands now in its progression?

I think we made a lot of progress last year. It just didn't reflect in the wonloss column. We were in the majority of our games and leading late in a lot of our games. You've got to go through that process in this league a lot of times. We're really looking forward to continuing that process and reaping the rewards of winning some games.

I remember my first trip to the Super Bowl with Cincinnati, we played San Francisco. It was a 14-game season, and both teams were 3-11 the year before. They looked like sudden turnarounds, but they weren't. It was a gradual build-up of a lot of things.

You're really into movies. What's your favorite football movie of all time?

When I was playing in college and pro, I went to movies all the time.

What's the one where Ronald Regan as Knute Rockne says to win one for the Gipper? Or "Father Was a Fullback" with Fred MacMurray. You ever see that? I like the feelgood stuff. I get enough of the realism getting your ass beat.

You sing, you play the guitar. Have you gotten to do any real "Nashville" types of things since you've been here?

I got to go down to a Hayes Carll concert with my son. I've been a fan of his since he started recording. I'd never been to a concert with my son. That was a milestone, and then for it to be with Hayes Carll, it made my day. Definitely without a doubt, one of the highlights of my life was that concert.

You're in the Hall of Fame and won two Super Bowls and that was a highlight of your life?

It was Hayes Carll, man. It don't get any better than that.

#### TERRY ROBISKIE

HALL OF FAMER TIM BROWN: OC TERRY ROBISKIE WILL SPARK TITANS

BY JIM WYATT TITANS ONLINE JULY 15, 2016

NASHVILLE, Tenn. – Tim Brown's NFL career began back in 1988, and when he retired 17 seasons later, his list of accomplishments was a long one.

So is his memory.

The Hall of Fame receiver remembers Terry Robiskie well. Robiskie was on the Los Angeles Raiders coaching staff when Brown arrived in the league. He was offensive coordinator with the Raiders from 1989-93, when Brown had the first of his nine 1,000-yard seasons.

Robiskie is now offensive coordinator with the Titans, something Brown wasn't aware of when he visited Nashville earlier this offseason.

"Terry is here now?, Brown asked with a smile. "Oh my gosh!"

Then, the memories flooded in.

"Let me say this," Brown said.
"Marcus (Mariota) is going to have
a lot of fun. The thing about Terry
that you love is his intensity for the
game. Man, it is unmatched by any
coach I have ever been around. He
has a passion. I am talking about a
crying, teary passion for this game
like no other coach I have been
around.

"So from that standpoint, he is going to get the most out of this offensive club and certainly get the best out of Marcus. And I think Marcus is really going to benefit from having a coach who is so passionate about the game."

Brown, a nine-time Pro Bowler who racked up nearly 15,000 receiving yards with the Raiders, was in Nashville earlier this offseason with

four other Heisman Trophy winners for a football clinic for youth at Nissan Stadium in conjunction with the Heisman Trophy Trust and Boys & Girls Clubs of Middle Tennessee.

As part of Nissan's ongoing collaboration with Habitat for Humanity and the Heisman Trust, the Heisman Trophy winners joined a Habitat for Humanity construction crew to build a new home in Nashville.

Brown believes Robiskie can light a spark under the Titans, who finished 30th in the NFL in total offense (25th rushing, 25th passing) last season.

Robiskie, who has 34 years of coaching experience in the NFL, including six seasons as an offensive coordinator, joined the Titans after spending the past eight seasons as wide receivers coach with the Falcons.

"He's a tough love guy," Brown said of Robiskie. "He'll come in and cuss you out and then pat you on the butt on the way out the door. He used to get on me all the time. It came to the point that I knew what I was going to get."

Brown predicted big things to come from Mariota following a season when he set franchise records for most touchdowns (19), completions (230), passing yards (2,818) and passing attempts (370) in his first NFL season despite missing four games with knee injuries.

Brown said other Titans, of course, will need to play well around him.

"Marcus is a rare guy, but the thing is he can make a perfect pass, and if they don't catch it, guess what?," Brown said. "Guys have to do their job around him. The thing for him is he has gain a rapport with a couple of guys on the offensive side of the ball, and know those guys are going to take care of him at all times. And you have to rely on those guys. If you look at all the great quarterbacks, they all have their goto guys. He needs to establish that as quickly as he can and work on it.

"... You know he is going to make the right decisions, and is going to do the right thing. The football part is what it is, and it is going to come natural. The best thing about a rookie is they become second-year players, so he can take all that experience from last year and become a much better player and he will because he has the talent to do that. And with all the talent the Titans are going to get around him now, he is going to be able to do great things in the future. It's going to be fun for the fans here in Nashville to watch him grow."

# TERRY ROBISKIE

NEW TITANS COORDINATOR TERRY ROBISKIE EXCITED TO SCHEME

BY JASON WOLF THE TENNESSEAN JANUARY 28, 2016

PAGE: 1C

MOBILE, Ala. – Terry Robiskie stood under the cold metal bleachers at Senior Bowl practice Wednesday afternoon and spoke publicly for the first time since being named the Titans' offensive coordinator last week.

He hasn't had time to learn much about the team's personnel, aside from quarterback Marcus Mariota, who he spoke with briefly over the phone. And he didn't want any of the Titans assistants to catch him up, either, preferring to make his own judgement calls in time.

But those aren't the only calls he's tasked with.

Robiskie will be calling plays for the first time since 2004, when he was the offensive coordinator and interim head coach of the Browns. But the excitement, he said, doesn't stem from being charged with dictating the plays, but from scheming, coaching and seeing his athletes find success.

"It's exciting to be able to sit and design something," Robiskie said. "I don't think the excitement is in, to sit down and call it. No. I think the excitement is to draw it up. The excitement is to prepare, to put it together, to practice it, to work it, and then to see them execute it."

Coach Mike Mularkey and general manager Jon Robinson have talked about wanting smart, team-first players. Of course, those seem like platitudes, attributes every organization desires.

But the process of making that a reality begins with the coaching staff, and Robiskie embodies the team-first attitude. "You draw up a play, you put it in, you call it and it's there, we miss it, whatever it is," Robiski said. "We call a bench route for a touchdown and, boy, it was wide open and we missed it. That's disappointing. I don't care who called it. It's disappointing.

"I think the joy and the greatness of (coaching), you saw something in practice or you saw something on film, and you worked it, and all of a sudden Harry Douglas catches it and scores, and then all the guys, the whole team goes crazy and is excited. That's the joy of it for me. The joy isn't to say I called it. I don't care who called it. It doesn't matter to me who called it. It's who executed it. It ain't about the play; it's about players. It's about who can make that play come to life."

Robiskie, 61, has 33 years of NFL coaching experience, including five as an offensive coordinator. He spent the past eight seasons as the Falcons' wide receivers coach, the first four working alongside Mularkey, who was the team's offensive coordinator.

Robiskie was key in the development of stars Roddy White and Julio Jones and also coached Douglas from the time he was drafted in the third round in 2008 until the veteran wide receiver joined the Titans last season.

The Falcons played against the AFC South last season, which gives him a head start on understanding the division, he said.

Robiskie said he will work in tandem with new wide receivers coach Bob Bratkowski, who was Mularkey's offensive coordinator with the Jaguars in 2012. The two are friends, he said, and will be able to strike a healthy balance.

"Bob's been in my seat, I've been in Bob's seat. We'll interchange that extremely well," Robiskie said. "I think I'll walk in his room and when I get in there too much, Bob's going to tell me to leave. He knows when to tell me to leave." Robiskie makes sweeping gestures as he speaks, and the Super Bowl XVIII ring on his right hand reveals the depth of his experience. It stems from the start of his career, and his second of 11-season run with the Los Angeles Raiders that concluded with four years as offensive coordinator.

Former Heisman Trophy-winner Jim Plunkett led Los Angeles to a 38-9 victory against the Redskins on Jan. 22, 1984.

More than three decades later, Robiskie hopes to set an "aggressive, physical, nasty" tone and eventually have another Heisman winner deliver a ring for his other hand.

If the primary reason he accepted the Titans' job was to reunite with Mularkey, a close second was the opportunity to work with Mariota.

"He looks like just a natural-born football player," Robiskie said. "He looks like a guy that just enjoys going out and playing the game, and it looks like he's having fun doing it."

#### ANTONIO ANDREWS

#### ANTONIO ANDREWS NOT BACKING DOWN FROM COMPETITION

BY JIM WYATT TITANS ONLINE JUNE 23, 2016

NASHVILLE, Tenn. – Antonio Andrews rose to the top of the top of the team's depth chart at running back last season, adding another chapter to his underdog story in the process.

Now, Andrews finds himself fighting for survival.

With the addition of veteran DeMarco Murray and a talented rookie in Derrick Henry, Andrews knows he has to prove himself all over again with the Titans.

So, what's new?

"People count me out every year, but that's just fuel to the fire, and motivation," Andrews said. "I am not trying to make no best friends. I am trying to feed my family.

"So it's the same mindset as I've always had – be the starter and keep working hard and stay consistent."

Andrews, who played in four games in 2014 after making the team as an undrafted free agent out of Western Kentucky, led the Titans in rushing with 520 yards and three touchdowns last season. He also caught 21 passes for 174 yards.

Things have changed since then, though. Following the trade for Murray, the team drafted Henry, last year's Heisman Trophy winner out of Alabama, in the second round. The Titans also have running backs Bishop Sankey, David Cobb and David Fluellen in the mix.

Andrews said it's a tight group, despite the competition.

"I am real cool with DeMarco -- we are locker buddies so we are clowning all the time," Andrews said. "I've talked to Derrick a little

bit, too. We are a close group, and we talk to each other.

"There's a lot of competition, but that will make us better. The reps are limited so when you do something you want to do your best. The competition will be upped because reps are limited and you have to perform."

Titans coach Mike Mularkey said Andrews has responded well to the competition, like the other backs.

"(He's been) very positive," Mularkey said of Andrews. "That's one thing I'll give credit to that group, if anything they've all picked up their game. They're all much more detailed. We're making less mistakes. You see no body language that has affected them and what we're doing at that position. That's one group I've been really pleased with the way they come out to work every day."

Andrews, who worked his way up to the active roster from the practice squad in 2014, said he was pleased with his accomplishments last season. While he kicked himself at the end of the year after a missed blocking assignment against the Patriots led to quarterback Marcus Mariota being sacked – and injured – and a fumble that was scooped up and returned for a score against the Texans, he felt he answered the call.

Heading into training camp, Andrews is fully aware not every running back on the roster now will make the team.

He plans to do everything possible to convince the Titans he's worthy.

"They know what I can do and they know I am only getting better," Andrews said. "I don't really worry about (the number of backs who will make it). We had a lot of running backs my rookie year, and last year we had a lot of tight ends. So you never know.

"(Last year) I reached my personal goal by becoming a starter, even if the season didn't go as planned. But I know everyone is getting better, and we've made some moves. So it is real competitive now.

"You just have to compete," Andrews continued. "At the end of the day, I am an undrafted free agent, whether I was a starter last year or not. I am an undrafted free agent and I am going to bring everything I can to the table."

### TITANS LB DAVID BASS MORE COMFORTABLE, READY TO PRODUCE

# BY JIM WYATT TITANS ONLINE AUGUST 19, 2016

NASHVILLE, Tenn. — The Titans scored a nice catch at the start of last season in linebacker David Bass.

Coming off a productive year, Bass is happy he's not in catch-up mode, and he's ready to contribute again.

He's had a solid training camp, when he's built on his reputation.

"Oh man," linebacker Brian Orakpo said of Bass, who was claimed off waivers from Chicago the Sunday before last year's season opener. "He has like a lucky horseshoe in his back pocket. This guy is around every loose ball, every interception. We have all kinds of nicknames for him. Every ball, we know Bass is coming up with it."

Bass, heading into his fourth NFL season, posted 42 tackles, 1.5 sacks and an interception last year. He started seven games, and provided a nice boost when the team lost linebacker Derrick Morgan to injury during the season.

A year later, Bass is feeling more comfortable. And he's been playing like it.

"It was on the go last year," Bass said. "I am still learning, and really, you can never learn too much. I am always trying to build chemistry and get more comfortable in the playbook. But I've had a whole offseason to work at things I needed to improve on from last year, switching to a 3-4... and I think I am better with the playbook, and making plays.

"Last year was my first year playing in the 3-4, so I am trying to get better at dropping, being in space ... and setting the edges. ... I am never satisfied, you can't be content in this game. I am working every day."

With Orakpo and Morgan set to start for the team at outside linebacker, Bass should provide a key piece to In Saturday's the rotation. preseason opener against the Chargers, Bass was credited with a tackle, just five days after a scrimmage at Nissan Stadium when he came up an interception. Linebackers J.R. Tavai and Deiontrez Mount were among those with sacks on Saturday night. Another outside linebacker, secondround pick Kevin Dodd, came off PUP on Wednesday, and he's looking to make an impact.

Bass said having a healthy Orakpo and Morgan – and depth -- will be key.

"The rotation is everything," Bass said. "If we can keep fresh bodies on the field it is going to be tough for the offenses to get a hold of what we are doing, and if they do they still have to stop us. With everybody back, we're going to be a defense to mess with. We're going to be good."

Titans coach Mike Mularkey said he's seen improvement out of Bass, who also recorded an interception – and what would've been a Pick-6 – early in camp.

"His level of play has gone up, so now you're talking about we've got two bookends with Derrick being back—and he looks really good," Mularkey said of Bass. "We're being smart about it, but he looks really good. So we've got some depth at that position, which we didn't feel like we had last year."

#### ANGELO BLACKSON

TITANS DL ANGELO BLACKSON WANTS TO PLAY FASTER IN SECOND NFL SEASON

BY JIM WYATT TITANS ONLINE JULY 1, 2016

NASHVILLE, Tenn. – Angelo Blackson sprinted around the practice field on the final day of the team's minicamp earlier this month looking like a sprinter trapped in a defensive lineman's body.

He was part of a four-man relay team, and his performance was pretty impressive – especially for a 300-pounder.

"One of my goals this offseason was to get faster," Blackson said. "I've dropped a few pounds. I wanted to add a little more speed to my game."

Blackson, of course, won't be making many long-distance runs from his position on the defensive line. He wants to impact play with quick bursts, and he feels like he improved during his first full NFL offseason.

A 6-foot-4, 318-pounder, Blackson was a fourth-round draft pick by the Titans out of Auburn in last year's NFL Draft. He played in all 16 games for the Titans last season, finishing with 19 tackles, 2.5 sacks and two quarterback pressures.

He was pleased with his offseason progress.

"It has been great," he said. "(I've) just been trying to improve on the things I know I needed to improve at and trying to take it step by step, day by day.

"Some technical things, pads level, hand placement – I've been working on a lot of things. But the biggest thing is more the approach from the IQ, from the pre-snap, being able to read formations better."

Blackson has worked at both defensive end positions this

offseason, and said he's also worked some at nose tackle.

Coach Mike Mularkey praised Blackson as he flashed during his rookie season.

"What he can do along the line of scrimmage," Mularkey said Blackson, "I think he is more athletic than a lot of the guys he is going up against. He is extremely good with his hands. The combination of that...I think he is going to be a good player."

Blackson believes he's faster, and he's in better condition heading into Year 2.

He's already looking forward to training camp, which begins the end of July.

"(Year One) was different, but like everybody, you need to adjust," Blackson said. "You just have to learn the mental, and be a mental player and put yourself in a better position pre-snap.

"I'm just taking it day by day and improving at the things I need to improve at. And when camp comes around I want to do my best and put my best foot forward."

# WHAT'S IN A NAME? TITANS CB VALENTINO BLAKE EXPLAINS

# BY JIM WYATT TITANS ONLINE SEPTEMBER 7, 2016

NASHVILLE, Tenn. —The Titans signed cornerback Antwon Blake this offseason. It's the name on his ID badge, and in the team's media guide. Since entering the NFL in 2012, it's how he's been listed on rosters.

But moving forward, he'd like to be known as Valentino Blake.

Blake has his reasons.

For starters, Valentino is his middle name. But the name change also provides a chance for a fresh start.

"I wanted to make more of a formal switch, and that's what I really prefer to be called," Blake said. "Overall, I like Valentino more. I've been wanting to do it, and I figure a new team, a fresh start, so there's no time like the present."

Blake, heading into his fifth NFL season, actually goes by a lot of names.

His nickname is "Zilla," which is referenced in his Twitter handle, "@ZillaMane41." But a lot of his friends also just called him "Blake."

#### Some more background:

"Zilla is a nickname that kind of came up," Blake said. "I actually got it my freshman year in college (at UTEP) from one of my strength coaches. I started lifting, and it was like 'Godzilla.' And some of the dumbest nicknames, they just stick if everybody likes it. It made its way home and I embraced it, and that's what they call me.

"Antwon, that's what people call me when they don't really know me."

Titans cornerback Jason McCourty is playing a different kind of name game.

#### VALENTINO BLAKE

"I call him little guy," McCourty said with a smile. "We actually all call him Zilla but I hear he'd rather go by Valentino now than Antwon. He is one of those type guys where each day you are trying to figure him out a little more.

"Hey, whatever makes him happy, I'm cool with it."

Blake is so cool with the name "Valentino" he has it tattooed on his back.

On Monday, when quizzed about the name change, Blake said he hopes it catches on, but he knows he'll still answer to a lot of names. On the team's depth chart and updated roster, he now appears as Valentino Blake.

More than anything, he wants to make a name for himself with the Titans after previous stops in Jacksonville and Pittsburgh.

"I am definitely excited to be here, especially from what I have been seeing from the team camp," Blake said. "Everyone's mood around here, you the can tell good. atmosphere is Guys are working, and everyone is looking to have a big year."

#### **KEVIN BYARD**

#### TITANS ROOKIE KEVIN BYARD HAD TO GROW UP FAST

# BY JOHN GLENNON TENNESSEAN.COM JULY 19, 2016

He wasn't ready to be a father figure, not at the age of 14.

But Kevin Byard didn't have much of a choice at the time.

When his parents divorced in 2007, Byard headed south to Atlanta with his mother, older brother and five younger siblings — including three little sisters ages seven, five and three.

There was no plush new home awaiting the U-Haul when it rolled in from Virginia, no sense of financial security for the family either. They lived in the basement of a friend's house at first, wondering how they would afford to set out on their own.

The resulting circumstances meant Byard would grow up much quicker than expected, as — even in high school — he and his older brother took responsibility for the younger members of the family while their mother worked long hours as a waitress at the Piccadilly Restaurant.

Byard helped hold his family together through the years, even as it was evicted seven times in less than a decade.

Though he missed out on many of the traditional teenager experiences along the way, Byard — a former Middle Tennessee State University standout who's now a Titans rookie safety — credits the difficult times earlier in his life for helping to forge an advanced maturity and focus.

Those are some of the traits the Titans saw in Byard when they chose him in the third round of the NFL draft. He signed his contract last week and will compete for a place in the starting lineup when training camp begins next week.

"When I look back at that time, it was definitely the most adverse time in my life — my mom moving with little to no money, and me and my oldest brother having to be caretakers for my little brothers and sisters," Byard said. "But it's definitely something I feel like groomed me into the man I am today and into being responsible at a young age. It definitely helped me grow up fast."

Crying all the way to Georgia

Byard's mother, Artina Stanley, was taking online college courses at the time of her divorce, so she'd recently received a Pell Grant check for a couple of thousand dollars.

Stanley put almost all of that money into the family move, figuring a fresh start in Atlanta would be good for a couple of reasons. It would provide more athletic exposure for Byard, who was already showing signs of becoming a very good football player. And one of her best friends lived in the area.

"I knew I had to take advantage of the opportunity to go, so I closed my eyes, got in the U-Haul and got on the road," Stanley said. "We all cried the whole way to Georgia, but I felt in my gut it was just the right thing to do.

"By the time we got to Georgia, I might have had 100-something dollars left. I was scared, very afraid."

Stanley's friend connected her with another friend, who lodged the family of eight in a finished basement. Within a couple of weeks, Stanley landed her job as a waitress, a job she still holds.

But with Stanley having to work from 11 a.m. until 9 p.m., Byard and his older brother, Kavonne, took on parental roles at home — even as they attended high school and played football.

"It was a trying time for me because I was always the type of parent that was saying I will never have my

children watch my children," Stanley said. "But I had no other choice.

"(Kavonne) had to pick up one of his baby sisters at day care every day. Kevin would be at home straightening up the house or making sure his little sisters and brothers had lunch, or possibly preparing dinner or whatever. They had to do all this between the time they were dismissed from school and when they had to go back to practice at 4. They had to do this before they could do anything else."

Said Byard: "When my mother came home at night, we had to make sure the house was together and everything. My sisters were still so young that they were just running around, acting crazy. So it was definitely on our shoulders. We were the ones getting yelled at, not the younger ones."

Byard admits he wasn't always thrilled with his new responsibilities, but he understood and accepted them.

"I was just 14 going on 15, so being that age, you really want to be a teenager," he said. "You want to go out there and do the different things that everybody else is doing, but you've got to make that sacrifice.

"You gotta' change from being a teenager. You can't go out. You have to come home and make sure the house is clean. That was pretty much the biggest change for me, doing stuff that I didn't want to do. But it was something I had to sacrifice for me and my mother."

I got your back, Mom

Stanley worked more than one job to provide for the big family, taking part-time positions at Golden Corral and at Primerica Insurance at different times.

"I had to show my children that hard work pays off," she said. "Never wait for anyone to bring you anything. You work hard until you accomplish what you want to accomplish." But even with her incomes, as well as the support provided by Byard's father, it was difficult making ends meet and paying all the bills.

Byard recalls having to pick up and move three times during his four years of high school.

"When we got out of the basement and got our own place, things kind of stabilized a little bit," Byard said. "But it definitely never really got easy."

In fact, Stanley said the family has been evicted seven times in the nine years since moving to Georgia.

"There have been times we had to move, or we'd have the heat turned off on us," Stanley said. "But we were never homeless and we have never been hungry. That always makes me smile."

Through the hard times, Stanley said neither Kevin nor his older brother ever wavered on their decision to stay with their mother, nor shirked the responsibilities to their younger siblings.

"I think there were times where Kevin wondered, `Why do I have to do this?' "Stanley said. "But at the same time, he was like, `I got your back, Mom. Don't worry about it. We got it.' "

#### A room for every child

Even before Byard signed his contract, the advances he was able to get after the Titans drafted him last April allowed for an important step: He moved the family into a bigger Atlanta home — one with a room for every sibling — and began paying the new rent as well.

"I hated having to see her pack up and keep moving like that," Byard said. "I just wanted her to be somewhere stable. She doesn't have to move anymore."

Said Stanley: "That was an amazing, amazing blessing for me that he was able to do that. That was one of my biggest worries all of my

life, like, 'Oh God, am I going to get the rent?' "

Stanley is still working at the Piccadilly Restaurant, where she keeps her regular customers informed on her children's accomplishments. Kavonne is working toward a master's degree at Valdosta State, while another brother is preparing for his first year at Wagner College in Staten Island, N.Y.

"It's been a tremendous challenge to all of us," Stanley said. "But I'm starting to see the fruits of our labor."

Byard, meanwhile, appears to have a bright future with the Titans, who were every bit as impressed with his work ethic, learning ability and intelligence as they were his talents on the football field.

He tested out better than any other prospect in terms of his ability to process the schemes and defensive information the Titans threw at him during the interview.

"We try to give the same questions and the same board work to everyone, so it's a fair evaluation," Titans coach Mike Mularkey said. "He just clearly stood out, to be able to get back up there and spit it back out. ... He was easily the best on the board in being able to retain (information) and shoot it back at us."

Byard is looking forward to battling for a starting job in training camp, and to beginning his NFL career less than an hour away from where he starred for the Blue Raiders.

His status these days is a far cry from what it was a decade ago, when Byard began to play a father-figure role to five younger siblings in the basement of a friend's house. But who's to say where life might have led him otherwise, had he not endured the hardships and learned the lessons he did during that time?

"At the end of the day," Byard said, "it definitely helped me out to become a better person."

#### JURRELL CASEY

# TITANS' JURRELL CASEY GUARANTEES MORE PRO BOWL APPEARANCES

BY JASON WOLF THE TENNESSEAN JULY 28, 2016

PAGE: 1C

Jurrell Casey has said he regrets twice turning down invitations to the Pro Bowl as an alternate before finally participating in his first allstar game last season.

But the Titans' defensive end guarantees there are more Pro Bowl appearances in his future.

"Oh, definitely. Plenty more to come," Casey said last week after helping serve fast food customers breakfast during a promotional appearance in Bellevue. "It's just a start to the beginning. And it's up to me to make sure it happens, though, so I'm going to go out there and do that."

The Titans report for the start of training camp Friday with an updated coaching staff, roster and practice facilities, as well as a renewed focus to put the last two woeful seasons behind them. Tennessee produced an NFL-worst 5-27 record during that stretch.

"It's something that I've been looking forward to since the end of last year," Casey said, "and after the season we had, you can't be nothing but ready for these next several weeks and the season. And I think hopefully, a lot of the guys come back with the same mindset. ... Come out, stay healthy and be ready to dominate."

The defensive line, among the strengths of the team, and the entire starting front seven remain among the few aspects largely unchanged from a year ago.

Casey will again line up alongside nose tackle Al Woods and defensive end DaQuan Jones in the Titans' 3-4 defensive front. Woods, who visited the Seahawks this offseason.

re-signed with the Titans for three years and \$10.5 million.

Starting outside linebackers remain Brian Orakpo and Derrick Morgan, whose 2015 season was cut short by a shoulder injury that required surgery. Starting inside linebackers remain Wesley Woodyard and Avery Williamson.

The consistency, Casey said, should only help.

"I think our front three, our front seven is going to be a dominating force this year," Casey said. "I think a lot of teams are going to have a hard time competing with us. Guys got the right mindset, to come in with that dominating mindset. Guys are just ready to perform. All I can do is wait for camp to start up and see if what we talk about is going to live up to expectations."

Blitz-happy Hall of Famer Dick LeBeau, who joined the staff a year ago as assistant head coach/defense under Ken Whisenhunt, has transitioned to defensive coordinator under coach Mike Mularkey and vows an aggressive approach in 2016.

Former defensive coordinator Ray Horton accepted the same position with the Browns, leaving LeBeau as the lone figurehead on that side of the ball. Casey appreciates the freedom he's afforded.

"He's actually been great. He allows me to go out there and play the way I love to play," Casey said. "He don't put any restrictions as most 3-4s do, and Dick, he lets me go out there and experience the game the way I want to do it. As long as I abide by the rules here and there throughout the defense, I'm free to do as I please, and I thank Dick for that because a lot of times you get coordinators who want you to play the way they want to play, and I think it's going to just allow me to open my game a lot more."

Last season, Casey started all 16 games for the second year in a row, finishing with seven sacks and 54

tackles. He also knocked down three passes.

This season, he's looking for more.

"Expectations for myself is always high," Casey said. "I always try to come out and be the best player on the field, when I step on the field, and try to be the best in the league. That's going to always be my goal and my passion, to go out there and dominate the field whenever I get the chance. And this year I'm looking for big numbers again."

#### JURRELL CASEY

# JURRELL CASEY CHALLENGED ON AND OFF THE FIELD

# BY JIM WYATT TITANS ONLINE APRIL 21, 2016

NASHVILLE, Tenn. —Jurrell Casey has proven he can hold his own on the football field.

The 305-pound defensive lineman has pushed around, maneuvered past, and outworked large offensive linemen for five years in the NFL as a member of the Tennessee Titans.

Yet he's met his match off the field in fiancée Ryann Gray, who has passed the bar exam in California and Tennessee after graduating from Loyola Law School. She's currently with the Public Defender's Office in Nashville.

"She's a very strong woman," Casey said of Gray. "I am very proud of her."

So, does Casey ever win any arguments?

"Never," Casey said with a smile. "We debate all the time. It is actually great. She teaches me a whole lot, but you ain't winning no (argument)."

Casey doesn't seem to mind. On the couple's wedding website, in fact, Casey is wearing a shirt that reads "Real Men Marry Lawyers."

The Titans, of course, don't mind if Casey comes up on the short end of verbal sparring over board games, household chores or hot topics with his lawyer fiancée – the two are scheduled to be married on July 1. Just as long as he wins his battles on the football field, that's all that matters.

And coming off a Pro Bowl season, Casey said he's as motivated as ever. He said he learned from the experience, and picked up some valuable tips along the way. "Definitely," Casey said. appreciate Pro Bow1 (the experience) every day, especially to get the opportunity to be around all the great players. I think it was a real eye-opener for me to see how hard you have to work to get there and when you do get there, the learning experience you can get from those guys. You are only around them for a short period of time, but they have a lot of knowledge and it is something that is pushing me to try and get out there again for another year."

Casey does have one regret, he admits. Previously, he turned down two chances to go to the Pro Bowl an as alternate.

In 2015, Casey started all 16 games at defensive tackle, and tied for the team lead with seven sacks. Casey ranked second on the team with 11 tackles for loss, and a career-high 28 quarterback pressures, while also racking up 86 tackles.

After turning down a chance to go to the Pro Bowl in back-to-back years as an alternate, Casey opted to go this past year when a spot opened up. In 79 career games, he's recorded 28 sacks, and totaled over 70 tackles in all five NFL seasons.

"I definitely wish I would've done it earlier," Casey said. "It actually humbled me a little bit, seeing all the guys there. I think I should've just went as an alternate, at the end of the day it wasn't that bad. You have so many great players in this league, I can't be a guy who thinks I am better than the next guy because everyone is fighting every year to get there. I think it has humbled me a whole lot, to think when you do get in as an alternate just take it. It's a great learning experience going there."

A two-time team captain, Casey reported to the team for the start of the offseason program on Monday. He's been working out with his teammates the past few days, preparing for the 2016 season.

Following an offseason of change – 10 new players have been added since March -- inside the building, Casey said he's ready for more success in 2016, individually, and as a team. He learned by watching some of his peers at the Pro Bowl.

His bride-to-be, of course, also keeps him on his toes.

"I am here for the long haul and I am dedicated to this team, so no matter, every time the season starts I know we are looking to get on the right path and start winning games," Casey said. "I am very confident. We can only really go up, we can't really go down any more."

#### MATT CASSEL

### TITANS' MATT CASSEL IN FAMILIAR ROLE BACKING UP MARIOTA

# BY TERRY MCCORMICK ASSOCIATED PRESS AUGUST 3, 2016

NASHVILLE, Tenn. (AP) — In one sense, Matt Cassel's football career is right back where it started — even before he entered the NFL.

Cassel signed a one-year deal in the offseason to back up Tennessee Titans quarterback Marcus Mariota, the 2014 Heisman Trophy winner from Oregon.

A dozen years earlier, while in college at Southern California, Cassel had an up-close view of another Heisman Trophy winner. Cassel backed up USC star Matt Leinart, who won college football's highest individual honor in 2004.

In between, Cassel has carved out a nice career of his own, one that has included six NFL stops and has ranged from filling in for Tom Brady to earning a Pro Bowl berth for the Kansas City Chiefs in 2010 with a little of everything in between.

At age 34, Cassel knows his role now is to mentor Mariota and be ready to be called upon just in case.

The Titans made the decision to go with Cassel, and a few weeks after signing him moved on from last year's primary backup Zach Mettenberger, who was waived and claimed by the San Diego Chargers.

Not only is the Titans organization what Cassel was seeking after splitting last season between Buffalo and Dallas, but the Nashville area was a fit as well.

"It was a great fit for me. I think not only from an organizational standpoint, but from a place to live," Cassel said.

"I also understand my role. Obviously, we've got a very young, talented quarterback ahead of me. I was in a program when I was young where my elder was Tom and I was able to learn a lot, and I understand that my role is to come in and help him develop and be the best he can be

"Anything I can do to help him along the way is something that will be valuable to the team and help us win games hopefully."

Mariota started 12 games as a rookie last season and threw for 2,818 yards and 19 touchdown passes. Cassel admired Mariota's play from afar and now appreciates it even more up close.

"In my mind, for a young guy to come in and play the way he did last year, and then also actually sit here and evaluate him this offseason, I've been impressed with each and every facet of his game," Cassel said.

"He's very smart. He's talented and he can make all the throws, but he's also got an unbelievable ability to make people miss and run.

"The sky's the limit for him. He's just got to continue to work, and I don't think that's an issue for him. He's one of the first guys in the building every day. I've got nothing but respect for him, and I love working with him."

The feeling is mutual in terms of what Mariota takes from watching and listening to the veteran in practice and the meeting room.

"He's been incredible for me, and (third-stringer) Alex Tanney has too. To have the quarterback room the way it is now, for me, it's been really helpful," Mariota said. "After every single set, I can talk to one of those guys and ask them what they saw."

Cassel has been on good, bad and even great teams at times in his career. Although the Titans have won just five games combined over the past two seasons, Cassel is optimistic.

"I think we're headed in the right direction," Cassel said. "I know one

thing, this team is a team that likes to work. We're young, but at the same time, these guys all give great effort.

"We had a great offseason. Now it's about coming together in camp and pushing each other and understanding the system and what the coaching are trying to accomplish on each and every play and growing as a team."

NOTES: The Titans have waived cornerback Bennett Okotcha, who had a shoulder injury. Okotcha joined the team May 16 as an undrafted free agent from Texas-San Antonio. ... Titans coach Mike Mularkey said Tuesday that wide receiver Kendall Wright "tweaked his hamstring" in practice.

#### MATT CASSEL

#### NORM CHOW: TITANS NEARLY LANDED MATT CASSEL IN 2005

# BY JIM WYATT TITANS ONLINE MARCH 11, 2016

NASHVILLE, Tenn. – Quarterback Matt Cassel became a member of the Tennessee Titans this week. If Norm Chow got his wish, it would've happened 11 years ago.

"Things turned out OK for Matt," Chow said with a chuckle. "He's about \$50 million richer now than he was back then, and he's had a heck of a career."

The Titans signed the Cassel on Thursday as the team's back-up, behind starter Marcus Mariota. Cassel has played for the Patriots, Chiefs, Vikings and Cowboys during his 11-year NFL career.

Back in 2005, Cassel was a relative unknown leading up to the NFL Draft. He played sparingly at USC behind starter Matt Leinart, although Chow knew him well, having served as USC's offensive coordinator from 2001-04. Chow remembers how crushed Cassel was when he didn't get the job after Carson Palmer graduated.

Chow joined the Titans as the team's offensive coordinator in 2005. He said he'd convinced Titans general manager Floyd Reese and the scouting department to sign Cassel as an undrafted free agent following the completion of the 2005 draft.

"As soon as the draft was over, I was going to call Matt and he was going to come to the Titans as a free agent," Chow recalled on Thursday night from Los Angeles, where he was en route to see the Lakers-Cavs game. "Then, the seventh round occurs, and we're in that crazy room downstairs and someone runs down and says "They just drafted your boy. It was Matt Cassel."

"They" turned out to be the New England Patriots, who selected Cassel in the seventh round, with the 230th pick of the draft. Chow couldn't believe it, considering Cassel completed just 20 of 33 passes for 192 yards, with no touchdowns and one interception, in four seasons at USC.

The Titans had quarterbacks Steve McNair and Billy Volek, and Chow thought Cassel was worth developing.

"People thought I was nuts because Matt never had a chance to play. He had to send out practice tape," Chow said of Cassel. "But USC needed a quarterback to throw at Pro Day that year, and Matt wowed them at Pro Day.

"It's crazy. It was all set up. And I had already told Matt earlier – I am going to call you because you are probably not going to get drafted. How could he, because he never played?"

Cassel, who has thrown for over 17,000 yards in his NFL career, smiled on Thursday, when asked if he thought he was close to being a member of the Titans back then. New Titans general manager Jon Robinson was with the Patriots then as a scout.

Cassel was third on New England's depth chart behind quarterbacks Tom Brady and Doug Flutie in 2005 after beating out two veterans, Chris Redman and Rohan Davey. He ended up playing in 30 games for the Patriots over the next four seasons, and started 15 games in 2008 after Brady suffered a season-ending injury in the preseason.

"I know that there was contact made from the Tennessee organization, but it never came to fruition obviously because I got drafted," Cassel said. "But Norm coached me in college, so there was a connection there in terms of the possibility of me coming here."

The next year, of course, Chow was in a positon to get another one of his former USC quarterbacks in Leinart, but the Titans drafted quarterback Vince Young out of Texas instead.

Chow is convinced the team would've snagged Cassel had he been around after the draft.

"They didn't listen to me about Matt Leinart," Chow said with a smile, "but they listened to me about Matt. Some people thought I was crazy, because no one had really seen him play.

"Matt deserves so much credit because he worked so hard to get to where he is today. I am really happy for him."

#### JACK CONKLIN

#### TITANS' JACK CONKLIN FUELED BY SCHOLARSHIP SNUB

BY JOHN GLENNON THE TENNESSEAN SEPTEMBER 9, 2016

PAGE: 1C

At some point on Sunday — maybe when he wakes up, maybe when he drives to Nissan Stadium, maybe when he puts on his Titans uniform before the season opener — rookie right tackle Jack Conklin's thoughts will drift back to the snub.

It was only four years ago, after all, that Conklin, try as he might, couldn't attract the attention of the college football world.

Hard as it is to believe now looking at the 6-6, 308-pound Conklin — the Titans' first-round draft pick last April — not a single Division I football program offered him a full scholarship coming out of high school.

A walk-on at Michigan State, Conklin conquered one challenge after another, eventually earning a scholarship, winning All-American status and becoming the eighth overall selection in the draft.

But Conklin has never really forgotten the sting of that collegiate cold-shoulder, nor does he want to.

It fuels him.

"I still think about it a lot," Conklin said. "It's that chip-on-the-shoulder mentality. It's where I came from. I think about it every day, all the work I had to put in to earn that scholarship and get to this point. I know I need to keep that mindset going to get to where I eventually want to be in the NFL."

What about me?

Try as they might, Darren Conklin and son Jack just couldn't understand what was going on around them during Jack's high school senior season in 2012.

Or, more specifically, what was not.

Despite the fact he was the son of a high school football coach, and despite the fact Conklin had grown to about 6-6 and 290 pounds, he wasn't drawing the kind of significant college interest that merited a scholarship offer.

"It was tough for me being both a coach and a parent because I'd sit there and say, 'I know he's good enough," Darren Conklin said. "We knew that he had it in him and believed all along he had all the tools and attitude, and that people just weren't seeing it. But there are times you start to wonder, 'Maybe I'm wrong."

In retrospect, there were probably a few reasons why Conklin received such little interest.

One was that he came from a small school in sparsely recruited western Michigan. Plainwell High hadn't sent a high school football player to a Division I college in decades.

Second, Conklin began his high-school career as a 6-2, 225-pound fullback/tight end, not necessarily the kind of measurements — or positions — that excite a lot of big-time college recruiters. His position switch, and his weight gain, occurred later in high school.

Third, Conklin enjoyed playing basketball, too, so while many of the top football recruits were attending college football recruiting camps, Conklin was on the hardwood.

"I played a lot of basketball in the spring, so I really didn't go to my first college camp until summer going into my senior year," Conklin said. "I think playing basketball really helped me be a better athlete, but it probably didn't help the football recruiting."

Added Darren Conklin: "We got a late start in recruiting, so a lot of schools were already full.

The recruiting process now has been focused on 10th-graders to such an extent that it's silly."

Finally getting noticed

Conklin initially decided to attend Fork Union (Va.) Military Academy, a prep school that he hoped would allow him one more year to catch the eye of more college scouts.

But it was just about then that Michigan State — the arch-rival of Michigan, where Conklin's father and mother had gone to school — finally saw the light.

After watching some late film on Conklin, Michigan State invited him to the campus a few times and eventually reached an agreement: If Conklin was willing to walk on at Michigan State — and if everything went well that first year — the Spartans would reward him with a scholarship in his second year.

"I think probably some guys that come in on scholarships they've already arrived a little bit," Conklin said. "I was at the bottom and I knew I had to keep working hard. I had to do more every day than these other guys did. I probably wouldn't have had that same mindset I'd come in οn scholarship."

Conklin redshirted his freshman season, but earned a starting spot in his second year. The ground-heavy attack of the Spartans proved a perfect fit for Conklin, who developed a reputation as a punishing run blocker on his way to becoming a Sporting News first-team All-American during his final season.

"I think he always had that extra healthy motivation," Darren Conklin said. "I know there were plenty of times that Jack looked across the field and said, 'That guy got a scholarship and I didn't. I'm going to put him on his back 20 times today to prove to that school what they missed out on."

## JACK CONKLIN

# FIRST-ROUND PICK JACK CONKLIN SETTLING IN WITH TITANS

# BY JIM WYATT TITANS ONLINE AUGUST 6, 2016

NASHVILLE, Tenn. – Jack Conklin hasn't played in an NFL game yet, but that doesn't mean he hasn't faced pressure in his rookie season.

Take, for instance, the heated battles that go on between the offensive linemen and defensive linemen every day in training camp. He had one earlier this week with the "WWE belt' on the line.

Conklin, the team's first-round pick out of Michigan State, won his while working against edge rusher Derrick Morgan. It gave the whole unit bragging rights.

"Those situations I want to be in," he said. "It's the most game-like situation I think I am going to be in around practice. The pressure is on, and it's a game-is-on-the-line kind of thing. That's why you play football."

Conklin has settled in nicely for the Titans during his first NFL camp. He's worked with the first group at right tackle from Day One, and hasn't flinched.

"He's done a great job," quarterback Marcus Mariota said of Conklin. "He hasn't been overwhelmed too much as far as I've seen. He's come in and stepped up. Obviously everyone is going to have their mistakes. But he's learning from them and continuing to grow. We are going to need a lot of him out of that right tackle spot."

"Jack has been very solid, there's no question," coach Mike Mularkey said. "You wouldn't know he was a rookie."

Defenders have also been impressed.

"I think he is doing really well," Morgan said. "It is tough to come in as a rookie lineman, but he is holding his own. He has been consistent."

Offensive line coach Russ Grimm said Conklin remains a work in progress, but he also likes what he's seen.

"He is getting there," Grimm said.
"Obviously he is not there yet, but
Jack is a physical player and he is a
smart guy but obviously he is a
rookie. There's going to be some
growing pains, but so far he has
been making some good progress."

A 6-foot-6, 308-pounder, the Titans drafted Conklin with the eighth overall pick back in April. When veteran Byron Bell suffered a season-ending ankle injury during the offseason, Conklin went from splitting time to getting pretty much all the reps with the first-team unit, opposite left tackle Taylor Lewan.

Conklin has endured some teasing from Lewan, who went to rival Michigan.

But he's learned a great deal from him as well, he said.

"Taylor has been a big help for me, a guy who has gone through it," Conklin said. "He's a guy who I can really ask any question and he'll give me a good answer for it.

"Yeah, there's always a jab here or there (about Michigan State), but we are teammates, and we are Titans now, and that is what matters, the Titans winning."

Mularkey said he anticipates Conklin will make some mistakes as he grows as a player, but said they've been few and far between so far

When the Titans open the preseason on August 13 against the Chargers, Conklin will be tested even more.

Conklin plans to be ready.

"I am starting to understand the offense better, and now it is less

thinking, "I need to go here, or here'," Conklin said. "Now I can just move fast and get in the right position, and that's the point you want to be in, to move fast.

"The game is definitely faster at this level, and these guys are the best of the best. You have to be focused and locked in at all times. It goes from being one or two guys on the team to the entire defensive line, so you have to be on the top of your game.

"I am just going to keep working. It's my first camp and I hold myself to high standards and I want to be one of the best guys in the country at my position. I want to be in the right spot and know exactly what I am doing when the games come. But I am excited, and I am having fun."

## PERRISH COX REDEEMS HIMSELF WITH LATE INTERCEPTION

# BY JIM WYATT TITANS ONLINE SEPTEMBER 19, 2016

DETROIT, Mich. – As Titans coach Mike Mularkey made his way to the field for Sunday's game, he crossed paths with cornerback Perrish Cox.

According to Mularkey, Cox made a prophetic statement leading up to kickoff.

"We talked about needing (an interception), and he said before the game walking down the tunnel he was going to get one," Mularkey said of Cox.

Cox ended up getting that interception, of course. He picked off Lions quarterback Matthew Stafford with 22 seconds left to preserve Tennessee's 16-15 win.

With a smile, Cox said it's not necessarily a sign he should play the lottery tonight.

"I always tell everybody I'm going to get an interception," Cox said laughing. "You have to believe it, and that's my main goal."

Stafford credited Cox for the well-timed play. The Lions were on their own 45 when Cox picked off Stafford at the 47-yard line.

"Guy made a good play," Stafford said of Cox. "He was guarding Anquan (Boldin) on the outside and just kind of sloughed off, and that's a tough one. (Eric) Ebron had some tough outside leverage, so he kind of had to cut his route short and it was the right job by him. Obviously, hindsight's 20-20, I wish I wouldn't have thrown it. But he was guarding somebody else and came off and made the play."

Cox admittedly struggled earlier in the game.

## PERRISH COX

He gave up some plays, and missed a tackle that resulted in a big play for the Lions.

"I didn't have the first half I wanted, but my teammates and coaches had faith in me," Cox said. "They just told me to keep my head up and you'll make the play. I just wanted to make a play, man. The offense scored and came through and left it in our hands, and I was glad I could make a play.

"... If you're a corner, things are going to happen. You can't be perfect every play. It's a tough position when you're going against a couple of world-class athletes. ... But my brothers, they had my back and had confidence in me. At the end of game the opportunity came, and I was glad I made the play. A big weight got lifted off of me."

Cox's play was part of another impressive defensive effort for the Titans, who sacked Stafford four times. Outside linebacker Brian Orakpo led the way with two sacks, and linebacker Kevin Dodd and defensive lineman Karl Klug also recorded a sack.

In two games, the Titans defense has only allowed one touchdown.

"That was huge for Perrish," linebacker Avery Williamson said. "I was so happy for him. I think that just shows our defense never gives up, and that has been our mindset since last year.

"When things don't go your way you have to keep fighting. We kept fighting, and we came out victorious."

## PERRISH COX

## PERRISH COX READY TO REPLACE BAD MEMORIES WITH GOOD ONES

BY JIM WYATT TITANS ONLINE AUGUST 9, 2016

NASHVILLE, Tenn. – Perrish Cox has turned the page, and he's hoping the next chapter is his best yet.

Coming off a disappointing season in 2015, the Titans cornerback is optimistic about what's ahead for 2016 -- for himself, and the Titans.

"I wasn't happy with last year," Cox said. "It was everything. It was me not making plays I could've made, me guessing routes instead of me playing my own game. And then to get injured, and when I did get back to myself we were on the losing end.

"I was more frustrated with last season than anything, and to not finish like I wanted to finish, it hurts. It makes me frustrated and it makes me mad. I know I have to go out and show what I can do because I know I can do it."

Cox, who signed with the team as a free agent last offseason after playing previously with the Broncos, 49ers (twice) and Seahawks, played in 13 games for the Titans after earning a starting spot. He had an interception, and also tallied 31 tackles and seven passes defensed.

But he admits he also batted inconsistency when he played. He didn't make plays he thought he should have in the run game and in pass defense. Late in the season, his effort was called into question when he failed to make a hit on Jets running back Bilal Powell near the goal-line. It was part of an embarrassing team performance which resulted in a 30-8 loss.

Heading into camp, Mularkey said tackling is one of the things he's looking for in the fight for the starting outside spot opposite Jason McCourty. Cox's chief competition

for the spot – Brice McCain – has been sidelined with a hamstring injury in camp.

"I'd like to see who can be the most consistent, and I've been saying that really from early on," Mularkey said. "Making the plays, being where they're supposed to be. When we get into these games, who's going to force the runs like we want. If you play corner for our team, you have to tackle. That's important, we going to see who wants to tackle."

Cox said he wants to leave no doubt in the fight for the starting spot.

He believes he's poised for a solid season.

"I want to be the best, not just on the team, but around the league," Cox said. "I am looking at the bigger picture, as far as what I can do right now. I want to make it to the playoffs. I want to get back to the Super Bowl again. I want to help change the atmosphere of the Tennessee Titans. If I can do my best to help that out, and compete to be the best, I think that will help out.

"Last year was a frustrating one, but I plan on making this one better. And I know I can do it. I've worked hard, I've competed against players my whole career as far as making the team and earning a spot. So I want to earn it by showing what I can do. I hope my teammates, the guys I am competing with, do the best they can. But I want to earn it and I want to come in and make as many plays as I can to help the team."

## KEVIN DODD

# DICK LEBEAU PRAISES TITANS ROOKIE LINEBACKER KEVIN DODD

# BY JOHN GLENNON THE TENNESSEAN SEPTEMBER 30, 2016

In his two stints as the Pittsburgh Steelers defensive coordinator, Dick LeBeau coached a host of outstanding linebackers — Kevin Greene, Greg Lloyd, James Harrison, Joey Porter, Chad Brown and Lamarr Woodley to name a few.

So when LeBeau, now the Titans' defensive coordinator, offers up some comparative praise for a young outside linebacker, it's notable.

On Thursday, LeBeau said that Titans rookie outside linebacker Kevin Dodd, who played a 4-3 defensive end position in college, has made the switch to a 3-4 NFL outside linebacker better than any player he's coached in the past.

"I've never had a guy make a transition from a down defensive lineman in college to outside linebacker (in the NFL) fit in quite as well as he's done," LeBeau said of Dodd, a second-round pick who missed much of the offseason while recovering from foot surgery. "You still have to have some patience with him because again, he missed so much time. But he's done so much for us. And again, he enables us to keep the other outside linebackers fresh, and that's helped."

Dodd played only 13 snaps in the opener against Minnesota, but played 43 against Detroit and 35 against Oakland. In those three games, he had six tackles, one sack, four quarterback pressures and one tackle for loss.

LeBeau has been especially impressed with how well Dodd has learned pass coverage, which is usually the most difficult part of the transition from 4-3 in college to 3-4 in the pros.

"That's where he's done a great job," LeBeau said. "He's learned the pass coverages, and there's a lot to learn for the outside 'backers. They're both part of the run and a big part of the pass — coverage and the rush.

"He's done a great job at that. (But) speaking as his coach, he's got plenty of work to do yet to get where I want him."

LeBeau didn't want to get too carried away talking about the progress of Dodd, the 33rd overall pick in the draft.

"I'm saying he's learned the pass responsibilities and the nuances of defense (the best) of anyone I've ever had," LeBeau said. "Let's not put him up there with Harrison, who was the (defensive) MVP of the league there one year. But (Dodd's) got a chance to be a pretty good player."

#### HARRY DOUGLAS

## HARRY DOUGLAS ON TERRY ROBISKIE: "I THINK IT'S A GREAT FIT"

# BY JIM WYATT TITANS ONLINE JANUARY 21, 2016

NASHVILLE, Tenn. – The Titans hired Terry Robiskie as the team's offensive coordinator on Wednesday, and veteran receiver Harry Douglas has already heard from many of his curious teammates.

Douglas, who played seven seasons under Robiskie with the Falcons, has also chatted with many of his former teammates in Atlanta, including receivers Julio Jones and Roddy White, since the veteran coach was first linked to the Titans.

"I've been talking to those guys the last few days, and (Falcons quarterback) Matt (Ryan), too. Trust me, they are going to really, really, really miss coach Robiskie," Douglas said. "I've had a lot of people in Atlanta calling me, telling me: You stole him away. I'm like, we didn't steal him, but I'm happy to have him, I'll tell you that."

Robiskie brings 34 years of NFL coaching experience to the Titans, including six seasons as an offensive coordinator. He's spent the last eight seasons as receivers coach for the Falcons. Robiskie worked under Titans head coach Mike Mularkey when he served as offensive coordinator in Atlanta, and he also worked with him in Miami.

Robiskie will call the offensive plays in Tennessee. The Titans finished 30th in the NFL on offense during a 3-13 season in 2015.

"No.1, I know we are going to be a tough football team with these guys," Douglas said of Mularkey and Robiskie. "We are going to run the football, we are going to be able to pass the football, but the main thing is we are just going to be efficient, and do things that fit the strengths of the players.

"The way those guys operate, they demand excellence. They are not cool with being mediocre; that doesn't fly with those guys. They know how to push their players to get the best of their players. I think it's a great move, it's the right move."

Jason Michael, who served as offensive coordinator for the Titans the past two seasons, will be the team's quarterbacks coach this fall. Shawn Jefferson, the team's receivers coach the past three seasons, has been hired by the Miami Dolphins.

Douglas, who had a 1,000-yard season under Mularkey and Robiskie in Atlanta in 2013, said the team's young players, including quarterback Marcus Mariota and receiver Dorial Green-Beckham, will benefit from Robiskie's presence.

"He is a great guy and he makes the game of football easy for young guys," Douglas said of Robiskie. "When I came in as a rookie, he made the game of football so much more fun for me, and he makes it where you can just play the game. And the same with Julio. And he helped Roddy get on track. He'll be good for (Marcus)."

Overall, Douglas said Robiskie will be good for the entire team.

"First of all, I love him – footballwise, off-the-field wise, everything that has to do with life and the game of football, he is a perfect example," Douglas said. "He is so well-connected, and so knowledgeable about football. In Atlanta, he would literally stay at the complex all night to try and get us a tip on DBs, or things we could do to get an advantage. And he was a receivers coach then.

"I know he loves the game of football, and he loves players. Now he loves tough players, and he doesn't take any b.s. But he is a great guy and I think he's going to do a great job.

"He demands so much out of his players, and he's going to help make us better."

## HARRY DOUGLAS

# DOUGLAS BROTHERS FOUNDATION OPENS READING CLUB FOR CHILDREN

# BY LUKE STRICKLAND CLAYTON NEWS DAILY MARCH 30, 2016

MORROW — The Douglas Brothers Foundation recently started Caleb's Reading Club, a reading program designed to empower children who are willing to read.

Tennessee Titans and former Atlanta Falcons wide receiver Harry Douglas attended the first event. Douglas read the story "Wild About Books" by Judy Sierra to a room full of interested children.

After answering questions and chatting with the kids and their parents, Douglas left those in attendance with an inspiring message to keep reading no matter how difficult it may be.

"While reading, don't fear making a mistake," Douglas said. "I made a couple of reading mistakes. Just keep reading because you have help."

Youngsters Caleb Nixon and Aireona Summers volunteered to read a book of their choice to the group to show that reading at a young age can be done at a high level.

Caleb's Reading Club is for children grades 2-5. The program was inspired by and developed through Nixon, the nephew of brothers Harry and Toney Douglas. Nixon is a third-grader who reads at a sixth grade level and is enrolled in Clayton State University's Summer Reading Program.

Harry Douglas Sr. said he was intrigued by his grandson's ability to read and desired to provide an opportunity for other children to improve their reading skills. Local teachers volunteered their services in a fun and inspiring environment to help the children overcome their

fears of reading in front of a large group.

Those volunteer teachers included Ramona Sims of Arnold Elementary; Sherricka Reddick of Finch Elementary; Catina Harvey of Westlake High School; Chenita Davis of Leadership Preparatory Academy; and Kathy Pearson of Georgia State University.

## ANTHONY FASANO

# ANTHONY FASANO BRINGS EXPERIENCE, VETERAN LEADERSHIP TO TITANS

# BY AMBER HARDING TITANS ONLINE APRIL 21, 2015

NASHVILLE, Tenn. -- When free agent tight end Anthony Fasano visited Saint Thomas Sports Park last month, he knew he and the coaches were speaking the same language.

"I'd always heard great things about Coach Whisenhunt and (tight ends coach) Mike Mularkey," he said. "I went and took a visit, and I just felt great energy."

It's no mystery why Fasano clicked with the coaching staff. Whisenhunt and Mularkey are both former NFL tight ends. With a shared position, Fasano says, comes a shared approach to the game.

"I think we'll be able to see a lot of the same things and communicate the same way," he said. "But setting aside position, I just think they're great football minds. I've heard great things from guys who have played for them in the past, and I'm looking forward to getting to know them and working for them."

The 31-year-old Fasano inked a two-year contract with the Titans on March 13, making Tennessee the fourth team of his nine-year NFL career. He was originally drafted by the Cowboys in the second round (53rd overall) in 2006.

"I was a young player in Dallas and learned a tremendous amount from Jason Witten," he said. "He's a great player, a Hall of Fame type player. I was actually on a team with a ton of great players, so there weren't a lot of balls coming my way."

But that all changed in Miami. Traded to the Dolphins in 2008, he

quickly became a staple in thenhead coach Tony Sparano's offense. In five seasons with Miami, the New Jersey native averaged 421 yards and 35 receptions per season.

"I kind of established Miami to be my home," he said. "I lived here, put down some roots."

While he saw the ball a lot for the Dolphins, Fasano isn't regarded to be a huge receiving threat. His biggest strength lies in his ability to assist the run game. In 2006, he was part of a blocking unit that helped Cowboys running back Julius Jones rush for over 1,000 yards.

"With the systems I've been in, usually when I have the better years and teams have the better years is when we're able to run the ball and run the ball well," he said. "I take pride in trying to help out in that facet of the game. I think it's kind of lost in the tight end position currently, and it's a big asset."

A nagging bone bruise in Fasano's knee Fasano limited his production the last two seasons in Kansas City, but the Notre Dame alum says he's feeling great heading into this year's offseason program.

"The second half of the season was definitely not where I wanted to be health-wise and kind of held me back from being able to play in my role there," he said. "Luckily it was nothing serious."

Fasano will certainly have his work cut out for him. With the return of Delanie Walker, Craig Stevens and Taylor Thompson, he joins a Titans team already heavy with tight end talent. But Fasano says he sees this depth as an advantage.

"I've seen teams with five or six tight ends on the roster in camp then a couple weeks into the season they're low on tight ends and need some," he said. "The position can change so fast. I think having good players all in the same room breeds competition and brings out the best in people."

And coming off a 2-14 season, the Titans will certainly need their best. But Fasano is no stranger to that scenario. The Dolphins were 1-15 the season before he was traded. In his first year with Miami, they went 11-5 and won the AFC East. The Chiefs won just two games in 2012 before Fasano signed. When he came to KC? Eleven wins and a playoff bid.

"I've been in this situation before," he said. "It doesn't scare me off."

Quite the opposite, in fact.

"I think we'll be able to shock a lot of people," he said. "I hope to be able to help get wins and get to the playoffs and make a run in the playoffs."

For now, though, Fasano plans to become an "integral part of the team" and to bring veteran leadership to the offense. If you love the game, he said, it'll show on the field.

"It's easy to be a leader when things are going well, but when things start getting tough, that's where leadership is tested," he said. "I look forward to getting up there with my new team and working."

#### JALSTON FOWLER

# JALSTON FOWLER WANTS TO MAKE BIGGER IMPACT IN YEAR 2

# BY JIM WYATT TITANS ONLINE AUGUST 31, 2016

NASHVILLE, Tenn. – The Titans drafted Jalston Fowler to make an impact last season, and the bruising fullback planned to do just that during his rookie year.

Then he collided with former Titans safety Michael Griffin during an early August scrimmage, and what happened as a result had a big impact on his season.

"Griff got the best of me on my shoulder," Fowler said, "and it messed it up pretty good. Sometimes (running backs) coach Sylvester Croom would see me out there hitting people and he'd tell me: 'You fought through it. You're a tough guy.' If I was out there I was going to do the best I could do, but my shoulder wasn't right."

A fourth-round pick out of Alabama, Fowler played in all 16 games for the Titans last season. At the end of the year, he had surgery on the shoulder. Fowler called it a labrum injury. He also dealt with a broken toe at the end of the season.

"He is healthy now," coach Mike Mularkey said of Fowler. "I think he's as healthy as he has been in years. His weight is down, and he is running better, too. He understands the offense better. There's a lot of good things about Jalston."

Mularkey expects Fowler to make a bigger impact in 2016. He's looked good during the preseason.

Fowler played in 16 snaps vs the Raiders, and he picked up a first down when he plowed through the middle of the Oakland defense on a 4th-and-1. Fowler played in eight snaps vs the Panthers, and four snaps on offense against the Chargers, in addition to playing on special teams in all three games.

Mularkey said the Titans will have a role for the fullback in the offense.

"Absolutely," Mularkey "When we did not have a true fullback on the roster two years we were trying to make Jackie Battle a fullback, and that wasn't fair to him because he was not a fullback. Jalston is, and it is important in this offense. It is really important when you get down to the goal line. When you say, 'What are the percentages a fullback is playing?' Well, start putting all the critical situations into a game plan - short yardage, goalline, four-minute. When you are trying to win the game, you have to win the game, that guy better be a stud back there.

"He is in the game plan more. ... When he's been in there, he's been what we've hoped for."

The 5-foot-11, 254-pounder Fowler said he's ready to deliver.

A year ago, Fowler ran the ball seven times for 13 yards, and scored a one-yard touchdown. He also caught five passes for 44 yards, with another score. Here's an impact stat: Eight of Fowler's 12 touches last year resulted in a first down.

Fowler displayed his versatility at Alabama, where he played fullback, running back, H-back and tight end in addition to his work on special teams. He was teammates with Titans running back Derrick Henry.

"That's my little brother right there," Fowler said of Henry.

Fowler, a member of two national championship teams at Alabama, is ready to clear a path for Henry, DeMarco Murray and the other running backs this fall.

"I feel a lot better this year," Fowler said. "My plan is always to give it my all when I'm out there. Now, nothing is hurting, and when you don't have to worry about your shoulder you feel like you are full-go and ready for anything.

"As a fullback, my job is to be on the right guy, and when you are on the right guy you have to blow them up."

## DERRICK HENRY

# TITANS RB DERRICK HENRY READY TO ROLL IN NEW NUMBER

# BY JIM WYATT TITANS ONLINE SEPTEMBER 6, 2016

NASHVILLE, Tenn. – When it came time to select a new number, Titans rookie running back Derrick Henry went with his heart, and picked No. 22.

Henry wants to wear it well, starting with the regular season opener on Sunday against the Vikings.

"I am really excited for my first NFL game," Henry said. "I am going to be anxious. We know it's crunch time. It's time to do what we prepared for all training camp, and just go out there and work hard and make sure we're ready Sunday."

Henry, last year's Heisman Trophy winner, was impressive during the preseason. In four preseason games, he carried the ball 34 times for 216 yards — the second-highest total in the NFL. He averaged 6.4 yards per opportunity.

His three rushing touchdowns were tied for first among all NFL running backs.

"I like how he is making people miss, his feet," coach Mike Mularkey said of Henry. "He's done some jump cuts. We have created in the scheme a lot to get to the unblocked defender and we've seen him make those guys miss. That's his guy, that's the back's guy, and he's made them miss."

Get this: Henry wasn't satisfied with his performance.

"I could have played better," Henry said Monday. "But it was a good start. I feel like it was a good start for the whole team, not just for me. It starts up front with the guys that block.

"There's a lot of things I feel like I could have done better. When you play the game and watch the film,

you feel like you can make some corrections on things. But I'll just let that momentum carry over into the regular season."

After wearing No. 2 throughout the preseason, Henry switched to No.22 over the weekend after the Titans released running back Dexter McCluster.

Henry said he did it to honor Altee Tenpenny, the high school jersey number of a close friend and former Alabama running back who died in a car crash in October. Tenpenny began his college career at Alabama, but he later transferred to UNLV and Nicholls State.

"I'm so happy I got the number I always wanted," Henry said. "I've been knowing Altee since high school, competing against him in camps, and we both went to the same university together. We were always good friends.

"Before (he transferred) we always talked during practice and I asked him: 'If you ever make it to the NFL, what number would you wear?' And he said he'd go back to his school, No.22. So I want to make sure that dream goes on for him."

## DERRICK HENRY MAY PROVIDE THE THUNDER THE TITANS NEED

# BY MARK WIEDMER CHATTANOOGA TIMES FREE PRESS MAY 15, 2016

NASHVILLE — Midway through practice Friday afternoon at the Tennessee Titans' rookie camp, Jacob Huesman handed the ball to Derrick Henry, then watched in awe as the 2015 Heisman Trophy winner put on as much of a show an NFL running back can in a game of touch football while wearing a helmet and shorts.

"He took one up the middle, went to the sideline and hit another gear," said Huesman, the former University of Tennessee at Chattanooga quarterback who was invited to the camp as a tryout player. "I was like, 'Wow, that's the next level.'"

Another gear.

The next level.

That's where the Titans hope Henry can help take them, much as he carried Alabama to the national championship last season while totaling 2,219 rushing yards and 28 touchdowns.

For a team that finished 25th in the NFL in rushing on its way to a 3-13 season, including a total of eight rushing touchdowns from its top five ground-gainers, a player like Henry would seem essential for the Titans, even with 2014 offensive player of the year DeMarco Murray on the roster via an offseason trade.

That's been the early criticism of drafting Henry in the second round, especially since his 40-yard time of 4.52 seconds is slower than Murray's 4.41. But Henry is also seven years younger than Murray, who's 28, and with running backs, the legs can go quickly, especially as the 30th birthday nears.

Besides, if the Titans really can find a way to run the ball effectively with both Murray and Henry earning double-digit carries, it shortens the game for a Tennessee defense that hasn't proven it can become a championship-caliber unit.

Defensive lineman Jurrett Casey might not agree — "I think we'll be a top-five defense, for sure," he said during the Titans Caravan's stop in Chattanooga earlier this month — but regardless of how much the defense improves, Henry should do much to help the offense and the man who preceded him as the Heisman winner: Titans quarterback Marcus Mariota.

"I liked a lot of things he did," Titans coach Mike Mularkey said Friday after watching Henry practice for the second time that day. "Some of the holes, some of the plays we are running — his reads on the run were good for the very first day with a whole new offensive line and a fullback in front of him."

You might expect that of a Heisman winner. But another thing that impressed Mularkey about Henry might have been unexpected of a guy known for running it and running it and running it until he averaged 26.2 carries a game last season for the Crimson Tide.

Added Mularkey: "Some of the things he did protection-wise — some of the guys got beat up front, and he had no problem stepping right up and picking up the leakage."

If you want to know one reason why Alabama has won four national championships in seven seasons under coach Nick Saban, Henry's response to being told of Mularkey's praise as a blocker bears repeating.

"That's Alabama," Henry said.
"Everybody blocks."

The best news for the Titans is that not even the NFL has many backs throwing blocks who stand 6-foot-3 and tip the scales at 240 or more pounds while running a 4.52 in the 40.

Or as rookie offensive tackle and Titans first-round pick Jack Conklin noted Friday, "(Henry) looks like a D-end out there running the ball, but he is a lot faster."

Added Huesman: "Most of the guys at this camp are a lot like me speedwise. It's not that different from college. But (Henry's) different. I watched him on television a lot. Now I'm seeing it again. I haven't seen speed like that very often in person."

Befitting any rookie, Henry said Titans running backs coach and former Crimson Tide player Sylvester Croom is already on him about his footwork.

"I felt comfortable, but I know there's things I definitely have to get better at," Henry said. "But it was good to get out there and fly around, do everything we learned in meetings. If I've got pads on, I'm going to play. I'm just trying to play hard and hustle."

There are those who question the wisdom of employing two power backs on the order of the 6-0, 217-pound Murray and Henry in an increasingly pass-happy, quick-strike league.

But maybe that's also the Titans' secret weapon. Be different. Be physical. Force over flash. If there's an analogy, it might be why wishbone-type teams are often successful on the college level. If you only see this type of attack once or twice a season, it can be difficult to defend.

Or as Titans safety Rashad Johnson told The Tennessean when describing the offensive potential of Murray and Henry over the traditional backfield of thunder and lightning (power and speed), "Thunder and thunder."

It may not work, of course. Nothing much has for this franchise since 2008, the last season the Titans made the playoffs. But this being another election year at the close of a two-term presidency, history could repeat.

## DERRICK HENRY

Even if it doesn't, Henry sounds like a Heisman winner any team would love to have, just like the Heisman winner just before him who also proudly represents the Titans.

"Marcus and I talk all the time," Henry said. "As long as I work hard and behave myself, everything else will take care of itself."

That mindset would certainly seem the best way for the Titans to not only find that other gear needed to reach the next level but also develop the consistency required to remain there for more than a season or two.

## VETERAN WR ANDRE JOHNSON EMBRACING HIS ROLE WITH TITANS

# BY JIM WYATT TITANS ONLINE SEPTEMBER 21, 2016

NASHVILLE, Tenn. – Andre Johnson isn't used to being a spectator.

During his 14-year NFL career, he's caught 1,057 passes for 14,139 yards.

That's 8.03 miles.

Yet these days, the Titans receiver finds himself in a different role, one which requires him doing his best to stay warm, and loose, on the sideline.

"I try to just move around," Johnson, 35, said with a smile on Monday. "Kendall (Wright) always teases me about doing high knees and stuff like that. Maybe I'll add some bike (work) to it this week. I just try to do different things, just moving around, trying to stay loose. Because you never know when you'll be called on."

Johnson was called on to make a big play on Sunday, and he delivered.

On a fourth down play from Detroit's nine-yard line with just over a minute remaining, Titans quarterback Marcus Mariota threw the ball to Johnson, who found himself in between two defenders. Johnson came down with it, of course. It gave the Titans a dramatic 16-15 victory over the Lions.

It was Johnson's only catch of the game. He played in just 15 of the game's 67 plays (22 percent).

"It was actually kind of funny after the game because I had so many of the people that work (for the Titans) and some of my teammates (come up to me) and they were just like, 'We're glad you're not doing it to us anymore," Johnson said Monday. "It was kind of funny, just hearing

## ANDRE JOHNSON

that. But at the end of the day, I'm a Titan now.

"I'm here to try to go out and make plays like that to help win games. That's what I'm here to do."

Johnson said he puts Sunday's catch up there among the biggest of his career. It was his 69th touchdown catch.

A seven-time Pro Bowler, Johnson has embraced his role with the team. Johnson played 12 seasons with the Texans before playing last season in Indianapolis. He signed with the Titans prior to the start of the season.

"It's a challenge," Johnson said.
"It's something different, but it's something you have to get used to because as a competitor you always want to be out on the field to try to help the team. At the end of the day, it is what it is.

"I think the biggest thing is, being older now, is I have to try to stay warm on the sidelines. Other than that, I just try to make the best of every opportunity."

The Titans have embraced Johnson as well.

Titans cornerback Jason McCourty said he told Johnson in Detroit he's glad he's a Titan.

"I said that to him as soon as he got to the sideline," McCourty said. "When we got on the bus, (teammate Daimion Stafford) said, "I got so used to seeing you do that on J-Mac, it's nice to see it on a different team."

Teammates say they had little doubt Johnson would come down with it.

"You had two guys all over him and the way he caught the ball and came back with it, I was amazed," tight end Delanie Walker said. "I ran over there as fast as I could, because I was excited. That was a great catch.

"But I never had a doubt in my mind. When he threw it to Andre, I

knew he was going to make the catch. I'd seen him do it before."

Added McCourty: "A guy who has done that week in and week out, a future Hall of Famer, those are the type of plays you expect him to make, and that's the reason why he's in the game at that point, so you have him in that position to make a play like that."

Johnson said he'll continue to do his part to help the team, when needed.

In two games, Johnson has four catches for 39 yards.

"It's a new role for me," Johnson said. "In the beginning, it could be a little frustrating because it's something you're not used to. But when you're able to go out and make a play like that to help your team win a game, it makes it all worth it."

## TITANS TARGET, LAND PENN STATE DL AUSTIN JOHNSON

# BY JIM WYATT TITANS ONLINE APRIL 30, 2016

NASHVILLE, Tenn. —Penn State defensive lineman Austin Johnson spent some time with Titans defensive line coach Nick Eason at the NFL Combine, and got good vibes.

Later, during the pre-draft process, he made a visit to Tennessee, and talked to defensive coordinator Dick LeBeau.

On Friday night, Johnson found out just how much the Titans liked him.

The Titans selected Johnson in the second round (43rd overall) in Friday's NFL Draft.

Johnson (6-4, 314) racked up 154 tackles and 24 tackles for a loss in three seasons at Penn State. He had 78 tackles, 15 tackles for a loss and 6.5 sacks in 2015.

"We've targeted Austin for a while there," Titans general manager Jon Robinson said. "He can play nose, he can play five technique, he can play three technique.

"There is a lot of versatility along the defensive line with him. He's got some quickness -- he's actually got some ability to shoot gaps and win on third down situations too as a sub rush."

Johnson was a two-year starter at Penn State, where he proved to be durable – he started 26 games over the past two seasons – and dependable. He doesn't mind doing the dirty work.

Johnson said himself he "can play a lot of positions."

He watched the draft with Titans defensive lineman DaQuan Jones, his former teammate at Penn State.

#### AUSTIN JOHNSON

"Being a competitor, all of us want to go first round and stuff like that," Johnson said. "You hear stuff, but those things never really end up going like they're supposed to.

"I'm a guy who is going to grind, going to work hard and do whatever he can to get on the field and make an impact as quick as I can and help the team to get some wins."

## TITANS' RASHAD JOHNSON HAS MORE TO PROVE

# JOE REXRODE THE TENNESSEAN JUNE 8, 2016

Rashad Johnson wasn't supposed to be there, sitting in the Titans locker room Tuesday, seven years of an NFL career behind him and at least one more season as a starting safety ahead.

This is a guy who had no majorcollege offers coming out of Sulligent (Ala.) High in 2004. He was reminded of that again during a break in the team's final week of organized team activities.

"Merril Hoge came and spoke to us today, and he talked about just finding a way," Johnson said. "And that's kind of how my career has been. I've always found a way to put myself in position to achieve the goals I wanted to do in life."

The NFL was a big one. The former Alabama walk-on running back and 2009 third-round pick of the Cardinals has done more than could have been predicted in this league — 100 games, 51 starts, 344 tackles, 15 interceptions, two playoff wins and one middle finger partially lost in action (he missed two games).

Now the question is how much longer the 30-year-old Johnson can stay in it, and whether he can be part of a Titans turnaround. Based on his production, I'm surprised he didn't come out of free agency with more than a one-year, \$2 million deal.

As it is, the Titans can slide Johnson in for the 2016 season at the free safety position vacated by Michael Griffin, and maybe give up some speed and gain some savvy in the process. And they can count on him to help groom the guy who will probably replace him at some point, rookie Kevin Byard of MTSU, because Johnson is smart enough to know that there's no halting youthful turnover in the NFL.

## RASHAD JOHNSON

"Just trying to enjoy this and live it up while I can," said Johnson, whose 12 picks since he returned in 2013 from the torn finger on his left hand are tied for second in the NFL.

"He's that voice on the sideline, someone I can go to," Byard said of Johnson. "Any time I have questions on a play or a particular coverage, he's always there to be helpful."

Maybe Johnson could have found a longer, more lucrative deal on the market, but he said the Titans were first to call. And it was the call he was most hoping to get, after it became clear Arizona — which signed free-agent safety Tyvon Branch — was not going to offer.

Late in 2015, it was hard for Johnson to be so far away from his father, Randy Johnson, as he battled pancreatic cancer. Randy Johnson required a 13-hour surgery to remove a tumor from the pancreas, but he has not required chemotherapy or radiation. He's all clear at this point.

"It's really a miracle story," said Johnson, who made the 3½-hour drive to visit his parents over the weekend — a drive he's already made often, a drive that was foremost on his mind when he chose the NFL team closest to home.

That wasn't the entire decision, though. Like most defensive backs, Johnson was intrigued by the opportunity to play for Dick LeBeau, and he said he sensed potential when he met Titans brass and coaches.

"I felt like this organization was headed in another direction," he said. "It's been some troubled times here, but I really felt like the right guys are in place to move this organization forward. And I wanted to be part of a team that was going forward, and not going backward."

Johnson will be "a plus for us," LeBeau said, because he's a "good, smart, veteran player." The leadership role Johnson had with the Cardinals should carry over to the Titans. There must have been some doubts out there about the playmaking doing the same.

Maybe Johnson will defy those doubters and extend his stay. Maybe he's a one-year bridge to Byard. At least age strengthens perspective.

Sitting in front of his locker Tuesday, Johnson said: "I was never supposed to be where I am right now"

## RASHAD JOHNSON

NFL VETERAN RASHAD JOHNSON: 'COACH SABAN CHANGED MY MINDSET TREMENDOUSLY'

# BY MARK INABINETT AL.COM APRIL 21, 2016

Tennessee Titans safety Rashad Johnson played two of his five years at Alabama for coach Nick Saban. But those seasons have helped him play seven seasons in the NFL.

"Coach Saban came in and changed my mindset tremendously," Johnson said during an appearance on "The Johnny 'Ballpark' Franks Show" on WNSR-AM 560 in Nashville on Tuesday. "I actually had just moved over to safety the year before he got there. He just began to teach me the little things about playing the position, to be able to recognize plays before they happen -- which has become kind of like my forte -to be able to understand how offenses are trying to attack me based on the formations they give you, the motions they give you.

"But I think the most important thing he gave me was understanding that there's always a process to it all. Each and every day, you can get better. There's something that you can improve on every day no matter what level you're at. And that's something that I've carried over into my career and that's been a huge part of allowing me to be able to be where I'm at. Each and every day, we work hard. I treat each and every practice like a game, so on Sundays it's not as hard."

One thing that Saban didn't need to give Johnson was determination. Johnson started his collegiate career as a walk-on running back from Sulligent High School and ended it as a two-time Alabama team captain and an All-American safety.

"It was a tough time period coming out of high school, going into college because I didn't get any bigtime college offers -- only Division II offers and those were partial scholarships," Johnson said. "I was

fortunate enough that my parents allowed me to step out on my dream, on what I wanted to do. And I just chased it. It was an interesting transition from being a walk-on and having to go through the stages of being a walk-on, but I just kept my faith. I've always been a man of God, always been a faithful man that understands there's going to be trials, there's going to be hard times, but there's always victory on the other side of it. So I just continued to endure. I just continued to push forward and did what I knew was right."

Arizona selected Johnson in the third round of the 2009 NFL Draft, and he'd spent his entire pro career with the Cardinals until signing a one-year contract with Tennessee as a free agent in March.

The Titans have missed the playoffs for seven straight seasons and have won five games in the past two years. But Johnson thinks he's joining Tennessee at just the right time

"I think that's kind of been my story -- to be a part of teams that are on the brink of doing something special, being a good team," Johnson said. "Kind of like at Alabama. Things weren't great early in my career. I was able to help turn things around, and we ended my senior year at 12-2 -- kind of like the foundation that started all the national championships. And then in Arizona, we weren't good early in my career, and I was able to be a part of the turnaround there -- making it to the NFC championship last year."

In Johnson's sophomore and junior seasons, Alabama had a cumulative record of 13-13. In his first four seasons with Arizona, the Cardinals went 28-36. In the past three seasons, the Cards had a combined mark of 34-14.

Tennessee used the second pick in last year's NFL Draft on Oregon quarterback Marcus Mariota and held the first pick in this year's draft until trading it to the Los Angeles Rams. Giving up the No. 1 position netted Tennessee extra draft

choices, and the Titans hold six picks in the first 76 selections in next week's draft.

The previous team to draft at least six times in the first 76 choices was the Dallas Cowboys in 1991. Dallas, which had missed the playoffs for five straight seasons, went to the postseason in 1991 and won the Super Bowl for the 1992, 1993 and 1995 seasons.

The Titans started their offseason program for 2016 on Monday.

## **BEN JONES**

## DIRECTSNAPS: BEN JONES - CLAY'S LITTLE BROTHER

# BY BEN JONES TITANS ONLINE AUGUST 12, 2016

DirectSnaps is a story series contributed by Tennessee Titans players sharing their perspectives, both on and off the field, with fans. This week's entry comes from C Ben Jones.

Back home in Brent, Alabama, I'm just Ben.

Actually, I'm Clay Jones' little brother.

You see, Clay was a way better athlete in everything. He was the town favorite. If I hit a home run in baseball, it was, "There goes Clay Jones' little brother!" It was never me

I'm the one playing on Sundays now, but I'm still Clay Jones' little brother in my hometown. I love that, because people respect him, what he does and how hard he works.

Coming from a small town like that, I love that I can go home and they treat me just like a normal person, like they always have. I can go to the little league field and nobody bothers me. I can go to church and the same old women come up and give me a hug and a kiss on the cheek when I walk in. The people who were there for me in the hard times are still there for me now. I guess that's the thing I love about home is everybody treats you the same because they know you and your story.

I don't talk about it much, but I went through some things when I was a kid. I lost my dad when I was 10 and my best friend in high school, both in sudden accidents. When you get hurt at a young age like that, you don't want to get hurt again. It's like a part of me got taken away as a kid. Those people back home were there when it was hard. They're there when it's great now, too.

In many ways, this building is just like my hometown. I can let go in these walls, just be me. I joke around and love to have fun with my teammates. But at the Titans, now I'm the older brother.

When Coach Mularkey and Jon Robinson called me back in March, they told me what they were building. I wanted to be a part of that. I knew I was going to be the old guy on the line, and I kind of wanted that. I want to be the guy who everyone can rely on and other guys can look up to, because I'm going to bust my tail and they ought to know I'm going to come in and work every day.

I've never been the biggest, the strongest, the fastest, but they respect me for what I do here. This is my kind of team. I want to be a smash-mouth team. We want a physical team that's tough, and that's why they brought me here. I felt like I was respected more for my qualities. I knew I wanted to be at a place where they really respected me for how hard I worked. Being Clay Jones' little brother taught me that.

It's never a bad day here to me. I'm so excited to be here, and I give everything I have. I could be in the football office 20 hours a day and do training camp all year long. This is my passion. I love being around the guys in the locker room and the coaches. I just love football.

These are not the same ole Titans of the past. We've been working all offseason, and something has changed. Now it's time to get out there on that field and show that we are a new team. I'm ready.

## **BEN JONES**

# TITANS CENTER BEN JONES OVERCAME TRAUMATIC CHILDHOOD

# BY JOHN GLENNON TITANS ONLINE JUNE 22, 2016

In just three months, center Ben Jones has established himself as one of the livelier personalities on the Titans.

He's shared shocking stories about eating cockroaches and, yes, drinking his own urine on dares by previous NFL teammates, not to mention one about ripping the dreadlocks off a college opponent and tying them to his ceiling fan.

It's easy to believe the affable Alabama native, who's been known to break up monotonous practices with a joke as he and teammates are lining up for a play, hasn't suffered much in his 26 years.

But that's far from the case.

Jones' childhood and formative years were marked by a near-death experience, as well as the unexpected deaths of his father and a close friend. The combination of the events made Jones wonder why he'd been singled out to suffer, and caused him to question his own faith as well.

"Especially when you're young, you're like, 'Why is all this happening to me? What is going on?' "the 6-foot-3, 308-pounder said during Titans minicamp.

## Mom was 'a real rock'

A tortuous stretch of months for Jones began just a few months after his 10th birthday in 1999, when his father, Steve, died in a helicopter crash.

Steve Jones did timber work of all kinds, everything from planting trees to helping them grow and eventually cutting them down. He was aboard a helicopter that was spraying pesticide on Alabama pines when the chopper's fuel system malfunctioned. The crash killed Jones and the pilot.

Since then, Ben Jones has worn the No. 60 when it was available. It was the number his father wore playing high school football in Thomasville, Ga.

But it was Jones' mother, Vickie Jones, who became a bigger part of her son's life, even stepping into the role of Little League coach her husband had held.

"It was tough because I really relied on my Dad," Ben Jones said. "But my mom just stepped in and was a real rock. She was the discipline in the house. If I didn't do my running throughout the year, she'd wake me up at night and be like, 'Hey, run to the mailbox and back,' and that's about a mile and a half on the farm.

"She stayed on us just like my Dad was doing. She pushed me to be who I am today."

## 'I still have screws in my head'

Only months after the passing of his father, Jones was battling for his own life.

Attending a high school baseball game, Jones was walking from his seat behind home plate toward the outfield seats, where his mother was watching the contest. But as he came around the corner of the dugout, Jones ran straight into the warm-up swing of a player, the bat thumping his uncovered skull.

Jones passed a doctor's concussion test afterward, so it looked like he might be OK. But his condition spiraled downward.

"I started throwing up because there was a blood clot was pressing on my brain, making me sick," Jones said. "It was very bad. I had to have emergency surgery to get rid of the blood clot on the brain. They went ahead and opened my head up and drained the blood clots out."

Jones remained in intensive care for a couple of days before leaving the hospital with some everlasting mementos.

"I still have screws in my head," he said, "so I guess you could say I might have a couple screws loose."

In order to make sure he didn't suffer any more damage, Jones had to wear a batting helmet to school for a year.

"I was the kid in class with the helmet on, the kid going to (recreation) with a helmet on," Jones said. "Fortunately, I was a pretty big kid, so nobody was going to say much to me."

## 'I just didn't understand'

Jones had to sit out a season of youth football because of the brain surgery, but by the time high school rolled around, he was back on the field, playing on the same team with his older brother, Clay.

But tragedy sought Jones out again during his junior year, when one of his best friends was killed in a fourwheeler accident. Jones was not present when it occurred.

Faith had been important to Jones growing up, but he found it hard to reconcile it with the events of his life to that point.

"I just didn't understand," he said. "Why is this all getting taken from me at such a young age? But stuff happens and at some point you realize, 'Hey, there's more in life like this.' So you have to grow up early."

The older brother of Jones' friend, a youth minister, spoke at the funeral and delivered a message that resonated.

"He said there's a reason (this death) happened, and I want somebody to get saved because of it," Jones said. "I feel like it helped a lot of people really turn their life around."

Since getting drafted by the Texans in 2012, Jones said he and his wife regularly attend religious retreats with other professional athletes,

many of whom have lost parents, children or friends. He said they have all come to rely on team chaplains, spouses and family members to help them deal with hard times.

But Jones said his mother, who still works the 300-acre farm the family has had since he was young, has had the greatest influence.

"Everything is a learning point and you reach out to different people," Jones said. "But my mom, really, she never cracked. Just seeing a God-fearing woman like her showed us an example every day on how to live that Christian life."

## DENNIS KELLY

# NEW LINEMAN DENNIS KELLY A GOOD FIT, TITANS SAY

BY JOHN GLENNON THE TENNESSEAN AUGUST 17, 2016

PAGE: 2C

In acquiring 6-8, 321-pound lineman Dennis Kelly from Philadelphia in the Dorial Green-Beckham trade, the Titans hope they've found an offensive lineman who will be a natural fit for new offensive line coach Russ Grimm's power system.

"I felt good about him when we discussed making this (trade)," Titans coach Mike Mularkey said. "I watched tape of him. I felt good about watching him play, his style. I thought he would fit with what we do."

Kelly started just two of the 15 games he played in for Philadelphia last season, but he still saw a solid amount of playing time. Per Pro Football Outsiders, Kelly got 453 snaps in 2015, the sixth-highest total of any Eagles lineman.

In the Eagles' first preseason game against Tampa Bay, Kelly saw 36 snaps, the fourth-highest total of any Philadelphia offensive lineman.

He's started 15 of the 30 NFL games he's played in, 10 of them coming in his rookie season of 2012.

"He's played, started games, he was in in the second series against Tampa and played a good portion of the first half," Mularkey said. "I liked what he did there. Again, he's very similar, in versatility (to injured Byron Bell and Josue Matias).

"(But) if somebody better comes across the waiver wire, we're going to go snag him if we can. We're going to try to improve this roster every day."

The Titans will likely start Kelly out at left tackle, but he can play a

variety of different spots, which is important for the Titans because they don't have much experience at left guard either.

Dennis Kelly of the Philadelphia Eagles was traded

"I just think based on his skill set, he's big, smart and tough and he's versatile," Titans general manager Jon Robinson said. "He's played a lot of positions, so he'll be a nice added mix to that group for us.

"(The trade) was really just value based. Dennis was a guy we thought could help our football team, would make us a more competitive position up there."

Kelly's brother, Tim, was offensive quality control coach in Houston, where he coached current Titans center Ben Jones.

"I've already talked to (Kelly)," Jones said. "We're always excited to get another offensive lineman in the room who has some playing experience. It's always good to have more guys who've played some snaps."

# TITANS' KERN MAKES SURPRISE ACTING DEBUT DURING FG TRY

# BY JOHN GLENNON THE TENNESSEAN AUGUST 2, 2016

Titans punter Brett Kern's acting career may have to remain on hold for a while after Monday's training camp performance.

Prior to the team's special-teams drills, Titans coach Mike Mularkey instructed Kern — who doubles as the holder for field-goal attempts — to fake a cramping injury. Mularkey told no one else on the team.

Sure enough, just before the team was getting ready to kick a field goal, Kern went down as if he'd been shot. His acting could probably be described as a little over the top.

"Some of the guys thought I dislocated my foot," a smiling Kern said afterward. "They came over and said, 'Dude, are you alright?'

"(Titans director of sports medicine Todd Toriscelli) came over and asked if I was alright. I told him I was faking it. He got upset at me for faking it because he didn't understand why."

Mularkey could only shake his head at the degree of Kern's acting efforts.

"He was way over (the top)," Mularkey said of Kern. "I couldn't do anything about it (at the time). I couldn't say, `Brett, that was bad.' But it was bad.

"I asked him to play it up, but he went two-fold over playing it up. It was a cramp. I've seen guys with dislocated ankles that didn't do what he did."

The point of the fake injury was to make sure the field-goal attempt unit was on its toes.

Quarterback Matt Cassel did a good job of jumping in as the reserve holder. But Ryan Succop missed

## **BRETT KERN**

both 43-yard field goal attempts while Cassel was holding. When Kern returned for a third Succop field-goal attempt, Succop connected.

"I was trying to put Ryan under a lot of pressure," Mularkey said. "Here's another holder, and all of a sudden you're trying the gamewinning field goal. He's got to be able to make those. He didn't pass the test. He'll get another chance."

# KLUG EXCITED TO RUN PLAYS INVENTED BY LEBEAU

# BY TERRY MCCORMICK 24/7 SPORTS MAY 12, 2015

The Tennessee Titans seem to like what Dick LeBeau is bringing to the table.

After all, as defensive lineman Karl Klug point out, the Titans are getting some of the basic plays of the 3-4 defense straight from the horse's mouth.

LeBeau, 77, joins the Titans after parting ways with the Steelers and is regarded as the architect of the, 3-4 zone blitz system that so many teams, now including the Titans, run. So Klug is excited to get the play directly from its original source.

"I love coach LeBeau," Klug told the Johnson City Press. "I had an older coach at Iowa. I love working with older coaches. I feel like they have so much wisdom to share.

"It's funny when they're showing plays up on the board and he's saying 'I invented that play.' That's pretty neat when coaches keep using his plays and you get to meet the guy who created it."

## EX-WOLVERINE LEWAN SEEMS TO BE MATURING WITH TITANS

# BY TONY PAUL THE DETROIT NEWS SEPTEMBER 16, 2016

Allen Park – You get the sense Taylor Lewan is maturing.

He's engaged now, and last fall when he had his captaincy stripped by new Tennessee Titans head coach Mike Mularkey, Lewan didn't hang his head.

He's come a long way from his college days at Michigan – and, hey, isn't that the point? Growing. Evolving.

"I handled that by just putting my head down and working as hard as I possibly could," Lewan said Wednesday, on a conference call with Detroit media, talking about having the "C" stripped by Mularkey last November.

"Obviously, it never feels good when your 'C' gets taken away, but it's part of the job. When a new head coach is put in, he has his thoughts about what needs to happen.

"So my job is to play left tackle and focus on that."

Lewan, fellow offensive lineman Jack Conklin (Michigan State) and the Titans visit Detroit to play the Lions at Ford Field on Sunday afternoon.

Lewan didn't want to talk about Michigan, or any sort of homecoming.

For him, he said, "It's a business trip."

It's that kind of attitude from Lewan – who's 25, and in his third year starting in the league after being drafted No. 11 overall in 2014 – that Mularkey likes, not to mention his toughness. The whole captain thing? Turns out, that apparently was misinterpreted as some sort of demotion.

#### TAYLOR LEWAN

"At the time, I thought he was put in a tough position," said Mularkey, who was the Titans' tight ends coach in 2014 and then added the tag of assistant head coach in 2015, before taking over as coach for the fired Ken Whisenhunt (remember him, Lions fans?). "I think there was a lot of weight put on his shoulders when he was named the captain, and since that day that I did that, he has steadily gotten better. Almost immediately when all that pressure was taken off him, his performance has dramatically changed.

"I mean, he's as tough as there is on our offense line, I can promise you that."

As the Titans' left tackle, Lewan is charged with protecting the blind side of franchise quarterback Marcus Mariota.

Lewan, who moves much quicker than any 6-foot-7, 309-pound behemoth should move, seemed to cause a stink this spring about not wanting move to right tackle. Mularkey said Wednesday there was never a serious discussion about making that move, anyway.

At right tackle, instead, is rookie Conklin, 22, the No. 8 overall pick in April, out of Michigan State. Conklin started Week 1, in the loss to the Minnesota Vikings.

The two one-time Big Ten rivals locker right next to each other.

"It's kind of hard to believe he was a walk-on," Lewan said. "Michigan definitely missed the boat on offering that kid. He plays extremely hard. He knows his assignments; just a real, solid right tackle.

"We spend a lot of time together. Every time we go off the field, we're talking about what their (defensive) end did, what his end, what my end did, what work we did do, what we didn't do good, and what we need to work on."

(Interestingly, there's a first-round tackle from Ohio State set to suit up

in this game too – Lions rookie Taylor Decker.)

Mularkey, too, has been impressed with Conklin.

"You would not know he's a rookie," he said. "It's unfortunate that we had an injury at that position (Byron Bell), but for his sake, it was probably the best thing that happened to him. He's come in here and hasn't missed a beat with our Oline.

"He's been everything we thought – he's tough, I like his physicality, that's what we want.

"He doesn't say a lot, but his actions speak volumes."

Speaking of that ... Lewan's actions used to speak volumes in college, too, though not always in a good way. At Michigan, he often made headlines for abhorrent actions off of the field, as well as some questionable moments on the field.

Those seem well in the past now – really ever since he signed that four-year, \$11.485-million, all-guaranteed deal as a rookie – just as he seems very at peace in his personal life, having become engaged to Taylin Gallacher in June.

"I definitely picked the right one, for sure," said Lewan, who had an injury-plagued rookie year, then started all but one game last season. "I couldn't be happier."

Same goes for his mustache game, by the way.

"If there were a Pro Bowl for mustaches, mine would be in the Pro Bowl," Lewan said, in a deadpan tone, of his handle-bar whiskers.

Of course, if Lewan had to choose, he'd prefer he be in the Pro Bowl, over his facial hair.

And those days could be coming – so long as he cleans up mistakes like ones he made in the season-opening loss.

Fans who watched him play at Michigan won't be surprised he got called for a couple self-described "dumb" penalties. Those need to go, he knows.

It's all part of the evolution.

"I'm sure if you guys follow Michigan football at all, a consistent theme of mine is getting penalties, and that is not something that I want to continue," said Lewan, called for holding and off-sides in Week 1. "I have to take responsibility for those actions."

## TAYLOR LEWAN

## TAYLOR LEWAN MAY BE MOST INTERESTING MAN ON TITANS

# BY JOE REXRODE THE TENNESSEAN JUNE 21, 2016

The most intriguing player on the Tennessee Titans' roster at this moment is left tackle Taylor Lewan.

And he'd probably react to that sentence with a sneer, so the impulse to designate Lewan as anything but an enigmatic third-year lineman is perhaps rash. But his potential as a player — and a leader, with what you might call a "non-traditional" approach — is obvious.

First, the most important thing that stood out about Lewan during minicamp and organized team activities: He was healthy, in top form physically and moving extremely well.

"He's probably in the best shape of any lineman I've been around," Titans coach Mike Mularkey said of Lewan, possibly the boldest statement given by anyone in the past few weeks. "He can run all day. He covers on every play, (then) back in the huddle. It's obvious he's been working at it. That's a lot of maturity I'm seeing."

If that continues, Lewan could be on his way to a breakthrough season as the protector of Marcus Mariota's blind side, after a sophomore season that saw him struggle at times and deal with a neck/shoulder nerve issue.

The Titans drafted Jack Conklin No. 8, but the Michigan State left tackle has been purely a right tackle with the Titans. The best-case scenario was always Lewan solidifying himself on the left side — the only side he has played — while Conklin adjusted to the right side.

Meanwhile, new offensive line coach Russ Grimm has chopped down on the terminology and simplified some of the Titans' protection schemes. The balance

between keeping things simple and having enough answers for all the pressures an offensive line will encounter isn't easy to find, but Lewan said this change "makes us a faster team."

And it's probably good for young players. Conklin has "quietly done his job," Mularkey said, getting more early reps with the ones because of a dislocated ankle suffered by Byron Bell.

Lewan has not quietly done his job. He'll never quietly do his job. He's the loudest guy on the field.

That means a lot of trash talk, too, and too much emotion on the field has hurt Lewan in the past. Mularkey cited a relative lack of experience when he stripped Lewan of his captain status late last season, but that probably doesn't happen if Lewan is conducting himself like a captain.

That can't be easy on a losing team going through a head coaching change. It's also not easy to lead a team if you aren't one of its best players.

Now Lewan is earning credit for his leadership. And he insists he's not going out of his way to be a "rahrah" guy.

"We're not in high school," Lewan said. "We're all paid to do this job. I don't need to sit here and openly criticize guys on the field, that's not my job. My job is to play left tackle. And my job is to play left tackle to the best of my abilities and do my part for this team to win."

All true. Yet NFL coaches seem to value vocal leadership in the locker room as much as college coaches do.

Of course it's different when a wide age range and large salaries are involved, but the great teams have strong personalities and accountability within their locker rooms.

And every team needs guys who are comfortable talking to anyone, who

can joke around and make things light, yet demonstrate what it means to be prepared and professional. Lewan is naturally the first part of that, and he might be figuring out how to be all of it.

#### MARC MARIANI

## MARC MARIANI EXCITED FOR ANOTHER CHANCE WITH TITANS

# BY JIM WYATT TITANS ONLINE SEPTEMBER 6, 2016

NASHVILLE, Tenn. – Marc Mariani went from the Music City to the Windy City.

Now he's back with the Titans, with a big smile on his face.

Mariani practiced with his teammates for the first time on Monday in preparation for Sunday's regular season opener against the Minnesota Vikings. During the course of the day he's been reunited with old friends, and he's already beginning to make some new ones.

"A lot of things are the same, but there's a lot of stuff different," Mariani said. "And I think it's a lot of change for the better. I am excited to be back and excited to get rolling here with these guys.

"It's been a roller coaster, man. This league can do some crazy things. When I got a phone call in Chicago and things didn't work out, your mind kind of spins and you don't know what to think. It was emotional. ... When (the Titans) called it got me feeling good again. I just couldn't be more thrilled. I am excited to be a Titan again and it feels good to be back."

On Monday morning the Titans signed Mariani, a receiver/return man who was a seventh-round pick by the Titans in the 2010 NFL Draft who made it to the Pro Bowl during his record-breaking rookie season. Mariani played two seasons with the Titans, but missed the 2012 and 2013 seasons due to injury. He was released during final cuts in August 2014, and signed by the Chicago Bears during November 2014.

Mariani was released by the Bears over the weekend.

Mariani enjoyed big success during his first stint in Tennessee. He still owns a home in Tennessee. He said it's kind of "surreal" to be back.

"I didn't want to leave the first time, and I am excited to be on a team and an organization that I love and that has treated me so well," Mariani said. "Also, it's a team I think I can help, and wants me to come and contribute. It feels good to be wanted down here, and I am excited to get things going. The return game is the reason I am here. That will be my main responsibility out of the gate and we'll see where things go from here. I hope to contribute as much as I can."

In 2010, Mariani finished second in the AFC and fourth in the NFL with a 12.2-yard punt return average and he finished fourth in the AFC with a 25.5-yard return average. Mariani set the franchise record for most combined return vards punts and kickoffs that season with 1,859 yards. Mariani became just the second Titans/Oilers player to record a punt return touchdown and kickoff return touchdown in the same regular season in 2010.

In 2011, Mariani appeared in all 16 games as a reserve, ranking seventh in the AFC with a 10.7-yard average and eighth in the AFC with a 23.4-yard average.

Mariani totaled 22 receptions for 300 yards in 2015 with the Bears, including a six-catch, 80-yard game in the team's season finale. He averaged 26.1 yardsper-return on kickoffs and 6.6 yards-per-return on punts.

"I was here with Marc in 2014," coach Mike Mularkey said. "I know what he's done in the past. Really his return ability is what we were looking at. Really it gives us somebody in both areas that we can use as a returner that has been to the Pro Bowl because of it. He's had a lot of success. It was good for this team. This team is excited to have him back. I think the fans will be, as well. He's

one of these guys we've been talking about—tough, dependable and team-first. He fits right in with us right away.

"I know we feel better today than we did two days ago about our return game."

# MARCUS MARIOTA DEVELOPING CLUTCH-QB REPUTATION

BY JOHN GLENNON THE TENNESSEAN SEPTEMBER 22, 2016

PAGE: 1C

Marcus Mariota hasn't led the Titans on game-winning drives every single time he's had the chance.

But the second-year pro is developing a pretty impressive resume when playing under pressure.

Mariota's performance in the closing moments of last Sunday's 16-15 win at Detroit marked the third time in just 14 career games that he led the Titans on a gamewinning drive in the fourth quarter or overtime.

He's been all-but-perfect on each of those occasions.

- ► In overtime against New Orleans last November, Mariota was 6-of-6 passing for 62 yards and a touchdown.
- ► In the fourth quarter at home against Jacksonville last December, Mariota put the Titans ahead for good with an 87-yard touchdown run.
- ► In the victory over the Lions, Mariota was 9-of-9 passing for 74 yards and a touchdown.

The combined numbers during those game-winning drives? Mariota was 16-of-16 passing for 141 yards and two touchdowns, adding the 87-yard touchdown run — which was the third-longest by an NFL quarterback since 1960.

"I've never seen Marcus fold under pressure," Titans tight end Delanie Walker said. "When we need him the most, he shows up. That means the quarterback we have is the quarterback we need."

## MARCUS MARIOTA

Against the Lions, Mariota had plenty of reasons to be frustrated heading into the fourth quarter.

He'd been intercepted once, had thrown for just 131 yards through three quarters and the Titans had yet to score a touchdown — they were trailing 12-3.

But coach Mike Mularkey said Mariota's ability to focus on the moment was critical in his ability to lead the Titans to a pair of fourthquarter touchdowns.

"No matter how the game went back and forth — the ebb and flow, the penalties, everything that was going on in his game — he never let any of that fluster him," Mularkey said. "He knew we needed two (touchdowns) to win the game and he didn't flinch."

There have been times when Mariota faltered in the late stages of a close game.

In the season opener against the Vikings, for instance, the Titans trailed 15-10 when their offense took the field early in the fourth quarter. Mariota threw for a first down, but the Titans then turned ball over when he and running back DeMarco Murray botched a handoff.

More often than not, however, Mariota has given the Titans a chance to win a game when they've been tied or within a score in the fourth quarter.

A few other examples:

- ►In that win over the Saints last year, the Titans needed a scoring drive in the fourth quarter just to send it to overtime. Mariota went 5-for-5 for 49 yards and a touchdown.
- ▶ In last season's home game against the Colts, who led 35-27, Mariota led the Titans on an 80-yard touchdown drive, going 5-of-7 for 69 yards. But a two-point conversion failed and the Titans lost 35-33.

▶ In last season's game against the Raiders, who led 17-14 late in the fourth quarter, Mariota led a 42-yard touchdown drive, capping it with a pass to Jalston Fowler that put the Titans ahead 21-17. But the defense surrendered a touchdown on Oakland's next drive and Mariota was picked off in the closing seconds.

Mariota said he's comfortable playing a big role in those late-game situations.

"That's the nature of the position — as quarterback, guys are going to look at you, especially in those times where there are clutch moments and those times where you gotta make a play," Mariota said. "But really, I just try to be myself. There's not a whole lot of ups and downs. I don't try to get too superhigh emotionally just because I think guys do feed off of that, so I try to stay even-keeled as much as I can."

There's no guarantee Sunday's game against the Raiders — the Titans are a one-point favorite — will be decided in the fourth quarter.

But if it is, the Titans may see Mariota at his best once again. Through two games, he leads the NFL with a 131.8 passer rating in the fourth quarter.

"That's when quarterbacks are judged," Titans tight end Anthony Fasano said. "You can conjure up all the stats you want. But winning and being there and making plays when the team needs it are the best signs for a quarterback."

#### MARCUS MARIOTA

## MARCUS MARIOTA READY TO TAKE NEXT STEP IN YEAR TWO

# BY JIM WYATT TITANS ONLINE SEPTEMBER 9, 2016

NASHVILLE, Tenn. – Marcus Mariota's first NFL season was a big hit.

Based on the reviews, there's reason to believe the sequel will be even better.

"I saw an ascension of an NFL quarterback as the season went on," analyst Ron Jaworski, a former NFL quarterback who is now known for his film study with ESPN, said of Mariota. "I loved Mariota coming out, he was my No.1 ranked quarterback as I transitioned to the NFL.

"He showed me that he is going to have a long career in the National Football League."

Mariota Part II debuts Sunday when the Titans square off against the Minnesota Vikings at Nissan Stadium.

Selected second overall in the 2015 NFL Draft, Mariota enjoyed success for the Titans in his rookie season after entering the year with plenty of skeptics.

Mariota broke rookie records for most touchdowns (19), completions (230), passing yards (2,818) and passing attempts (370) in 2015, when he completed three or more touchdown passes on four different occasions during his rookie season. He joined Peyton Manning (four in 1998) as the only rookie to accomplish the feat.

His 91.5 passer rating ranked third in franchise history behind only Steve McNair's 2003 MVP season (100.4) and Pro Football Hall of Famer Warren Moon's 1990 campaign (96.8).

Along the way he made believers out of fans and media, not to mention his teammates and coaches. Mariota also sent a message to opposing coaches, who will do their best to try and stop him in 2016, and in years to come.

"He is a nightmare for you," Colts coach Chuck Pagano said of Mariota. "He is wired the right way. His DNA is spot on. He is a winner, a tough guy, a competitor, and he's smart. All the intangibles are there for him to be a really good football player.

"What makes him tough is he can beat you in so many ways. He can beat you with his arm, and he can beat you with his feet. And he is going to do nothing but get better. And they're going to get better as a team."

Mariota ran for 252 yards and two touchdowns on 34 attempts as a rookie, including an 87-yard run for a touchdown against the Jaguars on December 6. He had three runs of 20-plus yards, including a 23-yard touchdown run in Jacksonville on November 19 on a Thursday night.

"I think his ability to extend plays is something that is a big concern," Jaguars coach Gus Bradley said of Mariota. "To come in as a rookie and play with the poise that he did. ... I think in the red zone, he had unbelievable success. The situational football deals that come up in a game, to see him perform at a high level, that's impressive. But he can really hurt you running the football.

"And it is only going to get better for him. But his ability to extend the play and make good decisions I think are his two highest qualities."

Now, everyone wants to see what's next for Mariota, and the Titans. The sneak preview during the preseason provided even more reasons for optimism.

After setting a franchise rookie record by completing 62.2 percent of his passes in 2015, Mariota worked more on his accuracy this offseason.

He also worked on his strength, and added extra bulk to make himself sturdier in the pocket after missing four games with injuries.

Meanwhile, the Titans worked to surround him with a better supporting cast. The team traded for veteran running back DeMarco Murray, and drafted Derrick Henry, last year's Heisman Trophy winner from Alabama, to provide a one-two punch in the backfield. The Titans signed veteran free agent receiver Rishard Matthews, and picked a talented receiver in Tajae Sharpe in the draft. At the same time, the Titans built a sturdier offensive line in front of him, starting with the addition of former Texans center Ben Jones.

Mariota said his confidence is high, as so is his excitement for the 2016 season. He's coming off a preseason when he completed 74.2 percent of his passes while positing a passer rating of 104.1.

"I think it is a more comfortable situation now," Mariota said. "You have been in it for a year, and now it is an opportunity to use what you have learned the previous year.

"We've had some ups and downs (this preseason), but at the same time I feel we've had a lot more ups than we've had downs. I feel like we've built a solid resume up to this point going into the regular season.

"This is our opportunity now to kind of take what we've learned in the offseason and build upon it for the regular season."

Titans back-up quarterback Matt Cassel, an 11-year NFL veteran, said Mariota should benefit greatly from last year's experience.

"I think it should help him tremendously," Cassel said of Mariota. "Any time you come in as a rookie, you first have to get to know your teammates, but also the position he was in where he is the face of the franchise when you are drafted that high. It takes time for you to earn the respect of the guys

and do all that, but he obviously performed well last year.

"So now it is just building off of that. I think he has the confidence and the backing of everybody in this locker room the way that he works, the way he prepares every single day. He should have a tremendous amount of confidence and it shows in his play, too. Every day he gets better and is more comfortable and it is exciting to watch."

Mariota said himself he can hardly wait to get started.

Yes, there's no doubt the reviews from Year One were good.

Now, it's time for the sequel.

Get your popcorn ready.

"He is going to be vicious," quarterback guru George Whitfield Jr., an analyst for ESPN who has worked with quarterbacks like Cam Newton, Andrew Luck and Ben Roethlisberger and Jameis Winston in the past, said of Mariota. "Once he gets more experience where he can say, 'I've been in this scenario before, I've seen this defense before, I've beaten this team before' ... I think it is going to bode well for him."

Hall of Fame receiver Tim Brown agreed.

"The best thing about a rookie is they become second-year players, so he can take all that experience from last year and become a much better player and he will because he has the talent to do that," Brown said. "And with all the talent the Titans are going to get around him now, he is going to be able to do great things in the future. It's going to be fun for the fans here in Nashville to watch him grow."

# MARCUS MARIOTA

WANTS TO BEAT YOU AT FOOTBALL, CARDS, GOLF AND HOME FROM DINNER

BY PAUL KUHARSKY ESPN.COM SEPTEMBER 6, 2016

NASHVILLE, Tenn. -- In the NFL, if a player doesn't say he hates to lose, he's an outlier.

It's practically a mandatory claim. It's not enough to be competitive. You need to be ultra-competitive. You need to hate to lose worse than all the other guys hate to lose.

It's certainly a trait attached to Marcus Mariota, the Tennessee Titans second-year quarterback who will lead his team against Minnesota Sunday at Nissan Stadium.

Outside of football, how does Mariota's competitive urge manifest itself?

Friends say he habitually plays just about anything -- golf, cards, table tennis -- until he wins.

"Marcus is hyper-competitive and he hates losing," said trainer Ryan Flaherty, who worked with Mariota in two offseasons. "I don't just mean in football games. If I beat him in a round of golf, which I beat him most of the time -- ha ha -- he won't forget about it and he'll make you play him again and again and again until he can beat you.

"And that doesn't just go for golf, he will do that with ping pong too. He is a vicious competitor. So if you want to get under his skin, beat him. But if you do he will hunt you down until he beats you. I know that might seem pretty obvious and you'll say most guys are like that. But he is next level."

Mariota's friends have his pattern

"He will definitely teach you how to play the game then once you learn. it's on," said Bronson Yim, who played with Mariota in high school

## MARCUS MARIOTA

and at Oregon. "Even if it is a game that Marcus just learned, he wants to learn all of the ins and outs so that he can keep up and then before you know it, he's better than

In the spring, Mariota spoke of losing at golf to the Titans new center, Ben Jones.

What kind of quarterback loses to a lineman at golf, many of us wondered?

Jones quickly turned it around and Mariota said was being modest about his game.

Mariota's golfed, too, with tight end Phillip Supernaw, including on a trip to Oregon that also included two of Mariota's Oregon: Jeff teammates from Lockie and Hroniss Grasu, who is now with the Bears.

"He's the sandbagger all sandbaggers," Supernaw said. "He actually tied me one time. He's in the learning stages, but he's got a really good swing. I think he's had some lessons, I don't know if he'll admit that.

"He said he shoots over 100, but it'll always be in the high 80s, low 90s pretty consistently. When he's asking for strokes, oh my God, it's a ton. He'll try to make me give him at least 10 strokes probably. At least. He can play really bad, but he can play really well. If he plays really well the 10 is more than enough. At any time he can par five holes in a row. He's a decent golfer."

During that golf trip, Mariota and the gang also played a lot of Sevens, and some other games he knows from home.

"Hawaiian people have all these card games, I guess it's a big thing in Hawaii." Supernaw "He teaches me all the said. card games, then he beats me at them until I kind of learn. He doesn't take losing at card games very well.

"He's going to keep playing until he wins. Then it's time to go to bed."

In football, Mariota won't be able to keep playing until he wins.

An NFL week can be long after a loss, and he learned that after playing in nine of them in his rookie season. In three years Oregon's starting quarterback he lost only five times. In one year as the starter at St. Louis School in Honolulu, Hawaii, before that, he lost once.

"He's not an always outwardly competitive guy, but he's got an internal fire that he hates to lose," Titans general manager Robinson said. "He's won a lot of football games over his career collegiately, then have what happened last year happen, there is certainly a lot of motivation

Robinson Mariots'a sees competitiveness at practice, in relatively subtle body-language.

"When he comes out of a series in practice it's a fist pump, excited about what happened," he said. "If it's a bad play, it's gritting his teeth and snapping his chin strap off violently, like he let one get away."

Mariota is super easy-going. It's hard to picture him visibly mad beyond that chin-strap tug.

A devious grin is easier to imagine, especially as he talks about trying to be the first one home from dinner.

"Anything I am doing, I want to win, I want to be the best at it," he said. "It doesn't matter if it cards, doesn't matter if I am racing home from dinner or something, I just want to be the first to do it.

"That's just kind if my mentality. That's been my mentality for a long time. It's kind of the way I was raised."

## RISHARD MATTHEWS

# TITANS WR RISHARD MATTHEWS REMEMBERS HIS FALLEN BROTHER ON MEMORIAL DAY

BY JIM WYATT TITANS ONLINE MAY 31, 2016

NASHVILLE, Tenn. – Rishard Matthews puts on an NFL uniform on Sundays. Over the years, he's signed countless autographs, taken pictures with fans, and has been cheered by crowds for making big catches and scoring touchdowns.

Like so many of his NFL brothers, the Titans receiver worked hard – and sacrificed plenty – to fulfill his lifelong dream.

Matthews, however, believes the true heroes are in the military. And on Memorial Day, he'll have his older brother on his mind, like he does every day. It's been just over seven months since Christopher Ruiz was killed while serving as a retired Marine working as a private defense contractor in Afghanistan.

"In my eyes, they make so many movies on people who are heroes," said Matthews, who signed with the Titans in March after playing his first four seasons with the Miami Dolphins, "and there are people out there fighting for our freedom. There's a lot of people who are gone and didn't come back, and unfortunately (Christopher) is one of them. He is our family's hero."

Christopher Ruiz was Matthews' half-brother, but the two were close. They had been family since Matthews was 5-years-old, when Christopher's mom married Rishard's dad, who served 21 years in the Marines himself.

Ruiz served in the Marines for 10 years, and served overseas in Operation Iraqi Freedom. He was in Afghanistan last October working as a civilian contractor, training locals to fight for their country, when he was killed. He was supposed to come home from Afghanistan to his wife and three

young children just three weeks after the accident. Ruiz was one of six U.S. Airmen and five other civilian contractors killed in the crash of an Air Force C-130 as it tried to put down at the Jalalabad Airfield on Oct. 2.

"They answered their nation's call and died in service to their country," Brig. Gen. Dave Julazadeh said in a news release following the accident. "There are no words that truly describe the depth of sorrow and pain we feel."

Matthews, 26, said the accident changed his perspective on a lot of things.

"Don't take anything for granted," Matthews said. "I have little cousins growing up, and I try and stress that in general. Don't take anything for granted. (Christopher) was there so much, during Iraq and other stuff. When he left, you just thought he was always coming back. I grew up military so I have known people to go and come back. My whole family, we all thought he would be coming back. And then you get that call that he's not coming back."

On the day he signed his contract with the Titans in March, Matthews was wearing a bracelet with the words "Forever by my side.' It has his brother's name on it, along with the Marines logo. He wears it every day.

He has shirts with the word "Hero" on them, along with his brother's face. Prior to a game in Miami last season, his teammates wore the shirt in warm-ups, on a Sunday when Ruiz was honored by the team.

On Instagram, Matthews has posted two tributes to his brother on special dates:

"YOU BEING GONE I STILL DONT BELIEVE. I WILL FOREVER SALUTE YOU. THIS IS THE LAND OF THE FREE BECAUSE OF THE BRAVE. HAPPY BIRTHDAY BIG BROTHER."

"I Will Always Love You. You Are My Big Brother & Forever My Hero #ForeverRemembered #RipChristopherRuiz #ARealAmericanHero"

Matthews sent out this message via Twitter on Sunday: I hope people truly understand the meaning of Memorial Day. This is far more than just a weekend to party. Not even remotely close.

He added another: Truly the LAND of the FREE BECAUSE OF THE BRAVE!!

"I think about him a lot, every day," Matthews said. "It is an unfortunate situation. He left behind three beautiful kids, and I try and be in their life as much as I can really, and help out my sister-in-law."

As he lives his own life, Matthews said he plans to honor his brother every step of the way.

Matthews has been a success story himself. A seventh-round pick by the Dolphins out of Nevada, Matthews developed into a player many teams were interested in during free agency after catching 43 passes for 662 yards and four touchdowns last season. The Titans signed him, and he's expected to play a big role this fall.

Moving forward, Matthews wants to deliver for the Titans.

He'll have his brother on his mind.

"He was always there for me for motivation, and support," Matthews said. "We grew up in a military family. He was always on the military side, I was always on the sports side. I always said I wanted to play sport, and he always wanted to go in the military, that was his passion."

"It's still hard for me to believe he's not coming back. It was just a real eye-opener on life and how precious life is. You really can't take anything for granted."

## TITANS CB BRICE MCCAIN KEPT HIS NOTES, AND IT'S PAID OFF

# BY JIM WYATT TITANS ONLINE MAY 20, 2016

NASHVILLE, Tenn. – Brice McCain was the first.

Before the Titans traded for running DeMarco Murray, before the team added over a half-dozen free agents, and before the 10-man draft class was selected, McCain signed with the organization back on March 2.

The veteran cornerback has seen a lot of changes since.

"I love it," McCain said. "The team went a lot of good directions, and made a lot of good moves. Watching as a guy who just came in, too, you really look at it as a positive. We want to win this year, and I really like it. We brought a lot of young guys in and did well in the draft. So it is a positive."

McCain, who has played 100 games during his NFL career with Houston (2009-13), Pittsburgh (2014) and Miami (2015), said the adjustment to a new team has been smooth, in part, because of his preparation.

He kept his homework.

McCain played in Dick LeBeau's defense in Pittsburgh in 2014, when he registered three interceptions and 25 tackles in 14 games, including nine starts. LeBeau joined the Titans in 2015, and he'll serve as assistant head coach/defensive coordinator in 2016 under coach Mike Mularkey.

"I always keep all my notes from previous years," McCain said. "To come back in here and play with coach LeBeau, I look back on my notes and it was very familiar stuff. I jumped right in it. You can move pretty fast so you always know what you are doing.

"I've had a lot of good years, but (that season under LeBeau) was one of my better years."

## **BRICE MCCAIN**

McCain (5-9, 190), who has nine career interceptions, has been working at the nickel position with the Titans. He's a serious contender in the fight to claim the job.

With the Dolphins, McCain played in 14 games with 11 starts in 2015. He totaled 39 tackles, eight passes defensed and one interception. Prior to joining the Dolphins and before his year in Pittsburgh, McCain spent five seasons with the Houston Texans after being drafted by the franchise in the sixth round of the 2009 NFL Draft.

McCain loves playing nickel, he said.

"It is a special position because you have to know linebackers, you have to know safety, you have to know corner, and you have to know nickel as a whole," McCain said. "A lot of receivers have the whole field to work with, so you have to take away leverage and learn how to control your body on breaks because they have a lot of field to work with."

He also loves competition, and he has some in Tennessee. In addition to the returning veterans, the Titans drafted two cornerbacks in the 2016 NFL Draft – LeShaun Sims and Kalan Reed. Jason McCourty and Perrish Cox return, along with B.W. Webb, Blidi Wreh-Wilson, Cody Riggs and Curtis Riley. The Titans signed former Steelers cornerback Antwon Blake in March as well.

"You don't want to come in and not compete," McCain said. "I love to compete, and I think every corner in this room does. It's a good thing to have competition and bring out the best in everybody."

McCain, who visited the Buccaneers and had another visit lined up before deciding to sign with the Titans, said he's happy he came aboard when he did.

He likes the feel of optimism in the building, and on the field.

"It wasn't a leap of faith," McCain said. "I think if you bring enough

players here, anything is possible for a team to win games and turn a season around. Last year is over, it's a whole new year. Every team comes in thinking they are going to win a Super Bowl. That's our mindset, to come out here and work hard and try and seize that goal."

## JASON MCCOURTY

JASON MCCOURTY APPRECIATES GAME MORE AFTER FRUSTRATING SEASON

BY JIM WYATT TITANS ONLINE AUGUST 19, 2016

NASHVILLE, Tenn. — Jason McCourty never took the game for granted, but missing most of last season changed his perspective on a lot of things.

It really made him think, about how fortunate he's been, and about what's ahead.

"This year," said McCourty, set to begin his eighth season with the Titans, "it is kind of a newfound appreciation of where I am. Being out there with the guys, you just enjoy it just a little more just to know how quick it can be taken from you.

"I always worked my butt off to get to where I am. But as you get older you realize the end is closer than the beginning. And you start to realize what a blessing it is. I know I have been blessed."

Drafted by the Titans in the sixth round of the 2009 NFL Draft, McCourty has played in 94 games, with 76 starts, at cornerback in his first seven seasons. He's been named a captain three times, and along the way developed a reputation for being an accountable, dependable pro.

His success has fulfilled a childhood dream shared by McCourty and his twin brother, Devin, a defensive back with the New England Patriots.

"At a young age, we always told my mom we were going to make it to the NFL or the NBA and we were going to provide for her and do things," McCourty said. "So I think just from that very young age sports was always something we dreamed of and we've just been blessed that it was able to become a reality."

It wasn't a cakewalk from middle school to high school to college to the NFL for McCourty or his brother. Last season, McCourty's upbeat attitude and resiliency were tested because of a sports hernia injury that required two surgeries, and sidelined him most of the 2015 season.

A full-time starter since 2011, McCourty was able to play in just four games last season. He was placed on Injured Reserve in November and was forced to watch home games from the sideline in street clothes, and road games from his living room couch, on television.

"It was rough," McCourty said. "Watching the Jets game, I remember watching (receiver) Brandon Marshall catch the ball and he was wide open and I remember turning the TV off. It was frustrating. You can't be out there, and you can't be on the sideline. You almost feel like you are not a part of it -- like you're just a regular fan. It was very, very frustrating not being able to be out there.

"It really has changed my thinking. I think for me last year, only being able to play in four games, when you come out to training camp, instead of complaining about some of the tough days you start to relish it."

McCourty, who has 453 tackles and 11 career interceptions, was heathy at the start of the offseason program in April, and he's been a fixture in the secondary throughout the offseason.

He's ready to lead again in 2016, and his teammates are thrilled he's back.

"He's a professional guy, someone you can count on and know he is going to do his job," said Titans linebacker Derrick Morgan, teammates with McCourty since the 2010 season. "He is very consistent. Knowing No. 30 is out there, it makes you feel comfortable. He is real even-tempered and very consistent, day in and day out.

"In this league, the NFL stands for 'Not For Long', and people come and go. And to see him all the years since I have been here, he has all the intangibles you are looking for in a teammate."

Tight end Delanie Walker praised McCourty for his approach, on and off the field.

"He's a family man, and when he comes on the field it is nothing but business," Walker said. "He is very respected around the league, and he's a leader in the locker room. I respect his game and respect everything he does. He is not going to sell you short. If he tells you something, he is going to do it. And since I have been here that's the way he's always been."

Titans coach Mike Mularkey said McCourty is a tone-setter, and a message-deliverer to the team.

"He's one of those guy who doesn't say a whole lot, but when he does, players listen," Mularkey said. "He is kind of like Marcus (Mariota) -- he doesn't say a whole lot. Delanie doesn't say a whole lot. Brian Orakpo doesn't say a whole bunch. They just do their jobs really well. Jason does his job really well."

The Titans kick off preseason game No.2 on Saturday against the Carolina Panthers. In a few weeks, the team will kick off the season at Nissan Stadium against the Minnesota Vikings.

McCourty, like many of his teammates, is counting the days.

Orakpo, following a recent practice when McCourty performed extremely well, exclaimed "J-Mac is back! J-Mac is back!" Anyone within 50 yards could've heard him.

McCourty happened to be standing nearby, and he smiled.

Yes, he's back. And he sure is thankful.

"I love the game," McCourty said. "And I want to make a positive impact on those around me. I

remember coming into the league and guys telling me the one way you stay in this league is with consistency. Let coaches and GMs know what they can expect from you every time you step on the field and I think over those years I've also tried to become a leader and lead by example. So those are two words I'd love for people to remember about me when I'm done playing."

But first, McCourty wants to help the Titans return to winning ways.

He's as optimistic as ever.

"I got a chance to talk to our owner the other day," McCourty said of controlling owner Amy Adams Strunk, "and the excitement in her voice, it made me feel really proud as a player just knowing she is right in this thing with us and she wants to much good for us.

"As an older guy on this team, just to be able to talk to her and shake her hand and see how excited she is, you want to go out there and win for her and the fans and the city of Nashville. It is a different feeling and a different buzz right now and as a player you want to follow that up with wins because that is what's going to keep the buzz going."

## DIRECTSNAPS: JASON MCCOURTY ENTERING 8TH NFL SEASON

# BY JASON MCCOURTY TITANS ONLINE AUGUST 6, 2016

DirectSnaps is a story series contributed by Tennessee Titans players sharing their perspectives, both on and off the field, with fans. This week's entry comes from CB Jason McCourty.

My wife sent me an email on Friday, the night before our first training camp practice. She was reminiscing on how this all began—my rookie year, driving down from Jersey in my little Nissan Altima, car packed full of clothes, not knowing if I was going to be here for a few weeks or a few years.

I was the 203rd pick in the 2009 NFL Draft and the eighth corner on the roster when I got here. I tried to stay as even-keeled and consistent as I possibly could in that first camp, but it was hard. When we got to the day of final roster cuts, I was hiding in the players' lounge hoping nobody came and tapped me on the shoulder to go see the coach.

Right after cuts, we went into the bubble to line up for stretch. All throughout those weeks at training camp, stretch lines were filled with 10 or 11 guys in each line. I remember looking around and feeling this very real sense of relief that I had made the team but also feeling for the guys that used to be in those lines, the guys I had been out there grinding with on all those tough days of camp, whose dreams had been crushed. David Thornton. a veteran linebacker on the team, looked at me and I'll always remember what he said: "Never forget this feeling. Remember what you've put into these past few weeks and remember those guys you played alongside that are no longer here."

That moment has continued to drive me. Now I'm going into my eighth season just realizing what a blessing it is. Sometimes training camp can have a "here we go again" feel. But this year is different, for me and for the team.

This is a new chapter.

Last year, I got hurt five days into camp. We thought it was just a little injury, but I ended up needing to have two surgeries and missed 12 games. Next thing you know, I'm being labeled as "injury prone," "old" and "can't play like he used to."

I have a chip on my shoulder now. I'm just so energized. I have something to prove, not only to the naysayers who think I can't do it anymore, but a little bit to myself, too.

It's funny. I'm about to be 29, but I still have that feeling of being a lateround pick coming in, always needing to perform and feeling like someone is on your heels. When you go through an injury like I did last season, you want to make sure you get back out there for the fans, the coaches and your teammates. But my mind is also focused on showing myself that I can still do it and be a good player.

During my years here, I've seen a lot of ups and downs, changes and even confusion at times. But right now, I see us all of one accord, moving forward together. I think Jon Robinson has done a really good job of assembling a team that's better than in previous years. With Coach Mularkey, he lets us know that we're all a part of it. As a player, that's huge. The changes around the building show what the ownership thinks of this team and how much they want to win.

There is new excitement for this team. It's real, not just hype. We want to reward the fans, coaches and owners for putting so much in. And the way we reward them is by winning. Hopefully we're on our way to doing just that.

# DERRICK MORGAN THRILLED TO BE BACK ON FIELD

# BY JIM WYATT TITANS ONLINE JUNE 2, 2016

NASHVILLE, Tenn. – Derrick Morgan is on the comeback trail.

While the Titans outside linebacker isn't 100 percent yet, he's getting closer. Being back on the field has given him an extra bounce in his step after missing the final six games last season.

"I feel good," said Morgan, who finished last year on Injured Reserve after suffering a torn labrum in October. "I haven't been cleared for camp, but I'll be back for camp and ready to go.

"Just being back out there, it's huge. The camaraderie and building the chemistry with teammates is important. It's great to be back in the fold and working toward a common goal together."

In organized team activities, Morgan has been working in individual drills and 7-on-7 drills, he said, but will eventually be cleared for team drills.

A year ago, Morgan racked up 4 ½ sacks in the first four games, and he looked to be on track for a monstrous season. Then Morgan suffered a shoulder injury on October 25 against the Falcons.

He initially played through the injury, but was eventually shut down.

The team's first-round draft pick in the 2010 NFL Draft, Morgan has 27.5 career sacks. Playing alongside veteran Brian Orakpo, and with youngsters like Kevin Doddand Deiontrez Mount in the mix, Morgan is optimistic about his position group, and himself, for 2016. David Bass also played well after Morgan was injured last season.

## DERRICK MORGAN

Dodd, the team's second-round pick out of Clemson, is currently recovering from foot surgery. Mount has been practicing as he works his way back from the torn ACL he suffered last season.

"I set high goals for myself each and every year," Morgan said. "Just being able to go out there and pick up where I left off, and having a full successful year (is my goal).

"We have a good group. (Dodd) is eager to learn. And coming in, he is not acting like he knows it all. And he is a huge guy. I definitely believe he'll help us. We just have to get him healthy, but I am looking forward to working with him.

"Overall, I have a lot of optimism with the direction we are going," Morgan said. "I think everyone is ready to go."

## DEMARCO MURRAY LOOKING REBORN WITH RIGHT FIT IN TENNESSEE

# BY TERESA M. WALKER ASSOCIATED PRESS SEPTEMBER 30, 2016

NASHVILLE, Tenn. (AP) — DeMarco Murray looks reborn in Tennessee, his third team in as many seasons.

Not that the running back ever doubted himself.

"I know what type of player I am," Murray said Thursday. "That's all that matters to me."

Murray, and the Titans, may have been among the last believers in the man who was the NFL's Offensive Player of the Year in 2014 after running for 1,845 yards with the Dallas Cowboys.

His lone season in Philadelphia after signing a five-year, \$42 million contract ended in March with the Eagles trading him to Tennessee for the price of swapping fourth-round draft picks.

The Titans have been happy with Murray, who is coming off his best game yet. He ran for 114 yards on 16 carries in last week's 17-10 loss to Oakland, and Murray also caught five passes for 41 yards. Murray had only one 100-yard rushing performance in 15 games in Philadelphia.

Tennessee officials thought Murray would be a perfect fit for coach Mike Mularkey because his offense features so many runs similar to what helped the running back perform so well in Dallas.

"That's kind of what got us energized to go get him," Titans offensive coordinator Terry Robiskie said. "We felt the runs he had and the carries he had, kind of fit us pretty good."

Even though the Titans also drafted Heisman Trophy winner Derrick Henry out of Alabama in the second

#### DEMARCO MURRAY

round, the six-year veteran Murray gets the bulk of the work.

Murray ranks eighth in the NFL with 245 yards rushing, had the third-longest run this season on a 67-yarder in a 16-15 win at Detroit on Sept. 18 and leads all running backs with 17 receptions.

Murray will have a chance to run in Texas again Sunday when the Titans (1-2) visit the Houston Texans (2-1). Murray ran for 136 yards in his only game against Houston in 2014. He also caught six passes for 56 yards that day.

The running back credits his comfort level with what the Titans are asking him to do for his success so far.

"These are plays I've ran since I've been in the league, and these are plays that I like," Murray said. "I think whenever I get a chance to go downhill, get in space I'm a little good at doing that."

Murray broke off a 36-yarder in the loss to Oakland trying to rally the Titans, and Mularkey took the running back out of the game to give him a quick break.

"I could see the look on his face was like, 'Don't ever do that again ...,'" Mularkey said.

"And that's kind of been his history. He's a good runner from the beginning, but he definitely got stronger in that game. He was making a lot of yards after contact, a lot of yards."

After a career-high 392 carries in his last season with Dallas, Murray finished with only 193 carries for 702 yards under Chip Kelly in Philadelphia for his worst season playing more than 10 games.

The Titans reworked Murray's contract as part of the trade bringing him to Tennessee. Murray also did his homework on a franchise that had won only five games the past two seasons combined.

He liked the veterans the team already had on the roster in tight end Delanie Walker and linebacker Brian Orakpo.

Walker sees a kindred player in Murray.

"We knew he was a playmaker on other teams and able to take over the game when we need him, and that's why we're here," Walker said. "I knew DeMarco had that in him all along."

Notes: Walker (right hamstring) and LG Quinton Spain (ankle) were limited in practice Thursday along with WR Tajae Sharpe (hamstring). WR Kendall Wright (left hamstring) practiced fully for a second straight day.

#### BRIAN ORAKPO LETTING HIS VOICE, ACTIONS SPEAK LOUDLY

### BY JIM WYATT TITANS ONLINE NOVEMBER 27, 2015

NASHVILLE, Tenn. — In the case of Titans linebacker Brian Orakpo, it's not easy to let his actions speak louder than his words.

Hear his voice, and you'll understand.

"He has a subwoofer, man," linebacker Derrick Morgan said of Orakpo. "We were getting something to eat the other day, and he called my name, "Derrick." I stood up. I thought I was in trouble. It was just a natural reaction. His voice, it's crazy. When he talks, people listen."

Orakpo also gets plenty of attention with his play. And he's made a lot of noise in his first season with the Tennessee Titans.

After playing his first six NFL seasons with the Washington Redskins, Orakpo signed with the Titans in March. He's made an immediate impact.

Orakpo has recorded seven sacks in the team's first ten games, and he now has 47 sacks in his seven-year career. With a sack against the Jaguars, Orakpo tied a career high with his fourth consecutive game with at least one sack. He is the Titans' only player other than Jevon Kearse since the beginning of the 1999 season to record a four-game sack streak.

He's exactly what the Titans were looking for when they targeted pass rushers during the offseason.

"He's one of those guys, when opponents say he's a game-wrecker, he's one of them," Titans interim coach Mike Mularkey said of Orakpo. "I think maybe he didn't get the credit early on, but people knew about him and were trying to do things differently to take him out

of the game. I think our defense has done a good job of scheming to try to get him some 1-on-1 matchups and move him around. Teams have struggled with that. But he has been like that, he has been coming like that since day one, since he's been here."

A three-time Pro Bowler with the Redskins, Orakpo wanted to land in an NFL city where he could make a difference when he became a free agent during the offseason. He had a bad run of luck with injuries in Washington, D.C., and knew teams would have to trust he could stay healthy, and produce moving forward.

The Titans emerged as one of those teams, and after considering his options, Orakpo landed in Tennessee.

On a new team, with new teammates, Orakpo knew he'd have to prove himself.

It didn't take him long to fit in. In fact, he was named one of the team's captains earlier this season.

"It is always tough, and different, coming to a new team, and new environment," Orakpo said. "You have to get used to different personalities. But the fit has been great, everyone from the coaching staff to the locker room. I knew that we were rebuilding, that we were a team on the rise. I just wanted to be one of the leaders to help get the team over the hump.

"Already I love it here; Nashville has been great to me. And even though the record isn't what we want it to be, we have great camaraderie on this team. We are a team on the rise. As for the city, it has been phenomenal. My wife and kids love it."

Spend enough time around Orakpo, and among the first things you'll notice – after hearing his voice – is he's a no-nonsense guy.

In the locker room, he doesn't joke around. On the field, he doesn't mess around.

"To me, he is a consummate professional," Titans assistant head coach/defense Dick LeBeau said of LeBeau. "He goes about his job as a pro. He prepares every week, and plays every down. Really, he's a coach's dream."

Orakpo, 29, said he developed his work ethic by watching his parents, who are immigrants from Nigeria.

His dad, Arthur, and mother, Gloria, raised him in Houston, where he played his high school football. Orakpo went to college at Texas, where he became a star, and put himself in a position to be a first round pick (13th overall) by the Redskins in the 2009 NFL Draft.

Orakpo won the Nagurski Trophy (nation's top defensive lineman), Lombardi Award (nation's top lineman) and Hendricks Award (nation's top defensive end) at Texas. His determination from a young age also set a positive example for his younger siblings when the family dealt with adversity. Arthur Orakpo is currently back in Nigeria.

"I just saw their work ethic, and it molded me into how I am today," Orakpo said of his parents. "They didn't have to be strict on me. I was the oldest sibling and I always wanted to set a good example for my brother and sister, and carried it my whole life. My brother and sister would tell you I was dad No.2 in certain situations, just the way I tried to keep them out of trouble."

Orakpo's key to success?

"My drive, man, and just trying to do the right thing, trying to be a man," he said. "I learned a lot from my parents, being Nigerian and coming from a third world country and coming here, their work ethic really translated into me and I really take that as motivation."

Titans safety Michael Griffin went to school with Orakpo at Texas.

Griffin said Orakpo has been a perfect fit with the Titans.

"He has come in and brought leadership presence, and older guy, veteran guy," Griffin said. "He has done all the things you can possibly do – Pro Bowl, All-Pro, and things of that nature. He is speaking up when need be, but he is definitely letting his actions speak louder than his words."

Ah yes, back to that voice. Even Orakpo can't help but smile when asked about it.

It turns out it's been a topic of conversation from the time he was in elementary school. He was always the kid with the booming voice.

Now he's the NFL star who happens to make a lot of noise when he opens his mouth, or steps on the field.

"I had an easy childhood as far as dealing with people. (My voice) has always stood out, and I think people always thought I was older than I really was. I was kind of the elder statesman among my peers," Orakpo said.

"I guess you could say it's one of a kind. I like it."

#### NEW TITANS LB NATE PALMER ADJUSTING TO NEW TEAM

#### BY JIM WYATT TITANS ONLINE MAY 20, 2016

NASHVILLE, Tenn. – Despite playing on an NFC team roughly 700 miles away from Nashville, linebacker Nate Palmer always kept his eye on the Titans, thanks to a good friend on the team.

In fact, when Palmer had an open Sunday after playing a Thursday night game last season while with the Green Bay Packers, he traveled to Nashville to see the Titans play.

It was December 6, the day the Titans beat the Jaguars, 42-39. Quarterback Marcus Mariota put on a show that day, throwing three touchdown passes while also running for another, from 87 yards out.

"It was a heck of a game, and a heck of a run," Palmer said. "I didn't realize (Mariota) was that fast. I remember it well. The fans were fired up that day."

At the start of this offseason, the Titans remained on Palmer's radar because of Justin Staples, a linebacker and special teams performer with the team over the past two seasons. Palmer and Staples played college ball together at Illinois, and have remained close. Palmer finished his collegiate career at Illinois State.

Last month, things changed dramatically for Palmer, and his NFL career. He was released by the Packers, and claimed by the Titans the next day. Palmer started 10 games last season for the Packers, and he appeared in all 16 contests, finishing with 68 tackles and a sack.

"Earlier this offseason, on the outside looking in, I would tell Justin, 'Man, I like what your GM is doing there with some of these moves.' I said, 'He's giving you guys some key pieces to compete,'"

Palmer said. "I told Justin, 'You guys may have a shot to win the AFC South.' It was all, 'y'all, y'all, y'all.' And then out of nowhere it goes from y'all to 'we.' It's funny because we were talking the day I got claimed and he said, 'It ain't know y'all any more. It's we now.'

Palmer joined the Titans on April 11.

He's taking part in the team's offseason program, and competing at the inside linebacker spot. Palmer has played both inside and outside linebacker during his NFL career.

A sixth-round pick out of Illinois State in 2013, Palmer (6-2, 248) missed the entire 2014 season while rehabbing an MCL injury he suffered in the preseason. He played in eight games, with two starts, in 2013.

Earlier this offseason, the Titans also added former Steelers linebacker Sean Spence and former Chargers linebacker Curtis Grant. Staples is also in the competition inside, where Wesley Woodyard and Avery Williamson return.

Palmer said he's ready to compete.

He's well aware he's a Titan now.

"(Getting released by the Packers) was a true whirlwind of emotions," Palmer said. "I really enjoyed my time there, and the friendships I developed there. This is my first time (adapting to a new team), but it's the nature of the game. You have to be able to move on and use it to help fuel you.

"There's a reason why (the Titans) claimed me, and I don't want to disappoint. I really feel like the Titans are one of those up-and-coming teams, and the fans get involved. I feel like they are pretty excited about the upcoming season, especially with the offseason acquisitions. So I feel like it will be fun all around."

#### DIRECTSNAPS: CODY RIGGS PROVING DRAFT STATUS IS IRRELEVANT

#### BY CODY RIGGS TITANS ONLINE SEPTEMBER 1, 2016

DirectSnaps is a story series contributed by Tennessee Titans players sharing their perspectives, both on and off the field, with fans. This week's entry comes from CB Cody Riggs.

As told by Titans CB Cody Riggs

Going undrafted was the best thing that ever happened to me.

Of course, I didn't think that at the time. That was a low point. When they finally announced Mr. Irrelevant, who happened to be a college teammate, I was upset. I was happy for him, but at the same time, I was like man, I really didn't get drafted. This is just crazy.

Less than a year earlier, things looked a lot different. In the first half of my final college season, I had a lot of agents calling me. I had an agent meeting almost every night of the week my last year at Notre Dame. And then I broke my foot and my phone stopped ringing. I never heard from anybody. It was weird. It was like everybody just disappeared.

Thankfully, I had people in my life long before that who taught me how to be prepared for setbacks.

I was raised by my mom and step dad, and they made me work hard in everything. If I didn't do it right, I had to do it over. My uncle, who is actually my agent now, is kind of what I've always wanted to be. He was a wide receiver at Notre Dame. When his NFL career didn't work out, he went back to get his law degree, and then he went to Yale to get his MBA. Now he's an agent in New York.

Looking at him, I saw that success is not just defined by football.

#### CODY RIGGS

That's why, after earning my undergrad degree Florida, I decided to transfer to Notre Dame to finish out my college career and earn my master's. I wanted to be set for life. But it wasn't easy. I was taking seven classes during my senior season and seven more during the spring when I was training for the draft. This was my schedule:

- -Class at Notre Dame Monday through Thursday.
- -Thursday after class, which ended at noon, drive to Chicago for training.
- -Thursday night workout in Chicago.
- -Two-a-days Friday, Saturday, Sunday.
- -Work out at 6 am Monday and drive back to Notre Dame for class.
- -Start it all over again.

So to not hear my name called in the draft at the end of that, it was rough. But now, I honestly think that going undrafted was the best thing that ever could have happened because it made me focus that much more on football. It humbled me and it made me work harder. It made me focus on little things like being organized and taking care of my business, first and foremost. I can't imagine if I had a \$2 million signing bonus what I would have been doing. When I signed with the Titans, all I worried about was what I needed to do to make the team and I came in the building every day with a good attitude.

That's why I became the first undrafted rookie cornerback in the Titans era to make the starting-day 53-man roster. Maybe some people were surprised, but I wasn't. I didn't come in here thinking what are the odds? I came in with the expectation that I'd make the team and I'd play, which I did. I proved that I was here to play.

secondary. I'm competing for a roster spot with a lot more people. But it's fun. All I can do focus on myself and how I can get better. I ask myself every day were you better today than you were yesterday? That's all I can do and all I can control.

If I could write the script, I'd make the team, start all 16 games and we would go to the Super Bowl. That's always how you'd want it, right? That would me my script, but sometimes your script isn't always what happens. I don't know if everything will fall into place like that. All I know is that I have a high hill to climb to get to where I want to be, and I'm going to keep on climbing it.

#### O-LINEMAN BRIAN SCHWENKE WORKING ON HIS GAME IN OTAS

#### BY JIM WYATT TITANS ONLINE JUNE 3, 2016

NASHVILLE, Tenn. – Brian Schwenke doesn't have to look far to find competition on the field, and in the Titans locker room.

Only Schwenke, who's headed into his fourth NFL season, doesn't view things that way.

He's good friends with new Titans offensive lineman Ben Jones, who is expected to start at center this fall after playing previously with the Texans. Schwenke started the past two seasons as the team's starting center, but injuries cut those seasons short.

"Ben is awesome," Schwenke said Jones. "We have a good group. It is not about competing in my mind. It's about getting on the field and playing the best football you can play, no matter the position. It is just about going out there and being the best "you" you can be. That's something I can control, and I'm going to work as hard as I can to be the best player I can be."

Schwenke, who has started 25 games at center over the past three seasons, continues to recover from an injury. The popular offensive lineman dislocated his left ankle in the team's loss to the Dolphins last October. He was taken off the field on a cart, his lower leg in an air cast, after being tended to by medical personnel on the field at Nissan Stadium. Then came surgery.

Schwenke's been practicing in OTAs, although Jones has been with the first unit.

"First, I have to get back to 100 percent," Schwenke said. "I am pretty much there, but I don't know if I could play in a full game right now. If we had a game tomorrow, it would be a rough game for me, quantity-wise, the number of plays.

"But it feels pretty good, and I'm getting closer. It doesn't feel like it did before I hurt it. It gets sore after a couple of days, but that's a part of the process."

A fourth-round draft pick by the Titans in the 2013 draft, Schwenke's 2014 season was cut short because of a knee injury.

Schwenke said he's been working this offseason at both center and guard, a position he played in college at California. He said he likes the attitude of the team's offensive line, which includes another newcomer in rookie tackle Jack Conklin.

"I played three years of guard at college," Schwenke said. "I don't want to say you lose it after not doing it, but it takes time learning the nuances of the position. But it's a lot of fun. I enjoy the game.

"It is a good group we have (at offensive line). We are all meshing well. Sometimes you have a situation where guys don't mesh as well as they should and guys butt heads, but I don't think there is any of that going on. We are all working hard and trying to make each other better."

#### DA'NORRIS SEARCY WANTS TO BE A "GAME-CHANGER" IN 2016

#### BY JIM WYATT TITANS ONLINE JANUARY 13, 2016

NASHVILLE, Tenn. – Da'Norris Searcy made that highlight-reel play every defender loves to make, but he had to wait for it -- all the way until the season-finale, in fact.

That's when the Titans safety recorded his first interception with the team, picking off a pass against the Colts. It set up a touchdown.

"I was due, huh?," Searcy said with a smile afterward.

After playing his first four seasons with the Bills, the Titans signed Searcy to a four-year deal in March. He started at safety alongside veteran Michael Griffin, playing in 15 of 16 games. Searcy didn't have as many "splash" plays as he would've liked in 2015, but coaches were pleased with his performance.

Titans defensive coordinator Ray Horton praised Searcy for his unselfishness.

"He did exactly what we asked," Horton said of Searcy. "He patrolled, and really, he put his ego to the side and said "OK, I'll do what you guys ask me to do. He didn't freelance and go where he wanted to. Stats are important, but sometimes you have to do the dirty work and make sure you're where you're supposed to do to protect the defense. And the defense got better.

"I am not disappointed with what he did at all. He has range, he has fantastic hands, and he is smart. And I expect him to have a better year next year because he learned our defense."

Searcy finished the season with 54 tackles, a half-sack, four passes defensed, and the interception of Colts quarterback Josh Freeman.

Searcy had three interceptions in his final season with the Bills, in 2014, and now has six in his five-year NFL career.

"They knew when they brought me in I was an aggressive type safety, and they knew I was smart, and could read formations and different routes. But I had to sacrifice jumping routes to protect guys in the defense," Searcy said. "You could say I sacrificed a lot for the good of the defense, and we (finished) in the top 10 in pass defense (7th).

"Sure, I want to make more flash plays. I want to be a game-changer on the defensive side of the ball. You have a lot of game-changers on offense, and I want to be mentioned in the same company as the other elite safeties. What separates those guys from everybody else is the ability to make game-changing plays, so I would love the opportunities to do that. But anything coaches needed me to do I was willing to do for the sake of the defense."

With a year under his belt with the Titans, Searcy isn't sure exactly what's in store around him.

Griffin has a year left on his contract, but his status is uncertain because of a hefty salary for 2016. Griffin talked about that uncertainty on numerous occasions at the end of the year. Right now, the Titans are also in the middle of interviews for the head coaching job.

Searcy has already set his goals for 2016, however.

"The two Ps -- playoffs and Pro Bowl," Searcy said. "That's what you want every year, but there's a lot more emphasis on it this coming season. This past season it was about coming to a new environment, and I was the new guy coming in. I didn't want to step on any toes, I wanted to come in and help.

"I definitely want to be more of a game-changer next season for this defense."

### VETERAN APPROACH HAS TITANS ROOKIE TAJAE SHARPE POISED FOR SUCCESS

#### BY PAUL KUHARSKY ESPN.COM SEPTEMBER 8, 2016

NASHVILLE, Tenn. -- As the overmatched UMass Minutemen prepared for a trip to Bill Snyder Stadium and what would be a 37-7 loss to Kansas State in 2013, receiver Tajae Sharpe and his position coach noticed something a previous opponent of the Wildcats had employed.

"We saw someone start disguising the receivers alignment by putting him in the backfield and motioning him out," said Allen Suber, who's now at Alabama State. "I think at that time, Tajae really started to learn and develop the thought process for matchups and getting himself in better positions and lined up against backers or strong safeties.

"Which then intrigued him as a young player, not only to learn his route but to learn the concepts and where he fit and how we could get him in better matchups. He would come in and sit down and really, from that week on, go through all the pass concepts we had against their personnel. And he just understood it. He could sit down and talk you through it."

Three years removed from that 1-11 UMass season and his nine-catch, 98-yard game against Kansas State, Sharpe will line up as a starting wide receiver for the Tennessee Titans Sunday at Nissan Stadium.

In roughly four months of work, he's shown the Titans the same thing he showed Suber: an ability to understand concepts and how he fits into them.

Quarterback Marcus Mariota is sure to lean on last year's leading target, tight end Delanie Walker. But the 2014 Heisman Trophy winner has quickly bonded with Sharpe, a

#### TAJAE SHARPE

player he trusts to be in the right place and hold onto the ball.

Sharpe was a fifth-round draft choice by new Titans general manager Jon Robinson. Robinson inherited a receiver-needy roster but made five picks before getting to the position, using the 140th choice on a weapon who played on a struggling team in college but led the nation in receptions as a senior with 111.

When the Titans spent time with Sharpe ahead of the draft, receivers coach Bob Bratkowski installed some concepts with him. On the field, Sharpe executed them pretty much flawlessly, Robinson recalled.

"It's his intelligence level, his ability to process information quickly and his physical skill set," Robinson said of the 6-foot-2, 194-pound rookie. "... He's wiry. He's just got really good body control. He can sink his weight, drop his weight in and out of his breaks very efficiently."

After the Titans landed Sharpe, Robinson figured he'd found a rookie role player. But Sharpe has earned a role far more important than that, helped by a stark contrast with some guys who were already on the team. Justin Hunter and Dorial Green-Beckham didn't have a work ethic similar to Sharpe's. While more impressive physically, they didn't feel nearly the same gravitational pull of the position's detail and nuance.

Green-Beckham was traded on Aug. 16. Hunter was cut Sept. 3.

The Titans' longstanding fascination with fantastically athletic but unrefined wideouts went with them. Before he's even played a meaningful down, Sharpe has come to symbolize the kind of guy these Titans want.

"Tajae doesn't look like a rookie, he looks like a guy that's been around in this league for a little while," said Titans receiver Andre Johnson, who has stats that rate among those of the all-time great receivers. "The way he runs routes, he's faster than he

looks. He makes plays. I think this year will be pretty big for him."

Johnson said if he knew nothing of Sharpe and watched him work, he'd have guessed he as a second- or third-year player.

Johnson was drafted by the Texans third overall out of Miami in 2003. Thirteen years later and 137 picks further down in the draft, Sharpe came to Tennessee.

"I wasn't really known for running routes coming in," Johnson said. "I think that's something I developed over the course of my career. As far as running routes, he's better than I was coming in.

"He asks a lot of questions when he doesn't understand something or he's curious about something. That's a good thing, and a lot of times it's what you look for in a rookie."

Sharpe speaks reverently about Johnson, and said compliments from him are humbling. The rookie also rates Suber, who was on the Texans practice squad during Johnson's time there, as a big influence in shaping him.

"The biggest thing was that he was a ball of clay," Suber said. "He just wanted to be coached. ... He fell in love with the preparation process."

When Sharpe was coming out of Piscataway (N.J.) High School, Suber rated him as just an average route-runner. Mark Carrier and Tampa Bay Buccaneers receivers coach Richard Mann taught Suber lessons he passed on to Sharpe that helped him evolve. "Separation technique, the ability to speed cut, the ability to separate," Suber said. "He's not the fastest guy with vertical speed, but he's always going to have separation. He is a master of the separation technique.

"It's understanding leverage, it's being able, regardless of whether you are running deep, [to be] always simulating it. He'll tell you, first 5 yards, everything should look the same. Speed and upper-body violence when you are running

#### TAJAE SHARPE

routes. He can sink his hips at 10 [yards] and maintain the same pad level and be out at 6 yards very, very quickly. He understands cutting off interception angles of defenders."

Since the start of the seven-round draft in 1994, only four receivers selected in the fifth round or later posted seasons with at least 51 catches and 720 receiving yards. The most recent, Stefon Diggs, will be on the field for the Vikings on Sunday during Sharpe's NFL debut.

Can Sharpe surpass them? He may be in just the right environment to give it a run.

"The game is very slow in his head right now," Suber said. "He's a football player. I think he's going to play a decade plus."

#### TAJAE SHARPE

#### EAGER ROOKIE WR TAJAE SHARPE BROUGHT HIS OWN FOOTBALL

#### BY JIM WYATT TITANS ONLINE MAY 17, 2016

NASHVILLE, Tenn. – When Titans rookie receiver Tajae Sharpe showed up for his first day on the job last week, he brought his own football with him.

Sharpe carried the pigskin across the parking lot and into the front door at Saint Thomas Sports Park. From there, he went to the locker room.

Talk about coming prepared.

Turns out it was just another day for Sharpe, an enthusiastic fifth-round draft pick out of Massachusetts who plans to make a name for himself in the NFL.

"I am a man that plays football so I want to always have it in my hand," Sharpe explained. "I just like to hold the football. I usually go to sleep with my football. This is my job and this is my dream. I love it, and I'm going to carry it around as much as I can, just because."

Sharpe was impressive during the team's open rookie mini-camp practice on Friday, catching roughly a half-dozen passes in competitive drills. Earlier in the week, a video produced by Titans Online the day the rookies reported for the start of the offseason program showed Sharpe clutching a football as he walked in. It left some fans fired up.

Sharpe didn't think much of it. He said he's been carrying a football just about everywhere he goes since he first started playing the game. He remembers doing so in high school.

The Titans, of course, have hundreds of footballs inside the walls at STSP. Sharpe might be the first Titan to ever to bring his own football to work.

"Nobody said anything to me about it (here), but that's something I

usually always do," he said with a smile. "As a receiver you are going to have the ball in your hands most of the time so you have to get used to the football. I just like to carry it."

Occasionally, Sharpe took a football to classes. When he traveled to Nashville, he put the football in a bag when he strolled through the airport. Friends and teammates seem to like it based on the impromptu games of catch that always seem to break out.

"The strangest place I've taken it?," Sharpe said, repeating a question. "I've taken it in the bathroom. ... I've taken it a lot of places.

"No, I've never taken it on a date or anything like that."

The Titans like Sharpe's attitude, and his potential.

In 2015, he led the nation with 111 catches. Sharpe (6-2, 194) turned the catches into 1,319 receiving yards and five touchdowns last season. In four seasons at Massachusetts, he caught 277 passes for 3,386 yards and 16 touchdowns.

The Titans selected Sharpe with the 140th pick in the fifth round of the NFL Draft.

Now, he's hoping to make a name for himself in the NFL by being consistent.

"We have to earn everyone's respect," he said of the rookie class. "Respect is earned and not given. If a veteran speaks to you, that's great. But you don't want to be all loud ... You want to show the guys you are about winning.

"I am just going to come in here and work hard and study hard and do my best to prove I can play at this level."

This much is certain: Sharpe is thankful for the opportunity.

If the sight of him carrying the football across the parking wasn't

convincing enough, just look behind his left ear. There, you'll find the word "Blessed."

Sharpe got the tattoo just a few days ago.

"It describes me," Sharpe said. "I truly am blessed, having my dreams come true when I got drafted by the Titans. It is something I can't even put into words. So it is something I want to be able to express and can look at every single day and remind myself how truly blessed I am.

"A lot of people wish they were in my position so I don't want to take anything for granted. I plan to give this organization 110 percent every single day."

#### LESHAUN SIMS

CB LESHAUN SIMS WANTS TO BRING PHYSICAL PLAY TO NFL

BY JIM WYATT TITANS ONLINE MAY 1, 2016

NASHVILLE, Tenn. — LeShaun Sims earned a reputation in college for being a tough, physical football player.

The Titans believe that will carry over in the National Football League.

On Saturday, the Titans selected the Southern Utah cornerback with the 157th pick in the fifth round.

The team moved up to get him, giving up pick 176 (sixth round) and a 6th-round pick in 2017 for the 157th pick (Sims) and a seventh round pick (253) this year.

"I'm just happy to get the opportunity to play for the Titans," Sims said on Saturday. "I am happy with how today went."

Sims (6-0, 203) racked up 220 tackles in four seasons at Southern Utah, where he was a four-year starter for the Thunderbirds. He was a no-star recruit out of high school while playing receiver and free safety. After redshirting as a freshman, he intercepted three passes in his first college season.

Sims worked out for Titans defensive backs coach DeShea Townsend in March, and met with team officials at the NFL Combine.

Sims started 12 games as a senior in 2015, when he also has 12 passes defensed and two interceptions while earning first team All-Big Sky honors.

NFL.com projects Sims as a press corner in the NFL, describing him as a "constant annoyance to receivers getting into their framework with jabs from press and then crowding them throughout their route."

"Of course it's going to be a learning curve just like with anything else," Sims said. "I'm just ready to come in and learn as much as I can and try to contribute to a team any way I can."

#### UNDRAFTED GUARD FEELS HE'S NOT FINISHED STARTING

#### BY DAVID BOCLAIR NASHVILLE POST AUGUST 5, 2016

Quinton Spain didn't have the reputation he thought.

When the time came, he didn't have much of a plan either.

Some players who don't get drafted study NFL rosters and consult with their agents at length to try and determine where they might get the best opportunity. Ignored by pretty much every other franchise despite the fact that he was a two-time All-Big 12 player at West Virginia, Spain, a 6-foot-4, 330-pound guard, went were he felt wanted.

"It wasn't planned like that but I felt Tennessee was the place to be because coming out of college," he said. "I didn't go to the combine, I didn't have the Senior Bowl and Tennessee still gave me a private visit. So I felt like they were interested. After the draft, I didn't hear my name called [but] Tennessee called and I just went and signed."

He couldn't have picked a better spot if he tried.

Spain not only made the active roster out of training camp, he remained on it throughout the entire season and by late November he was the starter at left guard. When training camp opened last week, he was still in that spot.

"My mindset from the start (of the offseason) was, 'It's my job to lose," he said. "I just have to keep competing and better the team. Whatever happens, happens."

He is the exception on a starting line that otherwise consists of highprofile, highly coveted players. Left tackle Taylor Lewan, right guard Chance Warmack and right tackle Jack Conklin all were first-round picks. Center Ben Jones signed a

#### **QUINTON SPAIN**

high-priced free agent deal during the offseason.

And there are times when Spain looks out of place.

"He's been a little bit hot-and-cold," coach Mile Mularkey said Thursday. "More hot than cold, but when he's had his mistakes, they've been pretty significant. I mean, they stand out. ... He was an undrafted free agent last year (and) he's held his own, but the more he gets, the better he's going to get as well. He's still in a competition at that left guard position."

It's certainly a step up from a year ago when he was in competition just to get a place on the roster. Not that Spain cares either way.

"It felt great to be able to come in here and compete for a spot," he said. "Now I'm up there but I still have to compete for the whole camp. So we'll see what happens."

#### SEAN SPENCE

TITANS ADD LINEBACKER WHO OVERCAME DEVASTATING KNEE INJURY

BY DAVID BOCLAIR NASHVILLE POST MARCH 17, 2016

Every step in Sean Spence's career at this point is a bonus.

The latest was to sign a free agent contract with the Tennessee Titans, which is a notable one for a player whose career once looked as if it was over before it started.

The Titans announced the deal with the 27-year-old inside linebacker Wednesday. According to ProFootballTalk.com, it is a oneyear pact worth \$2.5 million.

A third-round pick by Pittsburgh in the 2012 draft, he did not play a down his first two years in the league because of a devastating knee injury sustained during the Steelers' 2012 preseason finale. He required reconstructive surgery on all three ligaments in the knee, which also sustained nerve damage.

He spent that season on injured reserve and all of 2013 on the reserve – physically unable to perform list. Pittsburgh personnel at the time said it would be a miracle if he played again.

Spence told the Pittsburgh Post-Gazette prior to the 2013 season, "I know I'm going to beat the odds."

He appeared in all 16 games (nine starts) in 2014 and 15 games (four starts) last fall, when he had 34 tackles, one sack and two special teams tackles. The Steelers named him their 2014 Ed Block Courage Award recipient.

"I think my faith and courage was tested ... with what I was going through and being away from football for two seasons," Spence said at that time. "It showed patience and continuing to work no

matter what others thought the outlook was like."

Spence is the second free agent addition to the defense this offseason (the first was cornerback Brice McCain). Both played for defensive coordinator Dick LeBeau at Pittsburgh.

#### SAFETY DAIMION STAFFORD EMERGING FOR TITANS

### BY JIM WYATT TITANS ONLINE SEPTEMBER 29, 2016

NASHVILLE, Tenn. – Titans safety Daimion Stafford is down 20 pounds from last season, and if you ask him about it, you might get a little bit too much information.

"I got out of the shower one day and looked in the mirror," Stafford said with a smile. "I was like, 'Boy, you're little too big. You better lose some of that if you want to fly around and play in space."

It was classic Stafford. He delivered the truth with humor, and it worked.

These days, a lighter, more confident Stafford is coming up big for the Titans.

A seventh-round pick by the Titans in the 2013 NFL Draft, Stafford plays a big role in the Tennessee secondary on Sundays. His role is expected to increase on Sunday in Houston with Da'Norris Searcy sidelined with an ankle injury.

Stafford's coaches and teammates say he's more ready than he's ever been. Prior to the start of the season, Stafford was voted a team captain by his teammates.

"He has really had a good year, a really a good year," coach Mike Mularkey said of Stafford, who has 10 tackles, a tackle for loss and a pass defensed in the first three weeks. "He is playing good football. And to be voted captain, it shows you teammates recognize he is doing things the right way.

"I just think he is all business now. I think early on he was happy being in the NFL, at least that was his body language. But when he comes out here now, it is all about working and getting better. He still has fun, there is no doubt he is having fun. But it is a different kind of fun the way he approaches things."

#### DAIMION STAFFORD

Titans defensive coordinator Dick LeBeau also raved about Stafford recently, praising his work ethic, and his play. LeBeau said Stafford made a lot of big plays in the team's Week 2 win in Detroit.

"I can think of a lot of game-deciding plays that he made," LeBeau said of Stafford. "Coverage in the end zone, a big tackle. ... He just made a lot of key plays. He just played outstanding in that game."

Stafford cut his weight from roughly 235 pounds last year to around 215 this season. He feels faster on the field, and better off it.

Now in his fourth NFL season, Stafford said he feels more comfortable in the defense than at any time in his career. Stafford said he learned from veterans like Bernard Pollard, George Wilson and Michael Griffin earlier in his career, and now he's taking advantage of the veterans around him like Rashad Johnson, Jason McCourtyand Searcy.

But he admits he also got more serious, and put in more time for himself.

"I had bad eyes, not looking in right places, not knowing the right checks to put the team in," Stafford said of his early days in the league. "Now I pride myself in doing that right.

"And I feel like I am getting older and the game is slowing down for me. Things are slowing down and when I study the game I am able to put myself in a better position."

Don't let the serious talk fool you, though. Stafford admits he's a jokester, and he considers it his role to keep things light around the team by cracking jokes. He's proven he's not afraid to make a wise crack when Mularkey walks in the room for a serious team meeting.

"I just try and relax things," Stafford said.

He's gone above and beyond there, McCourty said.

"He is a clown, there is no better way to explain it," McCourty said of Stafford. "In Year 4, there is nothing he does that surprises me.

"But you need different personalities on a team. For our group, he's a guy who can be a comedian, but he's also a tough guy. He is not afraid, and he's not going to back down from anybody, and will hit anybody in the mouth. But he'll also make you laugh at any given point.

"In all seriousness, it speaks volumes this year that he was voted captain. And I think when you have new responsibilities, he's the type of guy that steps up to the plate and accepts those roles. For him, he has not only been a captain on special teams, but he has contributed a lot more on defense this year. He has continued to improve himself as a player and a person."

Stafford, who has played in 50 games since 2013, with two starts, said he's ready to do even more moving forward.

After playing 37 of the team's 65 snaps against the Raiders, he's expected to be on the field even more against the Texans.

He'll do it with a smile on his face, even though he's dead serious. Sometimes.

"Coming in as a seventh-round draft pick, I knew I didn't have much room to spare – you better do things right," Stafford said. "And you never want to let your brothers down. Just like I lean on guys to get sacks – I'll tell guys to go get me one. I want them to be able to lean on me and trust me the same way.

"But I'm going to have fun, always. I try to make everything fun."

#### PHILLIP SUPERNAW

#### DIRECTSNAPS: PHILLIP SUPERNAW'S UNDRAFTED ATTITUDE PAYING DIVIDENDS

#### BY PHILLIP SUPERNAW TITANS ONLINE OCTOBER 2, 2016

DirectSnaps is a story series contributed by Tennessee Titans players sharing their perspectives, both on and off the field, with fans. This week's entry comes from TE Phillip Supernaw.

Two grand.

That was my signing bonus when I entered the NFL in 2012. After taxes, it came out to \$1,300. I still have that check. One day I may even get it framed.

Undrafted was more than a label for me coming out of the well-known football powerhouse of Ouachita Baptist. It's part of my identity, the core of what motivates me.

I grew up in Katy, Texas, about 25 miles from Houston. I played quarterback in high school, but I wasn't recruited by colleges. I didn't have a single Division I offer. When signing day came, Ouchita Baptist was the only place that said I could come play, so I did.

Fast forward four years, I didn't get a Combine invite. I also didn't get drafted, but the Texans gave me a chance as a college free agent. That's where the big signing bonus came in. I'll never forget that. In that moment I was like, "Holy cow, they're actually going to pay me to give me a chance. This is awesome." You know, all these guys are signing for millions of dollars, and I never even thought about it. I never asked about any other player's signing bonus. I just couldn't get over how awesome it was.

Another thing I'll never forget: getting to know Andre Johnson.

It was 2012, and we were both with the Texans. I was an undrafted rookie free agent and Andre was... well, Andre. I mean, he's like the godfather, right?

The Texans drafted him when I was in junior high, so I grew up watching him play. He had no idea what my name was. But I always had this really awesome jersey from when he played at Miami. The orange one... you know, real authentic. I had that thing in my locker for three weeks, and then one day I finally was like, "OK, I'm doing it."

I walked over to his locker with his No. 5 University of Miami jersey. I had it in a box, folded perfectly, pen ready to go. I was like, "Andre, do you think you can sign this for me, man?" When he signed it, he said, "Where did you get that jersey? It's sweet." That jersey is framed and has even more meaning now that we're teammates again in Tennessee.

I don't have a pride issue telling you that story. You'll hear guys in NFL locker rooms say things like, "I'm never going to get a jersey signed by another grown man." To that, I say big deal. When you've bounced around the league like I have, I think it's a cool opportunity. It's a reminder of where you've been and who you've played with along the way.

I was on four teams in my first three years. I was with Houston for two years, and I wasn't even really on a team my second year. I actually got cut before training camp on an injury settlement, and I was out of football until Week 15. I was just floating around, hunting and stuff. I wasn't even in the NFL. Then Week 15, the Texans picked me back up and I played the final two games. Then I went to Baltimore for a year. In that year—2014—I went to Kansas City for three weeks and then back to Baltimore. It was a lot of bouncing around, not really getting settled anywhere. And no, it never gets easier getting cut and starting over again.

From an early stage of being in the NFL, I just kind of took on that challenge of being undrafted. I never really thought about whether I

was going to make the team or not because that will drive you crazy. I always had the same outlook. You just control what you can. I think all of it helped me—going to that really small school, being undrafted. It made me take nothing for granted, even the little stuff. It taught me to be a hard worker because nothing is guaranteed and nothing is given. This can all be taken away in an instant. I'll never take a play off because I can't ever forget how far I've come to get here.

I believe that's why I'm a Titan now. I found my niche here. With Mike Mularkey taking over and Jon Robinson coming in, it fit perfectly to the kind of player I am-tough, physical, nonstop, finishing, never quitting. This is a weird business and can get political, but here it's basically if you want to be a tough guy who will never quit and give it your all, you have a chance to play. That's why I consider this my home now. They really gave me a chance to contribute here, and I had prepared for it. It was the opportunity I was waiting on forever, and I don't ever want to squander that.

That undrafted attitude that got me here is kind of like the attitude this team has. That's the cool thing. We're pretty young, with the exception of some of those great vets we need, and we don't care at all what anybody thinks or is saying. We know how hard we work. We know how well we're capable of playing. I've been on teams that struggled before, but this team is different. We know we have so much in store for the future. The losses hurt, but at the end of the day, we have 13 left, and we're not even clicking on all cylinders yet. Everyone is just fired up for how good we can be.

It's sort of like that signing bonus check.

My \$2,000 might not have been much to everybody else, but to me, it was an opportunity. I wouldn't change anything because it all ended up getting me here. Hopefully, there's a lot more to come.

### ROOKIE LINEMAN SEBASTIAN TRETOLA ADJUSTING TO NFL'S GAME

#### BY JIM WYATT TITANS ONLINE JUNE 22, 2016

NASHVILLE, Tenn. – Comparing Titans guard Sebastian Tretola to a bull in a china shop would be an insult to all those who play around him.

The NFL doesn't have any dainty, porcelain-like objects on the field.

It is accurate, however, to say the Titans are trying to reign Tretola in during his first few months on the job.

"He has to watch his aggression," Titans coach Mike Mularkey said of Tretola. "He is too overly aggressive trying to get thick into guys and he can't do that. He has to use his hands a little better than he's been using them.

"It's a good problem. I'd rather pull him back than beg him to do it. I saw some (improvement) but he has some room to grow."

The 6-foot-4, 318-pound Tretola doesn't deny it.

"Don't move so fast," he said, critiquing himself. "Obviously when you get to this level, the dlinemen and the linebackers you play are so good with their hands, and they are good at reading plays. So if they see a play going one way they are going to ride it, if (there's) a cutback, they're going to make a play to get back on the ball carrier. So with that you have to gradually come up, you can't go all-in and try and smack them. So that is one of the things I have to work on.

"Through the whole draft process, (my aggressiveness) was my biggest plus. I am extremely, extremely physical. So obviously that is what you want. It is a good problem to have to try and be less physical, so I

#### SEBASTIAN TRETOLA

am going to work on it and get better every day."

The Titans still haven't decided on who will play left guard on the team's five-man offensive line, opposite right guard Chance Warmack.

Quinton Spain worked with the starters at the position during OTAs and minicamp, and right now Mularkey said he's the front-runner. But players like Tretola and second-year pro Jeremiah Poutasi are also in the mix. Brian Schwenke has also worked some at guard this offseason, and Josue Matias is also in the mix.

Tretola said he's learning, and hopes to be a contender.

"Obviously there is competition, and I want to be a starter for this team and be a great player for this team, but at the same time I have to learn. I have to sit back and take the baby steps and learn and let it come as it may," he said.

"I expected it to be fast (in the NFL), and I expected it to be powerful. Efficiency, I wasn't expecting that to be the key factor that stood out. I feel like that is the biggest difference between college and the NFL is how efficient everybody is. Everybody knows what they are doing every single time and they know where they are supposed to be. So with that, you have to be just as efficient, if not more to get your job done."

The Titans selected Tretola in the sixth round (193rd overall) of the NFL Draft. Tretola started all 13 games at left guard last season and 24 straight contests to close his career at Arkansas. He allowed one sack on the season to help Arkansas lead the SEC in fewest sacks allowed for the third straight season. He earned an 80 percent offensive grade in 10 of 13 games, according to Arkansas.

Tretola said he's seen improvement since walking in the door in early May, after the draft.

He's already looking forward to the end of July, when training camp begins – and the pads come on.

"It is starting to slow down, and things are starting to make sense," he said. "I am starting to see things in a different light, see it in a different way and reacting better. I definitely feel I am getting better in time

"I am definitely looking forward to putting the pads on. You can't really play o-line without pads on. Without being able to judge, getting hit every play or hitting a guy every play. Hitting him is different, moving him is different, everything is different. Once we get these pads we're definitely going to get the ball rolling here."

#### TITANS' DELANIE WALKER PLAYS DENTIST FOR CHARITY

BY JASON WOLF THE TENNESSEAN JULY 23, 2016

PAGE: 3C

A week before the Titans report for training camp, Pro Bowl tight end Delanie Walker stepped into a new line of work. At least temporarily.

Dubbed "dentist for a day," Walker donned a white lab coat Friday while partnering with Neighborhood Health to provide free dental exams for 50 children in Nashville.

The effort was "to make sure they're healthy and ready to go to school feeling healthy and prepared with clean teeth," Walker said in a video he posted to social media.

The event was the second part of Walker's charitable "back2schoolblitz," a day after he provided 100 backpacks and school supplies to inner-city kids in Nashville. The Delanie Walker Gives Back Foundation raises funds to support educational opportunities for inner-city and low-income children.

Walker's second annual free youth football camp, for kids ages 8 to 14, is scheduled for 8 a.m. to 1 p.m. Saturday at Overton High School. Online registration is at usafootball.com/fun.

Walker established himself as Marcus Mariota's favorite target last season, when he led all NFL tight ends with 94 catches for 1,088 yards and six touchdowns. He made his first Pro Bowl appearance as a first-team alternate. Walker, who turns 32 in August, is entering his 11th pro season and fourth with the Titans.

He signed a two-year, \$14.7 million contract extension in May that includes \$8.2 million guaranteed and runs through the 2018 season.

#### DELANIE WALKER

#### DELANIE WALKER MOTIVATED FOR MORE SUCCESS IN 2016

### BY JIM WYATT TITANS ONLINE APRIL 20, 2016

NASHVILLE, Tenn. – Delanie Walker made history with his record-breaking season in 2015.

The veteran tight end, who's preparing for his 11th NFL season, has no plans to let up. He knows folks are counting on him, both inside and outside the building at Saint Thomas Sports Park.

"Someone asked me before: How do I keep my momentum? How do I keep the love for the game playing for so many years in the NFL?," Walker said on Tuesday. "I always say it's my family. I take care of my family, at least 75 percent of my family, and I think football is what helps me do it.

"And I love playing the game. I love being in this atmosphere with my teammates. I don't think there is anything like it. This is a job people wish they could have, being able to play a game you love and being able to interact with some of your best friends, and get paid to do it."

Walker led the Titans and all NFL tight ends in receptions in 2015. He caught 94 passes for 1,088 receiving yards, with six touchdowns.

He set a franchise records for tight ends in catches and receiving yards, and became just the ninth tight end in NFL history to record 90 catches in a season, joining Tony Gonzalez (five times), Jason Witten (four), Todd Christensen (two) and Dallas Clark, Jimmy Graham, Ben Coates, Martellus Bennett and Rob Gronkowski.

The work earned Walker a trip to the Pro Bowl, and put him right in the middle of the conversation about the NFL's best at the position.

He's motivated to keep it going.

"I always felt like I was an elite tight end in the league, and I finally got the opportunity to play in the Pro Bowl," Walker said. "But it hasn't changed me. I am still hungry, and I want to do more. This time, I don't want to be an alternate. I want to be that guy that gets voted in and I know that takes us winning games. This year I really think we are going to win the games and I'll probably get the recognition I deserve."

Walker is excited because of some of the changes around him.

The team has been busy this offseason, adding 10 new players since the beginning of March, including a trade for former Cowboys and Eagles running back DeMarco Murray.

Last week, Titans general manager Jon Robinson also pulled off a trade involving the No.1 pick. Robinson shipped the pick to the Rams, and acquired a boatload of picks in exchange, including two second-round picks in this year's draft and an additional first-round pick next year.

"I think there's been some great moves," Walker said. "The GM is bringing in players who can compete, guys who will make this team better and get us going in the right direction. Coming from the Patriots and how that organization usually handles business, I knew he would bring that mindset here to try and turn this organization around."

In Murray, the Titans now have a proven running back to lead a younger group. In 2014, Murray was named the NFL's Offensive Player of the Year after racking up 1,845 rushing yards with the Cowboys.

"Just watching him over the years and seeing the things he has done," Walker said, "I know he is a playmaker and he has the ability to take over the game and that is something that can help our offense."

On Monday, coach Mike Mularkey mentioned the addition of Murray

could mean more blocking assignments for Walker.

The idea had already crossed Walker's mind.

"I am pretty sure," Walker said.
"When you have a threat like that, and you have a tight end threat, if I am on the field at all times blocking and running routes, I think that gives us a mismatch on the field. Defenses won't know what is going on, and that just gives you another opportunity to put points on the board."

Walker, who has caught at least 60 passes in every season since joining the Titans in 2013, won't lie when asked about the favorite part of his job description.

"I'd rather catch the football," he said with a smile.

But coming off two and three-win seasons over the past two years, he's willing to do whatever for the team to have success.

"I mean, they pay me to play football, and if I have to block, I'll block," Walker said. "I'll block when I need to, and I have fun doing that. And if we need a bigger guy to come in we have a guy who can do that as well. We signed Craig (Stevens) back and he is one of the best blockers in the NFL. I have no worries. Whatever they ask me to do I am willing to do it.

"I just want to win games."

Tight end Delanie Walker has two events later this week:

# Carving It Up with Delanie Walker

What: Walker will join guests for a cocktail reception, appetizers, and a live and silent auction (including tickets, jerseys and helmets). The event will benefit the Delanie Walker Gives Back Foundation, which provides inner city and low-income children with educational opportunities and resources to reach their full potential and beat the odds.

#### DELANIE WALKER

For more information, visit delaniewalker.org.

When: Thursday at 6:30 p.m.

Where: Texas de Brazil (210 25th

Avenue N #110

Cost: \$50 tickets at delaniewalker.org

Walker quote: "It's just trying to build awareness for our community in Nashville. I want people to know the Titans are doing things in the community and trying to help the kids, and our future. The kids will be the doctors, the lawyers, the teachers of the future."

# Delanie Walker's Imagination Station

What: Walker will reveal a community outreach program to students. A new reading room, created in collaboration with Scholastic Book Fairs, will be furnished with bookshelves, beanbag chairs, a reading module and stereo listening center and audio library. The station will provide access to 1,200 age-appropriate books and serve as a dedicated area where students and their families can read, lead and explore together. Walker will read to the students at the end of the event.

When: Friday

Where: Fall-Hamilton Elementary

School

Cost: This is private event, open to

invited guests.

Walker quote: "It's a library we built, and it's a free safe zone where they can pick a book of their choice. We have found out when kids pick a book of their choice, they are more likely to read it. So this gives them an opportunity where they can study, do their homework and also read. It is something dearly to me. I feel like if I can help kids learn, or help parents who can't afford to help get them a library card, this is an opportunity for them to get a book. They can do their homework in there, or play games, and they can

feel like they are safe. It's a safe zone where they can learn."

#### AARON WALLACE

### AARON WALLACE'S VERSATILITY GETS TITANS COACHES' ATTENTION

### BY TERRY MCCORMICK TITANINSIDER.COM MAY 20, 2016

During last week's rookie minicamp, Tennessee Titans coaches wanted to challenge their newcomers to be able to do as much as possible without being overloaded.

Some of the rookies apparently were quick to make an impression, including seventh-round linebacker Aaron Wallace of UCLA, who showed a knack for versatility.

Wallace, who figures to have to earn his roster spot this fall in part on special teams, also showed plenty of smarts at the linebacker position, playing in all four spots during the rookie work. That was something that, no doubt, impressed head coach Mike Mularkey.

"Aaron Wallace, he practiced all four linebacker positions. For the very first day, that kind of gives you an indication of where he's at and his ability to pick up things," Mularkey said.

For his part, Wallace said playing both the outside spots and on the inside is not a difficult adjustment, though he has to remind himself mentally on occasion of what to do at what position.

"It's been good. It's going back to back and switching positions. I kind of have to switch gears a lot in my head, but in the week that I've been here, I've been able to take in a lot of information," Wallace said. "Being able to move around is only going to make me more valuable as a player."

Indeed, Wallace's first taste of NFL life showed him what type of adjustment he would have to make from college to the pro game.

"It really doesn't feel all that different. But this is the highest level of football there is. This is grown men playing the game. This is it, it's a dream come true," Wallace said.

Wallace also said he recognizes that the Titans, just 5-27 the past two years, are attempting to change the overall atmosphere with a new coach, new general manager and new philosophy. He went through the same thing at UCLA, as Jim Mora, Jr. took over the Bruins in 2012.

"When I was at UCLA, this same transition was happening with the new coach, trying to establish a new culture for the team. Guys being tough and being physical, and if you can't be like that, you're not gonna be on the team. I think I can fit the mold of a high effort, smart player," Wallace said.

#### TITANS' AVERY WILLIAMSON ENJOYS BEING ON TEAM

#### BY BRANDON SHIELDS JACKSON SUN MAY 1, 2016

Avery Williamson spent a day each year growing up riding with his parents to Jackson and getting autographs during the Tennessee Titans Caravan stop in the Hub City.

"It was always exciting to me when I was younger to be there and meet those guys and dream about being where they were," said Williamson, who is a 2010 graduate of Milan High School and '14 graduate from the University of Kentucky. "So being in this situation now, being one of the guys on the team is great for me.

"I love talking with fans – from Milan or anywhere else – and getting to know them and appreciating the fact they want to come talk to me."

Williamson got to be one of the Titans signing the autographs on Saturday for the second time, two years almost to the day after he was selected in the fifth round by the Titans. Offensive lineman Taylor Lewan was also there along with radio broadcaster Mike Keith and the mascot, T-Rac.

The experience is also an exciting one for his parents, Henry and Jacinta, who still live in Milan in the house Avery grew up in on the north side of town.

"We don't go anywhere often where someone doesn't ask us how Avery is doing," Jacinta said. "It's been like that since he was in college, and we of course love talking about our children."

It didn't take long for Avery to make an impact for the Titans.

"I was excited for him because he did get that opportunity, and he's really flourished in that role," Henry said. "He's done a great job, and

we're blessed to watch him do what he's gained the ability to do."He spent his rookie season as the thirdleading tackler on the team and taking over starting duties at middle linebacker in the fifth game when injuries higher on the depth chart created the opportunity for him.

Avery finished that rookie season with 79 total tackles and three sacks to go along with a pair of fumble recoveries.

His production increased last season as his total tackles jumped to 102 with 3.5 sacks and an interception.

He's quickly become a fan favorite among the Titans fan base because of his production, his hometown being 130 miles away from Nissan Stadium and one memorable incident involving the eventual league MVP last year, Carolina quarterback Cam Newton.

With the game in hand, Newton ran for a touchdown late in the game and danced in the end zone for what Williamson felt like was a little too long and confronted him in the end zone.

His mother would've preferred he didn't have the conversation. "I can't say exactly what I said to him, but I let him know he didn't need to go that long," Avery said with a laugh before answering a question about how much fan devotion might have increased after that visible conversation. "I've gotten a lot of comments about it from people thanking me for it and appreciating the fact that I stood up for the team."

"Maybe just take a seat and let somebody else handle it," Jacinta suggested with a grin.

But Avery's parents haven't missed a home game in Nashville and don't plan on it as long as Avery is with the team.

"I love that he's in Nashville, but I love that he's doing what he's always dreamed of," Henry said. "It gives us a chance to be here today."

#### AL WOODS LOVES DOING DIRTY WORK ON FIELD FOR TITANS

BY JIM WYATT TITANS ONLINE MARCH 15, 2016

NASHVILLE, Tenn. — Al Woods grew up on a Louisiana farm, working in the heat and getting dirty ever since he can first remember.

You name, and Woods did it.

"I'm a second-generation cattleman, because my dad has been doing it," Woods said on Monday. "I remember when I was six years old, my dad would put the truck in first gear and let it take off slow and I would stand in the seat and drive it. And my dad and my uncle would be outside throwing hay in the back of the truck, on the trailer. And when it would get to the end, he would turn (the truck) around for me.

"He would say: "Hold it straight." I'd drive it real slow and they'd stack the hay. That's how I learned how to drive actually."

Years later, Woods is still doing the dirty work -- on the farm, and on the football field.

On Monday, Woods officially signed a new contract with the Titans. In Tennessee, he's getting paid for being disruptive in the middle of the trenches as the team's nose tackle. He arguably had the best season of his six-year NFL career in 2015.

But during the offseason he still works on the farm – with about 300 head of cattle and horses -- he now owns back in Elton, La. These days he's planting rice, working the cattle, and counting the days until he's ready to bale some more hay.

He loves both jobs. His wife, Megan, vouched for him on the day he showed up at Saint Thomas Sports Park to sign his contract.

"The days can get long (on the farm)," Woods said. "She will call

me and tell me "It's time for you to come home. You need to turn that tractor off and come home." It is 9-9:30 at night and I am still out there with the lights on trying to finish up."

On the football field, Woods likes to finish off opponents.

His play on the field earned him a new contract with the Titans. Woods, who played at LSU, also received an offer from the Seahawks after a visit last week at the start of free agency.

Following a season when he tied his career high with 31 tackles, including three for a loss, Woods said he wanted to return to Tennessee because of his teammates and coaches.

"I love the new GM (Jon Robinson) and what direction he is taking us in, and I love the coaches," Woods said. "I feel like it is going to be a totally different deal coming into this new season and I definitely want to be a part of it. I love the coaches, my teammates. When I was going through this process, there was nothing bad I could say about Tennessee. So it was like, "Why not come back?

"Really, I feel like it's a match made in heaven."

Playing in the trenches on Sundays, however, Woods sometimes has to go through hell.

"It can get bad," Woods said. "It can get brutal... But that doesn't bother me. I wouldn't trade it for anything."

Woods (6-4, 307), who joined the Titans in 2014 after spending twoplus seasons with the Steelers, said he doesn't mind working in the notso-glamorous position.

Except for the times he fails to reach his own expectations.

"I'll come home and if it is a game where I don't feel like I completely dominated people, sometimes I just won't talk, I won't eat, I won't do

anything," said Woods, who has played in 69 career games -- and tallied 103 tackles and 3.5 sacks -- since 2010. "I scream on the inside, "I should have done this better. I shouldn't have done that." .... Nobody plays a perfect game, but we all strive to perfection.

"I feel like if am playing, if I have my hand on the dirt, whether it's in practice or an NFL game, you have people riding on this. It could be my family, the Titans family, coaches and their families. One play can dictate a touchdown or a loss of a game. I just feel like every down is important and I have to do my job."

So what drives the man who learned to drive on the farm?

Woods, with his wife by his side on Monday, mentioned her and his children – daughter Raigen (7) and son Brayden (2) – on several occasions during the course of an interview with Titans Online.

Megan Woods, who has known Al since he was three years old, said her husband has always been a perfectionist. It's partly why he didn't take a vacation from high school until last summer, when he finally allowed himself to take a mental break on a trip to the Bahamas. Even then, it took him a few days to really relax.

"I know my little boy, my daughter and my wife are in the stands watching me play," Woods said. "I definitely don't want to leave a game and have my little girl say, "Daddy, you got beat up." I don't want to have that happen. I want to be the one who gives the beating. ... She notices if I get pushed off the ball, or if I fell the wrong way.

"I do it for them, and for the team. And I want to be the best I can possibly be. I am always striving to be the best, and I'll never stop doing that."

#### WESLEY WOODYARD

### TIM SHAW'S ALS FIGHT HITS CLOSE TO HOME FOR TITANS LB WESLEY WOODYARD

#### BY JIM WYATT TITANS ONLINE AUGUST 12, 2016

NASHVILLE, Tenn. —Titans linebacker Wesley Woodyard never shared a locker room with Tim Shaw. But he's familiar with his journey, and the strength the former Titans linebacker has shown while battling ALS.

"I know what kind of guy he is," Woodyard said of Shaw. "And I know he left a good positive vibe in the locker room with the guys that did know him. I have a lot of respect for him. And I know what he's going through, because it hits close to home."

Woodyard, set to begin his third season with the Titans and ninth year in the NFL, had a chance to talk to Shaw last week when the team signed him to a contract before placing him on the Reserve/Retired list, making him a "Titan for Life."

Woodyard heard Shaw's emotional speech to the team a few days earlier. He also witnessed his struggles to walk, and speak clearly. Shaw said himself his condition has deteriorated to the point he has a hard time doing daily tasks like brushing his teeth and tying his own shoes.

As a teenager, Woodyard saw his beloved aunt, Caroline Drake, deal with the same issues after being diagnosed with ALS leading up to her death. It's a painful memory. Woodyard said his wife's aunt also had ALS, often referred to as Lou Gehrig's disease.

"I remember the first day we went to see (my aunt) and we didn't know what it was," Woodyard recalled. "She got real sick to where she couldn't move. Just watching it impact her body and seeing her digress. She was the heart and soul of our family.

"She lived with it for 10 years before she died and that's probably the longest someone has lived with the disease. She was still giving a little smile, but she slowly lost her movement and she couldn't talk. My cousins developed a board which allowed her to communicate with her eyes. But it was hard to see it affect her like it did."

Woodyard wears No.59 with the Titans. It's the same number Shaw wore while playing from 2010-2012 with the team. Woodyard said he considered changing his number with the Titans last year, then he thought of Shaw.

"Because of Tim, that's one of the reasons why I didn't change my number because he wore No.59," Woodyard said. "I thought about changing it, but once Tim came around I thought, 'There's a reason why I'm in (No. 59).' I kind of wanted to honor him any way I can because ALS hits really close to home.

"I will definitely be playing in spirit for Tim. His name will live on through that 59. That's one thing about the game of football, and Tim even said it to us—the names on the back of the jerseys change, but the numbers stay the same. I'll be up lifting him up in spirit throughout my play this year."

According to the ALS Association, the progressive degeneration of the motor neurons in ALS eventually leads to death. Patients in the latter stages of the disease may become totally paralyzed.

Woodyard, a two-time captain with the Titans who finished second on the team with 110 tackles last season, said he wants to do his part to help bring awareness to the crippling disease.

On Friday, Clay Tweel's documentary Gleason hits theaters in Nashville. It charts the journey of former New Orleans Saints safety Steve Gleason as he copes with ALS.

"It was devastating to my family to find out when my aunt had it," Woodyard said. "They didn't know anything about the disease, and they had no cure for it. And still there's not a cure for it today.

"But the awareness has allowed the process to continue to progress, and that's all you can ask for. Anything I can do to help out the ALS community I am all aboard for it."

#### WESLEY WOODYARD

PRO FOOTBALL FOCUS: TITANS' WESLEY WOODYARD TOP RUN-STOPPER

BY JOHN GLENNON THE TENNESSEAN JUNE 14, 2016

PAGE: 1C

Titans inside linebacker Wesley Woodyard recorded one of the best statistical seasons of his career in 2015, piling up 110 tackles, five sacks and nine quarterback pressures.

The last time he put up those kinds of numbers, Woodyard lost his starting job the following season.

Such is life for Woodyard, who has always seemed to be — take your pick — underrated or overlooked ever since he was passed over in the 2008 draft.

Woodyard did earn some notoriety last week, however, when the analytics site Pro Football Focus revealed that he posted the highest run-stop percentage of any inside linebacker in the league, edging out Carolina's three-time All-Pro Luke Kuechly.

PFF explains run stops as tackles that prevent an offensive success (defined as gaining 40 percent of required yardage on first down, 60 percent on second down, and the entire required yardage on third or fourth).

"That was pretty cool to see," Woodyard said. "But at the end of the day, that's my job to stop the run and make plays.

"It's definitely an honor anytime you are No. 1 in a category in the NFL. And anytime you can beat out Luke Kuechly, that's a huge honor and something I'm going to keep pressing for."

Woodyard, it should be noted, played only 507 snaps last season, a good bit less than Kuechly (965) and

many of the other top-graded linebackers.

Still, the fact that Woodyard finished first in PFF's run-stoppercentage among inside linebackers — not to mention sixth in run defense and ninth overall among inside linebackers — shows that he was very effective when he was on the field from an analytics standpoint.

"I think he is (underrated)," Titans coach Mike Mularkey said. "I see things about him. (Outsiders) don't know who he is and what he brings to this team. He is a valuable player on and off the field for this organization."

Accolades of any nature aren't likely to swell the head of Woodyard, who originally signed with Denver as an undrafted free agent coming out of Kentucky in 2008. One of the main reasons Woodyard's always had to deal with doubters is that his 6-foot, 233-pound frame doesn't fill out a uniform the way other bigger linebackers do.

"I always get overlooked because of my size," Woodyard said. "That's the reason I always play with a chip on my shoulder. I have to go out there every year and prove that I belong on the field. To me, that's the only way to survive in this league, that's pushing yourself every day and challenging everyone to become better."

The most recent affront to Woodyard's pride came at the start of last season, when — coming off a career-best 134 tackles in 2014 — he was replaced in the starting lineup by the younger, bigger and more athletic Zach Brown.

That change lasted just three games, however, as Woodyard returned to the starting lineup following the team's bye week.

"It was a good example of 'It's not how you start, but how you finish,"" Woodyard said. "I was able to go in there, and my teammates still believed in me from Week 1 to the final week of the season.

"I always live by this and I always tell the rookies, 'Never worry about what you can't control. Just control what you can control.' That just means whenever you get your opportunity, shine in your moment and don't look back."

Mularkey said Woodyard handled the temporary demotion — which came under former head coach Ken Whisenhunt — like a professional, noting that he maintained the same strong leadership presence that's helped Woodyard be a team captain in each of his eight seasons.

"He's the kind of guy who sits in on every special teams meeting, even though he's not on every special teams (unit)," Mularkey said. "He's vocal in them. He'll call guys out if he doesn't feel like they're paying attention. He does everything you want in a leader and a guy of his stature you want to do in this locker room."

The example he sets, it seems, has not been lost on his younger teammates.

"I get to see him work every day, so I get to see the tenacious attitude he brings to the room," said outside linebacker Deiontrez Mount, readying for his second season. "We know he was a guy that coming into the league was very small, but he's so resilient — he just keeps battling and battling.

"He keeps proving coaches wrong. Everyone knows that about him and admires that about him."

#### WR KENDALL WRIGHT ANXIOUS TO RETURN FOR TITANS

### BY JIM WYATT TITANS ONLINE SEPTEMBER 28, 2016

NASHVILLE, Tenn. – Kendall Wright is tired of answering the questions, and tired of watching from the sideline.

The Titans receiver is ready to return to action.

It sounds like this could be the week.

"I think there's no limitations on (Kendall) come Wednesday," Titans coach Mike Mularkey said on Monday.

Wright, who hasn't played – preseason or regular season – since suffering a hamstring injury early in camp, is keeping his fingers crossed as well.

"I hope so," Wright said on Monday. "I can't tell you right now, but we'll know this week."

He's champing at the bit.

"I feel like I haven't been out there for a real long time, and I haven't," Wright said. "I just have to keep doing what I have been doing so I can play. And I'll find out this week."

The Titans have clearly missed Wright on offense, which is ranked 24th in passing through three weeks.

Wright, in his fifth NFL season, was one of the stars of the offseason. While working primarily in the slot, he consistently made plays, and earned praise from his teammates, and coaches.

Then he suffered a hamstring injury early in camp. When he returned to practice earlier this month, he suffered a setback. After weeks of rehabbing the injury, Wright practiced last week, but the Titans held him out against the Raiders.

#### KENDALL WRIGHT

The Titans face the Texans on Sunday.

"We've missed him," Mularkey Wright last week. said of "Obviously, he's a very good player in slot. That's important. especially on third down. That's really important in our no-huddle. Harry (Douglas) has done a nice job. That's what Harry's role has been, but that's what Kendall's specialty is, and we'd like to get him back. I mean we've wanted him - it's gone on for a long time.

"I think (getting him back) will help other positions. Delanie (Walker) – take a little pressure off of him. I'm not positive, but I'm pretty sure I had Kendall for a game, maybe two, dating back to the middle of last year. Really, to have a full force of your best weapons, we haven't had that yet and it'd be nice to have that. The sooner the better."

Wright, who had 36 catches for 408 yards and three touchdowns last season, believes he can help as well.

In four NFL seasons, Wright has 251 catches for 2,828 yards and 15 touchdowns. Injuries have limited his success in recent years after a 94-catch, 1,079-yard season in 2013. Wright caught 57 passes for 715 yards and a career-high six touchdowns in 2014.

"I know what I am capable of, and I know what I can do," Wright said. "It is not fun (not playing). I want to get out there. I've been wanting to be out there."



# ABRIDGED HISTORY

Complete history appears in the 2016 Titans Media Guide.

Updated through Oct. 2, 2016

#### 2015 SEASON ITH PLACE AFC SOUTH

09/13 at Tampa Bay 09/20 at Cleveland 09/27 Indianapolis 10/11 Buffalo 10/18 Miami 10/25 Atlanta 11/01 at Houston	W L L L L	42-14 14-28 33-35 13-14 10-38 7-10	6	63,945 67,431 65,920	
09/27 Indianapolis 10/11 Buffalo 10/18 Miami 10/25 Atlanta	L L L L	33-35 13-14 10-38	6		
10/11 Buffalo 10/18 Miami 10/25 Atlanta	L L L	13-14 10-38	6	55,920	
10/18 Miami 10/25 Atlanta	L L	10-38			
10/25 Atlanta	L L		6	55,670	
	L	7-10		52,342	
11/01 at Houston			6	3,329	
	W	6-20	7	71,630	
11/08 at New Orleans		34-28*	7	73,075	
11/15 Carolina	L	10-27	6	3,591	
11/19 at Jacksonville	L	13-19	6	50,121	
11/29 Oakland	L	21-24		58,075	
12/06 Jacksonville	W	42-39		57,355	
12/13 at New York Jets	L	8-30	7	78,160	
12/20 at New England	L	16-33	6	66,829	
12/27 Houston	L	6-34	6	32,153	
01/03 at Indianapolis	L	24-30	6	55,733	
* Overtime					
	TITAN			OPP	
Total First Downs		98		317	
Rushing		66		101	
Passing	1	95	192		
Penalty		37	24		
3rd Down: Made/Att	64/2		(	92/216	
3rd Down Pct.		.8		42.6	
4th Down: Made/Att	7/	15		4/12	
4th Down Pct.		6.7		33.3	
Possession Avg.	29:		30:35		
Total Net Yards	49		5475		
Avg. Per Game	311		342.2		
Total Plays		76	1003		
Avg. Per Play	-	5.1	5.5		
Net Yards Rushing	14		1797		
Avg. Per Game		2.8		112.3	
Total Rushes		71		462	
Net Yards Passing	35			3678	
Avg. Per Game	218			229.9	
Sacked/Yards Lost	54/3		3	39/271	
Gross Yards	38			3949	
Att./Completions	551/3		50	02/319	
Completion Pct.		2.1		63.5	
Had Intercepted		17		11	
Punts/Average	88/47		-	4/48.2	
Net Punting Avg.	88/40			4/43.0	
Penalties/Yards	93/7		11	12/982	
Fumbles/Ball Lost	25/			16/8	
Touchdowns		37		51	
Rushing		10	11		
Passing Returns		25 2		34 6	
DV DEDIODO 4 0			<b>0</b> T	DTO	
BY PERIODS         1         2           Team         67         71	84	<del>4</del> 71	<u>от</u> 6	PTS 299	

BY PERIODS	1	2	3	4	ОТ	PTS
Team	67	71	84	71	6	299
Opponents	96	127	75	125	0	423

SCORING	TD	RU	PA	RT	PAT	FG	s	TP
Succop	0	0	0	0	29/31	14/16	0	71
Walker	6	0	6	0			0	38
Green-Beckha	m 4	0	4	0			0	26
Andrews	3	3	0	0			0	18
Mariota	3	2	1	0			0	18
Wright	3	0	3	0			0	18
McCluster	2	1	1	0			0	14
Douglas	2	0	2	0			0	12
Fasano	2	0	2	0			0	12
Fowler	2	1	1	0			0	12
Sankey	2	1	1	0			0	12
Stevens	2	0	2	0			0	12
Cobb	1	1	0	0			0	6
Hunter	1	0	1	0			0	6
McBride	1	0	1	0			0	6
Mettenberger	1	1	0	0			0	6
Sensabaugh	1	0	0	1a			0	6
Woodyard	1	0	0	1b			0	6
Team	37	10	25	2	29/31	14/16	0	299
Opponents	51	11	34	6	48/50	23/27	0	423

2-Pt Conversions: Green-Beckham, McCluster, Walker, TM

FUM/Lost: Mariota 10/6, Mettenberger 4/2, Douglas 2/1, McCluster 2/2, Sankey 2/1, West(TM) 2/2, Andrews 1/1, Gallik 1/0, Supernaw 1/1

RUSHING	No	Yds	Avg	Lg	ID
Andrews	143	520	3.6	38	3
Mariota	34	252	7.4	87t	2
McCluster	55	247	4.5	44	1
Sankey	47	193	4.1	16	1
Cobb	52	146	2.8	12	1

					1					
PASSING	Att	Cmp	Pct	Yards	Yds/Att	TD	Int	Lg	Sk/Yds	Rating
Mariota	370	230	62.2	2818	7.62	19	10	61t	38/258	91.5
Mettenberger	166	101	60.8	935	5.63	4	7	57t	13/98	66.7
Tanney	14	10	71.4	99	7.07	1	0	29	3/34	114.9
Andrews	1	1	100.0	41	41.00	1	0	41t	0/0	158.3
Team	551	342	62.1	3893	7.07	25	17	61t	54/390	85.5
Opponents	502	319	63.5	3949	7.87	34	11	69t	39/271	101.3

(3-13 RE	GUL	_AR S	EAS	ON, 0	-0 PL	AYOF	FS) • 4
West			16	51	3.2	12	0
Walker			1	36	36.0	36	0
Wright			5	17	3.4	13	0
Fowler			7	13	1.9	3	1
McBride			1	8	8.0	8	0
Mettenberger			9	8	0.9	5t	1
Douglas			1	-6	-6.0	-6	0
Team			371	1485	4.0	87t	10
Opponents			462	1797	3.9	32	11
RECEIVING			No	Yds	Avg	Lg	TD
Walker			94	1088	11.6	61t	6
Douglas			36	411	11.4	51	2
Wright			36	408	11.3	52t	3
Green-Beckha	ım		32	549	17.2	47t	4
McCluster			31	260	8.4	35	1
Fasano			26	289	11.1	33	2
Hunter			22	264	12.0	29	1
Andrews			21	174	8.3	23	0
Sankey			14	139	9.9	30	1
Stevens			12	121	10.1	27	2
Fowler			5	44	8.8	19	1
Coffman			4	42	10.5	16	0
Supernaw			3	32	10.7	16	0
Turzilli			2	25	12.5	18	0
McBride			2	8	4.0	7	1
Mariota			1	41	41.0	41t	1
Cobb			1	-2	-2.0	-2	0
Team			342 319	3893 3949	11.4	61t	25
Opponents			319	3949	12.4	69t	34
INTERCEPTION	ONS		No	Yds	Avg	Lg	TD
Brown			2	45	22.5	45	0
Sensabaugh			2	42	21.0	26t	1
Griffin			1	29	29.0	29	0
Cox			1	27	27.0	27	0
Bass			1	8	8.0	8	0
Mount			1 1	8	8.0	8	0
Searcy			1	5	5.0	5	0
Webb			1	0	0.0	0	0
Williamson Team			11	164	0.0 <b>14.9</b>	45	0 1
Opponents			17	263	15.5	69t	3
PUNTING Kern	<b>No</b> 88	Yds 4175	47.4			<u>In</u> 34	<b>Lg B</b> 61 0
Team	88	4175	47.4			34	61 0
Opponents	74	3568	48.2			24	65 0
PUNT RETUR	NS	No	FC	Yds	Avg	Lg	TD
McCluster		24	15	217	9.0	37	0
Douglas		11	2	73	6.6	18	0
Cox		3	0	17	5.7	9	0
Team		38	17	307	8.1	37	0
Opponents		47	23	605	12.9	78t	1
KICKOFF RE	TURI	NS	No	Yds	Avg	Lg	TD
McCluster			13	285	21.9	32	0
McBride			10	190	19.0	31	0
Sankey			9	192	21.3	34	0
Andrews			1	13	13.0	13	0
Team			33	680	20.6	34	0
Opponents			22	599	27.2	75	0
FIELD GOALS	S		1-19	20-29	30-39	40-49	50+
Succop			0/0	3/3	3/3	7/7	1/3
Team			0/0	3/3	3/3	7/7	1/3
Opponents			1/1	6/6	9/9	6/9	1/2
			., .		0,0	0,0	.,_

TEAM/Succop: () () (38G,21G) (21G,41G) (37G) () (35G,44G) (51G,29G,55N) (45G) (47G,49G,53N) () () () (49G) () (49G) **OPP:** () () () () (30G) (27G,47N) (38G,24G) (46B) (48G, 19G) (31G,32G,20G,36G) (24G) ()(53N,47G,27G,42G) (43G,48N,38G,42G,32G) (22G,36G) (49G,52G,35G)

#### SACKS

Casey 7, Orakpo 7, Woodyard 5, Morgan 4.5, Klug 4, Williamson 3.5, Blackson 2.5, Bass 1.5, Griffin 1, Stafford 1, Tavai 1, Brown 0.5, Searcy 0.5 Titans 39, Opponents 54

TACKLES (Solo-Assists-Total)
Williamson 79-58-137, Woodyard 70-40-110, Griffin 67-34-101, Brown 65-33-98, Casey 48-38-86, Jones 45-22-67, Orakpo 44-20-64, Sensabaugh 42-16-58, Searcy 41-13-54, Bass 23-19-42, Morgan 20-14-34, Cox 26-5-31, Woods 14-17-31, Klug 13-13-26, Webb 20-2-22, Stafford 16-4-20, Blackson 10-9-19, Hill 7-12-19, Wreh-Wilson 16-1-17, McCourty 10-6-16, Riggs 6-0-6, Huff 5-1-6, Pitoitua 2-2-4, Tavai 2-1-3, Martin 1-2-3, Johnson 1-1-2, Mount 0-1-1 Team Totals: 692-382-1.074

#### **USUAL STARTING LINEUP**

OFFER	ISE .
WR	Harry Douglas (83)
TE	Delanie Walker (82)
LT	Taylor Lewan (77)

LG Byron Bell (76)/Quinton Spain (60) Brian Schwenke (62)/Andy Gallik (69) RG Chance Warmack (70) Jeremiah Poutasi (73)/Byron Bell (76)

RT Craig Stevens (88)/Anthony Fasano (80) ΤE

WR Kendall Wright (13) QB Marcus Mariota (8)

RB Antonio Andrews (26)

#### **DEFENSE**

DE

DaQuan Jones (90)

Al Woods (96)/Sammie Hill (94)

NT DT

Jurrell Casey (99)
Derrick Morgan (91)/David Bass (51) OLB

Wesley Woodyard (59) Avery Williamson (54) Brian Orakpo (98) ILB OLB Perrish Cox (29) SS Da'Norris Searcy (21) Michael Griffin (33)

FS СВ Coty Sensabaugh (24)

#### **SPECIALISTS**

Ryan Succop (8) Brett Kern (6) KR/PR Dexter McCluster (22)

Pro Bowl All-Pro

GM: Ruston Webster: Head Coach: Ken Whisenhunt (first seven games), Mike Mularkey (final nine games)

Asst. Coaches: Dick LeBeau (asst. HC/def.), Ray Horton (def. coord.), Jason Michael (off. coord.), Steve Watterson (strength and cond.), Bob Bostad (OL), Steve Brown (asst. secondary), Louie Cioffi (secondary), Sylvester Croom (RB), Nick Eason (asst. DL), Steve Hoffman (ST asst.), Shawn Jefferson (WR), Nate Kaczor (ST), Cannon Matthews (qual. ctl. coord. - def.), John McNulty (QB), Mike Mularkey (TE\*), Arthur Smith (asst. TE\*), Giff Smith (DL), Lou Spanos (LB), Luke Steckel (off. asst.), Mike Sullivan (asst. OL), Jason Tucker (asst. WR)

\* Mularkey - tight ends coach first seven games, head coach final nine games; Smith - assistant tight ends coach first seven games, tight ends coach final nine games

#### AMERICAN FOOTBALL CONFERENCE STANDINGS

AFC EAST	W	L	Т	Pct
New England	12	4	0	.750
New York Jets	10	6	0	.625
Buffalo	8	8	0	.500
Miami	6	10	0	.375
AFC NORTH	W	L	Т	Pct
Cincinnati	12	4	0	.750
* Pittsburgh	10	6	0	.625
Baltimore	5	11	0	.313
Cleveland	3	13	0	.188
AFC SOUTH	W	L	Т	Pct
Houston	9	7	0	.563
Indianapolis	8	8	0	.500
Jacksonville	5	11	0	.313
Tennessee	3	13	0	.188
AFC WEST	W	L	Т	Pct
Denver	12	4	0	.750
* Kansas City	11	5	0	.688
Oakland	7	9	0	.438
San Diego	4	12	Ω	2508

#### NATIONAL FOOTBALL CONFERENCE STANDINGS

NFC EAST	w	L	T	PCT.
Washington	9	7	0	.563
Philadelphia	7	9	0	.438
New York Giants	6	10	0	.375
Dallas	4	12	0	.250
NFC NORTH	W	L	Т	Pct
Minnesota	11	5	0	.688
* Green Bay	10	6	0	.625
Detroit	7	9	0	.438
Chicago	6	10	0	.375
NFC SOUTH	W	L	Т	Pct
Carolina	15	1	0	.938
Atlanta	8	8	0	.500
New Orleans	7	9	0	.438
Tampa Bay	6	10	0	.375
NFC WEST	W	L	Т	Pct
Arizona	13	3	0	.813
* Seattle	10	6	0	.625
St. Louis	7	9	0	.438
San Francisco	5	11	0	.3135

\* Wild Card for Playoffs

NEC EACT

# 2014 SEASON (2-14 REGULAR SEASON, 0-0 PLAYOFFS) • 4TH PLACE AFC SOUTH

					20'	14 SI	EAS	
DATE	OPP	ONEN	т	sc	ORE	W/L	ATT	
		nsas (			26-10	W	73,569	
	DALL		,		10-26	L	69,143	
		ncinna	ti		7-33	L	56,743	
		lianap			17-41	Ē	64,757	
		/ELAN			28-29	ī	69,143	
		(SON)			16-14	W	69,143	
		ashing			17-19	Ľ	75,227	
			lon					
		STON			16-30	L	69,143	
		Itimore			7-21	L	70,914	
		SBUR			24-27	L	69,143	
		iladelp	ohia		24-43	L	69,596	
11/30	at Ho	uston			21-45	L	71,714	
12/07	NEW	YORK	<b>GIAN</b>	TS	7-36	L	69,143	
12/14	NEW	YORK	<b>STETS</b>		11-16	L	69,143	
12/18	at Ja	cksonv	/ille		13-21	L	61,202	
12/28	INDI	ANAPO	OLIS		10-27	L	69,143	
					TITAN		ODE	
Total First Do	wns				TITAN 25		OPF 357	
Rushing						5	119	
Passing					15		21	
Penalty						4	2	
3rd Dowr	· Ma	da/Δtt			59/19		94/22	
3rd Down		uc/All			30.		41.4	
		-I - /A ++						
4th Down		Je/All			6/1		5/1	
4th Down					35.		45.	
Possession /					27:3		32:29	
Total Net Yar					485		5968	
Avg. Per		е			303.		373.0	
Total Play					91		1099	
Avg. Per	Play				5.	3	5.4	
Net Yards Ru	shin	g		1447				
Avg. Per	Gam	e			90.	4	137.2	
Total Rus					35	6	518	
Net Yards Pa		1			341		3773	
Avg. Per					213.		235.8	
Sacked/Y					50/32		39/222	
Gross Ya		LUST			373		399	
Att./Comp		20			513/29		545/347	
					58.		63.7	
Completion								
Had Inter		ea				6	12	
Punts/Averag					89/46.		73/46.0	
Net Punting					89/40.		73/41.2	
Penalties/Yar					111/96		93/73	
Fumbles/Ball		t			23/1		7/4	
Touchdowns					2	8	48	
Rushing						6	17	
Passing					2	.0	28	
Returns						2	;	
<u>BY PERIODS</u> Team		1 40	94	7	3 '3	<u>4 0</u> 47	T PTS 0 254	
Opponents		105	110			26	0 438	
SCORING	TD	RU	PA	RT	PAT	FG	S TE	
Succop	0	0	0	0	27/27	19/22	0 8	
Wright	6	0	6	0			0 36	
Walker	4	0	4	0			0 24	
Hunter	3	0	3	0			0 18	
Greene	2	2	0	0			0 1	
	2	2						
Sankey			0	0			0 12	
L. Washingtor		0	2	0			0 12	
N. Washingto		0	2	0			0 12	
Battle	1	1	0	0			0 (	
Coffman	1	0	1	0			0 6	
	1	0	1	0			0 (	
Hagan	1	0	0	1b			0 6	
		1	0	0			0 6	
Huff	1			0			0 (	
Huff Locker	1	0	1	U				
Huff Locker McCluster	1	0						
Hagan Huff Locker McCluster McCourty Team	1 1	0	0	1a	27/27	10/22	0 6	
Huff Locker McCluster	1	0			27/27 47/47	19/22 33/39		

FUM/Lost: Mettenberger 4/2, Locker 3/1, L. Washington 3/1, Whitehurst 3/0, Sankey 2/2, Spencer 2/0, Walker 2/0, Greene 1/1, McCluster 1/1, Schwenke 1/1, Wright 1/1

RUSHING	No	Yds	Avg	Lg	TD
Sankey	152	569	3.7	22	2
Greene	94	392	4.2	52	2
Locker	22	142	6.5	29	1
McCluster	40	131	3.3	16	0
Whitehurst	20	90	4.5	23	0
L. Washington	13	57	4.4	16	0
Wright	4	54	13.5	38	0
Battle	5	9	1.8	5	1
Mettenberger	5	4	0.8	8	0

Mettermerger		3 4	0.0	O	0   lealii	10tais. 133	-417-1,172			
PASSING	Att	Cmp	Pct	Yards	Yds/Att	TD	Int	Lg	Sk/Yds	Rating
Whitehurst	185	105	56.8	1,236	7.17	7	2	75t	18/103	87.4
Mettenberger	179	107	59.8	1,412	7.89	8	7	80t	18/138	83.4
Locker	146	86	58.9	993	6.80	5	7	61t	14/85	70.9
Palmer	3	1	33.3	7	2.33	0	0	7	0/0	42.4
Team	513	299	58.3	3,738	7.29	20	16	80t	50/326	81.0
Opponents	545	347	63.7	3,995	7.33	28	12	80	39/222	93.6

- (				<u> </u>		<del>- ,</del>
Palmer		1	-1	-1.0	-1	0
Team		356	1447	4.1	52	6
Opponents		515	2195	4.3	62t	17
RECEIVING		No	Yds	Avg	Lg	TD
Walker		63	890	14.1	68	4
Wright		57	715	12.5	48	6
N. Washington		40	647	16.2	80t	2
Hunter		28	498	17.8	75t	3
McCluster		26	197	7.6	25	1
L. Washington		22	159	7.2	25	2
Hagan		19	254	13.4	38t	1
Sankey		18	133	7.4	18	0
Coffman		6	64	10.7	18	1
Durham		6	54	9.0	14	0
Battle		5	28	5.6	12	0
Stevens		2	26	13.0	20	0
Thompson		2	24	12.0	13	0
Andrews		2	11	5.5	6	0
Greene		1	13	13.0	13	0
Klug		1	9	9.0	9	0
Schwenke		1	6	6.0	6	0
Whitehurst		0	10		10	0
Team		299	3738	12.5	80t	20
Opponents		347	3995	11.5	80	28
INTERCEPTION	IS	No	Yds	Avg	Lg	TD
McCourty		3	0	0.0	0	0
Woodyard		2	20	10.0	13	0
Griffin		2	12	6.0	12	0
Wreh-Wilson		1	34	34.0	34	0
Stafford		1	33	33.0	33	0
Huff		1	23	23.0	23t	1
Ghee		1	0	0.0	0	0
Wilson		1	0	0.0	0	0
Team		12	122	10.2	34	1
Opponents		16	214	13.4	67	1
						_
PUNTING N		Avg			In Lg	
	8 4118	46.8			28 79	
	9 4118	46.3			28 79	
Opponents 7	3 3356	46.0	41.2	7	26 69	0
DUNT DETUDN	S No	FC	Yds	A	1	TD
McCluster	22	14	155	<b>Avg</b> 7.0	<b>Lg</b> 48	
		4	47	6.7	10	0
L. Washington	7 1	0	47 5		5	0
Griffin Team	30	18	207	5.0 <b>6.9</b>	48	<u>0</u>
	43	25	350	8.1	46 30	0
Opponents	43	23	330	0.1	30	U
KICKOFF RETU	IDNE	No	Yds	Avg	Lg	TD
L. Washington	KNO	31	738	23.8	52	0
Sankey		7	198	28.3	42	0
Andrews		5	110	22.0	27	0
Battle		2	43	21.5	22	0
Klug		2	32	16.0	20	0
Martin		1	32 0	0.0	0	0
Team		48	1121	23.4	52	<u>0</u>
		31	855	27.6	107t	1
Opponents		31	033	27.0	10/1	'
FIELD GOALS		1-19	20-29	30-39	40-49	50+
Succop		0/0	5/5	7/7	5/8	2/2
Team		0/0	5/5	7/7	5/8	2/2
Opponents		1/1	9/9	12/12	7/11	4/6
- pponding		., .	3/3		.,	-70

Titans/Succop: (36G,31G,46G,47G) (47G) (40N,44N) (36G) () (25G,21G,42G) (36G) (35G) () (20G) (20G) () (42N) (40G, 33G,51G) (50G,23G) (31G)

OPP: (35G,48N) (48G,44G,51G,48G) (29G) (31G,30G) (38G,42G) (55B)(31G,31G,27G,22G) (30G,29G,49G) () (49G,23G) (36G,26G,49N,35G,30G,50G) (37G,43B) (20G,19G,36G,52G,42G) (53N,51G) () (23G,46N,26G)

Morgan 6.5, Casey 5, Griffin 3, Hill 3, Williamson 3, Woodyard 2.5, Klug 2, Phillips TM 2, Pitoitua 2, Wimbley 2, Groves 1, Huff 1, D. Jones 1, Pollard 1, Sensabaugh 1, Stafford 1, Wilson 1, Woods 1

Titans 39, Opponents 50

#### TACKLES (Solo-Assists-Total)

Woodyard 66-68-134, Griffin 83-32-115, Williamson 55-52-107, Casey 58-28-86, McCourty 77-8-85, Morgan 52-30-82, Wilson 49-16-65, Wreh-Wilson 47-10-57, Hill 30-17-47, Pitoitua 21-24-45, Sensabaugh 37-7-44, Wimbley 18-23-41, Stafford 24-9-33, Klug 21-10-31, Woods 14-17-31, Phillips 14-14-28, Martin 10-18-28, Pollard 22-4-26, Gooden 15-9-24, Groves 12-7-19, Huff 8-6-14, Jones 7-6-13, Harris 8-1-9, Moch 3-1-4, Ghee 3-0-3, Brown 1-0-1 Team Totals: 755-417-1,172

#### **USUAL STARTING LINEUP**

OFFENS	DE
WR	Nate Washington (85)
TE	Delanie Walker (82)
LT	Taylor Lewan (77)
LG	Andy Levitre (67)
С	Brian Schwenke (62)
RG	Chance Warmack (70)
RT	Michael Oher (72)

Craig Stevens (88)/Brett Brackett (87) Kendall Wright (13) TF

WR Zach Mettenberger (7) RB Bishop Sankey (20)

#### DEFENSE

Ropati Pitoitua (92) Sammie Hill (94) Jurrell Casey (99) NT DT OLB Derrick Morgan (91) ILB Wesley Woodyard (59) ILB Avery Williamson (54) Kamerion Wimbley (95) OLB СВ Blidi Wreh-Wilson (25) SS George Wilson (21) FS Michael Griffin (33) Jason McCourty (30) СВ

#### SPECIALISTS

AFC FACT

NFC EAST

Ryan Succop (8) Brett Kern (6) KR/PR Leon Washington (26)

Pro Bowl All-Pro

GM: Ruston Webster; Head Coach: Ken Whisenhunt Asst. Coaches: Ray Horton (def. coord.), Jason Michael (off. coord.), Bob Bostad (off. line), Steve Brown (asst. secondary), Louie Cioffi (secondary), Sylvester Croom (RB), Nick Eason (asst. DL), Steve Hoffman (ST asst.), Shawn Jefferson (WR), Nate Kaczor (ST), Cannon Matthews (qual. ctl. coord. - def.), John McNulty (QB), Mike Mularkey (TE), Kevin Patullo (asst. WR), Arthur Smith (asst. TE), Giff Smith (DL), Lou Spanos (LB), Luke Steckel (off. asst.), Mike Sullivan (asst. OL), Steve Watterson (strength and cond.)

#### AMERICAN FOOTBALL CONFERENCE STANDINGS

AFC EAST	VV	L	- 1	PCt
New England	12	4	0	.750
Buffalo	9	7	0	.563
Miami	8	8	0	.500
New York Jets	4	12	0	.250
AFC NORTH	W	L	Т	Pct
Pittsburgh	11	5	0	.688
* Cincinnati	10	5	1	.656
* Baltimore	10	6	0	.625
Cleveland	7	9	0	.438
AFC SOUTH	W	L	Т	Pct
Indianapolis	11	5	0	.688
Houston	9	7	0	.563
Jacksonville	3	13	0	.188
Tennessee	2	14	0	.125
AFC WEST	W	L	Т	Pct
Denver	12	4	0	.750
Kansas City	9	7	0	.563
San Diego	9	7	0	.563
Oakland	3	13	0	.188

#### NATIONAL FOOTBALL CONFERENCE STANDINGS

		_		
Dallas	12	4	0	.750
Philadelphia	10	6	0	.625
New York Giants	6	10	0	.375
Washington	4	12	0	.250
NFC NORTH	W	L	Т	Pct
Green Bay	12	4	0	.750
* Detroit	11	5	0	.688
Minnesota	7	9	0	.438
Chicago	5	11	0	.313
NFC SOUTH	W	L	Т	Pct
Carolina	7	8	1	.469
New Orleans	7	9	0	.438
Atlanta	6	10	0	.375
Tampa Bay	2	14	0	.125
NFC WEST	W	L	Т	Pct
Seattle	12	4	0	.750
* Arizona	11	5	0	.688
San Francisco	8	8	0	.500
St. Louis	6	10	0	.375

### 2013 SEASON (7-9 REGULAR SEASON, 0-0 PLAYOFFS) • 2ND PLACE AFC SOUTH

DATE	OPPONENT	SCORE	W/L	ATT
09/08	at Pittsburgh	16-9	W	61,585
09/15	at Houston	24-30*	L	71,718
09/22	SAN DIEGO	20-17	W	69,143
09/29	NEW YORK JETS	38-13	W	69,143
10/06	KANSAS CITY	17-26	L	69,143
10/13	at Seattle	13-20	L	68,127
10/20	SAN FRANCISCO	17-31	L	69,143
11/03	at St. Louis	28-21	W	54,617
11/10	JACKSONVILLE	27-29	L	69,143
11/14	INDIANAPOLIS	27-30	L	69,143
11/24	at Oakland	23-19	W	46,001
12/01	at Indianapolis	14-22	L	65,502
12/08	at Denver	28-51	L	76,554
12/15	ARIZONA	34-37*	L	69,143
12/22	at Jacksonville	20-16	W	60,559
12/29	HOUSTON	16-10	W	69,143
* Overtime				

	TITANS	OPP
Total First Downs	311	329
Rushing	103	108
Passing	172	191
Penalty	36	30
3rd Down: Made/Att	94/227	69/201
3rd Down Pct.	41.4	34.3
4th Down: Made/Att	11/17	7/11
4th Down Pct.	64.7	63.6
Possession Avg.	30:00	30:00
Total Net Yards	5390	5407
Avg. Per Game	336.9	337.9
Total Plays	1032	1027
Avg. Per Play	5.2	5.3
Net Yards Rushing	1894	1795
Avg. Per Game	118.4	112.2
Total Rushes	462	446
Net Yards Passing	3496	3612
Avg. Per Game	218.5	225.8
Sacked/Yards Lost	37/214	36/227
Gross Yards	3710	3839
Att./Completions	533/328	545/344
Completion Pct.	61.5	63.1
Had Intercepted	16	13
Punts/Average	79/42.9	76/45.0
Net Punting Avg.	79/39.7	76/40.0
Penalties/Yards	101/900	95/779
Fumbles/Ball Lost	27/9	24/12
Touchdowns	41	40
Rushing	16	21
Passing	22	15
Returns	3	4

<b>BY PERIODS</b>		1	2		3	4 O	Т	PTS
Team		71	77	6	5 14		0	362
Opponents		76	83	8	8 12	5	9	381
SCORING	TD	RU	PA	RT	PAT	FG	S	TP
Bironas	0	0	0	0	41/41	25/29	0	116
C. Johnson	10	6	4	0			0	60
Walker	6	0	6	0			0	36
Greene	4	4	0	0			0	24
Hunter	4	0	4	0			0	24
Fitzpatrick	3	3	0	0			0	18
N. Washington	1 3	0	3	0			0	18
Locker	2	2	0	0			0	12
Preston	2	0	2	0			0	12
Wright	2	0	2	0			0	12
Battle	1	1	0	0			0	6
Klug	1	0	0	1b			0	6
McCourty	1	0	0	1c			0	6
Thompson	1	0	1	0			0	6
Verner	1	0	0	1a			0	6
Team	41	16	22	3	41/41	25/29	0	362
Opponents	40	21	15	4	37/38	32/39	3	381

2-Pt Conversions: TM 0-0, OPP 1-1

**FUM/Lost:** Fitzpatrick 9/2, C. Johnson 3/2, Locker 3/1, Kern 2/0, Williams 2/1, Wright 2/0, Wylie(TM) 2/1, Bailey 1/1, Reynaud(TM) 1/1, Walker 1/0, L. Washington(LG) 1/0, L. Washington(TM) 1/0

RUSHING	No	Yds	Avg	Lg	TD
C. Johnson	279	1077	3.9	30t	6
Greene	77	295	3.8	29	4
Fitzpatrick	43	225	5.2	26	3
Locker	24	155	6.5	39	2
Battle	36	142	3.9	37	1
Kern	2	0	0.0	0	0

PASSING	Att	Cmp	Pct	Yards	Yds/Att	TD	Int	Lg	Sk/Yds	Rating
Fitzpatrick	350	217	62.0	2454	7.01	14	12	77t	21/109	82.0
Locker	183	111	60.7	1256	6.86	8	4	66t	16/105	86.7
Team	533	328	61.5	3710	6.96	22	16	77t	37/214	83.6
Opponents	545	344	63.1	3839	7.04	15	13	55	36/227	83.3

1 (7-9 REG	UL	AR SI	EASC	)N, U-(	PLA	AYOFFS	) • 2
Reynaud			1	0	0.0	0	0
Team			462	1894	4.1	39	16
Opponents			446	1795	4.0	60	21
оррононю							
RECEIVING			No	Yds	Avg	Lg	TD
Wright			94	1079	11.5	45	2
Walker			60	571	9.5	33	6
N. Washington			58	919	15.8	77t	3
C. Johnson			42	345	8.2	66t	4
Hunter			18	354	19.7	57	4
Williams			15	178	11.9	32	0
Britt			11	96	8.7	15	0
Greene			6	39	6.5	28	0
Mooney			6	32	5.3	22	0
Preston			5	37	7.4	10t	2
Battle			4	36	9.0	24	0
Thompson			3	13	4.3	9t	1
Stevens			2	5	2.5	6	0
Shiancoe			2	2	1.0	3	0
Reynaud			1	4	4.0	4	0
Fitzpatrick			1	0	0.0	0	0
Team			328	3710	11.3	77t	22
Opponents			344	3839	11.2	55	15
оррононю			•			•	
INTERCEPTIO	NS		No	Yds	Avg	Lg	TD
Verner			5	68	13.6	34	1
Pollard			3	36	12.0	32	0
Ayers			1	5	5.0	5	0
Brown			1	3	3.0	3	0
McCarthy			1	1	1.0	1	0
Griffin			1	0	0.0	0	0
G. Wilson			1	0	0.0	0	0
Team			13	113	8.7	34	1
Opponents			16	132	8.3	35	1
PUNTING	No	Yds	Avg	Net	тв	In Lg	В
Kern	78	3386	43.4	39.7	2	32 63	1
Team	79	3386	42.9	39.7	2	32 63	1
Opponents	76	3422	45.0	40.0	7	28 61	0
PUNT RETUR	NC	No	FC	Yds	Avg	Lg	TD
Reynaud	IVO	18	8	135	7.5	35	0
L. Washington		6	9	78	13.0	33	0
Williams		4	3	12	3.0	8	0
Wylie		2	0	4	2.0	4	0
		1	0	11		11	0
Verner					11.0		_
Team		31	20	240	7.7	35	0
Opponents		35	25	210	6.0	24	0
KICKOFF RET	URN	IS	No	Yds	Avg	Lg	TD
L. Washington	LG		17	500	29.4	95	0
L. Washington	TM		16	481	30.1	95	0
Reynaud			15	355	23.7	40	0
Williams			5	123	24.6	37	0
Wylie			5	94	18.8	23	0
Bailey			1	0	0.0	0	0

Opponents 45 1099 0 FIELD GOALS 20-29 Bironas 0/0 10/10 8/9 Team 0/0 10/10 8/9 2/3 Opponents

26 26.0

1096

17.0

**Bironas/Titans:** (26G,44G,27G) (48N,47G) (20G,43N,37G) (26G) (22G,32N) (38G,25G) (31G) () (39G,37G) (25G,38G) (33G,22G,23G) () () (45G,50N,24G) (45G,52G) (42G,55G,37G) OPP: () (50N,50N,46N) (44G,38B) (45G,47G) (29G,24G, 33G,48G) (31G,29G) (44G) (44N) (32G,44G) (48G,30G, 50G) (52G,48G,24G,32N,48N,42G) (47G,48G,45G,37G, 49G) (25G,64G,19G) (25G,47G,41G) (36G) (19G)

#### SACKS

Battle

Verner Team

Casey 10.5, Morgan 6, Brown 4, Pitoitua 4, A. Johnson 3, Wimbley 3, Klug 2, Ayers 1, Fokou 1, Mi. Martin 1, Pollard 0.5

Titans 36, Opponents 37

TACKLES (Solo-Assists-Total)

Follard 93-49-142, Brown 80-37-117, Griffin 71-35-106, Fokou 67-31-98, Pitoitua 42-49-91, Casey 49-41-90, McCourty 68-9-77, Verner 61-12-73, Ayers 44-12-56, Morgan 31-23-54, McCarthy 35-16-51, Hill 26-14-40, Sensabaugh 29-8-37, A. Johnson 19-16-35, Wilson 25-8-33, Klug 14-12-26, Wimbley 12-12-24, Martin 9-13-22, Edwards 6-4-10, Wreh-Wilson 6-3-9, Gooden 4-3-7, Campbell 3-1-4, Stafford 1-0-1 Team Totals: 795-408-1,203

#### **USUAL STARTING LINEUP**

OFFER	)E
WR	Nate Washington (85)
TE	Craig Stevens (88)
LT	Michael Roos (71)
LG	Andy Levitre (67)
С	Brian Schwenke (62)
RG	Chance Warmack (70)
RT	David Stewart (76)
TE	Delanie Walker (82)
WR	Kendall Wright (13)

Jake Locker (10)/Ryan Fitzpatrick (4) RB

Chris Johnson (28)

#### DEFENSE

DELEIN	3E
LE	Derrick Morgan (91)
DT	Sammie Hill (94)
DT	Jurrell Casey (99)
RE	Ropati Pitoitua (92)
SLB	Akeem Ayers (56)
MLB	Moise Fokou (53)
WLB	Zach Brown (55)
LCB	Jason McCourty (30)
RCB	Alterraun Verner (20)
SS	Bernard Pollard (31)
FS	Michael Griffin (33)

#### **SPECIALISTS**

AFC FACT

NFC EAST

0

0

26

Rob Bironas (2) Brett Kern (6) KR/PR Leon Washington (26)

Pro Bowl All-Pro

GM: Ruston Webster; Head Coach: Mike Munchak Asst. Coaches: Jerry Gray (def. coord.), Dowell Loggains (off. coord.), Steve Watterson (asst. head coach/strength & cond.), Gregg Williams (senior asst./defense), Steve Brown (asst. secondary), Sylvester Croom (RB), Jonathan Gannon (def. asst./qual. ctl.), George Henshaw (TE), Steve Hoffman (ST asst.), Shawn Jefferson (WR), Nate Kaczor (ST), Bruce Matthews (OL), Brett Maxie (secondary), Keith Millard (def. asst./pass rush specialist), Chet Parlavecchio (LB), Dave Ragone (QB), Tracy Rocker (DL), Arthur Smith (OL/TE asst.)

#### AMERICAN FOOTBALL CONFERENCE STANDINGS

AFC EAST	w	L	T	Pct
New England	12	4	0	.750
New York Jets	8	8	0	.500
Miami	8	8	0	.500
Buffalo	6	10	0	.375
AFC NORTH	W	L	Т	Pct
Cincinnati	11	5	0	.688
Pittsburgh	8	8	0	.500
Baltimore	8	8	0	.500
Cleveland	4	12	0	.250
AFC SOUTH	W	L	Т	Pct
Indianapolis	11	5	0	.688
Tennessee	7	9	0	.438
Jacksonville	4	12	0	.250
Houston	2	14	0	.125
AFC WEST	W	L	Т	Pct
Denver	13	3	0	.813
* Kansas City	11	5	0	.688
* San Diego	9	7	0	.563
Oakland	4	12	0	.250

#### NATIONAL FOOTBALL CONFERENCE STANDINGS

PCT.

		_		
Philadelphia	10	6	0	.625
Dallas	8	8	0	.500
New York Giants	7	9	0	.438
Washington	3	13	0	.188
NFC NORTH	W	L	Т	Pct
Green Bay	8	7	1	.531
Chicago	8	8	0	.500
Detroit	7	9	0	.438
Minnesota	5	10	1	.344
NFC SOUTH	W	L	Т	Pct
Carolina	12	4	0	.750
* New Orleans	11	5	0	.688
Atlanta	4	12	0	.250
Tampa Bay	4	12	0	.250
NFC WEST	W	L	Т	Pct
Seattle	13	3	0	.813
* San Francisco	12	4	0	.750
Arizona	10	6	0	.625
St. Louis Rams	7	9	0	.438

#### 2012 SEASON (6-10 REGULAR SEASON, 0-0 PLAYOFFS) • 3RD PLACE AFC SOUTH

DATE	OPPONENT	SCORE	W/L	ATT
09/09	NEW ENGLAND	13-34	L	69,143
09/16	at San Diego	10-38	L	60,804
09/23	DETROIT	44-41*	W	69,143
09/30	at Houston	14-38	L	71,581
10/07	at Minnesota	7-30	L	57,652
10/11	PITTSBURGH	26-23	W	69,143
10/21	at Buffalo	35-34	W	68,836
10/28	INDIANAPOLIS	13-19*	L	69,143
11/04	CHICAGO	20-51	L	69,143
11/11	at Miami	37-3	W	60,165
11/18	BYE			
11/25	at Jacksonville	19-24	L	63,323
12/02	HOUSTON	10-24	L	69,143
12/09	at Indianapolis	23-27	L	64,688
12/17	NEW YORK JETS	14-10	W	69,143
12/23	at Green Bay	7-55	L	70,508
12/30	JACKSONVILLE	38-20	W	69,143
* Overtime				

	TITANS	OPP
Total First Downs	260	358
Rushing	70	122
Passing	166	210
Penalty	24	26
3rd Down: Made/Att	83/217	85/214
3rd Down Pct.	38.2	39.7
4th Down: Made/Att	5/15	6/14
4th Down Pct.	33.3	42.9
Possession Avg.	27:18	32:42
Total Net Yards	5,010	5,999
Avg. Per Game	313.1	374.9
Total Plays	957	1,086
Avg. Per Play	5.2	5.5
Net Yards Rushing	1,687	2,035
Avg. Per Game	105.4	127.2
Total Rushes	378	483
Net Yards Passing	3,323	3,964
Avg. Per Game	207.7	247.8
Sacked/Yards Lost	39/254	39/241
Gross Yards	3,577	4,205
Att./Completions	540/318	564/374
Completion Pct.	58.9	66.3
Had Intercepted	16	19
Punts/Average	83/46.4	70/44.1
Net Punting Avg.	83/40.4	70/36.1
Penalties/Yards	106/847	86/717
Fumbles/Ball Lost	21/12	15/5
Touchdowns	36	55
Rushing	10	16
Passing	17	31
Returns	9	8

BY PERIODS		1	2				T	PTS
Team		72	94		6 9		3	330
Opponents		155	58	11	6 13	6	6	471
SCORING	TD	RU	PA	RT	PAT	FG	S	TP
Bironas	0	0	0	0	35/35	25/31	0	110
C. Johnson	6	6	0	0			0	36
Britt	4	0	4	0			0	26
Cook	4	0	4	0			0	24
Washington	4	0	4	0			0	24
Wright	4	0	4	0			0	24
Harper	3	3	0	0			0	18
Reynaud	3	0	0	3b			0	18
Brown	2	0	0	2f			0	12
Campbell	1	0	0	1a			0	6
Locker	1	1	0	0			0	6
McCarthy	1	0	0	1d			0	6
Stevens	1	0	1	0			0	6
Verner	1	0	0	1c			0	6
Witherspoon	1	0	0	1e			0	6
Team Defense	0	0	0	0			1	2
Team	36	10	17	9	35/35	25/31	1	330
Opponents	55	16	31	8	52/52	29/31	0	471

2-Pt Conversions: Britt, TM 1-1, OPP 1-2

FUM/Lost: C. Johnson 5/4, Locker 4/4, Hasselbeck 3/1, Britt 2/1, Stevens 2/0, Brown 1/0, Cook 1/1, Reynaud 1/0, Washington 1/0, Wright 1/1

RUSHING	No	Yds	Avg	Lg	TD
C. Johnson	276	1,243	4.5	94t	6
Locker	41	291	7.1	32	1
Hasselbeck	13	38	2.9	16	0
Reynaud	16	33	2.1	11	0
Harper	19	30	1.6	13	3
Mooney	5	19	3.8	8	0

PASSING	Att	Cmp	Pct	Yards	Yds/Att	TD	Int	Lg	Sk/Yds	Rating
Locker	314	177	2,176	56.4	6.93	10	11	71t	25/151	74.0
Hasselbeck	221	138	1,367	62.4	6.19	7	5	37	14/103	81.0
Smith	5	3	34	60.0	6.80	0	0	17	0/0	80.4
Team	540	318	3,577	58.9	6.62	17	16	71t	39/254	76.9
Opponents	564	374	4,205	66.3	7.46	31	19	82t	39/241	92.7

(6-10 RE	GUI	AR S	EAS	ON, 0-	0 PL	AYOF	FS) • 3
Ringer			2	14	7.0	9	0
Babineaux			1	10	10.0	10	0
Q. Johnson			4	5	1.3	3	0
Wright			1	4	4.0	4	0
Team			378	1,687	4.5	94t	10
Opponents			483	2,035	4.2	46	16
RECEIVING			No	Yds	Avg	Lg	TD
Wright			64	626	9.8	38	4
Washington			46	746	16.2	71t	4
Britt			45	589	13.1	46	4
Cook			44 36	523 232	11.9	61t 22	4 0
C. Johnson Williams			30	324	6.4 10.8	27	0
Stevens			23	275	12.0	46	1
Thompson			6	46	7.7	12	0
Hawkins			5	62	12.4	42	0
Preston			5	59	11.8	21	0
Q. Johnson			5	40	8.0	17	0
Reynaud			5	35	7.0	9	0
Ringer			3	12	4.0	6	0
Harper			1	8	8.0	8	0
Team			318	3,577	11.2	71t	17
Opponents			374	4,205	11.2	82t	31
INTERCEPTI	ONS		No	Yds	Avg	Lg	TD
Griffin			4	59	14.8	33	0
McCourty			4	29	7.3	28	0
Brown			3	156 11	52.0	79t 11	2
Verner McCarthy			1	49	5.5 49.0	49t	1
Witherspoon			1	49	40.0	49t	1
Babineaux			1	10	10.0	10	Ö
Ayers			1	2	2.0	2	0
R. Johnson			1	2	2.0	2	0
Afalava			1	0	0.0	0	0
Team			19	358	18.8	79t	4
Opponents			16	260	16.3	63t	4
PUNTING	No	Yds	Av	g Net	ТВ	In	Lg B
Kern	81	3,855	47.0		5	30	71 2
Team	83	3,855	46.		5	30	71 2
Opponents	70	3,084	44.	1 36.1	4	29	67 1
PUNT RETUR	RNS	No	FC	Yds	Avg	Lg	TD
Reynaud		31	17	410	13.2	81t	2
Campbell		0	0	65	45.0	65t	1
Team		31 39	17 15	475 405	15.3 10.4	81t 58	3 0
Opponents		39	13	403	10.4	30	U
KICKOFF RE	TUR	NS	No	Yds	Avg	Lg	TD
Reynaud			53	1,240	23.4	105t	1
Hawkins			7 1	205	29.3	71	0
McCourty			1	14 18	14.0 18.0	14 18	0
Stevens Witherspoon			1	18 6	6.0	18	0
vvitrierspoon			1	O	0.0	О	U

Opponents	39	15	405	10.4	58	0
KICKOFF RETU	RNS	No	Yds	Avg	Lg	TD
Reynaud		53	1,240	23.4	105t	1
Hawkins		7	205	29.3	71	0
McCourty		1	14	14.0	14	0
Stevens		1	18	18.0	18	0
Witherspoon		1	6	6.0	6	0
Williams		0	6		6	0
Team		63	1,489	23.6	105t	1
Opponents		33	860	26.1	89t	1
FIELD GOALS		1-19	20-29	30-39	40-49	50+
Bironas		0/0	6/6	13/13	5/10	1/2
Team		0/0	6/6	13/13	5/10	1/2
Opponents		0/0	11/11	5/6	9/9	4/5

Bironas/Titans: (28G,24G) (23G) (31G,38G,41N,48N,26G) () (22G,38G,47G,40G) ()(39G,45N,30G) (39G) (37G,38G,53G) (38G,42N,40G,39G,33G) (37G) (57N,40G,31G,25G) (46B) () (48G)

#### SACKS

Morgan 6.5, Ayers 6, Wimbley 6, Brown 5.5, Klug 3.5, Casey 3, Mi. Martin 3, Wynn 2, Marks 1.5, Griffin 1, Witherspoon 1

Titans 39, Opponents 39

#### TACKLES (Solo-Assists-Total)

Ayers 79-31-110, Griffin 72-31-103, McCourty 79-14-93, Brown 70-23-93, Babineaux 66-26-92, Casey 38-42-80, Verner 66-12-78, Morgan 35-31-66, Marks 31-32-63, Witherspoon 32-16-48, McCarthy 32-13-45, Mouton 33-9-42, Mike Martin 23-17-40, Shaw 30-8-38, Wimbley 18-20-38, Sensabaugh 23-4-27, Afalava 13-10-23, Robert Johnson 10-3-13, Diles 8-5-13, Klug 8-4-12, Wynn 6-6-12, Solomon 3-6-9, Campbell 6-0-6, Dawson 3-2-5, DaJohn Harris 1-4-5, Egboh 2-0-2

Team Totals: 787-369-1,156

#### USUAL STARTING LINEUP

OFFENS	SE
ΝR	Nate Washington (85)
ГΕ	Jared Cook (89)
.T	Michael Roos (71)
_G	Steve Hutchinson (73)
2	Fernando Velasco (61)

RG Leroy Harris (64)/Deuce Lutui (72) RT David Stewart (76) TE Craig Stevens (88)

WR Kenny Britt (18)
QB Jake Locker (10)
RB Chris Johnson (28)

#### DEFENSE

LE Derrick Morgan (91)
DT Sen'Derrick Marks (94)
DT Jurrell Casey (99)
RE Kamerion Wimbley (95)
LLB Akeem Ayers (56)

MLB Colin McCarthy (52)/Will Witherspoon (92)
RLB Zach Brown (55)

RLB Zach Brown (55) LCB Jason McCourty (30) RCB Alterraun Verner (20) SS Jordan Babineaux (26) FS Michael Griffin (33)

#### **SPECIALISTS**

K Rob Bironas (2) P Brett Kern (6) KR/PR Darius Reynaud (25)

Pro Bowl All-Pro

#### GM: Ruston Webster; Head Coach: Mike Munchak

Asst. Coaches: Jerry Gray (def. coord.), Chris Palmer/Dowell Loggains\* (off. coord.), Steve Watterson (asst. head coach/strength & cond.), Steve Brown (asst. secondary), Frank Bush (LB), Jonathan Gannon (def. asst./qual. ctl.), Nate Kaczor (asst. off. line), Alan Lowry (ST), Bruce Matthews (OL), Brett Maxie (secondary), Keith Millard (def. asst./pass rush specialist), Chet Parlavecchio (ST asst.), Dave Ragone (WR), Tracy Rocker (DL), Jim Skipper (RB), Arthur Smith (off. asst./qual. ctl.), John Zernhelt (TE)

\* Palmer was offensive coordinator for first 11 games; Loggains was quarterbacks coach/passing game for first 11 games and offensive coordinator for final five games.

#### AMERICAN FOOTBALL CONFERENCE STANDINGS

AFC EAST	w	L	Т	PCT.
New England	12	4	0	.750
Miami	7	9	0	.438
New York Jets	6	10	0	.375
Buffalo	6	10	0	.375
AFC NORTH	W	L	Т	Pct
Baltimore	10	6	0	.625
<ul> <li>Cincinnati</li> </ul>	10	6	0	.625
Pittsburgh	8	8	0	.500
Cleveland	5	11	0	.313
AFC SOUTH	W	L	Т	Pct
Houston	12	4	0	.750
* Indianapolis	11	5	0	.688
Tennessee	6	10	0	.375
Jacksonville	2	14	0	.125
AFC WEST	W	L	Т	Pct
Denver	13	3	0	.813
San Diego	7	9	0	.438
Oakland	4	12	0	.250
Kansas City	2	14	0	.125

#### NATIONAL FOOTBALL CONFERENCE STANDINGS

NFC EAST	W	L	Т	PCT.
Washington	10	6	0	.625
New York Giants	9	7	0	.563
Dallas	8	8	0	.500
Philadelphia	4	12	0	.250
NFC NORTH	W	L	Т	Pct
Green Bay	11	5	0	.688
* Minnesota	10	6	0	.625
Chicago	10	6	0	.625
Detroit	4	12	0	.250
			_	
NFC SOUTH	W	L	Т	Pct
NFC SOUTH Atlanta	<b>W</b> 13	L 3	0	.813
		_	-	
Atlanta	13	3	0	.813
Atlanta Carolina	13 7	3	0	.813 .438
Atlanta Carolina New Orleans	13 7 7	3 9 9	0 0 0	.813 .438 .438
Atlanta Carolina New Orleans Tampa Bay	13 7 7 7	3 9 9	0 0 0	.813 .438 .438 .438
Atlanta Carolina New Orleans Tampa Bay NFC WEST	13 7 7 7 <b>W</b>	3 9 9 9	0 0 0	.813 .438 .438 .438 <b>Pct</b>
Atlanta Carolina New Orleans Tampa Bay NFC WEST San Francisco	13 7 7 7 <b>W</b> 11	3 9 9 9 <b>L</b> 4	0 0 0 0 <b>T</b>	.813 .438 .438 .438 <b>Pct</b> .719

#### 2011 SEASON (9-7 REGULAR SEASON, 0-0 PLAYOFFS) • 2ND PLACE AFC SOUTH

376

461

24

21

1438

2053

4.0

2.5

4.0

3.8

4.5

21

3t

4

48t

80t

0

8

10

TD

21.0

Hall

Kern

Washington

Opponents

RECEIVING

Mariani

Team

DATE	OPPONENT	SCORE	W/L	ATT
09/11	at Jacksonville	14-16	L	61,619
09/18	BALTIMORE	26-13	W	69,143
09/25	DENVER	17-14	W	69,143
10/02	at Cleveland	31-13	W	66,240
10/09	at Pittsburgh	17-38	L	63,875
10/16	BYE			
10/23	HOUSTON	7-41	L	69,143
10/30	INDIANAPOLIS	27-10	W	69,143
11/06	CINCINNATI	17-24	L	69,143
11/13	at Carolina	30-3	W	72,409
11/20	at Atlanta	17-23	L	68,164
11/27	TAMPA BAY	23-17	W	69,143
12/04	at Buffalo	23-17	W	56,463
12/11	<b>NEW ORLEANS</b>	17-22	L	69,143
12/18	at Indianapolis	13-27	L	64,271
12/24	JACKSONVILLE	23-17	W	69,143
01/01	at Houston	23-22	W	71,512
* Overtime				
		TITAN	s	OPP

	TITANS	OPP
Total First Downs	281	324
Rushing	71	111
Passing	185	187
Penalty	25	26
3rd Down: Made/Att	80/218	96/236
3rd Down Pct.	36.7	40.7
4th Down: Made/Att	10/14	8/20
4th Down Pct.	71.4	40.0
Possession Avg.	27:52	32:08
Total Net Yards	5361	5682
Avg. Per Game	335.1	355.1
Total Plays	984	1080
Avg. Per Play	5.4	5.3
Net Yards Rushing	1438	2053
Avg. Per Game	89.9	128.3
Total Rushes	376	461
Net Yards Passing	3923	3629
Avg. Per Game	245.2	226.8
Sacked/Yards Lost	24/190	28/180
Gross Yards	4113	3809
Att./Completions	584/353	591/369
Completion Pct.	60.4	62.4
Had Intercepted	14	11
Punts/Average	86/43.6	83/43.7
Net Punting Avg.	86/39.4	83/36.4
Penalties/Yards	104/960	99/812
Fumbles/Ball Lost	17/8	20/12
Touchdowns	34	34
Rushing	8	10
Passing	22	21
Returns	4	3

BY PERIODS		1	2		3	4 0	Т	PTS
Team		57	110	6	7 9	1	0	325
Opponents		64	79	7	'4 10	0	0	317
COOPING	-	ъ.,		ВТ	DAT		_	
SCORING	TD	RU	PA	RT	PAT	FG	S	TP
Bironas	0	0	0	0	34/34	29/32	0	121
Washington	8	1	7	0			0	48
Williams	5	0	5	0			0	30
C. Johnson	4	4	0	0			0	24
Britt	3	0	3	0			0	18
Cook	3	0	3	0			0	18
Avery	1	0	1	0			0	6
Babineaux	1	0	0	1a			0	6
Campbell	1	0	0	1d			0	6
D. Graham	1	0	1	0			0	6
Harper	1	1	0	0			0	6
L. Hawkins	1	0	1	0			0	6
Locker	1	1	0	0			0	6
Mariani	1	0	0	1c			0	6
McCourty	1	0	0	1b			0	6
Ringer	1	1	0	0			0	6
Stevens	1	0	1	0			0	6
Team	34	8	22	4	34/34	29/32	0	325
Opponents	34	10	21	3	32/32	27/28	0	317

#### 2-Pt Conversions: Titans 0-0, Opponents 0-2

FUM/Lost: Hasselbeck 4/1, C. Johnson 3/1, Cook 2/2, Amato 1/0, Britt 1/1, Campbell 1/0, Hall 1/1, Harper 1/1, L. Hawkins 1/0, Mariani 1/0, Ringer 1/1

RUSHING	No	Yds	Avg	Lg	TD
C. Johnson	262	1047	4.0	48t	4
Ringer	59	185	3.1	25	1
Locker	8	56	7.0	17	1
Hasselbeck	20	52	2.6	21	0
Harper	17	44	2.6	12	1

RECEIVING			NO	ras	Avg	Lg	עו	
Washington			74	1023	13.8	57	7	
C. Johnson			57	418	7.3	34	0	
Cook			49	759	15.5	80t	3	
L. Hawkins			47	470	10.0	32	1	
Williams			45	592	13.2	54	5	
Ringer			28	187	6.7	18	0	
Britt			17	289	17.0	80t	3	
Stevens			9	166	18.4	58	1	
			9					
tall				46	5.1	10	0	
/lariani			5	24	4.8	6	0	
larper			4	32	8.0	21	0	
Avery			3	45	15.0	23	1	
Q. Johnson			3	30	10.0	13	0	
D. Graham			2	25	12.5	21	1	
Amano			1	7	7.0	7	0	
eam			353	4113	11.7	80t	22	
Opponents			369	3809	10.3	78t	21	
NTERCEPTI	ONS		No	Yds	Avg	Lg	TD	
/lcCourty	5110		2	52	26.0	30	0	
			2	0	0.0	0	0	
Griffin			1	97			1	
Babineaux					97.0	97t		
innegan			1	8	8.0	8	0	
łope			1	7	7.0	7	0	
Vitherspoon			1	7	7.0	7	0	
Ruud			1	4	4.0	4	0	
/erner			1	4	4.0	4	0	
/IcCarthy			1	0	0.0	0	0	
eam			11	179	16.3	97t	1	
Opponents			14	167	11.9	38t	3	
UNTING	No	Yds	Avg	g Net	ТВ	In	Lg B	
(ern	86	3747				31	64 0	
eam	86	3747				31	64 0	
pponents	83	3628				22	65 2	
UNT RETU	RNS	No	FC	Yds	Avg	Lg	TD	
/ariani		46	18	490	10.7	79t	1	
Campbell		1	0	0	0.0	0	0	
Feam		47	18	490	10.4	79t	1	
pponents		36	23	221	6.1	30	0	
CICKOFF RE	TUR	NS	No	Yds	Avg	Lg	TD	
/lariani			32	748	23.4	49	0	
Campbell			0	84		84t	1	
Team .			32	832	26.0	100t	1	
Opponents			30	680	22.7	77	0	
IELD GOAL	.s		1-19	20-29	30-39	40-49	50+	
Bironas			0/0	5/5	9/10	9/10	6/7	
Team			0/0	5/5	9/10	9/10	6/7	
Opponents			2/2	11/11	5/5	7/7	2/3	
Bironas/Titans: (66N) (34N,25G,43G,39G,33G) (46G) (39G) (29G) () (51G,50G) (43G) (38G,36G,49G) (46G) (42N,31G, 52G, 38G) (48G,27G,44G) (43G) (53G,21G) (51G,51G,35G)								

(21G,43G,33G)

OPP: (48G,21G,45G) (41G,29G) () (48G,51G) (19G) (32G, 29G) (22G) (36G) (50N,29G) (19G,33G,24G) (43G) (27G) (25G,29G,22G) (47G,40G) (39G) (52G,37G,22G)

Klug 7, Ball 4, Jones 3, Casey 2.5, Morgan 2.5, Ayers 2, Witherspoon 2, Hayes 1.5, Finnegan 1, McCourty 1, S. Smith

Titans 28, Opponents 24

#### TACKLES (Solo-Assists-Total)

Babineaux 81-36-117, McCourty 85-22-107, Griffin 70-26-96, Finnegan 71-24-95, Ayers 66-22-88, McCarthy 61-15-76, Casey 41-33-74, Ruud 51-17-68, Witherspoon 51-11-62, Ball 29-26-55, Verner 29-21-50, Jones 24-24-48, Morgan 23-24-47, S. Smith 20-24-44, Marks 18-26-44, Hope 25-8-33, Klug 18-14-32, Hayes 14-15-29, Sheppard 7-9-16, McRath 11-3-14, Hawkins 9-2-11, A. Smith 4-0-4, Clayton 1-2-3, Shaw 2-0-2, Amato 0-0-0, Bailey 0-0-0 Campbell 0-0-0

#### **USUAL STARTING LINEUP** OFFENSE

#### Nate Washington (85) WR Michael Roos (71) LT Leroy Harris (64) C RG Eugene Amano (54) Jake Scott (73) RT David Stewart (76) ΤE Craig Stevens (88) WR Damian Williams (17)

Ahmard Hall (45)

Matt Hasselbeck (8)

Chris Johnson (28)

### DEFENSE

FB QB

RB

Derrick Morgan (90)/Dave Ball (98) Jurrell Casey (99) Sen'Derrick Marks (94) IT RT RE Jason Jones (91) LLB Akeem Ayers (56) MLB

Colin McCarthy (52)/Barrett Ruud (55) Will Witherspoon (92) RLB LCB Jason McCourty (30) RCB Cortland Finnegan (31) SS Jordan Babineaux (26) Michael Griffin (33)

#### SPECIALISTS

FS

Rob Bironas (2) Brett Kern (6) KR/PR Marc Mariani (83)

# Pro Bowl

All-Pro

**GM:** Mike Reinfeldt; **Head Coach:** Mike Munchak **Asst. Coaches:** Jerry Gray (def. coord.), Chris Palmer (off. coord.), Steve Watterson (asst. head coach/strength & cond.), Frank Bush (LB), Curtis Fuller (asst. secondary) Dowell Loggains (QB/passing game), Charles London (off. asst./qual. ctl.), Alan Lowry (ST), Bruce Matthews (OL), Dave McGinnis (senior asst.), Chet Parlavecchio (ST asst.), Dave Ragone (WR), Marcus Robertson (secondary), Tracy Rocker (DL), Jim Skipper (RB), Arthur Smith (def. asst./qual. ctl.), Art Valero (asst. OL), John Zernhelt (TE)

AFC EAST	w	L	Т	PCT.
New England	13	3	0	.813
New York Jets	8	8	0	.500
Miami	6	10	0	.375
Buffalo	6	10	0	.375
AFC NORTH	W	L	Т	Pct
Baltimore	12	4	0	.750
* Pittsburgh	12	4	0	.750
<ul> <li>Cincinnati</li> </ul>	9	7	0	.563
Cleveland	4	12	0	.250
AFC SOUTH	W	L	Т	Pct
Houston	10	6	0	.625
Tennessee	9	7	0	.563
Jacksonville	5	11	0	.313
Indianapolis	2	14	0	.125
AFC WEST	W	L	Т	Pct
Denver	8	8	0	.500
San Diego	8	8	0	.500
Oakland	8	8	0	.500
Kansas Citv	7	9	0	.438

#### NATIONAL FOOTBALL CONFERENCE STANDINGS

NFC EAST	W	L	Т	PCT.
New York Giants	9	7	0	.563
Philadelphia	8	8	0	.500
Dallas	8	8	0	.500
Washington	5	11	0	.313
NFC NORTH	W	L	Т	Pct
Green Bay	15	1	0	.938
* Detroit	10	6	0	.625
Chicago	8	8	0	.500
Minnesota	3	13	0	.188
NFC SOUTH	W	L	Т	Pct
New Orleans	13	3	0	.813
* Atlanta	10	6	0	.625
Carolina	6	10	0	.375
Tampa Bay	4	12	0	.250
NFC WEST	W	L	Т	Pct
San Francisco	13	3	0	.813
Arizona	8	8	0	.500
Seattle	7	9	0	.438
St. Louis	2	14	0	.125

ο,	Oui	IIPDCII 0	0 0	
Te	am	Totals:	404-811-1	.215

PASSING	Att	Cmp	Pct	Yards	Yds/Att	TD	Int	Lg	Sk/Yds	Rating
Hasselbeck	518	319	61.6	3571	6.89	18	14	80t	19/153	82.4
Locker	66	34	51.5	542	8.21	4	0	54	5/37	99.4
Team	584	353	60.4	4113	7.04	22	14	80t	24/190	84.4
Opponents	591	369	62.4	3809	6.45	21	11	78t	28/180	85.1

Tennessee Titans Updated Abridged History Updated Through Oct. 2, 2016

### 2010 SEASON (6-10 REGULAR SEASON, 0-0 PLAYOFFS) • 4TH PLACE AFC SOUTH

DATE	OPPONENT	SCORE	W/L	ATT
Sep. 12	OAKLAND	38-13	W	69,143
Sep. 19	PITTSBURGH	11-19	L	69,143
Sep. 26	at New York Giants	29-10	W	79,386
Oct. 3	DENVER	20-26	L	69,143
Oct. 10	at Dallas	34-27	W	90,616
Oct. 18	at Jacksonville	30-3	W	63,625
Oct. 24	PHILADELPHIA	37-19	W	69,143
Oct. 31	at San Diego	25-33	L	59,260
Nov. 7	BYE			
Nov. 14	at Miami	17-29	L	65,585
Nov. 21	WASHINGTON	16-19*	L	69,143
Nov. 28	at Houston	0-20	L	70,855
Dec. 5	JACKSONVILLE	6-17	L	69,143
Dec. 9	INDIANAPOLIS	28-30	L	69,143
Dec. 19	HOUSTON	31-17	W	69,143
Dec. 26	at Kansas City	14-34	L	65,606
Jan. 2	at Indianapolis	20-23	L	67,188
* Overtime	·			

	TITANS	OPP
Total First Downs	252	356
Rushing	73	107
Passing	155	214
Penalty	24	35
3rd Down: Made/Att	71/204	104/242
3rd Down Pct.	34.8	43.0
4th Down: Made/Att	8/14	9/22
4th Down Pct.	57.1	40.9
Possession Avg.	25:54	34:06
Total Net Yards	4834	5883
Avg. Per Game	302.1	367.7
Total Plays	907	1139
Avg. Per Play	5.3	5.2
Net Yards Rushing	1727	1851
Avg. Per Game	107.9	115.7
Total Rushes	406	474
Net Yards Passing	3107	4032
Avg. Per Game	194.2	252.0
Sacked/Yards Lost	27/171	40/272
Gross Yards	3278	4304
Att./Completions	474/273	625/410
Completion Pct.	57.6	65.6
Had Intercepted	15	17
Punts/Average	77/42.9	61/42.9
Net Punting Avg.	77/39.1	61/34.6
Penalties/Yards	128/1040	114/1039
Fumbles/Ball Lost	22/14	25/8
Touchdowns	40	32
Rushing	13	7
Passing	24	23
Returns	3	2

DI I EIGODO						, ,		
Team		79	92	8	3 10	2 (	)	356
Opponents		65	130	6	5 7	6 :	3	339
SCORING	TD	RU	PA	RT	PAT	FG	S	TP
Bironas	0	0	0	0	38/38	24/26	0	110
C. Johnson	12	11	1	0			0	72
Britt	9	0	9	0			0	56
Washington	6	0	6	0			0	36
Moss LG	5	0	5	0			0	30
Scaife	4	0	4	0			0	24
Mariani	2	0	0	2			0	12
Ringer	2	2	0	0			0	12
Stevens	2	0	2	0			0	12
Cook	1	0	1	0			0	6
Finnegan	1	0	0	1			0	6
Gage	1	0	1	0			0	6
Schommer	0	0	0	0			1	2
Team	40	13	24	3	38/38	24/26	2	356
Opponents	32	7	23	2	30/30	39/48	0	339
• •								

#### 2-Pt Conversions: Britt, Titans 1-2, Opponents 0-2

278

156

474

625

BY PERIODS

PASSING

K. Collins

Opponents

Young

Smith

Team

FUM/Lost: Young 6/4, K. Collins 5/3, C. Johnson 3/2, Mariani 3/2, Scaife 2/1, Amano 1/0, Amato 1/1, Britt 1/1

RUSHING	No	Yds	Avg	Lg	TD
C. Johnson	316	1364	4.3	76t	11
Ringer	51	239	4.7	54	2
Young	25	125	5.0	20	0
Williams	1	5	5.0	5	0
K. Collins	10	1	0.1	4	0
Hall	1	1	1.0	1	0
Kern	1	0	0.0	0	0
Washington	1	-8	-8.0	-8	0
Team	406	1727	4.3	76t	13
Opponents	474	1851	3.9	37	7

160

273

410

93

57.6

59.6

57.6

65.6

RECEIVING	No	Yds	Avg	Lg	TD
C. Johnson	44	245	5.6	25	1
Britt	42	775	18.5	80t	9
Washington	42	687	16.4	71t	6
Scaife	36	318	8.8	30	4
Cook	29	361	12.4	36	1
Moss LG	28	393	14.0	37t	5
Moss TM	6	80	13.3	26	0
Gage	20	266	13.3	30	1
Williams	16	219	13.7	39	0
Hall	15	100	6.7	19	0
Stevens	11	122	11.1	28	2
Ringer	7	44	6.3	9	0
L. Hawkins	5	61	12.2	24	0
Team	273	3278	12.0	80t	24
Opponents	410	4304	10.5	75t	23
INTERCEPTIONS	No	Yds	Avg	Lg	TD
Griffin	4	50	12.5	28	0
Verner	3	41	13.7	19	0
Finnegan	2	41	20.5	41t	1
McCourty	2	11	5.5	11	0
Witherspoon	2	11	5.5	9	0
Hope	1	32	32.0	32	0
Tulloch	1	18	18.0	18	0
Fuller	1	0	0.0	0	0
Marks	1	-6	-6.0	-6	0
Team	17	198	11.6	41t	1
Opponents	15	120	8.0	54t	1

PUNTING	No	Yds	Avg	Net	ТВ	In	Lg	В
Kern	77	3302	42.9	39.1	4	24	68	0
Team	77	3302	42.9	39.1	4	24	68	0
Opponents	61	2618	42.9	34.6	9	15	68	1

Yds

Avg

Manan	41		323	14.4	071	
Team	27	17	329	12.2	87t	1
Opponents	35	16	214	6.1	29	0
KIOKOFF DETI	UDNO	NI -	V-1-		1.0	TD
KICKOFF RET	UKNO	No	Yds	Avg	Lg	TD
Mariani		60	1530	25.5	98t	1
Hall		2	21	10.5	15	0
Cook		1	3	3.0	3	0
Gage		1	2	2.0	2	0
Team		64	1556	24.3	98t	1
Opponents		56	1389	24.8	97t	1
FIELD COALS		1 10	20.20	20.20	40.40	E0.

FIELD GOALS	1-19	20-29	30-39	40-49	<b>50</b> +
Bironas	0/0	6/6	8/9	8/8	2/3
Team	0/0	6/6	8/9	8/8	2/3
Opponents	1/1	10/10	15/15	11/17	2/5

Bironas/Titans: (43G) (21G) (48G,22G) (35N,55G,46G) (52G, 40G) (26G,33G,36G)(41G,38G,33G) (21G) (40G) (25G, 32G,40G) () (37G,30G) () (30G) () (26G,42G,61N) **OPP:** (34G,30G,53N) (36G,34G,25G,27G) (53N,50G,44N) (36G,36G,35G,36G)(51G,44N,26G) (33G) (25G,46G,46G,28G) (34G,36G) (23G,26G,42G)(19G,51N,40G,42G,47N,48G) (35G,33G) (26G,49B,48N) (21G,28G,47G) (37G) (35G,47N,42G) (48G,44G,43G)

Yds/Att

6.56

8.04

5.00

6.92

6.89

1823

1255

3278

4304

Babin 12.5, Ball 7, T. Brown 3.5, Jones 3.5, Ford 3, Witherspoon 3, Hayes 1.5, McRath 1.5, Morgan 1.5, Finnegan 1, Hope 1, Tulloch 1

Titans 40, Opponents 27

PUNT RETURNS No

Tulloch 121-48-169, Griffin 99-54-153, Hope 85-48-133, Verner 76-27-103, Finnegan 76-24-100, Witherspoon 65-34-99, Babin 56-37-93, Ford 38-29-67, Jones 36-25-61, McRath 45-15-60, Ball 32-27-59, Haye 30-22-52, Marks 27-23-50, Hayes 27-22-49, Mc-Courty 36-9-45, Brown 18-17-35, Fuller 22-10-32, Douglas 14-16-30, Shaw 7-4-11, Morgan 6-4-10, Sheppard 4-5-9, Winborn 4-4-8, Gordon 2-2-4, Mouton 3-0-3, Allred 2-1-3

Team Totals: 931-507-1,438

#### **USUAL STARTING LINEUP**

OFFENSE								
ΝR	Nate Washington (85)							
.T	Michael Roos (71)							
_G	Leroy Harris (64)							
0	Eugene Amano (54)							
RG	Jake Scott (73)							
RT	David Stewart (76)							

Craig Stevens (88)/Bo Scaife (80) WR Justin Gage (12)/Kenny Britt (18) Ahmard Hall (45) FB Vince Young (10)/Kerry Collins (5) Chris Johnson (28)

#### DEFENSE

Jason Babin (93) ΙT Jason Jones (91) RT Tony Brown (97) RE Dave Ball (98) LLB Gerald McRath (51) MLB Stephen Tulloch (55) Will Witherspoon (92) RLB Alterraun Verner (20) Cortland Finnegan (31) RCB SS Chris Hope (24) Michael Griffin (33) FS

#### **SPECIALISTS**

Rob Bironas (2) Brett Kern (6) KR/PR Marc Mariani (83)

Pro Bowl All-Pro

TD

Lg

GM: Mike Reinfeldt; Head Coach: Jeff Fisher Asst. Coaches: Mike Heimerdinger (off. coord.), Chuck Cecil (def. coord.), Craig Johnson (asst. head coach/RB), Dave McGinnis (asst. head coach/LB), Steve Watterson (asst. head coach/strength & conditioning), Marty Galbraith (ST asst.), Fred Graves (WR), Tim Hauck (asst. second-(S1 asst.), Fred Graves (wrk), Tiff Frauck (asst. secondary), Dowell Loggains (QB/passing game), Alan Lowry (ST), Mike Munchak (OL), Marcus Robertson (secondary), Rayna Stewart (def. asst./qual ctl.), Jim Washburn (DL), Richie Wessman (qual. control/off.), John Zernhelt (TE)

#### AMERICAN FOOTBALL CONFERENCE STANDINGS

AFC EAST	w	L	Т	PCT.
New England	14	2	0	.875
<ul> <li>New York Jets</li> </ul>	11	5	0	.688
Miami	7	9	0	.438
Buffalo	4	12	0	.250
AFC NORTH	W	L	Т	Pct
Pittsburgh	12	4	0	.750
<ul> <li>* Baltimore</li> </ul>	12	4	0	.750
Cleveland	5	11	0	.313
Cincinnati	4	12	0	.250
AFC SOUTH	W	L	Т	Pct
Indianapolis	10	6	0	.625
Jacksonville	8	8	0	.500
Houston	6	10	0	.375
Tennessee	6	10	0	.375
AFC WEST	W	L	Т	Pct
Kansas City	10	6	0	.625
San Diego	9	7	0	.563
Oakland	8	8	0	.500
Denver	4	12	0	.250

#### DINGS

NFC EAST	W	L	Т	PCT.
Philadelphia	10	6	0	.625
New York Giants	10	6	0	.625
Dallas	6	10	0	.375
Washington	6	10	0	.375
NFC NORTH	W	L	Т	Pct
Chicago	11	5	0	.688
* Green Bay	10	6	0	.625
Detroit	6	10	0	.375
Minnesota	6	10	0	.375
NFC SOUTH	W	L	Т	Pct
Atlanta	13	3	0	.813
* New Orleans	11	5	0	.688
Tampa Bay	10	6	0	.625
Carolina	2	14	0	.125
NFC WEST	W	L	Т	Pct
Seattle	7	9	0	.438
St. Louis	7	9	0	.438
San Francisco	6	10	0	.375
Arizona	5	11	0	.313

\* Wild Card for Playoffs

Denver	4	12	0	
NATIONAL FOOT	BALL C	ONFERE	NCE ST	ANI
NFC EAST	w	L	т	ı
Philadelphia	10	6	0	

TD	Int	Lg	Sk/Yds	Rating
14	8	80t	13/91	82.2
10	3	71t	13/80	98.6
0	4	52	1/0	25.0
24	15	80t	27/171	82 6

40/272

86.4

Updated Through Oct. 2, 2016 Tennessee Titans Updated Abridged History

#### **2009 SEASO** RD PLACE AFC SOUTH

DATE	OPPONENT	SCORE	W/L	ATT
Sep. 10	at Pittsburgh	10-13*	L	65,110
Sep. 20	HOUSTON	31-34	L	69,143
Sep. 27	at NY Jets	17-24	L	75,863
Oct. 4	at Jacksonville	17-37	L	49,014
Oct. 11	INDIANAPOLIS	9-31	L	69,143
Oct. 18	at New England	0-59	L	68,756
Oct. 25	BYE			
Nov. 1	JACKSONVILLE	30-13	W	69,143
Nov. 8	at San Francisco	34-27	W	69,732
Nov. 15	BUFFALO	41-17	W	69,143
Nov. 23	at Houston	20-17	W	71,153
Nov. 29	ARIZONA	20-17	W	69,143
Dec. 6	at Indianapolis	17-27	L	66,321
Dec. 13	ST. LOUIS	47-7	W	69,143
Dec. 20	MIAMI	27-24*	W	69,143
Dec. 25	SAN DIEGO	17-42	L	69,143
Jan. 3	at Seattle	17-13	W	67,002
* Overtime				
		TITAN	S	OPP

	TITANS	OPP
Total First Downs	288	323
Rushing	115	89
Passing	154	210
Penalty	19	24
3rd Down: Made/Att	89/214	89/218
3rd Down Pct.	41.6	40.8
4th Down: Made/Att	12/22	12/17
4th Down Pct.	54.5	70.6
Possession Avg.	28:27	31:33
Total Net Yards	5623	5850
Avg. Per Game	351.4	365.6
Total Plays	990	1038
Avg. Per Play	5.7	5.6
Net Yards Rushing	2592	1711
Avg. Per Game	162.0	106.9
Total Rushes	499	402
Net Yards Passing	3031	4139
Avg. Per Game	189.4	258.7
Sacked/Yards Lost	15/73	32/224
Gross Yards	3104	4363
Att./Completions	476/271	604/404
Completion Pct.	56.9	66.9
Had Intercepted	15	20
Punts/Average	69/43.4	76/44.3
Net Punting Avg.	69/38.7	76/39.5
Penalties/Yards	98/821	94/724
Fumbles/Ball Lost	27/16	20/7
Touchdowns	39	48
Rushing	19	16
Passing	16	31
Returns	4	1

BY PERIODS Titans Opponents		77 82	103 169		3 7 10 7 7		3	9TS 354 402
SCORING	TD	RU	PA	RT	PAT	FG	S	TP
Bironas	0	0	0	0	37/37	27/32	0	118
Johnson	16	14	2	0			0	98
Washington	6	0	6	0			0	36
Britt	3	0	3	0			0	18
Gage	3	0	3	0			0	18
Fuller	2	0	0	2			0	12
White	2	2	0	0			0	12
Young	2	2	0	0			0	12
Collins	1	1	0	0			0	6
Crumpler	1	0	1	0			0	6
Finnegan	1	0	0	1			0	6
Hood	1	0	0	1			0	6
Scaife	1	0	1	0			0	6
Titans	39	19	16	4	37/37	27/32	0	354
Орр.	48	16	31	1	46/47	22/27	0	402

2-Pt Conversions: Johnson, Titans 1-2, Opponents 1-1

FUM/Lost: Young 8/2, Mouton 4/2, Collins 3/2, Johnson 3/3, Hall 2/2, Britt 1/1, Crumpler 1/1, Finnegan 1/0, Pearman 1/1, Scaife 1/1, Washington 1/0, White 1/1

RUSHING	No	Yds	Avg	Lg	TD
Johnson	358	2006	5.6	91t	14
Young	55	281	5.1	44	2
White	64	222	3.5	11	2
Ringer	8	48	6.0	32	0
Collins	11	15	1.4	10t	1
Washington	2	15	7.5	14	0
Hall	1	5	5.0	5	0
Team	499	2592	5.2	91t	19
Opponents	402	1711	4.3	80t	16

	402 1711	4.5	001	10					
Att	Cmp	Pct	Yards	Yds/Att	TD	Int	Lg	Sk/Yds	Rating
259	152	58.7	1879	7.25	10	7	66t	9/36	82.8
216	119	55.1	1225	5.67	6	8	69t	6/37	65.5
1	0	0.0	0	0.00	0	0		0/0	39.6
476 604	271 404	56.9 66.9	3104 4363	6.52 7.22	16 31	15 20	69t 72t	15/73 32/224	74.8 91.2
	259 216 1 476	Att         Cmp           259         152           216         119           1         0           476         271	Att         Cmp         Pct           259         152         58.7           216         119         55.1           1         0         0.0           476         271         56.9	Att         Cmp         Pct         Yards           259         152         58.7         1879           216         119         55.1         1225           1         0         0.0         0           476         271         56.9         3104	Att         Cmp         Pct         Yards         Yds/Att           259         152         58.7         1879         7.25           216         119         55.1         1225         5.67           1         0         0.0         0         0.00           476         271         56.9         3104         6.52	Att         Cmp         Pct         Yards         Yds/Att         TD           259         152         58.7         1879         7.25         10           216         119         55.1         1225         5.67         6           1         0         0.0         0         0.00         0           476         271         56.9         3104         6.52         16	Att         Cmp         Pct         Yards         Yds/Att         TD         Int           259         152         58.7         1879         7.25         10         7           216         119         55.1         1225         5.67         6         8           1         0         0.0         0         0.00         0         0           476         271         56.9         3104         6.52         16         15	Att         Cmp         Pct         Yards         Yds/Att         TD         Int         Lg           259         152         58.7         1879         7.25         10         7         66t           216         119         55.1         1225         56.7         6         8         69t           1         0         0.0         0         0.00         0         0            476         271         56.9         3104         6.52         16         15         69t	Att         Cmp         Pct         Yards         Yds/Att         TD         Int         Lg         Sk/Yds           259         152         58.7         1879         7.25         10         7         66t         9/36           216         119         55.1         1225         5.67         6         8         69t         6/37           1         0         0.0         0         0         0          0/0           476         271         56.9         3104         6.52         16         15         69t         15/73

<b>N</b> (8-8 REC	<b>3UL</b>	AR SI	EASC	)N, 0-0	PL/	YO	FFS)	• 31
RECEIVING			No	Yds	Avg	L	g	TD
Johnson			50	503	10.1	69	9t	2
Washington			47	569	12.1	3	5	6
Scaife			45	440	9.8	2		1
Britt			42	701	16.7	5		3
Gage			28	383	13.7	4		3
Crumpler			27	222	8.2	2		1
Hall			12	79	6.6	1		0
Cook			9	74	8.2	1		0
Hawkins			7	110	15.7	3		0
White			3	14	4.7		7	0
M. Jones			1	9	9.0		9	0
Team			271	3104	11.5	69		16
Opponents			404	4363	10.8	72	2t	31
INTERCEPTI	ONS		No	Yds	Avg	L		TD
Finnegan			5	194	38.8	8		1
Hood			3	91	30.3	4		1
Fuller			3	71	23.7	45		2
Bulluck			3	45	15.0	2		0
Hope			3	24	8.0	2		0
Harper			1	4	4.0		4	0
Griffin			1	3	3.0		3	0
McRath			1	1	1.0		1	0
Team			20	433	21.7	8		4
Opponents			15	121	8.1	2	6	0
PUNTING	No	Yds	Avg		TB	In	Lg	В
Kern LG	64	2910	45.5		10	27	67	0
Kern TM	37	1665	45.0		4	18	67	0
Hodges TM	22	868	39.5		2	1	50	0
Hentrich	9	422	46.9		0	3	60	0
Bironas	1	40	40.0		0	0	40	0
Team	69 76	2995	43.4		6 7	22 32	67 64	0
Opponents	76	3364	44.3	39.5	′	32	64	U
PUNT RETUR	RNS	No	FC	Yds	Avg	L		TD
Pearman		11	8	112	10.2	1		0
Kaesviharn		9	8	34	3.8	1		0
Mouton		6	3	37	6.2	1		0
Finnegan		4	1	14	3.5	1	•	0
M. Jones		3	2	23	7.7	1		0
Team		33	22	220	6.7	1		0

i ii ii eyaii	4		14	5.5	1.1	U
M. Jones	3	2	23	7.7	15	0
Team	33	22	220	6.7	18	0
Opponents	29	17	208	7.2	37	0
KICKOFF RETU	JRNS	No	Yds	Avg	Lg	TD
Britt		24	523	21.8	56	0
M. Jones		13	264	20.3	27	0
Ringer		9	181	20.1	25	0
Pearman		8	174	21.8	27	0
Griffin		6	143	23.8	31	0
Crumpler		3	20	6.7	15	0
McCourty		3	72	24.0	27	0
Hall		1	12	12.0	12	0
Mouton		1	14	14.0	14	0
Stevens		1	14	14.0	14	0
Team		69	1417	20.5	56	0
0		74	4744	044	001	

Opponents	71	1714	24.1	99t	1
FIELD GOALS	1-19	20-29	30-39	40-49	50+
Bironas	0/0	8/8	4/6	10/12	5/6
Team Opponents	0/0 0/0	8/8 9/9	4/6 8/9	10/12 4/6	5/6 1/3

Bironas/Titans: (37N,31B,45G) (40G) (38G) (29G) (49G,43G, 46G) () (48G,25G,45G) (21G,28G) (38G,60N,51G) (50G, 49N,53G) (52G,24G) (20G) (27G,34G,36G,50G) (24G,46G) (46G) (47N,47G)

Oppponents: (32G,33G) (38G,23G) (30G) (22G,50G,55N,33G) (23G) (39N,33G) () (40G,25G) (25G) (49N,26G,49N) (41G) (43G,52N,36G) () (23G,28G,45G) () (35G,20G)

Ford 5.5, T. Brown 5, Hayes 4, J. Jones 4, Vanden Bosch 3, Hope 2, Tulloch 2, Fuller 1, Griffin 1, Kearse 1, Marks 1, Thornton 1, (group) 1, Haye 0.5

Titans 32, Opponents 15

TACKLES (Solo-Assists-Total)
Tulloch 95-37-132, Bulluck 83-35-118, Griffin 62-46-108, Hope 70-25-95, Vanden Bosch 41-45-86, W. Hayes 51-31-82, Harper 69-8-77, Finnegan 57-19-76, Brown 36-25-61, Thornton 46-14-60, J. Haye 29-26-55, Vickerson 24-25-49, Ball 19-19-38, Ford 22-16-38, McRath 25-13-38, Fuller 25-8-33, McCourty 20-10-30, Marks 9-14-23, J. Jones 15-6-21, Hood 14-4-18, Mouton 9-8-17, Allred 6-9-15, Kaesviharn 10-3-13, Kearse 5-6-11, C. Williams 5-2-7, Amato 0-0-0, Keglar 0-0-0, Nickey 0-0-0

Team Totals: 847-454-1,301

#### **USUAL STARTING LINEUP**

OFFEN	SE
WR	Nate Washington (85)
LT	Michael Roos (71)
LG	Eugene Amano (54)
С	Kevin Mawae (68)
RG	Jake Scott (73)
RT	David Stewart (76)

Bo Scaife (80)/Alge Crumpler (83) WR Justin Gage (12) Ahmard Hall (45) FB QB Vince Young (10)

Chris Johnson (28)

#### DEFENSE

RB

William Hayes (95) IT Jovan Haye (75) RT Tony Brown (97) RE Kyle Vanden Bosch (93) LLB David Thornton (50) MLB Stephen Tulloch (55) Keith Bulluck (53) RLB Nick Harper (20) LCB RCB Cortland Finnegan (31) Chris Hope (24) Michael Griffin (33) SS FS

#### **SPECIALISTS**

Rob Bironas (2) Brett Kern (6)

#### Pro Bowl All-Pro

GM: Mike Reinfeldt; Head Coach: Jeff Fisher

Asst. Coaches: Mike Heimerdinger (off. coord.), Chuck Cecil (def. coord.), Dave McGinnis (asst. head coach/LB), Steve Watterson (asst. head coach/strength & conditioning), Earnest Byner (RB), Marty Galbraith (ST asst.), Fred Graves (WR), Tim Hauck (asst. secondary), Craig Johnson (QB), Dowell Loggains (off. qual. ctl.), Alan Lowry (ST), Mike Munchak (OL), Marcus Robertson (secondary), Rayna Stewart (def. asst./qual ctl.), Jim Washburn (DL), Richie Wessman (off. asst.), John Zernhelt (TE)

#### AMERICAN FOOTBALL CONFERENCE STANDINGS

AFC EAST	w	L	Т	PCT.
New England	10	6	0	.625
* N.Y. Jets	9	7	0	.563
Miami	7	9	0	.438
Buffalo	6	10	0	.375
AFC NORTH	W	L	Т	Pct.
Cincinnati	10	6	0	.625
* Baltimore	9	7	0	.563
Pittsburgh	9	7	0	.563
Cleveland	5	11	0	.313
AFC SOUTH	W	L	Т	PCT.
Indianapolis	14	2	0	.875
Houston	9	7	0	.563
Tennessee	8	8	0	.500
Jacksonville	7	9	0	.438
AFC WEST	W	L	Т	PCT.
San Diego	13	3	0	.813
Denver	8	8	0	.500
Oakland	5	11	0	.313
Kansas City	4	12	0	.250

#### NATIONAL FOOTBALL CONFERENCE STANDINGS

NFC EAST	W	L	Т	PCT.
Dallas	11	5	0	.688
<ul> <li>* Philadelphia</li> </ul>	11	5	0	.688
N.Y. Giants	8	8	0	.500
Washington	4	12	0	.250
NFC NORTH	W	L	Т	Pct.
Minnesota	12	4	0	.813
<ul> <li>* Green Bay</li> </ul>	11	5	0	.688
Chicago	7	9	0	.438
Detroit	2	14	0	.125
NFC SOUTH	W	L	Т	PCT.
NFC SOUTH New Orleans	<b>W</b> 13	<b>L</b> 3	T 0	.813
		_		
New Orleans	13	3	0	.813
New Orleans Atlanta	13 9	3 7	0	.813 .563
New Orleans Atlanta Carolina	13 9 8	3 7 8	0 0 0	.813 .563 .500
New Orleans Atlanta Carolina Tampa Bay	13 9 8 3	3 7 8 13	0 0 0 0	.813 .563 .500 .188
New Orleans Atlanta Carolina Tampa Bay NFC WEST	13 9 8 3 <b>W</b>	3 7 8 13 <b>L</b>	0 0 0 0 <b>T</b>	.813 .563 .500 .188 PCT.
New Orleans Atlanta Carolina Tampa Bay NFC WEST Arizona	13 9 8 3 <b>W</b>	3 7 8 13 <b>L</b> 6	0 0 0 0 <b>T</b>	.813 .563 .500 .188 <b>PCT.</b> .625

<sup>\*</sup> Wild Card for Playoffs

# 2008 SEASON (13-3 REGULAR SEASON, 0-1 PLAYOFFS) • 1ST PLACE AFC SOUTH

DATE	OPPONENT	SCORE	W/L	ATT
Sep. 7	JACKSONVILLE	17-10	W	69,143
Sep. 14	at Cincinnati	24-7	W	65,540
Sep. 21	HOUSTON	31-12	W	69,143
Sep. 28	MINNESOTA	30-17	W	69,143
Oct. 5	at Baltimore	13-10	W	71,131
Oct 12	BYE			
Oct. 19	at Kansas City	34-10	W	74,200
Oct. 27	INDIANAPOLIS	31-21	W	69,143
Nov. 2	GREEN BAY	19-16*	W	69,143
Nov. 9	at Chicago	21-14	W	62,124
Nov. 16	at Jacksonville	24-14	W	65,258
Nov. 23	NY JETS	13-34	L	69,143
Nov. 27	at Detroit	47-10	W	60,112
Dec. 7	CLEVELAND	28-9	W	69,143
Dec. 14	at Houston	12-13	L	70,831
Dec. 21	PITTSBURGH	31-14	W	69,143
Dec. 28	at Indianapolis	0-23	L	66,721
Jan. 10	BALTIMORE	10-13	L	69,143
* Overtime				

Tennessee Titans Updated Abridged History

	TITANS	OPP
Total First Downs	268	276
Rushing	108	81
Passing	143	166
Penalty	17	29
3rd Down: Made/Att	78/216	79/226
3rd Down Pct.	36.1	35.0
4th Down: Made/Att	5/11	8/18
4th Down Pct.	45.5	44.4
Possession Avg.	29:09	30:51
Total Net Yards	5018	4698
Avg. Per Game	313.6	293.6
Total Plays	973	1022
Avg. Per Play	5.2	4.6
Net Yards Rushing	2199	1502
Avg. Per Game	137.4	93.9
Total Rushes	508	403
Avg. Per Play	4.3	3.7
Net Yards Passing	2819	3196
Avg. Per Game	176.2	199.8
Sacked/Yards Lost	12/83	44/262
Gross Yards	2902	3458
Att./Comp.	453/265	575/342
Completion Pct.	58.5	59.5
Had Intercepted	9	20
Punts/Average	87/42.8	87/42.3
Net Punting Avg.	36.5	36.2
Penalties/Yards	108/855	93/750
Fumbles/Ball Lost	18/8	28/11
Touchdowns	41	25
Rushing	24	12
Passing	13	12
Returns	4	1

DI FERIODS	,					• 0		FIG
Titans		63	119	6	7 123	3	3	375
Opponents		49	87	3	4 64	1	0	234
SCORING	TD	RU	PA	RT	PAT	FG	S	TP
Bironas	0	0	0	0	40/40	29/33	0	127
White	15	15	0	0	0/0	0/0	0	90
Johnson	10	9	1	0	0/0	0/0	0	60
Gage	6	0	6	0	0/0	0/0	0	36
Hall	2	0	2	0	0/0	0/0	0	14
Scaife	2	0	2	0	0/0	0/0	0	12
Griffin	1	0	2	1	0/0	0/0	0	6
Ball	1	0	0	1	0/0	0/0	0	6
Jones	1	0	1	0	0/0	0/0	0	6
Finnegan	1	0	0	1	0/0	0/0	0	6
Bulluck	1	0	0	1	0/0	0/0	0	6
Crumpler	1	0	1	0	0/0	0/0	0	6
Titans	41	24	13	4	40/40	29/33	0	375
Opponents	25	12	12	1	24/24	20/30	0	234

BY PERIODS

#### 2-point conversions: Hall, Titans 1-1, Opponents 0-1

FUM/Lost: Collins 5/1, Carr 2/0, McCareins 2/2, Young 2/0, Crumpler 1/0, Hall 1/1, Hentrich 1/1, C. Johnson 1/1, Mawae 1/1, Scaife 1/0, White 1/1

RUSHING	No	Yds	Avg	Lg	TD
Johnson	251	1228	4.9	66t	9
White	200	773	3.9	80t	15
Ganther	9	61	6.8	22	0
Collins	25	49	2.0	17	0
Jones	2	35	17.5	28	0
Young	8	27	3.4	8	0
Hall	8	21	2.6	6	0
McCareins	2	8	4.0	4	0

4 (13-3 RE	GUI	LAK S	EAS	ON, U-	TPL	ATOFF	>) • 1
							_
Henry			1 2	3 -6	3.0	3 0	0
Hentrich					-3.0		<u>0</u> <b>24</b>
Titans			508 403	2199 1502	4.3 3.7	80t 61t	12
Opponents			403	1502	3.7	611	12
RECEIVING			No	Yds	Avg	La	TD
Scaife			58	561	9.7	44	2
Johnson			43	260	6.0	25	1
Jones			41	449	11.0	40	1
Gage			34	651	19.1	56t	6
McCareins			30	412	13.7	37	0
Crumpler			24	257	10.7	28	1
Hall			13	138	10.6	54	2
Hawkins			7	68	9.7	19	0
Ganther			6	43	7.2	15	0
White			5	16	3.2	7	0
Davis			2	31	15.5	21	0
Stevens			1	9	9.0	9	0
Williams			1	7	7.0	7	0
Titans			265	2902	11.0	56t	13
Opponents			342	3458	10.1	65	12
Opponents			J-12	3430	10.1	05	12
INTERCEPTION	ONS		No	Yds	Avg	Lg	TD
Griffin			7	172	24.6	83t	1
Finnegan			5	100	20.0	99t	1
Hope			4	53	13.3	39	0
Harper			2	11	5.5	15.0	0
Ball			1	15	15.0	15t	1
Carr			1	0	0.0	0	0
Titans			20	351	17.6	99t	3
Opponents			9	88	9.8	33	0
PUNTING	No	Yds	Avg		TB	In Lg	<u>B</u>
Hentrich	87	3725	42.8		13	27 75	0
Titans	87	3725	42.8		13	27 75	0
Opponents	87	3676	42.3	36.2	10	28 66	1
PUNT RETUR	RNS	No	FC	Yds	Avg	Lg	TD
Carr		32	20	323	10.1	44	0
Davis		2	1	6	3.0	9	0
Titans		34	21	329	9.7	44	0
Opponents		32	20	290	9.1	34	Ō
• •							
KICKOFF RE	TURI	NS	No	Yds	Avg	Lg	TD
Carr			35	984	28.1	52	0
Hawkins			7	130	18.6	23	0
Davis			4	119	29.8	33	0
Griffin			2	32	16.0	28	0
Hall			2	21	10.5	13	0
Johnson			1	17	17.0	17	0
Stevens			1	16	16.0	16	0
Titans			52	1319	25.4	52	0
Opponents			61	1524	25.0	59	0

Фронония	٠.		_0.0	•	•
FIELD GOALS	1-19	20-29	30-39	40-49	50+
Bironas	0-0	6-6	7-7	15-19	1-1
Titans	0-0	6-6	7-7	15-19	1-1
Opponents	0-0	9-10	6-10	4-8	1-2

Bironas/Titans: (47G) (34G) (44G) (20G, 32G, 49G) (35G, 26G) (49G, 46G) (34G, 44G, 43N, 48G) (31G, 25G, 22G, 47N, 41G) (49N) (32G) (43G, 49G) (49G, 41G, 45G, 43G) () (26G,

23G, 51G, 34G,) (42G) (48N) **Opponents:** (37N,27G) (37N) (44G, 24G) (42G, 48N) (38G, 45N) (39N, 50N, 26G) () (23G, 25G, 38G) (48B) () (20G, 30G) (53G) (47G, 41G, 44N, 39G) (32G, 26N, 24G) (33N) (28G, 21G,

#### SACKS

OT PTS

> Haynesworth 8.5, Ford 7, J. Jones 5, Ball 4.5, Vanden Bosch 4.5, Brown 4, Kearse 3.5, Vickerson 1.5, Finnegan 1, Griffin 1, Hayes 1, Hope 1, Tulloch 1, Bulluck 0.5
>
> Titans 44, Opponents 12

TACKLES (Solo-Assists-Total)
Bulluck 83-37-120, Tulloch 62-36-98, Hope 71-22-93, Thornton 63-30-93, Griffin 49-32-81, Harper 70-10-80, Finnegan 61-18-79, Haynesworth 45-30-75, Brown 41-32-73, Ball 22-29-51, Jones 28-21-49, Kearse 35-13-48, Vanden Bosch 16-30-46, Ford 27-18-45, Fuller 35-8-43, Carr 24-9-33, Fowler 14-13-27, Vickerson 10-13-23, Hayes 13-8-21, King 9-1-10, Allred 7-1-8, Nickey 3-3-6, Keglar 3-2-5, Stamer 1-1-2, Amato 0-0-0, Gordon 0-0-0, Hill 0-0-0, Williams 0-0-0

Team Totals: 792-417-1209

PASSING	Att	Cmp	Pct	Yards	Yds/Att	TD	Int	Lg	Sk/Yds	Rating
K.Collins	415	242	58.3	2676	6.4	12	7	56t	8/60	80.2
V.Young	36	22	61.1	219	6.1	1	2	54	3/13	64.5
C.Simms	2	1	50.0	7	3.5	0	0	7	1/10	78.8
Titans	453	265	58.5	2902	6.4	13	9	56t	12/83	78.8
Opponents	575	342	59.5	3458	6.0	12	20	65	44/262	69.2

#### **USUAL STARTING LINEUP**

OFFENS	SE .
WR	Justin McCareins (19)
LT	Michael Roos (71)
LG	Eugene Amano (54)
С	Kevin Mawae (68)
RG	Jake Scott (73)
RT	David Stewart (76)
TE	Alge Crumpler (83)
WR	Justin Gage (12)
FB	Ahmard Hall (45)
QB	Kerry Collins (5)
RB	Chris Johnson (28)

#### DEFENSE

LE	Jevon Kearse (90)
LT	Tony Brown (97)
RT	Albert Haynesworth (92)
RE	Kyle Vanden Bosch (93)
LLB	David Thornton (50)
MLB	Stephen Tulloch (55)
RLB	Keith Bulluck (53)
LCB	Nick Harper (20)
RCB	Cortland Finnegan (31)
SS	Chris Hope (24)
FS	Michael Griffin (33)

#### **SPECIALISTS**

Rob Bironas (2) Craig Hentrich (15)

Pro Bowl All-Pro

GM: Mike Reinfeldt; Head Coach: Jeff Fisher Asst. Coaches: Mike Heimerdinger (off. coord.), Jim Schwartz (def. coord.), Dave McGinnis (asst. head coach/ LB), Bart Andrus (off. asst.), Matt Burke (def. asst./qual. ctl.), Earnest Byner (RB), Chuck Cecil (DB), Marty Galbraith (ST asst.), Fred Graves (WR), Craig Johnson (QB), Dowell Loggains (off. qual. ctl.), Alan Lowry (ST), Mike Munchak (OL), Marcus Robertson (asst. secondary), Jim Washburn (DL), Steve Watterson (asst. head coach/strength & conditioning), John Zernhelt (TE)

#### AMERICAN FOOTBALL CONFERENCE STANDINGS

AFC EAST	w	L	T	PCT.
Miami	11	5	0	.688
New England	11	5	0	.688
N.Y. Jets	9	7	0	.563
Buffalo	7	9	0	.438
AFC NORTH	W	L	Т	Pct.
Pittsburgh	12	4	0	.750
* Baltimore	11	5	0	.688
Cincinnati	4	11	0	.281
Cleveland	4	12	0	.250
AFC SOUTH	w	L	Т	PCT.
ALC 300111	44	_		
Tennessee	13	3	Ö	.813
		_		
Tennessee	13	3	0	.813
Tennessee * Indianapolis	<b>13</b> 12	<b>3</b>	<b>0</b> 0	<b>.813</b> .750
Tennessee * Indianapolis Houston	<b>13</b> 12 8	<b>3</b> 4 8	<b>0</b> 0 0	. <b>813</b> .750 .500
Tennessee * Indianapolis Houston Jacksonville	<b>13</b> 12 8 5	<b>3</b> 4 8	<b>0</b> 0 0	. <b>813</b> .750 .500 .313
Tennessee * Indianapolis Houston Jacksonville AFC WEST	13 12 8 5 W	3 4 8 11 L	0 0 0 T	.813 .750 .500 .313 PCT.
Tennessee  * Indianapolis Houston Jacksonville AFC WEST San Diego	13 12 8 5 W 8	3 4 8 11 <b>L</b> 8	0 0 0 <b>T</b> 0	.813 .750 .500 .313 PCT. .500

#### NATIONAL FOOTBALL CONFERENCE STANDINGS

NFC EAST	W	L	Т	PCT.
N.Y. Giants	12	4	0	.750
<ul> <li>* Philadelphia</li> </ul>	9	6	1	.594
Dallas	9	7	0	.563
Washington	8	8	0	.500
NFC NORTH	W	L	Т	Pct.
Minnesota	10	6	0	.625
Chicago	9	7	0	.563
Green Bay	6	10	0	.375
Detroit	0	16	0	.000
NFC SOUTH	W	L	Т	PCT.
Carolina	12	4	0	.750
* Atlanta	11	5	0	.688
Tampa Bay	9	7	0	.563
New Orleans	8	8	0	.500
NFC WEST	W	L	Т	PCT.
Arizona	9	7	0	.563
San Francisco	7	9	0	.438
Seattle	4	12	0	.250
St. Louis	2	14	0	.125

### 2007 SEASON (10-6 REGULAR SEASON, 0-1 PLAYOFFS) • 3RD PLACE AFC SOUTH

DATE	OPPONENT	SCORE	W/L	ATT
Sep. 9	at Jacksonville	13-10	W	65,437
Sep. 16	INDIANAPOLIS	20-22	L	69,143
Sep. 24	at New Orleans	31-14	W	70,002
Sep. 30	BYE			
Oct. 7	ATLANTA	20-13	W	69,143
Oct. 14	at Tampa Bay	10-13	L	65,347
Oct. 21	at Houston	38-36	W	70,734
Oct. 28	OAKLAND	13-9	W	69,143
Nov. 4	CAROLINA	20-7	W	69,143
Nov. 11	JACKSONVILLE	13-28	L	69,143
Nov. 19	at Denver	20-34	L	76,590
Nov. 25	at Cincinnati	6-35	L	65,489
Dec. 2	HOUSTON	28-20	W	69,143
Dec. 9	SAN DIEGO	17-23*	L	69,143
Dec. 16	at Kansas City	26-17	W	74,976
Dec. 23	N.Y. JETS	10-6	W	69,143
Dec. 30	at Indianapolis	16-10	W	57,202
Jan. 6	at San Diego	6-17	L	65,640
* Overtime				

Tennessee Titans Updated Abridged History

Total First Downs	TITANS	OPP
	<b>306</b> 118	<b>268</b> 80
Rushing	171	165
Passing		
Penalty	17	23
3rd Down: Made/Att	89/217	97/230
3rd Down Pct.	41.0	42.2
4th Down: Made/Att	2/11	8/16
4th Down Pct.	18.2	50.0
Possession Avg.	31:38	28:22
Total Net Yards	4987	4665
Avg. Per Game	311.7	291.6
Total Plays	1037	978
Avg. Per Play	4.8	4.8
Net Yards Rushing	2109	1478
Avg. Per Game	131.8	92.4
Total Rushes	543	369
Avg. Per Play	3.9	4.0
Net Yards Passing	2878	3187
Avg. Per Game	179.9	199.2
Sacked/Yards Lost	30/199	40/241
Gross Yards	3077	3428
Att./Comp.	464/288	569/349
Completion Pct.	62.1	61.3
Had Intercepted	17	22
Punts/Average	73/41.9	81/44.6
Net Punting Avg.	36.5	37.6
Penalties/Yards	101/773	90/745
Fumbles/Ball Lost	32/17	26/12
Touchdowns	28	35
Rushing	17	11
Passing	9	21
Returns	2	3

BY PERIODS Titans	i	<del>1</del> 59	<b>2</b> 64	98	3 80	)	0 0	PTS 301
Opponents		65	78	64	4 84	4	6	297
SCORING	TD	RU	PA	RT	PAT	FG	S	TP
Bironas	0	0	0	0	28/28	35/39	0	133
White	7	7	0	0	0/0	0/0	0	42
C.Brown	5	5	0	0	0/0	0/0	0	30
R.Williams	4	0	4	0	0/0	0/0	0	24
Young	3	3	0	0	0/0	0/0	0	18
Henry	2	2	0	0	0/0	0/0	0	12
Jones	2	0	2	0	0/0	0/0	0	12
Fuller	2	0	0	2	0/0	0/0	0	12
Gage	2	0	2	0	0/0	0/0	0	12
Scaife	1	0	1	0	0/0	0/0	0	6
Titans	28	17	9	2	28/28	35/39	0	301
Opponents	35	11	21	3	31/33	18/25	0	297

2-point conversions: Titans 0-0, Opponents 1-1

FUM/Lost: Young 10/3, Davis 6/3, White 5/5, Mawae 2/1, Scaife 2/2, Bell 1/1, C. Brown 1/1, Bulluck 1/0, Collins 1/1, Gage 1/0, Griffin 1/0, B. Jones 1/0, M. Williams (LG) 1/1

RUSHING	No	Yds	Avg	Lg	TD
White	303	1110	3.7	28	7
C.Brown	102	462	4.5	42	5
Young	93	395	4.2	21	3
Henry	31	119	3.8	24t	2
Jones	2	37	18.5	19	0
Davis	2	19	9.5	14	0
Hall	1	8	8.0	8	0
Barclay	1	3	3.0	3	0
Troupe	1	-1	-1.0	-1	0
Collins	3	-3	-1.0	-1	0
Hentrich	1	-8	-8.0	-8	0

<u> </u>								<u>.                                     </u>
Bell			1	-15	-15.0	-15		0
R.Williams			2	-17	-8.5	-6		0
Titans				2109	3.9	42		17
Opponents				1478	4.0	62t		11
-  -  -  -  -  -  -  -  -  -  -  -  -  -								
RECEIVING			No	Yds	Avg	Lg		TD
Gage			55	750	13.6	73		2
R.Williams			55	719	13.1	48		4
Scaife			46	421	9.2	26		1
Moulds			32	342	10.7	46		0
Jones			21	248	11.8	35t		2
White			20	114	5.7	15		0
C.Brown			19	128	6.7	16		0
Hartstock			12	138	11.5	27		0
Hall			9	60	6.7	11		0
Henry			6	53	8.8	18		0
Troupe			5	47	9.4	13		0
Davis			5	38	7.6	13		0
Barclay			2	13	6.5	7		0
Ealy			1	6	6.0	6		0
Titans			288	3077	10.7	73		9
Opponents			349	3428	9.8	69t		21
INTERCEPT	IONS		No	Yds	Avg	Lg		TD
Bulluck			5	63	12.6	35		0
Harper			3	62	20.7	32		0
Griffin			3	3	1.0	3		0
Fuller			2	137	68.5	76t		2
Hope			2	45	22.5	45		0
Lowry			2	18	9.0	17		0
Thornton			2	16	8.0	11		0
Finnegan			1	14	14.0	14		0
Hill			1	0	0.0	0		0
LaBoy			1	0	0.0	0		0
Titans			22	358	16.3	76t		2
Opponents			17	116	6.8	23		0
								_
PUNTING	<b>No</b> 70	Yds 2939	42.0	Net	<b>TB</b>	<u>In</u> 24	Lg	<u>B</u> 0
Hentrich				36.5		24 1	66	
Miller	3	121	40.3	37.0	0		52	0
Titans	73	3060	41.9	36.5	6	25	66	0
Opponents	81	3615	44.6	37.6	10	23	70	0
PUNT RETU	DNG	No	FC	Yds	Avg	Lg		TD
Davis	KNO	31	12	293	9.5	<u>Ly</u> 39		0
Jones		6	0	293	4.8	13		0
		3	1	29 34	11.3	19		0
Barclay		2	3	34 11		9		0
Finnegan Titans		42	16	367	5.5 <b>8.7</b>	39		0
Titans		31	16	274	8.8	80t		1
Opponents		31	10	214	0.0	001		'
KICKOEE BE	THE	ue.	No	Vde	Ave	1.~		TD
KICKOFF RE	TUK	NO.	No	Yds	Avg	Lg		TD

Opponents	31	16	274	8.8	80t	1
KICKOFF RETU	RNS	No	Yds	Avg	Lg	TD
Griffin		18	422	23.4	48	0
Barclay		14	304	21.7	37	0
Henry		13	272	20.9	46	0
Davis		2	37	18.5	19	0
Troupe		2	21	10.5	12	0
Lowry		1	15	15.0	15	0
Hartsock		1	14	14.0	14	0
Cramer		1	13	13.0	13	0
Titans		52	1098	21.1	48	0
Opponents		58	1404	24.2	76	0
FIELD GOALS		1-19	20-29	30-39	40-49	50+
Bironas		0-0	10-12	12-12	9-10	4-5
Titans		0-0	10-12	12-12	9-10	4-5
Opponents		0-0	7-8	5-6	3-5	3-6

Bironas/Titans: (20G, 31G), (30G, 36G), (33G, 27N), (30G, 40G, ATN), (48G, 53G), (52G, 52G, 21G, 30G, 28G, 43G, 29G, 29G), (35G, 23G), (47G, 53G), (36G, 49G), (56G, 37G), (28G, 23G), (53N), (44G, 29N), (37G, 37G, 40G, 25G), (46G) (40G, 54G, 33G)

Opponents: (22G), (22G, 39G, 20G, 36N), (), (32G, 53N, 28G, 23G) 48N, 50N), (23G, 43G), (), (50G, 43G, 54G), (40N), (), (21G, 39G), (26N), (45G, 50G), (20G), (36G), (51N), (37G)

Vanden Bosch 12.0, Odom 8.0, Haynesworth 6.0, LaBoy 6.0, T.Brown 4.0, Finnegan 1.0, Fuller 1.0, Nickey 1.0, Thornton 1.0 Titans 40.0, Opponents 30.0

TACKLES (Solo-Assists-Total)
Thornton 97-43-140, Vanden Bosch 65-50-115, Bulluck 75-34-109, Finnegan 84-25-109, T.Brown 46-37-83, Harper 75-5-80, Fowler 42-31-73, Haynesworth 41-28-69, Hope 39-21-60, Lowry 41-20-61, Griffin 34-15-49, Odom 24-20-44, Starks 21-18-39. Tulloch 28-8-36, Fuller 27-8-35, LaBoy 15-5-20, Hill 13-1-14, Fisher 5-4-9, Veal 4-4-8, King 5-2-7, Conover 2-2-4, Herndon 3-0-3, Vickerson 2-1-3, Gardner 1-0-1, Nickey 1-0-1, Simon 0-1-1, Amato 0-0-0, Mahelona 0-0-0, Woods 0-0-0

Team Totals: 790-383-1173

PASSING	Att	Cmp	Pct	Yards	Yds/Att	TD	Int	Lg	Sk/Yds	Rating
Young	382	238	62.3	2546	6.7	9	17	73	25/157	71.1
Collins	82	50	61.0	531	6.5	0	0	46	5/42	79.9
Titans	464	268	62.1	3077	6.6	9	17	73	30/199	72.6
Oppopopto	ECO	240	64.2	2420	6.0	24	22	604	40/244	745

#### **USUAL STARTING LINEUP**

OFFENS	OFFENSE							
WR	Roydell Williams (86)							
LT	Michael Roos (71)							
LG	Jacob Bell (60)							
С	Kevin Mawae (68)							
RG	Benji Olson (75)							
RT	David Stewart (76)							
TE	Bo Scaife (80)							
WR	Justin Gage (12)							
TE	Ben Hartsock (88)							

Vince Young (10)

LenDale White (25)

#### DEFENSE

RB

LE	Antwan Odom (98)
LT	Tony Brown (97)
RT	Albert Haynesworth (92)
RE	Kyle Vanden Bosch (93)
LLB	David Thornton (50)
MLB	Ryan Fowler (52)
RLB	Keith Bulluck (53)
LCB	Nick Harper (20)
RCB	Cortland Finnegan (31)
SS	Chris Hope (24)
FS	Michael Griffin (33)

#### **SPECIALISTS**

Rob Bironas (2) Craig Hentrich (15)

#### Pro Bowl All-Pro

Zernhelt (TE)

GM: Mike Reinfeldt; Head Coach: Jeff Fisher Asst. Coaches: Norm Chow (off. coord.), Jim Schwartz (def. coord.), Dave McGinnis (Asst. head coach/LB), Sherman Smith (Asst. head coach/RB), Matt Burke (def. asst.), Chuck Cecil (DB), Marty Galbraith (ST asst.), Fred Graves (WR), Craig Johnson (QB), Alan Lowry (ST), Mike Munchak (OL), Marcus Robertson (Asst. Secondary), Jim Washburn (DL), Steve Watterson (strength & rehab.), John

#### AMERICAN FOOTBALL CONFERENCE STANDINGS

AFC EAST	w	L	Т	PCT.
New England	16	0	0	1.000
Buffalo	7	9	0	.438
N.Y. Jets	4	12	0	.259
Miami	1	15	0	.063
AFC NORTH	W	L	Т	Pct.
Pittsburgh	10	6	0	.625
Cleveland	10	6	0	.625
Cincinnati	7	9	0	.438
Baltimore	5	11	0	.313
AFC SOUTH	W	L	Т	PCT.
Indianapolis	13	3	0	.813
* Jacksonville	11	5	0	.688
* Tennessee	10	6	0	.625
Houston	8	8	0	.500
AFC WEST	W	L	Т	PCT.
San Diego	11	5	0	.688
Denver	7	9	0	.438
Kansas City	4	12	0	.250
Oakland	4	12	Ω	250

#### NATIONAL FOOTBALL CONFERENCE STANDINGS

NFC EAST	w	L	Т	PCT.
Dallas	13	3	0	.667
* N.Y. Giants	10	6	0	.625
<ul><li>* Washington</li></ul>	9	7	0	.563
Philadelphia	8	8	0	.500
NFC NORTH	W	L	Т	Pct.
Green Bay	13	3	0	.813
Minnesota	8	8	0	.500
Detroit	7	9	0	.438
Chicago	7	9	0	.438
NFC SOUTH	W	L	Т	PCT.
Tampa Bay	9	7	0	.563
Carolina	7	9	0	.438
New Orleans	7	9	0	.438
Atlanta	4	12	0	.250
NFC WEST	W	L	Т	PCT.
Seattle	10	6	0	.625
Arizona	8	8	0	.500
San Francisco	5	11	0	.313
St. Louis	3	13	0	.188

<sup>\*</sup> Wild Card for Playoffs

## 2006 SEASON (8-8 REGULAR SEASON, 0-0 PLAYOFFS) • 2ND PLACE AFC SOUTH

DATE	OPPONENT	SCORE	W/L	ATT
Sep. 10	N.Y. JETS	16-23	L	69,143
Sep. 17	at San Diego	7-40	L	64,344
Sep. 24	at Miami	10-13	L	72,733
Oct. 1	DALLAS	14-45	L	69,143
Oct. 8	at Indianapolis	13-14	L	57,021
Oct. 15	at Washington	25-22	W	88,550
Oct. 22	BYE			
Oct. 29	HOUSTON	28-22	W	69,143
Nov. 5	at Jacksonville	7-37	L	66,524
Nov. 12	BALTIMORE	26-27	L	69,143
Nov. 19	at Philadelphia	31-13	W	69,232
Nov. 26	N.Y. GIANTS	24-21	W	69,143
Dec. 3	INDIANAPOLIS	20-17	W	69,143
Dec. 10	at Houston	26-20*	W	70,760
Dec. 17	JACKSONVILLE	24-17	W	69,143
Dec. 24	at Buffalo	30-29	W	54,765
Dec. 31	NEW ENGLAND	23-40	L	69,143
* Overtime				
		TITAN	S	OPP

	TITANS	OPP
Total First Downs	261	329
Rushing	105	121
Passing	133	181
Penalty	23	27
3rd Down: Made/Att	67/205	90/221
3rd Down Pct.	32.7	40.7
4th Down: Made/Att	7/17	10/17
4th Down Pct.	41.2	58.8
Possession Avg.	27:17	32:43
Total Net Yards	4810	5915
Avg. Per Game	300.6	369.7
Total Plays	945	1062
Avg. Per Play	5.1	5.6
Net Yards Rushing	2214	2313
Avg. Per Game	138.4	144.6
Total Rushes	469	506
Avg. Per Play	4.7	4.6
Net Yards Passing	2596	3602
Avg. Per Game	162.3	225.1
Sacked/Yards Lost	29/152	26/148
Gross Yards	2748	3750
Att./Comp.	447/226	530/335
Completion Pct.	50.6	63.2
Had Intercepted	19	17
Punts/Average	88/42.7	68/42.5
Net Punting Avg.	37.3	34.4
Penalties/Yards	94/803	102/906
Fumbles/Ball Lost	29/7	19/11
Touchdowns	36	46
Rushing	15	20
Passing	13	24
Returns	8	2

BY PERIODS		1	2		3 4	1 0	<u>т                                     </u>	PTS
Titans		52	87	8	1 98	3	6	324
Opponents		84	116	8	5 115	5	0	400
SCORING	TD	RU	PA	RT	PAT	FG	S	TP
Bironas	0	0	0	0	32/32	22/28	0	98
Henry	7	7	0	0	0/0	0/0	0	44
Young	7	7	0	0	0/0	0/0	0	44
A.Jones	4	0	0	4	0/0	0/0	0	24
B.Jones	4	0	4	0	0/0	0/0	0	24
Bennett	3	0	3	0	0/0	0/0	0	20
Scaife	3	1	2	0	0/0	0/0	0	18
Troupe	2	0	2	0	0/0	0/0	0	12
Wade	2	0	2	0	0/0	0/0	0	12
T.Brown	1	0	0	1	0/0	0/0	0	6
Bulluck	1	0	0	1	0/0	0/0	0	6
Hope	1	0	0	1	0/0	0/0	0	6
Finnegan	1	0	0	1	0/0	0/0	0	6
Titans	36	15	13	8	32/32	22/28	2	324
Opponents	46	20	24	2	41/44	27/33	0	400

2-point conversions: Bennett, Henry, Young, Titans 3-3, Opponents 1-2

RUSHING	No	Yds	Avg	Lg	TD
Henry	270	1211	4.5	70t	7
Young	83	552	6.7	39t	7
White	61	244	4.0	26	0
C.Brown	41	156	3.8	21	0
Hall	7	21	3.0	11	0
Scaife	1	13	13.0	13t	1
A.Jones	2	8	4.0	7	0
Roby	1	3	3.0	3	0

PASSING	Att	Cmp	Pct	Yards	Yds/Att	TD	Int	Lg	Sk/Yds	Rating
Young	357	184	51.5	2199	6.2	12	13	53	25/129	66.7
Collins	90	42	46.7	549	6.1	1	6	36	4/23	42.3
Titans	447	226	50.6	2748	6.1	13	19	53	29/152	61.8
Opponents	530	335	63.2	3750	7.1	24	17	68t	26/148	86.0

M (8-8 KEG	iUL	AR SI	EAS	ON, 0-	U PLA	AYOFF:	S) • 2N
D. James			1	3	0.0	3	0
B.Jones Givens			1	3	3.0	3	0
Nickey			1	0	0.0	0	0
Titans			469	2214	4.7	70t	15
Opponents			506	2313	4.6	73	20
RECEIVING			No	Yds	Avg	Lg	TD
Bennett			46	737	16.0	39	3
Wade			33	461	14.0	25	2
Scaife			29	370	12.8	34	2
B.Jones			27	384	14.2	53	4
Henry Hall			18 15	78 138	4.3 9.2	12 28	0 0
White			14	60	4.3	13	0
Troupe			13	150	11.5	32	2
R.Williams			8	121	15.1	20	0
Givens			8	104	13.0	27	Ō
Hartsock			6	68	11.3	23	0
A.Jones			2	31	15.5	17	0
Roby			2	28	14.0	21	0
Cramer			2	8	4.0	6	0
C.Brown			2	4	2.0	4	0
Wallace			1	6	6.0	6	0
Titans			226	2748	12.2	53	13
Opponents			335	3750	11.2	68t	24
INTERCEPTION	ONS		No	Yds	Avg	Lg	TD
Hope			5	105	21.0	61t	1
A.Jones			4	130	32.5	83t	1
Thompson			3	14	4.7	11	0
Hill			2	20	10.0	11	0
Sirmon			1	13	13.0	13	0
Bulluck			1	0	0.0	0	0
Tulloch			1	0	0.0	0	0
Titans			17	282	16.6	83t	2
Opponents			19	250	13.2	55t	2
PUNTING	No	Yds	Avg	g Net	тв	In L	а В
Hentrich	88	3760	42.			32 7	
Titans	88	3760	42.		10	32 7	
Opponents	68	2888	42.	5 34.4	4	18 6	1 1
DUNT DET		NI.		V.I.		1	TD
A.Jones	(NS	<b>No</b> 34	FC 3	<b>Yds</b> 440	Avg 12.9	Lg 90t	<u>TD</u> 3
Wade		3	3	27	9.0	18	0
Titans		37	6	467	12.6	90t	3
Opponents		33	24	278	8.4	39	0
-ppoliting		-		270	5.7	33	Ū
KICKOFF RE	TURI	NS	No	Yds	Avg	Lg	TD
Wade			50	1194	23.9	48	0
A.Jones			20	521	26.1	70	0
Scaife			4	64	16.0	18	0
Cramer			3	37	12.3	21	0
White			1	14	14.0	14	0
Hartsock			1	5	5.0	5	0
Titans			79	1835	23.2	70	0
Opponents			58	1263	21.8	52	0
FIELD GOAL	s		1-19	20-29	30-39	40-49	50+
Bironas	_		0-0	10-11	7-7	4-49	1-2
Titans			0-0	10-11	7-7	4-8	1-2
Opponents			1-1	10-11	6-10	10-10	0-1
				-			-

Bironas/Titans: () () (51N, 22G) (33G, 39G) (22G, 47G) (32G, 26G, 30G) () () (21G, 41N, 43B) (36G) (48N, 49G) (25G, 60G) (41G, 33G) (44N, 27G) (42G, 20G, 30G) (25G, 23N, 27G, 27G) Opponents: (18G, 34N, 30N) (28G, 31G, 35G, 44G) (40G, 30N, 39G) (26N, 43G) () () (27G) (47G, 21G, 39G) (27G, 40G) (42G, 38G) () (53N,20G) (49G, 46G) (43G) (21G, 36G, 45G, 21G, 24G) (28G, 26G, 33N)

#### SACKS

Vanden Bosch 6.5, LaBoy 3.5, Starks 3.0, Bulluck 2.5, Haynesworth 2.0, Finnegan 2.0, T.Brown 1.5, Mahelona 1.0, A.Jones 1.0, Bockwoldt 1.0, Odom 0.5, Smith 0.5, Sirmon 0.5, Tulloch 0.5 Titans 26.0, Opponents 29.0

#### TACKLES (Solo-Assists-Total)

Bulluck 107-54-161, Hope 99-29-128, Thornton 93-29-122, Vanden Bosch 67-51-118, Sirmon 67-38-105, Thompson 58-19-77, Smith 43-33-76, P.Jones 54-13-67, Hill 41-18-59, Haynesworth 34-25-59, Finnegan 47-10-57, LaBoy 31-26-57, Starks 36-20-56, T. Brown 33-18-51, Tulloch 23-14-37, Conover 12-9-21, Mahelona 12-9-21, Fuller 11-4-15, Odom 9-6-15, Bockwoldt 4-3-7, Scott 2-3-5, Woolfolk 4-0-4, Savage 2-2-4, Amato 2-1-3,

Reynolds 2-0-2, Lowry 0-1-1 Team Totals: 893-435-1328

#### **USUAL STARTING LINEUP**

#### **OFFENSE** Brandon Jones (81)

Michael Roos (71) LT Jacob Bell (60) C RG Kevin Mawae (68) Benji Olson (75) RT David Stewart (76) ΤE Bo Scaife (80) Drew Bennett (83) Ahmard Hall (45) WR FB QB Vince Young (10) RB Travis Henry (20)

#### DEFENSE

WR

Kyle Vanden Bosch (93) IT Robaire Smith (98) Albert Haynesworth (92) RT RE Travis LaBoy (91) LLB David Thornton (50) MLB Peter Sirmon (59) Keith Bulluck (53) RLB Reynaldo Hill (21) LCB RCB Pacman Jones (32) Chris Hope (24) Lamont Thompson (28) SS FS

#### **SPECIALISTS**

Rob Bironas (2) Craig Hentrich (15)

# Pro Bowl

All-Pro

GM: Floyd Reese; Head Coach: Jeff Fisher Asst. Coaches: Norm Chow (off. coord.), Jim Schwartz (def. coord.), Dave McGinnis (Asst. head coach/LB), Sherman Smith (Asst. head coach/RB), Matt Burke (def. asst.), Chuck Cecil (S/nickel), Marty Galbraith (ST asst.), Craig Johnson (QB), Alan Lowry (ST), Mike Munchak (OL), Ray Sherman (WR), Jim Washburn (DL), Steve Watterson (strength & rehab.), Everett Withers (DB), John Zernhelt

#### AMERICAN FOOTBALL CONFERENCE STANDINGS

AFC EAST	w		т	PCT.
New England	12	4	0	.750
* N.Y. Jets	10	6	0	.625
Buffalo	7	9	0	.438
Miami	6	10	0	.375
AFC NORTH	w	I	Ť	Pct.
Baltimore	13	3	0	.812
Cincinnati	8	8	0	.500
Pittsburgh	8	8	0	.500
Cleveland	4	12	0	.250
AFC SOUTH	w	1	Ť	PCT.
Indianapolis	12	4	0	.750
Tennessee	8	8	Õ	.500
Jacksonville	8	8	0	.500
Houston	6	10	0	.375
AFC WEST	w	i	Ť	PCT.
San Diego	14	2	0	.875
* Kansas City	9	7	0	.562
Denver	9	7	0	.562
Oakland	2	14	0	.125

#### NATIONAL FOOTBALL CONFERENCE STANDINGS

NFC EAST	VV	L	- 1	PCI.
Philadelphia	10	6	0	.625
* Dallas	9	7	0	.562
<ul> <li>N.Y. Giants</li> </ul>	8	8	0	.500
Washington	5	11	0	.312
NFC NORTH	W	L	Т	Pct.
Chicago	13	3	0	.812
Green Bay	8	8	0	.500
Minnesota	6	10	0	.375
Detroit	3	13	0	.188
NFC SOUTH	W	L	Т	PCT.
New Orleans	10	6	0	.625
Carolina	8	8	0	.500
Atlanta	7	9	0	.438
Tampa Bay	4	12	0	.250
NFC WEST	W	L	Т	PCT.
Seattle	9	7	0	.562
St. Louis	8	8	0	.500
San Francisco	7	9	0	.438
Arizona	5	11	0	.312

\* Wild Card for Playoffs

NEC EAST

### 2005 SEASON (4-12 REGULAR SEASON, 0-0 PLAYOFFS) • 3RD PLACE AFC SOUTH

DATE	OPPONENT	SCORE	W/L	ATT
Sep. 11	at Pittsburgh	7-34	L	62,931
Sep. 18	BALTIMORE	25-10	W	69,149
Sep. 25	at St. Louis	27-31	L	65,835
Oct. 2	INDIANAPOLIS	10-31	L	69,149
Oct. 9	at Houston	34-20	W	70,430
Oct. 16	CINCINNATI	23-31	L	69,149
Oct. 23	at Arizona	10-20	L	39,482
Oct. 30	OAKLAND	25-34	L	69,149
Nov. 6	at Cleveland	14-20	L	72,594
Nov. 13	BYE			
Nov. 20	JACKSONVILLE	28-31	L	69,149
Nov. 27	SAN FRANCISCO	33-22	W	69,149
Dec. 4	at Indianapolis	3-35	L	57,228
Dec. 11	HOUSTON	13-10	W	69,149
Dec. 18	SEATTLE	24-28	L	69,149
Dec. 24	at Miami	10-24	L	72,001
Jan. 1	at Jacksonville	13-40	L	65,485
* Overtime				
			_	

	TITANS	OPP
Total First Downs	279	294
Rushing	72	89
Passing	191	180
Penalty	16	25
3rd Down: Made/Att	75/218	71/200
3rd Down Pct.	34.4	35.5
4th Down: Made/Att	9/31	7/11
4th Down Pct.	29.0	63.6
Possession Avg.	31:13	28:47
Total Net Yards	5122	5110
Avg. Per Game	320.1	319.4
Total Plays	1022	960
Avg. Per Play	5.0	5.3
Net Yards Rushing	1525	1894
Avg. Per Game	95.3	118.4
Total Rushes	397	449
Avg. Per Play	3.8	4.2
Net Yards Passing	3597	3216
Avg. Per Game	224.8	201.0
Sacked/Yards Lost	31/200	41/246
Gross Yards	3797	3462
Att./Comp.	594/358	470/296
Completion Pct.	60.3	63.0
Had Intercepted	14	9
Punts/Average	78/43.2	85/44.1
Net Punting Avg.	78/37.8	85/37.5
Penalties/Yards	125/1002	95/718
Fumbles/Ball Lost	27/12	20/11
Touchdowns	33	51
Rushing	8	12
Passing	20	33
Returns	5	6

<b>BY PERIODS</b>		1	2		3	4 0	т	PTS
Titans		50	88	8	3 7	8	0	299
Opponents		79	132	10	8 10	2	0	421
SCORING	TD	RU	PA	RT	PAT	FG	S	TP
Bironas	0	0	0	0	30/32	23/29	0	99
Brown	7	5	2	0			0	42
Bennett	4	0	4	0			0	24
Troupe	4	0	4	0			0	24
B. Jones	2	0	2	0			0	12
Kinney	2	0	2	0			0	12
Odom	2	0	0	2			0	12
Payton	2	2	0	0			0	12
Scaife	2	0	2	0			0	12
R. Williams	2	0	2	0			0	12
Fleming	1	0	1	0			0	6
Hill	1	0	0	1			0	6
P. Jones	1	0	0	1			0	6
Kassell	1	0	0	1			0	6
McNair	1	1	0	0			0	6
Roby	1	0	1	0			0	6
Wade LG	1	0	0	1			0	6
Reynolds	0	0	0	0			1	2
Titans	33	8	20	5	30/32	23/29	1	299
Opponents	51	12	33	6	48/49	21/27	Ó	421

#### 2-point conversions: Titans 0-1, Opponents 2-2

RUSHING	No	Yds	Avg	Lg	TD
Brown	224	851	3.8	38t	5
Henry	88	335	3.8	29	0
McNair	32	139	4.3	19	1
Payton	33	105	3.2	15	2
Mauck	7	39	5.6	12	0
Nash	6	32	5.3	8	0

PASSING	Att	Cmp	Pct	Yards	Yds/Att	TD	Int	Lg	Sk/Yds	Rating
McNair	476	292	61.3	3161	6.64	16	11	57	20/134	82.4
Volek	88	50	56.8	474	5.39	4	2	55t	9/45	77.6
Mauck	27	15	55.6	136	5.04	0	1	17	1/8	53.9
Hentrich	2	1	50.0	26	13.0	0	0	26	0/0	95.8
Bennett	1	0	0.0	0	0.0	0	0	0	0/0	39.6
P. Jones	0	0		0		0	0		1/13	
Titans	594	358	60.3	3797	6.39	20	14	57	31/200	80.3
Opponents	470	296	63.0	3462	7.37	33	9	63t	41/246	100.7

Roby	2	16	8.0	11	0
Bennett	1	3	3.0	3	0
Volek	1	3	3.0	3	0
B. Jones	1	1	1.0	1	0
Wade LG	1	1	1.0	1	0
Wade TM	1	1	1.0	1	0
Hentrich	1	0	0.0	0	0
Titans	397	1525	3.8	38t	8
Opponents	449	1894	4.2	52	12
RECEIVING	No	Yds	Avg	Lg	TD
Bennett	58	738	12.7	55t	4
Kinney	55	543	9.9	27	2
Troupe	55	530	9.6	35	4
Scaife	37	273	7.4	19	2
Brown	25	327	13.1	57	2
B. Jones	23	299	13.0	38t	2
Calico	22	191	8.7	18	0
R. Williams	21	299	14.2	50t	2
Roby	21	289	13.8	32	1
Wade LG	14	120	8.6	17	0
Wade TM	4	40	10.0	15	0
Henry	13	117	9.0	42	0
Fleming	10	69	6.9	18	1
Payton	6	30	5.0	9	0

Calico	22	191	8.7	18	0
R. Williams	21	299	14.2	50t	2
Roby	21	289	13.8	32	1
Wade LG	14	120	8.6	17	0
Wade TM	4	40	10.0	15	0
Henry	13	117	9.0	42	0
Fleming	10	69	6.9	18	1
Payton	6	30	5.0	9	0
Nash	3	14	4.7	7	0
Guenther	2	13	6.5	8	0
Nickey	1	26	26.0	26	0
Small	1	6	6.0	6	0
Roos	1	-7	-7.0	-7	0
Titans	358	3797	10.6	57	20
Opponents	296	3462	11.7	63t	33
INTERCEPTIONS	No	Yds	Avg	Lg	TD
Hill	3	88	29.3	52t	1
Bulluck	2	16	8.0	16	0
Kassell	1	21	21.0	21t	1
Woolfolk	1	3	3.0	3	0

T. Williams			1	1	1.0		1	0
Thompson			1	0	0.0		0	0
Titans			9	129	14.3	52	2t	2
Opponents			14	293	20.9	85	5t	4
PUNTING	No	Yds	Avg	Net	ТВ	In	Lg	В
PUNTING Hentrich	<b>No</b> 78	<b>Yds</b> 3371	<b>Avg</b> 43.2	Net 37.8	<b>TB</b>	<u>In</u>	<b>Lg</b> 59	<b>B</b>
								_

<b>PUNT RETURNS</b>	No	FC	Yds	Avg	Lg	TD
Wade LG	33	9	317	9.6	73t	1
P. Jones	29	8	272	9.4	52t	1
Thurman TM	9	5	31	3.4	11	0
B. Jones	5	0	75	15.0	32	0
Thompson	1	0	31	31.0	31	0
Ta. Williams	1	0	9	9.0	9	0
Titans	45	13	418	9.3	52t	1
Opponents	32	20	144	4.5	15	0
KICKOFF RETUR	NS	No	Yds	Avg	Lg	TD
P. Jones		43	1127	26.2	85	0

P. Jones	43	1127	26.2	85	0
Roby	22	495	22.5	59	0
Payton	2	24	12.0	24	0
Thurman TM	2	42	21.0	25	0
Fleming	1	9	9.0	9	0
Titans	70	1697	24.2	85	0
Opponents	57	1290	22.6	50	0
FIELD GOALS	1-19	20-29	30-39	40-49	50+
Bironas	0/0	10/10	6/7	5/7	2/5

Opponents	1/1	6/6	9/14	5/5	0/1
<b>Bironas/Titans:</b> (47N) (39 (52G, 58N, 49G) (24G, 29 ( ) (35G, 41G, 21G, 22G)	G, 47G)	(53G)	(39G, 240	G) (50N)	) ´

10/10

6/7

(24G) () **Opponents:** (44G, 27G) (30G) (46G) (20G) (32G, 38G, 43G, 47G) (52N, 21G) (33G, 24G) (22G, 32G) (37G, 19G, 39N) (31G) (34N) ( ) (30G, 37B, 31N) (36B) (25G) (46G, 38G)

Titans

Vanden Bosch 12.5, LaBoy 6.5, Bulluck 5, Long 3.5, Haynesworth 3, Starks 3, Sirmon 2.5, Odom 2, Schobel 1, Thompson 1,

Clauss 0.5, Waddell 0.5 Titans 41, Opponents 31

TACKLES (Solo-Assists-Total)
Bulluck 106-44-150, Vanden Bosch 55-45-100, Sirmon 56-33-89, Kassell 56-33-89, Haynesworth 52-33-85, T. Williams 65-

18-83, Thompson 63-15-78, Starks 40-38-78, LaBoy 36-28-64,
P. Jones 43-10-53, Woolfolk 42-10-52, Odom 28-22-50, Long
30-19-49, Hill 40-6-46, Clauss 13-17-30, Boiman 13-15-28,
Waddell 13-4-17, Reynolds 9-5-14, Schobel 7-4-11, Beckham
9-1-10, Sandy 1-1-2, Spencer 1-0-1, Nickey 1-0-1, Gardner
0-0-0 Fuller 0-0-0

Team Totals: 779-401-1180

#### **USUAL STARTING LINEUP**

OFFENS	SE .
WR	Drew Bennett (
LT	Brad Hopkins (

LG Zach Piller (69) Justin Hartwig (77) Benji Olson (75) С RG Michael Roos (71) Erron Kinney (88) RT TE Brandon Jones (81)

WR Troy Fleming (44)/Ben Troupe (84)
Steve McNair (9) FB/TE QB

Chris Brown (29)

#### DEFENSE

#### Kyle Vanden Bosch (93)

LE Randy Starks (90) Albert Haynesworth (92) LT RT RE Antwan Odom (98) Peter Sirmon (59) Brad Kassell (55) LLB MLB RLB Keith Bulluck (53) LCB Reynaldo Hill (21) RCB Pacman Jones (32) SS FS Tank Williams (25) Lamont Thompson (28)

#### **SPECIALISTS**

Rob Bironas (2) Craig Hentrich (15)

### Pro Bowl

All-Pro

GM: Floyd Reese; Head Coach: Jeff Fisher Asst. Coaches: Norm Chow (off. coord.), Jim Schwartz (def. coord.), George Henshaw (asst. head coach/ off.), Dave McGinnis (LB), Chuck Cecil (S/nickel), Marty Galbraith (ST asst.), Ned James (off. asst.), Craig Johnson (QB), Alan Lowry (ST), Mike Munchak (OL), Ray Sherman (WR), Sherman Smith (RB), Jim Washburn (DL), Steve Watterson (strength and conditioning), Everett Withers (DB)

AMERICAN FOOTBALL CONFERENCE STANDINGS

AMERICAN FOOTBALL CONFERENCE STANDINGS						
AFC EAST	W	L	Т	PCT.		
New England	10	6	0	.625		
Miami	9	7	0	.562		
Buffalo	5	11	0	.312		
N.Y. Jets	4	12	0	.250		
AFC NORTH	W	L	Т	Pct.		
Cincinnati	11	5	0	.688		
<ul> <li>Pittsburgh</li> </ul>	11	5	0	.688		
Baltimore	6	10	0	.375		
Cleveland	6	10	0	.375		
AFC SOUTH	W	L	Т	PCT.		
Indianapolis	14	2	0	.875		
<ul> <li>Jacksonville</li> </ul>	12	4	0	.750		
Tennessee	4	12	0	.250		
Houston	2	14	0	.125		
AFC WEST	W	L	Т	PCT.		
Denver	13	3	0	.812		
Kansas City	10	6	0	.625		
San Diego	9	7	0	.562		
Oakland	4	12	0	.250		
NATIONAL FOOTBALL CONFERENCE STANDINGS						
NFC EAST	W	L	Т	PCT.		
N.Y. Giants	11	5	0	.688		
<ul> <li>* Washington</li> </ul>	10	6	0	.625		
Dallas	9	7	0	.562		
Philadelphia	6	10	0	.375		
NFC NORTH	W	L	Т	Pct.		
Chicago	11	5	0	.688		
Minnesota	9	7	0	.562		
Detroit	5	11	0	.312		
Green Bay	4	12	0	.250		
NFC SOUTH	W	L	Т	PCT.		

11

8

13

6

8

13

10

0

0

0

0

.688

.688

500

.188

.812

.375

.312

.250

San Francisco \* Wild Card for Playoffs

Tampa Bay

New Orleans

Carolina

St. Louis

Arizona

Atlanta

NFC WEST Seattle

# 2004 SEASON (5-11 REGULAR SEASON, 0-0 PLAYOFFS) • 4TH PLACE AFC SOUTH

-2 -1.0

Johnson

DATE	OPPONENT	SCORE	W/L	ATT
Sep. 11	at Miami	17-7	W	69,987
Sep.19	INDIANAPOLIS	17-31	L	68,932
Sep. 26	JACKSONVILLE	12-15	L	68,932
Oct. 3	at San Diego	17-38	L	54,006
Oct. 11	at Green Bay	48-27	W	70,420
Oct. 17	HOUSTON	10-20	L	68,932
Oct. 24	at Minnesota	3-20	L	64,108
Oct. 31	CINCINNATI	27-20	W	68,932
Nov. 7	BYE			
Nov. 14	CHICAGO	17-19*	L	68,932
Nov. 21	at Jacksonville	18-15	W	69,703
Nov. 28	at Houston	21-31	L	70,721
Dec. 5	at Indianapolis	24-51	L	57,278
Dec. 13	KANSAS CITY	38-49	L	68,932
Dec. 19	at Oakland	35-40	L	44,299
Dec. 25	DENVER	16-37	L	68,809
Jan. 2 * Overtime	DETROIT	24-19	W	68,809

	TITANS	OPP
Total First Downs	308	318
Rushing	85	99
Passing	200	189
Penalty	23	30
3rd Down: Made/Att	74/217	62/186
3rd Down Pct.	34.1	33.3
4th Down: Made/Att	12/27	9/12
4th Down Pct.	44.4	75.0
Possession Avg.	31:40	28:20
Total Net Yards	5487	5724
Avg. Per Game	342.9	357.8
Total Plays	1053	977
Avg. Per Play	5.2	5.9
Net Yards Rushing	1871	1917
Avg. Per Game	116.9	119.8
Total Rushes	420	421
Avg. Per Play	4.5	4.6
Net Yards Passing	3616	3807
Avg. Per Game	226.0	237.9
Sacked/Yards Lost	44/317	32/220
Gross Yards	3933	4027
Att./Comp.	589/356	524/333
Completion Pct.	60.4	63.5
Had Intercepted	19	18
Punts/Average	79/42.9	74/43.6
Net Punting Avg.	79/38.2	74/38.8
Penalties/Yards	110/923	95/774
Fumbles/Ball Lost	33/12	22/12
Touchdowns	41	52
Rushing	12	18
Passing	27	29
Returns	2	5

BY PERIODS Titans Opponents		1 106 76	111 117		3 9 7 9 14		)	9TS 344 439
SCORING	TD	RU	PA	RT	PAT	FG	s	TP
Anderson	0	0	0	0	37/37	17/22	0	88
Bennett	11	0	11	0			0	66
Mason	7	0	7	0			0	42
Brown	6	6	0	0			0	36
A. Smith	4	4	0	0			0	24
Kinney	3	0	3	0			0	18
Fleming	2	0	2	0			0	12
Meier	2	0	2	0			0	12
McNair	1	1	0	0			0	8
Berlin	1	0	1	0			0	6
Bulluck	1	0	0	1			0	6
Thompson	1	0	0	1			0	6
Troupe	1	0	1	0			0	6
Volek	1	1	0	0			0	6
Elling TM	0	0	0	0	2/2	1/2	0	5
Hentrich	0	0	0	0	0/0	1/3	0	3
Titans Opponents	41 52	12 18	27 29	2 5	39/39 50/50	19/27 23/28	0 3	344 439

2-point conversions: McNair, Titans 1-2, Opponents 1-2

RUSHING	No	Yds	Avg	Lg	TD
Brown	220	1067	4.9	52	6
A. Smith	137	509	3.7	43	4
McNair	23	128	5.6	23	1
Holcombe	17	62	3.6	20	0
Volek	11	50	4.5	14	1
Fleming	7	40	5.7	13	0
Bennett	1	12	12.0	12	0
Hentrich	1	8	8.0	8	0

Mason			1	-3	-3.0	-3	0	)
Titans			420	1871	4.5	52	12	
Opponents			421	1917	4.6	55	18	,
DECEMBIC			Na	Vala	A		TD	
RECEIVING Mason			<b>No</b> 96	<b>Yds</b> 1168	Avg 12.2	<b>Lg</b> 37t	<u>UI</u>	_
Bennett			80	1247	15.6	48t	11	
Troupe			33	329	10.0	33	1	
Kinney			25	193	7.7	21	3	
Meier			25	127	5.1	29	2	
A. Smith			22	169	7.7	31	0	
Berlin			20	278	13.9	31	1	
Brown			20	147	7.4	21	0	
Fleming			19	164	8.6	37	2	
Holcombe			11	60	5.5	9	0	1
McAddley			2	38	19.0	36	0	)
Calico			2	13	6.5	9	0	)
Volek			11	0	0.0	0	0	
Titans			356	3933	11.0	48t	27	
Opponents			333	4027	12.1	62	29	1
INTERCEPTION	าพร		No	Yds	Avg	Lg	TD	
Dyson	JIVO		6	135	22.5	44	0	_
Thompson			4	77	19.3	37t	1	
Bulluck			2	25	12.5	25	Ö	
Woolfolk			1	25	25.0	25	0	
Tank Williams			1	13	13.0	13	0	
McGarrahan			1	11	11.0	11	0	
Rolle			1	0	0.0	0	0	
Waddell			1	0	0.0	0	0	
Gardner			1	-1	-1.0	-1	0	1
Titans			18	285	15.8	44	1	_
Opponents			40	306	404	51t	2	
Opponents			19	300	16.1	311		
	N.	V-I-						!
PUNTING	No	Yds	Avg	Net	тв	In	Lg B	-
PUNTING Hentrich	73	3117	<b>Avg</b> 42.7	Net 38.0	* <b>TB</b> 8	In 20	<b>Lg B</b> 64 0	-
PUNTING Hentrich Elling TM	73 6	3117 272	Avg 42.7 45.3	Net 38.0 40.2	** <b>TB</b> 8 1	In 20 1	<b>Lg B</b> 64 0 58 0	-
PUNTING Hentrich Elling TM Titans	73	3117 272 <b>3389</b>	42.7 45.3 <b>42.9</b>	Net 38.0 40.2 38.2	* TB 8 1 9	20 1 21	Lg B 64 0 58 0 64 0	-
PUNTING Hentrich Elling TM	73 6 <b>79</b>	3117 272	Avg 42.7 45.3	Net 38.0 340.2 38.2 38.8	* TB 8 1 9	In 20 1	<b>Lg B</b> 64 0 58 0	-
PUNTING Hentrich Elling TM Titans Opponents PUNT RETUR	73 6 <b>79</b> <b>74</b>	3117 272 3389 3223	42.7 45.3 42.9 43.6	Net 38.0 40.2 38.2 38.8 Yds	8 1 9 9 Avg	20 1 21 24	Lg B 64 0 58 0 64 0 66 0	_
PUNTING Hentrich Elling TM Titans Opponents PUNT RETUR	73 6 <b>79</b> <b>74</b>	3117 272 3389 3223 No 24	42.7 45.3 42.9 43.6 FC	Net 7 38.0 8 40.2 9 38.2 38.8 Yds 93	8 1 9 9 Avg 3.9	20 1 21 24 Lg	Lg B 64 0 58 0 64 0 66 0	
PUNTING Hentrich Elling TM Titans Opponents PUNT RETUR Mason Waddell	73 6 <b>79</b> <b>74</b>	3117 272 3389 3223 No 24 9	Avg 42.7 45.3 42.9 43.6 FC	Net 7 38.0 8 40.2 9 38.2 93 54	8 1 9 9 9 Avg 3.9 6.0	20 1 21 24 Lg 13 18	Lg B 64 0 58 0 64 0 66 0	- -
PUNTING Hentrich Elling TM Titans Opponents PUNT RETUR Mason Waddell Berlin	73 6 <b>79</b> <b>74</b>	3117 272 3389 3223 No 24 9 7	Avg 42.7 45.3 42.9 43.6 FC 12 3 1	Net 7 38.0 3 40.2 3 38.2 3 38.8 Yds 93 54 26	8 1 9 9 9 Avg 3.9 6.0 3.7	20 1 21 24 Lg 13 18 13	Lg B 64 0 58 0 64 0 66 0	
PUNTING Hentrich Elling TM Titans Opponents PUNT RETUR Mason Waddell Berlin Titans	73 6 <b>79</b> <b>74</b>	3117 272 3389 3223 No 24 9 7	42.7 45.3 42.9 43.6 FC 12 3 1	Net 7 38.0 3 40.2 38.2 38.8 Yds 93 54 26 173	8 1 9 9 9 Avg 3.9 6.0 3.7 4.3	20 1 21 24 Lg 13 18 13	Lg B 64 0 58 0 64 0 66 0 TD 0 0	
PUNTING Hentrich Elling TM Titans Opponents PUNT RETUR Mason Waddell Berlin	73 6 <b>79</b> <b>74</b>	3117 272 3389 3223 No 24 9 7	Avg 42.7 45.3 42.9 43.6 FC 12 3 1	Net 7 38.0 3 40.2 3 38.2 3 38.8 Yds 93 54 26	8 1 9 9 9 Avg 3.9 6.0 3.7	20 1 21 24 Lg 13 18 13	Lg B 64 0 58 0 64 0 66 0	
PUNTING Hentrich Elling TM Titans Opponents  PUNT RETUR Mason Waddell Berlin Titans Opponents	73 6 <b>79</b> 74	3117 272 3389 3223 No 24 9 7 40 31	42.7 45.3 42.9 43.6 FC 12 3 1 16 26	Net 7 38.0 3 40.2 3 38.8 38.8   Yds 93 54 26 173 195	8 1 9 9 4 4 3 6 . 3 6 . 3	20 1 21 24 Lg 13 18 13 20 75t	Lg B 64 0 58 0 64 0 66 0 TD 0 0 0	
PUNTING Hentrich Elling TM Titans Opponents PUNT RETUR Mason Waddell Berlin Titans Opponents KICKOFF RE	73 6 <b>79</b> 74	3117 272 3389 3223 No 24 9 7 40 31	42.7 45.3 42.9 43.6 FC 12 3 1	Net 7 38.0 3 40.2 38.2 38.8 Yds 93 54 26 173	8 1 9 9 4 4 3 6 . 3 6 . 3 Avg	20 1 21 24 Lg 13 18 13	Lg B 64 0 58 0 64 0 66 0 TD 0 0 0	<u>                                  </u>
PUNTING Hentrich Elling TM Titans Opponents PUNT RETUR Mason Waaddell Berlin Titans Opponents KICKOFF RE McAddley	73 6 <b>79</b> 74	3117 272 3389 3223 No 24 9 7 40 31	42.7 45.3 42.9 43.6 FC 12 3 1 16 26	Net 38.0 3 40.2 3 38.2 3 38.8 93 54 26 173 195 Yds 849	8 1 9 9 4 Avg 3.9 6.0 3.7 4.3 6.3 Avg 22.3	Lg 20 1 21 24 Lg 13 18 13 20 75t Lg	Lg B 64 0 58 0 64 0 66 0 TD 0 0 0 1 1	
PUNTING Hentrich Elling TM Titans Opponents PUNT RETUR Mason Waddell Berlin Titans Opponents KICKOFF RE	73 6 <b>79</b> 74	3117 272 3389 3223 No 24 9 7 40 31	Avg 42.7 45.3 42.9 43.6 FC 12 3 1 16 26 No 38	Net 38.0 3 40.2 3 38.2 3 38.8 Yds 93 54 26 173 195 Yds 849 316	8 1 9 9 4vg 3.9 6.0 3.7 4.3 6.3 4vg 22.3 17.6	20 1 21 24 13 18 13 20 75t	Lg B 64 0 58 0 64 0 66 0 TD 0 0 0	
PUNTING Hentrich Elling TM Titans Opponents Mason Waddell Berlin Titans Opponents KICKOFF RE MAAddley Fleming	73 6 <b>79</b> 74	3117 272 3389 3223 No 24 9 7 40 31	Avg 42.7 45.3 42.9 43.6 FC 12 3 1 16 26 No 38 18	Net 38.0 3 40.2 3 38.2 3 38.8 93 54 26 173 195 Yds 849	8 1 9 9 4 Avg 3.9 6.0 3.7 4.3 6.3 Avg 22.3	Lg 20 1 21 24 Lg 13 18 13 20 75t Lg 45	Lg B 64 0 58 0 64 0 66 0 TD 0 0 0 1 1	
PUNTING Hentrich Elling TM Titans Opponents  PUNT RETUR Mason Waddell Berlin Titans Opponents  KICKOFF RE McAddley Fleming Waddell	73 6 <b>79</b> 74	3117 272 3389 3223 No 24 9 7 40 31	Avg 42.7 45.3 42.9 43.6 FC 12 3 1 16 26 No 38 18 17	7 38.0 7 38.0 9 38.2 9 38.8 93 54 26 173 195 Yds 849 316 342	8 1 9 9 4vg 3.9 6.0 3.7 4.3 6.3 4vg 22.3 17.6 20.1	Lg 20 1 21 24 Lg 13 18 13 20 75t Lg 45 30 33	Lg B 64 0 58 0 64 0 66 0 TD 0 0 0 1 1	
PUNTING Hentrich Elling TM Titans Opponents Mason Waddell Berlin Titans Opponents KICKOFF RE McAddley Fleming Waddell Holcombe Bennett	73 6 <b>79</b> 74	3117 272 3389 3223 No 24 9 7 40 31	Avg 42.7 45.3 42.9 43.6 FC 12 3 1 16 26 No 38 18 17 3	7 38.0 3 40.2 3 38.8 93 54 26 173 195 Yds 849 316 342 26	8 1 9 9 4 Avg 3.9 6.0 3.7 4.3 6.3 17.6 20.1 8.7	Lg 21 24 Lg 13 18 13 20 75t Lg 45 30 33 14	Lg B 64 0 58 0 64 0 0 0 0 0 1 TD 0 0 0 0 0 0	
PUNTING Hentrich Elling TM Titans Opponents  PUNT RETUR Mason Waddell Berlin Titans Opponents  KICKOFF RE McAddley Fleming Waddell Holcombe	73 6 <b>79</b> 74	3117 272 3389 3223 No 24 9 7 40 31	Avg 42.7 45.3 42.9 43.6 FC 12 3 1 16 26 No 38 18 17 3 1	Net 7 38.0 38.0 38.2 38.8 93 54 26 173 195 Yds 849 316 342 26 -8	8 1 9 9 3.9 6.0 3.7 4.3 6.3 4xg 22.3 17.6 20.1 8.7 -8.0	ln 20 1 21 24 13 18 13 20 75t Lg 45 30 33 14 -8	Lg B 64 0 58 0 66 0 TD 0 0 0 0 1 1	
PUNTING Hentrich Elling TM Titans Opponents  PUNT RETUR Mason Waddell Berlin Titans Opponents  KICKOFF RE McAddley Fleming Waddell Holcombe Bennett Kinney	73 6 <b>79</b> 74	3117 272 3389 3223 No 24 9 7 40 31	Avg 42.7 45.3 42.9 43.6 FC 12 3 1 16 26 No 38 18 17 3 1	Net     38.0     38.0     38.2     38.8     Yds     93     54     26     173     195     Yds     849     316     342     26     -8     21	8 9 9 6.0 3.7 4.3 6.3 22.3 17.6 20.1 8.7 -8.0 21.0	Lg 21 24 Lg 13 13 18 13 20 75t Lg 45 30 33 14 -8 21	Lg B 64 0 58 0 64 0 0 0 0 0 1 1 TD	
PUNTING Hentrich Elling TM Titans Opponents  PUNT RETUR Mason Waddell Berlin Titans Opponents  KICKOFF RE McAddley Fleming Waddell Holcombe Bennett Kinney Schobel	73 6 <b>79</b> 74	3117 272 3389 3223 No 24 9 7 40 31	Avg 42.7 45.3 42.9 43.6 FC 12 3 1 16 26 No 38 18 17 3 1 1	Netr 38.0 38.2 38.8 93 54 26 173 195 Yds 849 316 342 26 -8 12 11 12	7B 8 1 9 9 6.0 3.7 4.3 6.3 22.3 17.6 20.1 8.7 -8.0 21.0 12.0	In 20 1 21 24 Lg 13 18 18 13 20 75t Lg 45 30 33 14 -8 21 12	Lg B 64 0 58 0 64 0 0 0 0 0 1 1 TD 0 0 0 0 0 0 0 0 0 0 0 0 0 0 0 0 0 0	
PUNTING Hentrich Elling TM Titans Opponents  PUNT RETUR Mason Waddell Berlin Titans Opponents  KICKOFF RE McAddley Fleming Waddell Holcombe Bennett Kinney Schobel Titans Opponents	73 6 79 74 RNS	3117 272 3389 3223 No 24 9 7 40 31	Avg 42.9 42.7 45.3 42.9 43.6 112 3 1 16 26 No 38 18 17 3 3 1 1 1 1 7 9	Net 7 38.0 40.2 38.2 38.8 93 54 26 173 195 Yds 849 316 342 26 -8 21 12 1558 1389	8 8 1 9 9 6.0 3.9 6.0 3.7 4.3 17.6 20.1 8.7 20.1 19.7 20.1	In   20   1   21   24     24     24	Lg B 64 0 58 0 64 0 66 0 0 0 0 0 0 0 0 0 0 0 0 0 0 0 0 0	
PUNTING Hentrich Elling TM Titans Opponents Mason Waddell Berlin Titans Opponents KICKOFF RE McAddley Fleming Waddell Holcombe Bennett Kinney Schobel Titans Opponents FIELD GOALS	73 6 79 74 RNS	3117 272 3389 3223 No 24 9 7 40 31	Avg 42.7 45.3 42.9 43.6 12 3 1 16 26 No 38 18 17 3 1 1 1 1 1 7 9 6 9	Net 7 38.0 8 40.2 9 38.2 9 38.8 93 54 26 173 195 Yds 849 316 342 26 -8 21 12 1558 1389	8 1 9 9 9 Avg 3.9 6.0 0 6.3 17.6 8.7 -8.0 12.0 19.7 20.1 30-39	In   20   1   21   24	Lg B 64 0 58 0 64 0 0 0 0 0 0 0 0 0 0 0 0 0 0 0 0 0 0 0	
PUNTING Hentrich Elling TM Titans Opponents Mason Waddell Berlin Titans Opponents KICKOFF RE McAddley Fleming Waddell Holcombe Bennett Kinney Schobel Titans Opponents FIELD GOAL: Anderson	73 6 79 74 RNS	3117 272 3389 3223 No 24 9 7 40 31	Avg 42.7 45.3 42.9 43.6 11 16 26 No 38 18 17 3 1 1 1 1 1 1 1 1 1 1 1 1 1 1 1 1 1	Net 1 38.0 38.0 38.2 38.8 93 38.8 93 195 26 173 342 26 342 26 342 26 342 26 342 26 342 26 342 26 342 26 342 27 342 27 342 27 342 342 342 342 342 342 342 342 342 342	7B 8 1 9 9 9 9 4 2 3 1 9 1 9 1 9 1 9 1 9 1 9 1 9 1 9 1 9 1	10   20   1   21   224   24   24   31   31   32   32   33   34   44   48   35   35   35   36   40   49   9/12   9/12   37   38   38   38   38   38   38   38	Lg B 64 0 58 0 64 0 0 0 0 0 0 0 0 0 0 0 0 0 0 0 0 0 0 0	
PUNTING Hentrich Elling TM Titans Opponents  PUNT RETUR Mason Waddell Berlin Titans Opponents  KICKOFF RE McAddley Fleming Waddell Holcombe Bennett Kinney Schobel Titans Opponents  FIELD GOAL: Anderson Hentrich	73 6 79 74 RNS	3117 272 3389 3223 No 24 9 7 40 31	Avg 42.7 42.9 43.6 42.9 43.6 12 3 1 16 26 No 17 79 69 69 11-19 00/0 0/0	Net 1 38.0 38.0 38.2 40.2.2 38.0 38.2 40.2.2 38.2 4/5 40.2 4/5 4/5 40.2 40.2 4/5 4/5 4/5 4/5 4/5 4/5 4/5 4/5 4/5 4/5	8 1 9 9 9 Avg 3.9 9 6.0 3.7 4.3 6.3 Avg 22.3 17.6 20.1 8.7 7.20.1 12.0 12.0 19.7 20.1	10 20 1 21 24 Lg 24 Lg 24 13 3 20 75t Lg 25 21 22 4 2 45 35 35 40-49 9/12 0/0	Lg B 64 0 58 0 64 0 66 0 0 0 0 0 0 0 0 0 0 0 0 0 0 0 0 0	
PUNTING Hentrich Elling TM Titans Opponents PUNT RETUR Mason Waddell Berlin Titans Opponents KICKOFF RE McAddley Fleming Waddell Holcombe Bennett Kinney Schobel Titans Opponents FIELD GOAL: Anderson Hentrich Elling TM	73 6 79 74 74 TURI	3117 272 3389 3223 No 24 9 7 40 31	Avg 42.7 42.9 43.6 12 3 1 16 26 No 38 18 17 3 1 1 1 1 1 1 1 1 1 1 1 1 1 1 1 1 1	Net 38.0 38.0 38.2 38.2 38.2 38.2 38.2 38.2 38.2 38.2	TB 8 1 9 9 9 4 4 4 4 4 4 4 4 4 4 4 4 4 4 4 4	Lg 13 30 33 31 44 -8 45 35 40-49 9/12 0/0 0/0 0/0 0/0 0/0 0/0 11 12 12 12 12 13 14 14 14 14 14 14 14 14 14 14 14 14 14	Lg B 64 0 58 0 64 0 0 0 0 0 0 0 0 0 0 0 0 0 0 0 0 0 0 0	
PUNTING Hentrich Elling TM Titans Opponents  PUNT RETUR Mason Waddell Berlin Titans Opponents  KICKOFF RE McAddley Fleming Waddell Holcombe Bennett Kinney Schobel Titans Opponents  FIELD GOAL: Anderson Hentrich	73 6 79 74 74 TURI	3117 272 3389 3223 No 24 9 7 40 31	Avg 42.7 45.3 42.9 43.6 FC 12 3 1 16 26 No 38 18 17 3 1 1 1 79 69 1-19 : 0/0 0/0 0/0 0/0 0/0 0/0 0/0 0/0 0/0 0	Net 1 38.0 38.0 38.2 40.2.2 38.0 38.2 40.2.2 38.2 4/5 40.2 4/5 4/5 40.2 40.2 4/5 4/5 4/5 4/5 4/5 4/5 4/5 4/5 4/5 4/5	8 1 9 9 9 Avg 3.9 9 6.0 3.7 4.3 6.3 Avg 22.3 17.6 20.1 8.7 7.20.1 12.0 12.0 19.7 20.1	10 20 1 21 24 Lg 24 Lg 24 13 3 20 75t Lg 25 21 22 4 2 45 35 35 40-49 9/12 0/0	Lg B 64 0 58 0 64 0 66 0 0 0 0 0 0 0 0 0 0 0 0 0 0 0 0 0	

Anderson: () (39G) (26G, 40G) (24G) (36G, 38G, 42B) (40G) (40G) (23G, 45G) (33G) (41G) () (45G, 43B) (50N, 27G) (41N) (44G, 43G) (40G, 27B)

(44G, 43G) (40G, 27B)

Hentrich: () () () () () () () () (58N, 52B) () () () () () (50G) ()

Team: (33N, 22G) (39G) (26G, 40G) (24G) (36G, 38G, 42B) (40G) (40G) (23G, 45G) (58N, 33G, 52B) (41G) () (45G, 43B) (50N, 27G) (41N) (44G, 43G, 50G) (40G, 27B)

Opponents: (46N) (28G) () (31G) (39G, 53G) (21G, 50G) (29G, 29G) (28G, 50G) (39N, 29G) (35G, 48G, 44N) (29G, 41B) (47G, 20G, 37G) ( ) (42G) (22G, 34N, 22G, 30G) (26G, 26G)

Carter 6.0, Bulluck 5.0, Long 5.0, Starks 4.5, LaBoy 3.5, Hall 2.5, Odom 2.0, Haynesworth 1.0, Williams 1.0, Schulters 1.0, McGarrahan 0.5

Titans 32.0, Opponents 44.0

TACKLES (Solo-Assists-Total)
Bulluck 108-63-171, Kassell 83-45-128, Carter 40-42-82, Hall 42-30-72, Thompson 56-7-63, Haynesworth 39-23-62, Starks 28-25-53, Williams 42-10-52, Long 31-17-48, Odom 21-22-43, Dyson 34-6-40, Woolfolk 35-5-40, LaBoy 18-16-34, Nickey 28-6-34, Waddell 29-2-31, McGarrahan 26-3-29, Rolle 24-2-26, Ena

PASSING	Att	Cmp	Pct	Yards	Yds/Att	TD	Int	Lg	Sk/Yds	Rating
Volek	357	218	61.1	2486	6.96	18	10	48t	30/216	87.1
McNair	215	129	60.0	1343	6.25	8	9	37t	13/95	73.1
Johnson	12	6	50.0	68	5.67	0	0	33	1/6	67.4
Hentrich	4	2	50.0	10	2.50	0	0	6	0/0	56.3
Bennett	1	1	100.0	26	26.00	1	0	26t	0/0	158.3
Titans	589	356	60.4	3933	6.68	27	19	48t	44/317	82.1
Opponents	524	333	63.5	4027	7.69	29	18	62	32/220	91.2

15-10-25, Boiman 7-17-24, Clauss 9-8-17, Schobel 10-5-15, Calmus 11-4-15, Schulters 12-0-12, Gardner 9-1-10, Thomas 5-2-7, Reynolds 4-1-5, Beckham 5-0-5, Amato 3-1-4 Team Totals: 774-373-1,147

### **USUAL STARTING LINEUP**

OFFENS	DE .
WR	Derrick Mason (85)
LT	Brad Hopkins (72)
LG	Jacob Bell (60)
С	Justin Hartwig (77)
RG	Benji Olson (75)
RT	Fred Miller (71)
TE	Erron Kinney (88)
WR	Drew Bennett (83)
FB	Robert Holcombe (35)
OB	Steve McNair (9)/Billy Volek (7)

### **DEFENSE**

RB

LE	Antwan Odom (98)
LT	Kevin Carter (93)
RT	Albert Haynesworth (92)
RE	Carlos Hall (97)
LLB	Rocky Boiman (50)
MLB	Brad Kassell (55)
RLB	Keith Bulluck (53)
LCB	Andre Dyson (22)
RCB	Samari Rolle (21)
SS	Tank Williams (25)
FS	Lamont Thompson (28)

Chris Brown (29)

### **SPECIALISTS**

Gary Anderson (1) Craig Hentrich (15)

Pro Bowl

GM: Floyd Reese; Head Coach: Jeff Fisher Asst. Coaches: Mike Heimerdinger (off. coord.), Jim Schwartz (def. coord.), George Henshaw (asst. head coach/off.), Dave McGinnis (LB), Chuck Cecil (S/Nickel), Ned James (off. asst.), Craig Johnson (QB), Alan Lowry (ST), Mike Munchak (OL), Sherman Smith (RB), Steve Walters (WR), Jim Washburn (DL), Steve Watterson (strength &

rehab.), Everett Withers (DB)

AFC EAST	W	L	Т	PCT.
New England	14	2	0	.875
* N.Y. Jets	10	6	0	.625
Buffalo	9	7	0	.562
Miami	4	12	0	.250
AFC NORTH	w	Ĺ	Ť	Pct.
Pittsburgh	15	1	0	.938
Baltimore	9	7	0	.562
Cincinnati	8	8	0	.502
Cleveland	4	12	0	.250
AFC SOUTH	w	I	Ť	PCT.
Indianapolis	12	4	0	.750
Jacksonville	9	7	0	.562
	9 7	9	0	
Houston		-	-	.438
Tennessee	5	11	0	.312
AFC WEST	W	L	T	PCT.
San Diego	13	3	0	.812
* Denver	10	6	0	.625
Kansas City	7	9	0	.438
Oakland	5	11	0	.312
NATIONAL FOOT			NCE SI	
IFC EAST	W	L		PCT.
Philadelphia	13	3	0	.812
N.Y. Giants	6	10	0	.375
Dallas	6	10	0	.375
Washington	6	10	0	.375
IFC NORTH	W	L	Т	Pct.
Green Bay	10	6	0	.625
* Minnesota	8	8	0	.500
Detroit	6	10	0	.375
Chicago	5	11	0	.312
FC SOUTH	W	L	Т	PCT.
Atlanta	11	5	0	.688
New Orleans	8	8	0	.500
Carolina	7	9	0	.438
Tampa Bay	5	11	0	.312
IFC WEST	w	Ë	Ť	PCT.
Seattle	9	7	0	.562
* St. Louis	8	8	0	.502
Arizona	6	10	0	.375
	2	10	0	.375
San Francisco				

# 2003 SEASON (12-4 REGULAR SEASON, 1-1 PLAYOFFS) • 2ND PLACE AFC SOUTH

OPPONENT	SCORE	W/L	ATT
OAKLAND	25-20	W	68,809
at Indianapolis	7-33	L	59,999
NEW ORLEANS	27-12	W	68,809
at Pittsburgh	30-13	W	63,244
at New England	30-38	L	68,436
HOUSTON	38-17	W	68,809
at Carolina	37-17	W	72,851
at Jacksonville	30-17	W	55,918
BYE			
MIAMI	31-7	W	68.809
JACKSONVILLE	10-3	W	68,809
at Atlanta	38-31	W	70,891
at NY Jets	17-24	L	77,710
INDIANAPOLIS	27-29	L	68,809
BUFFALO	28-26	W	68,809
at Houston	27-24	W	70,758
TAMPA BAY	33-13	W	68,809
at Baltimore	20-17	W	69,452
at New England	14-17	L	68,436
	OAKLAND at Indianapolis NEW ORLEANS at Pittsburgh at New England HOUSTON at Carolina at Jacksonville BYE MIAMI JACKSONVILLE at Atlanta at NY Jets INDIANAPOLIS BUFFALO at Houston TAMPA BAY at Baltimore	OAKLAND         25-20           at Indianapolis         7-33           NEW ORLEANS         27-12           at Pittsburgh         30-13           at New England         30-38           HOUSTON         38-17           at Carolina         37-17           BYE         MIAMI           MIAMI         31-7           JACKSONVILLE         10-3           at Atlanta         38-31           at NY Jets         17-24           INDIANAPOLIS         27-29           BUFFALO         28-26           at Houston         27-24           TAMPA BAY         33-13           at Baltimore         20-17	OAKLAND         25-20         W           at Indianapolis         7-33         L           NEW ORLEANS         27-12         W           at Pittsburgh         30-13         W           at New England         30-38         L           HOUSTON         38-17         W           at Carolina         37-17         W           BYE         MIAMI         31-7         W           JACKSONVILLE         10-3         W           at Atlanta         38-31         W           at Ny Jets         17-24         L           INDIANAPOLIS         27-29         L           BUFFALO         28-26         W           at Houston         27-24         W           TAMPA BAY         33-13         W           at Baltimore         20-17         W

			TIT	TANS		OPP
Total First Down	าร			310		275
Rushing				84		79
Passing				211		167
Penalty				15		29
3rd Down: N	lade/Att		8	6/211		51/184
3rd Down Po	ct.			40.8		27.7
4th Down: M	lade/Att			6/14		11/18
4th Down Po	ct.			42.9		61.1
Possession Avg	J.		;	32:52		27:08
Total Net Yards				5501		4901
Avg. Per Ga	me		;	343.8		306.3
Total Plays				1013		926
Avg. Per Pla	У			5.4		5.3
Net Yards Rush	ing			1623		1295
Avg. Per Ga	me			101.4		80.9
Total Rushes	3			486		342
Avg. Per Pla	У			3.3		3.8
Net Yards Passi	ng			3878		3606
Avg. Per Ga	me		:	242.4		225.4
Sacked/Yard	ls Lost		2	5/153		38/223
Gross Yards				4031	3829	
Att./Comp.			50	2/315	5	46/332
Completion	Pct.			62.7		60.8
Had Intercep	oted			9		21
Punts/Average			71	/43.9		78/42.2
Net Punting Avo	J.		71	/37.8		78/35.9
Penalties/Yards			110	0/887		96/793
Fumbles/Ball Lo	st		:	24/12		21/13
Touchdowns				48		35
Rushing				11		10
Passing				30		20
Returns				7		5
BY PERIODS	1	2	3	4	ОТ	PTS
Titono	102	120	02	120	0	42E

Titans		103	120		2 13		0	435	
Opponents		52	75	-	5 12	2	0	324	
SCORING	TD	RU	PA	RT	PAT	FG	s	TP	
Anderson	0	0	0	0	42/42	27/31	0	123	
Mason	8	0	8	0			0	48	
McCareins	8	0	7	1			0	48	
George	5	5	0	0			0	30	
Calico	4	0	4	0			0	26	
McNair	4	4	0	0			0	26	
Bennett	4	0	4	0			0	24	
Kinney	4	0	3	1			0	24	
Holcombe	2	1	1	0			0	14	
Hentrich	0	0	0	0	1/1	4/5	0	13	
Dyson	2	0	0	2			0	12	
Wycheck	2	0	2	0			0	12	
Boiman	1	0	0	1			1	8	
Berlin	1	0	1	0			0	6	
Bulluck	1	0	0	1			0	6	
Rolle	1	0	0	1			0	6	
Volek	1	1	0	0			0	6	
Nedney	0	0	0	0	0/1	1/1	0	3	
Titans	48	11	30	7	43/44	32/37	1	435	
Opponents	35	10	20	5	34/34	26/30	0	324	

2-point conversions: Calico, McNair, Holcombe, Titans 3-4, Opponents 0-1

RUSHING	No	Yds	Avg	Lg	TD
George	312	1031	3.3	27	5
Brown	56	221	3.9	28	0
Holcombe	63	201	3.2	21	1
McNair	38	138	3.6	23	4
McCareins	1	13	13.0	13	0

Opponents	546	332	60.8	3829	7.01	20	21	86t	38/223	78.2
Titans	502	315	62.7	4031	8.03	30	9	73	25/153	100.3
Bennett	1	1	100.0	14	14.00	0	0	14	0/0	118.8
Hentrich	5	2	40.0	25	5.00	0	0	15	0/0	56.3
O'Donnell	27	18	66.7	232	8.59	2	1	34t	0/0	102.7
Volek	69	44	63.8	545	7.90	4	1	50t	6/45	101.4
McNair	400	250	62.5	3215	8.04	24	7	73	19/108	100.4
PASSING	Att	Cmp	Pct	Yards	Yds/Att	TD	Int	Lg	Sk/Yds	Rating
McCareins		1 13	13.0	13	0   18-41	, Rolle 23-6-	-29, McGarr	ahan 20-7	7-27, Thoma	ıs 16-11-27,
McNair		38 138		23						9, Kassell 23-

Mason	3	11	3.7	7	0
Calico	1	5	5.0	5	0
Volek	11	4	0.4	5	1
O'Donnell	1	-1	-1.0	-1	0
Titans	486	1623	3.3	28	11
Opponents	342	1295	3.8	42	10
RECEIVING	No	Yds	Avg	Lg	TD
Mason	95	1303	13.7	50t	8
McCareins	47	813	17.3	73	7
Kinney	41	381	9.3	28	3
Bennett	32	504	15.8	48	4
George	22	163	7.4	22	0 1
Holcombe	19	121	6.4	11	1
Calico	18	297	16.5	45	4
Wycheck	17	165	9.7	25	2
Meier	13	159	12.2	27	0
Brown	8	61	7.6	11	0
Berlin	1	50	50.0	50t	1
McGarrahan	1	10	10.0	10	0
McNair	1	4	4.0	4	0
Titans	315	4031	12.8	73	30
Opponents	332	3829	11.5	86t	20
INTERCEPTIONS	No	Yds	Avg	Lg	TD
Rolle	6	141	23.5	52	0

PUNTING	No	Yds	Δνα	Net	TR	In La	В
Opponents			9	264	29.3	95t	3
Titans			21	312	14.9	60t	3
Kearse			1	0	0.0	0	0
Beckham			1	0	0.0	0	0
Woolfolk			1	4	4.0	4	0
Tank Williams	;		2	0	0.0	0	0
Bulluck			2	9	4.5	9	0
Calmus			2	26	13.0	15	0
Boiman			2	70	35.0	60t	1
Dyson			4	62	15.5	51t	2
Rolle			6	141	23.5	52	0

1 014111140	140	i ua	avy	1401			-9	_
Hentrich	71	3117	43.9	37.8	8	26	58	0
Titans	71	3117	43.9	37.8	8	26	58	0
Opponents	78	3290	42.2	35.9	3	24	65	0

330

PUNT RETURNS No

McCareins

8	5	99	12.4	21	U
37	22	429	11.6	58t	1
30	13	276	9.2	59t	1
JRNS	No	Yds	Avg	Lg	TD
	35	703	20.1	39	0
	13	256	19.7	25	0
	5	106	21.2	34	0
	3	77	25.7	31	0
	4	73	18.3	25	0
	4	38	9.5	20	0
	3	37	12.3	17	0
	1	9	9.0	9	0
	68	1299	19.1	39	0
	37 30	37 22 30 13 JRNS No 35 13 5 3 4 4 4 3 3	37 22 429 30 13 276 JRNS No Yds 35 703 13 256 5 106 3 77 4 73 4 38 3 37 1 9	37 22 429 11.6 30 13 276 9.2 JRNS No Yds Avg 35 703 20.1 13 256 19.7 5 106 21.2 3 77 25.7 4 73 18.3 4 38 9.5 3 37 12.3 1 9 9.0	37 22 429 11.6 58t 30 13 276 9.2 59t JRNS No Yds Avg Lg 35 703 20.1 39 13 256 19.7 25 5 106 21.2 34 3 77 25.7 31 4 73 18.3 25 4 38 9.5 20 3 37 12.3 17 1 9 9.0 9

Opponents	01	1521	10.0	71	U
FIELD GOALS	1-19	20-29	30-39	40-49	50+
Anderson	0/0	5/5	12/12	10/14	0/0
Hentrich	0/0	0/0	2/2	2/2	0/1
Nedney	0/0	0/0	0/0	0/0	1/1
Titans	0/0	5/5	14/14	12/16	1/2
Opponents	0/0	11/11	6/9	8/9	1/1

Anderson: () () (22G, 43G) () (43G, 46N, 33G, 37G, 41G) (33G) (40G, 32G, 34G) (43G, 43G, 33G) (35G) (33G, 48N) (44N, 22G) (35G) (40G, 40G) (29G, 39G, 41N) (41G, 26G) (37G, 33G, 43G, 23G)

Hentrich: (49G, 34G, 33G) () () () ( 48G) () () () () () (52N)()()()() Nedney: (50G)()()()()()()()()()()()()()()()()

Opponents: (47G, 47G) (29G, 41G, 23G, 48G) (31G) (26G, 23G, 30N) (34N, 39N, 48G) (29G) (53G) (49G) () (44N, 39G) (40G) (27G) (21G, 35G, 36G, 23G, 26G) (27G, 32G) (49G) (27G, 33G)

## SACKS

Kearse 9.5, Carter 5.5, Smith 4.5, Thomas 4.0, Bulluck 3.0, Hall 3.0, Haynesworth 2.5, Boiman 1.5, Calmus 1.0, Long 1.0, McGarrahan 1.0, Schulters 1.0, Tank Williams 0.5,

Titans 38.0, Opponents 25.0

TACKLES (Solo-Assists-Total)
Bulluck 110-61-171, Sirmon 76-65-141, Schulters 68-21-89, Tank Williams 58-23-81, Carter 49-30-79, Smith 36-37-73, Kearse 40-27-67, Hall 42-24-66, Dyson 54-10-64, Calmus

Atkins 11-9-20, Woolfolk 15-4-19, Beckham 16-1-17, Thompson 5-2-7, Echols 3-1-4, Long 2-0-2, Wells 1-0-1, Kramer 0-0-0, Nickey 0-0-0

Team Totals: 753-437-1.190

### **USUAL STARTING LINEUP OFFENSE**

WR TE	Derrick Mason (85) Erron Kinney (88)
LT	Brad Hopkins (72)
LG	Zach Piller (69)
С	Justin Hartwig (77)
RG	Benji Olson (75)
RT	Fred Miller (71)
TE	Frank Wycheck (89)
WR	Drew Bennett (83)
WR	Justin McCareins (86)
QB	Steve McNair (9)
RB	Eddie George (27)

### DEFENSE

LE	Kevin Carter (93)
LT	Robaire Smith (98)
RT	Albert Haynesworth (92)
RE	Jevon Kearse (90)
LLB	Peter Sirmon (59)
MLB	Rocky Calmus (54)
RLB	Keith Bulluck (53)
LCB	Andre Dyson (22)
RCB	Samari Rolle (21)
SS	Tank Williams (25)
FS	Lance Schulters (31)

#### **SPECIALISTS**

TD

Gary Anderson (1) Craig Hentrich (15)

NFL Co-MVP: Steve McNair Pro Bowl All-Pro

**GM:** Floyd Reese; **Head Coach:** Jeff Fisher **Asst. Coaches:** Mike Heimerdinger (off. coord.), Jim Schwartz (def. coord.), George Henshaw (asst. head coach/ off.), Gunther Cunningham (asst. head coach defense/LB), Chuck Cecil (def. asst.), Ned James (off. asst.), Craig Johnson (QB), Alan Lowry (ST), Mike Munchak (OL), Sherman Smith (RB), Steve Walters (WR), Jim Washburn (DL), Steve Watterson (strength & rehab.), Everett Withers (DB)

AMERICAN FOOT AFC EAST	W	L	T	PCT.
New England	14	2	0	.875
Miami	10	6	0	.625
Buffalo	6	10	0	.375
N.Y. Jets	6	10	0	.375
AFC NORTH	w	Ĺ	T	Pct.
Baltimore	10	6	Ö	.625
Cincinnati	8	8	0	.500
Pittsburgh	6	10	0	.375
Cleveland	5	11	0	.312
AFC SOUTH	w	Ĺ	Ť	PCT.
Indianapolis	12	4	0	.750
* Tennessee	12	4	ŏ	.750
Jacksonville	5	11	0	.312
Houston	5	11	0	.312
AFC WEST	w	Ë	Ť	PCT.
Kansas City	13	3	0	.812
* Denver	10	6	0	.625
Oakland	4	12	ő	.250
San Diego	4	12	0	.250
IFC EAST	W	L	T	PCT.
NATIONAL FOOT				
Philadelphia	12	4	0	.750
* Dallas	10	6	0	.625
Washington	5	11	0	.312
N.Y. Giants	4	12	0	.250
IFC NORTH	W	L	Т	Pct.
Green Bay	10	6	0	.625
Minnesota	9	7	0	.562
Chicago	7	9	0	.438
Detroit	5	11	0	.312
IFC SOUTH	W	L	Т	PCT.
Carolina	11	5	0	.688
New Orleans	8	8	0	.500
Tampa Bay	7	9	0	.438
Atlanta	5	11	0	.312
IFC WEST	W	L	Т	PCT.
St. Louis	12	4	0	.750
* Seattle	10	6	0	.625
San Francisco	7	9	0	.438
Arizona	4	12	0	.250

## 2002 SEASON (11-5 REGULAR SEASON, 1-1 PLAYOFFS) • 1ST PLACE AFC SOUTH

DATE	OPPONENT	SCORE	W/L	ATT
Sep. 8	PHILADELPHIA	27-24	W	68,804
Sep. 15	at Dallas	13-21	L	62,527
Sep. 22	CLEVELAND	28-31*	L	68,804
Sep. 29	at Oakland	25-52	L	58,719
Oct. 6	WASHINGTON	14-31	L	68,804
Oct. 13	JACKSONVILLE	23-14	W	68,804
Oct. 20	BYE			
Oct. 27	at Cincinnati	30-24	W	52,822
Nov. 3	at Indianapolis	23-15	W	56,752
Nov. 10	HOUSTON	17-10	W	68,804
Nov. 17	PITTSBURGH	31-23	W	68,804
Nov. 24	at Baltimore	12-13	L	69,365
Dec. 1	at N.Y. Giants	32-29*	W	78,640
Dec. 8	INDIANAPOLIS	27-17	W	68,804
Dec. 16	NEW ENGLAND	24-7	W	68,809
Dec. 22	at Jacksonville	28-10	W	51,033
Dec. 29	at Houston	13-3	W	70,694
Jan. 11	PITTSBURGH	34-31*	W	68,809
Jan. 19	at Oakland	24-41	L	62,544
* Overtime				

	TITANS	OPP
Total First Downs	312	297
Rushing	112	75
Passing	182	197
Penalty	18	25
3rd Down: Made/Att	94/216	76/202
3rd Down Pct.	43.5	37.6
4th Down: Made/Att	9/16	9/18
4th Down Pct.	56.3	50.0
Possession Avg.	32:47	27:13
Total Net Yards	5272	4964
Avg. Per Game	329.5	310.3
Total Plays	1032	974
Avg. Per Play	5.1	5.1
Net Yards Rushing	1952	1424
Avg. Per Game	122.0	89.0
Total Rushes	511	372
Avg. Per Play	3.8	3.8
Net Yards Passing	3320	3540
Avg. Per Game	207.5	221.3
Sacked/Yards Lost	21/121	40/213
Gross Yards	3441	3753
Att./Comp.	500/306	562/339
Completion Pct.	61.2	60.3
Had Intercepted	15	18
Punts/Average	66/41.3	77/41.6
Net Punting Avg.	66/33.9	77/36.2
Penalties/Yards	112/891	99/853
Fumbles/Ball Lost	20/10	22/11
Touchdowns	42	40
Rushing	16	7
Passing	22	27
Returns	4	6

BY PERIODS Titans Opponents		76 72	127 71	6	3 7 9 8 11		3	367 324
SCORING	TD	RU	PA	RT	PAT	FG	S	TP
Nedney	0	0	0	0	36/36	25/31	0	111
George	14	12	2	0			0	86
Mason	5	0	5	0			0	30
K. Dyson	4	0	4	0			0	24
Simon	4	1	3	0			0	24
McNair	3	3	0	0			0	20
Bennett	2	0	2	0			0	12
McCareins	2	0	2	0			0	12
Wycheck	2	0	2	0			0	12
Bulluck	1	0	0	1			0	6
Coady	1	0	0	1			0	6
<ul><li>A. Dyson</li></ul>	1	0	0	1			0	6
Green	1	0	1	0			0	6
Meier	1	0	1	0			0	6
Sirmon	1	0	0	1			0	6
Titans Opponents	42 40	16 7	22 27	4 6	36/36 36/36	25/31 14/21	0	367 324

### 2-Pt Conversions: George, McNair, Titans 2-6, Opponents 3-4

RUSHING	No	Yds	Avg	Lg	TD
George	343	1165	3.4	35	12
McNair	82	440	5.4	26	3
Holcombe	47	242	5.1	39	0
Green	21	71	3.4	12	0
McCareins	2	18	9.0	16	0
Simon	9	18	2.0	13	1
Hentrich	1	5	5.0	5	0

301

306

339

3

61.2

60.0

50.0

100.0

61.2

60.3

3387

24

13

3441

3753

6.88

4.80

6.50

17.0

6.88

6.68

492

500

562

5

PASSING

O'Donnell

Wycheck

Hentrich

Opponents

Titans

McNair

Comella			1	0	0.0	(	)	0
O'Donnell			3	-3	-1.0		1	0
K. Dyson			2	-4	-2.0		5	0
Titans			511	1952	3.8	39	9	16
Opponents		;	372	1424	3.8	42	2	7
RECEIVING			No	Yds	Avg	Lg		TD
Mason			79	1012	12.8	40		5
K. Dyson			41	460	11.2	40		4
Wycheck			40	346	8.7	19	9	2
George			36	255	7.1	14	t	2
Bennett			33	478	14.5	53		2
McCareins			19	301	15.8	5	5	2
Simon			16	167	10.4	42	t	3
Kinney			13	173	13.3	3	1	0
Holcombe			10	91	9.1	18	3	0
Comella			10	70	7.0	17	7	0
Green			7	57	8.1	2	1	1
Meier			1	17	17.0	17	't	1
Berlin			1	14	14.0	14	4	0
Titans		;	306	3441	11.2	5	5	22
Opponents		;	339	3753	11.1	7	5	27
INTERCEPTI	ONS		No	Yds	Avg	Lo	,	TD
Schulters			6	56	9.3	2		0
Sirmon			3	88	29.3	32		1
A. Dyson			3	27	9.0	16		1
Rolle			2	0	0.0		)	0
Coady			1	24	24.0	24	t	1
Bulluck			1	5	5.0	- (	5	0
Williams			1	0	0.0	(	)	0
Mitchell			1	-2	-2.0	-2	2	0
Titans			18	198	11.0	32		3
Opponents			15	179	11.9	82	t	2
PUNTING	No	Yds	Avg		TB	_In_	Lg	<u>B</u>
Hentrich	65	2725	41.9	33.9	5	28	56	

Titans	66	2725	41.3	33.9	5	28	56	1
Opponents	77	3202	41.6	36.2	10	22	61	1
• •								
<b>PUNT RETUR</b>	NS	No	FC	Yds	Avg	Lg		TD
Simon		13	6	113	8.7	30	l	0
Mason		9	12	60	6.7	21		0
McCareins		6	4	44	7.3	16		0
Titans		28	22	217	7.8	30		0
Opponents		28	19	390	13.9	83t	:	3
KICKOFF RET	TUR	NS	No	Yds	Avg	Lg		TD
Simon			20	371	18.6	29		0
Berlin			13	260	20.0	32		0
McCareins			13	300	23.1	48		0
Kinney			3	41	13.7	25		0

Opponents	74	1482	20.0	54	0
FIELD GOALS	1-19	20-29	30-39	40-49	50+
Nedney	0/0	9/9	10/12	5/8	1/2
Titans Opponents	0/0 1/2	9/9 3/3	10/12 5/7	5/8 4/6	1/2 1/3

10 10.0 10

Nedney: (33G, 47G) (37G, 53G) () () () (40G, 26G, 33G, 32N) (33G, 28G, 46G) (28G, 34G, 39G) (49N, 24G) (39N, 43G) (32G, 37G, 40G, 21G) (54N, 38G) (35G, 29G) (45N, 28G) (46N) (28G,

Opponents: (3OG) () (52N, 33G) (28G) (31G) () (44G) (46N) (51G) (31N, 37N) (26G, 43G) (38G, 36G, 19G) (44G, 44N) ( ) (24G) (50N, 19N, 42G)

Green Titans

Carter 10.0, C. Hall 8.0, Ford 3.5, Smith 2.5, Kearse 2.0, Schulters 2.0, Sirmon 2.0, Thornton 2.0, Williams 2.0, Bulluck 1.0, A. Dyson 1.0, Godfrey 1.0, Haynesworth 1.0, J. Thomas 1.0 Titans 40.0, Opponents 21.0

## TACKLES (Solo-Assists-Total)

Bulluck (116-64-180), Sirmon (83-47-130), Schulters (75-19-94), Smith (41-32-73), Carter (42-29-71), Hall (43-27-70), Williams (55-14-69), A. Dyson (54-7-61), Haynesworth (31-24-55), Mitchell (40-11-51), Ford (24-21-45), Rolle (37-7-44), Godfrey (27-17-44), Thornton (21-23-44), Chamberlin (14-13-27), Echols (13-6-19), Thomas (11-5-16), Calmus (9-4-13), Aldridge (8-5-13), Coady (10-2-12), Kearse (6-5-11), Morris (7-2-9), Boiman (1-5-6), Beckham (1-0-1), Kassell (0-1-1) Team Totals: 769-390-1159

55

0

13

55

75

22

0

0

22

27

15

15

18

0

## **USUAL STARTING LINEUP**

### **OFFENSE**

WR Derrick Mason (85) Erron Kinney (88)/Greg Comella (33) TE/FB Brad Hopkins (72)

LG Zach Piller (69) Gennaro DiNapoli (64) C RG Benji Olson (75) RT Fred Miller (71) TE Frank Wycheck (89) WR Kevin Dyson (87) Steve McNair (9) RB Eddie George (27)

### DEFENSE

Kevin Carter (93) LE IT John Thornton (78) Henry Ford (92) RT RE Carlos Hall (97) LLB Peter Sirmon (59) MLB Randall Godfrey (56) Keith Bulluck (53) RLB Andre Dyson (22) LCB RCB Samari Rolle (21) SS Tank Williams (25) FS Lance Schulters (31)

#### **SPECIALISTS**

Joe Nedney (6) Craig Hentrich (15)

### Pro Bowl All-Pro

GM: Floyd Reese; Head Coach: Jeff Fisher Asst. Coaches: Mike Heimerdinger (off. coord.), Jim Schwartz (def. coord.), George Henshaw (asst. head coach/off.), Gunther Cunningham (asst. head coach defense/LB), Chuck Cecil (def. asst.), Ned James (off. asst.) Craig Johnson (QB), Alan Lowry (ST), Mike Munchak (OL), Sherman Smith (RB), Steve Walters (WR), Jim Washburn (DL), Steve Watterson (strength & rehab.), Everett Withers

### **AMERICAN FOOTBALL CONFERENCE STANDINGS**

AFC EAST	w	L	T	PCT.
N.Y. Jets	9	7	0	.562
New England	9	7	0	.562
Miami	9	7	0	.562
Buffalo	8	8	0	.500
AFC NORTH	W	L	Т	Pct.
Pittsburgh	10	5	1	.656
* Cleveland	9	7	0	.562
Baltimore	7	9	0	.438
Cincinnati	2	14	0	.125
AFC SOUTH	W	L	Т	PCT.
AFC SOUTH Tennessee	W 11	L 5	T 0	.688
Tennessee * Indianapolis		<b>5</b>	-	
Tennessee	11		0	.688
Tennessee * Indianapolis	<b>11</b> 10	6	<b>0</b> 0	.688 .625 .375 .250
Tennessee * Indianapolis Jacksonville	<b>11</b> 10 6	6 10	<b>0</b> 0 0	.688 .625 .375
Tennessee * Indianapolis Jacksonville Houston	<b>11</b> 10 6 4	6 10 12	<b>0</b> 0 0 0	.688 .625 .375 .250
Tennessee * Indianapolis Jacksonville Houston AFC WEST	11 10 6 4 W	6 10 12 <b>L</b>	0 0 0 0 <b>T</b>	.688 .625 .375 .250 PCT.
Tennessee  * Indianapolis Jacksonville Houston AFC WEST Oakland	11 10 6 4 <b>W</b> 11	6 10 12 <b>L</b> 5	0 0 0 0 <b>T</b>	.688 .625 .375 .250 PCT. .688

### NATIONAL FOOTBALL CONFERENCE STANDINGS

NFC EAST	W	L	Т	PCT.
Philadelphia	12	4	0	.750
* N.Y. Giants	10	6	0	.625
Washington	7	9	0	.438
Dallas	5	11	0	.312
NFC NORTH	W	L	Т	Pct.
Green Bay	12	4	0	.750
Minnesota	6	10	0	.375
Chicago	4	12	0	.250
Detroit	3	13	0	.188
NFC SOUTH	W	L	Т	PCT.
Tampa Bay	12	4	0	.750
* Atlanta	9	6	1	.594
New Orleans	9	7	0	.562
Carolina	7	9	0	.438
NFC WEST	W	L	Т	PCT.
San Francisco	10	6	0	.625
St. Louis	7	9	0	.438
Seattle	7	9	0	.438
Arizona	5	11	Λ	312

\* Wild Card for Playoffs

72.1	
70.8	١.
118.8	
83.9	
828	

Rating

84 0

Sk/Yds

21/121

21/121

40/213

0/0

0/0

0/0

## 2001 SEASON (7-9 REGULAR SEASON, 0-0 PLAYOFFS) • 3RD PLACE AFC CENTRAL (TIED)

DATE	OPPONENT	SCORE	W/L	ATT
Sep. 9	MIAMI	23-31	L	68,798
Sep. 23	at Jacksonville	6-13	L	65,994
Sep. 30	BYE			
Oct. 7	at Baltimore	7-26	L	69,494
Oct. 14	TAMPA BAY	31-28*	W	68,798
Oct. 21	at Detroit	27-24	W	76,940
Oct. 29	at Pittsburgh	7-34	L	63,763
Nov. 4	JACKSONVILLE	28-24	W	68,798
Nov. 12	BALTIMORE	10-16	L	68,798
Nov. 18	at Cincinnati	20-7	W	63,865
Nov. 25	PITTSBURGH	24-34	L	68,801
Dec. 2	at Cleveland	31-15	W	72,818
Dec. 9	at Minnesota	24-42	L	64,271
Dec.16	GREEN BAY	26-20	W	68,804
Dec. 22	at Oakland	13-10	W	61,934
Dec. 30	CLEVELAND	38-41	L	68,798
Jan. 6	CINCINNATI	21-23	L	68,798
* Overtime				
		TITANI		ODD

	TITANS	OPP
Total First Downs	288	300
Rushing	87	79
Passing	179	192
Penalty	22	29
3rd Down: Made/Att	98/233	74/212
3rd Down Pct.	42.1	34.9
4th Down: Made/Att	2/15	7/14
4th Down Pct.	13.3	50.0
Possession Avg.	31:29	28:31
Total Net Yards	5352	5515
Avg. Per Game	334.5	344.7
Total Plays	1026	996
Avg. Per Play	5.2	5.5
Net Yards Rushing	1794	1431
Avg. Per Game	112.1	89.4
Total Rushes	468	405
Avg. Per Play	3.8	3.5
Net Yards Passing	3558	4084
Avg. Per Game	222.4	255.3
Sacked/Yards Lost	43/309	32/175
Gross Yards	3867	4259
Att./Comp.	515/307	559/328
Completion Pct.	59.6	58.7
Had Intercepted	17	13
Punts/Average	85/42.0	82/41.3
Net Punting Avg.	85/37.0	82/35.7
Penalties/Yards	119/1025	88/832
Fumbles/Ball Lost	18/11	21/11
Touchdowns	39	46
Rushing	12	17
Passing	23	27
Returns	4	2

Opponents		01	121	,	4 12	0 (	,	300
SCORING	TD	RU	PA	RT	PAT	FG	s	TP
Nedney	0	0	0	0	34/35	20/28	0	94
Mason	10	0	9	1			0	62
K.Dyson	7	0	7	0			0	44
George	5	5	0	0			0	30
McNair	5	5	0	0			0	30
Wycheck	4	0	4	0			0	24
Green	2	1	1	0			0	12
Mitchell	2	0	0	2			0	12
Bennett	1	0	1	0			0	8
Hicks	1	1	0	0			0	6
Kinney	1	0	1	0			0	6
Myers	1	0	0	1			0	6
Fisk	0	0	0	0			1	2
Titans	38	12	23	4	34/35	20/28	1	336
Opponents	46	17	27	2	44/44	22/29	0	388

2-point conversions: Mason, K. Dyson, Bennett, Titans 3-4, Opponents 1-2

84

73

90

86

336

**BY PERIODS** Titans

RUSHING	No	Yds	Avg	Lg	TD
George	315	939	3.0	27	5
McNair	75	414	5.5	24	5
Hicks	56	341	6.1	51	1
Green	15	71	4.7	21	1
O'Donnell	6	28	4.7	15	0
Wycheck	1	1	1.0	1	0
Titans	468	1794	3.8	51	12
Opponents	405	1431	3.5	48t	17

Opponents	4	105 1431	3.5	48t	17					
PASSING	Att	Cmp	Pct	Yards	Yds/Att	TD	Int	Lg	Sk/Yds	Rating
McNair	431	264	61.3	3350	7.77	21	12	71t	37/251	90.2
O'Donnell	76	42	55.3	496	6.53	2	2	35t	6/58	73.1
Volek	3	0	0.0	0	0.00	0	0	0	0/0	39.6
Green	2	0	0.0	0	0.00	0	2	0	0/0	0.0
Hentrich	2	0	0.0	0	0.00	0	1	0	0/0	0
Wycheck	1	1	100.0	21	21.00	0	0	21	0/0	118.8
Titans	515	307	59.6	3867	7.51	23	17	71t	43/309	84.2
Opponents	559	328	58.7	4259	7.62	27	13	78	32/175	89.1

RECEIVING	No	Yds	Avg	Lg	TD
Mason	73	1128	15.5	71t	9
Wycheck	60	672	11.2	30	4
K.Dyson	54	825	15.3	68t	7
George	37	279	7.5	25	0
Kinney	25	263	10.5	24	1
Bennett	24	329	13.7	50	1
Green	12	64	5.3	10	1
Sanders	5	74	14.8	22	0
Hicks	5	22	4.4	9	0
McCareins	3	88	29.3	36	0
Meier	3	31	10.3	18	0
Natkin	2	42	21.0	27	0
Berlin	2	28	14.0	19	0
Coleman	1	19	19.0	19	0
Ours	1	3	3.0	3	0
Titans	307	3867	12.6	71t	23
Opponents	328	4259	13.0	78	27
INTERCEPTIONS	No	Yds	Avg	Lg	TD
A. Dyson	3	36	12.0	36	0
Rolle	3	3	1.0	3	0
Bulluck	2	21	10.5	21	0
Robinson	2	13	6.5	13	0
Godfrey	1	5	5.0	5	0
Booker	1	0	0.0	0	0
Favors	1	0	0.0	0	0
Titans	13	78	6.0	36	0
Opponents	17	163	9.6	45t	2

Opponents			17	163	9.6	45	ot	2
PUNTING	No	Yds	Avg	Net	ТВ	In	Lg	В
Hentrich	85	3567	42.0	37.0	8	28	70	0
Titans	85	3567	42.0	37.0	8	28	70	0
Opponents	82	3388	41.3	35.7	9	25	58	1
<b>PUNT RETUR</b>	RNS	No	FC	Yds	Avg	L	g	TD

125

8.9

36

0

14

McCareins	2	0	29	14.5	18	0
Titans	36	23	282	7.8	36	0
Opponents	36	20	264	7.3	31	0
KICKOFF RETU	JRNS	No	Yds	Avg	Lg	TD
Mason		34	748	22.0	101t	1
Berlin		13	253	19.5	32	0
Coleman		11	251	22.8	34	0
McCareins		4	70	17.5	21	0
J. Walker		3	33	11.0	19	0
Green		2	20	10.0	12	0
Bennett		1	11	11.0	11	0
Kinney		1	13	13.0	13	0
Long		1	10	10.0	10	0
Rolle		1	3	3.0	3	0
Titans		71	1413	19.9	101t	1
Opponents		57	1418	24.9	81	0

FIELD GOALS	1-19	20-29	30-39	40-49	50+
Nedney	0/0	6/6	5/5	8/15	1/2
Titans	0/0	6/6	5/5	8/15	1/2
Opponents	0/0	4/4	15/17	2/7	1/1

Nedney: (51G) (47N, 22G,43G) (46N) (44G, 45G, 47N,49G) (38G, 4G, 30G, 46G) (48N) (51N, 46G) (48N, 27G) (41G, 37G) (49G) (29G) (37G) (44N, 24G) (22G, 21G) (31G) () **Opponents:** (37G) (35G,37N,39G) (26G,25G) () (40B, 23G) (48N,42G, 27G) (38G) (31G,33G30G) () (39G),47N37G) () () (33G,54G) (40N,35G,33N,42N) (30G,44G) (30G,33G, 34G)

### SACKS

.I Walker

Kearse 10.0, Evans 5.5, Fisk 2.5, Carter 2.0, Rolle 2.0, Smith 2.0, Favors 1.5, Morris 1.5, Bulluck 1..0, Chamberlin 1.0, Ford  $\underline{1.0}$ , Godfrey 1.0, Robinson 1.0

Titans 32.0, Opponents 43.0

TACKLES (Solo-Assists-Total)
Godfrey (79-32-111), Robinson (58-43-101) Phenix (63-24-87), Evans (53-24-77), Fisk (38-30-68), Kearse (39-25-64), Bulluck (35-29-64), Carter (39-22-61), Favors (34-27-61), A. Dyson (52-6-58), Rolle (52-4-56), Morris (34-12-46), Ford (24-20-44), Jenkins (12-3-15), Porter (26-5-31), Bishop (22-5-27), Mitchell (22-3-25), Salave'a (6-12-18), J. Walker (8-9-17), Smith (8-8-16). Chamberlin (12-3-15), Booker (6-2-8), Myers (2-2-4), Thomas (2-1-3), Green (1-0-1)

Team Totals: 751-352-1103

### **USUAL STARTING LINEUP**

#### **OFFENSE**

WR

Erron Kinney (88) TE/FB Brad Hopkins (72) Zach Piller (69)
Bruce Matthews (74) LG С RG Benji Olson (75) RT Fred Miller (71) TE Frank Wycheck (89) WR Kevin Dyson (87) Steve McNair (9) RB Eddie George (27)

Derrick Mason (85)

### DEFENSE

Kevin Carter (93) Josh Evans (91) Jason Fisk (97) IT RT RE Jevon Kearse (90) LLB Greg Favors (51) Randall Godfrey (56) Eddie Robinson (55) MLB RLB Andre Dyson (22) LCB RCB Samari Rolle (21) SS Aric Morris (28) Perry Phenix (35) FS

#### **SPECIALISTS**

Joe Nedney (6) Craig Hentrich (15)

### Pro Bowl All-Pro

GM: Floyd Reese; Head Coach: Jeff Fisher Asst. Coaches: Mike Heimerdinger (off. coord.), Jim Schwartz (def. coord.), George Henshaw (asst. head coach/off.), Gunther Cunningham (asst. head coach defense/LB), Chuck Cecil (def. asst.), Craig Johnson (off. asst.), Alan Lowry (ST), Mike Munchak (OL), Sherman Smith (RB), Steve Walters (WR), Jim Washburn (DL), Steve Watterson (strength & rehab.), Everett Withers (DB)

### AMERICAN FOOTBALL CONFERENCE STANDINGS

AFC EAST	W	L	Т	PCT.
New England	11	5	0	.688
* Miami	11	5	0	.688
* N.Y. Jets	10	6	0	.625
Indianapolis	6	10	0	.375
Buffalo	3	13	0	.188
AFC CENTRAL	W	L	Т	Pct.
Pittsburgh	13	3	0	.812
* Baltimore	10	6	0	.625
Cleveland	7	9	0	.438
Tennessee	7	9	0	.438
Jacksonville	6	10	0	.375
Cincinnati	6	10	0	.375
AFC WEST	W	L	Т	Pct.
Oakland	10	6	0	.625
Seattle	9	7	0	.562
Denver	8	8	0	.500
Kansas City	6	10	0	.375
San Diego	5	11	0	.312

### NATIONAL FOOTBALL CONFERENCE STANDINGS

NFC EAST	W	L	Т	PCT.
Philadelphia	11	5	0	.688
Washington	8	8	0	.500
N.Y. Giants	7	9	0	.438
Arizona	7	9	0	.438
Dallas	5	11	0	.312
NFC CENTRAL	W	L	Т	Pct.
Chicago	13	3	0	.812
* Green Bay	12	4	0	.750
* Tampa Bay	9	7	0	.562
Minnesota	5	11	0	.312
Detroit	2	14	0	.125
NFC WEST	W	L	Т	Pct.
St. Louis	14	2	0	.875
<ul> <li>* San Francisco</li> </ul>	12	4	0	.750
New Orleans	7	9	0	.438
Atlanta	7	9	0	.438

15

0

.062

\* Wild Card for Playoffs

Carolina

Tennessee Titans Updated Abridged History

# 2000 SEASON (13-3 REGULAR SEASON, 0-1 PLAYOFFS) • 1ST PLACE AFC CENTRAL

DATE	OPPONENT	SCORE	W/L	ATT
Sep. 3	at Buffalo	13-16	L	77,492
Sep. 10	KANSAS CITY	17-14*	W	68,203
Sep. 17	BYE			
Sep. 24	at Pittsburgh	23-20	W	51,769
Oct. 1	NY GIANTS	28-14	W	68,341
Oct. 8	at Cincinnati	23-14	W	63,406
Oct. 16	JACKSONVILLE	27-13	W	68,498
Oct. 22	at Baltimore	14-6	W	69,200
Oct. 30	at Washington	27-21	W	83,472
Nov. 5	PITTSBURGH	9-7	W	68,498
Nov. 12	BALTIMORE	23-24	L	68,490
Nov. 19	CLEVELAND	24-10	W	68,498
Nov. 26	at Jacksonville	13-16	L	65,454
Dec. 3	at Philadelphia	15-13	W	65,639
Dec. 10	CINCINNATI	35-3	W	68,498
Dec. 17	at Cleveland	24-0	W	72,318
Dec. 25	DALLAS	31-0	W	68,498
Jan. 7	BALTIMORE	10-24	L	68,527
* Overtime				

	TITANS	OPP
Total First Downs	299	215
Rushing	107	62
Passing	167	134
Penalty	25	19
3rd Down: Made/Att	97/228	68/221
3rd Down Pct.	42.5	30.8
4th Down: Made/Att	4/11	1/12
4th Down Pct.	36.4	8.3
Possession Avg.	33:48	26:12
Total Net Yards	5350	3814
Avg. Per Game	334.4	238.4
Total Plays	1036	908
Avg. Per Play	5.2	4.2
Net Yards Rushing	2085	1390
Avg. Per Game	130.3	86.9
Total Rushes	546	387
Net Yards Passing	3265	2424
Avg. Per Game	204.1	151.5
Sacked/Yards Lost	28/165	55/337
Gross Yards	3430	2761
Att./Comp.	462/286	466/242
Completion Pct.	61.9	51.9
Had Intercepted	16	17
Punts/Average	76/40.8	105/42.7
Net Punting Avg.	76/36.3	105/35.0
Penalties/Yards	107/870	97/778
Fumbles/Ball Lost	24/14	39/13
Touchdowns	38	20
Rushing	14	7
Passing	18	10
Returns	6	3

Opponents		36	50	3	0 7	5 (	)	191
SCORING	TD	RU	PA	RT	PAT	FG	s	TP
Del Greco	0	0	0	0	37/38	27/33	0	118
George	16	14	2	0			0	96
Mason	6	0	5	1			0	36
Wycheck	4	0	4	0			0	24
Neal	2	0	2	0			0	12
Thigpen	2	0	2	0			0	12
Bulluck	1	0	0	1			0	6
K.Dyson	1	0	1	0			0	6
Ford	1	0	0	1			0	6
Godfrey	1	0	0	1			0	6
Kinney	1	0	1	0			0	6
Phenix	1	0	0	1			0	6
Rolle	1	0	0	1			0	6
Thomas	1	0	1	0			0	6
Hentrich	0	0	0	0	0/0	0/1	0	0
Titans	38	14	18	6	37/38	27/34	0	346
Opponents	20	7	10	3	20/20	17/22	0	191

111

## 2-point conversions: Titans 0-0, Opponents 0-0

BY PERIODS

RUSHING	No	Yds	Avg	Lg	TD
George	403	1509	3.7	35t	14
McNair	71	404	5.7	25	0
Thomas	61	175	2.9	20	0
Mason	1	1	1.0	1	0
Neal	1	-2	-2.0	-2	0
O'Donnell	9	-2	2	4	0
Titans	546	2085	3.8	35t	14
Opponents	387	1390	3.6	80t	7

(10 0 112002) 111	<u>G_rc</u>	J. 1., U		,	
RECEIVING	No	Yds	Avg	Lg	TD
Wycheck	70	636	9.1	26	4
Mason	63	895	14.2	34	5
George	50	453	9.1	24	2
Sanders	33	536	16.2	54	0
Kinney	19	197	10.4	19	1
Thigpen	15	289	19.3	56t	2
Pickens	10	242	24.2	67	0
Neal	9	31	3.4	8	2
Thomas	8	35	4.4	9t	1
Dyson	6	104	17.3	30t	1
Roan	3	12	4.0	6	0
Titans	286	3430	12.0	67	18
Opponents	242	2761	11.4	48	10
INTERCEPTIONS	No	Yds	Avg	Lg	TD
Rolle	7	140	20.0	81t	1
Sidney	3	19	6.3	19	0
Godfrey	2	25	12.5	24t	1
D. Walker	2	4	2.0	4	0
Phenix	1	87	87.0	87t	1
Bulluck	1	8	8.0	8t	1
Booker	1	2	2.0	2	0
Titans	17	285	16.8	87t	4
Onnonents	16	236	148	42t	3

Орронсию					14.0	721		٠	
PUNTING	No	Yds	Avg	Net	ТВ	In	Lg	В	
Hentrich	76	3101	40.8	36.3	9	33	67	0	
Titans	76	3101	40.8	36.3	9	33	67	0	
Opponents	105	4484	42.7	35.0	7	30	64	0	

PUNT RETURNS	No	FC	Yds	Avg	Lg	TD
Mason	51	17	662	13.0	69t	1
Thigpen	1	1	9	9.0	9	0
D.Walker	1	0	0	0.0	0	0
Titans	53	18	671	12.7	69t	1
Opponents	28	21	160	5.7	20	0
KICKOFF RETUR	NS	No	Yds	Avg	Lg	TD
Mason		42	1132	27.0	66	0
Coleman		2	54	27.0	27	0
Leach		1	10	10.0	10	0
Neal		1	15	15.0	15	0
Thornton		1	16	16.0	16	0
Titans		47	1227	26.1	66	0
Opponents		76	1587	20.9	38	0
FIELD GOALS		1-19	20-29	30-39	40-49	50+
Del Greco		0/0	13/15	7/8	6/9	1/1

Opponents	0/0	5/5	6/8	6/7	0/2
<b>Del Greco:</b> (38G, 27G) (3 33N, 34G) (26G, 44N, 28					
(23G, 43N) (22G) (30G, 3 () (33G) (21G)					

0/0

0/0

13/15

0/0

0/0

0/1

Opponents: (51N, 42G, 41G, 33G) (36N) (32G, 32G, 50N) () (35B, 46N) (23G, 45G) (21G, 38G) () () (45G) (38G) (27G, 20G, 38G) (23G, 40G) (45G) () ()

Hentrich

PTS

346

92

SACKS
Kearse 11.5, Holmes 8.0, Favors 5.5, Robinson 4.0, Salave'a 4.0, Thornton 4.0, Embray 3.5, Godfrey 3.0, Bishop 2.5, Smith 2.5, Fisk 2.0, Ford 2.0, Rolle 1.5, Killens 1.0 Titans 55.0, Opponents 28.0

TACKLES (Solo-Assists-Total)
Godfrey (97-72-169), Bishop (76-29-105), Robertson (62-30-92), Robinson (59-32-91), Kearse (53-31-84), Fisk (41-35-76), Holmes (44-29-73), Favors (37-24-61), Thornton (27-28-55), Ford (28-19-47), Salave'a (22-21-43), Walker (40-3-43), Rolle (27-15-42), Phenix (20-5-25), Sidney (15-6-21), Bulluck (13-8-21), Booker (11-9-20), Embray (7-9-16), Myers (8-3-11), McCullough (6-2-8), Smith (4-2-6), Chamberlin (0-2-2), Killens (2-0-2), Morris (0-1-1)

Team Totals: 693-416-1109

### **USUAL STARTING LINEUP**

OFFEN	SE
WR	Derrick Mason (85)
LT	Brad Hopkins (72)
LG	Bruce Matthews (74)
С	Kevin Long (60)
RG	Benji Olson (75)
RT	Fred Miller (71)
TE	Frank Wycheck (89)
WR	Chris Sanders (81)
QB	Steve McNair (9)
RB	Eddie George (27)

Lorenzo Neal (41)

### DEFENSE

LE	Jevon Kearse (90)
LT	John Thornton (78)
RT	Jason Fisk (97)
RE	Kenny Holmes (99)
LLB	Greg Favors (51)
MLB	Randall Godfrey (56)
RLB	Eddie Robinson (55)
LCB	Denard Walker (25)
RCB	Samari Rolle (21)
SS	Blaine Bishop (23)
FS	Marcus Robertson (31)

#### **SPECIALISTS**

Al Del Greco (3) Craig Hentrich (15)

### Pro Bowl All-Pro

GM: Floyd Reese; Head Coach: Jeff Fisher Asst. Coaches: Mike Heimerdinger (off. coord.), Gregg Williams (def. coord.), George Henshaw (asst. head coach/off.), Jerry Gray (DB), Craig Johnson (off. asst.), Alan Lowry (ST), Mike Munchak (OL), Jim Schwartz (LB), Sherman Smith (RB), Ronnie Vinklarek (def. asst.), Steve Walters (WR), Jim Washburn (DL), Steve Watterson (strength &

## AMERICAN FOOTBALL CONFERENCE STANDINGS

AFC EAST	VV	L	- 1	PCI.
Miami	11	5	0	.688
<ul> <li>* Indianapolis</li> </ul>	10	6	0	.625
N.Y. Jets	9	7	0	.563
Buffalo	8	8	0	.500
New England	5	11	0	.313
AFC CENTRAL	W	L	Т	Pct.
Tennessee	13	3	0	.813
* Baltimore	12	4	0	.750
Pittsburgh	9	7	0	.563
Jacksonville	7	9	0	.438
Cincinnati	4	12	0	.250
Cleveland	3	13	0	.188
AFC WEST	W	L	Т	Pct.
Oakland	12	4	0	.750
* Denver	11	5	0	.688
Kansas City	7	9	0	.438
Seattle	6	10	0	.375
San Diego	1	15	0	.063

## NATIONAL FOOTBALL CONFERENCE STANDINGS

NFC EAST	W	L	Т	PCT.
N.Y. Giants	12	4	0	.750
* Philadelphia	11	5	0	.688
Washington	8	8	0	.500
Dallas	5	11	0	.313
Arizona	3	13	0	.188
NFC CENTRAL	W	L	Т	Pct.
Minnesota	11	5	0	.688
<ul> <li>* Tampa Bay</li> </ul>	10	6	0	.625
Green Bay	9	7	0	.563
Detroit	9	7	0	.563
Chicago	5	11	0	.313
NFC WEST	W	L	Т	Pct.
New Orleans	10	6	0	.625
* St. Louis	10	6	0	.625
Carolina	7	9	0	.438
San Francisco	6	10	0	.375
Atlanta	4	12	0	250

\* Wild Card for Playoffs

PASSING	Att	Cmp	Pct	Yards	Yds/Att	TD	Int	Lg	Sk/Yds	Rating
McNair	396	248	62.6	2847	7.19	15	13	56t	24/141	83.2
O'Donnell	64	36	56.3	530	8.28	2	3	67	3/23	74.3
Wycheck	2	2	100.0	53	26.50	1	0	30t	0/0	158.3
Titans	462	286	61.9	3430	7.42	18	16	67	28/165	83.2
Opponents	466	242	51.9	2761	5.92	10	17	48	55/337	62.0

## 1999 SEASON (13-3 REGULAR SEASON, 3-1 PLAYOFFS) • 2ND PLACE AFC CENTRAL

DATE	OPPONENT	SCORE	W/L	ATT
Sep. 12	CINCINNATI	36-35	W	65,272
Sep. 19	CLEVELAND	26-9	W	65,904
Sep. 26	at Jacksonville	20-19	W	61,502
Oct. 3	at San Francisco	22-24	L	67,447
Oct. 10	BALTIMORE	14-11	W	65,486
Oct. 17	at New Orleans	24-21	W	51,875
Oct. 24	BYE			
Oct. 31	ST. LOUIS	24-21	W	66,415
Nov. 7	at Miami	0-17	L	74,109
Nov. 14	at Cincinnati	24-14	W	46,017
Nov. 21	PITTSBURGH	16-10	W	66,619
Nov. 28	at Cleveland	33-21	W	72,008
Dec. 5	at Baltimore	14-41	L	67,854
Dec. 9	OAKLAND	21-14	W	66,357
Dec. 19	ATLANTA	30-17	W	66,196
Dec. 26	JACKSONVILLE	41-14	W	66,641
Jan. 2	at Pittsburgh	47-36	W	48,025
Jan. 8	BUFFALO	22-16	W	66,782
Jan. 16	at Indianapolis	19-16	W	57,097
Jan. 23	at Jacksonville	33-14	W	75,206
Jan. 30	ST. LOUIS	16-23	L	72,625
* Overtime				

	TITANS	OPP
Total First Downs	294	300
Rushing	109	81
Passing	167	193
Penalty	18	26
3rd Down: Made/Att	83/217	70/200
3rd Down Pct.	38.2	35.0
4th Down: Made/Att	7/12	4/14
4th Down Pct.	58.3	28.6
Possession Avg.	31:30	28:30
Total Net Yards	5296	5245
Avg. Per Game	331.0	327.8
Total Plays	1011	994
Avg. Per Play	5.2	5.3
Net Yards Rushing	1811	1550
Avg. Per Game	113.2	96.9
Total Rushes	459	383
Net Yards Passing	3485	3695
Avg. Per Game	217.8	230.9
Sacked/Yards Lost	25/137	54/305
Gross Yards	3622	4000
Att./Comp.	527/304	557/312
Completion Pct.	57.7	56.0
Had Intercepted	13	16
Punts/Average	90/42.5	80/42.9
Net Punting Avg.	90/38.1	80/37.2
Penalties/Yards	114/1069	128/1010
Fumbles/Ball Lost	17/9	39/24
Touchdowns	46	39
Rushing	19	8
Passing	23	26
Returns	4	5

SCORING	TD	RU	PA	RT	PAT	FG	s	TP
		_					_	
Del Greco	0	0	0	0	43/43	21/25	0	106
E. George	13	9	4	0			0	78
McNair	8	8	0	0			0	48
Dyson	4	0	4	0			0	24
Thigpen	4	0	4	0			0	24
Neal	3	1	2	0			0	18
Roan	3	0	3	0			0	18
Byrd	2	0	2	0			0	12
Wycheck	2	0	2	0			0	12
Harris	1	0	1	0			0	8
Kearse	1	0	0	1			0	6
Mason	1	0	0	1			0	6
Mitchell	1	0	0	1			0	6
Sanders	1	0	1	0			0	6
Thomas	1	1	0	0			0	6
Walker	1	0	0	1			0	6
Thornton	0	0	0	0			1	2
Titans	46	19	23	4	43/43	21/25	4	392
Opponents	39	8	26	5	33/33	15/22	2	324

**BY PERIODS** 

Opponents

113

44

93

103

### 2-point conversions: Harris, Titans 1-3, Opponents 4-6

RUSHING	No	Yds	Avg	Lg	TD
E. George	320	1304	4.1	40	9
McNair	72	337	4.7	38	8
Thomas	43	164	3.8	22	1
Dyson	1	3	3.0	3	0
Hentrich	2	1	0.5	1	0

PASSING	Att	Cmp	Pct	Yards	Yds/Att	TD	Int	Lg	Sk/Yds	Rating
McNair	331	187	56.5	2179	6.58	12	8	65t	16/74	78.6
O'Donnell	195	116	59.5	1382	7.09	10	5	54t	9/63	87.6
Wycheck	1	1	100.0	61	61.00	1	0	61t	0/0	158.3
Titans	527	304	57.7	3622	6.87	23	13	65t	25/137	83.1
Opponents	557	312	56.0	4000	7.18	26	16	78t	54/305	82.3

Neal	2	1	0.5	1t	1
O'Donnell	19	1_	0.1	4	0
Titans	459	1811	3.9	40	19
Opponents	383	1550	4.0	72	8
RECEIVING	No	Yds	Avg	Lg	TD
Wycheck	69	641	9.3	35	2
Dyson	54	658	12.2	47t	4
E. George	47	458	9.7	54t	4
Thigpen	38	648	17.1	35	4
Harris	26	297	11.4	62t	1
Sanders	20	336	16.8	48t	1
Byrd	14	261	18.6	65t	2
Roan	9	93	10.3	24t	3
Thomas	9	72	8.0	26	0
Mason	8	89	11.1	31	0
Neal	7	27	3.9	8	2
Kent	3	42	14.0	25	0
Titans	304	3622	11.9	65t	23
Opponents	312	4000	12.8	78t	26
INTERCEPTIONS	No	Yds	Avg	Lg	TD
Rolle	4	65	16.3	30	0
Sidney	3	12	4.0	7	0
Holmes	2	17	8.5	19	0
Dorsett	1	43	43.0	43	0

INTERCEPTIONS	No	Yds	Avg	Lg	TD
Rolle	4	65	16.3	30	0
Sidney	3	12	4.0	7	0
Holmes	2	17	8.5	19	0
Dorsett	1	43	43.0	43	0
Mitchell	1	42	42.0	42t	1
Bowden	1	29	29.0	29	0
Walker	1	27	27.0	27	0
Fisk	1	17	17.0	17	0
Robertson	1	3	3.0	3	0
Jackson	1	2	2.0	2	0
Titans	16	257	16.1	43	1
Opponents	13	227	17.5	47t	2

PUNTING	No	Yds	Avg	Net	TB	In	Lg	В
Hentrich	90	3824	42.5	38.1	3	35	78	0
Titans	90	3824	42.5	38.1	3	35	78	0
Opponents	80	3435	42.9	37.2	5	25	72	2

26	15	225	0.7		
_		220	8.7	65t	1
8	2	59	7.4	12	0
2	0	8	4.0	8	0
1	0	18	18.0	18	0
1	0	23	23.0	23	0
1	0	4	4.0	4	0
1	0	21	21.0	21	0
40	17	358	9.0	65t	1
45	22	335	7.4	32	0
	1 1 1 1 40	8 2 2 0 1 0 1 0 1 0 1 0 40 17	8 2 59 2 0 8 1 0 18 1 0 23 1 0 4 1 0 21 40 17 358	8 2 59 7.4 2 0 8 4.0 1 0 18 18.0 1 0 23 23.0 1 0 4 4.0 1 0 21 21.0 40 17 358 9.0	8 2 59 7.4 12 2 0 8 4.0 8 1 0 18 18.0 18 1 0 23 23.0 23 1 0 4 4.0 4 1 0 21 21.0 21 40 17 358 9.0 65t

KICKOFF RETURNS	No	Yds	Avg	Lg	TD
Mason	41	805	19.6	41	0
Preston TM	5	119	23.8	29	0
S. George	4	63	15.8	22	0
Byrd	2	16	8.0	9	0
Kent	2	24	12.0	13	0
Neal	2	15	7.5	14	0
Titans	56	1042	18.6	41	0
Opponents	76	1596	21.0	99t	2

FIELD GOALS	1-19	20-29	30-39	40-49	50+
Del Greco	1/1	8/8	7/9	4/6	1/1
Titans	1/1	8/8	7/9	4/6	1/1
Opponents	0/0	4/4	4/7	6/9	1/2

**Del Greco**: (50G, 33G) (35G,44N) (44G, 48G) (21G, 22G,28G) () (42N,19G) (27G) (33N) (26G) () (27G,31G, 37N) (39G,33G) () (38G,27G,43N) (30G,20G) (42G)

Opponents: (33G,38G) (41G) (42G) (39G) (44G,46G,50G) (24G,42G) (54N,38N) (43N,46G) (32N) (44N,24G) () (21G,27G) (32N,45N) (32G) () ()

392

324

Kearse 14.5, Robinson 6.0, Ford 5.5, Thornton 4.5, Fisk 4.0, Holmes 4.0, Bowden 3.5, Evans 3.5. Rolle 3.0, Bishop 2.5, Jones 1.0, Frederick 0.5, Jackson 0.5, Robertson 0.5, Wortham

0.5 Titans 54.0, Opponents 25.0

## TACKLES (Solo-Assists-Total)

Bishop (80-33-113), Robinson (84-49-113), Robertson (64-28-92), Kearse (59-26-85), Bowden (54-27-81), Wortham (50-31-81), Fisk (41-39-80), Rolle (57-13-70), Walker (47-9-56), Evans (26-28-54), Ford (26-15-41), Phenix (32-7-39), Sidney (34-5-39), Holmes (20-18-38), Thornton (23-10-33), Killens (13-12-25), Jackson (18-4-22), Colman (12-9-21), Jones (12-7-19), Dorsett (10-1-11), Frederick (2-8-10), Salave'a (4-6-10), Mitchell (6-1-7), McCullough (3-0-3)
Team Totals: 760-383-1143

### **USUAL STARTING LINEUP**

#### **OFFENSE** Kevin Dyson (87) WR Brad Hopkins (72) LT Bruce Matthews (74) C RG Kevin Long (60) Benii Olson (75)

RT Jon Runyan (69) ΤE Frank Wycheck (89) WR Yancey Thigpen (82) Steve McNair (9) QB Eddie George (27) FΒ Lorenzo Neal (41)

### DEFENSE

<u>LE</u> Jevon Kearse (90) Josh Evans (91) Jason Fisk (97) IT RT RE Kenny Holmes (99) LLB Eddie Robinson (55) MLB Barron Wortham (52) Joe Bowden (58) RLB Denard Walker (25) LCB RCB Samari Rolle (21) SS Blaine Bishop (23) Marcus Robertson (31) FS

#### **SPECIALISTS**

Al Del Greco (3) Craig Hentrich (15)

Pro Bowl All-Pro

GM: Floyd Reese; Head Coach: Jeff Fisher Asst. Coaches: George Henshaw (asst. head coach/ run game), Les Steckel (off. coord.), Gregg Williams (def. coord.), Bart Andrus (QB), O'Neill Gilbert (LB), Jerry Gray (DB), Alan Lowry (ST), Mike Munchak (OL), Jim Schwartz (def. asst.), Sherman Smith (RB), Steve Walters (WR), Jim Washburn (DL), Steve Watterson (strength & rehab.)

## AMERICAN FOOTBALL CONFERENCE STANDINGS

AFC EAST	w	L	Т	PCT.
Indianapolis	13	3	0	.813
* Buffalo	11	5	0	.688
* Miami	9	7	0	.563
N.Y. Jets	8	8	0	.500
New England	8	8	0	.500
AFC CENTRAL	W	L	Т	Pct.
Jacksonville	14	2	0	.875
* Tennessee	13	3	0	.813
Baltimore	8	8	0	.500
Pittsburgh	6	10	0	.375
Cincinnati	4	12	0	.250
Cleveland	2	14	0	.125
AFC WEST	W	L	Т	Pct.
Seattle	9	7	0	.563
Kansas City	9	7	0	.563
Oakland	8	8	0	.500
San Diego	8	8	0	.500
Denver	6	10	0	.375

## NATIONAL FOOTBALL CONFERENCE STANDINGS

NFC EAST	w	L	Т	PCT.
Washington	10	6	0	.625
* Dallas	8	8	0	.500
N.Y. Giants	7	9	0	.438
Arizona	6	10	0	.375
Philadelphia	5	11	0	.313
NFC CENTRAL	W	L	Т	Pct.
Tampa Bay	11	5	0	.688
* Minnesota	10	6	0	.625
* Detroit	8	8	0	.500
Green Bay	8	8	0	.500
Chicago	6	10	0	.375
NFC WEST	W	L	Т	Pct.
St. Louis	13	3	0	.813
Carolina	8	8	0	.500
Atlanta	5	11	0	.313
San Francisco	4	12	0	.250
New Orleans	3	13	0	.188

\* Wild Card for Playoffs

1998 (8-8)								
DATE	OPPONENT	SCORE	W/L	ATT				
Sep. 6	at Cincinnati	23-14	W	55,848				
Sep.13	SAN DIEGO	7-13	L	41,089				
Sep. 20	at New England	16-27	L	59,973				
Sep. 27	JACKSONVILLE	22-27	L	34,656				
Oct. 4	BYE							
Oct. 11	at Baltimore	12-8	W	68,561				
Oct. 18	CINCINANATI	44-14	W	33,288				
Oct. 25	CHICAGO	20-23	L	40,089				
Nov. 1	at Pittsburgh	41-31	W	58,222				
Nov. 8	at Tampa Bay	31-22	W	65,054				
Nov. 15	PITTSBURGH	23-14	W	41,104				
Nov. 22	NY JETS	3-24	L	37,084				
Nov. 29	at Seattle	18-20	L	59,048				
Dec. 6	BALTIMORE	16-14	W	31,124				
Dec. 13	at Jacksonville	16-13	W	65,657				
Dec. 20	at Green Bay	22-30	L	59,888				
Dec. 26	MINNESOTA	16-26	L	41,121				

	1997	(8-8)
OPPONENT		sco

1997 (0-0)							
DATE	OPPONENT	SCORE	W/L	ATT			
Aug. 31	OAKLAND	24-21*	W	30,171			
Sep. 7	at Miami	13-16*	L	64,439			
Sep. 14	BYE						
Sep. 21	BALTIMORE	10-36	L	17,737			
Sep. 28	at Pittsburgh	24-37	L	57,507			
Oct. 5	at Seattle	13-16	L	49,897			
Oct. 12	CINCINNATI	30-7	W	17,071			
Oct. 19	WASHINGTON	28-14	W	31,042			
Oct. 26	at Arizona	41-14	W	44,030			
Nov. 2	JACKSONVILLE	24-30	L	27, 208			
Nov. 9	NY GIANTS	10-6	W	26,744			
Nov. 16	at Jacksonville	9-17	L	70,070			
Nov. 23	BUFFALO	31-14	W	23,571			
Nov. 27	at Dallas	27-14	W	63,421			
Dec.4	at Cincinnati	14-41	L	49,086			
Dec. 14	at Baltimore	19-21	L	60,558			
Dec. 21	PITTSBURGH	16-6	W	50,677			
* Overtime							

## 1996 (8-8)

DATE	OPPONENT	SCORE	W/L	ATT
Sep. 1	KANSAS CITY	19-20	L	27,725
Sep. 8	at Jacksonville	34-27	W	66,468
Sep. 15	BALTIMORE	29-13	W	20,082
Sep. 22	BYE			
Sep. 29	at Pittsburgh	16-30	L	58,608
Oct. 6	at Cincinnati	30-27*	W	44,680
Oct. 13	at Atlanta	23-13	W	35,401
Oct. 20	PITTSBURGH	23-13	W	50,337
Oct. 27	SAN FRANCISCO	9-10	L	53,664
Nov. 3	at Seattle	16-23	L	36,320
Nov. 10	at New Orleans	31-14	W	34,121
Nov. 17	MIAMI	20-23	L	47,358
Nov. 24	CAROLINA	6-31	L	20,107
Dec. 1	at NY Jets	35-10	W	21,731
Dec. 8	JACKSONVILLE	17-23	L	20,196
Dec. 15	CINCINNATI	13-21	L	15,131
Dec. 22	at Baltimore	24-21	W	52,704
* Overtime				

## 1995 (7-9)

DATE	OPPONENT	SCORE	W/L	ATT
Sep. 3	at Jacksonville	10-3	W	72,363
Sep. 10	PITTSBURGH	17-34	L	44,122
Sep. 17	CLEVELAND	7-14	L	36,077
Sep. 24	at Cincinnati	38-28	W	46,332
Oct. 1	JACKSONVILLE	16-17	L	36,346
Oct. 8	at Minnesota	17-23*	L	56,430
Oct. 15	BYE			
Oct. 22	at Chicago	32-35	L	63,545
Oct. 29	TAMPA BAY	19-7	W	31,489
Nov. 5	at Cleveland	37-10	W	57,881
Nov. 12	CINCINNATI	25-32	L	32,998
Nov. 19	at Kansas City	13-20	L	77,576
Nov. 26	DENVER	42-33	W	36,113
Dec. 3	at Pittsburgh	7-21	L	56,013
Dec. 10	DETROIT	17-24	L	35,842
Dec. 17	NY JETS	23-6	W	35,873
Dec. 24 * Overtime	at Buffalo	28-17	W	45,253

ΛII	_TI	ME	DEC	ULTS
AL			NEO	OLIO

1994 (2-14)											
DATE OPPONENT SCORE W/L ATT											
Sep. 4	at Indianapolis	21-45	L	47,372							
Sep. 11	at Dallas	17-20	L	64,402							
Sep. 18	BUFFALO	7-15	L	55,424							
Sep. 25	CINCINNATI	20-13	W	44,253							
Oct. 3	at Pittsburgh	14-30	L	57,274							
Oct. 9	BYE										
Oct. 13	CLEVELAND	8-11	L	50-364							
Oct. 24	at Philadelphia	6-21	L	65,233							
Oct. 30	at L.A. Raiders	14-17	L	40,473							
Nov. 6	PITTSBURGH	9-12*	L	47,822							
Nov. 13	at Cincinnati	31-34	L	54,908							
Nov. 21	NY GIANTS	10-13	L	53,201							
Nov. 27	at Cleveland	10-34	L	65,088							
Dec. 4	ARIZONA	12-30	L	39,821							
Dec. 11	SEATTLE	14-16	L	31,453							
Dec. 18	at Kansas City	9-31	L	79,319							
Dec. 24	NY JETS	24-10	W	31,176							
* Overtime											

# 1993 (12-4, AFC CENTRAL CHAMPIONS) OPPONENT SCORE W/L

DATE	OPPONENT	SCORE	W/L	ATT	
Sep. 5	at New Orleans	21-33	L	69,029	
Sep.12	KANSAS CITY	30-0	W	59,780	
Sep. 19	at San Diego	17-18	L	58,519	
Sep. 26	L.A. RAMS	13-28	L	53,072	
Oct. 3	BYE				
Oct. 11	at Buffalo	7-35	L	79,613	
Oct. 17	at New England	28-14	W	51,037	
Oct. 24	CINCINNATI	28-12	W	50,039	
Oct. 31	BYE				
Nov. 7	SEATTLE	24-14	W	50,447	
Nov. 14	at Cincinnati	38-3	W	42,347	
Nov. 21	at Cleveland	27-20	W	71,668	
Nov. 28	PITTSBURGH	23-3	W	61,238	
Dec. 5	ATLANTA	33-17	W	58,186	
Dec. 12	CLEVELAND	19-17	W	58,720	
Dec. 19	at Pittsburgh	26-17	W	57,592	
Dec. 25	at San Francisco	10-7	W	61,744	
Jan. 2	NY JETS	24-0	W	61,040	
Jan. 16	KANSAS CITY	20-28	L	64,011	

## 1992 (10-6, AFC WILD CARD)

	1332 (10 0, 71	O MILD OA	ושוו	
DATE	OPPONENT	SCORE	W/L	ATT
Sep. 6	PITTSBURGH	24-29	L	63,713
Sep. 13	at Indianapolis	20-10	W	44,851
Sep. 20	KANSAS CITY	23-20*	W	60,955
Sep. 27	SAN DIEGO	27-0	W	57,491
Oct. 4	BYE			
Oct. 11	at Cincinnati	38-24	W	54,254
Oct. 18	at Denver	21-27	L	74,827
Oct. 25	CINCINNATI	26-10	W	58,701
Nov. 1	at Pittsburgh	20-21	L	58,074
Nov. 8	CLEVELAND	14-24	L	57,348
Nov. 15	at Minnesota	17-13	W	56,726
Nov. 22	at Miami	16-19	L	63,597
Nov. 26	at Detroit	24-21	W	73,711
Dec. 7	CHICAGO	24-7	W	62,193
Dec. 13	GREEN BAY	14-16	L	57,285
Dec. 20	at Cleveland	17-14	W	59,898
Dec. 27	BUFFALO	27-3	W	61,742
Jan. 3	at Buffalo	38-41*	L	75,141
* Overtime				

## 1991 (11-5, AFC CENTRAL CHAMPIONS)

DATE	OPPONENT	SCORE	W/L	ATT
Sep. 1	L.A. RAIDERS	47-17	W	61,367
Sep. 8	at Cincinnati	30-7	W	56,463
Sep. 16	KANSAS CITY	17-7	W	61,058
Sep. 22	at New England	20-24	L	30,702
Sep. 29	BYE			
Oct. 6	DENVER	42-14	W	59,145
Oct. 13	at NY Jets	23-20	W	70,758
Oct. 20	at Miami	17-13	W	60,705
Oct. 27	CINCINNATI	25-3	W	58,634
Nov. 3	at Washington	13-16*	L	55,096
Nov. 10	DALLAS	26-23*	W	63,001
Nov. 17	CLEVELAND	28-24	W	58,155
Nov. 24	at Pittsburgh	14-26	L	45,795
Dec. 2	PHILADELHIA	6-13	L	62,141
Dec. 8	PITTSBURGH	31-6	W	59,225
Dec. 15	at Cleveland	17-14	W	55,680
Dec. 21	at NY Giants	20-24	L	63,421
Dec. 29	NY JETS	17-10	W	61,485
Jan. 4	at Denver	24-26	L	75,301
* Overtime				

## 1990 (9-7, AFC CENTRAL CHAMPIONS)

199	U (9-7, AFC CENT	KAL CHA	MPION	<b>5</b> )
DATE	OPPONENT	SCORE	W/L	ATT
Sep. 9	at Atlanta	27-47	L	56,222
Sep. 16	at Pittsburgh	9-20	L	54,814
Sep. 23	INDIANAPOLIS	24-10	W	50,093
Sep. 30	at San Diego	17-7	W	48,762
Oct. 7	SAN FRANCISCO	21-24	L	59,931
Oct. 14	CINCINNATI	48-17	W	53,501
Oct. 21	NEW ORLEANS	23-10	W	57,908
Oct. 28	NY JETS	12-17	L	56,337
Nov. 4	at L.A. Rams	13-17	L	52,628
Nov. 11	BYE			
Nov. 18	at Cleveland	35-23	W	76,726
Nov. 26	BUFFALO	27-24	W	60,130
Dec. 2	at Seattle	10-13*	L	57,592
Dec. 9	CLEVELAND	58-14	W	54,469
Dec. 16	at Kansas City	27-10	W	61,756
Dec. 23	at Cincinnati	20-40	L	60,044
Dec. 30	PITTSBURGH	34-14	W	56,906
Jan. 6	at Cincinnati	14-41	L	60,012
* Overtime				

### 1989 (9-7, AFC WILD CARD)

DATE	OPPONENT	SCORE	W/L	ATT
Sep. 10	at Minnesota	7-38	L	54,015
Sep. 17	at San Diego	34-27	W	42,013
Sep. 24	BUFFALO	41-47*	L	57,278
Oct. 1	MIAMI	39-7	W	53,326
Oct. 8	at New England	13-23	L	59,828
Oct. 15	at Chicago	33-28	W	64,383
Oct. 22	PITTSBURGH	27-0	W	59,091
Oct. 29	at Cleveland	17-28	L	78,765
Nov. 5	DETROIT	35-31	W	48,056
Nov. 13	CINCINNATI	26-24	W	60,694
Nov. 19	L.A. RAIDERS	23-7	W	59,198
Nov. 26	at Kansas City	0-34	L	51,342
Dec. 3	at Pittsburgh	23-16	W	40,541
Dec. 10	TAMPA BAY	20-17	W	54,532
Dec. 17	at Cincinnati	7-61	L	47,510
Dec. 23	CLEVELAND	20-24	L	58,852
Dec. 31	PITTSBURGH	23-26*	L	58,306
* Overtime				

## 1988 (10-6, AFC WILD CARD)

DATE	OPPONENT	SCORE	W/L	ATT
Sep. 4	at Indianapolis	17-14*	W	57,251
Sep. 11	L.A. RAIDERS	38-35	W	46,050
Sep. 18	at NY Jets	3-45	L	64,683
Sep. 25	NEW ENGLAND	31-6	W	38,646
Oct. 2	at Philadelphia	23-32	L	64,692
Oct. 9	KANSAS CITY	7-6	W	39,134
Oct. 16	at Pittsburgh	34-14	W	52,229
Oct. 23	at Cincinnati	21-44	L	54,659
Oct. 30	WASHINGTON	41-17	W	48,781
Nov. 7	CLEVELAND	24-17	W	51,467
Nov. 13	at Seattle	24-27	L	60,446
Nov. 20	PHOENIX	38-20	W	43,843
Nov. 24	at Dallas	25-17	W	50,845
Dec. 4	PITTSBURGH	34-37	L	47,791
Dec. 11	CINCINNATI	41-6	W	50,269
Dec. 18	at Cleveland	23-28	L	74,610
Dec. 24	at Cleveland	24-23	W	74,977
Jan. 1	at Buffalo	10-17	L	79,532
* Overtime				

# 1987 (9-6, AFC WILD CARD) OPPONENT SCORE W/L

1907 (9-0, AT C WILD CARD)								
DATE	OPPONENT	SCORE	W/L	ATT				
Sep. 13	L.A. RAMS	20-16	W	33,186				
Sep. 20	at Buffalo	30-34	L	56,534				
Sep. 27	L.A. RAIDERS	Canceled du	ie to play	ers' strike				
+Oct. 4	at Denver	40-10	W	38,494				
+Oct. 11	at Cleveland	15-10	W	38,927				
+Oct. 18	NEW ENGLAND	7-21	L	26,294				
Oct. 25	ATLANTA	37-33	W	29,062				
Nov. 1	at Cincinnati	31-29	W	52,700				
Nov. 8	at San Francisco	20-27	L	59,740				
Nov. 15	at Pittsburgh	23-3	W	56,177				
Nov. 22	CLEVELAND	7-40	L	51,161				
Nov. 29	at Indianapolis	27-51	L	54,999				
Dec. 6	SAN DIEGO	33-18	W	31,714				
Dec. 13	at New Orleans	10-24	L	68,257				
Dec. 20	PITTSBURGH	24-16	W	38,683				
Dec. 27	CINCINNATI	21-17	W	49,775				
Jan. 3	SEATTLE	23-20*	W	49,622				
Jan. 10	at Denver	10-34	L	75,968				
+ Replacen	nent games	* Overtime						

	ALL-TIME RESULTS													
	1986 (	(5-11)			1	1981					1977	(8-6)		
DATE Sep. 7	OPPONENT at Green Bay	SCORE 31-3	W/L W	54,065	DATE Sep. 6	opponent at L.A. Rams	27-20	W/L W	63,198	DATE Sep. 18	OPPONENT NY JETS	SCORE 20-0	W/L W	39,488
Sep. 14	CLEVELANĎ	20-23	L	46,049	Sep. 13	at Cleveland	9-3	W	79,483	Sep. 25	at Green Bay	16-10	W	55,071
Sep. 21 Sep. 29	at Kansas City PITTSBURGH	13-27 16-22*	L L	43,699 42,001	Sep. 20 Sep. 27	MIAMI at NY Jets	10-16 17-33	L L	47,379 50,309	Oct. 2 Oct. 9	at Miami PITTSBURGH	7-27 27-10	L W	49,619 49,226
Oct. 5	at Detroit	13-24	L	41,960	Oct. 4	CINCINNATI	17-10	W	44,350	Oct. 16	CLEVELAND	23-24	L	47,888
Oct. 12 Oct. 19	CHICAGO at Cincinnati	7-20 28-31	L L	46,026 53,844	Oct. 11 Oct. 18	SEATTLE at New England	35-17 10-38	W L	42,671 60,474	Oct. 23 Oct. 30	at Pittsburgh at Cincinnati	10-27 10-13*	L L	48,517 53,194
Oct. 26 Nov. 2	L.A.RAIDERS at Miami	17-28 7-28	L L	41,641 43,804	Oct. 26 Nov. 1	at Pittsburgh at Cincinnati	13-26 21-34	L L	52,732 54,736	Nov. 6 Nov. 13	CHICAGO at Oakland	47-0 29-34	W L	47,226 53,667
Nov. 9	CINCINNATI	32-28	W	32,130	Nov. 8	OAKLAND	17-16	W	45,519	Nov. 20	at Seattle	22-10	W	61,519
Nov. 16 Nov. 23	at Pittsburgh INDIANAPOLIS	10-21 31-17	L W	49,724 31,792	Nov. 15 Nov. 22	at Kansas City NEW ORLEANS	10-23 24-27	L L	73,984 49,581	Nov. 27 Dec. 4	KANSAS CITY DENVER	34-20 14-24	W L	42,934 46,875
Nov. 30	at Cleveland	10-13*	L	62,309	Nov. 29	ATLANTA	27-31	L	40,201	Dec. 11	at Cleveland	19-15	W	30,898
Dec. 7 Dec. 14	at San Diego MINNESOTA	0-27 23-10	L W	40,103 32,738	Dec. 3 Dec. 13	CLEVELAND at San Francisco	17-13 6-28	W L	44,502 55,707	Dec. 18 * Overtime	CINCINNATI	21-16	W	46,212
Dec. 21 * Overtime	BUFFALO	16-7	W	31,409	Dec. 20	PITTSBURGH	21-20	W	41,056		1976	(5-9)		
	1985 (	(5-11)			198 DATE	0 (11-5, AFC CEN	TRAL CHA	AMPION W/L	IS) ATT	DATE Sep. 12	OPPONENT TAMPA BAY	SCORE 20-0	W/L W	42,228
DATE	OPPONENT	SCORE	W/L	ATT	Sep. 7	at Pittsburgh	17-31	L	54,386	Sep. 19	at Buffalo	13-3	W	61,364
Sep. 8 Sep. 15	MIAMI at Washington	26-23 13-16	W L	47,656 53,553	Sep. 15 Sep. 21	at Cleveland BALTIMORE	16-7 21-16	W	80,243 47,878	Sep. 26 Oct. 3	OAKLAND at New Orleans	13-14 31-26	L W	42,338 51,973
Sep. 22	at Pittsburgh	0-20	L	58,572	Sep. 28	at Cincinnati	13-10	W	50,413	Oct. 10	DENVER	17-3	W	47,928
Sep. 29 Oct. 6	DALLAS at Denver	10-17 20-31	L L	49,686 74,699	Oct. 5 Oct. 12	SEATTLE at Kansas City	7-26 20-21	L L	46,860 75,048	Oct. 17 Oct. 24	at San Diego CINCINNATI	27-30 7-27	L L	31,565 45,499
Oct. 13	CLEVELAND	6-21	L	38,386	Oct. 19	TAMPA BAY	20-14	W	48,167	Nov. 1	at Baltimore	14-38	L	60,020
Oct. 20 Oct. 27	CINCINNATI at St. Louis	44-27 20-10	W	35,590 43,190	Oct. 26 Nov. 2	CINCINNATI at Denver	23-3 20-16	W	49,189 74,717	Nov. 7 Nov. 14	CLEVELAND at Cincinnati	7-21 27-31	L L	39,828 53,243
Nov. 3	KANSAS CITY	23-20 0-20	W L	41,238	Nov. 10	NEW ENGLAND at Chicago	38-34	W	51,524	Nov. 21 Nov. 28	at Pittsburgh	16-32 20-14	L W	47,947 25,838
Nov. 10 Nov. 17	at Buffalo PITTSBURGH	7-30	Ĺ	21,881 45,977	Nov. 16 Nov. 23	at NY Jets	10-6 28-31*	L VV	59,390 52,358	Dec. 5	ATLANTA at Cleveland	10-13	L	56,025
Nov. 24 Dec. 1	SAN DIEGO at Cincinnati	37-35 27-45	W L	34,336 46,140	Nov. 30 Dec. 4	CLEVELAND PITTSBURGH	14-17 6-0	L W	61,514 53,960	Dec. 11	PITTSBURGH	0-21	L	44,743
Dec. 8	NY GIANTS	14-35	L	36,576	Dec. 14	at Green Bay	22-3	W	53,201		1975	(10-4)		
Dec. 15 Dec. 22	at Cleveland at Indianapolis	21-28 16-34	L L	50,793 55,818	Dec. 21 Dec. 28	MINNESOTA at Oakland	20-16 <b>7-27</b>	W	51,064 <b>52,762</b>	DATE Sep. 21	opponent at New England	SCORE 7-0	W/L W	51,934
200.22	·		_	00,010	* Overtime			_	0_,. 0_	Sep. 28	SAN DIEGO	33-17	W	33,765
DATE	1984 ( OPPONENT	(3-13) SCORE	W/L	ATT		1979 (11-5, AFC	: WILD CA	(RD)		Oct. 5 Oct. 12	CINCINNATI at Cleveland	19-21 40-10	L W	42,412 46,531
Sep. 2	L.A. RAIDERS	14-24	L	49,092	DATE	OPPONENT	SCORE	W/L	ATT	Oct. 19	WASHINGTON	13-10	W	49,566
Sep. 9 Sep. 16	INDIANAPOLIS at San Diego	21-35 14-31	L L	43,820 52,266	Sep. 2 Sep. 9	at Washington at Pittsburgh	29-27 7-38	W L	54,582 49,792	Oct. 26 Nov. 2	DETROIT at Kansas City	24-8 17-13	W	46,904 62,989
Sep. 23	at Atlanta	10-42 10-27	L L	45,248	Sep. 16	KANSAS CITY	20-6 30-27*	W	45,684	Nov. 9 Nov. 16	at Pittsburgh	17-24 20-19	L W	49,460
Sep. 30 Oct. 7	NEW ORLEANS at Cincinnati	3-13	Ĺ	43,108 43,637	Sep. 23 Sep. 30	at Cincinnati CLEVELAND	31-10	W	45,615 48,915	Nov. 16 Nov. 24	MIAMI PITTSBURGH	9-32	L VV	48,892 49,947
Oct. 14 Oct. 21	at Miami SAN FRANCISCO	10-28 21-34	L L	54,080 39,900	Oct. 7 Oct. 14	ST. LOUIS at Baltimore	17-24 28-16	L W	53,043 45,021	Nov. 30 Dec. 7	at Cincinnati at San Francisco	19-23 27-13	L W	46,128 44,015
Oct. 28	CINCINNATI	13-31	L	34,010	Oct. 21	at Seattle	14-34	L	60,705	Dec. 14	at Oakland	27-26	W	50,719
Nov. 4 Nov. 11	at Pittsburgh at Kansas City	7-35 17-16	L W	48,892 44,464	Oct. 28 Nov. 5	NY JETS at Miami	27-24* 9-6	W	45,825 70,273	Dec. 21	CLEVELAND	21-10	W	43,770
Nov. 18	NY JETS	31-20	W	40,141	Nov. 11	OAKLAND	31-17	W	48,614			(7-7)		
Nov. 25 Dec. 2	at Cleveland PITTSBURGH	10-27 23-20*	L W	46,077 39,786	Nov. 18 Nov. 22	CINCINNATI at Dallas	42-21 30-24	W	49,829 63,897	DATE Sep. 15	OPPONENT SAN DIEGO	21-14	W/L W	25,317
Dec. 9	at L.A. Rams	16-27 20-27	L L	49,092	Dec. 2 Dec. 10	at Cleveland PITTSBURGH	7-14 20-17	L W	69,112 55,293	Sep. 22	at Cleveland	7-20	L	55,242
Dec. 16 * Overtime	CLEVELAND	20-21	L	33,676	Dec. 16	PHILADELPHIA	20-26	L	49,407	Sep. 29 Oct. 6	KANSAS CITY PITTSBURGH	7-17 7-13	L L	28,538 30,049
	4002 /	(2.44)			Dec. 23 Dec. 29	DENVER at San Diego	13-7 17-14	W W	48,776 51,192	Oct. 13 Oct. 20	at Minnesota	10-51	L	48,006
DATE	1983 ( OPPONENT	SCORE	W/L	ATT	Jan. 6	at Pittsburgh	13-27	Ľ	50,475	Oct. 27	ST. LOUIS at Cincinnati	27-31 34-21	L W	26,371 55,434
Sep. 4 Sep. 11	GREEN BAY at L.A. Raiders	38-41* 6-20	L L	44,073 37,526	* Overtime					Nov. 3 Nov. 10	at NY Jets at Buffalo	27-22 21-9	W	47,218 79,144
Sep. 18	PITTSBURGH	28-40	L	44,150		1978 (10-6, AFC		•		Nov. 17	CINCINNATI	20-3	W	44,054
Sep. 25 Oct. 2	at Buffalo at Pittsburgh	13-30 10-17	L L	60,070 56,901	DATE Sep. 3	opponent at Atlanta	14-20	W/L L	57,328	Nov. 24 Dec. 1	DALLAS at Pittsburgh	0-10 13-10	L W	49,775 41,195
Oct. 9	DENVER	14-26	L	44,209	Sep. 10	at Kansas City	20-17	W	40,213	Dec. 8	at Denver	14-37	L	46,942
Oct. 16 Oct. 23	at Minnesota KANSAS CITY	14-34 10-13*	L L	58,910 39,462	Sep. 17 Sep. 24	SAN FRANCISCO LOS ANGELES	20-19 6-10	W L	46,161 45,749	Dec. 15	CLEVELAND	28-24	W	33,299
Oct. 30	at Cleveland	19-25*	L	68,851	Oct. 1	at Cleveland	16-13	W	72,776			(1-13)		
Nov. 6 Nov. 13	CINCINNATI DETROIT	14-55 27-17	L W	39,706 40,660	Oct. 8 Oct. 15	at Oakland BUFFALO	17-21 17-10	L W	52,550 47,727	DATE Sep. 16	opponent at NY Giants	14-34	W/L L	57,979
Nov. 20 Nov. 27	at Cincinnati at Tampa Bay	10-38 24-33	L L	46,375 38,625	Oct. 23 Oct. 29	at Pittsburgh at Cinncinnati	24-17 13-28	W L	48,021 50,532	Sep. 23	at Cincinnati	10-24	L	51,823
Dec. 4	MIAMI	17-24	L	39,434	Nov. 5	CLEVELAND	14-10	W	45,827	Sep. 30 Oct. 7	PITTSBURGH LA RAMS	7-36 26-31	L L	39,331 34,875
Dec. 11 Dec. 18	CLEVELAND at Baltimore	34-27 10-20	W L	29,746 20,418	Nov. 12 Nov. 20	at New England MIAMI	26-23 35-30	W	60,356 50,290	Oct. 14	DENVER et Claveland	20-48 13-42	L	32,801
* Overtime	at Ballimore	10 20	-	20,410	Nov. 26	CINCINNATI	17-10	W	43,245	Oct. 21 Oct. 28	at Cleveland at Chicago	14-35	L L	61,146 43,755
	1982	(1-8)			Dec. 3 Dec. 10	PITTSBURGH at New Orleans	3-13 17-12	L W	54,261 63,169	Nov. 4 Nov. 11	at Baltimore CLEVELAND	31-27 13-23	W	52,707 37,230
DATE	OPPONENT	SCORE	W/L	ATT	Dec. 17	SAN DIEGO	24-45	L	49,554	Nov. 18	at Kansas City	14-38	L	68,444
Sep. 12 Sep. 19	at Cincinnati SEATTLE	6-27 23-21	L W	52,268 43,117	Dec. 24 Dec. 31	at Miami at New England	17-9 31-14	W W	70,036 61,297	Nov. 25 Dec. 2	NEW ENGLAND OAKLAND	0-32 6-17	L L	27,344 25,801
Nov. 21	PITTSBURGH	10-24	L	42,338	Jan. 7	at Pittsburgh	5-34	L	49,417	Dec. 9	at Pittsburgh	7-33	L	38,004
Nov. 28 Dec. 5	at New England at NY Giants	21-29 14-17	L L	33,602 71,184						Dec. 16	CINCINNATI	24-27	L	21,955
Dec. 13 Dec. 19	DALLAS	7-37	L L	51,808 44,119										
Dec. 26	at Philadelphia CLEVELAND	14-35 14-20	L	36,559										
Jan. 2 Note: strike-	CINCINNATI shortened season	27-35	L	26,522										
					I					I				

						ALL-TIMI	E RES	ULTS	3
	1972 (					1967 (9-4-1, AFL E			
DATE	OPPONENT	SCORE	W/L	ATT	DATE	OPPONENT	SCORE	W/L	ATT
Sep. 17 Sep. 24	at Denver at Miami	17-30 13-34	L L	51,656 77,821	Sep. 9 Sep. 17	KANSAS CITY at Buffalo	20-25 20-3	L W	28,003 41,384
Oct. 1	NY JETS	26-20	W	51,423	Sep. 17 Sep. 24	at San Diego	3-13	L	36,032
Oct. 9	OAKLAND	0-34	L	51,378	Oct. 1	DENVER	10-6	W	21,798
Oct. 15	at Pittsburgh	7-24	L	42,929	Oct. 15	at New York	28-28	Т	62,729
Oct. 22	CLEVELAND	17-23	L	38,113	Oct. 22	at Kansas City	24-19	W	46,365
Oct. 29	at Cincinnati	7-30	L	59,409	Oct. 29	BUFFALO	10-3	W	30,060
Nov. 5 Nov. 12	at Cleveland PHILADELPHIA	0-20 17-18	L L	61,985 34,175	Nov. 5 Nov. 12	at Boston at Denver	7-18 20-18	L W	19,422 30,392
Nov. 12	GREEN BAY	10-23	Ĺ	41,752	Nov. 26	BOSTON	27-6	W	28,044
Nov. 26	at San Diego	20-34	L	46,289	Dec. 3	MIAMI	17-14	W	20,979
Dec. 3	at Atlanta	10-20	L	58,850	Dec. 10	OAKLAND	7-19	L	36,375
Dec. 10	PITTSBURGH	3-9	L	36,528	Dec. 16	SAN DIEGO	24-17	W	19,870
Dec. 17	CINCINNATI	17-61	L	32,482	Dec. 23	at Miami	41-10	W L	25,982
	1971 (4	1-0-1)			Dec. 31	at Oakland	7-40		53,330
DATE	OPPONENT	SCORE	W/L	ATT		1966	(3-11)		
Sep. 19	at Cleveland	0-31	L	73,387	DATE	OPPONENT	SCORE	W/L	ATT
Sep. 26	KANSAS CITY	16-20	L T	46,498	Sep. 3	DENVER	45-7	W	30,156
Oct. 3 Oct. 10	NEW ORLEANS at Washington	13-13 13-22	Ĺ	47,966 55,041	Sep. 10 Sep. 18	OAKLAND at New York	31-0 13-52	W	31,763 54,681
Oct. 17	DETROIT	7-31	Ĺ	45,885	Sep. 25	at Buffalo	20-27	Ĺ	42,526
Oct. 24	at Pittsburgh	16-23	Ĺ	45,872	Oct. 2	at Denver	38-40	Ĺ	27,203
Oct. 31	CINCINNATI	10-6	W	37,947	Oct. 16	NEW YORK	24-0	W	30,823
Nov. 7	at New England	20-28	L	53,155	Oct. 23	MIAMI	13-20	L	23,173
Nov. 14	at Oakland	21-41	L	54,705	Oct. 30	at Kansas City	23-48	L	31,676
Nov. 21 Nov. 28	at Cincinnati CLEVELAND	13-28 24-37	L L	59,390 37,921	Nov. 6 Nov. 13	at Oakland at Boston	23-38 21-27	L L	34,102 23,426
Dec. 5	PITTSBURGH	29-3	W	37,778	Nov. 13	BUFFALO	20-42	Ĺ	27,312
Dec. 12	at Buffalo	20-14	W	28,107	Dec. 4	SAN DIEGO	22-28	Ĺ	17,569
Dec. 19	SAN DIEGO	49-33	W	35,959	Dec. 11	BOSTON	14-38	L	17,100
	4070 /3	40.4)			Dec. 18	at Miami	28-29	L	20,045
DATE	1970 (3 OPPONENT	SCORE	W/L	ATT		1965	(4-10)		
Sep. 20	at Pittsburgh	19-7	W	45,538	DATE	OPPONENT	SCORE	W/L	ATT
Sep. 27	MIAMI	10-20	L W	39,840	Sep. 12	NEW YORK	27-21	W	52,680
Oct. 4 Oct. 11	at Cincinnati BALTIMORE	20-13 20-24	L	55,094 48,050	Sep. 19 Sep. 26	BOSTON at Oakland	31-10 17-21	L VV	32,445 18,166
Oct. 18	PITTSBURGH	3-7	ī	42,799	Oct. 3	at San Diego	14-31	Ĺ	28,190
Oct. 25	at San Diego	31-31	Т	41,427	Oct. 17	at Denver	17-28	L	32,492
Nov. 1	at St. Louis	0-44	L	47,911	Oct. 24	KANSAS CITY	38-36	W	34,670
Nov. 8	at Kansas City	9-24	L	49,810	Oct. 31	at Buffalo	19-17	W	44,267
Nov. 15 Nov. 22	SAN FRANCISCO at Cleveland	20-30 14-28	L L	43,040 74,723	Nov. 7 Nov. 14	OAKLAND DENVER	21-33 21-31	L L	35,729 28,126
Nov. 29	DENVER	31-21	W	35,733	Nov. 14	at New York	14-41	Ĺ	55,312
Dec. 7	CLEVELAND	10-21	Ľ	50,582	Nov. 28	at Kansas City	21-52	Ĺ	16,459
Dec. 13	CINCINNATI	20-30	L	34,435	Dec. 5	BUFFALO	18-29	L	23,087
Dec. 20	at Dallas	10-52	L	50,504	Dec. 12 Dec. 18	SAN DIEGO at Boston	26-37 14-42	L L	24,120 14,508
	1969 (6-6-2, AFI	WILD C	ARD)		Dec. 16	at boston	14-42	L.	14,506
DATE Sep. 14	opponent at Oakland	17-21	W/L L	49,361	DATE	1964 OPPONENT	(4-10) SCORE	W/L	ATT
Sep. 14 Sep. 21	at Buffalo	17-21	W	40,146	Sep. 12	at San Diego	21-27	L	22,632
Sep. 28	MIAMI	22-10	W	41,086	Sep. 19	OAKLAND	42-28	w	26,482
Oct. 5	BUFFALO	28-14	W	46,485	Sep. 27	at Denver	38-17	W	22,651
Oct. 12	at Kansas City	0-24	L	45,805	Oct. 4	at Kansas City	7-28	L	22,727
Oct. 19	at New York	17-26	L	63,841	Oct. 11	BUFFALO	17-48	L	26,218
Oct. 26 Nov. 2	DENVER at Boston	24-21 0-24	W L	45,348 19,006	Oct. 17 Oct. 25	at New York SAN DIEGO	21-24 17-20	L L	32,840 21,671
Nov. 9	CINCINNATI	31-31	Ť	45,298	Nov. 1	at Buffalo	10-24	Ĺ	40,119
Nov. 16	at Denver	20-20	Ť	45,002	Nov. 6	at Boston	24-25	Ĺ	28,161
Nov. 23	at Miami	32-7	W	27,218	Nov. 15	at Oakland	10-20	L	16,375
Nov. 27	SAN DIEGO	17-21	L	40,065	Nov. 22	KANSAS CITY	19-28	L	17,782
Dec. 6	NEW YORK	26-34	L	51,923	Nov. 29	BOSTON	17-34	L	17,560
Dec. 14 Dec. 21	BOSTON at Oakland	27-23 <b>7-56</b>	W L	39,215 <b>53,539</b>	Dec. 13 Dec. 20	NEW YORK DENVER	33-17 34-15	W	16,225 15,839
			_	,				•	10,000
DATE	1968 OPPONENT	(7-7) SCORE	W/L	ATT	DATE	1963 OPPONENT	(6-8) SCORE	W/L	ATT
Sep. 9	KANSAS CITY	21-26	L	45,083	Sep. 7	OAKLAND	13-24	L	24,749
Sep. 14	at Miami	24-10	W	40,067	Sep. 14	DENVER	20-14	W	22,855
Sep. 21	at San Diego	14-30	L	46,217	Sep. 22	at New York	17-24	L	9,336
Sep. 29	OAKLAND	15-24 7-24	L	46,098	Sep. 28	at Buffalo	31-20	W	32,340
Oct. 6 Oct. 13	MIAMI at Boston	7-24 16-0	L W	36,109 32,502	Oct. 6 Oct. 13	at Kansas City at Denver	7-28 33-24	L W	27,801 24,087
Oct. 10	NEW YORK	14-20	Ľ	51,710	Oct. 13	BUFFALO	28-14	W	23,948
Oct. 27	at Buffalo	30-7	W	34,339	Oct. 27	KANSAS CITY	28-7	W	26,331
Nov. 3	at Cincinnati	27-17	W	24,012	Nov. 1	at Boston	3-45	L	31,185
Nov. 10	at New York	7-26	L	60,242	Nov. 10	NEW YORK	31-27	W	23,615
Nov. 17 Nov. 28	DENVER at Kansas City	38-17 10-24	W L	36,075 48,493	Dec. 1 Dec. 8	at San Diego BOSTON	0-27 28-46	L L	31,713 23,462
Dec. 7	BUFFALO	35-6	W	34,110	Dec. 6 Dec. 15	SAN DIEGO	14-20	Ĺ	18,540
Dec. 15	BOSTON	45-17	W	34,198	Dec. 22	at Oakland	49-52	Ĺ	17,401

	1962 (11-3, AFL E	AST CHAM	PIONS)	
DATE	OPPONENT	SCORE	W/L	ATT
Sep. 9	at Buffalo	28-23	W	31,236
Sep. 16	at Boston	21-34	L	32,276
Sep. 23	at San Diego	42-17	W	28,061
Oct. 7	BUFFALO	17-14	W	26,350
Oct. 14	NEW YORK	56-17	W	20,650
Oct. 21	at Denver	10-20	L	34,496
Oct. 28	DALLAS	7-31	L	31,750
Nov. 4	at Dallas	14-6	W	29,017
Nov. 11	at Oakland	28-20	W	11,000
Nov. 18	BOSTON	21-17	W	35,250
Nov. 25	SAN DIEGO	33-27	W	28,235
Dec. 2	DENVER	34-17	W	30,650
Dec. 9	OAKLAND	32-17	W	27,400
Dec. 15	at New York	44-10	W	8,167
Dec. 23 * Overtime	DALLAS	17-20*	L	37,981

1961	(10-3-1,	AFL	EAST	CHAN	(PIONS)

OPPONENT	SCORE	W/L	ATT
OAKLAND	55-0	W	16,231
at San Diego	24-34	L	29,210
at Dallas	21-26	L	28,000
BUFFALO	12-22	L	22.761
at Boston	31-31	Т	15,070
DALLAS	38-7	W	21,237
at Buffalo	28-16	W	23,228
at Denver	55-14	W	11,564
BOSTON	27-15	W	35,649
NEW YORK	49-13	W	33,428
DENVER	45-14	W	27,864
SAN DIEGO	33-13	W	37,845
at New York	48-21	W	9,462
at Oakland	47-16	W	4,821
at San Diego	10-3	W	29,556
	OAKLAND at San Diego at Dallas BUFFALO at Boston DALLAS at Buffalo at Denver BOSTON NEW YORK DENVER SAN DIEGO at New York at Oakland	OAKLAND 55-0 at San Diego 24-34 at Dallas 21-26 BUFFALO 12-22 at Boston 31-31 DALLAS 38-7 at Buffalo 28-16 at Denver 55-14 BOSTON 27-15 NEW YORK 49-13 DENVER 45-14 SAN DIEGO 33-13 at New York 48-21 at Oakland 47-16	OAKLAND 55-0 W at San Diego 24-34 L at Dallas 21-26 L BUFFALO 12-22 L at Boston 31-31 T DALLAS 38-7 W at Buffalo 28-16 W at Denver 55-14 W BOSTON 27-15 W NEW YORK 49-13 W DENVER 45-14 W SAN DIEGO 33-13 W at New York 48-21 W at Oakland 47-16 W

## 1960 (10-4, AFL EAST CHAMPIONS)

DATE	OPPONENT	SCORE	W/L	ATT
Sep. 11	at Oakland	37-22	W	12,703
Sep. 18	LOS ANGELES	38-28	W	20,156
Sep. 25	OAKLAND	13-14	L	16,421
Oct. 9	NEW YORK	27-21	W	16,151
Oct. 16	DALLAS	20-10	W	19,026
Oct. 23	at New York	42-28	W	21,000
Oct. 30	at Buffalo	24-25	L	23,001
Nov. 6	at Denver	45-25	W	14,489
Nov. 13	at Los Angeles	21-24	L	21,805
Nov. 20	DENVER	20-10	W	20,778
Nov. 25	at Boston	24-10	W	27,123
Dec. 4	at Dallas	0-24	L	20,000
Dec. 11	BUFFALO	31-23	W	25,247
Dec. 18	BOSTON	37-21	W	22,352
Jan. 1	LOS ANGELES	24-16	W	32,183

## TITANS vs. THE NFL

All-time regular season and playoff records versus 31 current NFL opponents

ODDONENT	FIRST		ULAR SEA			STSEAS			COMBINED			LACTIME
OPPONENT Arizona Cardinals	MEETING 1970	<b>HOME</b> 2-4-0	2-2-0	<b>TOTAL</b> 4-6-0	0-0	0-0	TOTAL 0-0	<b>HOME</b> 2-4-0	2-2-0	<b>TOTAL</b> 4-6-0	STREAK L1	12/15/13 at Ten, L 34-37 (OT)
Atlanta Falcons	1972	5-2-0	2-5-0	7-7-0	0-0	0-0	0-0	5-2-0	2-5-0	7-7-0	L2	10/25/15 at Ten, L 7-10
Baltimore Ravens		5-4-0									L1	·
	1996		4-5-0	9-9-0	0-2	1-0	1-2	5-6-0	5-5-0	10-11-0		11/9/14 at Bal, L 7-21
Buffalo Bills	1960	13-7-0	14-8-0	27-15-0	1-0	0-2	1-2	14-7-0	14-10-0	28-17-0	L1	10/11/15 at Ten, L 13-14
Carolina Panthers	1996	1-2-0	2-0-0	3-2-0	0-0	0-0	0-0	1-2-0	2-0-0	3-2-0	L1	11/15/15 at Ten, L 10-27
Chicago Bears	1973	2-4-0	3-2-0	5-6-0	0-0	0-0	0-0	2-4-0	3-2-0	5-6-0	L1	11/4/12 at Ten, L 20-51
Cincinnati Bengals	1968	22-13-1	17-20-0	39-33-1	0-0	0-1	0-1	22-13-1	17-21-0	39-34-1	L2	9/21/14 at Cin, L 7-33
Cleveland Browns	1970	13-19-0	15-16-0	28-35-0	0-0	1-0	1-0	13-19-0	16-16-0	29-35-0	L2	9/20/15 at Cle, L 14-28
Dallas Cowboys	1970	2-5-0	4-3-0	6-8-0	0-0	0-0	0-0	2-5-0	4-3-0	6-8-0	L1	9/14/14 at Ten, L 10-26
Denver Broncos	1960	14-6-0	7-9-1	21-15-1	1-0	0-2	1-2	15-6-0	7-11-1	22-17-1	L1	12/8/13 at Den, L 28-51
<b>Detroit Lions</b>	1971	5-2-0	4-1-0	9-3-0	0-0	0-0	0-0	5-2-0	4-1-0	9-3-0	W5	9/18/16 at Det, W 16-15
Green Bay Packers	1972	2-3-0	4-2-0	6-5-0	0-0	0-0	0-0	2-3-0	4-2-0	6-5-0	L1	12/23/12 at GB, L 7-55
Houston Texans	2002	8-6-0	7-8-0	15-14-0	0-0	0-0	0-0	8-6-0	7-8-0	15-14-0	L5	10/2/16 at Hou, L 20-27
Indianapolis Colts	1970	7-12-0	6-17-0	13-29-0	0-0	1-0	1-0	7-12-0	7-17-0	14-29-0	L9	1/3/16 at Ind, L 24-30
Jacksonville Jaguars	1995	12-9-0	11-10-0	23-19-0	0-0	1-0	1-0	12-9-0	12-10-0	24-19-0	W1	12/6/15 at Ten, W 42-39
Kansas City Chiefs	1960	12-10-0	9-17-0	21-27-0	0-2	0-0	0-2	12-12-0	9-17-0	21-29-0	W1	9/11/14 at KC, W 26-10
Los Angeles Rams	1973	3-3-0	2-3-0	5-6-0	0-0	0-0	0-1*	3-3-0	2-3-0	5-7-0*	W2	11/3/13 at StL, W 28-21
Miami Dolphins	1966	8-8-0	7-11-0	15-19-0	0-0	1-0	1-0	8-8-0	8-11-0	16-19-0	L1	10/18/15 at Ten, L 10-38
Minnesota Vikings	1974	3-2-0	1-7-0	4-9-0	0-0	0-0	0-0	3-2-0	1-7-0	4-9-0	L2	9/11/16 at Ten, L 16-25
New England Patriots	1960	10-7-0	5-16-1	15-23-1	0-0	1-1	1-1	10-7-0	6-17-1	16-24-1	L6	12/20/15 at NE, L 16-33
New Orleans Saints	1971	2-3-1	6-2-0	8-5-1	0-0	0-0	0-0	2-3-1	6-2-0	8-5-1	W1	11/8/15 at NO, W 34-28 (OT)
New York Giants	1973	3-3-0	2-3-0	5-6-0	0-0	0-0	0-0	3-3-0	2-3-0	5-6-0	L1	12/7/14 at Ten, L 7-36
New York Jets	1960	17-6-0	6-13-1	23-19-1	1-0	0-0	1-0	18-7-0	6-12-1	24-19-1	L2	12/13/15 at NYJ, L 8-30
Oakland Raiders	1960	15-13-0	5-12-0	20-25-0	0-0	0-4	0-4	15-13-0	5-16-0	20-29-0	L2	9/25/16 at Ten, L 10-17
Philadelphia Eagles	1972	2-3-0	2-4-0	4-7-0	0-0	0-0	0-0	2-3-0	2-4-0	4-7-0	L1	11/23/14 at Phi, L 24-43
Pittsburgh Steelers	1970	19-18-0	12-24-0	31-42-0	1-1	0-2	1-3	20-19-0	12-26-0	32-45-0	L1	11/17/14 at Ten, L 24-27
San Diego Chargers	1960	11-9-0	3-16-1	14-25-1	1-0	2-1	3-1	12-9-0	5-17-1	17-26-1	W1	9/22/13 at Ten, W 20-17
San Francisco 49ers	1970	2-5-0	3-3-0	5-8-0	0-0	0-0	0-0	2-5-0	3-3-0	5-8-0	L1	10/20/13 at Ten, L 17-31
Seattle Seahawks	1977	3-3-0	2-7-0	5-10-0	1-0	0-0	1-0	4-3-0	2-7-0	6-10-0	L1	10/13/13 at Sea, L 13-20
Tampa Bay Buccaneers	1976	7-0-0	2-2-0	9-2-0	0-0	0-0	0-0	7-0-0	2-2-0	9-2-0	W2	9/13/15 at TB, W 42-14
Washington Redskins	1971	3-2-0	3-4-0	6-6-0	0-0	0-0	0-0	3-2-0	3-4-0	6-6-0	L2	10/19/14 at Was, L 17-19

<sup>\*</sup> Series vs. Los Angeles includes Super Bowl XXXIV loss in Atlanta, Ga.

**Notes:** The Cardinals were previously the Phoenix Cardinals (1988-93), St. Louis Cardinals (1960-87) and Chicago Cardinals (1920-59). The Bears were previously the Decatur Staleys (1920) and Chicago Staleys (1921). The Browns did not play from 1996-98 and rejoined league as expansion team in 1999. The Colts were previously the Baltimore Colts (1953-83). The Chiefs were previously the Dallas Texans (1960-62). The Patriots were previously the Boston Patriots (1960-70). The Jets were previously the New York Titans (1960-62). The Raiders (Oakland Raiders from 1960-81 and 1995-present) were previously the Los Angeles Raiders (1982-94). The Rams were previously the Cleveland Rams (1937-42, 1944-45) and the St. Louis Rams (1995-2015).

## **TEAM-BY-TEAM RESULTS**

### Oilers/Titans Home Stadium Dates

1960-64: Jeppesen Stadium, Houston 1965-67: Rice Stadium, Houston 1968-96: Astrodome, Houston

1997: Liberty Bowl, Memphis

1998: Vanderbilt Stadium, Nashville

1999-Present: Nissan Stadium, Nashville

### **Abbreviations**

AFL Champ - AFL Championship game AFL Div - AFL Divisional playoff game WC - first round playoff game (Wild Card)

Div - Divisional playoff game Champ - AFC Championship game

SB - Super Bowl XXXIV



## vs. ARIZONA CARDINALS

## Regular Season: 4-6 (Home 2-4, Away 2-2) • Playoffs: 0-0

Date	Site	W/L	Score	Date Site W/L Score
11-1-70	St.L	L	0-44	11-29-09 Tenn W 20-17
10-20-74	Hou	L	27-31	12-15-13 Tenn L 34-37 OT
10-7-79	Hou	L	17-24	
10-27-85	St.L	W	20-10	Points: Titans 219, Cardinals 247
11-20-88	Hou	W	38-20	Longest Win Streak: 2 (1985-88)
12-4-94	Hou	L	12-30	Longest Losing Streak: 3 (1970-79)
10-26-97	Ariz	W	41-14	At Nissan Stadium: 1-1
10-23-05	Ariz	L	10-20	At Univ. of Phoenix Stadium: 0-0



## vs. ATLANTA FALCONS

## Regular Season: 7-7 (Home 5-2, Away 2-5) • Playoffs: 0-0

Date	Site	W/L	Score	Date	Site	W/L	Score	Date	Site	W/L	Score	Points: Titans 313, Falcons 331
12-3-72	Atl	L	10-20	9-9-90	Atl	L	27-47	11-20-11	Atl	L	17-23	Longest Win Streak: 5 (1993-2007)
11-28-76	Hou	W	20-14	12-5-93	Hou	W	33-17	10-25-15	Ten	L	7-10	Longest Losing Streak: 3 (1978-84)
9-3-78	Atl	L	14-20	10-13-96	Atl	W	23-13					At Nissan Stadium: 2-1
11-29-81	Hou	L	27-31	12-19-99	Tenn	W	30-17					At Georgia Dome: 2-1
9-23-84	Atl	L	10-42	11-23-03	Atl	W	38-31					
10-25-87	Hou	W	37-33	10-7-07	Tenn	W	20-13					



### vs. BALTIMORE RAVENS

## Regular Season: 9-9 (Home 5-4, Away 4-5) • Playoffs: 1-2 (Home 0-2, Away 1-0)

Date	Site	W/L	Score	Date	Site	W/L	Score	Date	Site	W/L	Score
9-15-96	Hou	W	29-13	12-5-99	Balt	L	14-41	1-3-04	Balt	W	20-17 (WC)
12-22-96	Balt	W	24-21 OT	10-22-00	Balt	W	14-6	9-18-05	Tenn	W	25-10
9-21-97	Tenn	L	10-36	11-12-00	Tenn	L	23-24	11-12-06	Tenn	L	26-27
12-14-97	Balt	L	19-21	1-7-01	Tenn	L	10-24 (Div)	10-05-08	Balt	W	13-10
10-11-98	Balt	W	12-8	10-7-01	Balt	L	7-26	1-10-09	Tenn	L	10-13 (Div)
12-6-98	Tenn	W	16-14	11-12-01	Tenn	L	10-16	9-18-11	Tenn	W	26-13
10-10-99	Tenn	W	14-11	11-24-02	Balt	L	12-13	11-9-14	Balt	L	7-21

Points: Titans 341, Ravens 385 Longest Win Streak: 3 (1998-99) Longest Losing Streak: 5 (2000-02) At Nissan Stadium: 3-5 At M&T Bank Stadium: 4-4 Series Sweeps: Titans (1996, 98); Ravens (1997, 2001)



## vs. BUFFALO BILLS

## Regular Season: 27-15 (Home 13-7, Away 14-8) • Playoffs: 1-2 (Home 1-0, Away 0-2)

Date	Site	W/L	Score	Date	Site	W/L	Score	Date	Site	W/L	Score	Date	Site	W/L	Score
10-30-60	Buff	L	24-25	9-17-67	Buff	W	20-3	1-1-89	Buff	L	10-17 (Div)	12-4-11	Buff	W	23-17
12-11-60	Hou	W	31-23	10-29-67	Hou	W	10-3	9-24-89	Hou	L	41-47 OT	10-21-12	Buff	W	35-34
10-8-61	Hou	L	12-22	10-27-68	Buff	W	30-7	11-26-90	Hou	W	27-24	10-11-15	Tenn	L	13-14
10-29-61	Buff	W	28-16	12-7-68	Hou	W	35-6	12-27-92	Hou	W	27-3				
9-9-62	Buff	W	28-23	9-21-69	Buff	W	17-3	1-3-93	Buff	L	38-41 OT (WC)	Points: T	itans 9	81, B	ills 875
10-7-62	Hou	W	17-14	10-5-69	Hou	W	28-14	10-11-93	Buff	L	7-35	Longest	Win S	treak:	10 (1967-78)
9-28-63	Buff	W	31-20	12-12-71	Buff	W	20-14	9-18-94	Hou	L	7-15	Longest	Losing	g Stre	ak: 3 (last
10-20-63	Hou	W	28-14	11-10-74	Buff	W	21-9	12-24-95	Buff	W	28-17	1993-94)			
10-11-64	Hou	L	17-48	9-19-76	Buff	W	13-3	11-23-97	Tenn	W	31-14	At Nissa	n Stad	ium:	3-0 overall (1-0
11-1-64	Buff	L	10-24	10-15-78	Hou	W	17-10	1-8-00	Tenn	W	22-16 (WC)	post)			
10-31-65	Buff	W	19-17	9-25-83	Buff	L	13-30	9-3-00	Buff	L	13-16	At Ralph	Wilso	n Sta	dium: 6-7 over-
12-5-65	Hou	L	18-29	11-10-85	Buff	L	0-20	12-14-03	Tenn	W	28-26	all (0-2 po	stseas	son)	
9-25-66	Buff	L	20-27	12-21-86	Hou	W	16-7	12-24-06	Buff	W	30-29	Series S	veeps	: Titar	ıs (1962, 63, 67,
11-20-66	Hou	L	20-42	9-20-87	Buff	L	30-34	11-15-09	Tenn	W	41-17	68, 69); E	ills (19	964, 60	6)
							'								



## vs. CAROLINA PANTHERS

## Regular Season: 3-2 (Home 1-2, Away 2-0) • Playoffs: 0-0

Date	Site	W/L	Score
11-24-96	Hou	L	6-31
10-19-03	Car	W	37-17
11-4-07	Tenn	W	20-7
11-13-11	Car	W	30-3

<u>Date</u> <u>Site</u> <u>W/L</u> <u>Score</u> 11-15-15 Tenn L 10-27 Total Points: Titans 103, Panthers 85 Longest Win Streak: 3 (2003-11) Longest Losing Streak: 1 (twice,

last 2015)

At Nissan Stadium: 1-1

At Bank of America Stadium: 2-0



## vs. CHICAGO BEARS

## Regular Season: 5-6 (Home 2-4, Away 3-2) • Playoffs: 0-0

Date	Site	W/L	Score	
10-28-73	Chi	L	14-35	
11-6-77	Hou	W	47-0	
11-16-80	Chi	W	10-6	
10-12-86	Hou	L	7-20	
10-15-89	Chi	\//	33-28	

Date	Site	VV/L	Score
12-7-92	Hou	W	24-7
10-22-95	Chi	L	32-35
10-25-98	Tenn	L	20-23
11-14-04	Tenn	L	17-19 OT
11-9-08	Chi	W	21-14

C:4- 14//

Date	Site	W/L	Score
11-4-12	Tenn	L	20-51

Total Points: Titans 245, Bears 238 Longest Win Streak: 2 (last 1989-92) Longest Losing Streak: 3 (1995-04)

At Nissan Stadium: 0-2 At Soldier Field: 3-2



## vs. CINCINNATI BENGALS Regular Season: 39-33-1 (Home 22-13-1, Away 17-20) • Playoffs: 0-1 (Home 0-0, Away 0-1)

Date	Site	W/L	Score	Date	Site	W/L	Score	Date	Site	W/L	Score	Date	Site	W/L	Score
11-3-68	Cin	W	27-17	11-18-79	Hou	W	42-21	10-14-90	Hou	W	48-17	10-8-00	Cin	W	23-14
11-9-69	Hou	Τ	31-31	9-28-80	Cin	W	13-10	12-23-90	Cin	L	20-40	12-10-00	Tenn	W	35-3
10-4-70	Cin	W	20-13	10-26-80	Hou	W	23-3	1-6-91	Cin	L	14-41 (WC)	11-18-01	Cin	W	20-7
12-13-70	Hou	L	20-30	10-4-81	Hou	W	17-10	9-8-91	Cin	W	30-7	1-6-02	Tenn	L	21-23
10-31-71	Hou	W	10-6	11-1-81	Cin	L	21-34	10-27-91	Hou	W	35-3	10-27-02	Cin	W	30-24
11-21-71	Cin	L	13-28	9-12-82	Cin	L	6-27	10-11-92	Cin	W	38-24	10-31-04	Tenn	W	27-20
10-29-72	Cin	L	7-30	1-2-83	Hou	L	27-35	10-25-92	Hou	W	26-10	10-16-05	Tenn	L	23-31
12-17-72	Hou	L	17-61	11-6-83	Hou	L	14-55	10-24-93	Hou	W	28-12	11-25-07	Cin	L	6-35
9-23-73	Cin	L	10-24	11-20-83	Cin	L	10-38	11-14-93	Cin	W	38-3	9-14-08	Cin	W	24-7
12-16-73	Hou	L	24-27	10-7-84	Cin	L	3-13	9-25-94	Hou	W	20-13	11-6-11	Ten	L	17-24
10-27-74	Cin	W	21-34	10-28-84	Hou	L	13-31	11-13-94	Cin	L	31-34	9-21-14	Cin	L	7-33
11-17-74	Hou	W	20-3	10-20-85	Hou	W	27-44	9-24-95	Cin	W	38-28				
10-5-75	Hou	L	19-21	12-1-85	Cin	L	27-45	11-12-95	Hou	L	25-32	Total Poi	nts: Ti	tans 1	I,701, Bengals
11-30-75	Cin	L	19-23	10-19-86	Cin	L	28-31	10-6-96	Cin	W	30-27 OT	1,734			
10-24-76	Hou	L	7-27	11-9-86	Hou	W	32-28	12-15-96	Hou	L	13-21	Longest	Win S	treak:	7 (last 1998-01)
11-14-76	Cin	L	27-31	11-1-87	Cin	W	31-29	10-12-97	Tenn	W	30-7	Longest	Losin	g Stre	ak: 7 (1981-84)
10-30-77	Cin	L	10-13 OT	12-27-87	Hou	W	21-17	12-4-97	Cin	L	14-41	At Nissai	n Stad	ium:	3-3
12-18-77	Hou	W	21-16	10-23-88	Cin	L	21-44	9-6-98	Cin	W	23-14	At Paul E	Brown	Stadi	um: 4-2
10-29-78	Cin	L	13-28	12-11-88	Hou	W	41-6	10-18-98	Tenn	W	44-14	Series Sv	veeps	: Titar	ns (1974, 79, 80,
11-26-78	Hou	W	17-10	11-13-89	Hou	W	26-24	9-12-99	Tenn	W	36-35	87, 91, 92	2, 93, 9	8, 99	, 00); Bengals
9-23-79	Cin	W	30-27 OT	12-17-89	Cin	L	7-61	11-14-99	Cin	W	24-14	(1972, 73	, 75, 7	6, 82,	83, 84)



## vs. CLEVELAND BROWNS

## Regular Season: 28-35 (Home 13-19, Away 15-16) • Playoffs: 1-0 (Home 0-0, Away 1-0)

Date	Site	W/L	Score	Date	Site	W/L	Score	Date	Site	W/L	Score	Date	Site	W/L	Score
11-22-70	Clev	L	14-28	12-2-79	Clev	L	7-14	10-29-89	Clev	L	17-28	12-30-01	Tenn	L	38-41
12-7-70	Hou	L	10-21	9-15-80	Clev	W	7-16	12-23-89	Hou	L	20-24	9-22-02	Tenn	L	28-31 OT
9-19-71	Clev	L	0-31	11-30-80	Hou	L	14-17	11-18-90	Clev	W	35-23	11-6-05	Clev	L	14-20
11-28-71	Hou	L	24-27	9-13-81	Clev	W	9-3	12-9-90	Hou	W	58-14	12-7-08	Tenn	W	28-9
10-22-72	Hou	L	17-23	12-3-81	Hou	W	17-13	11-17-91	Hou	W	28-24	10-2-11	Clev	W	31-13
11-5-72	Clev	L	0-20	12-26-82	Hou	L	14-20	12-15-91	Clev	W	17-14	10-5-14	Tenn	L	28-29
10-21-73	Clev	L	13-42	10-30-83	Clev	L	19-25 OT	11-8-92	Hou	L	14-24	9-20-15	Clev	L	14-28
11-11-73	Hou	L	13-23	12-11-83	Hou	W	27-34	12-20-92	Clev	W	17-14				
9-22-74	Clev	L	7-20	11-25-84	Clev	L	10-27	11-21-93	Clev	W	27-20	Total Poi	nts: T	tans 1	1,250, Browns
12-15-74	Hou	W	24-28	12-16-84	Hou	L	20-27	12-12-93	Hou	W	19-17	1,275			
10-12-75	Clev	W	10-40	10-13-85	Hou	L	6-21	10-13-94	Hou	L	8-11	Longest	Win S	treak	: 6 (1995-01)
12-21-75	Hou	W	10-21	12-15-85	Clev	L	21-28	11-27-94	Clev	L	10-34	Longest	Losin	g Stre	eak: 9 (1970-74)
11-7-76	Hou	L	7-21	9-14-86	Hou	L	20-23	9-17-95	Hou	L	7-14	At Nissa	n Stad	ium:	3-3
12-5-76	Clev	L	10-13	11-30-86	Clev	L	10-13 OT	11-5-95	Clev	W	37-10	At FirstE	nergy	Stadi	ium: 4-2
10-16-77	Hou	L	23-24	10-11-87	Clev	W	15-10	9-19-99	Tenn	W	26-9	Series S	weeps	: Titar	ns (1975, 78, 81,
12-11-77	Clev	W	15-19	11-22-87	Hou	L	7-40	11-28-99	Clev	W	33-21	90, 91, 93	3, 99, 0	00); B	rowns (1970, 71,
10-1-78	Clev	W	13-16	11-7-88	Hou	W	24-17	11-19-00	Tenn	W	24-10	72, 73, 76	5, 84, 8	35, 86	, 89, 94)
11-5-78	Hou	W	10-14	12-18-88	Clev	L	23-28	12-17-00	Clev	W	24-0				
9-30-79	Hou	W	31-10	12-24-88	Clev	W	24-23 (WC)	12-2-01	Clev	W	31-15				



## vs. DALLAS COWBOYS

## Regular Season: 6-8 (Home 2-5, Away 4-3) • Playoffs: 0-0

Date	Site	W/L	Score	Date	Site	W/L	Score
12-20-70	Dal	L	10-52	9-11-94	Dal	L	17-20
11-24-74	Hou	L	0-10	11-27-97	Dal	W	27-14
11-22-79	Dal	W	30-24	12-25-00	Tenn	W	31-0
12-13-82	Hou	L	7-37	9-15-02	Dal	L	13-21
9-29-85	Hou	L	10-17	10-1-06	Tenn	L	14-45
11-24-88	Dal	W	25-17	10-10-10	Dal	W	34-27
11-10-91	Hou	W	26-23 OT	9-14-14	Tenn	L	10-26

**Total Points:** Titans 254, Cowboys

333

Longest Win Streak: 2 (last 1997-00) Longest Losing Streak: 2 (last

2002-06)

At Nissan Stadium: 1-1 At Cowboys Stadium: 1-0



## vs. DENVER BRONCOS Regular Season: 21-15-1 (Home 14-6, Away 7-9-1) • Playoffs: 1-2 (Home 1-0, Away 0-2)

	^ે≥ે		VS. DENVER L	SICOIVO.	3	17.6	guiai Seasoii. 2	1-13-1 (110	ille 14	r-u, A	way 1-3-1) - 116	iyons. 1-2	(11011)	C 1-0	, Away 0-2)
Date	Site	W/L	Score	Date	Site	W/L	Score	Date	Site	W/L	Score	Date	Site	W/L	Score
11-6-60	Den	W	45-25	10-2-66	Den	L	38-40	11-2-80	Den	W	20-16	12-8-13	Den	L	28-51
11-20-60	Hou	W	20-10	10-1-67	Hou	W	10-6	10-9-83	Hou	L	14-26				
11-5-61	Den	W	55-13	11-12-67	Den	W	20-18	10-6-85	Den	L	20-31	Total Poi	nts: Tit	tans 1	,027, Broncos
11-26-61	Hou	W	45-14	11-17-68	Hou	W	38-17	10-4-87	Den	W	40-10	907			
10-21-62	Den	L	10-20	10-26-69	Hou	W	24-21	1-10-87	Den	L	10-34 (Div)	Longest	Win St	reak:	5 (1962-65)
12-2-62	Hou	W	34-17	11-16-69	Den	Τ	20-20	10-6-91	Hou	W	42-14	Longest	Losing	Stre	ak: 3 (1972-74,
9-14-63	Hou	W	14-20	11-29-70	Hou	W	31-21	1-4-92	Den	L	24-26 (Div)	2004-10)			
10-13-63	Den	W	33-24	9-17-72	Den	L	17-30	10-18-92	Den	L	21-27	At Nissa	n Stadi	ium: ˈ	1-2
9-27-64	Den	W	38-17	10-14-73	Hou	L	20-48	11-26-95	Hou	W	42-33	At Inves	co Fiel	<b>d:</b> 0-2	<u>.</u>
12-20-64	Hou	W	34-15	12-8-74	Den	L	14-38	12-25-04	Tenn	L	16-37	Series S	weeps	: Titar	ıs (1960, 61, 63,
10-17-65	Den	L	17-28	10-10-76	Hou	W	17-3	11-19-07	Den	L	20-34	64, 67, 68	3); Bror	ncos (	1965)
11-14-65	Hou	L	21-31	12-4-77	Hou	L	14-24	10-3-10	Tenn	L	20-26				
9-3-66	Hou	W	45-7	12-23-79	Hou	W	13-7 (WC)	9-25-11	Tenn	W	17-14				



## vs. DETROIT LIONS

## Regular Season: 9-3 (Home 5-2, Away 4-1) • Playoffs: 0-0

Date	Site	W/L	Score	Date	Site	W/L	Score
10-17-71	Hou	L	7-31	12-10-95	Hou	L	17-24
10-26-75	Hou	W	24-8	10-21-01	Det	W	27-24
11-13-83	Hou	W	27-17	1-2-05	Tenn	W	24-19
10-5-86	Det	L	13-24	11-27-08	Det	W	47-10
11-5-89	Hou	W	35-31	9-23-12	Tenn	W	44-41 OT
11-26-92	Det	W	24-21	9-18-16	Det	W	16-15

Total Points: Titans 305, Lions 265 Longest Win Streak: 5 (2001-16) Longest Losing Streak: 1 (last 1995) At Nissan Stadium: 2-0

At Ford Field: 2-0



## vs. GREEN BAY PACKERS

## Regular Season: 6-5 (Home 2-3, Away 4-2) • Playoffs: 0-0

Date	Site	W/L	Score
11-19-72	Hou	L	10-23
9-25-77	GB	W	16-10
12-14-80	GB	W	22-3
9-4-83	Hou	L	38-41 OT
9-7-86	GB	W	31-3
12-13-92	Hou	L	14-16

Site W/L Score Date 12-20-98 GB L 22-30 12-16-01 Tenn W 26-20 W 10-11-04 GB 48-27 11-02-08 Tenn W 19-16 OT 12-23-12 GB L 7-55

Total Points: Titans 253, Packers

244 Longest Win Streak: 3 (last 2001-08)

Longest Losing Streak: 2 (1992-98) At Nissan Stadium: 2-0 At Lambeau Field: 4-2



## vs. HOUSTON TEXANS

## Regular Season: 15-14 (Home 8-6, Away 7-8) • Playoffs: 0-0

Date	Site	W/L	Score	Date	Site	W/L	Score	Date	Site	W/L	Score
11-10-02	Tenn	W	17-10	10-21-07	Hou	W	38-36	9-30-12	Hou	L	14-38
12-29-02	Hou	W	13-3	12-2-07	Tenn	W	28-20	12-2-12	Tenn	L	10-24
10-12-03	Tenn	W	38-17	9-21-08	Tenn	W	31-12	9-15-13	Hou	L	24-30 OT
12-21-03	Hou	W	27-24	12-14-08	Hou	L	12-13	12-29-13	Tenn	W	16-10
10-17-04	Tenn	L	10-20	9-20-09	Tenn	L	31-34	10-26-14	Tenn	L	16-30
11-28-04	Hou	L	21-31	11-23-09	Hou	W	20-17	11-30-14	Hou	L	21-45
10-9-05	Hou	W	34-20	11-28-10	Hou	L	0-20	11-1-15	Hou	L	6-20
12-11-05	Tenn	W	13-10	12-19-10	Tenn	W	31-17	12-27-15	Tenn	L	6-34
10-29-06	Tenn	W	28-22	10-23-11	Tenn	L	7-41	10-2-16	Hou	L	20-27
12-10-06	Hou	W	26-20 OT	1-1-12	Hou	W	23-22	1			

Points: Titans 581, Texans 667 st Win Streak: 7 (2005-08) st Losing Streak: 5 (2014-16) san Stadium: 8-6 G Stadium: 7-8 Sweeps: Titans (2002, 03, 05,

; Texans (2004, 12, 14, 15)



## vs. INDIANAPOLIS COLTS

## Regular Season: 13-29 (Home 7-12, Away 6-17) • Playoffs: 1-0 (Home 0-0, Away 1-0)

Date	Site	W/L	Score	Date	Site	W/L	Score	Date	Site	W/L	Score	Date	Site	W/L	Score
10-11-70	Hou	L	20-24	9-4-94	Ind	L	21-45	12-30-07	Ind	W	16-10	9-28-14	Ind	L	17-41
11-4-73	Balt	W	31-27	1-16-00	Ind	W	19-16 (Div)	10-27-08	Tenn	W	31-21	12-28-14	Tenn	L	10-27
11-1-76	Balt	L	14-38	11-3-02	Ind	W	23-15	12-28-08	Ind	L	0-23	9-27-15	Tenn	L	33-35
10-14-79	Balt	W	28-16	12-8-02	Tenn	W	27-17	10-11-09	Tenn	L	9-31	1-3-16	Ind	L	24-30
9-21-80	Hou	W	21-16	9-14-03	Ind	L	7-33	12-06-09	Ind	L	17-27				
12-18-83	Balt	L	10-20	12-7-03	Tenn	L	27-29	12-9-10	Tenn	L	28-30	Total Poi	nts: Ti	tans 8	333, Colts 1,201
9-9-84	Hou	L	21-35	9-19-04	Tenn	L	17-31	1-2-11	Ind	L	20-23	Longest	Win S	treak:	3 (last 1999-02)
12-22-85	Ind	L	16-34	12-5-04	Ind	L	24-51	10-30-11	Tenn	W	27-10	Longest	Losin	g Stre	ak: 9 (2011-15)
11-23-86	Hou	W	31-17	10-2-05	Tenn	L	10-31	12-18-11	Ind	L	13-27	At Nissa	n Stad	ium:	4-10
11-29-87	Ind	L	27-51	12-4-05	Ind	L	3-35	10-28-12	Tenn	L	13-19 OT	At RCA	ome:	5-8	
9-4-88	Ind	W	17-14 OT	10-8-06	Ind	L	13-14	12-9-12	Ind	L	23-27	At Lucas	Oil St	adiur	<b>n:</b> 0-8
9-23-90	Hou	W	24-10	12-3-06	Tenn	W	20-17	11-14-13	Tenn	L	27-30	Series S	weeps	: Titar	ns (2002); Colts
9-13-92	Ind	W	20-10	9-16-07	Tenn	L	20-22	12-1-13	Ind	L	14-22	(2003, 04	, 05, 0	9, 10,	12, 13, 14, 15)



## vs. JACKSONVILLE JAGUARS Regular Season: 23-19 (Home 12-9, Away 11-10) • Playoffs: 1-0 (Home 0-0, Away 1-0)

Date	Site	W/L	Score	Date	Site	W/L	Score	Date	Site	W/L	Score	Date	Site	W/L	Score
9-3-95	Jax	W	10-3	9-23-01	Jax	L	6-13	11-11-07	Tenn	L	13-28	10-12-14	Tenn	W	16-14
10-1-95	Hou	L	17-16	11-4-01	Tenn	W	28-24	9-7-08	Tenn	W	17-10	12-18-14	Jax	L	13-21
9-8-96	Jax	W	34-27	10-13-02	Tenn	W	23-14	11-16-08	Jax	W	24-14	11-19-15	Jax	L	13-19
12-8-96	Hou	L	17-23	12-22-02	Jax	W	28-10	10-4-09	Jax	L	17-37	12-6-15	Tenn	W	42-39
11-2-97	Tenn	L	24-30	10-28-03	Jax	W	30-17	11-1-09	Tenn	W	30-13				
11-16-97	Jax	L	9-17	11-16-03	Tenn	W	10-3	10-18-10	Jax	W	30-3	Total Poi	nts: Tita	ans 8	84, Jaguars 8
9-27-98	Tenn	L	22-27	9-26-04	Tenn	L	15-12	12-5-10	Tenn	L	6-17	Longest	Win St	reak:	5 (last 2001-
12-13-98	Jax	W	16-13	11-21-04	Jax	W	18-15	9-11-11	Jax	L	14-16	Longest	Losing	Stre	ak: 4 (1996-9
9-26-99	Jax	W	20-19	11-20-05	Tenn	L	28-31	12-24-11	Tenn	W	23-17	At Nissa	n Stadi	um:	12-5
12-26-99	Tenn	W	41-14	1-1-06	Jax	L	13-40	11-25-12	Jax	L	19-24	At EverB	ank Fie	eld: 1	2-10
1-23-00	Jax	W	33-14 (Champ)	11-5-06	Jax	L	7-37	12-30-12	Tenn	W	38-20	Series S	weeps:	Titar	ıs (1999, 02,
10-16-00	Tenn	W	27-13	12-17-06	Tenn	W	24-17	11-10-13	Tenn	L	27-29	08); Jagu	ars (19	97, 0	5)
11-26-00	Jax	L	13-16	9-9-07	Jax	W	13-10	12-22-13	Jax	W	20-16	_			



## vs. KANSAS CITY CHIEFS Regular Season: 21-27 (Home 12-10, Away 9-17) • Playoffs: 0-2 (Home 0-2, Away 0-0)

Date	Site	W/L	Score	Date	Site	W/L	Score	Date	Site	W/L	Score	Date	Site	W/L	Score
10-16-60	Hou	W	20-10	9-09-67	Hou	L	20-25	10-23-83	Hou	L	10-13	12-13-04	Ten	L	38-49
12-04-60	Dal	L	0-24	10-22-67	KC	W	24-19	11-11-84	KC	W	17-16	12-16-07	KC	W	26-17
10-01-61	Dal	L	21-26	9-09-68	Hou	L	21-26	11-03-85	Hou	W	23-20	10-19-08	KC	W	34-10
10-22-61	Hou	W	38-7	11-28-68	KC	L	10-24	9-21-86	KC	L	13-27	12-26-10	KC	L	14-34
10-28-62	Hou	L	7-31	10-12-69	KC	L	0-24	10-09-88	Hou	W	7-6	10-6-13	Tenn	L	17-26
11-04-62	Dal	W	14-6	11-08-70	KC	L	9-24	11-26-89	KC	L	0-34	9-7-14	KC	W	26-10
12-23-62	Hou	L	17-20 (AFL	9-26-71	Hou	L	16-20	12-16-90	KC	W	27-10				
			Champ)	11-18-73	KC	L	14-38	9-16-91	Hou	W	17-7	Total Poi	nts: Ti	tans 9	02, Chiefs 1,0
10-06-63	KC	L	7-28	9-29-74	Hou	L	7-17	9-20-92	Hou	W	23-20	Longest	Win S	treak:	4 (last 1990-9
10-27-63	Hou	W	28-7	11-02-75	KC	W	17-13	9-12-93	Hou	W	30-0	Longest	Losin	g Stre	ak: 7 (1968-7
10-04-64	KC	L	7-28	11-27-77	Hou	W	34-20	1-16-94	Hou	L	20-28 (Div)	At Nissa	n Stad	lium:	1-2
11-22-64	Hou	L	19-28	9-10-78	KC	W	20-17	12-18-94	KC	L	9-31	At Arrow	head	Stadiu	<b>ım:</b> 7-8
10-24-65	Hou	W	38-36	9-16-79	Hou	W	20-6	11-19-95	KC	L	13-20				
11-28-65	KC	L	21-52	10-12-80	KC	L	20-21	9-01-96	Hou	L	19-20				
10-30-66	KC	L	23-48	11-15-81	KC	L	10-23	9-10-00	Ten	W	17-14				



## vs. LOS ANGELES RAMS

## Regular Season: 5-6 (Home 3-3, Away 2-3) • Playoffs: 0-1 (Neutral Site 0-1)

Date	Site	W/L	Score	Date	Site	W/L	Score
10-7-73	Hou	L	26-31	9-26-93	Hou	L	28-13
9-24-78	Hou	L	6-10	10-31-99	Tenn	W	24-21
9-6-81	LA	W	27-20	1-30-00	Atl	L	16-23 (SB 34)
12-9-84	LA	L	16-27	9-25-05	St.L	L	27-31
9-13-87	Hou	W	20-16	12-13-09	Tenn	W	47-7
11-4-90	LA	L	13-17	11-3-13	StL	W	28-21

Total Points: Titans 263, Rams 252 Longest Win Streak: 2 (2009-13) Longest Losing Streak: 2 (last 2000-05)

At Nissan Stadium: 2-0 At Edward Jones Dome: 1-1



## vs. MIAMI DOLPHINS

## Regular Season: 15-19 (Home 8-8, Away 7-11) • Playoffs: 1-0 (Home 0-0, Away 1-0)

Date	Site	W/L	Score	Date	Site	W/L	Score	Date	Site	W/L	Score	
10-23-66	Hou	L	13-20	11-20-78	Hou	W	35-30	9-7-97	Mia	L	13-16 OT	Total Points: Titans 652, Dolphins
12-18-66	Mia	L	28-29	12-24-78	Mia	W	17-9 (WC)	11-7-99	Mia	L	0-17	659
12-3-67	Hou	W	17-14	11-5-79	Mia	W	9-6	9-9-01	Tenn	L	23-31	Longest Win Streak: 3 (1967-68,
12-23-67	Mia	W	41-10	9-20-81	Hou	L	10-16	11-9-03	Tenn	W	31-7	78-79)
9-14-68	Mia	W	24-10	12-4-83	Hou	L	17-24	9-11-04	Mia	W	17-7	Longest Losing Streak: 5 (1992-01)
10-6-68	Hou	L	7-24	10-14-84	Mia	L	10-28	12-24-05	Mia	L	10-24	At Nissan Stadium: 2-2
9-28-69	Hou	W	22-10	9-8-85	Hou	W	26-23	9-24-06	Mia	L	10-13	At Dolphin Stadium: 3-6
11-23-69	Mia	W	32-7	11-2-86	Mia	L	7-28	12-20-09	Tenn	W	27-24 OT	Series Sweeps: Titans (1967, 69);
9-27-70	Hou	L	10-20	10-1-89	Hou	W	39-7	11-14-10	Mia	L	17-29	Dolphins (1966)
9-24-72	Mia	L	13-34	10-20-91	Mia	W	17-13	11-11-12	Mia	W	37-3	
11-16-75	Hou	W	20-19	11-22-92	Mia	L	16-19	10-18-15	Tenn	L	10-38	
10-2-77	Mia	- 1	7-27	11-17-96	Ноп	- 1	20-23					



## vs. MINNESOTA VIKINGS

## Regular Season: 4-9 (Home 3-2, Away 1-7) • Playoffs: 0-0

Date	Site	W/L	Score	Date	Site	W/L	Score	Date	Site	W/L	Score	Total Points: Titans 188, Vikings 320
10-13-74	Min	L	10-51	10-8-95	Min	L	17-23	9-11-16	Ten	L	16-25	Longest Win Streak: 1 (last 2008)
12-21-80	Hou	W	20-16	12-26-98	Tenn	L	16-26					Longest Losing Streak: 4 (1995-04)
10-16-83	Min	L	14-34	12-9-01	Min	L	24-42					At Nissan Stadium: 1-0
12-14-86	Hou	W	23-10	10-24-04	Min	L	3-20					At Metrodome: 1-6
9-10-89	Min	L	7-38	9-28-08	Tenn	W	30-17					
11-15-92	Min	W	17-13	10-7-12	Min	L	7-30					



## vs. NEW ENGLAND PATRIOTS Regular Season: 15-23-1 (Home 10-7, Away 5-16-1) • Playoffs: 1-1 (Home 0-0, Away 1-1)

Date	Site	W/L	Score	Date	Site	W/L	Score
11-25-60	NE	W	24-10	11-13-66	Hou	L	14-38
12-18-60	Hou	W	37-21	11-5-67	NE	L	7-18
10-13-61	NE	Т	31-31	11-26-67	Hou	W	27-6
11-12-61	Hou	W	27-15	10-13-68	NE	W	16-0
9-16-62	NE	L	21-34	12-15-68	Hou	W	45-17
11-18-62	Hou	W	21-17	11-2-69	NE	L	0-24
11-1-63	NE	L	3-45	12-14-69	Hou	W	23-27
12-8-63	Hou	L	28-46	11-7-71	NE	L	20-28
11-6-64	NE	L	24-25	11-25-73	Hou	L	0-32
11-29-64	Hou	L	17-34	9-21-75	NE	W	7-0
9-19-65	Hou	W	10-31	11-12-78	NE	W	26-23
12-18-65	NE	L	14-42	12-31-78	NE	W	31-14 (Div)
9-25-66	NE	L	21-27	11-10-80	Hou	W	38-34

	Date	Site	W/L	Score
	10-18-81	NE	L	10-38
	11-28-82	NE	L	21-29
	10-18-87	Hou	L	7-21
	9-25-88	Hou	W	31-6
	10-8-89	NE	L	13-23
	9-22-91	NE	L	20-24
	10-17-93	NE	W	28-14
	9-20-98	NE	L	16-27
	12-16-02	Tenn	W	24-7
	10-5-03	NE	L	30-38
	1-10-04	NE	L	14-17 (Div)
	12-31-06	Tenn	L	23-40
	10-18-09	NE	L	0-59
1				

Date	Site	W/L	Score									
9-9-12	Tenn	L	13-34									
12-20-15	NE	L	16-33									
Total Poi	nts: Ti	tans 8	23, Patriots									
1,024												
Longest Win Streak: 4 (1975-80)												

At Nissan Stadium: 1-2 At Gillette Stadium: 0-4 Series Sweeps: Titans (1960, 68);

Longest Losing Streak: 6 (2003-15)

Patriots (1963, 64, 66)



## vs. NEW ORLEANS SAINTS

## Regular Season: 8-5-1 (Home 2-3-1, Away 6-2) • Playoffs: 0-0

Date	Site	W/L	Score	Date	Site	W/L	Score
10-3-71	Hou	Т	13-13	10-21-90	Hou	W	23-10
10-3-76	NO	W	31-26	9-5-93	NO	L	21-33
12-10-78	NO	W	17-12	11-10-96	NO	W	31-14
11-22-81	Hou	L	24-27	10-17-99	NO	W	24-21
9-30-84	Hou	L	10-27	9-21-03	Tenn	W	27-12
12-13-87	NO	L	10-24	9-24-07	NO	W	31-14

Date	Site	W/L	Score
12-11-11	Tenn	L	17-22
11-8-15	NO	W	34-28 OT

Total Points: Titans 313, Saints 283 Longest Win Streak: 4 (1996-07) Longest Losing Streak: 3 (1981-87) At Nissan Stadium: 1-1 At Superdome: 6-2

TU

## vs. NEW YORK GIANTS

## Regular Season: 5-6 (Home 3-3, Away 2-3) • Playoffs: 0-0

Date	Site	W/L	Score	
9-16-73	NY	L	14-34	
12-5-82	NY	L	14-17	
12-8-85	Hou	L	14-35	
12-21-91	NY	L	20-24	
11-21-94	Hou	L	10-13	

Date	Site	VV/L	Score	
11-9-97	Tenn	W	10-6	
10-1-00	Tenn	W	28-14	
12-1-02	NY	W	32-29 OT	
11-26-06	Tenn	W	24-21	
9-26-10	NY	W	29-10	

DateSiteW/LScore12-7-14TennL7-36

Total Points: Titans 202, Giants 239 Longest Win Streak: 5 (1997-10) Longest Losing Streak: 5 (1973-94) At Nissan Stadium: 2-1

At Giants Stadium: 2-1 At MetLife Stadium: 1-2

12-14-14 Tenn L

12-13-15 NYJ

Date

JETS

### vs. NEW YORK JETS

## Regular Season: 23-19-1 (Home 17-6, Away 6-13-1) • Playoffs: 1-0 (Home 1-0, Away 0-0)

Date	Site	W/L	Score	Date	Site	W/L	Score	Date	Site	W/L	Score
10-9-60	Hou	W	27-21	10-15-67	NY	Т	28-28	10-13-91	NY	W	23-20
10-23-60	NY	W	42-28	10-20-68	Hou	L	14-20	12-29-91	Hou	W	17-10 (WC)
11-19-61	Hou	W	49-13	11-10-68	NY	L	7-26	1-2-94	Hou	W	24-0
12-10-61	NY	W	48-21	10-20-69	NY	L	17-26	12-24-94	Hou	W	24-10
10-14-62	Hou	W	56-17	12-6-69	Hou	L	26-34	12-17-95	Hou	W	23-6
12-15-62	NY	W	44-10	10-1-72	Hou	W	26-20	12-1-96	NY	W	35-10
9-22-63	NY	L	17-24	11-3-74	NY	W	27-22	11-22-98	Tenn	L	3-24
11-10-63	Hou	W	31-27	9-18-77	Hou	W	20-0	12-1-03	NY	L	17-24
10-17-64	NY	L	21-24	10-28-79	Hou	W	27-24	9-10-06	Tenn	L	16-23
12-13-64	Hou	W	33-17	11-23-80	NY	L	28-31 OT	12-23-07	Tenn	W	10-6
9-12-65	Hou	W	27-21	9-27-81	NY	L	17-33	11-23-08	Tenn	L	13-34
11-21-65	NY	L	14-41	11-18-84	Hou	W	31-20	9-27-09	NY	L	17-24
9-18-66	NY	L	13-52	9-18-88	NY	L	3-45	12-17-12	Tenn	W	14-10
10-16-66	Hou	W	24-0	10-28-90	Hou	L	12-17	10-6-13	Tenn	W	38-13

Total Points: Titans 1,022, Jets 922 Longest Win Streak: 6 (last 1991-96) Longest Losing Streak: 4 (1968-69) At Nissan Stadium: 3-3 At Giants Stadium: 2-3 At MetLife Stadium: 0-1

Site W/L Score

L

11-16 8-30

**Series Sweeps:** Titans (1960, 61, 62); Jets (1968, 69)



## vs. OAKLAND RAIDERS

## Regular Season: 20-25 (Home 15-13, Away 5-12) • Playoffs: 0-4 (Home 0-0, Away 0-4)

Date	Site	W/L	Score	Date	Site	W/L	Score	Date	Site	W/L	Score	Date	Site	W/L	Score
9-11-60	Oak	W	37-22	12-31-67	Oak	L	7-40 (AFL	9-11-83	LA	L	6-20	10-28-07	Tenn	W	13-9
9-25-60	Hou	L	13-14				Champ)	9-2-84	Hou	L	14-24	9-12-10	Tenn	W	38-13
9-9-61	Hou	W	55-0	9-29-68	Hou	L	15-24	10-26-86	Hou	L	17-28	11-24-13	Oak	W	23-19
12-17-61	Oak	W	47-16	9-14-69	Oak	L	17-21	9-11-88	Hou	W	38-35	11-29-15	Tenn	L	21-24
11-11-62	Oak	W	28-20	12-21-69	Oak	L	7-56 (AFL Div)	11-19-89	Hou	W	23-7	9-25-16	Tenn	L	10-17
12-9-62	Hou	W	32-17	11-14-71	Oak	L	21-41	9-1-91	Hou	W	47-17				
9-7-63	Hou	L	13-24	10-9-72	Hou	L	0-34	10-30-94	LA	L	14-17	Total Poi	nts: Ti	tans 1	,095, Raiders
12-22-63	Oak	L	49-52	12-2-73	Hou	L	6-17	8-31-97	Tenn	W	24-21 OT	1,174			
9-19-64	Hou	W	42-28	12-14-75	Hou	W	27-26	12-9-99	Tenn	W	21-14	Longest	Win S	reak:	4 (1961-62)
11-15-64	Oak	L	10-20	9-26-76	Hou	L	13-14	12-22-01	Oak	W	13-10	Longest	Losing	Stre	ak: 9 (1966-73)
9-26-65	Oak	L	17-21	11-13-77	Oak	L	29-34	9-29-02	Oak	L	25-52	At Nissai	1 Stad	ium: 4	4-3
11-7-65	Hou	L	21-33	10-8-78	Oak	L	17-21	1-19-03	Oak	L	24-41 (Champ)	At Oakla	nd Ala	meda	Coliseum:
9-10-66	Hou	W	31-0	11-11-79	Hou	W	31-17	9-7-03	Tenn	W	25-20	2-11			
11-6-66	Oak	L	23-38	12-28-80	Oak	L	7-27 (WC)	12-19-04	Oak	L	35-40	Series Sv	veeps	: Titar	ıs (1961,62);
12-10-67	Hou	L	7-19	11-8-81	Hou	W	17-16	10-30-05	Tenn	L	25-34	Raiders (	1963, 6	65)	



## vs. PHILADELPHIA EAGLES

## Regular Season: 4-7 (Home 2-3, Away 2-4) • Playoffs: 0-0

Date	Site	W/L	Score	Date	Site	W/L	Score
11-12-72	Hou	L	17-18	10-24-94	Phil	L	6-21
12-16-79	Hou	L	20-26	12-3-00	Phil	W	15-13
12-19-82	Phil	L	14-35	9-8-02	Tenn	W	27-24
10-2-88	Phil	L	23-32	11-19-06	Phil	W	31-13
12-2-91	Hou	L	6-13	10-24-10	Tenn	W	37-19

Site W/L Score 11-23-14 Phil L 24-43

Total Points: Titans 220, Eagles 257 Longest Win Streak: 4 (2000-10) Longest Losing Streak: 6 (1972-94)

At Nissan Stadium: 2-0 At Lincoln Financial Field: 1-1



#### Regular Season: 31-42 (Home 19-18, Away 12-24) • Playoffs: 1-3 (Home 1-1, Away 0-2) vs. PITTSBURGH STEELERS

Date	Site	W/L	Score	Date	Site	W/L	Score	Date	Site	W/L	Score	Date	Site	W/L	Score
9-20-70	Pitt	W	19-7	9-7-80	Pitt	L	17-31	11-24-91	Pitt	L	14-26	11-17-02	Tenn	W	31-23
10-18-70	Hou	L	3-7	12-4-80	Hou	W	6-0	12-8-91	Hou	W	31-6	1-11-03	Tenn	W	34-31 OT (Div)
10-24-71	Pitt	L	16-23	10-26-81	Pitt	L	13-26	9-6-92	Hou	L	24-29	9-28-03	Pitt	W	30-13
12-5-71	Hou	W	29-3	12-20-81	Hou	W	21-20	11-1-92	Pitt	L	20-21	9-11-05	Pitt	L	7-34
10-15-72	Pitt	L	7-24	11-21-82	Hou	L	10-24	11-28-93	Hou	W	23-3	12-21-08	Tenn	W	31-14
12-10-72	Hou	L	3-9	9-18-83	Hou	L	28-40	12-19-93	Pitt	W	26-17	9-10-09	Pitt	L	10-13 OT
9-30-73	Hou	L	7-36	10-2-83	Pitt	L	10-17	10-3-94	Pitt	L	14-30	9-19-10	Tenn	L	11-19
12-9-73	Pitt	L	7-33	11-4-84	Pitt	L	7-35	11-6-94	Hou	L	9-12 OT	10-9-11	Pitt	L	17-38
10-6-74	Hou	L	7-13	12-2-84	Hou	W	23-20 OT	9-10-95	Hou	L	17-34	10-11-12	Tenn	W	26-23
12-1-74	Pitt	W	13-10	9-22-85	Pitt	L	0-20	12-3-95	Pitt	L	7-21	9-8-13	Pit	W	16-9
11-9-75	Pitt	L	17-24	11-17-85	Hou	L	7-30	9-29-96	Pitt	L	16-30	11-17-14	Tenn	L	24-27
11-24-75	Hou	L	9-32	9-28-86	Hou	L	16-22 OT	10-20-96	Hou	W	23-13				
11-21-76	Pitt	L	16-32	11-16-86	Pitt	L	10-21	9-28-97	Pitt	L	24-37	Total Poi	nts: Ti	tans 1	1,352, Steelers
12-11-76	Hou	L	0-21	11-15-87	Pitt	W	23-3	12-21-97	Tenn	W	16-6	1,624			
10-9-77	Hou	W	27-10	12-20-87	Hou	W	24-16	11-1-98	Pitt	W	41-31	Longest	Win S	reak:	: 7 (1997-00)
10-23-77	Pitt	L	10-27	10-16-88	Pitt	W	34-14	11-15-98	Tenn	W	23-14	Longest	Losing	Stre	ak: 5 (last
10-23-78	Pitt	W	24-17	12-4-88	Hou	L	34-37	11-21-99	Tenn	W	16-10	1994-96)			
12-3-78	Hou	L	3-13	10-22-89	Hou	W	27-0	1-2-00	Pitt	W	47-36	At Nissa	n Stad	ium:	6-3
1-7-79	Pitt	L	5-34 (Champ)	12-3-89	Pitt	W	23-16	9-24-00	Pitt	W	23-20	At Heinz	Field:	2-4	
9-9-79	Pitt	L	7-38	12-31-89	Hou	L	26-23 OT (WC)	11-5-00	Tenn	W	9-7	Series S	weeps	: Titar	ns (1987, 89, 93,
12-10-79	Hou	W	20-17	9-16-90	Pitt	L	9-20	10-29-01	Pitt	L	7-34	98, 99, 00	); Stee	elers (	(1972, 73, 75,
1-6-80	Pitt	L	13-27 (Champ)	12-30-90	Hou	W	34-14	11-25-01	Tenn	L	24-34	76, 83, 85	5, 86, 9	2, 94	, 95, 01)



#### vs. SAN DIEGO CHARGERS Regular Season: 14-25-1 (Home 11-9, Away 3-16-1) • Playoffs: 3-1 (Home 1-0, Away 2-1)

Date	Site	W/L	Score	Date	Site	W/L	Score	Date	Site	W/L	Score	Date	Site	W/L	Score
9-18-60	Hou	W	38-28	12-12-65	Hou	L	26-37	11-24-85	Hou	W	37-35	9-22-13	Tenn	W	20-17
11-13-60	LA	L	21-24	12-4-66	Hou	L	22-28	12-7-86	SD	L	0-27				
1-1-61	Hou	W	24-16 (AFL	9-24-67	SD	L	3-13	12-6-87	Hou	W	33-18	Total Poi	nts: Tita	ans 9	24, Chargers
			Champ)	12-16-67	Hou	W	17-24	9-17-89	SD	W	34-27	1,075			
9-24-61	SD	L	24-34	9-21-68	SD	L	14-30	9-30-90	SD	W	17-7	Longest	Win Sti	reak:	4 (1961-62,
12-3-61	Hou	W	33-13	11-27-69	Hou	L	17-21	9-27-92	Hou	W	27-0	1987-92)			
12-24-61	SD	W	10-3 (AFL	10-25-70	SD	Τ	31-31	9-19-93	SD	L	17-18	Longest	Losing	Strea	ak: 9 (1993-
			Champ)	12-19-71	Hou	W	49-33	9-13-98	Tenn	L	7-13	2012)			
9-23-62	SD	W	42-17	11-26-72	SD	L	20-34	10-3-04	SD	L	17-38	At Nissa	n Stadi	um: 1	-2
11-25-62	Hou	W	33-27	9-15-74	Hou	W	21-14	9-17-06	SD	L	7-40	At Qualc	omm S	tadiu	m: 3-12-1
12-1-63	SD	L	0-27	9-28-75	Hou	W	33-17	12-9-07	Tenn	L	17-23 OT	Series S	weeps:	Titan	s (1962); Cha
12-15-63	Hou	L	14-20	10-17-76	SD	L	27-30	1-6-08	SD	L	6-17 (WC)	gers (196	3, 64, 6	55)	
9-12-64	SD	L	21-27	12-17-78	Hou	L	24-45	12-25-09	Tenn	L	17-42				
10-25-64	Hou	L	17-20	12-29-79	SD	W	17-14 (Div)	10-31-10	SD	L	25-33				
10-3-65	SD	- 1	14-31	9-16-84	SD	- 1	14-31	9-16-12	SD	- 1	10-38				



## vs. SAN FRANCISCO 49ERS

## Regular Season: 5-8 (Home 2-5, Away 3-3) • Playoffs: 0-0

Date	Site	W/L	Score	Date	Site	W/L	Score	Date		Site	W/L	Score	Total Points: Titans 260, 49ers 296
11-15-70	Hou	L	20-30	10-7-90	Hou	L	21-24	10-2	0-13	Tenn	L	17-31	Longest Win Streak: 2 (1975-78,
12-7-75	SF	W	27-13	12-25-93	SF	W	10-7						2005-09)
9-17-78	Hou	W	20-19	10-27-96	Hou	L	9-10						Longest Losing Streak: 4 (1981-90)
12-13-81	SF	L	6-28	10-3-99	SF	L	22-24						At Nissan Stadium: 1-1
10-21-84	Hou	L	21-34	11-27-05	Tenn	W	33-22						At Candlestick Park: 3-3
11-8-87	SF	L	20-27	11-8-09	SF	W	34-27						



## vs. SEATTLE SEAHAWKS

## Regular Season: 5-10 (Home 3-3, Away 2-7) • Playoffs: 1-0 (Home 1-0, Away 0-0)

Date	Site	W/L	Score	Date	Site	W/L	Score	Date	Site	W/L	Score	Total Points: Titans 297
11-20-77	Sea	W	22-10	11-13-88	Sea	L	24-27	11-29-98	Sea	L	18-20	318
10-21-79	Sea	L	14-34	12-2-90	Sea	L	10-13 OT	12-18-05	Tenn	L	24-28	Longest Win Streak: 3
10-5-80	Hou	L	7-26	11-7-93	Hou	W	24-14	1-3-10	Sea	W	17-13	Longest Losing Streak
10-11-81	Hou	W	35-17	12-11-94	Hou	L	14-16	10-13-13	Sea	L	13-20	At Nissan Stadium: 0-
9-19-82	Hou	W	23-21	11-3-96	Sea	L	16-23					At Qwest Field: 1-1
1-3-88	Hou	W	23-20 OT (WC)	10-5-97	Sea	L	13-16					

97, Seahawks

3 (1981-87)

**ak:** 5 (1994-05) )-1



## vs. TAMPA BAY BUCCANEERS

## Regular Season: 9-2 (Home 7-0, Away 2-2) • Playoffs: 0-0

Date	Site	W/L	Score
9-12-76	Hou	W	20-0
10-19-80	Hou	W	20-14
11-27-83	TB	L	24-33
12-10-89	Hou	W	20-17
10-29-95	Hou	W	19-7
11-8-98	TB	W	31-22

Site	W/L	Score
Tenn	W	31-28 OT
Tenn	W	33-13
TB	L	10-13
Tenn	W	23-17
TB	W	42-14
	Tenn Tenn TB Tenn	Tenn W TB L Tenn W

Total Points: Titans 273, Buccan-

ners 178

Longest Win Streak: 5 (1989-03) Longest Losing Streak: 1 (1983,

2007)

At Nissan Stadium: 3-0

At Raymond James Stadium: 2-1



## vs. WASHINGTON REDSKINS

## Regular Season: 6-6 (Home 3-2, Away 3-4) • Playoffs: 0-0

Site	W/L	Score
Wash	L	13-22
Hou	W	13-10
Wash	W	29-27
Wash	L	16-13
Hou	W	41-17
Wash	L	13-16 OT
	Wash Hou Wash Wash Hou	Wash L Hou W Wash W Wash L Hou W

Date	Site	W/L	Score
10-19-97	Tenn	W	28-14
10-30-00	Wash	W	27-21
10-6-02	Tenn	L	14-31
10-15-06	Wash	W	25-22
11-21-10	Tenn	L	16-19 OT
10-20-14	Wash	- 1	17-19

**Total Points:** Titans 233, Redskins 215

Longest Win Streak: 2 (last 1997-00) Longest Losing Streak: 2 (2010-14)

At Nissan Stadium: 0-2 At Fedex Field: 2-1

			TIT	ANS ALL-TIME	FIRST-RC	UND	DRAFT PICKS	3	
Year	Pick	Player	Pos.	College	Year	Pick	Player	Pos.	College
2016	8	Jack Conklin	Т	Michigan State	1985	3	Ray Childress	DE	Texas A&M
2015	2	Marcus Mariota	QB	Oregon		11	Richard Johnson	DB	Wisconsin
2014	11	Taylor Lewan	Т	Michigan	1984	2	Dean Steinkuhler	Т	Nebraska
2013	10	Chance Warmack	G	Alabama	1983	9	Bruce Matthews	G	USC
2012	20	Kendall Wright	WR	Baylor	1982	8	Mike Munchak	G	Penn State
2011	8	Jake Locker	QB	Washington	1981		(none)		
2010	16	Derrick Morgan	DE	Georgia Tech	1980		(none)		
2009	30	Kenny Britt	WR	Rutgers	1979		(none)		
2008	24	Chris Johnson	RB	East Carolina	1978	1	Earl Campbell	RB	Texas
2007	19	Michael Griffin	DB	Texas	1977	11	Morris Towns	Т	Missouri
2006	3	Vince Young	QB	Texas	1976		(none)		
2005	6	Pacman Jones	CB	West Virginia	1975	6	Robert Brazile	LB	Jackson State
2004		(none)				15	Don Hardeman	RB	Texas A&M-Kingsville
2003	28	Andre Woolfolk	CB	Oklahoma	1974		(none)		
2002	15	Albert Haynesworth	DT	Tennessee	1973	1	John Matuszak	DE	Tampa
2001		(none)				14	George Amundson	RB	Iowa State
2000	30	Keith Bulluck	LB	Syracuse	1972	6	Greg Sampson	DE	Stanford
1999	16	Jevon Kearse	DE	Florida	1971	3	Dan Pastorini	QB	Santa Clara
1998	16	Kevin Dyson	WR	Utah	1970	14	Doug Wilkerson	G	NC Central
1997	18	Kenny Holmes	DE	Miami (Fla.)	1969	15	Ron Pritchard	LB	Arizona State
1996	14	Eddie George	RB	Ohio State	1968		(none)		
1995	3	Steve McNair	QB	Alcorn State	1967	5	George Webster	LB	Michigan St.
1994	26	Henry Ford	DE	Arkansas		23	Tom Regner	G	Notre Dame
1993	13	Brad Hopkins	Т	Illinois	1966		Tommy Nobis	LB	Texas
1992		(none)			1965		Lawrence Elkins	TE	Baylor
1991		(none)			1964		Scott Appleton	DT	Texas
1990	15	Lamar Lathon	LB	Houston	1963		Danny Brabham	LB	Arkansas
1989	23	David Williams	Т	Florida	1962		Ray Jacobs	DT	Howard Payne
1988	22	Lorenzo White	RB	Michigan State	1961		Mlke Ditka	TE	Pittsburgh
1987	3	Alonzo Highsmith	RB	Miami (Fla.)	1960		Billy Cannon	HB	LSU
	20	Haywood Jeffires	WR	NC State					
1986	3	Jim Everett	QB	Purdue	I				

# 1998-2016 ALL-TIME DRAFT SELECTIONS

### 2016

2010				
Rd.	Pick	Player	Pos.	College
1a	1	(traded to Los Angeles)		_
1b	8	Jack Conklin	Т	Michigan State
1c	15	(traded to Cleveland)		
2a	33	Kevin Dodd	OLB	Clemson
2b	43	Austin Johnson	DL	Penn State
2c	45	Derrick Henry	RB	Alabama
3a	64	Kevin Byard	S	Middle Tennessee St.
3b	76	(traded to Cleveland)		
4a	100	(traded to Philadelphia)		
4b	113	(traded to Los Angeles)		
5a	140	Tajae Sharpe	WR	Massachusetts
5b	157	LeShaun Sims	CB	Southern Utah
6a	176	(traded to Denver)		
6b	177	(traded to Los Angeles)		
6c	193	Sebastian Tretola	G	Arkansas
7a	222	Aaron Wallace	OLB	UCLA
7b	253	Kalan Reed	CB	Southern Mississippi

### **Draft Notes**

- 1b, 6a Picks acquired in a trade with Cleveland for 1c, 3b and a 2017 second-round choice
- 1c, 2b, 2c, 3b Picks and 2017 first-round and third-round choices acquired in a trade with Los Angeles for 1a, 4b and 6b
- 4b Pick acquired in a trade with Philadelphia for 4a and RB DeMarco Murray
- 5b, 7b Picks acquired in a trade with Denver for 6a and a 2017 sixth-round choice
- 6c Pick and a 2017 sixth-round choice acquired in 2015 from Atlanta for G Andy Levitre.

## 2015

_0.0				
Rd.	Pick	Player	Pos.	College
1	2	Marcus Mariota	QB	Oregon
2a	33	(traded to New York Gian	ts)	
2b	40	Dorial Green-Beckham	WR	Oklahoma
3	66	Jeremiah Poutasi	OL	Utah
4a	100	Angelo Blackson	DE	Auburn
4b	108	Jalston Fowler	FB	Alabama
5	138	David Cobb	RB	Minnesota
6a	177	Deiontrez Mount	OLB	Louisville
6b	208	Andy Gallik	С	Boston College
7a	219	(traded to New England)		
7b	245	Tre McBride	WR	William & Mary

## **Draft Notes**

- 2b, 4b, 7 Picks acquired from New York Giants for 2a.
- 6b Pick acquired in 2014 from New England for LB Akeem Ayers and
   7a.

## 2014

Rd.	Pick	Player	Pos.	College
1	11	Taylor Lewan	Т	Michigan
2a	42	(traded to Philadelphia)		
2b	54	Bishop Sankey	RB	Washington
3	77	(traded to San Francisco)		•
4a	112	DaQuan Jones	DL	Penn State
4b	122	Marqueston Huff	DB	Wyoming
5	151	Avery Williamson	LB	Kentucky
6a	178	Zach Mettenberger	QB	Louisiana State
6b	186	(traded to Washington)		
7	228	(traded to Washington)		

### **Draft Notes**

- 2b, 4b Picks acquired in trade with Philadelphia for 2a.
- 3 Pick traded to San Francisco during 2013 draft (see 2013, 2a).
- 6a Pick acquired in trade with Washington for 6b and 7.

### 2013

Rd.	Pick	Player	Pos.	College
1	10	Chance Warmack	G	Alabama
2a	34	Justin Hunter	WR	Tennessee
2b	40	(traded to San Francisco)		
3a	70	Blidi Wreh-Wilson	CB	Connecticut
3b	97	Zaviar Gooden	LB	Missouri
4	107	Brian Schwenke	С	California
5	142	Lavar Edwards	DE	Louisiana State
6a	176	(traded to Minnesota)		
6b	202	Khalid Wooten	CB	Nevada
7a	216	(traded to San Francisco)		
7b	248	Daimion Stafford	S	Nebraska

### **Draft Notes**

- $\bullet$  2a Pick acquired in trade with San Francisco for 2b, 7a and a third-round pick in 2014.
- 6a Pick traded to Minnesota in 2012 for a seventh-round pick in 2012.
- 3b, 6b, 7b Awarded as compensatory selections

### 2012

Rd.	Pick	Player	Pos.	College
1	20	Kendall Wright	WR	Baylor
2	52	Zach Brown	LB	North Carolina
3	82	Mike Martin	DT	Michigan
4	115	Coty Sensabaugh	CB	Clemson
5a	145	Taylor Thompson	TE	Southern Methodist
5b	155	(traded to Miami)		
6	190	Markelle Martin	S	Oklahoma State
7a	211	Scott Solomon	DE	Rice
7b	227	(traded to Miami)		

### **Draft Notes**

- 5a Pick acquired in trade with Miami for 5b and 7b
- 7a Pick acquired in trade with Minnesota for a sixth-round choice in 2013

### 2011

Rd.	Pick	Player	Pos.	College
1	8	Jake Locker	QB	Washington
2	39	Akeem Ayers	LB	UCLA
3	77	Jurrell Casey	DT	Southern California
4a	109	Colin McCarthy	LB	Miami (Fla.)
4b	130	Jamie Harper	RB	Clemson
5	142	Karl Klug	DL	lowa
6	175	Byron Stingily	Т	Louisville
7a	212	Zach Clayton	DT	Auburn
7b	251	Tommie Campbell	DB	California (Pa.)

## Draft Notes

• 4b, 7b - Awarded as compensatory selections

## 2010

Rd.	Pick	Player	Pos.	College
1	16	Derrick Morgan	DE	Georgia Tech
2	47	(traded to New England)		
3a	77	Damian Williams	WR	Southern California
3b	97	Rennie Curran	LB	Georgia
4a	104	Alterraun Verner	CB	UCLA
4b	111	(traded to Seattle)		
5	148	Robert Johnson	S	Utah
6a	176	Rusty Smith	QB	Florida Atlantic
6b	185	(traded to Seattle)		
6c	207	Myron Rolle	S	Florida State
7a	222	Marc Mariani	WR	Montana
7b	241	David Howard	DT	Brown

### **Draft Notes**

- $\bullet$  3b, 6c, 7b Awarded as compensatory selections
- 2 Traded to New England in 2009 (see 2009 3a)
- 4a, 6a Picks acquired in trade with Seattle for RB LenDale White, DT

## **ALL-TIME DRAFT SELECTIONS**

Kevin Vickerson, 4b and 6b

## 2009

Rd.	Pick	Player	Pos.	College
1	30	Kenny Britt	WR	Rutgers
2	62	Sen'Derrick Marks	DT	Auburn
3a	89	Jared Cook	TE	South Carolina
3b	94	Ryan Mouton	CB	Hawaii
4a	130	Gerald McRath	LB	Southern Mississippi
4b	135	Troy Kropog	T/G	Tulane
5a	166	(Traded to Dallas)		
5b	173	Javon Ringer	RB	Michigan State
6a	203	Jason McCourty	CB	Rutgers
6b	206	Dominique Edison	WR	Stephen F. Austin
7a	239	Ryan Durand	G	Syracuse
7b	242	Nick Schommer	S	North Dakota State

### **Draft Notes**

- 4b, 5b, 6b, 7b Awarded as compensatory selections
- 3a Pick acquired in trade with New England for second round pick in 2010
- 5a Pick traded to Dallas (see 2008 4c)

### 2008

Rd.	Pick	Player	Pos.	College
1	24	Chris Johnson	RB	East Carolina
2	54	Jason Jones	DL	Eastern Michigan
3	85	Craig Stevens	TE	California
4a	103	William Hayes	DE	Winston-Salem State
4b	124	(Traded to Washington)		
4c	126	Lavelle Hawkins	WR	California
4d	134	Stanford Keglar	LB	Purdue
5	157	(Traded to Washington)		
6	189	(Traded to Seattle)		
7	229	Cary Williams	CB	Washburn

## Draft Notes

- 4d Awarded as compensatory selection
- 4a Pick acquired in trade with Washington for fourth round pick (#124 overall) and fifth round pick (#157 overall).
- 4b Traded to Washington (see 4a)
- 4c Pick acquired in trade with Dallas for Pacman Jones
- 5 Pick traded to Washington (see 4a)
- 6 Pick traded to Seattle for Bryce Fisher

### 2007

Rd.	Pick	Player	Pos.	College
1	19	Michael Griffin	S	Texas
2	50	Chris Henry	RB	Arizona
3	80	Paul Williams	WR	Fresno State
4a	115	Leroy Harris	G/C	N.C. State
4b	128	Chris Davis	WR	Florida State
5	152	Antonio Johnson	DT	Mississippi State
6a	188	Joel Filani	WR	Texas Tech
6b	204	Jacob Ford	DE	Central Arkansas
6c	206	Ryan Smith	CB	Florida
7	223	Mike Otto	Т	Purdue

### Draft Notes

- 4b Pick acquired in trade with Baltimore for Steve McNair in 2006.
- 6b Pick acquired in trade with San Diego for Billy Volek in 2006.
- 6c Pick acquired in trade with Indianapolis for seventh round pick (#238 overall) in 2006. That selection was originally obtained from Indianapolis for Rocky Calmus.

### 2006

_000				
Rd.	Pick	Player	Pos.	College
1	3	Vince Young	QB	Texas
2a	39	(Traded to Philadelphia)		
2b	45	LenDale White	RB	Southern California
3	70	(Traded to Buffalo)		
4a	102	Calvin Lowry	S	Penn State
4b	116	Stephen Tulloch	LB	N.C. State
5a	137	Terna Nande	LB	Miami (Ohio)
5b	169	Jesse Mahelona	DT	Tennessee
6	172	Jonathan Orr	WR	Wisconsin
7a	215	Cortland Finnegan	CB	Samford
7b	238	(Traded to Indianapolis)		
7c	245	Spencer Toone	LB	Utah
7d	246	Quinton Ganther	RB	Utah

### **Draft Notes**

- 5b, 7c and 7d awarded as compensatory selections
- 2a Pick traded to Philadelphia (see 2b)
- 2b Pick acquired from Philadelphia along with 2006 fourth round pick (116 overall) for the Titans second round pick (39 overall)
- 3 Pick traded to Buffalo for RB Travis Henry in 2005
- 7b Pick acquired from Indianapolis for LB Rocky Calmus in 2005 and traded back to Indianapolis for sixth round selection in 2007

### 2005

Rd.	Pick	Player	Pos.	College
1	6	Adam Jones	CB	West Virginia
2a	37	(Traded to Detroit)		
2b	41	Michael Roos	Т	Eastern Washington
3a	68	Courtney Roby	WR	Indiana
3b	96	Brandon Jones	WR	Oklahoma
4a	108	Vincent Fuller	S	Virginia Tech
4b	113	David Stewart	Т	Mississippi State
4c	136	Roydell Williams	WR	Tulane
5a	142	Damien Nash	RB	Missouri
5b	150	Daniel Loper	Т	Texas Tech
6	179	Bo Scaife	TE	Texas
7	218	Reynaldo Hill	CB	Florida

### **Draft Notes**

- 3b and 4c awarded as compensatory selections
- 2a Pick traded to Detroit (see 2b)
- 2b Pick acquired from Detroit along with 2005 fourth round pick (113 overall) for the Titans second round pick (37 overall)
- 4b Pick acquired from Detroit (see 2b)
- 5b Pick acquired from Kansas City for DE Carlos Hall

## 2004

Rd.	Pick	Player	Pos.	College
1	27	(Traded to Houston)		
2a	40	Ben Troupe	TE	Florida
2b	42	Travis LaBoy	DE	Hawaii
2c	57	Antwan Odom	DE	Alabama
3a	71	Randy Starks	DT	Maryland
3b	92	Rich Gardner	CB	Penn State
4a	103	Bo Schobel	DE	TCU
4b	124	Michael Waddell	CB	North Carolina
5a	138	Jacob Bell	G	Miami (Ohio)
5b	159	(Traded to Houston)		
5c	165	Robert Reynolds	LB	Ohio State
6	191	Troy Fleming	RB	Tennessee
7a	230	Jared Clauss	DT	lowa
7b	239	Eugene Amano	С	S.E. Missouri State
7c	241	Sean McHugh	TE	Penn State

## **Draft Notes**

- 5c, 7b, 7c awarded as compensatory selections
- 1 Pick traded to Houston (see 2a)
- 2a Pick acquired from Houston along with 2004 third round pick (71 overall), fourth round pick (103 overall) and fifth round pick (138 overall)

## **ALL-TIME DRAFT SELECTIONS**

for the Titans 2004 first round pick (27 overall) and fifth round pick (159 overall)

- 2b Pick acquired from New York Jets for WR Justin McCariens
- 3a Pick acquired in Houston trade (see 2a)
- 4a Pick acquired in Houston trade (see 2a)
- 5a Pick acquired in Houston trade (see 2a)
- 5b Pick traded to Houston (see 2a)

### 2003

Rd.	Pick	Player	Pos.	College
1	28	Andre Woolfolk	CB	Oklahoma
2	60	Tyrone Calico	WR	Middle Tennessee State
3	93	Chris Brown	RB	Colorado
4	126	Rien Long	DT	Washington State
5a	154	Donnie Nickey	S	Ohio State
5b	164	(Traded to New England)		
6	201	(Traded to New England)		
7a	225	Todd Williams	Т	Florida State
7b	243	(Traded to New England)		

### **Draft Notes**

- 5a Pick acquired from New England along with 2003 seventh round pick (225 overall) for the Titans 2003 fifth round pick (164 overall), sixth round pick (201 overall) and seventh round pick (243 overall)
- 5b Pick traded to New England (see 5a)
- 6 Pick traded to New England (see 5a)
- 7a Pick acquired in New England trade (see 5a)
- 7b Pick traded to New England (see 5a)

### 2002

Rd.	Pick	Player	Pos.	College
1a	14	(Traded to N.Y. Giants)		<del>-</del>
1b	15	Albert Haynesworth	DT	Tennessee
2	45	Tank Williams	S	Stanford
3	77	Rocky Calmus	LB	Oklahoma
4a	110	Mike Echols	CB	Wisconsin
4b	115	Tony Beckham	CB	Wisconsin-Stout
4c	133	Rocky Boiman	LB	Notre Dame
5	151	Jake Schifino	WR	Akron
6	187	Justin Hartwig	G	Kansas
7a	225	Darrell Hill	WR	Northern Illinois
7b	240	Carlos Hall	DE	Arkansas

### **Draft Notes**

- 4c awarded as compensatory selection
- 1a Pick traded to N.Y. Giants (see 1b)
- 1b Pick acquired from the New York Giants along with 2002 fourth round pick (115 overall) for the Titans 2002 first round pick (14 overall)
- 4b Pick acquired in Giants trade (see 1b)
- 7b Pick acquired from Green Bay for DT Rod Walker

## 2001

Rd.	Pick	Player	Pos.	College
1	29	(Traded to St. Louis)		
2	60	Andre Dyson	CB	Utah
3	90	Shad Meier	TE	Kansas State
4	124	Justin McCareins	WR	Northern Illinois
5	159	Eddie Berlin	WR	Northern Iowa
6a	192	Dan Alexander	RB	Nebraska
6b	199	Adam Haayer	Т	Minnesota
7a	229	(Traded to Oakland)		
7b	232	Keith Adams	LB	Clemson

### **Draft Notes**

- 6b, 7b awarded as compensatory selections
- 1 Pick traded to St. Louis for DE Kevin Carter
- 7a Pick traded to Oakland for C Gennaro DiNapoli

### 2000

	, 0			
Rd.	Pick	Player	Pos.	College
1	30	Keith Bulluck	LB	Syracuse
3a	68	Erron Kinney	TE	Florida
3b	93	Byron Frisch	DE	Brigham Young
4a	124	Bobby Myers	S	Wisconsin
4b	128	Peter Sirmon	LB	Oregon
5a	135	Aric Morris	S	Michigan State
5b	160	Frank Chamberlin	LB	Boston College
6	197	Robaire Smith	DE	Michigan State
7a	213	Mike Green	RB	Houston
7b	237	Wes Shivers	Т	Mississippi State

### **Draft Notes**

- 4b awarded as compensatory selection
- 7a Pick acquired from Chicago for LB Lemanski Hall

## 1999

Rd.	Pick	Player	Pos.	College
1	16	Jevon Kearse	DE	Florida
2a	46	(Traded to New England)		
2b	52	John Thornton	DT	West Virginia
3	81	Zach Piller	G	Florida
4a	114	Brad Ware	S	Auburn
4b	117	Donald Mitchell	CB	Southern Methodist
5	151	Kevin Daft	QB	California-Davis
6	186	Darran Hall	WR	Colorado State
7	222	Phil Glover	LB	Utah

### **Draft Notes**

- 2a Pick traded to New England (see 2b)
- 2b Pick acquired from New England along with 1999 fourth round pick (117 overall) for Titans 1999 second round pick (46 overall)
- 4b Pick acquired in New England trade (see 2b)

### 1998

Rd.	Pick	Player	Pos.	College
1	16	Kevin Dyson	WR	Utah
2	46	Samari Rolle	CB	Florida State
3	77	Dainon Sidney	CB	Alabama-Birmingham
4	107	Joe Salave'a	DT	Arizona
5	139	Benji Olson	G	Washington
6	168	Lee Wiggins	DB	South Carolina
7a	205	Jimmy Sprotte	LB	Arizona
7b	229	Kevin Long	С	Florida State

### **Draft Notes**

• 7b – awarded as a compensatory selection

# TITANS TRADE HISTORY SINCE 1999

# **2016 TRADES**

Trade Date/Teams	Compensation		Overal	I Player Selected	Note
1. March 9, 2016					
Philadelphia Receives:	Draft Choice:	Round 4, 2016	#100	QB Connor Cook	Pick traded from Philadelphia to Cleveland to Oakland
Tennessee Receives:	Player:	RB DeMarco Mu	rray		
	Draft Choice:	Round 4, 2016	#113	LB Nick Kwiatkoski	Pick traded from Tennessee to Los Angeles to Chicago
2. April 14, 2016					
Los Angeles Receives:	Draft Choice:	Round 1, 2016	#1	QB Jared Goff	
	Draft Choice:	Round 4, 2016	#113	LB Nick Kwiatkoski	Pick originally from Philadelphia; traded from Los Angeles to Chicago
	Draft Choice:	Round 6, 2016	#177	TE Temarrick Hemingway	
Tennessee Receives:	Draft Choice:	Round 1, 2016	#15	WR Corey Coleman	Pick traded from Tennessee to Cleveland
	Draft Choice:	Round 2, 2016	#43	DL Austin Johnson	Pick originally from Philadelphia
	Draft Choice:	Round 2, 2016	#45	RB Derrick Henry	
	Draft Choice:	Round 3, 2016	#76	T Shon Coleman	Pick traded from Tennessee to Cleveland
	Draft Choice:	Round 1, 2017			
	Draft Choice:	Round 3, 2017			
3. April 28, 2016 (Draft D	ay Trade)				
Cleveland Receives:	Draft Choice:	Round 1, 2016	#15	WR Corey Coleman	Pick originally from Los Angeles
	Draft Choice:	Round 3, 2016	#76	T Shon Coleman	Pick originally from Los Angeles
	Draft Choice:	Round 2, 2017			
Tennessee Receives:	Draft Choice:	Round 1, 2016	#8	T Jack Conklin	Pick originally from Miami through Philadelphia
	Draft Choice:	Round 6, 2016	#176	RB Andy Janovich	Pick traded from Tennessee to Denver
4. April 30, 2016 (Draft D	ay Trade)				
Denver Receives:	Draft Choice:	Round 6, 2016	#176	RB Andy Janovich	Pick originally from Cleveland
	Draft Choice:	Round 6, 2017		•	,
Tennessee Receives:	Draft Choice:	Round 5, 2016	#157	CB LeShaun Sims	Pick originally from N.Y. Jets
	Draft Choice:	Round 7, 2016	#253	CB Kalan Reed	0
5. Aug. 16, 2016					
Tennessee Receives:	Player:	G/T Dennis Kelly	,		
Philadelphia Receives:	Player:	WR Dorial Green	n-Beckha	m	

# **2015 TRADES**

Trade Date/Teams	Compensation		Overall	Player Selected	Note
1. May 1, 2015 (Draft Day New York Giants Receive: Tennessee Receives:	,	Round 2, 2015 Round 2, 2015	#33 #40	S Landon Collins WR Dorial Green-Beckha	ım
reimeeses ressives.	Draft Choice: Draft Choice:	Round 4, 2015 Round 7, 2015	#108 #245	FB Jalston Fowler WR Tre McBride	Pick originally from Denver
2. Sept. 4, 2015 Atlanta Receives: Tennessee Receives:	Player: Draft Choice: Draft Choice:	G Andy Levitre Round 6, 2016 Round 6, 2017	#193	G Sebastian Tretola	
3. Sept. 6, 2015 Cleveland Receives: Tennessee Receives:	Draft Choice: Player:	Conditional 2016 RB Terrance Wes		(none)	Conditions not met for Cleveland to receive pick

# **2014 TRADES**

Trade Date/Teams	Compensation		Overal	II Player Selected	Note
1. May 9, 2014 (Draft Day	/ Trade)				
Philadelphia Receives:	Draft Choice:	Round 2, 2014	#42	WR Jordan Matthews	
Tennessee Receives:	Draft Choice:	Round 2, 2014	#54	RB Bishop Sankey	
	Draft Choice:	Round 4, 2014	#122	DB Marqueston Huff	

		TITANS TE	RADE	HISTORY SINCE	1999
2. May 10, 2014 (Draft Da	av Trade)				
Washington Receives:	Draft Choice:	Round 6, 2014	#186	RB Lache Seastrunk	
•	Draft Choice:	Round 7, 2014	#228	K Zach Hocker	
Tennessee Receives:	Draft Choice:	Round 6, 2014	#178	QB Zach Mettenberger	
3. Aug. 30, 2014					
Dallas Receives:	Player:	DE Lavar Edward		(nono)	Conditions not mot for Tonnesses to receive and
Tennessee Receives:	Draft Choice:	Conditional 2015	PICK	(none)	Conditions not met for Tennessee to receive pick
4. Oct. 22, 2014	Dioyer	LD Alcom Avera			
New England Receives:	Player: Draft Choice:	LB Akeem Ayers Round 7, 2015	#219	ILB Hayes Pullard	Pick by Cleveland after trade from New England
Tennessee Receives:	Draft Choice:	Round 6, 2015	#208	C Andy Gallik	Tion by Giovolana and trade non-rion England
			2013	TRADES	
Trade Date/Teams	Compensation		Overal	I Player Selected	Note
1. April 26, 2013 (Draft D			Overal	i i layer Selecteu	Note
San Francisco Receives:	Draft Choice:	Round 2, 2013	#40	DE Cornellius Carradine	
	Draft Choice:	Round 7, 2013	#216	WR Charles Johnson LB Chris Borland	Pick by Green Bay after trade from SF
Tennessee Receives:	Draft Choice: Draft Choice:	Round 3, 2014 Round 2, 2013	#77 #34	WR Justin Hunter	
		-,			
			<u>2012</u>	<u>TRADES</u>	
Trade Date/Teams	Compensation		Overal	I Player Selected	Note
1. April 28, 2012 (Draft D	• ,				
Miami Receives:	Draft Choice:	Round 5, 2012	#155	LB Josh Kaddu	
Tennessee Receives	Draft Choice: Draft Choice:	Round 7, 2012 Round 5, 2012	#227 #145	WR Rishard Matthews TE Taylor Thompson	
		1104114 0, 2012	,, , , ,	TE Taylor Thompson	
2. April 28, 2012 (Draft D	•	Da., and C. 2042	#470	T David Oversanham.	Diale had because after trade from MINI to A7 to
Minnesota Receives:	Draft Choice:	Round 6, 2013	#176	T David Quessenberry	Pick by Houston after trade from MIN to AZ to OAK to HOU
Tennessee Receives:	Draft Choice:	Round 7, 2012	#211	DE Scott Solomon	6, ii. (ii. 11, ii. (ii. (ii. 11, ii. (ii. (ii. 11, ii. (ii. (ii. 11, ii. (ii. 11,
			2011	TRADES	
T 1 D 1 T					
Trade Date/Teams 1. Sept. 3, 2011	Compensation		Overal	I Player Selected	Note
Green Bay Receives:	Draft Choice:	Conditional 2012	2 Pick	(none)	Conditions not met for Green Bay to receive pick
Tennessee Receives:	Player:	FB Quinn Johnson	on		
			2010	TRADES	
Trade Date/Teams	Compensation		Overal	I Player Selected	Note
1. April 24, 2010 (Draft D			3.0.ul		
Seattle Receives:	Draft Choice:	Round 4, 2010	#111	DB Walter Thurmond	
	Draft Choice:	Round 6, 2010 RB LenDale Whi	#185	TE Anthony McCoy	
	Player: Player:	DT Kevin Vickers			
Tennessee Receives:	Draft Choice:	Round 4, 2010	#104	CB Alterraun Verner	
	Draft Choice:	Round 6, 2010	#176	QB Rusty Smith	
			2009	TRADES	
Trade Date/Teams	Compensation		Overal	I Player Selected	Note
1. April 26, 2009 (Draft D			J . J . W	y	
New England Receives:	Draft Choice:	Round 2, 2010	#47	LB Daryl Washington	Pick later traded to Arizona
Tennessee Receives:	Draft Choice:	Round 3, 2009	#89	TE Jared Cook	
			2008	TRADES	
Trade Date/Teams	Compensation		Overal	I Player Selected	Note
<ol> <li>April 26, 2008 (Draft D Dallas Receives:</li> </ol>	Pay) Player:	CB Pacman Jone	<b>e</b> s		
Dalias Noocives.	Draft Choice:	Round 5, 2009	#166	DB Michael Hamlin	
Tennessee Receives:	Draft Choice:	Round 4, 2008	#126	WR Lavelle Hawkins	

		TITANS T	RADE	HISTORY SINCI	E 1999
2. April 27, 2008 (Draft D	Day)				
Washington Receives:	Draft Choices:	Round 4, 2008	#124	CB Justin Tryon	
	Draft Choice:	Round 5, 2008	#157	G Roy Schuening	Pick later traded to St. Louis
Tennessee Receives:	Draft Choice:	Round 4, 2008	#103	DE William Hayes	Pick originally from Atlanta
			<u>2007</u>	<u>TRADES</u>	
Trade Date/Teams	Compensation		Overal	Player Selected	Note
1. Sept. 11, 2007	D (( O) )	D 10 0000	"400	1071 01 '''	
Seattle Receives: Tennessee Receives:	Draft Choice: Player:	Round 6, 2008 DE Bryce Fisher	#189	LS Tyler Schmitt	
			2006	TRADES	
					N .
Trade Date/Teams 1. April 29, 2006 (Draft I	Compensation		Overal	I Player Selected	Note
Philadelphia Receives:	Draft Choice:	Round 2, 2006	#39	T Winston Justice	
Tennessee Receives:	Draft Choice:	Round 2, 2006	#45	RB LenDale White	
	Draft Choice:	Round 4, 2006	#116	LB Stephen Tulloch	
2. April 30, 2006 (Draft D	• /				
Indianapolis Receives: Tennessee Receives:	Draft Choice:	Round 7, 2006 Round 6, 2007	#238	CB T.J. Rushing	Pick originally obtained from Ind. for Rocky Calmus
rennessee Receives:	Draft Choice:	Round 6, 2007	#206	CB Ryan Smith	
3. June 9, 2006					
Baltimore Receives:	Player:	QB Steve McNai		MD Chris Dovis	
Tennessee Receives:	Draft Choice:	Round 4, 2007	#128	WR Chris Davis	
4. Sept. 20, 2006	Diamer	OD Dilly Valale			
San Diego Receives: Tennessee Receives:	Player: Draft Choice:	QB Billy Volek Round 6, 2007	#204	DE Jacob Ford	
	2.4 0				
			<u>2005</u>	<u>TRADES</u>	
Trade Date/Teams	Compensation		Overal	I Player Selected	Note
1. April 6, 2005 Kansas City Receives:	Player:	DE Carlos Hall			
Tennessee Receives:	Draft Choice:	Round 5, 2005	#150	T Daniel Loper	
2. April 23, 2005 (Draft I	Day)				
Detroit Receives:	Draft Choice:	Round 2, 2005	#37	DE Shaun Cody	
Tennessee Receives:	Draft Choice:	Round 2, 2005	#41	T Michael Roos	
	Draft Choice:	Round 4, 2005	#113	T David Stewart	
3. July 19, 2005					
Buffalo Receives: Tennessee Receives:	Draft Choice: Player:	Round 3, 2006 RB Travis Henry	#70	CB Ashton Youboty	
	. 14,51.	TO HAVIS HOLLY			
4. Sept. 3, 2005	Player:	LP Poolsy Colmy	10		
Indianapolis Receives: Tennessee Receives:	Draft Choice:	LB Rocky Calmu Round 7, 2006	#238	CB T.J. Rushing	Pick traded back to Ind. on April 30, 2006
	2.4 0			-	. 10.1 10.0 2001 10 11.0 0.7 p.1. 00, 2000
			<u>2004</u>	<u>TRADES</u>	
Trade Date/Teams	Compensation		Overal	l Player Selected	Note
1. March 8, 2004	Dleves	M/D back A4 C	uato -		
New York Jets Receive: Tennessee Receives:	Player: Draft Choice:	WR Justin McCa Round 2, 2004	areins #42	DE Travis LaBoy	
		. ,		<b>-</b>	
2. April 24, 2004 (Draft I Houston Receives:	Day) Draft Choice:	Round 1, 2004	#27	DE Jason Babin	
	Draft Choice:	Round 5, 2004	#159	T Sean Bubin	Pick later traded to Jacksonville
Tennessee Receives:	Draft Choice:	Round 2, 2004	#40	TE Ben Troupe	
	Draft Choice:	Round 3, 2004	#71	DT Randy Starks	
	Draft Choice:	Round 4, 2004	#103	DE Bo Schobel	
	Draft Choice:	Round 5, 2004	#138	G Jacob Bell	

# **TITANS TRADE HISTORY SINCE 1999**

## **2003 TRADES**

Trade Date/Teams	Compensation		Overa	II Player Selected	Note
1. April 27, 2003 (Draft D	ay)			•	
New England Receives:	Draft Choice:	Round 5, 2003	#164	C Dan Koppen	
	Draft Choice:	Round 6, 2003	#201	QB Kliff Kingsbury	
	Draft Choice:	Round 7, 2003	#243	DT Ethan Kelley	
Tennessee Receives:	Draft Choice:	Round 5, 2003	#154	S Donnie Nickey	Pick originally from Houston
	Draft Choice:	Round 7, 2003	#225	T Todd Williams	Pick originally from St. Louis

## **2002 TRADES**

	Trade Date/Teams	Compensation		Overa	II Player Selected	Note		
1. April 20, 2002 (Draft Day)								
	N.Y. Giants Receive:	Draft Choice:	Round 1, 2002	#14	TE Jeremy Shockey			
	Tennessee Receives:	Draft Choice:	Round 1, 2002	#15	DT Albert Haynesworth			
		Draft Choice:	Round 4, 2002	#115	CB Tony Beckham			

# **2001 TRADES**

Trade Date/Teams	Compensation		Overall	Player Selected	Note
1. April 4, 2001	•			-	
St. Louis Receives:	Draft Choice:	Round 1, 2001	#29	DT Ryan Pickett	
Tennessee Receives:	Player:	DE Kevin Carter			
2. Sept. 2, 2001					
Green Bay Receives:	Player:	DT Rod Walker			
Tennessee Receives:	Draft Choice:	Round 7, 2002	#240	DE Carlos Hall	
3. Sept. 2, 2001					
Carolina Receives:	Player:	S Perry Phenix			
Tennessee Receives:	Draft Choice	Conditional Futur	e Pick	(none)	Conditions not met for Tennessee to receive pick
3. Sept. 2, 2001 Carolina Receives:	Player:	S Perry Phenix			Conditions not met for Tennessee to receive pick

## **2000 TRADES**

Trade Date/Teams	Compensation		Overall	Player Selected	Note
1. April 15, 2000 (Draft D	ay)				
Philadelphia Receives:	Draft Choice:	Round 2, 2000	#61	G Bobby Williams	
Tennessee Receives:	Draft Choice:	Round 3, 2000	#68	TE Erron Kinney	
	Draft Choice:	Round 5, 2000	#135	S Aric Morris	
2. Aug. 27, 2000					
Oakland Receives:	Draft Choice:	Round 7, 2001	#229	WR Ken-Yon Rambo	
Tennessee Receives:	Player:	C Gennaro DiNa	ooli		

## **1999 TRADES**

Trade Date/Teams	Compensation		Overal	I Player Selected	Note
1. April 17, 1999 (Draft D	ay)				
New England Receives:	Draft Choice:	Round 2, 1999	#46	RB Kevin Faulk	
Tennessee Receives:	Draft Choice:	Round 2, 1999	#52	DT John Thornton	
	Draft Choice:	Round 4, 1999	#117	CB Donald Mitchell	

## **FREE AGENCY HISTORY**

## 2016

### Players Signed (7)

CB Brice McCain (Miami) C Ben Jones (Houston) QB Matt Cassel (Dallas) WR Rishard Matthews (Miami) LB Sean Spence (Pittsburgh)

CB Antwon Blake (Pittsburgh)

S Rashad Johnson (Arizona)

### Players Lost (5)

LB Zach Brown (Buffalo) FB Steven Johnson (Pittsburgh) OL Joe Looney (Dallas) DT Mike Martin (Philadelphia) CB Coty Sensabaugh (Los Angeles)

## Players Signed (7)

T Byron Bell (Carolina) CB Perrish Cox (San Francisco) WR Harry Douglas (Atlanta) TE Anthony Fasano (Kansas City) WR Hakeem Nicks (Indianapolis) OLB Brian Orakpo (Washington) S Da'Norris Searcy (Buffalo)

## Players Lost (3)

CB Brandon Ghee (Cincinnati) FB Collin Mooney (Atlanta) WR Nate Washington (Houston)

### 2014

## Players Signed (8)

RB Dexter McCluster (Kansas City) DL Al Woods (Pittsburgh) QB Charlie Whitehurst (San Diego) LB Wesley Woodyard (Denver) T Michael Oher (Baltimore) LB Shaun Phillips (Denver) G/C Eric Olsen (Pittsburgh) WR Brian Robiskie (Atlanta)

## Players Lost (4)

CB Alterraun Verner (Tampa Bay) WR Damian Williams (Miami) WR Kenny Britt (St. Louis) QB Rusty Smith (N.Y. Giants)

## 2013

## Players Signed (14)

S George Wilson (Buffalo) LB Moise Fokou (Indianapolis) RB Shonn Greene (N.Y. Jets) DT Sammie Hill (Detroit) G Andy Levitre (Buffalo) TE Delanie Walker (San Francisco) G/C Rob Turner (St. Louis) QB Ryan Fitzpatrick (Buffalo) S Bernard Pollard (Baltimore) DE Ropati Pitoitua (Kansas City) WR Kevin Walter (Houston) C/G Chris Spencer (Chicago) RB Jalen Parmele (Jacksonville) DT Antonio Johnson (Indianapolis)

### Players Lost (5)

TE Jared Cook (St. Louis) LB Zac Diles (Kansas City) G Leroy Harris (Detroit)

DT Sen'Derrick Marks (Jacksonville) DE Jarius Wynn (San Diego)

### 2012

### Players Signed (7)

G Steve Hutchinson (Minnesota) DE Kamerion Wimbley (Oakland) DE Leger Douzable (Jacksonville) LB Zac Diles (Indianapolis) G Kyle DeVan (Philadelphia) C Jon Cooper (Minnesota) S Aaron Francisco (Detroit)

### Players Lost (6)

WR Donnie Avery (Indianapolis) CB Cortland Finnegan (St. Louis) S Chris Hope (Atlanta) DE William Hayes (St. Louis) DE Jason Jones (Seattle) LB Barrett Ruud (Seattle)

### Players Signed (11)

QB Matt Hasselbeck (Seattle) DT Shaun Smith (Kansas City) TE Daniel Graham (Denver) LB Barrett Ruud (Tampa Bay) CB Frank Walker (Minnesota) S Jordan Babineaux (Seattle) T Pat McQuistan (Miami) S Anthony Smith (Green Bay) T Adam Terry (Jacksonville) RB Kestahn Moore (Washington) WR Kevin Curtis (Kansas City)

### Players Lost (4)

DE Jason Babin (Philadelphia) QB Kerry Collins (Indianapolis) LB Stephen Tulloch (Detroit) TE Bo Scaife (Cincinnati)

### 2010

## Players Signed (6)

LB Will Witherspoon (Philadelphia) P/K Ricky Schmitt (San Francisco) DE Jason Babin (Philadelphia) CB Tye Hill (Atlanta) QB Chris Simms (Denver) TE Sean Ryan (Washington)

## Players Lost (2)

DE Kyle Vanden Bosch (Detroit) TE Alge Crumpler (New England)

## 2009

### Players Signed (5)

CB DeMarcus Faggins (Houston) DT Jovan Haye (Tampa Bay) WR Mark Jones (Carolina) QB Patrick Ramsey (Denver) WR Nate Washington (Pittsburgh)

## Players Lost (6)

CB Chris Carr (Baltimore) DT Albert Haynesworth (Washington) WR Brandon Jones (San Francisco) CB Eric King (Detroit) T Daniel Loper (Detroit) QB Chris Simms (Denver)

### 2008

### Players Signed (7)

TE Dwayne Blakley (Atlanta) CB Chris Carr (RFA-Oakland) TE Alge Crumpler (Atlanta) DE Jevon Kearse (Philadelphia) WR Justin McCareins (N.Y. Jets) OT Jake Scott (Indianapolis) LB Josh Stamer (Buffalo)

### Players Lost (8)

G Jacob Bell (St. Louis) RB Chris Brown (Houston) LB Gilbert Gardner (Detroit) TE Ben Hartsock (Atlanta) DE Travis LaBoy (Arizona) DE Antwan Odom (Cincinnati) DT Randy Starks (Miami) TE Ben Troupe (Tampa Bay)

### Players Signed (6)

LB Ryan Fowler (RFA-Dallas) WR Justin Gage (Chicago) CB Nick Harper (Indianapolis) CB Kelly Herndon (Seattle) QB Tim Rattay (Tampa Bay) S Bryan Scott (New Orleans)

### Players Lost (3)

WR Drew Bennett (St. Louis) DT Robaire Smith (Cleveland) WR Bobby Wade (Minnesota)

### 2006

## Players Signed (4)

WR David Givens (New England) S Chris Hope (Pittsburgh) C Kevin Mawae (N.Y. Jets) LB David Thornton (Indianapolis)

## Players Lost (4)

LB Rocky Boiman (Dallas) C Justin Hartwig (Carolina) LB Brad Kassell (N.Y. Jets) S Tank Williams (Minnesota)

### 2005

## Players Signed (1)

DE Kyle Vanden Bosch (Arizona)

## Players Lost (4)

RB Antowain Smith (New Orleans) WR Eddie Berlin (Chicago) CB Andre Dyson (Seattle) TE Shad Meier (New Orleans)

### 2004

## Players Signed (0)

## Players Lost (2)

DE Jevon Kearse (Philadelphia) DT Robaire Smith (Houston)

Players Signed (0)

### Players Lost (5)

WR Kevin Dyson (Carolina)

## **FREE AGENCY HISTORY**

DT John Thornton (Cincinnati) CB Dainon Sidney (Buffalo) CB Donald Mitchell (Dallas) S Rich Coady (Indianapolis)

### 2002

## Players Signed (4)

S Lance Schulters (San Francisco) FB Greg Comella (N.Y. Giants) C Jeff Smith (Jacksonville) RB Robert Holcombe (St. Louis)

### Players Lost (4)

DT Jason Fisk (San Diego) DT Josh Evans (N.Y. Jets) LB Greg Favors (Indianapolis) C Kevin Long (Jacksonville)

### 2001

## Players Signed (2)

K Joe Nedney (Carolina) CB DeRon Jenkins (San Diego)

### Players Lost (2)

DE Kenny Holmes (N.Y. Giants) CB Denard Walker (Denver)

### 2000

### Players Signed (2)

LB Randall Godfrey (Dallas) T Fred Miller (St. Louis)

### Players Lost (5)

LB Joe Bowden (Dallas) LB Doug Colman (Oakland) S Anthony Dorsett (Oakland) TE Jackie Harris (Dallas) T Jon Runyan (Philadelphia)

### 1999

## Players Signed (5)

DT Jason Fisk (Minnesota) DT Mike Jones (New England) FB Lorenzo Neal (Tampa Bay) QB Neil O'Donnell (Cincinnati) DE Mike Frederick (Jets)

### Players Lost (3)

DE Anthony Cook (Washington) C Mark Stepnoksi (Dallas) DT Gary Walker (Jacksonville)

### 1998

## Players Signed (3)

TE Jackie Harris (Tampa Bay) P Craig Hentrich (Green Bay) WR Yancey Thigpen (Pittsburgh)

### Players Lost (1)

G Kevin Donnalley (Miami)

### 1997

### Players Signed (2)

QB Dave Krieg (Chicago) LB Lonnie Marts (Tampa Bay)

### Players Lost (2)

LB Michael Barrow (Carolina)
CB Cris Dishman (Washington)

### Players Signed (4)

WR Willie Davis (Kansas City) RB Ronnie Harmon (San Diego) S Rafael Robinson (Seattle) P Reggie Roby (Tampa Bay)

### Players Lost (1)

LB Eddie Robinson (Jacksonville)

### 1995

## Players Signed (5)

QB Chris Chandler (Rams) KR Mel Gray (Detroit) C Mark Stepnoski (Dallas) T Irv Eatman (Atlanta) WR Derek Russell (Denver)

## Players Lost (5)

LB Lamar Lathon (Carolina) S Bo Orlando (San Diego) DE Tim Roberts (New England) G Bill Schultz (Denver) RB Lorenzo White (Cleveland)

### 1994

### Players Signed (5)

TE Pat Carter (Rams)
P Rich Camarillo (Arizona)
QB Sean Salisbury (Minnesota)
DE Kenny Davidson (Pittsburgh)
RB Todd McNair (Kansas City)

### Players Lost (3)

DE William Fuller (Philadelphia) DE Sean Jones (Green Bay) P Greg Montgomery (Detroit)

### 1993

## Players Signed (2)

WR Willie Drewrey (Tampa Bay) LB Robert Lyles (Atlanta)

## Players Lost (3)

LB Rick Graf (Washington) CB Jerry Gray (Tampa Bay) T Don Maggs (Denver)

### 1992

Plan B

### Players Signed (3)

CB Jerry Gray (Los Angeles) WR Jeff Query (Green Bay) RB Spencer Tillman (San Francisco)

### Players Lost (4)

LB Eric Fairs (Buffalo) WR Drew Hill (Atlanta) WR Alex Johnson (New England) WR Tony Jones (Atlanta)

### 1991

Plan R

## Players Signed (7)

DE Robert Banks (Cleveland)
S Eric Bergeson (Atlanta)
LB Rick Graf (Miami)
S John Hagy (Buffalo)
WR Richard Johnson (Detroit)
WR Cedric Jones (New England)
RB Kerry Porter (Denver)

## Players Lost (4)

CB Steve Brown (San Francisco) RB Victor Jones (New England) S Brett Tucker (Buffalo) K Tony Zendejas (Los Angeles)

### 1990

Plan B

## Players Signed (8)

S David Arnold (Pittsburgh)
WR Bernard Ford (Dallas)
WR Carl Harry (Washington)
DE Ezra Johnson (Indianapolis)
S Terry Kinard (Giants)
S Leander Knight (Jets)
WR Geral McNeil (Cleveland)
G Tommy Robinson (Atlanta)

## Players Lost (7)

S Jeff Donaldson (Chiefs) S Tracey Eaton (Arizona) FB Tracy Johnson (Atlanta) TE Bob Mrosko (Giants) DE Anthony Spears (Dallas) TE Chris Verhulst (Denver) C/G George Yarno (Green Bay)

### 1989

Plan B

## Players Signed (7)

FB Carl Byrum (Buffalo)
DE Mark Garalczyk (Jets)
WR Kenny Jackson (Philadelphia)
TE Calvin Magee (Tampa Bay)
LB Matt Monger (Jets)
DE/TE Colin Scotts (Arizona)
C/G George Yarno (Atlanta)

### Players Lost (13)

DE Robert Banks (Cleveland)
S Keith Bostic (Indianapolis)
LB Toby Caston (Detroit)
LB Kurt Crain (Green Bay)
T John Davis (Buffalo)
WR Willie Drewrey (Tampa Bay)
LB Mark Dusbabek (Minnesota)
QB Brent Pease (Miami)
RB Spencer Tillman (San Francisco)
T David Viaene (New England)
FB Ray Wallace (Pittsburgh)
T Doug Williams (Seattle)
TE Jamie Williams (San Francisco)

ALL-TIME HEAD COACHES SUMMARY							
COACH	YEARS	WON	LOST	TIED	PCT.	PTS.	ALLOWED
Lou Rymkus*	1960-61	12	7	1	.625	546	414
Wally Lemm	1961, 1966-70	38	40	4	.487	1,785	1,702
Frank "Pop" Ivy	1962-63	17	12	0	.586	706	662
Sammy Baugh	1964	4	10	0	.285	310	355
Hugh "Bones" Taylor	1965	4	10	0	.285	298	429
Ed Hughes	1971	4	9	1	.321	251	330
Bill Peterson**	1972-73	1	18	0	.052	241	553
Sid Gillman	1973-74	8	15	0	.347	358	556
O.A. "Bum" Phillips	1975-80	59	38	0	.608	1,857	1,741
Ed Biles***	1981-83	8	23	0	.258	526	774
Chuck Studley	1983	2	8	0	.200	179	286
Hugh Campbell****	1984-85	8	22	0	.266	487	787
Jerry Glanville	1985-89	35	35	0	.500	1,535	1,637
Jack Pardee#	1990-94	44	35	0	.556	1,771	1,418
Jeff Fisher	1994-2010	147	126	0	.538	5,872	5,719
Mike Munchak	2011-13	22	26	0	.458	1,017	1,069
Ken Whisenhunt##	2014-15	3	20	0	.130	379	597
Mike Mularkey	2015-16	3	10	0	.231	236	348
TOTALS	1960-2016	419	464	6	.475	18,354	19,377

(includes postseason)

\* Released after five games in 1961 \*\* Released after five games in 1973 \*\*\* Resigned after six games in 1983

\*\*\*\* Released after 14 games in 1985

# Released after 10 games in 1994 ## Released after seven games in 2015

## **TEAM CAPTAINS SINCE 2007**

2007 Vince Young, QB (offense) Kevin Mawae, C (offense) Keith Bulluck, LB (defense) Kyle Vanden Bosch, DE (defense) Craig Hentrich, P (special teams)

2008 Vince Young, QB (offense) Kevin Mawae, C (offense) Keith Bulluck, LB (defense) Kyle Vanden Bosch, DE (defense) Craig Hentrich, P (special teams)

2009 Kerry Collins, QB (offense) Kyle Vanden Bosch, DE (defense) Craig Hentrich, P (special teams) Donnie Nickey, S (special teams)

2010 Vince Young, QB (offense) Ahmard Hall, FB (offense) Stephen Tulloch, LB (defense) Donnie Nickey, S (special teams) 2011 Matt Hasselbeck, QB (offense) Cortland Finnegan, CB (defense) Tim Shaw, LB (special teams)

2012 Jake Locker, QB (offense) Steve Hutchinson, G (offense) Jason McCourty, CB (defense) Colin McCarthy, LB (defense) Tim Shaw, LB (special teams)

2013 Jake Locker, QB (offense) Michael Roos, T (offense) Nate Washington, WR (offense) Jason McCourty, CB (defense) Bernard Pollard, S (defense) Patrick Bailey, LB (special teams)

Jake Locker, QB (offense) Nate Washington, WR (offense) Jurrell Casey, DT (defense) Wesley Woodyard, LB (defense)

George Wilson, S (special teams) 2015 Taylor Lewan, T (offense) Delanie Walker, TE (offense) Jurrell Casey, DT (defense) Marcus Mariota, QB (offense) Dexter McCluster, RB (offense) Jason McCourty, CB (defense) Brian Orakpo, OLB (defense)

2016 Marcus Mariota, QB (offense) Delanie Walker, TE (offense) Jurrell Casey, DT (defense) Brian Orakpo, OLB (defense) Wesley Woodyard, LB (special teams) Daimion Stafford, S (special teams)

Wesley Woodyard, LB (special teams)

## ALL-TIME STARTING QUARTERBACK SUMMARY (REGULAR SEASON)

Quarterback	Seasons	Wins	Losses	Ties	Pct.
George Blanda	1960-66	44	38	0	.537
Jacky Lee	1960-67	4	5	1	.450
Don Trull	1964-69	4	9	2	.333
Buddy Humphrey	1966	0	1	0	.000
Pete Beathard	1967-69	15	11	0	.577
Bob Davis	1967-69	3	2	1	.583
Charley Johnson	1970-71	3	11	0	.214
Jerry Rhome	1970	0	3	0	.000
John Hadl	1970	0	0	1	.500
Dan Pastorini	1971-79	53	55	0	.491
Lynn Dickey	1971-74	2	7	1	.250
Kent Nix	1972	0	1	0	.000
John Hadl	1976-77	1	5	0	.167
Gifford Nielsen	1978-83	3	11	0	.214
Ken Stabler	1980-81	16	12	0	.571
John Reaves	1981	1	1	0	.500
Archie Manning	1982-83	0	8	0	.000
Oliver Luck	1982-86	3	6	0	.333
Warren Moon	1984-93	70	69	0	.504

Quarterback	Seasons	Wins	Losses	Ties	Pct.
Brent Pease	1987-88	2	1	0	.667
Cody Carlson	1987-94	11	8	0	.579
Billy Joe Tolliver	1994	0	7	0	.000
Bucky Richardson	1992-94	1	3	0	.250
Chris Chandler	1995-96	11	14	0	.440
Steve McNair	1995-05	76	55	0	.580
Neil O'Donnell	1999-03	6	2	0	.750
Billy Volek	2000-06	3	7	0	.300
Matt Mauck	2005	0	1	0	.000
Vince Young	2006-10	30	17	0	.638
Kerry Collins	2006-10	15	17	0	.469
Rusty Smith	2010-11	0	1	0	.000
Matt Hasselbeck	2011-12	11	10	0	.524
Jake Locker	2011-14	9	14	0	.391
Ryan Fitzpatrick	2013	3	6	0	.333
Charlie Whitehurst	2014	1	4	0	.200
Zach Mettenberger	2014-15	0	10	0	.000
Marcus Mariota	2015-16	4	12	0	.250

## **ALL-TIME PRO BOWL SELECTIONS**

(Number of individual Pro Bowls selected in parenthesis)

### **AFL ALL-STARS**

1961 Tony Banfield, CB (1)
George Blanda, QB (1)
Billy Cannon, HB (1)
Don Floyd, DE (1)
Charlie Hennigan, E (1)
Ed Husmann, DT (1)
Al Jamison, T (1)
Mark Johnston, S (1)
Bob McLeod, E (1)
Dennit Morris, LB (1)
Bob Schmidt, C (1)
Charley Tolar, FB (1)

Charley Tolar, FB (1)

Tony Banfield, CB (2)
George Blanda, QB (2)
Willard Dewveall, E (1)
Don Floyd, DE (2)
Fred Glick, S (1)
Charlie Hennigan, E (2)
Ed Husmann, DT (2)
Al Jamison, T (2)
Rich Michael, T (1)
Jim Norton, S (1)
Bob Schmidt, C (2)
Bob Talamini, G (1)

Charley Tolar, FB (2)
1963 Tony Banfield, CB (3)
George Blanda, QB (3)
Fred Glick, S (2)
Charlie Hennigan, E (3)
Ed Husmann, DT (3)
Rich Michael, T (2)
Jim Norton, S (2)
Bob Schmidt, C (3)

Bob Talamini, G (2)
1964 Sid Blanks, RB (1)
Don Floyd, DE (3)
Fred Glick, S (3)
Charlie Hennigan, E (4)
Pete Jaquess, CB (1)
Bob Talamini, G (3)

1965 Ode Burrell, RB (2) Willie Frazier, TE (1) Charlie Hennigan, E (5) Bob Talamini, G (4)

1966 Charles Frazier, E (1) W.K. Hicks, CB (1) Bob Talamini, G (5)

1967 Woody Campbell, RB (1)
Miller Farr, CB (1)
Hoyle Granger, RB (1)
Pat Holmes, DE (1)
Jim Norton, S (3)
Walter Suggs, T (1)

Bob Talamini, G (6) George Webster, LB (1) **1968** Sonny Bishop, G (1)

Miller Farr, CB (2)
Hoyle Granger, RB (2)
Glen Ray Hines, T (1)
Pat Holmes, DE (2)
Bobby Maples, C (1)
Alvin Reed, TE (1)
Walter Suggs, T (2)
George Webster, LB (2)

Garland Boyette, MLB (1)

Jim Beirne, WR (1)
Elvin Bethea, DE (1)
Garland Boyette, MLB (2)
Miller Farr, CB (3)
Glen Ray Hines, T (2)
Ken Houston, S (2)
Jerry LeVias, WR (1)
Zeke Moore, CB (1)
Alvin Reed, TE (2)
George Webster, LB (3)

### AFC PRO BOWL

1970 Ken Houston, S (3)Zeke Moore, CB (2)1971 Elvin Bethea, DE (2)

Ken Houston, S (4) 1972 Elvin Bethea, DE (3) Ken Houston, S (5)

**1973** Elvin Bethea, DE (4) **1974** Elvin Bethea, DE (5)

1975 Elvin Bethea, DE (6) Ken Burrough, WR (1) Curley Culp, DT (1) Billy Johnson, KR (1) Dan Pastorini, QB (1)

1976 Robert Brazile, OLB (1) Curley Culp, DT (2)

1977 Robert Brazile, OLB (2) Ken Burrough, WR (2) Curley Culp, DT (3) Billy Johnson, KR (2)

1978 Elvin Bethea, DE (7) Robert Brazile, OLB (3) Earl Campbell, RB (1) Curley Culp, DT (4)

1979 Elvin Bethea, DE (8)
Robert Brazile, OLB (4)
Earl Campbell, RB (2)
Toni Fritsch, K (1)
Leon Gray, T (1)
Mike Reinfeldt, S (1)

1980 Robert Brazile, OLB (5)
Dave Casper, TE (1)
Earl Campbell. RB (3)
Greg Stemrick, CB (1)

1981 Robert Brazile, OLB (6) Earl Campbell, RB (4) Leon Gray, T (2) Carl Roaches, KR (1)

1982 Robert Brazile, OLB (7)1983 Earl Campbell, RB (5)

1984 Mike Munchak, G (1)1985 Mike Munchak, G (2)

1987 Keith Bostic, S (1) Mike Munchak, G (3) Mike Rozier, RB (1)

1988 Keith Bostic, S (2)
Ray Childress, DE (1)
John Grimsley, ILB (1)
Drew Hill, WR (1)
Bruce Matthews, G (1)
Warren Moon, QB (1)
Mike Munchak, G (4)
Mike Rozier, RB (2)

1989 Bruce Matthews, G (2) Warren Moon, QB (2) Mike Munchak, G (5)

1990 Ray Childress, DT (2) Ernest Givins, WR (1) Drew Hill, WR (2) Bruce Matthews, G (3) Warren Moon, QB (3) Mike Munchak, G (6)

1991 Ray Childress, DT (3)
Cris Dishman, CB (1)
William Fuller, DE (1)
Haywood Jeffires, WR (1)
Bruce Matthews, C (4)
Warren Moon, QB (4)
Mike Munchak, G (7)
Al Smith, MLB (1)

1992 Ray Childress, DT (4)
Curtis Duncan, WR (1)
Ernest Givins, WR (2)
Haywood Jeffires, WR (2)
Bruce Matthews, C (5)
Warren Moon, QB (5)
Mike Munchak, G (8)
Al Smith, MLB (2)
Lorenzo White, RB (1)

1993 Ray Childress, DT (5)
Haywood Jeffires, WR (3)
Sean Jones, DE (1)
Bruce Matthews, C (6)
Greg Montgomery, P (1)
Warren Moon, QB (6)
Mike Munchak, G (9)
Webster Slaughter, WR (2,1)

1994 Bruce Matthews, C (7)
1995 Blaine Bishop, S (1)
Darryll Lewis, CB (1)
Bruce Matthews, C (8)
Mark Stepnoski, C (4, 1)

1996 Blaine Bishop, S (2)
Bruce Matthews, G (9)
John Henry Mills, ST (1)
Mark Stepnoski, C (5, 2)

1997 Blaine Bishop, S (3) Eddie George, RB (1) Bruce Matthews, G (10)

1998 Eddie George, RB (2)
Craig Hentrich, P (1)
Bruce Matthews, G (11)
Frank Wycheck, TE (1)

1999 Eddie George, RB (3) Jevon Kearse, DE (1) Frank Wycheck, TE (2) Bruce Matthews, G (12)

2000 Blaine Bishop, S (4)
Eddie George, RB (4)
Brad Hopkins, T (1)
Jevon Kearse, DE (2)
Derrick Mason, KR (1)
Bruce Matthews, G (13)
Steve McNair, QB (1)
Samari Rolle, CB (1)

Frank Wycheck, TE (3)
2001 Bruce Matthews, G (14)
Jevon Kearse, DE (3)

2002 Kevin Carter, DE (2, 1)2003 Steve McNair, QB (2)Keith Bulluck, LB (1)Brad Hopkins, OT (2)

Brad Hopkins, OT (2) Craig Hentrich, P (2) Derrick Mason, WR (2)

2005 Steve McNair, QB (3) Kyle Vanden Bosch, DE (1)

2006 Vince Young, QB (1)2007 Rob Bironas, K (1)Albert Havnesworth

Albert Haynesworth, DT (1) Kyle Vanden Bosch, DE (2) 8 Cortland Finnegan, CB (1)

Albert Haynesworth, DT (2)
Kevin Mawae, C (7, 1)
Chris Hope, S (1)
Chris Johnson, RB (1)
Michael Roos, OT (1)
Kerry Collins, QB (2, 1)
Michael Griffin, S (1)

2009 Chris Johnson, RB (2) Kevin Mawae, C (8, 2) Kyle Vanden Bosch, DE (3) Vince Young, QB (2)

2010 Jason Babin, DE (1) Michael Griffin, S (2) Chris Johnson, RB (3) Marc Mariani, KR/PR (1)

2013 Alterraun Verner, CB (1)

2015 Jurrell Casey, DT (1) Delanie Walker, TE (1)

## FRANCHISE PRO FOOTBALL HALL OF FAMERS

### **GEORGE BLANDA**

QUARTERBACK/KICKER • 6'2" • 215 lbs • COLLEGE: KENTUCKY NFL SEASONS: 26 • YEARS WITH OILERS: 7 (1960-66) HOMETOWN: YOUNGWOOD, PA. • BORN: SEPT. 27, 1927 GAMES PLAYED: 340 • HALL OF FAME INDUCTION: 1981

George Blanda, who came out of retirement with the emergence of the American Football League in 1960, was the offensive catalyst for the explosive Oiler squads of the early 1960s. He played quarterback and handled the placekicking chores in Columbia blue for seven of his NFLrecord 26 seasons in the league. Blanda was the team's leading passer and scorer in each of those seven seasons and still owns franchise records for most extra points (299), most touchdown passes in a season (36) and most touchdown passes in a game (7). He is also third in points scored with 596. The 36 scoring tosses stood as an NFL record for an astounding 23 years. Blanda's NFL career records included most games (340). most points (2,002) and most extra points (943). He also passed for 236 touchdowns. Blanda captained the Oilers to two consecutive AFL titles in 1960 and 1961, earning AFL Player of the Year honors in 1961. Blanda's career was divided into three distinct parts, 10 years with the Chicago Bears, seven seasons with the Houston Oilers and nine years with the Oakland Raiders. In 1970, he became the oldest quarterback to play in a title game. He was just a month shy of his 49th birthday when he retired before the 1976 season. Blanda passed away at age 83 on Sept. 27, 2010.

### **KEN HOUSTON**

SAFETY • 6'3" • 197 lbs • COLLEGE: PRAIRIE VIEW A&M NFL SEASONS: 14 • YEARS WITH OILERS: 6 (1967-72) HOMETOWN: LUFKIN, TEXAS • BORN: NOV. 12, 1944 GAMES PLAYED: 196 • HALL OF FAME INDUCTION: 1986

Considered one of the best safeties in football history, Ken Houston picked off 49 passes (898 yards), recovered 21 fumbles and scored 12 touchdowns over his 14-season NFL career, earning Pro Bowl honors 12 consecutive times (1968-69 AFL, 1970-79 NFL). Houston returned an NFLrecord nine interceptions for a touchdown in his six seasons as an Oiler. Four of those scores came in 1971, tying an NFL record. He returned two in one game against San Diego in the 1971 season finale, which also ties an NFL mark. His other three touchdowns came on a punt return, a fumble return and a blocked field goal return. Houston also holds the Oilers record for most career interception return yards with 650. With a long, fluid stride, Houston had excellent speed and guickness. His 6-3, 197-pound frame made him an ideal pass defender. Yet his lean, muscular body helped him to become a punishing tackler. Originally a ninth-round draft choice out of Prairie View A&M, Houston earned a starter's role by the third game of his rookie season. Two weeks later in a game against the New York Jets, he scored two touchdowns, one on a 71-yard blocked field goal attempt, and the other on a 43-vard interception return. After excelling for six years with the Oilers, Ken was traded to the Redskins for five veteran players in 1973. The Redskins once referred to Houston as "pro football's most underrated superstar," but his capabilities were widely recognized. He won all-league acclaim with the Oilers in 1969 and 1971, and then was either All-Pro or All-NFC with the Redskins every year from 1973 to 1979. He was selected for either the AFL All-Star game or the AFC-NFC Pro Bowl 12 straight seasons from 1968 through 1979. He played in 183 consecutive games before suffering a broken arm against the New York Giants Nov. 25, 1979.

### **EARL CAMPBELL**

RUNNING BACK • 5'11" • 232 lbs • COLLEGE: TEXAS NFL SEASONS: 8 • YEARS WITH OILERS: 7 (1978-84) HOMETOWN: TYLER, TEXAS • BORN: MARCH 29, 1955 GAMES PLAYED: 115 • HALL OF FAME INDUCTION: 1991

Earl Campbell, a 5-11, 232-pound ball-carrying dynamo from the University of Texas, joined the Houston Oilers as the first player taken in the 1978 National Football League Draft. The first player to earn All-Southwest Conference honors four years, Campbell was a consensus All-America

and the Heisman Trophy winner in 1977. Campbell took the NFL by storm from the outset. In 1978, he was named the NFL's Most Valuable Player, All-Pro, and Rookie of the Year. He won the league rushing championship with a club-record 1,450 yards and was named to the AFC Pro Bowl squad. It was more of the same the next two years with NFL rushing titles, MVP honors, and consensus All-Pro acclaim each season. He followed his rookie campaign with 1,697 yards in 1979, but his finest year came in 1980 when he rushed for 1,934 yards, which at the time was second only to 0. J. Simpson's 2,003 yards gained in 1973. That year, Campbell gained over 200 yards in four games. In 1981, he won his fourth straight AFC rushing title with 1,376 yards. A sensational runner, Campbell was picked for the Pro Bowl five of his first six NFL seasons (1978-81, 1983). In his eight-year career, which finished in New Orleans, Campbell rushed 2,187 times for 9,407 yards, and 74 touchdowns, retiring as the NFL's seventh all-time leading rusher. He also gained 806 yards on 121 receptions to bring his career combined net vards total to 10.213. He set Oilers records for most career yards (8,574), most career attempts (1,979), most touchdown runs (73) and most consecutive games with a rushing touchdown (5). His most famous performance came in a Monday night game against Miami in his rookie season. That night, he rushed for 199 yards and four touchdowns to lead the Oilers to a spectacular 35-30 victory. In spite of the constant pounding he took from opposing defenders, Earl missed only six games out of 115 because of injuries. Midway into his seventh season, he was traded by the Oilers to the New Orleans Saints for a first-round draft pick. He played a season and a half with the Saints before retiring after the 1985 campaign. Campbell is one of just four people officially designated a Texas Legend by the Texas State Legislature. The others are Davy Crockett, Sam Houston and Stephen F. Austin. Campbell was the only designee of the 20th century.

### **CHARLIE JOINER**

WIDE RECEIVER • 5'11" • 188 lbs • COLLEGE: GRAMBLING NFL SEASONS: 18 • YEARS WITH OILERS: 4 (1969-72) HOMETOWN: MANY, LA. • BORN: OCT. 14, 1947 GAMES PLAYED: 239 • HALL OF FAME INDUCTION: 1996

Charlie Joiner played 18 seasons in the NFL, including his first four with the Houston Oilers. One of the league's most prolific receivers, he amassed 750 career receptions for 12,146 yards and 65 touchdowns, ranking as the league's leading receiver of all-time when he retired at the age of 39 in 1986. His 18 seasons played were longer than any other wide receiver in history at the time of his retirement. The Oilers originally targeted Joiner for the defensive backfield when they picked the 5-11, 180-pounder from Grambling in the fourth round of the 1969 AFL-NFL Draft. Joiner played briefly on defense and the kickoff return team but soon became established as a premier pass catcher. Joiner caught 82 of his 750 career passes as an Oiler, totaling 1,480 yards and 12 touchdowns. He paced the squad with 681 yards and seven touchdown grabs in 1971. In his fourth season in 1972, Houston sent him to the Cincinnati Bengals in a four-player swap. Four years later in 1976, he was traded to San Diego. With the Chargers, Joiner blossomed into super-stardom. He and quarterback Dan Fouts formed a lethal pass-catch team that accounted for the preponderance of his 586 receptions as a Charger. During his 11 years in San Diego, Joiner caught 50 or more passes seven times and had 70 or more receptions three seasons. Injuries cut into his playing time at the beginning, but in a 193-game span over his final 13 seasons, Joiner missed only one game. He was an All-NFL pick in 1980 and a Pro Bowl choice three times. In the 1980 AFC title game, he led the Chargers with six receptions for 130 yards and two touchdowns. Blessed with excellent speed and tantalizing moves, Joiner averaged 16.2 yards per catch and accounted for 12,146 yards and 65 touchdowns. When he was inducted into the Pro Football Hall of Fame in 1996, Joiner ranked fifth in receptions and sixth in receiving yardage on the NFL's all-time list. Joiner was once described by San Francisco 49ers coaching great Bill Walsh as "the most intelligent, the smartest, the most calculating receiver the game has ever known."

## FRANCHISE PRO FOOTBALL HALL OF FAMERS

### **MIKE MUNCHAK**

GUARD • 6'3" • 281 lbs • COLLEGE: PENN STATE
NFL SEASONS: 12 • YEARS WITH OILERS: 12 (1982-93)
HOMETOWN: SCRANTON, PA. • BORN: MARCH 5, 1960
GAMES PLAYED: 159 • HALL OF FAME INDUCTION: 2001

Mike Munchak was the eighth player overall and the first offensive lineman chosen in the 1982 National Football League draft. Selected by the Oilers, the former Penn State standout was an immediate success with the Houston club, earning the starting left guard spot in his first training camp. The 6-3, 281-pound lineman wasted little time establishing himself as one of the premier guards in the NFL. In 1984, in just his third year in the league, he was named to the first of seven All-AFC teams. That same year he received the first of nine Pro Bowl invitations. Not coincidentally, the Oilers' on-the-field successes increased as Munchak's development and experience increased. From their dismal 1-8 record in the strike-shortened 1982 season, the Oilers improved nearly every year that Munchak played. Along the way, the team advanced to the playoffs seven consecutive years (1987-1993) and captured the 1991 and 1993 AFC Central Divisional crowns. Munchak was a devastating blocker and considered the key to an offensive line that kept the Oilers at or near the top of the NFL's offensive statistical categories. In 1988 he led the Oilers' offensive line that gave up just 24 quarterback sacks which was third in the NFL. It was also the fewest sacks allowed by the team in 10 seasons. The following season the offensive line held opponents to no sacks in six games. In 1991, the Oilers offensive line finished second in the AFC and fourth in the NFL in the fewest quarterback sacks allowed. Behind the Munchak-led line, Houston led the NFL in total offense in 1990 and passing offense in 1990 and 1991. The Oilers finished second in points scored in 1990 and second in total offense in 1991. Equally effective as a run blocker, Munchak led the Oilers offensive charge in 1993 as the team finished fourth in the NFL in both average gain per rushing play (4.4) and average gain per offensive play (5.3). Although he suffered from chronic knee problems, Munchak played in 159 regular season games. His 12 seasons with the Oilers tied him for second longest in the franchise's history at the time of his retirement. He became the first player inducted into the Hall of Fame who played his entire career with the Oilers. Long-time teammate Bruce Matthews presented Munchak for induction.

### **ELVIN BETHEA**

DEFENSIVE END • 6'2" • 260 lbs • COLLEGE: NORTH CAROLINA A&T NFL SEASONS: 16 • YEARS WITH OILERS: 16 (1968-83) HOMETOWN: TRENTON, N.J. • BORN: MARCH 1, 1946 GAMES PLAYED: 210 • HALL OF FAME INDUCTION: 2003

Defensive end Elvin Bethea, an eight-time Pro Bowl selection during his outstanding career with the Houston Oilers, was named to the five-man class of the 2003 Pro Football Hall of Fame that included running back Marcus Allen, guard Joe DeLamielleure, wide receiver James Lofton, and coach Hank Stram. A third-round draft pick in 1968 (77th player overall) Bethea played in 210 games over 16 seasons, never missing a game until breaking his arm on Nov. 13, 1977. He was considered a "steal" in a draft class that produced three future Hall of Fame players in Larry Csonka, Art Shell, and Ron Yary. When he retired, he held three team records relating to career service: most seasons (16), most career regular season games played (210), and most consecutive regular season games played (135). Having led the team in sacks in six seasons, Bethea's unofficial 105-career sack total still ranks first in franchise history, including his team-best 17 sacks in 1973. He recorded four sacks and a fumble recovery in his best single game performance against San Diego in 1976. He played in eight playoff games and posted 691 career tackles. Bethea also played in eight Pro Bowls (1970, 1972-1976, 1979, 1980) and earned All-Pro secondteam honors in 1973, 1975, 1978, and 1979. More than just a pass rusher, Bethea was also effective against the run. Eventhough 1974 was the first year such statistics were compiled by the Oilers, his 691 career tackles, are still among the best in franchise history, even excluding the first six years of his career. "When people ask me who the best guy I ever played against was I always tell them Elvin Bethea and Lyle Alzado because both

of them were complete ballplayers," said Art Shell, Hall of Fame member of the Oakland Raiders. "Elvin was one of the quickest guys I've ever been around. We always had to double-team him. There were times when I was supposed to block him when he would get by me so quick. And then Gene Upshaw was supposed to pick him up and he also got by him so quick that we would get back to the huddle and Upshaw would say, 'Did you see that?' and I'd say, 'Yeah, I saw that. He just beat the heck out of me too!' Elvin was just a great player."

### **WARREN MOON**

QUARTERBACK • 6'3" • 212 lbs • COLLEGE: WASHINGTON NFL SEASONS: 17 • YEARS WITH OILERS: 10 (1984-93) HOMETOWN: LOS ANGELES, CALIF. • BORN: NOVEMBER 18, 1956 GAMES PLAYED: 208 • HALL OF FAME INDUCTION: 2006

Warren Moon, the fourth leading passer in NFL history, was inducted into the 2006 class of the Pro Football Hall of Fame. Moon played 10 years (1984-93) with the Oilers/Titans organization and holds the franchise records for passing yards (33,685) and touchdowns (196), while leading the Oilers to seven consecutive playoff appearances from 1987-93. During a 17-year NFL career, Moon played for the Houston Oilers, Minnesota Vikings, Seattle Seahawks and Kansas City Chiefs and amassed 49,325 passing yards, 291 touchdowns and 102 wins. He earned nine Pro Bowl invitations (tied for the most by a quarterback with John Elway and Dan Marino), posted nine 3,000 yard seasons, 49 300-yard games and led his team to nine playoff appearances. His eight consecutive playoff berths matched a feat accomplished by Terry Bradshaw and Joe Montana. At the time of his retirement, he held the single-season passing yardage record for three different franchises: Oilers (4,367 in 1991), Vikings (4,364 in 1994) and Seahawks (3,678 in 1997). Moon tallied many accomplishments during his Oiler career. His finest season came in 1990, throwing for 4,689 yards (363 for 584) and 33 touchdowns in only 15 games. He earned AP NFL Offensive Player of the Year for his efforts and his third of nine Pro Bowl invitations. Against Kansas City in 1990, Moon threw for 527 yards, which ranks as the second highest single-game total in NFL history (Norm Van Brocklin, 554 yards in 1951). In 1991, he surpassed the previous season's yardage total with 4,690 yards and became just the third player (Marino, Fouts) in NFL history to produce consecutive 4,000 yard passing seasons. Moon joined the Oilers and the NFL in 1984, after six seasons in the Canadian Football League, where he led his team to five Grey Cups (League Champions). In the CFL, Moon threw for 21,228 yards and 144 touchdowns. Moon was driven to play in the CFL after drawing little interest from the NFL as a starting quarterback following his senior season at the University of Washington. Moon became the first African-American quarterback to be inducted into the Pro Football Hall of Fame and his legacy as a minority quarterback cannot be underestimated. At the time of his arrival in the NFL only two black quarterbacks had been significant starters for their NFL teams (Shack Harris, Rams; Doug Williams, Tampa

## **BRUCE MATTHEWS**

GUARD/TACKLE/CENTER • 6'5" • 305 lbs • COLLEGE: USC NFL SEASONS: 19 • YEARS WITH OILERS: 19 (1983-2001) HOMETOWN: ARCADIA, CALIF. • BORN: AUGUST 8, 1961 GAMES PLAYED: 296 • HALL OF FAME INDUCTION: 2007

Arguably one of the best offensive linemen to ever play the game, Bruce Matthews became the first Tennessee Titan to be inducted into the Pro Football Hall of Fame. At the time of his retirement, Matthews played in more NFL games (296) than any non-kicker in the league's history. Longevity and durability were his hallmarks, but that coupled with his unparalleled play, earning a league record 14 consecutive Pro Bowl (9 at guard and 6 at center) selections (tied with Merlin Olsen) and seven times named AP All-Pro, made him one of the all-time greats. He rose to the challenges presented to him in starting at every position on the offensive line during his NFL career (87 C, 99 LG, 67 RG, 22 RT, 17 LT). He becomes the first Hall of Fame offensive lineman to play significant time at all five offensive line

## FRANCHISE PRO FOOTBALL HALL OF FAMERS

positions. A constant for the Oilers/Titans franchise, Matthews started in a team record 229 consecutive games (streak started at Indianapolis, Nov. 29, 1987) and never missed a game because of injury. His 19 seasons also are a team record and he ranks second in NFL history for years with one team behind Jackie Slater, who spent 20 seasons with the Rams. Matthews and G Randall McDaniel (Vikings) were the only two NFL players to play in every game during the decade of the 90's. Matthews was a part of nearly one-half of the franchise's first 42-years of history and helped the team win 146 games, make the playoffs nine times, earn the only three AFC Central titles in team history, earn an AFC Championship and the franchise's only Super Bowl appearance. He blocked for 15 quarterbacks and 27 running backs, including five different 1,000-yard rushers (Earl Campbell, Mike Rozier, Lorenzo White, Gary Brown and Eddie George). During his career, he played in offenses that produced nine 1,000-yard rushing seasons and eight 3,000-yard passers. Additionally, he played in 42 different stadiums during his NFL career. During his career. Matthews blocked on a line that helped produce 65 100-yard rushing performances and 48 300-yard passing performances. Originally drafted by the Houston Oilers in the first round (ninth overall) of the 1983 NFL Draft, Matthews earned All-America honors at the University of Southern California. Matthews and his brother, Clay, each played 19 NFL seasons and the duo set an NFL record for games played by a pair of brothers with 574 games. Clay Matthews played in 278 games during his NFL career. Matthews had his number 74 jersey retired by the team and was inducted into the organization's Hall of Fame during a December, 2002 ceremony. Matthews joined a 2007 Hall of Fame class that included Dallas Cowboys WR Michael Irvin, Buffalo Bills RB Thurman Thomas, Detroit Lions TE Charlie Sanders, Cleveland Browns G Gene Hickerson, and St. Louis CB Roger Wehrli.

**CURLEY CULP** 

DEFENSIVE TACKLE • 6'2" • 265 lbs • COLLEGE: ARIZONA STATE NFL SEASONS: 14 • YEARS WITH OILERS: 7 (1974-1980) HOMETOWN: YUMA, ARIZ. • BORN: MARCH 10, 1946 GAMES PLAYED: 179 • HALL OF FAME INDUCTION: 2013

Curley Culp was voted into the Pro Football Hall of Fame in 2013. A six-

time Pro Bowl selection, Culp played in 179 games during his NFL career with the Kansas City Chiefs (1968-1974), Houston Oilers (1974-1980) and Detroit Lions (1980-81). He was considered the prototypical nose tackle and helped pioneer the 3-4 defense. Hailing from Arizona State, where he was an All-American in both football and wrestling, Culp was selected in the second round of the 1968 NFL Draft by the Denver Broncos, who intended to use him as an offensive guard. However, his brief stint in Denver ended when he was traded to the Chiefs, who inserted him permanently on the defensive side. In 1969, the Chiefs won Super Bowl IV, and Culp was an instrumental member of one of the league's top defenses. He helped the Chiefs defeat the Oakland Raiders in the AFL Championship Game and the Minnesota Vikings in the Super Bowl. In 1974, during his seventh campaign in Kansas City, Culp was traded to the Oilers along with a first-round draft pick (used to select Robert Brazile) in exchange for John Matuszak. The move paid almost immediate dividends for the Oilers, who previously suffered through 1-13 records in both 1972 and 1973. In 1975. Culp's first full season in Houston, he helped the Oilers to a record of 10-4, the first winning mark for the club in eight years. With Culp anchoring the defense, the Oilers finished with the AFC's top-ranked run defense (third in the NFL). Individually, Culp produced arguably the finest season of his career, recording 11.5 sacks and earning NFL Defensive Player honors by the Newspaper Enterprise Association. Culp continued as a leader of the Oilers defense that culminated in back-to-back appearances in the AFC championship games in 1978 and 1979. He was named to one AFL All-Star Game and five Pro Bowls during his career. Culp also was picked as a first-team All-Pro in 1975 and a second-team selection in 1971, 1977, 1978, and 1979. He was selected first- or second-team All-AFC five times. "Curley Culp was perhaps the strongest man I ever lined up against," said Raiders Hall of Fame center Jim Otto. Culp used his strong wrestling background to create havoc for opposing guards and centers. He was the 1968 NCAA heavyweight wrestling champion and was named to the U.S. Olympic wrestling team that year. Culp joined a 2013 Hall of Fame class that included offensive linemen Larry Allen and Jonathan Ogden, wide receiver Cris Carter, coach Bill Parcells, linebacker Dave Robinson and defensive lineman Warren Sapp.

## TITANS/OILERS HALL OF FAME

In recognition of the 40th season of the Houston Oilers/Tennessee Titans organization in 1999, the team's late owner K.S. "Bud" Adams, Jr. created an official team Hall of Fame, featuring players and staff from the past, while creating a special place for Titans stars of the future to be recognized. To date, 13 individuals have been named to the franchise's Hall of Fame:

NAME	POSITION	YEARS WITH FRANCHISE	INDUCTED
K.S. "Bud" Adams, Jr.	Team Owner/Founder	1959-2013	Sept. 7, 2008
Elvin Bethea	Defensive End	1968-83	Dec. 9, 1999
George Blanda	Quarterback/Kicker	1960-66	Dec. 9, 1999
Earl Campbell	Running Back	1978-84	Dec. 9, 1999
Eddie George	Running Back	1996-2003	Oct. 27, 2008
Mike Holovak	General Manager	1981-99	Dec. 9, 1999
Ken Houston	Safety	1967-72	Dec. 9, 1999
Bruce Matthews	Offensive Lineman	1983-2002	Dec. 8, 2002
Steve McNair	Quarterback	1995-2005	Oct. 27, 2008
Warren Moon	Quarterback	1984-93	Oct. 1, 2006
Mike Munchak	Guard	1982-93	Dec. 9, 1999
Jim Norton	Safety/Punter	1960-68	Dec. 9, 1999
Frank Wycheck	Tight End	1995-2003	Oct. 27, 2008

## **RETIRED JERSEY NUMBERS**

In the history of the Oilers/Titans franchise, only six players have had the distinction of having their jersey number retired — **Jim Norton** (No. 43), **Elvin Bethea** (No. 65), **Earl Campbell** (No. 34), **Mike Munchak** (No. 63), **Bruce Matthews** (No. 74), and **Warren Moon** (No. 1).



Jim Norton played nine seasons for the Oilers (1960-68) as a safety and as a punter, establishing team records at both positions. As a rookie from the University of Idaho, Norton was a member of the Oilers' 1960 AFL Championship team. A four-time league all-star, he holds the club record for most interceptions in a career with 45. Also an accomplished punter, Norton was tops in club history with 519 career punts for a 42.3-yard career average and a long kick of 79 yards (11/22/64 vs. Kansas City).



Elvin Bethea joined the Oilers in 1968 after an outstanding career at North Carolina A&T. He started at defensive end in the 1968 season opener and didn't miss a game until breaking his arm in November 1977. That streak of 135 consecutive games played stands third in team history. An eight-time Pro Bowler (1970, 1972-76, 1978-80), Bethea ranks second for most seasons played (16, 1968-83), while his 210 games played (1968-83) also stands second behind Bruce Matthews. Bethea led the team

in sacks six times, including a career-best mark of 17 in 1973. The Oilers honored him with an "Elvin Bethea Appreciation Night" on Aug. 4, 1983. He became the sixth player in franchise history to be inducted into the Pro Football Hall of Fame on Aug. 3, 2003.



Earl Campbell, the franchise's second leading rusher and a member of the Pro Football Hall of Fame, was honored by having his number retired at ceremonies on Aug. 13, 1987. He set a single-season club record with a league-leading 1,450 yards his rookie season. Campbell followed that performance with 1,697 yards in 1979 and an astounding 1,934 yards in 1980. Both those totals led the NFL and the latter was second only to O.J. Simpson's 2,003 yards in 1973. Campbell was selected to five Pro Bowls

(1978-81, 1983) and retired as the NFL's seventh all-time leading rusher (9,407). He ranks second in franchise history in career rushing yards (8,574) and attempts (1,979), first in touchdown runs (73) and first in most consecutive games with a rushing touchdown (5).



Mike Munchak joined the Oilers as a first-round draft pick in 1982 out of Penn State. He was the first offensive lineman selected in the draft and the eighth overall selection. Munchak won the starting left guard position as a rookie and went on to play in 12 campaigns (1982-93) and 159 games (156 starts) for the Oilers. He is tied for third on the team's all-time list for seasons played and ranks fifth in games played. Munchak became a fixture on an offensive line that helped the Oilers to seven consecutive

playoff appearances (1987-93). One of the premier guards in the National Football League, Munchak was selected to NFL's "Team of the Decade" for the 1980s and was chosen in 1989 to Oilers' 30th Anniversary "Dream Team." He ranks second in club annals with nine Pro Bowl selections, seven as a starter. Munchak announced his retirement on July 21, 1994, and on the same day, K.S. "Bud" Adams, Jr,. announced that jersey No. 63 would be retired on "Mike Munchak Appreciation Day" on Nov. 6, 1994.



Bruce Matthews played in more games (296) than any non-kicker in NFL history. Longevity and durability were his hallmark. And that, coupled with his unparalleled play, in which he tied a league record with 14 Pro Bowl selections (tied with Merlin Olsen) and earned All-Pro honors six times, made him one of the all-time greats. He rose to the challenges presented to him in playing every position on the offensive line during his NFL career (87 at center, 99 at left guard, 67 at right guard, 22 at right tackle,

and 17 at left tackle). His number was retired during a halftime ceremony in Nashville on Dec. 8, 2002.



Warren Moon, the fourth leading passer in NFL history, played 10 years (1984-93) with the organization and holds the franchise records for passing yards (33,685) and touchdowns (196), while leading the Oilers to seven consecutive playoff appearances from 1987-93. Moon's finest season came in 1990, throwing for 4,689 yards (363-for-584) and 33 touchdowns in only 15 games and becoming the third player in NFL history to produce consecutive 4,000-yard passing seasons. He earned AP NFL Offensive

Player of the Year for his efforts and his third Pro Bowl berth. His jersey was retired in a halftime ceremony in Nashville on Oct. 1, 2006.

## SITUATIONAL REGULAR SEASON WIN-LOSS RECORD

## **VS. AFC TEAMS**

Total: 317-357-5 Home: 191-151-1 Away: 126-206-4

## **VS. AFC SOUTH TEAMS**

Total: 37-48-0 Home: 20-22-0 Away 17-26-0

### VS. AFC NORTH/CENTRAL TEAMS

Total: 114-126-1 Home: 62-58-1 Away: 52-68-0

### **VS. AFC EAST TEAMS**

Total: 87-83-2 Home: 51-31-0 Away: 36-52-2

## **VS. AFC WEST TEAMS**

Total: 80-100-2 Home: 55-41-0 Away: 25-59-2

### **VS. NFC TEAMS**

Total: 86-88-1 Home: 44-44-1 Away: 42-44-0

### **VS. NFC SOUTH TEAMS**

Total: 11-5-0 Home: 5-3-0 Away: 6-2-0

## **VS. NFC NORTH/CENTRAL TEAMS**

Total: 30-24-0 Home: 17-11-0 Away: 13-13-0

## **VS. NFC EAST TEAMS**

Total: 24-31-0 Home: 11-16-0 Away: 13-15-0

### **VS. NFC WEST TEAMS**

Total: 21-28-1 Home: 11-14-1 Away: 10-14-0

### MONDAY NIGHT FOOTBALL

Total: 21-17-0 Home: 13-9-0 Away: 8-8-0

## **WEEK AFTER MNF**

Total: 16-22-0 Home: 11-8-0 Away: 5-14-0

### SUNDAY NIGHT FOOTBALL

Total: 11-9-0 (ESPN 8-6; TNT 2-2; NBC 1-1) Home: 8-4-0

Away: 3-5-0

### THURSDAY NIGHT FOOTBALL

Total: 4-7-0 (ABC 2-0; ESPN 1-1; TNT 0-1; NBC

0-1; NFLN 1-4) Home: 4-3-0 Away: 0-4-0

### FRIDAY NIGHT FOOTBALL

Total: 0-1-0 (NFLN 0-1)

Home: 0-1-0 Away: 0-0-0

## SATURDAY NIGHT FOOTBALL

Total: 1-2-0 (ABC 1-0, ESPN 0-2)

Home: 0-2-0 Away 1-0-0

### **OVERTIME**

Total: 17-21-0 Home: 11-11-0 Away 6-10-0

### **SEASON OPENERS**

Total: 30-27-0 Home: 15-11-0 Away: 15-16-0

### **DOMES**

Total: 135-133-2

Astrodome (Houston): 113-103-2 Cowboys Stadium (Dallas): 1-0-0 Edward Jones Dome (St. Louis): 0-1-0

Ford Field (Detroit): 2-0-0 Georgia Dome (Atlanta): 2-1-0 Kingdome (Seattle): 1-6-0

Lucas Oil Stadium (closed) (Indianapolis): 0-7-0

Metrodome (Minneapolis): 1-6-0 NRG Stadium (closed) (Houston): 5-4-0 RCA Dome (Indianapolis): 4-7-0 Silverdome (Detroit): 2-1-0 Superdome (New Orleans): 6-2-0

## **HOTTEST/COLDEST GAMES**

### **FIVE HOTTEST GAMES**

DATE	OPPONENT	SCORE	WEATHER
9/11/83	at L.A. Raiders	6-20 (L)	96°, clear
9/9/90	at Atlanta	27-47 (L)	94°, partly cloudy
10/7/62	BUFFALO	17-14 (W)	93°, showers
9/14/65	N.Y. JETS	27-21 (W)	93°, sunny
10/6/63	at Kansas City	7-28 (L)	92°, sunny

## **TEN COLDEST GAMES**

l	DATE	OPPONENT	SCORE	WEATHER
	*1/10/04	at New England	14-17 (L)	4°, clear (-10° wind chill)
	12/11/77	at Cleveland	19-15 (W)	7°, clear (-7° wind chill)
	12/17/89	at Cincinnati	7-61 (L)	9°, overcast (0° wind chill)
	12/8/13	at Denver	28-51 (L)	18°, clear (11° wind chill)
	12/26/10	at Kansas City	14-34 (L)	19°, cloudy (10° wind chill)
	12/17/00	at Cleveland	24-0 (W)	20°, snow (-10° wind chill)
	12/14/80	at Green Bay	22-3 (W)	20°, clear (9° wind chill)
	*1/6/80	at Pittsburgh	13-27 (L)	22°, part. cloudy (12° wind chill)
	12/15/85	at Cleveland	21-28 (L)	22°, overcast (-7° wind chill)
	12/18/88	at Cleveland	23-28 (L)	22°, overcast (0° wind chill)
	12/16/07	at Kansas City	26-17 (W)	22°, clear (14° wind chill)

<sup>\*</sup> Playoff game

# **ALL-TIME OFFENSIVE YARDS AND RANKINGS**

Year	Total Plays	First Downs	Rush Yards (Rank)	Net Pass Yards (Rank)	Total Yards (Rank)	Total Points
1960	930	262	1,565 (3)	3,371 (1)	4,936 (1)	379
1961	964	293	1,896 (2)	4,392 (1)	6,288 (1)	513
1962	943	266	1,742 (4)	3,229 (2)	4,971 (2)	387
1963	870	254	1,210 (7)	3,222 (1)	4,432 (4)	302
1964	942	284	1,347 (7)	3,527 (2)	4,874 (4)	310
1965	905	227	1,178 (7)	2,813 (2)	3,991 (5)	298
1966	926	246	1,515 (5)	2,897 (4)	4,412 (7)	335
1967	828	207	2,122 (1)	1,381 (9)	3,503 (8)	258
1968	905	240	1,804 (4)	2,548 (4)	4,352 (5)	303
1969	965	256	1,706 (5)	2,825 (2)	4,531 (4)	278
1970	922	232	1,556 (19)	2,506 (7)	4,062 (10)	217
1971	815	201	1,106 (26)	2,409 (6)	3,515 (22)	251
1972	817	183	1,518 (23)	1,673 (23)	3,191 (26)	164
1973	840	193	1,388 (26)	1,919 (16)	3,307 (24)	199
1974	817	200	1,361 (26)	1,977 (20)	3,338 (24)	236
1975	900	234	2,068 (12)	1,869 (23)	3,937 (19)	293
1976	878	199	1,498 (27)	2,072 (15)	3,570 (24)	222
1977	879	228	1,989 (14)	1,875 (17)	3,864 (18)	299
1978	993	276	2,476 (6)	2,338 (18)	4,814 (16)	283
1979	1,034	268	2,571 (4)	2,256 (25)	4,827 (22)	362
1980	1,063	329	2,635 (2)	3,007 (17)	5,642 (4)	295
1981	947	241	1,734 (23)	2,777 (23)	4,511 (27)	281
1982	551	138	799 (26)	1,574 (19)	2,373 (28)	136
1983	1,033	295	1,998 (18)	2,902 (23)	4,900 (24)	288
1984	969	284	1,656 (23)	3,228 (17)	4,884 (23)	240
1985	998	270	1,570 (25)	3,082 (19)	4,652 (24)	284
1986	1,089	299	1,700 (19)	3,449 (13)	5,149 (16)	274
1987	998	294	1,923 (14)	3,300 (7)	5,223 (8)	345
1988	1,010	308	2,249 (4t)	2,956 (22)	5,205 (14)	424
1989	1,018	327	1,928 (12)	3,499 (10)	5,427 (9)	365
1990	1,026	376	1,417 (24)	4,805 (1)	6,222 (1)	405
1991	1,000	353	1,366 (23)	4,621 (1)	5,987 (2)	386
1992	958	339	1,626 (18)	4,021 (1)	5,655 (3)	352
1993	1,066	330	1,792 (12)	3,866 (3)	5,658 (3)	368
1994	1,036	278	1,682 (12)	2,799 (25)	4,481 (26)	226
1995	1,036	295	1,664 (18)	3,241 (19)	4,905 (23)	348
1996	972	287	1,950 (6)	3,098 (21)	5,048 (18)	345
1997	993	288	2,414 (3)	2,505 (29)	4,919 (18)	333
			2,414 (3) 1,970 (9)	3,291 (15)	, , ,	330
1998	1,016 1,011	308 294	1,811 (13)	3,479 (13t)	5,261 (9)	
1999	1,011		2,084 (7)		5,290 (13)	392
2000		299	,	3,266 (16)	5,350 (14)	346
2001	1,026	288	1,794 (12)	3,558 (8t)	5,352 (8)	336
2002 2003	1,032	312	1,952 (11)	3,320 (20)	5,272 (17)	367
	1,013	310	1,623 (26)	3,878 (5)	5,501 (8)	435
2004	1,053	308	1,871 (14)	3,616 (10)	5,487 (11)	344
2005	1,022	279	1,525 (23)	3,597 (9)	5,122 (17)	299
2006	945	261	2,214 (5)	2,596 (30)	4,810 (27)	324
2007	1,037	306	2,109 (5)	2,878 (27)	4,987 (21)	301
2008	973	268	2,199 (7)	2,819 (27)	5,018 (21)	375
2009	990	288	2,592 (2)	3,031 (23)	5,623 (12)	354
2010	907	252	1,727 (17)	3,107 (25)	4,834 (27)	356
2011	984	281	1,438 (31)	3,923 (12)	5,361 (17)	325
2012	957	260	1,687 (21)	3,323 (22)	5,010 (26)	330
2013	1,032	311	1,894 (14)	3,496 (21)	5,390 (22)	362
2014	919	258	1,447 (26)	3,412 (22)	4,859 (29)	254
2015	976	298	1,485 (25)	3,503 (25t)	4,988 (30)	299

# **ALL-TIME DEFENSIVE YARDS AND RANKINGS**

Year	Total Plays	First Downs	Rush Yards (Rank)	Net Pass Yards (Rank)	Total Yards (Rank)	Total Points
1960	995	282	1,027 (2)	3,874 (8)	4,901 (6)	285
1961	899	235	1,634 (6)	2,391 (2)	4,025 (2)	242
1962	880	217	1,569 (3)	2,561 (2)	4,130 (2)	270
1963	873	256	1,710 (7)	2,606 (3)	4,316 (6)	372
1964	896	267	1,961 (7)	3,280 (6)	5,241 (8)	355
1965	946	271	2,683 (8)	2,470 (2)	5,153 (8)	429
1966	881	244	1,833 (7)	3,162 (8)	4,995 (9)	396
1967	910	233	1,637 (7)	2,418 (3)	4,055 (4)	199
1968	854	198	1,704 (4)	1,671 (1)	3,375 (1)	248
1969	833	183	1,556 (5)	2,217 (2)	3,773 (2)	279
1970	840	227	1,793 (17)	2,605 (24)	4,398 (25)	352
1971	880	237	1,723 (11)	2,072 (10)	3,795 (9)	330
1972	894	263	2,591 (25)	2,143 (11)	4,734 (23)	380
1973	929	274	2,410 (23)	2,237 (20)	4,647 (24)	447
1974	919	268	2,050 (19)	2,375 (20)	4,425 (22)	282
1975	952	264	1,680 (3)	2,457 (17)	4,137 (11)	226
1976	935	226	2,072 (16)	1,915 (8)	3,987 (10)	273
1977	933	247	1,815 (10)	2,142 (20)	3,957 (14)	230
1978	1,021	292	2,072 (9)	2,842 (24)	4,914 (17t)	298
1979	1,038	304	2,225 (17)	2,765 (14)	4,990 (13)	331
1980	932	259	1,811 (8)	2,801 (4)	4,612 (5)	251
1981	1,084	325	2,411 (24)	3,315 (17)	5,726 (24)	355
1982	613	187	1,225 (23)	2,213 (25)	3,438 (28)	245
1983	1,031	332	2,787 (28)	2,845 (4)	5,632 (22)	460
1984	1,075	345	2,789 (28)	3,179 (11)	5,968 (27)	437
1985	1,091	356	2,814 (28)	3,341 (18)	6,155 (27)	412
1986	1,054	285	2,035 (20)	2,999 (8)	5,034 (13)	329
1987	976	287	1,848 (17)	3,145 (17)	4,993 (17)	349
1988	985	304	1,592 (4)	3,266 (13)	4,858 (8)	365
1989	940	314	1,669 (9)	3,542 (17)	5,211 (13)	412
1990	890	279	1,575 (8)	3,060 (14)	4,635 (11)	307
1991	984	280	1,540 (6)	3,208 (14)	4,748 (9)	251
1992	907	254	1,634 (9)	2,577 (3)	4,211 (3)	258
1993	1,003	289	1,273 (1)	3,601 (23)	4,874 (14)	238
1994	971	275	2,120 (28)	2,795 (2)	4,915 (9)	352
1995	983	267	1,526 (8)	3,125 (3)	4,651 (5)	324
1996	956	271	1,385 (2)	3,225 (13)	4,610 (6)	319
1997	992	292	1,573 (4)	3,658 (27)	5,231 (22)	310
1998	955	279	1,610 (9t)	3,511 (20)	5,121 (16)	320
1999	994	300	1,550 (10)	3,695 (25)	5,245 (17)	324
2000	908	215	1,390 (3)	2,423 (1)	3,813 (1)	191
2001	996	300	1,431 (5)	4,084 (31)	5,515 (25)	388
2002	974	297	1,424 (2)	3,540 (25)	4,964 (10)	324
2003	926	275	1,295 (1)	3,606 (30)	4,901 (12)	324
2004	977	318	1,917 (18)	3,807 (26)	5,724 (27)	439
2005	960	294	1,894 (22)	3,216 (17)	5,110 (19)	421
2006	1,062	329	2,313 (30)	3,602 (27)	5,915 (32)	400
2007	978	268	1,478 (5)	3,187 (10)	4,665 (5)	297
2008	1,022	276	1,502 (6)	3,196 (9)	4,698 (7)	234
2009	1,038	323	1,711 (10t)	4,139 (31)	5,850 (28)	402
2010	1,139	356	1,851 (20)	4,032 (29)	5,883 (26)	339
2011	1,080	324	2,053 (24)	3,629 (14)	5,682 (T-18)	317
2012	1,086	358	2,035 (24)	3,964 (26)	5,999 (27)	471
2013	1,027	329	1,795 (20)	3,612 (11)	5,407 (14)	381
2014	1,099	357	2,195 (31)	3,773 (15)	5,968 (27)	438
2015	1,003	317	1,797 (18)	3,678 (7)	5,475 (12)	423